

2021 NFL WEEK 17 GAME RELEASE JAN. 2, 2022 | 1 P.M. ET | GILLETTE STADIUM



AMANDA HOLT | DIRECTOR OF COMMUNICATIONS | HOLTAF@NFL.JAGUARS.COM

DAVID WOLF | MANAGER OF PUBLIC RELATIONS | WOLFD@NFL.JAGUARS.COM

DYLAN MORTON I FOOTBALL COMMUNICATIONS COORDINATOR | MORTOND@NFL.JAGUARS.COM







JACKSONVILLE JAGUARS AT NEW ENGLAND PATRIOTS I SUNDAY, JAN. 2 I 1 P.M. ET



THE OVERVIEW

The Jaguars travel to Foxborough to play the New England Patriots on January 2 in their first meeting since 2018 when Jacksonville defeated New England, 31-20.

The game will be broadcast on CBS with Andrew Catalon (play-by-play), James Lofton (analyst) and Sherree Burruss (sideline reporter) on the call.

T-LAW IN THE RECORD BOOKS

QB Trevor Lawrence completed 26-of-39 passes for 280 yards and an 87.6 QB rating in Week 16 at the Jets. Lawrence, who also ran for 37 yards, has recorded 3,225 passing yards and rushed for 301 rushing yards during his rookie season. He joins Josh Allen, Patrick Mahomes and Kyler Murray as the only quarterbacks in the NFL with at least 3,000 passing yards and 300-plus rushing yards this season.

Lawrence's 319 completions are the most by any Jaguars rookie in a single season, and with 47 passing yards on Sunday, he will break the Jaguars rookie single-season record for passing yards.

COMPLETIONS, ROOKIES, FRANCHISE HISTORY

RK.	PLAYER (YEAR)	COMPLETIONS	PASSING YARDS
1.	QB Trevor Lawrence (2021)	319	3,225
2.	QB Gardner Minshew II (2019)	285	3,271
3.	QB Blake Bortles (2014)	280	2,908
4.	QB Byron Leftwich (2003)	239	2,819
5.	QB Blaine Gabbert (2011)	210	2,214



JAGUARS 2021 LEADERS							
CATEGORY	PLAYER (STATISTIC)						
Passing Yards	Trevor Lawrence (3,225)						
Completions	Trevor Lawrence (319)						
Passing Touchdowns	Trevor Lawrence (9)						
Rushing Attempts	James Robinson (164)						
Rushing Yards	James Robinson (767)						
Rushing Touchdowns	James Robinson (8)						
Receptions	Marvin Jones Jr. (64)						
Receiving Yards	Marvin Jones Jr. (698)						
Total Tackles	Myles Jack/Damien Wilson (97)						
Sacks	Josh Allen (5.5)						

TYSON'S TIME

• CB Tyson Campbell has a teamleading nine passes defensed this season, which ranks third among all rookies in the NFL. With one pass defensed on Sunday, Campbell will become the sixth rookie in franchise history to record at least 10 passes defensed.



PASSES DEFENSED, ROOKIES, NFL, 2021

RK.	PLAYER (TEAM)	PASSES DEFENSED	INTS
1.	CB Eric Stokes (G.B.)	14	1
2.	CB Patrick Surtain II (DEN)	12	4
3.	CB Tyson Campbell (JAX)	9	2
	S Jevon Holland (MIA)	9	2
	CB Asante Samuel Jr. (LAC)	9	2

WEEK 17 QUICK HITS

- K Matthew Wright connected on all three of his field goal attempts (21, 40, 45) in Week 16. Wright is 10 of 12 this season and has made nine consecutive field goals.
- RB Dare Ogunbowale carried the ball a team-high 17 times for 57 yards, marking the second-most rushing yards of his career, and one TD against the Jets.
- WR Marvin Jones Jr. posted a team-high eight receptions for 74 yards in Week 16 and leads the team with 64 receptions and 698 receiving yards. With 12 more receptions this season, Jones will tie his single-season career high, which he set in 2020.

2021 SCHEDULE								
Sun., Sept. 12	at Houston Texans	L, 37-21						
Sun., Sept. 19	Denver Broncos	L, 23-13						
Sun., Sept. 26	Arizona Cardinals	L, 31-19						
Thu., Sep. 30	at Cincinnati Bengals	L, 24-21						
Sun., Oct. 10	Tennessee Titans	L, 37-19						
Sun., Oct. 17	Miami Dolphins	W, 23-20						
	BYE WEEK							
Sun., Oct. 31	at Seattle Seahawks	L, 31-7						
Sun., Nov. 7	Buffalo Bills	W, 9-6						
Sun., Nov. 14	at Indianapolis Colts	L, 23-17						
Sun., Nov. 21	San Francisco 49ers	L, 30-10						
Sun., Nov. 28	Atlanta Falcons	L, 21-14						
Sun., Dec. 5	at Los Angeles Rams	L, 37-7						
Sun., Dec. 12	at Tennessee Titans	L, 20-0						
Sun., Dec. 19	Houston Texans	L, 30-16						
Sun., Dec. 26	at New York Jets	L, 26-21						
Sun., Jan. 2	at New England Patriots	1 p.m. (CBS)						
Sun. Jan. 9	Indianapolis Colts	1 p.m. (CBS)						

JAGUARS INFORMATION

PRONUNCIATION GUIDE

ruh-KWELL Ryquell Armstead Távon Austin TAY-von C.J. Beathard BETH-urd K'Lavon Chaisson KAY-luh-von CHASE-on Luke Farrell FAIR-ull Adam Gotsis GOT-sis DUH-von **DaVon** Hamilton Tre Herndon Tray MATTA-sick Ross Matiscik Lerentee McCray luh-ren-TAY Javdon Mickens iav-DON James O'Shaughnessy oh-sean-uh-see DAR-ay OH-gun-buh-WALL-ay Dare Ogunbowale Mekhi Šargent muh-KAI Laviska Shenault Jr. luh-VISK-uh shuh-nault **Dawuane** Smoot duh-WAHN Jay **Tufele** too-FELL-lay Jihad Ward Juh-hodd Kah-HALL-ay WHERE-ing Kahale Warring Andrew Wingard WING-urd

BROADCAST





Andrew Catalon (play-by-play)



James Lofton (analyst)



Sherree Burruss (sideline reporter)





Frank Frangie (play-by-play)



Jeff Lageman (analyst)



Tony Boselli (analyst)



Rick Ballou (sideline reporter)

REGULAR SEASON WEEK 17

Sunday, Jan. 2						
Jacksonville at New England	1 p.m.					
Philadelphia at Washington	1 p.m.					
Miami at Tennessee	1 p.m.					
Tampa Bay at New York Jets	1 p.m.					
Carolina at New Orleans						
Las Vegas at Indianapolis						
Kansas City at Cincinnati	1 p.m.					
New York Giants at Chicago						
Atlanta at Buffalo						
Los Angeles Rams at Baltimore						
Denver at Los Angeles Chargers						
Houston at San Francisco	4:05 p.m.					
Arizona at Dallas						
Detroit at Seattle						
Minnesota at Green Bay						
	5.20 piii ii					

Monday, Jan. 3

PATRIOTS SERIES

Head Coach: Bill Belichick (since 2000 · 253-98, .721)
Regular Season Series: 1-7 (.125)
Postseason Series: 1-4 (.200)
Home Record: 1-3 (.250)
Road Record: 0-4 (.000)

<u>Date</u>	Location	<u>Result</u>	Attendance
Sept. 16, 2018	Jacksonville	W, 31-20	68,527
Jan. 21, 2018	New England (AFC)	L, 24-20	65,878
Sept. 27, 2015	New England	L, 51-17	66,829
Dec. 23, 2012	Jacksonville	L, 23-16	70,251
Dec. 27, 2009	New England	L, 35-7	68,756
Jan. 12, 2008	New England (Div.)	L, 31-20	68,756
Dec. 24, 2006	Jacksonville	L, 24-21	67,164
Jan. 7, 2006	New England (WC)	L, 28-3	68,756
Dec. 14, 2003	New England	L, 27-13	68,436
Jan. 3, 1999	Jacksonville (WC)	W, 25-10	71,139
Dec. 7, 1997	Jacksonville	L, 26-20	73,446
Jan. 12, 1997	New England (AFC)	L, 20-6	60,190
Sept. 22, 1996	New England	L, 28-25 (OT)	59,446

TIMEHOP: THREE YEARS AGO

In Week 2 of the 2018 season, QB Blake Bortles led the Jaguars to a 31-20 victory over New England at TIAA Bank Field. It marked the first win against the Patriots in the regular season in franchise history. Bortles finished the game 29 of 45 for 376 yards and four TDs, including a 61-yard touchdown to WR Dede Westbrook in the fourth quarter.



JAGUARS HONOR ROLL

WR Jamal Agnew AFC Special Teams Player of the Month (September)

K Matthew Wright

AFC Special Teams Player of the Week (Week 6)

DE/OLB Josh Allen

AFC Defensive Player of the Week (Week 9) Nickelodeon Valuable Player (Week 9)

JAGUARS MEDIA INFORMATION

The Jaguars media website is NFLOMG.com. Please follow the link and click on the Jaguars logo to access the page. For customized access to the NFLOMG site, please utilize the username "jaguarsmedia" with the password "jaguarsmedia."

For real-time news, game updates and a variety of other information on the Jacksonville Jaguars, follow the Jaguars PR department on Twitter: @JaguarsPR.



JAGUARS IN THE COMMUNITY

LIGHTS ON!

On Wednesday, Dec. 22, the Jacksonville Jaguars announced a partnership with the Jacksonville Sherriff's Office introducing the Lights On! initiative, a community-driven program that offers repair vouchers instead of traffic tickets and provides a way to build relationships between police departments and the communities they serve.

"Instead of punishing drivers for broken lights, we can fix the mechanical issue and mitigate what often becomes a downward spiral for community members in need. We are giving officers a new tool on their duty belt that creates a positive interaction, especially needed in these tense times, "explained Don Samuels, CEO and founder of Lights On!

Statistically, traffic stops are among the most dangerous encounters that a police officer can have, and Lights On! works to put a positive spin on it.

"An officer can come back and instead of a ticket where they're going to lose money and on top of that have the expense of the repair, they're getting a way to pay to have the vehicle fixed," said Assistant Police Chief Paul Restivo of the JSO Community Engagement Division." Everywhere this program has been implemented it's turned into a positive for the person and the police officer to have that kind of interaction."

Lights On! was founded after the death of Philando Castile in Minnesota in 2016. Jaguars Chief Community Impact Officer Whitney Meyer will lead the program in an effort to build upon the Jaguars Inspire Change initiative that promotes equality by creating a greater, more positive human connection between police officers and the communities they serve.

"This program allows police officers and citizens to engage in a positive way," said Meyer, who recalled being pulled over for a burned-out headlight herself some years ago. "We know a traffic stop usually comes with some anxiety and it can be costly, but in this case they're leaving with a voucher and going to a local business to get a repair and it won't cost them anything. Plus, there is now a chance to reflect on the positive encounter with family and friends and probably the shop owner, and the word will get out which is good for everyone involved. In a very simple way, this effort will build and grow and bring about meaningful and tangible change and that's what we're about."







HOLIDAY DONATION

Jaguars OL Brandon Linder, OL Tyler Shatley and P Logan Cooke joined together to purchase toys to be delivered to patients spending the holidays at Wolfson Children's Hospital and Ronald McDonald House.





KEY CONNECTIONS

	COLLEGE CONNECTIONS	
JACKSONVILLE JAGUARS		NEW ENGLAND PATRIOTS
DT Malcom Brown (2012-14)	Y	S Adrian Phillips (2010-13)
OL Cam Robinson (2014-16)	Ø	RB Damien Harris (2015-18)
DE/OLB K'Lavon Chaisson (2017-19)	LSU	DL Davon Godchaux (2014-17)
DT DaVon Hamilton (2015-19), TE Luke Farrell (2017-20)	or the second second	CB Shaun Wade (2018-20)
QB C.J. Beathard (2013-16)	⊗	DL Carl Davis Jr. (2011-14)
DL Jihad Ward (2014-15), DL Dawuane Smoot (2013-16)	I	OL Ted Karras (2012-14)
S Rudy Ford (2014-17), S Daniel Thomas (2016-19)	A	QB Jarrett Stidham (2017-18)
OL Walker Little (2017-20)	\$	P Jake Bailey (2015-18)
CB Tre Herndon (2014-17)	*	CB Joejuan Williams (2016-18)
DL Adam Gotsis (2011-14)	G r	OL Shaq Mason (2011-14)
OL Will Richardson Jr. (2014-16)		WR Jakobi Meyers (2015-18)

DB (2018-19)

IACIIA	RS CONNECTIONS TO PATRIOT	O.
71//16/11//		n

Player	Prev. position
DT Malcom Brown	DT (2015-18)
TE Jacob Hollister	TE (2017-18)
PATRIOTS CONNECTION	DNS TO JAGUARS
Player	Prev. position
DT Daniel Ekuale	DT (2020)
DL Carl Davis Jr.	DL (2019)

JAGUARS CONNECTIONS TO MASSACHUSETTS

Coach							Hometown		
_			_				_		

Defensive Coordinator Joe Cullen	Quincy
PATRIOTS CONNECTIONS TO FLORIDA	
Player	Hometown
WR Nelson Agholor	Tampa
CB J.C. Jackson	Immokalee
QB Mac Jones	Jacksonville
TE Jonnu Smith	Ocala
CB Shaun Wade	Jacksonville
OL Isaiah Wynn	t. Petersburg



Patriots QB Mac Jones grew up in Jacksonville and attended The Bolles School, located 8 miles from TIAA Bank Field. In 2016, Jones passed for 1,532 yards and 29 touchdowns and led Bolles to a state championship.

ROSTER FACTS

Oldest Jaguars Player: WR Marvin Jones Jr. (3/12/1990), 31

Youngest Jaguars Player: S Andre Cisco (3/23/2000), 21

Heaviest Jaguars Player: OL Andrew Norwell, 340lbs **Lightest Jaguars Player**: WR Jaydon Mickens, 170lbs

Tallest Jaguars Player: OL Walker Little, 6'7"
Shortest Jaguars Player: WR Tavon Austin, 5'8"

Most Seasons with the Jaguars: OL Brandon Linder, OL Tyler Shatley, 8

Most NFL Seasons: WR Marvin Jones Jr., 10

College with the Most Jaquars: Ohio State, Miami (Fla.), Florida, 3

Drafted by Jaguars: 18

Home State to the Most Jaguars Players: Florida, 7



Jaguars DT Malcom Brown was originally drafted by New England in the first round (32nd overall) of the 2015 NFL Draft. Brown played with the Patriots from 2015-18 and started 41 games. He tallied 186 tackles, including 14 tackles for loss and 8.5 sacks. Brown won two Super Bowls with New England (Super Bowl LI and Super Bowl LIII).

KEY COACHING CONNECTION

Jaguars Defensive Coordinator Joe Cullen was born in Quincy, Mass. Cullen played nose guard at the University of Massachusetts from 1986-89, where he was a team captain and a three-time all-conference honoree. In 1990, Cullen served as the running back coach at UMass before becoming the defensive line coach in 1991. Cullen spent two seasons coaching at UMass.



DB Cody Davis

INTERIM HC DARRELL BEVELL & GM TRENT BAALKE



DARRELL BEVELL INTERIM HEAD COACH

Darrell Bevell is in his 21st season in the NFL coaching ranks and his first with the Jaguars. Bevell served as offensive coordinator for the first 14 weeks of the season before being promoted to interim head coach on December 16.

Bevell most recently served as interim head coach/offensive coordinator for the Detroit Lions. In his two seasons with the Lions, Bevell helped guide the Lions offensive attack which ranked 10th in passing yards per game in both 2019 (243.8) and 2020 (256.5). In 2019, he coached four different running backs who accumulated at least 200 rushing yards apiece, which sat atop the NFL charts. He took over as interim head coach for the last five games of the 2020 season.

Leading the Seattle Seahawks' offense from 2011-17, Bevell helped guide the team to five playoff appearances, three NFC West championships, two NFC Conference titles and one Super Bowl championship (XLVIII) in that span. Eight different offensive players combined for 17 Pro Bowl selections under Bevell, two players earned First-Team AP All-Pro honors under his guidance, and the team ranked second in the NFL with a point differential of +741.

Under Bevell's tutelage, QB Russell Wilson accounted for the most wins (65), highest passer rating (98.8), third-best interception rate (1.98), fourth-most passing touchdowns (161), fifth-highest completion percentage (64.04) and sixth-most passing yards (22,176) that a quarterback has ever totaled in his first six seasons in NFL history.

Prior to joining the Seahawks, Bevell served as the Minnesota Vikings offensive coordinator from 2006-10. He helped lead the club to two playoff appearances, two NFC North titles and one NFC Championship game appearance. Eight different offensive players combined for 15 Pro Bowl selections under Bevell, and two players combined for five First-Team AP All-Pro honors under his guidance.

RB Adrian Peterson played his first four NFL seasons under Bevell and rushed for at least 1,200 yards and 10 touchdowns each year. His 52 rushing touchdowns through four seasons are tied for fifth in NFL history while his 5,782 rushing yards are the sixth-most through a player's first four seasons. Peterson set an NFL record by gaining 296 rushing yards in a single game in 2007.

Bevell received his NFL start with the Green Bay Packers in 2000 and served in various roles with the team through the 2005 season, including quarterbacks coach in his last three years. In 2005, Green Bay led the NFL in completions (383) and attempts (626) and set a team record in both categories. In 2004, the Packers set a team record with 4,449 net passing yards and finished third in the NFL in total offense. In 2003, Brett Favre led the NFL with 32 touchdown passes.

Bevell entered the coaching ranks at Westmar University in Lemars, lowa in 1996, where he worked as the passing game coordinator and quarterbacks coach. He moved on to lowa State in 1997 as a graduate assistant and then the University of Connecticut for two seasons in 1998-99 as the wide receivers coach. In 1998, the Huskies posted a 10-3 record and a school-record 461 points, won the Atlantic-10 Conference North Division title and advanced to the Division I-AA playoff quarterfinals.

A four-year starting quarterback at the University of Wisconsin from 1992-95, Bevell left Madison as the school's all-time leading passer with 19 team records and a pair of Big Ten marks. As a sophomore in 1993, Bevell helped the school defeat UCLA in the Rose Bowl and clinch a share of the Big Ten championship for the first time since 1962. His 67.8 completion percentage stood as a conference record until 2010.

After redshirting in 1989 as a freshman at Northern Arizona, Bevell went on a two-year Mormon mission in Cleveland from 1990-91.

A native of Yuma, Ariz., Bevell and his wife, Tammy, have three daughters, Kylie, Morgan and Hailey.

TRENT BAALKE

GENERAL MANAGER



Trent Baalke was hired as the Jaguars general manager on Jan. 21, 2021.

"Trent Baalke has had success at virtually every level of football, notably so as a general manager who shrewdly and quickly built an NFL conference championship organization and team," said Jacksonville Jaguars Owner Shad Khan. "That experience inspired us to recruit Trent to Jacksonville a year ago to serve as our director of player personnel and is one of many reasons why we are naming Trent as the new general manager of the Jacksonville Jaguars. Trent thoroughly knows the NFL and the dynamics of today's game and has an exceptional eye for talent."

He originally joined the Jaguars in February 2020 as the team's director of player personnel before being named the interim general manager on Nov. 29, 2020. Prior to arriving in Jacksonville, Baalke spent 12 seasons with the San Francisco 49ers, rising from the ranks of western region scout (2005-07) to director of player personnel (2008-09) to vice president of player personnel (2010) to general manager (2011-16). He was named Executive of the Year following the 2011 season by the Pro Football Writers of America and Pro Football Weekly after transforming a 6-10 team into a 13-3 team in his first season as general manager with San Francisco.

During Baalke's tenure in the Bay Area, the 49ers appeared in three consecutive NFC Championship games (2011-13) and Super Bowl XLVII, while tallying a 5-3 postseason record. After Baalke began overseeing all player acquisitions in 2010, six acquired players accounted for nine All-Pro selections while eight of those players earned Pro Bowl honors. Overall, the 49ers produced 24 All-Pro selections and 35 Pro Bowl nods from 2010-16.

He spent four years with the Washington Football Team's scouting staff where he served as the college scouting coordinator in his final season. From 2001-03, he served as Washington's national scout. Baalke started his NFL career as a personnel scout with the New York Jets from 1998-2000.

Prior to his NFL career, Baalke worked as a defensive line and strength and conditioning coach at South Dakota State from 1990-95 before working as the athletic director at Shanley High School in Fargo, N.D., in 1996 and 1997. He began his coaching career as a graduate assistant at North Dakota State in 1989 helping the team finish with a 14-0 record and Division II National Championship.

The Rosendale, Wis. native earned a bachelor's degree in health and physical education at Bemidji State (Minn.) where he played outside linebacker and was an All-Northern Sun Conference and All-Midwest Region honoree. He and his wife, Beth, have two daughters, Katy and Cassie.

ASSISTANT COACHES



Charlie Strong
Title: Asst. Head Coach/Inside LBs Coach

NFL Experience: 1 | Jaguars Experience: 1 Last Position: Defensive Analyst (Alabama)

• In his first season as an NFL coach after a 38-year career in college football that included head coaching stints at Louisville (2010-13), Texas (2014-16) and South Florida (2017-19). He most recently served as a defensive analyst at Alabama in 2020 helping the Crimson Tide win the College Football Playoff national championship.



Joe Cullen

Title: Defensive Coordinator

NFL Experience: 15 | Jaguars Experience: 1 Last Position: Defensive Line Coach (Ravens)

• Has 32 years of coaching experience, including 14 years in the NFL with five different teams: Baltimore, Tampa Bay, Cleveland, Jacksonville (defensive line coach - 2010-12) and Detroit... Ravens allowed second-fewest rushing yards per game (97.1) and created the thrid-most takeaways (126) in the NFL during his time in Baltimore



Brian Schottenheimer

Title: Passing Game Coordinator

NFL Experience: 21 | Jaguars Experience: 1 Last Position: Offensive Coordinator (Seahawks)

• He most recently served as offensive coordinator for the Seattle Seahawks for three seasons and brings with him 24 years of coaching experience, including 21 seasons in the NFL and 12 as an offensive coordinator. While with Seattle, Schottenheimer helped lead the Seahawks to three consecutive postseason appearances.

POSITION COACHES



Chris Ash Defensive Backs Coach - Safeties



Joe DannaDefensive Backs
Coach - Nickels



Tosh Lupoi Defensive Line Coach



Tim Walton Secondary Coach -Corners



Zachary Orr Outside Linebackers Coach



Tyler Bowen Tight Ends Coach



Sanjay Lal Wide Receivers Coach



Bernie Parmalee Running Backs Coach



George WarhopOffensive Line
Coach



Nick Sorensen Special Teams Coordinator



Carlos Polk Special Teams Assistant

PLAYER NOTES

TREVOR TIME

QB Trevor Lawrence has completed 319-of-543 attempts for 3,225 yards and nine TDs this season. Lawrence's 319 completions are the most among NFL rookie quarterbacks this season.

COMPLETIONS AND PASSING YARDS, ROOKIE QUARTERBACKS, 2021

RK.	PLAYER (TEAM)	COMPLETIONS	PASS YARDS
1.	QB Trevor Lawrence (JAX)	319	3,225
2.	QB Mac Jones (N.E.)	310	3,313
3.	QB Davis Mills (HOU)	219	2,200
4.	QB Zach Wilson (NYJ)	187	2,013
5.	QB Justin Fields (CHI)	159	1,870

Lawrence's 319 completions are the most in franchise history among rookie quarterbacks, while his 3,225 passing yards rank second.

COMPLETIONS, ROOKIE QUARTERBACKS, FRANCHISE HISTORY

RK.	PLAYER	GAMES	COMPLETIONS
1.	QB Trevor Lawrence (2021)	15	319
2.	QB Gardner Minshew II (2019)	14	285
3.	QB Blake Bortles (2014)	14	280
4.	QB Byron Leftwich (2003)	15	239
5.	QB Blaine Gabbert (2011)	15	210

PASSING YARDS, ROOKIE QUARTERBACKS, FRANCHISE HISTORY

RK.	PLAYER	GAMES	PASSING YDS.
1.	QB Gardner Minshew II (2019)	14	3,271
2.	QB Trevor Lawrence (2021)	15	3,225
3.	QB Blake Bortles (2014)	14	2,908
4.	QB Byron Leftwich (2003)	15	2,819
5.	QB Blaine Gabbert (2011)	15	2,214

Lawrence is one of four quarterbacks in the NFL with 3,000-plus passing yards and 300-plus rushing yards this season.

QUARTERBACKS WITH 3,000 PASSING YARDS AND 300+ RUSHING YARDS, 2021, NFL

PLAYER (TEAM)	PASS YDS	RUSH YDS
QB Patrick Mahomes (K.C.)	4,310	302
QB Josh Allen (BUF)	4,048	619
QB Kyler Murray (ARI)	3,284	344
QB Trevor Lawrence (JAX)	3,225	301



MAGNIFICENT MARVIN

WR Marvin Jones Jr. posted eight receptions for 74 yards in Week 16 at the Jets. It marked his 112th consecutive game with at least one reception, the fifth-longest active streak in the NFL.

MOST CONSECUTIVE GAMES WITH A RECEPTION, ACTIVE STREAKS, NFL

RK.	PLAYER (TEAMS)	YEAR (S)	GAMES
1.	WR Antonio Brown (PIT/N.E./T.B.)	2010-21	142
2.	WR DeAndre Hopkins (HOU/ARI)	2013-21	136
3.	TE Travis Kelce (K.C.)	2014-21	124
4.	WR Jarvis Landry (CLE)	2014-21	121
5.	WR Marvin Jones Jr. (CIN/DET/JAX)	2013-21	112

During Jones' 112-game streak, he has recorded 469 receptions for 6,477 yards and 53 TDs. Jones has caught passes from seven different quarterbacks, including 64 from QB Trevor Lawrence.

MARVIN JONES JR., OCT. 6, 2013-DEC. 26, 2021, RECEPTIONS BY QUARTERBACK

QUARTERBACK	TEAM (YEAR)	COMPLETIONS TO JONES
Trevor Lawrence	Jacksonville (2021)	64
Chase Daniel	Detroit (2020)	13
Jeff Driskel	Detroit (2020)	14
David Blough	Detroit (2019)	6
Matthew Stafford	Detroit (2016-20)	263
A.J. McCarron	Cincinnati (2015)	18
Andy Dalton	Cincinnati (2013-15)	91

Since 2013, Jones has caught 53 TDs, the seventh-most among wide receivers in the NFL during that span.

RECEIVING TDS, NFL WIDE RECEIVERS. 2013-21

RK.	PLAYER (TEAMS)	RECEIVING TDS
1.	WR Antonio Brown (PIT/N.E./T.B.)	76
2.	WR Mike Evans (T.B.)	72
3.	WR Davante Adams (G.B.)	72
4.	WR DeAndre Hopkins (HOU/ARI)	68
5.	WR Tyreek Hill (K.C.)	56
6.	WR Odell Beckham Jr. (NYG/CLE/LAR)	55
7.	WR Marvin Jones Jr. (CIN/DET/JAX)	53
8.	WR A.J. Green (CIN/ARI)	50

TREADWELL'S STREAK

WR Laquon Treadwell caught four passes for 54 yards in Week 16 at the Jets. It marked his fifth consecutive game with at least 50 yards receiving, the fourth-longest active streak in the NFL. Treadwell has caught 22 receptions for 294 yards during his active streak (Nov. 14-Dec. 26, 2021).

CONSECUTIVE GAMES WITH 50+ RECEIVING YARDS, ACTIVE STREAKS, NFL

RK.	PLAYER (TEAM)	YDS	GAMES
1.	WR Cooper Kupp (LAR)	1,800	16
2.	TE Mark Andrews (BAL)	627	7
3.	WR Jaylen Waddle (MIA)	528	6
4.	WR Laquon Treadwell (JAX)	294	5



PLAYER NOTES

CAMPBELL'S COVERAGE

CB Tyson Campbell recorded seven total tackles, including four solo stops, in Week 16 at the Jets. Campbell is one of four rookie cornerbacks to record at least two INTs this season and is tied for the second-most picks among rookies in the NFL.

ROOKIES WITH 2+ INTS, NFL, 2021

RK.	PLAYER (TEAM)	INTS
1	CB Patrick Surtain II (DEN)	4
2.	CB Tyson Campbell (JAX)	2
	CB Paulson Adebo (N.O.)	2
	S Jevon Holland (MIA)	2
	LB Ernest Jones (DET)	2
	CB Asante Samuel Jr. (LAC)	2
	S Caden Sterns (DEN)	2

Campbell's nine passes defensed this season are tied for the third-most in the NFL among rookies.

PASSES DEFENSED, ROOKIES, NFL, 2021

RK.	PLAYER (TEAM)	PASSES DEFENSED
1	CB Eric Stokes (G.B.)	14
2.	CB Patrick Surtain II (DEN)	12
3.	CB Tyson Campbell (JAX)	9
	S Jevon Holland (MIA)	9
	CR Asanta Samuel Ir (LAC)	Q

PASSES DEFENSED, FIRST 13 CAREER GAMES, FRANCHISE HISTORY

RK.	PLAYER	INTS	PASSES DEFENSED
1.	CB Fernando Bryant (1999)	2	13
2.	CB Derek Cox (2009)	3	10
3.	CB Tyson Campbell (2021)	2	9
	S Rashean Mathis (2003)	2	9
	S Reggie Nelson (2007)	4	9

44 77 NOTE THE QUOTE: ON TYSON CAMPBELL

"He continues to get better every week and I think he has done a great job. The coaches, Coach [Tim] Walton and Coach [Joe] Danna are doing a great job with those guys back there. So, we're really excited about where he's going."

- Defensive Coordinator Joe Cullen



HASTA LA VISKA

WR Laviska Shenault Jr. is one of four players (Allen Hurns, Allen Robinson and Pete Mitchell) in team history to post at least 500 receiving yards in each of their first two seasons in the NFL.

Shenault's 114 receptions are the third-most by a Jaguars player through their first 28 games.

RECEPTIONS, FIRST 28 CAREER GAMES, FRANCHISE HISTORY

RK.	PLAYER (YEARS)	RECEPTIONS	RECEIVING YARDS
1.	WR Allen Robinson (2014-15)	137	2,074
2.	WR Dede Westbrook (2017-19)	116	1,283
3.	WR Laviska Shenault Jr. (2020-21)	114	1,144
4.	WR Mike Thomas (2009-10)	107	1,165
5.	WR Allen Hurns (2014-15)	102	1,540

WRIGHT MAN FOR THE JOB


K Matthew Wright has connected on four field goals of 50-plus yards since being signed to the Jaguars active roster prior to Week 6. In Week 10 at Indianapolis, Wright converted a career-long 56-yard field goal. Wright is one of seven kickers in the NFL to make at least four 50-plus yard field goals since Week 6.

50-PLUS YARD FIELD GOALS, WEEKS 6-16 NFL, 2021

RK.	PLAYER	GAMES	50-PLUS FGS
1	K Evan McPherson (CIN)	10	7
2.	K Chris Boswell (PIT)	10	5
	K Harrison Butker (K.C.)	9	5
4.	K Matthew Wright (JAX)	10	4
	K Justin Tucker (BAL)	10	4
	K Matt Prater (ARI)	10	4
	K Ka'imi Fairbairn (HOU)	9	4
	K Daniel Carlson (L.V.)	7	3

NOTE TO KNOW: WRIGHT DOWN THE MIDDLE

K Matthew Wright connected on all three of his field goal attempts (21, 40, 45) in Week 16 at the Jets. Wright is 10 of 12 this season and has made nine consecutive field goals.



TEAM RANKINGS

	AMERIC.	AN FOOTBALL (CONFERENCE			
		OFFENSE		TOTAL	DEFENSE	- D. 66
Baltimore Ravens	TOTAL 3 [382.13]	RUSH 4 [137.67]	PASS 6 [244.47]	TOTAL 13 [366.07]	RUSH *1 [85.60]	PASS 16 [280.47]
Buffalo Bills		6 [120.40]	4 [260.80]	*1 [287.93]	8 [114.80]	*1 [173.13]
Cincinnati Bengals		10 [106.87]	5 [259.00]	8 [344.93]	3 [92.13]	15 [252.80]
Cleveland Browns		2 [144.87]	15 [200.67]	4 [321.00]	5 [105.87]	4 [215.13]
Denver Broncos		7 [116.73]	11 [212.27]	3 [320.87]	6 [110.20]	3 [210.67]
Houston Texans		16 [84.80]	16 [192.00]	15 [380.93]	14 [141.27] T	
ndianapolis Colts	7 [360.40]	*1 [154.93]	12 [205.47]	9 [346.00]	7 [111.20]	10 [234.80]
Jacksonville Jaguars	15 [308.00]	11 [104.93]	13 [203.07]	10 [353.20]	12 [123.47]	8 [229.73]
Kansas City Chiefs	*1 [396.13]	8 [111.00]	*1 [285.13]	11 [362.20]	10 [116.53]	12 [245.67]
_as Vegas Raiders		13 [90.53]	3 [276.93]	6 [335.33]	9 [115.73]	5 [219.60]
Los Angeles Chargers		9 [109.67]	2 [280.53]	12 [363.80]	13 [140.27]	6 [223.53]
Miami Dolphins	= = =	15 [86.60]	8 [224.40]	7 [336.73]	4 [102.33]	9 [234.40]
New England Patriots		5 [122.40]	9 [221.47]	2 [315.47]	11 [121.80]	2 [193.67]
New York Jets		12 [97.93]	10 [220.80]	16 [391.27]	14 [141.27] T	
Pittsburgh Steelers		14 [87.60]	7 [228.93]	14 [368.40]	16 [142.73]	7 [225.67]
Tennessee Titans		3 [138.80]	14 [201.80]	5 [333.20]	2 [86.67]	13 [246.53]
	NATION	AL FOOTBALL C	UNFERENCE		DEEENCE	
	TOTAL	OFFENSE RUSH	PASS	TOTAL	DEFENSE RUSH	PASS
Arizona Cardinals	4 [376.53]	5 [122.07]	5 [254.47]	4 [324.33]	8 [113.67]	3 [210.67]
Atlanta Falcons	11 [309.47]	16 [86.20]	8 [223.27]	12 [364.93]	12 [120.93]	12 [244.00]
Carolina Panthers	= =	10 [109.60]	14 [196.13]	*1 [300.80]	11 [118.47]	*1 [182.33]
Chicago Bears	12 [308.00]	4 [122.73]	16 [185.27]	5 [326.53]	13 [124.13]	2 [202.40]
Oallas Cowboys		2 [126.87]	2 [282.67]	10 [350.20]	7 [109.47]	9 [240.73]
Detroit Lions		9 [112.80]	11 [202.07]	13 [372.07]	15 [127.27]	13 [244.80]
Green Bay Packers		12 [106.93]	6 [250.13]	7 [331.27]	10 [115.27]	6 [216.00]
os Angeles Rams		13 [103.07]	3 [276.07]	9 [339.13]	3 [96.93]	11 [242.20]
Innesota Vikings		6 [119.93]	4 [255.47]	15 [379.00]	16 [130.53]	14 [248.47]
lew Orleans Saints		8 [114.87]	15 [187.00]	8 [331.67]	2 [95.93]	7 [235.73]
lew York Giants	15 [303.47]	15 [95.53]	10 [207.93]	11 [363.87]	14 [125.33]	8 [238.53]
Philadelphia Eagles	7 [364.93]	*1 [163.20]	12 [201.73]	3 [320.20]	5 [104.60]	5 [215.60]
San Francisco 49ers	6 [368.13]	3 [123.73]	7 [244.40]	2 [318.87]	6 [107.33]	4 [211.53]
Seattle Seahawks	14 [305.20]	11 [107.13]	13 [198.07]	16 [385.53]	9 [114.60]	16 [270.93]
Tampa Bay Buccaneers		14 [101.60]	*1 [300.00]	6 [329.60]	*1 [87.53]	10 [242.07]
Washington Football Team		7 [116.07]	9 [208.27]	14 [373.40]	4 [104.20]	15 [269.20]
	NATIO	ONAL FOOTBAL	L LEAGUE		DEFENCE	
	TOTAL	OFFENSE RUSH	PASS	TOTAL	DEFENSE RUSH	PASS
Arizona Cardinals		10 [122.07]	10 [254.47]	8 [324.33]	15 [113.67]	5 [210.67]
Atlanta Falcons		31 [86.20]	16 [223.27]	24 [364.93]	22 [120.93]	23 [244.00]
Baltimore Ravens		5 [137.67]	12 [244.47]	25 [366.07]	*1 [85.60]	32 [280.47]
Buffalo Bills		11 [120.40]	7 [260.80]	*1 [287.93]	17 [114.80]	*1 [173.13]
Carolina Panthers		19 [109.60]	29 [196.13]	2 [300.80]		
Chicago Bears					211118.4/1	21182.331
illedu Dedi S	26 [308.00]	T 8 [122.73]	32 [185.27]		21 [118.47] 25 [124.13]	2 [182.33] 4 [202.40]
		T 8 [122.73] 22 [106.87]	32 [185.27] 8 [259.00]	9 [326.53] 17 [344.93]	25 [124.13] 4 [92.13]	
Cincinnati Bengals				9 [326.53]	25 [124.13]	4 [202.40] 29 [252.80]
Cincinnati Bengals	12 [365.87] 16 [345.53] *1 [409.53]	22 [106.87] 3 [144.87] 6 [126.87]	8 [259.00] 27 [200.67] 3 [282.67]	9 [326.53] 17 [344.93] 7 [321.00] 19 [350.20]	25 [124.13] 4 [92.13] 10 [105.87] 12 [109.47]	4 [202.40] 29 [252.80] 8 [215.13] 20 [240.73]
Cincinnati Bengals	12 [365.87] 16 [345.53]	22 [106.87] 3 [144.87]	8 [259.00] 27 [200.67]	9 [326.53] 17 [344.93] 7 [321.00] 19 [350.20] 6 [320.87]	25 [124.13] 4 [92.13] 10 [105.87]	4 [202.40] 29 [252.80] 8 [215.13]
Cincinnati Bengals	12 [365.87] 16 [345.53] *1 [409.53] 19 [329.00]	22 [106.87] 3 [144.87] 6 [126.87] 13 [116.73] 16 [112.80]	8 [259.00] 27 [200.67] 3 [282.67] 19 [212.27] 24 [202.07]	9 [326.53] 17 [344.93] 7 [321.00] 19 [350.20] 6 [320.87] 27 [372.07]	25 [124.13] 4 [92.13] 10 [105.87] 12 [109.47] 13 [110.20] 27 [127.27]	4 [202.40] 29 [252.80] 8 [215.13] 20 [240.73] 5 [210.67] 24 [244.80]
Cincinnati Bengals	12 [365.87] 16 [345.53] *1 [409.53] 19 [329.00] 23 [314.87] 15 [357.07]	22 [106.87] 3 [144.87] 6 [126.87] 13 [116.73] 16 [112.80] 21 [106.93]	8 [259.00] 27 [200.67] 3 [282.67] 19 [212.27] 24 [202.07] 11 [250.13]	9 [326.53] 17 [344.93] 7 [321.00] 19 [350.20] 6 [320.87]	25 [124.13] 4 [92.13] 10 [105.87] 12 [109.47] 13 [110.20]	4 [202.40] 29 [252.80] 8 [215.13] 20 [240.73] 5 [210.67] 24 [244.80] 10 [216.00]
Cincinnati Bengals	12 [365.87] 16 [345.53] *1 [409.53] 19 [329.00] 23 [314.87] 15 [357.07] 32 [276.80]	22 [106.87] 3 [144.87] 6 [126.87] 13 [116.73] 16 [112.80] 21 [106.93] 32 [84.80]	8 [259.00] 27 [200.67] 3 [282.67] 19 [212.27] 24 [202.07] 11 [250.13] 30 [192.00]	9 [326.53] 17 [344.93] 7 [321.00] 19 [350.20] 6 [320.87] 27 [372.07] 11 [331.27] 30 [380.93]	25 [124.13] 4 [92.13] 10 [105.87] 12 [109.47] 13 [110.20] 27 [127.27] 18 [115.27] 30 [141.27] T	4 [202.40] 29 [252.80] 8 [215.13] 20 [240.73] 5 [210.67] 24 [244.80] 10 [216.00] 19 [239.67]
Cincinnati Bengals Cleveland Browns Dallas Cowboys Denver Broncos Detroit Lions Deren Bay Packers Jouston Texans Indianapolis Colts	12 [365.87] 16 [345.53] *1 [409.53] 19 [329.00] 23 [314.87] 15 [357.07] 32 [276.80] 14 [360.40]	22 [106.87] 3 [144.87] 6 [126.87] 13 [116.73] 16 [112.80] 21 [106.93] 32 [84.80] 2 [154.93]	8 [259.00] 27 [200.67] 3 [282.67] 19 [212.27] 24 [202.07] 11 [250.13] 30 [192.00] 22 [205.47]	9 [326.53] 17 [344.93] 7 [321.00] 19 [350.20] 6 [320.87] 27 [372.07] 11 [331.27] 30 [380.93] 18 [346.00]	25 [124.13] 4 [92.13] 10 [105.87] 12 [109.47] 13 [110.20] 27 [127.27] 18 [115.27] 30 [141.27] T 14 [111.20]	4 [202.40] 29 [252.80] 8 [215.13] 20 [240.73] 5 [210.67] 24 [244.80] 10 [216.00] 19 [239.67] 16 [234.80]
cincinnati Bengals	12 [365.87] 16 [345.53] *1 [409.53] 19 [329.00] 23 [314.87] 15 [357.07] 32 [276.80] 14 [360.40] 26 [308.00]	22 [106.87] 3 [144.87] 6 [126.87] 13 [116.73] 16 [112.80] 21 [106.93] 32 [84.80] 2 [154.93] T 23 [104.93]	8 [259.00] 27 [200.67] 3 [282.67] 19 [212.27] 24 [202.07] 11 [250.13] 30 [192.00] 22 [205.47] 23 [203.07]	9 [326.53] 17 [344.93] 7 [321.00] 19 [350.20] 6 [320.87] 27 [372.07] 11 [331.27] 30 [380.93] 18 [346.00] 20 [353.20]	25 [124.13] 4 [92.13] 10 [105.87] 12 [109.47] 13 [110.20] 27 [127.27] 18 [115.27] 30 [141.27] T 14 [111.20] 24 [123.47]	4 [202.40] 29 [252.80] 8 [215.13] 20 [240.73] 5 [210.67] 24 [244.80] 10 [216.00] 19 [239.67] 16 [234.80] 14 [229.73]
Cincinnati Bengals Cleveland Browns Dallas Cowboys Denver Broncos Detroit Lions Green Bay Packers Houston Texans Indianapolis Colts Dacksonville Jaguars Cansas City Chiefs	12 [365.87] 16 [345.53] *1 [409.53] 19 [329.00] 23 [314.87] 15 [357.07] 32 [276.80] 14 [360.40] 26 [308.00] 3 [396.13]	22 [106.87] 3 [144.87] 6 [126.87] 13 [116.73] 16 [112.80] 21 [106.93] 32 [84.80] 2 [154.93] 7 23 [104.93] 17 [111.00]	8 [259.00] 27 [200.67] 3 [282.67] 19 [212.27] 24 [202.07] 11 [250.13] 30 [192.00] 22 [205.47] 23 [203.07] 2 [285.13]	9 [326.53] 17 [344.93] 7 [321.00] 19 [350.20] 6 [320.87] 27 [372.07] 11 [331.27] 30 [380.93] 18 [346.00] 20 [353.20] 21 [362.20]	25 [124.13] 4 [92.13] 10 [105.87] 12 [109.47] 13 [110.20] 27 [127.27] 18 [115.27] 30 [141.27] T 14 [111.20] 24 [123.47] 20 [116.53]	4 [202.40] 29 [252.80] 8 [215.13] 20 [240.73] 5 [210.67] 24 [244.80] 10 [216.00] 19 [239.67] 16 [234.80] 14 [229.73] 25 [245.67]
cincinnati Bengals Cleveland Browns Cleveland Browns Clallas Cowboys Clever Broncos Cleverit Lions Cereorit Lions Cleverit Lio	12 [365.87] 16 [345.53] *1 [409.53] 19 [329.00] 23 [314.87] 15 [357.07] 32 [276.80] 14 [360.40] 26 [308.00] 3 [396.13] 11 [367.47]	22 [106.87] 3 [144.87] 6 [126.87] 13 [116.73] 16 [112.80] 21 [106.93] 32 [84.80] 2 [154.93] 7 23 [104.93] 17 [111.00] 28 [90.53]	8 [259.00] 27 [200.67] 3 [282.67] 19 [212.27] 24 [202.07] 11 [250.13] 30 [192.00] 22 [205.47] 23 [203.07] 2 [285.13] 5 [276.93]	9 [326.53] 17 [344.93] 7 [321.00] 19 [350.20] 6 [320.87] 27 [372.07] 11 [331.27] 30 [380.93] 18 [346.00] 20 [353.20] 21 [362.20] 14 [335.33]	25 [124.13] 4 [92.13] 10 [105.87] 12 [109.47] 13 [110.20] 27 [127.27] 18 [115.27] 30 [141.27] T 14 [111.20] 24 [123.47] 20 [116.53] 19 [115.73]	4 [202.40] 29 [252.80] 8 [215.13] 20 [240.73] 5 [210.67] 24 [244.80] 10 [216.00] 19 [239.67] 16 [234.80] 14 [229.73] 25 [245.67] 11 [219.60]
cincinnati Bengals Cleveland Browns Cleveland Company	12 [365.87] 16 [345.53] *1 [409.53] 19 [329.00] 23 [314.87] 15 [357.07] 32 [276.80] 14 [360.40] 26 [308.00] 3 [396.13] 11 [367.47] 4 [390.20]	22 [106.87] 3 [144.87] 6 [126.87] 13 [116.73] 16 [112.80] 21 [106.93] 32 [84.80] 2 [154.93] 7 23 [104.93] 17 [111.00] 28 [90.53] 18 [109.67]	8 [259.00] 27 [200.67] 3 [282.67] 19 [212.27] 24 [202.07] 11 [250.13] 30 [192.00] 22 [205.47] 23 [203.07] 2 [285.13] 5 [276.93] 4 [280.53]	9 [326.53] 17 [344.93] 7 [321.00] 19 [350.20] 6 [320.87] 27 [372.07] 11 [331.27] 30 [380.93] 18 [346.00] 20 [353.20] 21 [362.20] 14 [335.33] 22 [363.80]	25 [124.13] 4 [92.13] 10 [105.87] 12 [109.47] 13 [110.20] 27 [127.27] 18 [115.27] 30 [141.27] T 14 [111.20] 24 [123.47] 20 [116.53] 19 [115.73] 29 [140.27]	4 [202.40] 29 [252.80] 8 [215.13] 20 [240.73] 5 [210.67] 24 [244.80] 10 [216.00] 19 [239.67] 16 [234.80] 14 [229.73] 25 [245.67] 11 [219.60] 12 [223.53]
cincinnati Bengals	12 [365.87] 16 [345.53] *1 [409.53] 19 [329.00] 23 [314.87] 15 [357.07] 32 [276.80] 14 [360.40] 26 [308.00] 1 [367.47] 4 [390.20] 7 [379.13]	22 [106.87] 3 [144.87] 6 [126.87] 13 [116.73] 16 [112.80] 21 [106.93] 32 [84.80] 2 [154.93] T 23 [104.93] 17 [111.00] 28 [90.53] 18 [109.67] 24 [103.07]	8 [259.00] 27 [200.67] 3 [282.67] 19 [212.27] 24 [202.07] 11 [250.13] 30 [192.00] 22 [205.47] 23 [203.07] 2 [285.13] 5 [276.93] 4 [280.53] 6 [276.07]	9 [326.53] 17 [344.93] 7 [321.00] 19 [350.20] 6 [320.87] 27 [372.07] 11 [331.27] 30 [380.93] 18 [346.00] 20 [353.20] 21 [362.20] 14 [335.33] 22 [363.80] 16 [339.13]	25 [124.13] 4 [92.13] 10 [105.87] 12 [109.47] 13 [110.20] 27 [127.27] 18 [115.27] 30 [141.27] T 14 [111.20] 24 [123.47] 20 [116.53] 19 [115.73] 29 [140.27] 6 [96.93]	4 [202.40] 29 [252.80] 8 [215.13] 20 [240.73] 5 [210.67] 24 [244.80] 10 [216.00] 19 [239.67] 16 [234.80] 25 [245.67] 11 [219.60] 12 [223.53] 22 [242.20]
Cincinnati Bengals Cleveland Browns Cleveland Cleveland Control Cleveland	12 [365.87] 16 [345.53] *1 [409.53] 19 [329.00] 23 [314.87] 15 [357.07] 32 [276.80] 14 [360.40] 26 [308.00] 3 [396.13] 11 [367.47] 4 [390.20] 7 [379.13] 24 [311.00]	22 [106.87] 3 [144.87] 6 [126.87] 13 [116.73] 16 [112.80] 21 [106.93] 32 [84.80] 2 [154.93] T 23 [104.93] 17 [111.00] 28 [90.53] 18 [109.67] 24 [103.07] 30 [86.60]	8 [259.00] 27 [200.67] 3 [282.67] 19 [212.27] 24 [202.07] 11 [250.13] 30 [192.00] 22 [205.47] 23 [203.07] 2 [285.13] 5 [276.93] 4 [280.53] 6 [276.07] 15 [224.40]	9 [326.53] 17 [344.93] 7 [321.00] 19 [350.20] 6 [320.87] 27 [372.07] 11 [331.27] 30 [380.93] 18 [346.00] 20 [353.20] 21 [362.20] 14 [335.33] 22 [363.80] 16 [339.13] 15 [336.73]	25 [124.13] 4 [92.13] 10 [105.87] 12 [109.47] 13 [110.20] 27 [127.27] 18 [115.27] 30 [141.27] T 14 [111.20] 24 [123.47] 20 [116.53] 19 [115.73] 29 [140.27] 6 [96.93] 7 [102.33]	4 [202.40] 29 [252.80] 8 [215.13] 20 [240.73] 5 [210.67] 24 [244.80] 10 [216.00] 19 [239.67] 16 [234.80] 14 [229.73] 25 [245.67] 11 [219.60] 12 [223.53] 22 [242.20] 15 [234.40]
Cincinnati Bengals Cleveland Browns Dallas Cowboys Denver Broncos Denver Broncos Destroit Lions Dereen Bay Packers Houston Texans Indianapolis Colts Dacksonville Jaguars Kansas City Chiefs Las Vegas Raiders Los Angeles Chargers Los Angeles Rams Miami Dolphins Minnesota Vikings	12 [365.87] 16 [345.53] *1 [409.53] 19 [329.00] 23 [314.87] 15 [357.07] 32 [276.80] 14 [360.40] 26 [308.00] 3 [396.13] 11 [367.47] 4 [390.20] 7 [379.13] 24 [311.00] 9 [375.40]	22 [106.87] 3 [144.87] 6 [126.87] 13 [116.73] 16 [112.80] 21 [106.93] 32 [84.80] 2 [154.93] T 23 [104.93] 17 [111.00] 28 [90.53] 18 [109.67] 24 [103.07] 30 [86.60] 12 [119.93]	8 [259.00] 27 [200.67] 3 [282.67] 19 [212.27] 24 [202.07] 11 [250.13] 30 [192.00] 22 [205.47] 23 [203.07] 2 [285.13] 5 [276.93] 4 [280.53] 6 [276.07] 15 [224.40] 9 [255.47]	9 [326.53] 17 [344.93] 7 [321.00] 19 [350.20] 6 [320.87] 27 [372.07] 11 [331.27] 30 [380.93] 18 [346.00] 20 [353.20] 21 [362.20] 14 [335.33] 22 [363.80] 16 [339.13] 15 [336.73] 29 [379.00]	25 [124.13] 4 [92.13] 10 [105.87] 12 [109.47] 13 [110.20] 27 [127.27] 18 [115.27] 30 [141.27] T 14 [111.20] 24 [123.47] 20 [116.53] 19 [115.73] 29 [140.27] 6 [96.93] 7 [102.33] 28 [130.53]	4 [202.40] 29 [252.80] 8 [215.13] 20 [240.73] 5 [210.67] 24 [244.80] 10 [216.00] 19 [239.67] 16 [234.80] 14 [229.73] 25 [245.67] 11 [219.60] 12 [223.53] 22 [242.20] 15 [234.40] 27 [248.47]
Cincinnati Bengals Cleveland Browns Cleveland Cleveland Coercia Cleveland Coercia Cleveland Cleveland Cleveland Coercia Cleveland Clevela	12 [365.87] 16 [345.53] *1 [409.53] 19 [329.00] 23 [314.87] 15 [357.07] 32 [276.80] 14 [360.40] 26 [308.00] 3 [396.13] 11 [367.47] 4 [390.20] 7 [379.13] 24 [311.00] 9 [375.40] 17 [343.87]	22 [106.87] 3 [144.87] 6 [126.87] 13 [116.73] 16 [112.80] 21 [106.93] 32 [84.80] 2 [154.93] T 23 [104.93] 17 [111.00] 28 [90.53] 18 [109.67] 24 [103.07] 30 [86.60] 12 [119.93] 9 [122.40]	8 [259.00] 27 [200.67] 3 [282.67] 19 [212.27] 24 [202.07] 11 [250.13] 30 [192.00] 22 [205.47] 23 [203.07] 2 [285.13] 5 [276.93] 4 [280.53] 6 [276.07] 15 [224.40] 9 [255.47] 17 [221.47]	9 [326.53] 17 [344.93] 7 [321.00] 19 [350.20] 6 [320.87] 27 [372.07] 11 [331.27] 30 [380.93] 18 [346.00] 20 [353.20] 21 [362.20] 14 [335.33] 22 [363.80] 16 [339.13] 15 [336.73] 29 [379.00] 3 [315.47]	25 [124.13] 4 [92.13] 10 [105.87] 12 [109.47] 13 [110.20] 27 [127.27] 18 [115.27] 30 [141.27] T 14 [111.20] 24 [123.47] 20 [116.53] 19 [115.73] 29 [140.27] 6 [96.93] 7 [102.33] 28 [130.53] 23 [121.80]	4 [202.40] 29 [252.80] 8 [215.13] 20 [240.73] 5 [210.67] 24 [244.80] 10 [216.00] 19 [239.67] 16 [234.80] 14 [229.73] 25 [245.67] 11 [219.60] 12 [223.53] 22 [242.20] 15 [234.40] 27 [248.47] 3 [193.67]
Cincinnati Bengals Cleveland Browns Dallas Cowboys Denver Broncos Detroit Lions Coreen Bay Packers Houston Texans Indianapolis Colts Dacksonville Jaguars Cansas City Chiefs Las Vegas Raiders Los Angeles Chargers Los Angeles Rams Miami Dolphins Minnesota Vikings Dew Orleans Saints	12 [365.87] 16 [345.53] *1 [409.53] 19 [329.00] 23 [314.87] 15 [357.07] 32 [276.80] 14 [360.40] 26 [308.00] 3 [396.13] 11 [367.47] 4 [390.20] 7 [379.13] 24 [311.00] 9 [375.40] 17 [343.87] 31 [301.87]	22 [106.87] 3 [144.87] 6 [126.87] 13 [116.73] 16 [112.80] 21 [106.93] 32 [84.80] 2 [154.93] 17 [111.00] 28 [90.53] 18 [109.67] 24 [103.07] 30 [86.60] 12 [119.93] 9 [122.40] 15 [114.87]	8 [259.00] 27 [200.67] 3 [282.67] 19 [212.27] 24 [202.07] 11 [250.13] 30 [192.00] 22 [205.47] 23 [203.07] 2 [285.13] 5 [276.93] 4 [280.53] 6 [276.07] 15 [224.40] 9 [255.47] 17 [221.47] 31 [187.00]	9 [326.53] 17 [344.93] 7 [321.00] 19 [350.20] 6 [320.87] 27 [372.07] 11 [331.27] 30 [380.93] 18 [346.00] 20 [353.20] 21 [362.20] 14 [335.33] 22 [363.80] 16 [339.13] 15 [336.73] 29 [379.00] 3 [315.47] 12 [331.67]	25 [124.13] 4 [92.13] 10 [105.87] 12 [109.47] 13 [110.20] 27 [127.27] 18 [115.27] 30 [141.27] T 14 [111.20] 24 [123.47] 20 [116.53] 19 [115.73] 29 [140.27] 6 [96.93] 7 [102.33] 28 [130.53] 23 [121.80] 5 [95.93]	4 [202.40] 29 [252.80] 8 [215.13] 20 [240.73] 5 [210.67] 24 [244.80] 10 [216.00] 16 [234.80] 14 [229.73] 25 [245.67] 11 [219.60] 12 [223.53] 22 [242.20] 15 [234.40] 27 [248.47] 3 [193.67] 17 [235.73]
Cincinnati Bengals Cleveland Browns Dallas Cowboys Denver Broncos Detroit Lions Green Bay Packers Houston Texans Indianapolis Colts Dacksonville Jaguars Cansas City Chiefs Las Vegas Raiders Los Angeles Chargers Los Angeles Rams Miami Dolphins Minnesota Vikings Dew England Patriots Dew York Giants	12 [365.87] 16 [345.53] *1 [409.53] 19 [329.00] 23 [314.87] 15 [357.07] 32 [276.80] 14 [360.40] 26 [308.00] 3 [396.13] 11 [367.47] 4 [390.20] 7 [379.13] 24 [311.00] 9 [375.40] 17 [343.87] 31 [301.87] 30 [303.47]	22 [106.87] 3 [144.87] 6 [126.87] 13 [116.73] 16 [112.80] 21 [106.93] 32 [84.80] 2 [154.93] 17 [111.00] 28 [90.53] 18 [109.67] 24 [103.07] 30 [86.60] 12 [119.93] 9 [122.40] 15 [114.87] 27 [95.53]	8 [259.00] 27 [200.67] 3 [282.67] 19 [212.27] 24 [202.07] 11 [250.13] 30 [192.00] 22 [205.47] 23 [203.07] 2 [285.13] 5 [276.93] 4 [280.53] 6 [276.07] 15 [224.40] 9 [255.47] 17 [221.47] 31 [187.00] 21 [207.93]	9 [326.53] 17 [344.93] 7 [321.00] 19 [350.20] 6 [320.87] 27 [372.07] 11 [331.27] 30 [380.93] 18 [346.00] 20 [353.20] 21 [362.20] 14 [335.33] 22 [363.80] 16 [339.13] 15 [336.73] 29 [379.00] 3 [315.47] 12 [331.67] 23 [363.87]	25 [124.13] 4 [92.13] 10 [105.87] 12 [109.47] 13 [110.20] 27 [127.27] 18 [115.27] 30 [141.27] T 14 [111.20] 24 [123.47] 20 [116.53] 19 [115.73] 29 [140.27] 6 [96.93] 7 [102.33] 28 [130.53] 23 [121.80] 5 [95.93] 26 [125.33]	4 [202.40] 29 [252.80] 8 [215.13] 20 [240.73] 5 [210.67] 24 [244.80] 10 [216.00] 19 [239.67] 16 [234.80] 14 [229.73] 25 [245.67] 11 [219.60] 12 [223.53] 22 [242.20] 15 [234.40] 27 [248.47] 3 [193.67] 17 [235.73] 18 [238.53]
Cincinnati Bengals Cleveland Browns Dallas Cowboys Denver Broncos Detroit Lions Green Bay Packers Houston Texans Indianapolis Colts Dacksonville Jaguars Kansas City Chiefs Las Vegas Raiders Los Angeles Chargers Los Angeles Chargers Los Angeles Rams Miami Dolphins Minnesota Vikings New England Patriots Lew Orleans Saints Lew York Giants Lew York Jets	12 [365.87] 16 [345.53] *1 [409.53] 19 [329.00] 23 [314.87] 15 [357.07] 32 [276.80] 14 [360.40] 26 [308.00] 3 [396.13] 11 [367.47] 4 [390.20] 7 [379.13] 24 [311.00] 9 [375.40] 17 [343.87] 31 [301.87] 30 [303.47] 21 [318.73]	22 [106.87] 3 [144.87] 6 [126.87] 13 [116.73] 16 [112.80] 21 [106.93] 32 [84.80] 2 [154.93] 17 [111.00] 28 [90.53] 18 [109.67] 24 [103.07] 30 [86.60] 12 [119.93] 9 [122.40] 15 [114.87] 27 [95.53] 26 [97.93]	8 [259.00] 27 [200.67] 3 [282.67] 19 [212.27] 24 [202.07] 11 [250.13] 30 [192.00] 22 [205.47] 23 [203.07] 2 [285.13] 5 [276.93] 4 [280.53] 6 [276.07] 15 [224.40] 9 [255.47] 17 [221.47] 31 [187.00] 21 [207.93] 18 [220.80]	9 [326.53] 17 [344.93] 7 [321.00] 19 [350.20] 6 [320.87] 27 [372.07] 11 [331.27] 30 [380.93] 18 [346.00] 20 [353.20] 21 [362.20] 14 [335.33] 22 [363.80] 16 [339.13] 15 [336.73] 29 [379.00] 3 [315.47] 12 [331.67] 23 [363.87] 32 [391.27]	25 [124.13] 4 [92.13] 10 [105.87] 12 [109.47] 13 [110.20] 27 [127.27] 18 [115.27] 30 [141.27] T 14 [111.20] 24 [123.47] 20 [116.53] 19 [115.73] 29 [140.27] 6 [96.93] 7 [102.33] 28 [130.53] 23 [121.80] 5 [95.93] 26 [125.33] 30 [141.27] T	4 [202.40] 29 [252.80] 8 [215.13] 20 [240.73] 5 [210.67] 24 [244.80] 10 [216.00] 19 [239.67] 16 [234.80] 25 [245.67] 11 [219.60] 12 [223.53] 22 [242.20] 15 [234.40] 27 [248.47] 3 [193.67] 17 [235.73] 18 [238.53] 28 [250.00]
Cincinnati Bengals Cleveland Browns Dallas Cowboys Denver Broncos Detroit Lions Creen Bay Packers Houston Texans Indianapolis Colts Dacksonville Jaguars Cansas City Chiefs Las Vegas Raiders Los Angeles Chargers Los Angeles Chargers Los Angeles Rams Miami Dolphins Linnesota Vikings Dew Orleans Saints Dew Orleans Saints Dew York Giants Lew York Jets Dehiladelphia Eagles	12 [365.87] 16 [345.53] *1 [409.53] 19 [329.00] 23 [314.87] 15 [357.07] 32 [276.80] 14 [360.40] 26 [308.00] 1 [367.47] 4 [390.20] 7 [379.13] 24 [311.00] 9 [375.40] 17 [343.87] 31 [301.87] 30 [303.47] 21 [318.73] 13 [364.93]	22 [106.87] 3 [144.87] 6 [126.87] 13 [116.73] 16 [112.80] 21 [106.93] 32 [84.80] 2 [154.93] 17 [211.00] 28 [90.53] 18 [109.67] 24 [103.07] 30 [86.60] 12 [119.93] 9 [122.40] 15 [114.87] 27 [95.53] 26 [97.93] *1 [163.20]	8 [259.00] 27 [200.67] 3 [282.67] 19 [212.27] 24 [202.07] 11 [250.13] 30 [192.00] 22 [205.47] 23 [203.07] 2 [285.13] 5 [276.93] 4 [280.53] 6 [276.07] 15 [224.40] 9 [255.47] 17 [221.47] 31 [187.00] 21 [207.93] 18 [220.80] 26 [201.73]	9 [326.53] 17 [344.93] 7 [321.00] 19 [350.20] 6 [320.87] 27 [372.07] 11 [331.27] 30 [380.93] 18 [346.00] 20 [353.20] 21 [362.20] 14 [335.33] 22 [363.80] 16 [339.13] 15 [336.73] 29 [379.00] 3 [315.47] 12 [331.67] 23 [363.87] 32 [391.27] 5 [320.20]	25 [124.13] 4 [92.13] 10 [105.87] 12 [109.47] 13 [110.20] 27 [127.27] 18 [115.27] 30 [141.27] T 14 [111.20] 24 [123.47] 20 [116.53] 19 [115.73] 29 [140.27] 6 [96.93] 7 [102.33] 28 [130.53] 23 [121.80] 5 [95.93] 26 [125.33] 30 [141.27] T 9 [104.60]	4 [202.40] 29 [252.80] 8 [215.13] 20 [240.73] 5 [210.67] 24 [244.80] 10 [216.00] 19 [239.67] 16 [234.80] 25 [245.67] 11 [219.60] 12 [223.53] 22 [242.20] 15 [234.40] 27 [248.47] 3 [193.67] 17 [235.73] 18 [238.53] 28 [250.00] 9 [215.60]
Cincinnati Bengals Cleveland Browns Dallas Cowboys Denver Broncos Detroit Lions Dereen Bay Packers Houston Texans Indianapolis Colts Dacksonville Jaguars Cansas City Chiefs Lack Sonville Sease Los Angeles Chargers Los Angeles Chargers Jos Angeles Rams Jami Dolphins Jaminesota Vikings Lew York Giants Lew York Giants Lew York Jets Philadelphia Eagles Dittsburgh Steelers	12 [365.87] 16 [345.53] *1 [409.53] 19 [329.00] 23 [314.87] 15 [357.07] 32 [276.80] 14 [360.40] 26 [308.00] 7 [379.13] 24 [311.00] 9 [375.40] 17 [343.87] 30 [303.47] 21 [318.73] 13 [364.93] 22 [316.53]	22 [106.87] 3 [144.87] 6 [126.87] 13 [116.73] 16 [112.80] 21 [106.93] 32 [84.80] 2 [154.93] 17 [111.00] 28 [90.53] 18 [109.67] 24 [103.07] 30 [86.60] 12 [119.93] 9 [122.40] 15 [114.87] 27 [95.53] 26 [97.93] *1 [163.20] 29 [87.60]	8 [259.00] 27 [200.67] 3 [282.67] 19 [212.27] 24 [202.07] 11 [250.13] 30 [192.00] 22 [205.47] 23 [203.07] 2 [285.13] 5 [276.93] 4 [280.53] 6 [276.07] 15 [224.40] 9 [255.47] 17 [221.47] 31 [187.00] 21 [207.93] 18 [220.80] 26 [201.73] 14 [228.93]	9 [326.53] 17 [344.93] 7 [321.00] 19 [350.20] 6 [320.87] 27 [372.07] 11 [331.27] 30 [380.93] 18 [346.00] 20 [353.20] 21 [362.20] 14 [335.33] 22 [363.80] 16 [339.13] 15 [336.73] 29 [379.00] 3 [315.47] 12 [331.67] 23 [363.87] 32 [391.27] 5 [320.20] 26 [368.40]	25 [124.13] 4 [92.13] 10 [105.87] 12 [109.47] 13 [110.20] 27 [127.27] 18 [115.27] 30 [141.27] T 14 [111.20] 24 [123.47] 20 [116.53] 19 [115.73] 29 [140.27] 6 [96.93] 7 [102.33] 28 [130.53] 23 [121.80] 5 [95.93] 26 [125.33] 30 [141.27] T 9 [104.60] 32 [142.73]	4 [202.40] 29 [252.80] 8 [215.13] 20 [240.73] 5 [210.67] 24 [244.80] 10 [216.00] 19 [239.67] 16 [234.80] 25 [245.67] 11 [219.60] 12 [223.53] 22 [242.20] 15 [234.40] 27 [248.47] 3 [193.67] 17 [235.73] 18 [238.53] 28 [250.00] 9 [215.60] 13 [225.67]
Cincinnati Bengals Cleveland Browns Dallas Cowboys Denver Broncos Denver Broncos Destroit Lions Dereen Bay Packers Houston Texans Indianapolis Colts Dacksonville Jaguars Ransas City Chiefs Las Vegas Raiders Los Angeles Chargers Los Angeles Rams Miami Dolphins Minnesota Vikings New England Patriots New Orleans Saints New York Giants Dely York Jets Philadelphia Eagles Pittsburgh Steelers San Francisco 49ers	12 [365.87] 16 [345.53] *1 [409.53] 19 [329.00] 23 [314.87] 15 [357.07] 32 [276.80] 14 [360.40] 26 [308.00] 3 [396.13] 11 [367.47] 4 [390.20] 7 [379.13] 24 [311.00] 9 [375.40] 17 [343.87] 31 [301.87] 30 [303.47] 21 [318.73] 13 [364.93] 22 [316.53] 10 [368.13]	22 [106.87] 3 [144.87] 6 [126.87] 13 [116.73] 16 [112.80] 21 [106.93] 32 [84.80] 2 [154.93] 17 [111.00] 28 [90.53] 18 [109.67] 24 [103.07] 30 [86.60] 12 [119.93] 9 [122.40] 15 [114.87] 27 [95.53] 26 [97.93] *1 [163.20] 29 [87.60] 7 [123.73]	8 [259.00] 27 [200.67] 3 [282.67] 19 [212.27] 24 [202.07] 11 [250.13] 30 [192.00] 22 [205.47] 23 [203.07] 2 [285.13] 5 [276.93] 4 [280.53] 6 [276.07] 15 [224.40] 9 [255.47] 17 [221.47] 31 [187.00] 21 [207.93] 18 [220.80] 26 [201.73] 14 [228.93] 13 [244.40]	9 [326.53] 17 [344.93] 7 [321.00] 19 [350.20] 6 [320.87] 27 [372.07] 11 [331.27] 30 [380.93] 18 [346.00] 20 [353.20] 21 [362.20] 14 [335.33] 22 [363.80] 16 [339.13] 15 [336.73] 29 [379.00] 3 [315.47] 12 [331.67] 23 [363.87] 32 [391.27] 5 [320.20] 26 [368.40] 4 [318.87]	25 [124.13] 4 [92.13] 10 [105.87] 12 [109.47] 13 [110.20] 27 [127.27] 18 [115.27] 30 [141.27] T 14 [111.20] 24 [123.47] 20 [116.53] 19 [115.73] 29 [140.27] 6 [96.93] 7 [102.33] 28 [130.53] 23 [121.80] 5 [95.93] 26 [125.33] 30 [141.27] T 9 [104.60] 32 [142.73] 11 [107.33]	4 [202.40] 29 [252.80] 8 [215.13] 20 [240.73] 5 [210.67] 24 [244.80] 10 [216.00] 19 [239.67] 16 [234.80] 14 [229.73] 25 [245.67] 11 [219.60] 12 [223.53] 22 [242.20] 15 [234.40] 27 [248.47] 3 [193.67] 17 [235.73] 18 [238.53] 28 [250.00] 9 [215.60] 13 [225.67] 7 [211.53]
Cincinnati Bengals Cleveland Browns Dallas Cowboys Denver Broncos Denver Broncos Destroit Lions Green Bay Packers Houston Texans Indianapolis Colts Jacksonville Jaguars Kansas City Chiefs Las Vegas Raiders Los Angeles Chargers Los Angeles Chargers Jos Angeles Rams Miami Dolphins Minnesota Vikings New England Patriots New Orleans Saints New York Giants Jew York Giants Jew York Jets Dehiladelphia Eagles Dittsburgh Steelers San Francisco 49ers Seattle Seahawks	12 [365.87] 16 [345.53] *1 [409.53] 19 [329.00] 23 [314.87] 15 [357.07] 32 [276.80] 14 [360.40] 26 [308.00] 3 [396.13] 11 [367.47] 4 [390.20] 7 [379.13] 24 [311.00] 9 [375.40] 17 [343.87] 31 [301.87] 30 [303.47] 21 [318.73] 13 [364.93] 22 [316.53] 10 [368.13] 29 [305.20]	22 [106.87] 3 [144.87] 6 [126.87] 13 [116.73] 16 [112.80] 21 [106.93] 32 [84.80] 2 [154.93] 17 [111.00] 28 [90.53] 18 [109.67] 24 [103.07] 30 [86.60] 12 [119.93] 9 [122.40] 15 [114.87] 27 [95.53] 26 [97.93] *1 [163.20] 29 [87.60] 7 [123.73] 20 [107.13]	8 [259.00] 27 [200.67] 3 [282.67] 19 [212.27] 24 [202.07] 11 [250.13] 30 [192.00] 22 [205.47] 23 [203.07] 2 [285.13] 5 [276.93] 4 [280.53] 6 [276.07] 15 [224.40] 9 [255.47] 17 [221.47] 31 [187.00] 21 [207.93] 18 [220.80] 26 [201.73] 14 [228.93] 13 [244.40] 28 [198.07]	9 [326.53] 17 [344.93] 7 [321.00] 19 [350.20] 6 [320.87] 27 [372.07] 11 [331.27] 30 [380.93] 18 [346.00] 20 [353.20] 21 [362.20] 14 [335.33] 22 [363.80] 16 [339.13] 15 [336.73] 29 [379.00] 3 [315.47] 12 [331.67] 23 [363.87] 32 [391.27] 5 [320.20] 26 [368.40] 4 [318.87] 31 [385.53]	25 [124.13] 4 [92.13] 10 [105.87] 12 [109.47] 13 [110.20] 27 [127.27] 18 [115.27] 30 [141.27] T 14 [111.20] 24 [123.47] 20 [116.53] 19 [140.27] 6 [96.93] 7 [102.33] 28 [130.53] 23 [121.80] 5 [95.93] 26 [125.33] 30 [141.27] T 9 [104.60] 32 [142.73] 11 [107.33] 16 [114.60]	4 [202.40] 29 [252.80] 8 [215.13] 20 [240.73] 5 [210.67] 24 [244.80] 10 [216.00] 19 [239.67] 16 [234.80] 14 [229.73] 25 [245.67] 11 [219.60] 12 [223.53] 22 [242.20] 15 [234.40] 27 [248.47] 3 [193.67] 17 [235.73] 18 [238.53] 28 [250.00] 9 [215.60] 13 [225.67] 7 [211.53] 31 [270.93]
Cincinnati Bengals Cleveland Browns Dallas Cowboys Denver Broncos Denver Broncos Destroit Lions Dereen Bay Packers Houston Texans Indianapolis Colts Dacksonville Jaguars Ransas City Chiefs Las Vegas Raiders Los Angeles Chargers Los Angeles Rams Miami Dolphins Minnesota Vikings New England Patriots New Orleans Saints New York Giants Dely York Jets Philadelphia Eagles Pittsburgh Steelers San Francisco 49ers	12 [365.87] 16 [345.53] *1 [409.53] 19 [329.00] 23 [314.87] 15 [357.07] 32 [276.80] 14 [360.40] 26 [308.00] 7 [379.13] 24 [311.00] 9 [375.40] 17 [343.87] 31 [301.87] 30 [303.47] 21 [318.73] 13 [364.93] 22 [316.53] 10 [368.13] 29 [305.20] 2 [401.60]	22 [106.87] 3 [144.87] 6 [126.87] 13 [116.73] 16 [112.80] 21 [106.93] 32 [84.80] 2 [154.93] 17 [111.00] 28 [90.53] 18 [109.67] 24 [103.07] 30 [86.60] 12 [119.93] 9 [122.40] 15 [114.87] 27 [95.53] 26 [97.93] *1 [163.20] 29 [87.60] 7 [123.73]	8 [259.00] 27 [200.67] 3 [282.67] 19 [212.27] 24 [202.07] 11 [250.13] 30 [192.00] 22 [205.47] 23 [203.07] 2 [285.13] 5 [276.93] 4 [280.53] 6 [276.07] 15 [224.40] 9 [255.47] 17 [221.47] 31 [187.00] 21 [207.93] 18 [220.80] 26 [201.73] 14 [228.93] 13 [244.40]	9 [326.53] 17 [344.93] 7 [321.00] 19 [350.20] 6 [320.87] 27 [372.07] 11 [331.27] 30 [380.93] 18 [346.00] 20 [353.20] 21 [362.20] 14 [335.33] 22 [363.80] 16 [339.13] 15 [336.73] 29 [379.00] 3 [315.47] 12 [331.67] 23 [363.87] 32 [391.27] 5 [320.20] 26 [368.40] 4 [318.87]	25 [124.13] 4 [92.13] 10 [105.87] 12 [109.47] 13 [110.20] 27 [127.27] 18 [115.27] 30 [141.27] T 14 [111.20] 24 [123.47] 20 [116.53] 19 [115.73] 29 [140.27] 6 [96.93] 7 [102.33] 28 [130.53] 23 [121.80] 5 [95.93] 26 [125.33] 30 [141.27] T 9 [104.60] 32 [142.73] 11 [107.33]	4 [202.40] 29 [252.80] 8 [215.13] 20 [240.73] 5 [210.67] 24 [244.80] 10 [216.00] 19 [239.67] 16 [234.80] 14 [229.73] 25 [245.67] 11 [219.60] 12 [223.53] 22 [242.20] 15 [234.40] 27 [248.47] 3 [193.67] 17 [235.73] 18 [238.53] 28 [250.00] 9 [215.60] 13 [225.67] 7 [211.53]



JAGUARS 2021 STATS

JACKSONVILLE JAC	GUARS /	REGUL	AR SE	ASON \	WEEK 16	/ THRC	DUGH S	SUNDAY	, DECEMBE	
				URE	BAN MEYE	R (13 GA	MES) /			* RUSHIN J. Robinso
WON 2, LOST 13								(2	GAMES)	T. Lawren
09/12	L 21-3			at Hous					58,105	C. Hyde
09/19 09/26	L 13-2	:3		Denver				5	8,461	J. Agnew
	L 19-3			Arizona					58,012	D. Ogunbo
09/30	L 21-2 L 19-3			at Cinc					53,198	L. Shenau
10/10	L 19-3 W 23-2			Tennes Miami	see				58,282	T. Austin A. Wingard
10/17 10/31	L 7-31			at Seat	tlo.				50,784 57,243	N. Cottrell
11/07	W 9-6			Buffalo					57,243 53,110	C. Beathar
11/14	L 17-2	3			napolis				50,622	TEAM
11/21	L 10-3			San Fra					50,268	OPPONEN
11/28	L 14-2			Atlanta					50,031	* RECEIVI
12/05	L 7-37			at L.A.					70,801	M. Jones
12/12	L 0-20			at Tenr					57,808	L. Shenaul
12/19	L 16-3	0		Housto	n			6	50,252	J. Robinso
12/26	L 21-2	.6		at N.Y.	Jets			6	57,120	D. Arnold
		202	1 TFA	M STATI	STICS					L. Treadwe
							AX	C	PP.	J. Agnew
FIRST DOWNS							274		306	J. O'Shaug
Rushing							84		104	T. Austin
Passing							159		175	D. Chark J
Penalty							31		27	C. Hyde
Third Down-						66/	188		/199	D. Ogunbo
Third Down I						35.	.1%	41	1.7%	J. Holliste
Fourth Down						17,	/30		2/16	L. Farrell
Fourth Down	Efficiency						7%		5.0%	C. Manher
TOTAL NET YARDS							520		298	T. Johnson
Avg. Per Gar	ne						18.0	3	53.2	J. Mickens J. Brown
Total Plays							918 5.0		945 5.6	P. Dorsett
Avg. Per Pla NET YARDS RUSHING	у						5.U 5 74		5.6 8 52	D. Smith
Avg. Per Gar	mo						14.9		23.5	TEAM
Total Rushes							344		439	OPPONEN
Avg. Per Rus							4.6		4.2	
NET YARDS PASSING							146	3.	446	* INTERCE
Avg. Per Gar	ne						3.1		29.7	T. Campbe
Sacked/Yard	ls Lost					29/2	212	26/	/190	A. Wingard N. Lawson
Gross Yards						3,2	258	3	,636	J. Allen
Attempts/Co	mpletions					545/3	321	480/	/335	R. Ford
Pct. of Comp	letion					58.	.9%	69	7.8%	TEAM
Had Intercep	ted						14		6	OPPONEN
PUNTS/AVERAGE						64/4		61/4		* FUMBLE
Net Punting	Average						3.6		40.8	T. Lawren
PUNT RETURN/AVG.						18/			/8.2	J. Robinso
KICKOFF RETURN/AVO						31/2	2.9 9.3	32/3	30.2 /8.0	C. Hyde
INTERCEPTION RETUR PENALTIES/YARDS	N/AVG.					95/7		07/	/8.0 /810	T. Austin
FUMBLES/BALL LOST						21/			8/1	D. Arnold
TOUCHDOWNS						21/	25		44	L. Shenaul
Rushing							13		18	J. Mickens
Passing							9		20	L. Farrell
Returns							3		6	W. Richard
EXTRA POINTS/ATTEM	IPTS					15/	/19	42	2/44	C. Manher
TWO POINT CONVERSI	ON/ATT.					2	2/6		0/0	J. Agnew
FIELD GOALS/ATTEMP	TS					16/	/22		/34	C. Claybro
AVG. TIME OF POSSES	SION					27	:15	32	2:45	TEAM
* SCORE BY PERIODS		Q1		Q2	Q3	Q.	4	OT	PTS	OPPONEN
		38		76	34	69		0	217	* PUNTING
IEAM		112	1	05	103	76	5	Ō	396	L. Cooke
TEAM OPPONENTS		RU			K-PAT	FG		S	PTS	TIEAM
OPPONENTS	TD.		PA	RT 0	10/12	16/19	2PT 0	0	58	OPPONEN
OPPONENTS SCORING	TD O	n	n		10/12	10/17				
OPPONENTS SCORING M. Wright	0	0	0 N		n/n	n/n	U		7.0	* PUNT RE
OPPONENTS SCORING M. Wright J. Robinson	0 8	0 8	0	0	0/0 n/n	0/0	0	0	48 24	* PUNT RE J. Mickens
OPPONENTS SCORING M. Wright J. Robinson J. Agnew	0 8 4 3	0 8 1	0 1	0 2	0/0	0/0 0/0	0	0	24	J. Mickens
OPPONENTS SCORING M. Wright J. Robinson J. Agnew M. Jones Jr.	0 8 4 3	0 8 1 0	0 1 3	0 2 0	0/0 0/0	0/0 0/0 0/0	0	0 0 0	24 18	
OPPONENTS SCORING M. Wright J. Robinson J. Agnew M. Jones Jr. D. Chark Jr.	0 8 4	0 8 1 0	0 1	0 2 0 0	0/0 0/0	0/0 0/0 0/0 0/0	0	0	24 18 12	J. Mickens J. Agnew T. Austin
OPPONENTS SCORING M. Wright J. Robinson J. Agnew M. Jones Jr. D. Chark Jr. T. Lawrence	0 8 4 3 2	0 8 1 0	0 1 3 2	0 2 0	0/0 0/0 0/0 0/0	0/0 0/0 0/0 0/0 0/0 0/0	0 0 0	0 0 0	24 18 12 12	J. Mickens J. Agnew T. Austin
OPPONENTS SCORING M. Wright J. Robinson J. Agnew M. Jones Jr. D. Chark Jr. T. Lawrence T. Austin	0 8 4 3 2 2	0 8 1 0 0 2	0 1 3 2 0	0 2 0 0	0/0 0/0 0/0 0/0 0/0	0/0 0/0 0/0 0/0 0/0 0/0	0 0 0 0	0 0 0 0	24 18 12 12 6	J. Mickens J. Agnew T. Austin TEAM OPPONEN
OPPONENTS SCORING M. Wright J. Robinson J. Agnew M. Jones Jr. D. Chark Jr. T. Lawrence T. Lawrence T. Hollister	0 8 4 3 2 2 1	0 8 1 0 0 2	0 1 3 2 0 1	0 2 0 0 0	0/0 0/0 0/0 0/0 0/0 0/0	0/0 0/0 0/0 0/0 0/0 0/0 0/0	0 0 0 0	0 0 0 0 0	24 18 12 12 6 6	J. Mickens J. Agnew T. Austin TEAM OPPONEN * KICKOFF
OPPONENTS SCORING M. Wright J. Robinson J. Agnew M. Jones Jr. D. Chark Jr. T. Lawrence T. Austin J. Hollister C. Hyde	0 8 4 3 2 2 1 1	0 8 1 0 0 2 0	0 1 3 2 0 1 1 0	0 2 0 0 0 0 0	0/0 0/0 0/0 0/0 0/0 0/0 0/0	0/0 0/0 0/0 0/0 0/0 0/0 0/0	0 0 0 0 0	0 0 0 0 0	24 18 12 12 6 6	J. Mickens J. Agnew T. Austin TEAM OPPONEN * KICKOFF J. Agnew
OPPONENTS SCORING M. Wright J. Robinson J. Agnew M. Jones Jr. D. Chark Jr. T. Lawrence T. Austin J. Hollister C. Hyde C. Manhertz	0 8 4 3 2 2 1 1	0 8 1 0 2 0 0	0 1 3 2 0 1 1 0 1	0 2 0 0 0 0 0	0/0 0/0 0/0 0/0 0/0 0/0	0/0 0/0 0/0 0/0 0/0 0/0 0/0	0 0 0 0 0 0 0	0 0 0 0 0 0 0	18 12 12 6 6 6	J. Mickens J. Agnew T. Austin TEAM OPPONEN * KICKOFF J. Agnew J. Mickens
OPPONENTS SCORING M. Wright J. Robinson J. Agnew M. Jones Jr. D. Chark Jr. T. Lawrence T. Austin J. Hollister C. Hyde C. Manhertz D. Ogunbowale	0 8 4 3 2 2 1 1 1 1 1	0 8 1 0 2 0 0 1 0	0 1 3 2 0 1 1 0 1 0	0 2 0 0 0 0 0 0 0	0/0 0/0 0/0 0/0 0/0 0/0 0/0	0/0 0/0 0/0 0/0 0/0 0/0 0/0 0/0	0 0 0 0 0 0 0	0 0 0 0 0 0	24 18 12 12 6 6 6 6	J. Mickens J. Agnew T. Austin TEAM OPPONEN * KICKOFF J. Agnew J. Mickens D. Arnold TEAM
OPPONENTS SCORING M. Wright J. Robinson J. Agnew M. Jones Jr. D. Chark Jr. T. Lawrence T. Austin J. Hollister C. Hyde C. Manhertz	0 8 4 3 2 2 1 1 1 1 1 1	0 8 1 0 2 0 0 1 0 1	0 1 3 2 0 1 1 0 1 0 0	0 2 0 0 0 0 0 0 0	0/0 0/0 0/0 0/0 0/0 0/0 0/0 0/0 0/0 0/0	0/0 0/0 0/0 0/0 0/0 0/0 0/0 0/0 0/0 0/0	0 0 0 0 0 0 0	0 0 0 0 0 0 0	24 18 12 12 6 6 6 6	J. Mickens J. Agnew T. Austin TEAM OPPONEN * KICKOFF J. Agnew J. Mickens D. Arnold TEAM
OPPONENTS SCORING M. Wright J. Robinson J. Agnew M. Jones Jr. D. Chark Jr. T. Lawrence T. Austin J. Hollister C. Hyde C. Manhertz D. Ogunbowale W. Richardson Jr.	0 8 4 3 2 2 1 1 1 1 1 0 0	0 8 1 0 2 0 0 1 0 1 0	0 1 3 2 0 1 1 0 1 0 0	0 2 0 0 0 0 0 0 0	0/0 0/0 0/0 0/0 0/0 0/0 0/0 0/0 0/0 5/7 0/0	0/0 0/0 0/0 0/0 0/0 0/0 0/0 0/0 0/0 0/0	0 0 0 0 0 0 0 0 0	0 0 0 0 0 0 0	24 18 12 12 6 6 6 6 6 6	J. Mickens J. Agnew T. Austin TEAM OPPONEN * KICKOFF J. Agnew J. Mickens D. Arnold TEAM OPPONEN
OPPONENTS SCORING M. Wright J. Robinson J. Agnew M. Jones Jr. D. Chark Jr. T. Lawrence T. Austin J. Hollister C. Hyde C. Manhertz D. Ogunbowale W. Richardson Jr. J. Lambo D. Arnold J. O'Shaughnessy	0 8 4 3 2 2 1 1 1 1 1 0 0	0 8 1 0 2 0 0 1 0 1 0 0	0 1 3 2 0 1 1 0 1 0 0 0	0 2 0 0 0 0 0 0 0	0/0 0/0 0/0 0/0 0/0 0/0 0/0 0/0 0/0 0/0	0/0 0/0 0/0 0/0 0/0 0/0 0/0 0/0 0/0 0/0	0 0 0 0 0 0 0 0 0 0	0 0 0 0 0 0 0 0	24 18 12 12 6 6 6 6 6 6 6 5 2 2	J. Mickens J. Agnew T. Austin TEAM OPPONEN * KICKOFF J. Agnew J. Mickens D. Arnold TEAM OPPONEN * FIELD GO
OPPONENTS SCORING M. Wright J. Robinson J. Agnew M. Jones Jr. D. Chark Jr. T. Lawrence T. Austin J. Hollister C. Hyde C. Manhertz D. Ogunbowale W. Richardson Jr. J. Lambo D. Arnold	0 8 4 3 2 2 1 1 1 1 1 0 0	0 8 1 0 2 0 0 1 0 1 0	0 1 3 2 0 1 1 0 1 0 0	0 2 0 0 0 0 0 0 0	0/0 0/0 0/0 0/0 0/0 0/0 0/0 0/0 0/0 5/7 0/0	0/0 0/0 0/0 0/0 0/0 0/0 0/0 0/0 0/0 0/0	0 0 0 0 0 0 0 0 0	0 0 0 0 0 0 0	24 18 12 12 6 6 6 6 6 6	J. Mickens J. Agnew T. Austin TEAM OPPONEN * KICKOFF J. Agnew J. Mickens D. Arnold TEAM OPPONEN

* RUSHING J. Robinson	NO. 164					
		Vne	AVC		LONG	TD
J Rohinson	NO.	YDS 767	AVG 4.7		LONG 58	
	164		4.7			8
T. Lawrence	61	301	4.9		26	2
		253				-
C. Hyde	72		3.5		18	1
J. Agnew	7	111	15.9		66t	1
	,					
D. Ogunbowale	23	71	3.1		9	1
L. Shenault Jr.	11	41	3.7		11	0
T. Austin	3	21	7.0		8	0
A. Wingard	1	4	4.0		4	0
						Ų
N. Cottrell	1	3	3.0		3	0
	1	2	2.0		2	Ō
C. Beathard						U
TEAM	344	1,574	4.6		66t	13
OPPONENTS	439	1,852	4.2		52t	18
UPPUNENTS	457	1,032	4.2		321	10
* RECEIVING	TAD	NO	VDC	AVC	LONG	TD
	TAR 106	NO.	YDS 698	AVG 10.9	LONG	
M. Jones Jr.	106	64	698	10.9	33	3
	90	56	544	9.7	58	
L. Shenault Jr.				7./		0
J. Robinson	46	31	222	7.2	26	0
	41	28	324	11.6	28	
D. Arnold						0
L. Treadwell	40	24	323	13.5	41	0
J. Agnew	39	24	229	9.5	29	1
J. O'Shaughnessy	34	24	244	10.2	30	0
T. Austin	33	21	211	10.0	25	1
D. Chark Jr.	22	7	154	22.0	41t	2
						_
C. Hyde	21	12	65	5.4	9	0
D. Ogunbowale	13	8	57	7.1	19	0
D. Oguribowate						Ů.
J. Hollister	11	6	41	6.8	11	1
	9	6	49	8.2	21	0
L. Farrell						Ų
C. Manhertz	8	6	71	11.8	22t	1
	5	2	16	8.0	10	
T. Johnson						0
J. Mickens	3	2	10	5.0	12	0
	2	Ō	0	0.0	0	
J. Brown						0
P. Dorsett II	1	0	0	0.0	0	0
D. C. 'II	1	Ō	Ō	0.0	Ö	ő
D. Smith				0.0		U
TEAM	525	321	3.258	10.1	58	9
	466	321 335	3,258 3,636	10.1 10.9	55	9 20
OPPONENTS	400	333	3,030	10.7	33	20
* INTERCEPTIONS	NO	VDC	AMO		LONG	TD
* INTERCEPTIONS	NO.	YDS	AVG		LONG	
T. Campbell	NO. 2	3	AVG 1.5		3	0
	1	23	23.0		23	ŏ
A. Wingard						U
N. Lawson	1	11	11.0		11	0
I All	1	11	11.0		11	
J. Allen						0
R. Ford	1	8	8.0		8	0
	6	56	0.2		23	
TEAM			7.3		43	0
OPPONENTS	14	112	9.3 8.0		29t	1
* FUMBLES	FUM	LST	FF		REC	TD
T. Lawrence	9	5	0		2	
		3				n
	4	2				0
J. KODINSON			0		0	0
J. Robinson		2				0
C. Hyde	2	2	0		0	0
C. Hyde		2 1				0
C. Hyde T. Austin	2 1	2 1	0 0		0 0	0
C. Hyde T. Austin D. Arnold	2 1 1	2 1 1	0 0 0		0 0 0	0 0 0 0
C. Hyde T. Austin D. Arnold	2 1	2 1	0 0		0 0	0 0 0 0
C. Hyde T. Austin D. Arnold L. Shenault Jr.	2 1 1 1	2 1 1 1	0 0 0 0		0 0 0 1	0 0 0 0
C. Hyde T. Austin D. Arnold L. Shenault Jr. J. Mickens	2 1 1 1 1	2 1 1 1 0	0 0 0 0		0 0 0 1 0	0 0 0 0 0
C. Hyde T. Austin D. Arnold L. Shenault Jr. J. Mickens	2 1 1 1	2 1 1 1	0 0 0 0		0 0 0 1	0 0 0 0 0
C. Hyde T. Austin D. Arnold L. Shenault Jr. J. Mickens L. Farrell	2 1 1 1 1	2 1 1 1 0 0	0 0 0 0 0		0 0 0 1 0	0 0 0 0 0 0
C. Hyde T. Austin D. Arnold L. Shenault Jr. J. Mickens L. Farrell W. Richardson Jr.	2 1 1 1 1 1 0	2 1 1 1 0 0	0 0 0 0 0 0		0 0 0 1 0 0	0 0 0 0 0 0 0 0
C. Hyde T. Austin D. Arnold L. Shenault Jr. J. Mickens L. Farrell W. Richardson Jr.	2 1 1 1 1	2 1 1 1 0 0	0 0 0 0 0		0 0 0 1 0	0 0 0 0 0 0 0 0
C. Hyde T. Austin D. Arnold L. Shenault Jr. J. Mickens L. Farrell W. Richardson Jr. C. Manhertz	2 1 1 1 1 1 0 0	2 1 1 0 0 0	0 0 0 0 0 0		0 0 0 1 0 0 1	0 0 0 0 0 0 0
C. Hyde T. Austin D. Arnold L. Shenault Jr. J. Mickens L. Farrell W. Richardson Jr. C. Manhertz J. Agnew	2 1 1 1 1 1 0 0	2 1 1 0 0 0	0 0 0 0 0 0		0 0 0 1 0 0 1 1	0 0 0 0 0 0 0 1 1 0
C. Hyde T. Austin D. Arnold L. Shenault Jr. J. Mickens L. Farrell W. Richardson Jr. C. Manhertz J. Agnew	2 1 1 1 1 1 0 0	2 1 1 0 0 0	0 0 0 0 0 0		0 0 0 1 0 0 1	0 0 0 0 0 0 0
C. Hyde T. Austin D. Arnold L. Shenault Jr. J. Mickens L. Farrell W. Richardson Jr. C. Manhertz J. Agnew C. Claybrooks	2 1 1 1 1 1 0 0 1	2 1 1 0 0 0 0	0 0 0 0 0 0 0		0 0 0 1 0 0 1 1 0	0 0 0 0 0 0 1 1
C. Hyde T. Austin D. Arnold L. Shenault Jr. J. Mickens L. Farrell W. Richardson Jr. C. Manhertz J. Agnew C. Claybrooks	2 1 1 1 1 0 0 0 1 0	2 1 1 1 0 0 0 0 0	0 0 0 0 0 0		0 0 0 1 0 0 1 1 1 0	0 0 0 0 0 0 1 1 0
C. Hyde T. Austin D. Arnold L. Shenault Jr. J. Mickens L. Farrell W. Richardson Jr. C. Manhertz J. Agnew C. Claybrooks	2 1 1 1 1 1 0 0 1	2 1 1 0 0 0 0	0 0 0 0 0 0 0		0 0 0 1 0 0 1 1 0	0 0 0 0 0 0 1 1
C. Hyde T. Austin D. Arnold L. Shenault Jr. J. Mickens L. Farrell W. Richardson Jr. C. Manhertz J. Agnew C. Claybrooks TEAM OPPONENTS	2 1 1 1 1 1 0 0 1 0 21 8	2 1 1 0 0 0 0 0 0 0	0 0 0 0 0 0 0		0 0 0 1 0 0 1 1 1 0 1 6	0 0 0 0 0 0 1 1 0 0
C. Hyde T. Austin D. Arnold L. Shenault Jr. J. Mickens L. Farrell W. Richardson Jr. C. Manhertz J. Agnew C. Claybrooks TEAM OPPONENTS	2 1 1 1 1 1 0 0 1 0 21 8	2 1 1 0 0 0 0 0 0 0	0 0 0 0 0 0 0	ТВ	0 0 0 1 0 0 1 1 1 0 1 6	0 0 0 0 0 0 1 1 0 0
C. Hyde T. Austin D. Arnold L. Shenault Jr. J. Mickens L. Farrell W. Richardson Jr. C. Manhertz J. Agnew C. Claybrooks TEAM OPPONENTS * PUNTING	2 1 1 1 1 1 0 0 0 21 8	2 1 1 0 0 0 0 0 0 0	0 0 0 0 0 0 0	TB 1	0 0 0 1 0 0 1 1 1 0 1 6	0 0 0 0 0 0 1 1 0 0 0
C. Hyde T. Austin D. Arnold L. Shenault Jr. J. Mickens L. Farrell W. Richardson Jr. C. Manhertz J. Agnew C. Claybrooks TEAM OPPONENTS PUNTING L. Cooke	2 1 1 1 1 1 0 0 1 0 21 8	2 1 1 1 0 0 0 0 0 0 0 0 0 12 1 1 1 1 7 7 8 8 9 9 9 9 9 9 9 9 9 9 9 9 1 1 1 1 1 1	0 0 0 0 0 0 0 0 0 0 0	1	0 0 0 1 0 0 1 1 1 0 0 1 1 6 3 3	0 0 0 0 0 0 0 1 0 0 1 0 0
C. Hyde T. Austin D. Arnold L. Shenault Jr. J. Mickens L. Farrell W. Richardson Jr. C. Manhertz J. Agnew C. Claybrooks TEAM OPPONENTS PUNTING L. Cooke TEAM	2 1 1 1 1 1 0 0 0 1 0 21 8 8 NO. 64	2 1 1 1 0 0 0 0 0 0 0 0 12 1 1 1 1 7 8 8 9 9 9 9 9 9 9 9 9 9 9 9 9 9 1 1 1 1	0 0 0 0 0 0 0 0 0 0 0 0	1 1	0 0 1 1 0 0 1 1 1 0 1 6 3 1 1 8 6 3	0 0 0 0 0 0 1 1 0 0 0 0 0 0 0 0 0 0 0 0
C. Hyde T. Austin D. Arnold L. Shenault Jr. J. Mickens L. Farrell W. Richardson Jr. C. Manhertz J. Agnew C. Claybrooks TEAM OPPONENTS PUNTING L. Cooke TEAM	2 1 1 1 1 1 0 0 0 1 0 21 8 8 NO. 64	2 1 1 1 0 0 0 0 0 0 0 0 12 1 1 1 1 7 8 8 9 9 9 9 9 9 9 9 9 9 9 9 9 9 1 1 1 1	0 0 0 0 0 0 0 0 0 0 0 0	1 1	0 0 1 1 0 0 1 1 1 0 1 6 3 1 1 8 6 3	0 0 0 0 0 0 1 1 0 0 0 0 0 0 0 0 0 0 0 0
C. Hyde T. Austin D. Arnold L. Shenault Jr. J. Mickens L. Farrell W. Richardson Jr. C. Manhertz J. Agnew C. Claybrooks TEAM OPPONENTS PUNTING L. Cooke	2 1 1 1 1 1 0 0 1 0 21 8	2 1 1 1 0 0 0 0 0 0 0 0 12 1 1 1 1 7 8 8 9 9 9 9 9 9 9 9 9 9 9 9 9 9 1 1 1 1	0 0 0 0 0 0 0 0 0 0 0	1	0 0 0 1 0 0 1 1 1 0 0 1 1 6 3 3	0 0 0 0 0 0 1 1 0 0 0 0 0 0 0 0 0 0 0 0
C. Hyde T. Austin D. Arnold L. Shenault Jr. J. Mickens L. Farrell W. Richardson Jr. C. Manhertz J. Agnew C. Claybrooks TEAM OPPONENTS PUNTING L. Cooke TEAM OPPONENTS	2 1 1 1 1 1 0 0 0 21 8 8 NO. 64 64	2 1 1 1 0 0 0 0 0 0 0 0 0 1 2 1 1 YDS AVG 3,026 47.3 3,026 47.3 2,764 45.3	0 0 0 0 0 0 0 0 0 0 0 0 0 0 0 0 0 0 0	1 1 6	0 0 0 1 0 0 1 1 0 1 1 0 1 6 3 3 IN L 28 6 28 6 24 5	0 0 0 0 0 0 0 0 1 0 0 0 0 0 0 0 0 0 0 0
C. Hyde T. Austin D. Arnold L. Shenault Jr. J. Mickens L. Farrell W. Richardson Jr. C. Manhertz J. Agnew C. Claybrooks TEAM OPPONENTS PUNTING L. Cooke TEAM OPPONENTS PUNT RETURNS	2 1 1 1 1 1 0 0 0 1 0 21 8 8 NO. 64	2 1 1 1 0 0 0 0 0 0 0 0 0 1 2 1 1 YDS AVG 3,026 47.3 3,026 47.3 2,764 45.3	0 0 0 0 0 0 0 0 0 0 0 0 0 0 0 0 0 0 0	1 1 6	0 0 0 1 0 0 1 1 0 1 1 0 1 6 3 3 IN L 28 6 28 6 24 5	0 0 0 0 0 0 0 0 0 0 0 0 0 0 0 0 0 0 0
C. Hyde T. Austin D. Arnold L. Shenault Jr. J. Mickens L. Farrell W. Richardson Jr. C. Manhertz J. Agnew C. Claybrooks TEAM OPPONENTS PUNTING L. Cooke TEAM OPPONENTS PUNT RETURNS	2 1 1 1 1 1 0 0 0 21 8 8 NO. 64 64	2 1 1 1 0 0 0 0 0 0 0 0 0 1 2 1 1 YDS AVG 3,026 47.3 3,026 47.3 2,764 45.3	0 0 0 0 0 0 0 0 0 0 0 0 0 0 0 0 0 0 0	1 1 6	0 0 0 1 0 0 1 1 0 1 1 0 1 6 3 3 IN L 28 6 28 6 24 5	0 0 0 0 0 0 0 0 0 0 0 0 0 0 0 0 0 0 0
C. Hyde T. Austin D. Arnold L. Shenault Jr. J. Mickens L. Farrell W. Richardson Jr. C. Manhertz J. Agnew C. Claybrooks TEAM OPPONENTS PUNTING L. Cooke TEAM OPPONENTS PUNTING L. Gooke TEAM OPPONENTS PUNT RETURNS J. Mickens	2 1 1 1 1 1 0 0 0 1 0 2 1 8 8 8 8 8 6 4 6 6 6 6 6 6 6 7 8 8 8 8 8 8 8 8 8 8 8 8	2 1 1 1 0 0 0 0 0 0 0 0 0 0 0 0 0 0 0 0	0 0 0 0 0 0 0 0 0 0 0 0 0 0 0 0 0 0 0	1 1 6 AVG 13.7	0 0 0 1 0 0 1 1 0 1 1 0 1 1 6 3 3 1 1 2 8 6 2 8 6 2 8 6 8 6 8 6 8 8 8 8 8 8 8	0 0 0 0 0 0 0 1 0 0 0 0 0 0 0 0 0 0 0 0
C. Hyde T. Austin D. Arnold L. Shenault Jr. J. Mickens L. Farrell W. Richardson Jr. C. Manhertz J. Agnew C. Claybrooks TEAM OPPONENTS PUNTING L. Cooke TEAM OPPONENTS PUNT RETURNS J. Mickens J. Agnew	2 1 1 1 1 1 0 0 0 1 0 2 1 8 8 NO. 64 64 61	2 1 1 1 0 0 0 0 0 0 0 1 1 2 1 YDS AVG 3,026 47.3 3,026 47.3 2,764 47.3 2,764 8 21	0 0 0 0 0 0 0 0 0 0 0 0 0 0 0 0 0 0 0	1 6 AVG 13.7 6.7	0 0 0 0 1 1 0 0 0 1 1 1 0 0 1 1 1 6 3 3 IN L 28 6 24 5 24 5 LONG 48 14	0 0 0 0 0 0 0 0 0 0 0 0 0 0 0 0 0 0 0
C. Hyde T. Austin D. Arnold L. Shenault Jr. J. Mickens L. Farrell W. Richardson Jr. C. Manhertz J. Agnew C. Claybrooks TEAM OPPONENTS PUNTING L. Cooke TEAM OPPONENTS PUNT RETURNS J. Mickens J. Agnew	2 1 1 1 1 1 0 0 0 1 0 2 1 8 8 NO. 64 64 61	2 1 1 1 0 0 0 0 0 0 0 1 1 2 1 YDS AVG 3,026 47.3 3,026 47.3 2,764 47.3 2,764 8 21	0 0 0 0 0 0 0 0 0 0 0 0 0 0 0 0 0 0 0	1 6 AVG 13.7 6.7	0 0 0 0 1 1 0 0 0 1 1 1 0 0 1 1 1 6 3 3 IN L 28 6 24 5 24 5 LONG 48 14	0 0 0 0 0 0 0 0 0 0 0 0 0 0 0 0 0 0 0
C. Hyde T. Austin D. Arnold L. Shenault Jr. J. Mickens L. Farrell W. Richardson Jr. C. Manhertz J. Agnew C. Claybrooks TEAM OPPONENTS PUNTING L. Cooke TEAM OPPONENTS J. Mickens J. Agnew T. Austin	2 1 1 1 1 1 0 0 21 8 8 NO. 64 64 61 1 1	2 1 1 1 0 0 0 0 0 0 0 12 1 1 7DS AVG 3,026 47.3 3,026 47.3 2,764 45.3	0 0 0 0 0 0 0 0 0 0 0 0 0 0 0 0 0 0 0	1 1 6 13.7 6.7 0.0	0 0 0 1 1 0 0 1 1 1 0 1 1 6 3 3 1 1 1 2 8 6 2 8 6 2 4 5 5 6 6 6 7 8 7 8 8 8 8 8 8 8 8 8 8 8 8 8 8	0 0 0 0 0 0 1 1 0 0 0 1 0 0 0 0 0 0 0 0
C. Hyde T. Austin D. Arnold L. Shenault Jr. J. Mickens L. Farrell W. Richardson Jr. C. Manhertz J. Agnew C. Claybrooks TEAM OPPONENTS PUNTING L. Cooke TEAM OPPONENTS PUNTRETURNS J. Mickens J. Agnew T. Austin TEAM	2 1 1 1 1 1 0 0 21 8 8 NO. 64 64 61 1 1	2 1 1 1 0 0 0 0 0 0 0 12 1 1 7DS AVG 3,026 47.3 3,026 47.3 2,764 45.3	0 0 0 0 0 0 0 0 0 0 0 0 0 0 0 0 0 0 0	1 1 6 13.7 6.7 0.0	0 0 0 1 1 0 0 1 1 1 0 1 1 6 3 3 1 1 1 2 8 6 2 8 6 2 4 5 5 6 6 6 7 8 7 8 8 8 8 8 8 8 8 8 8 8 8 8 8	0 0 0 0 0 0 0 1 1 0 0 0 0 0 0 0 0 0 0 0
C. Hyde T. Austin D. Arnold L. Shenault Jr. J. Mickens L. Farrell W. Richardson Jr. C. Manhertz J. Agnew C. Claybrooks TEAM OPPONENTS PUNTING L. Cooke TEAM OPPONENTS PUNTRETURNS J. Mickens J. Agnew T. Austin TEAM	2 1 1 1 1 1 0 0 21 8 8 NO. 64 64 61 1 1	2 1 1 1 0 0 0 0 0 0 0 12 1 1 7DS AVG 3,026 47.3 3,026 47.3 2,764 45.3	0 0 0 0 0 0 0 0 0 0 0 0 0 0 0 0 0 0 0	1 1 6 13.7 6.7 0.0	0 0 0 1 1 0 0 1 1 1 0 1 1 6 3 3 1 1 1 2 8 6 2 8 6 2 4 5 5 6 6 6 7 8 7 8 8 8 8 8 8 8 8 8 8 8 8 8 8	0 0 0 0 0 0 0 1 1 0 0 0 0 0 0 0 0 0 0 0
C. Hyde T. Austin D. Arnold L. Shenault Jr. J. Mickens L. Farrell W. Richardson Jr. C. Manhertz J. Agnew C. Claybrooks TEAM OPPONENTS PUNT RETURNS J. Mickens J. Agnew T. Austin TEAM OPPONENTS	2 1 1 1 1 1 0 0 2 1 0 2 1 0 6 4 6 6 6 1 1 1 1 1 1 1 1 1 1 1 1 1 1 1	2 1 1 1 0 0 0 0 0 0 1 1 2 1 YDS AVG 3,026 47.3 3,026 47.3 2,764 45.3 FC 8 21 0 29 26	0 0 0 0 0 0 0 0 0 0 0 0 0 0 0 0 0 0 0	1 6 AVG 13.7 6.7	0 0 0 0 1 1 0 0 0 1 1 1 0 0 1 1 6 3 3 IN L 28 6 24 5 24 5 24 5 4 24 1 4 0 4 48 27	0 0 0 0 0 0 0 0 0 0 0 0 0 0 0 0 0 0 0
C. Hyde T. Austin D. Arnold L. Shenault Jr. J. Mickens L. Farrell W. Richardson Jr. C. Manhertz J. Agnew C. Claybrooks TEAM OPPONENTS PUNT RETURNS J. Mickens J. Agnew T. Austin TEAM OPPONENTS	2 1 1 1 1 1 0 0 2 1 0 2 1 0 6 4 6 6 6 1 1 1 1 1 1 1 1 1 1 1 1 1 1 1	2 1 1 1 0 0 0 0 0 0 1 1 2 1 YDS AVG 3,026 47.3 3,026 47.3 2,764 45.3 FC 8 21 0 29 26	0 0 0 0 0 0 0 0 0 0 0 0 0 0 0 0 0 0 0	1 1 6 13.7 6.7 0.0	0 0 0 0 1 1 0 0 0 1 1 1 0 0 1 1 6 3 3 IN L 28 6 24 5 24 5 24 5 4 24 1 4 0 4 48 27	0 0 0 0 0 0 0 0 0 0 0 0 0 0 0 0 0 0 0
C. Hyde T. Austin D. Arnold L. Shenault Jr. J. Mickens L. Farrell W. Richardson Jr. C. Manhertz J. Agnew C. Claybrooks TEAM OPPONENTS PUNTING L. Cooke TEAM OPPONENTS PUNT RETURNS J. Agnew T. Austin TEAM OPPONENTS T. Austin TEAM OPPONENTS **KICKOFF RETURNS **KICKOFF RETURNS	2 1 1 1 1 1 0 0 2 1 0 2 1 0 6 4 6 6 6 1 1 1 1 1 1 1 1 1 1 1 1 1 1 1	2 1 1 1 0 0 0 0 0 0 1 1 2 1 YDS AVG 3,026 47.3 3,026 47.3 2,764 45.3 FC 8 21 0 29 26	0 0 0 0 0 0 0 0 0 0 0 0 0 0 0 0 0 0 0	1 1 6 13.7 6.7 0.0	0 0 0 0 1 1 0 0 0 1 1 1 0 0 1 1 6 3 3 IN L 28 6 24 5 24 5 24 5 4 24 1 4 0 4 48 27	0 0 0 0 0 0 1 0 0 0 0 0 0 0 0 0 0 0 0 0
C. Hyde T. Austin D. Arnold L. Shenault Jr. J. Mickens L. Farrell W. Richardson Jr. C. Manhertz J. Agnew C. Claybrooks TEAM OPPONENTS PUNTING L. Cooke TEAM OPPONENTS PUNT RETURNS J. Agnew T. Austin TEAM OPPONENTS T. Austin TEAM OPPONENTS **KICKOFF RETURNS **KICKOFF RETURNS	2 1 1 1 1 1 0 0 0 1 1 0 0 64 64 64 61 1 1 1 1 1 1 1 0 0 0 0 1 1 1 1 1 1 1	2 1 1 1 0 0 0 0 0 0 1 2 1 1 YDS AVG 3,026 47.3 3,026 47.3 3,026 47.3 2,764 45.3 FC 8 21 0 0 29 26 27 27 8 8 8 21 9 9 9 9 9 9 9 9 9 9 9 9 9 9 9 9 9 9	0 0 0 0 0 0 0 0 0 0 0 0 0 0 0 0 0 0 0	1 1 6 13.7 6.7 0.0	0 0 0 1 1 0 0 1 1 1 6 3 3 IN L 28 6 28 6 24 5 LONG 48 27 LONG 102t	0 0 0 0 0 0 0 0 0 0 0 0 0 0 0 0 0 0 0
C. Hyde T. Austin D. Arnold L. Shenault Jr. J. Mickens L. Farrell W. Richardson Jr. C. Manhertz J. Agnew C. Claybrooks TEAM OPPONENTS PUNTING L. Cooke TEAM OPPONENTS PUNT RETURNS J. Mickens J. Agnew T. Austin TEAM OPPONENTS KICKOFF RETURNS VICKOFF RETURNS J. Agnew S. Agnew J. Agnew	2 1 1 1 1 1 0 0 0 1 1 0 0 64 64 64 61 1 1 1 1 1 1 1 0 0 0 0 1 1 1 1 1 1 1	2 1 1 1 0 0 0 0 0 0 1 2 1 1 YDS AVG 3,026 47.3 3,026 47.3 3,026 47.3 2,764 45.3 FC 8 21 0 0 29 26 27 27 8 8 8 21 9 9 9 9 9 9 9 9 9 9 9 9 9 9 9 9 9 9	0 0 0 0 0 0 0 0 0 0 0 0 0 0 0 0 0 0 0	1 1 6 13.7 6.7 0.0	0 0 0 1 1 0 0 1 1 1 6 3 3 IN L 28 6 28 6 24 5 LONG 48 27 LONG 102t	0 0 0 0 0 0 0 0 0 0 0 0 0 0 0 0 0 0 0
C. Hyde T. Austin D. Arnold L. Shenault Jr. J. Mickens L. Farrell W. Richardson Jr. C. Manhertz J. Agnew C. Claybrooks TEAM OPPONENTS PUNTING L. Cooke TEAM OPPONENTS PUNT RETURNS J. Mickens J. Agnew T. Austin TEAM OPPONENTS KICKOFF RETURNS J. Agnew	2 1 1 1 1 0 0 2 1 0 0 2 1 0 6 4 6 4 6 1 1 1 1 1 1 1 1 1 1 1 1 1 1 1	2 1 1 1 0 0 0 0 0 0 0 1 2 1 1 YDS AVG 3,026 47.3 3,026 47.3 2,764 45.3 FC 8 21 0 29 26 YDS 525 173	0 0 0 0 0 0 0 0 0 0 0 0 0 0 0 0 0 0 0	1 1 6 13.7 6.7 0.0	0 0 0 1 1 0 0 1 1 1 6 3 3 IN L 28 6 24 6 24 6 24 0 48 14 0 48 27 LONG	0 0 0 0 0 0 0 0 0 0 0 0 0 0 0 0 0 0 0
C. Hyde T. Austin D. Arnold L. Shenault Jr. J. Mickens L. Farrell W. Richardson Jr. C. Manhertz J. Agnew C. Claybrooks TEAM OPPONENTS PUNTING L. Cooke TEAM OPPONENTS J. Mickens J. Agnew T. Austin TEAM OPPONENTS VICKOFF RETURNS J. Agnew J. Mickens	2 1 1 1 1 1 0 0 0 21 8 8 NO. 64 64 61 1 1 1 1 1 1 8 1 1 1 1 1 1 1 1 1 1 1	2 1 1 1 0 0 0 0 0 0 0 0 0 0 0 0 0 0 0 0	0 0 0 0 0 0 0 0 0 0 0 0 0 0 0 0 0 0 0	1 1 6 13.7 6.7 0.0	0 0 0 1 1 0 0 1 1 1 0 1 1 6 3 3 IN L 28 6 28 6 24 5 14 0 48 14 0 48 14 0 0 48 12 10 10 10 10 10 10 10 10 10 10 10 10 10	0 0 0 0 0 0 0 0 0 0 0 0 0 0 0 0 0 0 0
C. Hyde T. Austin D. Arnold L. Shenault Jr. J. Mickens L. Farrell W. Richardson Jr. C. Manhertz J. Agnew C. Claybrooks TEAM OPPONENTS PUNTING L. Cooke TEAM OPPONENTS J. Mickens J. Agnew T. Austin TEAM OPPONENTS VICKOFF RETURNS J. Agnew J. Mickens	2 1 1 1 1 1 0 0 0 21 8 8 NO. 64 64 61 1 1 1 1 1 1 8 1 1 1 1 1 1 1 1 1 1 1	2 1 1 1 0 0 0 0 0 0 0 0 0 0 0 0 0 0 0 0	0 0 0 0 0 0 0 0 0 0 0 0 0 0 0 0 0 0 0	1 1 6 13.7 6.7 0.0	0 0 0 1 1 0 0 1 1 1 0 1 1 6 3 3 IN L 28 6 28 6 24 5 14 0 48 14 0 48 14 0 0 48 12 10 10 10 10 10 10 10 10 10 10 10 10 10	0 0 0 0 0 0 0 0 0 0 0 0 0 0 0 0 0 0 0
C. Hyde T. Austin D. Arnold L. Shenault Jr. J. Mickens L. Farrell W. Richardson Jr. C. Manhertz J. Agnew C. Claybrooks TEAM OPPONENTS PUNTING L. Cooke TEAM OPPONENTS PUNT RETURNS J. Mickens J. Agnew T. Austin TEAM OPPONENTS KICKOFF RETURNS J. Agnew J. Agnew J. Agnew J. Mickens J. Agnew J. Mickens J. Agnew J. Agnew J. Mickens J. Agnew J. Mickens D. Arnold	2 1 1 1 1 0 0 21 8 8 8 8 64 61 1 1 1 1 1 8 8 8 8 8 1 1 1 1 1 1 1 1	2 1 1 1 0 0 0 0 0 0 0 0 0 0 0 0 0 0 0 0	0 0 0 0 0 0 0 0 0 0 0 0 0 0 0 0 0 0 0	1 1 6 13.7 6.7 0.0	0 0 0 1 1 0 0 1 1 1 0 1 1 6 3 3 IN L 28 6 28 6 24 5 14 0 48 14 0 48 14 0 0 48 12 10 10 10 10 10 10 10 10 10 10 10 10 10	0 0 0 0 0 0 0 0 0 0 0 0 0 0 0 0 0 0 0
C. Hyde T. Austin D. Arnold L. Shenault Jr. J. Mickens L. Farrell W. Richardson Jr. C. Manhertz J. Agnew C. Claybrooks TEAM OPPONENTS PUNTING L. Cooke TEAM OPPONENTS PUNT RETURNS J. Mickens J. Agnew T. Austin TEAM OPPONENTS KICKOFF RETURNS J. Agnew J. Agnew J. Agnew J. Mickens J. Agnew J. Mickens J. Agnew J. Agnew J. Mickens J. Agnew J. Mickens D. Arnold	2 1 1 1 1 1 0 0 0 21 8 8 NO. 64 64 61 1 1 1 1 1 1 8 1 1 1 1 1 1 1 1 1 1 1	2 1 1 1 0 0 0 0 0 0 0 1 2 1 1 YDS AVG 3,026 47.3 3,026 47.3 2,764 45.3 FC 8 21 0 29 26 YDS 525 173	0 0 0 0 0 0 0 0 0 0 0 0 0 0 0 0 0 0 0	1 1 6 13.7 6.7 0.0	0 0 0 1 1 0 0 1 1 1 6 3 3 IN L 28 6 24 6 24 6 24 0 48 14 0 48 27 LONG	0 0 0 0 0 0 0 0 0 0 0 0 0 0 0 0 0 0 0
C. Hyde T. Austin D. Arnold L. Shenault Jr. J. Mickens L. Farrell W. Richardson Jr. C. Manhertz J. Agnew C. Claybrooks TEAM OPPONENTS PUNTING L. Cooke TEAM OPPONENTS PUNT RETURNS J. Mickens J. Agnew T. Austin TEAM OPPONENTS KICKOFF RETURNS J. Mickens D. Agnew J. Agnew J. Agnew J. Agnew T. Austin TEAM OPPONENTS L. Ganew J. Agnew J. Agn	2 1 1 1 1 1 0 0 2 1 1 0 0 2 1 1 0 6 4 6 4 6 1 1 1 1 1 1 1 1 1 1 1 1 1 1 1	2 1 1 1 0 0 0 0 0 0 1 2 1 YDS AVG 3,026 47.3 3,026 47.3 3,026 47.3 2,764 45.3 FC 8 21 0 29 26 YDS 525 173 13 711 966	0 0 0 0 0 0 0 0 0 0 0 0 0 0 0 0 0 0 0	1 1 6 13.7 6.7 0.0	0 0 0 1 1 0 0 1 1 1 6 3 3 IN L 28 6 24 5 24 5 14 0 48 27 LONG 102t 29 13	0 0 0 0 0 0 0 0 0 0 0 0 0 0 0 0 0 0 0
C. Hyde T. Austin D. Arnold L. Shenault Jr. J. Mickens L. Farrell W. Richardson Jr. C. Manhertz J. Agnew C. Claybrooks TEAM OPPONENTS PUNTING L. Cooke TEAM OPPONENTS PUNT RETURNS J. Mickens J. Agnew T. Austin TEAM OPPONENTS KICKOFF RETURNS J. Agnew J. Agnew J. Agnew J. Mickens J. Agnew J. Mickens J. Agnew J. Agnew J. Mickens J. Agnew J. Mickens D. Arnold	2 1 1 1 1 1 0 0 0 21 8 8 NO. 64 64 61 11 1 1 1 1 1 1 1 0 0 0 0 1 1 1 1 1 1	2 1 1 1 0 0 0 0 0 0 0 12 12 1 YDS AVG 3,026 47.3 3,026 47.3 3,026 47.3 2,764 45.3 EC 8 21 0 29 29 26 YDS 525 173 13 711 966	0 0 0 0 0 0 0 0 0 0 0 0 0 0 0 0 0 0 0	1 1 6 13.7 6.7 0.0	0 0 0 1 1 0 0 1 1 1 6 3 3 IN L 28 6 24 5 24 5 14 0 48 27 LONG 102t 29 13	0 0 0 0 0 0 0 0 0 0 0 0 0 0 0 0 0 0 0
C. Hyde T. Austin D. Arnold L. Shenault Jr. J. Mickens L. Farrell W. Richardson Jr. C. Manhertz J. Agnew C. Claybrooks TEAM OPPONENTS PUNTING L. Cooke TEAM OPPONENTS PUNT RETURNS J. Mickens J. Agnew T. Austin TEAM OPPONENTS KICKOFF RETURNS J. Agnew J. Mickens D. Agnew J. Mickens D. Agnew J. Mickens D. Agnew J. Mickens D. Arnold TEAM OPPONENTS FIELD GOALS	2 1 1 1 1 1 0 0 0 21 8 8 NO. 64 64 61 11 1 1 1 1 1 1 1 0 0 0 0 1 1 1 1 1 1	2 1 1 1 0 0 0 0 0 0 0 12 12 1 YDS AVG 3,026 47.3 3,026 47.3 3,026 47.3 2,764 45.3 EC 8 21 0 29 29 26 YDS 525 173 13 711 966	0 0 0 0 0 0 0 0 0 0 0 0 0 0 0 0 0 0 0	1 1 6 13.7 6.7 0.0	0 0 0 1 1 0 0 1 1 1 6 3 1 1 1 6 28 6 28 6 28 6 24 0 48 14 0 0 48 12 12 12 12 12 12 12 12 12 12 12 12 12	0 0 0 0 0 0 0 0 0 0 0 0 0 0 0 0 0 0 0
C. Hyde T. Austin D. Arnold L. Shenault Jr. J. Mickens L. Farrell W. Richardson Jr. C. Manhertz J. Agnew C. Claybrooks TEAM OPPONENTS PUNTING L. Cooke TEAM OPPONENTS PUNT RETURNS J. Mickens J. Agnew T. Austin TEAM OPPONENTS KICKOFF RETURNS J. Agnew J. Mickens D. Arnold TEAM OPPONENTS FIELD GOALS FIELD GOALS J. Lambo	2 1 1 1 1 1 0 0 2 1 1 0 2 1 1 0 2 1 1 0 0 2 1 1 1 1	2 1 1 1 0 0 0 0 0 0 1 2 1 1 YDS AVG 3,026 47.3 3,026 47.3 3,026 47.3 2,764 45.3 FC 8 21 0 29 29 26 173 13 13 171 173 173 173 173 173 173 1	0 0 0 0 0 0 0 0 0 0 0 0 0 0 0 0 0 0 0	1 1 6 13.7 6.7 0.0	0 0 0 1 1 0 0 1 1 1 0 1 1 6 3 3 IN L 28 6 28 6 24 5 14 0 48 14 0 48 27 LONG 102t 29 102t 102t	0 0 0 0 0 0 0 0 0 0 0 0 0 0 0 0 0 0 0
C. Hyde T. Austin D. Arnold L. Shenault Jr. J. Mickens L. Farrell W. Richardson Jr. C. Manhertz J. Agnew C. Claybrooks TEAM OPPONENTS PUNTING L. Cooke TEAM OPPONENTS PUNT RETURNS J. Mickens J. Agnew T. Austin TEAM OPPONENTS KICKOFF RETURNS J. Mickens D. Arnold TEAM OPPONENTS KICKOFF RETURNS J. Mickens J. Agnew T. Austin TEAM OPPONENTS KICKOFF RETURNS J. Mickens D. Arnold TEAM OPPONENTS FIELD GOALS J. Lambo M. Wright	2 1 1 1 1 1 0 0 0 21 8 8 NO. 64 64 61 11 1 18 21 1 10 22 22 8 8 1 1 1 1 1 1 1 1 1 1 1 1 1 1 1	2 1 1 1 0 0 0 0 0 0 1 12 1 1 2,764 47.3 3,026 47.3 3,026 47.3 3,026 47.3 2,764 45.3 EC 8 21 0 29 26 YDS 525 173 13 711 966	0 0 0 0 0 0 0 0 0 0 0 0 0 0 0 0 0 0 0	1 1 6 13.7 6.7 0.0	0 0 0 1 1 0 0 1 1 1 0 1 1 6 3 3 IN L 28 6 28 6 24 6 24 6 24 0 48 14 0 48 27 LONG 102t 29 13 102t 40-49 0/1 3/4	0 0 0 0 0 0 0 0 0 0 0 0 0 0 0 0 0 0 0
C. Hyde T. Austin D. Arnold L. Shenault Jr. J. Mickens L. Farrell W. Richardson Jr. C. Manhertz J. Agnew C. Claybrooks TEAM OPPONENTS PUNTING L. Cooke TEAM OPPONENTS PUNT RETURNS J. Mickens J. Agnew T. Austin TEAM OPPONENTS KICKOFF RETURNS J. Mickens D. Arnold TEAM OPPONENTS KICKOFF RETURNS J. Mickens J. Agnew T. Austin TEAM OPPONENTS KICKOFF RETURNS J. Mickens D. Arnold TEAM OPPONENTS FIELD GOALS J. Lambo M. Wright	2 1 1 1 1 1 0 0 0 21 8 8 NO. 64 64 61 11 1 18 21 1 10 22 22 8 8 1 1 1 1 1 1 1 1 1 1 1 1 1 1 1	2 1 1 1 0 0 0 0 0 0 1 12 1 1 2,764 47.3 3,026 47.3 3,026 47.3 3,026 47.3 2,764 45.3 EC 8 21 0 29 26 YDS 525 173 13 711 966	0 0 0 0 0 0 0 0 0 0 0 0 0 0 0 0 0 0 0	1 1 6 13.7 6.7 0.0	0 0 0 1 1 0 0 1 1 1 0 1 1 6 3 3 IN L 28 6 28 6 24 6 24 6 24 0 48 14 0 48 27 LONG 102t 29 13 102t 40-49 0/1 3/4	0 0 0 0 0 0 0 0 0 0 0 0 0 0 0 0 0 0 0
C. Hyde T. Austin D. Arnold L. Shenault Jr. J. Mickens L. Farrell W. Richardson Jr. C. Manhertz J. Agnew C. Claybrooks TEAM OPPONENTS PUNTING L. Cooke TEAM OPPONENTS PUNT RETURNS J. Mickens J. Agnew T. Austin TEAM OPPONENTS KICKOFF RETURNS J. Agnew J. Mickens D. Arnold TEAM OPPONENTS FIELD GOALS FIELD GOALS J. Lambo	2 1 1 1 1 1 0 0 2 1 1 0 2 1 1 0 2 1 1 0 0 2 1 1 1 1	2 1 1 1 0 0 0 0 0 0 1 2 1 1 YDS AVG 3,026 47.3 3,026 47.3 3,026 47.3 2,764 45.3 FC 8 21 0 29 29 26 173 13 13 171 173 173 173 173 173 173 1	0 0 0 0 0 0 0 0 0 0 0 0 0 0 0 0 0 0 0	1 1 6 13.7 6.7 0.0	0 0 0 1 1 0 0 1 1 1 0 1 1 6 3 3 IN L 28 6 28 6 24 5 14 0 48 14 0 48 27 LONG 102t 29 102t 102t	0 0 0 0 0 0 0 0 0 0 0 0 0 0 0 0 0 0 0

2-Pt Conv: D. Arnold 1, J. O'Shaughnessy 1, D. Ogunbowale 0, TM 2-6, OPP 0-0

SACKS: J. Allen 5.5, D. Smoot 5.0, R. Robertson-Harris 3.0, A. Gotsis 2.0, D. Wilson 2.0, T. Bryan 2.0, J. Ward 2.0, K. Chaisson 1.0, D. Hamilton 1.0, A. Wingard 1.0, M. Brown 1.0, R. Ford 0.5, TM 26.0, OPP 28.0 FUM/LOST: T. Lawrence 9/5, J. Robinson 4/2, C. Hyde 2/2, D. Arnold 1/1, L. Shenault Jr. 1/1, T. Austin 1/1, J. Agnew 1/0, J. Mickens 1/0, L. Farrell 1/0, TM 21/12, OPP 8/1

* PASSING	ATT	CMP	YDS	CMP%	YDS/ATT	TD	TD%	INT	INT%	LONG	SACK	LOST	RATING
T. Lawrence	543	319	3,225	58.7	5.9	9	1.7	14	2.6	58	29.0	212	70.6
C. Beathard	2	2	33	100.0	16.5	0	0.0	0	0.0	28	0.0	0	118.8
TEAM	545	321	3,258	58.9	6.0	9	1.7	14	2.6	58	29	212	70.9
OPPONENTS	480	335	3,636	69.8	7.6	20	4.2	6	1.3	55	26	190	100.5

PATRIOTS 2021 STATS

NEW ENGLAND PA	ATRIOTS	/ REGUL	AR SI	EASON '	WEEK 16	/ THRO	UGH S	SUNDAY,	, DECEM
WON 9, LOST 6						BILI	L BELIC	HICK (15	GAMES)
09/12		16-17		Mia	mi				5,878
09/19		25-6		at N	I.Y. Jets v Orleans				5,626
09/26 10/03		13-28 17-19			npa Bay			6	5,878 5,878
10/10	. . '	25-22			louston				8,450
10/17	L 2	29-35 (OT)		Dal					5,878
10/24	W 5	54-13			. Jets				5,878
10/31	W 2	27-24			.A. Charge	rs			0,240
11/07 11/14	W Z	24-6 45-7			Carolina veland			1	2,203 5,878
11/18		25-0			itlanta			6	8,286
11/28		36-13			nessee				5,878
12/06		14-10			Buffalo				9,694
12/18		17-27			ndianapolis	S			6,391
12/26	L 2	21-33	21 TE	Buf				6	5,878
		20	21 IE#	M STAT	151105		NE	0	PP.
FIRST DOWNS							09		274
Rushing Passing							12 64		97 161
Penalty							33		16
Third Down	n-Made/Att	t				78/1		67/	187
Third Down						41.	3%		.8%
Fourth Dov						11/	17	17	/31
Fourth Dov TOTAL NET YARDS	vn Efficiend	СУ				64. 5 1	7% 58		.8% 732
Avg. Per G	ame						3.9		15.5
Total Plays	3						223		926
Avg. Per P	lay						5.6		5.1
NET YARDS RUSHING							36		827
Avg. Per G Total Rush	ame						2.4 426		21.8 404
Avg. Per R							4.3		4.5
NET YARDS PASSING	;					3,3		2,	905
Avg. Per G Sacked/Ya	ame					22	1.5	19	93.7
						26/2		33/	
Gross Yard Attempts/0						3,5 471/3	547	3, 489/	135
Pct. of Con		15				67.			207
Had Interc						07.	12	30	20
PUNTS/AVERAGE	•					45/4	7.5	47/4	7.1
Net Puntin	g Average					3	9.6	3	38.6
PUNT RETURN/AVG. KICKOFF RETURN/A						26/1 21/2		15/ 48/2	9.0
INTERCEPTION RETU						20/1		12/1	
PENALTIES/YARDS	,					84/7		92/	
FUMBLES/BALL LOS	Т						/8		4/7
TOUCHDOWNS							41		30
Rushing							18		8
Passing Returns							20 3		19 3
EXTRA POINTS/ATTE	MPTS					34/		23	/26
TWO POINT CONVER	SION/ATT.					3	3/3		0/3
FIELD GOALS/ATTEM AVG. TIME OF POSSE						34/ 30:			/30 7:38
		Q1		Q2	Q3	Q/		OT 25	r:38 PTS
* SCORE BY PERIODS TEAM	•	70		115	61	142		0	388
OPPONENTS		72		74	53	55		6	260
SCORING	Τ̈́D	RU 0	PA 0	RT 0	K-PAT	FG	2PT	S	PTS
N. Folk D. Harris	0 12	12	0	0	34/38 0/0	34/37 0/0	0 0	0 0	136 72
H. Henry	9	0	9	Ö	0/0	0/0	Ö	Ö	54
K. Bourne	5	Ō	5	Ō	0/0	0/0	Ō	Ō	30
N. Agholor	3	0	3	0	0/0	0/0	0	0	18
R. Stevenson	3	3	0	0	0/0	0/0	0	0	18
J. Taylor	2	2	0 1	0 0	0/0	0/0	0	0 0	12
J. Meyers B. Bolden	1	0	1	0	0/0 0/0	0/0 0/0	2 1	0	10 8
J. Jackson	i	0	Ó	1	0/0	0/0	Ó	0	6
A. Phillips	i	0	Ö	1	0/0	0/0	0	0	6
				0	0/0	0/0	0	0	
J. Smith	1	0	1						6
J. Smith K. Van Noy	1 1	Ō	ò	ī	0/0	0/0	Ö	0	6
J. Smith K. Van Noy J. White	1 1 1	0 1	0 0	1	0/0 0/0	0/0 0/0	0	0 0	6 6
J. Smith K. Van Noy	1 1	Ō	ò	ī	0/0	0/0	Ö	0	6

20, 2021					
* RUSHING	NO	MDC	41/0	LONG	TD
	NO. 182	YDS 857	AVG 4.7	LONG 64t	
D. Harris			4.7		12
R. Stevenson	110	465	4.2	21	3
	36	176	4.9	24	5
B. Bolden					0
M. Jones	39	113	2.9	13	0
K. Bourne	9	100	11.1	18	0
					Ů.
J. White	10	38	3.8	10	1
J. Taylor	19	37	1.9	15	2
	7	30		9	
J. Smith			4.3		0
N. Agholor	3	11	3.7	6	0
	1	9	9.0	9	Ō
J. Meyers					
G. Olszewski	1	9	9.0	9	0
B. Hoyer	9	-9	-1.0	-1	0
TEAM	426	1,836	4.3	64t	
TEAM	420	1,030	4.3	041	18
OPPONENTS	404	1,827	4.5	75	8
* RECEIVING	TAR 110	NO. 71	YDS 723	AVG L0 10.2 3	NG TD
J. Meyers	110	71	723	10.2 3	8 1
J. Meyers	110	42	/20	11.4	0 1
H. Henry	64		480		
N. Agholor	61	36	450	12.5 4	4 3
I/ Davissa	60	47	700		5t 5
K. Bourne				14.9	
B. Bolden	44	37	364	9.8 2	8 1
J. Smith	44	27	274	10.1 2	8 1
				10.1	
N. Harry	21	12	184	15.3 4	3 0
R. Stevenson	16	13	121	9.3 4	1 0
			84		
D. Harris	15	13		6.5 2	
J. White	14	12	94	7.8 2	8 0
J. Johnson	5	4	43	10.8 2	
2. 201112011					
J. Taylor	4	4	8	2.0 5	5 0
G. Olszewski	2	1	22	22.0 2	2 0
	460	319	3,547		
TEAM	460	319	3,547	11.1	ot 20
OPPONENTS	471	287	3,135	10.9	5t 20 7t 19
* INTERCEPTIONS	NO. 7	YDS 92	AVG 13.1	LONG	TD
J. Jackson	7	92	13.1	88t	1
		72	10.1	001	
A. Phillips	4	39	9.8	26t	1
K. Dugger	3	80	26.7	37	0
N. Dugger	3	22	7.3	22	
D. McCourty					0
K. Van Noy	1	35	35.0	35t	1
	1	1	1.0	1	Ö
J. Collins Sr.			1.0		
J. Jones	1	0	0.0	0	0
TEAM	20	269		88t	3
TEAM	20	269 225	13.5	88t	3
TEAM OPPONENTS	20 12	269 225		88t 46	3 2
TEAM OPPONENTS	12	225	13.5 18.8	46	
TEAM OPPONENTS * FUMBLES	12 FUM	225	13.5 18.8	46 REC	TD
TEAM OPPONENTS	FUM 6	225 LST 2	13.5 18.8	REC 1	TD
TEAM OPPONENTS * FUMBLES M. Jones	FUM 6	225 LST 2	13.5 18.8 FF 0	REC 1	TD 0
TEAM OPPONENTS * FUMBLES M. Jones D. Harris	12 FUM 6 2	225 LST 2 2	13.5 18.8 FF 0 0	46 REC 1 2	TD 0 0
TEAM OPPONENTS • FUMBLES M. Jones D. Harris K. Bourne	FUM 6 2 1	225 LST 2 2 1	13.5 18.8 FF 0 0	1 2 0	TD 0 0 0
TEAM OPPONENTS * FUMBLES M. Jones D. Harris	FUM 6 2 1 2	225 LST 2 2	13.5 18.8 FF 0 0	46 REC 1 2	TD 0 0
TEAM OPPONENTS FUMBLES M. Jones D. Harris K. Bourne R. Stevenson	FUM 6 2 1 2	225 LST 2 2 1 1	13.5 18.8 FF 0 0 0	REC 1 2 0 0	TD 0 0 0 0
TEAM OPPONENTS * FUMBLES M. Jones D. Harris K. Bourne R. Stevenson J. Taylor	FUM 6 2 1 2	225 LST 2 2 1 1 1	13.5 18.8 FF 0 0 0	REC 1 2 0 0 0 0	TD 0 0 0 0 0
TEAM OPPONENTS FUMBLES M. Jones D. Harris K. Bourne R. Stevenson	12 FUM 6 2 1 2 1 1	225 LST 2 2 1 1 1 1	13.5 18.8 FF 0 0 0 0	REC 1 2 0 0 0	TD 0 0 0 0 0
TEAM OPPONENTS * FUMBLES M. Jones D. Harris K. Bourne R. Stevenson J. Taylor N. Harry	12 FUM 6 2 1 2 1 1	225 LST 2 2 1 1 1 1	13.5 18.8 FF 0 0 0 0	REC 1 2 0 0 0	TD 0 0 0 0 0
TEAM OPPONENTS FUMBLES M. Jones D. Harris K. Bourne R. Stevenson J. Taylor N. Harry D. Andrews	FUM 6 2 1 2 1 1 0	225 LST 2 2 1 1 1 1 0	13.5 18.8 FF 0 0 0 0 0	REC 1 2 0 0 0 0	TD 0 0 0 0 0 0
TEAM OPPONENTS * FUMBLES M. Jones D. Harris K. Bourne R. Stevenson J. Taylor N. Harry	FUM 6 2 1 2 1 1 0 0	225 LST 2 2 1 1 1 1 0 0	13.5 18.8 FF 0 0 0 0 0	REC 1 2 0 0 0 0 0 1 1 1 1	TD 0 0 0 0 0 0 0
TEAM OPPONENTS FUMBLES M. Jones D. Harris K. Bourne R. Stevenson J. Taylor N. Harry D. Andrews Y. Durant	FUM 6 2 1 2 1 1 0	225 LST 2 2 1 1 1 1 0	13.5 18.8 FF 0 0 0 0 0	REC 1 2 0 0 0 0	TD 0 0 0 0 0 0 0
TEAM OPPONENTS * FUMBLES M. Jones D. Harris K. Bourne R. Stevenson J. Taylor N. Harry D. Andrews Y. Durant G. Olszewski	FUM 6 2 1 2 1 1 0 0	225 LST 2 2 1 1 1 0 0	13.5 18.8 FF 0 0 0 0 0	REC 1 2 0 0 0 1 1 1	TD 0 0 0 0 0 0 0
TEAM OPPONENTS FUMBLES M. Jones D. Harris K. Bourne R. Stevenson J. Taylor N. Harry D. Andrews Y. Durant G. Olszewski J. Smith	12 FUM 6 2 1 2 1 1 0 0 2 1	225 LST 2 2 1 1 1 0 0 0	13.5 18.8 FF 0 0 0 0 0	REC 1 2 0 0 0 1 1 1 1 2	TD 0 0 0 0 0 0 0 0
TEAM OPPONENTS FUMBLES M. Jones D. Harris K. Bourne R. Stevenson J. Taylor N. Harry D. Andrews Y. Durant G. Olszewski J. Smith B. Bolden	FUM 6 2 1 2 1 1 0 0 2 1 1	225 LST 2 2 1 1 1 0 0 0 0	13.5 18.8 FF 0 0 0 0 0 0	REC 1 2 0 0 0 1 1 1 1 2	TD 0 0 0 0 0 0 0 0 0
TEAM OPPONENTS FUMBLES M. Jones D. Harris K. Bourne R. Stevenson J. Taylor N. Harry D. Andrews Y. Durant G. Olszewski J. Smith B. Bolden	FUM 6 2 1 2 1 1 0 0 2 1 1	225 LST 2 2 1 1 1 0 0 0	13.5 18.8 FF 0 0 0 0 0	REC 1 2 0 0 0 1 1 1 1 2	TD 0 0 0 0 0 0 0 0 0
TEAM OPPONENTS * FUMBLES M. Jones D. Harris K. Bourne R. Stevenson J. Taylor N. Harry D. Andrews Y. Durant G. Olszewski J. Smith B. Bolden TEAM	FUM 6 2 1 2 1 0 0 1 1 1 1 17	225 LST 2 2 1 1 1 0 0 0 0 0 8	13.5 18.8 FF 0 0 0 0 0 0 0	REC 1 2 0 0 0 0 1 1 1 1 2 0 0 8	TD 0 0 0 0 0 0 0 0 0 0
TEAM OPPONENTS FUMBLES M. Jones D. Harris K. Bourne R. Stevenson J. Taylor N. Harry D. Andrews Y. Durant G. Olszewski J. Smith B. Bolden	FUM 6 2 1 2 1 1 0 0 2 1 1	225 LST 2 2 1 1 1 0 0 0 0	13.5 18.8 FF 0 0 0 0 0 0	REC 1 2 0 0 0 1 1 1 1 2	TD 0 0 0 0 0 0 0 0 0
TEAM OPPONENTS FUMBLES M. Jones D. Harris K. Bourne R. Stevenson J. Taylor N. Harry D. Andrews Y. Durant G. Olszewski J. Smith B. Bolden TEAM OPPONENTS	FUM 6 2 1 2 1 0 0 1 1 1 1 17 15	225 LST 2 1 1 1 0 0 0 0 0 8 7	13.5 18.8 FF 0 0 0 0 0 0 0	46 REC 1 2 0 0 0 1 1 1 2 0 8 4	TD 0 0 0 0 0 0 0 0 0 0 0 0
TEAM OPPONENTS *FUMBLES M. Jones D. Harris K. Bourne R. Stevenson J. Taylor N. Harry D. Andrews Y. Durant G. Olszewski J. Smith B. Bolden TEAM OPPONENTS *PUNTING	FUM 6 2 1 2 1 1 0 0 2 1 1 1 1 NO	225 LST 2 1 1 1 0 0 0 0 0 8 7	13.5 18.8 FF 0 0 0 0 0 0 0 0	46 REC 1 2 0 0 0 1 1 1 1 2 0 8 4 TB IN	TD 0 0 0 0 0 0 0 0 0 0 0 0
TEAM OPPONENTS *FUMBLES M. Jones D. Harris K. Bourne R. Stevenson J. Taylor N. Harry D. Andrews Y. Durant G. Olszewski J. Smith B. Bolden TEAM OPPONENTS *PUNTING	FUM 6 2 1 2 1 1 0 0 2 1 1 1 1 NO	225 LST 2 2 1 1 1 1 0 0 0 0 8 7 YDS AVG 2138 47.5	13.5 18.8 FF 0 0 0 0 0 0 0 0	46 REC 1 2 0 0 0 1 1 1 1 2 0 8 4 TB IN 5 20	TD 0 0 0 0 0 0 0 0 0 0 0 0 0 0 0 0 0 0 0
TEAM OPPONENTS * FUMBLES M. Jones D. Harris K. Bourne R. Stevenson J. Taylor N. Harry D. Andrews Y. Durant G. Olszewski J. Smith B. Bolden TEAM OPPONENTS * PUNTING J. Bailey	FUM 6 2 1 2 1 1 0 0 2 1 1 1 1 NO	225 LST 2 2 1 1 1 1 0 0 0 0 8 7 YDS AVG 2138 47.5	13.5 18.8 FF 0 0 0 0 0 0 0 0	46 REC 1 2 0 0 0 1 1 1 1 2 0 8 4 TB IN 5 20	TD 0 0 0 0 0 0 0 0 0 0 0 0 0 0 0 0 0 0 0
TEAM OPPONENTS FUMBLES M. Jones D. Harris K. Bourne R. Stevenson J. Taylor N. Harry D. Andrews Y. Durant G. Olszewski J. Smith B. Bolden TEAM OPPONENTS PUNTING J. Bailey TEAM	FUM 6 2 1 2 1 1 0 0 2 1 1 1 1 NO	225 LST 2 2 1 1 1 1 0 0 0 0 8 7 YDS AVG 2138 47.5	13.5 18.8 FF 0 0 0 0 0 0 0 0 0 0 0 0 0 0 0 0 0 0	46 REC 1 2 0 0 0 1 1 1 1 2 0 8 4 TB IN 5 20	TD 0 0 0 0 0 0 0 0 0 0 0 0 0 0 0 0 0 0 0
TEAM OPPONENTS * FUMBLES M. Jones D. Harris K. Bourne R. Stevenson J. Taylor N. Harry D. Andrews Y. Durant G. Olszewski J. Smith B. Bolden TEAM OPPONENTS * PUNTING J. Bailey	FUM 6 2 1 2 1 0 0 1 1 1 1 17 15	225 LST 2 1 1 1 0 0 0 0 0 8 7	13.5 18.8 FF 0 0 0 0 0 0 0 0	46 REC 1 2 0 0 0 1 1 1 1 2 0 8 4 TB IN 5 20	TD 0 0 0 0 0 0 0 0 0 0 0 0 0 0 0 0 0 0 0
TEAM OPPONENTS FUMBLES M. Jones D. Harris K. Bourne R. Stevenson J. Taylor N. Harry D. Andrews Y. Durant G. Olszewski J. Smith B. Bolden TEAM OPPONENTS PUNTING J. Bailey TEAM OPPONENTS	12 FUM 6 2 1 1 0 0 2 1 1 1 1 1 1 1 1 1 1 1 1 1	225 LST 2 2 2 1 1 1 1 0 0 0 0 0 8 7 YDS AVG 2,138 47.5 2,138 47.5 2,212 47.1	13.5 18.8 FF 0 0 0 0 0 0 0 0 0 0 0 0 0 0 0 0 0 0	## 10	TD 0 0 0 0 0 0 0 0 0 0 0 0 0 0 0 0 0 0 0
TEAM OPPONENTS * FUMBLES M. Jones D. Harris K. Bourne R. Stevenson J. Taylor N. Harry D. Andrews Y. Durant G. Olszewski J. Smith B. Bolden TEAM OPPONENTS * PUNTING J. Bailey TEAM OPPONENTS * PUNT RETURNS	12 FUM 6 2 1 1 0 0 2 1 1 1 1 1 1 1 1 1 1 1 1 1	225 LST 2 2 1 1 1 1 0 0 0 0 8 7 YDS AVG 2,138 47.5 2,138 47.5 2,212 47.1	13.5 18.8 FF 0 0 0 0 0 0 0 0 0 0 0 0 0 0 0 0 0 0	46 REC 1 2 0 0 0 1 1 1 1 2 0 8 4 TB IN 5 20 5 7 AVG L0	TD 0 0 0 0 0 0 0 0 0 0 0 0 0 0 0 0 0 0 0
TEAM OPPONENTS * FUMBLES M. Jones D. Harris K. Bourne R. Stevenson J. Taylor N. Harry D. Andrews Y. Durant G. Olszewski J. Smith B. Bolden TEAM OPPONENTS * PUNTING J. Bailey TEAM OPPONENTS * PUNT RETURNS	FUM 6 2 1 2 1 1 0 0 2 1 1 1 1 NO	225 LST 2 2 1 1 1 1 0 0 0 0 8 7 YDS AVG 2,138 47.5 2,138 47.5 2,212 47.1	13.5 18.8 FF 0 0 0 0 0 0 0 0 0 0 0 0 0 0 0 0 0 0	46 REC 1 2 0 0 0 1 1 1 1 2 0 8 4 TB IN 5 20 5 7 AVG L0 12.0 2	TD 0 0 0 0 0 0 0 0 0 0 0 0 0 0 0 0 0 0 0
TEAM OPPONENTS FUMBLES M. Jones D. Harris K. Bourne R. Stevenson J. Taylor N. Harry D. Andrews Y. Durant G. Olszewski J. Smith B. Bolden TEAM OPPONENTS PUNTING J. Bailey TEAM OPPONENTS PUNT RETURNS G. Olszewski	12 FUM 6 2 1 1 0 0 0 2 2 1 1 17 15 No. 45 47	225 LST 2 2 1 1 1 1 1 0 0 0 0 0 8 7 YDS AVG 2,138 47.5 2,138 47.5 2,212 47.1	13.5 18.8 FF 0 0 0 0 0 0 0 0 0 0 0 0 0 0 0 0 0 0	46 REC 1 2 0 0 0 1 1 1 1 2 0 8 4 TB IN 5 20 5 7 AVG L0 12.0 2	TD 0 0 0 0 0 0 0 0 0 0 0 0 0 0 0 0 0 0 0
TEAM OPPONENTS *FUMBLES M. Jones D. Harris K. Bourne R. Stevenson J. Taylor N. Harry D. Andrews Y. Durant G. Olszewski J. Smith B. Bolden TEAM OPPONENTS *PUNTING J. Bailey TEAM OPPONENTS *PUNT RETURNS G. Olszewski J. Meyers	12 FUM 6 2 1 1 2 1 1 0 0 2 1 1 17 17 15 NO. 45 47 RET 24 1	225 LST 2 2 1 1 1 1 0 0 0 0 8 7 YDS AVG 2,138 47.5 2,138 47.5 2,212 47.1	13.5 18.8 FF 0 0 0 0 0 0 0 0 0 0 0 0 0 0 0 0 0 0	## AVG LO 77.0 77.0	TD 0 0 0 0 0 0 0 0 0 0 0 0 0 0 0 0 0 0 0
TEAM OPPONENTS FUMBLES M. Jones D. Harris K. Bourne R. Stevenson J. Taylor N. Harry D. Andrews Y. Durant G. Olszewski J. Smith B. Bolden TEAM OPPONENTS PUNTING J. Bailey TEAM OPPONENTS PUNT RETURNS G. Olszewski J. Meyers N. Harry	12 FUM 6 2 1 1 0 0 0 2 1 1 17 15 NO. 45 47 RET 24 1 1	225 LST 2 2 1 1 1 1 0 0 0 0 8 7 YDS 2,138 47.5 2,138 47.5 2,212 47.1	13.5 18.8 FF 0 0 0 0 0 0 0 0 0 0 0 0 0 0 0 0 0 0	46 REC 1 2 0 0 0 1 1 1 1 2 0 8 4 TB IN 5 20 5 7 AVG LO 12.0 2 7.0 0 7 0 0 0 0 0 0 0 0 0 0 0 0 0 0 0 0	TD 0 0 0 0 0 0 0 0 0 0 0 0 0 0 0 0 0 0 0
TEAM OPPONENTS FUMBLES M. Jones D. Harris K. Bourne R. Stevenson J. Taylor N. Harry D. Andrews Y. Durant G. Olszewski J. Smith B. Bolden TEAM OPPONENTS PUNTING J. Bailey TEAM OPPONENTS PUNT RETURNS G. Olszewski J. Meyers N. Harry	12 FUM 6 2 1 1 2 1 1 0 0 2 1 1 17 17 15 NO. 45 47 RET 24 1	225 LST 2 2 1 1 1 1 0 0 0 0 8 7 YDS 2,138 47.5 2,138 47.5 2,212 47.1	13.5 18.8 FF 0 0 0 0 0 0 0 0 0 0 0 0 0 0 0 0 0 0	46 REC 1 2 0 0 0 1 1 1 1 2 0 8 4 TB IN 5 20 5 7 AVG LO 12.0 2 7.0 0 7 0 0 0 0 0 0 0 0 0 0 0 0 0 0 0 0	TD 0 0 0 0 0 0 0 0 0 0 0 0 0 0 0 0 0 0 0
TEAM OPPONENTS *FUMBLES M. Jones D. Harris K. Bourne R. Stevenson J. Taylor N. Harry D. Andrews Y. Durant G. Olszewski J. Smith B. Bolden TEAM OPPONENTS *PUNTING J. Bailey TEAM OPPONENTS *PUNT RETURNS G. Olszewski J. Meyers N. Harry TEAM	12 FUM 6 2 1 1 2 1 1 0 0 2 1 1 17 17 17 17 17 17 17 17 17 17 17 17	225 LST 2 2 1 1 1 1 0 0 0 8 7 YDS AVG 2,138 47.5 2,212 47.1 FC 6 2 0 8	13.5 18.8 FF 0 0 0 0 0 0 0 1 1 0 NET 39.6 39.6 39.6 39.6 70 296	46 REC 1 2 0 0 0 1 1 1 1 2 0 8 4 TB IN 5 20 5 7 AVG LO 12.0 2 7.0 0 7 0 0 0 0 0 0 0 0 0 0 0 0 0 0 0 0	TD 0 0 0 0 0 0 0 0 0 0 0 0 0 0 0 0 0 0 0
TEAM OPPONENTS FUMBLES M. Jones D. Harris K. Bourne R. Stevenson J. Taylor N. Harry D. Andrews Y. Durant G. Olszewski J. Smith B. Bolden TEAM OPPONENTS PUNTING J. Bailey TEAM OPPONENTS PUNT RETURNS G. Olszewski J. Meyers N. Harry	12 FUM 6 2 1 1 0 0 0 2 1 1 17 15 NO. 45 47 RET 24 1 1	225 LST 2 2 1 1 1 1 0 0 0 0 8 7 YDS 2,138 47.5 2,138 47.5 2,212 47.1	13.5 18.8 FF 0 0 0 0 0 0 0 0 0 0 0 0 0 0 0 0 0 0	46 REC 1 2 0 0 0 1 1 1 1 2 0 8 4 TB IN 5 20 5 7 AVG L0 12.0 2 7.0 0 0 0 0 0 0 0 0 0 0 0 0 0 0 0 0 0 0	TD 0 0 0 0 0 0 0 0 0 0 0 0 0 0 0 0 0 0 0
TEAM OPPONENTS *FUMBLES M. Jones D. Harris K. Bourne R. Stevenson J. Taylor N. Harry D. Andrews Y. Durant G. Olszewski J. Smith B. Bolden TEAM OPPONENTS *PUNT RETURNS G. Olszewski J. Meyers N. Harry TEAM OPPONENTS *PUNT RETURNS G. Olszewski J. Meyers N. Harry TEAM OPPONENTS	12 FUM 6 2 1 1 2 1 1 0 0 2 1 1 17 15 NO. 45 47 RET 24 1 1 26 15	225 LST 2 2 1 1 1 1 0 0 0 0 8 7 YDS AVG 2,138 47.5 2,138 47.1 FC 6 2 0 8 12	13.5 18.8 FF 0 0 0 0 0 0 0 1 1 0 NET 39.6 39.6 39.6 39.6 70 296 135	## AVG LO 11.4 2 9.0 0 11.4 2 9.0 2 2 9.0 0 0 0 0 0 0 0 0 0 0 0 0 0 0 0 0 0 0	TD 0 0 0 0 0 0 0 0 0 0 0 0 0 0 0 0 0 0 0
TEAM OPPONENTS FUMBLES M. Jones D. Harris K. Bourne R. Stevenson J. Taylor N. Harry D. Andrews Y. Durant G. Olszewski J. Smith B. Bolden TEAM OPPONENTS PUNTING J. Bailey TEAM OPPONENTS PUNT RETURNS G. Olszewski J. Meyers N. Harry TEAM OPPONENTS KICKOFF RETURNS	12 FUM 6 2 1 2 1 1 0 0 0 2 1 1 1 17 15 NO. 45 45 45 47 1 1 1 2 45 1 1 1 1 1 1 1 1 1 1 1 1 1 1 1 1 1 1	225 LST 2 2 1 1 1 1 0 0 0 0 8 7 YDS 2,138 47.5 2,138 47.5 2,212 47.1 FC 6 2 0 8 12	13.5 18.8 FF 0 0 0 0 0 0 0 1 1 0 NET 39.6 39.6 39.6 39.6 70 296 135	## AVG LO 11.4 2 9.0 0 11.4 2 9.0 2 2 9.0 0 0 0 0 0 0 0 0 0 0 0 0 0 0 0 0 0 0	TD 0 0 0 0 0 0 0 0 0 0 0 0 0 0 0 0 0 0 0
TEAM OPPONENTS FUMBLES M. Jones D. Harris K. Bourne R. Stevenson J. Taylor N. Harry D. Andrews Y. Durant G. Olszewski J. Smith B. Bolden TEAM OPPONENTS PUNTING J. Bailey TEAM OPPONENTS PUNT RETURNS G. Olszewski J. Meyers N. Harry TEAM OPPONENTS KICKOFF RETURNS	12 FUM 6 2 1 1 2 1 1 0 0 2 1 1 17 17 17 17 18 NO. 45 47 RET 24 1 1 28 15 NO. 16	225 LST 2 2 1 1 1 1 0 0 0 0 8 7 YDS AVG 2,138 47.5 2,138 47.1 FC 6 2 0 8 12	13.5 18.8 FF 0 0 0 0 0 0 0 0 0 0 0 0 0 0 0 0 0 0	## AVG LO 11.4 2 9.0 0 11.4 2 9.0 2 2 9.0 0 0 0 0 0 0 0 0 0 0 0 0 0 0 0 0 0 0	TD 0 0 0 0 0 0 0 0 0 0 0 0 0 0 0 0 0 0 0
TEAM OPPONENTS *FUMBLES M. Jones D. Harris K. Bourne R. Stevenson J. Taylor N. Harry D. Andrews Y. Durant G. Olszewski J. Smith B. Bolden TEAM OPPONENTS *PUNTING J. Bailey TEAM OPPONENTS *PUNT RETURNS G. Olszewski J. Meyers N. Harry TEAM OPPONENTS *FICKOFF RETURNS G. Olszewski G. Olszewski G. Olszewski S. KICKOFF RETURNS G. Olszewski S. G. Olszewski	12 FUM 6 2 1 1 2 1 1 0 0 2 1 1 17 17 17 17 18 NO. 45 47 RET 24 1 1 28 15 NO. 16	225 LST 2 2 2 1 1 1 1 0 0 0 0 0 8 7 YDS AVG 2,138 47.5 2,138 47.5 2,212 47.1 FC 6 2 0 8 12 YDS 365	13.5 18.8 FF 0 0 0 0 0 0 0 0 0 0 0 0 0 0 0 0 0 0	## AVG LO 11.4 2 9.0 0 11.4 2 9.0 2 2 9.0 0 0 0 0 0 0 0 0 0 0 0 0 0 0 0 0 0 0	TD 0 0 0 0 0 0 0 0 0 0 0 0 0 0 0 0 0 0 0
TEAM OPPONENTS *FUMBLES M. Jones D. Harris K. Bourne R. Stevenson J. Taylor N. Harry D. Andrews Y. Durant G. Olszewski J. Smith B. Bolden TEAM OPPONENTS *PUNTING J. Bailey TEAM OPPONENTS *PUNT RETURNS G. Olszewski J. Meyers N. Harry TEAM OPPONENTS **CKCKOFF RETURNS G. Olszewski J. Meyers N. Harry TEAM OPPONENTS **KICKOFF RETURNS G. Olszewski J. Meyers N. Harry TEAM OPPONENTS **KICKOFF RETURNS G. Olszewski J. Meyers N. Harry TEAM OPPONENTS **KICKOFF RETURNS G. Olszewski J. Meyers N. Harry TEAM OPPONENTS **KICKOFF RETURNS H. M.	12 FUM 6 2 1 2 1 1 0 0 0 2 1 1 1 17 15 45 47 RET 24 1 1 1 2 1 1 1 1 1 1 1 1 1 1 1 1 1 1	225 LST 2 2 1 1 1 1 0 0 0 0 8 8 7 YDS AVG 2,138 47.5 2,138 47.5 2,212 47.1 FC 6 2 0 8 12 YDS 365 62	13.5 18.8 FF 0 0 0 0 0 0 0 1 1 0 NET 39.6 39.6 39.6 38.6 YDS 289 7 0 296 135 AVG 22.8 20.7	## A Company	TD 0 0 0 0 0 0 0 0 0 0 0 0 0 0 0 0 0 0 0
TEAM OPPONENTS *FUMBLES M. Jones D. Harris K. Bourne R. Stevenson J. Taylor N. Harry D. Andrews Y. Durant G. Olszewski J. Smith B. Bolden TEAM OPPONENTS *PUNTING J. Bailey TEAM OPPONENTS *PUNT RETURNS G. Olszewski J. Meyers N. Harry TEAM OPPONENTS *FUNT RETURNS G. Olszewski J. Meyers N. Harry TEAM OPPONENTS *KICKOFF RETURNS G. Olszewski B. Bolden J. Taylor	12 FUM 6 2 1 1 0 0 0 2 1 1 1 17 15 NO. 45 47 1 1 26 15 15 NO. 16 3 3 1 1 1 1 1 1 1 1 1 1 1 1 1 1 1 1	225 LST 2 2 1 1 1 1 0 0 0 0 8 7 YDS 2,138 47.5 2,138 47.5 2,138 47.5 2,212 47.1 FC 6 2 0 8 12 YDS 365 62 25	13.5 18.8 FF 0 0 0 0 0 0 0 0 1 1 0 NET 39.6 38.6 YDS 289 7 0 296 135 AVG 22.8 20.7 25.0	## AVG LONG 11.4 2 9.0 25 25 25 25 25 25 25 25 25 25 25 25 25	TD 0 0 0 0 0 0 0 0 0 0 0 0 0 0 0 0 0 0 0
TEAM OPPONENTS *FUMBLES M. Jones D. Harris K. Bourne R. Stevenson J. Taylor N. Harry D. Andrews Y. Durant G. Olszewski J. Smith B. Bolden TEAM OPPONENTS *PUNTING J. Bailey TEAM OPPONENTS *PUNT RETURNS G. Olszewski J. Meyers N. Harry TEAM OPPONENTS *FUNT RETURNS G. Olszewski J. Meyers N. Harry TEAM OPPONENTS *KICKOFF RETURNS G. Olszewski B. Bolden J. Taylor	12 FUM 6 2 1 2 1 1 0 0 0 2 1 1 1 17 15 45 47 RET 24 1 1 1 2 1 1 1 1 1 1 1 1 1 1 1 1 1 1	225 LST 2 2 1 1 1 1 0 0 0 0 8 7 YDS 2,138 47.5 2,138 47.5 2,138 47.5 2,212 47.1 FC 6 2 0 8 12 YDS 365 62 25	13.5 18.8 FF 0 0 0 0 0 0 0 0 1 1 0 NET 39.6 38.6 YDS 289 7 0 296 135 AVG 22.8 20.7 25.0	## A Company	TD 0 0 0 0 0 0 0 0 0 0 0 0 0 0 0 0 0 0 0
TEAM OPPONENTS *FUMBLES M. Jones D. Harris K. Bourne R. Stevenson J. Taylor N. Harry D. Andrews Y. Durant G. Olszewski J. Smith B. Bolden TEAM OPPONENTS *PUNT RETURNS G. Olszewski J. Meyers N. Harry TEAM OPPONENTS *COLSTERNS DESCRIPTION *COLSTERNS **COLSTERNS **COLS	12 FUM 6 2 1 1 2 1 1 0 0 2 1 1 17 17 17 17 17 17 17 17 17 17 17 17	225 LST 2 2 1 1 1 1 0 0 0 0 8 7 YDS AVG 2,138 47.5 2,138 47.5 2,212 47.1 FC 6 2 0 8 12 YDS 365 62 25 18	13.5 18.8 FF 0 0 0 0 0 0 0 0 1 1 0 NET 39.6 39.6 39.6 39.6 39.6 39.6 296 135 AVG 22.8 20.7 25.0 18.0	TB IN 5 20 5 7 AVG L0 12.0 2 7.0 0.0 2 2 7.0 2 9.0 2 2 5 25 18	TD 0 0 0 0 0 0 0 0 0 0 0 0 0 0 0 0 0 0 0
TEAM OPPONENTS FUMBLES M. Jones D. Harris K. Bourne R. Stevenson J. Taylor N. Harry D. Andrews Y. Durant G. Olszewski J. Smith B. Bolden TEAM OPPONENTS PUNTING J. Bailey TEAM OPPONENTS PUNTRETURNS G. Olszewski J. Meyers N. Harry TEAM OPPONENTS KICKOFF RETURNS G. Olszewski J. Meyers N. Harry TEAM OPPONENTS KICKOFF RETURNS G. Olszewski B. Bolden J. Taylor D. McCourty TEAM D. MCCOURTY TEAM D. Taylor D. McCourty TEAM TEAM TEAM D. MCCOURTY TEAM TEAM TEAM TEAM TEAM TEAM TEAM TEAM	12 FUM 6 2 1 2 1 1 0 0 0 2 1 1 17 15 NO. 45 45 47 45 47 1 1 1 1 1 1 1 1 1 1 1 1 1	225 LST 2 2 1 1 1 1 0 0 0 0 8 7 YDS 2,138 47.5 2,138 47.5 2,212 47.1 FC 6 2 0 8 12 YDS 365 62 25 18	13.5 18.8 FF 0 0 0 0 0 0 0 0 1 1 0 NET 39.6 38.6 38.6 22.8 20.7 25.0 18.0 22.4	## AVG LONG 37 25 28 37 37 37 37 37 37 37 3	TD 0 0 0 0 0 0 0 0 0 0 0 0 0 0 0 0 0 0 0
TEAM OPPONENTS FUMBLES M. Jones D. Harris K. Bourne R. Stevenson J. Taylor N. Harry D. Andrews Y. Durant G. Olszewski J. Smith B. Bolden TEAM OPPONENTS PUNTING J. Bailey TEAM OPPONENTS PUNTRETURNS G. Olszewski J. Meyers N. Harry TEAM OPPONENTS KICKOFF RETURNS G. Olszewski J. Meyers N. Harry TEAM OPPONENTS KICKOFF RETURNS G. Olszewski B. Bolden J. Taylor D. McCourty TEAM D. MCCOURTY TEAM D. Taylor D. McCourty TEAM TEAM TEAM D. MCCOURTY TEAM TEAM TEAM TEAM TEAM TEAM TEAM TEAM	12 FUM 6 2 1 1 2 1 1 0 0 2 1 1 17 17 17 17 17 17 17 17 17 17 17 17	225 LST 2 2 1 1 1 1 0 0 0 0 8 7 YDS AVG 2,138 47.5 2,138 47.5 2,212 47.1 FC 6 2 0 8 12 YDS 365 62 25 18	13.5 18.8 FF 0 0 0 0 0 0 0 0 1 1 0 NET 39.6 39.6 39.6 39.6 39.6 39.6 296 135 AVG 22.8 20.7 25.0 18.0	TB IN 5 20 5 7 AVG L0 12.0 2 7.0 0.0 2 2 7.0 2 9.0 2 2 5 25 18	TD 0 0 0 0 0 0 0 0 0 0 0 0 0 0 0 0 0 0 0
TEAM OPPONENTS * FUMBLES M. Jones D. Harris K. Bourne R. Stevenson J. Taylor N. Harry D. Andrews Y. Durant G. Olszewski J. Smith B. Bolden TEAM OPPONENTS * PUNTING J. Bailey TEAM OPPONENTS * PUNT RETURNS G. Olszewski J. Meyers N. Harry TEAM OPPONENTS * KICKOFF RETURNS G. Olszewski B. Bolden J. Taylor D. McCourty TEAM OPPONENTS	12 FUM 6 2 1 2 1 1 0 0 0 2 1 1 17 15 NO. 45 45 47 NO. 16 3 1 1 24 1 1 1 24 1 1 1 24 1 1 26 1 1 26 1 1 1 1 26 1 1 1 1 26 1 1 1 1 1 1 1 1 1 1 1 1 1	225 LST 2 2 1 1 1 1 0 0 0 0 8 7 YDS AVG 2,138 47.5 2,138 47.5 2,212 47.1 FC 6 0 8 12 YDS 365 62 25 18 470 1,040	13.5 18.8 FF 0 0 0 0 0 0 0 0 0 0 0 0 0 0 0 0 0 0	## AVG LONG 11.4 2 2.0 2.5 7.0 7.0 7.0 11.4 2.9 9.0 2.5 2.5 18 3.7 3.8 3.7 3.8	TD 0 0 0 0 0 0 0 0 0 0 0 0 0 0 0 0 0 0 0
TEAM OPPONENTS *FUMBLES M. Jones D. Harris K. Bourne R. Stevenson J. Taylor N. Harry D. Andrews Y. Durant G. Olszewski J. Smith B. Bolden TEAM OPPONENTS *PUNTING J. Bailey TEAM OPPONENTS *PUNT RETURNS G. Olszewski J. Meyers N. Harry TEAM OPPONENTS *KICKOFF RETURNS G. Olszewski B. Bolden J. Taylor D. McCourty TEAM OPPONENTS *KICKOFF RETURNS G. Olszewski B. Bolden J. Taylor D. McCourty TEAM OPPONENTS *FIELD GOALS	12 FUM 6 2 1 2 1 1 0 0 0 2 1 1 17 15 NO. 45 45 47 NO. 16 3 1 1 24 1 1 1 24 1 1 1 24 1 1 26 1 1 26 1 1 1 1 26 1 1 1 1 26 1 1 1 1 1 1 1 1 1 1 1 1 1	225 LST 2 2 1 1 1 1 0 0 0 0 8 7 YDS AVG 2,138 47.5 2,138 47.5 2,212 47.1 FC 6 0 8 12 YDS 365 62 25 18 470 1,040	13.5 18.8 FF 0 0 0 0 0 0 0 0 1 1 0 NET 39.6 39.6 39.6 38.6 YDS 289 7 0 276 135 AVG 22.8 20.7 25.0 18.0 22.4 21.7	## AVG LONG 11.4 2 2.0 2.5 7.0 7.0 7.0 11.4 2.9 9.0 2.5 2.5 18 3.7 3.8 3.7 3.8	TD 0 0 0 0 0 0 0 0 0 0 0 0 0 0 0 0 0 0 0
TEAM OPPONENTS *FUMBLES M. Jones D. Harris K. Bourne R. Stevenson J. Taylor N. Harry D. Andrews Y. Durant G. Olszewski J. Smith B. Bolden TEAM OPPONENTS *PUNTING J. Bailey TEAM OPPONENTS *PUNT RETURNS G. Olszewski J. Meyers N. Harry TEAM OPPONENTS *KICKOFF RETURNS G. Olszewski B. Bolden J. Taylor D. McCourty TEAM OPPONENTS *KICKOFF RETURNS G. Olszewski B. Bolden J. Taylor D. McCourty TEAM OPPONENTS *FIELD GOALS	12 FUM 6 2 1 2 1 1 0 0 0 2 1 1 17 15 NO. 45 45 47 NO. 16 3 1 1 24 1 1 1 24 1 1 1 24 1 1 26 1 1 26 1 1 1 1 26 1 1 1 1 26 1 1 1 1 1 1 1 1 1 1 1 1 1	225 LST 2 2 2 1 1 1 1 0 0 0 0 0 8 7 YDS AVG 2,138 47.5 2,138 47.5 2,138 47.5 2 1 1 FC 6 2 0 8 12 YDS 365 62 25 18 470 1,040	13.5 18.8 FF 0 0 0 0 0 0 0 0 1 1 0 NET 39.6 39.6 39.6 38.6 YDS 289 7 0 276 135 AVG 22.8 20.7 25.0 18.0 22.4 21.7	## AVG LONG 11.4 2 2.0 2.5 7.0 7.0 7.0 11.4 2.9 9.0 2.5 2.5 18 3.7 3.8 3.7 3.8	TD 0 0 0 0 0 0 0 0 0 0 0 0 0 0 0 0 0 0 0
TEAM OPPONENTS *FUMBLES M. Jones D. Harris K. Bourne R. Stevenson J. Taylor N. Harry D. Andrews Y. Durant G. Olszewski J. Smith B. Bolden TEAM OPPONENTS *PUNTING J. Bailey TEAM OPPONENTS *PUNT RETURNS G. Olszewski J. Meyers N. Harry TEAM OPPONENTS *KICKOFF RETURNS G. Olszewski B. Bolden J. Taylor D. McCourty TEAM OPPONENTS *KICKOFF RETURNS G. Olszewski B. Bolden J. Taylor D. McCourty TEAM OPPONENTS *FIELD GOALS	12 FUM 6 2 1 2 1 1 0 0 0 2 1 1 17 15 NO. 45 45 47 RET 24 1 1 26 15 15 16 17 18 18 18 18 18 18 18 18 18 18	225 LST 2 2 2 1 1 1 1 0 0 0 0 0 8 7 YDS AVG 2,138 47.5 2,138 47.5 2,138 47.5 2 1 1 FC 6 2 0 8 12 YDS 365 62 25 18 470 1,040	13.5 18.8 FF 0 0 0 0 0 0 0 0 1 1 0 NET 39.6 38.6 38.6 289 7 0 296 135 AVG 22.8 20.7 25.0 18.0 22.4 21.7	## AVG LONG 11.4 2 2.0 2.7.0 7.0 7.0 7.0 11.4 2.9.0 2.5 2.5 2.0 5.5 7 ## AVG LONG 11.4 2.5 2.5 2.5 2.5 2.5 2.5 2.5 2.5 2.5 2.5	TD 0 0 0 0 0 0 0 0 0 0 0 0 0 0 0 0 0 0 0
TEAM OPPONENTS * FUMBLES M. Jones D. Harris K. Bourne R. Stevenson J. Taylor N. Harry D. Andrews Y. Durant G. Olszewski J. Smith B. Bolden TEAM OPPONENTS * PUNTING J. Bailey TEAM OPPONENTS * PUNT RETURNS G. Olszewski J. Meyers N. Harry TEAM OPPONENTS * KICKOFF RETURNS G. Olszewski B. Bolden J. Taylor D. McCourty TEAM OPPONENTS * FIELD GOALS N. FOIK TEAM OPPONENTS * FIELD GOALS N. FOIK TEAM OPPONENTS * FIELD GOALS N. FOIK TEAM OPPONENTS	12 FUM 6 2 1 1 2 1 1 0 0 2 1 1 17 17 17 17 18 11 26 15 NO. 45 47 RET 24 1 1 1 26 15 NO. 16 16 16 17 17 17 17 17 17 17 17 17 17 17 17 17	225 LST 2 2 2 1 1 1 1 0 0 0 0 8 7 YDS AVG 2,138 47.5 2,138 47.5 2,212 47.1 FC 6 2 0 8 12 YDS 365 62 25 18 470 1,040 20-29 9/9 9/9	13.5 18.8 FF 0 0 0 0 0 0 0 0 1 1 0 NET 39.6 38.6 YDS 289 7 0 296 135 AVG 22.8 20.7 25.0 18.0 22.4 21.7	TB IN 5 20 12.0 2 7 25 11.4 2 9.0 2 2 25 13 37 37 37 38 40-49 9/9	TD 0 0 0 0 0 0 0 0 0 0 0 0 0 0 0 0 0 0 0
TEAM OPPONENTS *FUMBLES M. Jones D. Harris K. Bourne R. Stevenson J. Taylor N. Harry D. Andrews Y. Durant G. Olszewski J. Smith B. Bolden TEAM OPPONENTS *PUNTING J. Bailey TEAM OPPONENTS *PUNT RETURNS G. Olszewski J. Meyers N. Harry TEAM OPPONENTS *KICKOFF RETURNS G. Olszewski B. Bolden J. Taylor D. McCourty TEAM OPPONENTS *KICKOFF RETURNS G. Olszewski B. Bolden J. Taylor D. McCourty TEAM OPPONENTS *FIELD GOALS	12 FUM 6 2 1 2 1 1 0 0 0 2 1 1 17 15 NO. 45 45 47 RET 24 1 1 26 15 15 16 17 18 18 18 18 18 18 18 18 18 18	225 LST 2 2 2 1 1 1 1 0 0 0 0 0 8 7 YDS AVG 2,138 47.5 2,138 47.5 2,138 47.5 2 1 1 FC 6 2 0 8 12 YDS 365 62 25 18 470 1,040	13.5 18.8 FF 0 0 0 0 0 0 0 0 1 1 0 NET 39.6 38.6 38.6 289 7 0 296 135 AVG 22.8 20.7 25.0 18.0 22.4 21.7	## AVG LONG 11.4 2 2.0 2.7.0 7.0 7.0 7.0 11.4 2.9.0 2.5 2.5 2.0 5.5 7 ## AVG LONG 11.4 2.5 2.5 2.5 2.5 2.5 2.5 2.5 2.5 2.5 2.5	TD 0 0 0 0 0 0 0 0 0 0 0 0 0 0 0 0 0 0 0

SACKS: M. Judon 12.5, K. Van Noy 4.0, D. Wise Jr. 3.0, J. Uche 3.0, D. Ekuale 2.0, L. Guy 1.5, J. Bentley 1.0, J. Collins Sr. 1.0, T. Bower 1.0, M. Bryant 1.0, C. Davis Jr. 1.0, D. Godchaux 1.0, C. Barmore 0.5, D. Hightower 0.5, TM 33.0, OPP 25.0 FUM/LOST: M. Jones 6/2, D. Harris 2/2, R. Stevenson 2/1, G. Olszewski 2/0, K. Bourne 1/1, N. Harry 1/1, J. Taylor 1/1, B. Bolden 1/0, J. Smith 1/0, TM 17/8, OPP 15/7

* PASSING	ATT	CMP	YDS	CMP%	YDS/ATT	TD	TD%	INT	INT%	LONG	SACK	LOST	RATING
M. Jones	461	310	3,313	67.2	7.2	18	3.9	12	2.6	75t	26.0	225	90.2
B. Hoyer	7	6	164	85.7	23.4	1	14.3	0	0.0	48	0.0	0	158.3
J. Meyers	2	2	45	100.0	22.5	0	0.0	0	0.0	30	0.0	0	118.8
K. Bourne	1	1	25	100.0	25.0	1	100.0	0	0.0	25t	0.0	0	158.3
TEAM	471	319	3,547	67.7	7.5	20	4.2	12	2.5	75t	26	225	93.4
OPPONENTS	489	287	3,135	58.7	6.4	19	3.9	20	4.1	67t	33	230	73.6

N. Folk: (27G, 42G, 33G) (46G, 49G, 32G, 26G) (45G, 24G) (27G, 56LU) (52G, 52G, 32G, 21G) (-) (39G, 50G) (24G, 48G, 48G, 30G) (37G, 54WR) (38G) (32G, 44G, 53G, 33G) (22G, 37G, 44G, 53WR, 28G, 52G) (41G, 34G) (25G) (-) OPP: (48G) (21G, 53LU, 35G) (52WL, 36WL) (29G, 36WR, 44G, 27G, 48G) (33G, 56WR) (30G, 45G, 51WL, 49G) (48WR) (48G) (39G, 49G) (50WL) (44RU) (35G, 33WR) (25G, 41G, 49WL) (25G, 34G)

ALPHABETICAL ROSTER

3 An Au Bee 3 Br 22 Ca 8 Cis 5 Fo 6 Go Gr 7 He GO	Allen, Dakota Armstead, Ryquell Austin, Tavon Beathard, C.J. Bryan, Taven Beathard, C.J. Bryan, Taven Barpbell, Tyson Bisco, Andre Blaybrooks, Chris Ford, Rudy Botsis, Adam Briffin, Shaquill Berndon, Tre Bones, Jamir Bones, Jamir Bones, Jamir Bones, J., Marvin Bawrence, Trevor Bawson, Nevin Bittle, Walker Battisk, Ross Botherson, James Byunbowale, Dare Buarterman, Shaquille Bichardson Jr., Will Botherson-Harris, Roy Bobertson-Harris, Roy Bobinson, Cam Busnak, Brandon Busnak, Busnak	LB RB RB WR QB DL CB S CB	6-1 5-18 6-2 6-5 6-1 5-9 6-0 5-11 6-3 6-6 6-5 6-6 6-5 6-6 6-5 6-6 6-5 6-6 6-5 6-6 6-5 6-6 6-7 6-9 6-9 6-9 6-9 6-9 6-9 6-9 6-9 6-9 6-9	220 220 180 215 295 195 210 180 210 290 200 190 255 199 220 190 325 240 330 170 245 215 240 330 290 335 200 236 208 305 275	11/2/1995 10/30/1996 3/15/1990 11/16/1993 3/11/1996 3/17/2000 3/23/2000 7/17/1997 11/1/1994 9/23/1992 7/20/1995 3/55/1996 6/14/1998 3/12/1990 10/6/1999 4/23/1999 4/23/1999 4/13/1996 4/21/1994 1/14/1992 5/4/1994 10/28/1997 1/4/1995 7/23/1995 7/11/1995 7/11/19997 10/4/19997	3 3 9 5 4 R 2 5 6 5 4 1 10 R 8 R 2 3 4 6 4 4 6 5 5 3 4 6 6 6 7 8 8 8 8 8 8 8 8 8 8 8 8 8 8 8 8	Texas Tech Temple West Virginia lowa Florida Georgia Syracuse Memphis Auburn Georgia Tech Central Florida Vanderbilt Notre Dame California Clemson Utah State Stanford Baylor Miami (Fla.) Washington Illinois State Wisconsin Miami (Fla.) North Carolina State Texas-El Paso Alabama	Humble, Texas Miltville, N.J. Baltimore, Md. Franklin, Tenn. Casper, Wyo. Miramar, Fla. Queens, N.Y. Nashville, Tenn. New Hope, Ala. Melbourne, Australia St. Petersburg, Fla. Chattanooga, Tenn. Rochester, N.Y. Long Beach, Calif. Cartersville, Ga. Lauderhill, Fla. Houston, Texas McKinney, Texas Wellington, Fla. Los Angeles, Calif. Naperville, Ill. Milwaukee, Wisc. Orange Park, Fla. Burlington, N.C. Oakland, Calif. West Monroe, La. Wilminoton, Del.	PS (LAR)-19 PS (GB) -21 FA-21 UFA (S.F.)-21 D1-18 D2-21 D3-21 D7-20 UFA (PHI)-21 FA-21 UFA (SEA)-21 FA-18 W (LAR)-21 UFA (DET)-21 D1-21 FA-21 UFA (DET)-21 D2-21 FA-20 FA-18 FA-20 FA-18 UK (N.E.)-17 FA-20 D4-18 UFA (CHI)-21 D2-17 FA-19 W (T.B.)-20
Au Be Br Ca Cic Cic Cic Cic Cic Cic Cic	Austin, Tavon Beathard, C.J. Bryan, Taven Campbell, Tyson Disco, Andre Disco, Adam Briffin, Shaquill Herndon, Tre Hones, Jamir Hones, Daniel Hones, Danie Hones, Danie Hones, Danie Hones Hone	WR QB DL CB S CB DE/OLB WR QB OL LS OL BB LB OL DB LB RB OL DC S WR TE S	5-8 6-2 6-1 6-0 5-9 6-0 6-4 6-0 6-1 6-3 6-2 5-10 6-0 6-5 6-6 6-6 6-6 6-6 6-6 6-6 6-6 6-6 6-6	180 215 295 195 210 290 210 290 255 190 255 199 325 240 330 170 245 245 245 240 320 290 325 240 320 275 290 290 275 275 275 275 270 270 270 270 270 270 270 270 270 270	3/15/1990 11/16/1993 3/11/1996 3/17/2000 3/23/2000 3/23/2000 3/23/2000 11/1/1997 11/1/1994 9/23/1992 7/20/1995 3/5/1996 6/14/1998 3/12/1999 4/23/1991 4/14/1999 4/23/1994 4/14/1999 4/21/1994 1/14/1992 5/4/1994 10/28/1997 11/4/1995 7/23/1993 10/9/1995 7/11/1995 7/11/1997	9 5 4 R R 2 5 6 5 4 1 10 R 8 R 2 3 4 6 4 6 4 6 4 6 6 7 8 8 8 8 8 8 8 8 8 8 8 8 8 8 8 8 8	West Virginia lowa Florida Georgia Syracuse Memphis Auburn Georgia Tech Central Florida Vanderbilt Notre Dame California Clemson Utah State Stanford Baylor Miami (Fla.) Washington Illinois State Wisconsin Miami (Fla.) North Carolina State Texas-El Paso	Baltimore, Md. Franklin, Tenn. Casper, Wyo. Miramar, Fla. Queens, N.Y. Nashville, Tenn. New Hope, Ala. Melbourne, Australia St. Petersburg, Fla. Chattanooga, Tenn. Rochester, N.Y. Long Beach, Calif. Cartersville, Ga. Lauderhill, Fla. Houston, Texas McKinney, Texas Wellington, Fla. Los Angeles, Calif. Naperville, Ill. Milwaukee, Wisc. Orange Park, Fla. Burlington, N.C. Oakland, Calif. West Monroe, La.	FA-21 UFA (S.F.)-21 D1-18 D2-21 D3-21 D7-20 UFA (PHI)-21 FA-21 UFA (SEA)-21 FA-18 W (LAR)-21 UFA (DET)-21 D1-21 FA-21 D2-21 FA-20 FA-18 FA-20 D4-21 W (N.E.)-17 FA-20 D4-18 UFA (CHI)-21 D2-17 FA-19
Be Br Gr Gr Gr Gr Gr Gr Gr Gr He Jo Jo Jo Jo Gr Gr He Jo Jo Gr	Beathard, C.J. Sryan, Taven Lampbell, Tyson Cisco, Andre Llaybrooks, Chris Ford, Rudy Sotsis, Adam Sriffin, Shaquill Herndon, Tre Hones, Jamir Hones, Jar, Marvin Lawrence, Trevor Lawson, Nevin Little, Walker Matiscik, Ross McDermott, KC Mickens, Jaydon Vishaughnessy, James Jgunbowale, Dare Luarterman, Shaquille Richardson Jr., Will Robertson-Harris, Roy Robinson, Cam Russell, Chapelle Sargent, Mekhi Shatley, Tyler Smoot, Dawuane Taylor, Jawaan Homas, Daniel Treadwell, Laquon Warring, Kahale Viright, Matthew	QB DL CB S CB S DL CB CB DE/OLB WR QB CB OL S OL WR TE RB LB OL DL DL S WR TE S TE S	6-2 6-5 6-1 6-0 5-9 6-4 6-3 6-2 6-6 6-5 6-7 6-0 6-5 6-1 6-5 6-6 6-5 6-6 6-5 6-6 6-3 6-3 6-3 6-4 6-6 6-6 6-6 6-6 6-6 6-6 6-6 6-6 6-6	215 295 195 110 180 210 290 200 190 255 199 220 190 325 240 330 170 245 215 240 320 290 290 290 290 290 290 290 290 290 2	11/16/1993 3/11/1998 3/17/2000 3/23/2000 7/17/1997 11/1/1994 9/23/1992 7/20/1995 3/5/1996 6/14/1998 3/12/1990 10/6/1999 4/23/1991 4/1/1999 4/21/1994 4/14/1992 5/4/1994 10/28/1993 10/9/1995 7/11/1999 7/11/1999 7/11/1999	5 4 R R 2 5 6 5 4 1 10 R 8 R 2 3 4 6 4 4 2 4 6 6 7 8 8 7 8 8 8 8 8 8 8 8 8 8 8 8 8 8	lowa Florida Georgia Syracuse Memphis Auburn Georgia Tech Central Florida Vanderbilt Notre Dame California Clemson Utah State Stanford Baylor Miami (Fla.) Washington Illinois State Wisconsin Miami (Fla.) North Carolina State Texas-El Paso	Franklin, Tenn. Casper, Wyo. Miramar, Fla. Queens, N.Y. Nashville, Tenn. New Hope, Ala. Melbourne, Australia St. Petersburg, Fla. Chattanooga, Tenn. Rochester, N.Y. Long Beach, Calif. Cartersville, Ga. Lauderhill, Fla. Houston, Texas McKinney, Texas Wellington, Fla. Los Angeles, Calif. Naperville, Ill. Milwaukee, Wisc. Orange Park, Fla. Burlington, N.C. Oakland, Calif. West Monroe, La.	UFA (S.F.)-21 D1-18 D2-21 D3-21 D7-20 UFA (PHI)-21 FA-21 UFA (SEA)-21 FA-18 W (LAR)-21 UFA (DET)-21 D1-21 FA-21 D2-21 FA-20 FA-18 FA-20 FA-18 FA-20 D4-20 D4-18 UFA (CHI)-21 D2-17 FA-20 D4-18
Br Ca Ca Ca Ca Ca Gr Go Gr He Jo Jo Jo La La Liti Ma Mo Mo Mo So Ro	Bryan, Taven Campbell, Tyson Campbell, Tyson Campbell, Tyson Cambell, Cambell Ca	DL CB S CB S DL CB	6-5 6-1 6-0 6-0 6-0 6-1 6-1 6-2 6-6 6-7 6-0 6-5 11 6-3 6-1 6-6 6-5 6-6 6-5 6-6 6-5 6-6 6-5 6-6 6-5 6-6 6-5 6-6 6-5 6-6 6-7 6-0 6-5 6-6 6-5 6-6 6-5 6-6 6-5 6-6 6-5 6-6 6-7 6-0 6-5 6-6 6-5 6-6 6-5 6-6 6-5 6-6 6-7 6-0 6-5 6-6 6-5 6-6 6-7 6-0 6-5 6-6 6-5 6-6 6-7 6-7 6-0 6-6 6-5 6-6 6-7 6-0 6-6 6-5 6-6 6-7 6-0 6-6 6-5 6-6 6-7 6-7 6-7 6-7 6-7 6-7 6-7 6-7 6-7	295 195 210 180 210 290 200 190 255 199 220 190 325 240 330 170 245 215 240 320 290 325 240 320 245 240 320 245 245 240 320 255 275 275 275 276 276 276 276 276 276 276 276 276 276	3/11/1996 3/17/2000 7/17/1997 11/1/1997 11/1/1994 9/23/1992 7/20/1995 3/5/1996 6/14/1998 3/12/1990 10/6/1999 4/23/1991 4/1/1999 4/18/1996 4/18/1996 4/18/1994 1/14/1992 5/4/1994 10/28/1993 10/9/1995 7/23/1993 10/9/1995 1/20/1997	4 R R 2 2 5 6 5 4 1 10 R 8 R 2 2 3 4 6 4 2 4 6 5 5	Florida Georgia Syracuse Memphis Auburn Georgia Tech Central Florida Vanderbilt Notre Dame California Clemson Utah State Stanford Baylor Miami (Fla.) Washington Illinois State Wisconsin Miami (Fla.) North Carolina State Texas-El Paso	Casper, Wyo. Miramar, Fla. Queens, N.Y. Nashville, Tenn. New Hope, Ala. Melbourne, Australia St. Petersburg, Fla. Chattanooga, Tenn. Rochester, N.Y. Long Beach, Calif. Cartersville, Ga. Lauderhill, Fla. Houston, Texas McKinney, Texas Wellington, Fla. Los Angeles, Calif. Naperville, Ill. Milwaukee, Wisc. Orange Park, Fla. Burlington, N.C. Oakland, Calif. West Monroe, La.	D1-18 D2-21 D3-21 D7-20 UFA (PHI)-'21 FA-'21 UFA (SEA)-'21 FA-'18 W (LAR)-'21 UFA (DET)-'21 D1-'21 FA-'21 D2-'21 FA-'20 FA-'18 FA-'21 W (N.E.)-'17 FA-'20 D4-'18 UFA (CHI)-'21 D2-'17 FA-'19
Ca Cici Cici Cici Cici Cici Cici Cici Ci	Campbell, Tyson Campbell, Tyson Cisco, Andre Claybrooks, Chris Ford, Rudy Ototis, Adam Spriffin, Shaquill Iderndon, Tre Iones, Jamir Iones, Jamir Iones, Jamir Iones, Jamir Iones, Jamir Iones, Jamir Iones, Mevin Little, Walker Idatiscik, Ross Idernott, KC Idickens, Jaydon Iones, Jay	CB S CB S DL CB CB DE/OLB WR QB CB OL S CB DL S CB	6-1 6-0 6-0 6-4 6-6 5-11 6-3 6-6 6-5 5-10 6-0 6-5 5-11 6-2 5-8 6-6 6-6 6-6 6-6 6-6 6-6 6-6 6-6 6-6 6	195 210 290 200 190 255 199 220 190 325 240 330 170 245 215 240 320 290 335 200 236 208 305 275	3/17/2000 3/23/2000 7/17/1997 11/1/1994 9/23/1992 7/20/1995 3/5/1996 6/14/1998 3/12/1990 10/6/1999 4/23/1991 4/11/1994 4/18/1994 4/21/1994 1/14/1992 5/4/1994 10/28/1997 1/4/1995 7/23/1993 10/9/1995 7/11/1995	R R 2 2 5 6 5 4 1 10 R 8 R 2 3 4 6 6 4 2 4 6 5 5	Georgia Syracuse Memphis Auburn Georgia Tech Central Florida Vanderbilt Notre Dame California Clemson Utah State Stanford Baylor Miami (Fla.) Washington Illinois State Wisconsin Miami (Fla.) North Carolina State Texas-El Paso	Miramar, Fla. Queens, N.Y. Nashville, Tenn. New Hope, Ala. Melbourne, Australia St. Petersburg, Fla. Chattanooga, Tenn. Rochester, N.Y. Long Beach, Calif. Cartersville, Ga. Lauderhill, Fla. Houston, Texas McKinney, Texas Wellington, Fla. Los Angeles, Calif. Naperville, Ill. Milwaukee, Wisc. Orange Park, Fla. Burlington, N.C. Oakland, Calif. West Monroe, La.	D2-21 D3-21 D7-20 UFA (PHI)-'21 FA-'21 UFA (SEA)-'21 FA-'18 W (LAR)- '21 UFA (DET)-'21 D1-'21 FA-'21 D2-'21 FA-'20 FA-'18 FA-'21 W (N.E.)-'17 FA-'20 D4-'18 UFA (CHI)-'21 D2-'17 FA-'19
Cis Cis Cis Cic Foo Go Gr He Jo Jo La Lit Ma Mi O'S Og Qu Rici Ro Ro Ru Ru Ru Ru Ru Sa Sh Sm Ta Ho La Lit Ma Mi O'S Sm Ch Sm U Wi Wi	Cisco, Andre Claybrooks, Chris Ford, Rudy Gotsis, Adam Friffin, Shaquill Herndon, Tre Hones, Jamir Hones, Jamir Hones, Jamir Hones, Jawin Hones, Daniel Freadwell, Laquon Warring, Kahale Wingard, Andrew Wright, Matthew	S CB S DL CB DE/OLB WR QB CB OL LS OL WR TE RB LB OL DL OL S WR TE CB TE RB TE TE TE TE TE TE TE	6-0 5-9 6-4 6-0 5-11 6-2 6-6 6-5 5-11 6-2 5-8 3 6-5 6-5 6-5 6-5 6-5 6-5 6-5 6-5 6-5 6-5	210 180 210 290 290 190 205 199 220 190 325 240 330 170 245 215 240 320 290 335 200 236 208 305 275	3/23/2000 7/17/1997 11/1/1994 9/23/1992 7/20/1995 3/5/1996 6/14/1998 3/12/1990 10/6/1999 4/23/1991 4/1/1999 9/13/1996 4/18/1996 4/21/1994 1/14/1992 5/4/1994 10/28/1993 10/9/1995 7/11/1995 7/11/1995 7/11/1997	R 2 5 6 5 4 1 10 R 8 8 R 2 3 4 6 4 2 4 6 5 5	Syracuse Memphis Auburn Georgia Tech Central Florida Vanderbilt Notre Dame California Clemson Utah State Stanford Baylor Miami (Fla.) Washington Illinois State Wisconsin Miami (Fla.) North Carolina State Texas-El Paso	Queens, N.Y. Nashville, Tenn. New Hope, Ala. Melbourne, Australia St. Petersburg, Fla. Chattanooga, Tenn. Rochester, N.Y. Long Beach, Calif. Cartersville, Ga. Lauderhill, Fla. Houston, Texas McKinney, Texas Wellington, Fla. Los Angeles, Calif. Naperville, Ill. Milwaukee, Wisc. Orange Park, Fla. Burlington, N.C. Oakland, Calif. West Monroe, La.	D3-21 D7-20 UFA (PHI)-21 FA-21 UFA (SEA)-21 FA-18 W (LAR)- '21 UFA (DET)-21 D1-21 FA-21 D2-21 FA-20 FA-18 FA-21 W (N.E.)-17 FA-20 D4-20 D4-18 UFA (CHI)-21 D2-17 FA-19
Cla	Claybrooks, Chris Ford, Rudy Sotosis, Adam Seriffin, Shaquill Herndon, Tre Jones, Jamir Jones, Jamir Jones, Jamir Jones, Trevor Lawson, Nevin Little, Walker Matiscik, Ross McDermott, KC Mickens, Jaydon D'Shaughnessy, James Jgunbowale, Dare Louarterman, Shaquille Richardson Jr., Will Robertson-Harris, Roy Robinson, Cam Russak, Brandon Russell, Chapelle Sargent, Mekhi Shatley, Tyler Smoot, Dawuane Taylor, Jawaan Thomas, Daniel Freadwell, Laquon Warring, Kahale Wingard, Andrew Wright, Matthew	CB S DL CB CB CB WR QB CB OL LS OL LS OL DL DL DL DL DL S WR TE RB CD DL DL TE RB CD TE RB CD TE RB CD TE RB TE RB CD TE RB TE RB TE RB TE TE RB TE	5-9 6-0 5-11 6-3 6-2 6-6 5-10 6-5 6-6 6-5 6-6 6-5 6-6 6-5 6-6 6-5 6-6 6-5 6-6 6-5 6-6 6-5 6-6 6-5 6-6 6-5 6-6 6-5 6-6 6-5 6-6 6-5 6-6 6-6	180 210 290 290 190 255 199 220 190 325 240 330 170 245 215 240 320 290 325 200 236 208 305 275	7/17/1997 11/1/1994 1/23/1992 7/20/1995 3/5/1996 6/14/1998 3/12/1990 10/6/1999 4/23/1991 4/1/1999 9/13/1996 4/18/1996 4/21/1994 11/4/1992 5/4/1994 10/28/1997 1/4/1996 7/23/1993 10/9/1995 7/11/1995 7/11/1997	2 5 6 5 4 1 10 R 8 R 2 3 4 6 4 2 4 5	Memphis Auburn Georgia Tech Central Florida Vanderbilt Notre Dame California Clemson Utah State Stanford Baylor Miami (Fla.) Washington Illinois State Wisconsin Miami (Fla.) North Carolina State Texas-El Paso	Nashville, Tenn. New Hope, Ala. Melbourne, Australia St. Petersburg, Fla. Chattanooga, Tenn. Rochester, N.Y. Long Beach, Calif. Cartersville, Ga. Lauderhill, Fla. Houston, Texas McKinney, Texas Wellington, Fla. Los Angeles, Calif. Naperville, Ill. Milwaukee, Wisc. Orange Park, Fla. Burlington, N.C. Oakland, Calif. West Monroe, La.	D7-20 UFA (PHI)-'21 FA-'21 UFA (SEA)-'21 FA-'18 W (LAR)- '21 UFA (DET)-'21 D1-'21 FA-'21 D2-'21 FA-'20 FA-'18 FA-'21 W (N.E.)-'17 FA-'20 D4-'18 UFA (CHI)-'21 D2-'17 FA-'19
Fo Go Go Go Gr He Jo Jo Lat	Ford, Rudy Jotsis, Adam Sriffin, Shaquill Herndon, Tre Jones, Jamir Jones, Jamir Jones, Jamir Jones, Mevin Jattle, Walker Jatiscik, Ross Jatiscik, Jaydon Joshadulle Josha	S DL CB CB CB CCB CCB CCB CCB CCB CCB CCC CCB CCC	6-0 6-4 6-0 5-11 6-3 6-2 5-10 6-7 6-0 6-5 5-11 6-4 6-5 5-11 6-2 8-3 6-3 6-3 6-3 6-2	210 290 190 255 199 220 190 325 240 330 170 245 215 240 320 290 335 200 236 208 305 275	11/1/1994 9/23/1992 7/20/1995 3/5/1996 6/14/1998 3/12/1990 10/6/1999 4/23/1991 4/11/1999 4/21/1994 1/14/1992 5/4/1994 10/28/1997 1/4/1996 7/23/1993 10/9/1995 7/11/1995	5 6 5 4 1 10 R 8 R 2 2 3 4 6 4 2 4 6 5 5	Auburn Georgia Tech Central Florida Vanderbilt Notre Dame California Clemson Utah State Stanford Baylor Miami (Fla.) Washington Illinois State Wisconsin Miami (Fla.) North Carolina State Texas-El Paso	New Hope, Ala. Melbourne, Australia St. Petersburg, Fla. Chattanooga, Tenn. Rochester, N.Y. Long Beach, Calif. Cartersville, Ga. Lauderhill, Fla. Houston, Texas McKinney, Texas Wellington, Fla. Los Angeles, Calif. Naperville, Ill. Milwaukee, Wisc. Orange Park, Fla. Burlington, N.C. Oakland, Calif. West Monroe, La.	UFA (PHI)-'21 FA-'21 UFA (SEA)-'21 FA-'18 W (LAR)- '21 UFA (DET)-'21 DI-'21 FA-'21 D2-'21 FA-'20 FA-'18 FA-'21 W (N.E.)-'17 FA-'20 D4-'20 D4-'18 UFA (CHI)-'21 D2-'17 FA-'19
Go Gr Hele Jo Jo Lat Lat Lit Mat More Go Gr More Go Go Gr More Go Go Go More Go G	Rotsis, Adam riffin, Shaquill lerndon, Tre lones, Jamir lones Jr., Marvin .awrence, Trevor .awson, Nevin .ittle, Walker datiscik, Ross dcDermott, KC dickens, Jaydon D'Shaughnessy, James Igunbowale, Dare Buarterman, Shaquille Richardson Jr., Will Robertson-Harris, Roy Robinson, Cam Russak, Brandon Russell, Chapelle Sargent, Mekhi Shatley, Tyler Smoot, Dawuane "aylor, Jawaan homas, Daniel Treadwell, Laquon Warring, Kahale Vingard, Andrew Viright, Matthew	DL CB CB DE/OLB WR QB OL LS OL WR TE RB LB OL DL OL DB SWR RB CS	6-4 6-0 5-11 6-3 6-2 6-6 5-10 6-5 5-11 6-2 6-6 6-5 5-11 6-2 6-3 6-3 6-3 6-3 6-3 6-2	290 200 190 255 199 225 190 325 240 330 170 245 215 240 320 290 335 200 236 208 305 275	9/23/1992 7/20/1995 3/5/1996 6/14/1998 3/12/1990 10/6/1999 4/23/1991 4/1/1996 4/21/1994 1/14/1992 5/4/1994 10/28/1997 1/4/1996 7/23/1993 10/9/1995 7/11/1995	6 5 4 1 10 R 8 R 2 3 4 6 4 2 4 5	Georgia Tech Central Florida Vanderbilt Notre Dame California Clemson Utah State Stanford Baylor Miami (Fla.) Washington Illinois State Wisconsin Miami (Fla.) North Carolina State Texas-El Paso	Melbourne, Australia St. Petersburg, Fla. Chattanooga, Tenn. Rochester, N.Y. Long Beach, Calif. Cartersville, Ga. Lauderhill, Fla. Houston, Texas McKinney, Texas Wellington, Fla. Los Angeles, Calif. Naperville, Ill. Milwaukee, Wisc. Orange Park, Fla. Burlington, N.C. Oakland, Calif. West Monroe, La.	FA-21 UFA (SEA)-21 FA-18 W (LAR)-21 UFA (DET)-21 D1-21 FA-21 D2-21 FA-20 FA-18 FA-21 W (N.E.)-17 FA-20 D4-20 D4-18 UFA (CHI)-21 D2-17 FA-19
G Gr Hee Jo Jo Lar Lar Lar Lar Lar Lar Lar La	Briffin, Shaquill Iderndon, Tre Idones, Jamir Idones Jr., Marvin Jawrence, Trevor Jawson, Nevin Little, Walker Matiscik, Ross IdcDermott, KC Idickens, Jaydon J'Shaughnessy, James Igunbowale, Dare Luarterman, Shaquille Richardson Jr., Will Robertson-Harris, Roy Robinson, Cam Russak, Brandon Russell, Chapelle Bargent, Mekhi Shatley, Tyler Gmoot, Dawuane Faylor, Jawaan Thomas, Daniel Freadwell, Laquon Varring, Kahale Vingard, Andrew Vright, Matthew	CB CB DE/OLB WR QB CB OL LS OL ES OL DB DL DB LB RB OL DL S WR TE TE RB TE TE RB TE	6-0 5-11 6-3 6-2 6-6 5-10 6-7 6-0 6-5 5-11 6-0 6-6 6-5 6-6 6-5 6-6 6-5 6-6 5-11 6-2 5-8 6-3 6-3 6-3 6-3 6-3 6-3 6-3 6-5	200 190 255 199 220 190 325 240 330 170 245 215 240 320 290 335 200 236 208 305 275	7/20/1995 3/5/1996 3/14/1998 3/12/1990 10/6/1999 4/23/1991 4/1/1999 9/13/1996 4/18/1996 4/21/1/1992 5/4/1994 10/28/1997 1/4/1996 7/23/1993 10/9/1995 7/11/1995 1/20/1997	5 4 1 10 R 8 R 2 3 4 6 4 2 4 6 5	Central Florida Vanderbilt Notre Dame California Clemson Utah State Stanford Baylor Miami (Fla.) Washington Illinois State Wisconsin Miami (Fla.) North Carolina State Texas-El Paso	St. Petersburg, Fla. Chattanooga, Tenn. Rochester, N.Y. Long Beach, Calif. Cartersville, Ga. Lauderhill, Fla. Houston, Texas McKinney, Texas Wellington, Fla. Los Angeles, Calif. Naperville, Ill. Milwaukee, Wisc. Orange Park, Fla. Burlington, N.C. Oakland, Calif. West Monroe, La.	UFA (SEA)-21 FA-18 W (LAR)-21 UFA (DET)-21 D1-21 FA-21 D2-21 FA-20 FA-18 FA-21 W (N.E.)-17 FA-20 D4-20 D4-18 UFA (CHI)-21 D2-17 FA-19
7 He 7 Jo 10 Jo 10 La 11 La 12 Lit 15 Ma 16 La 17 Ma 18 Mo 1	derndon, Tre Iones, Jamir Iones Jr., Marvin .awrence, Trevor .awson, Nevin .ittle, Walker Idatiscik, Ross IdcDermott, KC Idickens, Jaydon IShaughnessy, James Igunbowale, Dare Iouarterman, Shaquille Richardson Jr., Will Robertson-Harris, Roy Robinson, Cam Russalk, Brandon Russell, Chapelle Iargent, Mekhi Shatley, Tyler Immoot, Dawuane Iaylor, Jawaan Inhomas, Daniel Ireadwell, Laquon Warring, Kahale Viright, Matthew	CB DE/OLB WR QB CB OL LS OL WR TE RB LB OL DL OL DB LB RB OL DL S WR TE TE RB TE TE RB TE	5-11 6-3 6-2 6-6 5-10 6-7 6-0 6-5 5-11 6-4 5-10 6-0 6-5 6-6 5-11 6-2 5-8 6-3 6-3 6-3 6-3 6-3 6-3 6-3	190 255 199 220 190 325 240 330 170 245 215 240 320 290 335 200 236 208 305 275	3/5/1996 6/14/1998 3/12/1990 10/6/1999 4/23/1991 4/11/1999 9/13/1996 4/18/1996 4/21/1994 10/28/1994 10/28/1997 1/4/1996 7/23/1993 10/9/1995 7/11/1995	4 1 10 R 8 R 2 3 4 6 4 2 4 5	Vanderbilt Notre Dame California Clemson Utah State Stanford Baylor Miami (Fla.) Washington Illinois State Wisconsin Miami (Fla.) North Carolina State Texas-El Paso	Chattanooga, Tenn. Rochester, N.Y. Long Beach, Calif. Cartersville, Ga. Lauderhill, Fla. Houston, Texas McKinney, Texas Wellington, Fla. Los Angeles, Calif. Naperville, Ill. Milwaukee, Wisc. Orange Park, Fla. Burlington, N.C. Oakland, Calif. West Monroe, La.	FA-18 FA-20 D4-20 D4-20 D4-21 FA-21 FA-21 FA-21 FA-20 FA-18 FA-21 W (N.E.)-17 FA-20 D4-18 UFA (CHI)-21 D2-17 FA-19
Jo Jo Jo 1 Jo 1 Jo 1 Jo 1 Jo 1 Jo 1 Lar 1 Jo 1 Lar 1 L	lones, Jamir lones Jr., Marvin .awrence, Trevor .awson, Nevin ittle, Walker datiscik, Ross dcDermott, KC dickens, Jaydon D'Shaughnessy, James Igunbowale, Dare luarterman, Shaquille Richardson Jr., Will Robertson-Harris, Roy Robinson, Cam Russell, Chapelle Sargent, Mekhi Shatley, Tyler Smoot, Dawuane "aylor, Jawaan homas, Daniel Treadwell, Laquon Warring, Kahale Virigard, Andrew Viright, Matthew	DE/OLB WR QB OL LS OL WR TE RB LB OL DL OL DB KB RB OL DL S WR TE S	6-3 6-2 6-6 5-10 6-7 6-0 6-5 5-11 6-4 5-10 6-6 6-5 6-6 5-11 6-2 5-8 6-3 6-3 6-5 5-10 6-2	255 199 220 190 325 240 330 170 245 215 240 320 290 335 200 236 208 305 275	6/14/1998 3/12/1990 10/6/1999 4/23/1991 4/1/1999 4/13/1996 4/18/1996 4/21/1994 1/14/1992 5/4/1994 10/28/1997 1/4/1996 7/23/1993 10/9/1995 7/11/1995	1 10 R 8 R 2 3 4 6 4 2 4 6 5	Notre Dame California Clemson Utah State Stanford Baylor Miami (Fla.) Washington Illinois State Wisconsin Miami (Fla.) North Carolina State Texas-El Paso	Rochester, N.Y. Long Beach, Calif. Cartersville, Ga. Lauderhill, Fla. Houston, Texas McKinney, Texas Wellington, Fla. Los Angeles, Calif. Naperville, Ill. Milwaukee, Wisc. Orange Park, Fla. Burlington, N.C. Oakland, Calif. West Monroe, La.	W (LAR)- '21 UFA (DET)-'21 D1-'21 FA- '21 D2-'21 FA-'20 FA-'18 FA-'21 W (N.E.)-'17 FA-'20 D4-'20 D4-'18 UFA (CHI)-'21 D2-'17 FA-'19
1 Jo Lat 1 Lat 1 Lat 2 Litt 2 Mc 2 Mc 2 Mc 2 Mc 3 Og 5 Ro 4 Ro 6 Sa 6 Ro 5 Ro 5 Ro 6 Sa 7 Ru 6 Sa 7 Ru 8 Ba 8 Ba 8 Ba 8 Ba 8 Ba 9 Fa 1 Sa 1 Sa 1 Sa 2 Wi 2 Wi 4 Sa 5 Sa 5 Sa 6 Sa 6 Sa 7 Tu 8 Sa 7 Tu 8 Sa 7 Tu 8 Sa	Iones Jr., Marvin .awrence, Trevor .awson, Nevin little, Walker Aatiscik, Ross dcCermott, KC dickens, Jaydon J'Shaughnessy, James Igunbowale, Dare Luarterman, Shaquille Richardson Jr., Will Robertson-Harris, Roy Robinson, Cam Russal, Brandon Russell, Chapelle Bargelt, Chapelle Bargelt, Chapelle Bardet, Mekhi Bardet, Tyler Bomot, Dawuane Raylor, Jawaan Thomas, Daniel Freadwell, Laquon Varring, Kahale Vingard, Andrew Vright, Matthew	WR QB CB OL LS OL WR TE RB OL DL OL DB LB RB OL OL S WR TE	6-2 6-6 5-10 6-7 6-0 6-5 5-11 6-4 5-10 6-6 6-5 6-6 5-11 6-2 5-8 6-3 6-3 6-5 5-10 6-2	199 220 190 325 240 330 170 245 215 240 320 290 335 200 236 208 305 275	3/12/1990 10/6/1999 4/23/1991 4/1/1999 9/13/1996 4/18/1996 4/21/1994 1/14/1992 5/4/1994 10/28/1997 1/4/1996 7/23/1993 10/9/1995 7/11/1995 1/20/1997	10 R 8 R 2 3 4 6 4 2 4 6 5	California Clemson Utah State Stanford Baylor Miami (Fla.) Washington Illinois State Wisconsin Miami (Fla.) North Carolina State Texas-El Paso	Long Beach, Calif. Cartersville, Ga. Lauderhill, Fla. Houston, Texas McKinney, Texas Wellington, Fla. Los Angeles, Calif. Naperville, Ill. Milwaukee, Wisc. Orange Park, Fla. Burlington, N.C. Oakland, Calif. West Monroe, La.	UFA (DET)-21 D1-21 FA-'21 D2-'21 FA-'20 FA-'18 FA-'21 W (N.E.)-'17 FA-'20 D4-'20 D4-'18 UFA (CHI)-'21 D2-'17 FA-'19
6 La	awrence, Trevor awson, Nevin ittle, Walker Matiscik, Ross AcDermott, KC Mickens, Jaydon VShaughnessy, James Ngunbowale, Dare Neurterman, Shaquille Nichardson Jr., Will Nobertson-Harris, Roy Robinson, Cam Russell, Chapelle Nargent, Mekhi Shatley, Tyler Smoot, Dawuane Naylor, Jawaan Thomas, Daniel Treadwell, Laquon Varring, Kahale Vingard, Andrew Viright, Matthew	QB CB OL LS OL WR TE RB LB OL DL OL S WR TE S WR	6-6 5-10 6-7 6-0 6-5 5-11 6-4 5-10 6-6 6-5 6-6 5-11 6-2 5-8 6-3 6-3 6-3 6-5 5-10 6-5	220 190 325 240 330 170 245 215 240 320 290 335 200 236 208 305 275	10/6/1999 4/23/1991 4/1/1999 9/13/1996 4/18/1996 4/21/1994 1/14/1992 5/4/1994 10/28/1997 1/4/1996 7/23/1993 10/9/1995 7/11/1995 1/20/1997	R 8 R 2 3 4 6 4 2 4 6 5	Clemson Utah State Stanford Baylor Miami (Fla.) Washington Illinois State Wisconsin Miami (Fla.) North Carolina State Texas-El Paso	Cartersville, Ga. Lauderhill, Fla. Houston, Texas McKinney, Texas Wellington, Fla. Los Angeles, Calif. Naperville, III. Milwaukee, Wisc. Orange Park, Fla. Burlington, N.C. Oakland, Calif. West Monroe, La.	D1-21 FA- 21 D2-21 FA-20 FA-18 FA-'21 W (N.E.)-'17 FA-'20 D4-'20 D4-'18 UFA (CHI)-'21 D2-'17 FA-'19
La L	.awson, Nevin ittle, Walker datiscik, Ross dcDermott, KC dickens, Jaydon SShaughnessy, James Dgunbowale, Dare luarterman, Shaquille Richardson Jr., Will Robertson-Harris, Roy Robinson, Cam Russell, Chapelle Sargent, Mekhi Shatley, Tyler Smoot, Dawuane Taylor, Jawaan chomas, Daniel Treadwell, Laquon Warring, Kahale Vingard, Andrew Viright, Matthew	CB OL LS OL WR TE RB LB OL DL OL DB SRB OL DL S WR TE S	5-10 6-7 6-0 6-5 5-11 6-4 5-10 6-0 6-6 6-5 5-11 6-2 5-8 6-3 6-3 6-3 6-5 5-10 6-2	190 325 240 330 170 245 215 240 320 290 335 200 236 208 305 275	4/23/1991 4/1/1999 9/13/1996 4/18/1996 4/21/1994 1/14/1992 5/4/1994 10/28/1997 1/4/1996 7/23/1993 10/9/1995 1/20/1997	8 R 2 3 4 6 4 2 4 6 5	Utah State Stanford Baylor Miami (Fta.) Washington Illinois State Wisconsin Miami (Fta.) North Carolina State Texas-El Paso	Lauderhill, Fla. Houston, Texas McKinney, Texas Wellington, Fla. Los Angeles, Calif. Naperville, Ill. Milwaukee, Wisc. Orange Park, Fla. Burlington, N.C. Oakland, Calif. West Monroe, La.	FA- '21 D2-'21 FA-'20 FA-'18 FA- '21 W (N.E.)-'17 FA-'20 D4-'20 D4-'18 UFA (CHI)-'21 D2-'17 FA-'19
2 Lit 6 Ma 7 Ma 8 Ma 9 Ma 9 Ru 9 Ru 6 Ro 7 Ru 7 Wa 8 Ba 8	ittle, Walker Aatiscik, Ross Actoermott, KC Actoerm	OL LS OL WR TE RB LB OL DL DL DB SR WR TB TE RB CL TB TE TE TE TE	6-7 6-0 6-5 5-11 6-4 5-10 6-6 6-5 6-6 5-11 6-2 5-8 6-3 6-3 6-5 5-10 6-2	325 240 330 170 245 215 240 320 290 335 200 236 208 305 275	4/1/1999 9/13/1996 4/18/1996 4/21/1994 1/14/1992 5/4/1994 10/28/1997 1/4/1996 7/23/1993 10/9/1995 7/11/1995 1/20/1997	R 2 3 4 6 4 2 4 6 5	Stanford Baylor Miami (Fla.) Washington Illinois State Wisconsin Miami (Fla.) North Carolina State Texas-El Paso	Houston, Texas McKinney, Texas Wellington, Fla. Los Angeles, Calif. Naperville, Ill. Milwaukee, Wisc. Orange Park, Fla. Burlington, N.C. Oakland, Calif. West Monroe, La.	D2-'21 FA-'20 FA-'18 FA- '21 W (N.E.)-'17 FA-'20 D4-'20 D4-'18 UFA (CHI)-'21 D2-'17 FA-'19
Ma M	Matiscik, Ross AcDermott, KC dickens, Jaydon VShaughnessy, James Ngunbowale, Dare Nuarterman, Shaquille Nichardson Jr., Will Nobertson-Harris, Roy Nobinson, Cam Rusnak, Brandon Russell, Chapelle Nargent, Mekhi Shatley, Tyler Smoot, Dawuane Naylor, Jawaan Nomas, Daniel Teadwell, Laquon Varring, Kahale Vingard, Andrew Viright, Matthew	LS OL WR TE RB LB OL DL DB LB RB OL DL S WR TE S	6-0 6-5 5-11 6-4 5-10 6-0 6-5 6-5 6-6 5-11 6-2 5-8 6-3 6-3 6-5 5-10 6-2	240 330 170 245 215 240 320 290 335 200 236 208 305 275	9/13/1996 4/18/1996 4/21/1994 1/14/1992 5/4/1994 10/28/1997 1/4/1996 7/23/1993 10/9/1995 7/11/1995 1/20/1997	2 3 4 6 4 2 4 6 5	Baylor Miami (Fla.) Washington Illinois State Wisconsin Miami (Fla.) North Carolina State Texas-El Paso	McKinney, Texas Wellington, Fla. Los Angeles, Calif. Naperville, III. Milwaukee, Wisc. Orange Park, Fla. Burlington, N.C. Oakland, Calif. West Monroe, La.	FA-'20 FA-'18 FA-'21 W (N.E.)-'17 FA-'20 DA-'20 D4-'18 UFA (CHI)-'21 D2-'17 FA-'19
2	McDermott, KC dickens, Jaydon 'S'Shaughnessy, James Dgunbowale, Dare Juarterman, Shaquille Richardson Jr., Will Robertson-Harris, Roy Robinson, Cam Rusnak, Brandon Russell, Chapelle Bargent, Mekhi Shatley, Tyler Simoot, Dawuane 'aylor, Jawaan 'homas, Daniel 'readwell, Laquon Warring, Kahale Vingard, Andrew Viright, Matthew	OL WR TE RB LB OL OL DB LB RB OL DC S WR TE S	6-5 5-11 6-4 5-10 6-0 6-6 6-5 6-6 5-11 6-2 5-8 6-3 6-3 6-5 5-10 6-2	330 170 245 215 240 320 290 335 200 236 208 305 275	4/18/1996 4/21/1994 1/14/1992 5/4/1994 10/28/1997 1/4/1996 7/23/1993 10/9/1995 7/11/1995 1/20/1997	3 4 6 4 2 4 6 5	Miami (Fla.) Washington Illinois State Wisconsin Miami (Fla.) North Carolina State Texas-El Paso	Wellington, Fla. Los Angeles, Calif. Naperville, III. Milwaukee, Wisc. Orange Park, Fla. Burlington, N.C. Oakland, Calif. West Monroe, La.	FA-18 FA-21 W (N.E.)-17 FA-20 D4-20 D4-18 UFA (CHI)-21 D2-17 FA-19
Mi	Mickens, Jaydon 'Shaughnessy, James Jogunbowale, Dare Juarterman, Shaquille Richardson Jr., Will Robertson-Harris, Roy Robinson, Cam Rusnak, Brandon Russell, Chapelle Sargent, Mekhi Shatley, Tyler Smoot, Dawuane Taylor, Jawaan 'Thomas, Daniel Treadwell, Laquon Varring, Kahale Wingard, Andrew Wright, Matthew	WR TE RB LB OL DL DL DB LB RB OL DL S WR TE S	5-11 6-4 5-10 6-0 6-6 6-5 6-6 5-11 6-2 5-8 6-3 6-3 6-5 5-10 6-2	170 245 215 240 320 290 335 200 236 208 305 275	4/21/1994 1/14/1992 5/4/1994 10/28/1997 1/4/1996 7/23/1993 10/9/1995 7/11/1995 1/20/1997	4 6 4 2 4 6 5	Washington Illinois State Wisconsin Miami (Fla.) North Carolina State Texas-El Paso	Los Angeles, Calif. Naperville, Ill. Milwaukee, Wisc. Orange Park, Fla. Burlington, N.C. Oakland, Calif. West Monroe, La.	FA- '21 W (N.E.)-'17 FA-'20 D4-'20 D4-'18 UFA (CHI)-'21 D2-'17 FA-'19
0 0 0 0 0 0 0 0 0 0 0 0 0 0 0 0 0 0 0	O'Shaughnessy, James Jgunbowale, Dare Juarterman, Shaquille Richardson Jr., Will Robertson-Harris, Roy Robinson, Cam Rusnak, Brandon Russell, Chapelle Sargent, Mekhi Shatley, Tyler Smoot, Dawuane Jaylor, Jawaan Thomas, Daniel Teadwell, Laquon Varring, Kahale Wingard, Andrew Wright, Matthew	TE RB LB OL DL OL DB LB RB OL OL S WR TE S	6-4 5-10 6-0 6-6 6-5 6-6 5-11 6-2 5-8 6-3 6-3 6-5 5-10 6-2	245 215 240 320 290 335 200 236 208 305 275	1/14/1992 5/4/1994 10/28/1997 1/4/1996 7/23/1993 10/9/1995 7/11/1995 1/20/1997	6 4 2 4 6 5	Illinois State Wisconsin Miami (Fla.) North Carolina State Texas-El Paso	Naperville, Ill. Milwaukee, Wisc. Orange Park, Fla. Burlington, N.C. Oakland, Calif. West Monroe, La.	W (N.E.)-17 FA-20 D4-20 D4-18 UFA (CHI)-21 D2-17 FA-19
Og Qu Qu Qu Qu Qu Qu Qu Qu	Ogunbowale, Dare Juarterman, Shaquille Richardson Jr., Will Robertson-Harris, Roy Robinson, Cam Russell, Chapelle Bargent, Mekhi Shatley, Tyler Smoot, Dawuane Taylor, Jawaan Thomas, Daniel Teadwell, Laquon Warring, Kahale Virigard, Andrew Viright, Matthew	RB LB OL OL DB LB RB OL CL S WR TE S	5-10 6-0 6-6 6-5 6-6 5-11 6-2 5-8 6-3 6-3 6-5 5-10	215 240 320 290 335 200 236 208 305 275	5/4/1994 10/28/1997 1/4/1996 7/23/1993 10/9/1995 7/11/1995 1/20/1997	4 2 4 6 5	Wisconsin Miami (Fla.) North Carolina State Texas-El Paso	Milwaukee, Wisc. Orange Park, Fla. Burlington, N.C. Oakland, Calif. West Monroe, La.	FA-20 D4-20 D4-18 UFA (CHI)-21 D2-17 FA-19
O Qu O Rich O Rich O Rich O Rich O Ru O Ru O Ru O Sh	Auarterman, Shaquille Richardson Jr., Will Robertson-Harris, Roy Robinson, Cam Rusnak, Brandon Russalt, Chapelle Sargent, Mekhi Shatley, Tyler Smoot, Dawuane Faylor, Jawaan Thomas, Daniel Freadwell, Laquon Varring, Kahale Wingard, Andrew Wright, Matthew	LB OL DL OL DB LB RB OL DL S WR TE	6-0 6-6 6-5 6-6 5-11 6-2 5-8 6-3 6-3 6-5 5-10	240 320 290 335 200 236 208 305 275	10/28/1997 1/4/1996 7/23/1993 10/9/1995 7/11/1995 1/20/1997	2 4 6 5	Miami (Fla.) North Carolina State Texas-El Paso	Orange Park, Fla. Burlington, N.C. Oakland, Calif. West Monroe, La.	D4-'20 D4-'18 UFA (CHI)-'21 D2-'17 FA-'19
O Qu O Qu O Rick O Rick O Rick O Ru O Ru O Ru O Sa O Sh	Auarterman, Shaquille Richardson Jr., Will Robertson-Harris, Roy Robinson, Cam Rusnak, Brandon Russalt, Chapelle Sargent, Mekhi Shatley, Tyler Smoot, Dawuane Faylor, Jawaan Thomas, Daniel Freadwell, Laquon Varring, Kahale Wingard, Andrew Wright, Matthew	OL DL OL DB LB RB OL DL S WR TE S	6-6 6-5 6-6 5-11 6-2 5-8 6-3 6-3 6-5 5-10	320 290 335 200 236 208 305 275	1/4/1996 7/23/1993 10/9/1995 7/11/1995 1/20/1997	4 6 5	North Carolina State Texas-El Paso	Orange Park, Fla. Burlington, N.C. Oakland, Calif. West Monroe, La.	D4-'18 UFA (CHI)-'21 D2-'17 FA-'19
Ric Ric Ric	Richardson Jr., Will Robertson-Harris, Roy Robinson, Cam Russal, Brandon Russal, Chapelle Sargent, Mekhi Shatley, Tyler Gmoot, Dawuane 'aylor, Jawaan 'homas, Daniel Treadwell, Laquon Varring, Kahale Vingard, Andrew Vright, Matthew	OL DL OL DB LB RB OL DL S WR TE S	6-6 6-5 6-6 5-11 6-2 5-8 6-3 6-3 6-5 5-10	320 290 335 200 236 208 305 275	1/4/1996 7/23/1993 10/9/1995 7/11/1995 1/20/1997	4 6 5	North Carolina State Texas-El Paso	Burlington, N.C. Oakland, Calif. West Monroe, La.	D4-'18 UFA (CHI)-'21 D2-'17 FA-'19
Ro R	Robertson-Harris, Roy Robinson, Cam Russalt, Brandon Russelt, Chapelle Bargent, Mekhi Bhatley, Tyler Bmoot, Dawuane Baylor, Jawaan Bhomas, Daniel Breadwelt, Laquon Barring, Kahale Wingard, Andrew Wright, Matthew	DL OL DB LB RB OL DL OL S WR TE S	6-5 6-6 5-11 6-2 5-8 6-3 6-3 6-5 5-10 6-2	290 335 200 236 208 305 275	7/23/1993 10/9/1995 7/11/1995 1/20/1997	6 5	Texas-El Paso	Oakland, Calif. West Monroe, La.	UFA (CHI)-'21 D2-'17 FA-'19
Ro Ru Ru Ru Ru Sa Sh Sm Ta Ta Th Tr W Wi Wr Wr Wr Esserve/COVID-16 Ba Br Ch Fa Ha Ho Ja Lir Ma Mc Sh Sh Sm Tu W W Wr	Robinson, Cam Rusnak, Brandon Rusnak, Brandon Rusnak, Chapelle Rargent, Mekhi Shatley, Tyler Smoot, Dawuane Faylor, Jawaan Thomas, Daniel Treadwell, Laquon Varring, Kahale Wright, Matthew	OL DB LB RB OL DL OL S WR TE S	6-6 5-11 6-2 5-8 6-3 6-3 6-5 5-10 6-2	335 200 236 208 305 275	10/9/1995 7/11/1995 1/20/1997	5		West Monroe, La.	D2-'17 FA-'19
Ru Ru Sa Sh Sm Ta Th Tri Wi Wr Wr Serve/COVID- All An Ba Bn Ch Fa Ha Ho Jai Ma Mc No Sh Sm Tu	Rusnak, Brandon Russell, Chapelle Sargent, Mekhi Shatley, Tyler Smoot, Dawuane Faylor, Jawaan Thomas, Daniel Treadwell, Laquon Varring, Kahale Wright, Matthew	DB LB RB OL DL S WR TE S	5-11 6-2 5-8 6-3 6-3 6-5 5-10 6-2	200 236 208 305 275	7/11/1995 1/20/1997				FA-'19
Ru Sa Sh Sh Sh Ta Th Tr W W W W A A A A A A A B B B C C A H A H O S S S S M W W W W W W W W W W W W W W W	Russell, Chapelle Sargent, Mekhi Shatley, Tyler Smoot, Dawuane 'aylor, Jawaan 'homas, Daniel 'readwell, Laquon Warring, Kahale Vingard, Andrew Vright, Matthew	LB RB OL DL S WR TE S	6-2 5-8 6-3 6-3 6-5 5-10 6-2	236 208 305 275	1/20/1997		Michigan		
Sa Sh	Sargent, Mekhi Shatley, Tyler Gmoot, Dawuane Gaylor, Jawaan Chomas, Daniel Feadwell, Laquon Varring, Kahale Wingard, Andrew Vright, Matthew	RB OL DL OL S WR TE S	5-8 6-3 6-3 6-5 5-10 6-2	208 305 275		2	Temple	Lakewood Township, N.J.	** (1.0.)-20
Sh Sh Sm Sm Ta Th Sm Ta Th Sm	Shatley, Tyler Smoot, Dawuane Faylor, Jawaan Thomas, Daniel Freadwell, Laquon Varring, Kahale Wingard, Andrew Vright, Matthew	OL DL OL S WR TE S	6-3 6-3 6-5 5-10 6-2	305 275		R	lowa	Key West, Fla.	W (LAR)-'21
Sm Ta	Gmoot, Dawuane 'aylor, Jawaan 'homas, Daniel 'readwell, Laquon Varring, Kahale Vingard, Andrew Vright, Matthew	DL OL S WR TE S	6-3 6-5 5-10 6-2	275	5/5/1991	8	Clemson	Icard, N.C.	W (LAR)-21 FA-'14
5 Ta 5 Th 7 Th 7 Wa 2 Wi 5 Wr 6	Taylor, Jawaan Thomas, Daniel Treadwell, Laquon Warring, Kahale Wingard, Andrew Vright, Matthew	OL S WR TE S	6-5 5-10 6-2		3/2/1995	8 5	Illinois		D3-'17
D Th Th Tr Weserve/COVID All An Ba Ba Ch Ch Ch Ch Ch Ch Ch Ch Ch C	Thomas, Daniel Freadwell, Laquon Varring, Kahale Vingard, Andrew Vright, Matthew	S WR TE S	5-10 6-2	220				Groveport, Ohio	
Trope	readwell, Laquon Varring, Kahale Vingard, Andrew Vright, Matthew	WR TE S	6-2	330	11/25/1997	3	Florida	Cocoa, Fla.	D2-'19
7 Waserve/COVID-1 1 All 2 All 3 Ba 5 Ch 6 Ho 6 Lir 6 Mc 6 S Ho 7 Tu Wa	Varring, Kahale Vingard, Andrew Vright, Matthew	TE S		215	7/1/1998	2	Auburn	Montgomery, Ala.	D5a-'20
2 Wi 6 Wr 6 Wr 6 Art 8 Ba 9 Ba 6 Ch 6 Ho 6 Ho 6 Ho 6 S Ho 7 Tal 8 No 8 Sn 7 Tu	Vingard, Andrew Vright, Matthew	S		215	6/14/1995	5	Mississippi	Chicago, Ill.	PS (JAX)-'21
Esserve/COVID- All All Ann Ann Ann Ann Ann An	Vright, Matthew		6-5	250	1/5/1995	3	San Diego State	Sonora, Calif. Arvada. Colo.	PS (BUF)- '21
eserve/COVID-1 1 All 5 Arn 8 Ba 0 Br 0 Br 2 Ha 6 Ho 4 Ja 5 Lir 4 Ma 5 Mc 8 No 0 Sh 0 Sh 7 Tu		ĸ	6-0 6-0	200 179	12/5/1996	3 1	Wyoming		FA-'19
All All And	D-19 (18)		0-0	1/7	3/22/1996	'	Central Florida	Lancaster, Pa.	PS (JAX)-'21
An Ba									
Ba Ba Br	Allen, Josh	DE/OLB	6-5	255	7/13/1997	3	Kentucky	Montclair, N.J.	D1-'19
Br. Br. Ch. Ch. Ch. Ch. Ch. Ch. Ch. Ch. Ch. Ch	Arnold, Dan	TE	6-6	240	3/15/1995	5	Wisconsin-Platteville	Janesville, Wisc.	T (CAR)-'21
6 Ch 7 Fa 8 Ho 8 Ho 8 Lir 8 Mc 8 Mc 8 No 9 Sh 7 Tu	Bartch, Ben	0L	6-6	315	7/22/1998	2	St. John's (Minn.)	Dayton, Ore.	D4-'20
Fa F	Brown, Malcom	DT	6-2	330	2/2/1994	7	Texas	Brenham, Texas	T (N.O.) -'21
2 Ha 5 Ho 6 Ja 7 Lir 7 Mc 8 No 9 Sh 7 Tu Wa	Chaisson, K'Lavon	DE/OLB	6-3	245	7/25/1999	2	LSU	Houston, Texas	D1-'20
6 Ho 4 Ja 5 Lir 6 Mc 5 Mc 6 No 0 Sh 2 Sm 7 Tu	arrell, Luke	TE	6-5	250	10/14/1997	R	Ohio State	Perry, Ohio	D5-'21
4 Ja 5 Lir 4 Ma 5 Mc 8 No 0 Sh 2 Sm 7 Tu	lamilton, DaVon	DT	6-4	335	2/1/1997	2	Ohio State	Pickerington, Ohio	D3-'20
5 Lir 4 Ma 5 Mc 8 No 0 Sh 2 Sm 7 Tu	Hollister, Jacob	TE	6-4	245	11/18/1993	4	Wyoming	Beaverton, Ore.	FA-'21
5 Lir 4 Ma 5 Mc 8 No 0 Sh 2 Sm 7 Tu	Jack, Myles	LB	6-1	255	9/3/1995	6	UČLA	Scottsdale, Ariz.	D2-'16
4 Ma 5 Mc 8 No 0 Sh 2 Sm 7 Tu	inder, Brandon	0L	6-6	315	1/25/1992	8	Miami (Fla.)	Southwest Ranches, Fla.	D3-'14
5 Mc 8 No 0 Sh 2 Sm 7 Tu Wa	Janhertz, Chris	TE	6-6	260	4/10/1992	6	Canisius	Bronx, N.Y.	UFA (CAR)-'21
8 No 0 Sh 2 Sm 7 Tu Wa	AcCray, Lerentee	DE/OLB	6-3	250	8/26/1990	7	Florida	Ocala, Fla.	UFA (BUF)-'17
0 Sh 2 Sm 7 Tu Wa	Vorwell, Andrew	OL.	6-6	340	10/25/1991	8	Ohio State	Cincinnati, Ohio	UFA (CAR)-'18
2 Sm 7 Tu Wa	Shenault Jr., Laviska	WR	6-1	220	10/5/1998	2	Colorado	DeSoto, Texas	D2-'20
7 Tu Wa	Smith, Jordan	DE/OLB	6-7	250	4/10/1998	R	Alabama-Birmingham	Lithonia, Ga.	D4-'21
Wa	ufele, Jay	DT	6-3	310	7/25/1999	R	Southern California	Salt Lake City, Utah	D4-'21
	Vard, Jihad	DL	6-5	290	5/11/1994	6	Illinois	Philadelphia, Pa.	UFA (BAL)-'21
	Vilson, Damien	LB	6-0	260	5/28/1993	7	Minnesota	Gloster, Miss.	UFA (K.C.)-'21
actice Squad (_			(.=0
	Burns, Lorenzo	СВ	5-10	183	10/10/1997	R	Arizona	Murrieta, Calif.	W (ARI)-'21
	Charlton, Joseph	P	6-5	190	4/7/1997	2	South Carolina	Columbia, S.C.	FA-21
	Costin, Doug	DT	6-2	320	10/5/1997	2	Miami (Ohio)	West Chester, Pa.	FA-'20
	Cotton Jr., Jeff	WR	6-2	204	4/17/1997	1	Idaho	Tucson, Ariz.	FA-'21
	Cottrell, Nathan	RB	5-11	195	8/2/1996	2	Georgia Tech	Knoxville, Tenn.	FA-'20
	Cronk, Coy	0L	6-4	318	1/18/1998	R	Iowa	Lafayette, Ind.	FA-'21
	mmons, BJ	RB	6-0	220	7/3/1997	R	Florida Atlantic	Morganton, N.C.	FA-'21
	Etling, Danny	QB	6-3	220	7/22/1994	1	Louisiana State	Terre Haute, Ind.	FA-'21
	lammond, Josh	WR	6-0	195	7/24/1998	1	Florida	Hallandale, Fla.	FA-20
	Jacquet, Michael	DB	6-1	203	1/29/1997	1	Louisiana	Beaumont, Texas	FA- '21
Jo	lones, Tim	WR	6-1	200	5/15/1998	R	Southern Mississippi	Biloxi, Miss.	FA-'21
B Le	edbetter, Jeremiah	DL	6-3	299	6/12/1994	2	Arkansas	Gainesville, Ga.	FA-'21
	Mata'afa, Hercules	DE	6-2	256	9/18/1995	4	Washington State	Lahaina, Hawaii	FA-'21
	Sokol, Matt	TE	6-5	249	11/9/1995	1	Michigan State	Rochester, Mich.	FA-'21
	raore, Badara	OL	6-7	327	3/12/1997	2	LSU	Boston, Mass.	W (CHI)-'21
	Vallace-Simms, Tre'Vour	0L	6-5	360	9/25/1997	2	Missouri	St. Louis, Ill.	FA-'20
	•••								
jured Reserve Ag		WD	E 10	100	/ /2 /1005	F	Can Diago	Can Diago Calif	LIEA (DET) 104
	Agnew, Jamal	WR	5-10	190	4/3/1995	5	San Diego	San Diego, Calif.	UFA (DET)-'21
	Cann, A.J.	OL	6-3	320	3/10/1991	7	South Carolina	Bamberg, S.C.	D3-'15
	Chark Jr., DJ	WR	6-4	210	9/23/1996	4	LSU	Alexandria, La.	D2-'18
	Cooke, Logan	Р	6-5	230	7/28/1995	4	Mississippi State	Darbun, Miss.	D7b-'18
	Godwin, Terry	WR	5-11	180	10/23/1996	2	Georgia	Hogansville, Ga.	FA-'19
	lyde, Carlos	RB	6-0	230	9/20/1990	8	Ohio State	Cincinnati, Ohio	UFA (SEA)-'21
	and the second s	S	6-1	200	1/25/1994	5	Miami	St. Petersburg, Fla.	UFA (LAC)-'21
5 Ro	lenkins, Rayshawn	RB	5-9	220	8/9/1998	2	Illinois State	Rockford, Ill.	FA-'20
on-Football Inj					- 1				
Mo	enkins, Rayshawn Robinson, James njury (NF) (1)		6-3	230	5/25/1998	R	Alabama	Alexandria, La.	FA-'21
ractice Squad/	enkins, Rayshawn Robinson, James	LB		327	7/11/1998	R			FA-'21



NUMERICAL ROSTER

NO.	NAME	POS	HT	WT	DOB	AGE	EXP	COLLEGE	HOMETOWN	HOW ACQ
3	Beathard, C.J.	QB	6-2	215	11/16/93	28	5	lowa	Franklin, Tenn.	UFA (S.F.)-'21
4	Mickens, Jaydon	WR	5-11	170	4/21/94	27	4	Washington	Los Angeles, Calif.	FA- '21
5	Ford, Rudy	S	6-0	210	11/1/94	27	5	Auburn	New Hope, Ala.	UFA (PHI)-'21
7 11	Austin, Tavon Jones Jr., Marvin	WR WR	5-8 6-2	180 199	3/15/90 3/12/90	31 31	9 10	West Virginia California	Baltimore, Md. Long Beach, Calif.	FA-'21 UFA (DET)-'21
15	Wright, Matthew	K	6-2 6-0	179	3/12/90	25	1	Central Florida	Lancaster, Pa.	PS (JAX)-'21
16	Lawrence, Trevor	QB	6-6	220	10/6/99	22	R	Clemson	Cartersville, Ga.	D1-'21
18	Treadwell, Laquon	WR	6-2	215	6/14/95	26	5	Mississippi	Chicago, Ill.	PS (JAX)-'21
20	Thomas, Daniel	S	5-10	215	7/1/98	23	2	Auburn	Montgomery, Ala.	D5a-'20
21	Lawson, Nevin	CB	5-10	190	4/23/91	30	8	Utah State	Lauderhill, Fla.	FA- '21
23	Armstead, Ryquell	RB	5-11	220	10/30/96	25	3	Temple	Millville, N.J.	PS (GB) -'21
26	Griffin, Shaquill	CB CB	6-0	200	7/20/95	26	5	Central Florida	St. Petersburg, Fla.	UFA (SEA)-'21
27 29	Claybrooks, Chris Rusnak, Brandon	DB	5-9 5-11	180 200	7/17/97 7/11/95	24 26	2	Memphis Michigan	Nashville, Tenn. Wilmington, Del.	D7-'20 FA-'19
32	Campbell, Tyson	CB	6-1	195	3/17/00	21	R	Georgia	Miramar, Fla.	D2-'21
33	Ogunbowale, Dare	RB	5-10	215	5/4/94	27	4	Wisconsin	Milwaukee, Wisc.	FA-'20
36	Sargent, Mekhi	RB	5-8	208	10/4/97	24	R	Iowa	Key West, Fla.	W (LAR)-'21
37	Herndon, Tre	CB	5-11	190	3/5/96	25	4	Vanderbilt	Chattanooga, Tenn.	FA-'18
38	Cisco, Andre	S	6-0	210	3/23/00	21	R	Syracuse	Queens, N.Y.	D3-'21
40	Jones, Jamir	DE/OLB	6-3	255	6/14/98	23	1	Notre Dame	Rochester, N.Y.	W (LAR)- '21
42	Wingard, Andrew	S	6-0	200	12/5/96	25	3	Wyoming	Arvada, Colo.	FA-'19
46	Matiscik, Ross	LS	6-0	240	9/13/96	25	2	Baylor	McKinney, Texas	FA-'20
47	Warring, Kahale	TE	6-5	250	1/5/95	26	3	San Diego State	Sonora, Calif.	PS (BUF)- '21
49	Russell, Chapelle	LB	6-2	236	1/20/97	24	2	Temple	Lakewood Township, N.J.	W (T.B.)-'20
50 E2	Quarterman, Shaquille	LB LB	6-0	240	10/28/97	24	2	Miami (Fla.)	Orange Park, Fla.	D4-'20
53 62	Allen, Dakota McDermott, KC	OL LB	6-1 6-5	220 330	11/2/95 4/18/96	26 25	3	Texas Tech Miami (Fla.)	Humble, Texas Wellington, Fla.	PS (LAR)-'19 FA-'18
62 69	Shatley, Tyler	OL OL	6-3	305	5/5/91	30	8	Clemson	Icard, N.C.	FA-16 FA-'14
72	Little, Walker	OL OL	6-7	325	4/1/99	22	R	Stanford	Houston, Texas	D2-'21
74	Robinson, Cam	0L	6-6	335	10/9/95	26	5	Alabama	West Monroe, La.	D2-'17
75	Taylor, Jawaan	OL	6-5	330	11/25/97	24	3	Florida	Cocoa, Fla.	D2-'19
76	Richardson Jr., Will	0L	6-6	320	1/4/96	25	4	North Carolina State	Burlington, N.C.	D4-'18
80	O'Shaughnessy, James	TE	6-4	245	1/14/92	29	6	Illinois State	Naperville, Ill.	W (N.E.)-'17
91	Smoot, Dawuane	DL	6-3	275	3/2/95	26	5	Illinois	Groveport, Ohio	D3-'17
93	Bryan, Taven	DL	6-5	295	3/11/96	25	4	Florida	Casper, Wyo.	D1-'18
95 04	Robertson-Harris, Roy	DL DL	6-5	290 290	7/23/93	28 29	6 6	Texas-El Paso	Oakland, Calif.	UFA (CHI)-'21
96	Gotsis, Adam	υL	6-4	470	9/23/92	21	0	Georgia Tech	Melbourne, Australia	FA-'21
Reserve/C	:0VID-19 (18) Ward, Jihad	DL	6-5	290	5/11/94	27	6	Illinois	Philadelphia, Pa.	UFA (BAL)-'21
10	Shenault Jr., Laviska	WR	6-1	220	10/5/98	23	2	Colorado	DeSoto, Texas	D2-'20
41	Allen, Josh	DE/OLB	6-5	255	7/13/97	24	3	Kentucky	Montclair, N.J.	D1-'19
44	Jack, Myles	LB	6-1	255	9/3/95	26	6	UCLA	Scottsdale, Ariz.	D2-'16
45	Chaisson, K'Lavon	DE/OLB	6-3	245	7/25/99	22	2	LSU	Houston, Texas	D1-'20
52	Hamilton, DaVon	DT	6-4	335	2/1/97	24	2	Ohio State	Pickerington, Ohio	D3-'20
54	Wilson, Damien	LB	6-0	260	5/28/93	28	7	Minnesota	Gloster, Miss.	UFA (K.C.)-'21
55 45	McCray, Lerentee	DE/OLB	6-3	250	8/26/90	31	7	Florida Miami (Fla.)	Ocala, Fla.	UFA (BUF)-'17
65 68	Linder, Brandon Norwell, Andrew	OL OL	6-6 6-6	315 340	1/25/92 10/25/91	29 30	8 8	Miami (Fla.) Ohio State	Southwest Ranches, Fla. Cincinnati, Ohio	D3-'14 UFA (CAR)-'18
68 78	Bartch, Ben	OL OL	6-6	340	7/22/98	23	2	St. John's (Minn.)	Dayton, Ore.	D4-'20
84	Manhertz, Chris	TE	6-6	260	4/10/92	29	6	Canisius	Bronx, N.Y.	UFA (CAR)-'21
85	Arnold, Dan	TE	6-6	240	3/15/95	26	5	Wisconsin-Platteville	Janesville, Wisc.	T (CAR)-'21
86	Hollister, Jacob	TE	6-4	245	11/18/93	28	4	Wyoming	Beaverton, Ore.	FA-'21
89	Farrell, Luke	TE	6-5	250	10/14/97	24	R	Ohio State	Perry, Ohio	D5-'21
90	Brown, Malcom	DT DE (o) D	6-2	330	2/2/94	27	7	Texas	Brenham, Texas	T (N.O.) -'21
92	Smith, Jordan	DE/OLB	6-7	250	4/10/98	23	R	Alabama-Birmingham	Lithonia, Ga.	D4-'21
97	Tufele, Jay	DT	6-3	310	7/25/99	22	R	Southern California	Salt Lake City, Utah	D4-'21
Practice So	•	QB	4.2	220	7/22/94	27	1	Louisiana Stato	Terre Haute Ind	FA-'21
12 19	Etling, Danny Charlton, Joseph	P. UB	6-3 6-5	190	4/7/97	27 24	1 2	Louisiana State South Carolina	Terre Haute, Ind. Columbia, S.C.	FA-21 FA-21
30	Emmons, BJ	RB	6-0	220	7/3/97	24	R	Florida Atlantic	Morganton, N.C.	FA-'21
31	Cottrell, Nathan	RB	5-11	195	8/2/96	25	2	Georgia Tech	Knoxville, Tenn.	FA-'20
34	Jacquet, Michael	DB	6-1	203	1/29/97	24	1	Louisiana	Beaumont, Texas	FA- '21
35	Burns, Lorenzo	CB	5-10	183	10/10/97	24	R	Arizona	Murrieta, Calif.	W (ARI)-'21
56	Mata'afa, Hercules	DE	6-2	256	9/18/95	26	4	Washington State	Lahaina, Hawaii	FA-'21
58	Costin, Doug	DT	6-2	320	10/5/97	24	2	Miami (Ohio)	West Chester, Pa.	FA-'20
64	Cronk, Coy	0L	6-4	318	1/18/98	23	R	Iowa	Lafayette, Ind.	FA-'21
73	Traore, Badara	0L	6-7	327	3/12/97	24	2	LSU	Boston, Mass.	W (CHI)-'21
77	Wallace-Simms, Tre'Vour	OL.	6-5	360	9/25/97	24	2	Missouri	St. Louis, Ill.	FA-'20
81	Hammond, Josh	WR	6-0	195	7/24/98	23	1	Florida	Hallandale, Fla.	FA-20
83 87	Jones, Tim Sokol, Matt	WR TE	6-1 6-5	200 249	5/15/98	23	R 1	Southern Mississippi Michigan State	Biloxi, Miss.	FA-'21 FA-'21
87 88	Cotton Jr., Jeff	TE WR	6-5 6-2	204	11/9/95 4/17/97	26 24	1 1	Michigan State Idaho	Rochester, Mich. Tucson, Ariz.	FA-'21 FA-'21
98	Ledbetter, Jeremiah	DL	6-3	299	6/12/94	27	2	Arkansas	Gainesville, Ga.	FA-'21
Injured Res	serve (8)									
2	Jenkins, Rayshawn	S	6-1	200	1/25/94	27	5	Miami	St. Petersburg, Fla.	UFA (LAC)-'21
9	Cooke, Logan	P	6-5	230	7/28/95	26	4	Mississippi State	Darbun, Miss.	D7b-'18
14	Godwin, Terry	WR	5-11	180	10/23/96	25	2	Georgia	Hogansville, Ga.	FA-'19
17	Chark Jr., DJ	WR	6-4	210	9/23/96	25	4	LSU	Alexandria, La.	D2-'18
24	Hyde, Carlos	RB	6-0	230	9/20/90	31	8	Ohio State	Cincinnati, Ohio	UFA (SEA)-'21
25	Robinson, James	RB	5-9	220	8/9/98	23	2	Illinois State	Rockford, Ill.	FA-'20
39	Agnew, Jamal	WR	5-10	190	4/3/95	26	5	San Diego	San Diego, Calif.	UFA (DET)-'21
60	Cann, A.J.	0L	6-3	320	3/10/91	30	7	South Carolina	Bamberg, S.C.	D3-'15
	all Injury (NF) (1)			222	F /0F /00		р.	Alabama	Alexandele I e	EA 101
48	Moses, Dylan	LB	6-3	230	5/25/98	23	R	Alabama	Alexandria, La.	FA-'21
	quad/COVID-19 (1) Hocker, Jared	0L	6-6	327	7/11/98	23	R	Toyas A&M	North Richland Hills, Texas	FA-'21
70					1/11/70	23	п	Texas A&M	morar mentana mas, rexas	1 M- 4 I



DEPTH CHART

			(As of December 28, 2021)	
			OFFENSE	
WR	10 [Laviska Shenault Jr.]		18 Laquon Treadwell	
LT	74 Cam Robinson		72 Walker Little	
LG	68 [Andrew Norwell]		76 Will Richardson Jr.	
С	65 [Brandon Linder]		69 Tyler Shatley	62 KC McDermott
RG	78 [Ben Bartch]		76 Will Richardson Jr.	
RT	75 Jawaan Taylor		72 Walker Little	
TE	84 [Chris Manhertz]		80 James O'Shaughnessy	89 [Luke Farrell]
				86 [Jacob Hollister]
				47 Kahale Warring
QB	16 Trevor Lawrence		3 C.J. Beathard	
RB	33 Dare Ogunbowale		23 Ryquell Armstead	36 Mekhi Sargent
WR	7 Tavon Austin		4 Jaydon Mickens	
WR	11 Marvin Jones Jr.			
			DEFENSE	
DT	00 [Malaana Daawaa]			
DT	90 [Malcom Brown]		91 Dawuane Smoot	
NT DE	52 [DaVon Hamilton]		97 [Jay Tufele] 96 Adam Gotsis	02 T D
OLB	95 Roy Robertson-Harris 41 [Josh Allen]		6 [Jihad Ward]	93 Taven Bryan
MIKE	54 [Damien Wilson]			
WILL	44 [Myles Jack]		50 Shaquille Quarterman 49 Chapelle Russell	53 Dakota Allen
OLB	45 [K'Lavon Chaisson]		55 [Lerentee McCray]	92 [Jordan Smith]
OLD	45 [K Lavoii Chaisson]		55 [Lei eillee McGray]	40 Jamir Jones
СВ	26 Shaquill Griffin		37 Tre Herndon	27 Chris Claybrooks
СВ	32 Tyson Campbell		21 Nevin Lawson	5 Rudy Ford
FS	38 Andre Cisco	-or-	20 Daniel Thomas	3 Rudy Ford
SS	42 Andrew Wingard	OI .	29 Brandon Rusnak	
33	42 Andrew Willgard		27 Diandon Nashak	
			SPECIALISTS	
K	15 Matthew Wright			
Н				
LS	46 Ross Matiscik			
Р				
PR	4 Jaydon Mickens		7 Tavon Austin	
KR	4 Jaydon Mickens		27 Chris Claybrooks	

[Reserve/COVID-19]

	PRONU
Ryquell Armstead	ruh-KWELL
Tavon Austin	TAY-von
C.J. Beathard	BETH-urd
K'Lavon Chaisson	KAY-luh-von CHASE-on
Luke Farrell	FAIR-ull
Adam Gotsis	GOT-sis
DaVon Hamilton	DUH-von
Tre Herndon	Tray
Ross Matiscik	MATTA-sick
Lerentee McCray	luh-ren-TAY
Jaydon Mickens	jay-DON

UN	CIATION GUIDE	
L	James O'Shaughnessy	oh-SEAN-uh-see
n	Dare Ogunbowale	DAR-ay OH-gun-buh-WALL-ay
d	Brandon Rusnak	russ-NAK
n	Mekhi Sargent	muh-KAI
ll	Laviska Shenault Jr	luh-VISK-uh shuh-nault
S	Dawuane Smoot	duh-WAHN
n	Jay Tufele	too-FELL-lay
У	Jihad Ward	Juh-hodd
k	Kahale Warring	Kah-HALL-ay WHERE-ing
Υ	Andrew Wingard	WING-urd

POSITIONAL ROSTER

NO.	NAME	POS.	HT.	WT.	AGE	EXP.	COLLEGE	HOMETOWN	HOW ACQ.
					QUARTER	BACKS (2)		
3	Beathard, C.J.	QB	6-2	215	28	5	lowa	Franklin, Tenn.	UFA (S.F.)-'21
16	Lawrence, Trevor	QB	6-6	220	22	R	Clemson	Cartersville, Ga.	D1-'21
					RUNNING	BACKS ((3)		
23	Armstead, Ryquell	RB	5-11	220	25	3	Temple	Millville, N.J.	PS (GB) -'21
33 36	Ogunbowale, Dare	RB RB	5-10 5-8	215 208	27 24	4 R	Wisconsin Iowa	Milwaukee, Wisc.	FA-'20 W (LAR)-'21
36	Sargent, Mekhi	ND	J-0					Key West, Fla.	W (LAR)-21
		MID	5-11	170	WIDE REC		<u> </u>		
4 7	Mickens, Jaydon Austin, Tavon	WR WR	5-11 5-8	170	27 31	4 9	Washington West Virginia	Los Angeles, Calif. Baltimore. Md.	FA- '21 FA-'21
11	Jones Jr., Marvin	WR	6-2	199	31	10	California	Long Beach, Calif.	UFA (DET)-'21
18	Treadwell, Laquon	WR	6-2	215	26	5	Mississippi	Chicago, Ill.	PS (JAX)-'21
					TIGHT	ENDS (2)			
47	Warring, Kahale	TE	6-5	250	26	3	San Diego State	Sonora, Calif.	PS (BUF)- '21
80	O'Shaughnessy, James	TE	6-4	245	29	6	Illinois State	Naperville, Ill.	W (N.E.)-'17
					OFFENSI	VE LINE (6)		
62	McDermott, KC	0L	6-5	330	25	3	Miami (Fla.)	Wellington, Fla.	FA-'18
69	Shatley, Tyler	0L	6-3	305	30	8	Clemson	Icard, N.C.	FA-'14
72	Little, Walker	OL OL	6-7 6-6	325 335	22 26	R 5	Stanford	Houston, Texas	D2-'21
74 75	Robinson, Cam Taylor, Jawaan	OL	6-6 6-5	330	26 24	3	Alabama Florida	West Monroe, La. Cocoa. Fla.	D2-'17 D2-'19
76	Richardson Jr., Will	0L	6-6	320	25	4	North Carolina State	Burlington, N.C.	D2-17 D4-'18
					LINEBAC	CKERS (3			
49	Russell, Chapelle	LB	6-2	236	24	2	Temple	Lakewood Township, N.J.	W (T.B.)-'20
50	Quarterman, Shaquille	LB	6-0	240	24	2	Miami (Fla.)	Orange Park, Fla.	D4-'20
53	Allen, Dakota	LB	6-1	220	26	3	Texas Tech	Humble, Texas	PS (LAR)-'19
					EFENSIVE				
5	Ford, Rudy	S	6-0	210	27	5	Auburn	New Hope, Ala.	UFA (PHI)-'21
20	Thomas, Daniel Lawson. Nevin	S CB	5-10 5-10	215 190	23 30	2 8	Auburn Utah State	Montgomery, Ala. Lauderhill, Fla.	D5a-'20 FA- '21
21 26	Griffin, Shaquill	CB	6-0	200	26	o 5	Central Florida	St. Petersburg, Fla.	UFA (SEA)-'21
27	Claybrooks, Chris	CB	5-9	180	24	2	Memphis	Nashville, Tenn.	D7-'20
29	Rusnak, Brandon	DB	5-11	200	26	3	Michigan	Wilmington, Del.	FA-'19
32	Campbell, Tyson	CB	6-1	195	21	R	Georgia	Miramar, Fla.	D2-'21
37	Herndon, Tre	СВ	5-11	190	25	4	Vanderbilt	Chattanooga, Tenn.	FA-'18
38 42	Cisco, Andre	S S	6-0 6-0	210 200	21 25	R 3	Syracuse	Queens, N.Y.	D3-'21 FA-'19
42	Wingard, Andrew	5	6-U				Wyoming	Arvada, Colo.	FA- 19
40	longs lowin	DE/OLB	6-3	255	DEFENSI\ 23	VE LINE (Notre Dame	Rochester, N.Y.	W (LAR)- '21
40 91	Jones, Jamir Smoot, Dawuane	DE/OLB DL	6-3 6-3	255 275	23 26	1 5	Notre Dame Illinois	Groveport, Ohio	W (LAR)- 21 D3-'17
93	Brvan. Taven	DL	6-5	275	25	4	Florida	Casper. Wvo.	D3-17 D1-'18
95	Robertson-Harris, Roy	DL	6-5	290	28	6	Texas-El Paso	Oakland, Calif.	UFA (CHI)-'21
96	Gotsis, Adam	DL	6-4	290	29	6	Georgia Tech	Melbourne, Australia	FA-'21
						LISTS (2)			
15	Wright, Matthew	K	6-0	179	25	1	Central Florida	Lancaster, Pa.	PS (JAX)-'21
46	Matiscik, Ross	LS	6-0	240	25	2	Baylor	McKinney, Texas	FA-'20



HOW BUILT

YEAR	DRAFTEES (12)	FREE AGENTS (10)	COLLEGE FREE AGENTS (5)	TRADES/WAIVERS (4)	PRACTICE SQUAD (6)
2014		OL Tyler Shatley (FA-'14)			
2017	OL Cam Robinson (2) DL Dawuane Smoot (3)			TE James O'Shaughnessy (W N.E'17)	
2018	DL Taven Bryan (1) OL Will Richardson Jr. (4)		CB Tre Herndon (FA-'18) OL KC McDermott (FA-'18)		
2019	OL Jawaan Taylor (2)		DB Brandon Rusnak (FA-'19) S Andrew Wingard (FA-'19)		LB Dakota Allen (PS LAR -'19)
2020	LB Shaquille Quarterman (4) S Daniel Thomas (5) CB Chris Claybrooks (7)	RB Dare Ogunbowale (FA-'20)	LS Ross Matiscik (FA-'20)	LB Chapelle Russell (W T.B'20)	
2021	QB Trevor Lawrence (1) CB Tyson Campbell (2) OL Walker Little (2) S Andre Cisco (3)	WR Tavon Austin (FA-'21) QB C.J. Beathard (UFA S.F'21) S Rudy Ford (UFA PHI -'21) DL Adam Gotsis (FA-'21) CB Shaquill Griffin (UFA SEA -'21) WR Marvin Jones Jr. (UFA DET -'21) CB Nevin Lawson (FA -'21) DL Roy Robertson-Harris (UFA CHI -'21)			RB Ryquell Armstead (PS GB -'21) WR Jaydon Mickens (FA-'21) WR Laquon Treadwell (PS JAX -'21) TE Kahale Warring (PS BUF -'21) K Matthew Wright (PS JAX -'21)



PLAYER PARTICIPATION

Section 1.		@ H0U	DEN	ARI	@ CIN	2021 TEN	1 REGULAR MIA	SEASON J. @ SEA	ACKSONVI BUF	LLE JAGUA @ IND	RS PLAYEI	R PARTICIP ATL	ATION @ LAR	@ TEN	HOU	@ NYJ	@ NE	IND				
Part	PLAYERS																		GP	GS	DNP	IN
Secretary Secret	Jamal Agnew	Р	P	Р		Р		WR	Р	Р	Р	IR	IR	IR	IR	IR	-	-	10	2	0	0
Sease Algorithms	Dakota Allen										I						-	-			0	
Service of the content of the conten			_						_							R/C19		-				
Transference of 2 19 0 00 07 07 19 07 07 07 07 07 07 07 07 07 07 07 07 07																100			_			_
Per							-															
Assertioned 9.7 9.7 1.7 1.8 1.9 1.9 1.9 1.9 1.9 1.9 1.9 1.9 1.9 1.9																			_			_
John Steelers			X	X													-	-				
Secondary Part Pa			^	^			^	^	^		Р		NOT		NOT	NOT	-	-	_	0		_
Same from the control of the control	Malcom Brown	DT	DT	DT	DT	DT	DT	DT	DT	DT	DT	DT	DT	DT	DT	DT	-	-	15	15	0	0
Proceedings							1						-				-	-				
A. C. Company A. C. Compan			_																_			_
Clases C																						
12 Cardinal Park Well Well Park Wel																			_			
Seer State 9 7 9 7 9 7 9 7 9 7 9 7 9 7 9 7 9 7 9																		-				
Sex Colognosis. P. P. P. P. P. C. C. P. J. P.																		-	_	-		_
Signate			P	P				1			P							-		1		
and formary P5		Р	Р	Р	Р		Р	Р	Р	Р	Р	Р	Р	Р	Р	P	-	-		0	0	
Marke Charles		PS	PS	PS	PS	PS	PS	PS	PS	PS	PS	PS	PS	PS	PS	PS	-	-		0	0	0
Sealand Canade AUT 007 AUT 00		PS	PS	PS	PS	PS	PS	PS	PS	PS	PS	PS	PS	PS	PS	PS	-	-	0	0	0	0
Second April Apr																			_			
Princip Content Princip Co																		-				
Trans Transer 2																		-	_	_		_
Lake Personal P P P P T T P P P P P P P P P P P P P																		-	_			
Society															IR			-	_			
Terry Debotis Fig.			<u> </u>				-	-					-		1	-						
Assen Denkers J P DE DE DE DE P P P P P P P P P P P P P																			_			
Seamle Diggs																						
Separation Temporary Tem																			_			
Solid Hammond PS PS PS PS PS PS PS P		СВ	СВ	СВ	СВ	СВ	СВ	СВ	СВ	СВ	СВ	1	1		СВ	СВ						
Jame Hammond			_								_	•	N									-
Californiamen					PS							PS	PS		PS	Р		-				
Jack Hollstein		СВ	СВ	N	^	^	^	^	^	^	^	^	^	^	^	^	-	-	2	2	0	1
Carbon Hydelphebbels	Tre Herndon	1	- 1	1	СВ	Р	СВ	Р	1	1	- 1	Р	Р	1	Р	Χ	-	-	7	2	1	0
Sook Insurbationshelphole Part			I				-	-	I	1	I				Р		-	-				
More Series																	-	-	-			
Month Mont																						
Expression PS			_		WILL														-			_
Typon Johnson					EC																	
March Nordes Jr. WR							1		1													
Tim Jonese NOT NOT PS PS PS PS PS PS PS P							WR	_	WR													_
									_								-	-	-			_
Kyke Lunderta		Р	P	Р		N	N			NOT					NOT		-	-	3	0	0	2
North Lawrons		PS	PS	PS	PS	PS	PS	PS	PS	PS	PS	PS	PS	PS	^	^	-	-	0	0	0	0
Jemental Ludbetter	Trevor Lawrence				QB			QB							QB		-	-	15	15		_
C																						
Walker Littlet																						
Chris Markertz		<u> </u>	<u> </u>															-				
Ross Martisck		TE	TE															-		-		_
Lierente McCray											P											
KC MCDerment			1			1	P										-	-				
No		PS	PS	PS	PS	PS	Р	Р	Р	Р	Р	1	1	Х	Р		-	-			1	0
Andrew Norwell LG LG LG LG LG LG LG	Jaydon Mickens	^	^	^	^	^	^	^	^	^	^	^	Р	Р	Р	Р	-	-	4	0	0	0
James Of Shaughnessy TE IR IR IR IR IR IR IR I	Dylan Moses			NF			NF				NF							-				
Dare Ogunbowale																		-				
Devine Origipa																		-				
Austen Passants				•																		
P																						_
Will Richardson Jr.																						
Roy Robertson-Harris DE DE J J DE P DE								_														
Cam Robinson LT LT LT LT LT LT LT L																						
James Robinson RB RB RB RB RB RB RB R																						
Brandon Rusnak																						
Tyler Shatley	Brandon Rusnak								PS							Р	-	-				
Laviska Shenault Jr. P P P WR WR WR WR WR WR WR WR WR P WR R/C19 144 10 0 0 0 Wendell Smallwood																						
Wendell Smallwood																						
Devin Smith					WR																	
Dordon Smith					^														_			
Dawuane Smoot			PS	PS			NOT															
Matt Sokot PS PS PS PS PS PS PS P			D.T	1			D'															
Jawaan Taylor																						
Daniel Thomas																						
Badara Traore PS PS PS PS PSI P																						
Laquon Treadwell																						
Jay Tufele																						
Tre'Vour Waltace-Simms			1																			
Jihad Ward		PS	PS	PS										PS	PS		-	-				
Jordan Wilkins ^	Tre'Vour Wallace-Simms		P	Р	Р	Р	Р	Р	Р	Р	Р	Р		Р	Р	OLB	-	-			0	
Damien Wilson MIKE MIKE MIKE MIKE MIKE MIKE MIKE MIKE	Jihad Ward		1	^	^	DC	PS	PS	PS	NOT	NOT	NOT	NOT	NOT	NOT	NOT	-	-	0	n	n	l n
Andrew Wingard SS	Jihad Ward Kerrith Whyte Jr.																					
Matthew Wright NOT NOT NOT P P P P P P P P P P P P P P P P P P P	Jihad Ward Kerrith Whyte Jr. Jordan Wilkins	^	^	^	^	^	^	^	^	PS	PS		PS	NOT	NOT	NOT		_	0	0	0	0
	Jihad Ward Kerrith Whyte Jr. Jordan Wilkins Damien Wilson	^ MIKE	MIKE	^ MIKE	^ MIKE	MIKE	MIKE	^ MIKE	MIKE	PS MIKE	PS MIKE	MIKE	PS MIKE	NOT MIKE	NOT MIKE	NOT MIKE	-	-	0 15	0 15	0	0
LEGEND:	Jihad Ward Kerrith Whyte Jr. Jordan Wilkins Damien Wilson Andrew Wingard	^ MIKE SS	^ MIKE SS	^ MIKE SS	^ MIKE SS	MIKE SS	MIKE SS	MIKE SS	MIKE SS	PS MIKE SS	PS MIKE SS	MIKE SS	PS MIKE SS	NOT MIKE SS	NOT MIKE SS	NOT MIKE SS	-	-	0 15 15	0 15 15	0 0 0	0 0

CAPS=Starter, P=Player was a substitution, X=Did Not Play (Non-injury), N=On Inactive List, IR=Injured Reserve, I=Inactive, R/C19=Reserve/COVID-19, NOT=Not on Roster, PS=Practice Squad, IRD=Injured Reserve - Designated For Return, NF=Non-Football Injury (NF), PSI=Practice Squad Injured, ^=With Other Team



GAME-BY-GAME STARTERS

							EGULAR SEASON					
							OFFENSE					
DATE	OPPONENT	WR	WR	LT	LG	C	RG	RT	TE	QB	RB	WR
9/12	at Houston	DJ Chark Jr.	-	Cam Robinson	Andrew Norwell	Brandon Linder	A.J. Cann	Jawaan Taylor	Chris Manhertz/ James O'Shaughnessy	Trevor Lawrence	James Robinson	Marvin Jones Jr.
9/19	Denver	DJ Chark Jr.		Cam Robinson	Andrew Norwell	Brandon Linder	A.J. Cann	Jawaan Taylor	Chris Manhertz/ James O'Shaughnessy	Trevor Lawrence	James Robinson	Marvin Jones Jr.
9/26	Arizona	DJ Chark Jr.	-	Cam Robinson	Andrew Norwell	Brandon Linder	A.J. Cann	Jawaan Taylor	Chris Manhertz/ Jacob Hollister	Trevor Lawrence	James Robinson	Marvin Jones Jr.
9/30	at Cincinnati	DJ Chark Jr.		Cam Robinson	Andrew Norwell	Brandon Linder	A.J. Cann	Jawaan Taylor	Luke Farrell/ Chris Manhertz	Trevor Lawrence	James Robinson	Laviska Shenault Jr.
10/10	Tennessee	Marvin Jones Jr.	-	Cam Robinson	Andrew Norwell	Brandon Linder	Ben Bartch	Jawaan Taylor	Chris Manhertz/ Jacob Hollister	Trevor Lawrence	James Robinson	Laviska Shenault Jr.
10/17	Miami	Marvin Jones Jr.	Jamal Agnew	Cam Robinson	Andrew Norwell	Tyler Shatley	Ben Bartch	Jawaan Taylor	Chris Manhertz	Trevor Lawrence	James Robinson	Laviska Shenault Jr.
10/31	at Seattle	Marvin Jones Jr.	Jamal Agnew	Cam Robinson	Andrew Norwell	Tyler Shatley	Ben Bartch	Jawaan Taylor	Dan Arnold	Trevor Lawrence	James Robinson	Laviska Shenault Jr.
11/7	Buffalo	Marvin Jones Jr.	Laquon Treadwell	Walker Little	Andrew Norwell	Tyler Shatley	Ben Bartch	Jawaan Taylor	Dan Arnold	Trevor Lawrence	Carlos Hyde	Laviska Shenault Jr.
11/14	at Indianapolis	Marvin Jones Jr.		Cam Robinson	Andrew Norwell	Tyler Shatley	Ben Bartch	Jawaan Taylor	Chris Manhertz/ Luke Farrell	Trevor Lawrence	Carlos Hyde	Laviska Shenault Jr.
11/21	San Francisco	Marvin Jones Jr.	Laquon Treadwell	Cam Robinson	Andrew Norwell	Tyler Shatley	Ben Bartch	Jawaan Taylor	Dan Arnold	Trevor Lawrence	James Robinson	Laviska Shenault Jr.
11/28	Atlanta	Marvin Jones Jr.	-	Cam Robinson	Andrew Norwell	Brandon Linder	Ben Bartch	Jawaan Taylor	Chris Manhertz/ James O'Shaughnessy	Trevor Lawrence	James Robinson	Laviska Shenault Jr.
12/5	at L.A. Rams	Marvin Jones Jr.	Laquon Treadwell	Cam Robinson	Andrew Norwell	Brandon Linder	Ben Bartch	Jawaan Taylor/ Will Richardson Jr.	Chris Manhertz	Trevor Lawrence	James Robinson	
12/12	at Tennessee	Marvin Jones Jr.	Tavon Austin	Cam Robinson	Andrew Norwell	Tyler Shatley	Ben Bartch	Jawaan Taylor	James O'Shaughnessy	Trevor Lawrence	James Robinson	Laviska Shenault Jr.
12/19	Houston	Marvin Jones Jr.	Laquon Treadwell	Cam Robinson	Andrew Norwell	Brandon Linder	Ben Bartch	Jawaan Taylor	James O'Shaughnessy	Trevor Lawrence	James Robinson	Laviska Shenault Jr.
12/26	at N.Y. Jets	Marvin Jones Jr.	Laquon Treadwell	Cam Robinson	Andrew Norwell	Brandon Linder	Will Richardson Jr.	Jawaan Taylor	James O'Shaughnessy	Trevor Lawrence	James Robinson	Tavon Austin
1/2	at New England						-		-			
1/9	Indianapolis	-				-	-	-	-			

						2021 REGULA	R SEASON						
						DEFEN	SE						
DATE	OPPONENT	DT	NT	DE	OLB	MIKE	WILL	OLB	СВ	СВ	FS	SS	NICKEL
9/12	at Houston	Malcom Brown	DaVon Hamilton	Roy Robertson-Harris	Josh Allen	Damien Wilson	Myles Jack	K'Lavon Chaisson	Shaquill Griffin	CJ Henderson	Andrew Wingard	Rayshawn Jenkins	
9/19	Denver	Malcom Brown	-	Roy Robertson-Harris	Josh Allen	Damien Wilson	Myles Jack	Dawuane Smoot	Shaquill Griffin	CJ Henderson	Andrew Wingard	Rayshawn Jenkins	Tyson Campbell
9/26	Arizona	Malcom Brown	DaVon Hamilton	Adam Gotsis	Josh Allen	Damien Wilson	Myles Jack	K'Lavon Chaisson	Shaquill Griffin	Tyson Campbell	Andrew Wingard	Rayshawn Jenkins	
9/30	at Cincinnati	Malcom Brown	-	Adam Gotsis	Josh Allen	Damien Wilson	Myles Jack	Dawuane Smoot	Shaquill Griffin	Tyson Campbell	Andrew Wingard	Rayshawn Jenkins	Tre Herndon
10/10	Tennessee	Malcom Brown	DaVon Hamilton	Adam Gotsis	Josh Allen	Damien Wilson	Myles Jack	K'Lavon Chaisson	Shaquill Griffin	Chris Claybrooks	Andrew Wingard	Rayshawn Jenkins	
10/17	Miami	Malcom Brown	-	Roy Robertson-Harris	Josh Allen	Damien Wilson	Dakota Allen	Dawuane Smoot	Shaquill Griffin	Nevin Lawson	Andrew Wingard	Rayshawn Jenkins	Tre Herndon
10/31	at Seattle	Malcom Brown	DaVon Hamilton	Roy Robertson-Harris	Josh Allen	Damien Wilson	Myles Jack	K'Lavon Chaisson	Shaquill Griffin	Tyson Campbell	Andrew Wingard	Rayshawn Jenkins	
11/7	Buffalo	Malcom Brown	-	Roy Robertson-Harris	Josh Allen	Damien Wilson	Myles Jack	Dawuane Smoot	Shaquill Griffin	Tyson Campbell	Andrew Wingard	Rayshawn Jenkins	Rudy Ford
11/14	at Indianapolis	Malcom Brown	-	Roy Robertson-Harris	Josh Allen	Damien Wilson	Myles Jack	Dawuane Smoot	Shaquill Griffin	Tyson Campbell	Andrew Wingard	Rayshawn Jenkins	Rudy Ford
11/21	San Francisco	Malcom Brown	DaVon Hamilton	Roy Robertson-Harris	Josh Allen	Damien Wilson	Myles Jack	K'Lavon Chaisson	Shaquill Griffin	Tyson Campbell	Andrew Wingard	Rayshawn Jenkins	
11/28	Atlanta	Malcom Brown	DaVon Hamilton	Roy Robertson-Harris	Josh Allen	Damien Wilson	Myles Jack	K'Lavon Chaisson	Nevin Lawson	Tyson Campbell	Andrew Wingard	Rayshawn Jenkins	
12/5	at L.A. Rams	Malcom Brown	-	Roy Robertson-Harris	Josh Allen	Damien Wilson	Myles Jack	Dawuane Smoot	Nevin Lawson	Tyson Campbell	Andrew Wingard	Rayshawn Jenkins	Rudy Ford
12/12	at Tennessee	Malcom Brown	-	Roy Robertson-Harris	Josh Allen	Damien Wilson	Myles Jack	Dawuane Smoot	Shaquill Griffin	Tyson Campbell	Andrew Wingard	Rayshawn Jenkins	Rudy Ford
12/19	Houston	Malcom Brown	DaVon Hamilton	Roy Robertson-Harris	K'Lavon Chaisson	Damien Wilson	Myles Jack	Dawuane Smoot	Shaquill Griffin	Tyson Campbell	Andrew Wingard	Rayshawn Jenkins	
12/26	at N.Y. Jets	Malcom Brown	DaVon Hamilton	Roy Robertson-Harris	K'Lavon Chaisson	Damien Wilson	Chapelle Russell	Dawuane Smoot	Shaquill Griffin	Tyson Campbell	Andrew Wingard	Andre Cisco	
1/2	at New England	-	-		-	-							
1/9	Indianapolis	-	-		-	-	-	-		-		-	

Rookies underlined.

WEEK-BY-WEEK LEADERS

		SCORING		RUSHING YARD	os	RECEPTIONS		RECEIVING YARD	S	TACKLES		SOLO TACKLES		SACKS		INTERCEPTIONS		FORCED FUMBLES	RECOVERED FUMBLES	PASSING YAR	os	CARRIES	
DATE	OPPONENT	PLAYER	NO.	PLAYER	NO.	PLAYER	NO.	PLAYER 1	NO.	PLAYER N	10.	PLAYER NO	. Р	LAYER 1	NO.	PLAYER N	0.	PLAYER NO.	PLAYER NO.	PLAYER	NO.	PLAYER	NO.
09/12	at Texans	D. Chark Jr. M. Jones Jr. C. Manhertz	6	C. Hyde	44	L. Shenault Jr.	7	D. Chark Jr.	86	M. Jack		M. Jack 6 R. Jenkins	J.	Allen	1.0			-	-	T. Lawrence	332	C. Hyde	9
09/19	Broncos	M. Jones Jr. J. Agnew	6	J. Robinson	47	M. Jones Jr.	6	M. Jones Jr.	55	A. Wingard	8	R. Jenkins 6	J.	. Wingard . Allen . Gotsis	1.0					T. Lawrence	118	J. Robinson	11
09/26	Cardinals	J. Robinson D. Chark Jr. J. Agnew	6	J. Robinson	88	M. Jones Jr. J. Robinson	6	M. Jones Jr.	62	M. Jack		M. Jack 6 D. Wilson T. Campbell	-			A. Wingard	1 .	-		T. Lawrence	219	J. Robinson	15
09/30	at Bengals	J. Robinson	12	J. Robinson	78	L. Shenault Jr.	6	L. Shenault Jr.	99	T. Campbell	9	T. Herndon 5	А	. Gotsis	1.0	-		-		T. Lawrence	204	J. Robinson	18
10/10	Titans	J. Robinson T. Lawrence J. Hollister	6	J. Robinson		J. Agnew D. Arnold	6	D. Arnold	- 1	J. Allen D. Hamilton	7	J. Allen 5 A. Wingard	D	. Smoot	1.5	-		-		T. Lawrence	273	J. Robinson	18
10/17	Dolphins	M. Wright	11	J. Robinson	73	M. Jones Jr.	7	M. Jones Jr.	100	D. Wilson	12	D. Wilson 9				N. Lawson	1	D. Allen 1		T. Lawrence	319	J. Robinson	17
10/31	at Seahawks	J. Agnew	6	C. Hyde	32	D. Arnold	8	D. Arnold	68	M. Jack	8	M. Jack 5 J. Allen	J.	. Allen	2.0	-		_	-	T. Lawrence	238	C. Hyde	9
11/07	Bills	M. Wright	9	C. Hyde	67	D. Arnold L. Shenault Jr.	4	D. Arnold	60	J. Allen	8	J. Allen 8	T.	. Bryan		J. Allen R. Ford		D. Smoot 1 S. Griffin	J. Allen 1	T. Lawrence	118	C. Hyde	21
11/14	at Colts	J. Robinson J. Agnew	6	J. Agnew	79	D. Arnold	5	D. Arnold		M. Brown R. Jenkins		M. Brown 4 R. Jenkins T. Campbell M. Jack	D	. Hamilton	1.0			-	-	T. Lawrence	162	J. Robinson	12
11/21	49ers	J. Robinson	6	J. Robinson	29	L. Shenault Jr.	5	M. Jones Jr.	52	M. Jack	12	M. Jack 5		. Wilson . Robertson-Harris	1.0	-		J. Allen 1		T. Lawrence	158	J. Robinson	12
11/28	Falcons	T. Austin M. Wright	6	J. Robinson	86	L. Shenault Jr.	5	L. Treadwell	53	M. Jack	8	R. Jenkins 5 A. Wingard	R	. Robertson-Harris	1.0	T. Campbell	1	-	-	T. Lawrence	228	J. Robinson	17
12/05	at Rams	C. Hyde	6	J. Robinson C. Hyde	24	L. Treadwell	4	L. Treadwell	62	A. Wingard	8	N. Lawson 7		. Ford	0.5				-	T. Lawrence	145	C. Hyde	9
12/12	at Titans	-		J. Robinson	4	M. Jones Jr.	6	M. Jones Jr.	70	D. Wilson		D. Wilson 6 M. Jack	R D	. Wilson . Robertson-Harris . Smoot . Ward	1.0	-		-		T. Lawrence	221	J. Robinson	6
12/19	Texans	M. Wright	10	J. Robinson	75	L. Treadwell	6	J. O'Shaughnessy	60	A. Wingard	9	A. Wingard 5 M. Jack	М	I. Brown	1.0	T. Campbell	1		-	T. Lawrence	210	J. Robinson	18
12/26	at Jets	M. Wright	9	D. Ogunbowale	57	M. Jones Jr.	8	M. Jones Jr.	74	C. Russell T. Campbell	7	C. Russell 5	J.	. Ward	1.0	-		-		T. Lawrence	280	D. Ogunbowale	17
01/02	at Patriots	-		-		-		-		-		_					-	-	-	-			
01/09	Colts	-		-		-		-				_	-				7	-	-	-			
	IMES LED DING TIES)	J. ROBINSON M. WRIGHT	5	J. ROBINSON		L. SHENAULT JR. M. JONES JR.	5	M. JONES JR.	6	M. JACK	5	M. JACK 7	D R	. ALLEN . SMOOT . ROBERTSON- ARRIS	3	T. CAMPBELL	!	D. ALLEN 1 D. SMOOT S. GRIFFIN J. ALLEN	J. ALLEN 1	T. LAWRENCE	15	J. ROBINSON	10

DEFENSIVE STATS

POS.	PLAYER	TKL.	AST.	TOTAL	TFL	SACKS/YDS.	PR	FR	FF	INT./YDS.	PD
LB	M. Jack	56	41	97	3	0.0/0.0	2	0	0	0/0	0
LB	D. Wilson	54	43	97	5	2.0/13.0	4	0	0	0/0	2
S	A. Wingard	56	31	87	2	1.0/1.0	1	0	0	1/23	1
S	R. Jenkins	49	17	66	1	0.0/0.0	1	0	0	0/0	3
CB	T. Campbell	41	20	61	1	0.0/0.0	0	0	0	2/3	9
DE/OLB	J. Allen	39	21	60	9	5.5/52.0	12	1	1	1/11	4
DT	M. Brown	28	26	54	3	1.0/3.0	2	0	0	0/0	1
S	R. Ford	37	13	50	1	0.5/2.5	2	0	0	1/8	3
CB	S. Griffin	35	10	45	0	0.0/0.0	2	0	1	0/0	6
DT	D. Hamilton	20	18	38	2	1.0/12.0	2	0	0	0/0	2
DL	D. Smoot	21	14	35	6	5.0/40.5	15	0	1	0/0	2
DL	R. Robertson-Harris	19	15	34	4	3.0/23.0	6	0	0	0/0	2
DE/OLB	K. Chaisson	20	11	31	3	1.0/2.0	4	0	0	0/0	0
DL	J. Ward	9	18	27	3	2.0/10.0	6	0	0	0/0	0
CB	N. Lawson	18	7	25	0	0.0/0.0	0	0	0	1/11	3
DL	A. Gotsis	15	6	21	5	2.0/15.0	6	0	0	0/0	0
LB	S. Quarterman	9	10	19	1	0.0/0.0	0	0	0	0/0	0
DL	T. Bryan	9	5	14	4	2.0/16.0	8	0	0	0/0	0
LB	C. Russell	8	6	14	0	0.0/0.0	0	0	0	0/0	0
СВ	T. Herndon	10	3	13	1	0.0/0.0	0	0	0	0/0	0
CB	C. Claybrooks	7	6	13	0	0.0/0.0	0	0	0	0/0	0
S	D. Thomas	7	5	12	0	0.0/0.0	0	0	0	0/0	0
S	A. Cisco	9	2	11	0	0.0/0.0	0	0	0	0/0	1
CB	C. Henderson	6	2	8	1	0.0/0.0	0	0	0	0/0	0
DE/OLB	L. McCray	4	2	6	1	0.0/0.0	0	0	0	0/0	0
LB	D. Allen	1	4	5	0	0.0/0.0	0	0	1	0/0	0
DT	J. Tufele	0	1	1	0	0.0/0.0	0	0	0	0/0	0
	JAGUARS TOTALS	587	357	944	56	26.0/190.0	73	1	4	6/56	39
	OPP. TOTALS	531	324	855	54	28.0/212.0	80	9	15	14/112	72

	2021 JAGUARS SPECIA	AL TEA	MS	
POS.	PLAYER	TKL.	AST.	COMB.
S	Jenkins, Rayshawn	7	0	7
RB	Ogunbowale, Dare	6	1	7
CB	Claybrooks, Chris	3	3	6
DE/OLB	McCray, Lerentee	3	2	5
LB	Quarterman, Shaquille	3	2	5
S	Cisco, Andre	2	3	5
LB	Allen, Dakota	3	1	4
LB	Russell, Chapelle	2	2	4
S	Ford, Rudy	2	1	3
S	Thomas, Daniel	1	2	3
LS	Matiscik, Ross	2	0	2
LB	Wilson, Damien	2	0	2
Р	Cooke, Logan	1	1	2
CB	Lawson, Nevin	1	1	2
S	Wingard, Andrew	1	1	2
DB	Rusnak, Brandon	1	0	1
WR	Treadwell, Laquon	1	0	1
RB	Cottrell, Nathan	0	1	1
TE	Hollister, Jacob	0	1	1
	TOTALS	41	22	63

				DEFENSIVE STATS BY R	ANK				
SACKS		INTERCEPTI	ONS	TACKLES FOR LOS	S	PASSES DEFENS	SED	PRESSURES	
PLAYER	NO.	PLAYER	NO.	PLAYER	NO.	PLAYER	NO.	PLAYER	NO.
J. Allen	5.5	T. Campbell	2	J. Allen	9	T. Campbell	9	D. Smoot	15
D. Smoot	5.0	J. Allen	1	D. Smoot	6	S. Griffin	6	J. Allen	12
R. Robertson-Harris	3.0	R. Ford	1	A. Gotsis	5	J. Allen	4	T. Bryan	8
T. Bryan	2.0	N. Lawson	1	D. Wilson	5	R. Ford	3	A. Gotsis	6
A. Gotsis	2.0	A. Wingard	1	T. Bryan	4	R. Jenkins	3	R. Robertson-Harris	6
J. Ward	2.0	-		R. Robertson-Harris	4	N. Lawson	3	J. Ward	6
D. Wilson	2.0			M. Brown	3	D. Hamilton	2	K. Chaisson	4
M. Brown	1.0			K. Chaisson	3	R. Robertson-Harr	ris 2	D. Wilson	4
K. Chaisson	1.0			M. Jack	3	D. Smoot	2	M. Brown	2
D. Hamilton	1.0			J. Ward	3	D. Wilson	2	R. Ford	2
A. Wingard	1.0			D. Hamilton	2	M. Brown	1	S. Griffin	2
R. Ford	0.5			A. Wingard	2	A. Cisco	1	D. Hamilton	2
				T. Campbell	1	A. Wingard	1	M. Jack	2
				R. Ford	1			R. Jenkins	1
				C. Henderson	1			A. Wingard	1
				T. Herndon	1				
				R. Jenkins	1				
				L. McCray	1				
				C 0	1				

BIG PLAYS

		RUSHES				REC	EPTIC	ONS		RETURN	S	
DATE OPPONENT	GAIN	PLAYER	QTR	DR RESULT	GAIN	PLAYER	QTR	DR RESULT	GAIN	PLAYER	QTR	DR RESULT
09/12 at Houston	13	Carlos Hyde	2	TD	33	Marvin Jones Jr.	1	Miss FG				
					27	DJ Chark Jr.	2'	TD				
					22t	Chris Manhertz	2'	TD				
					41t	DJ Chark Jr.	3	TD				
					22	James O'Shaughnessy	4	TD				
09/19 Denver	10	Trevor Lawrence	2	Miss FG	24	James O'Shaughnessy	1'	TD	102t	Jamal Agnew (KR)	4	TD
,	12	James Robinson	3	INT	25t	Marvin Jones Jr.	1	TD				
	11	Trevor Lawrence	4	INT								
09/26 Arizona	18	Carlos Hyde	2	TD	20	Laviska Shenault Jr.	2	INT				
07/20 71112011d	17	James Robinson	3'	TD	25	DJ Chark Jr.	4	Fumble				
	10	James Robinson	3.	TD		D3 Orlark 31.		1 4510				
	21	James Robinson	3,	TD								
	10	Trevor Lawrence	4	Punt								
00/20 -+ 0::	11	Laviska Shenault Jr.	1	Punt	52	Laviska Shenault Jr.	2	Downs				
09/30 at Cincinnati	11		1'	TD	27		3'	TD				
	1	Jamal Agnew	1'	TD		Jamal Agnew	3	TD				
	11	Trevor Lawrence	1		20	Laviska Shenault Jr.	3	עו				
	12	James Robinson	1'	TD								
,	20	James Robinson	2	TD								
10/10 Tennessee	58	James Robinson	1	TD	25	Marvin Jones Jr.	2'	TD				
	10	James Robinson	2'	Miss FG	22	Tavon Austin	2'	TD				
	12	James Robinson	2'	Miss FG	58	Laviska Shenault Jr.	4	Downs				
	10	James Robinson	3	TD								
10/17 Miami	24	James Robinson	3	TD	24	Jamal Agnew	1	FG				
	12	Trevor Lawrence	3	Fumble	20	Marvin Jones Jr.	2	Punt				
					28t	Marvin Jones Jr.	2	TD				
					29	Jamal Agnew	3	TD				
					21	Luke Farrell	3	Downs				
					20	Marvin Jones Jr.	4	FG				
10/31 at Seattle	14	James Robinson	1	Punt								
11/07 Buffalo	15	Carlos Hyde	2	FG	23	Jamal Agnew	1	FG				
	11	Jamal Agnew	3	Miss FG	28	Dan Arnold	2	Fumble				
11/14 at Indianapolis	66t	Jamal Agnew	1	TD	24	Dan Arnold	2	FG				
,	12	Trevor Lawrence	2	Punt	23	Marvin Jones Jr.	4	TD				
	10	James Robinson	3'	Miss FG								
	14	James Robinson	3'	Miss FG								
	18	James Robinson	4	TD								
11/21 San Francisco	10	Trevor Lawrence	2	FG	22	Marvin Jones Jr.	4	TD				
11/28 Atlanta	12	James Robinson	3	TD	24	Laviska Shenault Jr.	2'	FG				
11/20 Attanta	10	Trevor Lawrence	4'	FG	21	Marvin Jones Jr.	2'	FG				
	10	Trevor Lawrence	4	FG	21	James O'Shaughnessy	3	TD				
	'0	The voi Lawrence	-	10	26	James Robinson	4'	FG				
					20		4	FG				
12/05 at L.A. Rams	10	Carlos Hyde	1	TD	28	Laquon Treadwell Laquon Treadwell	1	TD				
12/03 at L.A. Railis	13	1	3	Downs	20	Laquon meauwett	l '	10				
12/12 at Tanana	13	James Robinson	1	DOWIIS	31	Marvin Jones Jr.	2	Half				
12/12 at Tennessee												
10/10 11	10		1	F0	41	Laquon Treadwell	3	INT	/0	1 1 10 (5-1)	_	D
12/19 Houston	10	Laviska Shenault Jr.	1 1	FG	30	James O'Shaughnessy	1	FG	48	Jaydon Mickens (PR)	3	Punt
	12	James Robinson	1'	TD	21	Laquon Treadwell	2	TD				
	16	James Robinson	2'	TD								
	10	Trevor Lawrence	4	Game								
12/26 at N.Y. Jets	26	Trevor Lawrence	4	Downs	20	Laquon Treadwell	1	TD				
					25	Tavon Austin	3	FG				
					22	James O'Shaughnessy	4	TD				
01/02 at New England												
01/09 Indianapolis												

^{&#}x27; - result within the same drive

BIG YARDAGE GAMES

			2021 REGULAR SEASO	N BIG YARDAGE GA	MES		
			100-YARD PA	ASS RECEIVERS			
DATE	OPPONENT	PLAYER	REC.	YDS.	AVG.	LG	TD
10/17	vs. Dolphins	Marvin Jones Jr.	7	100	14.3	28T	1
			100-YAR	D RUSHERS			
DATE	OPPONENT	PLAYER	ATT.	YDS.	AVG.	LG	TD
10/10	vs. Titans	James Robinson	18	149	8.3	58	1
			300-YAR	D PASSERS			
DATE	OPPONENT	PLAYER	ATT.	YDS.	COMP.	LG	TD
9/12	at Texans	Trevor Lawrence	51	332	28	41T	3
10/17	vs. Dolphins	Trevor Lawrence	41	319	25	29	1

			ACCA ADDONENTS	DIO VADDAGE GAME	-0								
2021 OPPONENTS BIG YARDAGE GAMES 100-YARD PASS RECEIVERS													
DATE	OPPONENT	PLAYER	REC.	YDS.	AVG.	LG	TD						
9/12	at Texans	Brandin Cooks	5	132	26.4	52	0						
9/19	vs. Broncos	Courtland Sutton	9	159	17.7	55	0						
9/26	vs. Cardinals	A.J. Green	5	112	22.4	36	0						
9/26	vs. Cardinals	Christian Kirk	7	104	14.9	33	0						
9/30	at Bengals	Tyler Boyd	9	118	13.1	33	0						
10/17	vs. Dolphins	Mike Gesicki	8	115	14.4	32	0						
10/31	at Seahawks	Tyler Lockett	12	142	11.8	28	0						
12/5	at Rams	Cooper Kupp	8	129	16.1	43	1						
12/19	vs. Texans	Brandin Cooks	7	102	14.6	43T	2						
	100-YARD RUSHERS												
DATE	OPPONENT	PLAYER	ATT.	YDS.	AVG.	LG	TD						
10/10	vs. Titans	Derrick Henry	29	130	4.5	15	3						
11/14	at Colts	Jonathan Taylor	21	116	5.5	34	1						
11/28	vs. Falcons	Cordarrelle Patterson	16	108	6.8	27	2						
12/5	at Rams	Sony Michel	24	121	5.0	25	1						
12/26	at Jets	Michael Carter	16	118	7.4	38	0						
			300-YAR	D PASSERS									
DATE	OPPONENT	PLAYER	ATT.	YDS.	COMP.	LG	TD						
9/19	vs. Broncos	Teddy Bridgewater	34	328	26	55	2						
9/26	vs. Cardinals	Kyler Murray	34	316	28	36	0						
9/30	at Bengals	Joe Burrow	32	348	25	44	2						
10/17	vs. Dolphins	Tua Tagovailoa	47	329	33	32	2						

TAKEAWAY/GIVEAWAY CHART

		FOF	CED TURNOV	ERS		TURN	OVERS CONV	ERTED		OUTCOME
DATE	OPPONENT	FUM	INTS	TOTAL	TD	FG	PTS.	PTS. PCT.	TD PCT.	NET DIFF.
00/10	Jacksonville	0	0	0	0	0	0	0.0	0.0	-3
09/12	at Houston	0	3	3	0	1	3	33.3	0.0	+3
09/19	Jacksonville	0	0	0	0	0	0	0.0	0.0	-2
09/19	Denver	0	2	2	0	2	6	100.0	0.0	+2
09/26	Jacksonville	0	1	1	0	0	0	0.0	0.0	-3
09/26	Arizona	2	2	4	1	0	6	25.0	100.0	+3
09/30	Jacksonville	0	0	0	0	0	0	0.0	0.0	0
09/30	at Cincinnati	0	0	0	0	0	0	0.0	0.0	0
10/10	Jacksonville	0	0	0	0	0	0	0.0	0.0	-2
10/10	Tennessee	1	1	2	1	0	7	50.0	100.0	+2
10/17	Jacksonville	0	1	1	0	0	0	0.0	0.0	0
10/17	Miami	1	0	1	0	0	0	0.0	0.0	0
10/01	Jacksonville	0	0	0	0	0	0	0.0	0.0	-1
10/31	at Seattle	0	1	1	1	0	7	100.0	100.0	+1
11/07	Jacksonville	1	2	3	0	1	3	33.3	0.0	+2
11/0/	Buffalo	1	0	1	0	0	0	0.0	0.0	-2
11/1/	Jacksonville	0	0	0	0	0	0	0.0	0.0	-1
11/14	at Indianapolis	1	0	1	0	0	0	0.0	0.0	+1
11/01	Jacksonville	0	0	0	0	0	0	0.0	0.0	-2
11/21	San Francisco	2	0	2	1	1	10	100.0	50.0	+2
11/00	Jacksonville	0	1	1	0	0	0	0.0	0.0	-1
11/28	Atlanta	1	1	2	1	0	7	50.0	100.0	+1
12/05	Jacksonville	0	0	0	0	0	0	0.0	0.0	-2
12/05	at L.A. Rams	2	0	2	2	0	14	100.0	100.0	+2
12/12	Jacksonville	0	0	0	0	0	0	0.0	0.0	-4
12/12	at Tennessee	0	4	4	0	1	3	25.0	0.0	+4
10/10	Jacksonville	0	1	1	0	1	3	100.0	0.0	+1
12/19	Houston	0	0	0	0	0	0	0.0	0.0	-1
10/0/	Jacksonville	0	0	0	0	0	0	0.0	0.0	-1
12/26	at N.Y. Jets	1	0	1	0	0	0	0.0	0.0	+1
01/02	at New England									
01/09	Indianapolis									
	JAGUARS	1 12	6 14	7 26	0 7	2 5	6 63	28.6 46.2	0.0 58.3	-19 +19
	OPPONENTS	12	14	20		ວ	03	40.2	36.3	+ 19

RED ZONE EFFICIENCY

								JAGI	JARS									
		Num				Miss			Blk/					Drive End	s		Score	
Date	Opponent	Drives	TD	PAT	2-Pt.	PAT	FG	FGA	MFG	INT	Fum	Dwns	Half	Game	Pts	TD%	Pct.	Pts/Poss
09/12	at Houston	1	1	1	0	0	0	0	0	0	0	0	0	0	7	100.0	100.0	7.0
09/19	Denver	0	0	0	0	0	0	0	0	0	0	0	0	0	0	0.0	0.0	0.0
09/26	Arizona	4	2	1	0	1	0	0	0	1	1	0	0	0	13	50.0	50.0	3.3
09/30	at Cincinnati	4	3	3	0	0	0	0	0	0	0	1	0	0	21	75.0	75.0	5.3
10/10	Tennessee	5	3	1	0	1	0	0	0	1	0	1	0	0	19	60.0	60.0	3.8
10/17	Miami	2	1	1	0	0	0	0	0	0	0	1	0	0	7	50.0	50.0	3.5
10/31	at Seattle	1	1	1	0	0	0	0	0	0	0	0	0	0	7	100.0	100.0	7.0
11/07	Buffalo	2	0	0	0	0	2	2	0	0	0	0	0	0	6	0.0	100.0	3.0
11/14	at Indianapolis	1	1	0	1	0	0	0	0	0	0	0	0	0	8	100.0	100.0	8.0
11/21	San Francisco	2	1	1	0	0	1	1	0	0	0	0	0	0	10	50.0	100.0	5.0
11/28	Atlanta	3	1	0	1	0	2	2	0	0	0	0	0	0	14	33.3	100.0	4.7
12/05	at L.A. Rams	1	1	1	0	0	0	0	0	0	0	0	0	0	7	100.0	100.0	7.0
12/12	at Tennessee	0	0	0	0	0	0	0	0	0	0	0	0	0	0	0.0	0.0	0.0
12/19	Houston	3	1	1	0	0	2	2	0	0	0	0	0	0	13	33.3	100.0	4.3
12/26	at N.Y. Jets	4	2	0	0	0	1	1	0	0	0	1	0	0	15	50.0	75.0	3.8
01/02	at New England																	
01/09	Indianapolis																	
	TOTALS	33	18	11	2	2	8	8	0	2	1	4	0	0	147	54.5	78.8	4.5

								OPPO	NENT									
		Num				Miss			Blk/					Drive End	s		Score	
Date	Opponent	Drives	TD	PAT	2-Pt.	PAT	FG	FGA	MFG	INT	Fum	Dwns	Half	Game	Pts	TD%	Pct.	Pts/Poss
09/12	at Houston	6	4	4	0	0	2	2	0	0	0	0	0	0	34	66.7	100.0	5.7
09/19	Denver	4	2	2	0	0	1	1	0	0	0	0	0	1	17	50.0	75.0	4.3
09/26	Arizona	4	3	3	0	0	1	1	0	0	0	0	0	0	24	75.0	100.0	6.0
09/30	at Cincinnati	2	1	1	0	0	1	1	0	0	0	0	0	0	10	50.0	100.0	5.0
10/10	Tennessee	5	4	3	0	1	1	1	0	0	0	0	0	0	30	80.0	100.0	6.0
10/17	Miami	4	2	2	0	0	2	2	0	0	0	0	0	0	20	50.0	100.0	5.0
10/31	at Seattle	4	3	3	0	0	1	1	0	0	0	0	0	0	24	75.0	100.0	6.0
11/07	Buffalo	1	0	0	0	0	1	1	0	0	0	0	0	0	3	0.0	100.0	3.0
11/14	at Indianapolis	4	1	1	0	0	3	3	0	0	0	0	0	0	16	25.0	100.0	4.0
11/21	San Francisco	3	2	2	0	0	1	1	0	0	0	0	0	0	17	66.7	100.0	5.7
11/28	Atlanta	3	3	3	0	0	0	0	0	0	0	0	0	0	21	100.0	100.0	7.0
12/05	at L.A. Rams	4	3	3	0	0	1	1	0	0	0	0	0	0	24	75.0	100.0	6.0
12/12	at Tennessee	3	2	2	0	0	1	1	0	0	0	0	0	0	17	66.7	100.0	5.7
12/19	Houston	1	0	0	0	0	1	1	0	0	0	0	0	0	3	0.0	100.0	3.0
12/26	at N.Y. Jets	4	1	1	0	0	1	1	0	0	0	2	0	0	10	25.0	50.0	2.5
01/02	at New England																	
01/09	Indianapolis																	
	TOTALS	52	31	30	0	1	18	18	0	0	0	2	0	1	270	59.6	94.2	5.2

GOAL TO GO SITUATIONS

								JAG	JARS									
						Miss			Blk/					Drive End	s		Score	
Date	Opponent	Pos	TD	PAT	2-Pt.	PAT	FG	FGA	MFG	INT	Fum	Dwns	Half	Game	Pts	TD%	Pct.	Pts/Poss
09/12	at Houston	1	1	1	0	0	0	0	0	0	0	0	0	0	7	100.0	100.0	7.0
09/19	Denver	0	0	0	0	0	0	0	0	0	0	0	0	0	0	0.0	0.0	0.0
09/26	Arizona	1	1	0	0	1	0	0	0	0	0	0	0	0	6	100.0	100.0	6.0
09/30	at Cincinnati	3	2	2	0	0	0	0	0	0	0	1	0	0	14	66.7	66.7	4.7
10/10	Tennessee	5	3	1	0	1	0	0	0	1	0	1	0	0	19	60.0	60.0	3.8
10/17	Miami	1	1	1	0	0	0	0	0	0	0	0	0	0	7	100.0	100.0	7.0
10/31	at Seattle	0	0	0	0	0	0	0	0	0	0	0	0	0	0	0.0	0.0	0.0
11/07	Buffalo	1	0	0	0	0	1	1	0	0	0	0	0	0	3	0.0	100.0	3.0
11/14	at Indianapolis	1	1	0	1	0	0	0	0	0	0	0	0	0	8	100.0	100.0	8.0
11/21	San Francisco	1	1	1	0	0	0	0	0	0	0	0	0	0	7	100.0	100.0	7.0
11/28	Atlanta	3	1	0	1	0	2	2	0	0	0	0	0	0	14	33.3	100.0	4.7
12/05	at L.A. Rams	1	1	1	0	0	0	0	0	0	0	0	0	0	7	100.0	100.0	7.0
12/12	at Tennessee	0	0	0	0	0	0	0	0	0	0	0	0	0	0	0.0	0.0	0.0
12/19	Houston	1	1	1	0	0	0	0	0	0	0	0	0	0	7	100.0	100.0	7.0
12/26	at N.Y. Jets	4	1	0	0	0	1	1	0	0	1	1	0	0	9	25.0	50.0	2.3
01/02	at New England																	
01/09	Indianapolis																	
	TOTALS	23	14	8	2	2	4	4	0	1	1	3	0	0	108	60.9	78.3	4.7

								OPPO	NENT									
						Miss			Blk/					Drive End	S		Score	
Date	Opponent	Pos	TD	PAT	2-Pt.	PAT	FG	FGA	MFG	INT	Fum	Dwns	Half	Game	Pts	TD%	Pct.	Pts/Poss
09/12	at Houston	4	3	3	0	0	1	1	0	0	0	0	0	0	24	75.0	100.0	6.0
09/19	Denver	2	0	0	0	0	1	1	0	0	0	0	0	1	3	0.0	50.0	1.5
09/26	Arizona	3	3	3	0	0	0	0	0	0	0	0	0	0	21	100.0	100.0	7.0
09/30	at Cincinnati	1	1	1	0	0	0	0	0	0	0	0	0	0	7	100.0	100.0	7.0
10/10	Tennessee	3	3	2	0	1	0	0	0	0	0	0	0	0	20	100.0	100.0	6.7
10/17	Miami	4	2	2	0	0	2	2	0	0	0	0	0	0	20	50.0	100.0	5.0
10/31	at Seattle	3	2	2	0	0	1	1	0	0	0	0	0	0	17	66.7	100.0	5.7
11/07	Buffalo	1	0	0	0	0	1	1	0	0	0	0	0	0	3	0.0	100.0	3.0
11/14	at Indianapolis	1	1	1	0	0	0	0	0	0	0	0	0	0	7	100.0	100.0	7.0
11/21	San Francisco	2	2	2	0	0	0	0	0	0	0	0	0	0	14	100.0	100.0	7.0
11/28	Atlanta	1	1	1	0	0	0	0	0	0	0	0	0	0	7	100.0	100.0	7.0
12/05	at L.A. Rams	3	3	3	0	0	0	0	0	0	0	0	0	0	21	100.0	100.0	7.0
12/12	at Tennessee	2	2	2	0	0	0	0	0	0	0	0	0	0	14	100.0	100.0	7.0
12/19	Houston	0	0	0	0	0	0	0	0	0	0	0	0	0	0	0.0	0.0	0.0
12/26	at N.Y. Jets	3	1	1	0	0	1	1	0	0	0	1	0	0	10	33.3	66.7	3.3
01/02	at New England						-			-			1					
01/09	Indianapolis																	
	TOTALS	33	24	23	0	1	7	7	0	0	0	1	0	1	188	72.7	93.9	5.7

W	EEK 1	: JAG	UAR	S 21, TE	XANS :	37																SI	PT	EMBER	R 12, 2021
1	👺 JAG	UARS											\$	/ TEX	ANS										
#	RECD	LOST	POSS	OBTAINED	BEGAN	PLAYS	YDS	PEN	NET	1ST	ENDED	GIVEN UP	#	RECD	LOST	POSS	OBTAINED	BEGAN	PLAYS	YDS	PEN	NET	1ST	ENDED	GIVEN UP
1	14:11	13:41	0:30	Punt	JAX 21	3	13	-5	8	0	JAX 29	Punt	1	15:00	14:11	0:49	Kickoff	HOU 25	3	6	0	6	0	H0U 31	Punt
2	06:39	04:39	2:00	Kickoff	JAX 25	5	48	-10	38	1	HOU 37	Missed FG	2	13:41	06:39	7:02	Punt	HOU 16	14	84	0	84	5	JAX 1	Touchdown
3	02:25	12:20	5:05	Kickoff	JAX 25	11	80	-5	75	5	HOU 22	Touchdown	3	04:39	02:25	2:14	Missed FG	HOU 45	5	55	0	55	3	JAX 7	Touchdown
4	08:07	04:42	3:25	Kickoff	JAX 25	6	35	-10	25	2	JAX 43	Interception	4	12:20	08:07	4:13	Kickoff	HOU 24	9	59	-5	54	2	JAX 22	Field Goal
5	03:21	02:17	1:04	Punt	JAX 7	2	6	-5	1	0	JAX 8	Interception	5	04:42	03:21	1:21	Interception	JAX 48	3	8	-5	3	0	JAX 45	Punt
6	00:59	00:37	0:22	Kickoff	JAX 25	3	0	0	0	0	JAX 25	Punt	6	02:17	00:59	1:18	Interception	JAX 7	5	7	-7	0	1	JAX 7	Field Goal
7	00:08	00:00	0:08	Kickoff	JAX 25	1	-2	0	-2	0	JAX 25	End Half	7	00:37	00:08	0:29	Punt	HOU 31	4	69	0	69	2	JAX 8	Touchdown
8	15:00	13:39	1:21	Kickoff	JAX 25	3	5	0	5	0	JAX 30	Punt	8	13:39	09:47	3:52	Punt	HOU 28	6	22	0	22	1	HOU 41	Punt
9	09:47	08:08	1:39	Punt	JAX 11	3	8	0	8	0	JAX 19	Punt	9	80:80	03:24	4:44	Punt	HOU 32	9	68	0	68	4	JAX 5	Touchdown
10	03:24	01:48	1:36	Kickoff	JAX 25	4	60	15	75	3	HOU 41	Touchdown	10	01:48	00:15	1:33	Kickoff	HOU 22	3	6	0	6	0	HOU 28	Punt
11	00:15	14:49	0:26	Punt	JAX 21	3	7	0	7	0	JAX 28	Punt	11	14:49	11:56	2:53	Punt	HOU 31	7	38	24	62	3	JAX 7	Field Goal
12	11:56	09:39	2:17	Kickoff	JAX 25	8	38	0	38	2	HOU 37	Interception	12	09:39	07:41	1:58	Interception	HOU 24	3	9	0	9	0	H0U 33	Punt
13	07:41	05:23	2:18	Punt	JAX 24	5	7	0	7	1	JAX 31	Punt	13	05:23	02:50	2:33	Punt	HOU 20	6	19	0	19	1	HOU 39	Punt
14	02:50	00:05	2:45	Punt	JAX 15	12	90	-5	85	6	HOU 4	Touchdown	14	00:05	00:00	0:05	Kickoff	HOU 25	1	-1	0	-1	0	HOU 25	End Game

V	/EEK 2	: JAG	UAR!	13, BR	ONCOS	23																SE	PT	EMBEF	R 19, 2021
V	💝 JAG	UARS											4	► BR(ONCO	S									
#	RECD	LOST	POSS	OBTAINED	BEGAN	PLAYS	YDS	PEN	NET	1ST	ENDED	GIVEN UP	#	RECD	LOST	POSS	OBTAINED	BEGAN	PLAYS	YDS	PEN	NET	1ST	ENDED	GIVEN UP
1	15:00	09:21	5:39	Kickoff	JAX 17	11	83	0	83	4	DEN 25	Touchdown	1	09:21	00:26	8:55	Kickoff	DEN 25	13	56	5	61	5	JAX 14	Field Goal
2	00:26	14:43	0:43	Kickoff	JAX 25	3	-2	0	-2	0	JAX 23	Punt	2	14:43	11:35	3:08	Punt	DEN 33	5	18	-5	13	1	DEN 46	Punt
3	11:35	08:34	3:01	Punt	JAX 28	6	2	36	38	1	DEN 34	Missed FG	3	08:34	07:25	1:09	Missed FG	DEN 42	3	1	0	1	0	DEN 43	Punt
4	07:25	05:56	1:29	Punt	JAX 14	3	7	0	7	0	JAX 21	Punt	4	05:56	01:54	4:02	Punt	DEN 20	8	80	0	80	4	JAX 12	Touchdown
5	01:54	00:19	1:35	Kickoff	JAX 25	12	40	5	45	3	DEN 30	Missed FG	5	00:19	00:00	0:19	Missed FG	DEN 38	4	39	0	39	1	DEN 47	End Half
6	12:35	10:30	2:05	Kickoff	JAX 25	3	0	0	0	0	JAX 25	Punt	6	15:00	12:35	2:25	Kickoff	DEN 25	4	75	0	75	2	JAX 14	Touchdown
7	06:44	04:23	2:21	Punt	JAX 17	4	18	5	23	1	JAX 40	Interception	7	10:30	06:44	3:46	Punt	DEN 19	5	21	-5	16	1	DEN 35	Punt
8	01:04	00:01	1:03	Kickoff	JAX 25	3	6	-5	1	0	JAX 26	Punt	8	04:23	01:04	3:19	Interception	DEN 49	7	24	0	24	2	JAX 27	Field Goal
9	13:27	10:31	2:56	Punt	JAX 10	7	35	5	40	3	DEN 45	Interception	9	00:01	13:27	1:34	Punt	DEN 35	3	9	0	9	0	DEN 44	Punt
10	05:42	05:26	0:16	Kickoff	JAX 0	0	0	0	0	0	DEN 0	Touchdown	10	10:31	05:42	4:49	Interception	DEN 6	9	42	30	72	3	JAX 22	Field Goal
													11	05:26	00:00	5:26	Kickoff	JAX 39	9	33	0	33	3	JAX 5	End Game

W	EEK 3	: JAG	UAR	S 19, CARE	DINALS	31																SI	EΡΊ	EMBE	R 26, 2021
1	» JAG	UAR	S											CA	RDINA	LS									
#	RECD	LOST	POSS	OBTAINED	BEGAN	PLAYS	YDS	PEN	NET	1ST	ENDED	GIVEN UP	#	RECD	LOST	POSS	OBTAINED	BEGAN	PLAYS	YDS	PEN	NET	1ST	ENDED	GIVEN UP
1	15:00	13:24	1:36	Kickoff	JAX 25	3	7	0	7	0	JAX 32	Punt	1	13:24	11:57	1:27	Punt	ARI 9	3	9	0	9	0	ARI 18	Punt
2	11:57	10:04	1:53	Punt	JAX 23	3	5	0	5	0	JAX 28	Punt	2	10:04	06:42	3:22	Punt	ARI 44	7	56	0	56	4	JAX 1	Touchdown
3	06:42	03:25	3:17	Kickoff	JAX 25	7	30	0	30	2	ARI 45	Punt	3	03:25	01:05	2:20	Punt	ARI 1	3	9	-5	4	0	ARI 5	Punt
4	01:05	12:18	3:47	Punt		7	33	0	33	2	ARI 17	Interception	4	12:18	09:04	3:14	Interception	ARI 14	5	28	-10	18	1	ARI 32	Punt
5	09:04	07:44	1:20	Punt	JAX 21	3	9	0	9	0	JAX 30	Punt	5	07:44	03:22	4:22	Punt	ARI 23	6	28	-10	18	2	ARI 41	Punt
6	03:22	00:21	3:01	Punt	JAX 26	9	79	-5	74	4	ARI 12	Touchdown	6	00:21	00:00	0:21	Kickoff	ARI 25	4	25	0	25	2	ARI 38	Missed FG
7	13:03	12:25	0:38	Interception	JAX 22	3	6	0	6	0	JAX 28	Punt	7	15:00	13:03	1:57	Kickoff	ARI 25	5	17	15	32	2	JAX 43	Interception
8	07:38	03:33	4:05	Kickoff	JAX 25	8	75	0	75	5	ARI 4	Touchdown	8	12:25	07:38	4:47	Punt	ARI 16	12	68	0	68	3	JAX 16	Field Goal
9	01:21	00:24	0:57	Kickoff	JAX 21	2	4	0	4	0	JAX 25	Interception	9	03:33	01:21	2:12	Kickoff	ARI 25	5	75	0	75	4	JAX 4	Touchdown
10	00:24	13:41	1:43	Kickoff	JAX 25	3	14	-10	4	0	JAX 29	Punt	10	13:41	06:49	6:52	Punt	ARI 35	11	65	0	65	4	JAX 1	Touchdown
11	06:49	04:11	2:38	Kickoff	JAX 25	8	36	15	51	4	ARI 24	Fumble	11	04:11	02:11	2:00	Fumble	ARI 24	5	27	-10	17	1	ARI 41	Punt
12	02:11	00:00	2:11	Punt	JAX 20	10	63	-10	53	3	ARI 16	Fumble													

٧	VEEK 4	4: JAG	UAR	S 21, BE	NGALS	24																	SEP	ТЕМВЕ	R 30, 2021
	🏶 JA(GUAR!	S										,	🔢 BE	NGALS	5									
#	RECD	LOST	POSS	OBTAINED	BEGAN	PLAYS	YDS	PEN	NET	1ST	ENDED	GIVEN UP	#	RECD	LOST	POSS	OBTAINED	BEGAN	PLAYS	YDS	PEN	NET	1ST	ENDED	GIVEN UP
1	15:00	10:49	4:11	Kickoff	JAX 25	7	24	0	24	2	JAX 49	Punt	1	10:49	05:21	5:28	Punt	CIN 9	9	76	-10	66	3	JAX 25	Missed FG
2	05:21	01:28	3:53	Missed FG	JAX 33	8	67	0	67	6	CIN 6	Touchdown	2	01:28	00:29	0:59	Kickoff	CIN 25	3	2	0	2	0	CIN 27	Punt
3	00:29	14:10	1:19	Punt	JAX 27	3	8	-5	3	0	JAX 30	Punt	3	14:10	11:55	2:15	Punt	CIN 27	4	17	0	17	1	CIN 44	Punt
4	11:55	04:45	7:10	Punt	JAX 20	12	80	0	80	6	CIN 7	Touchdown	4	04:45	02:23	2:22	Kickoff	CIN 14	3	8	0	8	0	CIN 22	Punt
5	02:23	00:53	1:30	Punt	JAX 38	5	61	0	61	1	CIN 1	Downs	5	00:53	00:00	0:53	Downs	CIN 1	2	4	0	4	0	CIN 1	End Half
6	13:12	11:39	1:33	Kickoff	JAX 25	3	3	0	3	0	JAX 28	Punt	6	15:00	13:12	1:48	Kickoff	CIN 31	4	69	0	69	2	JAX 22	Touchdown
7	05:10	14:27	5:43	Kickoff	JAX 23	11	CIN 4	Touchdown	7	11:39	05:10	6:29	Punt	CIN 14	12	86	0	86	6	JAX 1	Touchdown				
8	08:59	05:33	3:26	Kickoff	JAX 25	6	25	0	25	1	JAX 48	Punt	8	14:27	08:59	5:28	Kickoff	CIN 25	10	75	0	75	4	JAX 31	Touchdown
													9	05:33	00:00	5:33	Punt	CIN 10	10	83	-10	73	5	JAX 17	Field Goal

W	EEK 5	: JAG	UAR!	S 19, TI	TANS 3	7																	C	СТОВЕ	R 10, 2021
Vo	💝 JAG	UARS												TIT 🐨	TANS										
#	RECD	LOST	POSS	OBTAINED	BEGAN	PLAYS	YDS	PEN	NET	1ST	ENDED	GIVEN UP	#	RECD	LOST	POSS	OBTAINED	BEGAN	PLAYS	YDS	PEN	NET	1ST	ENDED	GIVEN UP
1	15:00	14:00	1:00	Kickoff	JAX 25	3	5	0	5	0	JAX 25	Fumble	1	11:21	08:05	3:16	Kickoff	TEN 25	5	28	-10	18	1	TEN 43	Punt
2	14:00	11:21	2:39	Kickoff	JAX 25	5	75	0	75	3	TEN 1	Touchdown	2	04:46	14:56	4:50	Punt	TEN 21	11	71	8	79	5	JAX 1	Touchdown
3	08:05	04:46	3:19	Punt	JAX 18	4	1	JAX 37	Punt	3	09:55	05:49	4:06	Kickoff	TEN 25	8	75	0	75	5	JAX 14	Touchdown			
4	14:56	09:55	5:01	Kickoff	JAX 30	3	TEN 1	Touchdown	4	02:22	00:31	1:51	Missed FG	TEN 43	7	41	0	41	2	JAX 16	Field Goal				
5	05:49																Kickoff	TEN 25	11	75	0	75	5	JAX 9	Touchdown
6	00:31	00:00	0:31	Kickoff	JAX 24	4	25	0	25	1	JAX 40	End Half	6	07:56	03:36	4:20	Punt	TEN 48	7	7	0	7	1	JAX 45	Punt
7	09:48	07:56	1:52	Kickoff	JAX 18	3	-4	0	-4	0	JAX 14	Punt	7	13:50	12:21	1:29	Kickoff	TEN 25	3	1	0	1	0	TEN 26	Punt
8	03:36	13:50	4:46	Punt	JAX 20	10	65	15	80	7	TEN 4	Touchdown	8	10:20	05:56	4:24	Downs	TEN 4	5	31	-10	21	1	TEN 25	Punt
9	12:21	10:20	2:01	Punt	JAX 30	7	62	4	66	2	TEN 1	Downs	9	03:56	01:54	2:02	Downs	JAX 39	5	39	0	39	3	JAX 10	Touchdown
10	05:56	03:56	2:00	Punt	JAX 33	4	21	-15	6	0	JAX 39	Downs													
11	01:54	00:00	1:54	Kickoff	JAX 25	10	69	0	69	4	TEN 6	Interception													

٧	VEEK 6	: JAG	UAR	S 23, DOLP	HINS 2	20																	C	СТОВЕ	R 17, 2021
*	🌄 JAG	UAR!	5										1	Ø DOL	.PHIN	S									
#	RECD	LOST	POSS	OBTAINED	BEGAN	PLAYS	YDS	PEN	NET	1ST	ENDED	GIVEN UP	#	RECD	LOST	POSS	OBTAINED	BEGAN	PLAYS	YDS	PEN	NET	1ST	ENDED	GIVEN UP
1	07:45	03:49	3:56	Kickoff	JAX 22	8	56	0	56	2	MIA 22	Field Goal	1	15:00	07:45	7:15	Kickoff	MIA 25	13	85	-10	75	6	JAX 6	Touchdown
2	14:15	12:39	1:36	Kickoff	JAX 25	3	7	-12	-5	0	JAX 20	Punt	2	03:49	14:15	4:34	Kickoff	MIA 19	9	76	-10	66	3	JAX 15	Field Goal
3	10:33	08:49	1:44	Punt	JAX 13	3	0	JAX 11	Punt	3	12:39	10:33	2:06	Punt	MIA 35	4	22	0	22	1	JAX 43	Punt			
4	05:38	02:05	3:33	Kickoff	JAX 25	8	2	MIA 40	Punt	4	08:49	05:38	3:11	Punt	JAX 38	8	32	0	32	1	JAX 6	Field Goal			
5	01:45	00:40	1:05	Punt	MIA 49	6	3	MIA 28	Touchdown	5	02:05	01:45	0:20	Punt	MIA 3	3	9	0	9	0	MIA 12	Punt			
6	15:00	12:29	2:31	Kickoff	JAX 25	5	65	10	75	5	MIA 1	Touchdown	6	00:40	00:00	0:40	Kickoff	MIA 25	6	35	0	35	2	JAX 40	Missed FG
7	06:01	01:18	4:43	Punt	JAX 18	8	48	0	48	4	MIA 31	Fumble	7	12:29	06:01	6:28	Kickoff	MIA 23	9	42	-15	27	2	MIA 44	Punt
8	01:07	14:15	1:52	Interception	MIA 39	5	30	0	30	1	MIA 9	Downs	8	01:18	01:07	0:11	Fumble	MIA 34	1	0	0	0	0	MIA 34	Interception
9	10:22	08:43	1:39	Kickoff	JAX 13	5	24	-5	19	1	JAX 32	Punt	9	14:15	10:22	3:53	Downs	MIA 9	7	88	3	91	6	JAX 2	Touchdown
10	06:39	03:40	2:59	Punt	JAX 20	9	44	0	44	2	MIA 36	Field Goal	10	08:43	06:39	2:04	Punt	MIA 25	4	21	-5	16	1	MIA 41	Punt
11	01:42	00:00	1:42	Downs	MIA 46	5	16	-5	11	1	MIA 35	Field Goal	11	03:40	01:42	1:58	Kickoff	MIA 25	7	21	0	21	1	MIA 46	Downs

	WEEK 8	3: JAG	UAR:	S 7, SEA	HAWK!	S 31																	OC	TOBEF	31, 2021
	AL 🛷	GUARS											=	se/	HAW	KS									
	RECD	LOST	POSS	OBTAINED	BEGAN	PLAYS	YDS	PEN	NET	1ST	ENDED	GIVEN UP	#	RECD	LOST	POSS	OBTAINED	BEGAN	PLAYS	YDS	PEN	NET	1ST	ENDED	GIVEN UP
	1 15:00	09:28	5:32	Kickoff	JAX 25	9	26	0	26	3	SEA 49	Punt	1	09:28	04:19	5:09	Punt	SEA 20	10	65	15	80	5	JAX 1	Touchdown
	2 04:19	02:45	1:34	Kickoff	JAX 16	3	8	0	8	0	JAX 24	Punt	2	02:45	00:46	1:59	Punt	SEA 25	3	8	0	8	0	SEA 33	Punt
:	3 00:46	13:30	2:16	Punt	JAX 19	4	36	-5	31	2	JAX 40	Interception	3	13:30	09:24	4:06	Interception	SEA 27	8	63	10	73	5	JAX 16	Touchdown
	4 09:24	06:06	3:18	Kickoff	JAX 31	8	30	0	30	2	SEA 39	Downs	4	06:06	00:06	6:00	Downs	SEA 40	12	30	17	47	3	JAX 13	Field Goal
!	5 00:06	00:00	0:06	Kickoff	JAX 39	1	-1	0	-1	0	JAX 39	End Half	5	15:00	13:19	1:41	Kickoff	SEA 23	3	-9	0	-9	0	SEA 14	Punt
- [13:19	11:51	1:28	Punt	SEA 45	4	7	0	7	0	SEA 38	Downs	6	11:51	08:09	3:42	Downs	SEA 38	8	62	0	62	4	JAX 5	Touchdown
	7 08:09	06:57	1:12	Kickoff	JAX 8	3	8	0	8	0	JAX 16	Punt	7	06:57	04:41	2:16	Punt	JAX 45	3	4	-5	-1	0	JAX 46	Punt
1	3 04:41	14:08	5:33	Punt	JAX 12	11	45	-5	40	3	SEA 48	Downs	8	14:08	12:15	1:53	Downs	SEA 48	3	12	-10	2	0	SEA 47	Punt
	9 12:15	08:13	4:02	Punt	JAX 9	8	29	-10	19	2	JAX 28	Punt	9	08:13	06:34	1:39	Punt	SEA 31	3	-6	0	-6	0	SEA 25	Punt
	10 06:34	01:49	4:45	Punt	JAX 20	16	80	0	80	6	SEA 9	Touchdown	10	01:49	01:43	0:06	Kickoff	JAX 9	0	0	0	0	0	JAX 9	Touchdown
	11 01:43	00:00	1:43	Kickoff	JAX 9	7	41	0	41	2	JAX 42	End Game													

W	EEK 9	: JAG	UAR	S 9, BILLS 6																			N	OVEME	BER 7, 2021
84	🔊 JAG	UARS												<section-header> BII</section-header>	LS										
#	RECD	LOST	POSS	OBTAINED	BEGAN	PLAYS	YDS	PEN	NET	1ST	ENDED	GIVEN UP	#	RECD	LOST	POSS	OBTAINED	BEGAN	PLAYS	YDS	PEN	NET	1ST	ENDED	GIVEN UP
1	15:00	08:57	6:03	Kickoff	JAX 25	12	54	0	54	3	BUF 21	Field Goal	1	08:57	03:54	5:03	Kickoff	BUF 46	12	48	0	48	3	JAX 6	Field Goal
2	03:54 02:23 1:31 Kickoff JAX 25 3 -7 0 -7 0 JAX 18 Pu												2	02:23	10:59	6:24	Punt	BUF 29	12	63	-15	48	4	JAX 23	Field Goal
3	10:59 05:30 5:29 Kickoff JAX 25 10 48 -10 38 3 BUF 37 Fie												3	05:30	03:20	2:10	Kickoff	BUF 21	5	12	0	12	1	BUF 33	Punt
4	03:20	01:26	1:54	Punt	JAX 22	6	38	20	58	3	BUF 20	Fumble	4	01:26	00:03	1:23	Fumble	BUF 20	5	9	0	9	1	BUF 29	Punt
5	00:03	00:00	0:03	Punt	JAX 30	1	-1	0	-1	0	JAX 30	End Half	5	15:00	10:06	4:54	Kickoff	BUF 30	9	45	0	45	2	JAX 25	Interception
6	10:06	05:41	4:25	Interception	JAX 27	8	34	15	49	3	BUF 24	Missed FG	6	05:41	01:55	3:46	Missed FG	BUF 32	6	23	-15	8	1	BUF 40	Interception
7	01:55	12:10	4:45	Interception	BUF 30	10	28	-1	27	3	BUF 3	Field Goal	7	12:10	09:56	2:14	Kickoff	BUF 22	5	35	-5	30	2	JAX 48	Punt
8	09:56	08:17	1:39	Punt	JAX 20	3	8	-5	3	0	JAX 23	Punt	8	08:17	05:30	2:47	Punt	BUF 29	5	34	0	34	1	JAX 37	Fumble
9	05:30	02:59	2:31	Fumble	JAX 37	5	10	0	10	1	JAX 47	Punt	9	02:59	01:02	1:57	Punt	BUF 20	8	32	0	32	2	JAX 48	Downs
10	01:02	00:00	1:02	Downs	JAX 48	3	6	-5	1	0	JAX 49	Punt	Г												

W	EEK 1	0: JA	GUAF	RS 17, C	OLTS 2	3																	ИО'	VEMBE	R 14, 2021
) et	🔊 JAG	UARS											L	COL	TS										
#	RECD	LOST	POSS	OBTAINED	BEGAN	PLAYS	YDS	PEN	NET	1ST	ENDED	GIVEN UP	#	RECD	LOST	POSS	OBTAINED	BEGAN	PLAYS	YDS	PEN	NET	1ST	ENDED	GIVEN UP
1	09:57	08:23	1:34	Kickoff	JAX 23	3	6	-5	1	0	JAX 24	Blocked Punt	1	15:00	09:57	5:03	Kickoff	IND 32	10	63	0	63	3	JAX 5	Field Goal
2	08:23	06:55	1:28	Kickoff	JAX 9	3	2	0	2	0	JAX 11	Punt	2	06:55	02:48	4:07	Punt	IND 47	8	53	0	53	4	JAX 4	Touchdown
3	02:48 01:03 1:45 Kickoff JAX 22 4 78 0 78 2 JAX 34 Touchdo												3	01:03	14:48	1:15	Kickoff	IND 20	3	0	-5	-5	0	IND 15	Punt
4	02:48 01:03 1:45 Kickoff JAX 22 4 78 0 78 2 JAX 34 Touchdov 14:48 13:48 1:00 Punt JAX 38 3 3 0 3 0 JAX 41 Punt												4	13:48	11:04	2:44	Punt	IND 11	3	14	-5	9	0	IND 20	Punt
5	11:04	09:05	1:59	Punt	JAX 37	3	17	-10	7	0	JAX 44	Punt	5	09:05	07:29	1:36	Punt	IND 10	3	4	0	4	0	IND 14	Punt
6	07:29	05:22	2:07	Punt	JAX 43	3	8	0	8	0	IND 49	Punt	6	05:22	01:43	3:39	Punt	IND 18	9	61	10	71	3	JAX 11	Field Goal
7	01:43	01:05	0:38	Kickoff	JAX 25	3	8	0	8	0	JAX 33	Punt	7	01:05	00:36	0:29	Punt	IND 26	4	10	0	10	1	IND 36	Punt
8	00:36	00:00	0:36	Punt	JAX 30	6	32	0	32	1	IND 38	Field Goal	8	10:55	09:14	1:41	Missed FG	IND 41	3	6	0	6	0	IND 47	Punt
9	15:00	10:55	4:05	Kickoff	JAX 20	9	51	-3	48	3	IND 32	Missed FG	9	04:20	00:44	3:36	Punt	IND 9	5	16	-5	11	1	IND 20	Punt
10	09:14	04:20	4:54	Punt	JAX 16	8	36	-15	21	2	JAX 37	Punt	10	10:34	08:24	2:10	Kickoff	IND 30	3	-3	0	-3	0	IND 27	Punt
11	00:44	10:34	5:10	Punt	JAX 35	10	60	5	65	5	IND 1	Touchdown	11	07:28	02:22	5:06	Punt	IND 17	11	74	-10	64	3	JAX 19	Field Goal
12	08:24	07:28	0:56	Punt	JAX 23	3	1	0	1	0	JAX 24	Punt	12	00:50	00:00	0:50	Fumble	IND 45	3	-3	0	-3	0	IND 43	End Game
13	02:22	00:50	1:32	Kickoff	JAX 25	6	29	0	29	2	IND 46	Fumble													

W	EEK	11: JA	GUA	RS 10, 4	49ERS 3	30																	ИО'	VEMBE	R 21, 2021
96	AL 🕏	GUAR	S										(<u> </u>	ERS										
#	RECD													RECD	LOST	POSS	OBTAINED	BEGAN	PLAYS	YDS	PEN	NET	1ST	ENDED	GIVEN UP
1	01:55	00:20	1:35	Kickoff	JAX 25	3	5	0	5	0	JAX 30	Punt	1	15:00	01:55	13:05	Kickoff	SF 11	20	77	10	87	7	JAX 2	Field Goal
2	11:24	11:16	0:08	Kickoff	JAX 25	1	6	0	6	0	JAX 25	Fumble	2	00:20	11:24	3:56	Punt	SF 20	7	80	0	80	4	JAX 25	Touchdown
3	08:25	01:53	6:32	Kickoff	JAX 21	12	72	-5	67	4	SF 12	Field Goal	3	11:16	08:25	2:51	Fumble	JAX 35	7	14	21	35	3	JAX 6	Touchdown
4	15:00	14:34	0:26	Kickoff	JAX 25	3	0	0	0	0	JAX 25	Punt	4	01:53	00:00	1:53	Kickoff	SF 25	7	45	0	45	2	JAX 30	Field Goal
5	08:49	05:04	3:45	Kickoff	JAX 23	6	17	0	17	1	JAX 40	Punt	5	14:34	08:49	5:45	Punt	SF 23	11	77	0	77	6	JAX 1	Touchdown
6	02:42	10:59	6:43	Punt	JAX 29	12	37	-20	17	3	JAX 46	Punt	6	05:04	02:42	2:22	Punt	SF 9	4	17	0	17	1	SF 26	Punt
7	05:33	03:04	2:29	Kickoff	JAX 25	8	63	12	75	6	SF 1	Touchdown	7	10:59	08:33	2:26	Punt	SF 15	3	-2	0	-2	0	SF 13	Punt
													8	08:33	05:33	3:00	Muffed	JAX 44	5	17	0	17	1	JAX 27	Field Goal
																	Punt								
													9	03:04	00:00	3:04	Kickoff	SF 25	5	9	0	9	1	SF 35	End Game

W	/EEK 1	2: JA	GUA	RS 14, FAL	CONS :	21																N	IOV	EMBE	R 28, 2021
90	🏶 JAC	UAR	S										1	FAL	CONS	S									
#	RECD	LOST	POSS	OBTAINED	BEGAN	PLAYS	YDS	PEN	NET	1ST	ENDED	GIVEN UP	#	RECD	LOST	POSS	OBTAINED	BEGAN	PLAYS	YDS	PEN	NET	1ST	ENDED	GIVEN UP
1	10:03	05:55	4:08	Punt	JAX 14	8	28	-5	23	2	JAX 37	Punt	1	15:00	10:03	4:57	Kickoff	ATL 32	9	32	-10	22	2	JAX 46	Punt
2	00:38													05:55	00:38	5:17	Punt	ATL 19	9	81	0	81	6	JAX 7	Touchdown
3	08:27	8:27 07:44 0:43 Punt JAX 20 2 9 0 9 0 JAX 28 Fumble												12:22	08:27	3:55	Interception	ATL 1	7	39	5	44	2	ATL 45	Punt
4	06:40	00:45	5:55	Kickoff	JAX 27	14	70	0	70	4	ATL 3	Field Goal	4	07:44	06:40	1:04	Fumble	JAX 29	4	16	13	29	2	JAX 12	Touchdown
5	00:19	00:00	0:19	Interception		4	9	0	9	0	ATL 41	Downs	5	00:45	00:19	0:26	Kickoff	ATL 24	2	7	0	7	0	ATL 31	Interception
6	15:00	12:48	2:12	Kickoff	JAX 21	5	25	0	25	1	JAX 46	Punt	6	12:48	07:47	5:01	Punt	ATL 12	9	88	0	88	5	JAX 12	Touchdown
7	07:47	06:20	1:27	Kickoff	JAX 25	3	7	0	7	0	JAX 32	Punt	7	06:20	04:06	2:14	Punt	ATL 27	3	9	0	9	0	ATL 36	Punt
8	04:06	00:22	3:44	Punt	JAX 28	9	72	0	72	5	ATL 7	Touchdown	8	00:22	12:57	2:25	Kickoff	ATL 29	6	29	0	29	2	JAX 42	Punt
9	12:57	06:28	6:29	Punt	JAX 10	14	89	-15	74	5	ATL 16	Field Goal	9	06:28	02:14	4:14	Kickoff	ATL 21	8	33	-11	22	2	ATL 43	Punt
10	02:14	01:19	0:55	Punt	JAX 18	7	11	0	11	1	JAX 29	Downs	10	01:19	00:00	1:19	Downs	JAX 29	2	-2	0	-2	0	JAX 30	End Game

W	EEK 1	3: JA(SUAF	S 7, RA	MS 37																		D	ЕСЕМВ	ER 5, 2021
N.	👺 JAG	UARS											4	A RAN	1 S										
#	RECD	LOST	POSS	OBTAINED	BEGAN	PLAYS	YDS	PEN	NET	1ST	ENDED	GIVEN UP	#	RECD	LOST	POSS	OBTAINED	BEGAN	PLAYS	YDS	PEN	NET	1ST	ENDED	GIVEN UP
1	12:20	11:46	0:34	Kickoff	JAX 31	2	3	0	3	0	JAX 33	Fumble	1	15:00	12:20	2:40	Kickoff	JAX 34	6	12	0	12	1	JAX 22	Field Goal
2	10:25													11:46	10:25	1:21	Fumble	JAX 27	3	32	-5	27	2	JAX 5	Touchdown
3	04:55	55 13:23 6:32 Punt JAX 27 13 61 12 73 6 LAR 1 Touchd												08:53	04:55	3:58	Punt	LAR 1	7	26	0	26	2	LAR 27	Punt
4	07:41	06:12	1:29	Kickoff	JAX 40	3	-2	0	-2	0	JAX 38	Punt	4	13:23	07:41	5:42	Kickoff	LAR 17	10	57	0	57	2	JAX 26	Field Goal
5	03:41	02:15	1:26	Punt	JAX 49	3	4	5	9	1	LAR 42	Punt	5	06:12	03:41	2:31	Punt	LAR 9	5	11	0	11	1	LAR 20	Punt
6	00:19	00:00	0:19	Kickoff	JAX 25	3	11	0	11	1	JAX 36	End Half	6	02:15	00:19	1:56	Punt	LAR 11	10	55	15	70	4	JAX 19	Field Goal
7	15:00	14:01	0:59	Kickoff	JAX 25	3	5	0	5	0	JAX 30	Punt	7	14:01	11:43	2:18	Punt	LAR 15	4	85	0	85	2	JAX 29	Touchdown
8	11:43	08:36	3:07	Kickoff	JAX 25	7	38	0	38	2	LAR 37	Downs	8	08:36	03:27	5:09	Downs	LAR 38	10	67	-5	62	4	JAX 2	Touchdown
9	03:27	01:27	2:00	Kickoff	JAX 25	5	21	0	21	1	JAX 44	Fumble	9	01:27	10:52	5:35	Fumble	LAR 45	10	41	14	55	5	JAX 1	Touchdown
10	10:52	04:50	6:02	Kickoff	JAX 25	8	31	-5	26	2	LAR 49	Punt	10	04:50	02:15	2:35	Punt	LAR 9	4	32	0	32	1	LAR 41	Punt
11	02:15	00.00	2.15	Dunt	IAV 1	E	10	0	10	1	1AV 10	End Cama													

W	EEK 1	4: JA(SUAF	RS 0, TIT	TANS 2	D																D	EC	EMBER	R 12, 2021
S. A.	🔊 JAG	UARS											E.	TIT	ANS										
#	RECD	LOST	POSS	OBTAINED	BEGAN	PLAYS	YDS	PEN	NET	1ST	ENDED	GIVEN UP	#	RECD	LOST	POSS	OBTAINED	BEGAN	PLAYS	YDS	PEN	NET	1ST	ENDED	GIVEN UP
1	10:03	05:42	4:21	Kickoff	JAX 25	6	4	0	4	1	JAX 29	Punt	1	15:00	10:03	4:57	Kickoff	TEN 26	10	59	15	74	6	JAX 5	Touchdown
2	00:37	11:14	4:23	Missed FG	JAX 37	6	29	-10	19	1	TEN 44	Punt	2	05:42	00:37	5:05	Punt	TEN 24	9	42	5	47	3	JAX 29	Missed FG
3	03:10 00:58 2:12 Kickoff JAX 25 6 20 0 20 1 JAX 45 Punt													11:14	03:10	8:04	Punt	TEN 12	15	57	5	62	5	JAX 26	Field Goal
4	00:02	00:00	0:02	Punt	JAX 48	1	31	0	31	1	JAX 48	End Half	4	00:58	00:02	0:56	Punt	TEN 8	4	4	5	9	1	TEN 17	Punt
5	15:00	12:54	2:06	Kickoff	JAX 25	5	20	0	20	1	JAX 45	Interception	5	12:54	10:47	2:07	Interception	TEN 44	3	8	0	8	0	JAX 48	Punt
6	10:47	08:01	2:46	Punt	JAX 11	6	16	0	16	1	JAX 27	Punt	6	08:01	02:51	5:10	Punt	TEN 31	11	54	15	69	5	JAX 5	Touchdown
7	02:51	00:29	2:22	Kickoff	JAX 15	5	59	-10	49	2	TEN 36	Interception	7	00:29	11:59	3:30	Interception	TEN 33	5	8	0	8	1	TEN 41	Punt
8	11:59	10:50	1:09	Punt	JAX 29	3	7	-5	2	0	JAX 31	Interception	8	10:50	09:12	1:38	Interception	TEN 18	3	2	0	2	0	TEN 20	Punt
9	09:12	06:55	2:17	Punt	JAX 41	7	-2	0	-2	1	JAX 39	Punt	9	06:55	04:24	2:31	Punt	TEN 17	5	19	0	19	1	TEN 36	Punt
10	04:24	03:32	0:52	Punt	JAX 18	2	3	-9	-6	0	JAX 12	Interception	10	03:32	02:20	1:12	Interception	JAX 14	4	13	-10	3	0	JAX 11	Field Goal
11	02:20	01:47	0:33	Kickoff	JAX 25	4	5	0	5	0	JAX 27	Downs	11	01:47	00:00	1:47	Downs	JAX 30	3	-3	0	-3	0	JAX 32	End Game

W	EEK 1	5: JA	GUA	RS 16, TEX	ANS 30)																	DE	СЕМВЕ	R 19, 2021
Set .	» JAG	UAR	S										8	P TEX	ANS										
#	RECD	LOST	POSS	OBTAINED	BEGAN	PLAYS	YDS	PEN	NET	1ST	ENDED	GIVEN UP	#	RECD	LOST	POSS	OBTAINED	BEGAN	PLAYS	YDS	PEN	NET	1ST	ENDED	GIVEN UP
1	06:39	01:42	4:57	Kickoff	JAX 17	9	64	15	79	4	HOU 4	Field Goal	1	15:00	06:39	8:21	Kickoff	HOU 25	15	75	0	75	5	JAX 22	Touchdown
2	01:26	:26 12:09 4:17 Kickoff JAX 25 10 75 0 75 6 HOU 1 Touch											2	01:42	01:26	0:16	Kickoff	HOU 0	0	0	0	0	0	JAX 0	Touchdown
3	09:25	09:25 07:49 1:36 Punt JAX 18 3 -7 0 -7 0 JAX 11 Punt											3	12:09	09:25	2:44	Kickoff	HOU 25	3	11	-5	6	0	H0U 31	Punt
4	09:25 07:49 1:36 Punt JAX 18 3 -7 0 -7 0 JAX 11 Punt											Downs	4	07:49	03:06	4:43	Punt	JAX 49	7	25	-10	15	1	JAX 34	Field Goal
5	15:00	12:52	2:08	Kickoff	JAX 14	3	-4	0	-4	0	JAX 10	Punt	5	00:21	00:00	0:21	Downs	HOU 38	5	29	0	29	2	JAX 33	Field Goal
6	10:39	04:47	5:52	Kickoff	JAX 25	12	60	-5	55	5	HOU 20	Field Goal	6	12:52	10:39	2:13	Punt	JAX 47	7	40	0	40	1	JAX 7	Field Goal
7	03:33	01:56	1:37	Punt	JAX 34	3	8	0	8	0	JAX 42	Punt	7	04:47	03:33	1:14	Kickoff	HOU 40	3	4	0	4	0	H0U 44	Punt
8	13:22	11:18	2:04	Interception	HOU 22	4	5	0	5	0	HOU 17	Field Goal	8	01:56	13:22	3:34	Punt	H0U 4	6	13	0	13	1	HOU 17	Interception
9	09:29	08:31	0:58	Punt	JAX 18	3	2	0	2	0	JAX 20	Punt	9	11:18	09:29	1:49	Kickoff	HOU 33	3	6	-5	1	0	H0U 34	Punt
10	06:26	05:09	1:17	Punt	JAX 4	3	4	0	4	0	JAX 8	Punt	10	08:31	06:26	2:05	Punt	HOU 40	5	23	-5	18	1	JAX 42	Punt
11	02:22	00:00	2:22	Kickoff	JAX 25	11	57	-10	47	4	HOU 39	End Game	11	05:09	02:22	2:47	Punt	HOU 45	6	55	0	55	2	JAX 43	Touchdown

٧	VEEK '	16: JA	GUA	RS 21, .	JETS 26																		DE	СЕМВЕ	R 26, 2021
*	🏶 JA	GUAR	S											🧓 JE	ΓS										
#	RECD	LOST	POSS	OBTAINED	BEGAN	PLAYS	YDS	PEN	NET	1ST	ENDED	GIVEN UP	#	RECD	LOST	POSS	OBTAINED	BEGAN	PLAYS	YDS	PEN	NET	1ST	ENDED	GIVEN UP
1	15:00	08:12	6:48	Kickoff	JAX 25	12	38	35	73	4	NYJ 2	Field Goal	1	08:12	03:54	4:18	Kickoff	NYJ 9	8	91	0	91	3	NYJ 48	Touchdown
2	03:54	13:08 5:46 Kickoff JAX 25 12 75 0 75 5 NYJ 3 Touchdo											2	13:08	12:57	0:11	Kickoff	0 СҮИ	0	0	0	0	0	JAX 0	Touchdown
3	12:57	13:08 5:46 Kickoff JAX 25 12 75 0 75 5 NYJ 3 Touc 08:15 4:42 Kickoff JAX 25 11 48 0 48 3 NYJ 27 Field											3	08:15	07:10	1:05	Kickoff	NYJ 39	3	1	0	1	0	NYJ 40	Punt
4	07:10	05:09	2:01	Punt	JAX 9	4	11	5	16	1	JAX 25	Punt	4	05:09	00:10	4:59	Punt	NYJ 28	15	70	0	70	3	JAX 2	Downs
5	00:10	00:00	0:10	Downs	JAX 2	1	-1	0	-1	0	JAX 2	End Half	5	15:00	09:47	5:13	Kickoff	NYJ 28	9	48	0	48	3	JAX 24	Field Goal
6	09:47	07:05	2:42	Kickoff	JAX 24	5	-5	0	-5	2	JAX 47	Fumble	6	07:05	05:04	2:01	Fumble	JAX 13	4	9	0	9	0	JAX 8	Downs
7	05:04	00:25	4:39	Downs	JAX 4	10	80	-5	75	3	NYJ 21	Field Goal	7	00:25	09:16	6:09	Kickoff	NYJ 20	11	80	0	80	6	JAX 1	Touchdown
8	09:16	05:25	3:51	Kickoff	JAX 25	8	65	10	75	5	NYJ 1	Touchdown	8	05:25	01:47	3:38	Kickoff	NYJ 32	10	72	-5	67	3	JAX 1	Field Goal
9	01:47	00:08	1:39	Kickoff	JAX 25	11	74	0	74	4	NYJ 1	Downs	9	00:08	00:00	0:08	Downs	NYJ 1	1	2	0	2	0	NYJ 1	End Game

INDIVIDUAL GAME-BY-GAME STATS: RUSHING

RUSHIN	NG:		JAM	IES ROBIN	SON			TREV	OR LAWR	ENCE			C	ARLOS HYI	DE	
DATE	OPP.	NO.	YDS	AVG	LG	TD	NO.	YDS	AVG	LG	TD	NO.	YDS	AVG	LG	TD
09/12	at Houston	5	25	5.0	7	0	1	-2	-2.0	-2	0	9	44	4.9	13	0
09/19	Denver	11	47	4.3	12	0	2	21	10.5	11	0	2	7	3.5	6	0
09/26	Arizona	15	88	5.9	21	1	6	27	4.5	10	0	8	44	5.5	18	0
09/30	at Cincinnati	18	78	4.3	20	2	8	36	4.5	11	1			INACTIVE		
10/10	Tennessee	18	149	8.3	58	1	7	28	4.0	8	1	5	13	2.6	7	0
10/17	Miami	17	73	4.3	24	1	2	11	5.5	12	0	0	0	0.0	-	0
10/31	at Seattle	4	22	5.5	14	0	3	11	3.7	8	0	9	32	3.6	7	0
11/07	Buffalo			INACTIVE			3	4	1.3	3	0	21	67	3.2	15	0
11/14	at Indianapolis	12	57	4.8	18	1	5	33	6.6	12	0	2	4	2.0	5	0
11/21	San Francisco	12	29	2.4	7	1	3	23	7.7	10	0	0	0	0.0	-	0
11/28	Atlanta	17	86	5.1	12	0	5	39	7.8	10	0	6	16	2.7	8	0
12/05	at L.A. Rams	8	24	3.0	13	0	4	10	2.5	9	0	9	24	2.7	10	1
12/12	at Tennessee	6	4	0.7	5	0	1	2	2.0	2	0	1	2	2.0	2	0
12/19	Houston	18	75	4.2	16	1	5	21	4.2	10	0			INACTIVE		
12/26	at N.Y. Jets	3	10	3.3	9	0	6	37	6.2	26	0		INJU	JRED RESE	RVE	
01/02	at New England															
01/09	Indianapolis															
TOTALS		164	767	4.7	58	8	61	301	4.9	26	2	72	253	3.5	18	1

RUSHING	<u>:</u>		JA	MAL AGNE	W			DARE	OGUNBO	WALE			LAVIS	A SHENAL	JLT JR.	
DATE	OPP.	NO.	YDS	AVG	LG	TD	NO.	YDS	AVG	LG	TD	NO.	YDS	AVG	LG	TD
09/12	at Houston	0	0	0.0		0	0	0	0.0		0	1	9	9.0	9	0
09/19 I	Denver	0	0	0.0		0	0	0	0.0		0	1	0	0.0		0
09/26	Arizona	0	0	0.0		0	0	0	0.0		0	0	0	0.0		0
09/30	at Cincinnati	1	11	11.0	11	0	2	3	1.5	2	0	1	11	11.0	11	0
10/10	Tennessee	1	8	8.0	8	0	0	0	0.0		0	0	0	0.0		0
10/17 I	Miami	0	0	0.0		0	0	0	0.0		0	0	0	0.0		0
10/31	at Seattle	0	0	0.0		0	2	9	4.5	5	0	1	8	8.0	8	0
11/07 I	Buffalo	1	11	11.0	11	0	1	1	1.0	1	0	1	-4	-4.0	-4	0
11/14	at Indianapolis	3	79	26.3	66t	1	0	0	0.0		0	2	6	3.0	5	0
11/21	San Francisco	1	2	2.0	2	0	0	0	0.0		0	0	0	0.0	-	0
11/28	Atlanta		INJU	JRED RESE	RVE		0	0	0.0		0	0	0	0.0	_	0
12/05	at L.A. Rams		INJU	JRED RESE	RVE		0	0	0.0		0	3	1	0.3	3	0
12/12	at Tennessee		INJU	JRED RESE	RVE		0	0	0.0		0	0	0	0.0		0
12/19 I	Houston		INJU	JRED RESE	RVE		1	1	1.0	1	0	1	10	10.0	10	0
12/26	at N.Y. Jets		INJU	JRED RESE	RVE		17	57	3.4	9	1		RESI	ERVE/COV	ID-19	
01/02	at New England															
01/09	Indianapolis															
TOTALS		7	111	15.9	66T	1	23	71	3.1	9	1	11	41	3.7	11	0

RUSHIN	NG:		TA	VON AUST	IN .			AND	REW WING	GARD			C.	J. BEATHA	RD	
DATE	OPP.	NO.	YDS	AVG	LG	TD	NO.	YDS	AVG	LG	TD	NO.	YDS	AVG	LG	TD
09/12	at Houston		INJU	JRED RESE	RVE		0	0	0.0		0		DID NOT	PLAY (NON	I-INJURY)	
09/19	Denver		INJU	JRED RESE	RVE		0	0	0.0		0		DID NOT	PLAY (NON	I-INJURY)	
09/26	Arizona		INJU	JRED RESE	RVE		0	0	0.0		0		DID NOT	PLAY (NON	I-INJURY)	
09/30	at Cincinnati	0	0	0.0		0	0	0	0.0		0		DID NOT	PLAY (NON	I-INJURY)	
10/10	Tennessee	0	0	0.0		0	0	0	0.0		0		DID NOT	PLAY (NON	I-INJURY)	
10/17	Miami	0	0	0.0		0	0	0	0.0		0		DID NOT	PLAY (NON	I-INJURY)	
10/31	at Seattle	0	0	0.0		0	0	0	0.0		0		DID NOT	PLAY (NON	I-INJURY)	
11/07	Buffalo	0	0	0.0		0	0	0	0.0		0	0	0	0.0		0
11/14	at Indianapolis	0	0	0.0		0	0	0	0.0		0		DID NOT	PLAY (NON	I-INJURY)	
11/21	San Francisco	0	0	0.0		0	0	0	0.0		0		DID NOT	PLAY (NON	I-INJURY)	
11/28	Atlanta	0	0	0.0		0	0	0	0.0		0		DID NOT	PLAY (NON	I-INJURY)	
12/05	at L.A. Rams	0	0	0.0		0	0	0	0.0		0	1	2	2.0	2	0
12/12	at Tennessee	0	0	0.0		0	0	0	0.0		0		DID NOT	PLAY (NON	I-INJURY)	
12/19	Houston	0	0	0.0		0	0	0	0.0		0		DID NOT	PLAY (NON	I-INJURY)	
12/26	at N.Y. Jets	3	21	7.0	8	0	1	4	4.0	4	0		DID NOT	PLAY (NON	I-INJURY)	
01/02	at New England															
01/09	Indianapolis															
TOTALS	5	3	21	7.0	8	0	1	4	4.0	4	0	1	2	2.0	2	0

INDIVIDUAL GAME-BY-GAME STATS: RECEIVING

RECEIV	ING:		MAR	VIN JONES	S JR.			LAVIS	A SHENA	JLT JR.			D	AN ARNOL	.D	
DATE	OPP.	NO.	YDS	AVG	LG	TD	NO.	YDS	AVG	LG	TD	NO.	YDS	AVG	LG	TD
09/12	at Houston	5	77	15.4	33	1	7	50	7.1	14	0			Panthers		
09/19	Denver	6	55	9.2	25t	1	2	-3	-1.5	5	0			Panthers		
09/26	Arizona	6	62	10.3	14	0	4	48	12.0	20	0			Panthers		
09/30	at Cincinnati	3	24	8.0	10	0	6	99	16.5	52	0	2	29	14.5	17	0
10/10	Tennessee	1	25	25.0	25	0	1	58	58.0	58	0	6	64	10.7	18	0
10/17	Miami	7	100	14.3	28t	1	6	54	9.0	12	0	2	27	13.5	19	0
10/31	at Seattle	5	35	7.0	13	0	2	13	6.5	7	0	8	68	8.5	11	0
11/07	Buffalo	3	21	7.0	12	0	4	24	6.0	9	0	4	60	15.0	28	0
11/14	at Indianapolis	2	35	17.5	23	0	3	15	5.0	6	0	5	67	13.4	24	0
11/21	San Francisco	4	52	13.0	22	0	5	50	10.0	16	0	0	0	0.0		0
11/28	Atlanta	4	43	10.8	21	0	5	33	6.6	24	0	1	9	9.0	9	0
12/05	at L.A. Rams	2	11	5.5	6	0	3	30	10.0	17	0		INJU	JRED RESE	ERVE	
12/12	at Tennessee	6	70	11.7	31	0	4	34	8.5	14	0		INJU	JRED RESE	RVE	
12/19	Houston	2	14	7.0	9	0	4	39	9.8	11	0		INJU	JRED RESI	RVE	
12/26	at N.Y. Jets	8	74	9.3	19	0		RES	ERVE/COV	ID-19		INJUREL) RESERVI	- DESIGN	ATED FOR	R RETURN
01/02	at New England															
01/09	Indianapolis															
TOTALS		64	698	10.9	33	3	56	544	9.7	58	0	28	324	11.6	28	0

RECEIV	'ING:		LAQU	ON TREAD	WELL			JAMES	O'SHAUGH	INESSY			JA	MAL AGNE	EW	
DATE	OPP.	NO.	YDS	AVG	LG	TD	NO.	YDS	AVG	LG	TD	NO.	YDS	AVG	LG	TD
09/12	at Houston		PRA	ACTICE SQ	UAD		6	48	8.0	22	0	0	0	0.0	-	0
09/19	Denver	0	0	0.0		0	1	24	24.0	24	0	0	0	0.0		0
09/26	Arizona		PRA	ACTICE SQ	UAD			INJU	JRED RESE	RVE		0	0	0.0	-	0
09/30	at Cincinnati		PRA	ACTICE SQ	UAD			INJU	JRED RESE	RVE		1	27	27.0	27	0
10/10	Tennessee		PRA	ACTICE SQ	UAD			INJU	JRED RESE	RVE		6	41	6.8	8	0
10/17	Miami		PRA	ACTICE SQ	UAD			INJU	JRED RESE	RVE		5	78	15.6	29	0
10/31	at Seattle		PRA	ACTICE SQ	UAD			INJU	JRED RESE	RVE		6	38	6.3	9t	1
11/07	Buffalo		PRA	ACTICE SQ	UAD			INJU	JRED RESE	RVE		3	27	9.0	23	0
11/14	at Indianapolis	1	18	18.0	18	0		INJU	JRED RESE	RVE		0	0	0.0	-	0
11/21	San Francisco	1	11	11.0	11	0	INJURE	D RESERVI	- DESIGN	ATED FOR	RETURN	3	18	6.0	8	0
11/28	Atlanta	4	53	13.3	20	0	3	29	9.7	21	0		INJU	JRED RESE	RVE	
12/05	at L.A. Rams	4	62	15.5	28	0	2	13	6.5	7	0		INJU	JRED RESE	RVE	
12/12	at Tennessee	4	68	17.0	41	0	4	21	5.3	7	0		INJU	JRED RESE	RVE	
12/19	Houston	6	57	9.5	21	0	4	60	15.0	30	0		INJU	JRED RESE	RVE	
12/26	at N.Y. Jets	4	54	13.5	20	0	4	49	12.3	22	0		INJU	JRED RESE	ERVE	
01/02	at New England															
01/09	Indianapolis															
TOTALS	5	24	323	13.5	41	0	24	244	10.2	30	0	24	229	9.5	29	1

RECEIV	ING:		JAM	IES ROBIN	SON			TA	VON AUST	ΓIN			D.	J CHARK J	IR.	
DATE	OPP.	NO.	YDS	AVG	LG	TD	NO.	YDS	AVG	LG	TD	NO.	YDS	AVG	LG	TD
09/12	at Houston	3	29	9.7	15	0		INJU	JRED RESE	RVE		3	86	28.7	41t	1
09/19	Denver	3	17	5.7	13	0		INJU	JRED RESE	RVE		1	19	19.0	19	0
09/26	Arizona	6	46	7.7	13	0		INJU	JRED RESE	ERVE		3	49	16.3	25	1
09/30	at Cincinnati	1	-2	-2.0	-2	0	1	8	8.0	8	0	0	0	0.0	-	0
10/10	Tennessee	1	-2	-2.0	-2	0	5	54	10.8	22	0		INJU	JRED RESE	ERVE	
10/17	Miami	3	28	9.3	11	0	0	0	0.0		0		INJU	JRED RESE	ERVE	
10/31	at Seattle	1	17	17.0	17	0	1	5	5.0	5	0		INJU	JRED RESE	ERVE	
11/07	Buffalo			INACTIVE			0	0	0.0		0		INJU	JRED RESE	ERVE	
11/14	at Indianapolis	4	27	6.8	9	0	0	0	0.0		0		INJU	JRED RESE	ERVE	
11/21	San Francisco	2	9	4.5	6	0	1	18	18.0	18	0		INJU	JRED RESE	ERVE	
11/28	Atlanta	3	29	9.7	26	0	2	21	10.5	14	1		INJU	JRED RESE	ERVE	
12/05	at L.A. Rams	1	11	11.0	11	0	1	9	9.0	9	0		INJU	JRED RESE	ERVE	
12/12	at Tennessee	0	0	0.0		0	3	17	5.7	7	0		INJU	JRED RESE	ERVE	
12/19	Houston	3	13	4.3	5	0	1	11	11.0	11	0		INJU	JRED RESE	ERVE	
12/26	at N.Y. Jets	0	0	0.0		0	6	68	11.3	25	0		INJU	JRED RESE	ERVE	
01/02	at New England															
01/09	Indianapolis															
TOTALS	5	31	222	7.2	26	0	21	211	10.0	25	1	7	154	22.0	41T	2

INDIVIDUAL GAME-BY-GAME STATS: RECEIVING

RECEIV	ING:		CHR	IS MANHE	RTZ			<u>C</u>	ARLOS HYD	<u>DE</u>			DARE	OGUNBO	WALE	
DATE	OPP.	NO.	YDS	AVG	LG	TD	NO.	YDS	AVG	LG	TD	NO.	YDS	AVG	LG	TD
09/12	at Houston	1	22	22.0	22t	1	2	14	7.0	9	0	0	0	0.0	-	0
09/19	Denver	0	0	0.0		0	0	0	0.0		0	0	0	0.0		0
09/26	Arizona	0	0	0.0		0	0	0	0.0		0	0	0	0.0	-	0
09/30	at Cincinnati	1	7	7.0	7	0			INACTIVE			0	0	0.0		0
10/10	Tennessee	0	0	0.0		0	0	0	0.0		0	1	19	19.0	19	0
10/17	Miami	1	11	11.0	11	0	0	0	0.0		0	0	0	0.0		0
10/31	at Seattle	0	0	0.0		0	6	40	6.7	9	0	1	9	9.0	9	0
11/07	Buffalo	1	9	9.0	9	0	1	6	6.0	6	0	1	4	4.0	4	0
11/14	at Indianapolis	0	0	0.0		0	1	0	0.0		0	0	0	0.0	-	0
11/21	San Francisco	0	0	0.0		0	0	0	0.0		0	0	0	0.0		0
11/28	Atlanta	1	11	11.0	11	0	0	0	0.0		0	0	0	0.0	-	0
12/05	at L.A. Rams	0	0	0.0		0	1	-1	-1.0	-1	0	0	0	0.0		0
12/12	at Tennessee	0	0	0.0		0	1	6	6.0	6	0	2	5	2.5	3	0
12/19	Houston	1	11	11.0	11	0			INACTIVE			1	5	5.0	5	0
12/26	at N.Y. Jets	0	0	0.0		0		INJU	JRED RESE	RVE		2	15	7.5	9	0
01/02	at New England															
01/09	Indianapolis															
TOTALS		6	71	11.8	22T	1	12	65	5.4	9	0	8	57	7.1	19	0

RECEIVING:			LU	JKE FARRE	LL			JAC	OB HOLLIS	STER			TYR	ои Јони	SON	
DATE OPP.		NO.	YDS	AVG	LG	TD	NO.	YDS	AVG	LG	TD	NO.	YDS	AVG	LG	TD
09/12 at Houston		0	0	0.0		0			INACTIVE			1	6	6.0	6	0
09/19 Denver		1	6	6.0	6	0			INACTIVE	•		0	0	0.0	-	0
09/26 Arizona		1	-1	-1.0	-1	0	2	15	7.5	9	0	0	0	0.0		0
09/30 at Cincinna	i	1	7	7.0	7	0	1	5	5.0	5	0	0	0	0.0	-	0
10/10 Tennessee		1	13	13.0	13	0	1	1	1.0	1t	1		DID NOT	PLAY (NON	I-INJURY)	
10/17 Miami		1	21	21.0	21	0	0	0	0.0		0			INACTIVE		
10/31 at Seattle		1	3	3.0	3	0			INACTIVE			1	10	10.0	10	0
11/07 Buffalo		0	0	0.0		0			INACTIVE				•	INACTIVE		
11/14 at Indianap	olis	0	0	0.0		0			INACTIVE	•				INACTIVE		
11/21 San Francis	со	0	0	0.0		0			INACTIVE	•			NO	T ON ROS	TER	
11/28 Atlanta				INACTIVE					INACTIVE				NO	T ON ROST	TER	
12/05 at L.A. Ram	s	0	0	0.0		0			INACTIVE	•			NO	T ON ROS	TER	
12/12 at Tenness	ee	0	0	0.0		0			INACTIVE				NO	T ON ROS	TER	
12/19 Houston				INACTIVE			0	0	0.0		0		NO	T ON ROS	TER	
12/26 at N.Y. Jets		0	0	0.0		0	2	20	10.0	11	0		NO	T ON ROS	TER	
01/02 at New Eng	land															
01/09 Indianapoli	5															
TOTALS		6	49	8.2	21	0	6	41	6.8	11	1	2	16	8.0	10	0

RECEIVII	NG:		JAY	DON MICK	ENS	
DATE	OPP.	NO.	YDS	AVG	LG	TD
09/12	at Houston			Buccaneers	3	
09/19	Denver		I	Buccaneers	5	
09/26	Arizona		I	Buccaneers	5	
09/30	at Cincinnati		ı	Buccaneers	5	
10/10	Tennessee		I	Buccaneers	5	
10/17	Miami		ı	Buccaneers	5	
10/31	at Seattle		I	Buccaneers	5	
11/07	Buffalo		ı	Buccaneers	5	
11/14	at Indianapolis		I	Buccaneers	5	
11/21	San Francisco		ı	Buccaneers	5	
11/28	Atlanta		ı	Buccaneers	5	
12/05	at L.A. Rams	2	10	5.0	12	0
12/12	at Tennessee	0	0	0.0		0
12/19	Houston	0	0	0.0	-	0
12/26	at N.Y. Jets	0	0	0.0		0
01/02	at New England					
01/09	Indianapolis					
TOTALS		2	10	5.0	12	0

INDIVIDUAL GAME-BY-GAME STATS: DEFENSIVE

						M	IYLES	JAC	K									AND	REW V	VING	ARD									DA	MIEN	WILS	ON				
DATE	OPP.	s	Α	TK	TFL	TFLY	SK :	KY	INT	FR	FF	PR	PD	s	A	TK	TFL	TFLY	SK	SKY	INT	FR	FF	PR	PD	s	Α	TK	TFL	TFLY	SK	SKY	INT	FR	FF	PR	PD
09/12	at Houston	6	3	9	1	4	0.0	0.0	0	0	0	0	0	4	1	5	0	0	0.0	0.0	0	0	0	0	0	1	6	7	0	0	0.0	0.0	0	0	0	0	0
09/19	Denver	3	3	6	0	0	0.0	0.0	0	0	0	0	0	5	3	8	1	1	1.0	1.0	0	0	0	1	0	2	3	5	0	0	0.0	0.0	0	0	0	0	0
09/26	Arizona	6	4	10	0	0	0.0	0.0	0	0	0	0	0	4	3	7	0	0	0.0	0.0	1	0	0	0	1	6	3	9	0	0	0.0	0.0	0	0	0	0	0
09/30	at Cincinnati	2	5	7	0	0	0.0	0.0	0	0	0	0	0	4	2	6	0	0	0.0	0.0	0	0	0	0	0	3	3	6	0	0	0.0	0.0	0	0	0	0	0
10/10	Tennessee	2	2	4	0	0	0.0	0.0	0	0	0	0	0	5	0	5	0	0	0.0	0.0	0	0	0	0	0	4	2	6	1	1	0.0	0.0	0	0	0	0	0
10/17	Miami						INAC7	IVE						5	2	7	1	1	0.0	0.0	0	0	0	0	0	9	3	12	0	0	0.0	0.0	0	0	0	0	0
10/31	at Seattle	5	3	8	1	0	0.0	0.0	0	0	0	0	0	0	2	2	0	0	0.0	0.0	0	0	0	0	0	4	3	7	0	0	0.0	0.0	0	0	0	0	0
11/07	Buffalo	5	2	7	1	1	0.0	0.0	0	0	0	1	0	2	0	2	0	0	0.0	0.0	0	0	0	0	0	5	2	7	0	0	0.0	0.0	0	0	0	1	1
11/14	at Indianapolis	4	0	4	0	0	0.0	0.0	0	0	0	1	0	2	1	3	0	0	0.0	0.0	0	0	0	0	0	2	2	4	0	0	0.0	0.0	0	0	0	0	0
11/21	San Francisco	5	7	12	0	0	0.0	0.0	0	0	0	0	0	4	3	7	0	0	0.0	0.0	0	0	0	0	0	4	4	8	2	8	1.0	6.0	0	0	0	1	0
11/28	Atlanta	4	4	8	0	0	0.0	0.0	0	0	0	0	0	5	0	5	0	0	0.0	0.0	0	0	0	0	0	2	0	2	0	0	0.0	0.0	0	0	0	0	0
12/05	at L.A. Rams	3	4	7	0	0	0.0	0.0	0	0	0	0	0	3	5	8	0	0	0.0	0.0	0	0	0	0	0	2	4	6	0	0	0.0	0.0	0	0	0	0	0
12/12	at Tennessee	6	3	9	0	0	0.0	0.0	0	0	0	0	0	5	3	8	0	0	0.0	0.0	0	0	0	0	0	6	4	10	2	12	1.0	7.0	0	0	0	1	0
12/19	Houston	5	1	6	0	0	0.0	0.0	0	0	0	0	0	5	4	9	0	0	0.0	0.0	0	0	0	0	0	2	2	4	0	0	0.0	0.0	0	0	0	1	0
12/26	at N.Y. Jets				•	RES	SERVE/	COVII	7-19					3	2	5	0	0	0.0	0.0	0	0	0	0	0	2	2	4	0	0	0.0	0.0	0	0	0	0	1
01/02	at New England																			·									•								
01/09	Indianapolis																																				
TOTALS		56	41	97	3	5	0.0	0.0	0	0	0	2	0	56	31	87	2	2	1.0	1.0	1	0	0	1	1	54	43	97	5	21	2.0	13.0	0	0	0	4	2

						AVC	HAWN JE	MINIE	ıc								TVC	ON CAME	DELI										IOCH	ALLEN	vi.				
					_																														
DATE	OPP.	S	А	TK	TFL	TFLY	SK SKY	INT	FR	FF	PR	PD	S	А	TK	TFL	TFLY	SK SKY	INT	FR	FF	PR	PD	S	A	TK	TFL	TFLY		SKY	INT	FR	FF	PR	÷Ю
09/12	at Houston	6	0	6	1	0	0.0 0.0	0	0	0	1	1	2	0	2	0	0	0.0 0.0	0	0	0	0	0	3	2	5	1	2	1.0	2.0	0	0	0	2	0
09/19	Denver	6	0	6	0	0	0.0 0.0	0	0	0	0	1	2	1	3	0	0	0.0 0.0	0	0	0	0	1	1	2	3	1	16	1.0	16.0	0	0	0	1	0
09/26	Arizona	2	0	2	0	0	0.0 0.0	0	0	0	0	0	6	2	8	0	0	0.0 0.0	0	0	0	0	1	0	1	1	0	0	0.0	0.0	0	0	0	0	0
09/30	at Cincinnati	3	4	7	0	0	0.0 0.0	0	0	0	0	0	4	5	9	1	2	0.0 0.0	0	0	0	0	0	1	1	2	0	0	0.0	0.0	0	0	0	0	1
10/10	Tennessee	4	1	5	0	0	0.0 0.0	0	0	0	0	0				•		INACTIVE						5	2	7	0	0	0.5	0.0	0	0	0	2	1
10/17	Miami	6	3	9	0	0	0.0 0.0	0	0	0	0	1						INACTIVE						4	3	7	0	0	0.0	0.0	0	0	0	1	1
10/31	at Seattle	4	2	6	0	0	0.0 0.0	0	0	0	0	0	3	1	4	0	0	0.0 0.0	0	0	0	0	1	5	1	6	4	31	2.0	24.0	0	0	0	2	0
11/07	Buffalo	2	0	2	0	0	0.0 0.0	0	0	0	0	0	4	1	5	0	0	0.0 0.0	0	0	0	0	0	8	0	8	2	13	1.0	10.0	1	1	0	1	1
11/14	at Indianapolis	4	2	6	0	0	0.0 0.0	0	0	0	0	0	4	1	5	0	0	0.0 0.0	0	0	0	0	1	2	0	2	0	0	0.0	0.0	0	0	0	3	0
11/21	San Francisco	2	0	2	0	0	0.0 0.0	0	0	0	0	0	3	0	3	0	0	0.0 0.0	0	0	0	0	0	4	6	10	1	0	0.0	0.0	0	0	1	0	0
11/28	Atlanta	5	1	6	0	0	0.0 0.0	0	0	0	0	0	2	1	3	0	0	0.0 0.0	1	0	0	0	3	2	1	3	0	0	0.0	0.0	0	0	0	0	0
12/05	at L.A. Rams	2	4	6	0	0	0.0 0.0	0	0	0	0	0	2	2	4	0	0	0.0 0.0	0	0	0	0	0	0	2	2	0	0	0.0	0.0	0	0	0	0	0
12/12	at Tennessee	3	0	3	0	0	0.0 0.0	0	0	0	0	0	2	2	4	0	0	0.0 0.0	0	0	0	0	0	2	0	2	0	0	0.0	0.0	0	0	0	0	0
12/19	Houston	0	0	0	0	0	0.0 0.0	0	0	0	0	0	3	1	4	0	0	0.0 0.0	1	0	0	0	2	2	0	2	0	0	0.0	0.0	0	0	0	0	0
12/26	at N.Y. Jets					INJ	URED RESE	RVE					4	3	7	0	0	0.0 0.0	0	0	0	0	0					RES	SERVE;	/covid)-19				
01/02	at New England																																		
01/09	Indianapolis																																		
TOTALS		49	17	66	1	0	0.0 0.0	0	0	0	1	3	41	20	61	1	2	0.0 0.0	2	0	0	0	9	39	21	60	9	62	5.5	52.0	1	1	1	12	4

							SUDA	r FOR	n									SHA	QUILI	GRI	FFIN									МΔΙ	COM BR	nwn				
DATE	OPP.	s	A	TK	TFL	TFLY		SKY	INT	FR	FF	PR	PD	s	Α	TK		TFLY		SKY	INT	FR	FF	PR	PD	s	A	TK	TFL	TFLY	SK SKY	INT	FR	FF	PR	PD
09/12	at Houston	2	1	3	0	0	0.0	0.0	0	0	0	0	0	3	1	4	0	0	0.0	0.0	0	0	0	0	1	4	3	7	0	0	0.0 0.0	0	0	0	0	0
09/19	Denver	3	0	3	0	0	0.0	0.0	0	0	0	0	0	3	2	5	0	0	0.0	0.0	0	0	0	0	1	0	1	1	0	0	0.0 0.0	0	0	0	1	0
09/26	Arizona	3	0	3	0	0	0.0	0.0	0	0	0	0	0	5	1	6	0	0	0.0	0.0	0	0	0	0	0	1	1	2	0	0	0.0 0.0	0	0	0	0	0
09/30	at Cincinnati	0	1	1	0	0	0.0	0.0	0	0	0	0	0	4	0	4	0	0	0.0	0.0	0	0	0	0	1	1	3	4	0	0	0.0 0.0	0	0	0	0	0
10/10	Tennessee	0	0	0	0	0	0.0	0.0	0	0	0	0	0	2	1	3	0	0	0.0	0.0	0	0	0	0	1	2	0	2	0	0	0.0 0.0	0	0	0	0	0
10/17	Miami	3	0	3	0	0	0.0	0.0	0	0	0	0	0	4	0	4	0	0	0.0	0.0	0	0	0	0	0	1	2	3	0	0	0.0 0.0	0	0	0	0	0
10/31	at Seattle	3	2	5	0	0	0.0	0.0	0	0	0	0	0	1	2	3	0	0	0.0	0.0	0	0	0	0	0	3	3	6	0	0	0.0 0.0	0	0	0	0	0
11/07	Buffalo	6	1	7	0	0	0.0	0.0	1	0	0	0	3	2	1	3	0	0	0.0	0.0	0	0	1	0	0	1	1	2	0	0	0.0 0.0	0	0	0	0	0
11/14	at Indianapolis	3	1	4	0	0	0.0	0.0	0	0	0	0	0	3	0	3	0	0	0.0	0.0	0	0	0	0	1	4	2	6	2	1	0.0 0.0	0	0	0	0	0
11/21	San Francisco	2	2	4	0	0	0.0	0.0	0	0	0	0	0	0	1	1	0	0	0.0	0.0	0	0	0	1	0	1	2	3	0	0	0.0 0.0	0	0	0	0	0
11/28	Atlanta	3	1	4	0	0	0.0	0.0	0	0	0	1	0						INAC	TIVE						3	2	5	0	0	0.0 0.0	0	0	0	0	0
12/05	at L.A. Rams	3	3	6	1	1	0.5	2.5	0	0	0	1	0						INAC	TIVE						1	1	2	0	0	0.0 0.0	0	0	0	0	0
12/12	at Tennessee	2	1	3	0	0	0.0	0.0	0	0	0	0	0	4	0	4	0	0	0.0	0.0	0	0	0	1	0	2	2	4	0	0	0.0 0.0	0	0	0	0	0
12/19	Houston	3	0	3	0	0	0.0	0.0	0	0	0	0	0	4	1	5	0	0	0.0	0.0	0	0	0	0	0	2	2	4	1	3	1.0 3.0	0	0	0	1	1
12/26	at N.Y. Jets	1	0	1	0	0	0.0	0.0	0	0	0	0	0	0	0	0	0	0	0.0	0.0	0	0	0	0	1	2	1	3	0	0	0.0 0.0	0	0	0	0	0
01/02	at New England																																			
01/09	Indianapolis																																			
TOTALS		37	13	50	1	1	0.5	2.5	1	0	0	2	3	35	10	45	0	0	0.0	0.0	0	0	1	2	6	28	26	54	3	4	1.0 3.0	0	0	0	2	1

INDIVIDUAL GAME-BY-GAME STATS: DEFENSIVE

						DAV	NUA	NE SM	ООТ									DAV	ON H	AMIL	TON									K'LA\	ON (CHAIS	SSON	1			
DATE	OPP.	s	A	TK	TFL	TFLY	SK	SKY	INT	FR	FF	PR	PD	s	Α	TK	TFL	TFLY	SK	SKY	INT	FR	FF	PR	PD	s	Α	ΤK	TFL	TFLY	SK	SKY	INT	FR	FF	PR	PD
09/12	at Houston	0	0	0	0	0	0.0	0.0	0	0	0	0	0	0	4	4	0	0	0.0	0.0	0	0	0	0	0	1	1	2	0	0	0.0	0.0	0	0	0	0	0
09/19	Denver	0	1	1	0	0	0.0	0.0	0	0	0	2	0	3	2	5	0	0	0.0	0.0	0	0	0	0	0	1	2	3	0	0	0.0	0.0	0	0	0	0	0
09/26	Arizona	2	0	2	0	0	0.0	0.0	0	0	0	0	1	0	1	1	0	0	0.0	0.0	0	0	0	0	0	2	1	3	0	0	0.0	0.0	0	0	0	0	0
09/30	at Cincinnati	0	0	0	0	0	0.0	0.0	0	0	0	1	0	2	1	3	0	0	0.0	0.0	0	0	0	0	0	1	0	1	0	0	0.0	0.0	0	0	0	1	0
10/10	Tennessee	2	1	3	1	11	1.5	11.0	0	0	0	3	0	4	3	7	0	0	0.0	0.0	0	0	0	0	1	3	3	6	2	4	1.0	2.0	0	0	0	3	0
10/17	Miami	0	2	2	0	0	0.0	0.0	0	0	0	1	0	0	0	0	0	0	0.0	0.0	0	0	0	0	0	0	0	0	0	0	0.0	0.0	0	0	0	0	0
10/31	at Seattle	2	1	3	2	13	1.0	11.0	0	0	0	1	0	0	1	1	0	0	0.0	0.0	0	0	0	0	0	0	2	2	0	0	0.0	0.0	0	0	0	0	0
11/07	Buffalo	3	0	3	1	9	1.0	9.0	0	0	1	2	0	0	1	1	0	0	0.0	0.0	0	0	0	0	0	0	1	1	0	0	0.0	0.0	0	0	0	0	0
11/14	at Indianapolis	3	2	5	0	0	0.0	0.0	0	0	0	0	0	2	0	2	1	12	1.0	12.0	0	0	0	1	0	2	0	2	0	0	0.0	0.0	0	0	0	0	0
11/21	San Francisco	0	0	0	0	0	0.0	0.0	0	0	0	0	0	0	2	2	0	0	0.0	0.0	0	0	0	0	0	3	1	4	0	0	0.0	0.0	0	0	0	0	0
11/28	Atlanta	0	0	0	0	0	0.0	0.0	0	0	0	0	0	0	0	0	0	0	0.0	0.0	0	0	0	1	0	0	0	0	0	0	0.0	0.0	0	0	0	0	0
12/05	at L.A. Rams	3	2	5	0	0	0.5	2.5	0	0	0	1	1						INAC	TIVE						1	0	1	0	0	0.0	0.0	0	0	0	0	0
12/12	at Tennessee	2	0	2	1	7	1.0	7.0	0	0	0	3	0	3	1	4	0	0	0.0	0.0	0	0	0	0	0	2	0	2	1	1	0.0	0.0	0	0	0	0	0
12/19	Houston	1	4	5	0	0	0.0	0.0	0	0	0	0	0	3	0	3	1	1	0.0	0.0	0	0	0	0	1	2	0	2	0	0	0.0	0.0	0	0	0	0	0
12/26	at N.Y. Jets	3	1	4	1	0	0.0	0.0	0	0	0	1	0	3	2	5	0	0	0.0	0.0	0	0	0	0	0	2	0	2	0	0	0.0	0.0	0	0	0	0	0
01/02	at New England																																				
01/09	Indianapolis																																				
TOTALS		21	14	35	6	40	5.0	40.5	0	0	1	15	2	20	18	38	2	13	1.0	12. 0	0	0	0	2	2	20	11	31	3	5	1.0	2.0	0	0	0	4	0

					RO	Y RC	BER	TSON-	HAR	RIS								NE	VIN LA	WS	ON									A	DAM	GOTS	<u>IS</u>				
DATE	OPP.	s	Α	TK	TFL	TFLY	SK	SKY	INT	FR	FF	PR	PD	s	Α	ΤK	TFL	TFLY	SK S	KY	INT	FR	FF	PR	PD	s	Α	TK	TFL	TFLY	SK	SKY	INT	FR	FF	PR	PD
09/12	at Houston	2	3	5	0	0	0.0	0.0	0	0	0	1	0						Raide	ers											INA	CTIVE					
09/19	Denver	2	0	2	0	0	0.0	0.0	0	0	0	0	0						Raide	rs						2	0	2	1	9	1.0	9.0	0	0	0	2	0
09/26	Arizona						INA	CTIVE						0	0	0	0	0	0.0	0.0	0	0	0	0	0	2	2	4	1	3	0.0	0.0	0	0	0	0	0
09/30	at Cincinnati						INA	CTIVE											INACT	IVE						2	1	3	1	6	1.0	6.0	0	0	0	1	0
10/10	Tennessee						INA	CTIVE						0	0	0	0	0	0.0	0.0	0	0	0	0	0	1	0	1	0	0	0.0	0.0	0	0	0	0	0
10/17	Miami	0	1	1	0	0	0.0	0.0	0	0	0	0	0	3	2	5	0	0	0.0	0.0	1	0	0	0	2	0	0	0	0	0	0.0	0.0	0	0	0	0	0
10/31	at Seattle	0	1	1	0	0	0.0	0.0	0	0	0	0	0	0	0	0	0	0	0.0	0.0	0	0	0	0	0	0	0	0	0	0	0.0	0.0	0	0	0	0	0
11/07	Buffalo	2	0	2	0	0	0.0	0.0	0	0	0	0	0	1	1	2	0	0	0.0	0.0	0	0	0	0	0	0	0	0	0	0	0.0	0.0	0	0	0	1	0
11/14	at Indianapolis	2	0	2	0	0	0.0	0.0	0	0	0	0	1	0	0	0	0	0	0.0	0.0	0	0	0	0	0	2	0	2	0	0	0.0	0.0	0	0	0	1	0
11/21	San Francisco	2	2	4	1	8	1.0	8.0	0	0	0	2	0	3	0	3	0	0	0.0	0.0	0	0	0	0	0	0	0	0	0	0	0.0	0.0	0	0	0	0	0
11/28	Atlanta	2	0	2	1	7	1.0	7.0	0	0	0	1	0	3	3	6	0	0	0.0	0.0	0	0	0	0	1	2	1	3	1	2	0.0	0.0	0	0	0	0	0
12/05	at L.A. Rams	0	1	1	0	0	0.0	0.0	0	0	0	0	0	7	0	7	0	0	0.0	0.0	0	0	0	0	0	1	1	2	1	2	0.0	0.0	0	0	0	0	0
12/12	at Tennessee	4	1	5	2	8	1.0	8.0	0	0	0	2	0	0	0	0	0	0	0.0	0.0	0	0	0	0	0	0	1	1	0	0	0.0	0.0	0	0	0	1	0
12/19	Houston	2	3	5	0	0	0.0	0.0	0	0	0	0	0						INACT	IVE						2	0	2	0	0	0.0	0.0	0	0	0	0	0
12/26	at N.Y. Jets	1	3	4	0	0	0.0	0.0	0	0	0	0	1	1	1	2	0	0	0.0	0.0	0	0	0	0	0	1	0	1	0	0	0.0	0.0	0	0	0	0	0
01/02	at New England																			•																	
01/09	Indianapolis																																				
TOTALS		19	15	34	4	23	3.0	23.	0	0	0	6	2	18	7	25	0	0	0.0	0.0	1	0	0	0	3	15	6	21	5	22	2.0	15.0	0	0	0	6	0
								0																													

						I	<u>RE</u>	<u>HERND</u>	<u>0N</u>									<u>T</u>	AVEN	BRY/	<u>IN</u>								SH.	<u>AQUI</u>	LLE (<u>luar</u>	TERN	<u>IAN</u>			
DATE	OPP.	S	A	TK	TFL	TFL	' S	SK SKY	INT	FR	FF	PR	PD	S	Α	TK	TFL	TFLY	SK	SKY	INT	FR	FF	PR	PD	s	Α	TK	TFL	TFLY	SK	SKY	INT	FR	FF	PR	PD
09/12	at Houston						11	VACTIVE						2	0	2	0	0	0.0	0.0	0	0	0	1	0	0	2	2	0	0	0.0	0.0	0	0	0	0	0
09/19	Denver						11	VACTIVE						0	2	2	0	0	0.0	0.0	0	0	0	0	0	2	2	4	1	1	0.0	0.0	0	0	0	0	0
09/26	Arizona						11	VACTIVE						2	0	2	1	1	0.0	0.0	0	0	0	0	0	0	0	0	0	0	0.0	0.0	0	0	0	0	0
09/30	at Cincinnati	5	0	5	0	0	0	.0 0.0	0	0	0	0	0	0	0	0	0	0	0.0	0.0	0	0	0	0	0	0	0	0	0	0	0.0	0.0	0	0	0	0	0
10/10	Tennessee	2	1	3	0	0	0	.0 0.0	0	0	0	0	0	0	0	0	0	0	0.0	0.0	0	0	0	0	0	1	1	2	0	0	0.0	0.0	0	0	0	0	0
10/17	Miami	3	2	5	1	0	0	.0 0.0	0	0	0	0	0						INA	CTIVE						0	1	1	0	0	0.0	0.0	0	0	0	0	0
10/31	at Seattle	0	0	0	0	0	0	.0 0.0	0	0	0	0	0	0	1	1	0	0	0.0	0.0	0	0	0	0	0	0	0	0	0	0	0.0	0.0	0	0	0	0	0
11/07	Buffalo						11	VACTIVE				•		2	0	2	2	16	2.0	16.0	0	0	0	2	0	0	0	0	0	0	0.0	0.0	0	0	0	0	0
11/14	at Indianapolis						11	VACTIVE						1	0	1	1	3	0.0	0.0	0	0	0	2	0	0	0	0	0	0	0.0	0.0	0	0	0	0	0
11/21	San Francisco						11	VACTIVE						0	0	0	0	0	0.0	0.0	0	0	0	0	0	0	0	0	0	0	0.0	0.0	0	0	0	0	0
11/28	Atlanta	0	0	0	0	0	0	.0 0.0	0	0	0	0	0	0	1	1	0	0	0.0	0.0	0	0	0	1	0	3	2	5	0	0	0.0	0.0	0	0	0	0	0
12/05	at L.A. Rams	0	0	0	0	0	0	.0 0.0	0	0	0	0	0	1	1	2	0	0	0.0	0.0	0	0	0	0	0	1	0	1	0	0	0.0	0.0	0	0	0	0	0
12/12	at Tennessee						11	VACTIVE				Ċ		1	0	1	0	0	0.0	0.0	0	0	0	1	0	0	0	0	0	0	0.0	0.0	0	0	0	0	0
12/19	Houston	0	0	0	0	0	0	.0 0.0	0	0	0	0	0	0	0	0	0	0	0.0	0.0	0	0	0	1	0	0	0	0	0	0	0.0	0.0	0	0	0	0	0
12/26	at N.Y. Jets				D	ID NO	T PL	AY (NON	-INJU	IRY)				0	0	0	0	0	0.0	0.0	0	0	0	0	0	2	2	4	0	0	0.0	0.0	0	0	0	0	0
01/02	at New England																•																				П
01/09	Indianapolis																																				
TOTALS		10	3	13	1	0	0	.0 0.0	0	0	0	0	0	9	5	14	4	20	2.0	16.0	0	0	0	8	0	9	10	19	1	1	0.0	0.0	0	0	0	0	0

INDIVIDUAL GAME-BY-GAME STATS: DEFENSIVE

							JIHA	AD WAR	D									A	NDRE	CISO	co									CHAF	PELLE	RUS	SELL				
DATE	OPP.	s	Α	TK	TFL	TFLY	S	K SKY	INT	FR	FF	PR	PD	s	Α	TK	TFL	TFLY	SK	SKY	INT	FR	FF	PR	PD	s	Α	TK	TFL	TFLY	SK S	KY	INT	FR	FF	PR	PD
09/12	at Houston	2	2	4	0	0	0.	0.0	0	0	0	1	0	1	0	1	0	0	0.0	0.0	0	0	0	0	0	0	0	0	0	0	0.0	0.0	0	0	0	0	0
09/19	Denver	0	2	2	0	0	0.	0.0	0	0	0	1	0	1	0	1	0	0	0.0	0.0	0	0	0	0	0	0	0	0	0	0	0.0	0.0	0	0	0	0	0
09/26	Arizona	1	1	2	1	2	0.	0.0	0	0	0	1	0	0	0	0	0	0	0.0	0.0	0	0	0	0	0	0	0	0	0	0	0.0	0.0	0	0	0	0	0
09/30	at Cincinnati	1	1	2	0	0	0.	0.0	0	0	0	0	0	0	0	0	0	0	0.0	0.0	0	0	0	0	0	0	0	0	0	0	0.0	0.0	0	0	0	0	0
10/10	Tennessee	1	2	3	0	0	0.	0.0	0	0	0	0	0	0	0	0	0	0	0.0	0.0	0	0	0	0	0	0	0	0	0	0	0.0	0.0	0	0	0	0	0
10/17	Miami	0	1	1	0	0	0.	0.0	0	0	0	1	0	0	0	0	0	0	0.0	0.0	0	0	0	0	0	2	2	4	0	0	0.0	0.0	0	0	0	0	0
10/31	at Seattle	0	1	1	0	0	0.	0.0	0	0	0	0	0	0	0	0	0	0	0.0	0.0	0	0	0	0	0	0	0	0	0	0	0.0	0.0	0	0	0	0	0
11/07	Buffalo	0	0	0	0	0	0.	0.0	0	0	0	0	0	0	0	0	0	0	0.0	0.0	0	0	0	0	0	0	0	0	0	0	0.0	0.0	0	0	0	0	0
11/14	at Indianapolis	0	1	1	0	0	0.	0.0	0	0	0	0	0	0	0	0	0	0	0.0	0.0	0	0	0	0	0	0	0	0	0	0	0.0	0.0	0	0	0	0	0
11/21	San Francisco	0	1	1	0	0	0.	0.0	0	0	0	0	0	3	0	3	0	0	0.0	0.0	0	0	0	0	0	0	1	1	0	0	0.0	0.0	0	0	0	0	0
11/28	Atlanta	0	2	2	0	0	0.	0.0	0	0	0	0	0	0	0	0	0	0	0.0	0.0	0	0	0	0	0	0	0	0	0	0	0.0	0.0	0	0	0	0	0
12/05	at L.A. Rams	1	1	2	0	0	0.	0.0	0	0	0	0	0	1	0	1	0	0	0.0	0.0	0	0	0	0	0	1	1	2	0	0	0.0	0.0	0	0	0	0	0
12/12	at Tennessee	1	0	1	1	8	1.	0.8 0	0	0	0	1	0	0	0	0	0	0	0.0	0.0	0	0	0	0	0	0	0	0	0	0	0.0	0.0	0	0	0	0	0
12/19	Houston	0	0	0	0	0	0.	0.0	0	0	0	0	0	1	0	1	0	0	0.0	0.0	0	0	0	0	0	0	0	0	0	0	0.0	0.0	0	0	0	0	0
12/26	at N.Y. Jets	2	3	5	1	2	1.	0 2.0	0	0	0	1	0	2	2	4	0	0	0.0	0.0	0	0	0	0	1	5	2	7	0	0	0.0	0.0	0	0	0	0	0
01/02	at New England				•							•												•													
01/09	Indianapolis																																				
TOTALS		9	18	3 27	3	12	2.	0 10.0	0	0	0	6	0	9	2	11	0	0	0.0	0.0	0	0	0	0	1	8	6	14	0	0	0.0	0.0	0	0	0	0	0
						CHR	is c	LAYBR	nnk	•								DΔI	VIFI '	THON	/AS									CI	HEND	FRS	ON				

		CHRIS CLAYBROOKS													DANIEL THOMAS													CJ HENDERSON											
DATE	OPP.	s	Α	TK	TFL	TFLY	SK SKY	(IN	r FR	FF	PR	PD	s	Α	TK	TFL	TFLY	SK S	KY	INT	FR	FF	PR	PD	s	Α	TK	TFL	TFLY	SK	SKY	INT	FR	FF	PR	PD			
09/12	at Houston	0 1 1 0 0 0.0 0.0 0 0 0 0 0												INACTIVE											3	1	4	0	0	0.0	0.0	0	0	0	0	0			
09/19	Denver	2	2	4	0	0	0.0 0.0	0	0	0	0	0	0	0	0	0	0	0.0	0.0	0	0	0	0	0	3	1	4	1	0	0.0	0.0	0	0	0	0	0			
09/26	Arizona	1	3	4	0	0	0.0 0.0	0	0	0	0	0	0	0	0	0	0	0.0	0.0	0	0	0	0	0	ON INACTIVE LIST														
09/30	at Cincinnati	0	0	0	0	0	0.0 0.0	0	0	0	0	0	0	0	0	0	0	0.0	0.0	0	0	0	0	0	Panthers														
10/10	Tennessee	2	0	2	0	0	0.0 0.0	0	0	0	0	0	0	0	0	0	0	0.0	0.0	0	0	0	0	0	Panthers														
10/17	Miami	0	0	0	0	0	0.0 0.0	0	0	0	0	0	0	0	0	0	0	0.0	0.0	0	0	0	0	0	Panthers														
10/31	at Seattle						INACTIVE	=			•		0	0	0	0	0	0.0	0.0	0	0	0	0	0		Panthers													
11/07	Buffalo	0	0	0	0	0	0.0 0.0	0	0	0	0	0	0	0	0	0	0	0.0	0.0	0	0	0	0	0	NOT ON ROSTER														
11/14	at Indianapolis	0	0	0	0	0	0.0 0.0	0	0	0	0	0	0	0	0	0	0	0.0	0.0	0	0	0	0	0		Panthers													
11/21	San Francisco	0	0	0	0	0	0.0 0.0	0	0	0	0	0	2	2	4	0	0	0.0	0.0	0	0	0	0	0						Par	thers								
11/28	Atlanta	0	0	0	0	0	0.0 0.0	0	0	0	0	0	0	0	0	0	0	0.0	0.0	0	0	0	0	0						Par	thers								
12/05	at L.A. Rams	2	0	2	0	0	0.0 0.0	0	0	0	0	0	0	0	0	0	0	0.0	0.0	0	0	0	0	0						Par	thers								
12/12	at Tennessee	0	0	0	0	0	0.0 0.0	0	0	0	0	0	0	0	0	0	0	0.0	0.0	0	0	0	0	0						Par	thers								
12/19	Houston	0	0	0	0	0	0.0 0.0	0	0	0	0	0	1	1	2	0	0	0.0	0.0	0	0	0	0	0						Par	thers								
12/26	at N.Y. Jets	0	0	0	0	0	0.0 0.0	0	0	0	0	0	4	2	6	0	0	0.0	0.0	0	0	0	0	0						Par	thers								
01/02	at New England																																						
01/09	Indianapolis																																						
TOTALS		7	6	13	Π	Π	0.0 0.0	1	Ω	Π	Π	Ω	7	5	12	Π	Π	0.0 0	1.0	Π	n	n	Π	Π	6	2	8	1	Π.	0.0	0.0	Π	Π	Π	n	n			

		LERENTEE MCCRAY													DAKOTA ALLEN													JAY TUFELE											
DATE	OPP.	s	А	TK		TFLY			INT	FR	FF	PR	PD	s	Α	TK	TFL	TFLY		SKY	INT	FR	FF	PR	PD	s	Α	TK	TFL	_				FR	FF	PR	PD		
09/12	at Houston	0	1	1	0	0	0.0	0.0	0	0	0	0	0	0	1	1	0	0	0.0	0.0	0	0	0	0	0						INA	CTIVE							
09/19	Denver	INACTIVE													0	0	0	0	0.0	0.0	0	0	0	0	0						INA	CTIVE							
09/26	Arizona	0	0 0 0 0 0.0 0.0 0.0 0 0 0 0 0 0 0 0 0 0															0	0					INACTIVE															
09/30	at Cincinnati	0	0	0	0	0	0.0	0.0	0	0	0	0	0	0	0	0	0	0	0.0	0.0	0	0	0	0	0	INACTIVE													
10/10	Tennessee	INACTIVE												0	1	1	0	0	0.0	0.0	0	0	0	0	0	0	0	0	0	0	0.0	0.0	0	0	0	0	0		
10/17	Miami	0	0	0	0	0	0.0	0.0	0	0	0	0	0	1	2	3	0	0	0.0	0.0	0	0	1	0	0	DID NOT PLAY (NON-INJURY)											\Box		
10/31	at Seattle	0	0	0	0	0	0.0	0.0	0	0	0	0	0	0	0	0	0	0	0.0	0.0	0	0	0	0	0	INJURED RESERVE													
11/07	Buffalo	0	0	0	0	0	0.0	0.0	0	0	0	0	0	0	0	0	0	0	0.0	0.0	0	0	0	0	0	INJURED RESERVE													
11/14	at Indianapolis	1	0	1	0	0	0.0	0.0	0	0	0	0	0	0	0	0	0	0	0.0	0.0	0	0	0	0	0	INJURED RESERVE													
11/21	San Francisco	1	0	1	1	1	0.0	0.0	0	0	0	0	0						INAC	TIVE							INJURED RESERVE												
11/28	Atlanta	1	0	1	0	0	0.0	0.0	0	0	0	0	0		INACTIVE											INJURED RESERVE - DESIGNATED FOR RETURN													
12/05	at L.A. Rams	1	0	1	0	0	0.0	0.0	0	0	0	0	0	0	0	0	0	0	0.0	0.0	0	0	0	0	0	0	1	1	0	0	0.0	0.0	0	0	0	0	0		
12/12	at Tennessee	0	1	1	0	0	0.0	0.0	0	0	0	0	0	0	0	0	0	0	0.0	0.0	0	0	0	0	0		INACTIVE												
12/19	Houston	0	0	0	0	0	0.0	0.0	0	0	0	0	0	0	0 0 0 0 0 0.0 0.0 0 0 0 0 0 0 INACTIVE																								
12/26	at N.Y. Jets	ON INACTIVE LIST												0	0	0	0	0	0.0	0.0	0	0	0	0	0	0	0	0	0	0	0.0	0.0	0	0	0	0	0		
01/02	at New England																																						
01/09	Indianapolis																																						
TOTALS		4	2	6	1	1	0.0	0.0	0	0	0	0	0	1	4	5	0	0	0.0	0.0	0	0	1	0	0	0	1	1	0	0	0.0	0.0	0	0	0	0	0		

GAME-BY-GAME TEAM OFFENSE

			2021	REGIII	AR SEA	SON I	AGUARS	GAME-I	RY-GAN	IE OEFEI	NSF							
	09/12	09/19	09/26	09/30	10/10	10/17	10/31	11/07	11/14	11/21	11/28	12/05	12/12	12/19	12/26	01/02	01/09	
	@	D.E	4.50	@	T =::		@	DI I	@	0.5	,	@	@	110	@	@	1415	T
FIRST DOMAIS	HOU	DEN	ARI	CIN	TEN	MIA	SEA	BUF	IND	SF	ATL	LAR	TEN	HOU	NYJ	NE	IND	Totals
FIRST DOWNS Total	20	12	20	21	24	21	20	16	15	14	20	14	9	21	27			274
Rushing	5	3	9	12	9	4	20	5	6	5	7	3	0	6	8			84
Passing	13	6	10	8	12	16	17	5	7	8	13	7	9	12	16			159
Penalty	2	3	1	1	3	1	1	6	2	1	0	4	Ó	3	3			31
THIRD DOWNS			•			· ·	-	-		•								
Attempts	11	11	11	12	10	12	14	13	15	11	16	12	13	14	13			188
Converted	3	4	2	6	3	3	5	2	5	5	9	5	5	3	6			66
Percentage	27.3%	36.4%	18.2%	50.0%	30.0%	25.0%	35.7%	15.4%	33.3%	45.5%	56.3%	41.7%	38.5%	21.4%	46.2%			35.1%
FOURTH DOWNS																		
Attempts	1	1	1	2	3	3	4	2	0	1	2	2	2	3	3			30
Converted	1	1	1	1	1	2	1	2	0	1	0	1	1	2	2			17
Percentage	100.0%	100.0%	100.0%	50.0%	33.3%	66.7%	25.0%	100.0%	0	100.0%	0.0%	50.0%	50.0%	66.7%	66.7%			56.7%
TOT. OFFENSE																		
Net Yards	395	189	361	341	454	396	309	218	331	200	357	197	192	296	384			4,620
Plays	68	50	66	55	66	62	74	57	62	44	71	55	51	66	71			918
Avg./Play	5.8	3.8	5.5	6.2	6.9	6.4	4.2	3.8	5.3	4.5	5.0	3.6	3.8	4.5	5.4			5.0
RUSHING																		
Net Yards	76	75	159	139	198	84	82	79	179	54	141	61	8	107	132			1,574
Rush. Att.	16	16	29	30	31	19	19	27	24	16	28	25	8	25	31			344
Avg./Att.	4.8	4.7	5.5	4.6	6.4	4.4	4.3	2.9	7.5	3.4	5.0	2.4	1.0	4.3	4.3			4.6
PASSING																		
Net Yards	319	114	202	202	256	312	227	139	152	146	216	136	184	189	252			3,046
Attempts	51	33	34	24	33	41	54	28	35	25	42	28	40	38	39			545
Completions	28	14	22	17	23	25	32	17	16	16	23	16	24	22	26			321
Intercepted	3	2	2	0	1	0	1	0	0	0	1	0	4	0	0			14
Gross Yards	332	118	219	204	273	319	238	151	162	158	228	145	221	210	280			3,258
Sacked	1.0	1.0	3.0	1.0	2.0	2.0	1.0	2.0	3.0	3.0	1.0	2.0	3.0	3.0	1.0			29.0
Yards Lost	13	4	17	2	17	7	11	12	10	12	12	9	37	21	28			212
<u>ADVANCES</u>																		
Rushes	16	16	29	30	31	19	19	27	24	16	28	25	8	25	31			344
Completions	28	14	22	17	23	25	32	17	16	16	23	16	24	22	26			321
Totals	44	30	51	47	54	44	51	44	40	32	51	41	32	47	57			665
Total Drives	14	10	12	8	11	11	11	10	13	7	10	11	11	11	9			159
<u>PENALTIES</u>		_		_		_		_	_	_		_			_			
Number	10	7	4	2	4	8	12	8	8	8	6	3	9	4	2			95
Yards	82	70	40	10	33	54	93	54	79	56	43	39	79	40	10			782
FUMBLES																		
Number	1	0	4	1	1	1	0	1	2	2	3	3	0	0	2			21
Lost	0	0	2	0	1	1	0	1	1	2	1	2	0	0	1			12
PUNTING																		
Yards	297	227	289	183	80	152	195	180	332	193	130	247	225	237	59			3,026
Punts	6	4	6	4	2	4	4	4	8	4	3	5	5	5	1			65
Net Avg.	46.7	49.5	43.7	43.5	40.0	38.0	38.8	45.0	35.7	48.0	42.3	49.4	42.4	41.2	47.0			43.6
Gross Avg.	49.5	56.8	48.2	45.8	40.0	38.0	48.8	45.0	41.5	48.3	43.3	49.4	45.0	47.4	59.0			46.6
SCORING	•	4.0	4.0	٠.	4.0	00	_	_		4.0		_	^		~*			
Points	21	13	19	21	19	23	7	9	17	10	14	7	0	16	21			217
Q1	0	7	0	7	6	3	0	3	6	0	0	0	0	3	3			38
Q2	7	0	13	7	7	7	0	3	3	3	3	7	0	7	9			76 24
Q3 Q4	7 7	0 6	6 0	0 7	0 6	7 6	0 7	0 3	0 8	0 7	8 3	0 0	0 0	3 3	3 6			34 69
Q4 OT	0	0	0	0	0	0	0	0	0	0	0	0	0	0	0			09
TD Rushing	0	0	1	3	2	1	0	0	2	1	0	1	0	1	1			13
TD Passing	3	1	1	0	1	1	1	0	0	0	1	0	0	0	0			9
TD KO Returns	0	i	Ö	0	Ö	Ö	Ö	0	0	0	Ö	0	0	0	0			1
TD Punt Returns	0	Ö	0	0	0	0	0	0	0	0	0	0	0	0	0			0
TD Sp. Teams	0	Ö	1	0	0	0	0	0	0	Ö	0	0	0	0	0			1
TD Def. Returns	Ō	Ö	0	Ö	Ō	0	Ö	Ō	0	Ö	Ō	Ō	Ō	Ö	0			0
FG Attempts	1	2	0	0	1	3	0	4	2	1	2	0	0	3	3			22
FG Made	0	0	0	0	0	3	0	3	1	1	2	0	0	3	3			16
Safety	0	0	0	0	0	0	0	0	0	0	0	0	0	0	0			0
2-Pt Attempts	0	1	0	0	1	0	0	0	1	0	1	0	0	0	2			6
2-Pt Made	0	0	0	0	0	0	0	0	1	0	1	0	0	0	0			2
Time of Possession	24:56	21:08	27:06	28:45	28:30	27:20	31:29	29:22	27:44	21:38	29:08	26:15	23:03	29:53	32:18			408:35

GAME-BY-GAME TEAM DEFENSE

			-000	1 DEAL	I AD-OF	A CON T	A OLUA DO		DV	AE DESI	NCE -							
	00/10	00/10					AGUARS					12/05	12/12	12/10	12/2/	01 /02	01/00	
	09/12 @	09/19	09/26	09/30 @	10/10	10/17	10/31 @	11/07	11/14 @	11/21	11/28	12/05 @	12/12 @	12/19	12/26 @	01/02 @	01/09	
	HOU	DEN	ARI	CIN	TEN	MIA	SEA	BUF	IND	SF	ATL	LAR	TEN	HOU	NYJ	NE	IND	Totals
FIRST DOWNS	1100	DEIT	71111	Ont		1-117-	OLIT			- 01	,,,,	Diii		1100	1113			
Total	22	22	23	21	23	23	17	17	15	25	21	24	22	13	18			306
Rushing	6	9	8	4	12	4	5	2	5	13	6	7	8	4	11			104
Passing	13	11	14	16	10	18	9	15	9	8	12	15	10	8	7			175
Penalty	3	2	1	1	1	1	3	0	1	4	3	2	4	1	0			27
THIRD DOWNS																		
Attempts	21	11	9	9	11	17	10	15	15	12	12	12	15	18	12			199
Converted	12	2	1	5	5	9	3	6	4	6	5	5	6	10	4			83
Percentage	57.1%	18.2%	11.1%	55.6%	45.5%	52.9%	30.0%	40.0%	26.7%	50.0%	41.7%	41.7%	40.0%	55.6%	33.3%			41.7%
FOURTH DOWNS																		
Attempts	0	2	2	0	1	2	1	1	0	1	0	1	0	0	5			16
Converted	0	2	2	0	1	1	1	0	0	1	0	1	0	0	3			12
Percentage	0	100.0%	100.0%	0	100.0%	50.0%	100.0%	0.0%	0	100.0%	0	100.0%	0	0	60.0%			75.0%
TOT. OFFENSE																		
Net Yards	449	398	407	420	368	431	229	301	295	333	332	418	263	281	373			5,298
Plays	75	67	64	55	61	68	52	65	62	66	59	66	69	57	59			945
Avg./Play	6.0	5.9	6.4	7.6	6.0	6.3	4.4	4.6	4.8	5.0	5.6	6.3	3.8	4.9	6.3			5.6
RUSHING																		
Net Yards	160	96	91	78	184	77	69	72	127	171	149	128	102	75	273			1,852
Rush. Att.	41	30	30	22	36	20	25	14	27	42	29	27	34	26	36			439
Avg./Att.	3.9	3.2	3.0	3.5	5.1	3.9	2.8	5.1	4.7	4.1	5.1	4.7	3.0	2.9	7.6			4.2
PASSING																		
Net Yards	289	302	316	342	184	354	160	229	168	162	183	290	161	206	100			3,446
Attempts	33	34	34	32	22	48	24	47	34	22	29	38	31	30	22			480
Completions	21	26	28	25	14	34	20	31	22	16	19	26	20	19	14			335
Intercepted	0	0	1	0	0	1	0	2	0	0	1	0	0	1	0			6
Gross Yards	291	328	316	348	197	354	195	264	180	176	190	295	191	209	102			3,636
Sacked	1.0	3.0	0.0	1.0	3.0	0.0	3.0	4.0	1.0	2.0	1.0	1.0	4.0	1.0	1.0			26.0
Yards Lost	2	26	0	6	13	0	35	35	12	14	7	5	30	3	2			190
ADVANCES																		
Rushes	41	30	30	22	36	20	25	14	27	42	29	27	34	26	36			439
Completions	21	26	28	25	14	34	20	31	22	16	19	26	20	19	14			335
Totals	62	56	58	47	50	54	45	45	49	58	48	53	54	45	50			774
Total Drives	14	11	11	9	9	11	10	9	12	9	10	10	11	11	9			156
PENALTIES																		
Number	5	10	7	6	7	7	5	12	7	1	5	7	2	9	7			97
Yards	50	101	58	38	44	55	40	118	47	12	26	47	15	65	94			810
FUMBLES																		
Number	1	0	1	0	0	1	0	2	0	1	0	1	1	0	0			8
Lost	0	0	0	0	0	0	0	1	0	0	0	0	0	0	0			1
PUNTING																		
Yards	266	180	253	142	170	158	226	148	319	88	224	150	192	193	55			2,764
Punts	6	4	5	3	4	4	5	3	7	2	5	3	5	4	1			61
Net Avg.	44.2	44.5	44.6	40.7	37.5	34.5	41.8	38.0	41.3	44.0	35.0	50.0	38.4	36.0	51.0			40.8
Gross Avg.	44.3	45.0	50.6	47.3	42.5	39.5	45.2	49.3	45.6	44.0	44.8	50.0	38.4	48.3	55.0			45.3
SCORING																		
Points	37	23	31	24	37	20	31	6	23	30	21	37	20	30	26			396
Q1	14	3	7	0	7	7	7	3	17	3	7	10	7	14	6			112
Q2	13	7	0	0	17	6	10	3	3	17	7	6	3	6	7			105
Q3	7	10	17	14	7	Ö	7	0	0	7	7	14	7	3	3			103
Q4	3	3	7	10	6	7	7	0	3	3	0	7	3	7	10			76
OT	0	0	0	0	0	0	0	0	0	0	0	0	0	0	0			0
TD Rushing	2	0	3	1	3	0	1	0	1	1	2	1	2	0	1			18
TD Passing	2	2	0	2	1	2	2	0	0	2	1	3	0	2	1			20
TD KO Returns	0	0	0	0	0	0	1	0	0	0	0	0	0	1	1			3
TD Punt Returns	0	0	0	0	0	0	0	0	0	0	0	0	0	0	0			0
TD Sp. Teams	0	0	0	0	0	0	0	0	1	0	0	0	0	0	0			1
TD Def. Returns	Ö	Ö	1	Ö	1	Ö	Ö	0	0	Ö	Ö	Ö	Ō	0	1			3
FG Attempts	3	3	2	2	1	3	1	2	3	3	0	3	3	3	2			34
FG Made	3	3	1	1	1	2	1	2	3	3	Ö	3	2	3	2			30
Safety	0	0	0	0	0	0	0	0	0	0	Ö	Ö	0	0	0			0
2-Pt Attempts	0	0	0	0	0	0	0	0	0	0	0	0	Ō	0	Ō			Ō
2-Pt Made	0	0	0	0	0	0	0	0	0	0	0	0	0	0	Ō			0
Time of Possession	35:04	38:52	32:54	31:15	31:30	32:40	28:31		32:16	38:22	30:52	33:45	36:57		27:42			491:25
							-					-						

THIRD DOWN EFFICIENCY

	JAGUARS												
Date	Opponent	3rd & 1	3rd & 2	3rd & 3	3rd & 4	3rd & 5	3rd & 6	3rd & 7	3rd & 8	3rd & 9	3rd & 10+	Total	
09/12	at Houston	1 / 1	0/0	0/1	0/0	0/2	1 / 1	0/1	0/0	0/0	1/5	3 / 11	
09/19	Denver	0/0	1 / 1	1/2	1 / 1	0/1	0/1	0/0	0/0	0/1	1 / 4	4 / 11	
09/26	Arizona	0 / 1	1 / 1	0/1	1/3	0 / 1	0 / 1	0/1	0/1	0/0	0/1	2 / 11	
09/30	at Cincinnati	1 / 1	3/5	2/2	0 / 1	0/0	0/0	0/1	0/2	0/0	0/0	6 / 12	
10/10	Tennessee	1/3	0/0	1 / 1	0/0	0 / 1	0/0	1 / 1	0/2	0/0	0/2	3 / 10	
10/17	Miami	0/1	1 / 1	0/0	1 / 1	0/3	0/1	0/0	1/1	0/0	0/4	3 / 12	
10/31	at Seattle	2/2	0 / 1	1 / 1	0/0	2/3	0 / 1	0/2	0/0	0 / 1	0/3	5 / 14	
11/07	Buffalo	0/0	0/1	0/1	1/2	0/1	0/0	1/2	0/0	0/1	0/5	2 / 13	
11/14	at Indianapolis	1/2	0/2	0/1	0/0	0/0	0/0	0/1	0/1	0/3	4/5	5 / 15	
11/21	San Francisco	0/0	2/2	0/0	0/0	0 / 1	2/3	1 / 1	0/1	0/0	0/3	5 / 11	
11/28	Atlanta	5/6	0/0	1/2	1/1	0/0	0/0	1/1	0/1	0/0	1/5	9 / 16	
12/05	at L.A. Rams	0/0	0/1	1 / 1	0 / 1	0 / 1	0/1	1/2	1/1	1/2	1/2	5 / 12	
12/12	at Tennessee	0/0	1 / 1	0/0	2/3	0 / 1	0/0	1/2	0/3	0/0	1/3	5 / 13	
12/19	Houston	2/2	0 / 1	1/2	0/0	0/0	0/1	0/1	0/2	0/0	0/5	3 / 14	
12/26	at N.Y. Jets	1/3	2/2	0/1	0/0	1/2	1/2	1 / 1	0/1	0/0	0/1	6 / 13	
01/02	at New England									-		-	
01/09	Indianapolis												
	TOTALS	14 / 22	11 / 19	8 / 16	7 / 13	3 / 17	4 / 12	7 / 17	2 / 16	1/8	9 / 48	66 / 188	
		63.6%	57.9%	50.0%	53.8%	17.6%	33.3%	41.2%	12.5%	12.5%	18.8%	35.1%	
		0-404	0-48.0	2-48.2		PPONENT	010.7	010.77	010.0	01 0. 0	0-48 10.	Total	
Date	Opponent	3rd & 1	3rd & 2	3rd & 3	3rd & 4	3rd & 5	3rd & 6	3rd & 7	3rd & 8	3rd & 9	3rd & 10+	Total	
09/12	at Houston	3/5	2/3	1/2	4/6	1/1	0/1	0/1	0/0	1/1	0/1	12 / 21	
09/19	Denver		0/0	0/0	0/1	0/0	1/2	0/0	1/2	0/1	0/3	2/11	
09/26	Arizona	0/2	0/1	0/0	0/1	0/0	0/0	0/0	0/1	1/1	0/3	1/9	
09/30	at Cincinnati	1/1	0/1	1/1	1/1	0/0	1/1	0/0	0/1	0/0	1/3	5/9	
10/10	Tennessee	0/0	1/1	0/0	2/2	1/1	1/1 2/5	0/0	0/1	0/1	0/4	5 / 11 9 / 17	
10/17	Miami	,	0/1		2/3	,	-		,	1/1		3 / 10	
10/31	at Seattle	1/2	0/0	0/0	0/1	1/1	0/0	0/1	1/2	0/0	0/3	'	
11/07	Buffalo		1/2	2/3		,				0/0	2/6	6 / 15	
11/14	at Indianapolis	0/0	0/0		1/2	1/1	1/2	1/1	0/1	0/0	0/6	4 / 15	
11/21	San Francisco	2/4	1/2	0/0	0/1	1/2	1/1	0/1	0/0	0/0	1/1	6 / 12	
11/28	Atlanta	0/1	0/1	1/2	2/2	0/0	0/1	0/1	0/0	1/2	1/2	5 / 12	
12/05	at L.A. Rams	1/2	2/3	1/1 2/2	0/0	0/1	0/1	1/1	0/0	0/0	0/3	5 / 12 6 / 15	
12/12	at Tennessee	1/1	0/0		0/0	1/3	0/2	1/1		1/1	0/3	•	
12/19	Houston at N.Y. Jets	1/1	1/1	1/1	1/1	1/1	0/2	1/2	0/0	1/2	0/4	10 / 18	
		1/1	0 / 1	11/2	11 / 1	1/1	11/2	1/1	0/0	1/2	0/1	4 / 12	
12/26		· ·	<u> </u>				-	-		· ·	· ·		
12/26 01/02 01/09	at New England Indianapolis												

59.1%

66.7%

31.8%

46.2%

20.0%

58.3%

11.1%

41.7%

58.6%

47.1%

58.8%

FOURTH DOWN EFFICIENCY

				JAG	UARS			OPPONENT							
Date	Opponent	4th & 1	4th & 2	4th & 3	4th & 4	4th & 5+	Total	4th & 1	4th & 2	4th & 3	4th & 4	4th & 5+	Total		
09/12	at Houston	0/0	0/0	0/0	0/0	1/1	1 / 1	0/0	0/0	0/0	0/0	0/0	0/0		
09/19	Denver	0/0	0/0	0/0	0/0	1/1	1/1	2/2	0/0	0/0	0/0	0/0	2/2		
09/26	Arizona	0/0	0/0	0/0	1 / 1	0/0	1/1	1/1	1 / 1	0/0	0/0	0/0	2/2		
09/30	at Cincinnati	0/1	1/1	0/0	0/0	0/0	1/2	0/0	0/0	0/0	0/0	0/0	0/0		
10/10	Tennessee	1/2	0/0	0/0	0 / 1	0/0	1/3	0/0	1 / 1	0/0	0/0	0/0	1 / 1		
10/17	Miami	0/1	0/0	0/0	0/0	2/2	2/3	0 / 1	1 / 1	0/0	0/0	0/0	1 / 2		
10/31	at Seattle	0/0	0/0	0 / 1	0 / 0	1/3	1 / 4	1/1	0/0	0/0	0/0	0/0	1 / 1		
11/07	Buffalo	1/1	1/1	0/0	0/0	0/0	2/2	0/0	0/0	0/0	0/0	0/1	0 / 1		
11/14	at Indianapolis	0/0	0/0	0/0	0/0	0/0	0/0	0/0	0/0	0/0	0/0	0/0	0/0		
11/21	San Francisco	1/1	0/0	0/0	0/0	0/0	1/1	1/1	0/0	0/0	0/0	0/0	1/1		
11/28	Atlanta	0 / 1	0/0	0/0	0/0	0/1	0/2	0/0	0/0	0/0	0/0	0/0	0/0		
12/05	at L.A. Rams	0/1	1/1	0/0	0/0	0/0	1/2	1 / 1	0/0	0/0	0/0	0/0	1 / 1		
12/12	at Tennessee	0/0	0/0	0/0	0/0	1/2	1/2	0/0	0/0	0/0	0/0	0/0	0/0		
12/19	Houston	0/1	0/0	0/0	0/0	2/2	2/3	0/0	0/0	0/0	0/0	0/0	0/0		
12/26	at N.Y. Jets	1/2	1/1	0/0	0/0	0/0	2/3	1 / 1	1/2	1/1	0/0	0/1	3 / 5		
01/02	at New England														
01/09	Indianapolis														
	TOTALS	4 / 11	4/4	0 / 1	1 / 2	8 / 12	17 / 30	7 / 8	4/5	1/1	0/0	0/2	12 / 16		
		36.4%	100.0%	0.0%	50.0%	66.7%	56.7%	87.5%	80.0%	100.0%	0.0%	0.0%	75.0%		



WEEK 1

68,105 ■ NRG Stadium ■ Sep 12, 2021



Jacksonville Jaguars	0	7	7	7	_	21
Houston Texans	4	13	7	3	_	37

			SCORING DRIVES		
TEAM	QTR	TIME	SCORING PLAY	JAX	HOU
Texans	1	06:39	M.Ingram 1 yd. run (J.Slye kick) (14-84, 7:02)	0	7
Texans	1	02:25	D.Johnson 7 yd. pass from Ty.Taylor (J.Slye kick) (5-55, 2:14)	0	14
Jaguars	2	12:20	C.Manhertz 22 yd. pass from T.Lawrence (J.Lambo kick) (11-75, 5:05)	7	14
Texans	2	08:07	J.Slye 40 yd. Field Goal (9-54, 4:13)	7	17
Texans	2	00:59	J.Slye 26 yd. Field Goal (5-0, 1:18)	7	20
Texans	2	00:08	D.Amendola 8 yd. pass from Ty.Taylor (J.Slye kick) (4-69, 0:29)	7	27
Texans	3	03:24	P.Lindsay 5 yd. run (J.Slye kick) (9-68, 4:44)	7	34
Jaguars	3	01:48	D.Chark 41 yd. pass from T.Lawrence (J.Lambo kick) (4-75, 1:36)	14	34
Texans	4	11:56	J.Slye 25 yd. Field Goal (7-62, 2:53)	14	37
Jaguars	4	00:05	M.Jones 4 yd. pass from T.Lawrence (J.Lambo kick) (12-85, 2:45)	21	37

	JACKSO	INVILL	E JAGU	IARS				
PASSING	ATT	СР	YDS	SK/YD	TD	LG	INT	RTG
Trevor Lawrence	51	28	332	1/13	3	41t	3	70.1
TOTAL	51	28	332	1/13	3	41T	3	70.1
RUSHING		ATT	Υſ)S	AVG		LG	TD

ATT	YDS	AVG	LG	TD
9	44	4.9	13	0
5	25	5.0	7	0
1	9	9.0	9	0
1	-2	-2.0	-2	0
16	76	4.8	13	0
	9 5 1	9 44 5 25 1 9 1 -2	9 44 4.9 5 25 5.0 1 9 9.0 1 -2 -2.0	9 44 4.9 13 5 25 5.0 7 1 9 9.0 9 1 -2 -2.0 -2

RECEIVING	NO	YDS	AVG	LG	TD
Laviska Shenault Jr.	7	50	7.1	14	0
James O'Shaughnessy	6	48	8.0	22	0
Marvin Jones Jr.	5	77	15.4	33	1
DJ Chark Jr.	3	86	28.7	41t	1
James Robinson	3	29	9.7	15	0
Carlos Hyde	2	14	7.0	9	0
Chris Manhertz	1	22	22.0	22t	1
Tyron Johnson	1	6	6.0	6	0
TOTAL	28	332	11.9	41T	3

TOP DEFENSE	TOT	SOLO	AST	SCK	YDS	INT
Myles Jack	9	6	3	0.0	0.0	0
Damien Wilson	7	1	6	0.0	0.0	0
Malcom Brown	7	4	3	0.0	0.0	0

FIELD GOALS	FGM/FGA	PERCENT	RESULTS
Josh Lambo	0-1	0.0	55WL
TOTAL	N-1	0.0	

	HOU	STUN	TEXAN	S				
PASSING	ATT	СР	YDS	SK/YD	TD	LG	INT	RTG
Tyrod Taylor	33	21	291	1/2	2	52	0	112.1
TOTAL	33	21	291	1/2	2	52	0	112.1

RUSHING	ATT	YDS	AVG	LG	TD
Mark Ingram II	26	85	3.3	11	1
Tyrod Taylor	4	40	10.0	29	0
Phillip Lindsay	8	25	3.1	8	1
David Johnson	3	10	3.3	5	0
TOTAL	41	160	3.9	29	2

RECEIVING	NO	YDS	AVG	LG	TD
Brandin Cooks	5	132	26.4	52	0
Danny Amendola	5	34	6.8	8t	1
Pharaoh Brown	4	67	16.8	29	0
David Johnson	3	18	6.0	9	1
Chris Conley	2	27	13.5	17	0
Nico Collins	1	7	7.0	7	0
Rex Burkhead	1	6	6.0	6	0
TOTAL	21	291	13.9	52	2

TOP DEFENSE	TOT	S0L0	AST	SCK	YDS	INT
Desmond King II	8	5	3	0.0	0.0	0
Zach Cunningham	7	3	4	0.0	0.0	0
Christian Kirksov			1	0.0	0.0	1

FIELD GOALS	FGM/FGA	PERCENT	RESULTS
Joey Slye	3-3	100.0	40G, 26G, 25G
TOTAL	2.2	100.0	

Team Statistics	Jaguars	Texans
First Downs	20	22
3rd-Down Eff. (Made/Att/Pct)	3/11/27%	12/21/57%
4th-Down Eff. (Made/Att/Pct)	1/1/100%	0/0/0%
Total Net Yards	395	449
Total Plays	68	75
Yards Per Play	5.8	6.0
Rushes/Net Yards	16/76	41/160
Net Passing	319	289
Pass Attempts/Completions	51/28	33/21
Had Intercepted	3	0
Sacked/Yards Lost	1/13	1/2
Punts/Average	6/49.5	6/44.3
Penalties/Yards	10/82	5/50
Fumbles/Lost	1/0	1/0
Possession Time	24:56	35:04



WEEK 2

58,461 ■ TIAA Bank Field ■ Sep 19, 2021



	SCORING DRIVES							
TEAM	QTR	TIME	SCORING PLAY	DEN	JAX			
Jaguars	1	09:21	M.Jones 25 yd. pass from T.Lawrence (J.Lambo kick) (11-83, 5:39)	0	7			
Broncos	1	00:26	B.McManus 32 yd. Field Goal (13-61, 8:55)	3	7			
Broncos	2	01:54	T.Patrick 12 yd. pass from T.Bridgewater (B.McManus kick) (8-80, 4:02)	10	7			
Broncos	3	12:35	N.Fant 14 yd. pass from T.Bridgewater (B.McManus kick) (4-75, 2:25)	17	7			
Broncos	3	01:04	B.McManus 46 yd. Field Goal (7-24, 3:19)	20	7			
Broncos	4	05:42	B.McManus 40 yd. Field Goal (9-72, 4:49)	23	7			
Jaguars	4	05:26	J.Agnew 102 yd. kickoff return (pass failed) (0-0, 0:16)	23	13			

JACKSONVILLE JAGUARS								
PASSING	ATT	СР	YDS	SK/YD	TD	LG	INT	RTG
Trevor Lawrence	33	14	118	1/4	1	25t	2	37.2
TOTAL	33	14	118	1/4	1	25T	2	37.2
RUSHING		ATT	ΥI	OS	AVG		LG	TD
James Robinson		11		47	4.3		12	0

RUSHING	ATT	YDS	AVG	LG	TD
James Robinson	11	47	4.3	12	0
Trevor Lawrence	2	21	10.5	11	0
Carlos Hyde	2	7	3.5	6	0
Laviska Shenault Jr.	1	0	0.0	0	0
TOTAL	16	75	4.7	12	0

RECEIVING	NO	YDS	AVG	LG	TD
Marvin Jones Jr.	6	55	9.2	25t	1
James Robinson	3	17	5.7	13	0
Laviska Shenault Jr.	2	-3	-1.5	5	0
James O'Shaughnessy	1	24	24.0	24	0
DJ Chark Jr.	1	19	19.0	19	0
Luke Farrell	1	6	6.0	6	0
TOTAL	14	118	8.4	25T	1

TOP DEFENSE	TOT	SOLO	AST	SCK	YDS	INT
Andrew Wingard	8	5	3	1.0	1.0	0
Myles Jack	6	3	3	0.0	0.0	0
Rayshawn Jenkins	6	6	0	0.0	0.0	0

FIELD GOALS	FGM/FGA	PERCENT	RESULTS
Josh Lambo	0-2	0.0	52WR, 48WL
TOTAL	0-2	0.0	

DENVER BRONCOS									
PASSING	ATT	CP	YDS	SK/YD	TD	LG	INT	RTG	
Teddy Bridgewater	34	26	328	3/26	2	55	0	125.6	
TOTAL	34	26	328	3/26	2	55	0	125.6	

RUSHING	ATT	YDS	AVG	LG	TD
Javonte Williams	13	64	4.9	16	0
Melvin Gordon III	13	31	2.4	8	0
Teddy Bridgewater	4	1	0.3	2	0
TOTAL	30	96	3.2	16	0

RECEIVING	NO	YDS	AVG	LG	TD
Courtland Sutton	9	159	17.7	55	0
Noah Fant	4	33	8.3	14t	1
Albert Okwuegbunam	4	24	6.0	14	0
Tim Patrick	3	37	12.3	14	1
Melvin Gordon III	2	38	19.0	30	0
Kendall Hinton	1	15	15.0	15	0
Javonte Williams	1	10	10.0	10	0
Eric Saubert	1	7	7.0	7	0
KJ Hamler	1	5	5.0	5	0
TOTAL	26	328	12.6	55	2

TOP DEFENSE	TOT	SOLO	AST	SCK	YDS	INT
Justin Strnad	6	3	3	0.0	0.0	0
Kareem Jackson	6	4	2	0.0	0.0	1
Alexander Johnson	5	1	4	0.0	0.0	0

FIELD GOALS	FGM/FGA	PERCENT	RESULTS
Brandon McManus	3-3	100.0	32G, 46G, 40G
TOTAL	3-3	100.0	

Team Statistics	Broncos	Jaguars
First Downs	22	12
3rd-Down Eff. (Made/Att/Pct)	2/11/18%	4/11/36%
4th-Down Eff. (Made/Att/Pct)	2/2/100%	1/1/100%
Total Net Yards	398	189
Total Plays	67	50
Yards Per Play	5.9	3.8
Rushes/Net Yards	30/96	16/75
Net Passing	302	114
Pass Attempts/Completions	34/26	33/14
Had Intercepted	0	2
Sacked/Yards Lost	3/26	1/4
Punts/Average	4/45.0	4/56.8
Penalties/Yards	10/101	7/70
Fumbles/Lost	0/0	0/0
Possession Time	38:52	21:08



WEEK 3

58,012 ■ TIAA Bank Field ■ Sep 26, 2021



Arizona Cardinals	7	0	17	7	_	31
Jacksonville Jaguars	0	13	6	0	_	19

SCORING DRIVES							
TEAM	QTR	TIME	SCORING PLAY	ARI	JAX		
Cardinals	1	06:42	K.Murray 1 yd. run (M.Prater kick) (7-56, 3:22)	7	0		
Jaguars	2	00:21	D.Chark 12 yd. pass from T.Lawrence (J.Lambo kick) (9-74, 3:01)	7	7		
Jaguars	2	00:00	J.Agnew 109 yd. field goal return (kick failed, wl)	7	13		
Cardinals	3	07:38	M.Prater 34 yd. Field Goal (12-68, 4:47)	10	13		
Jaguars	3	03:33	J.Robinson 4 yd. run (kick failed, wr) (8-75, 4:05)	10	19		
Cardinals	3	01:21	J.Conner 4 yd. run (M.Prater kick) (5-75, 2:12)	17	19		
Cardinals	3	00:24	B.Murphy 29 yd. interception return (M.Prater kick)	24	19		
Cardinals	4	06:49	J.Conner 1 yd. run (M.Prater kick) (11-65, 6:52)	31	19		

JACKSONVILLE JAGUARS								
PASSING	ATT	СР	YDS	SK/YD	TD	LG	INT	RTG
Trevor Lawrence	34	22	219	3/17	1	25	2	68.1
TOTAL	34	22	219	3/17	1	25	2	68.1

RUSHING	ATT	YDS	AVG	LG	TD
James Robinson	15	88	5.9	21	1
Carlos Hyde	8	44	5.5	18	0
Trevor Lawrence	6	27	4.5	10	0
TOTAL	29	159	5.5	21	1

RECEIVING	NO	YDS	AVG	LG	TD
Marvin Jones Jr.	6	62	10.3	14	0
James Robinson	6	46	7.7	13	0
Laviska Shenault Jr.	4	48	12.0	20	0
DJ Chark Jr.	3	49	16.3	25	1
Jacob Hollister	2	15	7.5	9	0
Luke Farrell	1	-1	-1.0	-1	0
TOTAL	22	219	10.0	25	1

TOP DEFENSE	тот	SOLO	AST	SCK	YDS	INT
Myles Jack	10	6	4	0.0	0.0	0
Damien Wilson	9	6	3	0.0	0.0	0
Tyson Campbell	8	6	2	0.0	0.0	0

FIELD GOALS	FGM/FGA	PERCENT	RESULTS
	No Field Goals		

	ARIZONA CARDINALS										
PASSING	ATT	СР	YDS	SK/YD	TD	LG	INT	RTG			
Kyler Murray	34	28	316	0/0	0	36	1	93.1			
TOTAL	34	28	316	0/0	0	36	1	93.1			

RUSHING	ATT	YDS	AVG	LG	TD
James Conner	11	43	3.9	11	2
Chase Edmonds	11	26	2.4	7	0
Kyler Murray	7	19	2.7	9	1
Rondale Moore	1	3	3.0	3	0
TOTAL	30	91	3.0	11	3

RECEIVING	NO	YDS	AVG	LG	TD
Christian Kirk	7	104	14.9	33	0
Chase Edmonds	7	49	7.0	12	0
A.J. Green	5	112	22.4	36	0
DeAndre Hopkins	3	21	7.0	8	0
Maxx Williams	3	19	6.3	7	0
Rondale Moore	2	1	0.5	3	0
James Conner	1	10	10.0	10	0
TOTAL	28	316	11.3	36	0

TOP DEFENSE	TOT	SOL0	AST	SCK	YDS	INT
Jordan Hicks	12	7	5	1.0	11.0	0
Jalen Thompson	7	4	3	0.0	0.0	0
Budda Baker	6	4	2	0.0	0.0	0

FIELD GOALS	FGM/FGA	PERCENT	RESULTS
Matt Prater	1-2	50.0	(68) 34G
TOTAL	1-2	50.0	

Team Statistics	Cardinals	Jaguars
First Downs	23	20
3rd-Down Eff. (Made/Att/Pct)	1/9/11%	2/11/18%
4th-Down Eff. (Made/Att/Pct)	2/2/100%	1/1/100%
Total Net Yards	407	361
Total Plays	64	66
Yards Per Play	6.4	5.5
Rushes/Net Yards	30/91	29/159
Net Passing	316	202
Pass Attempts/Completions	34/28	34/22
Had Intercepted	1	2
Sacked/Yards Lost	0/0	3/17
Punts/Average	5/50.6	6/48.2
Penalties/Yards	7/58	4/40
Fumbles/Lost	1/0	4/2
Possession Time	32:54	27:06



WEEK 4

63,198 ■ Paul Brown Stadium ■ Sep 30, 2021



Jacksonville Jaguars 7		7	0	7	_	21
Cincinnati Bengals 0	(0	14	10	_	24

			SCORING DRIVES		
TEAM	QTR	TIME	SCORING PLAY	JAX	CIN
Jaguars	1	01:28	J.Robinson 6 yd. run (M.Wright kick) (8-67, 3:53)	7	0
Jaguars	2	04:45	T.Lawrence 7 yd. run (M.Wright kick) (12-80, 7:10)	14	0
Bengals	3	13:12	C.Uzomah 22 yd. pass from J.Burrow (E.McPherson kick) (4-69, 1:48)	14	7
Bengals	3	05:10	J.Mixon 1 yd. run (E.McPherson kick) (12-86, 6:29)	14	14
Jaguars	4	14:27	J.Robinson 4 yd. run (M.Wright kick) (11-77, 5:43)	21	14
Bengals	4	08:59	C.Uzomah 31 yd. pass from J.Burrow (E.McPherson kick) (10-75, 5:28)	21	21
Bengals	4	00:00	E.McPherson 35 yd. Field Goal (10-73, 5:33)	21	24

JACKSONVILLE JAGUARS									
PASSING	ATT	СР	YDS	SK/YD	TD	LG	INT	RTG	
Trevor Lawrence	24	17	204	1/2	0	52	0	96.5	
TOTAL	24	17	204	1/2	0	52	0	96.5	
RUSHING		ATT	YD	S	AVG		LG	TD	
James Rohinson		18	7	78	4.3		20	2	

RUSHING	ATT	YDS	AVG	LG	TD
James Robinson	18	78	4.3	20	2
Trevor Lawrence	8	36	4.5	11	1
Jamal Agnew	1	11	11.0	11	0
Laviska Shenault Jr.	1	11	11.0	11	0
Dare Ogunbowale	2	3	1.5	2	0
TOTAL	30	139	4.6	20	3

RECEIVING	NO	YDS	AVG	LG	TD
Laviska Shenault Jr.	6	99	16.5	52	0
Marvin Jones Jr.	3	24	8.0	10	0
Dan Arnold	2	29	14.5	17	0
Jamal Agnew	1	27	27.0	27	0
Tavon Austin	1	8	8.0	8	0
Chris Manhertz	1	7	7.0	7	0
Luke Farrell	1	7	7.0	7	0
Jacob Hollister	1	5	5.0	5	0
James Robinson	1	-2	-2.0	-2	0
TOTAL	17	204	12.0	52	0

TOP DEFENSE	TOT	SOLO	AST	SCK	YDS	INT
Tyson Campbell	9	4	5	0.0	0.0	0
Myles Jack	7	2	5	0.0	0.0	0
Rayshawn Jenkins	7	3	4	0.0	0.0	0

FIELD GOALS	FGM/FGA	PERCENT	RESULTS
	No Field Cools		

CINCINNATI BENGALS								
PASSING	ATT	СР	YDS	SK/YD	TD	LG	INT	RTG
Joe Burrow	32	25	348	1/6	2	44	0	132.8
TOTAL	32	25	348	1/6	2	44	0	132.8

RUSHING	ATT	YDS	AVG	LG	TD
Joe Mixon	16	67	4.2	11	1
Samaje Perine	3	7	2.3	4	0
Joe Burrow	3	4	1.3	4	0
TOTAL	22	78	3.5	11	1

RECEIVING	NO	YDS	AVG	LG	TD
Tyler Boyd	9	118	13.1	33	0
Ja'Marr Chase	6	77	12.8	44	0
C.J. Uzomah	5	95	19.0	31t	2
Trenton Irwin	1	25	25.0	25	0
Auden Tate	1	18	18.0	18	0
Samaje Perine	1	15	15.0	15	0
Joe Mixon	1	0	0.0	0	0
Mike D. Thomas	1	0	0.0	0	0
TOTAL	25	348	13.9	44	2

TOP DEFENSE	TOT	S0L0	AST	SCK	YDS	INT
Logan Wilson	10	4	6	1.0	2.0	0
Germaine Pratt	9	5	4	0.0	0.0	0
D.J. Reader	6	1	5	0.0	0.0	0

FIELD GOALS	FGM/FGA	PERCENT	RESULTS
Evan McPherson	1-2	50.0	43WL, 35G
TOTAL	1-2	50.0	

Team Statistics	Jaguars	Bengals
First Downs	21	21
3rd-Down Eff. (Made/Att/Pct)	6/12/50%	5/9/56%
4th-Down Eff. (Made/Att/Pct)	1/2/50%	0/0/0%
Total Net Yards	341	420
Total Plays	55	55
Yards Per Play	6.2	7.6
Rushes/Net Yards	30/139	22/78
Net Passing	202	342
Pass Attempts/Completions	24/17	32/25
Had Intercepted	0	0
Sacked/Yards Lost	1/2	1/6
Punts/Average	4/45.8	3/47.3
Penalties/Yards	2/10	6/38
Fumbles/Lost	1/0	0/0
Possession Time	28:45	31:15



WEEK 5

58,282 ■ TIAA Bank Field ■ Oct 10, 2021



Tennessee Titans	7	17	7	6	_	37
Jacksonville Jaguars	6	7	0	6	_	19

			SCORING DRIVES			
TEAM	QTR	TIME	SCORING PLAY		TEN	JAX
Titans	1	14:00	K.Byard 30 yd. fumble return (R.Bullock kick)		7	0
Jaguars	1	11:21	J.Robinson 1 yd. run (kick failed, hru) (5-75, 2:39)		7	6
Titans	2	14:56	D.Henry 1 yd. run (R.Bullock kick) (11-79, 4:50)		14	6
Jaguars	2	09:55	J.Hollister 1 yd. pass from T.Lawrence (M.Wright kick) (9-70, 5:01)		14	13
Titans	2	05:49	M.Pruitt 14 yd. pass from R.Tannehill (R.Bullock kick) (8-75, 4:06)		21	13
Titans	2	00:31	R.Bullock 34 yd. Field Goal (7-41, 1:51)		24	13
Titans	3	09:48	D.Henry 9 yd. run (R.Bullock kick) (11-75, 5:12)		31	13
Jaquars	4	13:50	T.Lawrence 4 yd. run (pass failed) (10-80, 4:46)		31	19
Titans	4	01:54	D.Henry 10 yd. run (kick failed, wr) (5-39, 2:02)		37	19
		JACKS	SONVILLE JAGUARS	TENNESSEE TITANS		

PASSING	ATT	CP	YDS	SK/YD	TD	LG	INT	RTG
Trevor Lawrence	33	23	273	2/17	1	58	1	92.1
TOTAL	33	23	273	2/17	1	58	1	92.1
RUSHING		ATT	YD	S	AVG		LG	TD

RUSHING	ATT	YDS	AVG	LG	TD
James Robinson	18	149	8.3	58	1
Trevor Lawrence	7	28	4.0	8	1
Carlos Hyde	5	13	2.6	7	0
Jamal Agnew	1	8	8.0	8	0
TOTAL	31	198	6.4	58	2

RECEIVING	NO	YDS	AVG	LG	TD
Dan Arnold	6	64	10.7	18	0
Jamal Agnew	6	41	6.8	8	0
Tavon Austin	5	54	10.8	22	0
Laviska Shenault Jr.	1	58	58.0	58	0
Marvin Jones Jr.	1	25	25.0	25	0
Dare Ogunbowale	1	19	19.0	19	0
Luke Farrell	1	13	13.0	13	0
Jacob Hollister	1	1	1.0	1t	1
James Robinson	1	-2	-2.0	-2	0
TOTAL	23	273	11.9	58	1

TOP DEFENSE	TOT	S0L0	AST	SCK	YDS	INT
DaVon Hamilton	7	4	3	0.0	0.0	0
Josh Allen	7	5	2	0.5	0.0	0
Damien Wilson	6	4	2	0.0	0.0	0

FIELD GOALS	FGM/FGA	PERCENT	RESULTS
Matthew Wright	0-1	0.0	53CR
TOTAL	0-1	0.0	

TENNESSEE TITANS										
PASSING	ATT	СР	YDS	SK/YD	TD	LG	INT	RTG		
Ryan Tannehill	22	14	197	3/13	1	26	0	107.6		
TOTAL	22	14	197	3/13	1	26	0	107.6		

RUSHING	ATT	YDS	AVG	LG	TD
Derrick Henry	29	130	4.5	15	3
Ryan Tannehill	3	21	7.0	8	0
Cameron Batson	2	15	7.5	11	0
Chester Rogers	1	9	9.0	9	0
Jeremy McNichols	1	9	9.0	9	0
TOTAL	36	184	5.1	15	3

RECEIVING	NO	YDS	AVG	LG	TD
Marcus Johnson	3	52	17.3	22	0
A.J. Brown	3	38	12.7	22	0
Anthony Firkser	3	33	11.0	14	0
Jeremy McNichols	2	26	13.0	25	0
Chester Rogers	1	26	26.0	26	0
MyCole Pruitt	1	14	14.0	14t	1
Josh Reynolds	1	8	8.0	8	0
TOTAL	14	197	14.1	26	1

TOP DEFENSE	ТОТ	S0L0	AST	SCK	YDS	INT
David Long Jr.	12	10	2	0.0	0.0	0
Kevin Byard	11	8	3	0.0	0.0	1
Dane Cruikshank	7	6	1	0.0	0.0	0

FIELD GOALS	FGM/FGA	PERCENT	RESULTS
Randy Bullock	1-1	100.0	34G
TOTAL	1-1	100.0	

Team Statistics	Titans	Jaguars
First Downs	23	24
3rd-Down Eff. (Made/Att/Pct)	5/11/45%	3/10/30%
4th-Down Eff. (Made/Att/Pct)	1/1/100%	1/3/33%
Total Net Yards	368	454
Total Plays	61	66
Yards Per Play	6.0	6.9
Rushes/Net Yards	36/184	31/198
Net Passing	184	256
Pass Attempts/Completions	22/14	33/23
Had Intercepted	0	1
Sacked/Yards Lost	3/13	2/17
Punts/Average	4/42.5	2/40.0
Penalties/Yards	7/44	4/33
Fumbles/Lost	0/0	1/1
Possession Time	31:30	28:30



WEEK 6

60,784 ■ Tottenham Hotspur Stadium ■ Oct 17, 2021



Miami Dolphins	7	6	0	7 —	20
Jacksonville Jaguars	3	7	7	6 -	23

	SCORING DRIVES							
TEAM	QTR	TIME	SCORING PLAY	MIA	JAX			
Dolphins	1	07:45	J.Waddle 6 yd. pass from T.Tagovailoa (J.Sanders kick) (13-75, 7:15)	7	0			
Jaguars	1	03:49	M.Wright 40 yd. Field Goal (8-56, 3:56)	7	3			
Dolphins	2	14:15	J.Sanders 33 yd. Field Goal (9-66, 4:34)	10	3			
Dolphins	2	05:38	J.Sanders 24 yd. Field Goal (8-32, 3:11)	13	3			
Jaguars	2	00:40	M.Jones 28 yd. pass from T.Lawrence (M.Wright kick) (6-49, 1:05)	13	10			
Jaguars	3	12:29	J.Robinson 1 yd. run (M.Wright kick) (5-75, 2:31)	13	17			
Dolphins	4	10:22	J.Waddle 2 yd. pass from T.Tagovailoa (J.Sanders kick) (7-91, 3:53)	20	17			
Jaguars	4	03:40	M.Wright 54 yd. Field Goal (9-44, 2:59)	20	20			
Jaguars	4	00:00	M.Wright 53 yd. Field Goal (5-11, 1:42)	20	23			

JACKSONVILLE JAGUARS										
PASSING	ATT	СР	YDS	SK/YD	TD	LG	INT	RTG		
Trevor Lawrence	41	25	319	2/7	1	29	0	93.4		
TOTAL	41	25	319	2/7	1	29	0	93.4		

RUSHING	ATT	YDS	AVG	LG	TD
James Robinson	17	73	4.3	24	1
Trevor Lawrence	2	11	5.5	12	0
TOTAL	19	84	4.4	24	1

RECEIVING	NO	YDS	AVG	LG	TD
Marvin Jones Jr.	7	100	14.3	28t	1
Laviska Shenault Jr.	6	54	9.0	12	0
Jamal Agnew	5	78	15.6	29	0
James Robinson	3	28	9.3	11	0
Dan Arnold	2	27	13.5	19	0
Luke Farrell	1	21	21.0	21	0
Chris Manhertz	1	11	11.0	11	0
TOTAL	25	319	12.8	29	1

TOP DEFENSE	TOT	S0L0	AST	SCK	YDS	INT
Damien Wilson	12	9	3	0.0	0.0	0
Rayshawn Jenkins	9	6	3	0.0	0.0	0
Andrew Wingard	7	5	2	0.0	0.0	0

FIELD GOALS	FGM/FGA	PERCENT	RESULTS
Matthew Wright	3-3	100.0	40G, 54G, 53G
TOTAL	3-3	100.0	

MIAMI DOLPHINS											
PASSING	ATT	СР	YDS	SK/YD	TD	LG	INT	RTG			
Tua Tagovailoa	47	33	329	0/0	2	32	1	95.1			
Jacoby Brissett	1	1	25	0/0	0	25	0	118.8			
TOTAL	48	34	354	0/0	2	32	1	97.0			

RUSHING	ATT	YDS	AVG	LG	TD
Malcolm Brown	5	24	4.8	16	0
Salvon Ahmed	7	22	3.1	5	0
Tua Tagovailoa	3	22	7.3	8	0
Myles Gaskin	5	9	1.8	4	0
TOTAL	20	77	3.9	16	0

RECEIVING	NO	YDS	AVG	LG	TD
Jaylen Waddle	10	70	7.0	14	2
Mike Gesicki	8	115	14.4	32	0
Durham Smythe	5	59	11.8	25	0
Mack Hollins	4	61	15.3	20	0
Albert Wilson	2	14	7.0	12	0
Myles Gaskin	2	5	2.5	5	0
Salvon Ahmed	1	15	15.0	15	0
Cethan Carter	1	8	8.0	8	0
Malcolm Brown	1	7	7.0	7	0
TOTAL	34	354	10.4	32	2

TOP DEFENSE	TOT	S0L0	AST	SCK	YDS	INT
Jerome Baker	8	5	3	0.0	0.0	0
Andrew Van Ginkel	6	5	1	0.0	0.0	0
Jevon Holland	6	4	2	0.0	0.0	0

FIELD GOALS	FGM/FGA	PERCENT	RESULTS
Jason Sanders	2-3	66.7	33G, 24G, 58WL
TOTAL	2-3	66.0	

Team Statistics	Dolphins	Jaguars
First Downs	23	21
3rd-Down Eff. (Made/Att/Pct)	9/17/53%	3/12/25%
4th-Down Eff. (Made/Att/Pct)	1/2/50%	2/3/67%
Total Net Yards	431	396
Total Plays	68	62
Yards Per Play	6.3	6.4
Rushes/Net Yards	20/77	19/84
Net Passing	354	312
Pass Attempts/Completions	48/34	41/25
Had Intercepted	1	0
Sacked/Yards Lost	0/0	2/7
Punts/Average	4/39.5	4/38.0
Penalties/Yards	7/55	8/54
Fumbles/Lost	1/0	1/1
Possession Time	32:40	27:20



WEEK 8



67,243 ■ Lumen Field ■ Oct 31, 2021

31

Jacksonville Jaguars	0	0	0	7	_	7
Seattle Seahawks	7	10	7	7	_	31

			SCORING DRIVES		
TEAM	QTR	TIME	SCORING PLAY	JAX	SEA
Seahawks	1	04:19	G.Smith 1 yd. run (J.Myers kick) (10-80, 5:09)	0	7
Seahawks	2	09:24	D.Metcalf 16 yd. pass from G.Smith (J.Myers kick) (8-73, 4:06)	0	14
Seahawks	2	00:06	J.Myers 31 yd. Field Goal (12-47, 6:00)	0	17
Seahawks	3	08:09	D.Metcalf 5 yd. pass from G.Smith (J.Myers kick) (8-62, 3:42)	0	24
Jaguars	4	01:49	J. Agnew: 9-yard pass from T. Lawrence (M. Wright kick) (15-80, 4:51)	7	24
Seahawks	4	01:43	T. Homer: 44-yard run (J. Myers kick)	7	31

JACKSUNVILLE JAGUARS												
PASSING	ATT	СР	YDS	SK/YD	TD	LG	INT	RTG				
Trevor Lawrence	54	32	238	1/11	1	17	1	68.3				
TOTAL	54	32	238	1/11	1	17	1	68.3				
RUSHING		ATT	YD	S	AVG		LG	TD				
Carlos Hyde		9	3	32	3.6		7	0				
James Robinson		4	2	22	5.5		14	0				
Trevor Lawrence		3	1	1	3.7		8	0				

RUSHING	ATT	YDS	AVG	LG	TD
Carlos Hyde	9	32	3.6	7	0
James Robinson	4	22	5.5	14	0
Trevor Lawrence	3	11	3.7	8	0
Dare Ogunbowale	2	9	4.5	5	0
Laviska Shenault Jr.	1	8	8.0	8	0
TOTAL	19	82	4.3	14	0

RECEIVING	NO	YDS	AVG	LG	TD
Dan Arnold	8	68	8.5	11	0
Carlos Hyde	6	40	6.7	9	0
Jamal Agnew	6	38	6.3	9t	1
Marvin Jones Jr.	5	35	7.0	13	0
Laviska Shenault Jr.	2	13	6.5	7	0
James Robinson	1	17	17.0	17	0
Tyron Johnson	1	10	10.0	10	0
Dare Ogunbowale	1	9	9.0	9	0
Tavon Austin	1	5	5.0	5	0
Luke Farrell	1	3	3.0	3	0
TOTAL	32	238	7.4	17	1

TOP DEFENSE	ТОТ	S0L0	AST	SCK	YDS	INT
Myles Jack	8	5	3	0.0	0.0	0
Damien Wilson	7	4	3	0.0	0.0	0
Josh Allen	6	5	1	2.0	24.0	0

FIELD GOALS	FGM/FGA	PERCENT	RESULTS
	No Field Goals		

SEATTLE SEAHAWKS								
PASSING	ATT	СР	YDS	SK/YD	TD	LG	INT	RTG
Geno Smith	24	20	195	3/35	2	28	0	128.3
TOTAL	24	20	195	3/35	2	28	0	128.3

RUSHING	ATT	YDS	AVG	LG	TD
Alex Collins	10	44	4.4	12	0
Travis Homer	4	9	2.3	7	0
Geno Smith	2	8	4.0	7	1
Rashaad Penny	7	7	1.0	5	0
DeeJay Dallas	1	6	6.0	6	0
Gerald Everett	1	-5	-5.0	-5	0
TOTAL	25	69	2.8	12	1

RECEIVING	NO	YDS	AVG	LG	TD
Tyler Lockett	12	142	11.8	28	0
DK Metcalf	6	43	7.2	16t	2
Gerald Everett	1	7	7.0	7	0
Travis Homer	1	3	3.0	3	0
TOTAL	20	195	9.8	28	2

TOP DEFENSE	TOT	SOLO	AST	SCK	YDS	INT
Bobby Wagner	14	7	7	0.0	0.0	0
Jamal Adams	10	5	5	0.0	0.0	0
Ugo Amadi	9	8	1	0.0	0.0	0

FIELD GOALS	FGM/FGA	PERCENT	RESULTS
Jason Myers	1-1	100.0	31G
TOTAL	1-1	100.0	

Team Statistics	Jaguars	Seahawks
First Downs	20	17
3rd-Down Eff. (Made/Att/Pct)	5/14/36%	3/10/30%
4th-Down Eff. (Made/Att/Pct)	1/4/25%	1/1/100%
Total Net Yards	309	229
Total Plays	74	52
Yards Per Play	4.2	4.4
Rushes/Net Yards	19/82	25/69
Net Passing	227	160
Pass Attempts/Completions	54/32	24/20
Had Intercepted	1	0
Sacked/Yards Lost	1/11	3/35
Punts/Average	4/48.8	5/45.2
Penalties/Yards	12/93	5/40
Fumbles/Lost	0/0	0/0
Possession Time	31:29	28:31



WEEK 9

63,110 ■ TIAA Bank Field ■ Nov 7, 2021



Buffalo Bills	3	3	0	0	_	6
Jacksonville Jaguars	3	3	0	3	_	9

			SCORING DRIVES		
TEAM	QTR	TIME	SCORING PLAY	BUF	JAX
Jaguars	1	08:57	M.Wright 39 yd. Field Goal (12-54, 6:03)	0	3
Bills	1	03:54	T.Bass 24 yd. Field Goal (12-48, 5:03)	3	3
Bills	2	10:59	T.Bass 41 yd. Field Goal (12-48, 6:24)	6	3
Jaguars	2	05:30	M.Wright 55 yd. Field Goal (10-38, 5:29)	6	6
Jaguars	4	12:10	M.Wright 21 yd. Field Goal (10-27, 4:45)	6	9

JACKSONVILLE JAGUARS									
PASSING	ATT	СР	YDS	SK/YD	TD	LG	INT	RTG	
Trevor Lawrence	26	15	118	2/12	0	23	0	69.1	
C.J. Beathard	2	2	33	0/0	0	28	0	118.8	
TOTAL	28	17	151	2/12	0	28	0	75.1	

RUSHING	ATT	YDS	AVG	LG	TD
Carlos Hyde	21	67	3.2	15	0
Jamal Agnew	1	11	11.0	11	0
Trevor Lawrence	3	4	1.3	3	0
Dare Ogunbowale	1	1	1.0	1	0
Laviska Shenault Jr.	1	-4	-4.0	-4	0
TOTAL	27	79	2.9	15	0

NO	YDS	AVG	LG	TD
4	60	15.0	28	0
4	24	6.0	9	0
3	27	9.0	23	0
3	21	7.0	12	0
1	9	9.0	9	0
1	6	6.0	6	0
1	4	4.0	4	0
17	151	8.9	28	0
	4 4 3 3 1 1	4 60 4 24 3 27 3 21 1 9 1 6 1 4	4 60 15.0 4 24 6.0 3 27 9.0 3 21 7.0 1 9 9.0 1 6 6.0 1 4 4.0	4 60 15.0 28 4 24 6.0 9 3 27 9.0 23 3 21 7.0 12 1 9 9.0 9 1 6 6.0 6 1 4 4.0 4

TOP DEFENSE	TOT	SOLO	AST	SCK	YDS	INT
Josh Allen	8	8	0	1.0	10.0	1
Damien Wilson	7	5	2	0.0	0.0	0
Myles Jack	7	5	2	0.0	0.0	0

FIELD GOALS	FGM/FGA	PERCENT	RESULTS
Matthew Wright	3-4	75.0	39G, 55G, 42WL, 21G
TOTAL	2 /	7E 0	

BUFFALO BILLS									
PASSING	ATT	СР	YDS	SK/YD	TD	LG	INT	RTG	
Josh Allen	47	31	264	4/35	0	28	2	62.7	
TOTAL	47	31	264	4/35	0	28	2	62.7	

RUSHING	ATT	YDS	AVG	LG	TD
Josh Allen	5	50	10.0	22	0
Devin Singletary	6	16	2.7	5	0
Zack Moss	3	6	2.0	7	0
TOTAL	14	72	5.1	22	0

RECEIVING	NO	YDS	AVG	LG	TD
Cole Beasley	8	33	4.1	9	0
Devin Singletary	7	43	6.1	14	0
Stefon Diggs	6	85	14.2	28	0
Emmanuel Sanders	4	65	16.3	22	0
Zack Moss	2	18	9.0	13	0
Isaiah McKenzie	2	10	5.0	9	0
Tommy Sweeney	2	10	5.0	7	0
TOTAL	31	264	8.5	28	0

TOP DEFENSE	TOT	S0L0	AST	SCK	YDS	INT
Tremaine Edmunds	8	3	5	0.0	0.0	0
Levi Wallace	7	6	1	0.0	0.0	0
Siran Neal	6	4	2	nη	0.0	0

FIELD GOALS	FGM/FGA	PERCENT	RESULTS
Tyler Bass	2-2	100.0	24G, 41G
TOTAL	2-2	100.0	

Team Statistics	Bills	Jaguars
First Downs	17	16
3rd-Down Eff. (Made/Att/Pct)	6/15/40%	2/13/15%
4th-Down Eff. (Made/Att/Pct)	0/1/0%	2/2/100%
Total Net Yards	301	218
Total Plays	65	57
Yards Per Play	4.6	3.8
Rushes/Net Yards	14/72	27/79
Net Passing	229	139
Pass Attempts/Completions	47/31	28/17
Had Intercepted	2	0
Sacked/Yards Lost	4/35	2/12
Punts/Average	3/49.3	4/45.0
Penalties/Yards	12/118	8/54
Fumbles/Lost	2/1	1/1
Possession Time	30:38	29:22



WEEK 10

60,622 ■ Lucas Oil Stadium ■ Nov 14, 2021



Jacksonville Jaguars 6	3	0	8	-	17
Indianapolis Colts 17	3	0	3	_	23

	SCORING DRIVES						
TEAM	QTR	TIME	SCORING PLAY	JAX	IND		
Colts	1	09:57	M.Badgley 24 yd. Field Goal (10-63, 5:03)	0	3		
Colts	1	08:23	E.Speed 12 yd. return of blocked punt (M.Badgley kick)	0	10		
Colts	1	02:48	J.Taylor 4 yd. run (M.Badgley kick) (8-53, 4:07)	0	17		
Jaguars	1	01:03	J.Agnew 66 yd. run (kick failed, wr) (4-78, 1:45)	6	17		
Colts	2	01:43	M.Badgley 29 yd. Field Goal (9-71, 3:39)	6	20		
Jaguars	2	00:00	M.Wright 56 yd. Field Goal (6-32, 0:36)	9	20		
Jaguars	4	10:34	J.Robinson 1 yd. run (T.Lawrence-D.Arnold pass) (10-65, 5:10)	17	20		
Colts	4	02:22	M.Badgley 37 yd. Field Goal (11-64, 5:06)	17	23		

JACKSONVILLE JAGUARS									
PASSING	ATT	СР	YDS	SK/YD	TD	LG	INT	RTG	
Trevor Lawrence	35	16	162	3/10	0	24	0	59.5	
TOTAL	35	16	162	3/10	0	24	0	59.5	

RUSHING	ATT	YDS	AVG	LG	TD
Jamal Agnew	3	79	26.3	66t	1
James Robinson	12	57	4.8	18	1
Trevor Lawrence	5	33	6.6	12	0
Laviska Shenault Jr.	2	6	3.0	5	0
Carlos Hyde	2	4	2.0	5	0
TOTAL	24	179	7.5	66T	2

RECEIVING	NO	YDS	AVG	LG	TD
Dan Arnold	5	67	13.4	24	0
James Robinson	4	27	6.8	9	0
Laviska Shenault Jr.	3	15	5.0	6	0
Marvin Jones Jr.	2	35	17.5	23	0
Laquon Treadwell	1	18	18.0	18	0
Carlos Hyde	1	0	0.0	0	0
TOTAL	16	162	10.1	24	0

TOP DEFENSE	TOT	SOLO	AST	SCK	YDS	INT
Malcom Brown	6	4	2	0.0	0.0	0
Rayshawn Jenkins	6	4	2	0.0	0.0	0
Dawuane Smoot	5	3	2	0.0	0.0	0

FIELD GOALS	FGM/FGA	PERCENT	RESULTS
Matthew Wright	1-2	50.0	56G, 51WR
ΤΟΤΔΙ	12	50.0	

INDIANAPOLIS COLTS									
PASSING	ATT	СР	YDS	SK/YD	TD	LG	INT	RTG	
Carson Wentz	34	22	180	1/12	0	27	0	78.1	
TOTAL	34	22	180	1/12	0	27	0	78.1	

RUSHING	ATT	YDS	AVG	LG	TD
Jonathan Taylor	21	116	5.5	34	1
Nyheim Hines	2	12	6.0	9	0
Carson Wentz	4	-1	-0.3	2	0
TOTAL	27	127	4.7	34	1

RECEIVING	NO	YDS	AVG	LG	TD
Jonathan Taylor	6	10	1.7	6	0
Michael Pittman Jr.	5	71	14.2	27	0
Jack Doyle	3	31	10.3	12	0
Nyheim Hines	2	17	8.5	10	0
Zach Pascal	2	9	4.5	12	0
Ashton Dulin	1	16	16.0	16	0
Kylen Granson	1	15	15.0	15	0
Mo Alie-Cox	1	6	6.0	6	0
T.Y. Hilton	1	5	5.0	5	0
TOTAL	22	180	8.2	27	0

TOP DEFENSE	TOT	SOLO	AST	SCK	YDS	INT
Andrew Sendejo	7	6	1	0.0	0.0	0
Bobby Okereke	7	5	2	0.0	0.0	0
Darius Leonard	4	/.	2	0.0	0.0	n

FIELD GOALS	FGM/FGA	PERCENT	RESULTS
Michael Badgley	3-3	100.0	24G, 29G, 37G
TOTAL	3-3	100.0	

Team Statistics	Jaguars	Colts
First Downs	15	15
3rd-Down Eff. (Made/Att/Pct)	5/15/33%	4/15/27%
4th-Down Eff. (Made/Att/Pct)	0/0/0%	0/0/0%
Total Net Yards	331	295
Total Plays	62	62
Yards Per Play	5.3	4.8
Rushes/Net Yards	24/179	27/127
Net Passing	152	168
Pass Attempts/Completions	35/16	34/22
Had Intercepted	0	0
Sacked/Yards Lost	3/10	1/12
Punts/Average	8/41.5	7/45.6
Penalties/Yards	8/79	7/47
Fumbles/Lost	2/1	0/0
Possession Time	27:44	32:16



WEEK 11



60,268 ■ TIAA Bank Field ■ Nov 21, 2021

30

San Francisco 49ers 3	17	7	3	_	30
Jacksonville Jaguars 0	3	0	7	_	10

	SCORING DRIVES				
TEAM	QTR	TIME	SCORING PLAY	SF	JAX
49ers	1	01:55	R.Gould 20 yd. Field Goal (20-87,13:05)	3	0
49ers	2	11:24	D.Samuel 25 yd. run (R.Gould kick) (7-80, 3:56)	10	0
49ers	2	08:25	B.Aiyuk 6 yd. pass from J.Garoppolo (R.Gould kick) (7-35, 2:51)	17	0
Jaguars	2	01:53	M.Wright 30 yd. Field Goal (12-67, 6:32)	17	3
49ers	2	00:00	R.Gould 48 yd. Field Goal (7-45, 1:53)	20	3
49ers	3	08:49	G.Kittle 1 yd. pass from J.Garoppolo (R.Gould kick) (11-77, 5:45)	27	3
49ers	4	05:33	R.Gould 45 yd. Field Goal (5-17, 3:00)	30	3
Jaguars	4	03:04	J.Robinson 1 yd. run (M.Wright kick) (8-75, 2:29)	30	10

JACKSONVILLE JAGUARS								
PASSING	ATT	СР	YDS	SK/YD	TD	LG	INT	RTG
Trevor Lawrence	25	16	158	3/12	0	22	0	81.8
TOTAL	25	16	158	3/12	0	22	0	81.8

RUSHING	ATT	YDS	AVG	LG	TD
James Robinson	12	29	2.4	7	1
Trevor Lawrence	3	23	7.7	10	0
Jamal Agnew	1	2	2.0	2	0
TOTAL	16	54	3.4	10	1

RECEIVING	NO	YDS	AVG	LG	TD
Laviska Shenault Jr.	5	50	10.0	16	0
Marvin Jones Jr.	4	52	13.0	22	0
Jamal Agnew	3	18	6.0	8	0
James Robinson	2	9	4.5	6	0
Tavon Austin	1	18	18.0	18	0
Laquon Treadwell	1	11	11.0	11	0
TOTAL	16	158	9.9	22	0

TOP DEFENSE	TOT	SOLO	AST	SCK	YDS	INT
Myles Jack	12	5	7	0.0	0.0	0
Josh Allen	10	4	6	0.0	0.0	0
Damien Wilson	8	4	4	1.0	6.0	0

FIELD GOALS	FGM/FGA	PERCENT	RESULTS
Matthew Wright	1-1	100.0	30G
TOTAL	1-1	100.0	

SAN FRANCISCO 49ERS								
PASSING	ATT	СР	YDS	SK/YD	TD	LG	INT	RTG
Jimmy Garoppolo	22	16	176	2/14	2	34	0	126.3
TOTAL	22	16	176	2/14	2	34	0	126.3

RUSHING	ATT	YDS	AVG	LG	TD
Deebo Samuel	8	79	9.9	25t	1
Jeff Wilson Jr.	19	50	2.6	11	0
Trey Sermon	10	32	3.2	12	0
Jimmy Garoppolo	2	6	3.0	3	0
Trey Lance	3	4	1.3	7	0
TOTAL	42	171	4.1	25T	1

RECEIVING	NO	YDS	AVG	LG	TD
Brandon Aiyuk	7	85	12.1	34	1
George Kittle	4	34	8.5	13	1
Trey Sermon	1	23	23.0	23	0
Deebo Samuel	1	15	15.0	15	0
Jeff Wilson Jr.	1	8	8.0	8	0
Kyle Juszczyk	1	7	7.0	7	0
Jauan Jennings	1	4	4.0	4	0
TOTAL	16	176	11.0	34	2

TOP DEFENSE	TOT	SOLO	AST	SCK	YDS	INT
Fred Warner	7	4	3	0.0	0.0	0
Jimmie Ward	5	2	3	0.0	0.0	0
Ambry Thomas	4	4	0	0.0	0.0	0

FIELD GOALS	FGM/FGA	PERCENT	RESULTS
Robbie Gould	3-3	100.0	20G, 48G, 45G
TOTAL	3-3	100.0	

Team Statistics	49ers	Jaguars
First Downs	25	14
3rd-Down Eff. (Made/Att/Pct)	6/12/50%	5/11/45%
4th-Down Eff. (Made/Att/Pct)	1/1/100%	1/1/100%
Total Net Yards	333	200
Total Plays	66	44
Yards Per Play	5.0	4.5
Rushes/Net Yards	42/171	16/54
Net Passing	162	146
Pass Attempts/Completions	22/16	25/16
Had Intercepted	0	0
Sacked/Yards Lost	2/14	3/12
Punts/Average	2/44.0	4/48.3
Penalties/Yards	1/12	8/56
Fumbles/Lost	1/0	2/2
Possession Time	38:22	21:38



WEEK 12

60,031 ■ TIAA Bank Field ■ Nov 28, 2021



Atlanta Falcons	7	7	7	0 -	21
Jacksonville Jaguars	0	3	8	3 —	14

			SCORING DRIVES		
TEAM	QTR	TIME	SCORING PLAY	ATL	JAX
Falcons	1	00:38	C.Patterson 7 yd. run (Y.Koo kick) (9-81, 5:17)	7	0
Falcons	2	06:40	C.Patterson 12 yd. run (Y.Koo kick) (4-29, 1:04)	14	0
Jaguars	2	00:45	M.Wright 22 yd. Field Goal (14-70, 5:55)	14	3
Falcons	3	07:47	R.Gage 12 yd. pass from M.Ryan (Y.Koo kick) (9-88, 5:01)	21	3
Jaguars	3	00:22	T.Austin 7 yd. pass from T.Lawrence (T.Lawrence-J.O'Shaughnessy pass) (9-72, 3:44)	21	11
Jaguars	4	06:28	M.Wright 34 yd. Field Goal (14-74, 6:29)	21	14

JACKSUNVILLE JAGUARS								
PASSING	ATT	СР	YDS	SK/YD	TD	LG	INT	RTG
Trevor Lawrence	42	23	228	1/12	1	26	1	68.4
TOTAL	42	23	228	1/12	1	26	1	68.4

RUSHING	ATT	YDS	AVG	LG	TD
James Robinson	17	86	5.1	12	0
Trevor Lawrence	5	39	7.8	10	0
Carlos Hyde	6	16	2.7	8	0
TOTAL	28	141	5.0	12	0

RECEIVING	NO	YDS	AVG	LG	TD
Laviska Shenault Jr.	5	33	6.6	24	0
Laquon Treadwell	4	53	13.3	20	0
Marvin Jones Jr.	4	43	10.8	21	0
James O'Shaughnessy	3	29	9.7	21	0
James Robinson	3	29	9.7	26	0
Tavon Austin	2	21	10.5	14	1
Chris Manhertz	1	11	11.0	11	0
Dan Arnold	1	9	9.0	9	0
TOTAL	23	228	9.9	26	1

TOP DEFENSE	TOT	SOLO	AST	SCK	YDS	INT
Myles Jack	8	4	4	0.0	0.0	0
Nevin Lawson	6	3	3	0.0	0.0	0
Rayshawn Jenkins	6	5	1	0.0	0.0	0

FIELD GOALS	FGM/FGA	PERCENT	RESULTS
Matthew Wright	2-2	100.0	22G, 34G
TOTAL	2-2	100.0	

ATLANTA FALCONS								
PASSING	ATT	СР	YDS	SK/YD	TD	LG	INT	RTG
Matt Ryan	29	19	190	1/7	1	20	1	81.1
TOTAL	29	19	190	1/7	1	20	1	81.1

RUSHING	ATT	YDS	AVG	LG	TD
Cordarrelle Patterson	16	108	6.8	27	2
Wayne Gallman	4	19	4.8	15	0
Mike Davis	5	16	3.2	6	0
Matt Ryan	4	6	1.5	7	0
TOTAL	29	149	5.1	27	2

RECEIVING	NO	YDS	AVG	LG	TD
Russell Gage	6	62	10.3	15	1
Mike Davis	3	25	8.3	18	0
Cordarrelle Patterson	2	27	13.5	20	0
Kyle Pitts	2	26	13.0	19	0
Tajae Sharpe	2	22	11.0	13	0
Keith Smith	2	16	8.0	10	0
Parker Hesse	1	7	7.0	7	0
Olamide Zaccheaus	1	5	5.0	5	0
TOTAL	19	190	10.0	20	1

TOP DEFENSE	TOT	SOLO	AST	SCK	YDS	INT
Mykal Walker	11	6	5	0.0	0.0	0
Foyesade Oluokun	10	5	5	0.0	0.0	0
Adetokupho Ogundeji	9	5	4	nη	nη	0

FIELD GOALS	FGM/FGA	PERCENT	RESULTS
	No Field Goals		

Team Statistics	Falcons	Jaguars
First Downs	21	20
3rd-Down Eff. (Made/Att/Pct)	5/12/42%	9/16/56%
4th-Down Eff. (Made/Att/Pct)	0/0/0%	0/2/0%
Total Net Yards	332	357
Total Plays	59	71
Yards Per Play	5.6	5.0
Rushes/Net Yards	29/149	28/141
Net Passing	183	216
Pass Attempts/Completions	29/19	42/23
Had Intercepted	1	1
Sacked/Yards Lost	1/7	1/12
Punts/Average	5/44.8	3/43.3
Penalties/Yards	5/26	6/43
Fumbles/Lost	0/0	3/1
Possession Time	30:52	29:08



WEEK 13

70,801 ■ SoFi Stadium ■ Dec 5, 2021



Jacksonville Jaguars	. 0	7	0	0	_	7
Los Angeles Rams	10	6	14	7	_	37

	SCORING DRIVES								
TEAM	QTR	TIME	SCORING PLAY	JAX	LAR				
Rams	1	12:20	M.Gay 40 yd. Field Goal (6-12, 2:40)	0	3				
Rams	1	10:25	S.Michel 5 yd. run (M.Gay kick) (3-27, 1:21)	0	10				
Jaguars	2	13:23	C.Hyde 1 yd. run (M.Wright kick) (13-73, 6:32)	7	10				
Rams	2	07:41	M.Gay 44 yd. Field Goal (10-57, 5:42)	7	13				
Rams	2	00:19	M.Gay 37 yd. Field Goal (10-70, 1:56)	7	16				
Rams	3	11:43	C.Kupp 29 yd. pass from M.Stafford (M.Gay kick) (4-85, 2:18)	7	23				
Rams	3	03:27	V.Jefferson 2 yd. pass from M.Stafford (M.Gay kick) (10-62, 5:09)	7	30				
Rams	4	10:52	O.Beckham 1 yd. pass from M.Stafford (M.Gay kick) (10-55, 5:35)	7	37				

JACKSONVILLE JAGUARS								
PASSING	ATT	СР	YDS	SK/YD	TD	LG	INT	RTG
Trevor Lawrence	28	16	145	2/9	0	28	0	71.3
TOTAL	28	16	145	2/9	0	28	0	71.3

RUSHING	ATT	YDS	AVG	LG	TD
Carlos Hyde	9	24	2.7	10	1
James Robinson	8	24	3.0	13	0
Trevor Lawrence	4	10	2.5	9	0
C.J. Beathard	1	2	2.0	2	0
Laviska Shenault Jr.	3	1	0.3	3	0
TOTAL	25	61	2.4	13	1

RECEIVING	NO	YDS	AVG	LG	TD
Laquon Treadwell	4	62	15.5	28	0
Laviska Shenault Jr.	3	30	10.0	17	0
James O'Shaughnessy	2	13	6.5	7	0
Marvin Jones Jr.	2	11	5.5	6	0
Jaydon Mickens	2	10	5.0	12	0
James Robinson	1	11	11.0	11	0
Tavon Austin	1	9	9.0	9	0
Carlos Hyde	1	-1	-1.0	-1	0
TOTAL	16	145	9.1	28	0

TOP DEFENSE	TOT	SOLO	AST	SCK	YDS	INT
Andrew Wingard	8	3	5	0.0	0.0	0
Myles Jack	7	3	4	0.0	0.0	0
Nevin Lawson	7	7	0	0.0	0.0	0

FIELD GOALS	FGM/FGA	PERCENT	RESULTS
•	No Field Cools		

LOS ANGELES RAMS								
PASSING	ATT	СР	YDS	SK/YD	TD	LG	INT	RTG
Matthew Stafford	38	26	295	1/5	3	43	0	117.8
TOTAL	38	26	295	1/5	3	43	0	117.8

RUSHING	ATT	YDS	AVG	LG	TD
Sony Michel	24	121	5.0	25	1
Mekhi Sargent	2	5	2.5	3	0
Matthew Stafford	1	2	2.0	2	0
TOTAL	27	128	4.7	25	1

RECEIVING	NO	YDS	AVG	LG	TD
Cooper Kupp	8	129	16.1	43	1
Van Jefferson	6	41	6.8	19	1
Tyler Higbee	5	48	9.6	22	0
Sony Michel	3	8	2.7	5	0
Odell Beckham	2	28	14.0	27	1
Ben Skowronek	1	35	35.0	35	0
Kendall Blanton	1	6	6.0	6	0
TOTAL	26	295	11.3	43	3

TOP DEFENSE	TOT	SOLO	AST	SCK	YDS	INT
Ernest Jones	9	5	4	0.5	1.5	0
Jordan Fuller	8	5	3	0.0	0.0	0
A'Shawn Robinson	5	1	4	0.0	0.0	0

FIELD GOALS	FGM/FGA	PERCENT	RESULTS
Matt Gay	3-3	100.0	40G, 44G, 37G
TOTAL	3-3	100.0	

Team Statistics	Jaguars	Rams
First Downs	14	24
3rd-Down Eff. (Made/Att/Pct)	5/12/42%	5/12/42%
4th-Down Eff. (Made/Att/Pct)	1/2/50%	1/1/100%
Total Net Yards	197	418
Total Plays	55	66
Yards Per Play	3.6	6.3
Rushes/Net Yards	25/61	27/128
Net Passing	136	290
Pass Attempts/Completions	28/16	38/26
Had Intercepted	0	0
Sacked/Yards Lost	2/9	1/5
Punts/Average	5/49.4	3/50.0
Penalties/Yards	3/39	7/47
Fumbles/Lost	3/2	1/0
Possession Time	26:15	33:45



WEEK 14

67,808 ■ Nissan Stadium ■ Dec 12, 2021



Jacksonville Jaguars	0	0	0	0 —	0
Tennessee Titans	7	3	7	3 —	20

	SCORING DRIVES							
TEAM	QTR	TIME	SCORING PLAY	JAX	TEN			
Titans	1	10:03	D.Foreman 5 yd. run (R.Bullock kick) (10-74, 4:57)	0	7			
Titans	2	03:10	R.Bullock 44 yd. Field Goal (15-62, 8:04)	0	10			
Titans	3	02:51	R.Tannehill 5 yd. run (R.Bullock kick) (11-69, 5:10)	0	17			
Titans	4	02:20	R.Bullock 29 yd. Field Goal (4-3, 1:12)	0	20			

JACKSUNVILLE JAGUAKS									
PASSING	ATT	СР	YDS	SK/YD	TD	LG	INT	RTG	
Trevor Lawrence	40	24	221	3/37	0	41	4	35.5	
TOTAL	40	24	221	3/37	0	41	4	35.5	

RUSHING	ATT	YDS	AVG	LG	TD
James Robinson	6	4	0.7	5	0
Carlos Hyde	1	2	2.0	2	0
Trevor Lawrence	1	2	2.0	2	0
TOTAL	8	8	1.0	5	0

RECEIVING	NO	YDS	AVG	LG	TD
Marvin Jones Jr.	6	70	11.7	31	0
Laquon Treadwell	4	68	17.0	41	0
Laviska Shenault Jr.	4	34	8.5	14	0
James O'Shaughnessy	4	21	5.3	7	0
Tavon Austin	3	17	5.7	7	0
Dare Ogunbowale	2	5	2.5	3	0
Carlos Hyde	1	6	6.0	6	0
TOTAL	24	221	9.2	41	0

TOP DEFENSE	ТОТ	S0L0	AST	SCK	YDS	INT
Damien Wilson	10	6	4	1.0	7.0	0
Myles Jack	9	6	3	0.0	0.0	0
Andrew Wingard	8	5	3	0.0	0.0	0

FIELD GOALS	FGM/FGA	PERCENT	RESULTS
•	No Field Coals		<u> </u>

TENNESSEE TITANS									
PASSING	ATT	СР	YDS	SK/YD	TD	LG	INT	RTG	
Ryan Tannehill	31	20	191	4/30	0	24	0	81.5	
TOTAL	31	20	191	4/30	0	24	0	81.5	

RUSHING	ATT	YDS	AVG	LG	TD
D'Onta Foreman	13	47	3.6	8	1
Ryan Tannehill	4	29	7.3	17	1
Jeremy McNichols	8	16	2.0	12	0
Dontrell Hilliard	6	13	2.2	4	0
Logan Woodside	3	-3	-1.0	-1	0
TOTAL	34	102	3.0	17	2

RECEIVING	NO	YDS	AVG	LG	TD
Anthony Firkser	4	34	8.5	11	0
Julio Jones	4	33	8.3	16	0
Geoff Swaim	3	45	15.0	24	0
Nick Westbrook-Ikhine	3	31	10.3	15	0
D'Onta Foreman	2	15	7.5	11	0
Chester Rogers	1	13	13.0	13	0
Racey McMath	1	9	9.0	9	0
Cody Hollister	1	6	6.0	6	0
MyCole Pruitt	1	5	5.0	5	0
TOTAL	20	191	9.6	24	0

TOP DEFENSE	ТОТ	SOLO	AST	SCK	YDS	INT
Rashaan Evans	6	1	5	0.0	0.0	1
Elijah Molden	5	2	3	0.0	0.0	0
Kevin Byard	5	2	3	nη	0.0	0

FIELD GOALS	FGM/FGA	PERCENT	RESULTS
Randy Bullock	2-3	66.7	47WR, 44G, 29G
TOTAL	2-3	66.0	

Team Statistics	Jaguars	Titans
First Downs	9	22
3rd-Down Eff. (Made/Att/Pct)	5/13/38%	6/15/40%
4th-Down Eff. (Made/Att/Pct)	1/2/50%	0/0/0%
Total Net Yards	192	263
Total Plays	51	69
Yards Per Play	3.8	3.8
Rushes/Net Yards	8/8	34/102
Net Passing	184	161
Pass Attempts/Completions	40/24	31/20
Had Intercepted	4	0
Sacked/Yards Lost	3/37	4/30
Punts/Average	5/45.0	5/38.4
Penalties/Yards	9/79	2/15
Fumbles/Lost	0/0	1/0
Possession Time	23:03	36:57



WEEK 15

60,252 ■ TIAA Bank Field ■ Dec 19, 2021



Houston Texans	14	6	3	7 -	_	30
Jacksonville Jaguars	3	7	3	3 -	_	16

			SCORING DRIVES		
TEAM	QTR	TIME	SCORING PLAY	HOU	JAX
Texans	1	06:39	B.Cooks 22 yd. pass from D.Mills (K.Fairbairn kick) (15-75, 8:21)	7	0
Jaguars	1	01:42	M.Wright 22 yd. Field Goal (9-79, 4:57)	7	3
Texans	1	01:26	T.Smith 98 yd. kickoff return (K.Fairbairn kick) (0-0, 0:16)	14	3
Jaguars	2	12:09	J.Robinson 1 yd. run (M.Wright kick) (10-75, 4:17)	14	10
Texans	2	03:06	K.Fairbairn 52 yd. Field Goal (7-15, 4:43)	17	10
Texans	2	00:00	K.Fairbairn 51 yd. Field Goal (5-29, 0:21)	20	10
Texans	3	10:39	K.Fairbairn 25 yd. Field Goal (7-40, 2:13)	23	10
Jaguars	3	04:47	M.Wright 38 yd. Field Goal (12-55, 5:52)	23	13
Jaguars	4	11:18	M.Wright 35 yd. Field Goal (4-5, 2:04)	23	16
Texans	4	02:22	B.Cooks 43 yd. pass from D.Mills (K.Fairbairn kick) (6-55, 2:47)	30	16

JACKSONVILLE JAGUARS								
PASSING	ATT	СР	YDS	SK/YD	TD	LG	INT	RTG
Trevor Lawrence	38	22	210	3/21	0	30	0	73.4
TOTAL	38	22	210	3/21	0	30	0	73.4
RUSHING		1	YD9	3	AVG		I G	TD

RUSHING	ATT	YDS	AVG	LG	TD
James Robinson	18	75	4.2	16	1
Trevor Lawrence	5	21	4.2	10	0
Laviska Shenault Jr.	1	10	10.0	10	0
Dare Ogunbowale	1	1	1.0	1	0
TOTAL	25	107	4.3	16	1

RECEIVING	NO	YDS	AVG	LG	TD
Laquon Treadwell	6	57	9.5	21	0
James O'Shaughnessy	4	60	15.0	30	0
Laviska Shenault Jr.	4	39	9.8	11	0
James Robinson	3	13	4.3	5	0
Marvin Jones Jr.	2	14	7.0	9	0
Chris Manhertz	1	11	11.0	11	0
Tavon Austin	1	11	11.0	11	0
Dare Ogunbowale	1	5	5.0	5	0
TOTAL	22	210	9.5	30	0

TOP DEFENSE	TOT	S0L0	AST	SCK	YDS	INT
Andrew Wingard	9	5	4	0.0	0.0	0
Myles Jack	6	5	1	0.0	0.0	0
Dawuane Smoot	5	1	4	0.0	0.0	0

FIELD GOALS	FGM/FGA	PERCENT	RESULTS
Matthew Wright	3-3	100.0	22G, 38G, 35G
TOTAL	2.2	100.0	

	HOU	STON	TEXAN	S				
PASSING	ATT	СР	YDS	SK/YD	TD	LG	INT	RTG
Davis Mills	30	19	209	1/3	2	43t	1	92.2
TOTAL	30	19	209	1/3	2	43T	1	92.2

RUSHING	ATT	YDS	AVG	LG	TD
Rex Burkhead	16	41	2.6	8	0
David Johnson	6	24	4.0	6	0
Royce Freeman	3	8	2.7	4	0
Davis Mills	1	2	2.0	2	0
TOTAL	26	75	2.9	8	0

RECEIVING	NO	YDS	AVG	LG	TD
Brandin Cooks	7	102	14.6	43t	2
Phillip Dorsett II	2	43	21.5	33	0
Jordan Akins	2	24	12.0	18	0
Nico Collins	2	14	7.0	7	0
Chris Conley	2	12	6.0	11	0
Pharaoh Brown	2	5	2.5	3	0
Rex Burkhead	1	6	6.0	6	0
David Johnson	1	3	3.0	3	0
TOTAL	19	209	11 0	/.2T	2

TOP DEFENSE	TOT	S0L0	AST	SCK	YDS	INT
Garret Wallow	11	6	5	1.0	1.0	0
Tavierre Thomas	11	7	4	0.0	0.0	0
Novilla Hawitt	0			0.0	0.0	0

FIELD GOALS	FGM/FGA	PERCENT	RESULTS
Ka'imi Fairbairn	3-3	100.0	52G, 51G, 25G
TOTAL	2.2	100.0	

Team Statistics	Texans	Jaguars
First Downs	13	21
3rd-Down Eff. (Made/Att/Pct)	10/18/56%	3/14/21%
4th-Down Eff. (Made/Att/Pct)	0/0/0%	2/3/67%
Total Net Yards	281	296
Total Plays	57	66
Yards Per Play	4.9	4.5
Rushes/Net Yards	26/75	25/107
Net Passing	206	189
Pass Attempts/Completions	30/19	38/22
Had Intercepted	1	0
Sacked/Yards Lost	1/3	3/21
Punts/Average	4/48.3	5/47.4
Penalties/Yards	9/65	4/40
Fumbles/Lost	0/0	0/0
Possession Time	30:07	29:53



WEEK 16



67,120 ■ MetLife Stadium ■ Dec 26, 2021

26

Jacksonville Jaguars	3	9	3	6	_	21
New York Jets		7	3	10	_	26

	SCORING DRIVES							
TEAM	QTR	TIME	SCORING PLAY	JAX	ΝΥЈ			
Jaguars	1	08:12	M.Wright 21 yd. Field Goal (12-73, 6:48)	3	0			
Jets	1	03:54	Z.Wilson 52 yd. run (kick blocked) (8-91, 4:18)	3	6			
Jaguars	2	13:08	W.Richardson fumble recovery in end zone (run failed) (12-75, 5:46)	9	6			
Jets	2	12:57	B.Berrios 102 yd. kickoff return (E.Pineiro kick) (0-0, 0:11)	9	13			
Jaguars	2	08:15	M.Wright 45 yd. Field Goal (11-48, 4:42)	12	13			
Jets	3	09:47	E.Pineiro 42 yd. Field Goal (9-48, 5:13)	12	16			
Jaguars	3	00:25	M.Wright 40 yd. Field Goal (10-75, 4:39)	15	16			
Jets	4	09:16	C.McDermott 1 yd. pass from Z.Wilson (E.Pineiro kick) (11-80, 6:09)	15	23			
Jaguars	4	05:25	D.Ogunbowale 1 yd. run (pass failed) (8-75, 3:51)	21	23			
Jets	4	01:47	E.Pineiro 20 yd. Field Goal (10-67, 3:38)	21	26			

JACKSONVILLE JAGUARS								
PASSING	ATT	СР	YDS	SK/YD	TD	LG	INT	RTG
Trevor Lawrence	39	26	280	1/28	0	25	0	87.6
TOTAL	39	26	280	1/28	0	25	0	87.6

RUSHING	ATT	YDS	AVG	LG	TD
Dare Ogunbowale	17	57	3.4	9	1
Trevor Lawrence	6	37	6.2	26	0
Tavon Austin	3	21	7.0	8	0
James Robinson	3	10	3.3	9	0
Andrew Wingard	1	4	4.0	4	0
Nathan Cottrell	1	3	3.0	3	0
TOTAL	31	132	4.3	26	1

RECEIVING	NO	YDS	AVG	LG	TD
Marvin Jones Jr.	8	74	9.3	19	0
Tavon Austin	6	68	11.3	25	0
Laquon Treadwell	4	54	13.5	20	0
James O'Shaughnessy	4	49	12.3	22	0
Jacob Hollister	2	20	10.0	11	0
Dare Ogunbowale	2	15	7.5	9	0
TOTAL	26	280	10.8	25	0

TOP DEFENSE	TOT	S0L0	AST	SCK	YDS	INT
Chapelle Russell	7	5	2	0.0	0.0	0
Tyson Campbell	7	4	3	0.0	0.0	0
Daniel Thomas	6	4	2	0.0	0.0	0

FIELD GOALS	FGM/FGA	PERCENT	RESULTS
Matthew Wright	3-3	100.0	21G, 45G, 40G
TOTAL	2.2	100.0	

	NEV	V YOR	K JETS					
PASSING	ATT	СР	YDS	SK/YD	TD	LG	INT	RTG
Zach Wilson	22	14	102	1/2	1	22	0	89.6
TOTAL	22	14	102	1/2	1	22	0	89.6

RUSHING	ATT	YDS	AVG	LG	TD
					0
Michael Carter	16	118	7.4	38	U
Zach Wilson	4	91	22.8	52t	1
Tevin Coleman	14	57	4.1	12	0
Braden Mann	1	4	4.0	4	0
Braxton Berrios	1	3	3.0	3	0
TOTAL	36	273	7.6	52T	1

RECEIVING	NO	YDS	AVG	LG	TD
Braxton Berrios	5	37	7.4	12	0
Tyler Kroft	3	29	9.7	22	0
Keelan Cole	2	25	12.5	19	0
Michael Carter	2	6	3.0	4	0
Tevin Coleman	1	4	4.0	4	0
Conor McDermott	1	1	1.0	1t	1
TOTAL	14	102	7.3	22	1

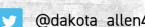
TOP DEFENSE	TOT	S0L0	AST	SCK	YDS	INT
C.J. Mosley	10	6	4	1.0	28.0	0
Jarrad Davis	8	6	2	0.0	0.0	0
Javelin Guidry	7	5	2	0.0	0.0	n

FIELD GOALS	FGM/FGA	PERCENT	RESULTS
Eddy Pineiro	2-2	100.0	42G, 20G
TOTAL	2-2	100.0	

Team Statistics	Jaguars	Jets
First Downs	27	18
3rd-Down Eff. (Made/Att/Pct)	6/13/46%	4/12/33%
4th-Down Eff. (Made/Att/Pct)	2/3/67%	3/5/60%
Total Net Yards	384	373
Total Plays	71	59
Yards Per Play	5.4	6.3
Rushes/Net Yards	31/132	36/273
Net Passing	252	100
Pass Attempts/Completions	39/26	22/14
Had Intercepted	0	0
Sacked/Yards Lost	1/28	1/2
Punts/Average	1/59.0	1/55.0
Penalties/Yards	2/10	7/94
Fumbles/Lost	2/1	0/0
Possession Time	32:18	27:42



DAKOTA ALLEN I





@dakota allen40



@dakota allen40

POSITION: LINEBACKER

HT: 6-1 WT: 220 DOB: 11-2-1995

COLLEGE: TEXAS TECH

HOMETOWN: HUMBLE, TEXAS

ACQ: PS (LAR)-'19 **EXP:** 3rd YEAR

KEY TRANSACTIONS

- Originally drafted by the L.A. Rams in the seventh round (251st overall) of the 2019 Draft
- Signed by Jacksonville from the L.A. Rams practice squad on 12/10/19

PRO

2021 (Jaguars)

- 12/26 at NYJ: Saw action on defense and special teams... Left the game in the third quarter with a shoulder injury
- 12/19 vs. HOU: Saw action on special teams 12/12 at TEN: Saw action on special teams 12/5 at LAR: Saw action on special teams

- 11/28 vs. ATL: Inactive 11/21 vs. S.F.: Inactive (shoulder)
- 11/14 at IND: Recorded one special teams tackle
- 11/7 vs. BUF: Saw action on special teams

- 10/31 at SEA: Saw action on special teams
 10/31 at SEA: Saw action on special teams
 10/17 vs. MIA: Started at linebacker and recorded three total tackles (one solo)... Also played 14 snaps on special teams
 10/10 vs. TEN: Saw action at linebacker after replacing Myles Jack who exited the game with a back injury in the third quarter... Recorded one tackle... Also played 15 snaps on special teams
 9/30 at CIN: Played a team-high 20 snaps on special teams... Had one assisted tackle on special teams
- 9/26 vs. ARI: Played in 25 special teams snaps
- 9/19 vs. DEN: Played a team-high 22 special teams snaps
- 9/12 at HOU: Recorded one tackle on defense and one special teams tackle... Played a team-high 31 special teams snaps

2020 (Jaguars)

- Saw action in 13 games, starting two and played primarily on special teams
- Tallied 14 tackles (nine solo), four special teams tackles and three tackles for loss on the season
- 10/11 at HOU: Made his first career start at linebacker and tied for the team lead with seven tackles, including one tackle for loss
- 10/25 at LAC: Started at linebacker and collected two tackles, including one for loss

2019 (Raiders & Jaguars)

 Signed by Jacksonville from the L.A. Rams practice squad on Dec. 10 prior to Week 15 and played the final three games of the season primarily on special teams

COLLEGE

- Played in 36 collegiate games at Texas Tech and 12 at East Mississippi Community College, amassing 379 combined tackles (200 solo) from his time at Texas Tech and EMCC combined

 Added 16 passes defensed, five INTs, 4.5 sacks, recovered four fumbles and forced an additional two fumbles

 Elected as a team captain prior to the 2017 season as a junior at Texas Tech, proceeding to start all 13 games at WILL linebacker Led the team with 102 tackles to go along with four passes defensed, 2.0 sacks, two INTs, a forced fumble and a fumble recovery

PERSONAL

- Attended Summer Creek (Humble, Texas) High School where he logged 112 tackles and three interceptions as a senior Father, Keith Allen, played collegiate football as a running back at the University of Texas Was featured on the Netflix documentary series "Last Chance U" while at EMCC in 2016

				D	AKO1	ΙΑ	LLEN	'S NFL	REGL	JLAR S	EASON	N DEF	ENSIV	E ST	ATIS	TICS											
							TA	CKLE	S			11	NTERC	EPTI	ONS			0. FL	JME	3			ST			MIS	С
DATE	TEAM	GI	GS	TK	S	Α	ΤFL	YDS	SK	YDS	QBH	NO	YDS	LG	TD	PD	FF	FR	TD	YDS	TK	S	Α	FF	FR	S	Α
2019	Rams	() (0	0	0	0	0	0.0	0.0	0	0	0	0	0	0	0	0	0	0	0	0	0	0	0	0	0
								Went 1	from	L.A. R	ams to	Oak	land. ်											Ţ,			
2019	Raiders	:	? () 0	0	0	0	0	0.0	0.0	0	0	0	0	0	0	0	0	0	0	0	0	0	0	0	0	0
							V	Vent fr	om 0	aklan	d to Ja	ckso	nville.										Ů	·		·	
2019	Jaguars	;	3 (0	0	0	0	0	0.0	0.0	0	0	0	0	0	0	0	0	0	0	1	1	0	0	0	0	0
2019	TOTAL	!	i (0 0	0	0	0	0	0.0	0.0	0	0	0	0	0	0	0	0	0	0	1	1	0	0	0	0	0
2020	Jaguars	1;	3	14	9	5	3	8	0.0	0.0	1	0	0	0	0	0	0	0	0	0	4	3	1	0	0	0	0
2021	Jaguars	13	3 1	5	1	4	0	0	0.0	0.0	0	0	0	0	0	0	1	0	0	0	4	3	1	0	0	0	0
NFL TO	TALS	3	3	19	10	9	3	8	0.0	0.0	1	0	0	0	0	0	1	0	0	0	9	7	2	0	0	0	0



SINGLE-GAME HIGHS: DEFENSIVE

Total Tackles

Forced Fumbles

7 at Houston Texans, Oct 11, 2020 5 at Cincinnati Bengals, Oct 04, 2020

1 vs. Miami Dolphins, Oct 17, 2021

1 at Los Angeles Chargers, Oct 25, 2020 1 at Houston Texans, Oct 11, 2020 **Tackles For Loss**

...1 more at 1.

Special Teams Tackles 1 at Houston Texans, Sep 12, 2021

1 at Indianapolis Colts, Jan 03, 2021

...4 more at 1.

2021 GAME-BY-GAME REGULAR-SEASON STATISTICS (JAGUARS)

						T.	ACKL	ES			ΙN	TERC	EPTI	ONS			0. Fl	UMB				ST			MIS	С		
DATE	OPPONENT	P/S	TK	S	Α	SK	YDS	TFL	YDS	QBH	NO	YDS	LG	TD	PD	FF	FR	TD	YDS	TK	S	Α	FF	FR	S	Α	W/L	SCORE
09/12	at Texans	Р	1	0	1	0.0	0.0	0	0	0	0	0	0	0	0	0	0	0	0	1	1	0	0	0	0	0	L	21-37
09/19	Broncos	Р	0	0	0	0.0	0.0	0	0	0	0	0	0	0	0	0	0	0	0	0	0	0	0	0	0	0	L	13-23
09/26	Cardinals	Р	0	0	0	0.0	0.0	0	0	0	0	0	0	0	0	0	0	0	0	0	0	0	0	0	0	0	L	19-31
09/30	at Bengals	Р	0	0	0	0.0	0.0	0	0	0	0	0	0	0	0	0	0	0	0	1	0	1	0	0	0	0	L	21-24
10/10	Titans	Р	1	0	1	0.0	0.0	0	0	0	0	0	0	0	0	0	0	0	0	0	0	0	0	0	0	0	L	19-37
10/17	Dolphins	S	3	1	2	0.0	0.0	0	0	0	0	0	0	0	0	1	0	0	0	0	0	0	0	0	0	0	W	23-20
10/31	at Seahawks	Р	0	0	0	0.0	0.0	0	0	0	0	0	0	0	0	0	0	0	0	1	1	0	0	0	0	0	L	7-31
11/07	Bills	Р	0	0	0	0.0	0.0	0	0	0	0	0	0	0	0	0	0	0	0	0	0	0	0	0	0	0	W	9-6
11/14	at Colts	Р	0	0	0	0.0	0.0	0	0	0	0	0	0	0	0	0	0	0	0	1	1	0	0	0	0	0	L	17-23
11/21	49ers											I	NAC	TIVE													L	10-30
11/28	Falcons											I	NAC	TIVE													L	14-21
12/05	at Rams	Р	0	0	0	0.0	0.0	0	0	0	0	0	0	0	0	0	0	0	0	0	0	0	0	0	0	0	L	7-37
12/12	at Titans	Р	0	0	0	0.0	0.0	0	0	0	0	0	0	0	0	0	0	0	0	0	0	0	0	0	0	0	L	0-20
12/19	Texans	Р	0	0	0	0.0	0.0	0	0	0	0	0	0	0	0	0	0	0	0	0	0	0	0	0	0	0	L	16-30
12/26	at Jets	Р	0	0	0	0.0	0.0	0	0	0	0	0	0	0	0	0	0	0	0	0	0	0	0	0	0	0	L	21-26
2021 TO	TALS	13-1	5	1	4	0.0	0.0	0	0	0	0	0	0	0	0	1	0	0	0	4	3	1	0	0	0	0	2-13	

2020 GAME-BY-GAME REGULAR-SEASON STATISTICS (JAGUARS)

						T.	ACKL	ES			I١	ITERC	ΕPΤ	IONS			O. Fl	JMB				ST			MIS	SC		
DATE	OPPONENT	P/S	TK	S	Α	SK	YDS	TFL	YDS	QBH	NO	YDS	LG	TD	PD	FF	FR	TD	YDS	TK	S	Α	FF	FR	S	Α	W/L	SCORE
09/13	Colts	Р	0	0	0	0.0	0.0	0	0	0	0	0	0	0	0	0	0	0	0	0	0	0	0	0	0	0	W	27-20
09/20	at Titans	Р	0	0	0	0.0	0.0	0	0	0	0	0	0	0	0	0	0	0	0	0	0	0	0	0	0	0	L	30-33
09/24	Dolphins	Р	0	0	0	0.0	0.0	0	0	0	0	0	0	0	0	0	0	0	0	1	1	0	0	0	0	0	L	13-31
10/04	at Bengals	Р	5	2	3	0.0	0.0	1	1	0	0	0	0	0	0	0	0	0	0	1	0	1	0	0	0	0	L	25-33
10/11	at Texans	S	7	5	2	0.0	0.0	1	2	1	0	0	0	0	0	0	0	0	0	0	0	0	0	0	0	0	L	14-30
10/18	Lions	Р	0	0	0	0.0	0.0	0	0	0	0	0	0	0	0	0	0	0	0	0	0	0	0	0	0	0	L	16-34
10/25	at Chargers	S	2	2	0	0.0	0.0	1	5	0	0	0	0	0	0	0	0	0	0	0	0	0	0	0	0	0	L	29-39
11/08	Texans											- 1	NAC	TIVE													L	25-27
11/15	at Packers											- 1	NAC	TIVE													L	20-24
11/22	Steelers	Р	0	0	0	0.0	0.0	0	0	0	0	0	0	0	0	0	0	0	0	0	0	0	0	0	0	0	L	3-27
11/29	Browns	Р	0	0	0	0.0	0.0	0	0	0	0	0	0	0	0	0	0	0	0	0	0	0	0	0	0	0	L	25-27
12/06	at Vikings											- 1	NAC	TIVE													L	24-27+
12/13	Titans	Р	0	0	0	0.0	0.0	0	0	0	0	0	0	0	0	0	0	0	0	1	1	0	0	0	0	0	L	10-31
12/20	at Ravens	Р	0	0	0	0.0	0.0	0	0	0	0	0	0	0	0	0	0	0	0	0	0	0	0	0	0	0	L	14-40
12/27	Bears	Р	0	0	0	0.0	0.0	0	0	0	0	0	0	0	0	0	0	0	0	0	0	0	0	0	0	0	L	17-41
01/03	at Colts	Р	0	0	0	0.0	0.0	0	0	0	0	0	0	0	0	0	0	0	0	1	1	0	0	0	0	0	L	14-28
2020 TO	TALS	13-2	14	9	5	0.0	0.0	3	8	1	0	0	0	0	0	0	0	0	0	4	3	1	0	0	0	0	1-15	

^{+ -} Overtime



JOSH ALLEN | 41

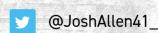


HT: 6-5 WT: 255 DOB: 7-13-1997

COLLEGE: KENTUCKY

HOMETOWN: MONTCLAIR, N.J.

ACQ: D1-'19 **EXP:** 3rd YEAR





joshallen 41



KEY TRANSACTIONS

Originally drafted by Jacksonville in the first round (7th overall) in the 2019 draft

PRO

2021 (Jaguars)

Voted a team captain for the 2021 season
Allen is one of two players in the NFL this season with at least 50 total tackles, 5.0 sacks and one INT
Placed on the Reserve/COVID-19 list on 12/24
12/19 vs. HOU: Saw action on defense and posted two total tackles
12/12 at TEN: Started at outside linebacker and recorded two total tackles
12/5 at LAR: Started at outside linebacker and recorded two total tackles

11/28 vs. ATL: Started at outside linebacker and posted three total tackles (two solo)
11/21 vs. S.F.: Started at outside linebacker and set a new career-high with 10 total tackles (four solo) including one tackle for loss... Also had one forced fumble

had one forced fumble
11/14 at IND: Started at outside linebacker and totaled two tackles and three QB hits
11/7 vs. BUF: Finished the game with a career-high eight tackles, including two tackles for loss and 1.0 sack... Allen also recorded the first INT of his career, becoming the second defensive lineman in franchise history to post at least 1.0 sack, one INT and one fumble recovery in a single game (DE Tony Brackens)... Allen is the only player in the NFL over the last three seasons (2019-21) to accomplish the feat... Allen sacked Bills QB Josh Allen, marking the first time a player sacked a QB with the same first and last name in NFL history
10/31 at SEA: Started at outside linebacker and recorded six total tackles, including 2.0 sacks and four tackles for loss... Recorded his third multi-sack game of his career... Allen is one of four players in franchise history to record four tackles for loss in one game, joining DL Calais Campbell, DT Terrance Knighton and DE Yannick Ngakoue
10/17 vs. MIA: Started at outside linebacker and totaled seven tackles (four solo)... Also had one QB hit and one pass defensed... Had key stop on fourth down late in the fourth quarter to set up K Matthew Wright's 53-yard game winning field goal
10/10 vs. TEN: Started at outside linebacker and tied a team high with seven total tackles (five solo), including 0.5 sack... Added two QB hits and one pass defensed

hits and one pass defensed **9/30 at CIN:** Started at outside linebacker and totaled two tackles (one solo) and one pass defensed

9/26 vs. ARI: Started at outside linebacker and recorded one total tackle

9/19 vs. DEN: Started at outside linebacker and recorded three total tackles (one solo), 1.0 sack and one QB hit... He is one of two players in franchise history to total 15.0 sacks through their first 26 career games and now has 9.0 sacks in 12 games at TIAA Bank Field 9/12 at HOU: Started at outside linebacker and recorded five total tackles, including 1.0 sack, and two QB hits... With his sack, Allen

joined DE Yannick Ngakoue and DE Tony Brackens as the only players in franchise history to tally at least 14.0 sacks in their first 25 career games

2020 (Jaguars)

Saw action in eight games, making seven starts Tallied 13 tackles (seven solo), 2.5 sacks, two tackles for loss and one pass defensed

Named team captain as voted on by his teammates Placed on injured reserve on Nov. 24 with a knee injury

9/24 vs. MIA: Started at defensive end and tallied two solo tackles, including his first sack of the season

11/8 vs. HOU: Started at defensive end and made four tackles, including a half-sack

2019 (Jaguars)

Appeared in all 16 games, making four starts, during his rookie campaign

Became the seventh player in franchise history to compile double-digit sacks in a season Amassed 44 tackles (31 solo), 11 tackles for loss, 10.5 sacks and two forced fumbles Finished the year second on the team with 11 tackles for loss... His 10.5 sacks recorded in 2019 led all NFL rookies and were the most by a rookie in franchise history

One of five NFL players over the last 10 seasons to post at least 10.0 sacks and multiple forced fumbles in their rookie seasons

Became the first rookie in Jaguars history to make the Pro Bowl 10/13 vs. N.O.: Notched two tackles and 1.0 sack, becoming the third player in franchise history to post at least 4.0 sacks through six

10/27 vs. NYJ: Notified two tackies and 1.0 sack, becoming the third player in transfills institly to post at least 4.0 sacks through six career games, joining DE Yannick Ngakoue and former DT John Henderson

10/27 vs. NYJ: Saw action at DE, amassing 2.0 sacks, one tackle for loss and a forced fumble... Became the first Jaguars rookie since DE Yannick Ngakoue in 2016 to post at least 1.0 sack in four straight games

12/15 at OAK: Saw action at DE and tallied three tackles (two solo), including 1.0 sack, his 10th of the season

COLLEGE

Did not miss a game during his four-year career with the Wildcats, playing in all 51 games with 35 starts
Career totals include 220 tackles, 31.5 sacks, 11 forced fumbles, eight passes defensed and two fumble recoveries
Named SEC Defensive Player of the Year, earned consensus First Team All American honors and was honored with the Bronco Nagurski
Award, presented to the nation's top defensive player, as a senior in 2018
Allen's 17.0 sacks in 2018 were the most by an SEC player in a single season since the NCAA started official sack records in 2000, finishing
the season ranked second nationally in sacks (17.0), fourth in forced fumbles (five) and sixth in tackles for loss (21.5)

- He and his wife, Kaitlyn, have two sons, Wesley and Julian
- Son of Kim Allen and Robert Allen
- Josh's sister, Myisha Hines-Allen, played collegiate basketball at Louisville and is currently a forward for the Washington Mystics, the



2021 JACKSONVILLE JAGUARS WEEKLY RELEASE

2019 WNBA champions

- Uncle, Gregory Hines, played college basketball at Hampton and went on to a 12-year pro career Majored in communications

				ال	OSH	ALL	en's	NFL R	GULAI	R SEASI	ON DE	ENS	VE S1	ATIS	STICS	3											
							T/	ACKLE	S			ΙN	ITERC	EPT	IONS	;		0. F	UME	3			ST			MIS	SC
DATE	TEAM	GP	GS	TK	S	Α	TFL	YDS	SK	YDS	QBH	NO	YDS	LG	TD	PD	FF	FR	TD	YDS	ΤK	S	Α	FF	FR	S	Α
2019	Jaguars	16	4	44	31	13	11	77	10.5	74.0	23	0	0	0	0	0	2	0	0	0	0	0	0	0	0	0	0
2020	Jaguars	8	7	13	7	6	2	9	2.5	7.0	11	0	0	0	0	1	0	0	0	0	0	0	0	0	0	0	0
2021	Jaguars	14	13	60	39	21	9	62	5.5	52.0	12	1	11	11	0	4	1	1	0	0	0	0	0	0	0	0	0
NFL TO	TALS	38	24	117	77	40	22	148	18.5	133.0	46	1	11	11	0	5	3	1	0	0	0	0	0	0	0	0	0

SINGLE-GAME HIGHS: DEFENSIVE

Fumble Recoveries

Tackles For Loss

Interceptions

1 vs. Buffalo Bills, Nov 07, 2021

2 vs. Buffalo Bills, Nov 07, 2021

1 vs. Buffalo Bills, Nov 07, 2021

...3 more at 2.

4 at Seattle Seahawks, Oct 31, 2021

Total Tackles 10 vs. San Francisco 49ers, Nov 21, 2021

8 vs. Buffalo Bills, Nov 07, 2021

Sacks 2.0 at Seattle Seahawks, Oct 31, 2021

2.0 vs. New York Jets, Oct 27, 2019

...1 more at 2.0.

Passes Defensed 1 vs. Buffalo Bills, Nov 07, 2021 1 vs. Miami Dolphins, Oct 17, 2021

...3 more at 1.

Forced Fumbles 1 vs. San Francisco 49ers, Nov 21, 2021

1 vs. New York Jets, Oct 27, 2019

...1 more at 1.

2021 GAME-BY-GAME REGULAR-SEASON STATISTICS (JAGUARS)

									UNITE		LITIN	OLAO.			٠		JA-O	on										
						TA	CKLES	5			IN	TERC	EPT	ONS			0. F	UMB				ŝΤ			MIS	C		
DATE	OPPONENT	P/S	TK	S	Α	SK	YDS	TFL	YDS	QBH	NO	YDS	LG	TD	PD	FF	FR	TD	YDS	TK	S	Α	FF	FR	S	Α	W/L	SCORE
09/12	at Texans	S	5	3	2	1.0	2.0	1	2	2	0	0	0	0	0	0	0	0	0	0	0	0	0	0	0	0	L	21-37
09/19	Broncos	S	3	1	2	1.0	16.0	1	16	1	0	0	0	0	0	0	0	0	0	0	0	0	0	0	0	0	L	13-23
09/26	Cardinals	S	1	0	1	0.0	0.0	0	0	0	0	0	0	0	0	0	0	0	0	0	0	0	0	0	0	0	L	19-31
09/30	at Bengals	S	2	1	1	0.0	0.0	0	0	0	0	0	0	0	1	0	0	0	0	0	0	0	0	0	0	0	L	21-24
10/10	Titans	S	7	5	2	0.5	0.0	0	0	2	0	0	0	0	1	0	0	0	0	0	0	0	0	0	0	0	L	19-37
10/17	Dolphins	S	7	4	3	0.0	0.0	0	0	1	0	0	0	0	1	0	0	0	0	0	0	0	0	0	0	0	W	23-20
10/31	at Seahawks	S	6	5	1	2.0	24.0	4	31	2	0	0	0	0	0	0	0	0	0	0	0	0	0	0	0	0	L	7-31
11/07	Bills	S	8	8	0	1.0	10.0	2	13	1	1	11	11	0	1	0	1	0	0	0	0	0	0	0	0	0	W	9-6
11/14	at Colts	S	2	2	0	0.0	0.0	0	0	3	0	0	0	0	0	0	0	0	0	0	0	0	0	0	0	0	L	17-23
11/21	49ers	S	10	4	6	0.0	0.0	1	0	0	0	0	0	0	0	1	0	0	0	0	0	0	0	0	0	0	L	10-30
11/28	Falcons	S	3	2	1	0.0	0.0	0	0	0	0	0	0	0	0	0	0	0	0	0	0	0	0	0	0	0	L	14-21
12/05	at Rams	S	2	0	2	0.0	0.0	0	0	0	0	0	0	0	0	0	0	0	0	0	0	0	0	0	0	0	L	7-37
12/12	at Titans	S	2	2	0	0.0	0.0	0	0	0	0	0	0	0	0	0	0	0	0	0	0	0	0	0	0	0	L	0-20
12/19	Texans	Р	2	2	0	0.0	0.0	0	0	0	0	0	0	0	0	0	0	0	0	0	0	0	0	0	0	0	L	16-30
12/26	at Jets										R	ESERV	/E/C	OVIE)-19	7								ď			L	21-26
2021 TO	TALS	14-13	60	39	21	5.5	52.0	9	62	12	1	11	11	0	4	1	1	0	0	0	0	0	0	0	0	0	2-13	

2020 GAME-BY-GAME REGULAR-SEASON STATISTICS (JAGUARS)

						T	ACKL	ES			ΙN	ITERC	EPT	ONS			0. F	UME	}			ST			MIS	C		
DATE	OPPONENT	P/S	TK	S	Α	SK	YDS	TFL	YDS	QBH	NO	YDS	LG	TD	PD	FF	FR	TD	YDS	TK	S	Α	FF	FR	S	Α	W/L	SCORE
09/13	Colts	S	2	0	2	0.0	0.0	0	0	1	0	0	0	0	0	0	0	0	0	0	0	0	0	0	0	0	W	27-20
09/20	at Titans	S	1	0	1	0.0	0.0	0	0	2	0	0	0	0	0	0	0	0	0	0	0	0	0	0	0	0	L	30-33
09/24	Dolphins	S	2	2	0	1.0	4.0	2	9	3	0	0	0	0	0	0	0	0	0	0	0	0	0	0	0	0	L	13-31
10/04	at Bengals	S	2	2	0	1.0	0.0	0	0	1	0	0	0	0	0	0	0	0	0	0	0	0	0	0	0	0	L	25-33
10/11	at Texans											I	NAC	TIVE													L	14-30
10/18	Lions											I	NAC	TIVE													L	16-34
10/25	at Chargers	Р	0	0	0	0.0	0.0	0	0	1	0	0	0	0	1	0	0	0	0	0	0	0	0	0	0	0	L	29-39
11/08	Texans	S	4	1	3	0.5	3.0	0	0	2	0	0	0	0	0	0	0	0	0	0	0	0	0	0	0	0	L	25-27
11/15	at Packers	S	2	2	0	0.0	0.0	0	0	1	0	0	0	0	0	0	0	0	0	0	0	0	0	0	0	0	L	20-24
11/22	Steelers	S	0	0	0	0.0	0.0	0	0	0	0	0	0	0	0	0	0	0	0	0	0	0	0	0	0	0	L	3-27
11/29	Browns											INJUI	RED	RESE	RV	Ε											L	25-27
12/06	at Vikings											INJUI	RED	RESE	RVI	Ε											L	24-27+
12/13	Titans											INJUI	RED	RESE	RV	E											L	10-31
12/20	at Ravens											INJUI	RED	RESE	RVI	Ε											L	14-40
12/27	Bears											INJUI	RED	RESE	RV	E											L	17-41
01/03	at Colts											INJUI	RED	RESE	RVI	Ε											L	14-28
2020 TO	TALS	8-7	13	7	6	2.5	7.0	2	9	11	0	0	0	0	1	0	0	0	0	0	0	0	0	0	0	0	1-15	

+ - Overtime



RYQUELL ARMSTEAD 23



POSITION: RUNNING BACK

HT: 5-11 WT: 220 DOB: 10-30-1996

COLLEGE: TEMPLE

HOMETOWN: MILLVILLE, N.J.

ACQ: PS (GB) -'21 **EXP:** 3rd YEAR

KEY TRANSACTIONS

- Originally drafted by Jacksonville in the fifth round (140th overall) of the 2019 draft
- Claimed off of waivers by New York Giants on 5/18/21 Signed to New Orleans' practice squad on 10/6/21 Signed to Green Bay's practice squad on 11/3/21 Signed to Jacksonville's active roster on 12/22/21

PRO

2021 (Giants, Saints, Packers)

- 12/26 at NYJ: Inactive
- Spent time on the Giants, Saints and Packers practice squads

2019 (Jaguars)

Played in 16 games and recorded 35 rushes for 108 yards and caught 14 passes for 144 yards and two touchdowns

COLLEGE

- Appeared in 47 games for Temple and rushed for 2,812 yards and 34 touchdowns and caught 29 passes for 175 yards Ranks No. 4 on Temple's career rushing yards list (2,812)
- Ranks No. 3 on Temple's career rushing touchdowns list (34)

- Parents are Tara Armstead and Rynell Lawrence Has a sister Rachell Armstead (20) a hurdler on the Temple track and field team and brother Rynell Lawrence Jr. (17) List of favorites include: SportsCenter (TV show), The Replacements (movie), and tacos (food) ... Adult and organizational development major

	RYQUELL ARMSTEAD'S NFL REGULAR SEASON RUSHING/RECEIVING STATISTICS													
					RU:	SHING				REC	EIVING			
DATE														
2019	Jaguars	16	1	35	108	3.1	16	0	14	144	10.3	31	2	
2021	Jaguars	0	0	0	0	0.0	0	0	0	0	0.0	0	0	
	-				Went from J	acksonville t	o New Orl	eans.						
2021	Saints	0	0	0	0	0.0	0	0	0	0	0.0	0	0	
2021	TOTAL	0	0	0	0	0.0	0	0	0	0	0.0	0	0	
NFL TO	TALS	16	1	35	108	3.1	16	0	14	144	10.3	31	2	

			RYQUELL	ARMSTEAD'S	NFL REGUL	AR SEASOI	N RETURN SI	TATISTICS						
	KICKOFF RETURNS PUNT RETURNS													
DATE	TEAM	RET.	YDS.	AVG.	LG	TD	NO.	FC	YDS.	AVG.	LG	TD		
2019	Jaguars	0	0	0.0	0	0	0	0	0	0.0	0	0		
2021	Jaguars	0	0	0.0	0	0	0	0	0	0.0	0	0		
				Went fron	n Jacksonv	ille to New	Orleans.							
2021	Saints	0	0	0.0	0	0	0	0	0	0.0	0	0		
2021	TOTAL	0	0	0.0	0	0	0	0	0	0.0	0	0		
NFL TO	TALS	0	0	0.0	0	0	0	0	0	0.0	0	0		

SINGLE-GAME HIGHS: RUSHING/RECEIVING

Rush Attempts 10 vs. Indianapolis Colts, Dec 29, 2019 8 at Denver Broncos, Sep 29, 2019 **Rushing Yards** 42 at Denver Broncos, Sep 29, 2019 33 vs. Indianapolis Colts, Dec 29, 2019 Longest Runs 16 at Denver Broncos, Sep 29, 2019 11 at Denver Broncos, Sep 29, 2019 Receptions 5 vs. Indianapolis Colts, Dec 29, 2019 5 vs. Houston Texans, Nov 03, 2019 **Receiving Yards** 65 vs. Houston Texans, Nov 03, 2019 52 vs. Indianapolis Colts, Dec 29, 2019 Longest Receptions 31 vs. Houston Texans, Nov 03, 2019 24 vs. Indianapolis Colts, Dec 29, 2019

Receiving TDs

All-Purpose Yards

Special Teams Tackles Miscellaneous Tackles

Most TDs

Rushing Average

1 vs. Indianapolis Colts, Dec 29, 2019 1 at Denver Broncos, Sep 29, 2019 85 vs. Indianapolis Colts, Dec 29, 2019 65 vs. Houston Texans, Nov 03, 2019 1 at Atlanta Falcons, Dec 22, 2019 1 vs. Indianapolis Colts, Dec 29, 2019 1 at Carolina Panthers, Oct 06, 2019 1 vs. Indianapolis Colts, Dec 29, 2019 1 at Denver Broncos, Sep 29, 2019 5.3 at Denver Broncos, Sep 29, 2019 3.3 vs. Indianapolis Colts, Dec 29, 2019




2021 GAME-BY-GAME REGULAR-SEASON STATISTICS (JAGUARS/SAINTS)

				RU:	SHING				REC	EIVING					
DATE	OPPONENT	P/S	NO.	YDS.	AVG.	LG	TD	NO.	YDS.	AVG.	LG	TD	W/L	SCORE	
09/12	at Texans					١	OT ON RO	STER					L	21-37	
09/19	Broncos					N	IOT ON RO	STER					L	13-23	
09/26	Cardinals					N	IOT ON RO	STER					L	19-31	
09/30	at Bengals					N	IOT ON RO	STER					L	21-24	
10/10	Titans					N	OT ON RO	STER					L	19-37	
10/17	Dolphins					N	IOT ON RO	STER					W	23-20	
						Went fr	om <mark>Jagua</mark> i	rs to Saints	i .						
10/25	at Seahawks						RACTICE S						W	13-10	
				Went from Saints to Jaguars.											
10/31	at Seahawks						OT ON RO						L	7-31	
11/07	Bills					N	OT ON RO	STER					W	9-6	
11/14	at Colts					N	OT ON RO	STER					L	17-23	
11/21	49ers					N	OT ON RO	STER					L	10-30	
11/28	Falcons					N	OT ON RO	STER					L	14-21	
12/05	at Rams					N	OT ON RO	STER					L	7-37	
12/12	at Titans					N	IOT ON RO	STER					L	0-20	
12/19	Texans					N	IOT ON RO	STER					L	16-30	
12/26	at Jets			INACTIVE L 21-26											
2021 TO	DTALS	0-0	0	0	0.0	0	0	0	0	0.0	0	0	3-13		

2020 GAME-BY-GAME REGULAR-SEASON STATISTICS (JAGUARS)

				RU:	SHING				REC	EIVING				
DATE	OPPONENT	P/S	NO.	YDS.	AVG.	LG	TD	NO.	YDS.	AVG.	LG	TD	W/L	SCORE
09/13	Colts					N	OT ON RO	STER					W	27-20
09/20	at Titans					N	OT ON RO	STER					L	30-33
09/24	Dolphins					N	OT ON RO	STER					L	13-31
10/04	at Bengals					N	OT ON RO	STER					L	25-33
10/11	at Texans					N	OT ON RO	STER					L	14-30
10/18	Lions					N	OT ON RO	STER					L	16-34
10/25	at Chargers			NOT ON ROSTER L 29-										
11/08	Texans			NOT ON ROSTER L 25-27										
11/15	at Packers					N	OT ON RO	STER					L	20-24
11/22	Steelers					N	OT ON RO	STER					L	3-27
11/29	Browns					N	OT ON RO	STER					L	25-27
12/06	at Vikings					N	OT ON RO	STER					L	24-27+
12/13	Titans					N	OT ON RO	STER					L	10-31
12/20	at Ravens			NOT ON ROSTER L 14-40										14-40
12/27	Bears			NOT ON ROSTER L 17-4										17-41
01/03	at Colts			NOT ON ROSTER L 14-28										
2020 TO	DTALS	0-0	0	0	0.0	0	0	0	0	0.0	0	0	1-15	

^{+ -} Overtime



DAN ARNOLD | 85

POSITION: TIGHT END

HT: 6-6 WT: 240 DOB: 3-15-1995 **COLLEGE: WISCONSIN-PLATTEVILLE HOMETOWN: JANESVILLE, WISC.**

ACQ: T (CAR)-'21 **EXP:** 5th YEAR



1darnold



danarnold 85

KEY TRANSACTIONS

- Signed as an undrafted free agent by New Orleans on 6/5/17
- Signed to the Saints practice squad on 9/1/19 Claimed off waivers by Arizona on 12/5/19 Signed as a free agent with Carolina on 3/22/21 Traded to Jacksonville on 9/27/21

PRO

2021 (Panthers & Jaguars)

- Placed on the Reserve/COVID-19 list on 12/27
- Placed on IR/Designated for Return list on 12/22

 11/28 vs. ATL: Saw action at tight end and caught one pass for 9 yards... Left the game in the second quarter with a knee injury

- 11/21 vs. S.F.: Started at tight end
 11/14 at IND: Caught five passes for a team-leading 67 receiving yards and one 2-point conversion
 11/71 vs. BUF: Started at tight end and recorded four receptions for a team-high 60 yards... Surpassed 1,000 yards receiving for his career
- 10/31 at SEA: Started at tight end for the first time as a Jaguar and led the team with a career-high eight receptions for 68 yards
- 10/17 vs. MIA: Saw action at tight end and recorded two catches for 27 yards
- 10/10 vs. TEN: Saw action at tight end... Tied his career high with six receptions for a team-high 64 yards 9/30 at CIN: Recorded two catches for 29 yards including a 17-yard reception in his Jaguars debut
- In three games with Carolina, registered seven receptions for 84 yards

2020 (Cardinals)

- Played in 16 games with five starts, recording career highs in receptions (31), yards (438) and touchdowns (438)

 12/6 vs. LAR: Recorded two receptions for 61 yards and two touchdowns, including a career-long 59-yard TD

 12/13 at NYG: Caught a touchdown in back-to-back games as he finished with two receptions for 27 yards and one touchdown

2019 (Saints & Cardinals)

Spent first half of 2019 season on New Orleans practice squad... Promoted and played in two games for the Saints before being waived... Signed by Arizona and saw action in three games, making six catches for 102 yards and two touchdowns

2018 (Saints)

Played in 10 games for New Orleans in 2018... Had 12 receptions for 150 yards and one touchdown

2017 (Saints)

Spent 2017 season on injured reserve with the Saints

- Played at Division III University of Wisconsin-Platteville for four seasons (2013-16)
- Had 2,097 receiving yards in final two seasons
 Won the conference championship in indoor 60-meter hurdles

Went to Shanley High School in Fargo, N.D.

			DAN	ARNOLD'S	NFL REGULAR	SEASON RU	ISHING/REC	EIVING ST	ATISTICS				
					REC	EIVING				RUS	SHING		
DATE	TEAM	GP	GS	NO.	YDS.	AVG.	LG	TD	NO.	YDS.	AVG.	LG	TD
2018	Saints	10	1	12	150	12.5	25t	1	0	0	0.0	0	0
2019	Saints	2	0	2	25	12.5	19	0	0	0	0.0	0	0
					Went from	New Orlean	s to Arizona	a.					
2019	Cardinals	3	1	6	102	17.0	37	2	0	0	0.0	0	0
2019	TOTAL	5	1	8	127	15.9	37	2	0	0	0.0	0	0
2020	Cardinals	16	5	31	438	14.1	59t	4	0	0	0.0	0	0
2021	Panthers	3	2	7	84	12.0	19	0	0	0	0.0	0	0
					Went from	Carolina to .	Jacksonvill	e.					
2021	Jaguars	8	4	28	324	11.6	28	0	0	0	0.0	0	0
2021	TOTAL	11	6	35	408	11.7	28	0	0	0	0.0	0	0
NFL TO	TALS	42	13	86	1,123	13.1	59T	7	0	0	0.0	0	0



				DAN ARNOL	.D'S NFL POS	STSEASON RU	ISHING/RE	CEIVING S	STATISTICS				
RECEIVING RUSHING													
DATE	TEAM	GP	GS	NO.	YDS.	AVG.	LG	TD	NO.	YDS.	AVG.	LG	TD
2018	Saints	1	0	0	0	0.0	0	0	0	0	0.0	0	0
NFL TO	TALS	1	0	0	0	0.0	0	0	0	0	0.0	0	0

			DAN /	ARNOLD'S NFL	REGULAR	SEASON RE	TURN STATI	STICS				
			KICKOFF	RETURNS					PUNT RETU	RNS		
DATE	TEAM	RET.	YDS.	AVG.	LG	TD	NO.	FC	YDS.	AVG.	LG	TD
2018	Saints	0	0	0.0	0	0	0	0	0	0.0	0	0
2019	Saints	0	0	0.0	0	0	0	0	0	0.0	0	0
				Went fr	om New O	rleans to Ar	rizona.					
2019	Cardinals	0	0	0.0	0	0	0	0	0	0.0	0	0
2019	TOTAL	0	0	0.0	0	0	0	0	0	0.0	0	0
2020	Cardinals	0	0	0.0	0	0	0	0	0	0.0	0	0
2021	Panthers	0	0	0.0	0	0	0	0	0	0.0	0	0
				Went fr	om Carolin	a to Jackso	nville.					
2021	Jaguars	1	13	13.0	13	0	0	0	0	0.0	0	0
2021	TOTAL	1	13	13.0	13	0	0	0	0	0.0	0	0
NFL TO	TALS	1	13	13.0	13	0	0	0	0	0.0	0	0

			DAI	N ARNOLD'S I	NFL POSTSE	ASON RET	URN STATIST	ICS				
			KICKOFF	RETURNS					PUNT RETU	RNS		
DATE	TEAM	RET.	YDS.	AVG.	LG	TD	NO.	FC	YDS.	AVG.	LG	TD
2018	Saints	0	0	0.0	0	0	0	0	0	0.0	0	0
NFL TO	TALS	0	0	0.0	0	0	0	0	0	0.0	0	0

SINGLE-GAME HIGHS: RUSHING/RECEIVING

Receptions	8 at Seattle Seahawks, Oct 31, 2021	All-Purpose Yards	81 at Seattle Seahawks, Oct 31, 2021
	6 vs. Tennessee Titans, Oct 10, 2021		76 at Los Angeles Rams, Dec 29, 2019
Receiving Yards	76 at Los Angeles Rams, Dec 29, 2019	Longest Kickoff Return	13 at Seattle Seahawks, Oct 31, 2021
	68 at Seattle Seahawks, Oct 31, 2021	Most TDs	2 vs. Los Angeles Rams, Dec 06, 2020
Longest Receptions	59t vs. Los Angeles Rams, Dec 06, 2020		1 at New York Giants, Dec 13, 2020
	41 vs. Seattle Seahawks, Oct 25, 2020		4 more at 1.
Receiving TDs	2 vs. Los Angeles Rams, Dec 06, 2020	Receiving Average	19.0 at Los Angeles Rams, Dec 29, 2019
	1 at New York Giants, Dec 13, 2020		18.3 vs. New Orleans Saints, Sep 19, 2021

2 vs. Los Angeles Rams, Dec 06, 2020 1 at New York Giants, Dec 13, 2020 ...4 more at 1.

2021 GAME-BY-GAME REGULAR-SEASON STATISTICS (PANTHERS/JAGUARS)

				REC	EIVING				RU:	SHING				
DATE	OPPONENT	P/S	NO.	YDS.	AVG.	LG	TD	NO.	YDS.	AVG.	LG	TD	W/L	SCORE
09/12	Jets	S	2	6	3.0	5	0	0	0	0.0	0	0	W	19-14
09/19	Saints	S	3	55	18.3	19	0	0	0	0.0	0	0	W	26-7
09/23	at Texans	Р	2	23	11.5	12	0	0	0	0.0	0	0	W	24-9
						Went fron	n Panther	s to Jaguar	s.					
09/30	at Bengals	Р	2	29	14.5	17	0	0	0	0.0	0	0	L	21-24
10/10	Titans	Р	6	64	10.7	18	0	0	0	0.0	0	0	L	19-37
10/17	Dolphins	P	2	27	13.5	19	0	0	0	0.0	0	0	W	23-20
10/31	at Seahawks	S	8	68	8.5	11	0	0	0	0.0	0	0	L	7-31
11/07	Bills	S	4	60	15.0	28	0	0	0	0.0	0	0	W	9-6
11/14	at Colts	Р	5	67	13.4	24	0	0	0	0.0	0	0	L	17-23
11/21	49ers	S	0	0	0.0	0	0	0	0	0.0	0	0	L	10-30
11/28	Falcons	S	1	9	9.0	9	0	0	0	0.0	0	0	L	14-21
12/05	at Rams					INJ	URED RE	SERVE					L	7-37
12/12	at Titans					INJ	URED RE	SERVE					L	0-20
12/19	Texans		INJURED RESERVE L											16-30
12/26	at Jets				INJURE	D RESERV	E - DESIG	NATED FO	R RETURN				L	21-26
2021 TO	OTALS	11-6	35	408	11.7	28	0	0	0	0.0	0	0	5-10	



2020 GAME-BY-GAME REGULAR-SEASON STATISTICS (CARDINALS)

			RUS	SHING										
DATE	OPPONENT	P/S	NO.	YDS.	AVG.	LG	TD	NO.	YDS.	AVG.	LG	TD	W/L	SCORE
09/13	at 49ers	S	2	21	10.5	13	0	0	0	0.0	0	0	W	24-20
09/20	Washington	S	2	26	13.0	20	0	0	0	0.0	0	0	W	30-15
09/27	Lions	S	1	11	11.0	11	0	0	0	0.0	0	0	L	23-26
10/04	at Panthers	Р	4	39	9.8	25	0	0	0	0.0	0	0	L	21-31
10/11	at Jets	Р	0	0	0.0	0	0	0	0	0.0	0	0	W	30-10
10/19	at Cowboys	S	0	0	0.0	0	0	0	0	0.0	0	0	W	38-10
10/25	Seahawks	Р	2	57	28.5	41	0	0	0	0.0	0	0	W	37-34+
11/08	Dolphins	Р	1	16	16.0	16	0	0	0	0.0	0	0	L	31-34
11/15	Bills	Р	4	34	8.5	11	0	0	0	0.0	0	0	W	32-30
11/19	at Seahawks	Р	1	4	4.0	4t	1	0	0	0.0	0	0	L	21-28
11/29	at Patriots	Р	1	17	17.0	17	0	0	0	0.0	0	0	L	17-20
12/06	Rams	Р	2	61	30.5	59t	2	0	0	0.0	0	0	L	28-38
12/13	at Giants	Р	2	27	13.5	20	1	0	0	0.0	0	0	W	26-7
12/20	Eagles	Р	3	54	18.0	23	0	0	0	0.0	0	0	W	33-26
12/26	49ers	S	3	25	8.3	11	0	0	0	0.0	0	0	L	12-20
01/03	at Rams	Р	3	46	15.3	25	0	0	0	0.0	0	0	L	7-18
2020 TO	OTALS	16-5	31	438	14.1	59T	4	0	0	0.0	0	0	8-8	
+ Overti	ma										•			

^{+ -} Overtime



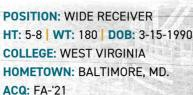
TAVON AUSTIN



Tayaustin01



tavawesome11



KEY TRANSACTIONS

Originally drafted by the L.A. Rams in the first round (eighth overall) of the 2013 draft

EXP: 9th YEAR

Traded to Dallas for a sixth round draft choice on 4/28/18

Signed by Green Bay on 12/1/20 Signed by Jacksonville on 8/6/21

Placed on Injured Reserve on 9/2/21

Elevated to active roster from IR on 9/30/21

PRO

2021 (Jaguars)

12/26 at NYJ: Started at wide receiver and recorded six receptions for 68 yards... Also had three rushing attempts for 21 yards 12/19 vs. HOU: Saw action on offense and posted one reception for 9 yards 12/12 at TEN: Started at receiver and recorded three receptions for 17 yards

12/5 at LAR: Recorded one reception for 9 yards

11/28 vs. ATL: Saw action at wide receiver and posted two receptions for 21 yards, including a 7-yard TD reception in the third quarter 11/21 vs. S.F.: Recorded one reception for 18 yards 11/14 at IND: Saw action on offense 11/7 vs. BUF: Saw action at wide receiver

10/31 at SEA: Saw action at wide receiver and recorded one catch for 5 yards

10/17 vs. MIA: Saw action at wide receiver

10/10 vs. TEN: Hauled in five receptions for 54 yards

9/30 at CIN: Recorded one reception for 8 yards in his Jaguars debut

2020 (Packers)

• 9/30 at CIN: Recorded one reception for eight yards in his Jaguars debut

Appeared in four games and posted five receptions for 20 yards (4.0 avg)... Returned three punts for 14 yards... Also appeared in both postseason games, returning two punts for 17 yards (8.5 avg)

2019 (Cowboys)

 Appeared in 14 games and recorded 13 receptions for 177 yards and one touchdown... Added six rushes for 47 yards and one touchdown and 17 punt returns for 84 yards

2018 (Cowboys)

- Played in seven games after suffering a groin injury in the first half of the season, but returned for the finale and both playoff games
- 9/16 vs. NYG: Scored a touchdown on a 64-yard catch and-run 10/7 at HOU: Recorded his 200th career reception
- 1/15/19 vs. SEA: Had five punt returns for 73 yards

2017 (Rams)

- Played in all 16 games for the second time in his career, starting nine, and rushed a career-high 59 times for 270 yards with one touchdown while catching 13 passes for 47 yards Returned 12 punts 53 yards and one kickoff 13

2016 (Rams)

- Started all 15 games he played and tallied career-highs in receptions (58-second on the team) and receiving yards (509) with three touchdowns while adding one rushing touchdown on 28 carries for 159 yards 10/23 vs NYG: Led team with 10 receptions, including a 10-yard touchdown catch

2015 (Rams)

- Played in all 16 games, starting 15, and caught 52 passes (team-high) for 473 yards with a career-best five touchdowns
- Added four touchdowns and 434 yards on 52 carries while logging 34 punt returns for 268 yards with one
- 9/13 vs. SEA: Had his punt return for a touchdown to make him the first player in NFL history with a 75-plus yard punt return touchdown in each of his first three seasons... Also had an 11-yard rushing score to become the fifth player in 20 years with a rushing touchdown and a punt return score in the same game

2014 (Rams)

- With eight starts in 15 games, caught 31 passes for 242 yards, rushed 36 times for 224 yards and two touchdowns, returned 35 punts 391 yards with one score and two kickoffs 19 yards
- 12/3 at WAS: Earned NFC Special Teams Player of the Week finishing the game with 203 combined yards, including a 78-yard punt return for a touchdown

2013 (Rams)



- Started three of 13 games played and had 40 catches for 418 yards and four touchdowns; nine runs for 151 yards with one score; 33 punt returns for 280 yards with a 98-yard touchdown; and 18 kick returns for 398 yards. Became the first player in NFL history with a 95-yard punt return for a touchdown, an 80-yard receiving touchdown and a 65-yard rushing
- score in the same season.

 9/8 vs. ARZ: Made his NFL debut in the opener
- 11/24 vs. CHI: Had a 65-yard rushing score the first rushing touchdown of his career

COLLEGE

- Named the Big 12 Conference co-Special Teams Player of the Year as a senior at West Virginia in 2012... Also received the Paul Hornung
- Award, given to the most versatile player in the nation, and was a semi-finalist for the Biletnikoff Award, given to the nation's top receiver Led the nation with an average of 223.85 all-purpose yards per game and set school and Big 12 season records with a total of 2,910 all-purpose yards... Became the first Mountaineer to score touchdowns in four different ways in a single season (catch, rush, kick and punt

PERSONAL

- Started at running back and played slot receiver at Dunbar High School in Baltimore, Md., and was a two-time consensus Maryland Player of the Year and all-state choice
 Left school as the state record holder with 790 points scored, 123 touchdowns, 9,258 all-purpose yards and 7,962 rushing yards
 Majored in multidisciplinary studies at West Virginia as a member of the Garrett Ford Academic Honor Roll

			TAVO	N AUSTIN'S	S NFL REGULA	IR SEASON F	RUSHING/R	ECEIVING	STATISTICS				
					REC	EIVING				RU:	SHING		
DATE	TEAM	GP	GS	NO.	YDS.	AVG.	LG	TD	NO.	YDS.	AVG.	LG	TD
2013	Rams	13	3	40	418	10.5	81t	4	9	151	16.8	65t	1
2014	Rams	15	8	31	242	7.8	28	0	36	224	6.2	19	2
2015	Rams	16	15	52	473	9.1	66t	5	52	434	8.3	60	4
2016	Rams	15	15	58	509	8.8	43t	3	28	159	5.7	30t	1
2017	Rams	16	9	13	47	3.6	13	0	59	270	4.6	27t	1
2018	Cowboys	7	0	8	140	17.5	64t	2	6	55	9.2	18	0
2019	Cowboys	14	0	13	177	13.6	59t	1	6	47	7.8	20t	1
2020	49ers	0	0	0	0	0.0	0	0	0	0	0.0	0	0
					Went from S	an Francisc	o to Green	Bay.					
2020	Packers	4	0	5	20	4.0	7	0	0	0	0.0	0	0
2020	TOTAL	4	0	5	20	4.0	7	0	0	0	0.0	0	0
2021	Jaguars	12	2	21	211	10.0	25	1	3	21	7.0	8	0
NFL TO	TALS	112	52	241	2,237	9.3	81T	16	199	1,361	6.8	65T	10

			TAV	VON AUSTIN	I'S NFL POST	SEASON RUS	SHING/REC	EIVING ST	ATISTICS				
					REC	EIVING				RU:	SHING		
DATE													
2017	Rams	1	1	0	0	0.0	0	0	0	0	0.0	0	0
2018	Cowboys	2	1	2	5	2.5	7	0	1	-3	-3.0	-3	0
2020	Packers	2	0	0	0	0.0	0	0	0	0	0.0	0	0
NFL TO	NFL TOTALS 5 2 2 5 2.5 7 0 1 -3 -3.0 0 0												

			TAVO	N AUSTIN'S N	FL REGULA	R SEASON I	RETURN STA	TISTICS				
			KICKOFF	RETURNS					PUNT RETU	RNS		
DATE	TEAM	RET.	YDS.	AVG.	LG	TD	NO.	FC	YDS.	AVG.	LG	TD
2013	Rams	18	398	22.1	32	0	33	11	280	8.5	98t	1
2014	Rams	2	19	9.5	11	0	35	23	391	11.2	78t	1
2015	Rams	3	16	5.3	7	0	34	15	268	7.9	75t	1
2016	Rams	1	5	5.0	5	0	44	16	364	8.3	47	0
2017	Rams	1	13	13.0	13	0	12	1	53	4.4	12	0
2018	Cowboys	0	0	0.0	0	0	10	7	58	5.8	22	0
2019	Cowboys	0	0	0.0	0	0	17	9	84	4.9	15	0
2020	49ers	0	0	0.0	0	0	0	0	0	0.0	0	0
				Went fro	m San Fra	ncisco to G	reen Bay.					
2020	Packers	0	0	0.0	0	0	3	3	14	4.7	7	0
2020	TOTAL	0	0	0.0	0	0	3	3	14	4.7	7	0
2021	Jaguars	0	0	0.0	0	0	1	0	0	0.0	0	0
NFL TO	TALS	25	451	18.0	32	0	189	85	1,512	8.0	98T	3

	TAVON AUSTIN'S NFL POSTSEASON RETURN STATISTICS													
	KICKOFF RETURNS PUNT RETURNS													
DATE	TEAM	RET.	YDS.	NO.	FC	YDS.	AVG.	LG	TD					
2017	Rams	0	0	0.0	0	0	0	0	0	0.0	0	0		
2018	Cowboys	0	0	0.0	0	0	5	0	73	14.6	51	0		
2020	Packers	0	0	0.0	0	0	2	3	17	8.5	9	0		
NFL TOTALS 0 0 0.0 0 0 7									90	12.9	51	0		

SINGLE-GAME HIGHS: RUSHING/RECEIVING

10 at Seattle Seahawks, Dec 17, 2017 **Rush Attempts** Fair Catches 4 vs. Arizona Cardinals, Dec 11, 2014 8 at Minnesota Vikings, Nov 08, 2015 4 at Arizona Cardinals, Nov 09, 2014 **Rushing Yards** 66 at Minnesota Vikings, Nov 08, 2015 **Punt Return Yards** 145 at Indianapolis Colts, Nov 10, 2013 65 vs. Chicago Bears, Nov 24, 2013 143 at Washington, Dec 07, 2014 Longest Runs 65t vs. Chicago Bears, Nov 24, 2013 **Longest Punt Return** 98t at Indianapolis Colts, Nov 10, 2013 60 at Cincinnati Bengals, Nov 29, 2015 78t at Washington Football Team, Dec 07, 2014 Rushina TDs 1 vs. Philadelphia Eagles, Oct 20, 2019 **Punt Returns** 7 vs. Atlanta Falcons, Dec 11, 2016 1 vs. Seattle Seahawks, Oct 08, 2017 6 vs. San Francisco 49ers, Sep 26, 2013 ...8 more at 1. **Punt Return TDs** 1 vs. Seattle Seahawks, Sep 13, 2015 Receptions 10 vs. New York Giants, Oct 23, 2016 1 at Washington, Dec 07, 2014 7 vs. Atlanta Falcons, Dec 11, 2016 ...1 more at 1. ...1 more at 7. Special Teams Tackles 1 at San Francisco 49ers, Sep 21, 2017 Receiving Yards 138 at Indianapolis Colts, Nov 10, 2013 Miscellaneous Tackles 1 vs. Atlanta Falcons, Dec 11, 2016 98 vs. San Francisco 49ers, Nov 01, 2015 1 vs. New York Giants, Oct 23, 2016 ...4 more at 1. **Longest Receptions** 81t at Indianapolis Colts, Nov 10, 2013 66t vs. San Francisco 49ers, Nov 01, 2015 **Most TDs** 3 at Indianapolis Colts, Nov 10, 2013 Receiving TDs 2 at Arizona Cardinals, Oct 04, 2015 2 vs. Tampa Bay Buccaneers, Dec 17, 2015 ...4 more at 2. 2 at Indianapolis Colts, Nov 10, 2013 ...1 more at 2. Rushing Average 8.3 at Minnesota Vikings, Nov 08, 2015 314 at Indianapolis Colts, Nov 10, 2013 4.4 at Seattle Seahawks, Dec 17, 2017 All-Purpose Yards 203 at Washington Football Team, Dec 07, 2014 **Receiving Average** 24.5 vs. San Francisco 49ers, Nov 01, 2015 Kickoff Returns 4 at Arizona Cardinals, Dec 08, 2013 16.4 at Tampa Bay Buccaneers, Sep 25, 2016 4 at San Francisco 49ers, Dec 01, 2013 36.3 at Indianapolis Colts, Nov 10, 2013 **Punt Return Average** Kickoff Return Yards 95 at Arizona Cardinals, Dec 08, 2013 35.8 at Washington, Dec 07, 2014 79 vs. Seattle Seahawks, Oct 28, 2013 Longest Kickoff Return 32 at Arizona Cardinals, Dec 08, 2013 32 vs. Seattle Seahawks, Oct 28, 2013

SINGLE-GAME HIGHS - POSTSEASON: RUSHING/RECEIVING

1 vs. Seattle Seahawks, Jan 05, 2019 **Rush Attempts** Fair Catches 2 vs. Tampa Bay Buccaneers, Jan 24, 2021 Receptions 1 at Los Angeles Rams, Jan 12, 2019 1 vs. Los Angeles Rams, Jan 16, 2021 1 vs. Seattle Seahawks, Jan 05, 2019 **Punt Return Yards** 73 vs. Seattle Seahawks, Jan 05, 2019 **Receiving Yards** 7 vs. Seattle Seahawks, Jan 05, 2019 17 vs. Los Angeles Rams, Jan 16, 2021 Longest Receptions 7 vs. Seattle Seahawks, Jan 05, 2019 **Longest Punt Return** 51 vs. Seattle Seahawks, Jan 05, 2019 All-Purpose Yards 77 vs. Seattle Seahawks, Jan 05, 2019 9 vs. Los Angeles Rams, Jan 16, 2021 17 vs. Los Angeles Rams, Jan 16, 2021 ...2 more at 9. **Punt Returns** 5 vs. Seattle Seahawks, Jan 05, 2019 2 vs. Los Angeles Rams, Jan 16, 2021

100-YARD RECEIVING GAMES (1): REGULAR SEASON

DATE	TEAM	NO.	YDS.	AVG.	LG	TD
11/10/13	at Colts	2	138	69.0	81t	2

2021 GAME-BY-GAME REGULAR-SEASON STATISTICS (JAGUARS)

				REC	EIVING				RUS	SHING				
DATE	OPPONENT	P/S	NO.	YDS.	AVG.	LG	TD	NO.	YDS.	AVG.	LG	TD	W/L	SCORE
09/12	at Texans					INJ	URED RES	SERVE					L	21-37
09/19	Broncos	1				INJ	URED RES	SERVE					L	13-23
09/26	Cardinals					INJ	URED RES	SERVE					L	19-31
09/30	at Bengals	Р	1	8	8.0	8	0	0	0	0.0	0	0	L	21-24
10/10	Titans	Р	5	54	10.8	22	0	0	0	0.0	0	0	L	19-37
10/17	Dolphins	Р	0	0	0.0	0	0	0	0	0.0	0	0	W	23-20
10/31	at Seahawks	Р	1	5	5.0	5	0	0	0	0.0	0	0	L	7-31
11/07	Bills	P	0	0	0.0	0	0	0	0	0.0	0	0	W	9-6
11/14	at Colts	Р	0	0	0.0	0	0	0	0	0.0	0	0	L	17-23
11/21	49ers	Р	1	18	18.0	18	0	0	0	0.0	0	0	L	10-30
11/28	Falcons	Р	2	21	10.5	14	1	0	0	0.0	0	0	L	14-21
12/05	at Rams	Р	1	9	9.0	9	0	0	0	0.0	0	0	L	7-37
12/12	at Titans	S	3	17	5.7	7	0	0	0	0.0	0	0	L	0-20
12/19	Texans	Р	1	11	11.0	11	0	0	0	0.0	0	0	L	16-30
12/26	at Jets	S	6	68	11.3	25	0	3	21	7.0	8	0	L	21-26
2021 TO	OTALS	12-2	21	211	10.0	25	1	3	21	7.0	8	0	2-13	

...1 more at 32.

2020 GAME-BY-GAME REGULAR-SEASON STATISTICS (49ERS/PACKERS)

				REC	EIVING				RU:	SHING					
DATE	OPPONENT	P/S	NO.	YDS.	AVG.	LG	TD	NO.	YDS.	AVG.	LG	TD	W/L	SCORE	
09/13	Cardinals					IN.	JURED RE	SERVE					L	20-24	
09/20	at Jets					IN.	JURED RE	SERVE					W	31-13	
09/27	at Giants					IN.	JURED RE	SERVE					W	36-9	
10/04	Eagles					IN.	JURED RE	SERVE					L	20-25	
10/11	Dolphins					IN.	JURED RE	SERVE					L	17-43	
10/18	Rams					IN.	JURED RE	SERVE					W	24-16	
10/25	at Patriots					IN.	JURED RE	SERVE					W	33-6	
								to Packers							
11/01	Vikings			NOT ON ROSTER L 22-28											
11/05	at 49ers			NOT ON ROSTER W 34-17											
11/15	Jaguars					N	IOT ON RO	STER					W	24-20	
11/22	at Colts					N	IOT ON RO	STER					L	31-34+	
11/29	Bears					N	IOT ON RO	STER					W	41-25	
12/06	Eagles						INACTI	∕E					W	30-16	
12/13	at Lions	Р	2	8	4.0	5	0	0	0	0.0	0	0	W	31-24	
12/19	Panthers	Р	0	0	0.0	0	0	0	0	0.0	0	0	W	24-16	
12/27	Titans	Р	2	5	2.5	6	0	0	0	0.0	0	0	W	40-14	
01/03	at Bears	Р	1	7	7.0	7	0	0	0	0.0	0	0	W	35-16	
2020 TO	OTALS	4-0	5	20	4.0	7	0	0	0	0.0	0	0	12-5		

^{+ -} Overtime

2020 GAME-BY-GAME POSTSEASON STATISTICS (PACKERS)

				REC	EIVING				RU:	SHING				
DATE	OPPONENT	P/S	NO.	YDS.	AVG.	LG	TD	NO.	YDS.	AVG.	LG	TD	W/L	SCORE
01/16	Rams	Р	0	0	0.0	0	0	0	0	0.0	0	0	W	32-18
01/24	Buccaneers	Р	0	0	0.0	0	0	0	0	0.0	0	0	L	26-31
2020 TO	OTALS	2-0	0	0	0.0	0	0	0	0	0.0	0	0	1-1	



BEN BARTCH 78



POSITION: OFFENSIVE LINEMAN HT: 6-6 WT: 315 DOB: 7-22-1998 COLLEGE: ST. JOHN'S (MINN.)

HOMETOWN: DAYTON, ORE.

ACQ: D4-'20 **EXP:** 2nd YEAR

KEY TRANSACTIONS

Originally drafted by Jacksonville in the fourth round (116th overall) of the 2020 draft

PRO

2021 (Jaguars)

- Placed on the Reserve/COVID-19 list on 12/24 12/19 vs. HOU: Started at right guard and played all 70 offensive snaps
- 12/12 at TEN: Started at right guard and played all 55 offensive snaps
 12/5 at LAR: Started at right guard... Left the game in the fourth quarter with a back injury
- 11/28 vs. ATL: Started at right guard and played all 73 offensive snaps 11/21 vs. S.F.: Started at right guard and played all 46 offensive snaps 11/14 at IND: Started at right guard and played all 66 offensive snaps

- 11/14 at IND: Started at right guard and played all 66 offensive snaps
 11/7 vs. BUF: Started at right guard and played all 61 offensive snaps
 10/31 at SEA: Started at right guard and played all 76 offensive snaps
 10/17 vs. MIA: Started at right guard and played 24 snaps... Left the game in the second quarter with a concussion
 10/10 vs. TEN: Started at right guard and helped RB James Robinson rush for a career-high 149 yards
 9/30 at CIN: Played 35 snaps at right guard after replacing A.J. Cann who exited the game in the second quarter
 9/26 vs. ARI: Saw action at left guard after replacing Andrew Norwell who briefly exited the game in the second quarter with an ankle injury... Helped the offense rush for 159 yards on 29 attempts
 9/19 vs. DEN: Played 20 snaps at right guard after replacing A.J. Cann. Also saw action on special teams
- 9/19 vs. DEN: Played 20 snaps at right guard after replacing A.J. Cann... Also saw action on special teams
- 9/12 at HOU: Saw action on special teams

2020 (Jaguars)

- Saw action in 13 games as a rookie on the offensive line, making one start... Part of an offensive line that helped rookie RB James Robinson tally the most scrimmage yards (1,414), and the second-most rushing yards (1,070), by an undrafted rookie in NFL history 10/18 vs. DET: Saw action at right guard after OL A.J. Cann exited the game with a shoulder injury and on special teams
- 12/13 vs. TEN: Made his first career start at left guard

COLLEGE

- Began his collegiate career as a tight end prior to moving to left tackle
- Started 14 games at left tackle as a senior and earned First-Team All-Minnesota Intercollegiate Athletic Conference honors and was named a Division III All-American
- Became the first player from St. John's (Minn.) drafted since 1974 and the first player to be drafted from the Minnesota Intercollegiate Athletic Conference since 2003
- Also competed on St. John's track and field team in shot put and the discus
 Named to the 2019 Allstate American Football Coaches Association (AFCA) Good Works Team, an award established to recognize a select group of college football players who have made a commitment to service and enriching the lives of others

- In an effort to gain weight after moving to the offensive line, consumed a protein shake daily of seven scrambled eggs, a tub of cottage
- cheese, quick grits, peanut butter, bananas and gatorade while in college
 Studied in South Africa during the spring of 2019, where he served as a computer lab tutor for children ages kindergarten-seventh grade at Seyisi Primary School (New Brighton, South Africa)
 Volunteered with Catholic Charities' Meals on Wheels in fall of 2018 in nearby St. Joseph, Minn. and served as an after-school tutor for a sixth-grade student at All Saints Academy
- Volunteered at Newman, the Roman Catholic parish at the University of Wisconsin-Eau Claire's Ecumenical Religious Center, in 2017 and
- 2018 when visiting his grandmother during breaks in the academic year Majored in pyschology and has an interest in sports psychology and mental skills training

				BEN BARTCH'S NFL REGULAR SEASON STATISTICS
DATE	TEAM	GP	GS	
2020	Jaguars	13	1	
2021	Jaguars	14	10	
NFL TO	TALS	27	11	



2021 GAME-BY-GAME REGULAR-SEASON STATISTICS (JAGUARS)

DATE	OPPONENT	P/S		W/L	SCORE
09/12	at Texans	Р		L	21-37
09/19	Broncos	Р		L	13-23
09/26	Cardinals	Р		L	19-31
09/30	at Bengals	Р		L	21-24
10/10	Titans	S		L	19-37
10/17	Dolphins	S		W	23-20
10/31	at Seahawks	S		L	7-31
11/07	Bills	S		W	9-6
11/14	at Colts	S		L	17-23
11/21	49ers	S		L	10-30
11/28	Falcons	S		L	14-21
12/05	at Rams	S		L	7-37
12/12	at Titans	S		L	0-20
12/19	Texans	S		L	16-30
12/26	at Jets		RESERVE/COVID-19	L	21-26
2021 TO	OTALS	14-10		2-13	

2020 GAME-BY-GAME REGULAR-SEASON STATISTICS (JAGUARS)

DATE	OPPONENT	P/S		W/L	SCORE
09/13	Colts	Р		W	27-20
09/20	at Titans	Р		L	30-33
09/24	Dolphins	Р		L	13-31
10/04	at Bengals	Р		L	25-33
10/11	at Texans	Р		L	14-30
10/18	Lions	Р		L	16-34
10/25	at Chargers	Р		L	29-39
11/08	Texans	Р		L	25-27
11/15	at Packers	Р		L	20-24
11/22	Steelers	Р		L	3-27
11/29	Browns	Р		L	25-27
12/06	at Vikings	Р		L	24-27+
12/13	Titans	S		L	10-31
12/20	at Ravens		RESERVE/COVID-19	L	14-40
12/27	Bears		RESERVE/COVID-19	L	17-41
01/03	at Colts		RESERVE/COVID-19	L	14-28
2020 TO	OTALS	13-1		1-15	

^{+ -} Overtime



C.J. BEATHARD

POSITION: QUARTERBACK

HT: 6-2 WT: 215 DOB: 11-16-1993

COLLEGE: IOWA

HOMETOWN: FRANKLIN, TENN.

ACQ: UFA (S.F.)-'21 **EXP:** 5th YEAR



cibeathard



@ceejaybeat hard

KEY TRANSACTIONS

- Originally drafted by San Francisco in the third round (107th overall) in the 2017 Draft
- Signed by Jacksonville as an unrestricted free agent on 3/24/21

PRO

2021 (Jaguars)

- 12/26 at NYJ: Did not play 12/19 vs. HOU: Did not play 12/12 at TEN: Did not play
- 12/5 at LAR: Saw action in the fourth quarter
- 11/28 vs. ATL: Did not play 11/21 vs. S.F.: Did not play 11/14 at IND: Did not play
- 11/7 vs. BUF: Replaced QB Trevor Lawrence in the second quarter after Lawrence briefly left the game with an ankle injury... Finished the
- game 2-of-2 for 33 yards 10/31 at SEA: Did not play
- 10/17 vs. MIA: Did not play 10/10 vs. TEN: Did not play 9/30 at CIN: Did not play

- 9/26 vs. ARI: Did not play
- 9/19 vs. DEN: Did not play
- 9/12 at HOU: Did not play

2020 (49ers)

Appeared in six games (two starts) and completed 66 of 104 attempts for 787 yards and six TDs.

2019 (49ers)

· Did not play

2018 (49ers)

- Played in six games (five starts) and completed 102 of 169 attempts for 1,252 yards and eight TDs
 9/30 at LAC: Completed 23 of 37 attempts for 298 yards and tied his career high with two TDs

- Played in seven games (five starts) and completed 123 of 224 attempts for 1,430 yards and four TDs. Set the single-season franchise record for attempts (224), completions (123) and passing yards (1,430) by a rookie quarterback
 Added 26 carries for 136 yards and three TDs rushing
- His three rushing TDs set the single-season franchise record for rushing TDs by a rookie quaterback

COLLEGE

- In four seasons with Iowa, played in 41 games (28 starts) and completed 454 of 782 attempts for 5,562 yards, 40 TDs and 19 INTs Finished his collegiate career ranked sixth in school history in career TD passes (40), seventh in completions (454) and attempts (782) and eighth in passing yards (5,562)

- In 2016, was named a captain and earned Academic All-Big Ten and honorable mention All-Big Ten honors
 As a junior, was named the team's Most Valuable Player (offense) and was named a captain
 Also earned Second-Team All-Big Ten honors, the "Extra Heartbeat" Award (offense) and Players' Choice Award (offense)

PERSONAI

- Attended Battle Ground Academy (Franklin, Tenn.) and led the state of Tennessee in passing yards, completions and TDs as a junior and
- Earned first-team all-state honors and was runner-up for "Mr. Football Award" in Tennessee as a senior Named first-team all-region and region MVP as a junior and senior
- Four-year letterman in both football and baseball
- Born Casey Jarrett Beathard
- Majored in leisure studies (recreation and sport business) at Iowa



C.J. BEATHARD'S NFL REGULAR SEASON PASSING STATISTICS														
DATE	TEAM	GP	GS	ATT.	CMP.	PCT.	YDS	AVG.	TD	INT.	LG	SK	LST	RATE
2017	49ers	7	5	224	123	54.9	1,430	6.4	4	6	83t	19	141	69.2
2018	49ers	6	5	169	102	60.4	1,252	7.4	8	7	82t	18	156	81.8
2019	49ers	0	0	0	0	0.0	0	0.0	0	0	0	0	0	0.0
2020	49ers	6	2	104	66	63.5	787	7.6	6	0	49t	9	71	105.7
2021	Jaguars	2	0	2	2	100.0	33	16.5	0	0	28	0	0	118.8
TOTAL:	S	21	12	499	293	58.7	3,502	7.0	18	13	83T	46	368	81.4

				C.J. BI	EATHARD'S	NFL POSTSI	EASON PAS	SSING STAT	ISTICS					
DATE	TEAM	GP	GS	ATT.	CMP.	PCT.	YDS	AVG.	TD	INT.	LG	SK	LST	RATE
2019	49ers	0	0	0	0	0.0	0	0.0	0	0	0	0	0	0.0
TOTALS	5	0	0	0	0	0.0	0	0.0	0	0	0	0	0	0.0

C.J. BEATHARD'S NFL REGULAR SEASON RUSHING STATISTICS									
DATE	TEAM	NO.	YDS.	AVG.	LG	TD			
2017	49ers	26	136	5.2	16	3			
2018	49ers	19	69	3.6	13	1			
2019	49ers	0	0	0.0	0	0			
2020	49ers	6	28	4.7	17	0			
2021	Jaguars	1	2	2.0	2	0			
TOTALS		52	235	4.5	17	4			

C.J. BEATHARD'S NFL POSTSEASON RUSHING STATISTICS									
DATE	TEAM	NO.	YDS.	AVG.	LG	TD			
2019	49ers	0	0	0.0	0	0			
TOTALS		0	0	0.0	0	0			

	C.J. BEATHARD'S NFL REGULAR SEASON PASSING/RUSHING STATISTICS																		
PASSING												RUSHING							
DATE	TEAM	GP	GS	ATT.	CMP.	PCT.	YDS	AVG.	TD	INT.	LG	SK	LST	RATE	NO.	YDS.	AVG.	LG	TD
2017	49ers	7	5	224	123	54.9	1,430	6.4	4	6	83t	19	141	69.2	26	136	5.2	16	3
2018	49ers	6	5	169	102	60.4	1,252	7.4	8	7	82t	18	156	81.8	19	69	3.6	13	1
2019	49ers	0	0	0	0	0.0	0	0.0	0	0	0	0	0	0.0	0	0	0.0	0	0
2020	49ers	6	2	104	66	63.5	787	7.6	6	0	49t	9	71	105.7	6	28	4.7	17	0
2021	Jaguars	2	0	2	2	100.0	33	16.5	0	0	28	0	0	118.8	1	2	2.0	2	0
TOTALS		21	12	499	293	58.7	3,502	7.0	18	13	83T	46	368	81.4	52	235	4.5	17	4

C.J. BEATHARD'S NFL POSTSEASON PASSING/RUSHING STATISTICS																			
PASSING									RUSHING										
DATE	TEAM	G	P GS	ATT.	CMP.	PCT.	YDS	AVG.	TD	INT.	LG	SK	LST	RATE	NO.	YDS.	AVG.	LG	TD
2019	49ers		0 0	0	0	0.0	0	0.0	0	0	0	0	0	0.0	0	0	0.0	0	0
TOTALS	;		0 0	0	0	0.0	0	0.0	0	0	0	0	0	0.0	0	0	0.0	0	0

SINGLE-GAME HIGHS: QUARTERBACK

Pass Attempts	54 vs. Arizona Cardinals, Oct 07, 2018	Passer Rating	153.3 at Dallas Cowboys, Dec 20, 2020
•	51 vs. Arizona Cardinals, Nov 05, 2017	•	125.4 at Arizona Cardinals, Dec 26, 2020
D 0		Decel Assesses	• •
Pass Completions	34 vs. Arizona Cardinals, Oct 07, 2018	Rush Attempts	7 at Los Angeles Chargers, Sep 30, 2018
	25 vs. Seattle Seahawks, Jan 03, 2021		6 vs. Seattle Seahawks, Nov 26, 2017
Yards Passing	349 vs. Arizona Cardinals, Oct 07, 2018		1 more at 6.
_	298 at Los Angeles Chargers, Sep 30, 2018	Rushing Yards	40 at Philadelphia Eagles, Oct 29, 2017
TD Passes	3 at Arizona Cardinals, Dec 26, 2020	•	30 vs. Dallas Cowboys, Oct 22, 2017
	2 at Green Bay Packers, Oct 15, 2018	Longest Runs	17 at Arizona Cardinals, Dec 26, 2020
	3 more at 2.	•	16 vs. Dallas Cowboys, Oct 22, 2017
Long Passes	83t vs. New York Giants, Nov 12, 2017	Rushing TDs	1 vs. Arizona Cardinals, Oct 07, 2018
-	82t at Los Angeles Chargers, Sep 30, 2018	•	1 vs. New York Giants, Nov 12, 2017
Completion Percentage	76.0 vs. New York Giants, Nov 12, 2017		2 more at 1.
	73.7 vs. Philadelphia Fagles, Oct 04, 2020		

300-YARD PASSING GAMES (1): REGULAR SEASON

DATE	TEAM	NO.	YDS.	AVG.	LG	TD
10/07/18	CARDINALS	34	349	10.3	45	2



2021 GAME-BY-GAME REGULAR-SEASON STATISTICS (JAGUARS)

							PA	ASSING							RUSHII	NG			
DATE	OPPONENT	P/S	ATT	СМР	YDS	PCT	Y/A	Y/C	TD	INT	LG	SK/YD	RATE	ATT	YDS	LG	TD	W/L	SCORE
09/12	at Texans							DID NO	T PLAY	(NON	-INJU	RY)						L	21-37
09/19	Broncos							DID NO	T PLAY	(NON	-INJU	RY)						L	13-23
09/26	Cardinals							DID NO	T PLAY	(NON	-INJU	RY)						L	19-31
09/30	at Bengals							DID NO	T PLAY	(NON	-INJU	RY)						L	21-24
10/10	Titans							DID NO	T PLAY	(NON	-INJU	RY)						L	19-37
10/17	Dolphins							DID NO	T PLAY	(NON	-INJU	RY)						W	23-20
10/31	at Seahawks							DID NO	T PLAY	(NON	-INJU	RY)						L	7-31
11/07	Bills	Р	2	2	33	100.0	16.5	16.5	0	0	28	0/0	118.8	0	0	0	0	W	9-6
11/14	at Colts							DID NO	T PLAY	(NON	-INJU	RY)						L	17-23
11/21	49ers							DID NO	T PLAY	(NON	-INJU	RY)						L	10-30
11/28	Falcons							DID NO	T PLAY	(NON	-INJU	RY)						L	14-21
12/05	at Rams	Р	0	0	0	0.0	0.0	0.0	0	0	0	0/0	0.0	1	2	2	0	L	7-37
12/12	at Titans							DID NO	T PLAY	(NON	-INJU	RY)						L	0-20
12/19	Texans							DID NO	T PLAY	(NON	-INJU	RY)						L	16-30
12/26	at Jets							DID NO	T PLAY	(NON	-INJU	RY)						L	21-26
2021 TO	TALS	2-0	2	2	33	100.0	16.5	16.5	0	0	28	0/0	118.8	1	2	2	0	2-13	

							P	ASSING	;						RUSHII	١G			
DATE	OPPONENT	P/S	ATT	СМР	YDS	PCT	Y/A	Y/C	TD	INT	LG	SK/YD	RATE	ATT	YDS	LG	TD	W/L	SCORE
09/13	Cardinals							(NI NC	ACTIVI	ELIST							L	20-24
09/20	at Jets							(NI NC	ACTIVI	E LIST							W	31-13
09/27	at Giants							DID N	OT PL	4Y (NO	UNI-NC	URY)						W	36-9
10/04	Eagles	Р	19	14	138	73.7	7.3	9.9	0	0	20	1/9	93.8	0	0	0	0	L	20-25
10/11	Dolphins	Р	18	9	94	50.0	5.2	10.4	1	0	19t	2/20	84.0	0	0	0	0	L	17-43
10/18	Rams							(NI NC	ACTIVI	ELIST							W	24-16
10/25	at Patriots							(NI NC	ACTIVI	E LIST							W	33-6
11/01	at Seahawks							(NI NC	ACTIVI	E LIST							L	27-37
11/05	Packers							DID N	OT PL	4Y (NC	LNI-NC	URY)						L	17-34
11/15	at Saints	Р	1	0	0	0.0	0.0	0.0	0	0	0	0/0	39.6	0	0	0	0	L	13-27
11/29	at Rams							DID N	OT PL	4Y (NO	LNI-NC	URY)						W	23-20
12/07	Bills							DID N	OT PL	AY (NO	LNI-NC	URY)						L	24-34
12/13	Washington							DID N	OT PL	4Y (NO	LNI-NC	URY)						L	15-23
12/20	at Cowboys	Р	7	5	100	71.4	14.3	20.0	1	0	49t	0/0	153.3	0	0	0	0	L	33-41
12/26	at Cardinals	S	22	13	182	59.1	8.3	14.0	3	0	27	3/11	125.4	3	18	17	0	W	20-12
01/03	Seahawks	S	37	25	273	67.6	7.4	10.9	1	0	45	3/31	98.1	3	10	7	0	L	23-26
2020 TO	OTALS	6-2	104	66	787	63.5	7.6	11.9	6	0	49T	9/71	105.7	6	28	17	0	6-10	



MALCOM BROWN 90



POSITION: DEFENSIVE TACKLE HT: 6-2 WT: 330 DOB: 2-2-1994

COLLEGE: TEXAS

HOMETOWN: BRENHAM, TEXAS

ACQ: T (N.O.) -'21 **EXP:** 7th YEAR

KEY TRANSACTIONS

- Originally selected by the Patriots in the first round (32nd overall) of the 2015 NFL draft
- Agreed to terms with the New Orleans Saints on a three-year contract on 3/14/19 Acquired by Jacksonville in a trade with the Saints on 3/17/21

PRO

2021 (Jaguars)

Placed on the Reserve/COVID-19 list on 12/27

12/26 at NYJ: Started at defensive tackle and posted three total tackles (two solo)

12/19 vs. HOU: Started at defensive tackle and recorded his first sack of the season in the second quarter... Finished the game with four

12/12 at TEN: Started at defensive tackle and recorded four total tackles
12/5 at LAR: Started at defensive tackle and posted two total tackles... Also played one offensive snap at fullback and helped RB Carlos Hyde score a 1-yard rushing touchdown
11/28 vs. ATL: Started at defensive tackle and recorded five total tackles (three solo)... Played in 100th career game
11/21 vs. S.F.: Started at defensive tackle and recorded four total tackles (one solo)

11/14 at IND: Started at defensive tackle and had five total tackles, including two tackles for loss... Also played one offensive snap at fullback and helped RB James Robinson score a 1-yard rushing touchdown

- 11/7 vs. BUF: Started at defensive tackle and totaled two tackles (one solo)
 10/31 at SEA: Started at defensive tackle and recorded five total tackles (three solo)
- 10/17 vs. MIA: Started at defensive tackle and totaled three tackles (one solo)

10/10 vs. TEN: Started at defensive tackle and recorded two solo tackles 9/30 at CIN: Started at defensive tackle and totaled four tackles (one solo)

- /26 vs. ARI: Started at defensive tackle and recorded two total tackles (one solo)
- 9/19 vs. DEN: Started at defensive tackle and posted one total tackle and one QB hit

9/12 at HOU: Started at defensive tackle and tied a career-high with seven total tackles in his Jaguars debut

2020 (Saints)

Started and played in 13 games, finished the year with 27 total tackles, 1.0 sack and two QB hits 11/15 vs. S.F.: Started and recorded his first sack of the season along with one solo tackle 10/25 vs. CAR: Started and made one solo tackle in a run-stopping effort where New Orleans allowed only 37 yards rushing on 14 carries (2.6 avg.)

2019 (Saints)

- Started all 16 games, recorded 34 tackles (18 solo), 2.0 sacks, one pass defensed and one fumble recovery 11/24 vs. CAR: Recorded season-high five tackles (two solo) in the fourth quarter of come-from-behind win 12/29 at CAR: Had two tackles (one solo) and one fumble recovery

2018 (Patriots)

Appeared in 15 games with 14 starts posting 39 tackles (19 solo) and one fumble recovery
12/23 vs. BUF: Made two tackles while also adding a key fumble recovery late in the third quarter that ended a scoring opportunity

2017 (Patriots)

Started 12-of-13 regular-season games he played in and compiled 49 tackles and 2.5 sacks

Started all three postseason contests and posted 12 tackles

- 12/3 at BUF: Started at defensive tackle and finished second on the team with a season-high tying seven tackles, while adding a half sack
- 2/4/18 vs. PHI: Started at defensive tackle and finished with six tackles in Super Bowl LII

2016 (Patriots)

Played in all 16 regular-season games with 13 starts and tallied 50 tackles, 3.0 sacks, one forced fumble and one safety Started all three postseason contests and posted 11 tackles and 1.0 sack

- 11/13 vs. SEA: Recorded five total tackles and one forced fumble
- 1/14/17 vs. HOU: Sacked Brock Osweiller for a 9-yard loss in Divisional Round win

2015 (Patriots)

- Played in all 16 regular season games with 12 starts and led Patriots rookies with 48 tackles, 3.0 sacks and two fumble recoveries 9/10 vs. PIT: Made NFL debut in the win starting at defensive tackle and posting his first career sack
- 11/15 at NYG: Started at defensive tackle and posted a season-high seven tackles in the win

- At Texas, started 26-of-39 games over his three-year career and finished with 165 tackles, 8.5 sacks, 29 tackles for loss, two forced fumbles, two fumble recoveries and six passes defensed
- A consensus First-Team Big-12 and All America selection as junior in 2014, became first defensive tackle to lead Longhorns in sacks (5.5)



- Was a high school All-American at Brenham High School and was rated as the second-best defensive tackle in the nation by ESPNU
 Three-year starter who tallied 125 tackles, 66 tackles for loss, 91 quarterback hits, 24.0 sacks, nine forced fumbles and four fumble recoveries, helping Brenham post a 34-5 record over his final three seasons
- Also lettered in basketball and track and field

				MAL	COM	BROW	n's i	IFL RE	GULA	R SEA	SON DI	EFEN	SIVE S	ME	ISTI	CS											
							TAC	KLES				I۱	ITERC	EPT	IONS	3		0. F	UME	}			ST			MI:	SC
DATE	TEAM	GP	GS	TK	S	Α	TFL	YDS	SK	YDS	QBH	ИО	YDS	LG	TD	PD	FF	FR	TD	YDS	ΤK	S	Α	FF	FR	S	Α
2015	Patriots	16	12	48	31	17	6	25	3.0	17.0	5	0	0	0	0	0	0	2	0	0	0	0	0	0	0	0	0
2016	Patriots	16	13	50	24	26	4	28	3.0	28.0	5	0	0	0	0	0	1	0	0	0	0	0	0	0	0	0	0
2017	Patriots	13	12	49	29	20	4	24	2.5	18.5	5	0	0	0	0	0	0	0	0	0	0	0	0	0	0	0	0
2018	Patriots	15	14	39	19	20	0	0	0.0	0.0	1	0	0	0	0	0	0	1	0	0	0	0	0	0	0	0	0
2019	Saints	16	16	34	18	16	6	24	2.0	11.0	5	0	0	0	0	1	0	1	0	0	0	0	0	0	0	0	0
2020	Saints	13	13	27	9	18	3	11	1.0	10.0	2	0	0	0	0	0	0	0	0	0	0	0	0	0	0	0	0
2021	Jaguars	15	15	54	28	26	3	4	1.0	3.0	2	0	0	0	0	1	0	0	0	0	0	0	0	0	0	0	0
NFL TO	TALS	104	95	301	158	143	26	116	12.5	87.5	25	0	0	0	0	2	1	4	0	0	0	0	0	0	0	0	0

					MALC	COM	BROW	n's n	FL PC	ISTSE/	ASON E	DEFEN	ISIVE	STAT	B	CS											
							TA	CKLES	3			11	NTERC	EPT	IONS	3		0. F	UMB				ST			MIS	C
DATE	TEAM	GP	GS	TK	S	Α	TFL	YDS	SK	YDS	QBH	NO	YDS	LG	TD	PD	FF	FR	TD	YDS	TK	S	Α	FF	FR	S	Α
2015	Patriots	2	2	6	2	4	0	0	0.0	0.0	0	0	0	0	0	0	0	0	0	0	0	0	0	0	0	0	0
2016	Patriots	3	3	11	5	6	2	10	1.0	9.0	1	0	0	0	0	0	0	0	0	0	0	0	0	0	0	0	0
2017	Patriots	3	3	12	6	6	0	0	0.0	0.0	0	0	0	0	0	0	0	0	0	0	0	0	0	0	0	0	0
2018	Patriots	3	2	4	1	3	0	0	0.0	0.0	0	0	0	0	0	0	0	0	0	0	0	0	0	0	0	0	0
2019	Saints	1	1	2	0	2	0	0	0.5	3.0	1	0	0	0	0	0	0	0	0	0	0	0	0	0	0	0	0
2020	Saints	2	2	3	2	1	0	0	0.0	0.0	0	0	0	0	0	0	0	0	0	0	0	0	0	0	0	0	0
NFL TO	TALS	14	13	38	16	22	2	10	1.5	12.0	2	0	0	0	0	0	0	0	0	0	0	0	0	0	0	0	0

SINGLE-GAME HIGHS: DEFENSIVE

Total Tackles 7 at Houston Texans, Sep 12, 2021 **Fumble Recoveries** 1 at Carolina Panthers, Dec 29, 2019

7 at Pittsburgh Steelers, Dec 17, 2017 1 vs. Buffalo Bills, Dec 23, 2018

...3 more at 7. ...2 more at 1.

2.0 at Cleveland Browns, Oct 09, 2016 2 at Indianapolis Colts, Nov 14, 2021 Sacks Tackles For Loss 1.0 vs. Houston Texans, Dec 19, 2021 2 vs. Carolina Panthers, Nov 24, 2019

...9 more at 1.0. ...4 more at 2.

Passes Defensed 1 at Tennessee Titans, Dec 22, 2019 **Safeties** 1 vs. Baltimore Ravens, Dec 12, 2016

Forced Fumbles 1 vs. Seattle Seahawks, Nov 13, 2016

0.5 vs. Minnesota Vikings, Jan 05, 2020

SINGLE-GAME HIGHS - POSTSEASON: DEFENSIVE

Total Tackles 6 vs. Philadelphia Eagles, Feb 04, 2018 Tackles For Loss 1 vs. Pittsburgh Steelers, Jan 22, 2017

6 vs. Houston Texans, Jan 14, 2017 1 vs. Houston Texans, Jan 14, 2017 1.0 vs. Houston Texans, Jan 14, 2017 Sacks

						202	Uni	_ ,,	UNITE	. IVEOL	LMIN	OLNO		,,,,,,,,			UNU	UMIN	u,									
						TA	CKLE:	S			IN	TERC	ŧΡΠ	IONS			0. F	UMB	}			ST			MIS	C		
DATE	OPPONENT	P/S	TK	S	Α	SK	YDS	TFL	YDS	QBH	NO	YDS	LG	TD	PD	FF	FR	TD	YDS	TK	S	Α	FF	FR	S	Α	W/L	SCORE
09/12	at Texans	S	7	4	3	0.0	0.0	0	0	0	0	0	0	0	0	0	0	0	0	0	0	0	0	0	0	0	L	21-37
09/19	Broncos	S	1	0	1	0.0	0.0	0	0	1	0	0	0	0	0	0	0	0	0	0	0	0	0	0	0	0	L	13-23
09/26	Cardinals	S	2	1	1	0.0	0.0	0	0	0	0	0	0	0	0	0	0	0	0	0	0	0	0	0	0	0	L	19-31
09/30	at Bengals	S	4	1	3	0.0	0.0	0	0	0	0	0	0	0	0	0	0	0	0	0	0	0	0	0	0	0	L	21-24
10/10	Titans	S	2	2	0	0.0	0.0	0	0	0	0	0	0	0	0	0	0	0	0	0	0	0	0	0	0	0	L	19-37
10/17	Dolphins	S	3	1	2	0.0	0.0	0	0	0	0	0	0	0	0	0	0	0	0	0	0	0	0	0	0	0	W	23-20
10/31	at Seahawks	S	6	3	3	0.0	0.0	0	0	0	0	0	0	0	0	0	0	0	0	0	0	0	0	0	0	0	L	7-31
11/07	Bills	S	2	1	1	0.0	0.0	0	0	0	0	0	0	0	0	0	0	0	0	0	0	0	0	0	0	0	W	9-6
11/14	at Colts	S	6	4	2	0.0	0.0	2	1	0	0	0	0	0	0	0	0	0	0	0	0	0	0	0	0	0	L	17-23
11/21	49ers	S	3	1	2	0.0	0.0	0	0	0	0	0	0	0	0	0	0	0	0	0	0	0	0	0	0	0	L	10-30
11/28	Falcons	S	5	3	2	0.0	0.0	0	0	0	0	0	0	0	0	0	0	0	0	0	0	0	0	0	0	0	L	14-21
12/05	at Rams	S	2	1	1	0.0	0.0	0	0	0	0	0	0	0	0	0	0	0	0	0	0	0	0	0	0	0	L	7-37
12/12	at Titans	S	4	2	2	0.0	0.0	0	0	0	0	0	0	0	0	0	0	0	0	0	0	0	0	0	0	0	L	0-20
12/19	Texans	S	4	2	2	1.0	3.0	1	3	1	0	0	0	0	1	0	0	0	0	0	0	0	0	0	0	0	L	16-30
12/26	at Jets	S	3	2	1	0.0	0.0	0	0	0	0	0	0	0	0	0	0	0	0	0	0	0	0	0	0	0	L	21-26
2021 TO	DTALS	15-15	54	28	26	1.0	3.0	3	4	2	0	0	0	0	1	0	0	0	0	0	0	0	0	0	0	0	2-13	

2020 GAME-BY-GAME REGULAR-SEASON STATISTICS (SAINTS)

						T/	ACKLE	S			IN	TERC	EPTI	ONS			0. Fl	JMB	}			ST			MIS	C		
DATE	OPPONENT	P/S	TK	S	Α	SK	YDS	TFL	YDS	QBH	NO	YDS	LG	TD	PD	FF	FR	TD	YDS	TK	S	Α	FF	FR	S	Α	W/L	SCORE
09/13	Buccaneers	S	0	0	0	0.0	0.0	0	0	0	0	0	0	0	0	0	0	0	0	0	0	0	0	0	0	0	W	34-23
09/21	at Raiders	S	3	2	1	0.0	0.0	0	0	0	0	0	0	0	0	0	0	0	0	0	0	0	0	0	0	0	L	24-34
09/27	Packers	S	2	0	2	0.0	0.0	0	0	0	0	0	0	0	0	0	0	0	0	0	0	0	0	0	0	0	L	30-37
10/04	at Lions	S	1	0	1	0.0	0.0	0	0	0	0	0	0	0	0	0	0	0	0	0	0	0	0	0	0	0	W	35-29
10/12	Chargers	S	4	1	3	0.0	0.0	0	0	0	0	0	0	0	0	0	0	0	0	0	0	0	0	0	0	0	W	30-27+
10/25	Panthers	S	1	1	0	0.0	0.0	0	0	0	0	0	0	0	0	0	0	0	0	0	0	0	0	0	0	0	W	27-24
11/01	at Bears	S	4	0	4	0.0	0.0	0	0	0	0	0	0	0	0	0	0	0	0	0	0	0	0	0	0	0	W	26-23+
11/08	at Buccaneers	S	1	1	0	1.0	10.0	1	10	1	0	0	0	0	0	0	0	0	0	0	0	0	0	0	0	0	W	38-3
11/15	49ers	S	3	1	2	0.0	0.0	1	0	0	0	0	0	0	0	0	0	0	0	0	0	0	0	0	0	0	W	27-13
11/22	Falcons	S	1	0	1	0.0	0.0	0	0	1	0	0	0	0	0	0	0	0	0	0	0	0	0	0	0	0	W	24-9
11/29	at Broncos	S	3	2	1	0.0	0.0	0	0	0	0	0	0	0	0	0	0	0	0	0	0	0	0	0	0	0	W	31-3
12/06	at Falcons	S	1	0	1	0.0	0.0	0	0	0	0	0	0	0	0	0	0	0	0	0	0	0	0	0	0	0	W	21-16
12/13	at Eagles										(NI NC	ACTI	VE L	IST												L	21-24
12/20	Chiefs										(NI NC	ACTI	VE L	.IST												L	29-32
12/25	Vikings											IN	IACT	IVE													W	52-33
01/03	at Panthers	S	3	1	2	0.0	0.0	1	1	0	0	0	0	0	0	0	0	0	0	0	0	0	0	0	0	0	W	33-7
2020 TO	TALS	13-13	27	9	18	1.0	10.0	3	11	2	0	0	0	0	0	0	0	0	0	0	0	0	0	0	0	0	12-4	

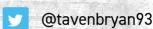
^{+ -} Overtime

2020 GAME-BY-GAME POSTSEASON STATISTICS (SAINTS)

						T	ACKL	ES			١N	ITERC	EPT	ONS	;		0. F	UMB	}			ST			MIS	C		
DATE	OPPONENT	P/S	TK	S	Α	SK	YDS	TFL	YDS	QBH	NO	YDS	LG	TD	PD	FF	FR	TD	YDS	TK	S	Α	FF	FR	S	Α	W/L	SCORE
01/10	Bears	S	3	2	1	0.0	0.0	0	0	0	0	0	0	0	0	0	0	0	0	0	0	0	0	0	0	0	W	21-9
01/17	Buccaneers	S	0	0	0	0.0	0.0	0	0	0	0	0	0	0	0	0	0	0	0	0	0	0	0	0	0	0	L	20-30
2020 TO	DTALS	2-2	3	2	1	0.0	0.0	0	0	0	0	0	0	0	0	0	0	0	0	0	0	0	0	0	0	0	1-1	



TAVEN BRYAN | 93



HT: 6-5 WT: 295 DOB: 3-11-1996

POSITION: DEFENSIVE LINEMAN

COLLEGE: FLORIDA

HOMETOWN: CASPER, WYO.

ACQ: D1-'18 **EXP:** 4th YEAR



@tavenb

KEY TRANSACTIONS

Originally drafted by Jacksonville in the first round (29th overall) of the 2018 draft

PRO

2021 (Jaguars)

- 12/26 at NYJ: Saw action on defense 12/19 vs. HOU: Saw action on defense and produced one QB hit
- 12/12 at TEN: Saw action along the defensive line and recorded one tackle and one QB hit
- /5 at LAR: Saw action on defense and posted two total tackles (one solo)

- 11/28 vs. ATL: Saw action along the defensive line and recorded one tackle for loss 11/21 vs. S.F.: Saw action on 31 defensive snaps 11/14 at IND: Saw action on defense and recorded one tackle for loss and two QB hits
- 11/7 vs. BUF: Posted 2.0 sacks for the first multi-sack game of his career... Marked the second consecutive game a Jaguars player recorded at least 2.0 sacks (Josh Allen at Seattle)
- 10/31 at SEA: Saw action on defense and had one total tackle 10/17 vs. MIA: Inactive 10/10 vs. TEN: Saw action on 18 defensive snaps 9/30 at CIN: Played 16 snaps on defense

- 9/26 vs. ARI: Recorded two solo tackles including one tackle for loss
- 9/19 vs. DEN: Recorded two total tackles
- 9/12 at HOU: Recorded two total tackles and one QB hit at defensive tackle

2020 (Jaguars)

- Saw action in all 16 games on the season, starting nine, and totaled 18 tackles (10 solo), three tackles for loss and a half sack
- 10/11 at HOU: Started at defensive tackle and posted three tackles, including one tackle for loss
- 10/25 at LAC: Started at defensive tackle and collected two tackles, including a half-sack

2019 (Jaguars)

- Saw action in all 16 games on the season, starting eight and tallied 33 tackles (18 solo), five tackles for loss, 2.0 sacks, one forced fumble and one pass defensed
- 9/19 vs. TEN: Saw action at defensive tackle, amassing three tackles (two solo) and 1.0 sack, the second of his career
- 10/20 at CIN: Saw action at defensive tackle, posting three tackles (two solo)... His pressure on QB Andy Dalton led to DE Yannick
- Ngakoue's pick six
 12/29 vs. IND: Started at defensive tackle tallying four tackles (three solo), 1.0 sack, one pass defensed and one forced fumble

2018 (Jaguars)

- Saw action in all 16 games during his rookie campaign, making one start... Amassed 20 tackles (13 solo), three tackles for loss and 1.0
- 12/6 at TEN: Made his first career start at defensive tackle and recorded three tackles
- 12/30 at HOU: Recorded 1.0 sack, the first of his career

COLLEGE

- Appeared in 36 games with 14 starts
 Named Associated Press All-SEC Second Team after his junior year
 Career totals include 67 tackle (31 solo), 10.5 tackles for loss, 5.5 sacks, two forced fumbles and three fumble recoveries

PERSONAL

- Father, Brandy, spent four years as a Navy SEAL Has one sister, Chelcey
- Walk-up song in Arlington, Texas after being selected was "Hail To The King" by Avenged Sevenfold
- Youth football team in Wyoming was nicknamed the 'Jaguars'
- Nickname: Wyoming Wildman
- Attended Notrona County (Wyo.) High School and helped lead the team to a 41-6 record in his final three seasons, including back-to-back state titles in 2012 and 2013
- Unanimously selected as the 2013 Conference Defensive Player of the Year

				T	AVEN	BR	YAN'S	NFL R	(EGU	AR SE	ASON	DEFE	NSIVE	ST	ATISI	ICS											
							TA	CKLES	5			11	NTERC	EPT	IONS	3		0. F	UMB				ST			MI:	SC
DATE	TEAM	GP	GS	TK	S	Α	TFL	YDS	SK	YDS	QBH	NO	YDS	LG	TD	PD	FF	FR	TD	YDS	TK	S	Α	FF	FR	S	Α
2018	Jaguars	16	1	20	13	7	3	9	1.0	4.0	2	0	0	0	0	0	0	0	0	0	0	0	0	0	0	0	0
2019	Jaguars	16	8	33	18	15	5	22	2.0	16.0	9	0	0	0	0	1	1	0	0	0	0	0	0	0	0	0	0
2020	Jaguars	16	8	18	10	8	3	4	0.5	1.0	5	0	0	0	0	0	0	0	0	0	0	0	0	0	0	0	0
2021	Jaguars	14	0	14	9	5	4	20	2.0	16.0	8	0	0	0	0	0	0	0	0	0	0	0	0	0	0	0	0
NFL TO	TALS	62	17	85	50	35	15	55	5.5	37.0	24	0	0	0	0	1	1	0	0	0	0	0	0	0	0	0	0



SINGLE-GAME HIGHS: DEFENSIVE

4 vs. Indianapolis Colts, Dec 29, 2019 4 at Atlanta Falcons, Dec 22, 2019 **Total Tackles**

...1 more at 4.

Sacks

2.0 vs. Buffalo Bills, Nov 07, 2021 1.0 vs. Indianapolis Colts, Dec 29, 2019

...2 more at 1.0.

Passes Defensed 1 vs. Indianapolis Colts, Dec 29, 2019

Forced Fumbles Tackles For Loss

1 vs. Indianapolis Colts, Dec 29, 2019 2 vs. Buffalo Bills, Nov 07, 2021

2 at Indianapolis Colts, Nov 17, 2019

2021 GAME-BY-GAME REGULAR-SEASON STATISTICS (JAGUARS)

						T	ACKL	ES			١N	ITERC	EPTI	ONS		(O. Fl	JMB	}			ST			MIS	С		
DATE	OPPONENT	P/S	TK	S	Α	SK	YDS	TFL	YDS	QBH	NO	YDS	LG	TD	PD	FF	FR	TD	YDS	TK	S	Α	FF	FR	S	Α	W/L	SCORE
09/12	at Texans	Р	2	2	0	0.0	0.0	0	0	1	0	0	0	0	0	0	0	0	0	0	0	0	0	0	0	0	L	21-37
09/19	Broncos	Р	2	0	2	0.0	0.0	0	0	0	0	0	0	0	0	0	0	0	0	0	0	0	0	0	0	0	L	13-23
09/26	Cardinals	Р	2	2	0	0.0	0.0	1	1	0	0	0	0	0	0	0	0	0	0	0	0	0	0	0	0	0	L	19-31
09/30	at Bengals	Р	0	0	0	0.0	0.0	0	0	0	0	0	0	0	0	0	0	0	0	0	0	0	0	0	0	0	L	21-24
10/10	Titans	Р	0	0	0	0.0	0.0	0	0	0	0	0	0	0	0	0	0	0	0	0	0	0	0	0	0	0	L	19-37
10/17	Dolphins											I	NAC	ΓΙΥΕ													W	23-20
10/31	at Seahawks	Р	1	0	1	0.0	0.0	0	0	0	0	0	0	0	0	0	0	0	0	0	0	0	0	0	0	0	L	7-31
11/07	Bills	Р	2	2	0	2.0	16.0	2	16	2	0	0	0	0	0	0	0	0	0	0	0	0	0	0	0	0	W	9-6
11/14	at Colts	Р	1	1	0	0.0	0.0	1	3	2	0	0	0	0	0	0	0	0	0	0	0	0	0	0	0	0	L	17-23
11/21	49ers	Р	0	0	0	0.0	0.0	0	0	0	0	0	0	0	0	0	0	0	0	0	0	0	0	0	0	0	L	10-30
11/28	Falcons	Р	1	0	1	0.0	0.0	0	0	1	0	0	0	0	0	0	0	0	0	0	0	0	0	0	0	0	L	14-21
12/05	at Rams	Р	2	1	1	0.0	0.0	0	0	0	0	0	0	0	0	0	0	0	0	0	0	0	0	0	0	0	L	7-37
12/12	at Titans	Р	1	1	0	0.0	0.0	0	0	1	0	0	0	0	0	0	0	0	0	0	0	0	0	0	0	0	L	0-20
12/19	Texans	Р	0	0	0	0.0	0.0	0	0	1	0	0	0	0	0	0	0	0	0	0	0	0	0	0	0	0	L	16-30
12/26	at Jets	Р	0	0	0	0.0	0.0	0	0	0	0	0	0	0	0	0	0	0	0	0	0	0	0	0	0	0	L	21-26
2021 TO	TALS	14-0	14	9	5	2.0	16.0	4	20	8	0	0	0	0	0	0	0	0	0	0	0	0	0	0	0	0	2-13	

2020 GAME-BY-GAME REGULAR-SEASON STATISTICS (JAGUARS)

						ΤA	CKLE	S			IN	TERC	EPT	IONS			0. F	UMB				ST			MIS	C		
DATE	OPPONENT	P/S	TK	S	Α	SK	YDS	TFL	YDS	QBH	NO	YDS	LG	TD	PD	FF	FR	TD	YDS	TK	S	Α	FF	FR	S	Α	W/L	SCORE
09/13	Colts	S	0	0	0	0.0	0.0	0	0	1	0	0	0	0	0	0	0	0	0	0	0	0	0	0	0	0	W	27-20
09/20	at Titans	S	1	1	0	0.0	0.0	0	0	1	0	0	0	0	0	0	0	0	0	0	0	0	0	0	0	0	L	30-33
09/24	Dolphins	S	0	0	0	0.0	0.0	0	0	1	0	0	0	0	0	0	0	0	0	0	0	0	0	0	0	0	L	13-31
10/04	at Bengals	S	2	1	1	0.0	0.0	0	0	1	0	0	0	0	0	0	0	0	0	0	0	0	0	0	0	0	L	25-33
10/11	at Texans	S	3	2	1	0.0	0.0	1	1	0	0	0	0	0	0	0	0	0	0	0	0	0	0	0	0	0	L	14-30
10/18	Lions	S	1	1	0	0.0	0.0	1	0	0	0	0	0	0	0	0	0	0	0	0	0	0	0	0	0	0	L	16-34
10/25	at Chargers	S	2	1	1	0.5	1.0	1	3	1	0	0	0	0	0	0	0	0	0	0	0	0	0	0	0	0	L	29-39
11/08	Texans	Р	2	1	1	0.0	0.0	0	0	0	0	0	0	0	0	0	0	0	0	0	0	0	0	0	0	0	L	25-27
11/15	at Packers	S	1	0	1	0.0	0.0	0	0	0	0	0	0	0	0	0	0	0	0	0	0	0	0	0	0	0	L	20-24
11/22	Steelers	Р	1	1	0	0.0	0.0	0	0	0	0	0	0	0	0	0	0	0	0	0	0	0	0	0	0	0	L	3-27
11/29	Browns	Р	2	1	1	0.0	0.0	0	0	0	0	0	0	0	0	0	0	0	0	0	0	0	0	0	0	0	L	25-27
12/06	at Vikings	Р	0	0	0	0.0	0.0	0	0	0	0	0	0	0	0	0	0	0	0	0	0	0	0	0	0	0	L	24-27+
12/13	Titans	Р	1	0	1	0.0	0.0	0	0	0	0	0	0	0	0	0	0	0	0	0	0	0	0	0	0	0	L	10-31
12/20	at Ravens	Р	1	0	1	0.0	0.0	0	0	0	0	0	0	0	0	0	0	0	0	0	0	0	0	0	0	0	L	14-40
12/27	Bears	Р	1	1	0	0.0	0.0	0	0	0	0	0	0	0	0	0	0	0	0	0	0	0	0	0	0	0	L	17-41
01/03	at Colts	Р	0	0	0	0.0	0.0	0	0	0	0	0	0	0	0	0	0	0	0	0	0	0	0	0	0	0	L	14-28
2020 TO	TALS	16-8	18	10	8	0.5	1.0	3	4	5	0	0	0	0	0	0	0	0	0	0	0	0	0	0	0	0	1-15	

+ - Overtime




TYSON CAMPBELL | 32



@tysoncampbell



@tysoncampbell



HT: 6-1 WT: 195 DOB: 3-17-2000

COLLEGE: GEORGIA

HOMETOWN: MIRAMAR, FLA.

ACQ: D2-'21 EXP: R

KEY TRANSACTIONS:

Originally drafted by Jacksonville in the second round (33rd overall) in the 2021 draft

2021 (Jaguars)

12/26 at NYJ: Started at cornerback and tied for a team high with seven total tackles (four solo)
12/19 vs. HOU: Started at cornerback and recorded his second INT of the season, becoming the first Jaguars rookie cornerback since 2016 (Jalen Ramsey) to record at least two INTs in a season... Finished with four tackles, two passes defensed and one INT

12/12 at TEN: Started at cornerback and recorded four total tackles (two solo)

12/5 at LAR: Started at cornerback and posted four total tackles (two solo)... Left the game briefly in the third guarter with an abdominal injury but returned to the game

11/28 vs. ATL: Started at cornerback and posted the first INT of his career when he picked off Falcons QB Matt Ryan with 19 seconds remaining in the first half... Campbell finished the game with three tackles, three passes defensed and one INT... He is the fourth Jaguars rookie in the last 20 years to record at least three passes defensed and one INT in a single game, joining CBs CJ Henderson (2020), Jalen Ramsey (2016, twice) and S Marlon McCree (2002)

11/21 vs. S.F.: Started at cornerback and recorded three solo tackles... Left the game in the third quarter with a shoulder injury

11/14 at IND: Started at cornerback and recorded five tackles and one pass defensed 11/7 vs. BUF: Started at cornerback and had five total tackles (four solo)

10/31 at SEA: Started at cornerback after missing two games with a toe injury... Finished with four total tackles (three solo) and one pass defensed

10/17 vs. MIA: Inactive (toe) 10/10 vs. TEN: Inactive (toe)

9/30 at CIN: Started at cornerback and tied for a team-high with eight total tackles (four solo) and also added one tackle for loss

9/26 vs. ARI: Started at cornerback and finished third on the team with eight total tackles (six solo) and added one pass defensed.... His solo tackles tied for the team lead

9/19 vs. DEN: Started at nickel and also saw action at outside corner in home debut... Recorded three total tackles (two solo) and one pass defensed
9/12 at HOU: Saw action at nickel corner in his NFL debut... Recorded two tackles (two solo)

COLLEGE

2020

Started at cornerback in all 10 games

Finished his final year at Georgia with 29 total tackles, 2.5 tackles for loss and a team-high five passes defensed

11/28 at South Cárolina: Recorded an interception and returned it 40 yards in 45-16 victory

2019

Played in nine of 14 games, including three starts Recorded 15 total tackles and four passes defensed

• 11/30 at Georgia Tech: Recovered a fumbled punt in the endzone for a touchdown in 52-7 win

2018

Started at cornerback in 11 of 14 games

Had 45 total tackles with one pass defensed

9/22 at Missouri: Forced, recovered and returned a first-quarter fumble for a 64-yard touchdown

PERSONA

2A state champion in the 100 meters and 200 meters

Led American Heritage High School to a 50-5 record, including undefeated seasons as state champions in his junior and senior campaigns

Favorite artist is Rod Wave

				TYS	SONI	CAMI	PBELL	'S NFL	REG	ULAR	SEASO	N DE	FENSI	VE S	TATI	STIC	S										
							TA	CKLES	3			Il	NTERC	EPT	IONS	;		0. F	UME	3			ST			MIS	C
DATE	TEAM	GP	GS	TK	S	Α	TFL	YDS	SK	YDS	QBH	NO	YDS	LG	TD	PD	FF	FR	TD	YDS	TK	S	Α	FF	FR	S	Α
2021	Jaguars	13	12	61	41	20	1	2	0.0	0.0	0	2	3	3	0	9	0	0	0	0	0	0	0	0	0	0	0
NFL TO	TALS	13	12	61	41	20	1	2	0.0	0.0	0	2	3	3	0	9	0	0	0	0	0	0	0	0	0	0	0



SINGLE-GAME HIGHS: DEFENSIVE

9 at Cincinnati Bengals, Sep 30, 2021 8 vs. Arizona Cardinals, Sep 26, 2021 **Total Tackles**

Interceptions

1 vs. Houston Texans, Dec 19, 2021 1 vs. Atlanta Falcons, Nov 28, 2021

Passes Defensed

3 vs. Atlanta Falcons, Nov 28, 2021 1 at Indianapolis Colts, Nov 14, 2021 ...3 more at 1.

						TA	CKLES	S			IN	TERC	ŧΡΤΙ	ONS	,		0. Fl	JMB	3			ST			MIS	C		
DATE	OPPONENT	P/S	TK	S	Α	SK	YDS	TFL	YDS	QBH	NO	YDS	LG	TD	PD	FF	FR	TD	YDS	TK	S	Α	FF	FR	S	Α	W/L	SCORE
09/12	at Texans	Р	2	2	0	0.0	0.0	0	0	0	0	0	0	0	0	0	0	0	0	0	0	0	0	0	0	0	L	21-37
09/19	Broncos	S	3	2	1	0.0	0.0	0	0	0	0	0	0	0	1	0	0	0	0	0	0	0	0	0	0	0	L	13-23
09/26	Cardinals	S	8	6	2	0.0	0.0	0	0	0	0	0	0	0	1	0	0	0	0	0	0	0	0	0	0	0	L	19-31
09/30	at Bengals	S	9	4	5	0.0	0.0	1	2	0	0	0	0	0	0	0	0	0	0	0	0	0	0	0	0	0	L	21-24
10/10	Titans											IN.	ACT	IVE													L	19-37
10/17	Dolphins											IN.	ACT	IVE													W	23-20
10/31	at Seahawks	S	4	3	1	0.0	0.0	0	0	0	0	0	0	0	1	0	0	0	0	0	0	0	0	0	0	0	L	7-31
11/07	Bills	S	5	4	1	0.0	0.0	0	0	0	0	0	0	0	0	0	0	0	0	0	0	0	0	0	0	0	W	9-6
11/14	at Colts	S	5	4	1	0.0	0.0	0	0	0	0	0	0	0	1	0	0	0	0	0	0	0	0	0	0	0	L	17-23
11/21	49ers	S	3	3	0	0.0	0.0	0	0	0	0	0	0	0	0	0	0	0	0	0	0	0	0	0	0	0	L	10-30
11/28	Falcons	S	3	2	1	0.0	0.0	0	0	0	1	0	0	0	3	0	0	0	0	0	0	0	0	0	0	0	L	14-21
12/05	at Rams	S	4	2	2	0.0	0.0	0	0	0	0	0	0	0	0	0	0	0	0	0	0	0	0	0	0	0	L	7-37
12/12	at Titans	S	4	2	2	0.0	0.0	0	0	0	0	0	0	0	0	0	0	0	0	0	0	0	0	0	0	0	L	0-20
12/19	Texans	S	4	3	1	0.0	0.0	0	0	0	1	3	3	0	2	0	0	0	0	0	0	0	0	0	0	0	L	16-30
12/26	at Jets	S	7	4	3	0.0	0.0	0	0	0	0	0	0	0	0	0	0	0	0	0	0	0	0	0	0	0	L	21-26
2021 TO	TALS	13-12	61	41	20	0.0	0.0	1	2	0	2	3	3	0	9	0	0	0	0	0	0	0	0	0	0	0	2-13	



K'LAVON CHAISSON 45



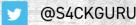
POSITION: DEFENSIVE END/OUTSIDE LINEBACKER

HT: 6-3 WT: 245 DOB: 7-25-1999

COLLEGE: LSU

HOMETOWN: HOUSTON, TEXAS

ACQ: D1-'20 **EXP: 2nd YEAR**





@s4ckguru

KEY TRANSACTIONS

Originally drafted by Jacksonville in the first round (20th overall) in the 2020 draft... Pronounced KAY-luh-vahn Chase-on

2021 (Jaguars)

- Placed on the Reserve/COVID-19 list on 12/27 12/26 at NYJ: Started at outside linebacker and posted two tackles... Left the game in the fourth quarter with an ankle injury
- 12/19 vs. HOU: Started at outside linebacker and recorded two total tackles
- /12 at TEN: Saw action on defensive and posted two total tackles, including one tackle for loss
- 12/5 at LAR: Saw action on defense and recorded one total tackle
- 11/28 vs. ATL: Started at outside linebacker
- 11/21 vs. S.F.: Started at outside linebacker and recorded four total tackles (three solo)
- 11/14 at IND: Saw action on defense and totaled two tackles 11/7 vs. BUF: Saw action on defense
- 10/31 at SEA: Started at outside linebacker and recorded two total tackles
- 10/17 vs. MIA: Saw action on defense
- 10/10 vs. TEN: Started at outside linebacker and finished with a career-high six tackles, including 1.0 sack, two tackles for loss and three
- 9/30 at CIN: Saw action on defense and had one tackle and one QB hit
- 9/26 vs. ARI: Started at outside linebacker and finished the game with three total tackles (two solo)
- 9/19 vs. DEN: Saw action at outside linebacker and recorded three total tackles (one solo)
- 9/12 at HOU: Started at outside linebacker and recorded two total tackles

2020 (Jaguars)

- Saw action in all 16 games as a rookie, starting three... Amassed 19 tackles (12 solo), three tackles for loss, 1.0 sack and one pass defensed
- 13 vs. IND: Saw extensive action (46 snaps) at defensive end in his NFL debut and posted two tackles (one solo)
- 9/20 at TEN: Saw action at defensive end and posted two tackles, including his first career sack
- 10/11 at HOU: Made his first career start at defensive end and tallied one tackle and one pass defensed

- Played in 26 games with 17 starts in his three years with the Tigers
- Capped career with 92 tackles, 19.0 tackles for loss and 9.5 sacks
 Three-time member of the SEC Academic Honor Roll

- Inspired by his late father, Kelvin, who was a linebacker at Baylor from 1999-2001
 "I'm not going to sit here and lie to you and say I've always dreamed of playing at the next level or I've always dreamed about playing in the NFL because that's not true. The inspiration to play the sport was something that ran deeper. With my size and the tradition in my family involving the sport, it was sort of an obligation or you were looked at differently."

 Created an Instagram account for his dog, Prince Nino: @lifeofnino
 Also passionate about financial literacy, the environment and social justice

				K'L/	VON	CH/	ISSO	N'S NE	L RE	GULAR	SEAS	DN DI	EFENS	IVE	STAT	ISTIC	S										
							ΤA	CKLES	3			11	NTERC	EPT	IONS	3		0. F	UME	}			ST			MI:	SC
DATE	TEAM	GP	GS	TK	S	Α	TFL	YDS	SK	YDS	QBH	NO	YDS	ŋ	TD	PD	FF	FR	TD	YDS	TK	S	Α	FF	FR	S	Α
2020	Jaguars	16	3	19	12	7	3	13	1.0	8.0	9	0	0	0	0	1	0	0	0	0	0	0	0	0	0	0	0
2021	Jaguars	15	8	31	20	11	3	5	1.0	2.0	4	0	0	0	0	0	0	0	0	0	0	0	0	0	0	0	0
NFL TO	TALS	31	11	50	32	18	6	18	2.0	10.0	13	0	0	0	0	1	0	0	0	0	0	0	0	0	0	0	0

SINGLE-GAME HIGHS: DEFENSIVE

Total Tackles 6 vs. Tennessee Titans, Oct 10, 2021

4 vs. San Francisco 49ers, Nov 21, 2021

1.0 vs. Tennessee Titans, Oct 10, 2021

1.0 at Tennessee Titans, Sep 20, 2020

Passes Defensed Tackles For Loss 1 at Houston Texans, Oct 11, 2020 2 vs. Tennessee Titans, Oct 10, 2021 1 at Tennessee Titans, Dec 12, 2021

...3 more at 1.



Sacks

2021 GAME-BY-GAME REGULAR-SEASON STATISTICS (JAGUARS)

						TA	CKLES	S			IN	TERC	EPTI	ONS			0. F	UMB	}			ĬΤ			MIS			
DATE	OPPONENT	P/S	TK	S	Α	SK	YDS	TFL	YDS	QBH	NO	YDS	LG	TD	PD	FF	FR	TD	YDS	TK	S	ΑI	FF I	₹R	S	Α	W/L	SCORE
09/12	at Texans	S	2	1	1	0.0	0.0	0	0	0	0	0	0	0	0	0	0	0	0	0	0	0	0	0	0	0	L	21-37
09/19	Broncos	Р	3	1	2	0.0	0.0	0	0	0	0	0	0	0	0	0	0	0	0	0	0	0	0	0	0	0	L	13-23
09/26	Cardinals	S	3	2	1	0.0	0.0	0	0	0	0	0	0	0	0	0	0	0	0	0	0	0	0	0	0	0	L	19-31
09/30	at Bengals	Р	1	1	0	0.0	0.0	0	0	1	0	0	0	0	0	0	0	0	0	0	0	0	0	0	0	0	L	21-24
10/10	Titans	S	6	3	3	1.0	2.0	2	4	3	0	0	0	0	0	0	0	0	0	0	0	0	0	0	0	0	L	19-37
10/17	Dolphins	Р	0	0	0	0.0	0.0	0	0	0	0	0	0	0	0	0	0	0	0	0	0	0	0	0	0	0	W	23-20
10/31	at Seahawks	S	2	0	2	0.0	0.0	0	0	0	0	0	0	0	0	0	0	0	0	0	0	0	0	0	0	0	L	7-31
11/07	Bills	Р	1	0	1	0.0	0.0	0	0	0	0	0	0	0	0	0	0	0	0	0	0	0	0	0	0	0	W	9-6
11/14	at Colts	Р	2	2	0	0.0	0.0	0	0	0	0	0	0	0	0	0	0	0	0	0	0	0	0	0	0	0	L	17-23
11/21	49ers	S	4	3	1	0.0	0.0	0	0	0	0	0	0	0	0	0	0	0	0	0	0	0	0	0	0	0	L	10-30
11/28	Falcons	S	0	0	0	0.0	0.0	0	0	0	0	0	0	0	0	0	0	0	0	0	0	0	0	0	0	0	L	14-21
12/05	at Rams	Р	1	1	0	0.0	0.0	0	0	0	0	0	0	0	0	0	0	0	0	0	0	0	0	0	0	0	L	7-37
12/12	at Titans	Р	2	2	0	0.0	0.0	1	1	0	0	0	0	0	0	0	0	0	0	0	0	0	0	0	0	0	L	0-20
12/19	Texans	S	2	2	0	0.0	0.0	0	0	0	0	0	0	0	0	0	0	0	0	0	0	0	0	0	0	0	L	16-30
12/26	at Jets	S	2	2	0	0.0	0.0	0	0	0	0	0	0	0	0	0	0	0	0	0	0	0	0	0	0	0	L	21-26
2021 TC	TALS	15-8	31	20	11	1.0	2.0	3	5	4	0	0	0	0	0	0	0	0	0	0	0	0	0	0	0	0	2-13	

						TA	CKLE	S			IN	TERC	EPTI	ONS			0. F	JMB	}			ST			MIS	C		
DATE	OPPONENT	P/S	TK	S	Α	SK	YDS	TFL	YDS	QBH	NO	YDS	LG	TD	PD	FF	FR	TD	YDS	TK	S	Α	FF	FR	S	Α	W/L	SCORE
09/13	Colts	Р	2	1	1	0.0	0.0	0	0	0	0	0	0	0	0	0	0	0	0	0	0	0	0	0	0	0	W	27-20
09/20	at Titans	Р	2	1	1	1.0	8.0	1	8	1	0	0	0	0	0	0	0	0	0	0	0	0	0	0	0	0	L	30-33
09/24	Dolphins	Р	2	2	0	0.0	0.0	0	0	1	0	0	0	0	0	0	0	0	0	0	0	0	0	0	0	0	L	13-31
10/04	at Bengals	Р	1	0	1	0.0	0.0	0	0	0	0	0	0	0	0	0	0	0	0	0	0	0	0	0	0	0	L	25-33
10/11	at Texans	S	1	0	1	0.0	0.0	0	0	0	0	0	0	0	1	0	0	0	0	0	0	0	0	0	0	0	L	14-30
10/18	Lions	S	0	0	0	0.0	0.0	0	0	0	0	0	0	0	0	0	0	0	0	0	0	0	0	0	0	0	L	16-34
10/25	at Chargers	Р	1	1	0	0.0	0.0	0	0	0	0	0	0	0	0	0	0	0	0	0	0	0	0	0	0	0	L	29-39
11/08	Texans	Р	0	0	0	0.0	0.0	0	0	0	0	0	0	0	0	0	0	0	0	0	0	0	0	0	0	0	L	25-27
11/15	at Packers	Р	0	0	0	0.0	0.0	0	0	0	0	0	0	0	0	0	0	0	0	0	0	0	0	0	0	0	L	20-24
11/22	Steelers	Р	2	2	0	0.0	0.0	1	2	0	0	0	0	0	0	0	0	0	0	0	0	0	0	0	0	0	L	3-27
11/29	Browns	Р	0	0	0	0.0	0.0	0	0	0	0	0	0	0	0	0	0	0	0	0	0	0	0	0	0	0	L	25-27
12/06	at Vikings	Р	2	1	1	0.0	0.0	0	0	2	0	0	0	0	0	0	0	0	0	0	0	0	0	0	0	0	L	24-27+
12/13	Titans	Р	0	0	0	0.0	0.0	0	0	3	0	0	0	0	0	0	0	0	0	0	0	0	0	0	0	0	L	10-31
12/20	at Ravens	Р	1	1	0	0.0	0.0	1	3	0	0	0	0	0	0	0	0	0	0	0	0	0	0	0	0	0	L	14-40
12/27	Bears	Р	2	1	1	0.0	0.0	0	0	1	0	0	0	0	0	0	0	0	0	0	0	0	0	0	0	0	L	17-41
01/03	at Colts	S	3	2	1	0.0	0.0	0	0	1	0	0	0	0	0	0	0	0	0	0	0	0	0	0	0	0	L	14-28
2020 TO	TALS	16-3	19	12	7	1.0	8.0	3	13	9	0	0	0	0	1	0	0	0	0	0	0	0	0	0	0	0	1-15	

^{+ -} Overtime



ANDRE CISCO 38

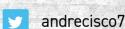
POSITION: SAFETY

HT: 6-0 WT: 210 DOB: 3-23-2000

COLLEGE: SYRACUSE

HOMETOWN: QUEENS, N.Y.

ACQ: D3-'21 EXP: R





@ochocisco



Originally drafted by Jacksonville in the third round (65th overall) in the 2021 draft

PRO

2021 (Jaguars)

- 12/26 at NYJ: Made the first start of his NFL career... Recorded four total tackles (two solo) and one pass defensed
- 12/19 vs. HOU: Saw action on defense and special teams... Recorded one solo tackle
- 12/12 at TEN: Saw action on special teams and posted one special teams tackle and a forced fumble
- /5 at LAR: Saw action on defense and special teams... Recorded one total tackle
- 11/28 vs. ATL: Saw action on special teams and defense
- 11/21 vs. S.F.: Saw action on defense and special teams... Recorded three solo tackles and one special teams tackle... Left the game in the fourth quarter due to a groin injury
- 11/14 at IND: Saw action on special teams and recorded one special teams tackle 11/7 vs. BUF: Saw action on special teams and had one special teams tackle
- 10/31 at SEA: Saw action on special teams and flad one special teams tackle
 10/31 at SEA: Saw action on defense and tied for a team-high with 22 special teams snaps
 10/10 vs. TEN: Saw action on 17 special teams snaps
 9/30 at CIN: Played in 15 special teams snaps

- 9/26 vs. ARI: Saw action on special teams
- 9/19 vs. DEN: Saw action on defense and special teams in home debut... Recorded one solo tackle
- 9/12 at HOU: Saw action on defense and special teams in his NFL debut... Recorded one solo tackle

COLLEGE

- Played in 24 games at Syracuse

- Finished his career with 136 total tackles (94 solo), 13 interceptions and 29 passes defensed
 Three-year starter for the Orange and two-time All-ACC selection
 His 12 INTs from 2018-19 were the most by any player in college football during that span

2020

- Named to the Jim Thorpe Award, Bronco Nagurski Trophy, Bednarik Award and Lott IMPACT Trophy Watch Lists prior to the season
- Played in two games before suffering a season-ending injury

2019

- Voted All-ACC Second Team and ACC Honor Roll selection
- Led the ACC and tied for seventh nationally with five interceptions
- 9/7 at Maryland: Recorded nine tackles (tied career-high) and one interception

2018

- Only true freshman to be voted a Walter Camp All-American out of the 50 players selected for the two teams
- Finished the year with 60 total tackles (46 solo), one tackle for loss, seven interceptions, 18 passes defensed and one forced fumble in 13
- games played
 11/24 at Boston College: Intercepted a pass for the third consecutive game, tallied three pass-breakups and added six tackles to earn ACC Defensive Back of the Week honors

- Economics major
- Has two sisters
- As a senior at IMG Academy, had 15 tackles, one interception, four passes defensed and recovered three fumbles as IMG finished ranked No. 2 in the USA Today Super 25 poll

				A	NDk	RE C	CISCO	'S NFL	REG	ULAR I	SEASO	N DE	FENSI	IE S	ATIS	STICS											
							T/	ACKLE	S				NTERO	EPT	IONS	5		0. F	UME	3			ST			MIS	SC
DATE	TEAM	GP	GS	TK	S	Α	TFL	YDS	SK	YDS	QBH	NO	YDS	LG	TD	PD	FF	FR	TD	YDS	TK	S	Α	FF	FR	S	Α
2021	Jaguars	15	1	11	9	2	0	0	0.0	0.0	0	0	0	0	0	1	0	0	0	0	5	2	3	1	0	0	0
NFL TO	TALS	15	1	11	9	2	0	0	0.0	0.0	0	0	0	0	0	1	0	0	0	0	5	2	3	1	0	0	0

SINGLE-GAME HIGHS: DEFENSIVE

Total Tackles 4 at New York Jets, Dec 26, 2021

3 vs. San Francisco 49ers, Nov 21, 2021

Special Teams Tackles 1 at New York Jets, Dec 26, 2021

1 at Tennessee Titans, Dec 12, 2021

...3 more at 1.



2021 JACKSONVILLE JAGUARS WEEKLY RELEASE

						T	ACKL	ES			ΙN	ITERC	EPTI	ONS			0. F	UMB	3			ST			MIS	С		
DATE	OPPONENT	P/S	TK	S	Α	SK	YDS	TFL	YDS	QBH	NO	YDS	LG	TD	PD	FF	FR	TD	YDS	TK	S	Α	FF	FR	S	Α	W/L	SCORE
09/12	at Texans	Р	1	1	0	0.0	0.0	0	0	0	0	0	0	0	0	0	0	0	0	0	0	0	0	0	0	0	L	21-37
09/19	Broncos	Р	1	1	0	0.0	0.0	0	0	0	0	0	0	0	0	0	0	0	0	0	0	0	0	0	0	0	L	13-23
09/26	Cardinals	Р	0	0	0	0.0	0.0	0	0	0	0	0	0	0	0	0	0	0	0	0	0	0	0	0	0	0	L	19-31
09/30	at Bengals	Р	0	0	0	0.0	0.0	0	0	0	0	0	0	0	0	0	0	0	0	0	0	0	0	0	0	0	L	21-24
10/10	Titans	Р	0	0	0	0.0	0.0	0	0	0	0	0	0	0	0	0	0	0	0	0	0	0	0	0	0	0	L	19-37
10/17	Dolphins	Р	0	0	0	0.0	0.0	0	0	0	0	0	0	0	0	0	0	0	0	0	0	0	0	0	0	0	W	23-20
10/31	at Seahawks	Р	0	0	0	0.0	0.0	0	0	0	0	0	0	0	0	0	0	0	0	0	0	0	0	0	0	0	L	7-31
11/07	Bills	Р	0	0	0	0.0	0.0	0	0	0	0	0	0	0	0	0	0	0	0	1	0	1	0	0	0	0	W	9-6
11/14	at Colts	Р	0	0	0	0.0	0.0	0	0	0	0	0	0	0	0	0	0	0	0	1	1	0	0	0	0	0	L	17-23
11/21	49ers	Р	3	3	0	0.0	0.0	0	0	0	0	0	0	0	0	0	0	0	0	1	1	0	0	0	0	0	L	10-30
11/28	Falcons	Р	0	0	0	0.0	0.0	0	0	0	0	0	0	0	0	0	0	0	0	0	0	0	0	0	0	0	L	14-21
12/05	at Rams	Р	1	1	0	0.0	0.0	0	0	0	0	0	0	0	0	0	0	0	0	0	0	0	0	0	0	0	L	7-37
12/12	at Titans	Р	0	0	0	0.0	0.0	0	0	0	0	0	0	0	0	0	0	0	0	1	0	1	1	0	0	0	L	0-20
12/19	Texans	Р	1	1	0	0.0	0.0	0	0	0	0	0	0	0	0	0	0	0	0	0	0	0	0	0	0	0	L	16-30
12/26	at Jets	S	4	2	2	0.0	0.0	0	0	0	0	0	0	0	1	0	0	0	0	1	0	1	0	0	0	0	L	21-26
2021 TO	TALS	15-1	11	9	2	0.0	0.0	0	0	0	0	0	0	0	1	0	0	0	0	5	2	3	1	0	0	0	2-13	



CHRIS CLAYBROOKS 27



POSITION: CORNERBACK

HT: 5-9 WT: 180 DOB: 7-17-1997

COLLEGE: MEMPHIS

HOMETOWN: NASHVILLE, TENN.

ACQ: D7-'20 **EXP:** 2nd YEAR



@ChrisClaybrooks



@huncho clay7

KEY TRANSACTIONS

Originally drafted by Jacksonville in the seventh round (223rd overall) in the 2020 draft

2021 (Jaguars)

- 12/26 at NYJ: Saw action on special teams and recorded two special teams tackles
- 12/19 vs. HOU: Saw action on special teams
- 12/12 at TEN: Saw action on special teams and recorded one special teams tackle
- 12/5 at LAR: Saw action on special teams and defense and posted two total tackles and one special teams tackle... Replaced Tyson Campbell at cornerback after Campbell left the game with an abdominal injury
- 11/28 vs. ATL: Saw action on special teams
- 11/21 vs. S.F.: Saw action on special teams and defense... Replaced Tyson Campbell at cornerback after Campbell left the game with a shoulder injury
 11/14 at IND: Saw action on special teams
 11/7 vs. BUF: Saw action on special teams... Left the game in the third quarter with a concussion
 10/31 at SEA: Inactive

- 10/17 vs. MIA: Saw action on special teams and recorded one special teams tackle 10/10 vs. TEN: Started at cornerback and recorded two solo tackles
- 9/30 at CIN: Saw action on 16 special teams snaps
- (26 vs. ARI: Saw action on defense and special teams... Recorded four total tackles (one solo)
- 9/19 vs DEN: Saw action on defense and special teams... Recorded four total tackles (two solo)
- 9/12 at HOU: Recorded one assisted stop on defense and one assisted tackle on special teams

2020 (Jaguars)

- Saw action in 13 games as a rookie, starting in four... Tallied 38 tackles (32 solo), and three passes defensed... Also handled kickoff return
 duties, bringing back 12 returns for 289 yards (24.1 avg.)... Placed on injured reserve with a core muscle injury on Nov. 26... Activated from injured reserve on Dec. 19
- 10/11 at HOU: Earned his first career start at cornerback and totaled five tackles and two passes defensed
- 11/15 at G.B.: Saw action at cornerback, making one tackle for loss, and on special teams, where he downed two punts inside the Packers' 5-yard line
 11/22 vs. PIT: Started at cornerback and posted a career-high nine tackles

COLLEGE

- Transferred to Memphis after two seasons of junior college at Fort Scott Community College (2016) and Coahoma Community College (2017)
- Moved to defensive back after playing high school and junior college careers on offense With the Tigers, played in 21 games and posted 54 tackles and had nine multi-tackle games... Added five passes defensed, two INTs, one forced fumble and 1.0 sack
- Also contributed on special teams, recording 11 kick returns for 338 yards and one TD Member of the Tiger 3.0 Club in the fall of 2018

- Member of the varsity squad all four years at McGavock (Nashville, Tenn.) High School Started career as a wide receiver and moved to running back Named to the 2014 All-City Team as selected by the Metro Nashville Football Coaches Association
- Also played basketball Son of Christena and Barry Claybrooks Has one son, Chris Claybrooks Jr.

				CHR	IS C	LAYE	ROOI	(S' NF	L REC	GULAR	SEASO	IN D	EFENS	IVE S	TAT	ISTIC	S										
							ΤA	CKLES	3				NTERC	EPT	IONS	3		0. F	UME	3			ST			MIS	SC
DATE	TEAM	GP	GS	ΤK	S	Α	TFL	YDS	SK	YDS	QBH	ОИ	YDS	LG	TD	PD	FF	FR	TD	YDS	TK	S	Α	FF	FR	S	Α
2020	Jaguars	13	4	38	32	6	1	3	0.0	0.0	0	0	0	0	0	3	0	0	0	0	1	1	0	0	0	0	0
2021	Jaguars	14	1	13	7	6	0	0	0.0	0.0	0	0	0	0	0	0	0	0	0	0	6	3	3	0	1	0	0
NFL TO	TALS	27	5	51	39	12	1	3	0.0	0.0	0	0	0	0	0	3	0	0	0	0	7	4	3	0	1	0	0

SINGLE-GAME HIGHS: DEFENSIVE

Total Tackles 9 vs. Pittsburgh Steelers, Nov 22, 2020 8 at Cincinnati Bengals, Oct 04, 2020

2 at Houston Texans, Oct 11, 2020 **Passes Defensed** 1 at Cincinnati Bengals, Oct 04, 2020 Tackles For Loss **Special Teams Tackles**

1 at Green Bay Packers, Nov 15, 2020 2 at New York Jets, Dec 26, 2021 1 at Tennessee Titans, Dec 12, 2021

...4 more at 1.



2021 GAME-BY-GAME REGULAR-SEASON STATISTICS (JAGUARS)

						T	ACKL	ES			ΙN	TERC	EPTI	ONS			0. F	UMB				ST			MIS	С		
DATE	OPPONENT	P/S	TK	S	Α	SK	YDS	TFL	YDS	QBH	NO	YDS	LG	TD	PD	FF	FR	TD	YDS	TK	S	Α	FF	FR	S	Α	W/L/T	SCORE
09/12	at Texans	Р	1	0	1	0.0	0.0	0	0	0	0	0	0	0	0	0	0	0	0	1	0	1	0	0	0	0	L	21-37
09/19	Broncos	Р	4	2	2	0.0	0.0	0	0	0	0	0	0	0	0	0	0	0	0	0	0	0	0	0	0	0	L	13-23
09/26	Cardinals	Р	4	1	3	0.0	0.0	0	0	0	0	0	0	0	0	0	0	0	0	0	0	0	0	0	0	0	L	19-31
09/30	at Bengals	Р	0	0	0	0.0	0.0	0	0	0	0	0	0	0	0	0	0	0	0	0	0	0	0	0	0	0	L	21-24
10/10	Titans	S	2	2	0	0.0	0.0	0	0	0	0	0	0	0	0	0	0	0	0	0	0	0	0	0	0	0	L	19-37
10/17	Dolphins	Р	0	0	0	0.0	0.0	0	0	0	0	0	0	0	0	0	0	0	0	1	0	1	0	0	0	0	W	23-20
10/31	at Seahawks											I	NAC	TIVE													L	7-31
11/07	Bills	Р	0	0	0	0.0	0.0	0	0	0	0	0	0	0	0	0	0	0	0	0	0	0	0	0	0	0	W	9-6
11/14	at Colts	Р	0	0	0	0.0	0.0	0	0	0	0	0	0	0	0	0	0	0	0	0	0	0	0	0	0	0	L	17-23
11/21	49ers	Р	0	0	0	0.0	0.0	0	0	0	0	0	0	0	0	0	0	0	0	0	0	0	0	0	0	0	L	10-30
11/28	Falcons	Р	0	0	0	0.0	0.0	0	0	0	0	0	0	0	0	0	0	0	0	0	0	0	0	1	0	0	L	14-21
12/05	at Rams	Р	2	2	0	0.0	0.0	0	0	0	0	0	0	0	0	0	0	0	0	1	1	0	0	0	0	0	L	7-37
12/12	at Titans	Р	0	0	0	0.0	0.0	0	0	0	0	0	0	0	0	0	0	0	0	1	1	0	0	0	0	0	L	0-20
12/19	Texans	Р	0	0	0	0.0	0.0	0	0	0	0	0	0	0	0	0	0	0	0	0	0	0	0	0	0	0	L	16-30
12/26	at Jets	Р	0	0	0	0.0	0.0	0	0	0	0	0	0	0	0	0	0	0	0	2	1	1	0	0	0	0	L	21-26
2021 TO	TALS	14-1	13	7	6	0.0	0.0	0	0	0	0	0	0	0	0	0	0	0	0	6	3	3	0	1	0	0	2-13	

						TA	CKLE	S			IN	TERC	EPT	IONS			0. F	UME	3			ST			MIS	С		
DATE	OPPONENT	P/S	TK	S	Α	SK	YDS	TFL	YDS	QBH	NO	YDS	LG	TD	PD	FF	FR	TD	YDS	TK	S	Α	FF	FR	S	Α	W/L	SCORE
09/13	Colts	Р	3	3	0	0.0	0.0	0	0	0	0	0	0	0	0	0	0	0	0	0	0	0	0	0	0	0	W	27-20
09/20	at Titans	Р	0	0	0	0.0	0.0	0	0	0	0	0	0	0	0	0	0	0	0	0	0	0	0	0	0	0	L	30-33
09/24	Dolphins	Р	0	0	0	0.0	0.0	0	0	0	0	0	0	0	0	0	0	0	0	0	0	0	0	0	0	0	L	13-31
10/04	at Bengals	Р	8	6	2	0.0	0.0	0	0	0	0	0	0	0	1	0	0	0	0	0	0	0	0	0	0	0	L	25-33
10/11	at Texans	S	5	5	0	0.0	0.0	0	0	0	0	0	0	0	2	0	0	0	0	0	0	0	0	0	0	0	L	14-30
10/18	Lions	Р	0	0	0	0.0	0.0	0	0	0	0	0	0	0	0	0	0	0	0	0	0	0	0	0	0	0	L	16-34
10/25	at Chargers	Р	0	0	0	0.0	0.0	0	0	0	0	0	0	0	0	0	0	0	0	0	0	0	0	0	0	0	L	29-39
11/08	Texans	Р	1	1	0	0.0	0.0	0	0	0	0	0	0	0	0	0	0	0	0	0	0	0	0	0	0	0	L	25-27
11/15	at Packers	Р	1	1	0	0.0	0.0	1	3	0	0	0	0	0	0	0	0	0	0	0	0	0	0	0	0	0	L	20-24
11/22	Steelers	S	9	7	2	0.0	0.0	0	0	0	0	0	0	0	0	0	0	0	0	1	1	0	0	0	0	0	L	3-27
11/29	Browns										- 1	NJUR	ED F	RESE	RVE												L	25-27
12/06	at Vikings										I	NJUR	ED F	RESE	RVE	•											L	24-27+
12/13	Titans										I	NJUR	ED F	RESE	RVE	•											L	10-31
12/20	at Ravens	S	2	1	1	0.0	0.0	0	0	0	0	0	0	0	0	0	0	0	0	0	0	0	0	0	0	0	L	14-40
12/27	Bears											NOT	ON F	ROST	ER									·			L	17-41
01/03	at Colts	S	7	6	1	0.0	0.0	0	0	0	0	0	0	0	0	0	0	0	0	0	0	0	0	0	0	0	L	14-28
2020 TC	TALS	12-4	36	30	6	0.0	0.0	1	3	0	0	0	0	0	3	0	0	0	0	1	1	0	0	0	0	0	1-15	

^{+ -} Overtime



LUKE FARRELL 89

HT: 6-5 WT: 250 DOB: 10-14-1997

POSITION: TIGHT END

COLLEGE: OHIO STATE

HOMETOWN: PERRY, OHIO



@LukeFarrell89





@lukefarrell89



KEY TRANSACTIONS

Originally selected in the fifth round (145th overall) in the 2021 Draft

ACQ: D5-'21 EXP: R

PRO

2021 (Jaguars)

Placed on the Reserve/COVID-19 list on 12/27 12/26 at NYJ: Saw action on offense and special teams

12/19 vs. HOU: Inactive

12/12 at TEN: Saw action at tight end 12/5 at LAR: Saw action at tight end

11/28 vs. ATL: Inactive 11/21 vs. S.F.: Saw action at tight end

11/14 at IND: Started at tight end 11/7 vs. BUF: Saw action on offense

10/31 at SEA: Played tight end and hauled in one catch for 3 yards
10/17 vs. MIA: Saw action at tight end and recorded one reception for 21 yards
10/10 vs. TEN: Saw action on offense and recorded one catch for 13 yards

9/30 at CIN: Started at tight end for the first time in his career... Recorded a 7-yard reception

9/26 vs. ARI: Saw action on offense and recorded one reception

9/19 vs DEN: Saw action on offense and special teams in home debut... Recorded a 6-yard catch, his first career reception

9/12 at HOU: Appeared on offense and special teams in NFL debut

COLLEGE

Played in 44 games for the Buckeyes and started 32 times

Collegiate totals include 34 career receptions for 380 yards, four touchdowns and an 11.2 yards per reception average

2020

Finished 2020 with five receptions for 37 yards and one score His one touchdown came in the College Football Playoff semifinal versus Clemson

Member of the 2020 Mackey Award Preseason Watch List

2019

Totaled 119 receiving yards on seven receptions Scored two touchdowns in 2019 – versus Michigan State and Rutgers

2018

Recorded a career-high 20 receptions for 205 yards and one touchdown Led the team's tight ends with 20 receptions for 205 yards as a third-year sophomore in 2018
He caught a pass in eight of the last nine games for the Big Ten champion Buckeyes, including career-bests of four receptions against both Purdue and Maryland

Hauled in two catches for 19 yards

OSU Scholar-Athlete and Academic All-Big Ten Conference

Farrell was an Associated Press All-State selection as a senior in 2015 after catching 33 passes for 446 yards at Perry High School The ninth tight end to be drafted in Jaguars history

Graduated with his degree in human development and family studies Is the son of Kelly and Matt Farrell

Has an older brother, Nolan, who attended Ohio State, and a sister, Celeste

			LUKE	FARRELL'S	NFL REGULA	R SEASON R	USHING/R	ECEIVING :	STATISTICS				
					REC	EIVING				RU:	SHING		
DATE	TEAM	GP	GS	NO.	YDS.	AVG.	LG	TD	NO.	YDS.	AVG.	LG	TD
2021	Jaguars	13	2	6	49	8.2	21	0	0	0	0.0	0	0
NFL TO	TALS	13	2	6	49	8.2	21	0	0	0	0.0	0	0

			LUKE	FARRELL'S N	IFL REGULAI	R SEASON	RETURN STA	TISTICS				
			KICKOF	F RETURNS					PUNT RETU	IRNS		
DATE	TEAM	RET.	YDS.	AVG.	LG	TD	NO.	FC	YDS.	AVG.	LG	TD
2021	Jaguars	0	0	0.0	0	0	0	0	0	0.0	0	0
NFL TO	TALS	0	0	0.0	0	0	0	0	0	0.0	0	0



SINGLE-GAME HIGHS: RECEIVING

Receptions 1 vs. Denver Broncos, Sep 19, 2021 **Receiving Yards** 6 vs. Denver Broncos, Sep 19, 2021

Longest Receptions

21 vs. Miami Dolphins, Oct 17, 2021 13 vs. Tennessee Titans, Oct 10, 2021 6 vs. Denver Broncos, Sep 19, 2021

All-Purpose Yards

				REC	EIVING				RUS	HING			
DATE	OPPONENT	P/S	NO.	YDS.	AVG.	LG	TD	NO.	YDS.	AVG.	LG	TD W/L	SCORE
09/12	at Texans	Р	0	0	0.0	0	0	0	0	0.0	0	0 L	21-37
09/19	Broncos	Р	1	6	6.0	6	0	0	0	0.0	0	0 L	13-23
09/26	Cardinals	Р	1	-1	-1.0	-1	0	0	0	0.0	0	0 L	19-31
09/30	at Bengals	S	1	7	7.0	7	0	0	0	0.0	0	0 L	21-24
10/10	Titans	Р	1	13	13.0	13	0	0	0	0.0	0	0 L	19-37
10/17	Dolphins	Р	1	21	21.0	21	0	0	0	0.0	0	0 W	23-20
10/31	at Seahawks	Р	1	3	3.0	3	0	0	0	0.0	0	0 L	7-31
11/07	Bills	Р	0	0	0.0	0	0	0	0	0.0	0	0 W	9-6
11/14	at Colts	S	0	0	0.0	0	0	0	0	0.0	0	0 L	17-23
11/21	49ers	Р	0	0	0.0	0	0	0	0	0.0	0	0 L	10-30
11/28	Falcons						INACTIV	Έ				L	14-21
12/05	at Rams	Р	0	0	0.0	0	0	0	0	0.0	0	0 L	7-37
12/12	at Titans	Р	0	0	0.0	0	0	0	0	0.0	0	0 L	0-20
12/19	Texans						INACTIV	Έ				L	16-30
12/26	at Jets	Р	0	0	0.0	0	0	0	0	0.0	0	0 L	21-26
2021 TO	OTALS	13-2	6	49	8.2	21	0	0	0	0.0	0	0 2-13	



RUDY FORD | 5

POSITION: SAFETY

HT: 6-0 WT: 210 DOB: 11-1-1994

COLLEGE: AUBURN

HOMETOWN: NEW HOPE, ALA.

ACQ: UFA (PHI)-'21 **EXP:** 5th YEAR



@i2fordthree



- Originally drafted by Arizona in the sixth round (208th overall) of the 2017 Draft Traded to Philadelphia on 8/22/19
- Signed by Jacksonville as a free agent on 3/17/21

PRO

2021 (Jaguars)

- 12/26 at NYJ: Saw action on defense and recorded one tackle 12/19 vs. HOU: Saw action on defense and recorded three solo tackles
- 12/12 at TEN: Started at safety and recorded three total tackles (two solo)
 12/5 at LAR: Started at safety and recorded six total tackles (three solo), including a 0.5 sack, marking the first sack of his career
- 11/28 vs. ATL: Saw action on defense and special teams... Totaled four tackles (three solo), one QB hit and one special teams tackle 11/21 vs. S.F.: Saw action on defense and special teams... Posted four total tackles (two solo) and one special teams tackle 11/14 at IND: Started at defensive back and recorded four total tackles (three solo)
- 11/14 at IND: Started at defensive back and recorded four total tackles (three solo)
 11/7 vs. BUF: Recorded the first interception of his career and finished his game with career highs in tackles (six) and passes defensed (three)... Ford's three passes defensed were the most by a Jaguars safety since S Jonathan Cyprien registered three passes defensed on Dec. 29, 2013
 10/31 at SEA: Played defense and special teams... Totaled five tackles (three solo)
 10/17 vs. MIA: Saw action on defense and special teams... Recorded three solo tackles and downed one punt inside the 20
 10/10 vs. TEN: Saw action on defense and special teams... Totaled one tackles and downed one punt inside the 20

- 9/30 at CIN: Saw action on defense and special teams... Totaled one tackle on defense
- 9/26 vs. ARI: Saw action on defense and special teams... Recorded three solo tackles
- 9/19 vs. DEN: Saw action on defense and special teams... Recorded three total tackles and downed one punt inside the 20
- 9/12 at HOU: Saw action on defense and special teams... Recorded three total tackles

2020 (Eagles)

- Saw action in eight games with one start in final regular season contest against Washington
- Recorded four total tackles (three solo) and 13 special teams tackles

2019 (Eagles)

- Appeared in 10 games in first season in Philadelphia mostly on special teams
 Finished the season with three total tackles (one solo) and five special teams tackles
 11/17 vs. NE: Saw action at safety and recorded three total tackles (one solo)

2018 (Cardinals)

- Totaled four tackles on defense and eight stops on special teams in 13 games
- 10/18 vs. DEN: Made his first-career start registering three tackles and one special teams tackle

2017 (Cardinals)

- Played on special teams in the first 10 games and totaled five special teams tackles before suffering a season-ending knee injury
- 9/10 at DET: Notched a special teams tackle in his NFL debut

COLLEGE

- In four seasons at Auburn, Ford appeared in 52 games (34 starts) and totaled 275 tackles, 1.5 sacks, 11.5 tackles for loss, five INTs, three forced fumbles and a fumble recovery
- Led the Tigers in tackles in both 2014 (93) and 2015 (118)

PERSONA

- Attended New Hope (Big Cove, Ala.) High School where he gained 1,669 yards and scored 27 TDs as a senior Class 3A first-team all-state selection, was also chosen to play in the Alabama-Mississippi All-Star game
- Named the top running back prospect in Alabama on Rivals.com
- Real first name is Johnathan, was given the nickname "Rudy" as a child by his uncle Phillip

					RUDY	Y FO	RD'S	NFL RE	GUL	AR SE	ASON I	DEFE	NSIVE	STA	TIST	CS											
							TA	CKLES	;				NTERC	EPT	IONS	;		0. F	UME	3			ST			MIS	C
DATE	TEAM	GP	GS	ΤK	S	Α	TFL	YDS	SK	YDS	QBH	NO	YDS	LG	TD	PD	FF	FR	TD	YDS	TK	S	Α	FF	FR	S	Α
2017	Cardinals	10	0	0	0	0	0	0	0.0	0.0	0	0	0	0	0	0	0	0	0	0	5	5	0	0	0	0	0
2018	Cardinals	13	1	3	1	2	0	0	0.0	0.0	0	0	0	0	0	0	0	0	0	0	6	6	0	0	0	0	0
2019	Eagles	10	0	2	1	1	0	0	0.0	0.0	0	0	0	0	0	0	0	0	0	0	4	2	2	0	0	0	0
2020	Eagles	8	1	4	3	1	1	1	0.0	0.0	0	0	0	0	0	0	0	0	0	0	11	10	1	0	0	0	0
2021	Jaguars	15	4	50	37	13	1	1	0.5	2.5	2	1	8	8	0	3	0	0	0	0	3	2	1	0	0	0	0
NFL TO	TALS	56	6	59	42	17	2	2	0.5	2.5	2	1	8	8	0	3	0	0	0	0	29	25	4	0	0	0	0



RUDY FORD'S NFL POSTSEASON DEFENSIVE STATISTICS **TACKLES** INTERCEPTIONS MISC O. FUMB ST DATE GP GS TK S A TFL YDS SK YDS QBH NO YDS LG TD PD FF FR TD YDS TK S TEAM A FF FR 0 0 0 0 0 2019 Eagles 0 0 0 0 0 0 0.0 0.0 0 0 0 0 0 0 0 0 0 0 0 0 **NFL TOTALS** 0 0 0 0 0.0 0.0 0 0 0 0 0 0 0

SINGLE-GAME HIGHS: DEFENSIVE

Total Tackles 7 vs. Buffalo Bills, Nov 07, 2021 **Tackles For Loss** 1 at Dallas Cowboys, Dec 27, 2020 Interceptions 6 at Los Angeles Rams, Dec 05, 2021 1 vs. Buffalo Bills, Nov 07, 2021

0.5 at Los Angeles Rams, Dec 05, 2021 Special Teams Tackles 3 at Washington Football Team, Sep 13, 2020 Sacks 3 vs. Buffalo Bills, Nov 07, 2021 **Passes Defensed**


2 at New York Giants, Nov 15, 2020

...4 more at 2.

2021 GAME-BY-GAME REGULAR-SEASON STATISTICS (JAGUARS)

						TA	CKLES	5			IN.	TERC	PΤ	IONS			0. Fl	JMB				ST			MIS	С		
DATE	OPPONENT	P/S	TK	S	A	SK	YDS	TFL	YDS	QBH	NO	YDS	LG	TD	PD	FF	FR	TD	YDS	TK	S	A	FF	FR	S	Α	W/L	SCORE
09/12	at Texans	Р	3	2	1	0.0	0.0	0	0	0	0	0	0	0	0	0	0	0	0	0	0	0	0	0	0	0	L	21-37
09/19	Broncos	Р	3	3	0	0.0	0.0	0	0	0	0	0	0	0	0	0	0	0	0	0	0	0	0	0	0	0	L	13-23
09/26	Cardinals	Р	3	3	0	0.0	0.0	0	0	0	0	0	0	0	0	0	0	0	0	0	0	0	0	0	0	0	L	19-31
09/30	at Bengals	Р	1	0	1	0.0	0.0	0	0	0	0	0	0	0	0	0	0	0	0	0	0	0	0	0	0	0	L	21-24
10/10	Titans	Р	0	0	0	0.0	0.0	0	0	0	0	0	0	0	0	0	0	0	0	0	0	0	0	0	0	0	L	19-37
10/17	Dolphins	Р	3	3	0	0.0	0.0	0	0	0	0	0	0	0	0	0	0	0	0	0	0	0	0	0	0	0	W	23-20
10/31	at Seahawks	Р	5	3	2	0.0	0.0	0	0	0	0	0	0	0	0	0	0	0	0	0	0	0	0	0	0	0	L	7-31
11/07	Bills	S	7	6	1	0.0	0.0	0	0	0	1	8	8	0	3	0	0	0	0	1	1	0	0	0	0	0	W	9-6
11/14	at Colts	S	4	3	1	0.0	0.0	0	0	0	0	0	0	0	0	0	0	0	0	0	0	0	0	0	0	0	L	17-23
11/21	49ers	Р	4	2	2	0.0	0.0	0	0	0	0	0	0	0	0	0	0	0	0	1	0	1	0	0	0	0	L	10-30
11/28	Falcons	Р	4	3	1	0.0	0.0	0	0	1	0	0	0	0	0	0	0	0	0	1	1	0	0	0	0	0	L	14-21
12/05	at Rams	S	6	3	3	0.5	2.5	1	1	1	0	0	0	0	0	0	0	0	0	0	0	0	0	0	0	0	L	7-37
12/12	at Titans	S	3	2	1	0.0	0.0	0	0	0	0	0	0	0	0	0	0	0	0	0	0	0	0	0	0	0	L	0-20
12/19	Texans	Р	3	3	0	0.0	0.0	0	0	0	0	0	0	0	0	0	0	0	0	0	0	0	0	0	0	0	L	16-30
12/26	at Jets	Р	1	1	0	0.0	0.0	0	0	0	0	0	0	0	0	0	0	0	0	0	0	0	0	0	0	0	L	21-26
2021 T	DTALS	15-4	50	37	13	0.5	2.5	1	1	2	1	8	8	0	3	0	0	0	0	3	2	1	0	0	0	0	2-13	

						T	ACKL	ES			ΙN	ITERC	EPT	IONS			0. FL	JMB				ST			MIS	С		
DATE	OPPONENT	P/S	TK	S	Α	SK	YDS	TFL	YDS	QBH	NO	YDS	LG	TD	PD	FF	FR	TD	YDS	TK	S	Α	FF	FR	S	Α	W/L	SCORE
09/13	at Washington	Р	0	0	0	0.0	0.0	0	0	0	0	0	0	0	0	0	0	0	0	3	3	0	0	0	0	0	L	17-27
09/20	Rams	Р	0	0	0	0.0	0.0	0	0	0	0	0	0	0	0	0	0	0	0	1	1	0	0	0	0	0	L	19-37
09/27	Bengals												INAC	CTIVE													Τ	23-23
10/04	at 49ers	Р	0	0	0	0.0	0.0	0	0	0	0	0	0	0	0	0	0	0	0	1	1	0	0	0	0	0	W	25-20
10/11	at Steelers											DII	D NC	T PL	ΑY												L	29-38
10/18	Ravens											DII	D NC	T PL	ΑY												L	28-30
10/22	Giants											DII	D NC	T PL	AY												W	22-21
11/01	Cowboys	Р	0	0	0	0.0	0.0	0	0	0	0	0	0	0	0	0	0	0	0	2	1	1	0	0	0	0	W	23-9
11/15	at Giants	Р	0	0	0	0.0	0.0	0	0	0	0	0	0	0	0	0	0	0	0	2	2	0	0	0	0	0	L	17-27
11/22	at Browns												INAC	CTIVE													L	17-22
11/30	Seahawks												INAC	CTIVE													L	17-23
12/06	at Packers												INAC	CTIVE	:												L	16-30
12/13	Saints												INAC	CTIVE													W	24-21
12/20	at Cardinals	Р	0	0	0	0.0	0.0	0	0	0	0	0	0	0	0	0	0	0	0	0	0	0	0	0	0	0	L	26-33
12/27	at Cowboys	Р	1	1	0	0.0	0.0	1	1	0	0	0	0	0	0	0	0	0	0	1	1	0	0	0	0	0	L	17-37
01/03	Washington	S	3	2	1	0.0	0.0	0	0	0	0	0	0	0	0	0	0	0	0	1	1	0	0	0	0	0	L	14-20
2020 TC	TALS	8-1	4	3	1	0.0	0.0	1	1	0	0	0	0	0	0	0	0	0	0	11	10	1	0	0	0	0	4-11-1	



ADAM GOTSIS | 96

POSITION: DEFENSIVE LINEMAN HT: 6-4 WT: 290 DOB: 9-23-1992

COLLEGE: GEORGIA TECH

HOMETOWN: MELBOURNE, AUSTRALIA

ACQ: FA-'21 **EXP:** 6th YEAR



@gotsis96



@adamgotsis



- Originally drafted by Denver in the second round (63rd overall) of the 2016 NFL Draft
- Signed by Jacksonville on 8/2/20

PRO

2021 (Jaguars)

- 12/26 at NYJ: Saw action on defense and recorded one tackle... Also blocked one extra point attempt

- 12/19 vs. HOU: Saw action on defense and recorded two solo tackles
 12/12 at TEN: Saw action on defense and posted one tackle and one QB hit
 12/15 at LAR: Played along the defensive front and recorded two total tackles, including one tackle for loss 11/28 vs. ATL: Saw action along the defensive line... Posted three total tackles, including one tackle for loss
- 11/21 vs. S.F.: Saw acton on defense
- 11/14 at IND: Saw action on defense and totaled two tackles and one QB hit 11/7 vs. BUF: Saw action on defense and recorded one QB hit

- 10/31 at SEA: Saw action on defense and special teams
 10/17 vs. MIA: Saw action on defense
 10/10 vs. TEN: Saw action on defense and recorded one solo tackle
- 9/30 at CIN: Started along the defensive line and had three total tackles (two solo) and 1.0 sack
- 9/26 vs. ARI: Started at defensive end and recorded four total tackles (two solo) including one tackle for loss
- 9/19 vs. DEN: Saw action along the defensive line and recorded two total tackles (two solo) including 1.0 sack, and two QB hits
- 9/12 at HOU: Inactive

2020 (Jaguars)

- Saw action in all 16 games, starting 13... Totaled 37 tackles (18 solo), four tackles for loss, three passes defensed and one forced fumble 10/18 vs. DET: Started at defensive end and posted two tackles, including one tackle for loss and one pass defensed
- 12/13 vs. TEN: Made his 40th career start at defensive end, assisting on three tackles and notching one tackle for loss

2019 (Broncos)

• Appeared in nine games with three starts before missing the last three contests due to a knee iniury

2018 (Broncos)

- Played in all 16 games and registered 38 tackles (25 solo), six passes defensed and 3.0 sacks
- 12/15 vs. CLE: Tied a career high with six tackles, including a strip sack and a fourth-down tackle for loss in the fourth quarter

2017 (Broncos)

• Totaled 41 tackles (28 solo), four passes defensed and 2.0 sacks

2016 (Broncos)

• Tallied 14 tackles (five solo), one pass defensed and one fumble recovery in his rookie season

COLLEGE

- Appeared in 48 games (37 starts), totaling 110 tackles (69 solo), 12.5 sacks, two INTs, two fumble recoveries and four blocked kicks
- Named to the All-ACC Second Team by both the media and coaches as a junior

PERSONA

- Attended Kew High School in Abbotsford, Victoria, Australia
- Competed in Australian Rules Football for eight years before playing American Rules Football in the Gridiron Victoria (club league with 13 teams across the state of Victoria) for the Monash Warriors in Melbourne
- Became the highest-drafted Australian-born player in NFL history

				A	DAM E	OTS	IS' N	L REC	JULA	R SEAS	SON DI	FEN	SIVE S	TAT	ISTIC	S											
							TAC	KLES				11	NTERC	EPT	IONS	3		0. F	UMB	}			ST			MIS	SC.
DATE	TEAM	GP	GS	TK	S	Α	TFL	YDS	SK	YDS	QBH	NO	YDS	LG	TD	PD	FF	FR	TD	YDS	TK	S	Α	FF	FR	S	Α
2016	Broncos	16	0	14	5	9	0	0	0.0	0.0	3	0	0	0	0	1	0	1	0	0	0	0	0	0	0	0	0
2017	Broncos	16	13	41	28	13	4	10	2.0	4.0	5	0	0	0	0	4	0	1	0	0	0	0	0	0	0	0	0
2018	Broncos	16	12	38	25	13	4	16	3.0	17.0	7	0	0	0	0	6	2	1	0	0	0	0	0	0	0	0	0
2019	Broncos	9	3	16	11	5	1	2	0.0	0.0	0	0	0	0	0	2	0	0	0	0	0	0	0	0	0	0	0
2020	Jaguars	16	14	37	18	19	4	12	0.0	0.0	3	0	0	0	0	3	1	0	0	0	0	0	0	0	0	0	0
2021	Jaguars	14	3	21	15	6	5	22	2.0	15.0	6	0	0	0	0	0	0	0	0	0	0	0	0	0	0	0	0
NFL TO	TALS	87	45	167	102	65	18	62	7.0	36.0	24	0	0	0	0	16	3	3	0	0	0	0	0	0	0	0	0



SINGLE-GAME HIGHS: DEFENSIVE

Total Tackles 6 vs. Cleveland Browns, Dec 15, 2018 6 at Indianapolis Colts, Dec 14, 2017

Sacks 1.0 at Cincinnati Bengals, Sep 30, 2021

1.0 vs. Denver Broncos, Sep 19, 2021

...5 more at 1.0.

Passes Defensed 2 vs. Seattle Seahawks, Sep 09, 2018

2 vs. Cincinnati Bengals, Nov 19, 2017

Forced Fumbles 1 at Baltimore Ravens, Dec 20, 2020

1 vs. Cleveland Browns, Dec 15, 2018

...1 more at 1.

Fumble Recoveries 1 at New York Jets, Oct 07, 2018

1 vs. New York Jets, Dec 10, 2017

...1 more at 1.

Tackles For Loss

1 at Cincinnati Bengals, Sep 30, 2021 1 vs. Arizona Cardinals, Sep 26, 2021

...14 more at 1.

2021 GAME-BY-GAME REGULAR-SEASON STATISTICS (JAGUARS)

						T/	ACKLE	S			IN	TERC	EPTI	ONS			0. Fl	JMB				ST			MIS	С		
DATE	OPPONENT	P/S	TK	S	Α	SK	YDS	TFL	YDS	QBH	NO	YDS	LG	TD	PD	FF	FR	TD	YDS	ΤK	S	Α	FF	FR	S	Α	W/L	SCORE
09/12	at Texans											IN	IACT	IVE													L	21-37
09/19	Broncos	Р	2	2	0	1.0	9.0	1	9	2	0	0	0	0	0	0	0	0	0	0	0	0	0	0	0	0	L	13-23
09/26	Cardinals	S	4	2	2	0.0	0.0	1	3	0	0	0	0	0	0	0	0	0	0	0	0	0	0	0	0	0	L	19-31
09/30	at Bengals	S	3	2	1	1.0	6.0	1	6	1	0	0	0	0	0	0	0	0	0	0	0	0	0	0	0	0	L	21-24
10/10	Titans	S	1	1	0	0.0	0.0	0	0	0	0	0	0	0	0	0	0	0	0	0	0	0	0	0	0	0	L	19-37
10/17	Dolphins	Р	0	0	0	0.0	0.0	0	0	0	0	0	0	0	0	0	0	0	0	0	0	0	0	0	0	0	W	23-20
10/31	at Seahawks	Р	0	0	0	0.0	0.0	0	0	0	0	0	0	0	0	0	0	0	0	0	0	0	0	0	0	0	L	7-31
11/07	Bills	Р	0	0	0	0.0	0.0	0	0	1	0	0	0	0	0	0	0	0	0	0	0	0	0	0	0	0	W	9-6
11/14	at Colts	Р	2	2	0	0.0	0.0	0	0	1	0	0	0	0	0	0	0	0	0	0	0	0	0	0	0	0	L	17-23
11/21	49ers	Р	0	0	0	0.0	0.0	0	0	0	0	0	0	0	0	0	0	0	0	0	0	0	0	0	0	0	L	10-30
11/28	Falcons	Р	3	2	1	0.0	0.0	1	2	0	0	0	0	0	0	0	0	0	0	0	0	0	0	0	0	0	L	14-21
12/05	at Rams	Р	2	1	1	0.0	0.0	1	2	0	0	0	0	0	0	0	0	0	0	0	0	0	0	0	0	0	L	7-37
12/12	at Titans	Р	1	0	1	0.0	0.0	0	0	1	0	0	0	0	0	0	0	0	0	0	0	0	0	0	0	0	L	0-20
12/19	Texans	Р	2	2	0	0.0	0.0	0	0	0	0	0	0	0	0	0	0	0	0	0	0	0	0	0	0	0	L	16-30
12/26	at Jets	Р	1	1	0	0.0	0.0	0	0	0	0	0	0	0	0	0	0	0	0	0	0	0	0	0	0	0	L	21-26
2021 TO	TALS	14-3	21	15	6	2.0	15.0	5	22	6	0	0	0	0	0	0	0	0	0	0	0	0	0	0	0	0	2-13	

2020 GAME-BY-GAME REGULAR-SEASON STATISTICS (JAGUARS)

						TA	CKLES	5			IN	ITERCI	EPTI	IONS			0. F	UMB			5	ìΤ			MIS	C		
DATE	OPPONENT	P/S	TK	S	Α	SK	YDS	TFL	YDS	QBH	NO	YDS	LG	TD	PD	FF	FR	TD	YDS	TK	S	A I	FF	FR	S	Α	W/L	SCORE
09/13	Colts	S	3	1	2	0.0	0.0	0	0	0	0	0	0	0	0	0	0	0	0	0	0	0	0	0	0	0	W	27-20
09/20	at Titans	S	4	3	1	0.0	0.0	1	7	0	0	0	0	0	0	0	0	0	0	0	0	0	0	0	0	0	L	30-33
09/24	Dolphins	S	2	1	1	0.0	0.0	1	1	0	0	0	0	0	0	0	0	0	0	0	0	0	0	0	0	0	L	13-31
10/04	at Bengals	S	0	0	0	0.0	0.0	0	0	0	0	0	0	0	0	0	0	0	0	0	0	0	0	0	0	0	L	25-33
10/11	at Texans	Р	2	1	1	0.0	0.0	0	0	0	0	0	0	0	0	0	0	0	0	0	0	0	0	0	0	0	L	14-30
10/18	Lions	S	2	2	0	0.0	0.0	1	2	0	0	0	0	0	1	0	0	0	0	0	0	0	0	0	0	0	L	16-34
10/25	at Chargers	S	1	0	1	0.0	0.0	0	0	0	0	0	0	0	0	0	0	0	0	0	0	0	0	0	0	0	L	29-39
11/08	Texans	S	1	1	0	0.0	0.0	1	2	0	0	0	0	0	0	0	0	0	0	0	0	0	0	0	0	0	L	25-27
11/15	at Packers	S	5	0	5	0.0	0.0	0	0	0	0	0	0	0	0	0	0	0	0	0	0	0	0	0	0	0	L	20-24
11/22	Steelers	S	1	0	1	0.0	0.0	0	0	1	0	0	0	0	0	0	0	0	0	0	0	0	0	0	0	0	L	3-27
11/29	Browns	S	5	3	2	0.0	0.0	0	0	0	0	0	0	0	0	0	0	0	0	0	0	0	0	0	0	0	L	25-27
12/06	at Vikings	S	1	0	1	0.0	0.0	0	0	1	0	0	0	0	0	0	0	0	0	0	0	0	0	0	0	0	L	24-27+
12/13	Titans	S	3	0	3	0.0	0.0	0	0	1	0	0	0	0	0	0	0	0	0	0	0	0	0	0	0	0	L	10-31
12/20	at Ravens	S	4	3	1	0.0	0.0	0	0	0	0	0	0	0	1	1	0	0	0	0	0	0	0	0	0	0	L	14-40
12/27	Bears	S	1	1	0	0.0	0.0	0	0	0	0	0	0	0	0	0	0	0	0	0	0	0	0	0	0	0	L	17-41
01/03	at Colts	Р	2	2	0	0.0	0.0	0	0	0	0	0	0	0	1	0	0	0	0	0	0	0	0	0	0	0	L	14-28
2020 TC	TALS	16-14	37	18	19	0.0	0.0	4	12	3	0	0	0	0	3	1	0	0	0	0	0	0	0	0	0	0	1-15	

+ - Overtime



SHAQUILL GRIFFIN 26



@ShaquillG



@shaquillg





Originally drafted by Seattle in the third round (90th overall) of the 2017 draft

ACQ: UFA (SEA)-'21 **EXP:** 5th YEAR

POSITION: CORNERBACK

HT: 6-0 WT: 200 DOB: 7-20-1995 **COLLEGE: CENTRAL FLORIDA**

HOMETOWN: ST. PETERSBURG, FLA.

Signed by Jacksonville as an unrestricted free agent on 3/16/21

PRO

2021 (Jaguars)

- Voted a team captain for the 2021 season 12/26 at NYJ: Started at cornerback and recorded one pass defensed 12/19 vs. HOU: Started at cornerback and recorded five total tackles (four solo)
- 12/12 at TEN: Started at cornerback and posted four tackles and one QB hit
- /5 at LAR: Inactive (concussion)
- 11/28 vs. ATL: Inactive (concussion)
 11/21 vs. S.F.: Started at cornerback and had one tackle... Also had one QB hit... Left the game in the second quarter with a concussion
 11/14 at IND: Started at cornerback and totaled three tackles and one pass defensed
- 11/7 vs. BUF: Started at cornerback and recorded three total tackles (two solo) 10/31 at SEA: Started at cornerback and totaled three tackles (one solo)

- 10/17 vs. MIA: Started at cornerback and recorded four solo tackles
 10/10 vs. TEN: Started at cornerback and recorded three total tackles (two solo) and one pass defensed
- 9/30 at CIN: Started at cornerback and totaled four solo tackles and one pass defensed
- **26 vs. ARI:** Started at cornerback and recorded six total tackles (five solo)
- 9/19 vs. DEN: Started at left cornerback in home Jaquars debut... Recorded five total tackles (three solo) and one pass defensed
- 9/12 at HOU: Started at left cornerback in Jaquars debut... Had four total tackles (three solo) and one pass defensed

2020 (Seahawks)

- Played and started in 12 games... Recorded 63 total tackles and a career-high three interceptions
- 09/27 vs. DAL: Hauled in first interception of the season
 10/04 at MIA: Had an interception in back-to-back games for the first time in his career
- 12/20 at WAS: Recorded third INT of the season, a single-season career high

2019 (Seahawks)

- Was named to his first Pro Bowl as an injury replacement
- Started 14 games and had a career-high 65 total tackles and 13 passes defensed

2018 (Seahawks)

- Started in all 16 games
- Finished the season with 62 total tackles, 8 passes defensed and 2 interceptions

2017 (Seahawks)

- Started 11 of 15 games played in his rookie season
 12/31 vs. ARI: Recorded his first career interception

- In four seasons, Griffin played in 46 career games and totaled 125 tackles, 36 passes defended and seven interceptions
- He also ran two picks back for touchdowns and blocked one kick as a Knight

- Coached by Cory Moore at Lakewood High School, which advanced to the 2012 5A regional semifinals
 Received three stars from Rivals and ESPN... Ranked as the No. 57 cornerback in the nation by Rivals and No. 104 by ESPN
 Earned a spot on the 2012 class 5A all-state first team... Recorded three interceptions with 44 tackles, 12 break-ups, three forced fumbles and scored five touchdowns for the Spartans in 2012
- With twin brother, Shaquem, started their own track club in St. Petersburg Played little league football with Jaguars teammate Rayshawn Jenkins
- Was born a minute before Shaquem, with whom he played with at Central Florida

				SHAC	QUILL	GRIF	FIN'S	NFL F	REGU	LAR S	EASON	DEF	ENSIV	E SI	ATIS	TICS											
							TAC	KLES				I	NTERC	EPT	IONS	5		0. F	UME	3			ST			MIS	SC
DATE	TEAM	GP	GS	TK	S	Α	TFL	YDS	SK	YDS	QBH	ИО	YDS	LG	TD	PD	FF	FR	TD	YDS	TK	S	Α	FF	FR	S	Α
2017	Seahawks	15	11	58	50	8	2	7	1.0	5.0	1	1	0	0	0	15	0	0	0	0	1	0	1	0	0	0	0
2018	Seahawks	16	16	62	55	7	3	6	0.0	0.0	0	2	8	8	0	8	0	0	0	0	0	0	0	0	0	0	0
2019	Seahawks	14	14	65	45	20	2	2	0.0	0.0	0	0	0	0	0	13	0	0	0	0	0	0	0	0	0	0	0
2020	Seahawks	12	12	63	53	10	2	2	0.0	0.0	0	3	20	16	0	12	0	0	0	0	0	0	0	0	0	0	0
2021	Jaguars	13	13	45	35	10	0	0	0.0	0.0	2	0	0	0	0	6	1	0	0	0	0	0	0	0	0	0	0
NFL TO	TALS	70	66	293	238	55	9	17	1.0	5.0	3	6	28	16	0	54	1	0	0	0	1	0	1	0	0	0	0



				S	HAQI	UILL	. GRIF	FIN'S	NFL I	POSTS	EASON	DEF	NSIV	ST	ATIST	TICS											
							TΑ	CKLE	S				NTERC	EPT	ONS	;		0. F	UME	3			ST			MIS	SC
DATE	TEAM	GP	GS	ΤK	S	Α	TFL	YDS	SK	YDS	QBH	NO	YDS	LG	TD	PD	FF	FR	TD	YDS	TK	S	Α	FF	FR	S	Α
2018	Seahawks	1	1	4	4	0	0	0	0.0	0.0	0	0	0	0	0	2	0	0	0	0	0	0	0	0	0	0	0
2019	Seahawks	2	2	7	5	2	0	0	0.0	0.0	0	0	0	0	0	1	0	0	0	0	0	0	0	0	0	0	0
2020	Seahawks	1	1	1	1	0	0	0	0.0	0.0	0	0	0	0	0	0	0	0	0	0	0	0	0	0	0	0	0
NFL TO	TALS	4	4	12	10	2	0	0	0.0	0.0	0	0	0	0	0	3	0	0	0	0	0	0	0	0	0	0	0

SINGLE-GAME HIGHS: DEFENSIVE

Total Tackles 11 vs. Dallas Cowboys, Sep 27, 2020

10 at Green Bay Packers, Sep 10, 2017

Sacks 1.0 at Dallas Cowboys, Dec 24, 2017
Passes Defensed 3 at Miami Dolphins, Oct 04, 2020

3 at Cleveland Browns, Oct 13, 2019

...2 more at 3.

Forced Fumbles 1 vs. Buffalo Bills, Nov 07, 2021

Tackles For Loss 1 vs. Los

1 vs. Los Angeles Rams, Dec 27, 2020

1 vs. New York Giants, Dec 06, 2020

...7 more at 1.

Interceptions 2 at Chicago Bears, Sep 17, 2018

1 at Washington, Dec 20, 2020

...3 more at 1.

Interception Return Yards 16 at

16 at Miami Dolphins, Oct 04, 2020 8 at Chicago Bears, Sep 17, 2018

Special Teams Tackles 1 at Tennessee Titans, Sep 24, 2017

SINGLE-GAME HIGHS - POSTSEASON: DEFENSIVE

Total Tackles 4 at Philadelphia Eagles, Jan 05, 2020

4 at Dallas Cowboys, Jan 05, 2019

Passes Defensed

2 at Dallas Cowboys, Jan 05, 2019 1 at Green Bay Packers, Jan 12, 2020

2021 GAME-BY-GAME REGULAR-SEASON STATISTICS (JAGUARS)

						TA	CKLE	S			IN	TERC	ЕРП	ONS			0. F	UMB	3		Ş	Ī			MIS	С		
DATE	OPPONENT	P/S	TK	S	Α	SK	YDS	TFL	YDS	QBH	NO	YDS	LG	TD	PD	FF	FR	TD	YDS	TK	S	A	FF I	FR	S	Α	W/L	SCORE
09/12	at Texans	S	4	3	1	0.0	0.0	0	0	0	0	0	0	0	1	0	0	0	0	0	0	0	0	0	0	0	L	21-37
09/19	Broncos	S	5	3	2	0.0	0.0	0	0	0	0	0	0	0	1	0	0	0	0	0	0	0	0	0	0	0	L	13-23
09/26	Cardinals	S	6	5	1	0.0	0.0	0	0	0	0	0	0	0	0	0	0	0	0	0	0	0	0	0	0	0	L	19-31
09/30	at Bengals	S	4	4	0	0.0	0.0	0	0	0	0	0	0	0	1	0	0	0	0	0	0	0	0	0	0	0	L	21-24
10/10	Titans	S	3	2	1	0.0	0.0	0	0	0	0	0	0	0	1	0	0	0	0	0	0	0	0	0	0	0	L	19-37
10/17	Dolphins	S	4	4	0	0.0	0.0	0	0	0	0	0	0	0	0	0	0	0	0	0	0	0	0	0	0	0	W	23-20
10/31	at Seahawks	S	3	1	2	0.0	0.0	0	0	0	0	0	0	0	0	0	0	0	0	0	0	0	0	0	0	0	L	7-31
11/07	Bills	S	3	2	1	0.0	0.0	0	0	0	0	0	0	0	0	1	0	0	0	0	0	0	0	0	0	0	W	9-6
11/14	at Colts	S	3	3	0	0.0	0.0	0	0	0	0	0	0	0	1	0	0	0	0	0	0	0	0	0	0	0	L	17-23
11/21	49ers	S	1	0	1	0.0	0.0	0	0	1	0	0	0	0	0	0	0	0	0	0	0	0	0	0	0	0	L	10-30
11/28	Falcons											IN	ACT	IVE													L	14-21
12/05	at Rams											IN	ACT	IVE													L	7-37
12/12	at Titans	S	4	4	0	0.0	0.0	0	0	1	0	0	0	0	0	0	0	0	0	0	0	0	0	0	0	0	L	0-20
12/19	Texans	S	5	4	1	0.0	0.0	0	0	0	0	0	0	0	0	0	0	0	0	0	0	0	0	0	0	0	L	16-30
12/26	at Jets	S	0	0	0	0.0	0.0	0	0	0	0	0	0	0	1	0	0	0	0	0	0	0	0	0	0	0	L	21-26
2021 TO	TALS	13-13	45	35	10	0.0	0.0	0	0	2	0	0	0	0	6	1	0	0	0	0	0	0	0	0	0	0	2-13	

2020 GAME-BY-GAME REGULAR-SEASON STATISTICS (SEAHAWKS)

						TA	CKLE	S			IN	TERC	EPT	ONS	5		0. F	UME	}		9	Τ			MIS	С		
DATE	OPPONENT	P/S	TK	S	Α	SK	YDS	TFL	YDS	QBH	NO	YDS	LG	TD	PD	FF	FR	TD	YDS	TK	S	A I	FI	FR	S	Α	W/L	SCORE
09/13	at Falcons	S	7	4	3	0.0	0.0	0	0	0	0	0	0	0	1	0	0	0	0	0	0	0	0	0	0	0	W	38-25
09/20	Patriots	S	3	3	0	0.0	0.0	0	0	0	0	0	0	0	0	0	0	0	0	0	0	0	0	0	0	0	W	35-30
09/27	Cowboys	S	11	11	0	0.0	0.0	0	0	0	1	4	4	0	1	0	0	0	0	0	0	0	0	0	0	0	W	38-31
10/04	at Dolphins	S	1	0	1	0.0	0.0	0	0	0	1	16	16	0	3	0	0	0	0	0	0	0	0	0	0	0	W	31-23
10/11	Vikings	S	8	7	1	0.0	0.0	0	0	0	0	0	0	0	2	0	0	0	0	0	0	0	0	0	0	0	W	27-26
10/25	at Cardinals	S	4	3	1	0.0	0.0	0	0	0	0	0	0	0	0	0	0	0	0	0	0	0	0	0	0	0	L	34-37+
11/01	49ers											IN	ACT	IVE													W	37-27
11/08	at Bills											IN	ACT	IVE													L	34-44
11/15	at Rams											IN	ACT	IVE													L	16-23
11/19	Cardinals											IN	IACT	IVE													W	28-21
11/30	at Eagles	S	4	3	1	0.0	0.0	0	0	0	0	0	0	0	1	0	0	0	0	0	0	0	0	0	0	0	W	23-17
12/06	Giants	S	5	4	1	0.0	0.0	1	2	0	0	0	0	0	0	0	0	0	0	0	0	0	0	0	0	0	L	12-17
12/13	Jets	S	3	3	0	0.0	0.0	0	0	0	0	0	0	0	1	0	0	0	0	0	0	0	0	0	0	0	W	40-3
12/20	at Washington	S	4	4	0	0.0	0.0	0	0	0	1	0	0	0	2	0	0	0	0	0	0	0	0	0	0	0	W	20-15
12/27	Rams	S	7	5	2	0.0	0.0	1	0	0	0	0	0	0	1	0	0	0	0	0	0	0	0	0	0	0	W	20-9
01/03	at 49ers	S	6	6	0	0.0	0.0	0	0	0	0	0	0	0	0	0	0	0	0	0	0	0	0	0	0	0	W	26-23
2020 TO	OTALS	12-12	63	53	10	0.0	0.0	2	2	0	3	20	16	0	12	0	0	0	0	0	0	0	0	0	0	0	12-4	

^{+ -} Overtime

2020 GAME-BY-GAME POSTSEASON STATISTICS (SEAHAWKS)

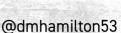
						T	ACKL	ES			١N	ITERC	EPT	IONS	5		0. F	UMB	}		9	ìΤ			MIS	С		
DATE	OPPONENT	P/S	TK	S	Α	SK	YDS	TFL	YDS	QBH	NO	YDS	LG	TD	БD	FF	FR	TD	YDS	TK	S	Α	FF F	R	S	Α	W/L	SCORE
01/09	Rams	S	1	1	0	0.0	0.0	0	0	0	0	0	0	0	0	0	0	0	0	0	0	0	0	0	0	0	L	20-30
2020 TO	TALS	1-1	1	1	0	0.0	0.0	0	0	0	0	0	0	0	0	0	0	0	0	0	0	0	0	0	0	0	0-1	




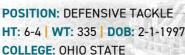


DAVON HAMILTON | 52









HOMETOWN: PICKERINGTON, OHIO

ACQ: D3-'20 **EXP:** 2nd YEAR

KEY TRANSACTIONS

Originally drafted by Jacksonville in the third round (73rd overall) of the 2020 draft

2021 (Jaguars)

Placed on the Reserve/COVID-19 list on 12/27 12/26 at NYJ: Started at defensive tackle and posted five total tackles (three solo)

12/19 vs. HOU: Started at defensive tackle and recorded three solo tackles, including one tackle for loss, and one pass defensed

12/12 at TEN: Saw action on defense and posted four solo tackles

12/5 at LAR: Inactive

11/28 vs. ATL: Saw action on defense 11/21 vs. S.F.: Saw action on defense and totaled two tackles

11/14 at IND: Saw action on defense and recorded two tackles, including 1.0 sack

11/7 vs. BUF: Saw action on defense and recorded one total tackle

10/31 at SEA: Started at defensive tackle and recorded one total tackle

10/17 vs. MIA: Saw action on defense
10/10 vs. TEN: Started at defensive tackle and tied for a team-high seven total tackles (five solo) and one pass defensed

9/30 at CIN: Saw action on the defensive line and totaled three tackles (two solo)

9/26 vs. ARI: Started at defensive tackle and recorded one total tackle

9/19 vs. DEN: Saw action along the defensive line and recorded five total tackles (three solo)

9/12 at HOU: Started at defensive tackle and saw action on special teams... Recorded four total tackles

2020 (Jaguars)

Saw action in 11 games during his rookie campaign, starting five, and totaled 30 tackles (14 solo), 1.0 sack, one fumble recovery, one pass defense and one tackle for loss... Placed on injured reserve on Dec. 5 with a knee injury

10/4 at CIN: Saw action at defensive tackle and collected a career-high five tackles

10/25 at LAC: Started at defensive end and posted a career-high eight tackles, including one tackle for loss, and two quarterback hits

COLLEGE

Played in 54 games with 17 starts during four seasons in Columbus, accumulating 21 tackles for loss and 7.0 sacks Competed at the 2020 Senior Bowl

Posted 33 reps on the bench press at the 2020 Combine, the most of any defensive lineman

 Named First-Team Associated Press All-State in 2014 after a 67-tackle, 13-tackle-for-loss season while helping Pickerington to an 11-1 record and into the second round of the state playoffs

Named the Ohio Capital Conference's Ohio Division Player of the Year and Division I Central District Player of the Year as a senior

Son of Sabrina and Damian Hamilton

Younger brother, Ty, will be a sophomore at Ohio State this year

				DAV	ON I	HAM	LTON	'S NFL	. REG	ULAR S	SEASO	N DEI	ENSI	VE SI	ATIS	STIC	S										
							TΑ	CKLES	3			١N	TERO	EPT	ONS			0. F	JME	3			ST			ΜI	SC
DATE	TEAM	GP	GS	TK	S	Α	TFL	YDS	SK	YDS	QBH	МО	YDS	LG	TD	PD	FF	FR	TD	YDS	TK	S	Α	FF	FR	S	Α
2020	Jaguars	11	6	30	14	16	2	11	1.0	10.0	5	0	0	0	0	1	0	1	0	0	0	0	0	0	0	0	0
2021	Jaguars	14	8	38	20	18	2	13	1.0	12.0	2	0	0	0	0	2	0	0	0	0	0	0	0	0	0	0	0
NFL TO	TALS	25	14	68	34	34	4	24	2.0	22.0	7	0	0	0	0	3	0	1	0	0	0	0	0	0	0	0	0

SINGLE-GAME HIGHS: DEFENSIVE

Total Tackles 8 at Los Angeles Chargers, Oct 25, 2020

7 vs. Tennessee Titans, Oct 10, 2021 1.0 at Indianapolis Colts, Nov 14, 2021

1.0 at Green Bay Packers, Nov 15, 2020 **Passes Defensed** 1 vs. Houston Texans, Dec 19, 2021

1 vs. Tennessee Titans, Oct 10, 2021

...1 more at 1.

Fumble Recoveries 1 vs. Houston Texans, Nov 08, 2020 Tackles For Loss 1 vs. Houston Texans, Dec 19, 2021 1 at Indianapolis Colts, Nov 14, 2021 ...2 more at 1.



Sacks

2021 GAME-BY-GAME REGULAR-SEASON STATISTICS (JAGUARS)

						TA	CKLES	S			IN	TERC	EPT	ONS	,		0. Fl	JMB	}			ŝΤ			MIS	С		
DATE	OPPONENT	P/S	TK	S	Α	SK	YDS	TFL	YDS	QBH	ИО	YDS	LG	TD	PD	FF	FR	TD	YDS	TK	S	Α	FF	FR	S	Α	W/L	SCORE
09/12	at Texans	S	4	0	4	0.0	0.0	0	0	0	0	0	0	0	0	0	0	0	0	0	0	0	0	0	0	0	L	21-37
09/19	Broncos	Р	5	3	2	0.0	0.0	0	0	0	0	0	0	0	0	0	0	0	0	0	0	0	0	0	0	0	L	13-23
09/26	Cardinals	S	1	0	1	0.0	0.0	0	0	0	0	0	0	0	0	0	0	0	0	0	0	0	0	0	0	0	L	19-31
09/30	at Bengals	Р	3	2	1	0.0	0.0	0	0	0	0	0	0	0	0	0	0	0	0	0	0	0	0	0	0	0	L	21-24
10/10	Titans	S	7	4	3	0.0	0.0	0	0	0	0	0	0	0	1	0	0	0	0	0	0	0	0	0	0	0	L	19-37
10/17	Dolphins	Р	0	0	0	0.0	0.0	0	0	0	0	0	0	0	0	0	0	0	0	0	0	0	0	0	0	0	W	23-20
10/31	at Seahawks	S	1	0	1	0.0	0.0	0	0	0	0	0	0	0	0	0	0	0	0	0	0	0	0	0	0	0	L	7-31
11/07	Bills	Р	1	0	1	0.0	0.0	0	0	0	0	0	0	0	0	0	0	0	0	0	0	0	0	0	0	0	W	9-6
11/14	at Colts	Р	2	2	0	1.0	12.0	1	12	1	0	0	0	0	0	0	0	0	0	0	0	0	0	0	0	0	L	17-23
11/21	49ers	S	2	0	2	0.0	0.0	0	0	0	0	0	0	0	0	0	0	0	0	0	0	0	0	0	0	0	L	10-30
11/28	Falcons	S	0	0	0	0.0	0.0	0	0	1	0	0	0	0	0	0	0	0	0	0	0	0	0	0	0	0	L	14-21
12/05	at Rams											IN	ACT	IVE													L	7-37
12/12	at Titans	Р	4	3	1	0.0	0.0	0	0	0	0	0	0	0	0	0	0	0	0	0	0	0	0	0	0	0	L	0-20
12/19	Texans	S	3	3	0	0.0	0.0	1	1	0	0	0	0	0	1	0	0	0	0	0	0	0	0	0	0	0	L	16-30
12/26	at Jets	S	5	3	2	0.0	0.0	0	0	0	0	0	0	0	0	0	0	0	0	0	0	0	0	0	0	0	L	21-26
2021 TO	OTALS	14-8	38	20	18	1.0	12.0	2	13	2	0	0	0	0	2	0	0	0	0	0	0	0	0	0	0	0	2-13	

			TACKLES TK S A SK YDS TFL YDS QI								IN	ITERC	PΤ	IONS			0. Fl	JME	}		9	Τ			MIS	C		
DATE	OPPONENT	P/S	TK	S	Α	SK	YDS	TFL	YDS	QBH	NO	YDS	LG	TD	PD	FF	FR	TD	YDS	TK	S	A F	FI	FR	S	Α	W/L	SCORE
09/13	Colts	Р	2	2	0	0.0	0.0	0	0	0	0	0	0	0	0	0	0	0	0	0	0	0	0	0	0	0	W	27-20
09/20	at Titans	Р	3	0	3	0.0	0.0	0	0	0	0	0	0	0	0	0	0	0	0	0	0	0	0	0	0	0	L	30-33
09/24	Dolphins	Р	2	1	1	0.0	0.0	0	0	0	0	0	0	0	0	0	0	0	0	0	0	0	0	0	0	0	L	13-31
10/04	at Bengals	Р	5	1	4	0.0	0.0	0	0	2	0	0	0	0	0	0	0	0	0	0	0	0	0	0	0	0	L	25-33
10/11	at Texans	Р	1	0	1	0.0	0.0	0	0	0	0	0	0	0	0	0	0	0	0	0	0	0	0	0	0	0	L	14-30
10/18	Lions	S	2	1	1	0.0	0.0	0	0	0	0	0	0	0	0	0	0	0	0	0	0	0	0	0	0	0	L	16-34
10/25	at Chargers	S	8	4	4	0.0	0.0	1	1	2	0	0	0	0	0	0	0	0	0	0	0	0	0	0	0	0	L	29-39
11/08	Texans	S	1	0	1	0.0	0.0	0	0	0	0	0	0	0	0	0	1	0	0	0	0	0	0	0	0	0	L	25-27
11/15	at Packers	S	4	4	0	1.0	10.0	1	10	1	0	0	0	0	1	0	0	0	0	0	0	0	0	0	0	0	L	20-24
11/22	Steelers	S	1	0	1	0.0	0.0	0	0	0	0	0	0	0	0	0	0	0	0	0	0	0	0	0	0	0	L	3-27
11/29	Browns	S	1	1	0	0.0	0.0	0	0	0	0	0	0	0	0	0	0	0	0	0	0	0	0	0	0	0	L	25-27
12/06	at Vikings										11	NJURE	DR	ESEF	RVE												L	24-27+
12/13	Titans										11	NJURE	DR	ESEF	RVE												L	10-31
12/20	at Ravens										11	NJURE	DR	ESEF	RVE												L	14-40
12/27	Bears										11	NJURE	DR	ESEF	RVE												L	17-41
01/03	at Colts										11	NJURE	D R	ESEF	RVE												L	14-28
2020 TO	TALS	11-6	30	14	16	1.0	10.0	2	11	5	0	0	0	0	1	0	1	0	0	0	0	0	0	0	0	0	1-15	

^{+ -} Overtime



TRE HERNDON | 37







@423hern



HOMETOWN: CHATTANOOGA, TENN.

ACQ: FA-'18 **EXP:** 4th YEAR

KEY TRANSACTIONS

Originally signed by Jacksonville as an undrafted rookie on 4/30/18

PRO

2021 (Jaguars)

- 12/26 at NYJ: Did not play 12/19 vs. HOU: Saw action on special teams
- 12/12 at TEN: Inactive
- /5 at LAR: Saw action on special teams
- 11/28 vs. ATL: Saw action on special teams 11/21 vs. S.F.: Inactive
- 11/14 at IND: Inactive
- 11/7 vs. BUF: Inactive
 10/31 at SEA: Saw action on defense and special teams
- 10/17 vs. MIA: Started at nickel cornerback and recorded five total tackles (three solo), including one tackle for loss 10/10 vs. TEN: Saw action at cornerback and recorded three total tackles (two solo)
- 9/30 at CIN: Started at nickel in his first game of the 2021 season... Recorded five solo tackles
- 9/26 vs. ARI: Inactive (knee) 9/19 vs. DEN: Inactive (knee)
- 9/12 at HOU: Inactive (knee)

2020 (Jaguars)

- Saw action in all 16 games on the year, starting in 12... Amassed a career-high 76 tackles (64 solo), five passes defensed and 1.0 sack
- 11/22 vs. PIT: Started at cornerback and notched a season-high seven tackles and one pass defensed
- 12/13 vs. TEN: Started at cornerback, tying a career-best nine tackles (seven solo) and notched one pass defensed

2019 (Jaguars)

- Appeared in all 16 games, making 14 starts and led the team in both passes defensed (13) and INTs (three)... Also amassed 54 tackles (41
- 9/15 at HOU: Recorded his first career start at cornerback, registering four tackles (three solo) and one pass defensed
- 12/22 at ATL: Started and posted three solo tackles, two passes defensed and one INT

2018 (Jaguars)

- Tallied seven tackles (six solo) in 11 appearances
- 9/9 at NYG: Saw action on special teams and recorded one special teams tackle in his NFL debut

- Played both outside cornerback and nickel back for the Commodores
- Appeared in 48 career games with 36 starts and totaled 126 tackles (93 solo), 25 passes defensed, 2.5 tackles for a loss, 2.0 sacks and two ΙΝΤ̈́s
- Started 29 consecutive games starting his sophomore to senior season

PERSONAL

- Three-year starter at East Hamilton (Chattanooga, Tenn.) High School where he helped the Hurricanes to a 10-3 record and 5A state playoffs in his senior year
- Named to Chattanooga Times-Free Press' "Best of Preps Team" and sportswriters' first-team all-state squad First football player from East Hamilton High School to sign a SEC scholarship Engaged to his fiancé, Treyleana, on July 17, 2021

 Son of Sabrina and Willie Herndon Jr.

- Has two dogs, a hound mix named Rambo and an American bull dog named Ali Herndon, along with his fiancé, Treyleana, donated 10,000 meals to Feeding Northeast Florida to those in need during COVID-19

				TR	E HER	NDO	n's n	FL RE	GULA	R SEA	SON D	EFEN	ISIVE	STAT		CS											
							TAC	KLES				П	NTERC	EPT	IONS	3		0. F	UME	3			ST			MIS	SC.
DATE	TEAM	GP	GS	TK	S	Α	TFL	YDS	SK	YDS	QBH	NO	YDS	LG	TD	PD	FF	FR	TD	YDS	ΤK	S	Α	FF	FR	S	Α
2018	Jaguars	11	0	7	6	1	0	0	0.0	0.0	0	0	0	0	0	0	0	0	0	0	6	4	2	0	0	0	0
2019	Jaguars	16	14	54	41	13	1	5	0.0	0.0	0	3	0	0	0	13	0	0	0	0	1	1	0	0	0	0	0
2020	Jaguars	16	12	76	64	12	4	16	1.0	8.0	2	0	0	0	0	5	0	0	0	0	0	0	0	0	0	0	0
2021	Jaguars	7	2	13	10	3	1	0	0.0	0.0	0	0	0	0	0	0	0	0	0	0	0	0	0	0	0	0	0
NFL TO	TALS	50	28	150	121	29	6	21	1.0	8.0	2	3	0	0	0	18	0	0	0	0	7	5	2	0	0	0	0



SINGLE-GAME HIGHS: DEFENSIVE

Total Tackles 9 vs. Tennessee Titans, Dec 13, 2020 Tackles For Loss 2 vs. Houston Texans, Nov 08, 2020 9 at Minnesota Vikings, Dec 06, 2020

1 vs. Miami Dolphins, Oct 17, 2021

...1 more at 9. ...3 more at 1.

Sacks 1.0 vs. Houston Texans, Nov 08, 2020 Interceptions 2 vs. New York Jets, Oct 27, 2019 **Passes Defensed** 2 at Atlanta Falcons, Dec 22, 2019 1 at Atlanta Falcons, Dec 22, 2019

2 at Indianapolis Colts, Nov 17, 2019 **Special Teams Tackles** 2 vs. Tennessee Titans, Sep 23, 2018 ...2 more at 2. 1 vs. New York Jets, Oct 27, 2019

...4 more at 1.

2021 GAME-BY-GAME REGULAR-SEASON STATISTICS (JAGUARS)

						T/	ACKLE	S				NT	RC	EPTI	ONS			0. Fl	JME	3			ST			MIS	C		
DATE	OPPONENT	P/S	TK	S	Α	SK	YDS	TFL	YDS	QBH	NC	Υ	DS	LG	TD	PD	FF	FR	TD	YDS	ΤK	S	Α	FF	FR	S	Α	W/L	SCORE
09/12	at Texans												١N	IACT	IVE													L	21-37
09/19	Broncos												١N	IACT	IVE													L	13-23
09/26	Cardinals												١N	IACT	IVE													L	19-31
09/30	at Bengals	S	5	5	0	0.0	0.0	0	0	0	()	0	0	0	0	0	0	0	0	0	0	0	0	0	0	0	L	21-24
10/10	Titans	Р	3	2	1	0.0	0.0	0	0	0	()	0	0	0	0	0	0	0	0	0	0	0	0	0	0	0	L	19-37
10/17	Dolphins	S	5	3	2	0.0	0.0	1	0	0	()	0	0	0	0	0	0	0	0	0	0	0	0	0	0	0	W	23-20
10/31	at Seahawks	Р	0	0	0	0.0	0.0	0	0	0	()	0	0	0	0	0	0	0	0	0	0	0	0	0	0	0	L	7-31
11/07	Bills												IN	IACT	IVE													W	9-6
11/14	at Colts												١N	IACT	IVE													L	17-23
11/21	49ers												IN	IACT	IVE													L	10-30
11/28	Falcons	Р	0	0	0	0.0	0.0	0	0	0	()	0	0	0	0	0	0	0	0	0	0	0	0	0	0	0	L	14-21
12/05	at Rams	Р	0	0	0	0.0	0.0	0	0	0	()	0	0	0	0	0	0	0	0	0	0	0	0	0	0	0	L	7-37
12/12	at Titans												١N	IACT	IVE													L	0-20
12/19	Texans	Р	0	0	0	0.0	0.0	0	0	0	()	0	0	0	0	0	0	0	0	0	0	0	0	0	0	0	L	16-30
12/26	at Jets										DID	NO	ΓPL	AY (NON-	-INJ	URY)										L	21-26
2021 TO	TALS	7_2	12	10	3	0.0	0.0	1	n	0	ſ	1	n	n	n	n	n	n	n	n	n	n	n	n	n	n	n	2-12	

2020 GAME-BY-GAME REGULAR-SEASON STATISTICS (JAGUARS)

						TA	CKLES	5			١N	ITERCI	EPT	IONS			0. Fl	JMB	3		S	T			MIS	C		
DATE	OPPONENT	P/S	TK	S	Α	SK	YDS	TFL	YDS	QBH	NO	YDS	LG	TD	PD	FF	FR	TD	YDS	TK	S	A I	FF	FR	S	Α	W/L	SCORE
09/13	Colts	S	4	4	0	0.0	0.0	0	0	0	0	0	0	0	1	0	0	0	0	0	0	0	0	0	0	0	W	27-20
09/20	at Titans	S	2	2	0	0.0	0.0	0	0	0	0	0	0	0	0	0	0	0	0	0	0	0	0	0	0	0	L	30-33
09/24	Dolphins	S	5	5	0	0.0	0.0	0	0	0	0	0	0	0	0	0	0	0	0	0	0	0	0	0	0	0	L	13-31
10/04	at Bengals	S	2	2	0	0.0	0.0	0	0	0	0	0	0	0	0	0	0	0	0	0	0	0	0	0	0	0	L	25-33
10/11	at Texans	S	6	6	0	0.0	0.0	0	0	0	0	0	0	0	0	0	0	0	0	0	0	0	0	0	0	0	L	14-30
10/18	Lions	Р	0	0	0	0.0	0.0	0	0	0	0	0	0	0	1	0	0	0	0	0	0	0	0	0	0	0	L	16-34
10/25	at Chargers	Р	5	3	2	0.0	0.0	0	0	0	0	0	0	0	0	0	0	0	0	0	0	0	0	0	0	0	L	29-39
11/08	Texans	Р	4	4	0	1.0	8.0	2	10	1	0	0	0	0	0	0	0	0	0	0	0	0	0	0	0	0	L	25-27
11/15	at Packers	Р	6	4	2	0.0	0.0	1	3	0	0	0	0	0	0	0	0	0	0	0	0	0	0	0	0	0	L	20-24
11/22	Steelers	S	7	7	0	0.0	0.0	0	0	0	0	0	0	0	1	0	0	0	0	0	0	0	0	0	0	0	L	3-27
11/29	Browns	S	4	2	2	0.0	0.0	0	0	0	0	0	0	0	0	0	0	0	0	0	0	0	0	0	0	0	L	25-27
12/06	at Vikings	S	9	8	1	0.0	0.0	1	3	0	0	0	0	0	1	0	0	0	0	0	0	0	0	0	0	0	L	24-27+
12/13	Titans	S	9	7	2	0.0	0.0	0	0	0	0	0	0	0	1	0	0	0	0	0	0	0	0	0	0	0	L	10-31
12/20	at Ravens	S	3	2	1	0.0	0.0	0	0	0	0	0	0	0	0	0	0	0	0	0	0	0	0	0	0	0	L	14-40
12/27	Bears	S	2	1	1	0.0	0.0	0	0	1	0	0	0	0	0	0	0	0	0	0	0	0	0	0	0	0	L	17-41
01/03	at Colts	S	8	7	1	0.0	0.0	0	0	0	0	0	0	0	0	0	0	0	0	0	0	0	0	0	0	0	L	14-28
2020 TC	TALS	16-12	76	64	12	1.0	8.0	4	16	2	0	0	0	0	5	0	0	0	0	0	0	0	0	0	0	0	1-15	

+ - Overtime



JACOB HOLLISTER 86



hollister jacob





iacobhollister



KEY TRANSACTIONS

Originally signed by New England as an undrafted free agent on 5/5/17
Traded to Seattle on 4/29/19
Signed to Seattle's practice squad on 9/1/19
Signed by Seattle on 10/12/19
Signed by Buffalo as an unrestricted free agent on 3/22/21

ACQ: FA-'21 **EXP:** 4th YEAR

POSITION: TIGHT END

COLLEGE: WYOMING

HT: 6-4 WT: 245 DOB: 11-18-1993

HOMETOWN: BEAVERTON, ORE.

- Claimed by Jacksonville on 9/3/21

PRO

2021 (Jaguars)

- Placed on the Reserve/COVID-19 list on 12/28
- 12/26 at NYJ: Saw action on offense and special teams... Posted two receptions for 20 yards 12/19 vs. HOU: Saw action on offense and special teams
- 12/12 at TEN: Inactive
- 12/5 at LAR: Inactive

- 11/28 vs. ATL: Inactive
 11/21 vs. S.F.: Inactive
 11/14 at IND: Inactive
 11/7 vs. BUF: Inactive
 10/17 vs. MA: Saw orth
- 10/17 vs. MIA: Saw action at tight end
- 10/10 vs. TEN: Started at tight end and caught his first touchdown as a Jaguar on a 1-yard TD reception on fourth and goal
- 9/30 at CIN: Saw action at tight end and recorded one reception for 5 yards
- /26 vs. ARI: Started at tight end and recorded two catches for 15 yards in Jaquars debut
- 9/19 vs. DEN: Inactive
- 9/12 at HOU: Inactive

2020 (Seahawks)

- Played in 16 games (five starts) and hauled in 25 receptions for 209 yards and three touchdowns 11/08 at Buf: Recorded five receptions for 60 yards

2019 (Seahawks)

- Appeared in 11 games (three starts) and recorded 41 receptions for 349 yards and three touchdowns
- 12/22 Ari: Recorded a career-high 64 yards on five receptions

2018 (Patriots)

Saw action in eight games (one start) and hauled in four receptions for 52 yards

2017 (Patriots)

Played in 15 games (one start) and recorded four receptions for 42 yards

- Played in 30 games at Wyoming and caught 75 passes for 1,114 yards and 12 TDs As a senior, caught 32 passes for 515 yards and seven TDs Earned first-team all conference honors at Arizona Western Junior College

- Helped lead Mountain View (Bend, Ore.) High School to the 5A state championship as the team's quarterback during senior season, giving the city of Bend its first state title since 1940.
- Born in Bend, Ore.

			JACOB	HOLLISTER'	'S NFL REGUI	AR SEASON	RUSHING/	RECEIVING	S STATISTIC	S					
	RECEIVING RUSHING														
DATE	TEAM	GP	GS	NO.	YDS.	AVG.	LG	TD	NO.	YDS.	AVG.	LG	TD		
2017	Patriots	15	1	4	42	10.5	19	0	1	5	5.0	5	0		
2018	Patriots	8	1	4	52	13.0	23	0	0	0	0.0	0	0		
2019	Seahawks	11	3	41	349	8.5	22	3	0	0	0.0	0	0		
2020	Seahawks	16	5	25	209	8.4	20	3	0	0	0.0	0	0		
2021	Jaguars	6	2	6	41	6.8	11	1	0	0	0.0	0	0		
NFL TO	TALS	56	12	80	693	8.7	23	7	1	5	5.0	5	0		



			JACC	IB HOLLISTE	R'S NFL POS	STSEASON RI	USHING/RE	CEIVING S	STATISTICS						
	RECEIVING RUSHING														
DATE	TEAM	GP	GS	NO.	YDS.	AVG.	LG	TD	NO.	YDS.	AVG.	LG	TD		
2017	Patriots	1	0	1	0	0.0	0	0	0	0	0.0	0	0		
2018	Patriots	0	0	0	0	0.0	0	0	0	0	0.0	0	0		
2019	Seahawks	2	2	7	63	9.0	19	0	0	0	0.0	0	0		
2020	Seahawks	1	1	0	0	0.0	0	0	0	0	0.0	0	0		
NFL TO	TALS	4	3	8	63	7.9	19	0	0	0	0.0	0	0		

			JACOB I	IOLLISTER'S I	NFL REGUL <i>i</i>	AR SEASON	RETURN ST	ATISTICS				
			KICKOFF	RETURNS					PUNT RETU	RNS		
DATE	TEAM	RET.	YDS.	AVG.	LG	TD	NO.	FC	YDS.	AVG.	LG	TD
2017	Patriots	0	0	0.0	0	0	0	0	0	0.0	0	0
2018	Patriots	0	0	0.0	0	0	0	0	0	0.0	0	0
2019	Seahawks	0	0	0.0	0	0	0	0	0	0.0	0	0
2020	Seahawks	0	0	0.0	0	0	0	0	0	0.0	0	0
2021	Jaguars	0	0	0.0	0	0	0	0	0	0.0	0	0
NFL TO	TALS	0	0	0.0	0	0	0	0	0	0.0	0	0

			JACOI	B HOLLISTER'S	S NFL POST	SEASON R	ETURN STAT	ISTICS				
			KICKOFF	RETURNS					PUNT RETU	RNS		
DATE	TEAM	RET.	YDS.	AVG.	LG	TD	NO.	FC	YDS.	AVG.	LG	TD
2017	Patriots	0	0	0.0	0	0	0	0	0	0.0	0	0
2018	Patriots	0	0	0.0	0	0	0	0	0	0.0	0	0
2019	Seahawks	0	0	0.0	0	0	0	0	0	0.0	0	0
2020	Seahawks	0	0	0.0	0	0	0	0	0	0.0	0	0
NFL TO	TALS	0	0	0.0	0	0	0	0	0	0.0	0	0

SINGLE-GAME HIGHS: RUSHING/RECEIVING

Rush Attempts Rushing Yards Longest Runs	1 vs. Buffalo Bills, Dec 24, 2017 5 vs. Buffalo Bills, Dec 24, 2017 5 vs. Buffalo Bills, Dec 24, 2017	Receiving TDs	2 vs. Tampa Bay Buccaneers, Nov 03, 2019 1 vs. Los Angeles Rams, Dec 27, 2020 3 more at 1.
Receptions	8 at San Francisco 49ers, Nov 11, 2019 6 vs. Minnesota Vikings, Dec 02, 2019	All-Purpose Yards	64 vs. Arizona Cardinals, Dec 22, 2019 62 at San Francisco 49ers, Nov 11, 2019
Receiving Yards	64 vs. Arizona Cardinals, Dec 22, 2019 62 at San Francisco 49ers, Nov 11, 2019	Special Teams Tackles	1 vs. Los Angeles Rams, Dec 27, 2020 1 at Philadelphia Eagles, Nov 30, 2020
Longest Receptions	23 at Jacksonville Jaguars, Sep 16, 2018		9 more at 1.
	22 vs. Tampa Bay Buccaneers, Nov 03, 2019	Miscellaneous Tackles	1 vs. Arizona Cardinals, Dec 22, 2019
		Most TDs	2 vs. Tampa Bay Buccaneers, Nov 03, 2019
			1 vs. Tennessee Titans, Oct 10, 2021 4 more at 1.
		Receiving Average	12.8 vs. Arizona Cardinals, Dec 22, 2019
			12.0 at Buffalo Bills, Nov 08, 2020
	CINCLE CAME HIGHE D	OCTOPACON. DECENTING	

SINGLE-GAME HIGHS - POSTSEASON: RECEIVING

Receptions	5 at Green Bay Packers, Jan 12, 2020	Longest Receptions	19 at Green Bay Packers, Jan 12, 2020
Receiving Yards	2 at Philadelphia Eagles, Jan 05, 2020 47 at Green Bay Packers, Jan 12, 2020 16 at Philadelphia Eagles, Jan 05, 2020	All-Purpose Yards	11 at Green Bay Packers, Jan 12, 2020 47 at Green Bay Packers, Jan 12, 2020 16 at Philadelphia Eagles, Jan 05, 2020

				REC	EIVING				RU!	SHING				
DATE	OPPONENT	P/S	NO.	YDS.	AVG.	LG	TD	NO.	YDS.	AVG.	LG	TD	W/L	SCORE
09/12	at Texans						INACTIVE						L	21-37
09/19	Broncos						INACTIVE						L	13-23
09/26	Cardinals	S	2	15	7.5	9	0	0	0	0.0	0	0	L	19-31
09/30	at Bengals	Р	1	5	5.0	5	0	0	0	0.0	0	0	L	21-24
10/10	Titans	S	1	1	1.0	1t	1	0	0	0.0	0	0	L	19-37
10/17	Dolphins	Р	0	0	0.0	0	0	0	0	0.0	0	0	W	23-20
10/31	at Seahawks						INACTIVE						L	7-31
11/07	Bills						INACTIVE						W	9-6
11/14	at Colts						INACTIVE						L	17-23
11/21	49ers						INACTIVE						L	10-30
11/28	Falcons						INACTIVE						L	14-21
12/05	at Rams						INACTIVE						L	7-37
12/12	at Titans						INACTIVE						L	0-20
12/19	Texans	Р	0	0	0.0	0	0	0	0	0.0	0	0	L	16-30
12/26	at Jets	Р	2	20	10.0	11	0	0	0	0.0	0	0	L	21-26
2021 TO	OTALS	6-2	6	41	6.8	11	1	0	0	0.0	0	0	2-13	



2020 GAME-BY-GAME REGULAR-SEASON STATISTICS (SEAHAWKS)

				REC	EIVING				RUS	SHING				
DATE	OPPONENT	P/S	NO.	YDS.	AVG.	LG	TD	NO.	YDS.	AVG.	LG	TD	W/L	SCORE
09/13	at Falcons	Р	1	9	9.0	9	0	0	0	0.0	0	0	W	38-25
09/20	Patriots	Р	0	0	0.0	0	0	0	0	0.0	0	0	W	35-30
09/27	Cowboys	Р	1	1	1.0	1t	1	0	0	0.0	0	0	W	38-31
10/04	at Dolphins	Р	0	0	0.0	0	0	0	0	0.0	0	0	W	31-23
10/11	Vikings	Р	0	0	0.0	0	0	0	0	0.0	0	0	W	27-26
10/25	at Cardinals	Р	3	22	7.3	17	0	0	0	0.0	0	0	L	34-37+
11/01	49ers	Р	1	6	6.0	6	0	0	0	0.0	0	0	W	37-27
11/08	at Bills	S	5	60	12.0	19	0	0	0	0.0	0	0	L	34-44
11/15	at Rams	Р	1	6	6.0	6	0	0	0	0.0	0	0	L	16-23
11/19	Cardinals	Р	2	14	7.0	9	0	0	0	0.0	0	0	W	28-21
11/30	at Eagles	S	2	11	5.5	8	0	0	0	0.0	0	0	W	23-17
12/06	Giants	Р	3	20	6.7	10	0	0	0	0.0	0	0	L	12-17
12/13	Jets	Р	1	20	20.0	20	0	0	0	0.0	0	0	W	40-3
12/20	at Washington	S	2	17	8.5	10t	1	0	0	0.0	0	0	W	20-15
12/27	Rams	S	2	17	8.5	13t	1	0	0	0.0	0	0	W	20-9
01/03	at 49ers	S	1	6	6.0	6	0	0	0	0.0	0	0	W	26-23
2020 TO	OTALS	16-5	25	209	8.4	20	3	0	0	0.0	0	0	12-4	

^{+ -} Overtime

2020 GAME-BY-GAME POSTSEASON STATISTICS (SEAHAWKS)

				REC	EIVING				RU:	SHING				
DATE	OPPONENT	P/S	NO.	YDS.	AVG.	LG	TD	NO.	YDS.	AVG.	LG	TD	W/L	SCORE
01/09	Rams	S	0	0	0.0	0	0	0	0	0.0	0	0	L	20-30
2020 TO	OTALS	1-1	0	0	0.0	0	0	0	0	0.0	0	0	0-1	



MYLES JACK 44



@MylesJack

POSITION: LINEBACKER

HT: 6-1 WT: 255 DOB: 9-3-1995

COLLEGE: UCLA

HOMETOWN: SCOTTSDALE, ARIZ.

ACQ: D2-'16 **EXP:** 6th YEAR

KEY TRANSACTIONS

Originally drafted by Jacksonville in the second round (36th overall) of the 2016 draft utilizing a pick obtained from Baltimore for Jaguars' second (38th overall) and fifth (146th overall)-round choices

PRO

2021 (Jaguars)

- Placed on the Reserve/COVID-19 list on 12/26

- Voted a team captain for the 2021 season
 Named the Jaguars' 2021 Walter Payton Man of the Year nominee
 12/19 vs. HOU: Started at linebacker and tallied six tackles, becoming the ninth player in team history to record at least 500 career
- 12/12 at TEN: Started at linebacker and recorded 10 total tackles (six solo)
 12/5 at LAR: Started at linebacker and recorded seven total tackles (three solo)
- 11/28 vs. ATL: Started at linebacker and posted eight total tackles (four solo)
- /21 vs. S.F.: Started at linebacker and recorded a team-high 12 total tackles (five solo) /14 at IND: Started at linebacker and totaled four tackles and one QB hit
- 11/7 vs. BUF: Started at linebacker and finished the game with seven total tackles (five solo), including one tackle for loss, and one QB hit
- 10/31 at SEA: Returned to the starting lineup at linebacker after missing one game with a back injury... Led the team in tackles with nine (four solo), including one tackle for loss 10/10 vs. MIA: Inactive (back) 10/10 vs. TEN: Started at linebacker and recorded four total tackles (two solo)... Exited the game in the third quarter with a back injury 9/30 at CIN: Started at linebacker and tied a team-high with eight total tackles (two solo) 9/26 vs. ARI: Started at linebacker and recorded a team-high 10 total tackles (six solo)... It was the 14th time in his career that Jack

- recorded double-digit tackles
- 9/19 vs. DEN: Started at linebacker and finished the game tied for second on the team with six total tackles (three solo)... It was his 11th
- consecutive game with at least five total tackles

 9/12 at HOU: Started at linebacker and led the team with nine total tackles (six solo) and one tackle for loss

2020 (Jaguars)

- Started in all 14 games in which he appeared... Posted a career-best 118 tackles (72 solo), six tackles for loss, five passes defensed, 1.0 sack and one INT... Was one of five linebackers in the NFL with at least 115 tackles, two fumble recoveries and one INT on the season... Named team captain as voted on by his teammates
- 9/13 vs. IND: Started at linebacker and finished second on the team with 11 tackles... Tallied a second-quarter sack on QB Jacoby Brissett that stalled an Indianapolis drive at the Jacksonville 2-yard line

 10/4 at CIN: Started at linebacker and tallied four tackles and an INT in which he wrestled the ball from TE Drew Sample in the end zone
- 11/8 vs. HOU: Started at linebacker and led the team with 11 tackles, including one tackle for loss and also added one forced fumble and one pass defensed

2019 (Jaguars)

- Started in 11 games before being placed on the reserve/injured list on Dec. 5 with a knee injury... Finished the season with 66 tackles (42 solo), four passes defensed, three tackles for loss, one INT and a 0.5 sack
 10/6 at CAR: Started and tallied a team-leading nine tackles (three solo), two passes defensed and one tackle for loss
- 10/20 at CIN: Started at middle linebacker, amassing five tackles, two passes defensed and his second career INT

2018 (Jaguars)

- Started all 16 games for the second consecutive season and recorded his first career 100-plus tackle season... Played every snap on defense in 2018 (1,020 snaps) and was one of three players in the NFL to play 100 percent of his team's defensive snaps (DEN S Justin Simmons & PHI S Malcolm Jenkins)
- 9/9 at NYG: Led the team with 10 tackles (seven solo) and added an INT, which he returned 32 yards for a TD
- 12/6 at TEN: Started at middle linebacker and led the team with a season-high 13 tackles (eight solo), including 1.0 sack

2017 (Jaguars)

- Reguarly started at strongside linebacker and played all three linebacker positions throughout the course of the year 9/10 at HOU: Started at strongside linebacker and led the team with 14 tackles (eight solo), including one tackle for loss 1/21 at N.E.: Started in the AFC Championship game and recorded seven tackles (six solo) and one forced fumble, which he also recovered

2016 (Jaguars)

- Played in all 16 games making 10 starts during his rookie year... Totaled 22 tackles (16 solo)
 9/11 vs. G.B.: Played in 12 snaps on special teams in NFL and team debut
- 10/2 vs. IND: Earned his first career start and made four tackles (three solo) and one pass defensed

COLLEGE

Saw action on both sides of the ball in 29 career games and totaled 178 tackles (116 solo), 23 passes defensed, 15 tackles for a loss and two fumble recoveries defensively, while rushing 68 times for 387 yards and 11 TDs



- Started all 13 games at linebacker in 2014 and was second on the team with 88 tackles, eight for loss and seven passes defended, while rushing 28 times for 113 yards and three TDs Named Second-Team All-Pac 12 in 2014

 Named both Offensive and Defensive Freshman of the Year in the Pac-12 by the coaches after posting 75 tackles, 11 passes defensed and two INTs, while rushing for 267 yards and seven TDs on 38 attempts
 Finalist for the Paul Hornung Award as the nation's most versatile player in 2013

PERSONAL

A four-star recruit from Bellevue (Wash.) High School, according to both Scout.com and Rivals.com
Ranked as the nation's No. 4 outside linebacker and No. 1 in the west
Also played running back in high school for an offense that averaged more than 46 points per game his senior season
Selected to play in the U.S. Army All-American game, where he posted five tackles
Earned letters in track (three) and basketball (one)
In 2019, paid the electric bills for elderly residents in 31 homes around the Jacksonville community through a one-time donation to the Jacksonville Electric Authority

				M'	YLES	JACK	'S NF	L REG	ULAR	SEAS	ON DE	FENS	SIVE S	TATIS	HICK	3											
							TAC	KLES					NTERO	EPTI	ONS	;		0. F	UME	3			ST			MI:	SC
DATE	TEAM	GP	GS	TK	S	Α	TFL	YDS	SK	YDS	QBH	ОИ	YDS	LG	TD	PD	픾	FR	TD	YDS	TK	S	Α	FF	FR	S	Α
2016	Jaguars	16	10	22	16	6	1	1	0.5	0.0	2	0	0	0	0	2	0	0	0	0	2	2	0	0	0	0	0
2017	Jaguars	16	16	90	66	24	5	11	2.0	11.5	5	0	0	0	0	3	0	1	1	81	0	0	0	0	0	0	0
2018	Jaguars	16	16	107	75	32	1	11	2.5	15.0	4	1	32	32t	1	1	1	1	0	0	0	0	0	0	0	0	0
2019	Jaguars	11	11	66	42	24	3	13	0.5	4.0	2	1	14	14	0	4	0	0	0	0	0	0	0	0	0	0	0
2020	Jaguars	14	14	118	72	46	6	11	1.0	6.0	2	1	0	0	0	5	1	2	0	16	0	0	0	0	0	0	0
2021	Jaguars	14	14	97	56	41	3	5	0.0	0.0	2	0	0	0	0	0	0	0	0	0	0	0	0	0	0	0	0
NFL TO	TALS	87	81	500	327	173	19	52	6.5	36.5	17	3	46	32T	1	15	2	4	1	97	2	2	0	0	0	0	0

					MY	LES	JACI	('S NF	L PO	STSEA	SON DI	EFEN	SIVE S	TATI	STIC	2											
							TA	CKLE	S				NTERC	EPT	IONS	5		0. F	UMB	3			ST			MI:	SC
DATE	TEAM	GP	GS	TK	S	Α	TFL	YDS	SK	YDS	QBH	NO	YDS	LG	TD	PD	FF	FR	TD	YDS	TK	S	Α	FF	FR	S	Α
2017	Jaguars	3	3	19	16	3	2	8	1.0	7.0	2	1	0	0	0	3	1	1	0	0	0	0	0	0	0	0	0
NFL TO	TALS	3	3	19	16	3	2	8	1.0	7.0	2	1	0	0	0	3	1	1	0	0	0	0	0	0	0	0	0

SINGLE-GAME HIGHS: DEFENSIVE

Total Tackles	14 at Houston Texans, Sep 10, 2017	Tackles For Loss	1 vs. Buffalo Bills, Nov 07, 2021
	13 at Tennessee Titans, Dec 06, 2018		1 at Seattle Seahawks, Oct 31, 2021
Sacks	1.0 vs. Indianapolis Colts, Sep 13, 2020		17 more at 1.
	1.0 at Tennessee Titans, Dec 06, 2018	Interceptions	1 at Cincinnati Bengals, Oct 04, 2020
	3 more at 1.0.		1 at Cincinnati Bengals, Oct 20, 2019
Passes Defensed	2 at Cincinnati Bengals, Oct 20, 2019		1 more at 1.
	2 at Carolina Panthers, Oct 06, 2019	Interception Return Yards	32 at New York Giants, Sep 09, 2018
Forced Fumbles	1 vs. Houston Texans, Nov 08, 2020		14 at Cincinnati Bengals, Oct 20, 2019
	1 at Buffalo Bills, Nov 25, 2018	Special Teams Tackles	1 vs. Houston Texans, Nov 13, 2016
Fumble Recoveries	1 at Minnesota Vikings, Dec 06, 2020		1 at Chicago Bears, Oct 16, 2016
	1 at Green Bay Packers, Nov 15, 2020	Longest Opponent's Fumble Retur	n 81 at New York Jets, Oct 01, 2017
	2 more at 1.		16 at Green Bay Packers, Nov 15, 2020

SINGLE-GAME HIGHS - POSTSEASON: DEFENSIVE

4, 2010 Identes I of Loss	1 at Pittsburgh Steelers, Jan 14, 2018 1 vs. Buffalo Bills, Jan 07, 2018
8	1 at Pittsburgh Steelers, Jan 14, 2018
C	14, 2018 Tackles For Loss 018 Interceptions 8

Forced Fumbles

1 at New England Patriots, Jan 21, 2018

2021 GAME-BY-GAME REGULAR-SEASON STATISTICS (JAGUARS)

						TΑ	CKLES	S			IN	TERC	EPT	ONS	;		0. Fl	UMB	3		9	T			MIS	С		
DATE	OPPONENT	P/S	TK	S	Α	SK	YDS	TFL	YDS	QBH	МО	YDS	LG	TD	PD	FF	FR	TD	YDS	ΤK	S.	A F	F	₹R	S	Α	W/L	SCORE
09/12	at Texans	S	9	6	3	0.0	0.0	1	4	0	0	0	0	0	0	0	0	0	0	0	0	0	0	0	0	0	L	21-37
09/19	Broncos	S	6	3	3	0.0	0.0	0	0	0	0	0	0	0	0	0	0	0	0	0	0	0	0	0	0	0	L	13-23
09/26	Cardinals	S	10	6	4	0.0	0.0	0	0	0	0	0	0	0	0	0	0	0	0	0	0	0	0	0	0	0	L	19-31
09/30	at Bengals	S	7	2	5	0.0	0.0	0	0	0	0	0	0	0	0	0	0	0	0	0	0	0	0	0	0	0	L	21-24
10/10	Titans	S	4	2	2	0.0	0.0	0	0	0	0	0	0	0	0	0	0	0	0	0	0	0	0	0	0	0	L	19-37
10/17	Dolphins											IN	ACT	IVE													W	23-20
10/31	at Seahawks	S	8	5	3	0.0	0.0	1	0	0	0	0	0	0	0	0	0	0	0	0	0	0	0	0	0	0	L	7-31
11/07	Bills	S	7	5	2	0.0	0.0	1	1	1	0	0	0	0	0	0	0	0	0	0	0	0	0	0	0	0	W	9-6
11/14	at Colts	S	4	4	0	0.0	0.0	0	0	1	0	0	0	0	0	0	0	0	0	0	0	0	0	0	0	0	L	17-23
11/21	49ers	S	12	5	7	0.0	0.0	0	0	0	0	0	0	0	0	0	0	0	0	0	0	0	0	0	0	0	L	10-30
11/28	Falcons	S	8	4	4	0.0	0.0	0	0	0	0	0	0	0	0	0	0	0	0	0	0	0	0	0	0	0	L	14-21
12/05	at Rams	S	7	3	4	0.0	0.0	0	0	0	0	0	0	0	0	0	0	0	0	0	0	0	0	0	0	0	L	7-37
12/12	at Titans	S	9	6	3	0.0	0.0	0	0	0	0	0	0	0	0	0	0	0	0	0	0	0	0	0	0	0	L	0-20
12/19	Texans	S	6	5	1	0.0	0.0	0	0	0	0	0	0	0	0	0	0	0	0	0	0	0	0	0	0	0	L	16-30
12/26	at Jets									•	R	ESER\	/E/C	IIVO	D-19	7											L	21-26
2021 TO	TALS	13-13	97	56	41	0.0	0.0	3	5	2	0	0	0	0	0	0	0	0	0	0	0	0	0	0	0	0	2-13	

2020 GAME-BY-GAME REGULAR-SEASON STATISTICS (JAGUARS)

						TA	CKLES				ΙΝ	TERC	₽Π	ONS			0. FL	UME	3		Ş	Τ			MIS	С		
DATE	OPPONENT	P/S	TK	S	Α	SK	YDS	TFL	YDS	QBH	NO	YDS	LG	TD	PD	FF	FR	TD	YDS	TK	S.	ΑI	FF	FR	S	Α	W/L	SCORE
09/13	Colts	S	11	8	3	1.0	6.0	1	6	2	0	0	0	0	0	0	0	0	0	0	0	0	0	0	0	0	W	27-20
09/20	at Titans	S	11	5	6	0.0	0.0	0	0	0	0	0	0	0	1	0	0	0	0	0	0	0	0	0	0	0	L	30-33
09/24	Dolphins	S	11	7	4	0.0	0.0	0	0	0	0	0	0	0	0	0	0	0	0	0	0	0	0	0	0	0	L	13-31
10/04	at Bengals	S	4	3	1	0.0	0.0	0	0	0	1	0	0	0	1	0	0	0	0	0	0	0	0	0	0	0	L	25-33
10/11	at Texans											INA	CTI	VE													L	14-30
10/18	Lions	S	4	3	1	0.0	0.0	1	1	0	0	0	0	0	0	0	0	0	0	0	0	0	0	0	0	0	L	16-34
10/25	at Chargers											INA	CTI	VE													L	29-39
11/08	Texans	S	11	6	5	0.0	0.0	1	2	0	0	0	0	0	1	1	0	0	0	0	0	0	0	0	0	0	L	25-27
11/15	at Packers	S	8	3	5	0.0	0.0	0	0	0	0	0	0	0	0	0	1	0	16	0	0	0	0	0	0	0	L	20-24
11/22	Steelers	S	5	3	2	0.0	0.0	1	0	0	0	0	0	0	0	0	0	0	0	0	0	0	0	0	0	0	L	3-27
11/29	Browns	S	9	3	6	0.0	0.0	1	1	0	0	0	0	0	0	0	0	0	0	0	0	0	0	0	0	0	L	25-27
12/06	at Vikings	S	11	6	5	0.0	0.0	0	0	0	0	0	0	0	0	0	1	0	0	0	0	0	0	0	0	0	L	24-27+
12/13	Titans	S	10	7	3	0.0	0.0	1	1	0	0	0	0	0	0	0	0	0	0	0	0	0	0	0	0	0	L	10-31
12/20	at Ravens	S	10	7	3	0.0	0.0	0	0	0	0	0	0	0	1	0	0	0	0	0	0	0	0	0	0	0	L	14-40
12/27	Bears	S	8	6	2	0.0	0.0	0	0	0	0	0	0	0	0	0	0	0	0	0	0	0	0	0	0	0	L	17-41
01/03	at Colts	S	5	5	0	0.0	0.0	0	0	0	0	0	0	0	1	0	0	0	0	0	0	0	0	0	0	0	L	14-28
2020 TO	TALS	14-14	118	72	46	1.0	6.0	6	11	2	1	0	0	0	5	1	2	0	16	0	0	0	0	0	0	0	1-15	

^{+ -} Overtime

						TA	CKLES	S			ΙN	TERC	EPT	ONS		(0. F	UME	3			ST			MIS	C		
DATE	OPPONENT	P/S	TK	S	Α	SK	YDS	TFL	YDS	QBH	NO	YDS	LG	TD	PD	FF	FR	TD	YDS	TK	S	Α	FF	FR	S	Α	W/L	SCORE
09/08	Chiefs	S	2	2	0	0.0	0.0	0	0	0	0	0	0	0	0	0	0	0	0	0	0	0	0	0	0	0	L	26-40
09/15	at Texans	S	7	4	3	0.5	4.0	0	0	1	0	0	0	0	0	0	0	0	0	0	0	0	0	0	0	0	L	12-13
09/19	Titans	S	2	2	0	0.0	0.0	1	1	0	0	0	0	0	0	0	0	0	0	0	0	0	0	0	0	0	W	20-7
09/29	at Broncos	S	6	3	3	0.0	0.0	0	0	0	0	0	0	0	0	0	0	0	0	0	0	0	0	0	0	0	W	26-24
10/06	at Panthers	S	9	3	6	0.0	0.0	1	12	0	0	0	0	0	2	0	0	0	0	0	0	0	0	0	0	0	L	27-34
10/13	Saints	S	8	3	5	0.0	0.0	0	0	0	0	0	0	0	0	0	0	0	0	0	0	0	0	0	0	0	L	6-13
10/20	at Bengals	S	5	3	2	0.0	0.0	0	0	0	1	14	14	0	2	0	0	0	0	0	0	0	0	0	0	0	W	27-17
10/27	Jets	S	4	3	1	0.0	0.0	0	0	0	0	0	0	0	0	0	0	0	0	0	0	0	0	0	0	0	W	29-15
11/03	Texans	S	7	6	1	0.0	0.0	0	0	0	0	0	0	0	0	0	0	0	0	0	0	0	0	0	0	0	L	3-26
11/17	at Colts	S	9	7	2	0.0	0.0	0	0	1	0	0	0	0	0	0	0	0	0	0	0	0	0	0	0	0	L	13-33
11/24	at Titans	S	7	6	1	0.0	0.0	1	0	0	0	0	0	0	0	0	0	0	0	0	0	0	0	0	0	0	L	20-42
12/01	Buccaneers											IN	ACT	IVE													L	11-28
12/08	Chargers											DID I	TOP	PLA'	Υ												L	10-45
12/15	at Raiders											DID I	TOP	PLA'	Y												W	20-16
12/22	at Falcons										11	NJURE	ED R	ESEF	RVE												L	12-24
12/29	Colts										11	NJURE	D R	ESEF	RVE												W	38-20
2019 TO	TALS	11-11	66	42	24	0.5	4.0	3	13	2	1	14	14	0	4	0	0	0	0	0	0	0	0	0	0	0	6-10	

2018 GAME-BY-GAME REGULAR-SEASON STATISTICS (JAGUARS)

						TA	CKLES	;			11	NTERC	EPTI	ONS			0. Fl	JMB	}		S	T		М	SC		
DATE	OPPONENT	P/S	TK	S	Α	SK	YDS	TFL	YDS	QBH	NO	YDS	LG	TD	PD	FF	FR	TD	YDS	TK	S A	\ FF	FR	60	Α	W/L	SCORE
09/09	at Giants	S	10	7	3	0.0	0.0	0	0	0	1	32	32	1	1	0	0	0	0	0	0 () (0	C	0	W	20-15
09/16	Patriots	S	8	7	1	0.0	0.0	0	0	0	0	0	0	0	0	0	0	0	0	0	0 () (0	C	0	W	31-20
09/23	Titans	S	3	2	1	0.0	0.0	0	0	0	0	0	0	0	0	0	0	0	0	0	0 () (0	C	0	L	6-9
09/30	Jets	S	5	4	1	0.0	0.0	0	0	0	0	0	0	0	0	0	0	0	0	0	0 () (0	C	0	W	31-12
10/07	at Chiefs	S	10	5	5	0.0	0.0	0	0	0	0	0	0	0	0	0	0	0	0	0	0 () (0	C	0	L	14-30
10/14	at Cowboys	S	5	3	2	0.0	0.0	0	0	0	0	0	0	0	0	0	0	0	0	0	0 () (0	C	0	L	7-40
10/21	Texans	S	6	5	1	0.0	0.0	0	0	0	0	0	0	0	0	0	0	0	0	0	0 () (0	C	0	L	7-20
10/28	Eagles	S	5	2	3	1.0	11.0	1	11	1	0	0	0	0	0	0	0	0	0	0	0 () (0	C	0	L	18-24
11/11	at Colts	S	3	3	0	0.0	0.0	0	0	0	0	0	0	0	0	0	0	0	0	0	0 () (0	C	0	L	26-29
11/18	Steelers	S	1	1	0	0.0	0.0	0	0	0	0	0	0	0	0	0	0	0	0	0	0 () (0	C	0	L	16-20
11/25	at Bills	S	4	3	1	0.0	0.0	0	0	1	0	0	0	0	0	1	0	0	0	0	0 () (0	C	0	L	21-24
12/02	Colts	S	10	7	3	0.0	0.0	0	0	0	0	0	0	0	0	0	1	0	0	0	0 () (0	C	0	W	6-0
12/06	at Titans	S	13	8	5	1.0	0.0	0	0	1	0	0	0	0	0	0	0	0	0	0	0 () (0	C	0	L	9-30
12/16	Washington	S	6	5	1	0.0	0.0	0	0	0	0	0	0	0	0	0	0	0	0	0	0 () (0	C	0	L	13-16
12/23	at Dolphins	S	8	7	1	0.0	0.0	0	0	0	0	0	0	0	0	0	0	0	0	0	0 () (0	C	0	W	17-7
12/30	at Texans	S	10	6	4	0.5	4.0	0	0	1	0	0	0	0	0	0	0	0	0	0	0 () (0	C	0	L	3-20
2018 TO	OTALS	16-16	107	75	32	2.5	15.0	1	11	4	1	32	32T	1	1	1	1	0	0	0	0 (0	0	0	0	5-11	

2017 GAME-BY-GAME REGULAR-SEASON STATISTICS (JAGUARS)

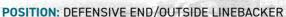
						TA	CKLES	;			IN	TERC	PΤ	ONS			0. Fl	JMB				ŝT			MIS	C		
DATE	OPPONENT	P/S	TK	S	Α	SK	YDS	TFL	YDS	QBH	NO	YDS	LG	TD	PD	FF	FR	TD	YDS	TK	S	Α	FF	FR	S	Α	W/L	SCORE
09/10	at Texans	S	14	8	6	0.0	0.0	1	1	0	0	0	0	0	0	0	0	0	0	0	0	0	0	0	0	0	W	29-7
09/17	Titans	S	6	5	1	1.0	4.0	1	4	1	0	0	0	0	0	0	0	0	0	0	0	0	0	0	0	0	L	16-37
09/24	Ravens	S	4	4	0	0.0	0.0	0	0	0	0	0	0	0	0	0	0	0	0	0	0	0	0	0	0	0	W	44-7
10/01	at Jets	S	9	8	1	0.0	0.0	1	4	1	0	0	0	0	0	0	1	1	81	0	0	0	0	0	0	0	L	20-23+
10/08	at Steelers	S	9	5	4	0.0	0.0	0	0	0	0	0	0	0	0	0	0	0	0	0	0	0	0	0	0	0	W	30-9
10/15	Rams	S	6	5	1	0.0	0.0	1	1	0	0	0	0	0	0	0	0	0	0	0	0	0	0	0	0	0	L	17-27
10/22	at Colts	S	8	4	4	1.0	7.5	0	0	2	0	0	0	0	1	0	0	0	0	0	0	0	0	0	0	0	W	27-0
11/05	Bengals	S	1	1	0	0.0	0.0	0	0	0	0	0	0	0	0	0	0	0	0	0	0	0	0	0	0	0	W	23-7
11/12	Chargers	S	9	8	1	0.0	0.0	1	1	0	0	0	0	0	0	0	0	0	0	0	0	0	0	0	0	0	W	20-17+
11/19	at Browns	S	2	1	1	0.0	0.0	0	0	0	0	0	0	0	1	0	0	0	0	0	0	0	0	0	0	0	W	19-7
11/26	at Cardinals	S	3	3	0	0.0	0.0	0	0	0	0	0	0	0	0	0	0	0	0	0	0	0	0	0	0	0	L	24-27
12/03	Colts	S	5	3	2	0.0	0.0	0	0	0	0	0	0	0	0	0	0	0	0	0	0	0	0	0	0	0	W	30-10
12/10	Seahawks	S	6	5	1	0.0	0.0	0	0	0	0	0	0	0	0	0	0	0	0	0	0	0	0	0	0	0	W	30-24
12/17	Texans	S	2	1	1	0.0	0.0	0	0	0	0	0	0	0	1	0	0	0	0	0	0	0	0	0	0	0	W	45-7
12/24	at 49ers	S	3	3	0	0.0	0.0	0	0	0	0	0	0	0	0	0	0	0	0	0	0	0	0	0	0	0	L	33-44
12/31	at Titans	S	3	2	1	0.0	0.0	0	0	1	0	0	0	0	0	0	0	0	0	0	0	0	0	0	0	0	L	10-15
2017 TO	TALS	16-16	90	66	24	2.0	11.5	5	11	5	0	0	0	0	3	0	1	1	81	0	0	0	0	0	0	0	10-6	

^{+ -} Overtime

						ΤA	CKLE	S			ΙN	TERC	EPTI	ONS			0. Fl	JMB				ST			MIS	C		
DATE	OPPONENT	P/S	TK	S	Α	SK	YDS	TFL	YDS	QBH	NO	YDS	LG	TD	PD	FF	FR	TD	YDS	TK	S	Α	FF	FR	S	Α	W/L	SCORE
09/11	Packers	Р	0	0	0	0.0	0.0	0	0	0	0	0	0	0	0	0	0	0	0	0	0	0	0	0	0	0	L	23-27
09/18	at Chargers	Р	2	2	0	0.0	0.0	0	0	0	0	0	0	0	0	0	0	0	0	0	0	0	0	0	0	0	L	14-38
09/25	Ravens	Р	0	0	0	0.0	0.0	0	0	0	0	0	0	0	0	0	0	0	0	0	0	0	0	0	0	0	L	17-19
10/02	Colts	S	4	3	1	0.0	0.0	0	0	0	0	0	0	0	1	0	0	0	0	0	0	0	0	0	0	0	W	30-27
10/16	at Bears	S	1	1	0	0.0	0.0	0	0	0	0	0	0	0	0	0	0	0	0	1	1	0	0	0	0	0	W	17-16
10/23	Raiders	S	1	1	0	0.0	0.0	0	0	0	0	0	0	0	0	0	0	0	0	0	0	0	0	0	0	0	L	16-33
10/27	at Titans	S	0	0	0	0.0	0.0	0	0	0	0	0	0	0	0	0	0	0	0	0	0	0	0	0	0	0	L	22-36
11/06	at Chiefs	S	1	1	0	0.0	0.0	0	0	0	0	0	0	0	0	0	0	0	0	0	0	0	0	0	0	0	L	14-19
11/13	Texans	S	2	2	0	0.0	0.0	0	0	1	0	0	0	0	0	0	0	0	0	1	1	0	0	0	0	0	L	21-24
11/20	at Lions	Р	3	2	1	0.0	0.0	1	1	0	0	0	0	0	0	0	0	0	0	0	0	0	0	0	0	0	L	19-26
11/27	at Bills	S	5	2	3	0.5	0.0	0	0	1	0	0	0	0	0	0	0	0	0	0	0	0	0	0	0	0	L	21-28
12/04	Broncos	S	1	1	0	0.0	0.0	0	0	0	0	0	0	0	0	0	0	0	0	0	0	0	0	0	0	0	L	10-20
12/11	Vikings	Р	1	0	1	0.0	0.0	0	0	0	0	0	0	0	0	0	0	0	0	0	0	0	0	0	0	0	L	16-25
12/18	at Texans	Р	1	1	0	0.0	0.0	0	0	0	0	0	0	0	0	0	0	0	0	0	0	0	0	0	0	0	L	20-21
12/24	Titans	S	0	0	0	0.0	0.0	0	0	0	0	0	0	0	0	0	0	0	0	0	0	0	0	0	0	0	W	38-17
01/01	at Colts	S	0	0	0	0.0	0.0	0	0	0	0	0	0	0	1	0	0	0	0	0	0	0	0	0	0	0	L	20-24
2016 TO	OTALS	16-10	22	16	6	0.5	0.0	1	1	2	0	0	0	0	2	0	0	0	0	2	2	0	0	0	0	0	3-13	



JAMIR JONES 40



HT: 6-3 WT: 255 DOB: 6-14-1998

COLLEGE: NOTRE DAME

HOMETOWN: ROCHESTER, N.Y.

ACQ: W (LAR)- '21 **EXP:** 1st YEAR



KEY TRANSACTIONS

Originally signed with Houston as an undrafted free agent on 4/27/20

Signed to Pittsburgh's active roster on 4/7/21 Claimed off of waivers by the Rams on 9/29/21 Claimed off of waivers by Jacksonvile from the L.A. Rams on 12/27/21

2021 (Steelers & Rams)

• Played in 13 games - 10 with the Los Angeles Rams and three with Pittsburgh

Played four seasons at the University of Notre Dame (2016-19)
Played in 55 games and recorded 50 tackles (27 solo), including 7.5 tackles for loss, and 4.5 sacks, two forced fumbles, one fumble recovery and one pass breakup

Played in 11 games for the Irish and established single-season career highs in tackles (26), tackles for loss (6.5), sacks (4.5), quarterback hits (four), forced fumbles (two) and fumble recoveries (one) as a senior in 2019

Logged a season-high four tackles and one sack versus Bowling Green (10/5)

Recorded a sack in four straight games against Virginia (9/28), Bowling Green (10/5), Southern California (10/12) and Michigan (10/26)

PERSONAL

As a senior, helped his team to a 13-0 record and 2015 New York State Public High School Athletic Association Class AA State Championship

Recorded 98 tackles, including 68 solo stops, 23.0 tackles for loss and 6.5 sacks, and 18 quarterback hurries, one interception, five passes defended, two forced fumbles and one fumble recovery on defense and caught 43 passes for 822 yards (19.1 avg.) and nine touchdowns as a tight end as a senior

Selected to participate in the 2016 Semper Fidelis All-American Bowl and was named to the 2015 New York State Sportswriters
Association Class AA First Team and the American Family Insurance ALL-USA New York Football Second Team

				١	AM	R٠	IIINI*	' NFL	REGL	LAR S	EASON	Def	ENSIV	: 81/	AIIS	IICS											
							T/	CKLE	S				NTERC	EPT	ONS	;		0. F	JMB				ST			MIS	C
DATE	TEAM	GP	GS	TK	S	Α	TFL	YDS	SK	YDS	QBH	NO	YDS	LG	TD	PD	FF	FR	TD	YDS	TK	S	Α	FF	FR	S	Α
2020	Texans	0	0	0	0	0	0	0	0.0	0.0	0	0	0	0	0	0	0	0	0	0	0	0	0	0	0	0	0
2021	Steelers	3	1	1	1	0	0	0	0.0	0.0	1	0	0	0	0	0	0	0	0	0	2	2	0	0	0	0	0
			·		·	Ċ	Ì	Nent f	rom i	Pittsbu	ırgh to	L.A.	Rams			·	·	·	·			·					
2021	Rams	10	0	3	1	2	0	0	0.0		1	0	0	0	0	0	0	0	0	0	2	2	0	0	0	0	0
2021	TOTAL	13	1	4	2	2	0	0	0.0	0.0	2	0	0	0	0	0	0	0	0	0	4	4	0	0	0	0	0
NFL TO	TALS	13	1	4	2	2	0	0	0.0	0.0	2	0	0	0	0	0	0	0	0	0	4	4	0	0	0	0	0
						-																					ī

SINGLE-GAME HIGHS: DEFENSIVE

Total Tackles Special Teams Tackles 1 vs. Las Vegas Raiders, Sep 19, 2021 1 vs. Cincinnati Bengals, Sep 26, 2021 1 vs. Las Vegas Raiders, Sep 19, 2021





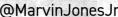
2021 GAME-BY-GAME REGULAR-SEASON STATISTICS (STEELERS/RAMS)

			TACKLES							INTERCEPTIONS					O. FUMB					ST				MIS	С			
DATE	OPPONENT	P/S	TK	S	Α	SK	YDS	TFL	YDS	QBH	NO	YDS	LG	TD	PD	FF	FR	TD	YDS	ΤK	S	Α	FF	FR	S	Α	W/L	SCORE
09/12	at Bills	Р	0	0	0	0.0	0.0	0	0	0	0	0	0	0	0	0	0	0	0	0	0	0	0	0	0	0	W	23-16
09/19	Raiders	Р	1	1	0	0.0	0.0	0	0	1	0	0	0	0	0	0	0	0	0	1	1	0	0	0	0	0	L	17-26
09/26	Bengals	S	0	0	0	0.0	0.0	0	0	0	0	0	0	0	0	0	0	0	0	1	1	0	0	0	0	0	L	10-24
			Went from Steelers to Rams.																									
10/03	Cardinals		ON INACTIVE LIST L 20-37															20-37										
10/07	at Seahawks	Р	0	0	0	0.0	0.0	0	0	0	0	0	0	0	0	0	0	0	0	0	0	0	0	0	0	0	W	26-17
10/17	at Giants	Р	1	0	1	0.0	0.0	0	0	1	0	0	0	0	0	0	0	0	0	1	1	0	0	0	0	0	W	38-11
10/24	Lions	Р	1	1	0	0.0	0.0	0	0	0	0	0	0	0	0	0	0	0	0	0	0	0	0	0	0	0	W	28-19
10/31	at Texans	Р	0	0	0	0.0	0.0	0	0	0	0	0	0	0	0	0	0	0	0	0	0	0	0	0	0	0	W	38-22
11/07	Titans	Р	0	0	0	0.0	0.0	0	0	0	0	0	0	0	0	0	0	0	0	1	1	0	0	0	0	0	L	16-28
11/15	at 49ers	Р	0	0	0	0.0	0.0	0	0	0	0	0	0	0	0	0	0	0	0	0	0	0	0	0	0	0	L	10-31
11/28	at Packers	Р	0	0	0	0.0	0.0	0	0	0	0	0	0	0	0	0	0	0	0	0	0	0	0	0	0	0	L	28-36
12/05	Jaguars	Р	1	0	1	0.0	0.0	0	0	0	0	0	0	0	0	0	0	0	0	0	0	0	0	0	0	0	W	37-7
12/13	at Cardinals	Р	0	0	0	0.0	0.0	0	0	0	0	0	0	0	0	0	0	0	0	0	0	0	0	0	0	0	W	30-23
12/21	Seahawks	Р	0	0	0	0.0	0.0	0	0	0	0	0	0	0	0	0	0	0	0	0	0	0	0	0	0	0	W	20-10
12/26	at Vikings									,		DIE	ON C	Γ PL	٩Y												W	30-23
2021 TOTALS		13-1	4	2	2	0.0	0.0	0	0	2	0	0	0	0	0	0	0	0	0	4	4	0	0	0	0	0	9-6	



MARVIN JONES JR. 11







@MarvinJonesJr



@marvinjonesir

HT: 6-2 WT: 199 DOB: 3-12-1990

COLLEGE: CALIFORNIA

POSITION: WIDE RECEIVER

HOMETOWN: LONG BEACH, CALIF.

ACQ: UFA (DET)-'21 EXP: 10th YEAR

KEY TRANSACTIONS

Originally drafted by Cincinnati in the fifth round (166th overall) of the 2012 draft

Signed by Detroit as an unrestricted free agent on 3/16/16

Signed with Jacksonville as an unrestricted free agent on 3/17/21

PRO

2021 (Jaguars)

Voted a team captain for the 2021 season

Jones has had a reception in 112 straight games, the sixth-longest active streak in the NFL 12/26 at NYJ: Started at wide receiver and posted team highs in both receptions (eight) and receiving yards (74) 12/19 vs. HOU: Started at wide receiver and caught two passes for 14 yards

12/12 at TEN: Started for the 100th time in his career and recorded six receptions for 70 yards

12/5 at LAR: Started at wide receiver and posted two receptions for 11 yards 11/28 vs. ATL: Started at wide receiver and caught four passes for 43 yards

11/21 vs. S.F.: Started at wide receiver and posted four receptions for 52 yards 11/14 at IND: Started at wide receiver and recorded two receptions for 35 yards

11/7 vs. BUF: Started at wide receiver and recorded three receptions for 21 yards
10/31 at SEA: Started at wide receiver and hauled in five receptions for 35 yards
10/17 vs. MIA: Hauled in seven receptions for a team-high 100 yards and one touchdown, marking the 13th 100-yard receiving game of his career
10/10 vs. TEN: Started at wide receiver and recorded one reception for 25 yards
9/30 at CIN: Saw action on offense and recorded three receptions for 24 yards

9/26 vs. ARI: Started at wide receiver and caught six passes for 62 yards... Jones joined Travis Kelce, Antonio Brown, Julio Jones, Jarvis Landry and DeAndre Hopkins as the only players in the NFL with an active streak of 100-or-more consecutive games with a reception 9/19 vs. DEN: Caught six passes for 55 yards, including a 25-yard TD on the team's opening drive 9/12 at HOU: Started at wide receiver and had five receptions for 77 yards and one TD in his Jaguars debut

2020 (Lions)

 Recorded three 100-yard performances, tying his single-season career high... Appeared in 16 games (all starts) and finished with 76 receptions for 978 yards (12.9 avg.) and nine touchdowns

1/15 at WAS: Recorded eight receptions for 96 yards (12.0 avg.) and one touchdown

12/6 at CHI: Produced the 10th 100-yard game of his carer with eight receptions for 116 yards (14.5 avg.) and a touchdown

1/3/21 vs. MIN: Registered eight receptions for 180 yards (22.5 avg.) and two touchdowns

2019 (Lions)

Finished the season with 62 receptions for 779 yards and nine touchdowns, tying for fourth in the NFL for receiving touchdowns, despite being placed on IR in Week 15

9/22 at PHI: Totaled six receptions for 101 yards (16.8 avg.), including the game-winning receiving touchdown

10/20 vs. MIN: Set a career-high with 10 receptions for 93 yards (9.3 avg.) and tied a career high and franchise high with four receiving touchdowns, including three in the first half... It marked his second career game with four receiving touchdowns, joining Jerry Rice and Sterling Sharpe as the only players in NFL history with multiple four receiving touchdown games since 1950

2018 (Lions)

Totaled 62 catches, 779 yards and nine touchdowns

10/28 vs. SEA: Recorded seven receptions for 117 yards (16.7 avg.) and two touchdowns

2017 (Lions)

Finished the year with 61 receptions, a career-high 1,101 yards and nine touchdowns

10/15 at NO: Hauled in six receptions for 96 yards and one touchdown

• 10/29 vs. PIT: Recorded 128 yards on six receptions and surpassed 3,000 career yards

2016 (Lions)

In his first season with Detroit, totaled 930 receiving yards on 55 receptions
9/18 vs. TEN: Recorded his second-career 100-yard receiving game by catching eight balls for 118 yards
9/25 GB: His 205 receiving yards set a new career single-game high, including a career long 73-yard TD reception

2015 (Bengals)

Rebounded from his season-ending injury in 2014 to start 13 of 16 games in his final season in Cincinnati

Finished the season with career highs in receptions (65) and receiving yards (816) and also tallied four touchdowns

2014 (Bengals)

Missed the first three games of the regular season with a foot injury
 Injured his ankle upon returning to practice in late September and was placed on Reserve/Injured for the remainder of the season

2013 (Bengals)



- Played in all 16 games (three starts) for the first time in his career, hauling in 51 receptions for 712 yards and a career-high 10 touchdowns
 10/27 vs. NYJ: Set a franchise record by racking up four touchdowns to go along with eight receptions for 122 yards

2012 (Bengals)

- As a rookie, appeared in 11 games with five starts and totaled 18 receptions for 201 yards and one touchdown
 Moved into a starting role during the season's final stretch, catching 10 passes for 110 yards over the final two games
 12/30 vs. BAL: Scored his first-career touchdown on an 11-yard pass from QB Andy Dalton

- Played four seasons (2008-11) at California, seeing action in 43 games and had all 38 of his starts in his last three seasons
 His 156 career receptions tied for seventh in school history, his 2,270 yards ranked sixth and his 13 receiving touchdowns tied for eighth

- This offseason, commemorated Juneteenth by performing Lift Ev'ry Voice and Sing at the historic Ritz Theatre in Jacksonville He began singing in his church choir at the age of three, and as he grew older, he was offered an opportunity to receive his own music deal
- Auditioned on American Idol in 2017 He and his wife, Jasymn, have five children together Marvin III, Mareon, Murrell, Mya and Marlo Majored in African American Studies at California

	MARVIN JONES JR.'S NFL REGULAR SEASON RUSHING/RECEIVING STATISTICS												
					REC	EIVING				RU:	SHING		
DATE	TEAM	GP	GS	NO.	YDS.	AVG.	LG	TD	NO.	YDS.	AVG.	LG	TD
2012	Bengals	11	5	18	201	11.2	23	1	3	47	15.7	37	0
2013	Bengals	16	3	51	712	14.0	45	10	8	65	8.1	34	0
2014	Bengals	0	0	0	0	0.0	0	0	0	0	0.0	0	0
2015	Bengals	16	13	65	816	12.6	47	4	5	33	6.6	30	0
2016	Lions	15	15	55	930	16.9	73t	4	1	3	3.0	3	0
2017	Lions	16	16	61	1,101	18.0	58	9	0	0	0.0	0	0
2018	Lions	9	9	35	508	14.5	39t	5	0	0	0.0	0	0
2019	Lions	13	11	62	779	12.6	47	9	2	0	0.0	4	0
2020	Lions	16	16	76	978	12.9	43t	9	0	0	0.0	0	0
2021	Jaguars	15	14	64	698	10.9	33	3	0	0	0.0	0	0
NFL TO	IFL TOTALS 127 102 487 6,723 13.8 73T 54 19 148 7.8 37 0												

	MARVIN JONES JR.'S NFL POSTSEASON RUSHING/RECEIVING STATISTICS												
					REC	EIVING				RU:	SHING		
DATE	TEAM	GP	GS	NO.	YDS.	AVG.	LG	TD	NO.	YDS.	AVG.	LG	TD
2012	Bengals	1	1	3	34	11.3	15	0	0	0	0.0	0	0
2013	Bengals	1	0	8	130	16.3	49	0	0	0	0.0	0	0
2015	Bengals	1	1	4	32	8.0	13	0	0	0	0.0	0	0
2016	Lions	1	1	4	81	20.3	30	0	0	0	0.0	0	0
NFL TO	TALS	4	3	19	277	14.6	49	0	0	0	0.0	0	0

	MARVIN JONES JR.'S NFL REGULAR SEASON RETURN STATISTICS											
			KICKOFF	RETURNS					PUNT RETU	RNS		
DATE	TEAM	RET.	YDS.	AVG.	LG	TD	NO.	FC	YDS.	AVG.	LG	TD
2012	Bengals	0	0	0.0	0	0	0	0	0	0.0	0	0
2013	Bengals	0	0	0.0	0	0	0	0	0	0.0	0	0
2014	Bengals	0	0	0.0	0	0	0	0	0	0.0	0	0
2015	Bengals	0	0	0.0	0	0	0	0	0	0.0	0	0
2016	Lions	0	0	0.0	0	0	0	0	0	0.0	0	0
2017	Lions	0	0	0.0	0	0	0	0	0	0.0	0	0
2018	Lions	0	0	0.0	0	0	0	0	0	0.0	0	0
2019	Lions	0	0	0.0	0	0	0	0	0	0.0	0	0
2020	Lions	0	0	0.0	0	0	0	0	0	0.0	0	0
2021	Jaguars	0	0	0.0	0	0	0	0	0	0.0	0	0
NFL TO	TALS	0	0	0.0	0	0	0	0	0	0.0	0	0

	MARVIN JONES JR.'S NFL POSTSEASON RETURN STATISTICS												
	KICKOFF RETURNS PUNT RETURNS												
DATE	TEAM	RET.	YDS.	AVG.	LG	TD	NO.	FC	YDS.	AVG.	LG	TD	
2012	Bengals	0	0	0.0	0	0	0	0	0	0.0	0	0	
2013	Bengals	0	0	0.0	0	0	0	0	0	0.0	0	0	
2015	Bengals	0	0	0.0	0	0	0	0	0	0.0	0	0	
2016	Lions	0	0	0.0	0	0	0	0	0	0.0	0	0	
NFL TO	TALS	0	0	0	0	0	0	0.0	0	0			

SINGLE-GAME HIGHS: RUSHING/RECEIVING

Rush Attempts 2 vs. Minnesota Vikings, Dec 22, 2013 Receiving TDs 1 vs. Dallas Cowboys, Nov 17, 2019 ...16 more at 1. **All-Purpose Yards**

Rushing Yards 37 vs. Dallas Cowboys, Dec 09, 2012 34 at Buffalo Bills, Oct 13, 2013

Longest Runs 37 vs. Dallas Cowboys, Dec 09, 2012 34 at Buffalo Bills, Oct 13, 2013

Receptions 10 at Tennessee Titans, Dec 20, 2020 10 vs. Minnesota Vikings, Oct 20, 2019

Receiving Yards 205 at Green Bay Packers, Sep 25, 2016 180 vs. Minnesota Vikings, Jan 03, 2021 **Longest Receptions** 73t at Green Bay Packers, Sep 25, 2016

58 vs. Chicago Bears, Dec 16, 2017

4 vs. Minnesota Vikings, Oct 20, 2019

4 vs. New York Jets, Oct 27, 2013 205 at Green Bay Packers, Sep 25, 2016 180 vs. Minnesota Vikings, Jan 03, 2021

2 vs. New England Patriots, Oct 06, 2013 1 at Buffalo Bills, Oct 13, 2013

...1 more at 1.

Miscellaneous Tackles 1 vs. Minnesota Vikings, Jan 03, 2021

1 at Washington, Nov 24, 2019

...9 more at 1.

Most TDs 4 vs. Minnesota Vikings, Oct 20, 2019 4 vs. New York Jets, Oct 27, 2013

Receiving Average 34.2 at Green Bay Packers, Sep 25, 2016 28.3 vs. Chicago Bears, Dec 16, 2017

SINGLE-GAME HIGHS - POSTSEASON: RECEIVING

Receptions 8 vs. Los Angeles Chargers, Jan 05, 2014

4 at Seattle Seahawks, Jan 07, 2017

...1 more at 4.

Receiving Yards

130 vs. Los Angeles Chargers, Jan 05, 2014

81 at Seattle Seahawks, Jan 07, 2017 49 vs. Los Angeles Chargers, Jan 05, 2014 Longest Receptions

30 at Seattle Seahawks, Jan 07, 2017

All-Purpose Yards

Special Teams Tackles

130 vs. Los Angeles Chargers, Jan 05, 2014 81 at Seattle Seahawks, Jan 07, 2017

Miscellaneous Tackles 1 vs. Los Angeles Chargers, Jan 05, 2014

100-YARD RECEIVING GAMES (13): REGULAR SEASON

DATE	TEAM	NO.	YDS.	AVG.	LG	TD
10/27/13	JETS	8	122	15.3	45	4
09/18/16	TITANS	8	118	14.8	47	0
09/25/16	at Packers	6	205	34.2	73t	2
10/29/17	STEELERS	6	128	21.3	43	0
11/06/17	at Packers	7	107	15.3	25t	2
11/23/17	VIKINGS	6	109	18.2	43t	2
10/28/18	SEAHAWKS	7	117	16.7	39t	2
09/22/19	at Eagles	6	101	16.8	27	1
11/03/19	at Raiders	8	126	15.8	47	1
12/06/20	at Bears	8	116	14.5	25t	1
12/20/20	at Titans	10	112	11.2	39	1
01/03/21	VIKINGS	8	180	22.5	43t	2
10/17/21	DOLPHINS	7	100	14.3	28t	1
		100-	YARD RECEIVING GAMES	(1): POSTSEASON		
DATE	TEAM	NO.	YDS.	AVG.	LG	TD
01/05/14	CHARGERS	8	130	16.3	49	0

	RECEIVING							RUSHING						
DATE	OPPONENT	P/S	NO.	YDS.	AVG.	LG	TD	NO.	YDS.	AVG.	LG	TD	W/L	SCORE
09/12	at Texans	S	5	77	15.4	33	1	0	0	0.0	0	0	L	21-37
09/19	Broncos	S	6	55	9.2	25t	1	0	0	0.0	0	0	L	13-23
09/26	Cardinals	S	6	62	10.3	14	0	0	0	0.0	0	0	L	19-31
09/30	at Bengals	Р	3	24	8.0	10	0	0	0	0.0	0	0	L	21-24
10/10	Titans	S	1	25	25.0	25	0	0	0	0.0	0	0	L	19-37
10/17	Dolphins	S	7	100	14.3	28t	1	0	0	0.0	0	0	W	23-20
10/31	at Seahawks	S	5	35	7.0	13	0	0	0	0.0	0	0	L	7-31
11/07	Bills	S	3	21	7.0	12	0	0	0	0.0	0	0	W	9-6
11/14	at Colts	S	2	35	17.5	23	0	0	0	0.0	0	0	L	17-23
11/21	49ers	S	4	52	13.0	22	0	0	0	0.0	0	0	L	10-30
11/28	Falcons	S	4	43	10.8	21	0	0	0	0.0	0	0	L	14-21
12/05	at Rams	S	2	11	5.5	6	0	0	0	0.0	0	0	L	7-37
12/12	at Titans	S	6	70	11.7	31	0	0	0	0.0	0	0	L	0-20
12/19	Texans	S	2	14	7.0	9	0	0	0	0.0	0	0	L	16-30
12/26	at Jets	S	8	74	9.3	19	0	0	0	0.0	0	0	L	21-26
2021 TO	OTALS	15-14	64	698	10.9	33	3	0	0	0.0	0	0	2-13	

2020 GAME-BY-GAME REGULAR-SEASON STATISTICS (LIONS)

				REC	EIVING				RUS	SHING			
DATE	OPPONENT	P/S	NO.	YDS.	AVG.	LG	TD	NO.	YDS.	AVG.	LG	TD V	//L SCORE
09/13	Bears	S	4	55	13.8	21	0	0	0	0.0	0	0	L 23-27
09/20	at Packers	S	4	23	5.8	8	1	0	0	0.0	0	0	L 21-42
09/27	at Cardinals	S	3	51	17.0	20	0	0	0	0.0	0	0	N 26-23
10/04	Saints	S	1	9	9.0	9	0	0	0	0.0	0	0	L 29-35
10/18	at Jaguars	S	2	8	4.0	6	0	0	0	0.0	0	0	N 34-16
10/25	at Falcons	S	5	80	16.0	23	0	0	0	0.0	0	0	N 23-22
11/01	Colts	S	3	39	13.0	25t	2	0	0	0.0	0	0	L 21-41
11/08	at Vikings	S	3	43	14.3	16	1	0	0	0.0	0	0	L 20-34
11/15	Washington	S	8	96	12.0	27t	1	0	0	0.0	0	0	N 30-27
11/22	at Panthers	S	4	51	12.8	21	0	0	0	0.0	0	0	L 0-20
11/26	Texans	S	6	48	8.0	16	0	0	0	0.0	0	0	L 25-41
12/06	at Bears	S	8	116	14.5	25t	1	0	0	0.0	0	0	N 34-30
12/13	Packers	S	4	48	12.0	23	0	0	0	0.0	0	0	L 24-31
12/20	at Titans	S	10	112	11.2	39	1	0	0	0.0	0	0	L 25-46
12/26	Buccaneers	S	3	19	6.3	11	0	0	0	0.0	0	0	L 7-47
01/03	Vikings	S	8	180	22.5	43t	2	0	0	0.0	0	0	L 35-37
2020 TO	OTALS	16-16	76	978	12.9	43T	9	0	0	0.0	0	0 5	·11



TREVOR LAWRENCE | 16





@Trevorlawrencee



@tlawrence16



KEY TRANSACTIONS

Originally drafted by Jacksonville in the first round (1st overall) in the 2021 draft

ACQ: D1-'21 EXP: R

POSITION: QUARTERBACK

COLLEGE: CLEMSON

HT: 6-6 WT: 220 DOB: 10-6-1999

HOMETOWN: CARTERSVILLE, GA.

2021 (Jaguars)

Voted a team captain for the 2021 season 12/26 at NYJ: Completed 26-of-39 passes for 280 yards and a 87.5 QB rating... Rushed six times for 37 yards 12/19 vs. HOU: Started at quarterback and completed 22-of-38 passes for 210 yards 12/12 at TEN: Started at quarterback and completed 24-of-40 passes for 221 yards 12/5 at LAR: Started at quarterback and completed 16-of-28 passes for 145 yards

11/28 vs. ATL: Completed 23-of-42 passes for 228 yards and a 7-yard TD to WR Tavon Austin in the third quarter... Lawrence also rushed 11/21 vs. S.F.: Started at quarterback and finished 16-of-25 for 158 yards... Completed a 2-point conversion to TE Dan Arnold
11/71 vs. BUF: Started at quarterback and finished 16-of-25 for 158 yards... Buf: Started at quarterback and finished 16-of-35 for 162 yards... Buf: Started at quarterback and finished 16-of-26 for 118 yards... Briefly left the game in the second quarter with an

ankle injury

10/31 at SEA: Started at quarterback and completed 32 passes on 54 attempts and one touchdown... His 32 completions set a new careerhigh and marked the first time Lawrence completed at least 30 passes in one game
10/17 vs. MIA: Became the first rookie quarterback in NFL history to win a game in London... Completed 25-of-41 passes for 319 yards

and one touchdown, marking the most passing yards by a Jaguars quarterback in their eight international games... With less than 2 minutes remaining in the fourth quarter, Lawrence completed all three of his passing attempts for 20 yards to set up the game-winning

10/10 vs. TEN: Completed 23-of-33 passes for 273 yards and one TD for a 92.1 passer rating and a 69.7 completion percentage... Also rushed for a 4-yard TD, which was his second consecutive week with a rushing TD... Joined Byron Leftwitch (2006) as the only quarterbacks in franchise history to rush for at least two TDs in the first five weeks of a season... With 12 minutes remaining in the fourth

quarter, Lawrence connected on a career-long 58 yard pass to WR Laviska Shenault Jr.

9/30 at CIN: Started at quarterback and completed 17 passes on 24 attempts for 204 yards and a 96.5 rating... Lawrence finished the night with eight carries for 36 yards and one touchdown... His 96.5 passer rating was the highest of his career and the fourth-highest passer rating on Thursday Night Football in franchise history

9/26 vs. ARI: Started at quarterback and completed 22 passes on 34 attempts... Went 6-of-6 for 57 yards on a drive at the end of the first half that culminated in a 12-yard TD throw to WR DJ Chark Jr... One of two rookie quarterbacks in franchise history to throw for at least

five TDs through the first throw to WR DJ Chark Jr... One of two rookle quarterbacks in franchise history to throw for at least five TDs through the first three weeks of a season 9/19 vs. DEN: Completed 14 passes on 33 attempts for 118 yards, 1 TD and 2 INTs... Lawrence became the first player in franchise history to throw at least four TDs in their first two career starts 9/12 at HOU: Finished his Jaguars and NFL debut 28-of-51 for 332 yards, 3 TDs and 3 INTs... Lawrence's 332 yards passing was the fourth-most by a rookie quarterback in their first start in NFL history... Lawrence is the only rookie in franchise history to throw for 300-plus yards and at least three TDs in a single game and is one of nine players in NFL history to throw for 300-plus yards and three TDs in their first career start

Started 36 of 40 games in 3 years at Clemson (2018-20)

His career 34-2 record as a starter is the third-best winning percentage by a starting quarterback with at least 30 career starts since

Division I split in 1978
Completed 758-of-1138 career passes (66.6 percent) for 10,098 yards with 90 touchdowns
Became the first quarterback in Atlantic Coast Conference history to win three ACC Championship games and was only the sixth quarterback in ACC history to record at least 10,000 career passing yards
One of only 19 players in Clemson history to be a three-time All-ACC Academic Team honoree
Holds Clemson career records in career winning percentage (.944), pass efficiency rating (164.3), yards per passing attempt (8.87) and tied for the most wins against Top 25 opponents (nine)

2020

Voted ACC Player of the Year, ACC Offensive Player of the Year and First-Team All-ACC honoree Became second Heisman award finalist in Clemson history

- Completed 231-of-334 passes with 24 touchdowns and five interceptions for a pass efficiency rating of 169.2... Also rushed 68 times for 203 yards with eight rushing touchdowns

 9/12 at Wake Forest: Completed 22-of-28 passes for 351 yards and a touchdown and also added two rushing touchdowns at Wake Forest,
- 12/5 at Virginia Tech: On a 17-yard sand multiple rushing touchdowns by a Clemson player since Tajh Boyd against NC State in 2012

 12/5 at Virginia Tech: On a 17-yard touchdown run in the first quarter, Lawrence joined Tajh Boyd (133), Lamar Jackson (119), Deshaun Watson (116) and Philip Rivers (112) as the only players in ACC history to be responsible for 100 career touchdowns (scored and/or

12/19 vs Notre Dame: Completed 22-of-36 passes for 322 yards and two touchdowns to help defeat the Fighting Irish, 34-10, en route to his third consectuive ACC Championship

2019

First-team All-ACC selection and second straight All-ACC Academic selection
Completed 268-of-407 passes for 3,665 yards with a career-high 36 touchdowns and eight interceptions in 842 snaps over 15 games (all starts)... Also posted 103 carries for 563 yards and a career-high nine rushing touchdowns
His 45 combined rushing and passing touchdowns tied Lamar Jackson for fifth-most in a season in ACC history
9/14 at Syracuse: Completed 22-of-39 passes for a career-high 395 yards with three passing touchdowns and a rushing touchdown to

earn ACC Co-Quarterback of the Week



- 11/30 at South Carolina: Completed 26-of-36 passes for 295 yards with three touchdowns and no interceptions while also rushing eight
- times for 66 yards to share team offensive player of the game honors ...Set a single-game school record with 18 consecutive completions 12/28 vs 0hio State: Earned Fiesta Bowl Offensive MVP honors after completing 18-of-33 passes for 259 yards and two touchdowns and leading Clemson with 16 carries for a career-high 107 yards and a touchdown

2018

- ACC Rookie of the Year, ACC Offensive Rookie of the Year, Second-Team All-ACC, AP ACC Newcomer of the Year and All-ACC Academic selection
- Completed 259-of-397 passes for 3,280 yards with 30 touchdowns and four interceptions, while also contributing 60 carries for 177 yards and a touchdown on the ground
- Set school freshman records in passing yards, passing touchdowns and wins as a starting quarterback, finished the season having thrown 169 consecutive pass attempts without an interception, breaking Cullen Harper's single-season school record of 143 in 2007 9/1 vs. Furman: Made his collegiate debut and completed 9-of-14 passes for 137 yards and three touchdowns 11/24 vs South Carolina: Earned school-record fifth ACC Rookie of the Week honor, completing 27-of-36 passes for a then-career-high 393

- yards with one touchdown 1/7 vs. Alabama: Earned Offensive MVP honors in the National Championship Game after completing 20-of-32 passes for 347 yards, three touchdowns and no interceptions, becoming the first freshman starting quarterback to lead his team to a national title since Oklahoma's Jamelle Holieway in 1985

- Lawrence is the first No. 1 overall selection in Jaguars history
 Married his longtime girlfriend, Marissa, on April 10, 2021 shortly before the 2021 NFL Draft
 One of 19 players in Clemson history to be a three-time All-ACC Academic Team honoree
- Brother Chase, 26, is an award-winning painter
- Started growing out his hair on a dare with three teammates during his freshman year of high school

	TREVOR LAWRENCE'S NFL REGULAR SEASON PASSING STATISTICS													
DATE	TEAM	GP	GS	ATT.	CMP.	PCT.	YDS	AVG.	TD	INT.	LG	SK	LST	RATE
2021	Jaguars	15	15	543	319	58.7	3,225	5.9	9	14	58	29	212	70.6
TOTALS	5	15	15	543	319	58.7	3,225	5.9	9	14	58	29	212	70.6

TREVOR LAWRENCE'S NFL REGULAR SEASON RUSHING STATISTICS												
DATE	TEAM	NO.	YDS.	AVG.	LG	TD						
2021	Jaguars	61	301	4.9	26	2						
TOTALS	TOTALS 61 301 4.9 26 2											

	TREVOR LAWRENCE'S NFL REGULAR SEASON PASSING/RUSHING STATISTICS																		
	PASSING RUSHING																		
DATE	TEAM	GP	GS	ATT.	CMP.	PCT.	YDS	AVG.	TD	INT.	LG	SK	LST	RATE	NO.	YDS.	AVG.	LG	TD
2021	Jaguars	15	15	543	319	58.7	3,225	5.9	9	14	58	29	212	70.6	61	301	4.9	26	2
TOTALS	OTALS 15 15 543 319 58.7 3,225 5.9 9 14 58 29 212 70.6 61 301 4.9 26 2																		

SINGLE-GAME HIGHS: QUARTERBACK

Pass Attempts	54 at Seattle Seahawks, Oct 31, 2021	Passer Rating	96.5 at Cincinnati Bengals, Sep 30, 2021
·	51 at Houston Texans, Sep 12, 2021	•	93.4 vs. Miami Dolphins, Oct 17, 2021
Pass Completions	32 at Seattle Seahawks, Oct 31, 2021	Rush Attempts	8 at Cincinnati Bengals, Sep 30, 2021
	28 at Houston Texans, Sep 12, 2021		7 vs. Tennessee Titans, Oct 10, 2021
Yards Passing	332 at Houston Texans, Sep 12, 2021	Rushing Yards	39 vs. Atlanta Falcons, Nov 28, 2021
	319 vs. Miami Dolphins, Oct 17, 2021		37 at New York Jets, Dec 26, 2021
TD Passes	3 at Houston Texans, Sep 12, 2021	Longest Runs	26 at New York Jets, Dec 26, 2021
	1 vs. Atlanta Falcons, Nov 28, 2021		12 at Indianapolis Colts, Nov 14, 2021
	5 more at 1.		1 more at 12.
Long Passes	58 vs. Tennessee Titans, Oct 10, 2021	Rushing TDs	1 vs. Tennessee Titans, Oct 10, 2021
	52 at Cincinnati Bengals, Sep 30, 2021		1 at Cincinnati Bengals, Sep 30, 2021
Completion Percentage	70.8 at Cincinnati Bengals, Sep 30, 2021	Rushing Average	4.5 at Cincinnati Bengals, Sep 30, 2021
	69.7 vs. Tennessee Titans, Oct 10, 2021		4.0 vs. Tennessee Titans, Oct 10, 2021

300-YARD PASSING GAMES (2): REGULAR SEASON

DATE	TEAM	NO.	YDS.	AVG.	LG	TD
09/12/21	at Texans	28	332	11.9	41 t	3
10/17/21	DOLPHINS	25	319	12.8	29	1



							PA	SSING							RUSHIN	NG.			
DATE	OPPONENT	P/S	ATT	CMP	YDS	PCT	Y/A	Y/C	TD	INT	LG	SK/YD	RATE	ATT	YDS	LG	TD	W/L	SCORE
09/12	at Texans	S	51	28	332	54.9	6.5	11.9	3	3	41t	1/13	70.1	1	-2	-2	0	L	21-37
09/19	Broncos	S	33	14	118	42.4	3.6	8.4	1	2	25t	1/4	37.2	2	21	11	0	L	13-23
09/26	Cardinals	S	34	22	219	64.7	6.4	10.0	1	2	25	3/17	68.1	6	27	10	0	L	19-31
09/30	at Bengals	S	24	17	204	70.8	8.5	12.0	0	0	52	1/2	96.5	8	36	11	1	L	21-24
10/10	Titans	S	33	23	273	69.7	8.3	11.9	1	1	58	2/17	92.1	7	28	8	1	L	19-37
10/17	Dolphins	S	41	25	319	61.0	7.8	12.8	1	0	29	2/7	93.4	2	11	12	0	W	23-20
10/31	at Seahawks	S	54	32	238	59.3	4.4	7.4	1	1	17	1/11	68.3	3	11	8	0	L	7-31
11/07	Bills	S	26	15	118	57.7	4.5	7.9	0	0	23	2/12	69.1	3	4	3	0	W	9-6
11/14	at Colts	S	35	16	162	45.7	4.6	10.1	0	0	24	3/10	59.5	5	33	12	0	L	17-23
11/21	49ers	S	25	16	158	64.0	6.3	9.9	0	0	22	3/12	81.8	3	23	10	0	L	10-30
11/28	Falcons	S	42	23	228	54.8	5.4	9.9	1	1	26	1/12	68.4	5	39	10	0	L	14-21
12/05	at Rams	S	28	16	145	57.1	5.2	9.1	0	0	28	2/9	71.3	4	10	9	0	L	7-37
12/12	at Titans	S	40	24	221	60.0	5.5	9.2	0	4	41	3/37	35.5	1	2	2	0	L	0-20
12/19	Texans	S	38	22	210	57.9	5.5	9.5	0	0	30	3/21	73.4	5	21	10	0	L	16-30
12/26	at Jets	S	39	26	280	66.7	7.2	10.8	0	0	25	1/28	87.6	6	37	26	0	L	21-26
2021 TO	TALS	15-15	543	319	3,225	58.7	5.9	10.1	9	14	58	29/212	70.6	61	301	26	2	2-13	



NEVIN LAWSON 2



nevin lawson

POSITION: CORNERBACK

HT: 5-10 WT: 190 DOB: 4-23-1991

COLLEGE: UTAH STATE

HOMETOWN: LAUDERHILL, FLA.

ACQ: FA- '21 **EXP:** 8th YEAR

KEY TRANSACTIONS

- Originally selected by Detroit in the fourth round (133rd overall) of the 2014 Draft
- Signed by Las Vegas as an unrestricted free agent on 3/20/19
 Re-signed by Las Vegas as an unrestricted free agent 3/23/21
 Signed by Jacksonville as a free agent on 9/22/21

PRO

2021 (Jaguars)

- 12/26 at NYJ: Saw action on defense and special teams and recorded two total tackles (one solo)... Also had one stop on special teams
- 12/19 vs. HOU: Inactive 12/12 at TEN: Saw action on defense and special teams
- 12/5 at LAR: Started at corneberack and posted seven solo tackles
- 11/28 vs. ATL: Started at cornerback and recorded six total tackles (three solo)
 11/21 vs. S.F.: Saw action on defense and special teams... Totaled three tackles... Replaced Shaquill Griffin at cornerback after Griffin left 11/2 vs. 3.F.. Saw action on defense and special teams... Folded the tackles... Replaced shaqdilt of him at corner back after of him to the game in the second quarter with a concussion

 11/14 at IND: Saw action on defense and special teams

 11/7 vs. BUF: Saw action on defense and special teams... Finished the game two total tackles (one solo) and one special teams tackle

 10/31 at SEA: Saw action on special teams

- 10/17 vs. MIA: Earned the first start of his Jaguars career and recorded the first INT of his career when he intercepted QB Tua Tagovailoa and returned it for 11 yards at the end of the third quarter.... Finished with four total tackles (three solo) and one pass defensed
- 10/10 vs. TEN: Saw action on defense and special teams
- 9/30 at CIN: Inactive
- 9/26 vs. ARI: Played eight snaps on special teams in Jaquars debut

2020 (Raiders)

- Appeared in 14 games with nine starts, totaling a career-high 60 tackles (47 solo)... Added 1.0 sack, four passes defensed, one forced fumble and one fumble recovery

 10/4 vs. BUF: Started at cornerback and recorded five tackles (four solo)
- 1/3/21 at DEN: Started at cornerback and posted a career-high nine total tackles (eight solo)

2019 (Raiders)

- Appeared in 11 games with five starts, recording 23 tackles (18 solo) and five passes defensed 11/17 vs. CIN: Made his first start at cornerback and recorded two tackles
- 12/22 at LAC: Registered three tackles and a single-game career-high four passes defensed

2018 (Lions)

- Started in 14-of-15 contests for the club, totaling 53 stops (43 solo), his first career sack and five passes defensed 11/18 vs. CAR: Tallied five tackles and one pass defensed
- 12/23 vs. MIN: Recorded five total tackles (three solo) and registered his first career sack

2017 (Lions)

- Totaled 43 tackles (37 solo) on the year, adding four passes defensed, one forced fumble and one fumble recovery returned for a TD
- 11/12 vs. CLE: Tallied three tackles, one forced fumble and one fumble recovery returned 44 yards for a TD

2016 (Lions)

- Started in all 16 contests for the first time of his career... Finished with 56 tackles (45 solo) and nine passes defensed... Also tallied one tackle on special teams
 9/18 vs. TEN: Posted three tackles and his first pass defensed of the season
- 12/4 at NO: Recorded a season high with seven tackles (six solo)
- 2015 (Lions)
 - Appeared in 15 contests and made nine starts... Combined for 41 tackles (37 solo) and seven passes defensed... Also notched five special teams tackles
 - 11/22 at KC: Made his first career start and set a then-career high with seven tackles (six solo), adding his first career pass defensed
 - 11/26 vs. PHI: Led the team with six tackles (four solo)

2014 (Lions)

- Played in two games in his rookie season, totaling one tackle... Was placed on the Reserve/Injured List ahead of Week 3 with a foot injury
 9/8 vs. NYG: Recorded one tackle as a rotational player on defense in his NFL debut

COLLEGE

Played four seasons (2010-13) at Utah State, appearing in 49 games and compiling 205 stops (143 solo), including 9.5 for loss, 2.0 sacks, six INTs including one returned for a TD, 34 passes defensed, two forced fumbles and one fumble recovery



2021 JACKSONVILLE JAGUARS WEEKLY RELEASE

- Concluded his career at Utah State by playing in all 14 games with 13 starts, earning his first-career first-team All-Mountain West selection after posting 57 tackles (33), four INTs and 13 passes defensed
 As a junior in 2012, earned second-team All-WAC honors after starting in all 13 games for the Aggies and finishing the season with 63 tackles (47), 2.0 sacks and 10 passes defensed
- Started 12-of-13 games in his sophomore campaign as the anchor of the secondary... Ranked fourth overall on the team with 73 tackles, adding 11 passes defensed and one INT
- Appeared in nine games with two starts as a true freshman, finishing the year with 12 tackles (seven), one INT, a half-sack and one pass

PERSONAL

- A two-year two-way starter at both cornerback and running back, as well as returning kickoffs and punts for Piper (Fla.) High School...
 Named second-team All-Broward County... Posted 68 tackles with three interceptions in eight games at cornerback for the Bengals
 Also a letterwinning sprinter in track & field
 One of three sons of Clive and Jennifer Lawson

				NEV	IN LA	WSC	IN'S N	NFL RI	EGUL	AR SE	ASON	DEFE	NSIVE	STA	TIST	ics											
							TAC	KLES				11	ITERC	EPT	ONS	3		0. F	UME	}			ŝΤ			MIS	C
DATE	TEAM	GP	GS	TK	S	Α	TFL	YDS	SK	YDS	QBH	ИО	YDS	LG	TD	PD	FF	FR	TD	YDS	TK	S	Α	FF	FR	S	Α
2014	Lions	2	0	1	1	0	0	0	0.0	0.0	0	0	0	0	0	0	0	0	0	0	0	0	0	0	0	0	0
2015	Lions	15	9	41	37	4	0	0	0.0	0.0	0	0	0	0	0	7	0	0	0	0	6	5	1	0	0	0	0
2016	Lions	16	16	56	45	11	0	0	0.0	0.0	0	0	0	0	0	9	0	0	0	0	1	1	0	0	0	0	0
2017	Lions	15	15	43	37	6	0	0	0.0	0.0	1	0	0	0	0	4	1	1	1	44	4	3	1	0	0	0	0
2018	Lions	15	14	53	43	10	3	10	1.0	6.0	1	0	0	0	0	5	0	0	0	0	0	0	0	0	0	0	0
2019	Raiders	11	5	23	19	4	2	3	0.0	0.0	1	0	0	0	0	5	0	0	0	0	1	1	0	0	0	0	0
2020	Raiders	14	9	60	47	13	1	1	1.0	0.0	1	0	0	0	0	4	2	1	0	0	1	0	1	0	0	0	0
2021	Raiders	0	0	0	0	0	0	0		0.0	0	0	0	0	0	0	0	0	0	0	0	0	0	0	0	0	0
							Went	from	Las \	Vegas	to Jac	kson	ville.														
2021	Jaguars	11	4	25	18	7	0	0	0.0	0.0	0	1	11	11	0	3	0	0	0	0	2	1	1	0	0	0	0
2021	TOTAL	11	4	25	18	7	0	0	0.0	0.0	0	1	11	11	0	3	0	0	0	0	2	1	1	0	0	0	0
NFL TO	TALS	99	72	302	247	55	6	14	2.0	6.0	4	1	11	11	0	37	3	2	1	44	15	11	4	0	0	0	0

					NEV	IN	LAWS	ON'S	NFL P	OSTSI	ASON		NSIVE	SIA	IISI	ICS											
							T/	ACKLE	S				NTERO	EPT	IONS	3		0. F	UMB	;			ST			MIS	SC
DATE	TEAM	GP	GS	TK	S	Α	TFL	YDS	SK	YDS	QBH	NO	YDS	LG	TD	PD	FF	FR	TD	YDS	TK	S	Α	FF	FR	S	Α
2016	Lions	1	1	7	5	2	0	0	0.0	0.0	0	0	0	0	0	0	0	0	0	0	0	0	0	0	0	0	0
NFL TO	TALS	1	1	7	5	2	0	0	0.0	0.0	0	0	0	0	0	0	0	0	0	0	0	0	0	0	0	0	0

SINGLE-GAME HIGHS: DEFENSIVE

Total Tackles	9 at Denver Broncos, Jan 03, 2021	Fumble Recoveries	1 vs. Denver Broncos, Nov 15, 2020
	8 vs. Jacksonville Jaguars, Dec 15, 2019		1 vs. Cleveland Browns, Nov 12, 2017
Sacks	1.0 at Kansas City Chiefs, Oct 11, 2020	Tackles For Loss	2 vs. Minnesota Vikings, Dec 23, 2018
	1.0 vs. Minnesota Vikings, Dec 23, 2018		1 at Kansas City Chiefs, Oct 11, 2020
Passes Defensed	4 at Los Angeles Chargers, Dec 22, 2019		3 more at 1.
	2 vs. Miami Dolphins, Oct 17, 2021	Interceptions	1 vs. Miami Dolphins, Oct 17, 2021
	4 more at 2.	Special Teams Tackles	3 at Seattle Seahawks, Oct 05, 2015
Forced Fumbles	1 vs. Denver Broncos, Nov 15, 2020	-	2 at Minnesota Vikings, Oct 01, 2017
	1 at Los Angeles Chargers, Nov 08, 2020		

SINGLE-GAME HIGHS - POSTSEASON: DEFENSIVE

Total Tackles 7 at Seattle Seahawks, Jan 07, 2017

...1 more at 1.

						T/	CKLE	S			IN'	TERC	EPTI	ONS). FU	JMB			S	Τ			MIS	С		
DATE	OPPONENT	P/S	TK	S	Α	SK	YDS	TFL	YDS	QBH	ИО	YDS	LG	TD	PD	FF	FR	TD	YDS	TK	S	A	FF I	FR	S	Α	W/L	SCORE
09/13	Ravens										RES	ERVE	/LE/	GUE	SU	SP.											W	33-27+
09/19	at Steelers										RES	ERVE	/LE/	GUE	SU	SP.											W	26-17
										W	ent fi	rom F	Raide	rs to	Jag	juar	5.											
09/26	Cardinals	Р	0	0	0	0.0	0.0	0	0	0	0	0	0	0	0	0	0	0	0	0	0	0	0	0	0	0	L	19-31
09/30	at Bengals											11	NACT	IVE													L	21-24
10/10	Titans	Р	0	0	0	0.0	0.0	0	0	0	0	0	0	0	0	0	0	0	0	0	0	0	0	0	0	0	L	19-37
10/17	Dolphins	S	5	3	2	0.0	0.0	0	0	0	1	11	11	0	2	0	0	0	0	0	0	0	0	0	0	0	W	23-20
10/31	at Seahawks	Р	0	0	0	0.0	0.0	0	0	0	0	0	0	0	0	0	0	0	0	0	0	0	0	0	0	0	L	7-31
11/07	Bills	Р	2	1	1	0.0	0.0	0	0	0	0	0	0	0	0	0	0	0	0	1	1	0	0	0	0	0	W	9-6
11/14	at Colts	Р	0	0	0	0.0	0.0	0	0	0	0	0	0	0	0	0	0	0	0	0	0	0	0	0	0	0	L	17-23
11/21	49ers	Р	3	3	0	0.0	0.0	0	0	0	0	0	0	0	0	0	0	0	0	0	0	0	0	0	0	0	L	10-30
11/28	Falcons	S	6	3	3	0.0	0.0	0	0	0	0	0	0	0	1	0	0	0	0	0	0	0	0	0	0	0	L	14-21
12/05	at Rams	S	7	7	0	0.0	0.0	0	0	0	0	0	0	0	0	0	0	0	0	0	0	0	0	0	0	0	L	7-37
12/12	at Titans	S	0	0	0	0.0	0.0	0	0	0	0	0	0	0	0	0	0	0	0	0	0	0	0	0	0	0	L	0-20
12/19	Texans											IN	NACT	IVE													L	16-30
12/26	at Jets	Р	2	1	1	0.0	0.0	0	0	0	0	0	0	0	0	0	0	0	0	1	0	1	0	0	0	0	L	21-26
2021 TO	TALS	11-4	25	18	7	0.0	0.0	0	0	0	1	11	11	0	3	0	0	0	0	2	1	1	0	0	0	0	4-11	





						TA	CKLE	S			INT	TERC	ΕPΤΙ	ONS			0. Fl	JME	3			ST			MIS	C		
DATE	OPPONENT	P/S	TK	S	Α	SK	YDS	TFL	YDS	QBH	NO '	YDS	LG	TD	PD	FF	FR	TD	YDS	TK	S	Α	FF	FR	S	Α	W/L	SCORE
09/13	at Panthers										RESE	RVE/	LEA	GUE	SU	SP.											W	34-30
09/21	Saints	Р	1	1	0	0.0	0.0	0	0	0	0	0	0	0	0	0	0	0	0	0	0	0	0	0	0	0	W	34-24
09/27	at Patriots	Р	4	3	1	0.0	0.0	0	0	0	0	0	0	0	0	0	0	0	0	0	0	0	0	0	0	0	L	20-36
10/04	Bills	S	5	4	1	0.0	0.0	0	0	0	0	0	0	0	0	0	0	0	0	0	0	0	0	0	0	0	L	23-30
10/11	at Chiefs	S	6	5	1	1.0	0.0	1	1	1	0	0	0	0	0	0	0	0	0	0	0	0	0	0	0	0	W	40-32
10/25	Buccaneers	S	6	5	1	0.0	0.0	0	0	0	0	0	0	0	1	0	0	0	0	0	0	0	0	0	0	0	L	20-45
11/01	at Browns	S	5	4	1	0.0	0.0	0	0	0	0	0	0	0	1	0	0	0	0	0	0	0	0	0	0	0	W	16-6
11/08	at Chargers	S	3	2	1	0.0	0.0	0	0	0	0	0	0	0	0	1	0	0	0	0	0	0	0	0	0	0	W	31-26
11/15	Broncos	S	1	1	0	0.0	0.0	0	0	0	0	0	0	0	1	1	1	0	0	0	0	0	0	0	0	0	W	37-12
11/22	Chiefs	S	6	5	1	0.0	0.0	0	0	0	0	0	0	0	0	0	0	0	0	1	0	1	0	0	0	0	L	31-35
11/29	at Falcons	Р	3	3	0	0.0	0.0	0	0	0	0	0	0	0	0	0	0	0	0	0	0	0	0	0	0	0	L	6-43
12/06	at Jets	Р	3	3	0	0.0	0.0	0	0	0	0	0	0	0	0	0	0	0	0	0	0	0	0	0	0	0	W	31-28
12/13	Colts	S	5	2	3	0.0	0.0	0	0	0	0	0	0	0	0	0	0	0	0	0	0	0	0	0	0	0	L	27-44
12/17	Chargers											IN.	ACT	IVE													L	27-30+
12/26	Dolphins	Р	3	1	2	0.0	0.0	0	0	0	0	0	0	0	1	0	0	0	0	0	0	0	0	0	0	0	L	25-26
01/03	at Broncos	S	9	8	1	0.0	0.0	0	0	0	0	0	0	0	0	0	0	0	0	0	0	0	0	0	0	0	W	32-31
2020 TC	TALS	14-9	60	47	13	1.0	0.0	1	1	1	0	0	0	0	4	2	1	0	0	1	0	1	0	0	0	0	8-8	

^{+ -} Overtime



BRANDON LINDER | 65



POSITION: OFFENSIVE LINEMAN HT: 6-6 WT: 315 DOB: 1-25-1992

COLLEGE: MIAMI (FLA.)

HOMETOWN: SOUTHWEST RANCHES, FLA.

ACQ: D3-'14 **EXP:** 8th YEAR



@BrandonLinder65



@brandonlinder65

KEY TRANSACTIONS

- Originally drafted by Jacksonville in the third round (93rd overall) of the 2014 draft
- Re-signed on 7/26/17

PRO

2021 (Jaguars)

- Placed on the Reserve/COVID-19 list on 12/27 Voted a team captain for the 2021 season
- Placed on injured reserve with a knee injury on 10/12... Activated from injured reserve on 11/27
 12/26 at NYJ: Started at center and played all 73 offensive snaps
 12/19 vs. HOU: Started at center and played all 70 offensive snaps
 12/12 at TEN: Inactive (back)

- 12/5 at LAR: Started at center... Left the game in the second quarter with a back injury
 10/21 vs. ATL: Returned from injured reserve... Started at center and played all 73 offensive snaps
 10/10 vs. TEN: Started at center and helped RB James Robinson rush for a career-high 149 yards... Left the game in the fourth quarter with a knee injury
- 9/30 at CIN: Started at center and played all 56 snaps on offense
 9/26 vs. ARI: Started at center and played all 68 snaps on offense... Helped the offense rush for 159 yards on 29 attempts
 9/19 vs. DEN: Started at center and played all 56 offensive snaps
 9/12 at HOU: Started at center and played all 74 offensive snaps

2020 (Jaguars)

• Started in nine games on the season before missing the rest of the season with an ankle injury and being placed on injured reserve on Dec. 16... Part of an offensive line that helped rookie RB James Robinson tally the most scrimmage yards (1,414), and the second-most rushing yards (1,070), by an undrafted rookie in NFL history... Named team captain for the fourth time as voted on by his teammates

2019 (Jaguars)

• Started all 16 games in which he appeared at center... Part of an offensive line that helped RB Leonard Fournette gain 1,674 yards from scrimmage... Fournette became the only Jaguars player since 2011 to post at least 1,500 scrimmage yards in a single season

2018 (Jaguars)

Selected as an offensive captain by his teammates for the 2018 season

2017 (Jaguars)

Selected as an offensive captain by his teammates for the 2017 season... Part of an offensive line that helped the team lead the league in rushing for the first time in franchise history and allowed a franchise-low 24 sacks

2016 (Jaguars)

Part of an offensive line that allowed its fewest sacks since 2007 (34)

2015 (Jaguars)

Placed on season-ending injured reserve because of surgery to repair a labral tear in his left shoulder after injury suffered in Week 3

2014 (Jaguars)

- Started 15 games at right guard as a rookie... Part of an offensive line that helped club finish sixth in the NFL in average per rush (4.5) **9/7 at PHI:** Started at right guard in his NFL debut, one of three Jaguars rookies to start on opening day (WR Marqise Lee, WR Allen
- Hurns)

COLLEGE

- Four-year starter and started 42 games (37 at right guard, two at left tackle, three at center)
 Finished career with 35 TD-resulting blocks and 275 key blocks/knockdowns
 As a senior, named team's Most Valuable Player after leading team with 90 percent grade for blocking consistency, 11 TD-resulting blocks and 84 knockdowns
- Majored in health education

PERSONAL

- Attended St. Thomas Aquinas High School in Ft. Lauderdale, Fla. Named U.S. Army All-American and was rated the third-best center in the country by Rivals.com
- Helped team compile a 28-1 record during his final two seasons and captured the Class 5A state title as a junior
- Has built a lasting relationship with the Ronald McDonald House Charities of Jacksonville, including sponsoring the annual family holiday
- An avid outdoorsman who enjoys hunting and fishing with his wife, Lauren
- Became 24th offensive lineman drafted by the Jaguars in franchise history
- First player from the University of Miami ever drafted by the Jaguars



				BRANDON LINDER'S NFL REGULAR SEASON STATISTICS
DATE	TEAM	GP	GS	
2014	Jaguars	15	15	
2015	Jaguars	3	3	
2016	Jaguars	14	14	
2017	Jaguars	13	13	
2018	Jaguars	9	9	
2019	Jaguars	16	16	
2020	Jaguars	9	9	
2021	Jaguars	10	10	
NFL TO	TALS	89	89	

				BRANDON LINDER'S NFL POSTSEASON STATISTICS
DATE	TEAM	GP	GS	
2017	Jaguars	3	3	
NFL TO	TALS	3	3	

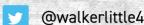
DATE	OPPONENT	P/S		W/L	SCORE
09/12	at Texans	S		L	21-37
09/19	Broncos	S		L	13-23
09/26	Cardinals	S		L	19-31
09/30	at Bengals	S		L	21-24
10/10	Titans	S		L	19-37
10/17	Dolphins		INJURED RESERVE	W	23-20
10/31	at Seahawks		INJURED RESERVE	L	7-31
11/07	Bills		INJURED RESERVE	W	9-6
11/14	at Colts		INJURED RESERVE	L	17-23
11/21	49ers		INJURED RESERVE - DESIGNATED FOR RETURN	L	10-30
11/28	Falcons	S		L	14-21
12/05	at Rams	S		L	7-37
12/12	at Titans		INACTIVE	L	0-20
12/19	Texans	S		L	16-30
12/26	at Jets	S		L	21-26
2021 TO	OTALS	9-9		2-13	

DATE	OPPONENT	P/S		W/L	SCORE
09/13	Colts	S		W	27-20
09/20	at Titans	S		L	30-33
09/24	Dolphins		INACTIVE	L	13-31
10/04	at Bengals		INACTIVE	L	25-33
10/11	at Texans	S		L	14-30
10/18	Lions	S		L	16-34
10/25	at Chargers	S		L	29-39
11/08	Texans	S		L	25-27
11/15	at Packers		INACTIVE	L	20-24
11/22	Steelers	S		L	3-27
11/29	Browns	S		L	25-27
12/06	at Vikings	S		L	24-27+
12/13	Titans		INACTIVE	L	10-31
12/20	at Ravens		INJURED RESERVE	L	14-40
12/27	Bears		INJURED RESERVE	L	17-41
01/03	at Colts		INJURED RESERVE	L	14-28
2020 TO	TALS	9-9		1-15	

^{+ -} Overtime



WALKER LITTLE 72





@walkerlittle45



walker little



POSITION: OFFENSIVE LINEMAN HT: 6-7 WT: 325 DOB: 4-1-1999 **COLLEGE: STANFORD**

HOMETOWN: HOUSTON, TEXAS

ACQ: D2-'21 EXP: R

KEY TRANSACTIONS

Originally drafted by Jacksonville in the second round (45th overall) in the 2021 draft

2021 (Jaguars)

- Little missed two games (ARI & CIN) after being placed on the Reserve/COVID-19 list on 9/20 12/26 at NYJ: Saw action on offense
- 12/19 vs. HOU: Replaced Cam Robinson at left tackle in the third quarter after Robinson left the game with a neck injury
- 12/12 at TEN: Did not play
- 12/5 at LAR: Saw action on speical teams
- 11/28 vs. ATL: Did not play
- 11/14 at IND: Did not play
 11/14 at IND: Did not play
 11/17 vs. BUF: Started at left tackle for the first time in his career and played all 61 offensive snaps... Replaced an injured Cam Robinson
 10/31 at SEA: Saw action on special teams
- 10/17 vs. MIA: Saw action on RB James Robinson's 1-yard touchdown run in the second quarter... Helped Robinson score a rushing TD in his fourth straight game 10/10 vs. TEN: Did not play 9/19 vs. DEN: Inactive

- 9/12 at HOU: Inactive

COLLEGE

- Started 13 games in 2018 and earned All-Pac 12 First Team honors as a sophomore in 2018 prior to missing the 2019 season (knee injury)
 Opted out of the 2020 season due to COVID-19
- Voted Pac-12 Freshman Co-Offensive Player of the year as well as All-Pac-12 honorable mention in 2017
- Helped Bryce Love set single-game school record with 301 rushing yards (vs. Arizona State) in third career start Stanford's first true freshman to start at left tackle since 2000 (Kirk Chambers)

PERSONAL

- Is one-quarter Jamaican from his maternal grandmother and has visited Jamaica throughout his high school and college years Led his high school (Episcopal) to a state title in 2014 Grandfather, Gene Little, played football at Rice and professionally for the New York Giants

- Uncle, Jack Little, played football at Texas A&M and professionally for the Baltimore Colts

				WALKER LITTLE'S NFL REGULAR SEASON STATISTICS
DATE	TEAM	GP	GS	
2021	Jaguars	7	1	
NFL TO	TALS	7	1	

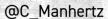
DATE	OPPONENT	P/S		W/L	SCORE
09/12	at Texans		INACTIVE	L	21-37
09/19	Broncos		INACTIVE	L	13-23
09/26	Cardinals		RESERVE/COVID-19	L	19-31
09/30	at Bengals		RESERVE/COVID-19	L	21-24
10/10	Titans		DID NOT PLAY (NON-INJURY)	L	19-37
10/17	Dolphins	Р		W	23-20
10/31	at Seahawks	Р		L	7-31
11/07	Bills	S		W	9-6
11/14	at Colts		DID NOT PLAY (NON-INJURY)	L	17-23
11/21	49ers	Р		L	10-30
11/28	Falcons		DID NOT PLAY (NON-INJURY)	L	14-21
12/05	at Rams	Р		L	7-37
12/12	at Titans		DID NOT PLAY (NON-INJURY)	L	0-20
12/19	Texans	Р		L	16-30
12/26	at Jets	Р		L	21-26
2021 TO	OTALS	7-1		2-13	





CHRIS MANHERTZ 84







@c manhertz



HT: 6-6 WT: 260 DOB: 4-10-1992

COLLEGE: CANISIUS HOMETOWN: BRONX, N.Y. ACQ: UFA (CAR)-'21

EXP: 6th YEAR

KEY TRANSACTIONS

- Signed as a free agent by Buffalo on 12/30/14
 Signed as a free agent by New Orleans on 8/24/15
 Signed to practice squad by New Orleans on 9/7/15
 Claimed off waivers by Carolina on 10/17/16

- Signed two-year contract with Carolina on 1/29/19 Signed as a free agent by Jacksonville on 3/17/21

PRO

2021 (Jaguars)

- Placed on the Reserve/COVID-19 list on 12/27
- 12/26 at NYJ: Saw action at tight end 12/19 vs. HOU: Saw action at tight end and caught one pass for 11 yards
- 12/12 at TEN: Saw action at tight end
- 12/12 at TEN: Saw action at tight end
 12/5 at LAR: Started at tight end
 11/28 vs. ATL: Started at tight end and posted one reception for 11 yards
 11/21 vs. S.F.: Saw action at tight end
 11/14 at IND: Started at tight end
 11/7 vs. BUF: Saw action on defense and recorded one reception for 9 yards
 10/13 vs. BUS Started at tight end
 10/13 vs. BUS Started at tight end

- 10/17 vs. MIA: Started at tight end and hauled in one catch for 11 yards 10/10 vs. TEN: Started at tight end and helped RB James Robinson rush for a career-high 149 yards
- 9/30 at CIN: Started at tight end and had one reception for 7 yards
- **/26 vs. ARI:** Started at tight end and helped the offense rush for 159 yards on 29 attempts
- 9/19 vs. DEN: Started at tight end and saw action on special teams
 9/12 at HOU: Started at tight end and recorded one reception for 22 yards and a touchdown... Manhertz caught QB Trevor Lawrence's first career passing touchdown with 5:05 remaining in the second quarter

2020 (Panthers)

- Played in all 16 games making 12 starts
- Finished the season with six receptions for 52 yards

2019 (Panthers)

Played in 15 games with six starts in 2019, primarily as a blocking tight end... Made one catch for 11 yards... Helped running back Christian McCaffrey rush for 1,387 yards, ranking third in the NFL

2018 (Panthers)

Recorded first NFL touchdown on a career-long 50-yard reception from RB Christian McCaffrey

2017 (Panthers)

 Saw action in all 16 games in 2017 with four starts before landing on injured reserve prior to the playoffs... Made two receptions for 17 vards

2016 (Saints & Panthers)

Played in four games for Carolina and an additional three games with two starts for New Orleans in 2016

COLLEGE

- Played basketball at Canisius
- Appeared in 116 games with 94 starts... Averaged 6.5 points and 6.8 rebounds per game... Finished career ranked fourth in school history with 789 rebounds
- Led the Golden Griffins in rebounding three consecutive seasons as sophomore (2011-12), junior (2012-13) and senior (2013-14)

PERSONA

- Attended Cardinal Spellman HS in the Bronx, N.Y.
- Majored in health and wellness at Canisius



			CHRIS	MANHERTZ	'S NFL REGU	LAR SEASON	RUSHING/	RECEIVING	STATISTIC	S			
					REC	EIVING				RU	SHING		
DATE	TEAM	GP	GS	NO.	YDS.	AVG.	LG	TD	NO.	YDS.	AVG.	LG	TD
2016	Saints	3	2	0	0	0.0	0	0	0	0	0.0	0	0
					Went from	New Orlean	s to Carolin	na.					
2016	Panthers	4	0	1	10	10.0	10	0	0	0	0.0	0	0
2016	TOTAL	7	2	1	10	10.0	10	0	0	0	0.0	0	0
2017	Panthers	16	4	2	17	8.5	11	0	0	0	0.0	0	0
2018	Panthers	16	4	2	52	26.0	50t	1	0	0	0.0	0	0
2019	Panthers	15	6	1	11	11.0	11	0	0	0	0.0	0	0
2020	Panthers	16	12	6	52	8.7	17	0	0	0	0.0	0	0
2021	Jaguars	15	9	6	71	11.8	22t	1	0	0	0.0	0	0
NFL TO	TALS	85	37	18	213	11.8	50T	2	0	0	0.0	0	0

			CHR	IS MANHER1	TZ'S NFL POS	STSEASON RI	USHING/RE	CEIVING S	STATISTICS				
					REC	EIVING				RU:	SHING		
DATE	TEAM	GP	GS	NO.	YDS.	AVG.	LG	TD	NO.	YDS.	AVG.	LG	TD
2017	Panthers	0	0	0	0	0.0	0	0	0	0	0.0	0	0
NFL TO	TALS	0	0	0	0	0.0	0	0	0	0	0.0	0	0

			CHRIS N	(ANHERTZ'S N	NFL REGULA	R SEASON	RETURN STA	ATISTICS				
			KICKOFF	RETURNS					PUNT RETU	RNS		
DATE	TEAM	RET.	YDS.	AVG.	LG	TD	NO.	FC	YDS.	AVG.	LG	TD
2016	Saints	0	0	0.0	0	0	0	0	0	0.0	0	0
				Went fr	om New Or	leans to Ca	rolina.					
2016	Panthers	0	0	0.0	0	0	0	0	0	0.0	0	0
2016	TOTAL	0	0	0.0	0	0	0	0	0	0.0	0	0
2017	Panthers	0	0	0.0	0	0	0	0	0	0.0	0	0
2018	Panthers	0	0	0.0	0	0	0	0	0	0.0	0	0
2019	Panthers	0	0	0.0	0	0	0	0	0	0.0	0	0
2020	Panthers	0	0	0.0	0	0	0	0	0	0.0	0	0
2021	Jaguars	0	0	0.0	0	0	0	0	0	0.0	0	0
NFL TO	TALS	0	0	0.0	0	0	0	0	0	0.0	0	0

	CHRIS MANHERIZ'S NFL PUSISEASUN RETURN STATISTICS											
	KICKOFF RETURNS PUNT RETURNS											
DATE	TEAM	RET.	YDS.	AVG.	LG	TD	NO.	FC	YDS.	AVG.	LG	TD
2017	Panthers	0	0	0.0	0	0	0	0	0	0.0	0	0
NFL TO	TALS	0	0	0.0	0	0	0	0	0	0.0	0	0

SINGLE-GAME HIGHS: RECEIVING

Receptions 1 at Houston Texans, Sep 12, 2021

1 at Minnesota Vikings, Nov 29, 2020

...11 more at 1.

Receiving Yards 50 vs. New Orleans Saints, Dec 17, 2018 22 at Houston Texans, Sep 12, 2021

Longest Receptions 50t vs. New Orleans Saints, Dec 17, 2018

22t at Houston Texans, Sep 12, 2021

Receiving TDs 1 at Houston Texans, Sep 12, 2021

1 vs. New Orleans Saints, Dec 17, 2018

All-Purpose Yards 50 vs. New Orleans Saints, Dec 17, 2018 22 at Houston Texans, Sep 12, 2021

Most TDs 1 at Houston Texans, Sep 12, 2021

TDs 1 at Houston Texans, Sep 12, 2021 1 vs. New Orleans Saints, Dec 17, 2018

				REC	EIVING				RUS	HING			
DATE	OPPONENT	P/S	NO.	YDS.	AVG.	LG	TD	NO.	YDS.	AVG.	LG	TD W/L	SCORE
09/12	at Texans	S	1	22	22.0	22t	1	0	0	0.0	0	0 L	21-37
09/19	Broncos	S	0	0	0.0	0	0	0	0	0.0	0	0 L	13-23
09/26	Cardinals	S	0	0	0.0	0	0	0	0	0.0	0	0 L	19-31
09/30	at Bengals	S	1	7	7.0	7	0	0	0	0.0	0	0 L	21-24
10/10	Titans	S	0	0	0.0	0	0	0	0	0.0	0	0 L	19-37
10/17	Dolphins	S	1	11	11.0	11	0	0	0	0.0	0	0 W	23-20
10/31	at Seahawks	Р	0	0	0.0	0	0	0	0	0.0	0	0 L	7-31
11/07	Bills	Р	1	9	9.0	9	0	0	0	0.0	0	0 W	9-6
11/14	at Colts	S	0	0	0.0	0	0	0	0	0.0	0	0 L	17-23
11/21	49ers	Р	0	0	0.0	0	0	0	0	0.0	0	0 L	10-30
11/28	Falcons	S	1	11	11.0	11	0	0	0	0.0	0	0 L	14-21
12/05	at Rams	S	0	0	0.0	0	0	0	0	0.0	0	0 L	7-37
12/12	at Titans	Р	0	0	0.0	0	0	0	0	0.0	0	0 L	0-20
12/19	Texans	Р	1	11	11.0	11	0	0	0	0.0	0	0 L	16-30
12/26	at Jets	Р	0	0	0.0	0	0	0	0	0.0	0	0 L	21-26
2021 TO	TALS	15-9	6	71	11.8	22T	1	0	0	0.0	0	0 2-13	



				REC	EIVING				RUS	HING				
DATE	OPPONENT	P/S	NO.	YDS.	AVG.	LG	TD	NO.	YDS.	AVG.	LG	TD	W/L	SCORE
09/13	Raiders	S	1	4	4.0	4	0	0	0	0.0	0	0	L	30-34
09/20	at Buccaneers	S	1	8	8.0	8	0	0	0	0.0	0	0	L	17-31
09/27	at Chargers	Р	0	0	0.0	0	0	0	0	0.0	0	0	W	21-16
10/04	Cardinals	S	1	17	17.0	17	0	0	0	0.0	0	0	W	31-21
10/11	at Falcons	Р	0	0	0.0	0	0	0	0	0.0	0	0	W	23-16
10/18	Bears	S	1	6	6.0	6	0	0	0	0.0	0	0	L	16-23
10/25	at Saints	S	0	0	0.0	0	0	0	0	0.0	0	0	L	24-27
10/29	Falcons	Р	1	6	6.0	6	0	0	0	0.0	0	0	L	17-25
11/08	at Chiefs	S	0	0	0.0	0	0	0	0	0.0	0	0	L	31-33
11/15	Buccaneers	Р	0	0	0.0	0	0	0	0	0.0	0	0	L	23-46
11/22	Lions	S	0	0	0.0	0	0	0	0	0.0	0	0	W	20-0
11/29	at Vikings	S	1	11	11.0	11	0	0	0	0.0	0	0	L	27-28
12/13	Broncos	S	0	0	0.0	0	0	0	0	0.0	0	0	L	27-32
12/19	at Packers	S	0	0	0.0	0	0	0	0	0.0	0	0	L	16-24
12/27	at Washington	S	0	0	0.0	0	0	0	0	0.0	0	0	W	20-13
01/03	Saints	S	0	0	0.0	0	0	0	0	0.0	0	0	L	7-33
2020 TO	OTALS	16-12	6	52	8.7	17	0	0	0	0.0	0	0	5-11	



ROSS MATISCIK 46



@rossmatiscik



@ross matiscik



HOMETOWN: MCKINNEY, TEXAS

ACQ: FA-'20 **EXP:** 2nd YEAR

COLLEGE: BAYLOR

KEY TRANSACTIONS

Originally signed by Jacksonville as a rookie free agent on 4/28/20

2021 (Jaguars)

- 12/26 at NYJ: Handled long snapping duties 12/19 vs. HOU: Handled long snapping duties 12/12 at TEN: Handled long snapping duties
- 12/5 at LAR: Handled long snapping duties
- 11/28 vs. ATL: Handled long snapping duties 11/21 vs. S.F.: Handled long snapping duties 11/14 at IND: Handled long snapping duties

- 11/7 vs. BUF: Handled long snapping duties... Had one special teams tackle
 10/31 at SEA: Handled long snapping duties
 10/17 vs. MIA: Handled long snapping duties
 10/17 vs. MIA: Handled long snapping duties, helping K Matthew Wright convert on the game-tying 54-yard and game-winning 53-yard field goals
 10/10 vs. TEN: Handled long snapping duties
 9/30 at CIN: Handled long snapping duties

- 9/26 vs. ARI: Handled long snapping duties
- 9/19 vs. DEN: Served as team's long snapper and recorded one special teams tackle on a punt return
- 9/12 at HOU: Served as team's long snapper

2020 (Jaguars)

- Handled the team's long snapping duties in all 16 games on the season
- 9/13 vs. IND: Served as the team's long snapper in NFL debut

COLLEGE

- Appeared in 52 games throughout his college career, seeing time as a longsnapper for punts and place kicks, while also appearing at linebacker
- Played in 14 games in 2019, snapping on all punts and kicks and made 13 tackles, including 1.0 sack Served as the team's longsnapper for all 13 games and made 11 tackles on defense in 2018 Played in 12 games as a sophomore in 2017 and totaled four tackles, one fumble recovery and one forced fumble

- Played in 12 games as a freshman and served as the primary long snapper

PERSONAL

- Attended McKinney Boyd (McKinney, Texas) High School and was a 2014 all-state selection at linebacker
- Father, Marty, played football at Bowling Green Brother, Paine, played football at Rice

			ROSS MATISCIK'S NFL REGULAR SEASON STATISTICS
DATE	TEAM	GP	
2020	Jaguars	16	
2021	Jaguars	15	
NFL TO	TALS	31	



ATE OPPONENT		W/L
9/12 at Texans	Р	L
9/19 Broncos	P	L
9/26 Cardinals	P	L
9/30 at Bengals	P	L
0/10 Titans	P	L
0/17 Dolphins	P	W
0/31 at Seahawks	P	L
1/07 Bills	P	W
1/14 at Colts	P	L
1/21 49ers	P	L
1/28 Falcons	P	L
2/05 at Rams	P	L
2/12 at Titans	P	L
2/19 Texans	P	L
2/26 at Jets	P	L
021 TOTALS	15	2-13

DATE OPPO	NENT	W/L	SC
09/13 Colts	Р	W	27
09/20 at Tita	ans P	L	30
09/24 Dolph	ins P	L	13
10/04 at Be	ngals P	L	25
10/11 at Tex	kans P	L	14
10/18 Lions	Р	L	16
10/25 at Ch	argers P	L	29
11/08 Texar	ns P	L	25
11/15 at Pa	ckers P	L	20
11/22 Steel	ers P	L	3-
11/29 Brow	ns P	L	25
12/06 at Vik	ings P	L	24-
12/13 Titans	P P	L	10-
12/20 at Ra	vens P	L	14
12/27 Bears	; P	L	17
01/03 at Co	ts P	L	14
2020 TOTALS	16	1-15	

^{+ -} Overtime



LERENTEE MCCRAY 55



POSITION: DEFENSIVE END/OUTSIDE LINEBACKER

HT: 6-3 WT: 250 DOB: 8-26-1990

COLLEGE: FLORIDA

HOMETOWN: OCALA, FLA.

ACQ: UFA (BUF)-'17

EXP: 7th YEAR



@Liiive 55



@liiive 55

KEY TRANSACTIONS

- Originally signed with Denver as an undrafted rookie on 4/27/13
- Signed with Green Bay as an unrestricted free agent on 4/18/16
 Traded by Green Bay to Buffalo for a 2018 draft pick on 8/30/16
 Signed by Jacksonville as an unrestricted free agent on 3/10/17

PRO

2021 (Jaguars)

- Placed on the Reserve/COVID-19 list on 12/27
 12/26 at NYJ: Inactive
 12/19 vs. HOU: Saw action on defense and special teams and recorded two special teams tackles
- 12/12 at TEN: Saw action on defense and special teams... Posted one total tackle
- 12/5 at LAR: Saw action on defense and special teams... Recorded one total tackle
- 11/28 vs. ATL: Saw action on defense and special teams... Posted one solo tackle
- 11/21 vs. S.F. Saw action on defense and special teams... Recorded one tackle for loss and one special teams tackle 11/14 at IND: Saw action on special teams

- 11/7 vs. BUF: Tied for a team-high with 16 special teams snaps
 10/31 at SEA: Saw action on special teams and tied a team high with 22 snaps... Recorded one special teams tackle
 10/17 vs. MIA: Saw action on defense and played a team-high 21 special teams snaps
 10/10 vs. TEN: Inactive (hamstring)

- 9/30 at CIN: Saw action on special teams and defense... Had one special teams tackle
- **26 vs. ARi:** Saw action on defense and had a team-high 26 special teams snaps
- 9/19 vs. DEN: Inactive (hamstring)
- 9/12 at HOU: Saw action on defense and special teams... Assisted on one tackle on defense

2020 (Jaguars)

. Opted out of the 2020 season

2019 (Jaguars)

- Saw action in nine games and compiled four tackles (three solo) prior to being placed on injured reserve on Oct. 29 with a hamstring
- injury 10/13 vs. N.O.: Saw action on defense and special teams, notching one defensive tackle and one tackle on special teams
- 11/3 vs. HOU: Saw action on defense and made one solo tackle

2018 (Jaguars)

- Selected as a special teams captain by his teammates for the 2018 season... Recorded seven special teams tackles, which was second most on the team
- 9/9 at NYG: Recorded two tackles (one solo), including 1.0 sack
- 12/16 vs. WAS: Saw action on special teams and partially blocked a punt
- 12/23 at MIA: Recorded two special teams tackles

2017 (Jaguars)

- Second on the team with nine special teams tackles... Added three tackles on defense, including 1.5 sacks
- 9/10 at HOU: Saw action at linebacker and recorded three tackles (one solo), 1.5 sacks and one tackle for a loss
- 11/5 vs. CIN: Recorded a solo special teams tackle and one pass defensed
- 11/19 at CLE: Recorded two special teams tackles (one solo) and saw action at linebacker

2016 (Bills)

Totaled 10 tackles (four solo), one forced fumble and five special teams tackles

Tallied 13 tackles (seven solo) and saw action in all three postseason games, including Super Bowl 50

2014 (Broncos)

Posted six tackles (four solo), one forced fumble and one pass defensed during his rookie season

• Spent the season on injured reserve with an ankle injury

- Appeared in 40 games with 25 starts and totaled 65 tackles (40 solo), including 12.5 tackles for loss and 4.5 sacks Helped the Gators win the 2008 BCS National Championship



PERSONAL

- Attended Dunnellon (Fla.) High School, where he played wide receiver and linebacker and totaled 118 tackles and 9.0 sacks during his senior season
- Took students back-to-school shopping in July 2019 in Jacksonville

				LER	ENTE	E M(CRA	Y'S NF	L RE	GULAR	SEAS	ON D	EFENS	SIVE	STAI	ISII	CS										
							TA	CKLES	S			11	NTERC	EPT	ONS	;		0. F	UME	}			ST			MI:	SC
DATE	TEAM	GP	GS	TK	S	Α	TFL	YDS	SK	YDS	QBH	NO	YDS	LG	TD	PD	FF	FR	TD	YDS	TK	S	Α	FF	FR	S	Α
2014	Broncos	13	0	6	4	2	0	0	1.0	11.0	2	0	0	0	0	1	1	0	0	0	0	0	0	0	0	0	0
2015	Broncos	11	0	13	7	6	1	2	0.5	2.5	1	0	0	0	0	0	0	0	0	0	2	2	0	0	0	0	0
2016	Bills	13	0	10	4	6	0	0	0.0	0.0	0	0	0	0	0	0	1	0	0	0	7	5	2	0	0	0	0
2017	Jaguars	13	0	3	1	2	1	6	1.5	7.0	3	0	0	0	0	1	0	0	0	0	9	6	3	0	0	0	0
2018	Jaguars	13	0	2	1	1	1	7	1.0	7.0	2	0	0	0	0	0	0	0	0	0	7	5	2	0	0	0	0
2019	Jaguars	9	0	4	3	1	0	0	0.0	0.0	0	0	0	0	0	0	0	0	0	0	1	0	1	0	0	0	0
2021	Jaguars	12	0	6	4	2	1	1	0.0	0.0	0	0	0	0	0	0	0	0	0	0	5	3	2	0	0	0	0
NFL TO	TALS	84	0	44	24	20	4	16	4.0	27.5	8	0	0	0	0	2	2	0	0	0	31	21	10	0	0	0	0

				(la	Κŀ	NTE	E MCC	CRAY'S	S NFL	POST	SEASO	N DE	FENSI	VE SI	Alls	XIII											
							T/	ACKLE	S				NTERO	EPT	ONS			0. F	UME	3			ST			MIS	SC
DATE	TEAM	GP	GS	TK	S	Α	TFL	YDS	SK	YDS	QBH	NO	YDS	LG	TD	PD	FF	FR	TD	YDS	TK	S	Α	FF	FR	S	Α
2014	Broncos	1	0	2	1	1	0	0	0.0	0.0	0	0	0	0	0	0	0	0	0	0	0	0	0	0	0	0	0
2015	Broncos	3	0	0	0	0	0	0	0.0	0.0	0	0	0	0	0	0	0	0	0	0	0	0	0	0	0	0	0
2017	Jaguars	3	0	0	0	0	0	0	0.0	0.0	0	0	0	0	0	0	0	0	0	0	3	0	3	0	0	0	0
NFL TO	TALS	7	0	2	1	1	0	0	0.0	0.0	0	0	0	0	0	0	0	0	0	0	3	0	3	0	0	0	0

SINGLE-GAME HIGHS: DEFENSIVE

Total Tackles	4 vs. New England Patriots, Oct 30, 2016	Forced Fumbles	1 at Los Angeles Rams, Oct 09, 2016
	4 at Indianapolis Colts, Nov 08, 2015		1 vs. Oakland Raiders, Dec 28, 2014
Sacks	1.5 at Houston Texans, Sep 10, 2017	Tackles For Loss	1 at New York Giants, Sep 09, 2018
	1.0 at New York Giants, Sep 09, 2018		1 at Houston Texans, Sep 10, 2017
	1 more at 1.0.		1 more at 1.
Passes Defensed	1 vs. Cincinnati Bengals, Nov 05, 2017	Special Teams Tackles	2 vs. Houston Texans, Dec 19, 2021
	1 vs. Buffalo Bills, Dec 07, 2014		2 at Houston Texans, Dec 30, 2018
			2 more at 2.

SINGLE-GAME HIGHS - POSTSEASON: DEFENSIVE

Total Tackles 2 vs. Indianapolis Colts, Jan 11, 2015 Special Teams Tackles 2 vs. Buffalo Bills, Jan 07, 2018 1 at New England Patriots, Jan 21, 2018

						T	ACKL	ES			١N	ITERC	EPTI	ONS			0. F	UMB	3			ST			MIS	С		
DATE	OPPONENT	P/S	TK	S	Α	SK	YDS	TFL	YDS	QBH	ИО	YDS	LG	TD	PD	FF	FR	TD	YDS	ΤK	S	Α	FF	FR	S	Α	W/L	SCORE
09/12	at Texans	Р	1	0	1	0.0	0.0	0	0	0	0	0	0	0	0	0	0	0	0	0	0	0	0	0	0	0	L	21-37
09/19	Broncos											I	NAC	TIVE													L	13-23
09/26	Cardinals	Р	0	0	0	0.0	0.0	0	0	0	0	0	0	0	0	0	0	0	0	0	0	0	0	0	0	0	L	19-31
09/30	at Bengals	Р	0	0	0	0.0	0.0	0	0	0	0	0	0	0	0	0	0	0	0	1	0	1	0	0	0	0	L	21-24
10/10	Titans											ı	NAC	TIVE													L	19-37
10/17	Dolphins	Р	0	0	0	0.0	0.0	0	0	0	0	0	0	0	0	0	0	0	0	0	0	0	0	0	0	0	W	23-20
10/31	at Seahawks	Р	0	0	0	0.0	0.0	0	0	0	0	0	0	0	0	0	0	0	0	1	0	1	0	0	0	0	L	7-31
11/07	Bills	Р	0	0	0	0.0	0.0	0	0	0	0	0	0	0	0	0	0	0	0	0	0	0	0	0	0	0	W	9-6
11/14	at Colts	Р	1	1	0	0.0	0.0	0	0	0	0	0	0	0	0	0	0	0	0	0	0	0	0	0	0	0	L	17-23
11/21	49ers	Р	1	1	0	0.0	0.0	1	1	0	0	0	0	0	0	0	0	0	0	1	1	0	0	0	0	0	L	10-30
11/28	Falcons	Р	1	1	0	0.0	0.0	0	0	0	0	0	0	0	0	0	0	0	0	0	0	0	0	0	0	0	L	14-21
12/05	at Rams	Р	1	1	0	0.0	0.0	0	0	0	0	0	0	0	0	0	0	0	0	0	0	0	0	0	0	0	L	7-37
12/12	at Titans	Р	1	0	1	0.0	0.0	0	0	0	0	0	0	0	0	0	0	0	0	0	0	0	0	0	0	0	L	0-20
12/19	Texans	Р	0	0	0	0.0	0.0	0	0	0	0	0	0	0	0	0	0	0	0	2	2	0	0	0	0	0	L	16-30
12/26	at Jets									,		ON II	NACT	IVE	LIST												L	21-26
2021 TO	OTALS	12-0	6	4	2	0.0	0.0	1	1	0	0	0	0	0	0	0	0	0	0	5	3	2	0	0	0	0	2-13	

						ACKL	ES			INT	RCE	PTIC	ONS	(0. FU	MB			S	T		MIS	C		
DATE	OPPONENT	P/S	TK	S A	SK	YDS	TFL	YDS	QBH	NO Y	DS L	_G]	TD PD	FF	FR	TD '	YDS	TK	S	A FF	FR	S	Α	W/L	SCORE
09/13	Colts										NOT C	ON R	OSTER											W	27-20
09/20	at Titans										NOT C	ON R	OSTER											L	30-33
09/24	Dolphins										NOT C	ON R	OSTER											L	13-31
10/04	at Bengals										NOT C	ON R	OSTER											L	25-33
10/11	at Texans										NOT C	ON R	OSTER											L	14-30
10/18	Lions										NOT C	ON R	OSTER											L	16-34
10/25	at Chargers										NOT C	ON R	OSTER											L	29-39
11/08	Texans										NOT C	ON R	OSTER											L	25-27
11/15	at Packers										NOT C	ON R	OSTER											L	20-24
11/22	Steelers										NOT C	ON R	OSTER											L	3-27
11/29	Browns										NOT C	ON R	OSTER											L	25-27
12/06	at Vikings										NOT C	ON R	OSTER											L	24-27+
12/13	Titans										NOT C	ON R	OSTER											L	10-31
12/20	at Ravens										NOT C	ON R	OSTER											L	14-40
12/27	Bears										NOT C	ON R	OSTER											L	17-41
01/03	at Colts										NOT C	ON R	OSTER											L	14-28
2020 TO	TALS		0	0 0	0.0	0.0	0	0	0	0	0	0	0 0	0	0	0	0	0	0 () (0	0	0	1-15	

^{+ -} Overtime



KC MCDERMOTT | 62



POSITION: OFFENSIVE LINEMAN HT: 6-5 | WT: 330 | DOB: 4-18-1996

COLLEGE: MIAMI (FLA.)

HOMETOWN: WELLINGTON, FLA.

ACQ: FA-'18 EXP: 3rd YEAR



@kcmcdermott52



@kcmcdermott52

KEY TRANSACTIONS

- Originally signed by Jacksonville as an undrafted rookie on 5/11/2018 Released by Jacksonville on 8/31/21
- Signed to Jacksonville's practice squad on 9/1/21

PRO

2021 (Jaguars)

- 12/26 at NYJ: Saw action on offense and special teams 12/19 vs. HOU: Saw action on special teams 12/12 at TEN: Did not play

- 12/5 at LAR: Inactive

- 11/28 vs. ATL: Inactive
 11/21 vs. S.F.: Saw action on special teams
 11/14 at IND: Saw action on special teams
 11/7 vs. BUF: Saw action on special teams
 10/31 at SEA: Signed to active roster and saw action on special teams
- 10/17 vs. MIA: Elevated from the practice squad and saw action on special teams

2020 (Jaguars)

• On the active roster for seven games and appeared in five conetsts playing primarily on special teams... Spent the season on Jacksonville's practice squad before being promoted to the 53-man active roster on Nov. 14

2019 (Jaguars)

• Spent the entire season on the reserved/injured list

2018 (Jaguars)

• Spent entire season as a member of the practice squad

- Appeared in 40 career games, starting in the final 34 games of his career, along the offensive line for the Hurricanes
 Earned All-ACC Third-Team honors as a senior in 2017

PERSONAL

- Attended Palm Beach Central (Wellington, Fla.) High School and was a first-team all-state selection as a junior and a 2014 All-American selection by 247 sports
- He and his wife, Madison, have one son, Kasen

	KC MCDERMOTT'S NFL REGULAR SEASON STATISTICS									
DATE	TEAM	GP	GS							
2018	Jaguars	0	0							
2019	Jaguars	0	0							
2020	Jaguars	7	0							
2021	Jaguars	7	0							
NFL TO	FL TOTALS 14 0		0							



DATE	OPPONENT	P/S		W/L	SCORE
09/12	at Texans		PRACTICE SQUAD	L	21-37
09/19	Broncos		PRACTICE SQUAD	L	13-23
09/26	Cardinals		PRACTICE SQUAD	L	19-31
09/30	at Bengals		PRACTICE SQUAD	L	21-24
10/10	Titans		PRACTICE SQUAD	L	19-37
10/17	Dolphins		PRACTICE SQUAD	W	23-20
10/31	at Seahawks	Р		L	7-31
11/07	Bills	Р		W	9-6
11/14	at Colts	Р		L	17-23
11/21	49ers	Р		L	10-30
11/28	Falcons		INACTIVE	L	14-21
12/05	at Rams		INACTIVE	L	7-37
12/12	at Titans		DID NOT PLAY (NON-INJURY)	L	0-20
12/19	Texans	Р		L	16-30
12/26	at Jets	Р		L	21-26
2021 T	OTAL C	6-N		2-13	

DATE	OPPONENT	P/S		W/L	SCORE
09/13	Colts		PRACTICE SQUAD	W	27-20
09/20	at Titans		PRACTICE SQUAD	L	30-33
09/24	Dolphins	Р		L	13-31
10/04	at Bengals	Р		L	25-33
10/11	at Texans		PRACTICE SQUAD	L	14-30
10/18	Lions		PRACTICE SQUAD	L	16-34
10/25	at Chargers		PRACTICE SQUAD	L	29-39
11/08	Texans		PRACTICE SQUAD	L	25-27
11/15	at Packers		DID NOT PLAY (NON-INJURY)	L	20-24
11/22	Steelers		INACTIVE	L	3-27
11/29	Browns		DID NOT PLAY	L	25-27
12/06	at Vikings	Р		L	24-27+
12/13	Titans		PRACTICE SQUAD	L	10-31
12/20	at Ravens		PRACTICE SQUAD	L	14-40
12/27	Bears	Р		L	17-41
01/03	at Colts	Р		L	14-28
2020 TO	OTALS	5-0		1-15	

^{+ -} Overtime



JAYDON MICKENS



JaydonMickens



imicky 19



COLLEGE: WASHINGTON

HOMETOWN: LOS ANGELES, CALIF.

ACQ: FA- '21 **EXP:** 4th YEAR

KEY TRANSACTIONS

- Originally signed by Oakland as a rookie free agent on 5/12/16 Signed to Jacksonville's practice squad on 10/21/17 Signed by Carolina on 7/24/19 Signed by Tampa Bay on 12/19/19 Signed by Jacksonville on 11/24/21

PRO

2021 (Buccaneers & Jaquars)

- 12/26 at NYJ: Saw action on offense and handled kickoff and punt return duties... Returned one punt for 4 yards and returned one kickoff 23 yards
- 12/19 vs. HOU: Handled kickoff and punt return duties... Returned three punts for 49 yards, including a 48-yard return... Returned two 12/12 at TEN: Returned one kickoff for 16 yards... Also saw action on offense
 12/12 at TEN: Returned one kickoff for 16 yards... Also saw action on offense
 12/5 at LAR: Saw action as a returner and on offense... Posted two receptions for 10 yards and one kick return for 24 yards
 11/28 vs. ATL: Handled kick and punt return duties... Returned three kicks for 74 yards (24.7 avg) and two punts for 29 yards (14.5 avg)

- Played in five games with Tampa Bay... Recorded eight punt returns for 54 yards and five kick returns for 129 yards

2020 (Buccaneers)

- Caught seven passes for 58 yards Finished the season with 340 kick return yards and 99 punt return yards Won Super Bowl LV with Tampa Bay

2019 (Buccaneers)

Played in one game

2018 (Jaguars)

Played in six games and recorded six kick returns for 149 yards and 12 punt returns for 59 yards

2017 (Raiders & Jaguars)

- Spent part of the 2017 season on the Raiders practice squad before signing with Jacksonville Posted six receptions for 77 yards (12.8 avg.) and two touchdowns in 10 games
- 11/5 vs. CIN: Returned threé punts for 82 yards, including a 63-yard touchdown return... Won Special Teams Player of the Week for his performance

COLLEGE

- Appeared in 53 games for Washington catching 203 receptions for 2,187 yards
- No. 2 on UW's career receptions list (203)
- No. 5 on UW's career receiving yards list (2,187)

PERSONAL

- Earned first-team All-City as a running back in 2011 at Dorsey High School
- Played quarterback, running back and wide receiver during his career at Dorsey
 Ranked the No. 11 "athlete" recruit in the nation, the No. 26 overall prospect in California and the No. 142 overall recruit in the country by rivals.com

			JAYDO	IN MICKENS	' NFL REGUL	AR SEASON I	RUSHING/I	RECEIVING	STATISTICS	3			
					REC	EIVING				RU:	SHING		
DATE	TEAM	GP	GS	NO.	YDS.	AVG.	LG	TD	NO.	YDS.	AVG.	LG	TD
2017	Raiders	0	0	0	0	0.0	0	0	0	0	0.0	0	0
					Went from	Oakland to	Jacksonvil	le.					
2017	Jaguars	10	0	6	77	12.8	41	2	0	0	0.0	0	0
2017	TOTAL	10	0	6	77	12.8	41	2	0	0	0.0	0	0
2018	Jaguars	6	0	0	0	0.0	0	0	0	0	0.0	0	0
2019	Buccaneers	1	0	0	0	0.0	0	0	0	0	0.0	0	0
2020	Buccaneers	10	0	7	58	8.3	11	0	0	0	0.0	0	0
2021	Buccaneers	5	0	0	0	0.0	0	0	0	0	0.0	0	0
			'		Went from 1	Tampa Bay to	Jacksonv	rille.					
2021	Jaguars	4	0	2	10	5.0	12	0	0	0	0.0	0	0
2021	TOTAL	9	0	2	10	5.0	12	0	0	0	0.0	0	0
NFL TO	TALS	36	0	15	145	9.7	41	2	0	0	0.0	0	0



	JAYDON MICKENS' NFL POSTSEASON RUSHING/RECEIVING STATISTICS													
						RU:	SHING							
DATE	TEAM	GP	GS	NO.	YDS.	AVG.	LG	TD	NO.	YDS.	AVG.	LG	TD	
2017	Jaguars	2	0	0	0	0.0	0	0	0	0	0.0	0	0	
2020	Buccaneers	4	0	0	0	0.0	0	0	0	0	0.0	0	0	
NFL TO	L TOTALS 6 0 0				0	0.0	0	0	0	0	0.0	0	0	

			JAYDOI	N MICKENS' N	FL REGULA	R SEASON I	RETURN STA	TISTICS				
			KICKOFF	RETURNS					PUNT RETU	RNS		
DATE	TEAM	RET.	YDS.	AVG.	LG	TD	NO.	FC	YDS.	AVG.	LG	TD
2017	Raiders	0	0	0.0	0	0	0	0	0	0.0	0	0
				Went fr	om Oaklan	d to Jackso	nville.					
2017	Jaguars	2	20	10.0	20	0	27	19	287	10.6	72	1
2017	TOTAL	2	20	10.0	20	0	27	19	287	10.6	72	1
2018	Jaguars	6	149	24.8	31	0	12	2	59	4.9	16	0
2019	Buccaneers	0	0	0.0	0	0	0	2	0	0.0	0	0
2020	Buccaneers	14	340	24.3	34	0	16	12	99	6.2	14	0
2021	Buccaneers	5	129	25.8	41	0	8	2	54	6.8	14	0
				Went fro	m Tampa B	ay to Jacks	sonville.					
2021	Jaguars	8	173	21.6	29	0	6	8	82	13.7	48	0
2021	TOTAL	13	302	23.2	41	0	14	10	136	9.7	48	0
NFL TO	TALS	35	811	23.2	41	0	69	45	581	8.4	72	1

	JAYDON MICKENS' NFL POSTSEASON RETURN STATISTICS												
			KICKOFF	RETURNS				PUNT RETU	RNS				
DATE	TEAM	RET.	YDS.	AVG.	LG	TD	NO.	FC	YDS.	AVG.	LG	TD	
2017	Jaguars	0	0	0.0	0	0	1	3	0	0.0	0	0	
2020	Buccaneers	10	222	22.2	43	0	5	2	39	7.8	13	0	
NFL TO	TALS	10	222	22.2	43	0	6	5	39	6.5	13	0	

SINGLE-GAME HIGHS: RUSHING/RECEIVING

Receptions	5 at New York Giants, Nov 02, 2020 4 vs. Houston Texans, Dec 17, 2017	Longest Punt Return	72 at Jacksonville Jaguars, Dec 10, 2017 63t vs. Cincinnati Bengals, Nov 05, 2017
Receiving Yards	61 vs. Houston Texans, Dec 17, 2017 36 at New York Giants, Nov 02, 2020	Punt Returns	7 vs. Los Angeles Chargers, Nov 12, 2017 5 vs. Houston Texans, Dec 17, 2017
Longest Receptions	41 vs. Houston Texans, Dec 17, 2017 14t vs. Houston Texans, Dec 17, 2017	Punt Return TDs Special Teams Tackles	1 at Jacksonville Jaguars, Nov 05, 2017 2 at Jacksonville Jaguars, Nov 05, 2017
Receiving TDs All-Purpose Yards	2 at Jacksonville Jaguars, Dec 17, 2017 115 at New York Giants, Nov 02, 2020		1 vs. Atlanta Falcons, Jan 03, 2021 2 more at 1.
Kickoff Returns	113 vs. Dallas Cowboys, Sep 09, 2021 4 at Las Vegas Raiders, Oct 25, 2020	Miscellaneous Tackles Most TDs	1 at San Francisco 49ers, Dec 24, 2017 2 at Jacksonville Jaguars, Dec 17, 2017
	3 at Jacksonville Jaguars, Nov 28, 20212 more at 3.	Receiving Average	1 at Jacksonville Jaguars, Nov 05, 2017 15.3 vs. Houston Texans, Dec 17, 2017
Kickoff Return Yards	98 at Las Vegas Raiders, Oct 25, 2020 92 vs. Dallas Cowboys, Sep 09, 2021	Punt Return Average	7.2 at New York Giants, Nov 02, 2020 27.3 vs. Cincinnati Bengals, Nov 05, 2017
Longest Kickoff Return		Kickoff Return Average	24.0 at Jacksonville Jaguars, Dec 10, 2017
Fair Catches	6 at Indianapolis Colts, Oct 22, 2017 4 at Tennessee Titans, Dec 12, 2021 1 more at 4.	The state of the s	26.3 at New York Giants, Nov 02, 2020
Punt Return Yards	82 vs. Cincinnati Bengals, Nov 05, 2017 72 at Jacksonville Jaguars, Dec 10, 2017		

	SINGLE-GAME HIGHS - PO	STSEASON: RUSHING/RECEIVIN	G
All-Purpose Yards	131 at Green Bay Packers, Jan 24, 2021 75 vs. Kansas City Chiefs, Feb 07, 2021	Punt Return Yards	16 at Washington, Jan 09, 2021 13 at New Orleans Saints, Jan 17, 2021
Kickoff Returns	5 at Green Bay Packers, Jan 24, 2021 3 vs. Kansas City Chiefs, Feb 07, 2021	Longest Punt Return	13 at New Orleans Saints, Jan 17, 2021 9 at Washington, Jan 09, 2021
Kickoff Return Yards	121 at Green Bay Packers, Jan 24, 2021 75 vs. Kansas City Chiefs, Feb 07, 2021	Punt Returns	2 at Green Bay Packers, Jan 24, 2021 2 at Washington, Jan 09, 2021
Longest Kickoff Return	43 at Green Bay Packers, Jan 24, 2021 29 at Green Bay Packers, Jan 24, 2021	Special Teams Tackles	1 at New Orleans Saints, Jan 17, 2021
Fair Catches	2 vs. Buffalo Bills, Jan 07, 2018 1 at New Orleans Saints, Jan 17, 2021 2 more at 1.		

2021 GAME-BY-GAME REGULAR-SEASON STATISTICS (BUCCANEERS/JAGUARS)

				REC	EIVING				RUS	SHING				
DATE	OPPONENT	P/S	NO.	YDS.	AVG.	LG	TD	NO.	YDS.	AVG.	LG	TD	W/L	SCORE
09/09	Cowboys	Р	0	0	0.0	0	0	0	0	0.0	0	0	W	31-29
09/19	Falcons					PR	ACTICE SO	QUAD					W	48-25
09/26	at Rams					PR	ACTICE SO	QUAD					L	24-34
10/03	at Patriots					PR	ACTICE SO	QUAD					W	19-17
10/10	Dolphins					PR	ACTICE SO	QUAD					W	45-17
10/14	at Eagles	Р	0	0	0.0	0	0	0	0	0.0	0	0	W	28-22
10/24	Bears		PRACTICE SQUAD W 38-3											
10/31	at Saints					PR	ACTICE SO	QUAD					L	27-36
11/14	at Washington					PR	ACTICE SO	QUAD					L	19-29
11/22	Giants					PR	ACTICE SO	QUAD					W	30-10
11/28	at Colts					PR	ACTICE SO	QUAD					W	38-31
							Buccanee	rs to Jagua	ars.					
12/05	at Rams	Р	2	10	5.0	12	0	0	0	0.0	0	0	L	7-37
12/12	at Titans	Р	0	0	0.0	0	0	0	0	0.0	0	0	L	0-20
12/19	Texans	Р	0	0	0.0	0	0	0	0	0.0	0	0	L	16-30
12/26	at Jets	Р	0	0	0.0	0	0	0	0	0.0	0	0	L	21-26
2021 TO	DTALS	6-0	2	10	5.0	12	0	0	0	0.0	0	0	8-7	

2020 GAME-BY-GAME REGULAR-SEASON STATISTICS (BUCCANEERS)

2020 GAME TO CHIEF RESIDENT SEASON STATISTICS (SOCIALIZADO)														
				REC	EIVING				RUS	SHING				
DATE	OPPONENT	P/S	NO.	YDS.	AVG.	LG	TD	NO.	YDS.	AVG.	LG	TD	W/L	SCORE
09/13	at Saints	Р	0	0	0.0	0	0	0	0	0.0	0	0	L	23-34
09/20	Panthers	Р	0	0	0.0	0	0	0	0	0.0	0	0	W	31-17
09/27	at Broncos	Р	0	0	0.0	0	0	0	0	0.0	0	0	W	28-10
10/04	Chargers	Р	0	0	0.0	0	0	0	0	0.0	0	0	W	38-31
10/08	at Bears	Р	2	22	11.0	11	0	0	0	0.0	0	0	L	19-20
10/18	Packers	Р	0	0	0.0	0	0	0	0	0.0	0	0	W	38-10
10/25	at Raiders	Р	0	0	0.0	0	0	0	0	0.0	0	0	W	45-20
11/02	at Giants	Р	5	36	7.2	9	0	0	0	0.0	0	0	W	25-23
11/08	Saints	Р	0	0	0.0	0	0	0	0	0.0	0	0	L	3-38
11/15	at Panthers					[DID NOT P	LAY					W	46-23
11/23	Rams					[DID NOT P	LAY					L	24-27
11/29	Chiefs					[DID NOT P	LAY					L	24-27
12/13	Vikings					[DID NOT P	LAY					W	26-14
12/20	at Falcons					PR	ACTICE S	QUAD					W	31-27
12/26	at Lions					PR	ACTICE S	QUAD					W	47-7
01/03	Falcons					PR	ACTICE S	QUAD					W	44-27
2020 TO	TALS	9-0	7	58	8.3	11	0	0	0	0.0	0	0	11-5	

2020 GAME-BY-GAME POSTSEASON STATISTICS (BUCCANEERS)

				REC	EIVING		RUSHING							
DATE	OPPONENT	P/S	NO.	YDS.	AVG.	LG	TD	NO.	YDS.	AVG.	LG	TD	W/L	SCORE
01/09	at Washington	Р	0	0	0.0	0	0	0	0	0.0	0	0	W	31-23
01/17	at Saints	Р	0	0	0.0	0	0	0	0	0.0	0	0	W	30-20
01/24	at Packers	Р	0	0	0.0	0	0	0	0	0.0	0	0	W	31-26
02/07	Chiefs	Р	0	0	0.0	0	0	0	0	0.0	0	0	W	31-9
2020 TO	OTALS	4-0	0	0	0.0	0	0	0	0	0.0	0	0	4-0	



ANDREW NORWELL



POSITION: OFFENSIVE LINEMAN HT: 6-6 WT: 340 DOB: 10-25-1991

COLLEGE: OHIO STATE

HOMETOWN: CINCINNATI, OHIO

ACQ: UFA (CAR)-'18 **EXP:** 8th YEAR



AndrewNorwell



@a norwell68

KEY TRANSACTIONS

- Originally signed by Carolina as an undrafted rookie on 5/16/14
- Signed as an unrestricted free agent by Jacksonville on 3/15/17

PRO

2021 (Jaguars)

- Placed on the Reserve/COVID-19 list on 12/27
 12/26 at NYJ: Started at left guard and played all 73 offensive snaps
 12/19 vs. HOU: Started at left guard and played all 70 offensive snaps
 12/12 at TEN: Started at left guard and played all 55 offensive snaps
 12/5 at LAR: Started at left guard and played all 59 offensive snaps
 11/28 vs. ATL: Started at left guard and played all 73 offensive snaps
 11/21 vs. S.F.: Started at left guard and played all 46 offensive snaps
 11/14 at IND: Started at left guard and played all 66 offensive snaps
 11/14 at IND: Started at left guard and played all 61 offensive snaps
 10/31 at SEA: Started at left guard and played all 66 offensive snaps
 10/17 vs. MIA: Started at left guard and played all 66 offensive snaps
 10/10 vs. TEN: Started at left guard and helped RB James Robinson rush for a career-high 149 yards
 9/30 at CIN: Started at left guard and helped RB James Robinson rush for a career-high 149 yards
 9/30 at CIN: Started at left guard and helped the offense rush for 159 yards on 29 attempts... Briefly left the game in the second quarter with an ankle injury but returned to finish the contest with an ankle injury but returned to finish the contest
- 9/19 vs. DEN: Started at left guard and played all 56 offensive snaps
- 9/12 at HOU: Started at left guard and appeared in all 74 offensive snaps

2020 (Jaguars)

 Started all 13 games in which he appeared at left guard... Part of an offensive line that helped rookie RB James Robinson tally the most scrimmage yards (1,414), and the second-most rushing yards (1,070), by an undrafted rookie in NFL history... Placed on injured reserve on Nov. 28... Activated from injured reserve on Dec. 19

2019 (Jaguars)

Started all 16 games at left guard... Part of an offensive line that helped RB Leonard Fournette gain 1,674 yards from scrimmage... Fournette became the only Jaguars player since 2011 to post at least 1,500 scrimmage yards in a single season

2018 (Jaguars)

- Appeared in 11 contests, starting each contest at left guard **9/9 at NYG:** Started at left guard and helped the team rush for 137 yards in his Jaguars debut

2017 (Panthers)

Led an offensive line that paved the way for the NFL's fourth-ranked ground attack to rush for 2,102 yards (131.3 rushing yards per game)... Part of a unit that allowed 35 sacks on the season

2016 (Panthers)

• Started at left guard for the first time in his career and was the team's only offensive lineman to start all 16 games at the position in which he opened the season... Carolina boasted the 10th-ranked rushing attack and averaged 113.4 yards per game... Contributed to a Panthers offense that averaged a 31:44 time of possession, the third-highest mark in team history

2015 (Panthers)

Started 13 regular season games and all three postseason contests, including Super Bowl 50 vs. Denver... Helped the team set a
franchise-record and NFL-leading 500 points scored

2014 (Panthers)

Opened holes for the Panthers to rank seventh in the NFL in rushing, including a league-leading 975 yards over the last five games

- Played in 50 games with 39 starts at Ohio State
 Three-time All-Big Ten Conference selection

PERSONA

- Attended Anderson (Cincinnati, Ohio) High School
- Started the Andrew Norwell Foundation which focuses on feeding children in Ohio, North Carolina and Florida
 Hosted 250 children from the Boys and Girls Club of Northeast Florida to a Thanksgiving feast during the 'Turkey Time With the O-Line' event in 2019
- Recently adopted a sheepadoodle puppy named Yogi the Bear with his wife, Brooke... The couple married during the 2021 offseason




	ANDREW NORWELL'S NFL REGULAR SEASON STATISTICS								
DATE	TEAM	GP	GS						
2014	Panthers	10	9						
2015	Panthers	13	13						
2016	Panthers	16	16						
2017	Panthers	16	16						
2018	Jaguars	11	11						
2019	Jaguars	16	16						
2020	Jaguars	13	13						
2021	Jaguars	15	15						
NFL TO		110	109						

	ANDREW NORWELL'S NFL POSTSEASON STATISTICS									
DATE	TEAM	GP	GS							
2014	Panthers	2	2							
2015	Panthers	3	3							
2017	Panthers	1	1							
NFL TO	TALS	6	6							

DATE	OPPONENT	P/S	W/L	SCORE
09/12	at Texans	S	L	21-37
09/19	Broncos	S	L	13-23
09/26	Cardinals	S	L	19-31
09/30	at Bengals	S	L	21-24
10/10	Titans	S	L	19-37
10/17	Dolphins	S	W	23-20
10/31	at Seahawks	S	L	7-31
11/07	Bills	S	W	9-6
11/14	at Colts	S	L	17-23
11/21	49ers	S	L	10-30
11/28	Falcons	S	L	14-21
12/05	at Rams	S	L	7-37
12/12	at Titans	S	L	0-20
12/19	Texans	S	L	16-30
12/26	at Jets	S	L	21-26
2021 TO	OTALS	15-15	2-13	

DATE	OPPONENT	P/S		W/L	SCORE
09/13	Colts	S		W	27-20
09/20	at Titans	S		L	30-33
09/24	Dolphins	S		L	13-31
10/04	at Bengals	S		L	25-33
10/11	at Texans	S		L	14-30
10/18	Lions	S		L	16-34
10/25	at Chargers	S		L	29-39
11/08	Texans	S		L	25-27
11/15	at Packers	S		L	20-24
11/22	Steelers	S		L	3-27
11/29	Browns		INJURED RESERVE	L	25-27
12/06	at Vikings		INJURED RESERVE	L	24-27+
12/13	Titans		INJURED RESERVE	L	10-31
12/20	at Ravens	S		L	14-40
12/27	Bears	S		L	17-41
01/03	at Colts	S		L	14-28
2020 TO	TALS	13-13		1-15	

^{+ -} Overtime



JAMES D'SHAUGHNESSY



POSITION: TIGHT END

HT: 6-4 WT: 245 DOB: 1-14-1992

COLLEGE: ILLINOIS STATE HOMETOWN: NAPERVILLE, ILL.

ACQ: W (N.E.)-'17 EXP: 6th YEAR



@JOShaughnessy80



@ioshaughnessy88

KEY TRANSACTIONS

Originally drafted by Kansas City in the fifth round (173rd overall) of the 2015 NFL Draft
Traded to New England with a 2017 sixth-round draft selection (216th overall) in exchange for a 2017 fifth-round draft selection (183rd overall) on 4/29/17

Claimed off waivers by Jacksonville on 9/3/17

Re-signed by Jacksonville on 3/21/19

PRO

2021 (Jaguars)

Placed on injured reserve with an ankle injury on 9/22... Activated from injured reserve on 11/27
12/26 at NYJ: Started at tight end and recorded four receptions for 49 yards
12/19 vs. HOU: Started at tight end and posted four receptions for a career-high and team-leading 60 yards, including a 30-yard reception... Surpassed 1,000 yards receiving for his career
12/12 at TEN: Started at tight end and recorded four receptions for 21 yards

12/5 at LAR: Saw action on offense and posted two receptions for 13 yards

11/28 vs. ATL: Returned from injured reserve and started at tight end... Posted three receptions for 29 yards and also caught a successful point conversion attempt

9/19 vs. DEN: Started at tight end and recorded one reception for 24 yards... Left the game in the first quarter with an ankle injury

9/12 at HOU: Started at tight end and tallied a single-game career high six receptions, topping his previous career-high of five posted against Indianapolis in 2018

2020 (Jaguars)

Saw action in 15 games, making 13 starts, and recording a career-high 28 receptions for 262 yards (9.4 rec. avg.) **9/20 at TEN:** Started at tight end and recorded four receptions for 40 yards

12/6 at MIN: Started at tight end, hauling in four receptions for 41 yards (10.3 rec. avg.)

2019 (Jaguars)

Started in the first five games of the season before suffering a season-ending knee injury in Week 5 at Carolina... Totaled 14 receptions for

153 yards (10.9 rec. avg.) and two TDs 9/19 vs. TEN: Started and caught two passes for 18 yards and one TD

• 9/29 at DEN: Started and hauled in his only reception for an 18-yard TD, his second consecutive game with a receiving TD

2018 (Jaguars)

Recorded career-highs in receptions (24) and receiving yards (214)
11/11 at IND: Started and tied for the team-lead with five receptions for 46 yards, including a 4-yard reception from P Logan Cooke on a fake field goal, which set up RB Leonard Fournette's receiving TD

2017 (Jaguars)

Appeared in all 16 games and recorded 14 receptions for 149 yards and one TD

12/3 vs. IND: Recorded one reception for 29 yards on a fake punt from P Brad Nortman 12/24 at S.F.: Recorded five receptions for 39 yards and his first career TD 1/14 at PIT: Recorded one reception for 19 yards in the AFC Divisional round

2016 (Chiefs)

Appeared in all 16 games, making three starts, and recorded two receptions

2015 (Chiefs)

Appeared in seven games, making three starts and recorded six receptions for 87 yards... Was placed on injured reserve on 11/17/15

Played in 49 games with 37 starts, totaling 67 receptions for 1,170 yards and 14 TDs
 Earned Second-Team All-Missouri Valley Football Conference honors as a senior after totaling 29 receptions for 544 yards and nine TDs

PERSONAL

Attended Naperville North (Ill.) High School

Three-year letterman

Engaged to Ava in the 2020 offseason



	JAMES O'SHAUGHNESSY'S NFL REGULAR SEASON RUSHING/RECEIVING STATISTICS												
					REC	IVING				RU:	SHING		
DATE	TEAM	GP	GS	NO.	YDS.	AVG.	LG	TD	NO.	YDS.	AVG.	LG	TD
2015	Chiefs	7	3	6	87	14.5	30	0	0	0	0.0	0	0
2016	Chiefs	16	3	2	-1	-0.5	-1	0	0	0	0.0	0	0
2017	Jaguars	16	1	14	149	10.6	29	1	0	0	0.0	0	0
2018	Jaguars	14	9	24	214	8.9	17	0	0	0	0.0	0	0
2019	Jaguars	5	5	14	153	10.9	35	2	0	0	0.0	0	0
2020	Jaguars	15	13	28	262	9.4	26	0	0	0	0.0	0	0
2021	Jaguars	7	6	24	244	10.2	30	0	0	0	0.0	0	0
NFL TO	TALS	80	40	112	1,108	9.9	35	3	0	0	0.0	0	0

	JAMES O'SHAUGHNESSY'S NFL POSTSEASON RUSHING/RECEIVING STATISTICS												
RECEIVING RUSHING													
DATE	TEAM	GP	GS	NO.	YDS.	AVG.	LG	TD	NO.	YDS.	AVG.	LG	TD
2015	Chiefs	0	0	0	0	0.0	0	0	0	0	0.0	0	0
2016	Chiefs	1	0	0	0	0.0	0	0	0	0	0.0	0	0
2017	Jaguars	3	2	2	23	11.5	19	0	0	0	0.0	0	0
NFL TO	FL TOTALS 4 2 2 23 11.5 19 0 0 0.0 0.0 0												

	JAMES U'SHAUGHNESSY'S NFL REGULAR SEASUN RETURN STATISTICS											
			KICKOFF	RETURNS					PUNT RETU	RNS		
DATE	TEAM	RET.	YDS.	AVG.	LG	TD	NO.	FC	YDS.	AVG.	LG	TD
2015	Chiefs	0	0	0.0	0	0	0	0	0	0.0	0	0
2016	Chiefs	0	0	0.0	0	0	0	0	0	0.0	0	0
2017	Jaguars	0	0	0.0	0	0	0	0	0	0.0	0	0
2018	Jaguars	0	0	0.0	0	0	0	0	0	0.0	0	0
2019	Jaguars	0	0	0.0	0	0	0	0	0	0.0	0	0
2020	Jaguars	0	0	0.0	0	0	0	0	0	0.0	0	0
2021	Jaguars	0	0	0.0	0	0	0	0	0	0.0	0	0
NFL TO	TALS	0	0	0.0	0	0	0	0	0	0.0	0	0

			JAMES O	'SHAUGHNES	SY'S NFL P	OSTSEASO	N RETURN S1	TATISTICS				
			KICKOFF	RETURNS					PUNT RETU	RNS		
DATE	TEAM	RET.	YDS.	AVG.	LG	TD	NO.	FC	YDS.	AVG.	LG	TD
2015	Chiefs	0	0	0.0	0	0	0	0	0	0.0	0	0
2016	Chiefs	0	0	0.0	0	0	0	0	0	0.0	0	0
2017	Jaguars	0	0	0.0	0	0	0	0	0	0.0	0	0
NFL TO	TALS	0	0	0	0	0	0.0	0	0			

SINGLE-GAME HIGHS: RECEIVING

Receptions	6 at Houston Texans, Sep 12, 2021 5 at Indianapolis Colts, Nov 11, 2018 1 more at 5.	Special Teams Tackles	2 vs. Denver Broncos, Dec 25, 2016 1 at Dallas Cowboys, Oct 14, 2018 11 more at 1.
Receiving Yards	60 vs. Houston Texans, Dec 19, 2021	Miscellaneous Tackles	1 vs. Tennessee Titans, Dec 13, 2020
Longest Receptions	57 at Carolina Panthers, Oct 06, 2019 35 at Carolina Panthers, Oct 06, 2019		1 at Minnesota Vikings, Dec 06, 2020 4 more at 1.
	30 vs. Houston Texans, Dec 19, 20211 more at 30.	Most TDs	1 at Denver Broncos, Sep 29, 2019 1 vs. Tennessee Titans, Sep 19, 2019
Receiving TDs	1 at Denver Broncos, Sep 29, 2019		1 more at 1.
	1 vs. Tennessee Titans, Sep 19, 2019 1 more at 1.	Receiving Average	19.0 at Carolina Panthers, Oct 06, 2019 15.0 vs. Houston Texans, Dec 19, 2021
All-Purpose Yards	60 vs. Houston Texans, Dec 19, 2021 57 at Carolina Panthers, Oct 06, 2019		
	, ,	DOCTOFACON, DECENDING	
	2INGIE-RAME HIGHS -	POSTSEASON: RECEIVING	
Receptions	1 at New England Patriots, Jan 21, 2018 1 at Pittsburgh Steelers, Jan 14, 2018	All-Purpose Yards	19 at Pittsburgh Steelers, Jan 14, 2018 4 at New England Patriots, Jan 21, 2018
Receiving Yards	19 at Pittsburgh Steelers, Jan 14, 2018 4 at New England Patriots, Jan 21, 2018	Special Teams Tackles	1 vs. Pittsburgh Steelers, Jan 15, 2017
Longest Receptions	19 at Pittsburgh Steelers, Jan 14, 2018 4 at New England Patriots, Jan 21, 2018		

				REC	EIVING				RUS	HING				
DATE	OPPONENT	P/S	NO.	YDS.	AVG.	LG	TD	NO.	YDS.	AVG.	LG	TD	W/L	SCORE
09/12	at Texans	S	6	48	8.0	22	0	0	0	0.0	0	0	L	21-37
09/19	Broncos	S	1	24	24.0	24	0	0	0	0.0	0	0	L	13-23
09/26	Cardinals					INJ	URED RES	SERVE					L	19-31
09/30	at Bengals					INJ	URED RES	SERVE					L	21-24
10/10	Titans					INJ	URED RES	SERVE					L	19-37
10/17	Dolphins					INJ	URED RES	SERVE					W	23-20
10/31	at Seahawks					INJ	URED RES	SERVE					L	7-31
11/07	Bills					INJ	URED RES	SERVE					W	9-6
11/14	at Colts					INJ	URED RES	SERVE					L	17-23
11/21	49ers				INJURE	D RESERV	E - DESIGI	NATED FO	R RETURN				L	10-30
11/28	Falcons	S	3	29	9.7	21	0	0	0	0.0	0	0	L	14-21
12/05	at Rams	Р	2	13	6.5	7	0	0	0	0.0	0	0	L	7-37
12/12	at Titans	S	4	21	5.3	7	0	0	0	0.0	0	0	L	0-20
12/19	Texans	S	4	60	15.0	30	0	0	0	0.0	0	0	L	16-30
12/26	at Jets	S	4	49	12.3	22	0	0	0	0.0	0	0	L	21-26
2021 TO	OTALS	7-6	24	244	10.2	30	0	0	0	0.0	0	0	2-13	

				REC	EIVING				RUS	HING				
DATE	OPPONENT	P/S	NO.	YDS.	AVG.	LG	TD	NO.	YDS.	AVG.	LG	TD	W/L	SCORE
09/13	Colts	S	1	0	0.0	0	0	0	0	0.0	0	0	W	27-20
09/20	at Titans	S	4	40	10.0	13	0	0	0	0.0	0	0	L	30-33
09/24	Dolphins	S	3	29	9.7	12	0	0	0	0.0	0	0	L	13-31
10/04	at Bengals	S	1	26	26.0	26	0	0	0	0.0	0	0	L	25-33
10/11	at Texans	S	3	20	6.7	8	0	0	0	0.0	0	0	L	14-30
10/18	Lions	S	0	0	0.0	0	0	0	0	0.0	0	0	L	16-34
10/25	at Chargers	S	3	32	10.7	22	0	0	0	0.0	0	0	L	29-39
11/08	Texans	S	1	9	9.0	9	0	0	0	0.0	0	0	L	25-27
11/15	at Packers	S	0	0	0.0	0	0	0	0	0.0	0	0	L	20-24
11/22	Steelers						INACTIV	/E					L	3-27
11/29	Browns	Р	2	17	8.5	10	0	0	0	0.0	0	0	L	25-27
12/06	at Vikings	S	4	41	10.3	24	0	0	0	0.0	0	0	L	24-27+
12/13	Titans	S	2	14	7.0	10	0	0	0	0.0	0	0	L	10-31
12/20	at Ravens	S	1	6	6.0	6	0	0	0	0.0	0	0	L	14-40
12/27	Bears	Р	2	18	9.0	14	0	0	0	0.0	0	0	L	17-41
01/03	at Colts	S	1	10	10.0	10	0	0	0	0.0	0	0	L	14-28
2020 TO	DTALS	15-13	28	262	9.4	26	0	0	0	0.0	0	0	1-15	

^{+ -} Overtime



DARE OGUNBOWALE 33



POSITION: RUNNING BACK

HT: 5-10 WT: 215 DOB: 5-4-1994

COLLEGE: WISCONSIN

HOMETOWN: MILWAUKEE, WISC.

ACQ: FA-'20 **EXP:** 4th YEAR



DG023



@dareogunbowale

KEY TRANSACTIONS

- Originally signed by Houston as an undrafted free agent on 4/30/17 Signed by Tampa Bay to the practice squad on 11/30/17 Signed by Washington to the practice squad on 12/13/17 Signed by Tampa Bay on 4/2/18 Signed by Tampa Bay to the practice squad on 10/29/18 Signed by Jacksonville on 9/9/20

PRO

2021 (Jaguars)

- 12/26 at NYJ: Replaced James Robinson after Robinson left the game in the first quarter with an Achilles injury... Carried the ball a teamhigh 17 times for 57 yards, marking the second-most rushing yards of his career, and his third career TD... Caught two passes for 15 yards, finishing with 72 scrimmage yards
 12/19 vs. HOU: Saw action at running back and on special teams... Recorded one reception for 5 yards
- 12/12 at TEN: Saw action on offense and special teams... Posted two receptions for 5 yards and also had one special teams tackle
- 12/5 at LAR: Posted one special teams tackle
- 11/28 vs. ATL: Saw action on offense and special teams 11/21 vs. S.F.: Saw action on special teams

- 11/14 at IND: Saw action on special teams and offense 11/7 vs. BUF: Saw action on offense and special teams... Hauled in one reception for 4 yards
- 10/31 at SEA: Saw action on special teams and running back... Finished the game with 9 yards rushing on two attempts, one reception for 9 yards and one special teams tackle 10/17 vs. MIA: Saw action on 16 special teams snaps... Recorded one special teams tackle
- 10/10 TEN: Saw action on offense and special teams... Recorded one reception for 19 yards
- 9/30 at CIN: Saw action at running back and special teams... Carried the ball twice for 3 yards
- 9/26 vs. ARI: Saw action on offense and special teams
- 9/19 vs. DEN: Saw action on special teams
- 9/12 at HOU: Saw action on special teams and recorded two special teams tackles

2020 (Jaguars)

- Saw action in 14 games and started the last two of the season... Totaled 145 rushing yards on 32 carries (4.53 rush avg.) while adding 10 receptions for 54 yards (5.4 rec. avg.)... Also tied the team-lead with nine special teams tackles
- 12/27 vs. CHI: Made his first career start at running back, rushing 14 times for 71 yards (5.1 rush avg.), including a career-long rush of 25 yards... Also recorded three receptions for 7 yards
- 1/3 at IND: Recorded his second-consecutive start at running back, rushing 14 times for 50 yards (3.6 rush avg.) while hauling in four receptions for 22 yards (5.5 rec. avg.)

2019 (Buccaneers)

 Played in all 16 games for the first time in his career and posted his first career rushing attempts and receptions... Also served as the team's special teams captain

2018 (Buccaneers)

Spent time on the practice squad in Tampa Bay before making his season debut on Nov. 18 at New York Giants

2017 (Washington Football Team)

Played in two games in Washington and spent time in training camp with Houston and on the practice squads in Tampa Bay and Washington

COLLEGE

- Played four seasons in Madison, Wisc. after redshirting in 2012
 Rushed for 1,518 yards and 13 TDs in 49 career games... Also caught 60 passes for 507 yards and two TDs
- Began career as a walk-on defensive back before transitioning to running back in 2014

- Attended Marquette High School (Milwaukee, Wisc.)
- Son of Yolanda and Gregory
- Sister, Arike, played collegé basketball at Notre Dame, where she was named the Most Oustanding Player of the Irish's 2018 national title run after hitting game-winning baskets in both the Final Four semifinal and national championship games



			DARE OF	GUNBOWAL	E'S NFL REGU	ILAR SEASON	RUSHING	/RECEIVIN	G STATISTI	CS			
					RU:	SHING				REC	EIVING		
DATE	TEAM	GP	GS	NO.	YDS.	AVG.	LG	TD	NO.	YDS.	AVG.	LG	TD
2017	Texans	0	0	0	0	0.0	0	0	0	0	0.0	0	0
					Went from	Houston to	Washingto	on.					
2017	Washington	2	0	0	0	0.0	0	0	0	0	0.0	0	0
2017	TOTAL	2	0	0	0	0.0	0	0	0	0	0.0	0	0
2018	Buccaneers	2	0	0	0	0.0	0	0	0	0	0.0	0	0
2019	Buccaneers	16	0	11	17	1.5	12	2	35	286	8.2	21	0
2020	Jaguars	14	2	32	145	4.5	25	0	10	54	5.4	12	0
2021	Jaguars	15	0	23	71	3.1	9	1	8	57	7.1	19	0
NFL TO	TALS	49	2	66	233	3.5	25	3	53	397	7.5	21	0

			DARE OG	UNBOWALE'S	NFL REGUL	AR SEASON	N RETURN ST	TATISTICS				
			KICKOFF	RETURNS					PUNT RETU	RNS		
DATE	TEAM	RET.	YDS.	AVG.	LG	TD	NO.	FC	YDS.	AVG.	LG	TD
2017	Texans	0	0	0.0	0	0	0	0	0	0.0	0	0
				Went fr	om Housto	n to Washi	ngton.					
2017	Washington	0	0	0.0	0	0	0	0	0	0.0	0	0
2017	TOTAL	0	0	0.0	0	0	0	0	0	0.0	0	0
2018	Buccaneers	7	137	19.6	25	0	0	0	0	0.0	0	0
2019	Buccaneers	12	223	18.6	26	0	0	0	0	0.0	0	0
2020	Jaguars	0	6	0.0	6	0	0	0	0	0.0	0	0
2021	Jaguars	0	0	0.0	0	0	0	0	0	0.0	0	0
NFL TO	TALS	19	366	19.3	26	0	0	0	0	0.0	0	0
				•			•		•	·		

SINGLE-GAME HIGHS: RUSHING/RECEIVING

Rush Attempts	17 at New York Jets, Dec 26, 2021	Kickoff Return Yards	137 at New York Giants, Nov 18, 2018
	14 at Indianapolis Colts, Jan 03, 2021		74 vs. Houston Texans, Dec 21, 2019
	1 more at 14.	Longest Kickoff Return	26 vs. Indianapolis Colts, Dec 08, 2019
Rushing Yards	71 vs. Chicago Bears, Dec 27, 2020		25 at New York Giants, Nov 18, 2018
	57 at New York Jets, Dec 26, 2021		1 more at 25.
Longest Runs	25 vs. Chicago Bears, Dec 27, 2020	Special Teams Tackles	2 at Tennessee Titans, Dec 12, 2021
	17 at Baltimore Ravens, Dec 20, 2020		2 at Houston Texans, Sep 12, 2021
Rushing TDs	1 at New York Jets, Dec 26, 2021		3 more at 2.
	1 at Seattle Seahawks, Nov 03, 2019	Miscellaneous Tackles	1 vs. Pittsburgh Steelers, Nov 22, 2020
	1 more at 1.		1 at Atlanta Falcons, Nov 24, 2019
Receptions	5 vs. Indianapolis Colts, Dec 08, 2019	Most TDs	1 at New York Jets, Dec 26, 2021
	4 at Indianapolis Colts, Jan 03, 2021		1 at Seattle Seahawks, Nov 03, 2019
	1 more at 4.		1 more at 1.
Receiving Yards	48 vs. Indianapolis Colts, Dec 08, 2019	Rushing Average	5.1 vs. Chicago Bears, Dec 27, 2020
_	34 vs. Houston Texans, Dec 21, 2019		3.6 at Indianapolis Colts, Jan 03, 2021
Longest Receptions	21 vs. Carolina Panthers, Oct 13, 2019	Receiving Average	11.3 vs. Houston Texans, Dec 21, 2019
	19 vs. Tennessee Titans, Oct 10, 2021		9.6 vs. Indianapolis Colts, Dec 08, 2019
	1 more at 19.	Kickoff Return Average	20.3 vs. Atlanta Falcons, Dec 29, 2019
All-Purpose Yards	137 at New York Giants, Nov 18, 2018	_	19.6 at New York Giants, Nov 18, 2018
•	108 vs. Houston Texans, Dec 21, 2019		
Kickoff Returns	7 at New York Giants, Nov 18, 2018		
	5 vs. Houston Texans, Dec 21, 2019		
	· · · · · · · · · · · · · · · · · · ·		

				RUS	SHING				REC	EIVING			
DATE	OPPONENT	P/S	NO.	YDS.	AVG.	LG	TD	NO.	YDS.	AVG.	LG	TD W/L	SCORE
09/12	at Texans	Р	0	0	0.0	0	0	0	0	0.0	0	0 L	21-37
09/19	Broncos	Р	0	0	0.0	0	0	0	0	0.0	0	0 L	13-23
09/26	Cardinals	Р	0	0	0.0	0	0	0	0	0.0	0	0 L	19-31
09/30	at Bengals	Р	2	3	1.5	2	0	0	0	0.0	0	0 L	21-24
10/10	Titans	Р	0	0	0.0	0	0	1	19	19.0	19	0 L	19-37
10/17	Dolphins	Р	0	0	0.0	0	0	0	0	0.0	0	0 W	23-20
10/31	at Seahawks	Р	2	9	4.5	5	0	1	9	9.0	9	0 L	7-31
11/07	Bills	Р	1	1	1.0	1	0	1	4	4.0	4	0 W	9-6
11/14	at Colts	Р	0	0	0.0	0	0	0	0	0.0	0	0 L	17-23
11/21	49ers	Р	0	0	0.0	0	0	0	0	0.0	0	0 L	10-30
11/28	Falcons	Р	0	0	0.0	0	0	0	0	0.0	0	0 L	14-21
12/05	at Rams	Р	0	0	0.0	0	0	0	0	0.0	0	0 L	7-37
12/12	at Titans	Р	0	0	0.0	0	0	2	5	2.5	3	0 L	0-20
12/19	Texans	Р	1	1	1.0	1	0	1	5	5.0	5	0 L	16-30
12/26	at Jets	Р	17	57	3.4	9	1	2	15	7.5	9	0 L	21-26
2021 TO	TALS	15-0	23	71	3.1	9	1	8	57	7.1	19	0 2-13	



				RU:	SHING				REC	EIVING				
DATE	OPPONENT	P/S	NO.	YDS.	AVG.	LG	TD	NO.	YDS.	AVG.	LG	TD	W/L	SCORE
09/13	Colts						INACTIV	Æ					W	27-20
09/20	at Titans	Р	0	0	0.0	0	0	0	0	0.0	0	0	L	30-33
09/24	Dolphins	Р	0	0	0.0	0	0	0	0	0.0	0	0	L	13-31
10/04	at Bengals	Р	0	0	0.0	0	0	0	0	0.0	0	0	L	25-33
10/11	at Texans	Р	0	0	0.0	0	0	0	0	0.0	0	0	L	14-30
10/18	Lions	Р	0	0	0.0	0	0	0	0	0.0	0	0	L	16-34
10/25	at Chargers	Р	0	0	0.0	0	0	0	0	0.0	0	0	L	29-39
11/08	Texans	Р	0	0	0.0	0	0	0	0	0.0	0	0	L	25-27
11/15	at Packers	Р	0	0	0.0	0	0	1	5	5.0	5	0	L	20-24
11/22	Steelers	Р	0	0	0.0	0	0	0	0	0.0	0	0	L	3-27
11/29	Browns						INACTIV	/E					L	25-27
12/06	at Vikings	Р	2	7	3.5	4	0	0	0	0.0	0	0	L	24-27+
12/13	Titans	Р	0	0	0.0	0	0	1	12	12.0	12	0	L	10-31
12/20	at Ravens	Р	2	17	8.5	17	0	1	8	8.0	8	0	L	14-40
12/27	Bears	S	14	71	5.1	25	0	3	7	2.3	6	0	L	17-41
01/03	at Colts	S	14	50	3.6	11	0	4	22	5.5	11	0	L	14-28
2020 TO	OTALS	14-2	32	145	4.5	25	0	10	54	5.4	12	0	1-15	

^{+ -} Overtime



SHAQUILLE QUARTERMAN



POSITION: LINEBACKER

HT: 6-0 WT: 240 DOB: 10-28-1997

COLLEGE: MIAMI (FLA.)

HOMETOWN: ORANGE PARK, FLA.

ACQ: D4-'20 **EXP:** 2nd YEAR



@OgBoobie Shag



shaq da qr8

KEY TRANSACTIONS

Originally drafted by Jacksonville in the fourth round (140th overall) of the 2020 draft

2021 (Jaguars)

- 12/26 at NYJ: Saw action on defense and special teams... Finished the game with four total tackles (two solo) 12/19 vs. HOU: Saw action on special teams and posted one tackle
- 12/12 at TEN: Saw action on special teams and recorded one special teams tackle
- /5 at LAR: Saw action on defense and special teams... Posted one total tackle
- 12/3 at LAR: Saw action on defense and special teams... Posted one total tackle
 11/28 vs. ATL: Saw action on defense and special teams... Recorded five total tackles (three solo)
 11/21 vs. S.F.: Saw action on defense and special teams
 11/14 at IND: Saw action on special teams
 11/7 vs. BUF: Saw action on special teams
 10/31 at SEA: Saw action on special teams
 10/17 vs. MIA: Saw action at linebacker... Totaled one tackle
 10/10 vs. TEN: Saw action on defense and special teams... Recorded two total tackles (one solo)
 9/30 at CIN: Saw action on special teams

- 9/30 at CIN: Saw action on special teams
- 26 vs. ARI: Saw action on special teams
- 9/19 vs. DEN: Saw action on defense and recorded four total tackles (two solo tackles)
- 9/12 at HOU: Saw action on defense and special teams... Recorded two assisted tackles and one assisted special teams tackle

2020 (Jaguars)

- Saw action in 12 games during his rookie campaign, playing primarily on special teams and posting five special teams tackles... Placed on injured reserve on Nov. 7 with a knee injury... Activated from injured reserve on Dec. 5
- 9/13 vs. IND: Saw 13 snaps on special teams in NFL debut
- 10/4 at CIN: Saw action on special teams and tallied one special teams tackle

COLLEGE

- Only player in Miami (Fla.) history to start 52 games without missing a single start
 Finished his career with 356 tackles, which ranks ninth place in Miami (Fla.) history... Totaled 46.5 tackles for loss, 13.0 sacks, 13 passes defensed, five fumble recoveries, five fumble recoveries and one INT
 Named to the All-ACC team all four seasons, including earning First-Team honors as a junior and a senior

PERSONAL

- Attended Oakleaf (Orange Park, Fla.) High School, which is fewer than 25 miles from TIAA Bank Field Considers former Miami Hurricanes (and Panthers/Giants) LB Jon Beason his mentor
- Played Pop Warner football for the Orange Park Pee Wee Cyclones
- Was gathered with family in Jacksonville when he was drafted by the Jaguars
- Big fan of battle rap

			SH	AQUI	LLE	QUA	\RTER	MAN'S	S NFL	REGU	LAR SE	ASO	N DEFI	ENSI	VE S	ATIS	STICE	S									
							TΑ	CKLE	S				NTERC	EPT	ONS			0. F	UME	3			ST			MI:	SC
DATE	TEAM	GP	GS	ΤK	S	Α	TFL	YDS	SK	YDS	QBH	ОИ	YDS	LG	TD	PD	FF	FR	TD	YDS	TK	S	Α	FF	FR	S	Α
2020	Jaguars	12	0	0	0	0	0	0	0.0	0.0	0	0	0	0	0	0	0	0	0	0	6	4	2	0	0	0	0
2021	Jaguars	15	0	19	9	10	1	1	0.0	0.0	0	0	0	0	0	0	0	0	0	0	5	3	2	0	0	0	0
NFL TO	TALS	27	0	19	9	10	1	1	0.0	0.0	0	0	0	0	0	0	0	0	0	0	11	7	4	0	0	0	0

SINGLE-GAME HIGHS: DEFENSIVE

Total Tackles 5 vs. Atlanta Falcons, Nov 28, 2021

4 at New York Jets, Dec 26, 2021

...1 more at 4.

Tackles For Loss 1 vs. Denver Broncos, Sep 19, 2021 **Special Teams Tackles**

2 vs. Atlanta Falcons, Nov 28, 2021 2 at Minnesota Vikings, Dec 06, 2020


...1 more at 2.



						T/	CKLE	S			IN	TERC	EPT	ONS			0. Fl	JMB	}			ST			MIS	С		
DATE	OPPONENT	P/S	TK	S	A	SK	YDS	TFL	YDS	QBH	ИО	YDS	LG	TD	PD	FF	FR	TD	YDS	TK	S	Α	FF	FR	S	Α	W/L	SCORE
09/12	at Texans	Р	2	0	2	0.0	0.0	0	0	0	0	0	0	0	0	0	0	0	0	1	0	1	0	0	0	0	L	21-37
09/19	Broncos	Р	4	2	2	0.0	0.0	1	1	0	0	0	0	0	0	0	0	0	0	0	0	0	0	0	0	0	L	13-23
09/26	Cardinals	Р	0	0	0	0.0	0.0	0	0	0	0	0	0	0	0	0	0	0	0	0	0	0	0	0	0	0	L	19-31
09/30	at Bengals	Р	0	0	0	0.0	0.0	0	0	0	0	0	0	0	0	0	0	0	0	0	0	0	0	0	0	0	L	21-24
10/10	Titans	Р	2	1	1	0.0	0.0	0	0	0	0	0	0	0	0	0	0	0	0	0	0	0	0	0	0	0	L	19-37
10/17	Dolphins	Р	1	0	1	0.0	0.0	0	0	0	0	0	0	0	0	0	0	0	0	0	0	0	0	0	0	0	W	23-20
10/31	at Seahawks	Р	0	0	0	0.0	0.0	0	0	0	0	0	0	0	0	0	0	0	0	0	0	0	0	0	0	0	L	7-31
11/07	Bills	Р	0	0	0	0.0	0.0	0	0	0	0	0	0	0	0	0	0	0	0	0	0	0	0	0	0	0	W	9-6
11/14	at Colts	Р	0	0	0	0.0	0.0	0	0	0	0	0	0	0	0	0	0	0	0	0	0	0	0	0	0	0	L	17-23
11/21	49ers	Р	0	0	0	0.0	0.0	0	0	0	0	0	0	0	0	0	0	0	0	0	0	0	0	0	0	0	L	10-30
11/28	Falcons	Р	5	3	2	0.0	0.0	0	0	0	0	0	0	0	0	0	0	0	0	2	2	0	0	0	0	0	L	14-21
12/05	at Rams	Р	1	1	0	0.0	0.0	0	0	0	0	0	0	0	0	0	0	0	0	0	0	0	0	0	0	0	L	7-37
12/12	at Titans	Р	0	0	0	0.0	0.0	0	0	0	0	0	0	0	0	0	0	0	0	1	0	1	0	0	0	0	L	0-20
12/19	Texans	Р	0	0	0	0.0	0.0	0	0	0	0	0	0	0	0	0	0	0	0	1	1	0	0	0	0	0	L	16-30
12/26	at Jets	Р	4	2	2	0.0	0.0	0	0	0	0	0	0	0	0	0	0	0	0	0	0	0	0	0	0	0	L	21-26
2021 TC	TALS	15-0	19	9	10	0.0	0.0	1	1	0	0	0	0	0	0	0	0	0	0	5	3	2	0	0	0	0	2-13	

						Τ	ACKL	ES			١N	ITERC	EPT	ONS			0. F	UMB				ST			MIS	С		
DATE	OPPONENT	P/S	TK	S	Α	SK	YDS	TFL	YDS	QBH	NO	YDS	LG	TD	PD	FF	FR	TD	YDS	TK	S	Α	FF	FR	S	Α	W/L	SCORE
09/13	Colts	Р	0	0	0	0.0	0.0	0	0	0	0	0	0	0	0	0	0	0	0	0	0	0	0	0	0	0	W	27-20
09/20	at Titans	Р	0	0	0	0.0	0.0	0	0	0	0	0	0	0	0	0	0	0	0	2	2	0	0	0	0	0	L	30-33
09/24	Dolphins	Р	0	0	0	0.0	0.0	0	0	0	0	0	0	0	0	0	0	0	0	0	0	0	0	0	0	0	L	13-31
10/04	at Bengals	Р	0	0	0	0.0	0.0	0	0	0	0	0	0	0	0	0	0	0	0	1	1	0	0	0	0	0	L	25-33
10/11	at Texans	Р	0	0	0	0.0	0.0	0	0	0	0	0	0	0	0	0	0	0	0	0	0	0	0	0	0	0	L	14-30
10/18	Lions	Р	0	0	0	0.0	0.0	0	0	0	0	0	0	0	0	0	0	0	0	0	0	0	0	0	0	0	L	16-34
10/25	at Chargers	Р	0	0	0	0.0	0.0	0	0	0	0	0	0	0	0	0	0	0	0	0	0	0	0	0	0	0	L	29-39
11/08	Texans											INJUI	RED	RESE	ERVI	E											L	25-27
11/15	at Packers											INJUI	RED	RESE	ERVI	E											L	20-24
11/22	Steelers											INJUI	RED	RESE	ERVI	E											L	3-27
11/29	Browns											INJUI	RED	RESE	ERVI	E											L	25-27
12/06	at Vikings	Р	0	0	0	0.0	0.0	0	0	0	0	0	0	0	0	0	0	0	0	2	1	1	0	0	0	0	L	24-27+
12/13	Titans	Р	0	0	0	0.0	0.0	0	0	0	0	0	0	0	0	0	0	0	0	0	0	0	0	0	0	0	L	10-31
12/20	at Ravens	Р	0	0	0	0.0	0.0	0	0	0	0	0	0	0	0	0	0	0	0	0	0	0	0	0	0	0	L	14-40
12/27	Bears	Р	0	0	0	0.0	0.0	0	0	0	0	0	0	0	0	0	0	0	0	0	0	0	0	0	0	0	L	17-41
01/03	at Colts	Р	0	0	0	0.0	0.0	0	0	0	0	0	0	0	0	0	0	0	0	1	0	1	0	0	0	0	L	14-28
2020 TO	TALS	12-0	0	0	0	0.0	0.0	0	0	0	0	0	0	0	0	0	0	0	0	6	4	2	0	0	0	0	1-15	

^{+ -} Overtime



WILL RICHARDSON JR. 76



POSITION: OFFENSIVE LINEMAN HT: 6-6 WT: 320 DOB: 1-4-1996 **COLLEGE: NORTH CAROLINA STATE HOMETOWN: BURLINGTON, N.C.**

ACQ: D4-'18 **EXP:** 4th YEAR



@Will MadlyLoved



@Will MadlyLoved

KEY TRANSACTIONS

Originally drafted by Jacksonville in the fourth round (129th overall) of the 2018 draft

2021 (Jaguars)

- 12/26 at NYJ: Started at right guard... Recovered a fumble for a touchdown in the second quarter for his first career TD
- 12/19 vs. HOU: Inactive 12/12 at TEN: Did not play
- 12/5 at LAR: Started as a third offensive tackle... Replaced Ben Bartch in the fourth quarter at right quard... Played 17 total offensive
- 11/28 vs. ATL: Saw action on special teams 11/21 vs. S.F.: Saw action on offense and special teams 11/14 at IND: Saw action on special teams
- 11/7 vs. BUF: Saw action on special teams
- 10/31 at SEA: Saw action on special teams 10/17 vs. MIA: Replaced Ben Bartch at right guard after Bartch left the game in the second quarter with a concussion... Played 42 offensive snaps
 10/10 vs. TEN: Saw action on special teams
- 9/30 at CIN: Saw action on three special teams snaps
- 9/26 vs. ARI: Replaced Cam Robinson at left tackle after Robinson left the game with a shoulder injury in the third quarter... Helped the offense rush for 159 yards on 29 attempts... Also saw action on special teams
- 9/19 vs. DEN: Played three snaps on special teams
- 9/12 at HOU: Saw action on special teams

2020 (Jaguars)

Saw action in all 16 games, appearing on offense and special teams... Part of an offensive line that helped rookie RB James Robinson tally the most scrimmage yards (1,414) and the second-most rushing yards (1,070) by an undrafted rookie in NFL history

2019 (Jaguars)

- Saw action in 15 games, starting two at left tackle for injured OL Cam Robinson during Weeks 1-2 9/8 vs. K.C.: Made his NFL debut with a start at left tackle 10/6 at CAR: Saw 45 snaps at right guard helping RB Leonard Fournette eclipse the 100-yard mark in back-to-back games for the first time since Fournette's rookie season in 2017

2018 (Jaguars)

• Inactive for the first five games of the season, before being active in Week 6 but not playing... Placed on injured reserve on Oct. 20

COLLEGE

- Appeared in 34 games with 32 starts at offensive tackle for the Wolfpack Started all 11 games and was named Second-Team All-ACC by the league and the Atlantic Coast Sports Media Association in 2017 and was part of an offensive line that ranked second in the Power 5 in sacks allowed
- Did not allow a sack during his senior season in 2017

PERSONAI

- Attended Cummings (Burlington, N.C.) High School, where he was a two-time Burlington Times-News All-Region Selection
- Special talents includes beat boxing
 Started a podcast in the Summer of 2020 called "The Sideline Story" and has interviewed several teammates

				WILL RICHARDSON JR.'S NFL REGULAR SEASON STATISTICS
DATE	TEAM	GP	GS	
2018	Jaguars	0	0	
2019	Jaguars	15	2	
2020	Jaguars	16	1	
2021	Jaguars	13	2	
NFL TO	TALS	44	5	



DATE	OPPONENT	P/S		W/L	SCORE
09/12	at Texans	Р		L	21-37
09/19	Broncos	Р		L	13-23
09/26	Cardinals	Р		L	19-31
09/30	at Bengals	Р		L	21-24
10/10	Titans	Р		L	19-37
10/17	Dolphins	Р		W	23-20
10/31	at Seahawks	Р		L	7-31
11/07	Bills	Р		W	9-6
11/14	at Colts	Р		L	17-23
11/21	49ers	Р		L	10-30
11/28	Falcons	Р		L	14-21
12/05	at Rams	S		L	7-37
12/12	at Titans		DID NOT PLAY (NON-INJURY)	L	0-20
12/19	Texans		INACTIVE	L	16-30
12/26	at Jets	S		L	21-26
2021 TO	TALS	13-2		2-13	

DATE	OPPONENT	P/S	W/L	SCORE
09/13	Colts	Р	W	27-20
09/20	at Titans	Р	L	30-33
09/24	Dolphins	Р	L	13-31
10/04	at Bengals	Р	L	25-33
10/11	at Texans	Р	L	14-30
10/18	Lions	Р	L	16-34
10/25	at Chargers	Р	L	29-39
11/08	Texans	Р	L	25-27
11/15	at Packers	Р	L	20-24
11/22	Steelers	Р	L	3-27
11/29	Browns	Р	L	25-27
12/06	at Vikings	Р	L	24-27+
12/13	Titans	Р	L	10-31
12/20	at Ravens	Р	L	14-40
12/27	Bears	S	L	17-41
01/03	at Colts	Р	L	14-28
2020 TO	OTALS	16-1	1-15	

^{+ -} Overtime



ROY ROBERTSON-HARRIS



POSITION: DEFENSIVE LINEMAN HT: 6-5 WT: 290 DOB: 7-23-1993

COLLEGE: TEXAS-EL PASO HOMETOWN: OAKLAND, CALIF.

ACQ: UFA (CHI)-'21 EXP: 6th YEAR



@BigXander95



@bigxander95

KEY TRANSACTIONS

- Orginally signed by Chicago as an undrafted free agent on 5/9/16
- Signed by Jacksonville as an unrestricted free agent on 3/17/21

PRO

2021 (Jaguars)

- 12/26 at NYJ: Started along the defensive line and posted four total tackles (one solo) and one pass defensed 12/19 vs. HOU: Started along the defensive line and recorded five total tackles (two solo) 12/12 at TEN: Started along the defensive line and posted four total tackles (three solo), including 1.0 sack and one QB hit
- 12/5 at LAR: Started on the defensive line and recorded one total tackle
- 11/28 vs. ATL: Started along the defensive line and posted two tackles and 1.0 sack, marking the first time in his career he has recorded 11/28 vs. ATL: Started along the defensive line and posted two tackles and 1.0 sack, marking the first time in his career at least 1.0 sack in back-to-back games
 11/21 vs. S.F.: Started along the defensive line and totaled three tackles, including 1.0 sack and two QB hits
 11/14 at IND: Started along the defensive line and recorded two tackles and one pass defensed
 11/7 vs. BUF: Started along the defensive line... Recorded two total tackles
 10/31 at SEA: Started along the defensive line and had one tackle
 10/17 vs. MIA: Started along the defensive line and appeared in his first game since Week 2... Recorded one total tackle
 10/10 vs. TEN: Inactive (ankle)
 9/30 at CIN: Inactive (ankle)

- 9/30 at CIN: Inactive (ankle)
- **/26 vs. ARI:** Inactive (ankle)
- 9/19 vs. DEN: Started at defensive end and tallied two solo tackles
- 9/12 at HOU: Started at defensive end and recorded five total tackles (two solo) and one QB hit in Jaguars debut

2020 (Bears)

- Started the first four games along the defensive front 9/13 vs. DET: Recorded two QBHs in the win over the Lions
- Was placed on Injured Reserve prior to Week 10

2019 (Bears)

- Appeared in 15 games with seven starts, recording 30 tackles, 2.5 sacks, three pass defenses and three tackles for loss 9/5 vs. GB: Posted three tackles, 1.0 sack, two tackles for loss and three quarterback hits 9/29 vs. MIN: Had three tackles, 1.5 sacks for minus-13 yards and two quarterback hits

2018 (Bears)

- Appeared in 16 games, recording 20 tackles, 3.0 sacks, two passes defensed **9/9 at GB**: Had 1.0 sack in the opener **1/6/19 vs. PHI**: Appeared as a reserve in Wild Card playoff game

2017 (Bears)

Appeared in 13 games as a reserve, recording 12 tackles, 2.0 sacks, two tackles for loss, one pass defensed, one fumble recovery and one

Tallied 138 career tackles, 25 tackles for loss, 10.5 sacks and nine pass breakups in four seasons at UTEP (2012-15)

- Attended South Grand Prairie High School
- Cousin, Carl Nicks, played for the New Orleans Saints and Tampa Bay Buccaneers and was a two-time Pro Bowler
- Multidisciplinary studies major at UTEP

			RO	IY RO	BER	TSON	I-HAR	RIS' N	IFL RE	GULAR	SEAS	ON D	EFENS	SIVE	STA	TIST	CS										
							TA	CKLES	S			11	NTERC	EPT	IONS	3		0. F	UME	}			ST			MIS	SC
DATE	TEAM	GP	GS	TK	S	Α	TFL	YDS	SK	YDS	QBH	NO	YDS	LG	TD	PD	FF	FR	TD	YDS	ΤK	S	Α	FF	FR	S	Α
2017	Bears	13	0	12	7	5	2	7	2.0	7.0	4	0	0	0	0	1	0	0	0	0	1	1	0	0	1	0	0
2018	Bears	16	0	22	10	12	3	22	3.0	25.0	11	0	0	0	0	2	0	0	0	0	0	0	0	0	0	0	0
2019	Bears	15	7	30	22	8	3	21	2.5	23.5	10	0	0	0	0	3	0	0	0	0	0	0	0	0	0	0	0
2020	Bears	8	6	10	7	3	1	5	0.0	0.0	5	0	0	0	0	0	0	0	0	0	0	0	0	0	0	0	0
2021	Jaguars	12	11	34	19	15	4	23	3.0	23.0	6	0	0	0	0	2	0	0	0	0	0	0	0	0	0	0	0
NFL TO	TALS	64	24	108	65	43	13	78	10.5	78.5	36	0	0	0	0	8	0	0	0	0	1	1	0	0	1	0	0



				ROY	ΚĮ	ßE	RTSON	I-HARF	RIS' N	IFL PO	STSEA	SON	DEFEN	SIVE	STA	TIST	CS										
			NTERO	EPT	IONS	;		0. F	UME	3			ST			MI	SC										
DATE	TEAM	GP	GS	TK	S	A	TFL	YDS	SK	YDS	QBH	NO	YDS	LG	TD	PD	FF	FR	TD	YDS	TK	S	Α	귀	FR	S	Α
2018	Bears	1	0	0	0	0	0	0	0.0	0.0	0	0	0	0	0	0	0	0	0	0	0	0	0	0	0	0	0
2020	Bears	0	0	0	0	0	0	0	0.0	0.0	0	0	0	0	0	0	0	0	0	0	0	0	0	0	0	0	0
NFL TO	TALS	1	0	0	0	0	0	0	0.0	0.0	0	0	0	0	0	0	0	0	0	0	0	0	0	0	0	0	0

SINGLE-GAME HIGHS: DEFENSIVE

Tackles For Loss **Total Tackles** 5 vs. Houston Texans, Dec 19, 2021 2 at Tennessee Titans, Dec 12, 2021

5 at Tennessee Titans, Dec 12, 2021 2 vs. Green Bay Packers, Sep 05, 2019

...2 more at 5. Special Teams Tackles

1 at Baltimore Ravens, Oct 15, 2017 1.5 vs. Minnesota Vikings, Sep 29, 2019 Special Teams Fumble Recoveries 1 vs. Atlanta Falcons, Sep 10, 2017

1.0 at Tennessee Titans, Dec 12, 2021

...7 more at 1.0.

Passes Defensed 1 at New York Jets, Dec 26, 2021

Sacks

1 at Indianapolis Colts, Nov 14, 2021

...6 more at 1.

2021 GAME-BY-GAME REGULAR-SEASON STATISTICS (JAGUARS)

		ΙN	ITERC	PΤ	ONS			0. Fl	JME	}		9	Ì			MIS	С											
DATE	OPPONENT	P/S	TK	S	Α	SK	YDS	TFL	YDS	QBH	NO	YDS	LG	TD	PD	FF	FR	TD	YDS	TK	S.	A F	F	FR	S	Α	W/L	SCORE
09/12	at Texans	S	5	2	3	0.0	0.0	0	0	1	0	0	0	0	0	0	0	0	0	0	0	0	0	0	0	0	L	21-37
09/19	Broncos	S	2	2	0	0.0	0.0	0	0	0	0	0	0	0	0	0	0	0	0	0	0	0	0	0	0	0	L	13-23
09/26	Cardinals											INA	ACTI	VE													L	19-31
09/30	at Bengals											INA	ACTI	VE													L	21-24
10/10	Titans											INA	ACTI	VE													L	19-37
10/17	Dolphins	S	1	0	1	0.0	0.0	0	0	0	0	0	0	0	0	0	0	0	0	0	0	0	0	0	0	0	W	23-20
10/31	at Seahawks	Р	1	0	1	0.0	0.0	0	0	0	0	0	0	0	0	0	0	0	0	0	0	0	0	0	0	0	L	7-31
11/07	Bills	S	2	2	0	0.0	0.0	0	0	0	0	0	0	0	0	0	0	0	0	0	0	0	0	0	0	0	W	9-6
11/14	at Colts	S	2	2	0	0.0	0.0	0	0	0	0	0	0	0	1	0	0	0	0	0	0	0	0	0	0	0	L	17-23
11/21	49ers	S	4	2	2	1.0	8.0	1	8	2	0	0	0	0	0	0	0	0	0	0	0	0	0	0	0	0	L	10-30
11/28	Falcons	S	2	2	0	1.0	7.0	1	7	1	0	0	0	0	0	0	0	0	0	0	0	0	0	0	0	0	L	14-21
12/05	at Rams	S	1	0	1	0.0	0.0	0	0	0	0	0	0	0	0	0	0	0	0	0	0	0	0	0	0	0	L	7-37
12/12	at Titans	S	5	4	1	1.0	8.0	2	8	2	0	0	0	0	0	0	0	0	0	0	0	0	0	0	0	0	L	0-20
12/19	Texans	S	5	2	3	0.0	0.0	0	0	0	0	0	0	0	0	0	0	0	0	0	0	0	0	0	0	0	L	16-30
12/26	at Jets	S	4	1	3	0.0	0.0	0	0	0	0	0	0	0	1	0	0	0	0	0	0	0	0	0	0	0	L	21-26
2021 TO	TALS	12-11	34	19	15	3.0	23.0	4	23	6	0	0	0	0	2	0	0	0	0	0	0	0	0	0	0	0	2-13	

2020 GAME-BY-GAME REGULAR-SEASON STATISTICS (BEARS)

							020	JANE	D: 0.	APPLE IN		AIL OF																
						T	ACKL	ES			IN	ITERC	EPT	ONS			0. F	UMB				ST			MIS	C		
DATE	OPPONENT	P/S	TK	S	Α	SK	YDS	TFL	YDS	QBH	NO	YDS	LG	TD	PD	FF	FR	TD	YDS	TK	S	Α	FF	FR	S	Α	W/L	SCORE
09/13	at Lions	S	1	1	0	0.0	0.0	0	0	2	0	0	0	0	0	0	0	0	0	0	0	0	0	0	0	0	W	27-23
09/20	Giants	S	1	1	0	0.0	0.0	0	0	0	0	0	0	0	0	0	0	0	0	0	0	0	0	0	0	0	W	17-13
09/27	at Falcons	S	2	1	1	0.0	0.0	0	0	1	0	0	0	0	0	0	0	0	0	0	0	0	0	0	0	0	W	30-26
10/04	Colts	S	1	1	0	0.0	0.0	0	0	0	0	0	0	0	0	0	0	0	0	0	0	0	0	0	0	0	L	11-19
10/08	Buccaneers	Р	2	1	1	0.0	0.0	0	0	1	0	0	0	0	0	0	0	0	0	0	0	0	0	0	0	0	W	20-19
10/18	at Panthers	Р	1	1	0	0.0	0.0	0	0	0	0	0	0	0	0	0	0	0	0	0	0	0	0	0	0	0	W	23-16
10/26	at Rams	S	1	1	0	0.0	0.0	1	5	1	0	0	0	0	0	0	0	0	0	0	0	0	0	0	0	0	L	10-24
11/01	Saints	S	1	0	1	0.0	0.0	0	0	0	0	0	0	0	0	0	0	0	0	0	0	0	0	0	0	0	L	23-26+
11/08	at Titans											ON II	NACT	IVE	LIST	-											L	17-24
11/16	Vikings											INJUI	RED	RESE	RVI	E											L	13-19
11/29	at Packers											INJUI	RED	RESE	RVI	Ε											L	25-41
12/06	Lions											INJUI	RED	RESE	RVI	Ε											L	30-34
12/13	Texans											INJUI	RED	RESE	RVI	Ε											W	36-7
12/20	at Vikings											INJUI	RED	RESE	RVI	Ε											W	33-27
12/27	at Jaguars											INJUI	RED	RESE	RVI	E											W	41-17
01/03	Packers											INJUI	RED	RESE	RVI	Ε											L	16-35
2020 TC	TALS	8-6	10	7	3	0.0	0.0	1	5	5	0	0	0	0	0	0	0	0	0	0	0	0	0	0	0	0	8-8	

^{+ -} Overtime

2020 GAME-BY-GAME POSTSEASON STATISTICS (BEARS)

					I	ACKL	ES			11	ITERC	EPT	IONS			0. F	UMB	3		5	Ì			MIS	C		
DATE	OPPONENT	P/S	TK	S A	SK	YDS	TFL	YDS	QBH	NO	YDS	LG	TD	PD	FF	FR	TD	YDS	TK	S.	A I	FF I	FR	S	Α	W/L	SCORE
01/10	at Saints										INJU	RED	RESE	ERV	E											L	9-21
2020 T	OTALS		0	0 0	0.0	0.0	0	0	0	0	0	0	0	0	0	0	0	0	0	0	0	0	0	0	0	0-1	





CAM ROBINSON 74

@crobinson 68



@ crob68



POSITION: OFFENSIVE LINEMAN HT: 6-6 WT: 335 DOB: 10-9-1995

COLLEGE: ALABAMA

HOMETOWN: WEST MONROE. LA.

ACQ: D2-'17 **EXP:** 5th YEAR

KEY TRANSACTIONS

- Originally drafted by Jacksonville in the second round (34th overall) of the 2017 draft on choice obtained from Seattle for Jaguars' second-round (35th) and sixth-round (187th overall) picks
- Jacksonville placed the franchise tag on Robinson on 3/9/21

PRO

2021 (Jaguars)

- 12/26 at NYJ: Started at left tackle and played all 73 offensive snaps
 12/19 vs. HOU: Started at left tackle... Left the game in the third quarter with a neck injury
 12/12 at TEN: Started at left tackle and played all 55 offensive snaps
 12/5 at LAR: Started at left tackle and played all 59 offensive snaps
 11/28 vs. ATL: Started at left tackle and played all 73 offensive snaps
 11/21 vs. S.F.: Started at left tackle... Left the game in the fourth quarter with knee injury
 11/14 at IND: Started at left tackle and played all 66 offensive snaps
 11/7 vs. BUF: Did not play due to a back injury incurred during pregame warmups
 10/31 at SEA: Started at left tackle and played all 76 offensive snaps
 10/10 vs. MIA: Started at left tackle and played all 66 offensive snaps
 10/10 vs. TEN: Started at left tackle and helped RB James Robinson rush for a career-high 149 yards
 9/30 at CIN: Started at left tackle and played all 56 offensive snaps

9/30 at CIN: Started at left tackle and played all 56 offensive snaps

- 9/26 vs. ARI: Started at left tackle and helped the offense rush for 159 yards on 29 attempts... Briefly left the game with a shoulder injury but returned to finish the contest
- 9/19 vs. DEN: Started at left tackle and played in all 56 offensive snaps
- 9/12 at HOU: Started at left tackle and appeared in all 74 offensive snaps

2020 (Jaguars)

- Started all 16 games in which he appeared at left tackle... Part of an offensive line that helped rookie RB James Robinson tally the most scrimmage yards (1,414) and the second-most rushing yards (1,070) by an undrafted rookie in NFL history

 • 9/20 at TEN: Started at left tackle and helped the team rush for 165 yards

2019 (Jaguars)

- Saw action and started in 14 games at left tackle after missing the first two weeks of the season with a knee injury... Part of an offensive line that helped RB Leonard Fournette gain 1,674 yards from scrimmage... Fournette became the only Jaguars player since 2011 to post at least 1,500 scrimmage yards in a single season... Winner of the 2019 Ed Block Courage Award

 9/29 at DEN: Started and aided in RB Leonard Fournette's career-high 225 yards rushing and an average of 7.1 yards per carry... The
- team finished with 269 total net rushing yards, the second-most in franchise history

 10/6 at CAR: Started at left tackle, helping RB Leonard Fournette eclipse the 100-yard mark in back-to-back games for the first time since Fournette's rookie season in 2017

2018 (Jaguars)

Started in the first two games of the season before having his 2018 campaign end early due to a knee injury

2017 (Jaguars)

- Part of an offensive line that helped the team lead the league in rushing for the first time in franchise history and allowed a franchise-low
- 9/10 at HOU: Made his NFL debut and started at left tackle and helped pave the way for the team to rush for 155 yards... Did not allow a
- 1/14 at PIT: Started and helped the team rush for 164 yards and did not allow a sack

COLLEGE

Started all 43 games at left tackle during his three seasons in Tuscaloosa

Paved the way for 28 100-yard rushing performances
Unanimous All-American and Outland Trophy winner, given annually to the nation's top interior lineman on offense or defense, in 2015
Named First-Team All-SEC by both the conference coaches and the Associated Press

Earned Freshman All-American honors by Sporting News and the Football Writers Association of America

PERSONA

Played at West Monroe (Louisiana) High School for Head Coach Jerry Arledge First-Team All-USA selection by the USA Today Rated as the No. 2 player in the nation by Scout.com

- ESPN rated him the No. 1 offensive tackle, No. 2 player in the state and No. 2 prospect in the ESPN 300




				CAM ROBINSON'S NFL REGULAR SEASON STATISTICS
DATE	TEAM	GP	GS	
2017	Jaguars	15	15	
2018	Jaguars	2	2	
2019	Jaguars	14	14	
2020	Jaguars	16	16	
2021	Jaguars	14	14	
NFL TO	TALS	61	61	

				CAM ROBINSON'S NFL POSTSEASON STATISTICS
DATE	TEAM	GP	GS	
2017	Jaguars	3	3	
NFL TO	TALS	3	3	

DATE	OPPONENT	P/S		W/L	SCORE
09/12	at Texans	S		L	21-37
09/19	Broncos	S		L	13-23
09/26	Cardinals	S		L	19-31
09/30	at Bengals	S		L	21-24
10/10	Titans	S		L	19-37
10/17	Dolphins	S		W	23-20
10/31	at Seahawks	S		L	7-31
11/07	Bills		DID NOT PLAY (NON-INJURY)	W	9-6
11/14	at Colts	S		L	17-23
11/21	49ers	S		L	10-30
11/28	Falcons	S		L	14-21
12/05	at Rams	S		L	7-37
12/12	at Titans	S		L	0-20
12/19	Texans	S		L	16-30
12/26	at Jets	S		L	21-26
2021 TO	OTALS	14-14		2-13	

DATE	OPPONENT	P/S	W/L	SCORE
09/13	Colts	S	W	27-20
09/20	at Titans	S	L	30-33
09/24	Dolphins	S	L	13-31
10/04	at Bengals	S	L	25-33
10/11	at Texans	S	L	14-30
10/18	Lions	S	L	16-34
10/25	at Chargers	S	L	29-39
11/08	Texans	S	L	25-27
11/15	at Packers	S	L	20-24
11/22	Steelers	S	L	3-27
11/29	Browns	S	L	25-27
12/06	at Vikings	S	L	24-27+
12/13	Titans	S	L	10-31
12/20	at Ravens	S	L	14-40
12/27	Bears	S	L	17-41
01/03	at Colts	S	L	14-28
2020 TO	TALS	16-16	1-15	

^{+ -} Overtime



BRANDON RUSNAK 29



POSITION: DEFENSIVE BACK

HT: 5-11 WT: 200 DOB: 7-11-1995

COLLEGE: MICHIGAN

HOMETOWN: WILMINGTON, DEL.

ACQ: FA-'19 **EXP: 3rd YEAR**



@brandon watson 28

KEY TRANSACTIONS

- Signed by Jacksonville as an undrafted rookie on 5/10/19
- Released by Jacksonville on 8/31/21
- Signed to Jacksonville's practice squad on 9/1/21
 Signed by Jacksonville to the active roster on 12/28/21

PRO

2021 (Jaguars)

- 12/26 at NYJ: Saw action on special teams and recorded one special teams tackle
- 9/12 at HOU: Promoted to active roster from the practice squad and played 18 snaps on special teams

2020 (Jaguars)

- Appeared in all 16 games on the season, playing primarily on special teams... Notched five special teams tackles
 9/24 vs. MIA: Saw action at safety, collecting three tackles, and also appeared on special teams
 10/25 at LAC: Earned his first career start at free safety and made a career-high seven tackles

2019 (Jaguars)

- Saw action in eight games during his rookie campaign... Notched one defensive tackle and four special teams tackles... Spent Weeks 1-8 on Jacksonville's practice squad before being activated to the 53-man roster prior to Week 9 11/3 vs. HOU: Made his NFL debut, playing 19 snaps on special teams
- 12/29 vs. IND: Saw action on defense and special teams, tallying one defensive tackle and one tackle on special teams

COLLEGE

- Appeared in 51 games for Michigan, totaling 79 tackles, 18 passes defensed and three INTs (two returned for a TD)
 Played in all 13 games at defensive back and contributed on special teams in 2018, amassing a total of 38 tackles and returned two of his three interceptions for TDs
- One of four players in program history with multiple INTs returned for touchdowns

Attended Eastern (Elkton, Md.) Christian Academy

				BRA	NDO	N R	USNA	K'S NI	L RE	GULAR	SEAS	ON I	EFENS	IVE	STAT	ISTIC	S										
																MI:	SC										
DATE	TEAM	GP	GS	ΤK	S	Α	TFL	YDS	SK	YDS	QBH	ОИ	YDS	LG	TD	PD	FF	FR	TD	YDS	TK	S	Α	FF	FR	S	Α
2019	Jaguars	8	0	1	1	0	0	0	0.0	0.0	0	0	0	0	0	0	0	0	0	0	4	3	1	0	0	0	0
2020	Jaguars	16	1	19	12	7	0	0	0.0	0.0	0	0	0	0	0	0	0	0	0	0	5	3	2	0	0	0	0
2021	Jaguars	2	0	0	0	0	0	0	0.0	0.0	0	0	0	0	0	0	0	0	0	0	1	1	0	0	0	0	0
NFL TO	TALS	26	1	20	13	7	0	0	0.0	0.0	0	0	0	0	0	0	0	0	0	0	10	7	3	0	0	0	0

SINGLE-GAME HIGHS: DEFENSIVE

Total Tackles 7 at Los Angeles Chargers, Oct 25, 2020

5 vs. Detroit Lions, Oct 18, 2020

Special Teams Tackles

1 at Indianapolis Colts, Jan 03, 2021 1 vs. Tennessee Titans, Dec 13, 2020

...7 more at 1.




						TACKL	.ES			IN.	TERC	EPTI	ONS		0. F	UME	}			ST			MIS			
DATE	OPPONENT	P/S	TK	S	A 5	K YDS	TFL	YDS	QBH	ИО	YDS	LG	TD PD	FF	FR	TD	YDS	TK	S	Α	FF	FR	S	Α	W/L	SCORE
09/12	at Texans	Р	0	0	0 0	.0 0.0	0	0	0	0	0	0	0 0	0	0	0	0	0	0	0	0	0	0	0	L	21-37
09/19	Broncos										PRAC	CTICE	SQUAD)											L	13-23
09/26	Cardinals										PRAC	CTICE	SQUAD)											L	19-31
09/30	at Bengals										PRAC	CTICE	SQUAD)											L	21-24
10/10	Titans										PRAC	CTICE	SQUAD)											L	19-37
10/17	Dolphins										PRAC	CTICE	SQUAD)											W	23-20
10/31	at Seahawks										PRAC	CTICE	SQUAD)											L	7-31
11/07	Bills										PRAC	CTICE	SQUAD)											W	9-6
11/14	at Colts										PRAC	CTICE	SQUAD)											L	17-23
11/21	49ers										PRAC	CTICE	SQUAD)											L	10-30
11/28	Falcons										PRAC	CTICE	SQUAD)											L	14-21
12/05	at Rams										PRAC	CTICE	SQUAD)											L	7-37
12/12	at Titans										PRAC	CTICE	SQUAD)											L	0-20
12/19	Texans										PRAC	CTICE	SQUAD)											L	16-30
12/26	at Jets										PRAC	CTICE	SQUAD)											L	21-26
2021 TO	OTALS	1-0	0	0	0 0	0.0	0	0	0	0	0	0	0 0	0	0	0	0	0	0	0	0	0	0	0	2-13	

						T/	ACKLE	S			ΙN	TERC	EPTI	ONS			0. Fl	JMB	3			ŝΤ			MIS	С		
DATE	OPPONENT	P/S	TK	S	Α	SK	YDS	TFL	YDS	QBH	NO	YDS	LG	TD	PD	FF	FR	TD	YDS	TK	S	Α	FF	FR	S	Α	W/L	SCORE
09/13	Colts	Р	0	0	0	0.0	0.0	0	0	0	0	0	0	0	0	0	0	0	0	0	0	0	0	0	0	0	W	27-20
09/20	at Titans	Р	0	0	0	0.0	0.0	0	0	0	0	0	0	0	0	0	0	0	0	1	0	1	0	0	0	0	L	30-33
09/24	Dolphins	Р	3	1	2	0.0	0.0	0	0	0	0	0	0	0	0	0	0	0	0	0	0	0	0	0	0	0	L	13-31
10/04	at Bengals	Р	0	0	0	0.0	0.0	0	0	0	0	0	0	0	0	0	0	0	0	0	0	0	0	0	0	0	L	25-33
10/11	at Texans	Р	0	0	0	0.0	0.0	0	0	0	0	0	0	0	0	0	0	0	0	0	0	0	0	0	0	0	L	14-30
10/18	Lions	Р	5	4	1	0.0	0.0	0	0	0	0	0	0	0	0	0	0	0	0	0	0	0	0	0	0	0	L	16-34
10/25	at Chargers	S	7	4	3	0.0	0.0	0	0	0	0	0	0	0	0	0	0	0	0	0	0	0	0	0	0	0	L	29-39
11/08	Texans	Р	0	0	0	0.0	0.0	0	0	0	0	0	0	0	0	0	0	0	0	0	0	0	0	0	0	0	L	25-27
11/15	at Packers	Р	0	0	0	0.0	0.0	0	0	0	0	0	0	0	0	0	0	0	0	1	1	0	0	0	0	0	L	20-24
11/22	Steelers	Р	0	0	0	0.0	0.0	0	0	0	0	0	0	0	0	0	0	0	0	0	0	0	0	0	0	0	L	3-27
11/29	Browns	Р	4	3	1	0.0	0.0	0	0	0	0	0	0	0	0	0	0	0	0	0	0	0	0	0	0	0	L	25-27
12/06	at Vikings	Р	0	0	0	0.0	0.0	0	0	0	0	0	0	0	0	0	0	0	0	1	1	0	0	0	0	0	L	24-27+
12/13	Titans	Р	0	0	0	0.0	0.0	0	0	0	0	0	0	0	0	0	0	0	0	1	0	1	0	0	0	0	L	10-31
12/20	at Ravens	Р	0	0	0	0.0	0.0	0	0	0	0	0	0	0	0	0	0	0	0	0	0	0	0	0	0	0	L	14-40
12/27	Bears	Р	0	0	0	0.0	0.0	0	0	0	0	0	0	0	0	0	0	0	0	0	0	0	0	0	0	0	L	17-41
01/03	at Colts	Р	0	0	0	0.0	0.0	0	0	0	0	0	0	0	0	0	0	0	0	1	1	0	0	0	0	0	L	14-28
2020 TC	TALS	16-1	19	12	7	0.0	0.0	0	0	0	0	0	0	0	0	0	0	0	0	5	3	2	0	0	0	0	1-15	

^{+ -} Overtime





CHAPELLE RUSSELL 49



POSITION: LINEBACKER

HT: 6-2 WT: 236 DOB: 1-20-1997

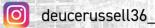
COLLEGE: TEMPLE

HOMETOWN: LAKEWOOD TOWNSHIP, N.J.

ACQ: W (T.B.)-'20 **EXP:** 2nd YEAR



DeuceRussell36



KEY TRANSACTIONS

- Originally selected by Tampa Bay in the seventh round (241st overall) of the 2020 Draft
- Claimed off waivers by Jacksonville on 1/11/21

PRO

2021 (Jaguars)

- 12/26 at NYJ: Recorded the first start of his NFL career... Finished the game tied for a team-high with seven total tackles (five solo)
- 12/19 vs. HOU: Saw action on special teams
- 12/12 at TEN: Saw action on special teams and recorded one special teams tackle
- 12/5 at LAR: Saw action on special teams and defense... Posted two total tackles
- 11/28 vs. ATL: Saw action on special teams
- 11/21 vs. S.F.: Saw action on defense and special teams... Recorded one tackle
- 11/14 at IND: Saw action on special teams and recorded one special teams tackle
- 11/7 vs. BUF: Saw action on special teams

- 10/31 at SEA: Saw action on special teams
 10/17 vs. MIA: Saw action on defense and special teams... Totaled four tackles (two solo)
 10/10 vs. TEN: Saw action on defense and special teams... Played a team-high 18 special teams snaps
- 9/30 at CIN: Saw action on special teams
- 9/26 vs. ARI: Saw action on special teams
- 9/19 vs. DEN: Saw action on 17 special teams snaps
- 9/12 at HOU: Appeared on special teams and assisted on one tackle

2020 (Buccaneers)

Spent majority of the season as a member of the practice squad

COLLEGE

- Played in 45 games, recording 238 total tackles, 19.5 tackles for loss, 10 passes defensed, six fumble recoveries, three forced fumbles and 3.0 sacks
- Started all 13 games as a senior and finished with 73 total tackles, nine tackles for loss and three passes defensed
- As a junior in 2018 he led the NCAA in fumble recoveries with five, also had 70 total tackles and 1.5 sacks

PERSONAL

- Attended Lakewood High School
- Named to All-Class B South Team as a senior
- Has one brother named Anthony
- Born Chapelle Cook... Took his father's last name after high school

				CHA	PELI	E R	USSE	LL'S I	IFL R	EGULA	R SEAS	SON	DEFEN	SIVE	STA	IISII	CS										
							T/	ACKLE	S			П	NTERC	EPT	ONS			0. F	UME	3			ST			MI:	SC
DATE	TEAM	GP	GS	TK	S	Α	TFL	YDS	SK	YDS	QBH	ИО	YDS	LG	TD	PD	FF	FR	TD	YDS	TK	S	Α	FF	FR	S	Α
2020	Buccaneers	11	0	0	0	0	0	0	0.0	0.0	0	0	0	0	0	0	0	0	0	0	0	0	0	0	0	0	0
2021	Jaguars	15	1	14	8	6	0	0	0.0	0.0	0	0	0	0	0	0	0	0	0	0	4	2	2	0	0	0	0
NFL TO	TALS	26	1	14	8	6	0	0	0.0	0.0	0	0	0	0	0	0	0	0	0	0	4	2	2	0	0	0	0

				Cl	HAP	ELL	E RUS	SSELL'	s nfl	POST	SEASO	N DE	FENSI	VE S	TATI	STICS	3										
							T/	ACKLE	S				NTERO	EPT	IONS	3		0. F	UME	3			ST			MIS	SC
DATE	TEAM	GP	GS	TK	S	Α	TFL	YDS	SK	YDS	QBH	NO	YDS	LG	TD	PD	Ħ	FR	TD	YDS	TK	S	Α	FF	FR	S	Α
2020	Buccaneers	0	0	0	0	0	0	0	0.0	0.0	0	0	0	0	0	0	0	0	0	0	0	0	0	0	0	0	0
NFL TO	TALS	0	0	0	0	0	0	0	0.0	0.0	0	0	0	0	0	0	0	0	0	0	0	0	0	0	0	0	0

SINGLE-GAME HIGHS: DEFENSIVE

Total Tackles 7 at New York Jets. Dec 26, 2021

4 vs. Miami Dolphins, Oct 17, 2021

Special Teams Tackles 1 at New York Jets. Dec 26, 2021

1 at Tennessee Titans, Dec 12, 2021

...2 more at 1.



152


						T	ACKL	ES			I١	TERC	EPTI	ONS		(0. F	UMB				ST			MIS	С		
DATE	OPPONENT	P/S	TK	S	Α	SK	YDS	TFL	YDS	QBH	ИО	YDS	LG	TD	PD	FF	FR	TD	YDS	TK	S	Α	FF	FR	S	Α	W/L	SCORE
09/12	at Texans	Р	0	0	0	0.0	0.0	0	0	0	0	0	0	0	0	0	0	0	0	1	0	1	0	0	0	0	L	21-37
09/19	Broncos	Р	0	0	0	0.0	0.0	0	0	0	0	0	0	0	0	0	0	0	0	0	0	0	0	0	0	0	L	13-23
09/26	Cardinals	Р	0	0	0	0.0	0.0	0	0	0	0	0	0	0	0	0	0	0	0	0	0	0	0	0	0	0	L	19-31
09/30	at Bengals	Р	0	0	0	0.0	0.0	0	0	0	0	0	0	0	0	0	0	0	0	0	0	0	0	0	0	0	L	21-24
10/10	Titans	Р	0	0	0	0.0	0.0	0	0	0	0	0	0	0	0	0	0	0	0	0	0	0	0	0	0	0	L	19-37
10/17	Dolphins	Р	4	2	2	0.0	0.0	0	0	0	0	0	0	0	0	0	0	0	0	0	0	0	0	0	0	0	W	23-20
10/31	at Seahawks	Р	0	0	0	0.0	0.0	0	0	0	0	0	0	0	0	0	0	0	0	0	0	0	0	0	0	0	L	7-31
11/07	Bills	Р	0	0	0	0.0	0.0	0	0	0	0	0	0	0	0	0	0	0	0	0	0	0	0	0	0	0	W	9-6
11/14	at Colts	Р	0	0	0	0.0	0.0	0	0	0	0	0	0	0	0	0	0	0	0	1	1	0	0	0	0	0	L	17-23
11/21	49ers	Р	1	0	1	0.0	0.0	0	0	0	0	0	0	0	0	0	0	0	0	0	0	0	0	0	0	0	L	10-30
11/28	Falcons	Р	0	0	0	0.0	0.0	0	0	0	0	0	0	0	0	0	0	0	0	0	0	0	0	0	0	0	L	14-21
12/05	at Rams	Р	2	1	1	0.0	0.0	0	0	0	0	0	0	0	0	0	0	0	0	0	0	0	0	0	0	0	L	7-37
12/12	at Titans	Р	0	0	0	0.0	0.0	0	0	0	0	0	0	0	0	0	0	0	0	1	0	1	0	0	0	0	L	0-20
12/19	Texans	Р	0	0	0	0.0	0.0	0	0	0	0	0	0	0	0	0	0	0	0	0	0	0	0	0	0	0	L	16-30
12/26	at Jets	S	7	5	2	0.0	0.0	0	0	0	0	0	0	0	0	0	0	0	0	1	1	0	0	0	0	0	L	21-26
2021 TO	TALS	15-1	14	8	6	0.0	0.0	0	0	0	0	0	0	0	0	0	0	0	0	4	2	2	0	0	0	0	2-13	

2020 GAME-BY-GAME REGULAR-SEASON STATISTICS (BUCCANEERS)

								ACKL	S			INTER	CIE .	211	NS) El	JMB				ST			MIS	C		
DATE	OPPONENT	P/S	T	K	S	Δ				YDS	QBH					PD			TD Y	/DS	TK			FF	FR	S	Α	W/L	SCORE
09/13	at Saints	.,,		•	•	•					۵.5.				PLA		•				•••	Ŭ	-	•	•	Ť		L	23-34
09/20	Panthers														SQL													w	31-17
09/27	at Broncos											PR.	ACT	TICE	SQL	JAD												w	28-10
10/04	Chargers											PR.	ACT	TICE	SQL	JAD												w	38-31
10/08	at Bears											PR.	ACT	TICE	SQL	JAD												L	19-20
10/18	Packers											PR.	ACT	TICE	SQL	JAD												w	38-10
10/25	at Raiders											PR.	ACT	TICE	SQL	JAD												W	45-20
11/02	at Giants											PR.	ACT	TICE	SQL	JAD												W	25-23
11/08	Saints											PR.	ACT	TICE	SQL	JAD												L	3-38
11/15	at Panthers											PR.	ACT	TICE	SQL	JAD												W	46-23
11/23	Rams											PR.	ACT	TICE	SQL	JAD												L	24-27
11/29	Chiefs	Р		0	0	0	0.0	0.0	0	0	0	0	0	0	0	0	0	0	0	0	0	0	0	0	0	0	0	L	24-27
12/13	Vikings											PR.	ACT	TICE	SQL	JAD												W	26-14
12/20	at Falcons	Р		0	0	0	0.0	0.0	0	0	0	0	0	0	0	0	0	0	0	0	0	0	0	0	0	0	0	W	31-27
12/26	at Lions	Р		0	0	0	0.0	0.0	0	0	0	0	0	0	0	0	0	0	0	0	0	0	0	0	0	0	0	W	47-7
01/03	Falcons	Р		0	0	0	0.0	0.0	0	0	0	0	0	0	0	0	0	0	0	0	0	0	0	0	0	0	0	W	44-27
2020 TO	OTALS	4-0		0	0	0	0.0	0.0	0	0	0	0	0	0	0	0	0	0	0	0	0	0	0	0	0	0	0	11-5	

2020 GAME-BY-GAME POSTSEASON STATISTICS (BUCCANEERS)

					Ţ	ACKL	ES			11	NTERO	EPT	ONS		C	. FUM	В			ST			MIS	C		
DATE	OPPONENT	P/S	TK	S A	SK	YDS	TFL	YDS	QBH	NO	YDS	LG	TD	PD	FF I	FR TD	YDS	TK	S	Α	FF	FR	S	Α	W/L	SCORE
01/09	at Washington										DI	D NO	T PL/	·Υ											W	31-23
01/17	at Saints										DI	D NO	T PL/	·Υ											W	30-20
01/24	at Packers										DI	D NO	T PL/	·Υ											W	31-26
02/07	Chiefs										DI	D NO	T PLA	Υ											W	31-9
2020 TO	TALS		0	0 0	0.0	0.0	0	0	0	0	0	0	0	0	0	0 0	0	0	0	0	0	0	0	0	4-0	



MEKHI SARGENT 36



POSITION: RUNNING BACK

HT: 5-8 | WT: 208 | DOB: 10-4-1997

COLLEGE: IOWA

HOMETOWN: KEY WEST, FLA.

ACQ: W (LAR)-'21

EXP: R

KEY TRANSACTIONS

Originally signed with Tennessee as an undrafted free agent on 5/13/2021 Signed with the Rams practice squad on 11/5/21 Claimed off of waivers by Jacksonvile from the L.A. Rams on 12/27/21

PRO

2021 (Titans and Rams)

Played in three games with Tennessee and three games with Los Angeles and totaled four carries for nine yards
 Signed to the Rams active roster on 12/8/21

Attended The University of Iowa and appeared in 34 career games from 2018-20
Carried the ball 354 times for 1,801 yards and 20 TDs, becoming the 11th player in Hawkeyes history to total 20-plus rushing TDs

Originally from Key West, Fla. and attended Key West High School Earned All-America honors as a senior

Earned first-team all-state honors as a senior after earning third-team honors as a sophomore and junior

Sport and recreation management major

			MEKHI	SARGENT'S	S NFL REGUL	AR SEASON I	RUSHING/I	RECEIVING	STATISTICS	3			
					RUS	SHING				REC	EIVING		
DATE	TEAM	GP	GS	NO.	YDS.	AVG.	LG	TD	NO.	YDS.	AVG.	LG	TD
2021	Titans	3	0	2	4	2.0	2	0	0	0	0.0	0	0
					Went from	Tennessee 1	to L.A. Ran	ns.					
2021	Rams	3	0	2	5	2.5	3	0	0	0	0.0	0	0
2021	TOTAL	6	0	4	9	2.3	3	0	0	0	0.0	0	0
NFL TO	TALS	6	0	4	9	2.3	3	0	0	0	0.0	0	0

			MEKHI	SARGENT'S N	FL REGULAI	R SEASON I	RETURN STA	TISTICS				
			KICKOFF	RETURNS					PUNT RETU	RNS		
DATE	TEAM	RET.	YDS.	AVG.	LG	TD	NO.	FC	YDS.	AVG.	LG	TD
2021	Titans	0	0	0.0 Went fr	0 rom Tennes	0 see to L.A.	0 Rams.	0	0	0.0	0	0
2021	Rams	0	0	0.0	0	0	0	0	0	0.0	0	0
2021	TOTAL	0	0	0.0	0	0	0	0	0	0.0	0	0
NFL TO	TALS	0	0	0.0	0	0	0	0	0	0.0	0	0

2021 GAME-BY-GAME REGULAR-SEASON STATISTICS (TITANS/RAMS)


				RUS	SHING				REC	EIVING				
DATE	OPPONENT	P/S	NO.	YDS.	AVG.	LG	TD	NO.	YDS.	AVG.	LG	TD	W/L	SCORE
09/12	Cardinals	Р	1	2	2.0	2	0	0	0	0.0	0	0	L	13-38
09/19	at Seahawks	Р	0	0	0.0	0	0	0	0	0.0	0	0	W	33-30+
09/26	Colts	Р	1	2	2.0	2	0	0	0	0.0	0	0	W	25-16
10/03	at Jets					0N	INACTIV	E LIST					L	24-27+
10/10	at Jaguars					0N	INACTIV	E LIST					W	37-19
10/18	Bills					0N	INACTIV	E LIST					W	34-31
10/24	Chiefs					I	DID NOT P	PLAY					W	27-3
10/31	at Colts					[DID NOT P	PLAY					W	34-31+
						Went fi	rom Titan :	s to Rams.						
11/07	Titans					PF	RACTICE S	QUAD					L	16-28
11/15	at 49ers					PF	RACTICE S	QUAD					L	10-31
11/28	at Packers					PF	RACTICE S	QUAD					L	28-36
12/05	Jaguars	P	2	5	2.5	3	0	0	0	0.0	0	0	W	37-7
12/13	at Cardinals	Р	0	0	0.0	0	0	0	0	0.0	0	0	W	30-23
12/21	Seahawks	Р	0	0	0.0	0	0	0	0	0.0	0	0	W	20-10
12/26	at Vikings					I	DID NOT P	PLAY					W	30-23
2021 TC	TALS	6-0	4	9	2.3	3	0	0	0	0.0	0	0	10-5	

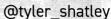
+ - Overtime





TYLER SHATLEY | 69







@tyler.shatley

POSITION: OFFENSIVE LINEMAN HT: 6-3 WT: 305 DOB: 5-5-1991 **COLLEGE: CLEMSON**

HOMETOWN: ICARD, N.C. ACQ: FA-'14

EXP: 8th YEAR

KEY TRANSACTIONS

- Originally signed by Jacksonville as an undrafted rookie on 5/12/14
 Re-signed with Jacksonville on 3/29/19

PRO

2021 (Jaguars)

- 12/26 at NYJ: Saw action on special teams
 12/19 vs. HOU: Saw action on special teams
 12/12 at TEN: Started at center and played all 55 offensive snaps
- 12/5 at LAR: Saw action on special teams and offense... Replaced Brandon Linder at center in the second quarter after Linder left the game with a back injury
- 11/28 vs. ATL: Saw action on special teams
- 11/21 vs. S.F.: Started at center and played all 46 offensive snaps 11/14 at IND: Started at center and played all 66 offensive snaps

- 11/7 vs. BUF: Started at center and played all 60 offensive snaps
 10/31 at SEA: Started at center and played all 176 offensive snaps
 10/17 vs. MIA: Started at center and played all 66 offensive snaps
 10/10 vs. TEN: Saw action on offense and special teams... Replaced Brandon Linder at center after he left the game in the fourth quarter
- with a knee injury 9/30 at CIN: Saw action on special teams
- 9/26 vs. ARI: Saw action on special teams
- 9/19 vs. DEN: Played in three special teams snaps
- 9/12 at HOU: Appeared on special teams

2020 (Jaguars)

- Appeared in all 16 games, making 10 starts along the offensive line... Part of an offensive line that helped rookie RB James Robinson tally
 the most scrimmage yards (1,414) and the second-most rushing yards (1,070), by an undrafted rookie in NFL history
- 9/20 at TEN: Saw action at center, replacing OL Brandon Linder after he left the game with a knee injury in the third quarter, and on special teams... Helped the team rush for 165 yards

2019 (Jaguars)

Appeared in all 16 games, primarily assisting on special teams

2018 (Jaguars)

Stepped in as the starting center after OL Brandon Linder was placed on injured reserve prior to Week 11

2017 (Jaguars)

- Part of an offensive line that helped the team lead the league in rushing for the first time in franchise history and allowed a franchise-low
- 11/5 vs. CIN: Started at center and helped the team rush for 149 yards... Part of a unit that did not allow a sack for the third time this season

2016 (Jaguars)

Made two starts at center and two at left guard while seeing action in all 16 games

2015 (Jaguars)

Saw action in 13 games, primarily on special teams

2014 (Jaguars)

Earned spot on opening day roster after joining club as a rookie free agent... Was inactive for 15 games

COLLEGE

- Began his career as a fullback for the Tigers, before moving to the defensive line in 2010 and the offensive line in the spring of 2012
- Played in 51 games with 27 starts
- Started 25 games on offense over his final two seasons and registered 60 knockdowns on 1,776 snaps As a senior in 2013, was a team captain and earned Third-Team All-ACC honors As a junior in 2013, named a Strength & Conditioning All-American by the NSCA

Graduated with a degree in civil engineering

- Attended East Burke (Icard, N.C.) High School where he was the No. 3 rated fullback in the nation by Tom Lemming
- Did not play on the offensive line in high school As a fullback, had 2,000 rushing yards and 31 TDs in his junior and senior seasons Also served as the team's punter and averaged 40.7 yards per punt



- Full name is Christian Tyler Shatley
 He and his wife, Natalie, have a son, Boone, and a daughter, Sutton
 Is an avid fisherman

				TYLER SHATLEY'S NFL REGULAR SEASON STATISTICS
DATE	TEAM	GP	GS	
2014	Jaguars	1	0	
2015	Jaguars	13	0	
2016	Jaguars	16	4	
2017	Jaguars	16	4	
2018	Jaguars	16	7	
2019	Jaguars	16	0	
2020	Jaguars	16	10	
2021	Jaguars	15	6	
NFL TO		109	31	

			TYLER SHATLEY'S NFL POSTSEASON STATISTICS
DATE TEAM	GP	GS	
2017 Jaguars	3	0	
NFL TOTALS	3	0	

DATE OPPONENT	P/S	W/L	
09/12 at Texans	Р	L	Ī
09/19 Broncos	Р	L	
09/26 Cardinals	Р	L	l
09/30 at Bengals	Р	L	l
10/10 Titans	Р	L	
10/17 Dolphins	S	W	
10/31 at Seahawks	S	L	
11/07 Bills	S	W	
11/14 at Colts	S	L	l
11/21 49ers	S	L	l
11/28 Falcons	Р	L	l
12/05 at Rams	Р	L	
12/12 at Titans	S	L	
12/19 Texans	Р	L	
12/26 at Jets	Р	L	l
2021 TOTALS	15-6	2-13	ı

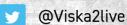
DATE	OPPONENT	P/S	W/L	SCO
09/13	Colts	Р	W	27-2
09/20	at Titans	Р	L	30-3
09/24	Dolphins	S	L	13-3
10/04	at Bengals	S	L	25-3
10/11	at Texans	Р	L	14-3
10/18	Lions	Р	L	16-3
10/25	at Chargers	S	L	29-3
11/08	Texans	Р	L	25-2
11/15	at Packers	S	L	20-2
11/22	Steelers	Р	L	3-27
11/29	Browns	S	L	25-2
12/06	at Vikings	S	L	24-27
12/13	Titans	S	L	10-3
12/20	at Ravens	S	L	14-4
12/27	Bears	S	L	17-4
01/03	at Colts	S	L	14-2
2020 TO	DTALS	16-10	1-15	

^{+ -} Overtime



LAVISKA SHENAULT JR. | 10







@hunchoviska



COLLEGE: COLORADO

HOMETOWN: DESOTO, TEXAS

ACQ: D2-'20 **EXP:** 2nd YEAR

KEY TRANSACTIONS

Originally drafted by Jacksonville in the second round (42nd overall) of the 2020 draft

2021 (Jaguars)

Placed on the Reserve/COVID-19 list on 12/24
12/19 vs. HOU: Started at wide receiver and recorded four receptions for 39 yards... Also had one rushing attempt for 10 yards
12/12 at TEN: Started at receiver and posted four receptions for 34 yards
12/15 at LAR: Saw action at wide receiver and recorded three receptions for 30 yards

11/28 vs. ATL: Started at wide receiver and posted a team-leading five receptions for 33 yards
11/21 vs. S.F.: Started at wide receiver and hauled in five passes for 50 yards... Became the second wide receiver in franchise history to

11/21 vs. S.F.: Started at wide receiver and hauled in five passes for 50 yards... Became the second wide receiver in franchise history to record 1,000 receiving yards and 100 rushing yards in his first two seasons
11/14 at IND: Started at wide receiver and recorded three receptions for 15 yards... Also had two rushes for 6 yards
11/7 vs. BUF: Started at wide receiver and hauled in four receptions for 24 yards
10/31 at SEA: Started at wide receiver and recorded two receptions for 13 yards and one rushing attempt for 8 yards
10/17 vs. MIA: Started at wide receiver and recorded six receptions for 54 yards... His 9-yard reception with 1 second left set up the game winning 53-yard field goal by K Matthew Wright
10/10 vs. TEN: Started at wide receiver and hauled in one catch for a career-long 58 yards
9/30 at CIN: Started at wide receiver and had team-highs in both receptions (six) and receiving yards (99)... Hauled in a 52-yard pass at the end of the second quarter which was the longest reception of his career and the longest completion of Trevor Lawrence's career

the end of the second quarter which was the longest reception of his career and the longest completion of Trevor Lawrence's career...

Added an 11-yard rush, marking the first 100-yard scrimmage game of his career

9/26 vs. ARI: Saw action on offense and recorded four catches for 48 yards

9/19 vs. DEN: Saw action at wide receiver and hauled in two receptions

9/12 at HOU: Saw action at wide receiver and recorded a team-high seven receptions for 50 yards... Also added one rush for 9 yards... With seven receptions in the game, became the fastest player (15 games) to reach 60 receptions in franchise history... After his 9-yard carry in the second quarter, he became the fourth wide receiver in franchise history to reach 100 rushing yards for his career and the fastest (15 games) wide receiver to 100 rushing yards in team history

2020 (Jaguars)

Appeared in 14 games during his rookie campaign, making 12 starts... Notched a team-high 58 receptions for 600 yards (10.3 rec. avg.) and five receiving TDs... Also ran 18 times for 91 yards (5.1 rush avg.), the most by a rookie wide receiver in franchise history... His 58 receptions and five receiving TDs are the second-most by a Jaguars rookie in franchise history while his 600 receiving yards rank as the

9/13 vs. IND: Started at wide receiver in his NFL debut and posted three receptions for 37 yards and one TD... Only rookie wide receiver

to catch a TD pass in Week 1

12/6 at MIN: Started at wide receiver, recording three receptions for 38 yards (12.7 rec. avg.) and one TD... Also rushed twice for 30 yards, becoming the first wide receiver in franchise history to record 30+ rushing yards, 30+ receiving yards and one TD in the first half of

1/3 at IND: Started at wide receiver, bringing in six receptions for 68 yards (11.3 rec. avg.) and two TDs, becoming the third rookie in franchise history to post at least two receiving TDs in the same game, joining Allen Hurns (2014) and Zach Miller (2009)

Declared for the draft following his junior season after appearing in 32 games and catching 149 career passes for 1,943 yards and 10 TDs... Added 42 rushes for 280 yards and seven TDs
Finished his career ranked eighth in school history in all-time receptions (149) and 11th in all-time receiving yards (1,943)
Scored a rushing and receiving TD in the same game five times during his career becoming the only player in school history to score two rushing TDs and two receiving TDs in the same game
Totaled eight 100-yard receiving games, the fifth-most in school history
Earned the Zach Jordan Award twice (2018 and 2019), presented annually to the school's most valuable player

Played at DeSoto (Texas) High School and caught 46 passes for 825 yards and nine TDs as a senior Has grown his hair as a tribute to his father, Laviska Sr., who died when he was 10 years old Said his goal as an NFL player is to be a mix of Larry Fitzgerald, Julio Jones and Jarvis Landry

- Represented by Klutch Sports, the same agency as LeBron James
 Favorite movie is the Kingsman and is very interested in film
 Other hobbies include video games, Sodoku and pick-up basketball games

			LAVISKA S	SHENAULT J	R.'S NFL REG	ULAR SEASO	IN RUSHIN	G/RECEIV	ING STATIS1	TICS			
					RECE	IVING				RU:	SHING		
DATE	TEAM	GP	GS	NO.	YDS.	AVG.	LG	TD	NO.	YDS.	AVG.	LG	TD
2020	Jaguars	14	12	58	600	10.3	36	5	18	91	5.1	17	0
2021	Jaguars	14	10	56	544	9.7	58	0	11	41	3.7	11	0
NFL TO	TALS	28	22	114	1,144	10.0	58	5	29	132	4.6	17	0



			LAVISKA S	HENAULT JR.'	'S NFL REG	ULAR SEAS	ON RETURN	STATISTICS	3			
			KICKOFF	RETURNS					PUNT RETU	RNS		
DATE	TEAM	RET.	YDS.	AVG.	LG	TD	NO.	FC	YDS.	AVG.	LG	TD
2020	Jaguars	0	0	0.0	0	0	0	0	0	0.0	0	0
2021	Jaguars	0	0	0.0	0	0	0	0	0	0.0	0	0
NFL TO	TALS	0	0	0.0	0	0	0	0	0	0.0	0	0

SINGLE-GAME HIGHS: RUSHING/RECEIVING

Rush Attempts	5 at Tennessee Titans, Sep 20, 2020 3 at Los Angeles Rams, Dec 05, 2021	Receiving TDs	2 at Indianapolis Colts, Jan 03, 2021 1 vs. Chicago Bears, Dec 27, 2020
Rushing Yards	37 at Tennessee Titans, Sep 20, 2020		2 more at 1.
-	30 at Minnesota Vikings, Dec 06, 2020	All-Purpose Yards	110 at Cincinnati Bengals, Sep 30, 2021
Longest Runs	17 at Minnesota Vikings, Dec 06, 2020		91 at Cincinnati Bengals, Oct 04, 2020
-	14 at Tennessee Titans, Sep 20, 2020	Miscellaneous Tackles	1 vs. Denver Broncos, Sep 19, 2021
Receptions	7 at Houston Texans, Sep 12, 2021		1 at Indianapolis Colts, Jan 03, 2021
•	7 at Houston Texans, Oct 11, 2020		1 more at 1.
Receiving Yards	99 at Cincinnati Bengals, Sep 30, 2021	Most TDs	2 at Indianapolis Colts, Jan 03, 2021
•	86 at Cincinnati Bengals, Oct 04, 2020		1 vs. Chicago Bears, Dec 27, 2020
Longest Receptions	58 vs. Tennessee Titans, Oct 10, 2021		2 more at 1.
	52 at Cincinnati Bengals, Sep 30, 2021	Receiving Average	17.2 at Cincinnati Bengals, Oct 04, 2020 16.5 at Cincinnati Bengals, Sep 30, 2021

2021 GAME-BY-GAME REGULAR-SEASON STATISTICS (JAGUARS)

				REC	EIVING				RU	SHING				
DATE	OPPONENT	P/S	NO.	YDS.	AVG.	LG	TD	NO.	YDS.	AVG.	LG	TD	W/L	SCORE
09/12	at Texans	Р	7	50	7.1	14	0	1	9	9.0	9	0	L	21-37
09/19	Broncos	Р	2	-3	-1.5	5	0	1	0	0.0	0	0	L	13-23
09/26	Cardinals	Р	4	48	12.0	20	0	0	0	0.0	0	0	L	19-31
09/30	at Bengals	S	6	99	16.5	52	0	1	11	11.0	11	0	L	21-24
10/10	Titans	S	1	58	58.0	58	0	0	0	0.0	0	0	L	19-37
10/17	Dolphins	S	6	54	9.0	12	0	0	0	0.0	0	0	W	23-20
10/31	at Seahawks	S	2	13	6.5	7	0	1	8	8.0	8	0	L	7-31
11/07	Bills	S	4	24	6.0	9	0	1	-4	-4.0	-4	0	W	9-6
11/14	at Colts	S	3	15	5.0	6	0	2	6	3.0	5	0	L	17-23
11/21	49ers	S	5	50	10.0	16	0	0	0	0.0	0	0	L	10-30
11/28	Falcons	S	5	33	6.6	24	0	0	0	0.0	0	0	L	14-21
12/05	at Rams	Р	3	30	10.0	17	0	3	1	0.3	3	0	L	7-37
12/12	at Titans	S	4	34	8.5	14	0	0	0	0.0	0	0	L	0-20
12/19	Texans	S	4	39	9.8	11	0	1	10	10.0	10	0	L	16-30
12/26	at Jets					RES	SERVE/CO	OVID-19					L	21-26
2021 T	OTALS	14-10	56	544	9.7	58	0	11	41	3.7	11	0	2-13	

				REC	EIVING				RU:	SHING		•		
DATE	OPPONENT	P/S	NO.	YDS.	AVG.	LG	TD	NO.	YDS.	AVG.	LG	TD	W/L	SCORE
09/13	Colts	S	3	37	12.3	18	1	2	10	5.0	5	0	W	27-20
09/20	at Titans	Р	3	35	11.7	14	0	5	37	7.4	14	0	L	30-33
09/24	Dolphins	S	5	33	6.6	16	0	1	1	1.0	1	0	L	13-31
10/04	at Bengals	S	5	86	17.2	28	0	1	5	5.0	5	0	L	25-33
10/11	at Texans	S	7	79	11.3	25	0	0	0	0.0	0	0	L	14-30
10/18	Lions	S	3	10	3.3	4	0	1	1	1.0	1	0	L	16-34
10/25	at Chargers	S	3	44	14.7	36	0	1	0	0.0	0	0	L	29-39
11/08	Texans	S	1	-1	-1.0	-1	0	0	0	0.0	0	0	L	25-27
11/15	at Packers						INACTIV	/E					L	20-24
11/22	Steelers						INACTIV	/E					L	3-27
11/29	Browns	S	3	31	10.3	13	0	1	6	6.0	6	0	L	25-27
12/06	at Vikings	S	3	38	12.7	28t	1	2	30	15.0	17	0	L	24-27+
12/13	Titans	S	6	49	8.2	22	0	1	2	2.0	2	0	L	10-31
12/20	at Ravens	Р	5	43	8.6	21	0	2	1	0.5	1	0	L	14-40
12/27	Bears	S	5	48	9.6	34t	1	0	0	0.0	0	0	L	17-41
01/03	at Colts	S	6	68	11.3	21	2	1	-2	-2.0	-2	0	L	14-28
2020 TO	OTALS	14-12	58	600	10.3	36	5	18	91	5.1	17	0	1-15	

^{+ -} Overtime





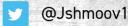
JORDAN SMITH 92

POSITION: DEFENSIVE END/OUTSIDE LINEBACKER

HT: 6-7 WT: 250 DOB: 4-10-1998 **COLLEGE: ALABAMA-BIRMINGHAM**

HOMETOWN: LITHONIA, GA.

ACQ: D4-'21 EXP: R





@jshmoov1

KEY TRANSACTIONS

Originally drafted by Jacksonville in the fourth round (121st) of the 2021 draft

2021 (Jaguars)

- Placed on the Reserve/COVID-19 list on 12/24 12/19 vs. HOU: Inactive 12/12 at TEN: Inactive 12/5 at LAR: Inactive

- 11/28 vs. ATL: Inactive 11/21 vs. S.F.: Inactive
- 11/14 at IND: Inactive
- 11/7 vs. BUF: Inactive 10/31 at SEA: Inactive

- 10/17 vs. MIA: Inactive 10/10 vs. TEN: Inactive
- 9/30 at CIN: Inactive
- 9/26 vs. ARI: Inactive 9/19 vs. DEN: Inactive
- 9/12 at HOU: Inactive

- As a redshirt junior, he was First Team All-Conference USA... Selected to Reese's Senior Bowl... Finished with 43 total tackles, 9.5 tackles
- for loss, 4.5 sacks, one interception and eight quarterback hurries... His 9.5 tackles for loss and 4.5 sacks were team highs In his redshirt sophomore season, finished with 53 total tackles, 17.5 tackles for loss and 10.0 sacks... Also added four forced fumbles and eight quarterback hurries... His 10 sacks were the fifth most in program history... Had a sack in nine games and a tackles for loss in 12... Second Team All-Conference USA

- Smith's cousin, Eric Stokes, was drafted by Green Bay in the first round (29th overall) of the 2021 NFL draft
 Growing up he thought he was going to be a professional basketball player
 Likes listening to motivational speakers every day

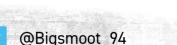
				JO	RD	AN	SMITH	ł's nf	L REG	ULAR	SEASO	IN DE	FENSI	VE S	TATI	STIC	S										
							T/	ACKLE	S				NTERC	EPT	IONS	3		0. F	UME	}			ST			MI:	SC
DATE	TEAM	GP	GS	TK	S	Α	TFL	YDS	SK	YDS	QBH	NO	YDS	LG	TD	PD	FF	FR	TD	YDS	TK	S	Α	FF	FR	S	Α
2021	Jaguars	0	0	0	0	0	0	0	0.0	0.0	0	0	0	0	0	0	0	0	0	0	0	0	0	0	0	0	0
NFL TO	TALS	0	0	0	0	0	0	0	0.0	0.0	0	0	0	0	0	0	0	0	0	0	0	0	0	0	0	0	0

					•	TACKL	ES				INTERC	EPTI	ONS	1	0. FU	MB			ST			MIS	С		
DATE	OPPONENT	P/S	TK	S	A SK	YDS	TFL	YDS	QBH	NC) YDS	LG	TD PD	FF	FR '	TD YE	os i	TK S	5 A	FF	FR	S	Α	W/L	SCORE
09/12	at Texans											INAC	TIVE											L	21-37
09/19	Broncos											INAC	TIVE											L	13-23
09/26	Cardinals											INAC	TIVE											L	19-31
09/30	at Bengals											INAC	TIVE											L	21-24
10/10	Titans											INAC	TIVE											L	19-37
10/17	Dolphins											INAC	TIVE											W	23-20
10/31	at Seahawks											INAC	TIVE											L	7-31
11/07	Bills											INAC	TIVE											W	9-6
11/14	at Colts											INAC	TIVE											L	17-23
11/21	49ers											INAC	TIVE											L	10-30
11/28	Falcons											INAC	TIVE											L	14-21
12/05	at Rams											INAC	TIVE											L	7-37
12/12	at Titans											INAC	TIVE											L	0-20
12/19	Texans											INAC	TIVE											L	16-30
12/26	at Jets										RESE	RVE/	COVID-1	9										L	21-26
2021 TO	OTALS		0	0 (0.0	0.0	0	0	0	(0 0	0	0 0	0	0	0	0	0 (0 0	0	0	0	0	2-13	





DAWUANE SMOOT 91



POSITION: DEFENSIVE LINEMAN HT: 6-3 WT: 275 DOB: 3-2-1995

COLLEGE: ILLINOIS

HOMETOWN: GROVEPORT, OHIO

ACQ: D3-'17 **EXP:** 5th YEAR



@bigsmoot 94

KEY TRANSACTIONS

- Originally drafted by Jacksonville in the third round (68th overall) of the 2017 draft
- Re-signed by Jacksonville in February 2021

PRO

2021 (Jaguars)

- 12/26 at NYJ: Started at outside linebacker and recorded four total tackles (three solo), including one tackle for loss, and one QB hit
- 12/19 vs. HOU: Started at outside linebacker and recorded five tackles (one solo)
 12/12 at TEN: Started along the defensive line and posted two total tackles, including 1.0 sack and three QB hits
- 12/5 at LAR: Started along the defensive line and tied a career-high with five total tackles, including 0.5 sack, and posted one pass

- 11/28 vs. ATL: Saw action on defense
 11/21 vs. S.F.: Saw action on defense
 11/14 at IND: Started at outside linebacker and recorded five total tackles (three solo)
- 11/7 vs. BUF: Posted three tackles, including 1.0 sack, and one forced fumble
 10/31 at SEA: Saw action on defense and recorded three total tackles, including 1.0 sack, two tackles for loss and one QB hit
- 10/17 vs. MIA: Started at outside linebacker and finished with two total tackles and one QB hit 10/10 vs. TEN: Sacked QB Ryan Tannehill for an 11-yard loss in the third quater and finished the game with 1.5 sacks, marking the third multi-sack game of his career 9/30 at CIN: Started along the defensive line and totaled one quarterback hit
- 9/26 vs. ARI: Saw action on the defensive line and recorded two total tackles and one pass defensed
- 9/19 vs. DEN: Started at defensive end and recorded one tackle and two QBH
- 9/12 at HOU: Saw action on defense

2020 (Jaguars)

- Saw action in all 16 games, starting seven... Notched a career-best 25 tackles (21 solo) and led the team with 5.5 sacks... Also posted five tackles for loss and two forced fumbles
- 10/11 at HOU: Earned his first career start at defensive end and collected two tackles, including 1.0 sack... One of his three pressures helped force CB Sidney Jones IV's second-quarter INT
- 12/20 at BAL: Started at defensive end and tallied three solo tackles, 1.0 sack and one forced fumble

2019 (Jaguars)

- Appeared in all 16 games, amassing 17 tackles (12 solo), 6.0 sacks and one fumble recovery 9/19 vs. TEN: Posted three tackles (two solo) including his first two career sacks 12/22 at ATL: Saw action at defensive end and notched 1.0 sack

- 12/29 vs. IND: Posted two tackles, 1.0 sack and one fumble recovery

2018 (Jaguars)

- 11/11 at IND: Made his season debut and recorded one tackle
- 12/2 vs. IND: Saw action on the defensive line, posting two tackles (one solo)

2017 (Jaguars)

- 9/10 at HOU: Made his NFL debut and recorded one solo tackle
- 11/26 at ARI: Recorded two solo tackles and two solo special teams tackles

COLLEGE

- Finished his career with 24 straight starts Tied for sixth in Illinois history with 38.5 tackles for a loss and eighth with 16.5 career sacks
- Named team captain as a senior, starting all 12 games at defensive tackle and totaled 56 tackles, 15 for a loss, 10 QB pressures, 5.0 sacks, two forced fumbles and one pass defensed Recorded 8.0 sacks in his junior year

PERSONAL

- Goes by "D.J."
- Attended Groveport Madison (Ohio) High School
 In his final two seasons, totaled 204 tackles, 24.0 sacks, five forced fumbles, four passes defensed and one fumble recovery
 Earned defensive MVP at Madison his junior and senior years
 Has his own personal YouTube channel, 'Smoot TV', that chronicles his NFL journey on and off the field
 Received national media attention from various outlets after delivering his wife's baby, Ahlani, in his living room



				DAV	VUA	NE S	MOOT	'S NFI	L REGL	ILAR S	EASON	DEF	ENSIV	E ST	ATIS	TICS											
							T/	ACKLE	S			11	ITERC	EPT	IONS	;		0. F	UMB	3			ST			MIS	C
DATE	TEAM	GP	GS	ΤK	S	Α	TFL	YDS	SK	YDS	QBH	NO	YDS	LG	TD	PD	FF	FR	TD	YDS	TK	S	Α	FF	FR	S	Α
2017	Jaguars	16	0	15	11	4	2	1	0.0	0.0	5	0	0	0	0	0	0	0	0	0	5	3	2	0	0	0	0
2018	Jaguars	8	0	4	3	1	1	1	0.0	0.0	3	0	0	0	0	0	0	0	0	0	0	0	0	0	0	0	0
2019	Jaguars	16	0	17	12	5	6	32	6.0	32.0	7	0	0	0	0	0	0	1	0	0	0	0	0	0	0	0	0
2020	Jaguars	16	7	25	21	4	5	23	5.5	23.0	17	0	0	0	0	0	2	0	0	0	0	0	0	0	0	0	0
2021	Jaguars	15	9	35	21	14	6	40	5.0	40.5	15	0	0	0	0	2	1	0	0	0	0	0	0	0	0	0	0
NFL TO	TALS	71	16	96	68	28	20	97	16.5	95.5	47	0	0	0	0	2	3	1	0	0	5	3	2	0	0	0	0

					ΑW	UAI	NE SM	OOT'S	NFL	POSTS	SEASOI	N DEF	ENSIV	E ST	ATIS	TICS											
							T/	ACKLE	S				NTERC	EPT	IONS	3		0. F		}			ST			MI:	SC
DATE	TEAM	GP	GS	ΤK	S	Α	TFL	YDS	SK	YDS	QBH	NO	YDS	LG	TD	PD	FF	FR	TD	YDS	TK	S	Α	FF	FR	S	Α
2017	Jaguars	3	0	0	0	0	0	0	0.0	0.0	2	0	0	0	0	0	0	0	0	0	1	1	0	0	0	0	0
NFL TO	TALS	3	0	0	0	0	0	0	0.0	0.0	2	0	0	0	0	0	0	0	0	0	1	1	0	0	0	0	0

SINGLE-GAME HIGHS: DEFENSIVE

Fumble Recoveries

Special Teams Tackles

Tackles For Loss

1 vs. Indianapolis Colts, Dec 29, 2019

2 at Seattle Seahawks, Oct 31, 2021

2 at Minnesota Vikings, Dec 06, 2020

2 at Arizona Cardinals, Nov 26, 2017

1 vs. Indianapolis Colts, Dec 03, 2017

...1 more at 2.

...2 more at 1.

Total Tackles 5 vs. Houston Texans, Dec 19, 2021

5 at Los Angeles Rams, Dec 05, 2021

...1 more at 5.

Passes Defensed

2.0 at Minnesota Vikings, Dec 06, 2020 Sacks

2.0 vs. Tennessee Titans, Sep 19, 2019

1 at Los Angeles Rams, Dec 05, 2021 1 vs. Arizona Cardinals, Sep 26, 2021

1 vs. Buffalo Bills, Nov 07, 2021

Forced Fumbles 1 at Baltimore Ravens, Dec 20, 2020

...1 more at 1.


SINGLE-GAME HIGHS - POSTSEASON: DEFENSIVE

Special Teams Tackles 1 at New England Patriots, Jan 21, 2018

						ΤA	CKLES	S			IN	TERC	ΕPΤ	ONS			0. F	UMB	3		9	Τ			MIS	С		
DATE	OPPONENT	P/S	TK	S	Α	SK	YDS	TFL	YDS	QBH	NO	YDS	LG	TD	PD	FF	FR	TD	YDS	TK	S.	A	FF I	FR	S	Α	W/L	SCORE
09/12	at Texans	Р	0	0	0	0.0	0.0	0	0	0	0	0	0	0	0	0	0	0	0	0	0	0	0	0	0	0	L	21-37
09/19	Broncos	S	1	0	1	0.0	0.0	0	0	2	0	0	0	0	0	0	0	0	0	0	0	0	0	0	0	0	L	13-23
09/26	Cardinals	Р	2	2	0	0.0	0.0	0	0	0	0	0	0	0	1	0	0	0	0	0	0	0	0	0	0	0	L	19-31
09/30	at Bengals	S	0	0	0	0.0	0.0	0	0	1	0	0	0	0	0	0	0	0	0	0	0	0	0	0	0	0	L	21-24
10/10	Titans	Р	3	2	1	1.5	11.0	1	11	3	0	0	0	0	0	0	0	0	0	0	0	0	0	0	0	0	L	19-37
10/17	Dolphins	S	2	0	2	0.0	0.0	0	0	1	0	0	0	0	0	0	0	0	0	0	0	0	0	0	0	0	W	23-20
10/31	at Seahawks	Р	3	2	1	1.0	11.0	2	13	1	0	0	0	0	0	0	0	0	0	0	0	0	0	0	0	0	L	7-31
11/07	Bills	S	3	3	0	1.0	9.0	1	9	2	0	0	0	0	0	1	0	0	0	0	0	0	0	0	0	0	W	9-6
11/14	at Colts	S	5	3	2	0.0	0.0	0	0	0	0	0	0	0	0	0	0	0	0	0	0	0	0	0	0	0	L	17-23
11/21	49ers	Р	0	0	0	0.0	0.0	0	0	0	0	0	0	0	0	0	0	0	0	0	0	0	0	0	0	0	L	10-30
11/28	Falcons	Р	0	0	0	0.0	0.0	0	0	0	0	0	0	0	0	0	0	0	0	0	0	0	0	0	0	0	L	14-21
12/05	at Rams	S	5	3	2	0.5	2.5	0	0	1	0	0	0	0	1	0	0	0	0	0	0	0	0	0	0	0	L	7-37
12/12	at Titans	S	2	2	0	1.0	7.0	1	7	3	0	0	0	0	0	0	0	0	0	0	0	0	0	0	0	0	L	0-20
12/19	Texans	S	5	1	4	0.0	0.0	0	0	0	0	0	0	0	0	0	0	0	0	0	0	0	0	0	0	0	L	16-30
12/26	at Jets	S	4	3	1	0.0	0.0	1	0	1	0	0	0	0	0	0	0	0	0	0	0	0	0	0	0	0	L	21-26
2021 TO	OTALS	15-9	35	21	14	5.0	40.5	6	40	15	0	0	0	0	2	1	0	0	0	0	0	0	0	0	0	0	2-13	

						TA	CKLE	S			IN	TERC	EPT	ONS			0. F	UMB	}			ST			MIS	C		
DATE	OPPONENT	P/S	TK	S	A	SK	YDS	TFL	YDS	QBH	NO	YDS	LG	TD	PD	FF	FR	TD	YDS	TK	S	Α	FF	FR	S	Α	W/L	SCORE
09/13	Colts	Р	0	0	0	0.0	0.0	0	0	1	0	0	0	0	0	0	0	0	0	0	0	0	0	0	0	0	W	27-20
09/20	at Titans	Р	1	1	0	0.0	0.0	0	0	0	0	0	0	0	0	0	0	0	0	0	0	0	0	0	0	0	L	30-33
09/24	Dolphins	Р	0	0	0	0.0	0.0	0	0	0	0	0	0	0	0	0	0	0	0	0	0	0	0	0	0	0	L	13-31
10/04	at Bengals	Р	3	3	0	0.0	0.0	1	1	0	0	0	0	0	0	0	0	0	0	0	0	0	0	0	0	0	L	25-33
10/11	at Texans	S	2	2	0	1.0	2.0	1	2	4	0	0	0	0	0	0	0	0	0	0	0	0	0	0	0	0	L	14-30
10/18	Lions	Р	2	1	1	0.0	0.0	0	0	1	0	0	0	0	0	0	0	0	0	0	0	0	0	0	0	0	L	16-34
10/25	at Chargers	Р	2	1	1	0.5	1.0	0	0	2	0	0	0	0	0	0	0	0	0	0	0	0	0	0	0	0	L	29-39
11/08	Texans	Р	1	0	1	0.0	0.0	0	0	1	0	0	0	0	0	0	0	0	0	0	0	0	0	0	0	0	L	25-27
11/15	at Packers	Р	0	0	0	0.0	0.0	0	0	0	0	0	0	0	0	0	0	0	0	0	0	0	0	0	0	0	L	20-24
11/22	Steelers	Р	1	1	0	0.0	0.0	0	0	1	0	0	0	0	0	0	0	0	0	0	0	0	0	0	0	0	L	3-27
11/29	Browns	S	1	1	0	1.0	6.0	1	6	1	0	0	0	0	0	0	0	0	0	0	0	0	0	0	0	0	L	25-27
12/06	at Vikings	S	4	3	1	2.0	14.0	2	14	3	0	0	0	0	0	0	0	0	0	0	0	0	0	0	0	0	L	24-27+
12/13	Titans	S	2	2	0	0.0	0.0	0	0	0	0	0	0	0	0	1	0	0	0	0	0	0	0	0	0	0	L	10-31
12/20	at Ravens	S	3	3	0	1.0	0.0	0	0	2	0	0	0	0	0	1	0	0	0	0	0	0	0	0	0	0	L	14-40
12/27	Bears	S	1	1	0	0.0	0.0	0	0	1	0	0	0	0	0	0	0	0	0	0	0	0	0	0	0	0	L	17-41
01/03	at Colts	S	2	2	0	0.0	0.0	0	0	0	0	0	0	0	0	0	0	0	0	0	0	0	0	0	0	0	L	14-28
2020 TO	TALS	16-7	25	21	4	5.5	23.0	5	23	17	0	0	0	0	0	2	0	0	0	0	0	0	0	0	0	0	1-15	

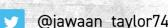
^{+ -} Overtime



JAWAAN TAYLOR 75

POSITION: OFFENSIVE LINEMAN

HT: 6-5 WT: 330 DOB: 11-25-1997





@iawaan.

KEY TRANSACTIONS Originally drafted by Jacksonville in the second round (35th overall) of the 2019 draft

COLLEGE: FLORIDA

ACQ: D2-'19 **EXP: 3rd YEAR**

HOMETOWN: COCOA, FLA.

2021 (Jaguars)

Taylor has played in every offensive snap (3,113) since being drafted in 2019... Taylor is the only Jaguars player on offense or defense to appear in every snap from scrimmage since 2019
12/26 at NYJ: Started at right tackle and played all 73 offensive snaps
12/19 vs. HOU: Started at right tackle and played all 70 offensive snaps... Surpassed 3,000 consecutive snaps played
12/12 at TEN: Started at right tackle and played all 55 offensive snaps
12/5 at LAR: Started at right tackle and played all 59 offensive snaps
11/28 vs. ATL: Started at right tackle and played all 73 offensive snaps
11/28 vs. ATL: Started at right tackle and played all 66 offensive snaps

- 11/28 vs. ATL: Started at right tackle and played all /3 oriensive snaps
 11/21 vs. S.F.: Started at right tackle and played all 46 offensive snaps
 11/14 at IND: Started at right tackle and played all 66 offensive snaps
 11/7 vs. BUF: Started at right tackle and played all 61 offensive snaps
 10/31 at SEA: Started at right tackle and played all 76 snaps on offense
 10/17 vs. MIA: Started at right tackle and played all 66 offensive snaps
 10/10 vs. TEN: Started at right tackle and helped RB James Robinson rush for a career-high 149 yards
 9/30 at CIN: Started at right tackle and played all 56 offensive snaps
 9/26 vs. ARI: Started at right tackle and played all 68 offensive snaps... Helped the offense rush for 159 yards on 29 attempts
 9/19 vs. PRN: Started at right tackle and played in all 56 offensive snaps...
- 9/19 vs. DEN: Started at right tackle and played in all 56 offensive snaps
- 9/12 at HOU: Started at right tackle and appeared in all 74 offensive snaps

2020 (Jaguars)

Started all 16 games in which he appeared at right tackle... Part of an offensive line that helped rookie RB James Robinson tally the most scrimmage yards (1,414) and the second-most rushing yards (1,070) by an undrafted rookie in NFL history

• Started in all 16 games, becoming the first Jaguars rookie on offense to start in all 16 games since OL Maurice Williams in 2001... Part of an offensive line that helped RB Leonard Fournette gain 1,674 yards from scrimmage... Fournette became the only Jaguars player since 2011 to post at least 1,500 scrimmage yards in a single season

- Did not miss a game in his three-year career for the Gators, playing in all 37 games with 35 starts (33 at right tackle, two at left tackle) Was part of a Gator offensive line in 2018 that allowed 18 sacks, the 20th-fewest in the NCAA and third-fewest in the SEC, garnering Second-Team All-SEC accolades from Athlon Sports Declared for the NFL Draft following his junior season

- Attended Cocoa (Fla.) High School Member of the 2015 Florida Class 4A First Team All-State
- As a senior, helped his team to a 10-3 record and reach the Class 4A State Semifinals
- Son of Robert and Wendy Taylor Learned to play the drums in church
- Avid fisherman and caught a 400 lb. goliath grouper while fishing in 2020

	JAWAAN TAYLOR'S NFL REGULAR SEASON STATISTICS									
DATE	TEAM	GP	GS							
2019	Jaguars	16	16							
2020	Jaguars	16	16							
2021	Jaguars	15	15							
NFL TO	NFL TOTALS 47 47									



DATE OPPONEN	IT P/S	W/I
09/12 at Texans	S	L
09/19 Broncos	S	L
09/26 Cardinals	S	L
09/30 at Bengal	s S	L
10/10 Titans	S	L
10/17 Dolphins	S	W
10/31 at Seahav	vks S	L
11/07 Bills	S	W
11/14 at Colts	S	L
11/21 49ers	S	L
11/28 Falcons	S	L
12/05 at Rams	S	L
12/12 at Titans	S	L
12/19 Texans	S	L
12/26 at Jets	S	L
2021 TOTALS	15-15	2-13

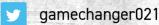
DATE	OPPONENT	P/S	W/L	SCORE
09/13	Colts	S	W	27-20
09/20	at Titans	S	L	30-33
09/24	Dolphins	S	L	13-31
10/04	at Bengals	S	L	25-33
10/11	at Texans	S	L	14-30
10/18	Lions	S	L	16-34
10/25	at Chargers	S	L	29-39
11/08	Texans	S	L	25-27
11/15	at Packers	S	L	20-24
11/22	Steelers	S	L	3-27
11/29	Browns	S	L	25-27
12/06	at Vikings	S	L	24-27+
12/13	Titans	S	L	10-31
12/20	at Ravens	S	L	14-40
12/27	Bears	S	L	17-41
01/03	at Colts	S	L	14-28
2020 TO	OTALS	16-16	1-15	

^{+ -} Overtime



DANIEL THOMAS | 20







@daniel dt21



COLLEGE: AUBURN HOMETOWN: MONTGOMERY, ALA.

ACQ: D5A-'20 **EXP:** 2nd YEAR

KEY TRANSACTIONS

Originally drafted by Jacksonville in the fifth round (157th overall) of the 2020 draft

2021 (Jaguars)

12/26 at NYJ: Saw action on defense and special teams and recorded six total tackles (three solo)
12/19 vs. HOU: Saw action on defense and special teams... Replaced Rayshawn Jenkins at safety after Jenkins left the game with an

12/12 at TEN: Saw action on special teams

12/5 at LAR: Saw action on special teams and downed one punt on the 1-yard line

11/28 vs. ATL: Saw action on special teams

11/21 vs. S.F.: Saw action on defense and special teams

11/14 at IND: Saw action on 24 special teams snaps
11/7 vs. BUF: Saw action on 14 special teams snaps
10/31 at SEA: Saw action on 17 special teams snaps
10/17 vs. MIA: Saw action on 18 special teams snaps
10/10 vs. TEN: Saw action on defense and special teams
10/10 vs. TEN: Saw action on 15 special teams

9/30 at CIN: Saw action on 15 special teams snaps

9/26 vs. ARI: Played 20 snaps on special teams

9/19 vs. DEN: Saw action in 15 special teams snaps

9/12 at HOU: Inactive

2020 (Jaguars)

Appeared in nine games, making one start, before being placed on the reserve/injured list on Nov. 24 with an arm injury... Season totals include 15 tackles (13 solo), three special teams tackles, two passes defensed and one INT... Also blocked a punt and returned it for a TD in Week 7 vs. LAC, becoming the first Jaguars player to score on a blocked punt since CB Mike Harris in 2012

9/13 vs. IND: Saw action on special teams in his NFL debut and made one special teams tackle

10/25 at LAC: Saw action at safety, posting one tackle, and on special teams, blocking a punt and returning it 16 yards for a third-quarter

11/22 vs. PIT: Made his second consecutive start, recording his first career interception off a pass from QB Ben Roethlisberger before exiting the game early with an arm injury

Played 51 games at Auburn during his four-year career, amassing 199 tackles (124 solo), 13 passes defensed, 9.0 tackles for loss, five INTs, three forced fumbles and two fumble recoveries

Two-year starter at safety who was also a team captain during his senior campaign in 2019

PERSONAL

• Attended Robert E. Lee (Alabama) High School, where he recorded 87 tackles, seven INTs, five tackles for loss, three punt return TDs and two INT returns for a TD

Also played basketball, track and tennis
Son of Regina and Stanley Thomas
Has three brothers: Davy, Mario and Joshua
Received the 2019 Hard-Fighting Soldier Award for his leadership in Fellowship of Christian Athletes amid adversity

	DANIEL THOMAS' NFL REGULAR SEASON DEFENSIVE STATISTICS																										
							TΑ	CKLES	S				NTERC	EPT	ONS	;		0. F	UMB	}			ST			MIS	SC
DATE	TEAM	GP	GS	ΤK	S	Α	TFL	YDS	SK	YDS	QBH	NO	YDS	LG	TD	PD	FF	FR	TD	YDS	TK	S	Α	FF	FR	S	Α
2020	Jaguars	10	2	15	13	2	0	0	0.0	0.0	0	1	53	53	0	2	0	0	0	0	3	3	0	0	0	0	0
2021	Jaguars	14	0	12	7	5	0	0	0.0	0.0	0	0	0	0	0	0	0	0	0	0	3	1	2	0	0	0	0
NFL TO	TALS	24	2	27	20	7	0	0	0.0	0.0	0	1	53	53	0	2	0	0	0	0	6	4	2	0	0	0	0

SINGLE-GAME HIGHS: DEFENSIVE

Total Tackles 7 at Green Bay Packers, Nov 15, 2020 7 at Houston Texans. Oct 11, 2020 **Passes Defensed** 2 vs. Pittsburgh Steelers, Nov 22, 2020 Interceptions 1 vs. Pittsburgh Steelers, Nov 22, 2020

Special Teams Tackles

Interception Return Yards 53 vs. Pittsburgh Steelers, Nov 22, 2020 2 at Cincinnati Bengals, Sep 30, 2021 1 vs. Houston Texans, Dec 19, 2021



2021 JACKSONVILLE JAGUARS WEEKLY RELEASE

165

...3 more at 1.

						T	ACKL	ES			ΙN	TERC	EPTI	ONS			0. F	UMB	}			ST			MIS	С		
DATE	OPPONENT	P/S	TK	S	Α	SK	YDS	TFL	YDS	QBH	ИО	YDS	LG	TD	PD	FF	FR	TD	YDS	TK	S	Α	FF	FR	S	Α	W/L	SCORE
09/12	at Texans											- 1	NAC	TIVE													L	21-37
09/19	Broncos	Р	0	0	0	0.0	0.0	0	0	0	0	0	0	0	0	0	0	0	0	0	0	0	0	0	0	0	L	13-23
09/26	Cardinals	Р	0	0	0	0.0	0.0	0	0	0	0	0	0	0	0	0	0	0	0	0	0	0	0	0	0	0	L	19-31
09/30	at Bengals	Р	0	0	0	0.0	0.0	0	0	0	0	0	0	0	0	0	0	0	0	2	0	2	0	0	0	0	L	21-24
10/10	Titans	Р	0	0	0	0.0	0.0	0	0	0	0	0	0	0	0	0	0	0	0	0	0	0	0	0	0	0	L	19-37
10/17	Dolphins	Р	0	0	0	0.0	0.0	0	0	0	0	0	0	0	0	0	0	0	0	0	0	0	0	0	0	0	W	23-20
10/31	at Seahawks	Р	0	0	0	0.0	0.0	0	0	0	0	0	0	0	0	0	0	0	0	0	0	0	0	0	0	0	L	7-31
11/07	Bills	Р	0	0	0	0.0	0.0	0	0	0	0	0	0	0	0	0	0	0	0	0	0	0	0	0	0	0	W	9-6
11/14	at Colts	Р	0	0	0	0.0	0.0	0	0	0	0	0	0	0	0	0	0	0	0	0	0	0	0	0	0	0	L	17-23
11/21	49ers	Р	4	2	2	0.0	0.0	0	0	0	0	0	0	0	0	0	0	0	0	0	0	0	0	0	0	0	L	10-30
11/28	Falcons	Р	0	0	0	0.0	0.0	0	0	0	0	0	0	0	0	0	0	0	0	0	0	0	0	0	0	0	L	14-21
12/05	at Rams	Р	0	0	0	0.0	0.0	0	0	0	0	0	0	0	0	0	0	0	0	0	0	0	0	0	0	0	L	7-37
12/12	at Titans	Р	0	0	0	0.0	0.0	0	0	0	0	0	0	0	0	0	0	0	0	0	0	0	0	0	0	0	L	0-20
12/19	Texans	Р	2	1	1	0.0	0.0	0	0	0	0	0	0	0	0	0	0	0	0	1	1	0	0	0	0	0	L	16-30
12/26	at Jets	Р	6	4	2	0.0	0.0	0	0	0	0	0	0	0	0	0	0	0	0	0	0	0	0	0	0	0	L	21-26
2021 TO	TALS	14-0	12	7	5	0.0	0.0	0	0	0	0	0	0	0	0	0	0	0	0	3	1	2	0	0	0	0	2-13	

						ΤA	CKLE	S			ΙN	TERC	EΡΤ	ONS			0. Fl	JME	}			ST			MIS	C		
DATE	OPPONENT	P/S	TK	S	Α	SK	YDS	TFL	YDS	QBH	NO	YDS	LG	TD	PD	FF	FR	TD	YDS	TK	S	A	FF	FR	S	Α	W/L	SCORE
09/13	Colts	Р	0	0	0	0.0	0.0	0	0	0	0	0	0	0	0	0	0	0	0	1	1	0	0	0	0	0	W	27-20
09/20	at Titans	Р	0	0	0	0.0	0.0	0	0	0	0	0	0	0	0	0	0	0	0	1	1	0	0	0	0	0	L	30-33
09/24	Dolphins	Р	0	0	0	0.0	0.0	0	0	0	0	0	0	0	0	0	0	0	0	0	0	0	0	0	0	0	L	13-31
10/04	at Bengals	Р	0	0	0	0.0	0.0	0	0	0	0	0	0	0	0	0	0	0	0	0	0	0	0	0	0	0	L	25-33
10/11	at Texans	Р	7	7	0	0.0	0.0	0	0	0	0	0	0	0	0	0	0	0	0	0	0	0	0	0	0	0	L	14-30
10/18	Lions	Р	0	0	0	0.0	0.0	0	0	0	0	0	0	0	0	0	0	0	0	0	0	0	0	0	0	0	L	16-34
10/25	at Chargers	Р	1	1	0	0.0	0.0	0	0	0	0	0	0	0	0	0	0	0	0	0	0	0	0	0	0	0	L	29-39
11/08	Texans	Р	0	0	0	0.0	0.0	0	0	0	0	0	0	0	0	0	0	0	0	1	1	0	0	0	0	0	L	25-27
11/15	at Packers	S	7	5	2	0.0	0.0	0	0	0	0	0	0	0	0	0	0	0	0	0	0	0	0	0	0	0	L	20-24
11/22	Steelers	S	0	0	0	0.0	0.0	0	0	0	1	53	53	0	2	0	0	0	0	0	0	0	0	0	0	0	L	3-27
11/29	Browns											DID	NOT	PLA	·Υ												L	25-27
12/06	at Vikings											DID	TOM	PLA	·Υ												L	24-27+
12/13	Titans											DID	NOT	PLA	Υ												L	10-31
12/20	at Ravens											DID	NOT	PLA	Υ												L	14-40
12/27	Bears										- 1	NJUR	ED F	RESE	RVE	Ξ											L	17-41
01/03	at Colts											NJUR	ED F	RESE	RVE	Ξ											L	14-28
2020 TO	TALS	10-2	15	13	2	0.0	0.0	0	0	0	1	53	53	0	2	0	0	0	0	3	3	0	0	0	0	0	1-15	

^{+ -} Overtime



LAQUON TREADWELL 18



POSITION: WIDE RECEIVER

HT: 6-2 WT: 215 DOB: 6-14-1995

COLLEGE: MISSISSIPPI HOMETOWN: CHICAGO, ILL.

ACQ: PS (JAX)-'21 **EXP:** 5th YEAR



@SuccessfulQuon



@successfulguon

KEY TRANSACTIONS

- Drafted by Minnesota in the first round (23rd overall) of the 2016 NFL Draft
- Signed by Atlanta on 3/22/20 Signed by Jacksonville on 6/18/21
- Signed to the active roster by Jacksonville on 11/6/21

2021 (Jaguars)

- 12/26 at NYJ: Started at wide receiver and recorded four receptions for 54 yards
 12/19 vs. HOU: Started at wide receiver and led the team in receptions with six for 57 yards
 12/12 at TEN: Saw action on offense and recorded four receptions for 68 yards
 12/5 at LAR: Started at wide receiver and posted a team-high in both receptions (4) and receiving yards (62)
- 11/28 vs. ATL: Saw action at wide receiver and posted four receptions for 53 yards 11/21 vs. S.F.: Saw action at receiver and posted one reception for 11 yards 11/14 at IND: Saw action at receiver and recorded one reception for 18 yards

- 11/7 vs. BUF: Started at wide receiver
- 10/17 vs. MIA: Saw action on offense
- 9/19 vs. DEN: Saw action on offense

2020 (Falcons)

- Recorded six receptions for 49 yards (8.2 avg.) and two touchdowns in five games
 12/27 at KC: Recorded two receptions for 11 yards and one touchdown

- Recorded nine receptions for 184 yards (20.4 avg.) and one touchdown in 13 games
 12/2 at SEA: Hauled in two catches for 58 yards and 1 TD

2018 (Vikings)

- Appeared in 15 games throughout his third season, tying his career high of seven starts
 Totaled 35 receptions for 302 yards and one TD on the season, all career highs
 9/16 at GB: Scored his first career TD with a 14-yard grab in the 1st quarter... Totaled two catches for 23 yards and one TD on the day

2017 (Vikinas)

- Totaled 20 catches for 200 yards while making seven starts and appearing in all 16 games **10/15 vs. GB:** Tied his career-high with three catches and set a new career high with 51 yards

2016 (Vikings)

- Appeared in nine games and contributed mostly on special teams
- 11/6 vs. DET: Hauled in his first career reception for 15 yards

COLLEGE

- SEC Freshman of the Year (2013), First Team All-SEC (2015), Third Team All American (2015)
 All-time leading pass catcher in Ole Miss history with 202 career receptions (seventh-most in SEC history) in three seasons
 Finished his career ranked third in school history with 2,393 receiving yards, third with 21 TD catches and tied for second with nine career
- 100-yard receiving games

 Caught a pass in all 35 games in which he played

- Attended Crete-Monee High School in Crete, Ill.
- Led Crete-Monee to its first ever Illinois Class 6A state title
- Named Illinois Male Athlete of the Year by the NWI Times along with Chicago Player of the Year
- Also played basketball

			LAQUON	TREADWEL	L'S NFL REGU	ILAR SEASON	RUSHING/	RECEIVIN	G STATISTIC	S			
					REC	EIVING				RUS	SHING		
DATE	TEAM	GP	GS	NO.	YDS.	AVG.	LG	TD	NO.	YDS.	AVG.	LG	TD
2016	Vikings	9	1	1	15	15.0	15	0	0	0	0.0	0	0
2017	Vikings	16	7	20	200	10.0	25	0	0	0	0.0	0	0
2018	Vikings	15	7	35	302	8.6	22	1	0	0	0.0	0	0
2019	Vikings	13	1	9	184	20.4	58t	1	0	0	0.0	0	0
2020	Falcons	5	0	6	49	8.2	14	2	0	0	0.0	0	0
2021	Jaguars	10	8	24	323	13.5	41	0	0	0	0.0	0	0
NFL TO	TALS	68	24	95	1,073	11.3	58T	4	0	0	0.0	0	0



	LAQUON TREADWELL'S NFL POSTSEASON RUSHING/RECEIVING STATISTICS RECEIVING RUSHING												
							RU	SHING					
DATE	TEAM	GP	GS	NO.	YDS.	AVG.	LG	TD	NO.	YDS.	AVG.	LG	TD
2017	Vikings	2	0	0	0	0.0	0	0	0	0	0.0	0	0
2019	Vikings	1	0	0	0	0.0	0	0	0	0	0.0	0	0
NFL TO	TALS	3	0	0	0	0.0	0	0	0	0	0.0	0	0

			LAQUON 1	(READWELL'S	NFL REGUL	AR SEASO	N RETURN ST	TATISTICS				
			KICKOFF	RETURNS		·			PUNT RETU	RNS		
DATE	TEAM	RET.	YDS.	AVG.	LG	TD	NO.	FC	YDS.	AVG.	LG	TD
2016	Vikings	1	0	0.0	0	0	0	0	0	0.0	0	0
2017	Vikings	0	0	0.0	0	0	0	0	0	0.0	0	0
2018	Vikings	0	0	0.0	0	0	0	0	0	0.0	0	0
2019	Vikings	0	0	0.0	0	0	0	0	0	0.0	0	0
2020	Falcons	0	0	0.0	0	0	0	0	0	0.0	0	0
2021	Jaguars	0	0	0.0	0	0	0	0	0	0.0	0	0
NFL TO	TALS	1	0	0.0	0	0	0	0	0	0.0	0	0

	LAQUON TREADWELL'S NFL POSTSEASON RETURN STATISTICS											
			KICKOFF	RETURNS					PUNT RETU	RNS		
DATE	TEAM	RET.	YDS.	AVG.	LG	TD	NO.	FC	YDS.	AVG.	LG	TD
2017	Vikings	0	0	0.0	0	0	0	0	0	0.0	0	0
2019	Vikings	0	0	0.0	0	0	0	0	0	0.0	0	0
NFL TO	TALS	0	0	0.0	0	0	0	0	0	0.0	0	0

SINGLE-GAME HIGHS: RUSHING/RECEIVING

Receptions	6 vs. Houston Texans, Dec 19, 2021 4 at New York Jets, Dec 26, 2021 6 more at 4.	Kickoff Returns Special Teams Tackles Miscellaneous Tackles	1 vs. New York Giants, Oct 03, 2016 1 at Jacksonville Jaguars, Dec 11, 2016 1 vs. New Orleans Saints, Oct 28, 2018
Receiving Yards	68 at Tennessee Titans, Dec 12, 2021 62 at Los Angeles Rams, Dec 05, 2021		1 vs. Green Bay Packers, Oct 15, 2017 1 more at 1.
Longest Receptions	58t at Seattle Seahawks, Dec 02, 2019 41 at Tennessee Titans, Dec 12, 2021	Most TDs	1 at Kansas City Chiefs, Dec 27, 2020 1 at Los Angeles Chargers, Dec 13, 2020
Receiving TDs	1 at Kansas City Chiefs, Dec 27, 2020 1 at Los Angeles Chargers, Dec 13, 2020 2 more at 1.	Receiving Average	2 more at 1. 19.3 at Kansas City Chiefs, Nov 03, 2019 17.0 at Tennessee Titans, Dec 12, 2021
All-Purpose Yards	68 at Tennessee Titans, Dec 12, 2021 62 at Los Angeles Rams, Dec 05, 2021		1 more at 17.0.

				REC	EIVING				RU:	SHING				
DATE	OPPONENT	P/S	NO.	YDS.	AVG.	LG	TD	NO.	YDS.	AVG.	LG	TD	W/L	SCORE
09/12	at Texans					PF	RACTICE S	QUAD					L	21-37
09/19	Broncos	Р	0	0	0.0	0	0	0	0	0.0	0	0	L	13-23
09/26	Cardinals					PF	RACTICE S	QUAD					L	19-31
09/30	at Bengals					PF	RACTICE S	QUAD					L	21-24
10/10	Titans					PF	RACTICE S	QUAD					L	19-37
10/17	Dolphins					PF	RACTICE S	QUAD					W	23-20
10/31	at Seahawks					PF	RACTICE S	QUAD					L	7-31
11/07	Bills					PF	RACTICE S	QUAD					W	9-6
11/14	at Colts	S	1	18	18.0	18	0	0	0	0.0	0	0	L	17-23
11/21	49ers	S	1	11	11.0	11	0	0	0	0.0	0	0	L	10-30
11/28	Falcons	S	4	53	13.3	20	0	0	0	0.0	0	0	L	14-21
12/05	at Rams	S	4	62	15.5	28	0	0	0	0.0	0	0	L	7-37
12/12	at Titans	S	4	68	17.0	41	0	0	0	0.0	0	0	L	0-20
12/19	Texans	S	6	57	9.5	21	0	0	0	0.0	0	0	L	16-30
12/26	at Jets	S	4	54	13.5	20	0	0	0	0.0	0	0	L	21-26
2021 TO	OTALS	8-7	24	323	13.5	41	0	0	0	0.0	0	0	2-13	

2020 GAME-BY-GAME REGULAR-SEASON STATISTICS (FALCONS)

				REC	EIVING				RUS	SHING				
DATE	OPPONENT	P/S	NO.	YDS.	AVG.	LG	TD	NO.	YDS.	AVG.	LG	TD	W/L	SCORE
09/13	Seahawks					NO	OT ON ROS	STER					L	25-38
09/20	at Cowboys					PR	ACTICE SO	QUAD					L	39-40
09/27	Bears					PR	ACTICE SO	QUAD					L	26-30
10/05	at Packers					PR	ACTICE SO	QUAD					L	16-30
10/11	Panthers					PR	ACTICE SO	QUAD					L	16-23
10/18	at Vikings					PR	ACTICE SO	QUAD					W	40-23
10/25	Lions					PR	ACTICE SO	QUAD					L	22-23
10/29	at Panthers					PR	ACTICE SO	QUAD					W	25-17
11/08	Broncos					PR	ACTICE SO	QUAD					W	34-27
11/22	at Saints					RES	ERVE/CO'	VID-19					L	9-24
11/29	Raiders					RES	ERVE/CO'	VID-19					W	43-6
12/06	Saints	Р	0	0	0.0	0	0	0	0	0.0	0	0	L	16-21
12/13	at Chargers	Р	1	9	9.0	9t	1	0	0	0.0	0	0	L	17-20
12/20	Buccaneers	Р	1	14	14.0	14	0	0	0	0.0	0	0	L	27-31
12/27	at Chiefs	Р	2	11	5.5	6	1	0	0	0.0	0	0	L	14-17
01/03	at Buccaneers	Р	2	15	7.5	11	0	0	0	0.0	0	0	L	27-44
2020 TO	OTALS	5-0	6	49	8.2	14	2	0	0	0.0	0	0	4-12	

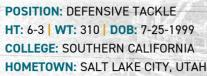


JAY TUFELE | 97

@tufele123



@jay tufele



ACQ: D4-'21 EXP: R

KEY TRANSACTIONS

Originally drafted by Jacksonville in the fourth round (106th overall) in the 2021 draft

PRO

2021 (Jaguars)

- Placed on the Reserve/COVID-19 list on 12/28 Placed on injured reserve with a hand injury on 10/29... Activated from injured reserve on 12/4 12/26 at NYJ: Saw action on defense

- 12/19 vs. HOU: Inactive
 12/19 at TEN: Inactive
 12/5 at LAR: Returned from injured reserve and had one total tackle
- 10/17 vs. MIA: Did not play
- 10/10 vs. TEN: Saw action on defense in NFL debut
- 9/30 at CIN: Inactive
- 9/26 vs. ARI: Inactive
- 9/19 vs. DEN: Inactive
- 9/12 at HOU: Inactive

COLLEGE

- Appeared in 25 games with 18 career starts and posted 65 tackles, including 11 tackles for a loss
 In 2019, he earned All-Pac-12 First Team honors and won USC Defensive Lineman of the Year for the second consecutive season when he recorded 42 tackles, including 6.5 tackles for loss
- In 2018, he appeared in 12 games and made 23 tackles and was named to Phil Steele's All-Pac-12 Second Team
 Redshirted in 2017

PERSONAL

- Made 2016 Prep Star All-American Dream Team, Tacoma News Tribune Western 100 and Orange County Register Fab 15 First Team as a senior defensive tackle at Bingham High in South Jordan, Utah
- As a junior in 2015, he was Salt Lake Tribune MVP while making 57 tackles and 10.5 sacks
- Also played rugby in high school Majored in sociology at USC

				(JAY	TUI	1111	S NFL	REGU	LAR S	EASON	DEF	VISN	E ST	ATIST	TICS											
							T/	ACKLE	S				NTERO	EPT	IONS	3		0. F	UME	3			ST			MI:	SC
DATE	TEAM	GP	GS	TK	S	Α	TFL	YDS	SK	YDS	QBH	NO	YDS	LG	TD	PD	FF	FR	TD	YDS	TK	S	Α	FF	FR	S	Α
2021	Jaguars	3	0	1	0	1	0	0	0.0	0.0	0	0	0	0	0	0	0	0	0	0	0	0	0	0	0	0	0
NFL TO	TALS	3	0	1	0	1	0	0	0.0	0.0	0	0	0	0	0	0	0	0	0	0	0	0	0	0	0	0	0

							ACKL	ES				INTER	CEI	1110	JNS		U). FU	MB				ST			MI	SC		
DATE	OPPONENT	P/S	TK	S	Α	SK	YDS	TFL	YDS	QBH	N	O YD	S L	G .	TD PI	וכ	FF I	FR '	TD '	YDS	ΤK	S	Α	FF	FR	S	Α	W/L	SCORE
09/12	at Texans												INA	4CT	IVE													L	21-37
09/19	Broncos												INA	4CT	IVE													L	13-23
09/26	Cardinals												INA	4CT	IVE													L	19-31
09/30	at Bengals												INA	4CT	IVE													L	21-24
10/10	Titans	Р	0	0	0	0.0	0.0	0	0	0		0	0	0	0 (וס	0	0	0	0	0	0	0	0	0	0	0	L	19-37
10/17	Dolphins										DII	D NOT	PLA	Υ (Ι	NON-II	NJ	URY)										W	23-20
10/31	at Seahawks											INJ	URE	DR	RESER'	VE												L	7-31
11/07	Bills											INJ	URE	DR	RESER'	VE												W	9-6
11/14	at Colts											INJ	URE	DR	RESER'	VE												L	17-23
11/21	49ers											INJ	URE	DR	RESER'	VE												L	10-30
11/28	Falcons								INJ	URED	RE	ESERV	E - [DES	IGNAT	ĖΕ) FOI	R RE	TUR	N .								L	14-21
12/05	at Rams	Р	1	0	1	0.0	0.0	0	0	0		0	0	0	0 (O	0	0	0	0	0	0	0	0	0	0	0	L	7-37
12/12	at Titans												IN	4CT	IVE													L	0-20
12/19	Texans												IN	4CT	IVE													L	16-30
12/26	at Jets	Р	0	0	0	0.0	0.0	0	0	0		0	0	0	0 (0	0	0	0	0	0	0	0	0	0	0	0	L	21-26
2021 TO	TALS	3-0	1	0	1	0.0	0.0	0	0	0		0	0	0	0 (0_	0	0	0	0	0	0	0	0	0	0	0	2-13	





JIHAD WARD

POSITION: DEFENSIVE LINEMAN HT: 6-5 WT: 290 DOB: 5-11-1994

COLLEGE: ILLINOIS

HOMETOWN: PHILADELPHIA, PA.

ACQ: UFA (BAL)-'21 EXP: 6th YEAR



@JIHADWARD17



@haddy



Originally selected by Las Vegas in the second round (44th overall) of the 2016 Draft
Acquired by Dallas in a trade with Oakland on 4/28/18 in exchange for WR Ryan Switzer
Signed to Indianapolis' practice squad on 9/3/18... Activated to the Colts' 53-man roster on 9/13/18
Signed by Baltimore on 10/7/19... Re-signed as an unrestricted free agent with Baltimore on 3/21/20

Signed by Jacksonville as an unrestricted free agent on 3/17/21

PRO

2021 (Jaguars)

Placed on the Reserve/COVID-19 list on 12/27

12/26 at NYJ: Saw action on defense and posted five total tackles (two solo), including 1.0 sack

12/19 vs. HOU: Saw action on defense

- 12/12 at TEN: Saw action on defense and totaled 1.0 sack and one QB hit 12/5 at LAR: Saw action on defense and recorded two total tackles
- 11/28 vs. ATL: Saw action on defense and posted two total tackles 11/21 vs. S.F.: Saw action on defense
- 11/14 at IND: Saw action on defense and totaled one tackle
- 11/7 vs. BUF: Saw action on defense
- 10/31 at SEA: Saw action on defense and recorded one total tackle
- 10/17 vs. MIA: Saw action on defense and had one total tackle and one QB hit 10/10 vs. TEN: Saw action on defense and recorded three total tackles (one solo) 9/30 at CIN: Saw action on defense and totaled two tackles (one solo)
- 9/26 vs. ARI: Saw action on defense and recorded two total tackles (one solo), one tackle for loss and one QB hit
- 9/19 vs. DEN: Saw action on defense and recorded two total tackles and one QB hit
- 9/12 at HOU: Saw action on defense and special teams... Played the most snaps of any player that did not start on defense (43 plays)... Recorded four total tackles (two solo) and one QB hit

2020 (Ravens)

- Appeared in 10 games, totaling 16 tackles, a career-high-tying 3.0 sacks (2018) and eight quarterback hits... Helped Baltimore's defense rank No. 2 in both points allowed (18.9) and third-down efficiency (34.0%)... Also matched his career high with four tackles for loss and
- two passes defensed

 12/27 vs. NYG: Tallied Baltimore's first sack of the game and two QBHs in the 27-13 win... With his third sack of the season, Ward matched his single-season career high set in 2018
- 1/10 at TEN: Posted three tackles, including one tackle for loss in the 20-13 Wild Card Playoff win

2019 (Ravens & Colts)

Spent Weeks 1-4 with the Indianapolis Colts, appearing in three games and recorded one pass defensed After signing to the Ravens' 53-man roster in Week 6, recorded seven tackles, one sack and two fumble recoveries in 11 games, helping Baltimore's defense rank No. 3 in points (17.6) and No. 4 in yards (300.6) allowed per game... Played in 11 games with the Ravens 12/8 at BUF: Recovered a fumble forced by OLB Matthew Judon that later led to a field goal, helping the Ravens clinch their second-

consecutive playoff berth in the 24-17 victory

2018 (Colts)

- Finished with four tackles (all solo) and a career-high three sacks and three tackles for loss in six games before being placed on injured reserve with an ankle injury
 Was promoted to the Colts' 53-man roster on 9/13 after a short stint on the practice squad
- 9/16 at WAS: Recorded 1.0 sack, one tackle for loss and tied a career high with three quarterback hits in his first game action of the 2018 campaign

2017 (Raiders)

- Finished with two tackles (one solo), 1.0 sack, one tackle for loss, and one quarterback hit in his second NFL season 12/24 at PHI: Took down QB Nick Foles for a 9-yard loss, marking his first-career sack

2016 (Raiders)

- Totaled a career-high 30 tackles (14 solo), one fumble recovery and 10 QBHs in his rookie campaign... Played both defensive end and defensive tackle and was one of three Raiders rookies to play in all 16 games
 9/11 at NO: Debuted as Oakland's only rookie starter in Week 1 and tallied three tackles... Added one fumble recovery following a LB
- Bruce Irvin sack-fumble of QB Drew Brees on the opening series of the game

 12/8 at KC: Set a new career high with seven tackles (five solo)

COLLEGE

- Played two years at Illinois after transferring from Globe Institute of Technology (New York, N.Y.)... Totaled 104 tackles, 4.5 sacks, three forced fumbles, five fumble recoveries and three passes defensed in 25 games
- Started all 12 games on the defensive line as a senior, playing both defensive end and defensive tackle... Totaled 53 tackles, 1.5 sacks, one forced fumble, one fumble recovery, and two passes defensed... Earned All-Big Ten honorable mention As a junior, started all 13 games at DE...Totaled 51 tackles, 3.0 sacks, two forced fumbles, four fumble recoveries and one PD on the



171

season... His four fumble recoveries ranked second in FBS and led the Big Ten... Named an All-Big Ten honorable mention honoree... Voted Illinois' Defensive Newcomer of the Year

Played two seasons at Globe Institute of Technology, totaling 81 tackles and 10.0 sacks
Appeared in seven games in 2013 at Globe Tech, racking up 26 tackles, 2.0 sacks and three tackles for loss

Interested in becoming a defensive line coach and investing in real estate after his playing career... Wants to purchase apartment buildings to rent to students on university campuses

Earned All-City honors in Philadelphia in each of his final two prep seasons (2010-11)... Also played wide receiver in high school

Majored in sport management at Illinois

Attended Edward W. Bok Technical (Philadelphia, Pa) HS

Began his high school career as a wide receiver and safety before eventually settling in at defensive end... Was named first-team All-City in 2011 and second-team All-City in 2010

Played in Philadelphia Eagles Public vs. Non-Public City All-Star game at Lincoln Financial Field in spring 2012

				ل	IHAL) WA	RD'S	NFL R	EGULA	R SEA	SON D	EFEN	SIVE	STAT	ISTI	CS											
							ΤA	CKLE	S			IN	TERC	EPT	ONS	;		0. F	UMB	}			ST			MIS	SC
DATE	TEAM	GP	GS	TK	S	Α	TFL	YDS	SK	YDS	QBH	NO	YDS	LG	TD	PD	FF	FR	TD	YDS	TK	S	Α	FF	FR	S	Α
2016	2017 Raiders 5 1 2 1 1 1 9 1.0 9.0 1 0 0 0 0 0 0 0 0 0 0 0 0 0 0 0 0															0	0										
2017	2017 Raiders 5 1 2 1 1 1 9 1.0 9.0 1 0 0 0 0 0 0 0 0 0 0 0 0 0 0 0 0 0 0															0	0										
2017 Raiders 5 1 2 1 1 1 9 1.0 9.0 1 0															0	0											
2019	017 Raiders 5 1 2 1 1 1 9 1.0 9.0 1 0 0 0 0 0 0 0 0 0 0 0 0 0 0 0 0 0 0															0											
				·	·	·	We	ent fro	m Indi	anapo	lis to E	Baltin	nore.	·			·							·		·	
2019	Ravens	11	0	7	3	4	1	8	1.0	8.0	4	0	0	0	0	0	0	2	0	2	0	0	0	0	0	0	0
2019	TOTAL	14	0	7	3	4	1	8	1.0	8.0	5	0	0	0	0	1	0	2	0	2	0	0	0	0	0	0	0
2020	Ravens	10	0	16	7	9	4	27	3.0	23.0	8	0	0	0	0	2	0	0	0	0	0	0	0	0	0	0	0
2021	Jaguars	15	1	27	9	18	3	12	2.0	10.0	6	0	0	0	0	0	0	0	0	0	0	0	0	0	0	0	0
NFL TO	TALS	66	15	86	40	46	12	68	10.0	62.0	36	0	0	0	0	3	0	3	0	2	0	0	0	0	0	0	0

					اال	ΜI	WAR	D'S N		ISTSE	ASON I	IEFEN	ISIVE	MR		CS											
							T/	ACKLE	S				NTERO	EPT	IONS	3		0. F	UME	3			ST			MIS	C
DATE	TEAM	GP	GS	TK	S	Α	TFL	YDS	SK	YDS	QBH	NO	YDS	LG	TD	PD	FF	FR	TD	YDS	TK	S	A	FF	FR	S	Α
2016	Raiders	0	0	0	0	0	0	0	0.0	0.0	0	0	0	0	0	0	0	0	0	0	0	0	0	0	0	0	0
2018	Colts	0	0	0	0	0	0	0	0.0	0.0	0	0	0	0	0	0	0	0	0	0	0	0	0	0	0	0	0
2019	Ravens	1	0	2	2	0	0	0	0.0	0.0	2	0	0	0	0	0	0	0	0	0	0	0	0	0	0	0	0
2020	Ravens	2	0	3	3	0	1	10	0.0	0.0	0	0	0	0	0	0	0	0	0	0	0	0	0	0	0	0	0
NFL TO	TALS	3	0	5	5	0	1	10	0.0	0.0	2	0	0	0	0	0	0	0	0	0	0	0	0	0	0	0	0

SINGLE-GAME HIGHS: DEFENSIVE

Total Tackles 7 at Kansas City Chiefs, Dec 08, 2016 **Fumble Recoveries** 1 vs. New York Jets, Dec 12, 2019 6 vs. Cleveland Browns, Sep 13, 2020 1 at Buffalo Bills, Dec 08, 2019 Sacks 1.0 at New York Jets. Dec 26, 2021 ...1 more at 1. Tackles For Loss 1.0 at Tennessee Titans, Dec 12, 2021 1 at New York Jets, Dec 26, 2021 ...8 more at 1.0. 1 at Tennessee Titans, Dec 12, 2021 **Passes Defensed** 1 at Cincinnati Bengals, Jan 03, 2021 ...10 more at 1. 1 at Cleveland Browns, Dec 14, 2020 Longest Opponent's Fumble Return 2 at Buffalo Bills, Dec 08, 2019

...1 more at 1.

SINGLE-GAME HIGHS - POSTSEASON: DEFENSIVE

Total Tackles 3 at Tennessee Titans, Jan 10, 2021 Tackles For Loss 1 at Tennessee Titans, Jan 10, 2021

2 vs. Tennessee Titans, Jan 11, 2020

						T/	ACKLE	S			ΙN	TERC	EPT	ONS			0. F	UMB	}			ST			MIS	С		
DATE	OPPONENT	P/S	TK	S	Α	SK	YDS	TFL	YDS	QBH	NO	YDS	LG	TD	PD	FF	FR	TD	YDS	TK	S	Α	FF	FR	S	Α	W/L	SCORE
09/12	at Texans	Р	4	2	2	0.0	0.0	0	0	1	0	0	0	0	0	0	0	0	0	0	0	0	0	0	0	0	L	21-37
09/19	Broncos	Р	2	0	2	0.0	0.0	0	0	1	0	0	0	0	0	0	0	0	0	0	0	0	0	0	0	0	L	13-23
09/26	Cardinals	Р	2	1	1	0.0	0.0	1	2	1	0	0	0	0	0	0	0	0	0	0	0	0	0	0	0	0	L	19-31
09/30	at Bengals	Р	2	1	1	0.0	0.0	0	0	0	0	0	0	0	0	0	0	0	0	0	0	0	0	0	0	0	L	21-24
10/10	Titans	Р	3	1	2	0.0	0.0	0	0	0	0	0	0	0	0	0	0	0	0	0	0	0	0	0	0	0	L	19-37
10/17	Dolphins	Р	1	0	1	0.0	0.0	0	0	1	0	0	0	0	0	0	0	0	0	0	0	0	0	0	0	0	W	23-20
10/31	at Seahawks	Р	1	0	1	0.0	0.0	0	0	0	0	0	0	0	0	0	0	0	0	0	0	0	0	0	0	0	L	7-31
11/07	Bills	Р	0	0	0	0.0	0.0	0	0	0	0	0	0	0	0	0	0	0	0	0	0	0	0	0	0	0	W	9-6
11/14	at Colts	Р	1	0	1	0.0	0.0	0	0	0	0	0	0	0	0	0	0	0	0	0	0	0	0	0	0	0	L	17-23
11/21	49ers	Р	1	0	1	0.0	0.0	0	0	0	0	0	0	0	0	0	0	0	0	0	0	0	0	0	0	0	L	10-30
11/28	Falcons	Р	2	0	2	0.0	0.0	0	0	0	0	0	0	0	0	0	0	0	0	0	0	0	0	0	0	0	L	14-21
12/05	at Rams	Р	2	1	1	0.0	0.0	0	0	0	0	0	0	0	0	0	0	0	0	0	0	0	0	0	0	0	L	7-37
12/12	at Titans	Р	1	1	0	1.0	8.0	1	8	1	0	0	0	0	0	0	0	0	0	0	0	0	0	0	0	0	L	0-20
12/19	Texans	Р	0	0	0	0.0	0.0	0	0	0	0	0	0	0	0	0	0	0	0	0	0	0	0	0	0	0	L	16-30
12/26	at Jets	S	5	2	3	1.0	2.0	1	2	1	0	0	0	0	0	0	0	0	0	0	0	0	0	0	0	0	L	21-26
2021 TO	TALS	15-1	27	9	18	2.0	10.0	3	12	6	0	0	0	0	0	0	0	0	0	0	0	0	0	0	0	0	2-13	




						T	ACKL	ES			IN	ITERC	EPTI	ONS			0. F	JMB				ST			MIS	С		
DATE	OPPONENT	P/S	TK	S	Α	SK	YDS	TFL	YDS	QBH	NO	YDS	LG	TD	PD	FF	FR	TD	YDS	TK	S	Α	FF	FR	S	Α	W/L	SCORE
09/13	Browns	Р	6	1	5	0.0	0.0	0	0	0	0	0	0	0	0	0	0	0	0	0	0	0	0	0	0	0	W	38-6
09/20	at Texans	Р	2	0	2	0.0	0.0	0	0	0	0	0	0	0	0	0	0	0	0	0	0	0	0	0	0	0	W	33-16
09/28	Chiefs	Р	2	2	0	0.0	0.0	1	4	0	0	0	0	0	0	0	0	0	0	0	0	0	0	0	0	0	L	20-34
10/04	at Washington	Р	0	0	0	0.0	0.0	0	0	0	0	0	0	0	0	0	0	0	0	0	0	0	0	0	0	0	W	31-17
10/11	Bengals	Р	0	0	0	0.0	0.0	0	0	1	0	0	0	0	0	0	0	0	0	0	0	0	0	0	0	0	W	27-3
10/18	at Eagles	Р	2	1	1	1.0	7.0	1	7	1	0	0	0	0	0	0	0	0	0	0	0	0	0	0	0	0	W	30-28
11/01	Steelers											ON IN	NACT	IVE L	LIST	-											L	24-28
11/08	at Colts											ON IN	NACT	IVE L	LIST	-											W	24-10
11/15	at Patriots											ON IN	NACT	IVE I	LIST	Ī											L	17-23
11/22	Titans											ON IN	NACT	IVE L	LIST	-											L	24-30+
12/02	at Steelers											RESE	RVE/	COVI	ID-1	9											L	14-19
12/08	Cowboys	Р	1	1	0	1.0	8.0	1	8	4	0	0	0	0	0	0	0	0	0	0	0	0	0	0	0	0	W	34-17
12/14	at Browns	Р	1	0	1	0.0	0.0	0	0	0	0	0	0	0	1	0	0	0	0	0	0	0	0	0	0	0	W	47-42
12/20	Jaguars											ON IN	NACT	IVE L	LIST	-											W	40-14
12/27	Giants	Р	1	1	0	1.0	8.0	1	8	2	0	0	0	0	0	0	0	0	0	0	0	0	0	0	0	0	W	27-13
01/03	at Bengals	Р	1	1	0	0.0	0.0	0	0	0	0	0	0	0	1	0	0	0	0	0	0	0	0	0	0	0	W	38-3
2020 TO	TALS	10-0	16	7	9	3.0	23.0	4	27	8	0	0	0	0	2	0	0	0	0	0	0	0	0	0	0	0	11-5	

^{+ -} Overtime

2020 GAME-BY-GAME POSTSEASON STATISTICS (RAVENS)

	TACKLES DATE OPPONENT P/S TK S A SK YDS TFL YDS								١N	ITERC	EPT	IONS			0. F	UMB	3			ST			MIS	С				
DATE	OPPONENT	P/S	TK	S	Α	SK	YDS	TFL	YDS	QBH	NO	YDS	LG	TD	PD	FF	FR	TD	YDS	TK	S	Α	FF I	FR	S	Α	W/L	SCORE
01/10	at Titans	Р	3	3	0	0.0	0.0	1	10	0	0	0	0	0	0	0	0	0	0	0	0	0	0	0	0	0	W	20-13
01/16	at Bills	Р	0	0	0	0.0	0.0	0	0	0	0	0	0	0	0	0	0	0	0	0	0	0	0	0	0	0	L	3-17
2020 TO	TALS	2-0	3	3	0	0.0	0.0	1	10	0	0	0	0	0	0	0	0	0	0	0	0	0	0	0	0	0	1-1	



KAHALE WARRING 47



POSITION: TIGHT END

HT: 6-5 WT: 250 DOB: 1-5-1995

COLLEGE: SAN DIEGO STATE HOMETOWN: SONORA, CALIF.

ACQ: PS (BUF)- '21 **EXP:** 3rd YEAR

KEY TRANSACTIONS

- Originally drafted by Houston in the third round (86th) of the 2019 draft Claimed off waivers by New England on 8/24/21 Claimed off waivers by Indianapolis on 8/28/21 Signed to Buffalo's practice squad on 9/2/21

- Signed to Jacksonville's active roster on 12/28/21

2021 (Bills, Pats, Colts)

• Spent time on the Bills, Patriots and Colts practice squads

2020 (Texans)

Played in seven games and caught three passes for 35 yards

COLLEGE

- Attended San Diego State and caught 51 passes for 637 yards and eight touchdowns In 2018, he was an honorable mention all-Mountain West selection, voted on by the league's media and head coaches
- Was on the Mackey Award Watch List, which goes out to the top tight end in the country

- Son of Kahai Wodehouse and Nichole Longeway
 Earned all-league accolades in his one season of high school football, catching 21 balls for 548 yards (26.1 avg.)
 Played basketball and averaged 19.6 points and 10.8 rebounds as a senior, earning the league's MVP award
- All-conference pick in water polo

			KAHALI	E WARRING'	'S NFL REGUI	AR SEASON	RUSHING/	RECEIVIN	G STATISTIC	S			
					REC	EIVING				RU:	SHING		
DATE	TEAM	GP	GS	NO.	YDS.	AVG.	LG	TD	NO.	YDS.	AVG.	LG	TD
2019	Texans	0	0	0	0	0.0	0	0	0	0	0.0	0	0
2020	Texans	7	0	3	35	11.7	23	0	0	0	0.0	0	0
2021	Bills	1	0	0	0	0.0	0	0	0	0	0.0	0	0
NFL TO	TALS	8	0	3	35	11.7	23	0	0	0	0.0	0	0

			K	AHALE WARI	RING'S NFL P	POSTSEASON	RUSHING	/RECEIVIN	G STATISTIC	S					
	RECEIVING RUSHING														
DATE	TEAM	GP	GS	NO.	YDS.	AVG.	LG	TD	NO.	YDS.	AVG.	LG	TD		
2019	Texans	0	0	0	0	0.0	0	0	0	0	0.0	0	0		
NFL TO	TALS	0	0	0	0	0.0	0	0	0	0	0.0	0	0		

			KAHALE	WARRING'S I	NFL REGUL <i>i</i>	AR SEASON	RETURN STA	ATISTICS				
			KICKOFF	RETURNS					PUNT RETU	RNS		
DATE	TEAM	RET.	YDS.	AVG.	LG	TD	NO.	FC	YDS.	AVG.	LG	TD
2019	Texans	0	0	0.0	0	0	0	0	0	0.0	0	0
2020	Texans	0	0	0.0	0	0	0	0	0	0.0	0	0
2021	Bills	0	0	0.0	0	0	0	0	0	0.0	0	0
NFL TO	TALS	0	0	0.0	0	0	0	0	0	0.0	0	0

			KAH/	ALE WARRING	'S NFL POS	TSEASON	RETURN STAT	ISTICS				
			KICKOF	F RETURNS					PUNT RETU	RNS		
DATE	TEAM	RET.	YDS.	AVG.	LG	TD	NO.	FC	YDS.	AVG.	LG	TD
2019	Texans	0	0	0.0	0	0	0	0	0	0.0	0	0
NFL TO	TALS	0	0	0.0	0	0	0	0	0	0.0	0	0



SINGLE-GAME HIGHS: RECEIVING

Receptions 2 at Indianapolis Colts, Dec 20, 2020 Longest Receptions 23 at Indianapolis Colts, Dec 20, 2020

1 vs. Cincinnati Bengals, Dec 27, 2020
32 at Indianapolis Colts, Dec 20, 2020
32 at Indianapolis Colts, Dec 20, 2020
32 vs. Cincinnati Bengals, Dec 27, 2020
32 at Indianapolis Colts, Dec 20, 2020
32 at Indianapolis Colts, Dec 20, 2020
32 at Indianapolis Colts, Dec 20, 2020
32 vs. Cincinnati Bengals, Dec 27, 2020

2021 GAME-BY-GAME REGULAR-SEASON STATISTICS (BILLS)

				REC	EIVING				RUS	HING				
DATE	OPPONENT	P/S	NO.	YDS.	AVG.	LG	TD	NO.	YDS.	AVG.	LG	TD	W/L	SCORE
09/12	Steelers					PF	RACTICE S	QUAD					L	16-23
09/19	at Dolphins					PF	RACTICE S	QUAD					W	35-0
09/26	Washington					PF	RACTICE S	QUAD					W	43-21
10/03	Texans					PF	RACTICE S	QUAD					W	40-0
10/10	at Chiefs					[DID NOT P	LAY					W	38-20
10/18	at Titans					I	DID NOT P	LAY					L	31-34
10/31	Dolphins	Р	0	0	0.0	0	0	0	0	0.0	0	0	W	26-11
11/07	at Jaguars					[DID NOT P	LAY					L	6-9
11/14	at Jets					I	DID NOT P	LAY					W	45-17
11/21	Colts					[DID NOT P	LAY					L	15-41
11/25	at Saints					[DID NOT P	LAY					W	31-6
12/06	Patriots					I	DID NOT P	LAY					L	10-14
12/12	at Buccaneers					[DID NOT P	LAY					L	27-33+
12/19	Panthers					I	DID NOT P	LAY					W	31-14
12/26	at Patriots					I	DID NOT P	LAY					W	33-21
2021 TO	OTALS	1-0	0	0	0.0	0	0	0	0	0.0	0	0	9-6	

^{+ -} Overtime

Receiving Yards

				REC	EIVING				RUS	HING				
DATE	OPPONENT	P/S	NO.	YDS.	AVG.	LG	TD	NO.	YDS.	AVG.	LG	TD	W/L	SCORE
09/10	at Chiefs	Р	0	0	0.0	0	0	0	0	0.0	0	0	L	20-34
09/20	Ravens					INJ	URED RES	SERVE					L	16-33
09/27	at Steelers					INJ	URED RES	SERVE					L	21-28
10/04	Vikings					INJ	URED RES	SERVE					L	23-31
10/11	Jaguars					INJ	URED RES	SERVE					W	30-14
10/18	at Titans					INJ	URED RES	SERVE					L	36-42+
10/25	Packers					INJ	URED RES	SERVE					L	20-35
11/08	at Jaguars					INJ	URED RES	SERVE					W	27-25
11/15	at Browns					INJ	URED RES	SERVE					L	7-10
11/22	Patriots					INJ	URED RES	SERVE					W	27-20
11/26	at Lions	Р	0	0	0.0	0	0	0	0	0.0	0	0	W	41-25
12/06	Colts	Р	0	0	0.0	0	0	0	0	0.0	0	0	L	20-26
12/13	at Bears	Р	0	0	0.0	0	0	0	0	0.0	0	0	L	7-36
12/20	at Colts	Р	2	32	16.0	23	0	0	0	0.0	0	0	L	20-27
12/27	Bengals	Р	1	3	3.0	3	0	0	0	0.0	0	0	L	31-37
01/03	Titans	Р	0	0	0.0	0	0	0	0	0.0	0	0	L	38-41
2020 TO	OTALS	7-0	3	35	11.7	23	0	0	0	0.0	0	0	4-12	

^{+ -} Overtime



DAMIEN WILSON | 54



POSITION: LINEBACKER

HT: 6-0 WT: 260 DOB: 5-28-1993

COLLEGE: MINNESOTA

HOMETOWN: GLOSTER, MISS.

ACQ: UFA (K.C.)-'21 **EXP:** 7th YEAR



@dwilson 6



@d will6



Originally selected by Dallas in the fourth round (127th overall) in the 2015 Draft

Signed by Kansas City on 3/14/19 Signed by Jacksonville as an unrestricted free agent on 4/2/21

PRO

2021 (Jaguars)

Placed on the Reserve/COVID-19 list on 12/28

12/26 at NYJ: Started at linebacker and recorded four total tackles (two solo)

12/19 vs. HOU: Started at linebacker and posted four total tackles (two solo) and one QB hit

12/12 at TEN: Started at linebacker and tied a team-high with 10 total tackles (six solo), including 1.0 sack and two tackles for loss, and

one QB hit
12/5 at LAR: Started at linebacker and recorded six total tackles (two solo)

11/28 vs. ATL: Started at linebacker and posted two total tackles... Left the game in the fourth quarter with an ankle injury

11/21 vs. S.F.: Started at linebacker and recorded eight total tackles (four solo), including 1.0 sack and one tackle for loss

11/14 at IND: Started at linebacker and recorded four tackles (two solo)
11/7 vs. BUF: Started at linebacker and posted seven total tackles (five solo), one QB hit and one pass defensed
10/31 at SEA: Started at linebacker and recorded eight total tackles (four solo)... Recorded at least five tackles for the seventh straight

game
10/17 vs. MIA: Started at linebacker and tallied a team-high 12 tackles which tied the record for most tackles by a Jaguars player in their eight international games set by LB Paul Posluszny in 2013

10/10 Table Control at linebacker and recorded five total tackles (four solo) including one tackle for loss

10/10 vs. TEN: Started at linebacker and recorded five total tackles (four solo), including one tackle for loss

9/30 at CIN: Started at linebacker and recorded six tackles (three solo)

9/26 vs. ARI: Started at linebacker and recorded nine total tackles (six solo)

9/19 vs. DEN: Started at linebacker and tallied five total tackles (two solo)

9/12 at HOU: Started at linebacker and recorded seven total tackles (one solo) in Jaguars debut

2020 (Chiefs)

 Made 13 starts at linebacker... Finished the season with 70 total tackles (43 solo), three tackles for loss, one passes defensed and one forced fumble... Added three special teams tackles

2019 (Chiefs)

- Started all 16 games and all three post season contests... Amassed a career-high 85 total tackles (53 solo), three tackles for loss, 1.5 sacks, four quarterback hits
 Won Super Bowl LIV... Finished the game with four total tackles

 10/6 at IND: Had a career high 12 total tackles

2018 (Cowboys)

 Played in all 16 games making seven starts... Totaled 36 tackles (23 solo), three tackles for loss, one sack and one forced fumble... Added six special teams tackles

2017 (Cowbovs)

Saw action in all 16 games with nine starts... Had 39 total tackles (26 solo) one sack, four quarterback hits and one pass defensed... Also had six special teams tackles

2016 (Cowboys)

Appeared in 16 games with six starts... Finished with 30 tackles (23 solo), four tackles for loss, two quarterback hits and one pass defensed... Added four special teams tackles

2015 (Cowboys)

- In his rookie season, saw action in all 16 contests... Totaled seven tackles (four solo), one tackle for loss and eight special teams tackles
 9/13 vs. NYG: Made NFL debut on special teams

COLLEGE

Appeared in 26 games (24 starts) at Minnesota in two seasons (2013-14)

As a senior he led the team with 119 tackles, the most tackles by a Gopher since Kim Royston made 123 in 2011, a team-high 10.5 tackles for loss and tied for the team-lead with 4.0 sacks... Also recorded one interception, four pass breakups, one forced fumble and two fumble

Named to the media's All-Big Ten First Team, the coaches' All-Big Ten Second-Team and received the team's Carl Eller Award (outstanding defensive player) and Linebacker of the Year honors as a senior In his first season at Minnesota, he was second on the team with 78 tackles and recorded 5.5 tackles for loss and 1.0 sack

- Transferred to Jones County Junior College as a sophomore and led the Mississippi Association of Community & Junior Colleges (MACJC), and was fourth in the nation, with a team-high 122 tackles (76 solo) at linebacker while starting all nine games. Also posted six tackles for

loss, 2.0 sacks and two pass breakups

As a true freshman at Alcorn State, tallied a team-best 69 tackles, 16 tackles for loss and 6.5 sacks while starting nine-of-10 games at



176

PERSONAL

- Attended Amite County High School in Liberty, Miss.
- Majored in business and marketing education at Minnesota

				DAN	AIEN V	VILSO	IN'S N	IFL RE	GUL	AR SEA	SON E	DEFEN	ISIVE	STA	TIST	CS											
							TAC	KLES				ΙN	TERC	EPT	IONS	3		0. F	UME	3			ST			MIS	SC
DATE	TEAM	GP	GS	TK	S	Α	TFL	YDS	SK	YDS	QBH	ИО	YDS	LG	TD	PD	픾	FR	TD	YDS	TK	S	Α	FF	FR	S	Α
2015 Cowboys 16 0 7 4 3 1 1 0.0 0.0 0 0 0 0 0 0 0 0 0 0 8 6 2 2016 Cowboys 16 6 30 23 7 4 10 05 40 2 0 0 0 0 0 1 0 0 0 0 0 4 4 0															0	0	0	0									
2016	016 Cowboys 16 6 30 23 7 4 10 0.5 4.0 2 0 0 0 0 1 0 0 0 0 4 4 0 0 0 0 0 0															0											
2017	Cowboys	16	9	29	17	12	1	1	1.0	1.0	4	0	0	0	0	1	0	0	0	0	6	4	2	0	0	0	0
2018	Cowboys	16	7	32	25	7	2	7	1.0	13.0	5	0	0	0	0	0	1	0	0	0	5	3	2	0	0	0	0
2019	Chiefs	16	16	81	52	29	3	12	1.5	9.5	4	0	0	0	0	1	1	0	0	0	0	0	0	0	0	0	0
2020	Chiefs	13	13	70	43	27	3	4	0.0	0.0	0	0	0	0	0	1	1	0	0	0	3	3	0	0	0	0	0
2021	Jaguars	15	15	97	54	43	5	21	2.0	13.0	4	0	0	0	0	2	0	0	0	0	2	2	0	0	0	0	0
NFL TO	TALS	108	66	346	218	128	19	56	6.0	40.5	19	0	0	0	0	6	3	0	0	0	28	22	6	0	0	0	0

					IJĄM	H۱	VILSO	IN'S NI	1. PO	STSE	ASON I	JEFEN	ISIVE	STAI	181	CS											
							TA	CKLES	;			Il	NTERC	EPT	ION:	5		0. F	UMB	3			ST			MIS	SC.
DATE	TEAM	GP	GS	TK	S	Α	TFL	YDS	SK	YDS	QBH	NO	YDS	LG	TD	PD	FF	FR	TD	YDS	TK	S	Α	FF	FR	S	Α
2016	Cowboys	1	0	1	1	0	0	0	0.0	0.0	0	0	0	0	0	0	0	0	0	0	0	0	0	0	0	0	0
2018	Cowboys	2	0	2	0	2	0	0	0.0	0.0	0	0	0	0	0	0	0	0	0	0	0	0	0	0	0	0	0
2019	Chiefs	3	3	19	13	6	1	2	0.0	0.0	0	0	0	0	0	0	0	0	0	0	0	0	0	0	0	0	0
2020	Chiefs	3	3	14	9	5	1	3	0.0	0.0	0	0	0	0	0	1	0	0	0	0	0	0	0	0	0	0	0
NFL TO	TALS	9	6	36	23	13	2	5	0.0	0.0	0	0	0	0	0	1	0	0	0	0	0	0	0	0	0	0	0

SINGLE-GAME HIGHS: DEFENSIVE

Total Tackles	12 vs. Miami Dolphins, Oct 17, 2021	Tackles For Loss	3 at Philadelphia Eagles, Jan 01, 2017
	12 vs. Indianapolis Colts, Oct 06, 2019		2 at Tennessee Titans, Dec 12, 2021

Sacks 1.0 at Tennessee Titans, Dec 12, 20211 more at 2.

1.0 vs. San Francisco 49ers, Nov 21, 2021 Safeties 1 at Philadelphia Eagles, Nov 11, 2018 Special Teams Tackles 2 at Oakland Raiders, Dec 17, 2017

 Passes Defensed
 1 at New York Jets, Dec 26, 2021
 2 at San Francisco 49ers, Oct 22, 2017

 1 at New York Jets, Dec 26, 2021
 2 at San Francisco 49ers, Oct 22, 2017

1 vs. Buffalo Bills, Nov 07, 20212 more at 2.
...4 more at 1. Special Teams Forced Fumbles 1 at Oakland Raiders, Dec 17, 2017

Forced Fumbles 1 at Baltimore Ravens, Sep 28, 2020

1 at Jacksonville Jaguars, Sep 08, 2019

...1 more at 1.

SINGLE-GAME HIGHS - POSTSEASON: DEFENSIVE

Total Tackles 10 at Tampa Bay Buccaneers, Feb 07, 2021 Tackles For Loss 1 at Tampa Bay Buccaneers, Feb 07, 2021

8 vs. Houston Texans, Jan 12, 2020 1 vs. Tennessee Titans, Jan 19, 2020

Passes Defensed 1 vs. Cleveland Browns, Jan 17, 2021

						TΑ	CKLES				IN	TERC	EΡΤ	IONS			0. Fl	JMB				ST			MIS	С		
DATE	OPPONENT	P/S	TK	S	Α	SK	YDS '	TFL	YDS	QBH	NO	YDS	LG	TD	PD	FF	FR	TD	YDS	TK	S	Α	FF	FR	S	Α	W/L	SCORE
09/12	at Texans	S	7	1	6	0.0	0.0	0	0	0	0	0	0	0	0	0	0	0	0	0	0	0	0	0	0	0	L	21-37
09/19	Broncos	S	5	2	3	0.0	0.0	0	0	0	0	0	0	0	0	0	0	0	0	1	1	0	0	0	0	0	L	13-23
09/26	Cardinals	S	9	6	3	0.0	0.0	0	0	0	0	0	0	0	0	0	0	0	0	0	0	0	0	0	0	0	L	19-31
09/30	at Bengals	S	6	3	3	0.0	0.0	0	0	0	0	0	0	0	0	0	0	0	0	0	0	0	0	0	0	0	L	21-24
10/10	Titans	S	6	4	2	0.0	0.0	1	1	0	0	0	0	0	0	0	0	0	0	0	0	0	0	0	0	0	L	19-37
10/17	Dolphins	S	12	9	3	0.0	0.0	0	0	0	0	0	0	0	0	0	0	0	0	0	0	0	0	0	0	0	W	23-20
10/31	at Seahawks	S	7	4	3	0.0	0.0	0	0	0	0	0	0	0	0	0	0	0	0	0	0	0	0	0	0	0	L	7-31
11/07	Bills	S	7	5	2	0.0	0.0	0	0	1	0	0	0	0	1	0	0	0	0	0	0	0	0	0	0	0	W	9-6
11/14	at Colts	S	4	2	2	0.0	0.0	0	0	0	0	0	0	0	0	0	0	0	0	0	0	0	0	0	0	0	L	17-23
11/21	49ers	S	8	4	4	1.0	6.0	2	8	1	0	0	0	0	0	0	0	0	0	0	0	0	0	0	0	0	L	10-30
11/28	Falcons	S	2	2	0	0.0	0.0	0	0	0	0	0	0	0	0	0	0	0	0	0	0	0	0	0	0	0	L	14-21
12/05	at Rams	S	6	2	4	0.0	0.0	0	0	0	0	0	0	0	0	0	0	0	0	0	0	0	0	0	0	0	L	7-37
12/12	at Titans	S	10	6	4	1.0	7.0	2	12	1	0	0	0	0	0	0	0	0	0	0	0	0	0	0	0	0	L	0-20
12/19	Texans	S	4	2	2	0.0	0.0	0	0	1	0	0	0	0	0	0	0	0	0	0	0	0	0	0	0	0	L	16-30
12/26	at Jets	S	4	2	2	0.0	0.0	0	0	0	0	0	0	0	1	0	0	0	0	1	1	0	0	0	0	0	L	21-26
2021 TO	TALS	15-15	97	54	43	2.0	13.0	5	21	4	0	0	0	0	2	0	0	0	0	2	2	0	0	0	0	0	2-13	

2020 GAME-BY-GAME REGULAR-SEASON STATISTICS (CHIEFS)

						TΑ	CKLE	S			ΙN	TERC	EPT	ONS			0. Fl	JME	}			ST			MIS	C		
DATE	OPPONENT	P/S	TK	S	Α	SK	YDS	TFL	YDS	QBH	NO	YDS	LG	TD	PD	FF	FR	TD	YDS	TK	S	Α	FF	FR	S	Α	W/L	SCORE
09/10	Texans	S	2	1	1	0.0	0.0	0	0	0	0	0	0	0	0	0	0	0	0	0	0	0	0	0	0	0	W	34-20
09/20	at Chargers	S	11	7	4	0.0	0.0	1	1	0	0	0	0	0	0	0	0	0	0	0	0	0	0	0	0	0	W	23-20+
09/28	at Ravens	S	4	2	2	0.0	0.0	0	0	0	0	0	0	0	1	1	0	0	0	0	0	0	0	0	0	0	W	34-20
10/05	Patriots	S	3	2	1	0.0	0.0	0	0	0	0	0	0	0	0	0	0	0	0	1	1	0	0	0	0	0	W	26-10
10/11	Raiders	S	9	3	6	0.0	0.0	1	1	0	0	0	0	0	0	0	0	0	0	0	0	0	0	0	0	0	L	32-40
10/19	at Bills	S	6	5	1	0.0	0.0	0	0	0	0	0	0	0	0	0	0	0	0	1	1	0	0	0	0	0	W	26-17
10/25	at Broncos	S	8	6	2	0.0	0.0	0	0	0	0	0	0	0	0	0	0	0	0	0	0	0	0	0	0	0	W	43-16
11/01	Jets	S	7	6	1	0.0	0.0	0	0	0	0	0	0	0	0	0	0	0	0	0	0	0	0	0	0	0	W	35-9
11/08	Panthers	S	2	2	0	0.0	0.0	0	0	0	0	0	0	0	0	0	0	0	0	0	0	0	0	0	0	0	W	33-31
11/22	at Raiders	S	6	3	3	0.0	0.0	0	0	0	0	0	0	0	0	0	0	0	0	0	0	0	0	0	0	0	W	35-31
11/29	at Buccaneers	S	2	0	2	0.0	0.0	0	0	0	0	0	0	0	0	0	0	0	0	1	1	0	0	0	0	0	W	27-24
12/06	Broncos	S	5	2	3	0.0	0.0	0	0	0	0	0	0	0	0	0	0	0	0	0	0	0	0	0	0	0	W	22-16
12/13	at Dolphins											IN.	ACT	IVE													W	33-27
12/20	at Saints											IN.	ACT	IVE													W	32-29
12/27	Falcons											IN.	ACT	IVE													W	17-14
01/03	Chargers											IN.	ACT	IVE													L	21-38
2020 TO	TALS	12-12	65	39	26	0.0	0.0	2	2	0	0	0	0	0	1	1	0	0	0	3	3	0	0	0	0	0	14-2	

^{+ -} Overtime

2020 GAME-BY-GAME POSTSEASON STATISTICS (CHIEFS)

	TACKLES DATE OPPONENT P/S TK S A SK YDS TFL Y										ΙN	TERC	EPT	ONS			0. F	UMB	}			ST			MIS	С		
DATE	OPPONENT	P/S	TK	S	Α	SK	YDS	TFL	YDS	QBH	ИО	YDS	LG	TD	PD	FF	FR	TD	YDS	TK	S	Α	FF	FR	S	Α	W/L	SCORE
01/17	Browns	S	4	3	1	0.0	0.0	0	0	0	0	0	0	0	1	0	0	0	0	0	0	0	0	0	0	0	W	22-17
01/24	Bills	S	0	0	0	0.0	0.0	0	0	0	0	0	0	0	0	0	0	0	0	0	0	0	0	0	0	0	W	38-24
02/07	at Buccaneers	S	10	6	4	0.0	0.0	1	3	0	0	0	0	0	0	0	0	0	0	0	0	0	0	0	0	0	L	9-31
2020 TO	OTALS	3-3	14	9	5	0.0	0.0	1	3	0	0	0	0	0	1	0	0	0	0	0	0	0	0	0	0	0	2-1	



ANDREW WINGARD 42




POSITION: SAFETY

HT: 6-0 WT: 200 DOB: 12-5-1996

COLLEGE: WYOMING

HOMETOWN: ARVADA, COLO.

ACQ: FA-'19 **EXP:** 3rd YEAR



KEY TRANSACTIONS

Originally signed by Jacksonville as an undrafted rookie on 5/10/19

PRO

2021 (Jaguars)

- 12/26 at NYJ: Started at safety at recorded five total tackles (three solo) 12/19 vs. HOU: Started at safety and posted a team-leading nine total tackles (five solo)
- 12/12 at TEN: Started at safety and recorded eight total tackles (five solo)
 12/5 at LAR: Started at safety and had a team-high eight total tackles (three solo)

- 12/3 at LAR: Started at safety and had a team-nigh eight total tackles (three solo)
 11/28 vs. ATL: Started at safety and totaled five tackles
 11/21 vs. S.F.: Started at safety and recorded seven total tackles (four solo)
 11/14 at IND: Started at safety and recorded three total tackles (two solo)
 11/7 vs. BUF: Started at safety and posted two total tackles
 10/31 at SEA: Started at safety and recorded two total tackles
 10/17 vs. MIA: Started at safety and totaled seven tackles (five solo), including one tackle for loss
 10/10 vs. TEN: Started at safety and recorded five total tackles
 9/30 at CIN: Started at safety and recorded six tackles (four solo). Added one special teams tackles
- 9/30 at CIN: Started at safety and recorded six tackles (four solo)... Added one special teams tackle
- 9/26 vs. ARI: Started at safety and recorded seven total tackles (four solo), one interception and one pass defensed... Recorded the third INT of his career when he intercepted QB Kyler Murray and returned it 22 yards in the third quarter 9/19 vs. DEN: Started at safety and tallied a team-high eight tackles, including his second career sack
- 9/12 at HOU: Started at safety and recorded five total tackles (four solo) and one special teams tackle

2020 (Jaguars)

- Saw action in 13 games, starting four... Tallied 42 tackles (30), five passes defensed, two INTs and one fumble recovery... Also made eight stops on special teams
- 9/13 vs. IND: Saw action at free safety, recording his first career INT in the fourth quarter, and on special teams, leading the team with two special teams stops
- 9/20 at TEN: Started at free safety and posted a career-high nine tackles (seven solo)
- 11/29 vs. CLE: Started at safety and tallied three tackles (one solo), one pass defensed and his first-career fumble recovery, which he returned for 17 yards

2019 (Jaguars)

- Apppeared in all 16 games, making two starts, while compiling 19 tackles (14 solo), 1.0 sack and one forced fumble... Led the team with 11
- special teams tackles
 9/8 vs. K.C.: Made his NFL debut, seeing action at safety and on special teams and totaled one solo tackle and two special teams tackles 12/1 vs. T.B.: Made his first career start at strong safety, recording six tackles (five solo), including a strip-sack, marking the first sack of

- COLLEGE Finished second in Wyoming school history with 454 tackles while adding 18 passes defensed, 10 INTs and five forced fumbles
 - Recorded 87 tackles (46 solo), three passes defensed and two INTs as a senior in 2018, earning First-Team All-Mountain West honors Named First-Team All-Mountain West as a junior in 2017 after totaling 114 tackles and a career-high five INTs

 - Recorded 131 total tackles in 2016, which ranked fourth in the FBS and first in the Mountain West Played in all 12 games (11 starts) as a freshman in 2015 and registered 122 total tackles
 - His 6.9 solo tackles per game ranked No. 1 in the Mountain West and No. 4 in the NCAA

PERSONAL

- Attended Ralston Valley (Arvada, Colo.) High School and rushed for 1,653 yards on 190 carries in his senior season
- Earned first-team all-state honors after totaling 2,702 all-purpose yards
- Father, Dan, was a punter at the University of Nebraska
- Avid skier and golfer

				ANDF	REM A	VING	ARD'S	S NFL	REGL	ILAR S	EASO	N DEF	ENSI	VE S	TATI	STIC	S										
							TAC	KLES				ΙN	TERC	EPT	IONS	3		0. F	UME	3			ìΤ			MIS	SC
DATE	TEAM	GP	GS	TK	S	Α	TFL	YDS	SK	YDS	QBH	NO	YDS	LG	TD	PD	FF	FR	TD	YDS	TK	S	Α	FF	FR	S	Α
2019	Jaguars	16	2	19	14	5	0	0	1.0	3.0	2	0	0	0	0	0	1	0	0	0	11	8	3	0	0	0	0
2020	Jaguars	13	4	42	30	12	3	8	0.0	0.0	0	2	31	19	0	5	0	1	0	17	8	5	3	0	0	0	0
2021	Jaguars	15	15	87	56	31	2	2	1.0	1.0	1	1	23	23	0	1	0	0	0	0	2	1	1	0	0	0	0
NFL TO	TALS	44	21	148	100	48	5	10	2.0	4.0	3	3	54	23	0	6	1	1	0	17	21	14	7	0	0	0	0



SINGLE-GAME HIGHS: DEFENSIVE

Total Tackles 9 vs. Houston Texans, Dec 19, 2021 3 at Indianapolis Colts, Jan 03, 2021 9 at Cincinnati Bengals, Oct 04, 2020

...1 more at 9.

Sacks 1.0 vs. Denver Broncos, Sep 19, 2021

1.0 vs. Tampa Bay Buccaneers, Dec 01, 2019

Passes Defensed 1 vs. Arizona Cardinals, Sep 26, 2021

1 at Indianapolis Colts, Jan 03, 2021

...4 more at 1.

Forced Fumbles 1 vs. Tampa Bay Buccaneers, Dec 01, 2019

Fumble Recoveries 1 vs. Cleveland Browns, Nov 29, 2020

Tackles For Loss

1 vs. Miami Dolphins, Oct 17, 2021

...1 more at 1.

Interceptions 1 vs. Arizona Cardinals, Sep 26, 2021

1 at Indianapolis Colts, Jan 03, 2021

...1 more at 1.

Interception Return Yards 23 vs. Arizona Cardinals, Sep 26, 2021

19 at Indianapolis Colts, Jan 03, 2021 3 at Atlanta Falcons, Dec 22, 2019 2 vs. Chicago Bears, Dec 27, 2020

...2 more at 2.

2021 GAME-BY-GAME REGULAR-SEASON STATISTICS (JAGUARS)

Special Teams Tackles

						TA	CKLE	S			IN	TERC	EPTI	ONS	1		0. F	UMB	3		٤	Τ			MIS	C		
DATE	OPPONENT	P/S	TK	S	Α	SK	YDS	TFL	YDS	QBH	NO	YDS	LG	TD	PD	FF	FR	TD	YDS	TK	S.	A F	F F	R	S	Α	W/L	SCORE
09/12	at Texans	S	5	4	1	0.0	0.0	0	0	0	0	0	0	0	0	0	0	0	0	1	0	1	0	0	0	0	L	21-37
09/19	Broncos	S	8	5	3	1.0	1.0	1	1	1	0	0	0	0	0	0	0	0	0	0	0	0	0	0	0	0	L	13-23
09/26	Cardinals	S	7	4	3	0.0	0.0	0	0	0	1	23	23	0	1	0	0	0	0	0	0	0	0	0	0	0	L	19-31
09/30	at Bengals	S	6	4	2	0.0	0.0	0	0	0	0	0	0	0	0	0	0	0	0	1	1	0	0	0	0	0	L	21-24
10/10	Titans	S	5	5	0	0.0	0.0	0	0	0	0	0	0	0	0	0	0	0	0	0	0	0	0	0	0	0	L	19-37
10/17	Dolphins	S	7	5	2	0.0	0.0	1	1	0	0	0	0	0	0	0	0	0	0	0	0	0	0	0	0	0	W	23-20
10/31	at Seahawks	S	2	0	2	0.0	0.0	0	0	0	0	0	0	0	0	0	0	0	0	0	0	0	0	0	0	0	L	7-31
11/07	Bills	S	2	2	0	0.0	0.0	0	0	0	0	0	0	0	0	0	0	0	0	0	0	0	0	0	0	0	W	9-6
11/14	at Colts	S	3	2	1	0.0	0.0	0	0	0	0	0	0	0	0	0	0	0	0	0	0	0	0	0	0	0	L	17-23
11/21	49ers	S	7	4	3	0.0	0.0	0	0	0	0	0	0	0	0	0	0	0	0	0	0	0	0	0	0	0	L	10-30
11/28	Falcons	S	5	5	0	0.0	0.0	0	0	0	0	0	0	0	0	0	0	0	0	0	0	0	0	0	0	0	L	14-21
12/05	at Rams	S	8	3	5	0.0	0.0	0	0	0	0	0	0	0	0	0	0	0	0	0	0	0	0	0	0	0	L	7-37
12/12	at Titans	S	8	5	3	0.0	0.0	0	0	0	0	0	0	0	0	0	0	0	0	0	0	0	0	0	0	0	L	0-20
12/19	Texans	S	9	5	4	0.0	0.0	0	0	0	0	0	0	0	0	0	0	0	0	0	0	0	0	0	0	0	L	16-30
12/26	at Jets	S	5	3	2	0.0	0.0	0	0	0	0	0	0	0	0	0	0	0	0	0	0	0	0	0	0	0	L	21-26
2021 TO	TALS	15-15	87	56	31	1.0	1.0	2	2	1	1	23	23	0	1	0	0	0	0	2	1	1	0	0	0	0	2-13	

2020 GAME-BY-GAME REGULAR-SEASON STATISTICS (JAGUARS)

						TΑ	CKLES				١N	ITERC	EPT	IONS			0. Fl	JMB	3		9	ìΤ			MIS	C		
DATE	OPPONENT	P/S	TK	S	Α	SK	YDS '	TFL	YDS	QBH	NO	YDS	LG	TD	PD	FF	FR	TD	YDS	TK	S	A	FF	FR	S	Α	W/L	SCORE
09/13	Colts	Р	0	0	0	0.0	0.0	0	0	0	1	12	12	0	1	0	0	0	0	2	2	0	0	0	0	0	W	27-20
09/20	at Titans	S	9	7	2	0.0	0.0	0	0	0	0	0	0	0	0	0	0	0	0	0	0	0	0	0	0	0	L	30-33
09/24	Dolphins	S	3	3	0	0.0	0.0	0	0	0	0	0	0	0	0	0	0	0	0	0	0	0	0	0	0	0	L	13-31
10/04	at Bengals	S	9	5	4	0.0	0.0	0	0	0	0	0	0	0	1	0	0	0	0	1	0	1	0	0	0	0	L	25-33
10/11	at Texans	Р	0	0	0	0.0	0.0	0	0	0	0	0	0	0	0	0	0	0	0	1	0	1	0	0	0	0	L	14-30
10/18	Lions										- 1	NJUR	ED R	ESEF	RVE												L	16-34
10/25	at Chargers										- 1	NJUR	ED R	ESEF	RVE												L	29-39
11/08	Texans										- 1	NJUR	ED R	ESEF	RVE												L	25-27
11/15	at Packers	Р	0	0	0	0.0	0.0	0	0	0	0	0	0	0	0	0	0	0	0	0	0	0	0	0	0	0	L	20-24
11/22	Steelers	Р	3	2	1	0.0	0.0	0	0	0	0	0	0	0	1	0	0	0	0	1	1	0	0	0	0	0	L	3-27
11/29	Browns	S	3	1	2	0.0	0.0	0	0	0	0	0	0	0	1	0	1	0	17	0	0	0	0	0	0	0	L	25-27
12/06	at Vikings	Р	0	0	0	0.0	0.0	0	0	0	0	0	0	0	0	0	0	0	0	0	0	0	0	0	0	0	L	24-27+
12/13	Titans	Р	3	2	1	0.0	0.0	0	0	0	0	0	0	0	0	0	0	0	0	0	0	0	0	0	0	0	L	10-31
12/20	at Ravens	Р	3	3	0	0.0	0.0	0	0	0	0	0	0	0	0	0	0	0	0	0	0	0	0	0	0	0	L	14-40
12/27	Bears	Р	4	3	1	0.0	0.0	0	0	0	0	0	0	0	0	0	0	0	0	2	1	1	0	0	0	0	L	17-41
01/03	at Colts	Р	5	4	1	0.0	0.0	3	8	0	1	19	19	0	1	0	0	0	0	1	1	0	0	0	0	0	L	14-28
2020 TO	TALS	13-4	42	30	12	0.0	0.0	3	8	0	2	31	19	0	5	0	1	0	17	8	5	3	0	0	0	0	1-15	

+ - Overtime



MATTHEW WRIGHT 15



@Mattyice717



@mattyice 717



POSITION: KICKER HT: 6-0 WT: 179 DOB: 3-22-1996

COLLEGE: CENTRAL FLORIDA HOMETOWN: LANCASTER, PA.

ACQ: PS (JAX)-'21 **EXP:** 1st YEAR

KEY TRANSACTIONS

- Originally signed by Pittsburgh as a rookie free agent on 4/29/19 Signed as a free agent with the Lions on 1/22/21 Signed to the Jaguars practice squad on 9/28/21 Elevated to active/inactive list on 9/30/21

- Elevated to active/inactive list on 10/9/21

PRO

2021 (Jaguars)

12/26 at NYJ: Connected on all three of his field goal attempts (21, 40, 45)

- 12/19 vs. HOU: Tied a career-high in made field goals after connecting on all three of his field goal attempts (22, 35, 38)
 12/12 at TEN: Handled kickoff duties
 12/5 at LAR: Converted one extra point attempt
 11/28 vs. ATL: Made 2-of-2 field goal attempts... Also made one extra attempt
 11/21 vs. S.F.: Converted his only field goal attempt of the game... Also made one extra point atempt
 11/14 vs. S.F.: Converted his only field goal attempt of the game... Also made one extra point atempt

- 11/14 at IND: Made 1-of-2 field goal attempts... Converted a career-high 56-yard field goal 11/7 vs. BUF: Connected on 3-of-4 field goal attempts including a 55-yard field goal in the second quarter
- 10/31 at SEA: Made one extra point on one attempt
- 10/17 vs. MIA: Connected on all three of his field goal attempts (40, 53, 54) including a 53-yard game-winning field goal.... First kicker in franchise history to connect on two 50-plus yard FGs in the fourth quarter... Also became the first kicker in NFL history to make multiple FGs of 50-plus yards in the last four minutes of the fourth quarter in a single game
 10/10 vs. TEN: Made one extra point on three attempts
 9/20 at CIN: Copyright all three overs point attempts
- 9/30 at CIN: Converted all three extra point attempts

2020 (Steelers)

Played in 3 games... Finished the season 4-of-4 on FGs and 7-of-7 on PATs

COLLEGE

- Record holder for most points in a career with 375 Set program record with 212 PATs, including a record 153 in a row Connected on 55-of-71 field goals, tied for the all-time record with a career percentage of .774 Made 210-of-213 (.985) extra points

PERSONAL

- Played for coach John Manion at Lampeter-Strasburg High School in Pennsylvania
- Converted 9-of-11 field-goal attempts as a senior, with a long of 42
- A Lancaster Newspapers Fall All-Star in soccer

MATTHEW WRIGHT'S NFL REGULAR SEASON KICKING STATISTICS												
DATE	TEAM	GP	FGM	FGA	PCT.	LG	ХP	XPA	PCT.	BLK	PTS	
2020	Steelers	3	4	4	100.0	46	7	7	100.0	0	19	
2021	Jaguars	12	16	19	84.2	56	10	12	83.3	0	58	
NFL TO	TALS	15	20	23	87.0	56	17	19	89.5	0	77	

MATTHEW WRIGHT'S NFL REGULAR SEASON FIELD-GOAL ACCURACY STATISTICS												
DATE	TEAM	1-19	PCT.	20-29	PCT.	30-39	PCT.	40-49	PCT.	50+	PCT.	
2020	Steelers	0-0	0.0	1-1	100.0	1-1	100.0	2-2	100.0	0-0	0.0	
2021	Jaguars	0-0	0.0	4-4	100.0	5-5	100.0	3-4	75.0	4-6	66.7	
NFL TO	TALS	0-0	0.0	5-5	100.0	6-6	100.0	5-6	83.3	4-6	66.7	



SINGLE-GAME HIGHS: KICKER

Kickoff Average

Field Goals Made 3 at New York Jets, Dec 26, 2021

3 vs. Houston Texans, Dec 19, 2021

...3 more at 3.

Field Goal Attempts 4 vs. Buffalo Bills, Nov 07, 2021

3 at New York Jets, Dec 26, 2021

...3 more at 3.

Longest Field Goals Made 56 at Indianapolis Colts, Nov 14, 2021 55 vs. Buffalo Bills, Nov 07, 2021

PATs Made 4 vs. Indianapolis Colts, Dec 27, 2020 3 at Cincinnati Bengals, Sep 30, 2021

PAT Attempts 4 vs. Indianapolis Colts, Dec 27, 2020 3 at Cincinnati Bengals, Sep 30, 2021 Points 11 vs. Miami Dolphins, Oct 17, 2021

10 vs. Houston Texans, Dec 19, 2021

...1 more at 10.

Longest Field Goals Attempt 53 vs. Tennessee Titans, Oct 10, 2021

51 at Indianapolis Colts, Nov 14, 2021 58.6 vs. Indianapolis Colts, Dec 27, 2020

54.2 at Cleveland Browns, Jan 03, 2021

Field Goal Percentage 75.0 vs. Buffalo Bills, Nov 07, 2021

2021 GAME-BY-GAME REGULAR-SEASON STATISTICS (JAGUARS)

			FIELD GOALS EXTRA POINTS										
DATE	OPPONENT		FGM	FGA	PCT	LG	ХP	XPA	PCT	BLK	PTS	W/L	SCORE
09/12	at Texans					NOT O	N ROSTER					L	21-37
09/19	Broncos					NOT 0	N ROSTER					L	13-23
09/26	Cardinals			NOT ON ROSTER L 19-3									
09/30	at Bengals	Р	0	0	0.0	0	3	3	100.0	0	3	L	21-24
10/10	Titans					PRACT	TCE SQUAD	1				L	19-37
10/17	Dolphins	Р	3	3	100.0	54	2	2	100.0	0	11	W	23-20
10/31	at Seahawks	Р	0	0	0.0	0	1	1	100.0	0	1	L	7-31
11/07	Bills	Р	3	4	75.0	55	0	0	0.0	0	9	W	9-6
11/14	at Colts	Р	1	2	50.0	56	0	1	0.0	0	3	L	17-23
11/21	49ers	Р	1	1	100.0	30	1	1	100.0	0	4	L	10-30
11/28	Falcons	Р	2	2	100.0	34	0	0	0.0	0	6	L	14-21
12/05	at Rams	Р	0	0	0.0	0	1	1	100.0	0	1	L	7-37
12/12	at Titans	Р	0	0	0.0	0	0	0	0.0	0	0	L	0-20
12/19	Texans	Р	3	3	100.0	38	1	1	100.0	0	10	L	16-30
12/26	at Jets	Р	3	3	100.0	45	0	0	0.0	0	9	L	21-26
2021 TO	OTALS	11	16	18	88.9	56	9	10	90.0	0	57	2-13	

2020 GAME-BY-GAME REGULAR-SEASON STATISTICS (STEELERS)

				FIELD GOA	LS		EXTRA POINTS						
DATE	OPPONENT		FGM	FGA	PCT	LG	ХP	XPA	PCT	BLK	PTS	W/L	SCORE
09/14	at Giants					NOT O	N ROSTER					W	26-16
09/20	Broncos					NOT O	N ROSTER					W	26-21
09/27	Texans					NOT O	N ROSTER					W	28-21
10/11	Eagles					NOT O	N ROSTER					W	38-29
10/18	Browns					NOT O	N ROSTER					W	38-7
10/25	at Titans					NOT O	N ROSTER					W	27-24
11/01	at Ravens					NOT O	N ROSTER					W	28-24
11/08	at Cowboys					NOT O	N ROSTER					W	24-19
11/15	Bengals					NOT O	N ROSTER					W	36-10
11/22	at Jaguars					NOT O	N ROSTER					W	27-3
12/02	Ravens					PRACTI	CE SQUAD					W	19-14
12/07	Washington	Р	1	1	100.0	37	2	2	100.0	0	5	L	17-23
12/13	at Bills					PRACTI	CE SQUAD					L	15-26
12/21	at Bengals					PRACTI	CE SQUAD					L	17-27
12/27	Colts	Р	0	0	0.0	0	4	4	100.0	0	4	W	28-24
01/03	at Browns	Р	3	3	100.0	46	1	1	100.0	0	10	L	22-24
2020 TO	TALS	3	4	4	100.0	46	7	7	100.0	0	19	12-4	

2020 GAME-BY-GAME POSTSEASON STATISTICS (STEELERS)

FIELD GOALS							EXTRA POINTS					
DATE OPPONENT		FGM	FGA	PCT	LG	XP	XPA	PCT	BLK	PTS	W/L	SCORE
01/10 Browns			PRACTICE SQUAD								L	37-48
2020 TOTALS	0	0	0	0.0	0	0	0	0.0	0	0	0-1	

