# AT I





REGULAR SEASON WEEK 18

1.7.24 | 1:00 P.M. | NISSAN STADIUM







JOHN DEVER | SENIOR VICE PRESIDENT AND CHIEF COMMUNICATIONS OFFICER | DEVERJ@NFL.JAGUARS.COM
AMANDA HOLT | DIRECTOR OF COMMUNICATIONS | HOLTAF@NFL.JAGUARS.COM
LYNDSAY ROSSMAN | DIRECTOR OF BUSINESS COMMUNICATIONS | ROSSMANL@NFL.JAGUARS.COM
DYLAN MORTON | PUBLIC RELATIONS COORDINATOR | MORTOND@NFL.JAGUARS.COM
JACOB LAMOTTA | PUBLIC RELATIONS ASSOCIATE | LAMOTTAJ@NFL.JAGUARS.COM

@JAGUARS | @JAGUARSPR | JAGUARS.COM



## JACKSONVILLE JAGUARS AT TENNESSEE TITANS I JANUARY 7 I 1 P.M. ET



## WIN AND IN

The Jaguars find themselves in a familiar place to close out their 2023 season. Once again, the team faces a win and in situation against their rival, the Tennessee Titans. In last years' season finale, Jacksonville faced Tennessee at home in primetime with a playoff spot on the line.

This season, the Jaguars once again control their own destiny. With a win on Sunday, Jacksonville will clinch its second straight playoff berth. A win would also clinch a second straight division title. The Jaguars have not won back-to-back division titles since the 1998-99 seasons.

## NUMBERS TO KNOW

104

Last week, TE Evan Engram surpassed 100 receptions (104) this season becoming just the eighth tight end in NFL history and second Jaguars player to reach at least 100 catches in a season. Engram is currently third all-time in receptions in a season by a Jaguars player. WR Jimmy Smith has the top two spots with 116 receptions (1999) and 112 receptions (2001).

25.5

OLB Travon Walker (9.0 sacks) and OLB Josh Allen (16.5 sacks) have combined for the most sacks of any pass rushing duo this season (25.5 sacks) through Week 17. With 1.0 sack on Sunday, Walker can record his first season with at least 10.0 sacks.

10

RB Travis Etienne Jr. posted two rushing touchdowns in the Jaguars Week 17 win against Carolina. Etienne became the first Jaguar to post at least 10 rushing touchdowns in a single-season since Maurice Jones-Drew in 2009. He also surpassed 2,000 career rushing yards. Etienne's 11 rushing touchdowns are tied for the fourth-most in the AFC this season.

The Jaguars' defense held the Panthers to **zero** points and just 124 net yards in Week 17. Carolina's 124 net yards were the fewest allowed by a Jaguars defense since 2003 (98 yards vs. Tennessee). The 26-0 shutout was Jacksonville's ninth in franchise history and second under Defensive Coordinator Mike Caldwell (2022 Week 2 vs. Indianapolis).

AFC SOUTH STANDINGS					
TEAM	RECORD	PCT.	PF	PA	DIFF
Jacksonville Jaguars	9-7	.563	357	343	+14
Indianapolis Colts	9-7	.563	377	392	-15
Houston Texans	9-7	.563	354	334	+20
Tennessee Titans	5-11	.313	277	347	-70

## HAVE A DAY JOSH!

In Week 17, OLB Josh Allen broke the single-season franchise sack record (14.5) with his second quarter sack of QB Bryce Young. He came in needing 1.5 sacks to break the record held by Calais Campbell. Allen ended the game with 3.0 sacks increasing his season total to 16.5.

Allen joined NFL Hall of Famer Lawrence Taylor as the only players since 1982 to record at least 2.5 sacks in four games or more in a season. The fifth-year outside linebacker had at least 2.5 sacks in Weeks 1, 4, 13 and 17. He is currently third in the NFL in sacks through Week 17.



## AT LEAST 2.5 SACKS IN 4 GAMES IN A SEASON NFL HISTORY

PLAYER (YEAR)	TOTAL SACKS
OLB Josh Allen (2023)	16.5
LB Lawrence Taylor (1986)	20.5

2023 REGULAR SEASON SCHEDULE				
Date	Opponent	Time(TV) / Result		
Sun. Sept. 10	at Indianapolis Colts	W, 31-21		
Sun. Sept. 17	Kansas City Chiefs	L, 17-9		
Sun. Sept. 24	Houston Texans	L, 37-17		
Sun. Oct. 1	Atlanta Falcons	W, 23-7		
Sun. Oct. 8	at Buffalo Bills	W, 25-20		
Sun. Oct. 15	Indianapolis Colts	W, 37-20		
Thu. Oct. 19 at New Orleans Saints		W, 31-24		
Sun. Oct. 29 at Pittsburgh Steelers		W, 20-10		
	BYE			
Sun. Nov. 12	San Francisco 49ers	L, 34-3		
Sun. Nov. 19 Tennessee Titans		W, 34-14		
Sun. Nov. 26	at Houston Texans	W, 24-21		
Mon. Dec. 4	Cincinnati Bengals	L, 34-31		
Sun. Dec. 10	at Cleveland Browns	L, 31-27		
Sun. Dec. 17	Baltimore Ravens	L, 23-7		
Sun. Dec. 24	at Tampa Bay Buccaneers	L, 30-12		
Sun. Dec. 31	Carolina Panthers	W, 26-0		
Sun. Jan. 7	at Tennessee Titans	1 p.m. (CBS)		

## **JAGUARS INFORMATION**

## **WEEK 18 MEDIA SCHEDULE**

**WEDNESDAY, JANUARY 3** 

10:35 a.m.: Head Coach Doug Pederson available in the media

12:40 p.m.: Jaguars QB available in the media workroom

1:30 - 1:50 p.m.: Practice open to media 2:55 - 3:40 p.m.: Open locker room

**THURSDAY, JANUARY 4** 

11:10 a.m.: Offensive Coordinator Press Taylor and Defensive Coordinator Mike Caldwell available in the media workroom

12:55 - 1:20 p.m.: Practice open to media 3:20 - 4:05 p.m.: Open locker room

FRIDAY, JANUARY 5
11 a.m.: Head Coach Doug Pederson available in the media

12:15 - 12:30 p.m.: Practice open to media

1:20 - 2:05 p.m.: Open locker room

SATURDAY, JANUARY 6 NO MEDIA AVAILABILITY

**SUNDAY, JANUARY 7** 

1 p.m.: Kickoff at Tennesee (CBS)

## BROADCAST









Trent Green (analyst)



Melanie Collins (sideline reporter)





Frank Frangie (play-by-play)



Jeff Lageman (analyst)



Tony Boselli (analyst)



**Bucky Brooks** (field analyst)

## Acción



Javier Carrero (play-by-play)



Victor Cora (analyst)

## **MEDIA SITE**

The Jaguars media website is NFLOMG.com. For customized access to the NFLOMG site, please utilize the username "jaguarsmedia" with the password "jaguarsmedia."  $\,$ 

## **JAGUARS - TITANS SERIES**

Head Coach: Mike Vrabel (since 2018 · 53-45, .541) Stadium: Nissan Stadium (since 1999 · 69,143)

Regular Season Series: 24-33 (.421) Home Record: 14-15 (.482) Postseason Series: 0-1 (.000) Road Record: 10-18 (.357)

<u>Date</u> Nov. 19, 2023	<u>Location</u> Jacksonville	<u>Result</u> W, 34-14	Attendance
Jan. 7, 2023	Jacksonville	W, 20-16	70,050
Dec. 11, 2022	Tennessee	W, 36-22	68,409
Dec. 12, 2021	Tennessee	L, 20-0	67,808
Oct. 10, 2021	Jacksonville	L, 37-19	58,282
Dec. 13, 2020	Jacksonville	L, 31-10	15,896
Sept. 20, 2020	Tennessee	L, 33-30	0
Nov. 24, 2019	Tennessee	L, 42-20	60,926
Sept. 19, 2019	Jacksonville	W, 20-7	58, 613
Dec. 6, 2018	Tennessee	L, 30-9	60,344
Sept. 23, 2018	Jacksonville	Ĺ, 9-6	64,015
Dec. 31, 2017	Tennessee	L, 15-10	65,501
Sept. 17, 2017	Jacksonville	L, 37-16	61,709
Dec. 24, 2016	Jacksonville	W, 38-17	59, 621
Oct. 27, 2016	Tennessee	L, 36-22	61,619
Dec. 6, 2015	Tennessee	L, 42-39	57,355
Nov. 19, 2015	Jacksonville	W, 19-13	60,121
Dec. 18, 2014	Jacksonville	W, 21-13	61,202
Oct. 12, 2014	Tennessee	L, 16-14	69,143
Dec. 22, 2013	Jacksonville	L, 20-16	60,559
Nov. 10, 2013	Tennessee	W, 29-27	69,143
Dec. 30, 2012	Tennessee	L, 38-20	69,143
Nov. 25, 2012	Jacksonville	W, 24-19	63,323
Dec. 24, 2011	Tennessee	L, 23-17	69,143
Dec. 5, 2010	Tennessee	W, 17-6	69,143
Oct. 18, 2010	Jacksonville	L, 30-3	63,625
Nov. 1, 2009	Tennessee	L, 30-13	69,143
Oct. 4, 2009	Jacksonville	W, 37-17	49,014
Nov. 16, 2008	Jacksonville	L, 24-14	65,258
Sept. 7, 2008	Tennessee	L, 17-10	69,143
Nov. 11, 2007	Tennessee	W, 28-13	69,143
Sept. 9, 2007	Jacksonville _	L, 13-10	65,437
Dec. 17, 2006	Tennessee	L, 24-17	69,143
Nov. 5, 2006	Jacksonville	W, 37-7	66,524
Jan. 1, 2006	Jacksonville _	W, 40-13	65,485
Nov. 20, 2005	Tennessee	W, 31-28	69,149
Nov. 21, 2004	Jacksonville <b>T</b> annana	L, 18-15	69,703
Sept. 26, 2004	Tennessee	W, 15-12	68,932
Nov. 16, 2003	Tennessee	L, 10-3	68,809
Oct. 26, 2003	Jacksonville	L, 30-17	55,918 51,022
Dec. 22, 2002 Oct. 13, 2002	Jacksonville Tennessee	L, 28-10 L, 23-14	51,033 68,804
Nov. 4, 2001	Tennessee	L, 28-24	68,798
Sept. 23, 2001	Jacksonville	W, 13-6	<b>65,994</b>
Nov. 26, 2000	Jacksonville	W, 16-13	65,454
Oct. 16, 2000	Tennessee	L, 27-13	68,498
Jan. 23, 2000	Jacksonville (AFC)	L, 33-14	75,206
Dec. 26, 1999	Tennessee	L, 41-14	66,641
Sept. 26, 1999	Jacksonville	L, 20-19	61,502
Dec. 13, 1998	Jacksonville	L, 16-13	65,657
Sept. 27, 1998	Tennessee	W, 27-22	34,656
Nov. 16, 1997	Jacksonville	W, 17-9	70,070
Nov. 2, 1997	Tennessee	W, 30-24	27,208
Dec. 8, 1996	Houston	W, 23-17	20,196
Sept. 8, 1996	Jacksonville	L, 34-27	66,468
Oct. 1, 1995	Houston	W, 17-16	36,346
Sept. 3, 1995	Jacksonville	Ĺ, 10-3	72,363
-			

## MILLER ELECTRIC CENTER

## MILLER ELECTRIC CENTER



## MILLER ELECTRIC CENTER

POWERING PERFORMANCE

On July 18, 2023, the Jacksonville Jaguars and City of Jacksonville celebrated the grand opening of the new Miller Electric Center, a state-of-the-art 125,000 square-foot facility that will serve as the new home to the team's football operations. Jaguars Owner Shad Khan was joined by Jacksonville Mayor Donna Deegan for an official ribbon cutting ceremony and media tour.

"Today is another example of vision becoming reality in Jacksonville," said Khan. "But what makes this particularly gratifying is the vision certainly wasn't mine alone. Our community, our city leadership, our football team and Miller Electric – everyone had the same vision and belief that we can do amazing things in Jacksonville. The best is still to come!"

A public-private partnership between the Jaguars and the City of Jacksonville, the Miller Electric Center includes locker rooms, training and medical facilities, office space and a draft room. It is home to two full-size grass practice fields and one indoor field, along with shaded public viewing stands, concession areas and a team store. The team will welcome fans to the new grandstands beginning at training camp.

## **NAMES TO KNOW**

Development Partners - Jacksonville Jaguars and City of Jacksonville

Naming Rights Partner – Miller Electric Company (Jacksonville, Fla.)

Construction Manager – Haskell (Jacksonville, Fla.)

Architect - ROSSETTI (Detroit, Mich.)

Owner's Representative - Impact Development Management

# MAJAN MATTINE CONTRIB



## BY THE NUMBERS

18 acres - Entire development site

124,767 sq. ft. - Miller Electric Center building

96,113 sq. ft. - Indoor practice field

4.1 acres - Two outdoor fields

23,563 sq. ft. - Fan amenity area

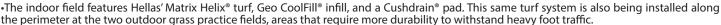


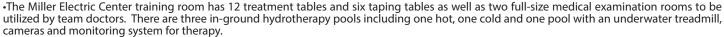


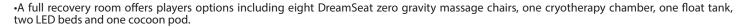
## MILLER ELECTRIC CENTER

## **FACTS AND FIGURES**

- •The dining hall is over 5,000 square feet in size and will feed players, coaches and staff three meals and two snacks every day. The facility has a full-service kitchen, a gas-fired pizza oven with a teal brick dome and features multiple self-serve and buffet stations including two salad bars, a made-to-order deli station, a grill for proteins, a pasta station, a peanut butter machine and omelet station.
- •The team meeting room features auditorium seating for 153 with cushioned DreamSeat recliners. The room is designed with a video screen just over 23 feet wide and 13 feet high for watching film and other presentations.
- •The Dream Finders Homes Locker Room includes 91 dedicated individual lockers allowing the full offseason camp roster to fit inside one space unlike the previous stadium locker room. It also features a sauna and steam room alongside showers and restrooms.
- •The player lounge adjacent to the locker room includes couches and recliners, televisions, a two-seat barbershop, ping pong table and a Full Swing golf simulator bay. It also features an outside patio.
- •The Miller Electric Center weight room is 9,420 sq. ft. with an additional 1,910 sq. ft. upper cardio deck. There are 14-custom designed teal and black, Jaguars-branded Sorinex Base Camp weightlifting racks.
- •The indoor field features two hanging goals posts and two scoreboards. The ceiling height offers 71 feet of clearance. This area of the building also has dedicated restrooms for players and staff and additional team support spaces including training and equipment storage spaces.







- •The training room also supports rehabilitation for injured players with equipment like an AlterG anti-gravity treadmill to reduce body weight in return to running, Keiser performance trainer for resistance training and adjustable height massage tables.
- •The two outdoor practice fields include 144,000 square feet of natural hybrid Bermuda grass. There are 64 irrigation heads spaced 50 feet apart for consistent coverage.
- •The Miller Electric Center is the first NFL facility to utilize the Motz Group's AirPAT™ advanced rootzone management system that allows for vacuum drainage after a heavy storm, forced air aeration to cool the field, water recycling, rootzone warming for continued late fall and winter growth and automated and remote system operation.
- •There are 2,090 individual seats in the fully-shaded grandstand, which features 9 overhead fans for circulation and an overhead speaker system.
- •There are two permanent concession stands; one grab-and-go stand and one kitchen-based stand, all featuring Coca-Cola products. The fan plaza has permanent restrooms, both men's, women's and a family restroom.
- •A 900 sq. ft. pro shop will be operated by Fanatics. It will be open for every open training camp for ticketed guests, Fridays on home game weeks, and during all home games.











## HC DOUG PEDERSON & GM TRENT BAALKE



## DOUG PEDERSON

The Jacksonville Jaguars hired two-time Super Bowl champion and former NFL QB Doug Pederson as head coach on Feb. 3, 2022.

In Pederson's first year as head coach of the Jaguars, he led the team to its first AFC South title and first playoff appearance since 2017. The Jaguars ranked first in the NFL in win differential from the 2021 to 2022 season and also became just the third team since 1970 to draft first overall and win their division the following season. Pederson was named the NFL 101 AFC Coach of the Year and was one of three finalists for AP NFL Coach of the Year.

Pederson, 55, joined the Jaguars after most recently spending five seasons as the head coach (2016-20) of the Philadelphia Eagles, compiling a 46-39-1 record during the regular season and postseason. During his time in Philadelphia, the Eagles made the postseason in three consecutive seasons (2017-19) and won two NFC East titles (2017 and 2019). In 2017, Pederson led the Eagles to their first-ever Super Bowl Championship in Super Bowl LII with a 41-33 victory against the Patriots. In Pederson's tenure, 11 players earned Pro Bowl nods, including six players named to multiple Pro Bowls.

In 2019, the Eagles claimed their second NFC East division title in Pederson's tenure. Philadelphia made their third straight playoff appearance, posting four consecutive wins against divisional opponents to close the season. The team had six players earn Pro Bowl nods and finished in the top half of the NFL in both points per game and points allowed per game. Sanders set rookie records in all-purpose yards (1,327) and rushing yards (818) to lead the offense.

In 2018, the Eagles offense ranked fifth in completions (422), eighth in passing yards (4,524) and eighth in passing yards per game (282.8) while Pederson's defense ranked seventh in rushing defense (1,551), tied for eighth in sacks (44), eighth in first downs allowed (308) and ninth in touchdowns allowed (37).

Pederson directed a historic campaign in 2017, as Philadelphia finished the regular season with a franchise-record-tying 13 wins, earned an NFC East title and the No. 1 seed in the NFC and delivered the first Super Bowl championship in Eagles history. Pederson became the eighth head coach in NFL history to win the Super Bowl in his first two seasons with a team and seventh to win the Super Bowl in his first playoff appearance. In 2017, Wentz earned Associated Press Second-Team All-Pro and Pro Bowl honors. Following Wentz's injury, Pederson prepared backup quarterback Nick Foles to take over Philadelphia's offense. Foles recorded a 100-plus passer rating in all three playoff contests, recorded the highest completion percentage (72.6 percent) in a single postseason in NFL history and garnered Super Bowl LII MVP honors.

As a first-year head coach in 2016, Pederson and the Eagles finished with a 7-9 record while Wentz set Eagles rookie records in passing yards (3,782), completions (379) and passing touchdowns (16). Prior to arriving in Philadelphia, Pederson served as the offensive coordinator of the Kansas City Chiefs from 2013-15, helping the team post a 31-17 regular season record over three seasons.

Before joining Kansas City, Pederson coached the quarterbacks in Philadelphia from 2011-12. In his first year in that role, Pederson saw Michael Vick become the second quarterback in NFL history to top the 3,000-yard passing and 500-yard rushing plateaus in consecutive seasons. Pederson began his pro coaching career as offensive quality control coach with the Eagles from 2009-10.

A 12-year NFL veteran, Pederson played quarterback for the Green Bay Packers, Miami Dolphins, Philadelphia Eagles and Cleveland Browns after originally being signed by the Dolphins as an undrafted rookie in 1991. Pederson played for Green Bay from 1996-98 and 2001-04 and was part of Packer teams that won Super Bowl XXXI, two NFC Championships (1996 and 1997) and six division titles.

Pederson and his wife Jeannie have three sons: Drew and his wife AnnMarie (the couple is expecting their first child); Josh and his wife Ryan (the couple have one son, Brodie, and are expecting their second child); and Joel, who is a senior at Clemson University.

## TRENT BAALKE

**GENERAL MANAGER** 



Trent Baalke was hired as the Jaguars general manager on Jan. 21, 2021.

He originally joined the Jaguars in Feb. 2020 as the team's director of player personnel before being named the interim general manager on Nov. 29, 2020.

Baalke and the Jaguars selected a franchise-record 13 players in the 2023 draft, including OL Anton Harrison with the No. 27 overall pick. Thanks to four trades triggered by Baalke, Jacksonville selected a franchise-record 10 players on day three of the NFL Draft. In Nov. 2022, Baalke engineered a trade with the Atlanta Falcons for Wide Receiver Calvin Ridley.

In the 2022 draft, Baalke and the Jaguars selected OLB Travon Walker as the number one overall pick. He subsequently led the Jaguars in reaching deals with an accomplished free agent class, including TE Evan Engram, WR Zay Jones, WR Christian Kirk, LB Foye Oluokun, OL Brandon Scherff, and CB Darious Williams. Baalke's free-agent haul helped establish a culture in Jacksonville that withstood a 3-7 start before rebounding to win the AFC South (9-8) and defeat the Chargers in one of the greatest comebacks in NFL postseason history.

Engram went on to set the franchise record in receptions and yards for a tight end. Jones recorded a personal mark for receptions (82) in a single season and, likewise, Kirk set personal highs in receptions (84) and touchdowns (8), as they helped take Jacksonville's offense to a new level. Oluokun and Scherff were both voted as captains for the 2022 season, and Williams provided vital veteran leadership for a defense that finished first in the league in passes defensed with 95.

In his first draft as general manager in Jacksonville, Baalke and the Jaguars selected QB Trevor Lawrence with the first overall selection of the 2021 draft. With the pick, Lawrence became the first No. 1 overall selection made by both Baalke and the Jaguars. The Clemson product set rookie franchise records in both completions (359) and passing yards (3,641) in his inaugural season with the Jaguars. Second-round selection CB Tyson Campbell finished his rookie season with 10 passes defensed, good for fifth all-time among rookies in franchise history. Seven of Baalke's nine 2021 draft selections saw playing time during the 2021 season.

Prior to arriving in Jacksonville, Baalke spent 12 seasons with the San Francisco 49ers, ascending to general manager (2011-16) after stints as western region scout (2005-07); director of player personnel (2008-09); and vice president of player personnel (2010) to. He was named Executive of the Year following the 2011 season by the Pro Football Writers of America and Pro Football Weekly after transforming a 6-10 team into a 13-3 team in his first season as general manager with San Francisco.

During Baalke's tenure in the Bay Area, the 49ers appeared in three consecutive NFC Championship games (2011-13) and Super Bowl XLVII, while tallying a 5-3 postseason record. After Baalke began overseeing all player acquisitions in 2010, six acquired players accounted for nine All-Pro selections, while eight of those players earned Pro Bowl honors. Overall, the 49ers produced 24 All-Pro selections and 35 Pro Bowl nods from 2010-16.

He previously spent four years with Washington's scouting staff, serving as the college scouting coordinator in his final season. From 2001-03, he was a national scout. Baalke began his NFL career as a personnel scout with the New York Jets from 1998-2000.

Prior to his NFL career, Baalke worked as a defensive line and strength and conditioning coach at South Dakota State from 1990-95 before working as the athletic director at Shanley High School in Fargo, N.D. in 1996 and 1997. He began his coaching career as a graduate assistant at North Dakota State in 1989, helping the team finish with a 14-0 record and Division II National Championship.

The Rosendale, Wis. native earned a bachelor's degree in health and physical education at Bemidji State (Minn.), where he played outside linebacker and was an All-Northern Sun Conference and All-Midwest Region honoree. He and his wife, Beth, have two daughters, Katy and Cassie.



# **ASSISTANT COACHES**



Press Taylor - Offensive Coordinator NFL Experience: 11 | Jaquars Experience: 2

Press Taylor enters his second season as the offensive coordinator for the Jacksonville Jaguars. In 2022, he helped the offense record the most scrimmage yards in franchise history. The Jaguars were one of only two teams in the NFL to have three players with 70 or more receptions (WR Zay Jones, WR Christian Kirk, TE Evan Engram). The Jaguars 2022 offense finished in the top three in franchise history in several categories including completion percentage (66.1%, first), first downs (352, first) and total points (404, third).



Mike Caldwell - Defensive Coordinator NFL Experience: 16 | Jaquars Experience: 2

Mike Caldwell enters his second season as the defensive coordinator for the Jaguars. In his first season as defensive coordinator in the NFL, Caldwell's defense finished first in passes defensed in the NFL (95). Jacksonville's defense finished with 27 turnovers under Caldwell in 2022, a +18 differential from the 2021 season. Last season, LB Foye Oluokun set the franchise single-season record for total tackles with 184, topping Paul Posluszny's 162 tackles in 2013.



Heath Farwell - Special Teams Coordinator NFL Experience: 8 | Jaguars Experience: 2

Heath Farwell enters his second season with the Jaguars as the team's special teams coordinator. In 2022, he helped K Riley Patterson convert 30 of 35 field goal attempts, including a game-tying field goal against the Cowboys to send the game into overtime and a game-winning field goal in the Wild Card Playoff game against the Chargers. LB Caleb Johnson was tied for second in the league with 16 special teams tackles. WR and returner Jamal Agnew was named to the 2023 Pro Bowl Games. In two playoff games last season, Agnew had seven kickoff returns for 265 yards (37.9 avg), including a long of 63 yards against Kansas City in the Divisional Round.

## ASSISTANT COACHES



Richard Angulo Tight Ends Coach



**Greg Austin** Offensive Quality Control Coach



**Andrew Breiner** Assistant Quarterbacks Coach



Chad Hall Wide Receivers Coach



Nick Holz Passing Game Coordinator



Mike McCoy Quarterbacks Coach



Bernie Parmalee Running Backs Coach



Phil Rauscher Offensive Line Coach



Tyler Tettleton Assistant Wide Receivers Coach



Todd Washington Assistant Offensive Line Coach



**Nick Williams** Offensive Quality Control Coach



**Brentson Buckner** Defensive Line Coach Defensive Quality Inside Linebackers



Sean Cullina Control Coach



Tony Gilbert Coach



**Cody Grimm** Safeties Coach



Tee Mitchell Defensive Quality Control Coach

**Bob Sutton** 

Senior Defensive

Assistant



**Patrick Reilly** Control Coach

Deshea Townsend

Passing Game

Coordinator/

Cornerbacks Coach



**Rory Segrest** Defensive Quality Assistant Defensive Line Coach



Luke Thompson Assistant Special Teams Coach



**Bill Shuev** Outside Linebackers Coach



## **PLAYERS TO COACHES**

The Jaguars coaching staff consists of 12 former NFL players, including Head Coach Doug Pederson. Seven members of the staff have won Super




**Doug Pederson** 

Current Title: Head Coach Playing Position: Quarterback College: Louisiana Monroe Teams: G.B., MIA, PHI, CLE



MIKE CALDWELL

Current Title: Defensive Coord. Playing Position: Linebacker College: Middle Tennessee State Teams: CLE, BAL, ARI, CHI, CAR



HEATH FARWELL

Current Title: Special Teams Coord. Plaiyng Position: Linebacker College: San Jose State/San Diego State Teams: MIN. SEA



MIKE McCoy

Curent Title: Quarterbacks Coach Playing Position: Quarterback College: Long Beach State/Utah Teams: DEN, ĞB, S.F., PHI



CHAD HALL

Current Title: Wide Receivers Coach Current Title: Tight Ends Coach Playing Position: Wide Receiver

College: Air Force Teams: PHI, S.F., KC



RICHARD ANGULO

Playing Position: Tight End College: Western New Mexico Teams: STL, MIN, JAX




BERNIE PARMALEE

Current Title: Running Backs Coach Position: Running Back College: Ball State Teams: MIA, NYJ



TODD WASHINGTON

Title: Asst. Offensive Line Coach Position: Guard/Center College: Virginia Tech Teams: TB, HOU



**Brentson Buckner** 

Title: Defensive Line Coach **Position:** Defensive Tackle College: Clemson Teams: PIT, CIN, S.F., CAR



TONY GILBERT

Title: Linebackers Coach Position: Linebacker College: Georgia Teams: JAX, ATL



**CODY GRIMM** 

Title: Safeties Coach Position: Safety College: Virginia Tech

Teams: TB



**DESHEA TOWNSEND** 

Title: Passing Game Coordinator/ Cornerbacks Coach

Position: Cornerback College: Alabama Teams: PIT, IND

## CONNECTIONS

TITANS CONNECTIONS TO JAGUARS		
PLAYER	PREV. POSITION	
OLB Arden Key	OLB (2022)	
DT Ross Blacklock	DT (2023)	
COACH	PREV. POSITION	
Defensive Passing Game Coord./Cornerbacks Coach Chris Harris	Player, S (2012)	

## **JAGUARS CONNECTIONS TO TITANS**

DDEV DOCITION

DI AVED

PLAYER	PREV. PUSITION
DT Angelo Blackson	DT (2015-2016)
COACH	PREV. POSITION
Passing Game Coord./ Cornerbacks Coach Deshea Townsend	Defensive Backs Coach (2016-2017)

## JAGUARS CONNECTIONS TO TENNESSEE

PLAYER	HOMETOWN
QB C.J. Beathard	Franklin
CB Tre Herndon	Chattanooga
COACH	HOMETOWN
Defensive Coordinator Mike Caldwell	Oak Ridge



Jaguars TE Brenton Strange and Titans QB Will Levis spent two seasons together at Penn State from 2019-2020. Additionally, WR Parker Washington played with the duo in the 2020 season.

## ROSTER FACTS

Tallest Jaguars Player: Walker Little, 6'7"

Shortest Jaguars Player: JaMycal Hasty, 5'8"

Most Seasons with the Jaguars: Tyler Shatley, 10

College with the Most Jaguars: Clemson, 3

**Drafted by Jaguars: 25** 

## **COLLEGE CONNECTIONS**

**TITANS JAGUARS** 

WR Treylon Burks (2019-2021)

CB Montaric Brown (2017-2021)

LB Otis Reese IV (2018-2019)



CB Tyson Campbell (2018-2020) OLB Travon Walker (2019-2021)

S Amani Hooker (2016-2018) DT Jaleel Johnson (2012-2016)



QB C.J. Beathard (2012-2016) OL Brandon Scherff (2010-2014)

OLB Arden Key (2015-2017)

OLB K'Lavon Chaisson (2017-2019)

QB Will Levis (2018-2020)



TE Brenton Strange (2019-2022) WR Parker Washington (2020-2022)

QB Will Levis (2021-2022) DL Quinton Bohanna (2017-2020)



OL Luke Fortner (2016-2021) OLB Josh Allen (2015-2018)

WR DeAndre Hopkins (2010-2012) S K'Von Wallace (2016-2019)



QB Trevor Lawrence (2018-2020) RB Travis Etienne Jr. (2017-2020) OL Tyler Shatley (2009-2013)

RB Derrick Henry (2013-2015)



WR Calvin Ridley (2015-2017) OL Cam Robinson (2014-2016)

CB Roger McCreary (2018-2021)



RB Tank Bigsby (2020-2022)

OL John Ojukwu (2017-2022)



OL Ezra Cleveland (2016-2019)

## PRO CONNECTIONS

**TITANS JAGUARS** 

LB Azeez Al-Shaair (2019-2022) OL Daniel Brunskill (2019-2022)



QB C.J. Beathard (2017-2020) OL Blake Hance (2022)

OLB Arden Key (2018-2020)



WR Zay Jones (2019-2021)

WR Calvin Ridley (2018-2022)

TE Trevon Wesco (2019-2021)



DL Folorunso Fatukasi (2018-2021)

DT Jaleel Johnson (2022)





LB Caleb Johnson (2021, 2022) DL Roy Robertson-Harris (2017-2020)

WR DeAndre Hopkins (2013-2019)



DT Angelo Blackson (2021-2022)



DT Angelo Blackson (2017-2019)

WR DeAndre Hopkins (2020-2022) RB Jonathan Ward (2020-2022)



DL Jeremiah Ledbetter (2021) DT Angelo Blackson (2020)

DT Jaleel Johnson (2017-2020) DT Ross Blacklock (2022)



OL Ezra Cleveland (2020-2023)

LS Morgan Cox (2010-2020) WR Chris Moore (2016-2020)



CB Darious Williams (2018)

S Mike Brown (2022)



RB D'Ernest Johnson (2019-2022)

CB Sean Murphy-Bunting (2019-2022)



DL Jeremiah Ledbetter (2018-2020)

## DID YOU KNOW?

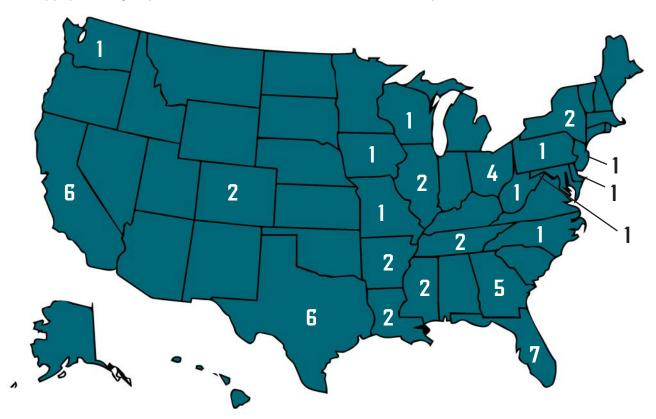
Jaguars QB C.J. Beathard is from Franklin, Tenn. located 22 miles from Nissan Stadium. He attended Battle Ground Academy and was a 2012 graduate.



## **JAGUAR STATE OF MIND**

## WHERE DOES THE JAGUARS ROSTER COME FROM?

Jaguars players on the active roster represent 22 states and one country. Florida has the most players on the active roster with seven. DL Adam Gotsis is the only player not originally from the United States on the active roster. The seven-year veteran is from Melbourne, Australia.



### ARKANSAS (2)

CB Montaric Brown - Ashdown CB Gregory Junior - Crossett

## CALIFORNIA (6)

DL Roy Robertson-Harris - Oakland LB Devin Lloyd - Chula Vista WR Elijah Cooks - Atascadero LB Caleb Johnson - Point Loma WR Jamal Agnew - San Diego QB Matt Barkley - Santa Ana

#### COLORADO (2)

S Andrew Wingard - Arvada LB Chad Muma - Lone Tree

## DELAWARE (1)

DT Angelo Blackson - Bear

#### FLORIDA (7)

CB Darious Williams - Jacksonville WR Calvin Ridley - Fort Lauderdale LB Shaquille Quarterman - Orange Park S Rayshawn Jenkins - St. Petersburg CB Tyson Campbell - Miramar OLB Yasir Abdullah - Miramar RB D'Ernest Johnson - Immokalee

### GEORGIA (5)

OLB Travon Walker - Thomaston QB Trevor Lawrence - Cartersville TE Evan Engram - Powder Springs DL Jeremiah Ledbetter - Gainesville RB Tank Bigsby - LaGrange

#### ILLINOIS (2)

S Antonio Johnson - East St. Louis OL Blake Hance - Jacksonville

## IOWA (1)

OL Brandon Scherff - Denison

## LOUISIANA (2)

RB Travis Etienne Jr. - Jennings OL Cam Robinson - West Monroe

## MISSISSIPPI (2)

P Logan Cooke - Darbun WR Tim Jones - Biloxi

## MISSOURI (1)

LB Foyesade Oluokun - St. Louis

## NEW JERSEY (1)

OLB Josh Allen - Montclair

#### NEW YORK (2)

S Andre Cisco - Queens DL Folorunso Fatukasi - Far Rockaway

## NORTH CAROLINA (1)

OL Tyler Shatley - Icard

#### OHIO (4)

TE Luke Farrell - Perry OL Luke Fortner - Sylvania OLB Dawuane Smoot - Groveport DT DaVon Hamilton - Pickerington

## PENNSYLVANIA (1)

K Brandon McManus - Lansdale

## TENNESSEE (2)

QB C.J. Beathard - Franklin CB Tre Herndon - Chattanooga

#### IEXAS (6)

OLB K'Lavon Chaisson - Houston WR Zay Jones - Austin OL Walker Little - Houston LS Ross Matiscik - Mckinney DL Tyler Lacy - Sachse WR Parker Washington - Sugarland

## WASHINGTON (1)

OL Ezra Cleveland - Spanaway

## WASHINGTON D.C. (1)

**OL Anton Harrison** 

## WEST VIRGINIA (1)

TE Brenton Strange - Parkersburg

## WISCONSIN (1)

OL Cole Van Lanen - Green Bay

#### AUSTRALIA (1)

DL Adam Gotsis - Melbourne



## TOP OF HIS CLASS

QB Trevor Lawrence has completed 1,087 passes since being selected first overall in the 2021 NFL Draft. He is the only QB from the 2021 draft class to record 1,000 completions and at least 11,000 passing yards.

#### **CAREER COMPLETIONS, 2021 DRAFT CLASS**

	RK.	PLAYER (TEAM)	COMPLETIONS
Ī	1.	QB Trevor Lawrence (JAX)	1,087
	2.	QB Mac Jones (N.E.)	864
	3.	QB Davis Mills (HOU)	573
	4.	QB Justin Fields (CHI)	567
	5.	QB Zach Wilson (NYJ)	566

Through Week 17, Lawrence has recorded 3,736 passing yards. He is the only quarterback from the 2021 draft class to eclipse 10,000 passing yards (11,490).

#### **CAREER PASSING YARDS, 2021 DRAFT CLASS**

	RK.	PLAYER (TEAM)	PASS YARDS
Ī	1.	QB Trevor Lawrence (JAX)	11,490
	2.	QB Mac Jones (N.E.)	8,918
	3.	QB Justin Fields (CHI)	6,526
	4.	QB Zach Wilson (NYJ)	6,293
	5.	QB Davis Mills (HOU)	5,955

Lawrence's 56 passing touchdowns are ranked first among all quarterbacks from the 2021 draft class. He is the only quarterback from the 2021 draft class to eclipse 50 passing touchdowns.

#### **CAREER PASSING TDs, 2021 DRAFT CLASS**

RK.	PLAYER	PASSING TDS
1.	QB Trevor Lawrence (JAX)	56
2.	QB Mac Jones (N.E.)	46
3.	QB Justin Fields (CHI)	40
4.	QB Davis Mills (HOU)	35
5.	QB Zach Wilson (NYJ)	23



## LASER LAWRENCE

Throughout the 2023 season, Lawrence has set five single-game highs.

#### TREVOR LAWRENCE'S SINGLE-GAME HIGHS

CATEGORY	NUMBER	OPPONENT(WK/YEAR)
Completions	32	at SEA (WK 8, 10/31/21)
Passing Attempts	54	at SEA (WK 8, 10/31/21)
Completion Percentage	90.9	at IND (WK 6, 10/16/22)
Passing Yards	368	at TEN (WK 14, 12/11/22)
Passing Touchdowns	4	vs. DAL (WK 15, 12/18/22)
Passing Yards/Attempts	9.6	at HOU (WK 12, 11/26/23)
Passing First Downs	18	at TEN (WK 14, 12/11/22)
Longest Completion	65	vs. BAL (WK 15, 12/18/23)
25+ Yard Completions	5	at PIT (WK 8, 10/29/23)
Passer Rating	129.8	vs. BAL (WK 12, 11/27/22)
Rushing Attempts	10	vs. IND (WK 18, 1/9/22)
Rushing Yards	59	at N.O. (WK 7, 10/19/23)
Rushing Touchdowns	2	vs. TEN (WK 11, 11/19/23)
		at IND (WK 6, 10/16/22)

#### HERE TO STAY

Through Week 17, QB Trevor Lawrence has completed 341 passes. He is the second quarterback in franchise history to record at least 300 completions in three consecutive seasons, and the only quarterback in franchise history to start his career with three seasons of at least 300 completions.

## CONSECUTIVE SEASONS WITH 300 PASS COMPLETIONS FRANCHISE HISTORY

RK.	PLAYER	SEASONS	COMPLETIONS
1.	QB Trevor Lawrence	2021-23	1,087
2.	QB Blake Bortles	2015-17	1,038

#### T-MOBILE

Through Week 17, Lawrence has recorded 329 rushing yards and four rushing touchdowns. His 329 rushing yards ranks fifth in the NFL, among quarterbacks who have thrown for at least 3,500 yards.

## MOST RUSHING YARDS BY A QB, MINIMUM OF 3,500 PASS YARDS, NFL, 2023

RK.	PLAYER	PASS YARDS	RUSHING YARDS
1.	QB Lamar Jackson (BAL)	3,678	821
2.	QB Jalen Hurts (PHI)	3,803	601
3.	QB Josh Allen (BUF)	3,947	457
4.	QB Patrick Mahomes (K.C.)	4,183	389
5.	QB Trevor Lawrence (JAX)	3,736	329

Lawrence has rushed for 954 yards since entering the NFL in 2021, which is the fourth-most among quarterbacks in the AFC.

#### CAREER RUSHING YARDS, QUARTERBACKS, AFC, 2021-23

RK.	PLAYER (TEAM)	ATTEMPTS	RUSH YDS
1.	QB Lamar Jackson (BAL)	393	2,317
2.	QB Josh Allen (BUF)	342	1,982
3.	QB Patrick Mahomes (K.C.)	202	1,128
4.	QB Trevor Lawrence (JAX)	202	954
5.	QB Justin Herbert (LAC)	169	677

## TREMENDOUS TREVOR

Through Week 17, QB Trevor Lawrence has recorded 341 completions. He is one-of-five quarterbacks in the NFL to have an active streak of at least three consective seasons with 300 or more pass completions.

#### 300+ PASS COMPLETIONS, MINIMUM THREE CONSECUTIVE SEASONS, ACTIVE STREAKS, NFL

RK.	PLAYER (TEAM)	DATE (SEASONS)	TOTAL COMP.
1.	QB Derek Carr (N.O.)	2014-23 (10)	3,554
2.	QB Patrick Mahomes (K.C.)	2018-23 (6)	2,364
	QB Jared Goff (DET)	2018-23 (6)	2,226
4.	QB Josh Allen (BUF)	2020-23 (4)	1,519
5.	QB Trevor Lawrence (JAX)	2021-23 (3)	1,087

Lawrence has recorded at least 20 completions in 13 games this season. His 13 games of 20 or more completions ranks third in the AFC.

## GAMES WITH 20 OR MORE PASS COMPLETIONS, AFC, 2023

RK.	PLAYER (TEAM)	20+ COMP. GAMES	TOTAL COMP.
1.	QB Tua Tagovailoa (MIA)	15	371
2.	QB Patrick Mahomes (K.C.)	15	401
3.	QB Trevor Lawrence (JAX)	13	341
4.	QB Josh Allen (BUF)	11	355
5.	QB Russell Wilson (DEN)	9	297
	& two others		

Throughout 2023, Lawrence has averaged 7.2 yards per pass attempt. He ranks fifth among quarterbacks in the AFC who have at least 450 pass attempts.

## PASSING YARDS PER ATTEMPT, MINIMUM 450 ATTEMPTS AFC, 2023

RK.	PLAYER (TEAM)	ATTEMPTS	PASS YDS	YDS/ATT.
1.	QB Tua Tagovailoa (MIA)	533	4,451	8.4
2.	QB C.J. Stroud (HOU)	473	3,844	8.1
2.	QB Lamar Jackson (BAL)	457	3,678	8.0
4.	QB Josh Allen (BUF)	541	3,947	7.3
5.	QB Trevor Lawrence (JAX)	521	3,736	7.2

Lawrence has recorded 48 completions of 20 or more yards, which ranks fifth in the AFC.

#### 20+ YARD COMPLETIONS, AFC, 2023

RK.	PLAYER (TEAM)	20+ COMP.	TOTAL YARDS
1.	QB C.J. Stroud (HOU)	62	3,844
2.	QB Tua Tagovailoa (MIA)	56	4,451
3.	QB Lamar Jackson (BAL)	51	3,678
4.	QB Patrick Mahomes (K.C.)	50	4,183
5.	QB Trevor Lawrence (JAX)	48	3,736



## MR.CLUTCH

Throughout 2023, Lawrence has been efficient in the second half. He has recorded 14 total offensive touchdowns in the second half of games this season, ranking third most among QB's in the AFC.

## OFFENSIVE TOUCHDOWNS, QBs, 2ND-HALF AFC, 2023

RK.	PLAYER (TEAM)	OFF. TDs	RUSH TDs	PASS TDs
1.	QB Josh Allen (BUF)	20	8	12
2.	QB Russell Wilson (DEN)	18	2	16
3.	QB Trevor Lawrence (JAX)	14	3	11
4.	QB C.J. Stroud (HOU)	13	3	10
5.	QB Lamar Jackson (BAL)	11	1	10

Lawrence has recorded 161 completions in the second half of games this, which ties for second most in the AFC.


## COMPLETIONS, SECOND HALF AFC, 2023

RK.	PLAYER (TEAM)	2ND HALF COMP.	TOTAL COMP.
1.	QB Patrick Mahomes (K.C.)	185	401
2.	QB Trevor Lawrence (JAX)	161	341
	QB Josh Allen (BUF)	161	355
4.	QB Russell Wilson (DEN)	151	297
5.	QB Tua Tagovailoa (MIA)	143	371

Throughout 2023, Lawrence has recorded 10 games with a passer rating of 85.0 or better tying for the fourth most in the AFC.

#### GAMES WITH A PASSER RATING OF 85.0+, AFC, 2023

RK.	PLAYER (TEAM)	85.0+ GAMES	AVG. PsrRt.
1.	QB Tua Tagovailoa (MIA)	14	103.0
2.	QB Russell Wilson (DEN)	12	98.0
3.	QB Lamar Jackson (BAL)	11	102.7
4.	QB Trevor Lawrence (JAX)	10	89.1
	QB Josh Allen (BUF)	10	91.5



#### FA7V F

Through Week 17, Engram has recorded 104 receptions which leads the NFL among tight ends.

#### **RECEPTIONS, TIGHT ENDS, NFL, 2023**

RK.	PLAYER (TEAM)	RECEPTIONS	YARDS
1.	TE Evan Engram (JAX)	104	884
2.	TE T.J. Hockenson (MIN)	95	960
3.	TE Travis Kelce (K.C.)	93	984
4.	TE David Njoku (CLE)	81	882
	TE Sam LaPorta (DET)	81	860

In Week 17, he became the eighth tight end in NFL history to record 100 receptions in a single-season. Head Coach Doug Pederson has coached two of the eight tight ends that accomplished this feat.

#### AT LEAST 100 SINGLE-SEASON RECEPTIONS, TIGHT ENDS. NFL HISTORY

RK.	PLAYER (TEAM)	RECEPTIONS	SEASON
1.	TE Zach Ertz (PHI)	116	2018
2.	TE Travis Kelce (K.C.)	110	2022
	TE Jason Witten (DAL)	110	2012
4.	TE Mark Andrews (BAL)	107	2021
	TE Darren Waller (L.V.)	107	2020
6.	TE Travis Kelce (K.C.)	105	2020
7.	TE Evan Engram (JAX)	104	2023
8.	TE Travis Kelce (K.C.)	103	2018
9.	TE Tony Gonzalez (K.C.)	102	2007
10.	TE Dallas Clark (IND)	100	2009

Engram recorded six passes for 60 yards against the Panthers in Week 17. His 884 yards ranks second among tight ends in the AFC.

#### **RECEIVING YARDS, TIGHT ENDS, AFC, 2023**

RK.	PLAYER (TEAM)	RECEPTIONS	YARDS
1.	TE Travis Kelce (K.C.)	93	984
2.	TE Evan Engram (JAX)	104	884
3.	TE David Njoku (CLE)	81	882
4.	TE Tyler Conklin (NYJ)	59	605
5.	TE Dalton Schultz (HOU)	54	593

Through Week 17, Engram's 486 yards-after-catch ranks second in the NFL among tight ends.

#### YARDS AFTER CATCH, TIGHT ENDS, NFL, 2023

RK. PLAYER (TEAM)	RECEPTIONS	YAC
1. TE David Njoku (CLE)	81	599
2. TE Evan Engram (JAX)	104	486
<ol><li>TF George Kittle (S.F.)</li></ol>	65	483

Engram has recorded 55.3 yards per game, ranking second among tight ends in the AFC.

#### YARDS PER GAME, TIGHT ENDS, AFC, 2023

RK.	PLAYER	YARDS PER GAME	TOTAL YARDS
1.	TE Travis Kelce (K.C.)	65.6	984
2.	TE Evan Engram (JAX)	55.3	884
3.	TE David Njoku (CLE)	55.1	882
4.	TE Mark Andrews (BAL)	54.4	544

## TOO EAZY

In 12 of 16 games this season, Engram has recorded at least 40 receiving yards. His 12 games of at least 40 receiving yards ranks second among tight ends in the NFL.

#### GAMES WITH AT LEAST 40 RECEIVING YARDS, TIGHT ENDS, NFL, 2023

RK.	PLAYER (TEAM)	GAMES
1.	TE T.J. Hockenson (MIN)	13
2.	TE Evan Engram (JAX)	12
3.	TE Travis Kelce (K.C.)	11
	TE Sam LaPorta (DET)	11
	TE David Njoku (CLE)	11

Through Week 17, Engram has had five games where he recorded at least 40 yards after catch. His five games ties for second most among tight ends in the NFL.

#### GAMES WITH AT LEAST 40 YARDS AFTER CATCH, TIGHT ENDS, NFL, 2023

RK.	PLAYER (TEAM)	GAMES
1.	TE George Kittle (S.F.)	6
2.	TE Evan Engram (JAX)	5
	TE David Njoku (CLE)	5
4.	TE Travis Kelce (K.C.)	4
5.	TE Jake Ferguson (DAL)	3
	TE Trey McBride (ARI)	3
	TE Jonnu Smith (ATL)	3

Engram has had 12 games where he recorded at least five receptions this season. His 12 games ties for the most among tight ends in the NFL.

#### GAMES WITH AT LEAST 5 RECEPTIONS, TIGHT ENDS, NFL, 2023

RK.	PLAYER (TEAM)	GAMES
1.	TE Evan Engram (JAX)	12
	TE T.J. Hockenson (MIN)	12
3.	TE Travis Kelce (K.C.)	11
4.	TE Cole Kmet (CHI)	9
	TE David Njoku (CLE)	9
	TE Sam LaPorta (DET)	9

In addition to Engram's games with at least five receptions, he also has a streak of 17 games with at least four receptions dating back to Week 18 of the 2022 season. This is the second longest active streak in the NFL. Teammate Calvin Ridley is tied for the eighth longest streak.

## CONSECUTIVE GAMES WITH AT LEAST 4 RECEPTIONS, ACTIVE STREAK, NFL

RK.	PLAYER (TEAM)	DATE RANGE	GAMES
1.	WR CeeDee Lamb (DAL)	W2(2022)-W17(2023)	32
2.	TE Evan Engram (JAX)	W18(2022)-W17(2023)	17
3.	TE T.J. Hockenson (MIN)	W5-W16(2023)	11
	WR Tyreek Hill (MIA)	W5-W17(2023)	11
5.	WR Keenan Allen (LAC)	W6-W14(2023)	9
6.	WR Michael Pittman (IND)	W8-W17(2023)	8
	WR Mike Williams (LAC)	W14(2022)-W3(2023)	8
8.	WR Calvin Ridley (JAX) & four others	W11-W17(2023)	7



#### SFT IN STONE

In Week 17, Evan Engram recorded six receptions. His 177 receptions with the Jaguars ranks fourth-all time among tight ends.

#### RECEPTIONS, TIGHT ENDS, FRANCHISE HISTORY

RK.	PLAYER	RECEPTIONS	YARDS
1.	TE Marcedes Lewis	375	4,502
2.	TE Kyle Brady	241	2,500
3.	TE Pete Mitchell	191	2,091
4.	TE Evan Engram	177	1,650
5.	TE Ernest Wilford	153	2.120

Throughout the 2023 season, Engram has recorded 104 receptions for 884 yards. His 884 yards are the most in a single-season by a tight end in franchise history, breaking the record he set last season (766).

## RECEIVING YARDS, SINGLE-SEASON TIGHT ENDS, FRANCHISE HISTORY

RK.	PLAYER (SEASON)	YARDS
1.	TE Evan Engram (2023)	884
2.	TE Evan Engram (2022)	766
	TE Kyle Brady (2000)	729
4.	TE Marcedes Lewis (2010)	700
5.	TE Ernest Wilford	681

In Week 14, Engram eclisped 73 receptions setting a new single-season franchise record among tight ends, breaking the previous record he set in last season. Through Week 17, he has recorded 104 total receptions, becoming the only tight end in franchise history to surpass 100 receptions in a single-season.

## RECEPTIONS, TIGHT ENDS, SINGLE-SEASON, FRANCHISE HISTORY

RK.	PLAYER	SEASON	RECEPTIONS
1.	TE Evan Engram	2023	104
2.	TE Evan Engram	2022	73
3.	TE Kyle Brady	2000	64
4.	TE Marcedes Lewis	2010	58
5.	TE Marcedes Lewis	2012	52
	TE Pete Mitchell	1996	52

Engram's 104 receptions this season rank third-most in franchise history. He is the second player in franchise history to record over 100 receptions in a single-season.

## RECEPTIONS, SINGLE-SEASON, FRANCHISE HISTORY

RK. PLAYER	SEASON	RECEPTIONS
1. WR Jimmy Smith	1999	116
2. WR Jimmy Smith	2001	112
3. TE Evan Engram	2023	104
4. WR Keenan McCardell	2000	94



## MR.CONSISTENT

OL Tyler Shatley has played in 139 consecutive games setting a franchise record previously held by LS Joe Zelenka who appeared in 128 consecutive games from 2001-08. Shatley's streak began on November 8, 2015.

## CONSECUTIVE GAMES PLAYED, FRANCHISE HISTORY

RK.	PLAYER	YEARS	GAMES
1.	OL Tyler Shatley	2015-23	139
2.	LS Joe Zelenka	2001-08	128
	DL Rob Meier	2000-08	128
4.	K Josh Scobee	2007-14	119
5.	OL Brad Meester	2000-06	108



#### 1-0F-1

Through Week 17, RB Travis Etienne Jr. has recorded 1,397 scrimmage yards. He joins RB Maurice Jones-Drew as the only Jaguars to reach 1,000 scrimmage yards in their first two active NFL seasons.

Etienne is the third player in Jaguars history to record 1,300 scrimmage yards in consecutive seasons.

#### AT LEAST 1,300 SCRIMMAGE YARDS, CONSECUTIVE SEASONS, FRANCHISE HISTORY

PLAYER	SEASONS	SCRIMMAGE YARDS DURING STEAK
RB Maurice Jones-Drew	2008-11	6,775
RB Fred Taylor	2002-04	5,233
RB Travis Etienne Jr.	2022-23	2,838

Through a Jaguars players' first 33 games, Etienne ranks fourth with 2,076 rushing yards.

## RUSHING YARDS, FIRST 33 GAMES FRANCHISE HISTORY

RK.	PLAYER	YEAR	YARDS
1.	RB Fred Taylor	1998-2000	2,770
2.	RB Leonard Fournette	2017-19	2,468
3.	RB James Robinson	2020-22	2,123
4.	RB Travis Etienne Jr.	2022-23	2,076
5.	RB Maurice Jones-Drew	2006-08	1,739



## RUNNING FREETIENE

In 2023, RB Travis Etienne Jr. has 251 rushing attempts for 951 rushing yards including 11 rushing touchdowns. His 951 rushing yards rank fourth among running backs in the AFC.

#### RUSHING YARDS, AFC, 2023

RK.	PLAYER (TEAM)	CARRIES	YARDS
1.	RB James Cook (BUF)	224	1,086
2.	RB Raheem Mostert (MIA)	261	1,014
3.	RB Derrick Henry (TEN)	209	1,012
4.	RB Travis Etienne Jr. (JAX)	251	951
5.	RB Isiah Pacheco (K.C.)	205	935

Through Week 17, Etienne has recorded 53 receptions for 446 yards and one touchdown. His 446 yards rank second among running backs in the AFC.

#### RECEIVING YARDS, RUNNING BACKS AFC, 2023

RK.	PLAYER	RECEPTIONS	REC. YARDS
1.	RB Breece Hall (NYJ)	74	579
2.	RB Travis Etienne Jr. (JAX)	53	446
3.	RB Samaje Perine (DEN)	47	432
4.	RB James Cook (BUF)	41	429
5.	RB Austin Ekeler (LAC)	44	398

Through Week 17, Etienne has recorded 1,397 scrimmage yards. His 1,397 scrimmage yards rank fourth among running backs in the NFL.

## SCRIMMAGE YARDS, RUNNING BACKS NFL, 2023

RK.	PLAYER (TEAM)	<b>RUSH YARDS</b>	REC. YARDS	TOTAL
1.	RB Christian McCaffrey (S.F.)	1,459	564	2,023
2.	RB James Cook (BUF)	1,086	429	1,515
3.	RB Rachaad White (T.B.)	915	531	1,446
4.	RB Travis Etienne Jr. (JAX)	951	446	1,397
5.	RB Breece Hall (NYJ)	816	579	1,395

In Week 17, Etienne recorded two rushing touchdowns. He has four games this season with at least two rushing touchdowns, which ranks second in the NFL among running backs.

## AT LEAST TWO RUSHING TOUCHDOWNS, RUNNING BACKS SINGLE-GAME, NFL, 2023

RK.	PLAYER (TEAM)	GAMES	<b>TOTAL RUSHING TDs</b>
1.	RB Raheem Mostert (MIA)	6	18
2.	RB Travis Etienne Jr. (JAX)	4	11
3.	RB Gus Edwards (BAL)	3	13
	RB Kyren Williams (LAR)	3	12
	RB Derrick Henry (TEN)	3	11
	RB Devon Achane (MIA)	3	7



## TRUST IN TRAVIS

Since 2022, RB Travis Etienne Jr. has recorded 13 games with at least 100 scrimmage yards. His 13 games ranks second among running backs in the AFC over that time span.

## AT LEAST 100 SCRIMMAGE YARDS, RUNNING BACKS AFC, 2022-23

RK.	PLAYER (TEAM)	SCRIMMAGE YARDS	GAMES
1.	RB Derrick Henry (TEN)	3,164	18
2.	RB Travis Etienne Jr. (JAX)	2,838	13
	RB Nick Chubb (CLE)	1,955	12
	RB Josh Jacobs (L.V.)	3,154	12
5.	RB Austin Ekeler (LAC)	2,652	11

Through Week 17, Etienne Jr. has recorded 53 receptions for 446 yards, averaging 28.7 receiving yards per game. His 28.7 receiving yards per game rank third among running backs in the AFC.

## RECEIVING YARDS PER GAME, RUNNING BACKS AFC, 2023

RK.	PLAYER (TEAM)	RECEIVING YARDS	YPG
1.	RB Breece Hall (NYJ)	579	36.2
2.	RB Austin Ekeler (LAC)	398	30.6
3.	RB Travis Etienne Jr. (JAX)	446	28.7
4.	RB Samaje Perine (DEN)	432	27.0
5.	RB James Cook (BUF)	429	26.8

Etienne has recorded a career-high 11 rushing touchdowns in 2023. His 16 total rushing touchdowns ranks seventh among running backs in franchise history.

## RUSHING TOUCHDOWNS, RUNNING BACKS FRANCHISE HISTORY

RK.	PLAYER	RUSH YARDS	RUSH TDs
1.	RB Maurice Jones-Drew	8,071	68
2.	RB Fred Taylor	11,271	62
3.	RB James Stewart	2,951	33
4.	RB Stacey Mack	1,498	19
5.	RB James Robinson	2,177	18
6.	RB Leonard Fournette	2,631	17
7.	RB Travis Etienne Jr.	2,076	16

Etienne's two rushing touchdowns against the Panthers put his season total to 11. He is the first running back since Maurice Jones-Drew in 2009 to recorded at least 10 rushing touchdowns in a single-season.

## RUSHING TOUCHDOWNS, SINGLE-SEASON FRANCHISE HISTORY

RK.	PLAYER (SEASON)	<b>RUSH YARDS</b>	RUSH TDs
1.	RB Maurice Jones-Drew (2009)	1,391	15
2.	RB Fred Taylor (1998)	1,223	14
3.	RB Maurice Jones-Drew (2006)	941	13
	RB James Stewart (1999)	931	13
5.	RB Maurice Jones-Drew (2008)	824	12
	RB Fred Taylor (2000)	1,399	12
7.	RB Travis Etienne Jr. (2023)	951	11

## **44 77** NOTE THE QUOTE: TRAVIS ETIENNE JR.

"Travis has played well and has produced for us in critical moments. He's rattled off a bunch of explosive plays. He's a guy that's capable of breaking the game open at any point in time"

- Offensive Coordinator Press Taylor



## **JOSHIN AROUND**

In Week 17, OLB Josh Allen recorded 3.0 sacks. His 16.5 sacks breaks the single-season franchise record, previously set by DL Calais Campbell.

## SACKS, SINGLE-SEASON, FRANCHISE HISTORY

RK.	PLAYER	SACKS	SEASON
1.	OLB Josh Allen	16.5	2023
2.	DL Calais Campbell	14.5	2017
3.	DL Yannick Ngakoue	12.0	2017
	DL Tony Brackens	12.0	1999
5.	DL Tony Brackens	11.0	2001

His 44.0 career sacks rank second in franchise history. He is the second player to eclipse 40.0 sacks.

#### SACKS, FRANCHISE HISTORY

RK.	PLAYER	TOTAL TACKLES	SACKS
1.	DL Tony Brackens	153	55.0
2.	OLB Josh Allen	246	44.0
3.	DL Yannick Ngakoue	122	37.5
4.	DL Joel Smeenge	151	34.0
5.	DL Calais Campbell	137	31.5

Allen's 16.5 sacks this season rank third in the NFL.

#### SACKS, NFL, 2023

RK.	PLAYER (TEAM)	TOTAL TACKLES	SACKS
1.	LB T.J. Watt (PIT)	60	17.0
	DL Trey Hendrickson (CIN)	41	17.0
3.	OLB <b>Josh Allen</b> (JAX)	61	16.5
4.	OLB Khalil Mack (LAC)	69	16.0
5.	OLB Danielle Hunter (MIN)	77	15.5

Allen has recorded 44.0 sacks in 73 career games which is the most among all players in franchise history through their first 73 games.

## SACKS, FIRST 73 GAMES, FRANCHISE HISTORY

RK.	PLAYER	SACKS
1.	OLB Josh Allen (2019-23)	44.0
2.	DL Yannick Ngakoue (2016-19)	37.5
3.	DE Tony Brackens (1996-99)	35.5
4.	DE Bobby McCray (2004-06)	23.0
5.	DL John Henderson (2002-09)	22.0

Allen's 44.0 sacks since his rookie year ranks fourth among the 2019 NFL draft class.

#### SACKS, 2019 DRAFT CLASS

RK.	PLAYER (TEAM)	GAMES	SACKS
1.	DL Nick Bosa (S.F.)	67	53.5
2.	DL Maxx Crosby (L.V.)	82	51.0
3.	LB Brian Burns (CAR)	79	45.0
4.	OLB <b>Josh Allen</b> (JAX)	73	44.0
5.	DL Montez Sweat (WAS)	75	41.5

## LOCKED IN

OLB Josh Allen (16.5) and OLB Travon Walker (9.0) lead the Jaguars in sacks this season. In Week 17, Allen (3.0) and Walker (2.0) combined for 5.0 total sacks. Their 25.5 combined sacks this season is the most among any duo in the NFL.

#### COMBINED SACKS, DUOs NFL, 2023

RK.	PLAYER (TEAM)	SACKS	TOTAL
1.	OLB <b>Josh Allen</b> (JAX)	16.5	
	OLB Travon Walker (JAX)	9.0	25.5
2.	LB T.J. Watt (PIT)	17.0	
	LB Alex Highsmith (PIT)	7.0	24.0
3.	OLB Danielle Hunter (MIN)	15.5	
	OLB D.J. Wonnum (MIN)	8.0	23.5
4.	OLB Khalil Mack (LAC)	16.0	
	OLB Joey Bosa (LAC)	6.5	22.5
5.	DL Denico Autry (TEN)	11.5	
	OLB Harold Landry III (TEN)	10.5	22.0

Allen has recorded at least 2.5 sacks in Weeks 1, 4, 12, and 17. He is the second player since 1982 (when the individual sack became a statistic) with at least 2.5 sacks in four games within a season, joining Pro Football Hall of Famer LB Lawrence Taylor.

#### AT LEAST 2.5 SACKS IN FOUR GAMES, SINGLE SEASON, NFL HISTORY

PLAYER (TEAM)	GAMES	SEASON
OLB Josh Allen (JAX)	4	2023
LB Lawrence Taylor (NYG)	4	1986



## **44 77** NOTE THE QUOTE: ON JOSH ALLEN

"Josh, he's had a heck of a season. Today was a great performance by him. I mean, those are big numbers. He's been good all season. Been consistent. Been steady. Congratulations to him and really the whole defense for that performance today."

- Head Coach Doug Pederson



#### **SUM 41**

Through Week 17, OLB Josh Allen has recorded a career-high 93 pressures. His 93 pressures currently rank second in the NFL.

#### QB PRESSURES, NFL, 2023

RK.	PLAYER (TEAM)	SACKS	PRESSURES
1.	LB Micah Parsons (DAL)	13.0	98
2.	OLB <b>Josh Allen</b> (JAX)	16.5	93
3.	DL Nick Bosa (S.F.)	10.5	91
4.	DL Trey Hendrickson (CIN)	17.0	79
	DL Myles Garrett (CLE)	14.0	79
	OLB Danielle Hunter (MIN)	15.5	79

Allen has 14 consecutive games this season with at least three quarterback pressures, which is the second longest active streak in the NFL.  $\,$ 

#### CONSECUTIVE GAMES WITH AT LEAST THREE QB PRESSURES, ACTIVE STREAKS, NFL, 2023

RK.	PLAYER (TEAM)	WEEKS	GAMES
1.	DL Nick Bosa (S.F.)	W1-17	16
2.	OLB <b>Josh Allen</b> (JAX)	W3-17	14
3.	LB Micah Parsons (DAL)	W6-17	11
4.	DL Aidan Hutchinson (DET)	W7-17	10
5.	LB T.J. Watt (PIT)	W12-17	6
	DL Kobie Turner (LAR)	W12-17	6

Throughout 2023, Allen has recorded 16 tackles for loss. In five games this year he has recorded at least two tackles for loss, which is tied for the the fourth most in the NFL.

## AT LEAST TWO TACKLES FOR LOSS, SINGLE-GAME NFL, 2023

RK.	PLAYER (TEAM)	TFLs	GAMES
1.	LB Jeremiah Owusu-Koramoah (CLE)	20	8
2.	OLB Danielle Hunter (MIN)	21	7
3.	OLB Josh Allen (JAX)	16	6
	LB Lavonte David (T.B.)	17	6
5.	OLB T.J. Watt (PIT)	16	5
	DL Jonathan Greenard (HOU)	15	5
	OLB Harold Landry (TEN)	14	5
	DL Aaron Donald (LAR)	16	5

## FOURTH QUARTER KINGS

Through Week 17, LB Foye Oluokun (28) and LB Devin Lloyd (25) have recorded a combined 53 solo tackles in the fourth quarter. Oluokun ranks third and Lloyd is tied for the sixth-most solo tackles in the fourth quarter in the NFL. The Jaguars are the only team to have two players ranked in the top six.

## SOLO TACKLES, FOURTH QUARTER NFL, 2023

RK.	PLAYER (TEAM)	SOLO TACKLES
1.	LB Zaire Franklin (IND)	29
	LB Bobby Wagner (SEA)	29
3.	LB Foye Oluokun (JAX)	28
4.	LB T.J. Edwards (CHI)	26
	LB Logan Wilson (CIN)	26
6.	LB <b>Devin Lloyd</b> (JAX)	25
	LB Quincey Williams (NYJ)	25

## **GRITTY NOT PRETTY**

Through Week 17, LB Foye Oluokun has recorded 166 tackles (108 solo). His 166 total tackles rank third in the NFL.

#### **TOTAL TACKLES, NFL, 2023**

RK.	PLAYER (TEAM)	TOTAL TACKLES
1.	LB Zaire Franklin (IND)	170
2.	LB Bobby Wagner (SEA)	168
3.	LB Foye Oluokun (JAX)	166
4.	LB Alex Singleton (DEN)	164
5.	LB Roguan Smith (BAL)	158

Oluokun eclipsed 150 total tackles this season in Week 16 against the Buccaneers. This is the third consecutive season he has achieved at least 150 tackles, becoming the fifth player in the NFL to do so since 2000.

#### AT LEAST 150 TACKLES, 3 CONSECUTIVE SEASONS, NFL HISTORY SINCE 2000

RK.	PLAYER (TEAM)	SEASONS	TOTAL TACKLES
1.	LB Foye Oluokun (JAX)	2021-23	542
2.	LB Roquan Smith (BAL)	2021-23	490
3.	LB Donnie Edwards (LAC)	2003-05	468
4.	LB Luke Kuechly (CAR)	2012-14	473
5.	LB Zach Thomas (MIA)	2001-03	464

Since joining the Jaguars in 2022, LB Foye Oluokun leads the league in both solo tackles and total tackles with a total of 350 (236 solo) through Week 17 of the 2023 season. He finished the 2022 regular season with 128 solo tackles and 184 total tackles.

#### TOTAL TACKLES NFL, 2022-23

RK.	PLAYER (TEAM)	SOLO TACKLES	TOTAL TACKLES
1.	LB Foye Oluokun (JAX)	236	350
2.	LB Zaire Franklin (IND)	206	337
3.	LB Roquan Smith (BAL)	187	327
	LB Alex Singleton (DEN)	192	327
5.	LB Bobby Wagner (SEA)	173	308

In 2023, Oluokun has had 10 games with at least 10 total tackles. His 10 games tie for the third-most in the NFL.

## GAMES WITH AT LEAST 10 TACKLES NFL, 2023

RK.	PLAYER (TEAM)	GAMES
1.	LB Alex Singleton (DEN)	12
	LB Zaire Franklin (IND)	11
3.	LB Foye Oluokun (JAX)	10
	LB Bobby Wagner (SEA)	10





#### N-WII

Through Week 17, CB Darious Williams has recorded 19 passes defensed. He currently ranks second in the NFL.

#### PASSES DEFENSED, NFL, 2023

RK.	PLAYER (TEAM)	PDs
1.	CB Charvarius Ward (S.F.)	23
2.	CB Darious Williams (JAX)	19
3.	CB Benjamin St-Juste (WAS)	17
	CB Paulson Adebo (N.O.)	17
5.	CB Devon Witherspoon (SEA)	16

Through Week 17, Williams has recorded at least one pass defensed in 11 games. His 11 games with one pass defensed is tied for the second most in the NFL.

#### GAMES WITH AT LEAST ONE PASS DEFENSED, NFL, 2023

RK.	PLAYER (TEAM)	GAMES
1.	CB Charvarius Ward (S.F.)	12
2.	CB Darious Williams (JAX)	11
	CB Devon Witherspoon (SEA)	11
	CB Ahkello Witherspoon (LAR)	11
4.	CB Daron Bland (DAL) & six others	10

Since 2022, Williams has recorded 35 passes defensed leading the NFL. He recorded 16 passes defensed in 2022.

#### PASSES DEFENSED, NFL, 2022-23

RK.	PLAYER (TEAM)	PDs
1.	CB Darious Williams (JAX)	35
2.	CB Charvarius Ward (S.F.)	34
3.	CB Ahmad Gardner (NYJ)	31
4.	CB Darius Slay (PHI)	29
	CB James Bradberry (PHI)	29
	CB Martin Emerson (CLE)	29



## NO FLY ZONE

In Week 17, S Antonio Johnson recorded his second career interception. He is one of five rookies to have recorded multiple interceptions this season.

## INTERCEPTIONS, ROOKIES, NFL, 2023

RK.	PLAYER (TEAM)	INTERCEPTIONS
1.	CB Tyrique Stevenson (CHI)	4
2.	CB Brian Branch (DET)	3
3.	S Antonio Johnson (JAX)	2
	CB Deonte Banks (NYG)	2
	CB Ji'Ayir Brown (S.F.)	2



## LOCKDOWN THE BANK

In Week 17, the Jaguars held the Panthers to 124 total yards, which is tied for the third fewest yards allowed in a sinlge-game.

## YARDS ALLOWED, SINGLE-GAME, FRANCHISE HISTORY

RK.	SEASON (OPPONENT)	YARDS ALLOWED
1.	2000 (W14 vs. CLE)	53
2.	2006 (W15 at TEN)	98
3.	2023 (W17 vs. CAR)	124
	2003 (W14 vs. HOU)	124
5.	2011 (W7 vs. BAL)	146

Additionally, the Jaguars held the Panthers to zero points. This marks the ninth time in franchise history.

#### ZERO POINTS ALLOWED, SINGLE-GAME, FRANCHISE HISTORY

SEASON (OPPONENT)	FINAL SCORE
<b>2023</b> (W17 vs. CAR)	26-0
2022 (W2 vs. IND)	24-0
2018 (W13 vs. IND)	6-0
2017 (W7 at IND)	27-0
2006 (W5 vs. NYJ)	41-0
2006 (W2 vs. PIT)	9-0
2003 (W14 vs. HOU)	27-0
2000 (W3 vs. CIN)	13-0
2000 (W14 vs. CLE)	48-0



## COOKE'S CORNER

Through Week 17, P Logan Cooke has recorded 12 punts inside the 10 yard line and 29 inside the 20 yard line. Cooke's 12 punts inside the 10 is tied for third-most in the NFL.

#### PUNTS INSIDE 10 YARD LINE, NFL. 2023

RK.	PLAYER (TEAM)	PUNTS	INSIDE 10
1.	P Thomas Morstead (NYJ)	92	16
2.	P Mitch Wishnowsky (S.F.)	49	13
3.	P Logan Cooke (JAX)	60	12
	P Sam Martin (BUF)	50	12
5.	P Bradley Pinion (ATL)	70	11
	P A.J. Cole (L.V.)	71	11
7.	P Bryce Baringer (N.E.)	89	10
	P Johnny Hekker (CAR)	76	10

Among players with at least 300 punts, Cooke has recorded the most punts inside the 20 in team history with 162.

## PUNTS INSIDE 20 YARD LINE, FRANCHISE HISTORY MIN. 300 PUNTS

RK.	PLAYER (YEAR)	PUNTS	INSIDE 20
1.	P Logan Cooke (2018-2023)	399	162
2.	P Bryan Barker (1995-2000)	456	151
3.	P Chris Hanson (2001-2006)	424	136
4.	P Bryan Anger (2012-2015)	360	113



Since 2018, the sixth-year punter has punted 399 times with a 43.3 net punting average in his career. Among players with a minimum of 300 punts, Cooke's 43.3 career net punting average is first in NFL history.

## NET PUNTING AVERAGE, NFL HISTORY MIN. 300 PUNTS

RK.	PLAYER (TEAM/YEAR)	PUNTS	PUNTING AVG.
1.	P Logan Cooke (JAX, 2018-2023)	399	43.3
2.	P Johnny Hekker (CAR, 2012-2023)	884	43.0
3.	P Michael Dickson (SEA, 2018-2023)	423	42.8
4.	P AJ Cole (L.V., 2019-2023)	305	42.3
5.	P Cameron Johnston (PHI/HOU, 2017-23)	439	42.2

## MAD MATISCIK

In Week 11 against the Titans, LS Ross Matiscik recorded one tackle, one forced fumble, and one fumble recovery on special teams. He is the first player since 49ers longsnapper Brian Jennings on 11/13/2005 to record a forced fumble and a fumble recovery in the same game.



Since entering the NFL in 2020, Matiscik leads all long snappers with 12 solo special teams tackles.

## SOLO SPECIAL TEAMS TACKLES AMONG LONG SNAPPERS, NFL, 2020-23

RK.	PLAYER (TEAM)	SOLO TACKLES
1.	LS Ross Matiscik (JAX)	12
2.	LS Zach Triner (T.B.)	7
	LS Jacob Bobenmoyer (L.V.)	7
	LS Thomas Hennessy (NYJ)	7
5.	LS Reid Ferguson (BUF)	6
	LS Luke Rhodes (IND)	6
	LS Nick Moore (BAL)	6
	LS Josh Harris (LAC)	6
	LS Rick Lovato (PHI)	6



In the 2023 season, Matiscik leads the NFL in solo tackles by a long snapper with eight.

## SOLO SPECIAL TEAMS TACKLES AMONG LONG SNAPPERS, NFL, 2023

PLAYER (TEAM)	SOLO TACKLES
LS Ross Matiscik (JAX)	8
LS Casey Kreiter (NYG)	4
LS Josh Harris (LAC)	3
LS Thomas Hennessy (NYJ)	3
LS Reid Ferguson (BUF)	2
LS Christian Kuntz (PIT)	2
LS Zach Triner (T.B.)	2
LS Rick Lovato (PHI)	2
	LS Ross Matiscik (JAX) LS Casey Kreiter (NYG) LS Josh Harris (LAC) LS Thomas Hennessy (NYJ) LS Reid Ferguson (BUF) LS Christian Kuntz (PIT) LS Zach Triner (T.B.)

## HOUSE CALL JAMAL

Among active players, WR Jamal Agnew is third in punt return yards since entering the league in 2017.

## **PUNT RETURN YARDS, NFL, 2017 TO PRESENT**

RK.	PLAYER	PUNT RETURN YARDS
1.	WR Ray-Ray McCloud (S.F.)	1,309
2.	WR DeAndre Carter (L.V.)	1,290
3.	WR Jamal Agnew (JAX)	1,280
4.	WR Andre Roberts (CAR)	1,151
5.	WR Gunner Olszewski (NYG)	1,141
6.	WR Alex Erickson (LAC)	1,108
7.	WR Kalif Raymond (DET)	1,094
8.	WR Jakeem Grant (CLE)	1,063
9.	WR Trent Taylor (CHI)	1,051
10.	RB Nyheim Hines (BUF)	1,015



## THE KID McMANUS

Through Week 17, K Brandon McManus has recorded five field goals from 50 or more yards. His 45 field goals from 50 yards or further is tied for the sixth-most in NFL history.

#### 50+ YARD FIELD GOALS MADE, NFL HISTORY

RK.	PLAYER (TEAM)	SEASONS	50+ YD. FG MADE
1.	K Matt Prater (DEN, DET, ARI)	2007-23	80
2.	K Justin Tucker (BAL)	2012-23	58
	K Sebastian Janikowski (OAK, SEA)	2000-18	58
4.	K Jason Hanson (DET)	1992-2012	52
5.	K Greg Zuerlein (LAR, DAL, NYJ)	2012-23	49
6.	K Brandon McManus (DEN, JAX)	2014-23	45
	K Adam Vinatieri (NE, IND)	1996-2019	45
8.	K Mason Crosby (G.B., NYG)	2007-23	44
9.	K Graham Gano (WAS, CAR, NYG)	2009-23	43
10.	K Phil Dawson (CLE, S.F., ARI)	1999-2018	42
	K John Kasay (SEA, CAR, N.O.)	1991-2011	42

## MCBOOT

In Week 7 against the Saints, K Brandon McManus recorded his 1,000th point in the NFL. He is one-of-three active kickers in the AFC to record over 1,000 points.

#### 1,000 POINT KICKERS, AFC, 2023

PLAYER (YEARS)	FG MADE	XP MADE	POINTS
K Justin Tucker (2012-23)	394	463	1,645
K Nick Folk (2007-23)	382	482	1,628
K Brandon McManus (2014-23)	251	310	1,063

Since 2014, McManus has converted 251 field goals ranking fourth most in the NFL.

## FIELD GOALS MADE SINCE 2014,

RK.	PLAYER (TEAM)	FG MADE
1.	K Justin Tucker (BAL)	326
2.	K Greg Zuerlein (NYJ)	277
3.	K Matt Prater (ARI)	257
4.	K Brandon McManus (JAX)	251
5.	K Graham Gano (NYG)	232
6.	K Chris Boswell (PIT)	230
7.	K Jason Myers (SEA)	228
8.	K Dustin Hopkins (CLE)	223
9.	K Cairo Santos (CHI)	217
10.	K Nick Folk (TEN)	215



In the 2023 season, McManus is one of five AFC kickers to hold a 100 percent accuracy in extra point attempts through Week 17.

#### EXTRA POINTS MADE, AFC, 2023

PLAYER (TEAM)	XP MADE	XP ATTEMPTS
K Brandon McManus (JAX)	33	33
K Harrison Butker (K.C.)	37	37
K Cameron Dicker (LAC)	35	35
K Evan McPherson (CIN)	36	36
K Daniel Carlson (LV)	29	29



# **TEAM RANKINGS**

OFFENSE   TOTAL   RUSH   PASS   TOTAL   RUSH   PASS   RU		AMERICAN	FOOTBALL COM	NFERENCE			
Satimore Revers   2			OFFENSE				
Buffalo Bills							
Cincinnal Bengals			•		-		
Circular Browns		-			•	=	
Deniver Promotes	-						
Houston Texans				-	· ·	-	
Jacksonville Jaguars							
Kansas Oty Chiefs	Indianapolis Colts	8	6	9	13	15	10
Lès Vegas Faiders   15   15   11   10   12   6   Les Angeles Chargers   9   13   7   14   9   16   Miami Dolphis   11   2   11   6   3   7   New York Ingland Patriots   14   12   12   5   5   1   3   3   New York Jest   15   11   5   13   12   13   3   New York Jest   16   17   18   18   18   19   7   7   10   Tennesses Titans   13   8   15   9   7   7   10   Tennesses Titans   13   8   15   9   7   7   10   Tennesses Titans   16   16   16   15   14   18   18   18   Toral Rotton   16   18   18   18   18   18   18   18	Jacksonville Jaguars						
Los Angeles Chargers	·	•					
Miami Dolphins	•						
New England Patriots	-	•					
New York Jets	•	•				-	
Pittsburgh Steelers	<u> </u>				4	•	
Tennessee Titans		• •			12		
NATIONAL FOOTBALL CONFERENCE   TOTAL   TOTAL   TOTAL   RUSH   PASS   TOTAL   PASS   TOTAL   RUSH   PASS   TOTAL   RUSH   PASS   TOTAL   RUSH   PASS   TOTAL   RUSH   PASS   TOTAL   PASS   TOTAL   RUSH   PASS   TOTAL   PASS   TOTAL   RUSH   PASS   TOTAL   PASS   T	3					7	
TOTAL RUSH PASS   TOTAL RUSH PASS   TOTAL RUSH   PASS   Affizing Cardinals   14		NATIONAL	FOOTBALL CON	NFERENCE			
Airzona Cardinals         14         4         14         13         16         6           Atlanta Falcons         10         5         12         4         8         3           Carolina Panthers         16         11         15         *1         11         *1           Chicago Bears         9         *1         13         5         *1         11           Dallas Cowboys         3         8         3         3         9         2           Detroit Lions         2         2         3         2         7         3         13           Green Bay Packers         7         9         10         10         13         5           Los Angless Rafms         4         7         7         9         7         72           More York Glarts         8         12         6         6         10         4         10         4           Plaindeighe Edde         9         11         15         10         18         11         10         18         11         10         18         12         4         4         4         10         4         10         4         10         4         <		TOTAL		DACC	TOTAL		DAGG
Adanta Falcons	Arizona Cardinale						
Carolina Parthers							-
Discription   Page					•		
Dallas Covboys					•		-
Detroit Lions						•	
Green Bay Packers	· · · · · · · · · · · · · · · · · · ·	2			7	3	
Minnesota Vikings		7	9	10	10	13	
New Orleans Saints	Los Angeles Rams	4	7	5	9	7	12
New York Glants	Minnesota Vikings	6	14	4	8	5	8
Philadelphia Eagles	New Orleans Saints	-		-	6		
San Francisco Δéres         *1         2         *1         2         2         7           Eastite Seahawks         11         15         7         14         15         9           Tampa Bay Buccaneers         13         16         8         12         4         16           Washington Commanders         12         13         11         16         12         15           NATIONAL FOOTSALL LEAGUE           TOTAL RUSH         RUSH         PASS         TOTAL RUSH         PASS           Arizona Cardinals         24         6         29         26         32         13           Arizona Cardinals         18         8         22         11         19         8           Baltimore Ravens         4         *1         21         4         13         6           Buffalo Bills         5         7         10         10         15         7           Carolina Panthers         32         20         31         3         23         3           Cincinant Bengals         22         32         11         31         26         29           Cincinant Bengals         22         32 <td></td> <td></td> <td></td> <td></td> <td></td> <td></td> <td></td>							
Seattle Seahawks		-		•	* *		
Tampa Bay Buccaneers		•		·			•
National Footback   12   13   11   16   12   15				·			=
NATIONAL FOOTBALL LEAGUE	· ·						
TOTAL   RUSH   PASS   TOTAL   RUSH   PASS	washington Commangers	17	13	11	16	12	15
Arizona Cardinals         24         6         29         26         32         13           Attanta Falcons         18         8         22         11         19         8           Battimore Ravens         4         *1         21         4         13         6           Buffalo Bills         5         7         10         10         15         7           Carolina Panthers         32         20         31         3         23         3           Chicago Bears         17         2         27         12         *1         21           Chicago Bears         17         2         27         12         *1         21           Chicago Bears         17         2         27         12         *1         21           Chicago Bears         17         2         27         12         *1         21         21         21         21         21         21         21         21         21         21         21         21         21         21         22         29         12         22         12         12         22         12         12         22         12         12         12	washington commanders				16	12	15
Atlanta Falcons         18         8         22         11         19         8           Battimore Ravens         4         *1         21         4         13         6           Buffalo Bills         5         7         10         10         15         7           Carolina Panthers         32         20         31         3         23         3           Cinciaga Bears         17         2         27         12         *1         21           Cinciaga Bears         17         2         27         12         *1         21           Cinciaga Bears         11         11         11         19         *1         10         *1           Cicevaland Browns         11         11         11         19         *1         10         *1           Dallas Cowboys         6         14         4         8         20         5           Derver Broncos         26         17         26         30         31         22T           Derver Broncos         26         17         26         30         31         22T           Green Bay Packers         13         15         17         21	washington commanders	NATION	AL FOOTBALL L OFFENSE	EAGUE		-	
Baltimore Ravens		NATION TOTAL	AL FOOTBALL L OFFENSE	.EAGUE PASS	TOTAL	DEFENSE RUSH	PASS
Buffalo Bills         5         7         10         10         15         7           Carolina Panthers         32         20         31         3         23         3           Chicago Bears         17         2         27         12         *1         21           Cincinnati Bengals         22         32         11         31         26         29           Cleveland Browns         11         11         11         19         *1         10         *1           Dalas Cowboys         6         14         4         8         20         5           Derver Broncos         26         17         26         30         31         22T           Dervit Lions         3         4         3         15         5         25T           Green Bay Packers         13         15         17         21         28         11           Houston Texans         10         22         7         14         3T         25T           Indianapolis Colts         15         13         20         24         27         17           Jacksonville Jaguars         14         23         9         20         8	Arizona Cardinals	NATION TOTAL 24	AL FOOTBALL L OFFENSE RUSH 6	PASS 29	<b>TOTAL</b> 26	DEFENSE RUSH 32	<b>PASS</b> 13
Carolina Panthers         32         20         31         3         23         3           Chicago Bears         17         2         27         12         *1         21           Cincinnati Bengals         222         32         11         31         26         29           Cleveland Browns         11         11         19         *1         10         *1           Dallas Cowboys         6         14         4         8         20         5           Denver Broncos         26         17         26         30         31         22T           Deriot Lions         3         4         3         15         5         25T           Green Bay Packers         13         15         17         21         28         11           Houston Texans         10         22         7         14         3 T         25T           Indianapolis Cotts         15         13         20         24         27         17           Jacksorville Jaguars         14         23         9         20         8         27           Kansas City Chiefs         9         19         5         2         17 <td< td=""><td>Arizona Cardinals</td><td>NATION TOTAL 24 18</td><td>AL FOOTBALL L OFFENSE RUSH 6 8</td><td><b>PASS</b>  29  22</td><td><b>TOTAL</b> 26 11</td><td>DEFENSE RUSH 32 19</td><td><b>PASS</b> 13 8</td></td<>	Arizona Cardinals	NATION TOTAL 24 18	AL FOOTBALL L OFFENSE RUSH 6 8	<b>PASS</b> 29  22	<b>TOTAL</b> 26 11	DEFENSE RUSH 32 19	<b>PASS</b> 13 8
Chicago Bears         17         2         27         12         *1         21           Cincinnati Bengals         22         32         11         31         26         29           Cleveland Browns         111         11         19         *1         10         *1           Dallas Cowboys         6         14         4         8         20         5           Denver Broncos         26         17         26         30         31         22           Derroit Lions         3         4         3         15         5         25T           Green Bay Packers         13         15         17         21         28         11           Houston Texans         10         22         7         14         3T         25T           Green Bay Packers         13         15         17         21         28         11           Houston Texans         10         22         7         14         3T         25T           Green Bay Packers         13         15         13         20         24         27         17           Jacksonville Jaguars         14         23         9         20 <td< td=""><td>Arizona Cardinals</td><td>NATION  TOTAL  24  18  4</td><td>AL FOOTBALL L OFFENSE RUSH 6 8 *1</td><td>PASS 29 22 21</td><td><b>TOTAL</b> 26 11 4</td><td>DEFENSE RUSH 32 19 13</td><td><b>PASS</b> 13 8 6</td></td<>	Arizona Cardinals	NATION  TOTAL  24  18  4	AL FOOTBALL L OFFENSE RUSH 6 8 *1	PASS 29 22 21	<b>TOTAL</b> 26 11 4	DEFENSE RUSH 32 19 13	<b>PASS</b> 13 8 6
Cincinnati Bengals         22         32         11         31         26         29           Cleveland Browns         11         11         11         19         *1         10         *1           Dallas Cowboys         6         14         4         8         20         5           Dernote Broncos         26         17         26         30         31         22 T           Derrote Lions         3         4         3         15         5         25 T           Green Bay Packers         13         15         17         21         28         11           Houston Texans         10         22         7         14         3 T         25 T           Indianapolis Colts         15         13         20         24         27         17           Jacksonville Jaguars         14         23         9         20         8         27           Kansas City Chiefs         9         19         5         2         17         2           Las Vegas Raiders         29         30         23         18         22         10           Las Vegas Raiders         7         10         8         19	Arizona Cardinals	NATION TOTAL 24 18 4 5	AL FOOTBALL L OFFENSE RUSH 6 8 *1 7	PASS 29 22 21 10	<b>TOTAL</b> 26 11 4 10	DEFENSE RUSH 32 19 13	PASS 13 8 6 7
Cleveland Browns         11         11         11         19         *1         10         *1           Dallas Cowboys         6         14         4         8         20         5           Denroer Broncos         26         17         26         30         31         22 T           Detroit Lions         3         4         3         15         5         25 T           Green Bay Packers         13         15         17         21         28         11           Houston Texans         10         22         7         14         3T         25 T           Indianapolis Colts         15         13         20         24         27         17           Jacksonville Jaguars         14         23         9         20         8         27           Indianapolis Colts         9         19         5         2         17         2           Jacksonville Jaguars         14         23         9         20         8         27           Jacksonville Jaguars         14         23         9         20         8         27           Las Vegas Raiders         9         19         5         2	Arizona Cardinals	TOTAL  24  18  4  5  32	AL FOOTBALL L OFFENSE RUSH 6 8 *1 7 20	PASS 29 22 21 10 31	TOTAL 26 11 4 10 3	DEFENSE RUSH 32 19 13 15 23	PASS 13 8 6 7 3
Denver Broncos         26         17         26         30         31         22 T           Detroit Lions         3         4         3         15         5         25 T           Green Bay Packers         13         15         17         21         28         11           Houston Texans         10         22         7         14         3 T         25 T           Indianapolis Cotts         15         13         20         24         27         17           Jacksonville Jaguars         14         23         9         20         8         27           Kansas City Chiefs         9         19         5         2         17         2           Las Vegas Raiders         29         30         23         18         22         10           Los Angeles Chargers         19         26         13         29         16         30           Los Angeles Rams         7         10         8         19         12         24           Miami Dotphins         *1         5         *1         9         7         12           Mismi Dotphins         *1         5         *1         9         7	Arizona Cardinals  Atlanta Falcons  Baltimore Ravens  Buffalo Bills  Carolina Panthers  Chicago Bears	NATION  TOTAL  24  18  4  5  32  17	AL FOOTBALL L OFFENSE RUSH 6 8 *1 7 20 2	PASS 29 22 21 10 31 27	TOTAL 26 11 4 10 3 12	DEFENSE RUSH 32 19 13 15 23 *1	PASS 13 8 6 7 3 21
Detroit Lions         3         4         3         15         5         25 T           Green Bay Packers         13         15         17         21         28         11           Houston Texans         10         22         7         14         3 T         25 T           Indianapolis Cotts         15         13         20         24         27         17           Jacksonville Jaguars         14         23         9         20         8         27           Kansas City Chiefs         9         19         5         2         17         2           Las Vegas Raiders         29         30         23         18         22         10           Los Angeles Chargers         19         26         13         29         16         30           Los Angeles Rams         7         10         8         19         12         24           Miami Dolphins         *1         5         *1         9         7         12           Minnesota Vikings         12         27         6         16         9         18           New England Patriots         28         25         24         6         2	Arizona Cardinals Atlanta Falcons Baltimore Ravens Buffalo Bills Carolina Panthers Chicago Bears Cincinnati Bengals	NATION  TOTAL  24  18  4  5  32  17  22	AL FOOTBALL L OFFENSE RUSH 6 8 *1 7 20 2 32	PASS 29 22 21 10 31 27 11	TOTAL 26 11 4 10 3 12	DEFENSE RUSH 32 19 13 15 23 *1 26	PASS 13 8 6 7 3 21 29
Green Bay Packers     13     15     17     21     28     11       Houston Texans     10     22     7     14     3T     25T       Indianapolis Colts     15     13     20     24     27     17       Jacksonville Jaguars     14     23     9     20     8     27       Kansas City Chiefs     9     19     5     2     17     2       Las Vegas Raiders     29     30     23     18     22     10       Los Angeles Chargers     19     26     13     29     16     30       Los Angeles Rams     7     10     8     19     12     24       Miami Dolphins     *1     5     *1     9     7     12       Miami Dolphins     *1     5     *1     9     7     12       Minnesota Vikings     12     27     6     16     9     18       New England Patriots     28     25     24     6     2     14       New Orleans Saints     16     21     12     13     21     9       New York Giants     30     16     32     28     29     20       New York Jets     31     28     3	Arizona Cardinals Atlanta Falcons Baltimore Ravens Buffalo Bills Carolina Panthers Chicago Bears Cincinnati Bengals Cleveland Browns	NATION  TOTAL  24  18  4  5  32  17  22  11	AL FOOTBALL L OFFENSE RUSH  6 8 *1 7 20 2 32 11	PASS  29  22  21  10  31  27  11  19	TOTAL  26 11 4 10 3 12 31 *1	DEFENSE RUSH 32 19 13 15 23 *1 26 10	PASS 13 8 6 7 3 21 29 *1
Houston Texans	Arizona Cardinals Atlanta Falcons Baltimore Ravens Buffalo Bills Carolina Panthers Chicago Bears Cincinnati Bengals Cleveland Browns Dallas Cowboys	NATION  TOTAL  24  18  4  5  32  17  22  11  6	AL FOOTBALL L OFFENSE RUSH  6 8 *1 7 20 2 32 11 14	PASS 29 22 21 10 31 27 11 19 4	TOTAL  26  11  4  10  3  12  31  *1	DEFENSE RUSH 32 19 13 15 23 *1 26 10 20	PASS 13 8 6 7 3 21 29 *1
Indianapolis Colts	Arizona Cardinals Atlanta Falcons Baltimore Ravens Buffalo Bills Carolina Panthers Chicago Bears Cincinnati Bengals Cleveland Browns Dallas Cowboys Denver Broncos Detroit Lions	NATION  TOTAL  24  18  4  5  32  17  22  11  6  26  3	AL FOOTBALL L OFFENSE RUSH  6 8 *1 7 20 2 32 11 14 17 4	PASS  29 22 21 10 31 27 11 19 4 26 3	TOTAL  26  11  4  10  3  12  31  *1  8  30  15	DEFENSE RUSH 32 19 13 15 23 *1 26 10 20 31	PASS 13 8 6 7 3 21 29 *1 5 22 T 25 T
Jacksonville Jaguars         14         23         9         20         8         27           Kansas City Chiefs         9         19         5         2         17         2           Las Vegas Raiders         29         30         23         18         22         10           Los Angeles Chargers         19         26         13         29         16         30           Los Angeles Rams         7         10         8         19         12         24           Miami Dolphins         *1         5         *1         9         7         12           Minnesota Vikings         12         27         6         16         9         18           New England Patriots         28         25         24         6         2         14           New Orleans Saints         16         21         12         13         21         9           New York Giants         30         16         32         28         29         20           New York Jets         31         28         30         5         24         4           Philadelphia Eagles         8         9         16         23         11	Arizona Cardinals Atlanta Falcons Baltimore Ravens Buffalo Bills Carolina Panthers Chicago Bears Cincinnati Bengals Cleveland Browns Dallas Cowboys Denver Broncos Detroit Lions Green Bay Packers	NATION  TOTAL  24  18  4  5  32  17  22  11  6  26  3  13	AL FOOTBALL L OFFENSE RUSH  6 8 *1 7 20 2 32 11 14 17 4 15	PASS  29  22  21  10  31  27  11  19  4  26  3  17	TOTAL  26  11  4  10  3  12  31  *1  8  30  15  21	DEFENSE RUSH  32 19 13 15 23 *1 26 10 20 31 5 28	PASS 13 8 6 7 3 21 29 *1 5 22 T 25 T 11
Kansas City Chiefs       9       19       5       2       17       2         Las Vegas Raiders       29       30       23       18       22       10         Los Angeles Chargers       19       26       13       29       16       30         Los Angeles Rams       7       10       8       19       12       24         Miami Dolphins       *1       5       *1       9       7       12         Minnesota Vikings       12       27       6       16       9       18         New England Patriots       28       25       24       6       2       14         New Orleans Saints       16       21       12       13       21       9         New York Giants       30       16       32       28       29       20         New York Jets       31       28       30       5       24       4         Philadelphia Eagles       8       9       16       23       11       28         Pittsburgh Steelers       25       12       25       22       18       22T         San Francisco 49ers       2       3       2       7       3T	Arizona Cardinals Atlanta Falcons Baltimore Ravens Buffalo Bills Carolina Panthers Chicago Bears Cincinnati Bengals Cleveland Browns Dallas Cowboys Denver Broncos Detroit Lions Green Bay Packers Houston Texans	NATION  TOTAL  24  18  4  5  32  17  22  11  6  26  3  13  10	AL FOOTBALL L OFFENSE RUSH  6 8 *1 7 20 2 32 11 14 17 4 15 22	PASS  29  22  21  10  31  27  11  19  4  26  3  17  7	TOTAL  26  11  4  10  3  12  31  *1  8  30  15  21	DEFENSE RUSH  32 19 13 15 23 *1 26 10 20 31 5 28 3 T	PASS 13 8 6 7 3 21 29 *1 5 22 T 25 T 11 25 T
Las Vegas Raiders       29       30       23       18       22       10         Los Angeles Chargers       19       26       13       29       16       30         Los Angeles Rams       7       10       8       19       12       24         Miami Dolphins       *1       5       *1       9       7       12         Minnesota Vikings       12       27       6       16       9       18         New England Patriots       28       25       24       6       2       14         New Orleans Saints       16       21       12       13       21       9         New York Giants       30       16       32       28       29       20         New York Jets       31       28       30       5       24       4         Philadelphia Eagles       8       9       16       23       11       28         Pittsburgh Steelers       25       12       25       22       18       22         San Francisco 49ers       2       3       2       7       3T       15         Seattle Seahawks       20       29       14       27       30 <td>Arizona Cardinals Atlanta Falcons Baltimore Ravens Buffalo Bills Carolina Panthers Chicago Bears Cincinnati Bengals Cleveland Browns Dallas Cowboys Denver Broncos Detroit Lions Green Bay Packers Houston Texans Indianapolis Colts</td> <td>NATION  TOTAL  24  18  4  5  32  17  22  11  6  26  3  13  10  15</td> <td>AL FOOTBALL L OFFENSE RUSH  6 8 *1 7 20 2 32 11 14 17 4 15 22 13</td> <td>PASS  29  22  21  10  31  27  11  19  4  26  3  17  7  20</td> <td>TOTAL  26  11  4  10  3  12  31  *1  8  30  15  21  14  24</td> <td>DEFENSE RUSH  32 19 13 15 23 *1 26 10 20 31 5 28 3 T 27</td> <td>PASS 13 8 6 7 3 21 29 *1 5 22 T 25 T 11 25 T</td>	Arizona Cardinals Atlanta Falcons Baltimore Ravens Buffalo Bills Carolina Panthers Chicago Bears Cincinnati Bengals Cleveland Browns Dallas Cowboys Denver Broncos Detroit Lions Green Bay Packers Houston Texans Indianapolis Colts	NATION  TOTAL  24  18  4  5  32  17  22  11  6  26  3  13  10  15	AL FOOTBALL L OFFENSE RUSH  6 8 *1 7 20 2 32 11 14 17 4 15 22 13	PASS  29  22  21  10  31  27  11  19  4  26  3  17  7  20	TOTAL  26  11  4  10  3  12  31  *1  8  30  15  21  14  24	DEFENSE RUSH  32 19 13 15 23 *1 26 10 20 31 5 28 3 T 27	PASS 13 8 6 7 3 21 29 *1 5 22 T 25 T 11 25 T
Los Angeles Chargers       19       26       13       29       16       30         Los Angeles Rams       7       10       8       19       12       24         Miami Dolphins       *1       5       *1       9       7       12         Minnesota Vikings       12       27       6       16       9       18         New England Patriots       28       25       24       6       2       14         New Orleans Saints       16       21       12       13       21       9         New York Giants       30       16       32       28       29       20         New York Jets       31       28       30       5       24       4         Philadelphia Eagles       8       9       16       23       11       28         Pittsburgh Steelers       25       12       25       22       18       22 T         San Francisco 49ers       2       3       2       7       3 T       15         Seattle Seahawks       20       29       14       27       30       19         Tampa Bay Buccaneers       23       31       15       25	Arizona Cardinals Atlanta Falcons Baltimore Ravens Buffalo Bills Carolina Panthers Chicago Bears Cincinnati Bengals Cleveland Browns Dallas Cowboys Denver Broncos Detroit Lions Green Bay Packers Houston Texans Indianapolis Colts Jacksonville Jaguars	NATION  TOTAL  24  18  4  5  32  17  22  11  6  26  3  13  10  15  14	AL FOOTBALL L OFFENSE RUSH  6 8 *1 7 20 2 32 11 14 17 4 15 22 13 23	PASS  29  22  21  10  31  27  11  19  4  26  3  17  7  20  9	TOTAL  26 11 4 10 3 12 31 *1 8 30 15 21 14 24	DEFENSE RUSH  32 19 13 15 23 *1 26 10 20 31 5 28 3 T 27 8	PASS 13 8 6 7 3 21 29 *1 5 22 T 25 T 11 25 T 17 27
Los Angeles Rams       7       10       8       19       12       24         Miami Dolphins       *1       5       *1       9       7       12         Minnesota Vikings       12       27       6       16       9       18         New England Patriots       28       25       24       6       2       14         New Orleans Saints       16       21       12       13       21       9         New York Giants       30       16       32       28       29       20         New York Jets       31       28       30       5       24       4         Philadelphia Eagles       8       9       16       23       11       28         Pittsburgh Steelers       25       12       25       22       18       22 T         San Francisco 49ers       2       3       2       7       3 T       15         Seattle Seahawks       20       29       14       27       30       19         Tampa Bay Buccaneers       23       31       15       25       6       32         Tennessee Titans       27       18       28       17       14 <td>Arizona Cardinals Atlanta Falcons Baltimore Ravens Buffalo Bills Carolina Panthers Chicago Bears Cincinnati Bengals Cleveland Browns Dallas Cowboys Denver Broncos Detroit Lions Green Bay Packers Houston Texans Indianapolis Cotts Jacksonville Jaguars Kansas City Chiefs</td> <td>NATION  TOTAL  24  18  4  5  32  17  22  11  6  26  3  13  10  15  14</td> <td>AL FOOTBALL L OFFENSE RUSH  6 8 *1 7 20 2 32 11 14 17 4 15 22 13 23 19</td> <td>PASS  29  22  21  10  31  27  11  19  4  26  3  17  7  20  9  5</td> <td>TOTAL  26 11 4 10 3 12 31 *1 8 30 15 21 14 24 20 2</td> <td>DEFENSE RUSH  32 19 13 15 23 *1 26 10 20 31 5 28 3 T 27 8 17</td> <td>PASS 13 8 6 7 3 21 29 *1 5 22 T 25 T 11 25 T 17 27</td>	Arizona Cardinals Atlanta Falcons Baltimore Ravens Buffalo Bills Carolina Panthers Chicago Bears Cincinnati Bengals Cleveland Browns Dallas Cowboys Denver Broncos Detroit Lions Green Bay Packers Houston Texans Indianapolis Cotts Jacksonville Jaguars Kansas City Chiefs	NATION  TOTAL  24  18  4  5  32  17  22  11  6  26  3  13  10  15  14	AL FOOTBALL L OFFENSE RUSH  6 8 *1 7 20 2 32 11 14 17 4 15 22 13 23 19	PASS  29  22  21  10  31  27  11  19  4  26  3  17  7  20  9  5	TOTAL  26 11 4 10 3 12 31 *1 8 30 15 21 14 24 20 2	DEFENSE RUSH  32 19 13 15 23 *1 26 10 20 31 5 28 3 T 27 8 17	PASS 13 8 6 7 3 21 29 *1 5 22 T 25 T 11 25 T 17 27
Miami Dotphins       *1       5       *1       9       7       12         Minnesota Vikings       12       27       6       16       9       18         New England Patriots       28       25       24       6       2       14         New Orleans Saints       16       21       12       13       21       9         New York Giants       30       16       32       28       29       20         New York Jets       31       28       30       5       24       4         Philadelphia Eagles       8       9       16       23       11       28         Pittsburgh Steelers       25       12       25       22       18       22 T         San Francisco 49ers       2       3       2       7       3 T       15         Seattle Seahawks       20       29       14       27       30       19         Tampa Bay Buccaneers       23       31       15       25       6       32         Tennessee Titans       27       18       28       17       14       16         Washington Commanders       21       24       18       32 <t< td=""><td>Arizona Cardinals Atlanta Falcons Baltimore Ravens Buffalo Bills Carolina Panthers Chicago Bears Cincinnati Bengals Cleveland Browns Dallas Cowboys Denver Broncos Detroit Lions Green Bay Packers Houston Texans Indianapolis Colts Jacksonville Jaguars Kansas City Chiefs Las Vegas Raiders</td><td>NATION  TOTAL  24  18  4  5  32  17  22  11  6  26  3  13  10  15  14  9 29</td><td>AL FOOTBALL L OFFENSE RUSH  6 8 *1 7 20 2 32 11 14 17 4 15 22 13 23 19 30</td><td>PASS  29 22 21 10 31 27 11 19 4 26 3 17 7 20 9 5 23</td><td>TOTAL  26 11 4 10 3 12 31 *1 8 30 15 21 14 24 20 2 18</td><td>DEFENSE RUSH  32 19 13 15 23 *1 26 10 20 31 5 28 3 T 27 8 17 22</td><td>PASS 13 8 6 7 3 21 29 *1 5 22 T 25 T 11 25 T 17 27 21</td></t<>	Arizona Cardinals Atlanta Falcons Baltimore Ravens Buffalo Bills Carolina Panthers Chicago Bears Cincinnati Bengals Cleveland Browns Dallas Cowboys Denver Broncos Detroit Lions Green Bay Packers Houston Texans Indianapolis Colts Jacksonville Jaguars Kansas City Chiefs Las Vegas Raiders	NATION  TOTAL  24  18  4  5  32  17  22  11  6  26  3  13  10  15  14  9 29	AL FOOTBALL L OFFENSE RUSH  6 8 *1 7 20 2 32 11 14 17 4 15 22 13 23 19 30	PASS  29 22 21 10 31 27 11 19 4 26 3 17 7 20 9 5 23	TOTAL  26 11 4 10 3 12 31 *1 8 30 15 21 14 24 20 2 18	DEFENSE RUSH  32 19 13 15 23 *1 26 10 20 31 5 28 3 T 27 8 17 22	PASS 13 8 6 7 3 21 29 *1 5 22 T 25 T 11 25 T 17 27 21
Minnesota Vikings       12       27       6       16       9       18         New England Patriots       28       25       24       6       2       14         New Orleans Saints       16       21       12       13       21       9         New York Giants       30       16       32       28       29       20         New York Jets       31       28       30       5       24       4         Phitadelphia Eagles       8       9       16       23       11       28         Pittsburgh Steelers       25       12       25       22       18       22 T         San Francisco 49ers       25       12       25       22       18       22 T         Seattle Seahawks       20       29       14       27       30       19         Tampa Bay Buccaneers       23       31       15       25       6       32         Tennessee Titans       27       18       28       17       14       16         Washington Commanders       21       24       18       32       25       31	Arizona Cardinals Atlanta Falcons Baltimore Ravens Buffalo Bills Carolina Panthers Chicago Bears Cincinnati Bengals Cleveland Browns Dallas Cowboys Denver Broncos Detroit Lions Green Bay Packers Houston Texans Indianapolis Colts Jacksonville Jaguars Las Vegas Raiders Los Angeles Chargers	NATION  TOTAL  24  18  4  5  32  17  22  11  6  26  3  13  10  15  14  9  29  19	AL FOOTBALL L OFFENSE RUSH  6 8 *1 7 20 2 32 11 14 17 4 15 22 13 23 19 30 26	PASS  29  22  21  10  31  27  11  19  4  26  3  17  7  20  9  5  23  13	TOTAL  26 11 4 10 3 12 31 *1 8 30 15 21 14 24 20 2 18	DEFENSE RUSH  32 19 13 15 23 *1 26 10 20 31 5 28 3 T 27 8 17 22 16	PASS 13 8 6 7 3 21 29 *1 5 22 T 25 T 11 25 T 17 27 20 10 30
New Orleans Saints       16       21       12       13       21       9         New York Giants       30       16       32       28       29       20         New York Jets       31       28       30       5       24       4         Phitadelphia Eagles       8       9       16       23       11       28         Pittsburgh Steelers       25       12       25       22       18       22 T         San Francisco 49ers       2       3       2       7       3 T       15         Seattle Seahawks       20       29       14       27       30       19         Tampa Bay Buccaneers       23       31       15       25       6       32         Tennessee Titans       27       18       28       17       14       16         Washington Commanders       21       24       18       32       25       31	Arizona Cardinals Atlanta Falcons Baltimore Ravens Buffalo Bills Carolina Panthers Chicago Bears Cincinnati Bengals Cleveland Browns Dallas Cowboys Denver Broncos Detroit Lions Green Bay Packers Houston Texans Indianapolis Colts Jacksonville Jaguars Las Vegas Raiders Los Angeles Chargers Los Angeles Rams	NATION  TOTAL  24  18  4  5  32  17  22  11  6  26  3  13  10  15  14  9  29  19  7	AL FOOTBALL L OFFENSE RUSH  6 8 *1 7 20 2 32 11 14 17 4 15 22 13 23 19 30 26 10	PASS  29  22  21  10  31  27  11  19  4  26  3  17  7  20  9  5  23  13  8	TOTAL  26  11  4  10  3  12  31  *1  8  30  15  21  14  24  20  2  18  29  19	DEFENSE RUSH  32 19 13 15 23 *1 26 10 20 31 5 28 3 T 27 8 17 22 16 12	PASS 13 8 6 7 3 21 29 *1 5 22 T 25 T 11 25 T 17 27 2 10 30 24
New Orleans Saints       16       21       12       13       21       9         New York Giants       30       16       32       28       29       20         New York Jets       31       28       30       5       24       4         Phitadelphia Eagles       8       9       16       23       11       28         Pittsburgh Steelers       25       12       25       22       18       22 T         San Francisco 49ers       2       3       2       7       3 T       15         Seattle Seahawks       20       29       14       27       30       19         Tampa Bay Buccaneers       23       31       15       25       6       32         Tennessee Titans       27       18       28       17       14       16         Washington Commanders       21       24       18       32       25       31	Arizona Cardinals Atlanta Falcons Baltimore Ravens Buffalo Bills Carolina Panthers Chicago Bears Cincinnati Bengals Cleveland Browns Dallas Cowboys Denver Broncos Detroit Lions Green Bay Packers Houston Texans Indianapolis Colts Jacksonville Jaguars Kansas City Chiefs Los Angeles Chargers Los Angeles Rams Miami Dolphins	NATION  TOTAL  24  18  4  5  32  17  22  11  6  26  3  13  10  15  14  9  29  19  7 *1	AL FOOTBALL L OFFENSE RUSH  6 8 *1 7 20 2 32 11 14 17 4 15 22 13 23 19 30 26 10 5	PASS  29  22  21  10  31  27  11  19  4  26  3  17  7  20  9  5  23  13  8  *1	TOTAL  26  11  4  10  3  12  31  *1  8  30  15  21  14  24  20  2  18  29  19  9	DEFENSE RUSH  32 19 13 15 23 *1 26 10 20 31 5 28 3 T 27 8 17 22 16 12 7	PASS 13 8 6 7 3 21 29 *1 5 22 T 25 T 11 25 T 17 27 2 10 30 24 12
New York Jets     31     28     30     5     24     4       Philadelphia Eagles     8     9     16     23     11     28       Pittsburgh Steelers     25     12     25     22     18     22 T       San Francisco 49ers     2     3     2     7     3 T     15       Seattle Seahawks     20     29     14     27     30     19       Tampa Bay Buccaneers     23     31     15     25     6     32       Tennessee Titans     27     18     28     17     14     16       Washington Commanders     21     24     18     32     25     31	Arizona Cardinals Atlanta Falcons Baltimore Ravens Buffalo Bills Carolina Panthers Chicago Bears Cincinnati Bengals Cleveland Browns Dallas Cowboys Denver Broncos Detroit Lions Green Bay Packers Houston Texans Indianapolis Colts Jacksonville Jaguars Kansas City Chiefs Las Vegas Raiders Los Angeles Chargers Los Angeles Chargers Los Angeles Rams Miami Dolphins Minnesota Vikings	NATION  TOTAL  24  18  4  5  32  17  22  11  6  26  3  13  10  15  14  9  29  19  7  *1  12	AL FOOTBALL L OFFENSE RUSH  6 8 *1 7 20 2 32 11 14 17 4 15 22 13 23 19 30 26 10 5 27	PASS  29  22  21  10  31  27  11  19  4  26  3  17  7  20  9  5  23  13  8  *1  6	TOTAL  26  11  4  10  3  12  31  *1  8  30  15  21  14  24  20  2  18  29  19  9  16	DEFENSE RUSH  32 19 13 15 23 *1 26 10 20 31 5 28 3 T 27 8 17 22 16 12 7	PASS 13 8 6 7 3 21 29 *1 5 22 T 25 T 11 25 T 17 27 2 10 30 24 12 18
Philadelphia Eagles       8       9       16       23       11       28         Pittsburgh Steelers       25       12       25       22       18       22 T         San Francisco 49ers       2       3       2       7       3 T       15         Seattle Seahawks       20       29       14       27       30       19         Tampa Bay Buccaneers       23       31       15       25       6       32         Tennessee Titans       27       18       28       17       14       16         Washington Commanders       21       24       18       32       25       31	Arizona Cardinals Atlanta Falcons Baltimore Ravens Buffalo Bills Carolina Panthers Chicago Bears Cincinnati Bengals Cleveland Browns Dallas Cowboys Denver Broncos Detroit Lions Green Bay Packers Houston Texans Indianapolis Colts Jacksonville Jaguars Kansas City Chiefs Las Vegas Raiders Los Angeles Rams Miami Dolphins Minnesota Vikings New England Patriots New Orleans Saints	NATION  TOTAL  24  18  4  5  32  17  22  11  6  26  3  13  10  15  14  9  29  19  7  *1  12  28  16	AL FOOTBALL L OFFENSE RUSH  6 8 *1 7 20 2 32 11 14 17 4 15 22 13 23 19 30 26 10 5 27 25 21	PASS  29 22 21 10 31 27 11 19 4 26 3 17 7 20 9 5 23 13 8 *1 6 24 12	TOTAL  26 11 4 10 3 12 31 *1 8 30 15 21 14 24 20 2 18 29 19 9 16 6 13	DEFENSE RUSH  32 19 13 15 23 *1 26 10 20 31 5 28 3 T 27 8 17 22 16 12 7 9 2	PASS 13 8 6 7 3 21 29 *1 5 22 T 25 T 11 25 T 17 27 2 10 30 24 12 18 14 9
Pittsburgh Steelers       25       12       25       22       18       22 T         San Francisco 49ers       2       3       2       7       3 T       15         Seattle Seahawks       20       29       14       27       30       19         Tampa Bay Buccaneers       23       31       15       25       6       32         Tennessee Titans       27       18       28       17       14       16         Washington Commanders       21       24       18       32       25       31	Arizona Cardinals Atlanta Falcons Baltimore Ravens Buffalo Bills Carolina Panthers Chicago Bears Cincinnati Bengals Cleveland Browns Dallas Cowboys Denver Broncos Detroit Lions Green Bay Packers Houston Texans Indianapolis Colts Jacksonville Jaguars Kansas City Chiefs Las Vegas Raiders Los Angeles Rams Miami Dolphins Minnesota Vikings New England Patriots New Orleans Saints New York Giants	NATION  TOTAL  24  18  4  5  32  17  22  11  6  26  3  13  10  15  14  9  29  19  7  *1  12  28  16  30	AL FOOTBALL L OFFENSE RUSH  6 8 *1 7 20 2 32 11 14 17 4 15 22 13 23 19 30 26 10 5 27 25 21 16	PASS  29  22  21  10  31  27  11  19  4  26  3  17  7  20  9  5  23  13  8  *1  6  24  12  32	TOTAL  26 11 4 10 3 12 31 *1 8 30 15 21 14 24 20 2 18 29 19 9 16 6 13 28	DEFENSE RUSH  32 19 13 15 23 *1 26 10 20 31 5 28 3 T 27 8 17 22 16 12 7 9 2 21 29	PASS 13 8 6 7 3 21 29 *1 5 22 T 25 T 11 25 T 17 27 20 10 30 24 12 18 14 9 20
San Francisco 49ers     2     3     2     7     3 T     15       Seattle Seahawks     20     29     14     27     30     19       Tampa Bay Buccaneers     23     31     15     25     6     32       Tennessee Titans     27     18     28     17     14     16       Washington Commanders     21     24     18     32     25     31	Arizona Cardinals Atlanta Falcons Baltimore Ravens Buffalo Bills Carolina Panthers Chicago Bears Cincinnati Bengals Cleveland Browns Dallas Cowboys Denver Broncos Detroit Lions Green Bay Packers Houston Texans Indianapolis Colts Jacksonville Jaguars Kansas City Chiefs Las Vegas Raiders Los Angeles Chargers Los Angeles Rams Miami Dolphins Minnesota Vikings New England Patriots New Orleans Saints New York Giants New York Jets	NATION  TOTAL  24  18  4  5  32  17  22  11  6  26  3  13  10  15  14  9  29  19  7  *1  12  28  16  30  31	AL FOOTBALL L OFFENSE RUSH  6 8 *1 7 20 2 32 11 14 17 4 15 22 13 23 19 30 26 10 5 27 25 21 16 28	PASS  29  22  21  10  31  27  11  19  4  26  3  17  7  20  9  5  23  13  8  *1  6  24  12  32  30	TOTAL  26 11 4 10 3 12 31 *1 8 30 15 21 14 24 20 2 18 29 19 9 16 6 13 28 5	DEFENSE RUSH  32 19 13 15 23 *1 26 10 20 31 5 28 3 T 27 8 17 22 16 12 7 9 2 21 29 24	PASS 13 8 6 7 3 21 29 *1 5 22 T 25 T 11 25 T 17 27 2 10 30 24 12 18 14 9 20 4
Seattle Seahawks     20     29     14     27     30     19       Tampa Bay Buccaneers     23     31     15     25     6     32       Tennessee Titans     27     18     28     17     14     16       Washington Commanders     21     24     18     32     25     31	Arizona Cardinals Atlanta Falcons Baltimore Ravens Buffalo Bills Carolina Panthers Chicago Bears Cincinnati Bengals Cleveland Browns Dallas Cowboys Denver Broncos Detroit Lions Green Bay Packers Houston Texans Indianapolis Cotts Jacksonville Jaguars Kansas City Chiefs Las Vegas Raiders Los Angeles Chargers Los Angeles Rams Miami Dolphins Minnesota Vikings New England Patriots New Orleans Saints New York Giants New York Jets Philadelphia Eagles	NATION  TOTAL  24  18  4  5  32  17  22  11  6  26  3  13  10  15  14  9  29  19  7  *1  12  28  16  30  31  8	AL FOOTBALL L OFFENSE RUSH  6 8 *1 7 20 2 32 11 14 17 4 15 22 13 23 19 30 26 10 5 27 25 21 16 28 9	PASS  29  22 21 10 31 27 11 19 4 26 3 17 7 20 9 5 23 13 8 *1 6 24 12 32 30 16	TOTAL  26 11 4 10 3 12 31 *1 8 30 15 21 14 24 20 2 18 29 19 9 16 6 13 28 5	DEFENSE RUSH  32 19 13 15 23 *1 26 10 20 31 5 28 3 T 27 8 17 22 16 12 7 9 2 21 29 24 11	PASS 13 8 6 7 3 21 29 *1 5 22 T 25 T 11 25 T 17 27 2 10 30 24 12 18 14 9 20 4 28
Tampa Bay Buccaneers     23     31     15     25     6     32       Tennessee Titans     27     18     28     17     14     16       Washington Commanders     21     24     18     32     25     31	Arizona Cardinals Atlanta Falcons Baltimore Ravens Buffalo Bills Carolina Panthers Chicago Bears Cincinnati Bengals Cleveland Browns Dallas Cowboys Denver Broncos Detroit Lions Green Bay Packers Houston Texans Indianapolis Cotts Jacksonville Jaguars Kansas City Chiefs Las Vegas Raiders Los Angeles Chargers Los Angeles Rams Miami Dolphins Minnesota Vikings New England Patriots New York Giants New York Giants New York Jets Philadelphia Eagles Pittsburgh Steelers	NATION  TOTAL  24  18  4  5  32  17  22  11  6  26  3  13  10  15  14  9  29  19  7  *1  12  28  16  30  31  8  25	AL FOOTBALL L OFFENSE RUSH  6 8 *1 7 20 2 32 11 14 17 4 15 22 13 23 19 30 26 10 5 27 25 21 16 28 9 12	PASS  29  22  21  10  31  27  11  19  4  26  3  17  7  20  9  5  23  13  8  *1  6  24  12  32  30  16  25	TOTAL  26  11  4  10  3  12  31  *1  8  30  15  21  14  24  20  2  18  29  19  9  16  6  13  28  5  23  22	DEFENSE RUSH  32 19 13 15 23 *1 26 10 20 31 5 28 3 T 27 8 17 22 16 12 7 9 2 21 29 24 11 18	PASS 13 8 6 7 3 21 29 *1 5 22 T 25 T 11 25 T 17 27 2 10 30 24 12 18 14 9 20 4 28 22 T
Tennessee Titans     27     18     28     17     14     16       Washington Commanders     21     24     18     32     25     31	Arizona Cardinals Atlanta Falcons Baltimore Ravens Buffalo Bills Carolina Panthers Chicago Bears Cincinnati Bengals Cleveland Browns Dallas Cowboys Denver Broncos Detroit Lions Green Bay Packers Houston Texans Indianapolis Colts Jacksonville Jaguars Kansas City Chiefs Las Vegas Raiders Los Angeles Chargers Los Angeles Chargers Los Angeles Rams Miami Dolphins Minnesota Vikings New England Patriots New Orleans Saints New York Giants New York Jets Philadelphia Eagles Pittsburgh Steelers San Francisco 49ers	NATION  TOTAL  24  18  4  5  32  17  22  11  6  26  3  13  10  15  14  9  29  19  7  *1  12  28  16  30  31  8  25  2	AL FOOTBALL L OFFENSE RUSH  6 8 *1 7 20 2 32 11 14 17 4 15 22 13 23 19 30 26 10 5 27 25 21 16 28 9 12 3	PASS  29  22  21  10  31  27  11  19  4  26  3  17  7  20  9  5  23  13  8  *1  6  24  12  32  30  16  25  2	TOTAL  26  11  4  10  3  12  31  *1  8  30  15  21  14  24  20  2  18  29  19  9  16  6  13  28  5  23  22  7	DEFENSE RUSH  32 19 13 15 23 *1 26 10 20 31 5 28 3 T 27 8 17 22 16 12 7 9 2 21 29 24 11 18 3 T	PASS 13 8 6 7 3 21 29 *1 5 22 T 25 T 11 25 T 17 27 2 10 30 24 12 18 14 9 20 4 28 22 T 15
Washington Commanders	Arizona Cardinals Atlanta Falcons Baltimore Ravens Buffalo Bills Carolina Panthers Chicago Bears Cincinnati Bengals Cleveland Browns Dallas Cowboys Denver Broncos Detroit Lions Green Bay Packers Houston Texans Indianapolis Colts Jacksonville Jaguars Kansas City Chiefs Las Vegas Raiders Los Angeles Chargers Los Angeles Rams Miami Dolphins Minnesota Vikings New England Patriots New Orleans Saints New York Jets Philadelphia Eagles Pittsburgh Steelers San Francisco 49ers Seattle Seahawks	NATION  TOTAL  24  18  4  5  32  17  22  11  6  26  3  13  10  15  14  9  29  19  7  *1  12  28  16  30  31  8  25  2  20	AL FOOTBALL L OFFENSE RUSH  6 8 *1 7 20 2 32 11 14 17 4 15 22 13 23 19 30 26 10 5 27 25 21 16 28 9 12 3 29	PASS  29  22  21  10  31  27  11  19  4  26  3  17  7  20  9  5  23  13  8  *1  6  24  12  32  30  16  25  2  14	TOTAL  26 11 4 10 3 12 31 *1 8 30 15 21 14 24 20 2 18 29 19 9 16 6 13 28 5 23 22 7 27	DEFENSE RUSH  32 19 13 15 23 *1 26 10 20 31 5 28 3 T 27 8 17 22 16 12 7 9 2 21 29 24 11 18 3 T 30	PASS 13 8 6 7 3 21 29 *1 5 22 T 25 T 11 25 T 17 27 2 10 30 24 12 18 14 9 20 4 28 22 T 15
	Arizona Cardinals Atlanta Falcons Baltimore Ravens Buffalo Bills Carolina Panthers Chicago Bears Cincinnati Bengals Cleveland Browns Dallas Cowboys Denver Broncos Detroit Lions Green Bay Packers Houston Texans Indianapolis Colts Jacksonville Jaguars Kansas City Chiefs Las Vegas Raiders Los Angeles Chargers Los Angeles Rams Miami Dolphins Minnesota Vikings New England Patriots New Orleans Saints New York Giants New York Jets Philadelphia Eagles Pittsburgh Steelers San Francisco 49ers Seattle Seahawks Tampa Bay Buccaneers	NATION  TOTAL  24  18  4  5  32  17  22  11  6  26  3  13  10  15  14  9  29  19  7  *1  12  28  16  30  31  8  25  2  20  23	AL FOOTBALL L OFFENSE RUSH  6 8 *1 7 20 2 32 11 14 17 4 15 22 13 23 19 30 26 10 5 27 25 21 16 28 9 12 3 29 31	PASS  29  22  21  10  31  27  11  19  4  26  3  17  7  20  9  5  23  13  8  *1  6  24  12  32  30  16  25  2  14  15	TOTAL  26 11 4 10 3 12 31 *1 8 30 15 21 14 24 20 2 18 29 19 9 16 6 13 28 5 23 22 7 27 25	DEFENSE RUSH  32 19 13 15 23 *1 26 10 20 31 5 28 3 T 27 8 17 22 16 12 7 9 2 21 29 24 11 18 3 T 30 6	PASS 13 8 6 7 3 21 29 *1 5 22 T 25 T 11 25 T 17 27 20 4 12 18 14 9 20 4 28 22 T 15 19 32
	Arizona Cardinals Atlanta Falcons Baltimore Ravens Buffalo Bills Carolina Panthers Chicago Bears Cincinnati Bengals Cleveland Browns Dallas Cowboys Denver Broncos Detroit Lions Green Bay Packers Houston Texans Indianapolis Colts Jacksonville Jaguars Kansas City Chiefs Las Vegas Raiders Los Angeles Rams Miami Dolphins Minnesota Vikings New England Patriots New Orleans Saints New York Giants New York Jets Philadelphia Eagles Pittsburgh Steelers San Francisco 49ers Seattle Seahawks Tampa Bay Buccaneers Tennessee Titans	NATION  TOTAL  24  18  4  5  32  17  22  11  6  26  3  13  10  15  14  9  29  19  7  *1  12  28  16  30  31  8  25  2  20  23  27	AL FOOTBALL L OFFENSE RUSH  6 8 *1 7 20 2 32 11 14 17 4 15 22 13 23 19 30 26 10 5 27 25 21 16 28 9 12 3 29 31 18	PASS  29  22  21  10  31  27  11  19  4  26  3  17  7  20  9  5  23  13  8  *1  6  24  12  32  30  16  25  2  14  15  28	TOTAL  26 11 4 10 3 12 31 *1 8 30 15 21 14 24 20 2 18 29 19 9 16 6 13 28 5 23 22 7 27 25 17	DEFENSE RUSH  32 19 13 15 23 *1 26 10 20 31 5 28 3 T 27 8 17 22 16 12 7 9 2 21 29 24 11 18 3 T 30 6 14	PASS 13 8 6 7 3 21 29 *1 5 22 T 25 T 11 25 T 17 27 2 10 30 24 12 18 14 9 20 4 28 22 T 15 19 32 16



# **JAGUARS STATS**

JACKSONVILLE JAGU	JARS / REGI	JLAR SEASO	N WEEK 17	/ THROUGH	SUNDAY, DECEMB	ER 31, 2023					
WON 9, LOST 7				DOUG PED	ERSON (16 GAMES)	* RUSHING	NO. 251	YDS 951	AVG 3.8	LONG	TD
09/10 W	31-21	at	Indianapoli		65,749	T. Etienne Jr. T. Lawrence	251 67	329	3.8 4.9	62t 26	11 4
09/17 L	9-17		ansas City	-	69,615	T. Bigsby	47	116	2.5	12	2
09/24 L			ouston		61,466	D. Johnson	40	109	2.7	19	0
10/01 W 10/08 W			tlanta (Londo : Buffalo	onj	85,716 61,273	C. Beathard C. Ridley	8	35 23	4.4 2.6	19 18	0
10/15 W			dianapolis		64,851	C. Kidley C. Kirk	1	6	6.0	6	0
10/19 W	31-24	at	New Orlean	ns	70,009	J. Agnew	4	-2	-0.5	Ī	Õ
10/29 W			Pittsburgh		67,225	M. Barkley	3	-3	-1.0	-1	0
11/12 L 11/19 W	3-34 34-14		an Francisco ennessee	)	69,271 67,175	TEAM OPPONENTS	430 395	1,564 1,577	3.6 4.0	62t 38	17 13
11/26 W			Houston		71,324	* RECEIVING					
12/04 L	31-34 (0		incinnati		67,951	E. Engram	<b>TAR</b> 130	NO. 104	YDS 884	AVG LONG 8.5 34	3
12/10 L 12/17 L	27-31 7-23		t Cleveland altimore		67,431 68,021	C. Ridley	126	70	910	13.0 45	7
12/17 12/24 L	12-30		attimore t Tampa Bay		62,547	C. Kirk	85	57		13.8 57	3
12/31 W			arolina		67,215	T. Etienne Jr. Z. Jones	67 55	53 28	446 274	8.4 56t 9.8 36	1 2
		2023 TEAM ST <i>A</i>	TISTICS			J. Agnew	21	14	225	16.1 65t	1
				JAX	OPP.	P. Washington	20	15	121	8.1 19t	2
FIRST DOWNS Rushing				<b>316</b> 93	<b>295</b> 91	T. Jones	16 15	10 13	76 155	7.6 15 11.9 42	0
Passing				187	188	L. Farrell D. Johnson	12	10		14.0 42	0
Penalty				36	16	B. Strange	9	5	35	7.0 17	ĭ
Third Down-Ma				79/214	78/219	E. Cooks	4	3		12.7 23	0
Third Down Eff Fourth Down-N				36.9% 13/26	35.6% 21/40	T. Bigsby J. Hasty	4	1 0	6 N	6.0 6 0.0 0	0
Fourth Down E	Efficiency			50.0%	52.5%	TEAM	566	383	4,097	10.7 65t	20
TOTAL NET YARDS	,			5,410	5,501	OPPONENTS	568	387	4,187	10.8 76t	20 25
Avg. Per Game Total Plays	9			338.1 1,048	343.8 1,023	* INTERCEPTIONS	NO.	YDS 72	AVG 18.0	LONG	TD
Avg. Per Play				5.2	5.4	D. Williams	4	72 39	18.0 13.0	61t	1
NET YARDS RUSHING				1,564	1,577	A. Cisco A. Johnson	2	50	25.0	21 27	0
Avg. Per Game	9			97.8 430	98.6 395	R. Jenkins	2	42	21.0	24	ő
Total Rushes Avg. Per Rush				3.6	4.0	F. Oluokun	1	24	24.0	24t	1
NET YARDS PASSING				3,846	3,924	J. Allen A. Wingard	1	8 0	8.0 0.0	8 0	0
Avg. Per Game				240.4	245.3	T. Campbell	i	0	0.0	0	0
Sacked/Yards Gross Yards	Lost			41/251 4,097	38/263 4,187	TEAM	15	235	15.7	61t	2
Attempts/Com	noletions			577/383	590/387	OPPONENTS	13	110	8.5	34	
Pct. of Comple	tion			66.4%	65.6%	* FUMBLES	FUM	LST	FF	REC	TD
Had Intercepte PUNTS/AVERAGE	ed			12 <b>60/47.5</b>	15 <b>68/46.9</b>	T. Lawrence C. Kirk	12 2	2	0	3 0	0
Net Punting Av	verane			43.8	<b>42.0</b>	T. Bigsby	2	2	0	ĭ	0
PUNT RETURN/AVG.	verage			27/10.3	22/6.5	E. Engram	3	2	0	1	0
KICKOFF RETURN/AVG.	4			25/23.6	14/25.4	J. Agnew	1	1	0	0	0
INTERCEPTION RETURN, PENALTIES/YARDS	/AVG.			15/15.7 77/604	12/9.2 103/932	T. Campbell P. Washington	2	i	0	2	0
FUMBLES/BALL LOST				28/16	17/11	C. Beathard	1	0	0	0	0
TOUCHDOWNS				39	40	L. Fortner	2 n	0	0	0	0
Rushing Passing				17 20	13 25	D. Johnson C. Ridley	1	0 0	0	0	0
Returns				20	23	T. Etienne Jr.	1	0	0	Ō	ŏ
EXTRA POINTS/ATTEMP	TS			33/33	38/38	F. Oluokun	0 n	0	1 0	1	0
TWO POINT CONVERSION FIELD GOALS/ATTEMPTS				3/6 28/35	1/2 21/26	A. Harrison A. Cisco	U 1	0	U 1	1 0	0
AVG. TIME OF POSSESSI	ON .			30:34	29:26	TEAM	29 17	16 11	2	10	
* SCORE BY PERIODS	Q1	Q2	03	Q4	OT PTS	OPPONENTS	17	11	0	1	0 0
TEAM	58	96	104	99	0 357	* PUNTING	NO.	YDS AVG 2,850 47.5	NET T	TB IN	LG B
OPPONENTS	36	95	97	112	3 343	L. Cooke	60 <b>60</b>	2,850 47.5 <b>2,850 47.5</b>	43.8 <b>43.8</b>	4 29 <b>4 29</b>	65 0
SCORING	<b>TD RU</b> 0 0	<b>PA RT</b> 0 0	K-PAT	FG 2PT 28/35 0	S PTS 0 117	OPPONENTS	68	3,191 46.9	42.0	4 29 3 24	65 0 73 0
B. McManus T. Etienne Jr.	12 11	1 0	33/33 0/0	28/35 0 0/0 2	0 117 0 76	* PUNT RETURNS	RET	FC	YDS	AVG LONG	
C. Ridley	7 0	7 0	0/0	0/0 1	0 44	J. Agnew	14	9		10.3 48	0
T. Lawrence	4 4 3 0	0 0 3 0	0/0	0/0 0 n/n 0	0 24 0 18	P. Washington	10 2	4 3		10.7 26 13.5 15	0
E. Engram C. Kirk	3 0	3 0	0/0 0/0	0/0 0 0/0 0	0 18 0 18	C. Kirk T. Campbell	1	3 0	0	0.0 0	0
T. Bigsby	2 2	0 0	0/0	0/0 0	0 12	TEAM	27	16	278	10.3 48	0
Z. Jones	2 0	2 0	0/0	0/0 0	0 12	OPPONENTS	22	21	143	6.5 16	
P. Washington	2 0	2 0	0/0 0/0	0/0 0 0/0 0	0 12 0 6	* KICKOFF RETURNS	NO.	YDS	AVG	LONG	TD
J. Agnew F. Oluokun	1 0	0 1	0/0	0/0 0	0 6	J. Agnew	15 7	391 126	26.1 18.0	53 22	0
B. Strange	1 0	1 0	0/0	0/0 0	0 6	D. Johnson P. Washington	2	51	25.5	33	0
D. Williams	1 0 <b>39 17</b>	0 1	0/0	0/0 0 <b>28/35 3</b>	0 6	D. Thomas	1	21	21.0	21	
TEAM OPPONENTS	40 13	20 2 25 2	33/33 38/38	21/26 1	0 357 0 343	TEAM OPPONENTS	25 14	589 356	23.6 25.4	53 85t	0 0 1
2-Pt Conv: C. Ridley 1, T.											
B McManue (450) (220	49G 22G) (40M	5 0, <b>3</b> 1 2	የሮ የ3G 360	5) (VVC) (VOC VO	G 51G) (/3G) (50G	* FIELD GOALS  B. McManus	1-19 0/0	20-29 4/4	<b>30-39</b> 9/9	40-49 10/12	50+ 5/10
B. McManus: (45G) (32G, 4 51G, 38G, 37G) (37G) (30G	G, 25G) (40G, 48	BG, 53G, 55WR)	(48WR, 40G)	) (-) (50RU, 55W	L) (52WR) (35G,	TEAM	0/0 <b>0/0</b>	4/4	7/7 9/9	10/12 10/12	5/10 5/10

516, 386, 376) (306, 256) (400, 486, 336, 359/KH) (489/K, 406) (7) (30/K), 459/K, 406) (7) (30/K), 459/K, 406) (7) (30/K), 459/K, 469) (570R, 546, 486) (556) (436, 266, 336) (286, 346) (246, 316, 516) (436, 266, 346) (436, 266, 346) (436,

* PASSING	ATT	CMP	YDS	CMP%	YDS/ATT	TD	TD%	INT	INT%	LONG	SACK	LOST	RATING
T. Lawrence	521	341	3,736	65.5	7.2	19	3.6	12	2.3	65t	35	224	89.1
C. Beathard	53	40	349	75.5	6.6	1	1.9	0	0.0	48	6	27	98.7
C. Kirk	2	1	-1	50.0	-0.5	0	0.0	0	0.0	0	0	0	56.3
L. Cooke	1	1	13	100.0	13.0	0	0.0	0	0.0	13	0	0	118.8
TEAM	577	383	4,097	66.4	7.1	20	3.5	12	2.1	65t	41	251	89.9
OPPONENTS	590	387	4,187	65.6	7.1	25	4.2	15	2.5	76t	38	263	89.8



## TITANS STATS

NESSEE TITANS	/ REGUL	AR SE	ASUN	WEEK	1// 186	COUGH :	ONDA	AT, DECE	MBEK
N 5, LOST 11						М	IKE VR	ABEL (16	GAMES)
10 L	15-1	6		at Ne	w Orleans			7	0,024
10 L 17 W	27-2	4 (OT)		L.A. C	hargers			6	7,438
24 L	3-27				veland			6	7,919
01 W		_		Cincir					8,951
08 L	16-2				ianapolis .	,			5,287
15 L 29 W	16-2			Baltin Atlani	nore (Lond	onJ			1,011
									8,008
02 L 12 L	16-2 6-20	U			tsburgh npa Bay				5,969 2,725
19 L	14-3	4			ksonville				7,175
26 W		Ö		Carol					2,493
03 L	28-3	1 (OT)			napolis				5,262
11 W				at Mia					6,068
17 L		9 (OT)		Houst					6,219
24 L 31 L	17-2	U		Seattl					0,181
31 L	3-26	201	O TEAL	at Ho				7	1,517
		202	23 IEAF	I STATI	31163	1	EN	C	PP.
T DOWNS							79		314
Rushing							95		98
Passing							148		177
Penalty							36		39
Third Down-M						65/2			217
Third Down Et							3%		7.3%
Fourth Down-							/19 9%		2/18
Fourth Down	Eniciency						<sup>9%</sup>		.7% <b>335</b>
Avg. Per Gam	ρ.						6.6		33.4
Total Plays							947		.030
Avg. Per Play							4.8		5.2
ARDS RUSHING (						1,6	71		749
Avg. Per Gam	е						4.4	1	09.3
Total Rushes							418		457
Avg. Per Rush	1						4.0	_	3.8
YARDS PASSING							15		586
Avg. Per Gam	e						2.2	. 2	24.1
Sacked/Yards	S LOST					62/4			315
Gross Yards Attempts/Cor	nnlations					3, 467/2	344	528/	901
Pct. of Comple							5%		7.8%
Had Intercept						01.	10	07	Δ
S/AVERAGE	cu					76/5		68/4	
Net Punting A	verage						3.1		41.4
T RETURN/AVG.						42/	7.9	27/1	
(OFF RETURN/AVG.						18/2		31/2	
RCEPTION RETURN	I/AVG.					4/2	0.5	10,	/7.2
ALTIES/YARDS						105/8			736
BLES/BALL LOST						18	3/9	1	9/8
HDOWNS							27		31
Rushing							14		10
Passing							12		18 3
Returns A POINTS/ATTEMF	этс					24		27	/28
POINT CONVERSIO							1/1	21	1/2
GOALS/ATTEMPT						29		44	/45
TIME OF POSSESS							:16		0:44
RE BY PERIODS		Q1		Q2	Q3	Q4		OŢ	PTS
NENTS		51 59		04 87	52 88	64 104		6 9	277 347
NG	TD	RU	PA		K-PAT	FG	2PT	S	PTS
	0	0	0	RT 0	24/26	29/30	0	0	111
iry	11	11	0	0	0/0	0/0	0	0	66
kins	6	0	6	0	0/0	0/0	0	0	36
stbrook-Ikhine	3	0	3	0	0/0	0/0	1	0	20
vis	1	1	0	0	0/0	0/0	0	0	6
don	1	0	0	1	0/0	0/0	0	0	6
	1	0	1	0	0/0	0/0	0	0	6
lden onkwo		0	1	0	0/0	0/0 0/0	0 0	0 0	6
onkwo nmons	1	1							
onkwo nmons ears	1	1	0	0	0/0				6
onkwo nmons	1 1	1	0	0	0/0	0/0	0	0	6
nkwo mons ars nehill	1								

* RUSHING	NO	YDS	AVG		LONG		TD
D. Henry	NO. 261	1,014	AVG 3.9		LONG 63		11
T. Spears	97	428	4.4		23		1
R. Tannehill	14	77	5.5		23		i
W. Levis	25	57	2.3		11		i
C. Moore	2	39	19.5		38		ò
M. Willis	5	21	4.2		11		Ō
T. Burks	5	18	3.6		9		Ö
J. Ward	3	11	3.7		8		Ō
D. Hopkins	2	9	4.5		5		Ō
C. Okonkwo	2	6	3.0		4		Ō
A. Hooker	1	2	2.0		2		Ō
R. Stonehouse	1	-11	-11.0		-11		0
TEAM	418	1,671 1,749	4.0		63		14
OPPONENTS	457	1,749	3.8		56t		10
* RECEIVING	TAD	NO.	VDC	AVC	LONG		TD
D. Hopkins	<b>TAR</b> 127	68	YDS 1,011	AVG 14.9	61t	,	6
C. Okonkwo	74	52	492	9.5	39		1
T. Spears	67	49	344	7.0	48		Ö
N. Westbrook-Ikhine	45	28	370	13.2	33t		3
D. Henry	36	28	214	7.6	46		3 0
C. Moore	31	19	394	20.7	49		Ö
T. Burks	30	16	221	13.8	70		Ö
K. Philips	19	13	166	12.8	29		Ö
J. Whyle	15	9	94	10.4	24		1
T. Wesco	3	i	21	21.0	21		ò
C. Dowell	2	i	3	3.0	3		0
M. Kinsey	ī	i	6	6.0	6		0
K. Rader	1	1	6	6.0	6		Ö
J. Simmons	1	1	2	2.0	2t		1
TEAM	452	287	3.344	111.7	70		12
OPPONENTS	504	358	3,901	11.7 10.9	55		12 18
•		VDO			1.0110		TD
* INTERCEPTIONS	ŊO.	YDS	AVG 44.0		LONG 44t		
E. Molden	i	44 18	18.0		18		1
R. McCreary	i	10					0
S. Murphy-Bunting	i	10	10.0 10.0		10 10		0
A. Hooker TEAM	4	82	20.5		10 <b>44</b> t		0
	10	72	7.2		28		1 1
OPPONENTS			1.2		20		
* FUMBLES	FUM 7	LŞT	FF		REC		TD
W. Levis	7	4	0		1		0
E. Garror	2	2	0		0		0
M. Willis	1	1	0		0		0
R. Stonehouse	1	1	0		0		0
K. Philips	1	1	0		0		0
C. Okonkwo	0	0	0		1		0
D. Henry	0	0	0		1		0
R. Tannehill	4	0	0		2		0
T. Spears	1	0	0		1		0
C. Moore	1	0	11		0		0
TEAM	18	9	1		6		0
OPPONENTS	19	8	0		6		0
* PUNTING	NO.	YDS AVG	NET	ТВ	IN	LG	В
R. Stonehouse	NO. 53	YDS AVG 2,812 53.1	43.9	10	28	74	1
T. Zentner	21	971 46.2	41.3	2	7	64	Ó
N. Folk	2	81 40.5	39.0	0	0	41	Ō
TEAM	76	3,864 50.8	43.1	12	35 26	74	
OPPONENTS	76 68	3,864 50.8 3,188 46.9	43.1 41.4	12 2	26	74 63	1 0
* PUNT RETURNS					1.000		TD
	<b>RET</b> 21	<b>FC</b> 5	YDS 159	AVG 7.6	LONG 15	,	חו
E. Garror	11	5	100	9.1	21		0
M. Kinsey	6	3	48	8.0	14		0
K. Jackson	4	0	23	5.8	12		0
K. Philips TEAM	42		330	7.0	21		
OPPONENTS	27	13 18	309	7.9 11.4	70		0
				11.4			
* KICKOFF RETURNS	NO. 13	YDS 270	AVG 20.8		LONG 33		TD
T. Spears		270					0
C. Moore	4	89	22.3		26		0
K. Philips	1	13	13.0		13		0
TEAM	18 31	372 716	20.7 23.1		33 36		Ō
OPPONENTS	31	716	23.1		36		0
* FIELD GOALS	1-19	20-29	30-39		40-49	_	50+
N. Folk	<b>1-19</b> 0/0	<b>20-29</b> 9/9	30-39 9/9		6/6		5/6
TEAM	0/0	9/9	9/9		6/6		5/6
OPPONENTS	0/0	22/22	11/11		5/6		5/6 6/6

2-Pt Conv: N. Westbrook-Ikhine 1, TM 1-1, OPP 1-2

N. Falk: [506, 276, 316, 456, 296) [336, 416] (446) [536, 356) (276, 536, 346) (266, 276, 386) (-) (366, 366, 486) [386, 51WR, 276] (-) [536] (246, 466) (286, 236) (456) [336) [536) (536) (5276, 386) (276, 386) (276, 386) (276, 386) (276, 386) (276, 386) (286, 236, 286) (416, 286, 236, 296, 296, 296, 396) (296, 496, 396) (296, 496, 396) (296, 496, 396) (296, 496, 396) (296, 496, 236, 286) (448, 206, 316) (236, 276, 536, 546) (286, 276) (286, 386, 276, 516)

SACKS: D. Autry 11.5, H. Landry III 10.5, A. Key 6.0, J. Simmons 5.5, T. Edmunds 2.5, R. McCreary 2.0, A. Al-Shaair 2.0, M. Davidson 1.0, J. Johnson 1.0, T. Tart 1.0, J. Gibbens 1.0, T. Gipson 1.0, TM 45.0, OPP 62.0 FUM/LOST: W. Levis 7/4, R. Tannehill 4/0, E. Garror 2/2, M. Willis 1/1, R. Stonehouse 1/1, K. Philips 1/1, T. Spears 1/0, C. Moore 1/0, TM 18/9, OPP 19/8

* PASSING	ATT	CMP	YDS	CMP%	YDS/ATT	TD	TD%	INT	INT%	LONG	SACK	LOST	RATING
W. Levis	255	149	1,808	58.4	7.1	8	3.1	4	1.6	61t	28	185	84.2
R. Tannehill	204	132	1,448	64.7	7.1	2	1.0	6	2.9	70	30	214	76.6
M. Willis	5	4	74	80.0	14.8	0	0.0	0	0.0	48	4	30	118.8
D. Henry	3	2	14	66.7	4.7	2	66.7	0	0.0	12t	0	0	116.7
TEAM	467	287	3,344	61.5	7.2	12	2.6	10	2.1	70	62	429	82.8
OPPONENTS	528	358	3,901	67.8	7.4	18	3.4	4	8.0	55	45	315	97.6

# LAST MATCHUP VS. TITANS



## 2023 WEEK 11

67,175 ■ EverBank Stadium ■ Nov 19, 2023



Tennessee Titans	0	0	7	7	_	14
Jacksonville Jaguars	7	6	14	7	_	34

			SCORING DRIVES		
TEAM	QTR	TIME	SCORING PLAY	TEN	JAX
Jaguars	1	02:58	C.Ridley 3 yd. pass from T.Lawrence (B.McManus kick) (8-57, 4:43)	0	7
Jaguars	2	02:43	B.McManus 30 yd. Field Goal (11-77, 6:16)	0	10
Jaguars	2	00:14	B.McManus 25 yd. Field Goal (11-65, 1:34)	0	13
Jaguars	3	09:12	T.Lawrence 9 yd. run (B.McManus kick) (9-73, 5:48)	0	20
Jaguars	3	03:22	C.Ridley 20 yd. pass from T.Lawrence (B.McManus kick) (6-80, 3:29)	0	27
Titans	3	00:00	D.Hopkins 43 yd. pass from W.Levis (N.Folk kick) (5-75, 3:22)	7	27
Jaguars	4	07:28	T.Lawrence 5 yd. run (B.McManus kick) (9-36, 5:26)	7	34
Titans	4	04:28	J.Simmons 2 yd. pass from W.Levis (N.Folk kick) (5-75, 3:00)	14	34

JACKSUNVILLE JAGUARS								
PASSING	ATT	СР	YDS	SK/YD	TD	LG	INT	RTG
Trevor Lawrence	32	24	262	1/1	2	34	0	119.5
TOTAL	32	24	262	1/1	2	34	0	119.5
RUSHING		ATT	ΥI	OS	AVG		LG	TD
Travis Etienne Ir		14		52	37		11	Ω

RUSHING	ATT	YDS	AVG	LG	TD
Travis Etienne Jr.	14	52	3.7	11	0
Tank Bigsby	9	21	2.3	6	0
D'Ernest Johnson	7	20	2.9	9	0
Calvin Ridley	1	18	18.0	18	0
Trevor Lawrence	5	17	3.4	9t	2
TOTAL	36	128	3.6	18	2

RECEIVING	NO	YDS	AVG	LG	TD
Calvin Ridley	7	103	14.7	34	2
Evan Engram	4	29	7.3	13	0
Zay Jones	4	20	5.0	8	0
Christian Kirk	3	48	16.0	20	0
Travis Etienne Jr.	3	7	2.3	5	0
Luke Farrell	2	21	10.5	14	0
D'Ernest Johnson	1	34	34.0	34	0
TOTAL	24	262	10.9	34	2

TOP DEFENSE	TOT	S0L0	AST	SCK	YDS	INT
Devin Lloyd	11	5	6	0.0	0.0	0
Montaric Brown	6	4	2	0.0	0.0	0
Foyesade Oluokun	6	1	5	0.5	4.0	0

FIELD GOALS	FGM/FGA	PERCENT	RESULTS
Brandon McManus	2-2	100.0	30G, 25G
TOTAL	2-2	100.0	

TENNESSEE TITANS								
PASSING	ATT	СР	YDS	SK/YD	TD	LG	INT	RTG
Will Levis	17	13	158	2/15	2	49	0	143.8
TOTAL	17	13	158	2/15	2	49	n	143.8

RUSHING	ATT	YDS	AVG	LG	TD
Derrick Henry	10	38	3.8	16	0
Chris Moore	1	38	38.0	38	0
Tyjae Spears	4	14	3.5	5	0
Will Levis	4	2	0.5	4	0
TOTAL	19	92	4.8	38	0

RECEIVING	NO	YDS	AVG	LG	TD
DeAndre Hopkins	4	59	14.8	43t	1
Tyjae Spears	2	12	6.0	6	0
Chris Moore	1	49	49.0	49	0
Kyle Philips	1	10	10.0	10	0
Nick Westbrook-Ikhine	1	7	7.0	7	0
Josh Whyle	1	7	7.0	7	0
Derrick Henry	1	6	6.0	6	0
Chig Okonkwo	1	6	6.0	6	0
Jeffery Simmons	1	2	2.0	2t	1
TOTAL	13	158	12.2	49	2

TOP DEFENSE	TOT	S0L0	AST	SCK	YDS	INT
Monty Rice	8	5	3	0.0	0.0	0
K'Von Wallace	6	6	0	0.0	0.0	0
Harold Landry III	6	4	2	0.0	0.0	0

FIELD GOALS	FGM/FGA	PERCENT	RESULTS
	No Field Goals		

Team Statistics	Titans	Jaguars
First Downs	12	24
3rd-Down Eff. (Made/Att/Pct)	2/7/29%	4/12/33%
4th-Down Eff. (Made/Att/Pct)	1/1/100%	3/4/75%
Total Net Yards	235	389
Total Plays	38	69
Yards Per Play	6.2	5.6
Rushes/Net Yards	19/92	36/128
Net Passing	143	261
Pass Attempts/Completions	17/13	32/24
Had Intercepted	0	0
Sacked/Yards Lost	2/15	1/1
Punts/Average	4/53.5	2/51.5
Penalties/Yards	7/66	4/29
Fumbles/Lost	2/2	0/0
Possession Time	23:34	36:26

BY JAGUARS	DACCING	BY OPPONENT
* Never Has Happened *	PASSING 500 YARDS PASSING	527 yards, Matt Schaub @ Houston, 11/18/12
43 att., Trevor Lawrence vs. Baltimore, 12/17/23	40+ PASS ATTEMPTS	45 att., Joe Flacco @ Cleveland, 12/10/23
50 att., Trevor Lawrence @ Cleveland, 12/10/23	50+ PASS ATTEMPTS	55 att., Derek Carr @ New Orleans, 10/19/23
430 yards, Blake Bortles @ Kansas City, 10/07/18	400 YARDS PASSING	412 yards, Drew Brees @ New Orleans, 12/27/15
364 yards, Trevor Lawrence @ Houston, 11/26/23	300 YARDS PASSING	311 yards, Joe Flacco @ Cleveland, 12/10/23
* Never Has Happened *	SIX TOUCHDOWN PASSES	* Never Has Happened *
* Never Has Happened *	SEVEN TOUCHDOWN PASSES	* Never Has Happened *
5 tds, Blake Bortles @ Tennessee, 12/06/15	FIVE+ TOUCHDOWN PASSES	5 tds, Matt Schaub @ Houston, 11/18/12
5 tds, Blake Bortles: (2, 1, 8, 9, 7) @ Tennessee, 12/06/15	FIVE TOUCHDOWN PASSES	5 tds, Matt Schaub: (9, 1, 1, 5, 48) @ Houston, 11/18/12
4 tds, Trevor Lawrence: (5, 59, 10, 3) vs. Dallas, 12/18/22	FOUR TOUCHDOWN PASSES	4 tds, Patrick Mahomes: (6, 18, 13, 7) @ Kansas City, 11/13/22
3 tds, Trevor Lawrence: (10, 19, 2) @ Cleveland, 12/10/23	THREE TOUCHDOWN PASSES	3 tds, Joe Flacco: (34, 30, 41) @ Cleveland, 12/10/23
* Never Has Happened *	FOUR OR MORE INTERCEPTION GAME	* Never Has Happened *
* Never Has Happened *	THREE INTERCEPTION GAME	3 ints, Samari Rolle @ Tennessee, 12/26/99
2 ints, Rayshawn Jenkins vs. Dallas, 12/18/22	TWO INTERCEPTION GAME	2 ints, Martin Emerson Jr. @ Cleveland, 12/10/23
* Never Has Happened *	SEVEN+ INTERCEPTIONS THROWN	* Never Has Happened *
* Never Has Happened *	SIX INTERCEPTIONS THROWN	* Never Has Happened *
* Never Has Happened *	FIVE INTERCEPTIONS THROWN	5 ints, Ben Roethlisberger @ Pittsburgh, 10/08/17
4 ints, Trevor Lawrence @ Tennessee, 12/12/21	FOUR INTERCEPTIONS THROWN	4 ints, Jon Kitna @ Dallas, 10/31/10
3 ints, Trevor Lawrence @ Cleveland, 12/10/23	THREE INTERCEPTIONS THROWN	3 ints, Gardner Minshew II vs. Indianapolis, 10/15/23
2 ints, Trevor Lawrence @ Tampa Bay, 12/24/23	TWO INTERCEPTIONS THROWN	2 ints, Mitch Trubisky @ Pittsburgh, 10/29/23
* Never Has Happened *	RUSHING 300 YARDS RUSHING	* Never Has Happened *
225 yards, Leonard Fournette @ Denver, 09/29/19	200+ YARDS RUSHING	253 yards, Jonathan Taylor @ Indianapolis, 01/03/21
225 yards, Leonard Fournette @ Denver, 09/29/19	200 YARDS RUSHING	253 yards, Jonathan Taylor @ Indianapolis, 01/03/21
156 yards, Travis Etienne Jr. vs. Denver, 10/30/22	150-199 YARDS RUSHING	151 yards, Joe Mixon @ Cincinnati, 10/04/20
102 yards, Travis Etienne Jr. vs. Carolina, 12/31/23	100 YARDS RUSHING	105 yards, Bijan Robinson vs. Atlanta, 10/01/23
102 yards, Travis Etienne Jr. vs. Carolina, 12/31/23	100-149 YARDS RUSHING	105 yards, Bijan Robinson vs. Atlanta, 10/01/23
109 yards/101 yards, Rashad Jennings/Maurice Jones- Drew vs. Oakland, 12/12/10	TWO 100-YARD RUSHERS	110 yards/107 yards, Saquon Barkley/Daniel Jones vs. N.Y. Giants, 10/23/22
* Never Has Happened *	FIVE TOUCHDOWNS RUSHING	* Never Has Happened *
* Never Has Happened *	FOUR TOUCHDOWNS RUSHING	4 tds, Derrick Henry: (3, 99, 16, 54) @ Tennessee, 12/06/18
3 tds, Maurice Jones-Drew: (4, 1, 3) vs. St. Louis, 10/18/09	THREE TOUCHDOWNS RUSHING	3 tds, Derrick Henry: (1, 9, 10) vs. Tennessee, 10/10/21
2 tds, Travis Etienne Jr.: (62, 1) vs. Carolina, 12/31/23	TWO TOUCHDOWNS RUSHING	2 tds, Joe Mixon: (6, 2) vs. Cincinnati, 12/04/23
* Never Has Happened *	TWO PLAYERS WITH TWO TD RUSHING	Rhamondre Stevenson: (1, 6)/Damien Harris: (2, 7) @ New England, 01/02/22
JaMycal Hasty: (5)/Snoop Conner: (3)/Travis Etienne Jr.: (62) @ Houston, 01/01/23	THREE PLAYERS WITH ONE TD RUSHING	David Montgomery: (6)/Artavis Pierce: (3)/Mitchell Trubisky: (6) vs. Chicago, 12/27/20
156 yards, Travis Etienne Jr. vs. Denver, 10/30/22	150 YARDS RUSHING	253 yards, Jonathan Taylor @ Indianapolis, 01/03/21
30 att., Maurice Jones-Drew vs. Baltimore, 10/24/11	30+ RUSHING ATTEMPTS	30 att., Derrick Henry vs. Tennessee, 01/07/23
56 yards, Travis Etienne Jr. @ Houston, 11/26/23	50-74 YARD RUSHING	73 yards/58 yards, Keaton Mitchell/Gus Edwards vs. Baltimore, 12/17/23
102 yards, Travis Etienne Jr. vs. Carolina, 12/31/23	75+ YARD RUSHING	97 yards, Lamar Jackson vs. Baltimore, 12/17/23
30 att., Maurice Jones-Drew vs. Baltimore, 10/24/11	30-39 RUSHING ATTEMPTS	30 att., Derrick Henry vs. Tennessee, 01/07/23
* Never Has Happened *	40+ RUSHING ATTEMPTS	* Never Has Happened *
* Never Has Happened *	400 YARDS RUSHING (TEAM)	* Never Has Happened *
375 yards vs. Indianapolis, 12/10/06	300 YARDS RUSHING (TEAM)	305 yards @ Tennessee, 11/01/09
243 yards @ Indianapolis, 10/16/22	200 YARDS RUSHING (TEAM)	251 yards vs. Baltimore, 12/17/23
243 yards @ Indianapolis, 10/16/22	200-299 YARDS RUSHING (TEAM)	251 yards vs. Baltimore, 12/17/23



243 yards @ Indianapolis, 10/16/22	200+ YARDS RUSHING (TEAM)	251 yards vs. Baltimore, 12/17/23
375 yards vs. Indianapolis, 12/10/06	300+ YARDS RUSHING (TEAM)  RECEIVING	305 yards @ Tennessee, 11/01/09
130 yards/109 yards, Dede Westbrook/Donte Moncrief vs. N.Y. Jets, 09/30/18	TWO 100-YARD RECEIVERS	121 yards/100 yards, Stefon Diggs/Gabe Davis @ Buffalo, 10/08/23
236 yards, Justin Blackmon @ Houston, 11/18/12	200 YARDS RECEIVING	261 yards, Josh Gordon @ Cleveland, 12/01/13
103 yards, Calvin Ridley vs. Tennessee, 11/19/23	100 YARDS RECEIVING	149 yards, Ja'Marr Chase vs. Cincinnati, 12/04/23
* Never Has Happened *	FOUR TOUCHDOWN RECEPTIONS	* Never Has Happened *
* Never Has Happened *	FIVE TOUCHDOWN RECEPTIONS	* Never Has Happened *
3 tds, Zay Jones: (5, 59, 3) vs. Dallas, 12/18/22	THREE TOUCHDOWN RECEPTIONS	3 tds, Sammy Watkins: (68, 49, 3) vs. Kansas City, 09/08/19
2 tds, Calvin Ridley: (18, 1) @ Tampa Bay, 12/24/23	TWO TOUCHDOWN RECEPTIONS	2 tds, Mike Evans: (3, 22) @ Tampa Bay, 12/24/23
* Never Has Happened *	TWO PLAYERS WITH TWO TD RECEPTIONS	Sidney Rice: (11, 23)/Zach Miller: (1, 4) @ Seattle, 09/22/13
162 yards, Evan Engram @ Tennessee, 12/11/22	150 YARDS RECEIVING	159 yards, Courtland Sutton vs. Denver, 09/19/21
10 , Evan Engram @ Tampa Bay, 12/24/23	10 OR MORE RECEPTIONS	11 , Ja'Marr Chase vs. Cincinnati, 12/04/23
103 yards, Calvin Ridley vs. Tennessee, 11/19/23	100-149 YARDS RECEIVING	149 yards, Ja'Marr Chase vs. Cincinnati, 12/04/23
162 yards, Evan Engram @ Tennessee, 12/11/22	150-199 YARDS RECEIVING	159 yards, Courtland Sutton vs. Denver, 09/19/21
236 yards, Justin Blackmon @ Houston, 11/18/12	200-299 YARDS RECEIVING	261 yards, Josh Gordon @ Cleveland, 12/01/13
* Never Has Happened *	300+ YARDS RECEIVING	* Never Has Happened *
136 yards/315 yards, Travis Etienne Jr./Trevor	COMBINED YARDS	120 yards/305 yards, Dalvin Cook/Kirk Cousins @
Lawrence @ Buffalo, 10/08/23	100-YARD RUSHER AND 300-YARD PASSER	Minnesota, 12/06/20
122 yards/315 yards, Calvin Ridley/Trevor Lawrence @ Buffalo, 10/08/23	100-YARD RECEIVER AND 300-YARD PASSER	149 yards/354 yards, Ja'Marr Chase/Jake Browning vs. Cincinnati, 12/04/23
136 yards/122 yards, Travis Etienne Jr./Calvin Ridley @ Buffalo, 10/08/23	100-YARD RUSHER AND 100-YARD RECEIVER	121 yards/129 yards, Sony Michel/Cooper Kupp @ L.A. Rams, 12/05/21
136 yards/315 yards/122 yards, Travis Etienne Jr./Trevor Lawrence Calvin Ridley @ Buffalo, 10/08/23	100-YARD RUSHER, 300-YARD PASSER, 100-YARD RECEIVER	120 yards/305 yards/121 yards, Dalvin Cook/Kirk Cousins Justin Jefferson @ Minnesota, 12/06/20
133 yards/120/101 yards, Maurice Jones-Drew/Mike Sims-Walker/Torry Holt vs. St. Louis, 10/18/09	100-YARD RUSHER/TWO 100-YARD RECEIVERS	* Never Has Happened *
130/109 yards/388 yards, Dede Westbrook/Donte Moncrief/Blake Bortles vs. N.Y. Jets, 09/30/18	TWO 100-YARD RECEIVERS/300-YARD PASSER	121/100 yards/359 yards, Stefon Diggs/Gabe Davis/Josh Allen @ Buffalo, 10/08/23
	DEFENSE	
24 yards, Foyesade Oluokun @ New Orleans, 10/19/23	INTERCEPTED PASS RETURNED FOR A TOUCHDOWN	29 yards, Byron Murphy Jr. vs. Arizona, 09/26/21
37 yards, Josh Allen vs. Tennessee, 01/07/23	FUMBLE RETURNED FOR A TOUCHDOWN	26 yards, DeForest Buckner @ Indianapolis, 09/10/23
Leon Jacobs @ Tennessee, 12/06/18	SAFETY SCORED	Matthew Judon @ Baltimore, 12/20/20
vs. Carolina, 12/31/23	SHUTOUT	@ Tennessee, 12/12/21
* Never Has Happened *	FIVE+ SACK GAME	* Never Has Happened *
* Never Has Happened *	SIX+ SACK GAME	* Never Has Happened *
* Never Has Happened *	FIVE SACK GAME	* Never Has Happened *
4.0 sk, Calais Campbell @ Houston, 09/10/17	FOUR SACK GAME	4.0 sk, Ryan Kerrigan @ Washington, 09/14/14
3.0 sk, Josh Allen vs. Carolina, 12/31/23	THREE SACK GAME	3.0 sk, Denico Autry vs. Indianapolis, 12/02/18
2.0 sk, Travon Walker vs. Carolina, 12/31/23	TWO SACK GAME	2.0 sk/2.0 sk, Leonard Floyd/A.J. Epenesa @ Buffalo, 10/08/23
* Never Has Happened *	TWO INTERCEPTIONS BY TEAMMATES	Terrell Edmunds: (4,7)/Minkah Fitzpatrick: (37,0) vs. Pittsburgh, 11/22/20
2 fr, Telvin Smith Sr. @ Indianapolis, 11/23/14	TWO OPPONENT FUMBLE RECOVERIES	2 fr, Haason Reddick @ Philadelphia, 10/02/22
72t yards, Rashean Mathis vs. Pittsburgh, 10/05/08	70+ YARD INTERCEPTION RETURN	84 yards, Kemal Ishmael vs. Atlanta, 12/20/15
2 ints, Rayshawn Jenkins vs. Dallas, 12/18/22	TWO INTERCEPTIONS	2 ints, Martin Emerson Jr. @ Cleveland, 12/10/23
* Never Has Happened *	THREE INTERCEPTIONS	3 ints, Samari Rolle @ Tennessee, 12/26/99
* Never Has Happened *	FOUR INTERCEPTIONS	* Never Has Happened *
19 yards vs. Tennessee, 01/07/23	LESS THAN 25 RUSHING YARDS	14 yards @ Detroit, 11/20/16
37 yards @ Tampa Bay, 12/24/23	LESS THAN 50 RUSHING YARDS	44 yards vs. Indianapolis, 10/15/23
57 yards vs. Carolina, 12/31/23	LESS THAN 100 RUSHING YARDS	37 yards @ Tampa Bay, 12/24/23



20 yards vs. Washington, 12/16/18	LESS THAN 50 NET PASSING YARDS	45 yards vs. N.Y. Jets, 10/08/06
89 yards @ Houston, 12/30/18	LESS THAN 100 NET PASSING YARDS	67 yards vs. Carolina, 12/31/23
148 yards vs. Indianapolis, 10/15/23	LESS THAN 150 NET PASSING YARDS	67 yards vs. Carolina, 12/31/23
124 yards vs. Carolina, 12/31/23	LESS THAN 150 YARDS NET OFFENSE	119 yards @ Houston, 12/30/18
124 yards vs. Carolina, 12/31/23	LESS THAN 200 YARDS NET OFFENSE	192 yards @ Tennessee, 12/12/21
124 yards vs. Carolina, 12/31/23	LESS THAN 300 YARDS NET OFFENSE	293 yards @ Cleveland, 12/10/23
4 to @ Tampa Bay, 12/24/23	FORCED FOUR TURNOVERS	4 to vs. Indianapolis, 10/15/23
5 to @ Philadelphia, 10/02/22	FORCED FIVE+ TURNOVERS	5 to @ Cleveland, 11/19/17
4 to @ Tampa Bay, 12/24/23	AT LEAST ONE TURNOVER	1 to vs. Carolina, 12/31/23
3 to @ Cleveland, 12/10/23	FORCED THREE+ TURNOVERS	4 to @ Tampa Bay, 12/24/23
102 yards, Jamal Agnew vs. Denver, 09/19/21	SPECIAL TEAMS  KICKOFF RETURNED FOR A TOUCHDOWN	85 yards, Andrew Beck vs. Houston, 09/24/23
91 yards, Keelan Cole Sr. @ Green Bay, 11/15/20	PUNT RETURNED FOR A TOUCHDOWN	55 yards, Andre Roberts @ Detroit, 11/20/16
* Never Has Happened *	BLOCKED FIELD GOAL RETURNED FOR A TOUCHDOWN	Calais Campbell vs. Arizona, 09/20/09
Daniel Thomas @ L.A. Chargers, 10/25/20	BLOCKED PUNT RETURNED FOR A TOUCHDOWN	Zaire Franklin @ Indianapolis, 11/14/21
53 yards, Brandon McManus @ Houston, 11/26/23	MADE FIELD GOAL OF 50 YARDS OR LONGER	51 yards, Chase McLaughlin @ Tampa Bay, 12/24/23
51 yards, Brandon McManus vs. Houston, 09/24/23	BLOCKED FIELD GOAL	56 yards, Joey Slye @ Carolina, 10/06/19
Logan Cooke @ Indianapolis, 11/14/21	BLOCKED PUNT	Ty Long @ L.A. Chargers, 10/25/20
Matthew Wright @ Indianapolis, 11/14/21	MISSED POINT AFTER TOUCHDOWN ATTEMPT	Harrison Butker @ Kansas City, 11/13/22
Nick Folk [Adam Gotsis blocked] @ New England,		Riley Patterson [Nick McCloud blocked] vs. N.Y. Giants,
01/02/22	POINT AFTER TOUCHDOWN ATTEMPT BLOCKED	10/23/22
Riley Patterson @ Kansas City, 11/13/22	SUCCESSFUL ONSIDE KICK	Quintin Demps vs. Houston, 11/27/11
5 fg, Josh Scobee: (49, 49, 34, 40, 46) @ Buffalo, 10/10/10	FIVE FIELD GOALS	6 fg, Jeff Reed: (25, 29, 30, 46, 33, 50) vs. Pittsburgh, 12/01/02
* Never Has Happened *	SIX FIELD GOALS	6 fg, Jeff Reed: (25, 29, 30, 46, 33, 50) vs. Pittsburgh, 12/01/02
53 yards, Brandon McManus @ Houston, 11/26/23	50-59 YARD FIELD GOAL	51 yards, Chase McLaughlin @ Tampa Bay, 12/24/23
4 fg, Brandon McManus: (35, 26, 24, 34) vs. Carolina, 12/31/23	FOUR FIELD GOALS	4 fg, Michael Badgley: (45, 47, 38, 44) @ Detroit, 12/04/22
* Never Has Happened *	60+ YARD FIELD GOAL	* Never Has Happened *
3 fg, Brandon McManus: (40, 48, 53) @ Houston, 11/26/23	THREE FIELD GOALS	3 fg, Chase McLaughlin: $(24, 31, 51)$ @ Tampa Bay, $12/24/23$
63t yards, Jaydon Mickens vs. Cincinnati, 11/05/17	50-69 YARD PUNT RETURN	55t yards, Andre Roberts @ Detroit, 11/20/16
74t yards, Dede Westbrook vs. Washington, 12/16/18	70-89 YARD PUNT RETURN	81t yards, Darius Reynaud @ Tennessee, 12/30/12
65 yds, Logan Cooke @ Tampa Bay, 12/24/23	60-69 YARD PUNT	62 yds, Lou Hedley @ New Orleans, 10/19/23
91t yards, Keelan Cole Sr. @ Green Bay, 11/15/20	90+ YARD PUNT RETURN	* Never Has Happened *
70 yds, Logan Cooke vs. Baltimore, 11/27/22	70+ YARD PUNT	72 yds, Corey Bojorquez @ Cleveland, 12/10/23
53 yards, Jamal Agnew vs. Indianapolis, 10/15/23	50-69 YARD KICKOFF RETURN	65 yards, Brandon Powell @ L.A. Rams, 12/05/21
11 punts, Bryan Anger vs. Kansas City, 09/08/13	PUNTED 10+ TIMES	11 punts, Shane Lechler vs. Houston, 12/17/17
* Never Has Happened *	70-89 YARD KICKOFF RETURN	85t yards, Andrew Beck vs. Houston, 09/24/23
102t yards, Jamal Agnew vs. Denver, 09/19/21	90+ YARD KICKOFF RETURN	102t yards, Braxton Berrios @ N.Y. Jets, 12/26/21
	TEAM/MISCELLANEOUS	
503 yards vs. Dallas, 12/18/22	500 TOTAL YARDS OF OFFENSE	505 yards @ Cincinnati, 10/04/20
445 yards @ Houston, 11/26/23	400 TOTAL YARDS OF OFFENSE	491 yards vs. Cincinnati, 12/04/23
vs. Indianapolis, 12/13/15	TOUCHDOWN ON OFFENSE, DEFENSE AND SPECIAL  TEAMS	@ Detroit, 11/20/16
Trevor Lawrence @ Houston, 11/26/23	MADE TWO-POINT CONVERSION	Derek Carr @ New Orleans, 10/19/23
C.J. Beathard/Trevor Lawrence @ Tampa Bay, 12/24/23	FAILED TWO-POINT CONVERSION	Josh Allen @ Buffalo, 10/08/23
vs. Indianapolis, 12/13/15	50 POINTS	@ New England, 01/02/22
vs. Dallas, 12/18/22	40 POINTS	@ Detroit, 12/04/22
vs. Dallas, 12/18/22	OVERTIME WIN	vs. Cincinnati, 12/04/23
vs. Cincinnati, 12/04/23	OVERTIME LOSS	vs. Dallas, 12/18/22
13. Omeninga, 12/07/20	OVERTIME LOSS	vs. Dallas, 12/10/22



* Never Has Happened *	OVERTIME TIE	* Never Has Happened *
vs. Philadelphia, 10/12/97	20 FIRST-QUARTER POINTS	@ Cincinnati, 11/23/97
vs. Indianapolis, 10/15/23	20 SECOND-QUARTER POINTS	@ Philadelphia, 10/02/22
vs. Seattle, 12/10/17	20 THIRD-QUARTER POINTS	vs. Chicago, 12/27/20
vs. Indianapolis, 12/13/15	20 FOURTH-QUARTER POINTS	@ San Francisco, 12/24/17
vs. Carolina, 12/31/23	SHUTOUT AT HOME	vs. Houston, 12/26/04
@ Indianapolis, 10/22/17	SHUTOUT ON THE ROAD	@ Tennessee, 12/12/21
vs. Dallas, 12/18/22	OVERTIME WIN AT HOME	vs. Cincinnati, 12/04/23
@ Pittsburgh, 10/16/05	OVERTIME WIN ON THE ROAD	@ Minnesota, 12/06/20
13 pen vs. N.Y. Giants, 10/23/22	10 PENALTIES	11 pen @ Buffalo, 10/08/23
3 td @ Buffalo, 10/08/23	THREE TOTAL TOUCHDOWNS	3 td @ Tampa Bay, 12/24/23
0 to vs. Carolina, 12/31/23	NO TURNOVERS	0 to @ Tampa Bay, 12/24/23
4 td @ Cleveland, 12/10/23	FOUR TOTAL TOUCHDOWNS	4 td @ Cleveland, 12/10/23
40:14 TOP vs. Cincinnati, 11/05/17	OVER 40:00 TIME OF POSSESSION (NON-OT)	43:17 TOP vs. Houston, 09/16/12
@ New Orleans, 10/19/23	NO SACKS/NO INTERCEPTIONS ALLOWED	vs. Houston, 09/24/23
(7, 10, 7, 7 Points) @ New Orleans, 10/19/23	SCORE TOUCHDOWN IN EACH QUARTER	(7, 7, 7, 10 Points) @ Cleveland, 12/10/23
31 (first half) vs. Houston, 12/17/17	30 ONE-HALF POINTS	35 (second half) @ Tennessee, 11/24/19
vs. Carolina, 12/31/23	WON GAME BY 20+ POINTS	vs. San Francisco, 11/12/23

# ALPHABETICAL ROSTER

NO.	NAME	POS	HT	WT	DOB	EXP	COLLEGE	HOMETOWN	HOW ACQ
56	Abdullah, Yasir	OLB WR	6-1 5-10	240 190	4/12/2000 4/3/1995	R	Louisville Con Diogo	Miramar, Fla.	D5-'23
39 41	Agnew, Jamal Allen, Josh	OLB	5-10 6-5	255	7/13/1997	7 5	San Diego Kentucky	San Diego, Calif. Montclair, N.J.	UFA (DET)-'21 D1-'19
19	Barkley, Matt	QB	6-2	234	9/8/1990	10	USC	Santa Ana, Calif.	FA-'23
3	Beathard, C.J.	QB	6-2	215	11/16/1993	7	lowa	Franklin, Tenn.	UFA (S.F.)-'21
4	Bigsby, Tank	RB DT	5-11	215	8/30/2002	R	Auburn	LaGrange, Ga.	D3-'23
90 30	Blackson, Angelo Brown, Montaric	CB	6-4 6-0	319 190	11/14/1992 8/24/1999	6 2	Auburn Arkansas	Bear, Del. Ashdown, Ark.	FA-'23 D7-'22
32	Campbell, Tyson	CB	6-1	195	3/17/2000	3	Georgia	Miramar, Fla.	D2-'21
45	Chaisson, K'Lavon	OLB	6-3	245	7/25/1999	4	LSU	Houston, Texas	D1-'20
5	Cisco, Andre	S	6-0	210	3/23/2000	3	Syracuse	Queens, N.Y.	D3-'21
76 9	Cleveland, Ezra Cooke, Logan	OL P	6-6 6-5	312 230	5/8/1998 7/28/1995	4 6	Boise State Mississippi State	Spanaway, Wash. Darbun, Miss.	T (MIN)-'23 D7b-'18
14	Cooks, Elijah	WR	6-4	215	10/13/1998	R	San Jose State	Atascadero, Calif.	FA-'23
17	Engram, Evan	TE	6-3	240	9/2/1994	7	Mississippi	Powder Springs, Ga.	UFA (NYG)-'22
1	Etienne Jr., Travis	RB	5-10	215	1/26/1999	3	Clemson	Jennings, La.	D1-'21
89 94	Farrell, Luke Fatukasi, Folorunso	TE DL	6-5 6-4	250 318	10/14/1997 3/4/1995	3 6	Ohio State Connecticut	Perry, Ohio Far Rockaway, N.Y.	D5-'21 UFA (NYJ)-'22
74 79	Fortner, Luke	OL.	6-4	307	5/15/1998	2	Kentucky	Sylvania, Ohio	D3-'22
96	Gotsis, Adam	DL	6-4	290	9/23/1992	8	Georgia Tech	Melbourne, Australia	FA-'21
52	Hamilton, DaVon	DT	6-4	335	2/1/1997	4	Ohio State	Pickerington, Ohio	D3-'20
73	Hance, Blake	OL	6-5	310	1/11/1996	3 R	Northwestern	Jacksonville, Ill.	FA-'23
77 37	Harrison, Anton Herndon, Tre	OL CB	6-4 5-11	315 190	2/2/2002 3/5/1996	к 6	Oklahoma Vanderbilt	Washington, D.C. Chattanooga, Tenn.	D1-'23 FA-'18
2	Jenkins, Rayshawn	S	6-1	200	1/25/1994	7	Miami (Fla.)	St. Petersburg, Fla.	UFA (LAC)-'21
26	Johnson, Antonio	S	6-2	198	10/29/2001	R	Texas A&M	East St. Louis, Ill.	D5-'23
57	Johnson, Caleb	LB	6-2	220	7/28/1998	3	Houston Baptist	Point Loma, Calif.	W (CHI)-'22
25 15	Johnson, D'Ernest Jones, Tim	RB WR	5-10 6-1	208 200	2/27/1996 5/15/1998	5 2	South Florida Southern Mississippi	Immokalee, Fla. Biloxi, Miss.	UFA (CLE) - '23 FA-'21
7	Jones, Tim Jones, Zay	WR	6-1 6-2	200	3/30/1995	7	East Carolina	Austin, Texas	UFA (L.V.)-'22
34	Junior, Gregory	CB	6-0	190	6/21/1999	2	Ouachita Baptist	Crossett, Ark.	D6-'22
93	Lacy, Tyler	DL	6-4	279	11/10/1999	R	Oklahoma State	Sachse, Texas	D4-'23
16	Lawrence, Trevor	QB	6-6	220	10/6/1999	3	Clemson	Cartersville, Ga.	D1-'21
99 72	Ledbetter, Jeremiah Little, Walker	DL OL	6-3 6-7	299 325	5/29/1994 4/1/1999	6 3	Arkansas Stanford	Gainesville, Ga. Houston, Texas	FA-'21 D2-'21
33	Lloyd, Devin	LB	6-3	235	9/30/1998	2	Utah	Chula Vista. Calif.	D1-'22
46	Matiscik, Ross	LS	6-0	240	9/13/1996	4	Baylor	McKinney, Texas	FA-'20
10	McManus, Brandon	K	6-3	201	7/25/1991	10	Temple	Lansdale, Pa.	FA-'23
48 23	Muma, Chad Oluokun, Foyesade	LB LB	6-3 6-2	239 230	8/18/1999 8/2/1995	2 6	Wyoming Yale	Lone Tree, Colo. St. Louis, Mo.	D3-'22 UFA (ATL)-'22
50	Quarterman, Shaquille	LB	6-0	240	10/28/1997	4	Miami (Fla.)	Orange Park, Fla.	D4-'20
0	Ridley, Calvin	WR	6-1	190	12/20/1994	5	Alabama	Fort Lauderdale, Fla.	T (ATL)-'22
95	Robertson-Harris, Roy	DL	6-5	290	7/23/1993	7	Texas-El Paso	Oakland, Calif.	UFA (CHI)-'21
74	Robinson, Cam	OL	6-6	335	10/9/1995	7 9	Alabama	West Monroe, La.	D2-'17
68 69	Scherff, Brandon Shatley, Tyler	OL OL	6-5 6-3	315 305	12/26/1991 5/5/1991	10	Iowa Clemson	Denison, Iowa Icard, N.C.	UFA (WAS)-'22 FA-'14
91	Smoot, Dawuane	OLB	6-3	275	3/2/1995	7	Illinois	Groveport, Ohio	FA-'23
85	Strange, Brenton	TE	6-4	253	12/27/2000	R	Penn State	Parkersburg, W. Va.	D2-'23
70	Van Lanen, Cole	OL	6-5	312	4/23/1998	3	Wisconsin	Green Bay, Wis.	T (G.B.)-'22
44 11	Walker, Travon Washington, Parker	OLB WR	6-5 5-10	272 204	12/18/2000 3/21/2002	2 R	Georgia Penn State	Thomaston, Ga. Sugarland, Texas	D1-'22 D6-'23
31	Williams, Darious	CB	5-9	187	3/15/1993	6	Alabama-Birmingham	Jacksonville, Fla.	UFA (LAR)-'22
42	Wingard, Andrew	S	6-0	200	12/5/1996	5	Wyoming	Arvada, Colo.	FA-'19
Practice	Squad (17)						•		
67	Brewer, Chandler	0L	6-6	320	6/12/1997	4	Middle Tennessee State	Florence, AL	FA- '23
29	Campbell, Tevaughn	CB	6-0	200	6/14/1993	5	Regina	Toronto, Canada	PS (L.V.)-'22
54 24	Coleman, D.J.	DE RR	6-5 5-10	263 222	9/22/1998 8/1/2000	R 2	Missouri Mississippi	Atlanta, Ga.	FA-23 D5-'22
24 47	Conner, Snoop Dixon, De'Shaan	RB DL	5-10 6-4	247	8/1/2000 12/16/1998	2	Mississippi Norfolk State	Hattiesburg, Miss. Chesapeake, Va.	D5-'22 FA-'23
40	Hallett II, Erick	CB	5-11	190	4/24/2000	R	Pittsburgh	Cypress, Texas	D6-'23
83	Harris, Jacob	WR	6-5	211	4/16/1997	3	Central Florida	Palm Harbor, Fla.	FA-'23
55	Jackson, Dequan	LB	6-1 6-5	225	10/7/1999	R 5	Colorado State	Jacksonville, Fla.	FA-'23 FA-'23
64 27	Murray, Jimmy Oruwariye, Amani	OL CB	6-5 6-2	318 200	5/5/1995 2/9/1996	5 5	Holy Cross Penn State	Evanston, IL Tampa, Fla.	FA- 23 FA- 23
92	Otomewo, Esezi	DL	6-5	282	3/9/1999	2	Minnesota	Indianapolis, Ind.	FA'-23
35	Oyelola, Ayo	S	5-11	213	10/19/1998	R	University of Nottingham	Essex, England	FA-'23
87	Pederson, Josh	TE	6-5	235	9/22/1997	1	Lousiana-Monroe	Overland Park, Kan.	FA-'23
12 78	Perry, E.J. Sutherland, Keaton	QB OL	6-2 6-5	210 316	1/1/1998 2/12/1997	1 4	Brown Texas A&M	Andover, Mass. Flower Mound. Texas	FA-'23 FA-'23
78 60	Williams. Darryl	OL OL	6-3	304	6/10/1997	4	Mississippi State	Bessemer, Ala.	FA-'23 FA-'23
18	Williams, Seth	WR	6-3	211	4/10/2000	3	Auburn	Cottondale, Ala.	FA-'23
Injured R	teserve (5)						•		
75	Hodges, Cooper	0L	6-4	305	7/13/2000	R	Appalachian State	Glen St. Mary's, Fla.	D7-'23
13	Kirk, Christian	WR	5-11	200	11/16/1996	6	Texas A&M	Scottsdale, Ariz.	UFA (ARZ)-'22
51	Miller, Ventrell	LB	6-0	232	1/15/1999	R	Florida	Lakeland, Fla.	D4-'23
83 20	Moore, Jaylon Thomas, Daniel	WR S	5-11 5-10	198 215	7/1/1997 7/1/1998	4 4	Tennessee-Martin Auburn	Memphis, TN Montgomery, Ala.	FA-'22 D5a-'20
Injured R	Reserve - Designated For Return (1)  Braswell, Christian	СВ	5-11	185	9/27/1999	R	Rutgers	Washington, D.C.	D6-'23
	Squad Injured (1)			. 30	-,,,	••	•		
97	Mondeaux, Henry	DL	6-4	280	9/19/1995	5	Oregon	Portland, OR	UFA (NYG)-'23
Roster E	xemption (1) Claybrooks, Chris	СВ	5-9	180	7/17/1997	4	Memphis	Nashville, Tenn.	D7-'20



# **NUMERICAL ROSTER**

NO.	NAME	POS	HT	WT	DOB	AGE	EXP	COLLEGE	HOMETOWN	HOW ACQ
0	Ridley, Calvin	WR	6-1	190	12/20/94	29	5	Alabama	Fort Lauderdale, Fla.	T (ATL)-'22
1	Etienne Jr., Travis	RB	5-10	215	1/26/99	24	3	Clemson	Jennings, La.	D1-'21
2	Jenkins, Rayshawn Beathard, C.J.	S QB	6-1 6-2	200 215	1/25/94 11/16/93	29 30	7 7	Miami (Fla.) Iowa	St. Petersburg, Fla. Franklin, Tenn.	UFA (LAC)-'21 UFA (S.F.)-'21
4	Bigsby, Tank	RB	5-11	215	8/30/02	21	, R	Auburn	LaGrange, Ga.	D3-'23
5	Cisco, Andre	S	6-0	210	3/23/00	23	3	Syracuse	Queens, N.Y.	D3-'21
7	Jones, Zay	WR	6-2	200	3/30/95	28	7	East Carolina	Austin, Texas	UFA (L.V.)-'22
9	Cooke, Logan	Р	6-5	230	7/28/95	28	6	Mississippi State	Darbun, Miss.	D7b-'18
10	McManus, Brandon	K	6-3	201	7/25/91	32	10	Temple	Lansdale, Pa.	FA-'23
11	Washington, Parker	WR	5-10	204	3/21/02	21	R	Penn State	Sugarland, Texas	D6-'23
14	Cooks, Elijah	WR			Atascadero, Calif.	FA-'23				
15 16	Jones, Tim Lawrence, Trevor	WR QB	6-1 6-6	200 220	5/15/98 10/6/99	25 24	2	Southern Mississippi Clemson	Biloxi, Miss. Cartersville, Ga.	FA-'21 D1-'21
17	Engram, Evan	TE	6-3	240	9/2/94	29	7	Mississippi	Powder Springs, Ga.	UFA (NYG)-'22
19	Barkley, Matt	QB	6-2	234	9/8/90	33	10	USC	Santa Ana, Calif.	FA-'23
23	Oluokun, Foyesade	LB	6-2	230	8/2/95	28	6	Yale	St. Louis, Mo.	UFA (ATL)-'22
25	Johnson, D'Ernest	RB	5-10	208	2/27/96	27	5	South Florida	Immokalee, Fla.	UFA (CLE) - '23
26	Johnson, Antonio	S	6-2	198	10/29/01	22	R	Texas A&M	East St. Louis, Ill.	D5-'23
30	Brown, Montaric	CB	6-0	190	8/24/99	24	2	Arkansas	Ashdown, Ark.	D7-'22
31	Williams, Darious	CB	5-9	187	3/15/93	30	6	Alabama-Birmingham	Jacksonville, Fla.	UFA (LAR)-'22
32 33	Campbell, Tyson	CB LB	6-1 6-3	195 235	3/17/00 9/30/98	23 25	3 2	Georgia Utah	Miramar, Fla. Chula Vista, Calif.	D2-'21
34	Lloyd, Devin Junior, Gregory	CB	6-0	190	6/21/99	25 24	2	Ouachita Baptist	Crossett, Ark.	D1-'22 D6-'22
37	Herndon, Tre	CB	5-11	190	3/5/96	27	6	Vanderbilt	Chattanooga, Tenn.	FA-'18
39	Agnew, Jamal	WR	5-10	190	4/3/95	28	7	San Diego	San Diego, Calif.	UFA (DET)-'21
41	Allen, Josh	OLB	6-5	255	7/13/97	26	5	Kentucky	Montclair, N.J.	D1-'19
42	Wingard, Andrew	S	6-0	200	12/5/96	27	5	Wyoming	Arvada, Colo.	FA-'19
44	Walker, Travon	OLB	6-5	272	12/18/00	23	2	Georgia	Thomaston, Ga.	D1-'22
45	Chaisson, K'Lavon	OLB	6-3	245	7/25/99	24	4	LSU	Houston, Texas	D1-'20
46	Matiscik, Ross	LS	6-0	240	9/13/96	27	4	Baylor	McKinney, Texas	FA-'20
48	Muma, Chad	LB	6-3	239	8/18/99	24	2	Wyoming	Lone Tree, Colo.	D3-'22
50 52	Quarterman, Shaquille Hamilton, DaVon	LB DT	6-0 6-4	240 335	10/28/97 2/1/97	26 26	4 4	Miami (Fla.) Ohio State	Orange Park, Fla. Pickerington, Ohio	D4-'20 D3-'20
56	Abdullah, Yasir	OLB	6-4 6-1	240	4/12/00	23	R R	Louisville	Miramar, Fla.	D5-'23
57	Johnson, Caleb	LB	6-2	220	7/28/98	25	3	Houston Baptist	Point Loma, Calif.	W (CHI)-'22
68	Scherff, Brandon	OL	6-5	315	12/26/91	32	9	Iowa	Denison, Iowa	UFA (WAS)-'22
69	Shatley, Tyler	OL	6-3	305	5/5/91	32	10	Clemson	Icard, N.C.	FA-'14
70	Van Lanen, Cole	OL	6-5	312	4/23/98	25	3	Wisconsin	Green Bay, Wis.	T (G.B.)-'22
72	Little, Walker	OL	6-7	325	4/1/99	24	3	Stanford	Houston, Texas	D2-'21
73	Hance, Blake	OL	6-5	310	1/11/96	27	3	Northwestern	Jacksonville, Ill.	FA-'23
74	Robinson, Cam	OL	6-6	335	10/9/95	28	7	Alabama	West Monroe, La.	D2-'17
76 77	Cleveland, Ezra	OL.	6-6	312	5/8/98 2/2/02	25	4 R	Boise State	Spanaway, Wash.	T (MIN)-'23
77 79	Harrison, Anton Fortner, Luke	OL OL	6-4 6-4	315 307	5/15/98	21 25	2	Oklahoma Kentucky	Washington, D.C. Sylvania, Ohio	D1-'23 D3-'22
85	Strange, Brenton	TE	6-4	253	12/27/00	23	R	Penn State	Parkersburg, W. Va.	D2-'23
89	Farrell, Luke	TE	6-5	250	10/14/97	26	3	Ohio State	Perry, Ohio	D5-'21
90	Blackson, Angelo	DT	6-4	319	11/14/92	31	6	Auburn	Bear, Del.	FA-'23
91	Smoot, Dawuane	OLB	6-3	275	3/2/95	28	7	Illinois	Groveport, Ohio	FA-'23
93	Lacy, Tyler	DL	6-4	279	11/10/99	24	R	Oklahoma State	Sachse, Texas	D4-23
94	Fatukasi, Folorunso	DL	6-4	318	3/4/95	28	6	Connecticut	Far Rockaway, N.Y.	UFA (NYJ)-'22
95	Robertson-Harris, Roy	DL	6-5	290	7/23/93	30	7	Texas-El Paso	Oakland, Calif.	UFA (CHI)-'21
96 99	Gotsis, Adam	DL DL	6-4 6-3	290 299	9/23/92	31 29	8 6	Georgia Tech	Melbourne, Australia	FA-'21
77	Ledbetter, Jeremiah	DL	0-3	211	5/29/94	27		Arkansas	Gainesville, Ga.	FA-'21
Dractico	Squad (17)									
12	Perry, E.J.	QB	6-2	210	1/1/98	26	1	Brown	Andover. Mass.	FA-'23
18	Williams, Seth	WR	6-3	211	4/10/00	23	3	Auburn	Cottondale, Ala.	FA-'23
24	Conner, Snoop	RB	5-10	222	8/1/00	23	2	Mississippi	Hattiesburg, Miss.	D5-'22
27	Oruwariye, Amani	CB	6-2	200	2/9/96	27	5	Penn State	Tampa, Fla.	FA-'23
29	Campbell, Tevaughn	CB	6-0	200	6/14/93	30	5	Regina	Toronto, Canada	PS (L.V.)-'22
35	Oyelola, Ayo	S	5-11	213	10/19/98	25	R	University of Nottingham	Essex, England	FA-'23
40	Hallett II, Erick	CB	5-11	190	4/24/00	23	R	Pittsburgh	Cypress, Texas	D6-'23
47	Dixon, De'Shaan	DL	6-4	247	12/16/98	25	2	Norfolk State	Chesapeake, Va.	FA-'23
54 55	Coleman, D.J.	DE	6-5 6-1	263 225	9/22/98 10/7/99	25 24	R R	Missouri Colorado State	Atlanta, Ga.	FA-23
55 60	Jackson, Dequan Williams, Darryl	LB OL	6-1 6-3	225 304	6/10/97	24 26	К 4	Colorado State Mississippi State	Jacksonville, Fla. Bessemer, Ala.	FA-'23 FA-'23
64	Murray, Jimmy	OL OL	6-5	318	5/5/95	28	5	Holy Cross	Evanston. IL	FA-23 FA-'23
67	Brewer, Chandler	OL OL	6-6	320	6/12/97	26	4	Middle Tennessee State	Florence, AL	FA- '23
78	Sutherland, Keaton	0L	6-5	316	2/12/97	26	4	Texas A&M	Flower Mound, Texas	FA-'23
83	Harris, Jacob	WR	6-5	211	4/16/97	26	3	Central Florida	Palm Harbor, Fla.	FA-'23
87	Pederson, Josh	TE	6-5	235	9/22/97	26	1	Lousiana-Monroe	Overland Park, Kan.	FA-'23
92	Otomewo, Esezi	DL	6-5	282	3/9/99	24	2	Minnesota	Indianapolis, Ind.	FA'-23
	Reserve (5)						_			
13	Kirk, Christian	WR	5-11	200	11/16/96	27	6	Texas A&M	Scottsdale, Ariz.	UFA (ARZ)-'22
20	Thomas, Daniel	S	5-10	215	7/1/98	25	4 D	Auburn	Montgomery, Ala.	D5a-'20
51 75	Miller, Ventrell	LB OL	6-0 6-4	232 305	1/15/99	24 23	R R	Florida	Lakeland, Fla.	D4-'23 D7-'23
75 83	Hodges, Cooper Moore, Jaylon	UL WR	6-4 5-11	305 198	7/13/00 7/1/97	23 26	К 4	Appalachian State Tennessee-Martin	Glen St. Mary's, Fla. Memphis, TN	D7-23 FA-'22
55	Moore, Jayton	7144	J-11	170	1/1/7/	20			mempilia, m	10.77
	Reserve - Designated For Return (1)									
21	Braswell, Christian	CB	5-11	185	9/27/99	24	R	Rutgers	Washington, D.C.	D6-'23
Practice	Squad Injured (1)									
97	Mondeaux, Henry	DL	6-4	280	9/19/95	28	5	Oregon	Portland, OR	UFA (NYG)-'23
		_			,					. ,,
	xemption (1)	_			-11-					
6	Claybrooks, Chris	CB	5-9	180	7/17/97	26	4	Memphis	Nashville, Tenn.	D7-'20



# **DEPTH CHART**

		(As of January 2, 2024)  OFFENSE	
NR .	0 Calvin Ridley	14 Elijah Cooks	
T	74 Cam Robinson	72 Walker Little	
G	76 Ezra Cleveland	72 770	
	79 Luke Fortner	69 Tyler Shatley	
G	68 Brandon Scherff	73 Blake Hance	
₹T	77 Anton Harrison	70 Cole Van Lanen	
Έ	17 Evan Engram		
ΓΕ	89 Luke Farrell	85 Brenton Strange	
βB	16 Trevor Lawrence	3 C.J. Beathard	19 Matt Barkley
RB	1 Travis Etienne Jr.	4 Tank Bigsby	25 D'Ernest Johnson
WR	39 Jamal Agnew	11 Parker Washington	
WR	7 Zay Jones	15 Tim Jones	
		DEFENSE	
NT	94 Folorunso Fatukasi	90 Angelo Blackson	
DE	52 DaVon Hamilton	99 Jeremiah Ledbetter	
DE	95 Roy Robertson-Harris	96 Adam Gotsis	93 Tyler Lacy
WILL	41 Josh Allen	91 Dawuane Smoot	56 Yasir Abdullah
SAM	44 Travon Walker	45 K'Lavon Chaisson	
LB	23 Foyesade Oluokun	50 Shaquille Quarterman	
LB	33 Devin Lloyd	48 Chad Muma	57 Caleb Johnson
СВ	31 Darious Williams		
СВ	32 Tyson Campbell	30 Montaric Brown	
СВ	37 Tre Herndon	34 Gregory Junior	
FS	5 Andre Cisco	26 Antonio Johnson	
SS	2 Rayshawn Jenkins	42 Andrew Wingard	
		SPECIALISTS	
K	10 Brandon McManus		
Н	9 Logan Cooke		
LS	46 Ross Matiscik		
P	9 Logan Cooke		
PR	39 Jamal Agnew		
KR	39 Jamal Agnew		
		PRONUNCIATION GUIDE	

	PRONUNCIATIO
Yasir Abdullah	YA-seer
C.J. Beathard	BETH-urd
K'Lavon Chaisson	KAY-luh-von CHASE-on
Travis Etienne Jr	ETN
Luke Farrell	FAIR-ull
Folorunso Fatukasi	fow-low-RUNE-so faa-too-KAH-see
Adam Gotsis	GOT-sis
DaVon Hamilton	DUH-von

Tre Herndon	Tray
	MATTA-sick
Chad Muma	M00-ma
Foyesade Oluokun	Foy-eh-sa-day oh-LOU-a-kin
Brandon Scherff	SCHER-eff
Dawuane Smoot	duh-WAHN
Travon Walker	TRAY-von
Andrew Wingard	WING-urd



# **POSITIONAL ROSTER**

NO.	NAME	POS.	HT.	WT.	AGE	EXP.	COLLEGE	HOMETOWN	HOW ACQ.
					QUART	ERBACK	S (3)		
3	Beathard, C.J.	QB	6-2	215	30	7	lowa	Franklin, Tenn.	UFA (S.F.)-'21
16	Lawrence, Trevor	QB	6-6	220	24	3	Clemson	Cartersville, Ga.	D1-'21
19	Barkley, Matt	QB	6-2	234	33	10	USC	Santa Ana, Calif.	FA-'23
					RUNNIN	IG BACK	S (3)		
1	Etienne Jr., Travis	RB	5-10	215	24	3	Clemson	Jennings, La.	D1-'21
4	Bigsby, Tank	RB	5-11	215	21	R	Auburn	LaGrange, Ga.	D3-'23
25	Johnson, D'Ernest	RB	5-10	208	27	5	South Florida	Immokalee, Fla.	UFA (CLE) - '23
					WIDE R	ECEIVER	S (6)		
0	Ridley, Calvin	WR	6-1	190	29	5	Alabama	Fort Lauderdale, Fla.	T (ATL)-'22
7	Jones, Zay	WR	6-2	200	28	7	East Carolina	Austin, Texas	UFA (L.V.)-'22
11	Washington, Parker	WR	5-10	204	21	R	Penn State	Sugarland, Texas	D6-'23
14	Cooks, Elijah	WR	6-4	215	25	R	San Jose State	Atascadero, Calif.	FA-'23
15	Jones, Tim	WR	6-1	200	25	2	Southern Mississippi	Biloxi, Miss.	FA-'21
39	Agnew, Jamal	WR	5-10	190	28	7	San Diego	San Diego, Calif.	UFA (DET)-'21
					TIGH	T ENDS (	(3)		
17	Engram, Evan	TE	6-3	240	29	7	Mississippi	Powder Springs, Ga.	UFA (NYG)-'22
85	Strange, Brenton	TE	6-4	253	23	R	Penn State	Parkersburg, W. Va.	D2-'23
89	Farrell, Luke	TE	6-5	250	26	3	Ohio State	Perry, Ohio	D5-'21
					OFFENS	SIVE LIN	E (9)		
68	Scherff, Brandon	0L	6-5	315	32	9	lowa	Denison, Iowa	UFA (WAS)-'22
69	Shatley, Tyler	0L	6-3	305	32	10	Clemson	Icard, N.C.	FA-'14
70	Van Lanen, Cole	OL	6-5	312	25	3	Wisconsin	Green Bay, Wis.	T (G.B.)-'22
72	Little, Walker	OL	6-7	325	24	3	Stanford	Houston, Texas	D2-'21
73	Hance, Blake	0L	6-5	310	27	3	Northwestern	Jacksonville, Ill.	FA-'23
74	Robinson, Cam	OL	6-6	335	28 25	7 4	Alabama	West Monroe, La.	D2-'17
76 77	Cleveland, Ezra	OL OL	6-6 6-4	312 315	25 21	4 R	Boise State	Spanaway, Wash.	T (MIN)-'23 D1-'23
77 79	Harrison, Anton Fortner, Luke	OL	6-4	307	25	2	Oklahoma Kentucky	Washington, D.C. Sylvania, Ohio	D1-23 D3-'22
17	For their, Luke	OL .	0-4	307			<u> </u>	Sytvariia, Offio	D3-22
00		LD	/ 2	220		CKERS	<u> </u>	0: 1 · M	LIEA (ATL) 100
23	Oluokun, Foyesade	LB LB	6-2 6-3	230 235	28 25	6 2	Yale	St. Louis, Mo.	UFA (ATL)-'22
33	Lloyd, Devin	OLB	6-5	255 255	26	5	Utah	Chula Vista, Calif.	D1-'22 D1-'19
41 44	Allen, Josh Walker, Travon	OLB	6-5	272	23	2	Kentucky Georgia	Montclair, N.J. Thomaston, Ga.	D1-19 D1-'22
45	Chaisson, K'Lavon	OLB	6-3	245	24	4	LSU	Houston, Texas	D1-'20
48	Muma, Chad	LB	6-3	239	24	2	Wyoming	Lone Tree, Colo.	D3-'22
50	Quarterman, Shaquille	LB	6-0	240	26	4	Miami (Fla.)	Orange Park, Fla.	D4-'20
56	Abdullah, Yasir	OLB	6-1	240	23	R	Louisville	Miramar, Fla.	D5-'23
57	Johnson, Caleb	LB	6-2	220	25	3	Houston Baptist	Point Loma, Calif.	W (CHI)-'22
91	Smoot, Dawuane	OLB	6-3	275	28	7	Illinois	Groveport, Ohio	FA-'23
					DEFENSI	VE BACI	(S (9)		
2	Jenkins, Rayshawn	S	6-1	200	29	7	Miami (Fla.)	St. Petersburg, Fla.	UFA (LAC)-'21
5	Cisco, Andre	S	6-0	210	23	3	Syracuse	Queens, N.Y.	D3-'21
26	Johnson, Antonio	S	6-2	198	22	R	Texas A&M	East St. Louis, Ill.	D5-'23
30	Brown, Montaric	СВ	6-0	190	24	2	Arkansas	Ashdown, Ark.	D7-'22
31	Williams, Darious	СВ	5-9	187	30	6	Alabama-Birmingham	Jacksonville, Fla.	UFA (LAR)-'22
32	Campbell, Tyson	СВ	6-1	195	23	3	Georgia	Miramar, Fla.	D2-'21
34	Junior, Gregory	СВ	6-0	190	24	2	Ouachita Baptist	Crossett, Ark.	D6-'22
37	Herndon, Tre	СВ	5-11	190	27	6	Vanderbilt	Chattanooga, Tenn.	FA-'18
42	Wingard, Andrew	S	6-0	200	27	5	Wyoming	Arvada, Colo.	FA-'19
					DEFENS	SIVE LIN	E (7)		
52	Hamilton, DaVon	DT	6-4	335	26	4	Ohio State	Pickerington, Ohio	D3-'20
90	Blackson, Angelo	DT	6-4	319	31	6	Auburn	Bear, Del.	FA-'23
93	Lacy, Tyler	DL	6-4	279	24	R	Oklahoma State	Sachse, Texas	D4-'23
94	Fatukasi, Folorunso	DL	6-4	318	28	6	Connecticut	Far Rockaway, N.Y.	UFA (NYJ)-'22
95	Robertson-Harris, Roy	DL	6-5	290	30	7	Texas-El Paso	Oakland, Calif.	UFA (CHI)-'21
96	Gotsis, Adam	DL	6-4	290	31	8	Georgia Tech	Melbourne, Australia	FA-'21
99	Ledbetter, Jeremiah	DL	6-3	299	29	6	Arkansas	Gainesville, Ga.	FA-'21
						ALISTS			
9	Cooke, Logan	P	6-5	230	28	6	Mississippi State	Darbun, Miss.	D7b-'18
10	McManus, Brandon	K	6-3	201	32	10	Temple	Lansdale, Pa.	FA-'23
46	Matiscik, Ross	LS	6-0	240	27	4	Baylor	McKinney, Texas	FA-'20

# **HOW BUILT**

YEAR	DRAFTEES (25)	FREE AGENTS (18)	COLLEGE FREE AGENTS (5)	TRADES/WAIVERS (4)	PRACTICE SQUAD (0)	SUP. DRAFT (0)
2014		OL Tyler Shatley (FA-'14)				
2017	OL Cam Robinson (2)					
2018	P Logan Cooke (7)		CB Tre Herndon (FA-'18)			
2019	OLB Josh Allen (1)		S Andrew Wingard (FA-'19)			
2020	OLB K'Lavon Chaisson (1) DT DaVon Hamilton (3) LB Shaquille Quarterman (4)		LS Ross Matiscik (FA-'20)			
2021	RB Travis Etienne Jr. (1) QB Trevor Lawrence (1) CB Tyson Campbell (2) OL Walker Little (2) S Andre Cisco (3) TE Luke Farrell (5)	WR Jamal Agnew (UFA DET - '21) QB C.J. Beathard (UFA S.F '21) DL Adam Gotsis (FA-'21) S Rayshawn Jenkins (UFA LAC - '21) DL Jeremiah Ledbetter (FA- '21) DL Roy Robertson-Harris (UFA UFA CHI - '21)	WR Tim Jones (FA-'21)			
2022	OLB Travon Walker (1) LB Devin Lloyd (1b) OL Luke Fortner (3) LB Chad Muma (3) CB Gregory Junior (6) CB Montaric Brown (7)	TE Evan Engram (UFA NYG - 122) DL Folorunso Fatukasi (UFA NYJ - 122) WR Zay Jones (UFA L.V 22) LB Foyesade Oluokun (UFA ATL - 22) OL Brandon Scherff (UFA WAS - 22) CB Darious Williams (UFA LAR - 22)		LB Caleb Johnson (W CHI - '22) WR Calvin Ridley (T ATL - '22) OL Cole Van Lanen (T G.B '22)		
2023	OL Anton Harrison (1) TE Brenton Strange (2) RB Tank Bigsby (3) DL Tyler Lacy (4) OLB Yasir Abdullah (5) S Antonio Johnson (5) WR Parker Washington (6)	QB Matt Barkley (FA-'23) DT Angelo Blackson (FA-'23) OL Blake Hance (FA-'23) K Brandon McManus (FA-'23) OLB Dawuane Smoot (FA-'23)	WR Elijah Cooks (FA-'23)	OL Ezra Cleveland (T MIN -'23)		

# PLAYER PARTICIPATION

					2022 5	SECULAR C	EACON IAC	NCONVII I	E IACHAD	C DLAVED	DADTICIDAT	ION									
	AT IND	KC	HOU	ATL	AT BUF	REGULAR S IND	AT NO	AT PIT	E JAGUAR SF	TEN	PARTICIPAT AT HOU	CIN	AT CLE	BAL	AT TB	CAR					
PLAYERS	9/10	9/17	9/24	10/1	10/8	10/15	10/19	10/29	11/12	11/19	11/26	12/4	12/10	12/17	12/24	12/31	1/7	GP	GS	DNP	IN
Yasir Abdullah Jamal Agnew	P	P	P P	P N	P	N P	N WR	N P	N P	IR	IR	IR	IR	N P	N P	N P	-	5 11	1	0	11
Josh Allen	WILL	WILL	WILL	WILL	WILL	WILL	WILL	WILL	WILL	WILL	WILL	WILL	WILL	WILL	WILL	WILL	-	16	16	0	0
Ben Bartch	LG	LG	LG	Р	Р	Р	Р	Р	PS	PS	NOT	NOT	NOT	NOT	NOT	NOT	-	8	3	0	0
C.J. Beathard	Х	Χ	Р	Χ	Х	Р	Χ	Χ	Р	Р	Х	P	Χ	Х	Р	QB	-	7	1	9	0
Tank Bigsby	P	P	P	P	P	P	P	P	P	P	P	P	P	P	P	P	-	16	0	0	0
Angelo Blackson Christian Braswell	P N	P P	P P	P P	P N	P IR	P IR	P IR	IR	P IR	P IR	IR	P IRD	IRD	IRD	IRD	-	11	0	0	2
Chandler Brewer	PS	PS	PS	PS	PS	PS	PS PS	PS	PS	PS	PS	N N	P	N N	N N	Active	-	1	0	0	3
Montaric Brown	P	P	X	X	P	P	СВ	СВ	N	СВ	CB	N	СВ	СВ	P	P	-	12	6	2	2
Tevaughn Campbell	PS	PS	PS	PS	PS	PS	Р	Р	PS	PS	PS	PS	Χ	PS	PS	PS	-	2	0	1	0
Tyson Campbell	СВ	СВ	СВ	СВ	СВ	СВ	N	N	СВ	N	N	СВ	N	N	СВ	СВ	-	10	10	0	6
K'Lavon Chaisson	P	P	P	P	P	P	P	P	P	P	P	P	P	P	P	P	-	16	0	0	0
Andre Cisco Chris Claybrooks	FS #	FS #	FS #	FS #	FS #	FS #	FS #	N #	FS #	FS #	FS #	FS #	FS #	N #	FS #	FS #	-	14	14	0	0
Ezra Cleveland	^	^	^	^	^	^	*	^	# P	# P	# P	LG	LG	LG	LG	LG	-	8	5	0	0
D.J. Coleman	PS	PS	PS	PS	PS	PS	PS	PS	PS	PS	PS	PS	PS	PS	PS	PS	-	0	0	0	0
Snoop Conner	PS	PS	PS	PS	PS	PS	PS	PS	PS	PS	PS	PS	PS	PS	PS	PS	-	0	0	0	0
Logan Cooke	P	P	Р	Р	Р	Р	Р	Р	Р	Р	Р	Р	Р	Р	Р	Р	-	16	0	0	0
Elijah Cooks	N	N	N	N	N	P	Р	P	Р	N	N	N	P	P	P	P	-	8	0	0	8
Coy Cronk	PS	PS	PS	PS	PS	PS	PS		^	^	^			^	^	^	-	0	0	0	0
De'Shaan Dixon Evan Engram	PS TE	PS TE	PS TE	PS TE	PS TE	PS P	PS TE	PS TE	PS TE	PS TE	PS TE	PS TE	PS TE	PS P	PS TE	PS TE	-	0 16	14	0	0
Travis Etienne Jr.	RB	RB	RB	RB	RB	RB	RB	RB	RB	RB	RB	RB	RB	RB	RB	RB	-	16	16	0	0
Luke Farrell	P	P	TE	Р	TE	TE	P	TE	TE	P	P	Р	P	TE	TE	TE	-	16	8	0	0
Folorunso Fatukasi	NT	NT	NT	NT	NT	NT	NT	NT	NT	NT	NT	NT	N	NT	NT	NT	-	15	15	0	1
Luke Fortner	С	С	C	С	С	С	С	С	С	С	С	С	C	С	С	С	-	16	16	0	0
Adam Gotsis	P	DE	DE	DE	P	P	P	P	DE	DE	DE	P	DE	P	P	P	-	16	7	0	0
Erick Hallett II DaVon Hamilton	PS IR	PS IR	PS IR	PS IR	PS IR	PS IRD	PS IRD	PS P	PS P	PS N	PS N	PS P	PS DE	PS DE	PS P	PS P	-	7	2	0	2
Blake Hance	P	P	P	P	P	P	P	P	P	P	P	P	P	RG	P	P	-	16	1	0	0
Jacob Harris	PS	PS	P	P	PS	PS	PS	PS	PS	PS	PS	PS	PS	PS	PS	PS	-	2	0	0	0
Anton Harrison	RT	RT	RT	RT	RT	RT	RT	RT	RT	RT	RT	RT	RT	RT	RT	RT	-	16	16	0	0
JaMycal Hasty	N	N	N	Р	Р	N	N	P	NOT	NOT	NOT	NOT	NOT	NOT	NOT	NOT	-	3	0	0	5
Tre Herndon	CB IR	P IR	P	P IR	CB	P	P	CB IR	P IR	P IR	P IR	CB IR	N	P IR	IR	IR	-	15 0	4	0	0
Cooper Hodges Dequan Jackson	PS	PS	IR PS	PS	IR PS	IR PS	IR PS	PS	PS	PS	PS	PS	IR PS	PS	PS	PS	-	0	0	0	0
Rayshawn Jenkins	SS	SS	SS	SS	SS	SS	SS	SS	SS	SS	SS	SS	SS	SS	SS	SS	-	16	16	0	0
Antonio Johnson	N	N	N	N	Р	Р	Р	Р	Р	Р	Р	Р	Р	Р	FS	FS	-	12	2	0	4
Caleb Johnson	P	P	P	Р	Р	P	Р	Р	P	Р	P	P	P	Р	P	Р	-	16	0	0	0
D'Ernest Johnson	P	P	P	P	P	P	P	P	P	P	P	P	P	P	P	P	-	16	0	0	0
Tim Jones Zay Jones	P WR	P WR	P N	WR N	P P	P N	P N	P N	P N	P	P WR	P WR	P WR	P WR	P N	P N	-	16 8	6	0	0
Gregory Junior	P	IR	IR		IR	IR	IR	IRD	P	P	P	P	P	P	N	P	-	8	0	0	1
Christian Kirk	WR	WR	WR	IR WR	WR	WR	WR	WR	WR	WR	WR	WR	IR	IR	IR	IR	-	12	12	0	0
Tyler Lacy										WR P	WR P	WR P	IR P				_	_			0
Tyler Lacy Trevor Lawrence	WR N QB	WR P QB	WR P QB	WR P QB	WR P QB	WR P QB	WR P QB	WR N QB	WR P QB	P QB	P QB	P QB	P QB	IR P QB	IR P	IR P N	-	12 14 15	12 0 15	0 0	2
Tyler Lacy Trevor Lawrence Jeremiah Ledbetter	WR N QB	WR P QB P	P QB	P QB	P QB	P QB NT	WR P QB NT	WR N QB P	WR P QB	Р <b>QB</b> Р	P QB P	Р <b>QВ</b> Р	P QB P	IR P QB	IR P QB	IR P N		12 14 15 16	12 0 15 2	0 0 0	2 1 0
Tyler Lacy Trevor Lawrence Jeremiah Ledbetter Walker Little	WR  N  QB  P  LT	WR P QB P LT	P QB P LT	WR P QB P	WR P QB P LT	WR P QB NT N	P QB NT	WR  N  QB  P	WR P QB P	P QB P LG	P QB P LG	P QB P LT	P QB P N	IR P QB P	IR P QB P	IR P N P	- - -	12 14 15 16 13	12 0 15 2	0 0 0 0	2 1 0 3
Tyler Lacy Trevor Lawrence Jeremiah Ledbetter Walker Little Devin Lloyd	WR N QB	WR P QB P	P QB P LT LB	P QB	P QB P LT	WR P QB NT N LB	WR P QB NT N LB	WR  N  QB  P  LB	WR P QB	Р <b>QB</b> Р	P QB P	P QB P LT LB	P QB P N LB	IR P QB P LT LB	IR P QB	IR P N		12 14 15 16 13 14	12 0 15 2 11 14	0 0 0 0 0	2 1 0 3 2
Tyler Lacy Trevor Lawrence Jeremiah Ledbetter Walker Little	WR  N  QB  P  LT  LB	P QB P LT LB	P QB P LT	P QB P LT	WR P QB P LT	WR P QB NT N	P QB NT	WR  N  QB  P	WR P QB P LG LB	P QB P LG LB	P QB P LG LB	P QB P LT	P QB P N	IR P QB P	IR P QB P LT LB	IR P N P P LB	-	12 14 15 16 13	12 0 15 2	0 0 0 0	2 1 0 3
Tyler Lacy Trevor Lawrence Jeremiah Ledbetter Walker Little Devin Lloyd Ross Matiscik	WR  N  QB  P  LT  LB	WR P QB P LT LB	WR P QB P LT LB	WR P QB P LT N P	WR P QB P LT N P	WR P QB NT N LB	WR P QB NT N LB	WR N QB P CB P LB	WR P QB P LG LG	P QB P LG LB	P QB P LG LB P	P QB P LT LB	P QB P N LB P	IR P QB P LT LB	IR P QB P LT LB	IR P N P P LB		12 14 15 16 13 14	12 0 15 2 11 14 0	0 0 0 0 0 0	2 1 0 3 2 0
Tyler Lacy Trevor Lawrence Jeremiah Ledbetter Walker Little Devin Lloyd Ross Matiscik Brandon McManus Ventrell Miller Henry Mondeaux	WR  N  QB  P  LT  LB  P  IR  ^	WR P QB P LT LB P IR	WR P QB P LT LB P IR	WR P QB P LT N P IR	WR P QB P LT N P R P IR	WR P QB NT N LB P IR	WR P QB NT N LB P IR	WR  N  QB  P  P  LB  P  IR  PS	WR P QB P LG LB P IR PS	P QB P LG LB P IR PS	P QB P LG LB P P IR PS	P QB P LT LB P IR PS	P QB P N LB P P IR PS	IR P QB P LT LB P IR P	IR P QB P LT LB P IR P	IR P N P P LB P IR P	- - - - - -	12 14 15 16 13 14 16 16 0	12 0 15 2 11 14 0 0	0 0 0 0 0 0 0 0	2 1 0 3 2 0 0 0
Tyler Lacy Trevor Lawrence Jeremiah Ledbetter Walker Little Devin Lloyd Ross Matiscik Brandon McManus Ventrell Miller Henry Mondeaux Jaylon Moore	WR  N  QB  P  LT  LB  P  IR  A	WR P QB P LT LB P P IR A	WR P QB P LT LB P R R IR	WR P QB P LT N P IR	WR P QB P LT N P R IR	WR P QB NT N LB P IR A	WR P QB NT N LB P IR A	WR   N   QB   P   P   LB   P   P   IR   PS   IR   IR   PS   PS   PS   PS   PS   PS   PS   P	WR P QB P LG LB P IR P IR	P QB P LG LB P P IR PS IR	P QB P LG LB P IR PS IR	P QB P LT LB P P IR PS IR	P	IR	IR	IR	-	12 14 15 16 13 14 16 16 0 0	12 0 15 2 11 14 0 0 0	0 0 0 0 0 0 0 0	2 1 0 3 2 0 0 0
Tyler Lacy Trevor Lawrence Jeremiah Ledbetter Walker Little Devin Lloyd Ross Matiscik Brandon McManus Ventrell Miller Henry Mondeaux Jaylon Moore Chad Muma	WR  N  QB  P  LT  LB  P  IR  ^	WR P QB P LT LB P IR	WR P QB P LT LB P IR	WR P QB P LT N P IR	WR P QB P LT N P R P IR	WR P QB NT N LB P IR	WR P QB NT N LB P IR	WR  N  QB  P  P  LB  P  IR  PS	WR P QB P LG LB P IR PS	P QB P LG LB P IR PS	P QB P LG LB P P IR PS	P QB P LT LB P P IR PS IR P	P QB P N LB P P IR PS IR P	IR	IR	IR	-	12 14 15 16 13 14 16 16 0 0	12 0 15 2 11 14 0 0 0 0	0 0 0 0 0 0 0 0 0 0	2 1 0 3 2 0 0 0 0
Tyler Lacy Trevor Lawrence Jeremiah Ledbetter Walker Little Devin Lloyd Ross Matiscik Brandon McManus Ventrell Miller Henry Mondeaux Jaylon Moore Chad Muma Jimmy Murray	WR N QB P LT LB P P IR A	WR P QB P LT LB P P IR A	WR P QB P LT LB P P IR A	WR P QB P LT N P IR A IR LB	WR P QB P LT N P P IR A IR LB	WR P QB NT N LB P P IR A	WR P QB NT N LB P P IR A	WR  N  QB  P  P  LB  P  IR  PS  IR  P	WR P QB P LG LB P IR PS IR P	P QB P LG LB P P IR PS IR P A	P QB P LG LB P P IR PS IR P A	P QB P LT LB P P IR PS IR P PS	P QB P N LB P P IR PS IR P PS	IR	IR	IR	-	12 14 15 16 13 14 16 16 0 0 0	12 0 15 2 11 14 0 0 0 0 0	0 0 0 0 0 0 0 0 0 0 0 0	2 1 0 3 2 0 0 0 0 0
Tyler Lacy Trevor Lawrence Jeremiah Ledbetter Walker Little Devin Lloyd Ross Matiscik Brandon McManus Ventrell Miller Henry Mondeaux Jaylon Moore Chad Muma	WR  N  QB  P  LT  LB  P  IR  P	WR P QB P LT LB P P IR   IR P	WR P QB P LT LB P P IR A	WR P QB P LT N P IR	WR P QB P LT N P P IR A IR LB	WR P QB NT N LB P P IR  IR P	WR P QB NT N LB P P IR A IR P	WR   N   QB   P   P   LB   P   P   IR   PS   IR   P   P   IR   P   P   IR   P   P   IR   P   P   P   IR   P   P   P   IR   P   P   P   P   P   P   P   P   P	WR P QB P LG LB P IR P IR	P QB P LG LB P P IR PS IR	P QB P LG LB P P IR PS IR P	P QB P LT LB P P IR PS IR P	P QB P N LB P P IR PS IR P	IR	IR	IR		12 14 15 16 13 14 16 16 0 0	12 0 15 2 11 14 0 0 0 0	0 0 0 0 0 0 0 0 0 0	2 1 0 3 2 0 0 0 0
Tyler Lacy Trevor Lawrence Jeremiah Ledbetter Walker Little Devin Lloyd Ross Matiscik Brandon McManus Ventrell Miller Henry Mondeaux Jaylon Moore Chad Muma Jimmy Murray Qadree Oltison Foyesade Oluokun Amani Oruwariye	WR N QB P LT LB P IR N N N N N N N N N N N N N N N N N N	WR P QB P LT LB P P IR A NOT LB	WR P QB P LT LB P P IR A NOT LB A	WR P QB P LT N P P IR A IR LB A NOT	WR P QB P LT N P P IR A N N N N N N N N N N N N N N N N N N	WR P QB NT N LB P P IR	WR P QB NT N LB P P IR	WR N QB P P LB P IR PS IR PS	WR P QB P LG LB P IR PS IR P NOT	P QB P LG LB P P IR PS IR P NOT	P QB P LG LB P P IR PS IR P NOT	P QB P LT LB P P IR PS NOT LB PS	P QB P N LB P P IR PS IR P P N LB A	IR P QB P LT LB P IR PS IR PS IR P S NOT LB	IR P QB P LT LB P IR PS IR PS IR P LT LB A	IR		12 14 15 16 13 14 16 0 0 0 16 0 0	12 0 15 2 11 14 0 0 0 0 0 0 0 0 0	0 0 0 0 0 0 0 0 0 0 0 0 0 0 0 0 0 0 0	2 1 0 3 2 0 0 0 0 0 0 0 0 0 0 0
Tyler Lacy Trevor Lawrence Jeremiah Ledbetter Walker Little Devin Lloyd Ross Matiscik Brandon McManus Ventrell Miller Henry Mondeaux Jaylon Moore Chad Muma Jimmy Murray Qadree Ollison Foyesade Oluokun Amani Oruwariye Esezi Otomewo	WR N QB P LT LB P IR	WR P QB P LT LB P P IR	WR P QB P LT LB P P IR A NOT LB A	WR P QB P LT N P P IR A IR LB A NOT LB A	WR P QB P LT N P IR A IR A NOT LB A	WR P QB NT N LB P P IR	WR P QB NT N LB P P IR A IR P NOT LB	WR N QB P P LB P IR PS IR P S C C C C C C C C C C C C C C C C C C	WR P QB P LG LB P P IR PS IR P NOT LB	P QB P LG LB P IR PS IR NOT LB ^	P QB P LG LB P P IR PS IR P NOT LB	P QB P LT LB P P IR PS IR P P S IR P P P S IR P P P S P S P S P S P S P S	P QB P N LB P P IR PS IR P PS NOT LB	IR P QB P LT LB P P IR PS IR P S NOT LB	IR P QB P LT LB P P IR PS IR P S NOT LB	IR P N P P LB P P IR PS IR P S NOT LB A		12 14 15 16 13 14 16 0 0 0 16 0 0	12 0 15 2 11 14 0 0 0 0 0 0 0 0 0 0	0 0 0 0 0 0 0 0 0 0 0 0 0 0 0 0 0 0 0	2 1 0 3 2 0 0 0 0 0 0 0 0 0 0
Tyler Lacy Trevor Lawrence Jeremiah Ledbetter Walker Little Devin Lloyd Ross Matiscik Brandon McManus Ventrell Miller Henry Mondeaux Jaylon Moore Chad Muma Jimny Murray Qadree Ollison Foyesade Oluokun Amani Oruwariye Esezi Otomewo Ayo Oyelola	WR N QB P LT LB P P IR A IR P NOT LB A PS	WR P QB P LT LB P IR A NOT LB A PS	WR P GB P LT LB P IR A IR P NOT LB A PS	WR P QB P LT N P IR A NOT LB A P PS	WR P  GB P  LT N P IR  IR LB  NOT LB  P PS	WR P QB NT N IN LB P IR A IR P NOT LB PS	WR P QB NT N LB P IR  R NOT LB PS	WR N QB P P LB P IR PS IR P P A PS LB A PS	WR P QB P LG LB P P IR PS IR P NOT LB P P P P P P P P P P P P P P P P P P	P QB P LG LB P P IR PS IR P NOT LB P P P NOT PS	P QB P LG LB P P IR PS IR P NOT LB  PS	P QB P LT LB P P IR P P S NOT LB P S P S P S	P QB P N LB P P IR PS IR P S NOT LB P PS NOT PS	IR P OB P LT LB P IR P IR PS IR P PS NOT LB PS	IR P OB P LT LB P IR P IR PS IR P PS NOT LB PS	IR P N P P LB P IR PS IR PS NOT LB PS		12 14 15 16 13 14 16 0 0 0 16 0 0 0	12 0 15 2 11 14 0 0 0 0 0 0 0 0 0 0 0 0 0 0	0 0 0 0 0 0 0 0 0 0 0 0 0 0 0 0 0 0 0	2 1 0 3 2 0 0 0 0 0 0 0 0 0 0 0 0 0 0 0 0
Tyler Lacy Trevor Lawrence Jeremiah Ledbetter Walker Little Devin Lloyd Ross Matiscik Brandon McManus Ventrell Miller Henry Mondeaux Jaylon Moore Chad Muma Jimmy Murray Qadree Ollison Foyesade Oluokun Amani Oruvariye Esezi Otomewo Ayo Oyelola Derek Parish	WR N OB P LT LB P P IR N NOT LB P P S P P P P P R P P P P P P P P P P P	WR P QB P LIT LB P P IR	WR P GB P LT LB P P IR IR NOT LB P P S PS	WR P QB P LT N P IR N IR LB NOT LB P PS	WR P QB P LIT N P P IR	WR P QB NT N LB P P P IR	WR P QB NT N LB P P IR N NOT LB NOT LB NOT	WR N QB P P LB P IR PS IR P A A N PS NOT	WR P QB P LG LB P P IR PS IR P NOT LB NOT	P QB P LG LB P P IR PS IR P NOT LB   NOT  NOT  NOT  NOT  NOT  NOT  NOT  N	P QB P LG LB P P IR PS IR P NOT LB  NOT LB NOT	P	P QB P N N LB P P P IR P P S NOT LB NOT NOT	IR P OB P LT LB P IR PS IR PS NOT LB NOT	IR P OB P LT LB P IR PS IR PS NOT LB NOT	IR		12 14 15 16 13 14 16 0 0 0 16 0 0 0 0 0 0	12 0 15 2 11 14 0 0 0 0 0 0 0 0 0 0 0 0 0 0 0 0 0	0 0 0 0 0 0 0 0 0 0 0 0 0 0 0 0 0 0 0	2 1 0 3 2 0 0 0 0 0 0 0 0 0 0 0 0 0 0 0 0 0
Tyler Lacy Trevor Lawrence Jeremiah Ledbetter Walker Little Devin Lloyd Ross Matiscik Brandon McManus Ventrell Miller Henry Mondeaux Jaylon Moore Chad Muma Jimmy Murray Qadree Ollison Foyesade Oluokun Amani Oruwariye Esezi Otomewo Ayo Oyelola Derek Parish Josh Pederson	WR   N   N   N   N   N   N   N   N   N	WR P QB P LT LB P IR A A NOT LB A P P S PS PS	WR P QB P LT LB P IR A NOT LB A P P S PS PS	WR P QB P LT N P IR A N N N N D LB A A P S P S P S P S	WR P QB P LT N N P P R IR LB A NOT LB A P PS PS	WR P QB NT N LB P IR A A NO NO LB P P IR A A P P A P P P P P P P P P P P P P P	WR P QB NT N LB P IR A N N LB P IR A N N N N N N N N N N N N N N N N N N	WR N QB P P LB P IR PS IR PS IR P N OT PS	WR P QB P LG LB P IR PS IR PS IR P NOT PS	P QB P LG LB P P IR PS IR P A NOT LB A A PS NOT PS	P QB P LG LB P IR PS IR PS IR P NOT LB A A NOT PS	P QB P LT LB P P IR PS IR P PS NOT P S NOT P	P QB P N LB P P IR P P N N O T LB N N O T P P	IR P QB P LT LB P IR PS IR PS IR PS NOT LB A PS NOT P	IR P QB P LT LB P IR PS IR PS IR PS NOT LB NOT PS	IR	-	12 14 15 16 13 14 16 0 0 0 16 0 0 0 16 0 0 0 16 0 0	12 0 15 2 11 14 0 0 0 0 0 2 0 0 0 0 0 0 0 0 0 0 0 0 0	0 0 0 0 0 0 0 0 0 0 0 0 0 0 0 0 0 0 0	2 1 0 3 2 0 0 0 0 0 0 0 0 0 0 0 0 0 0 0 0 0
Tyler Lacy Trevor Lawrence Jeremiah Ledbetter Walker Little Devin Lloyd Ross Matiscik Brandon McManus Ventrell Miller Henry Mondeaux Jaylon Moore Chad Muma Jimmy Murray Qadree Ollison Foyesade Oluokun Amani Oruvariye Esezi Otomewo Ayo Oyelola Derek Parish	WR N OB P LT LB P P IR N NOT LB P P P P P P P P P P P P P P P P P P	WR P QB P LIT LB P P IR	WR P GB P LT LB P P IR IR NOT LB P P S PS	WR P QB P LT N P IR N IR LB NOT LB P PS	WR P QB P LIT N P P IR	WR P QB NT N LB P P P IR	WR P QB NT N LB P P IR N NOT LB NOT LB NOT	WR N QB P P LB P IR PS IR P A A N PS NOT	WR P QB P LG LB P P IR PS IR P NOT LB NOT	P QB P LB P P IR PS IR P NOT LB  NOT NOT NOT NOT NOT NOT NOT NOT NOT NO	P QB P LG LB P P IR PS IR P NOT LB  NOT LB NOT	P	P QB P N N LB P P P IR P P S NOT LB NOT NOT	IR P OB P LT LB P IR PS IR PS NOT LB NOT	IR P OB P LT LB P IR PS IR PS NOT LB NOT	IR		12 14 15 16 13 14 16 0 0 0 16 0 0 0 0 0 0	12 0 15 2 11 14 0 0 0 0 0 0 0 0 0 0 0 0 0 0 0 0 0	0 0 0 0 0 0 0 0 0 0 0 0 0 0 0 0 0 0 0	2 1 0 3 2 0 0 0 0 0 0 0 0 0 0 0 0 0 0 0 0 0
Tyler Lacy Trevor Lawrence Jeremiah Ledbetter Walker Little Devin Lloyd Ross Matiscik Brandon McManus Ventrell Miller Henry Mondeaux Jaylon Moore Chad Muma Jimmy Murray Qadree Ollison Foyesade Oluokun Amani Oruwariye Esezi Otomewo Ayo Oyelola Derek Parish Josh Pederson Gerrit Prince Kendric Pryor Shaquille Quarterman	WR   N   N   N   N   N   N   N   N   N	WR P QB P LT LB P P IR A A NOT LB A A P S PS PS PS PS NOT P	WR P QB P LT LB P P IR A NOT LB A P NOT NOT NOT P	WR P QB P LT N P P IR A A NOT LB A A P S P S NOT NOT P	WR P QB QB P LT N P P IR A IR LB A NOT LB A PS PS NOT NOT P	WR P QB NT N LB P P IR A A NOT LB A P NOT LB A P S NOT NOT P	WR P QB NT N LB P P IR N NOT LB NOT PS NOT PS NOT P	WR N QB P P P LB P P IR PS IR P P P S LB P P P NOT PS NOT P P P NOT P P P NOT P P P P P NOT P P P P P P P NOT P P P P P P P NOT P P P P P P P P P P P P P P P P P P P	WR P B B P LG LB P P IR P IR P NOT LB NOT PS NOT NOT PS	P QB P LG LB P IR PS IR PS IR P  ^ NOT PS NOT P	P QB P LG LB P P IR P S IR P A NOT LB A NOT PS NOT PS NOT P	P	P QB P N LB P P IR P P S NOT LB NOT P NOT P P	IR P QB P LT LB P P IR P P IR P P NOT P NOT P	IR P QB P LT LB P P IR P P IR P P S NOT P NOT P P NOT P	IR P P P P P P IR P P IR P P IR P P S NOT P S NOT P NOT P		12 14 15 16 16 16 16 0 0 0 16 0 0 0 0 0 0 0 0 0	12 0 15 2 11 14 0 0 0 0 0 0 0 0 0 0 0 0 0 0 0 0 0	0 0 0 0 0 0 0 0 0 0 0 0 0 0 0 0 0 0 0	2 1 0 3 2 0 0 0 0 0 0 0 0 0 0 0 0 0 0 0 0 0
Tyler Lacy Trevor Lawrence Jeremiah Ledbetter Walker Little Devin Lloyd Ross Matiscik Brandon McManus Ventrelt Miller Henry Mondeaux Jaylon Moore Chad Muma Jimmy Murray Qadree Ollison Foyesade Oltuokun Amani Oruwariye Esezi Otomewo Ayo Oyelola Derek Parish Josh Pederson Gerrit Prince Kendric Pryor Shaquille Quarterman Sammis Reyes	WR N OB P LT LB P P IR A IR A NOT PS	WR P QB P LT LB P P IR	WR P QB P LT LB P P IR A NOT PS PS NOT NOT P RET	WR P QB P LT N P P IR A IR A NOT PS PS NOT NOT P RET	WR P QB P LT N P P IR A IR A NOT PS PS PS NOT NOT P RET	WR P QB NT N LB P P IR A NOT LB A PS PS NOT NOT NOT RET	WR P QB NT N LB P P P IR N N IR P NOT NOT P RET	WR N OB P P LB P P IR P IR P S IR P N OT NOT RET	WR P QB P LG LB P P IR P NOT LB  NOT LB NOT PS NOT PS NOT NOT PS NOT NOT PS RET	P QB P LG LB P IR P IR P NOT LB  NOT LB  NOT NOT PS NOT NOT P RET	P QB P LG LB P P IR PS IR PS IR NOT PS NOT PS RET	P QB P LT LB P IR PS IR PS NOT LB P PS NOT LB PS PS RS NOT PS PS RET	P	IR P QB P LT LB P P IR P P IR P P IR P NOT NOT NOT RET	IR P QB P LT LB P P IR PS IR P P S NOT PS NOT P RET	IR P N P P P LB P P IR PS IR PS IR PS NOT PS NOT PS NOT P RET		12 14 15 16 13 14 16 16 0 0 0 0 0 0 0 0 0 0 0 0 0 0 0 0 0	12 0 15 2 11 14 0 0 0 0 0 0 0 0 0 0 0 0 0 0 0 0 0	0 0 0 0 0 0 0 0 0 0 0 0 0 0 0 0 0 0 0	2 1 0 3 2 0 0 0 0 0 0 0 0 0 0 0 0 0 0 0 0 0
Tyler Lacy Trevor Lawrence Jeremiah Ledbetter Walker Little Devin Lloyd Ross Matiscik Brandon McManus Ventrell Miller Henry Mondeaux Jaylon Moore Chad Muma Jimmy Murray Qadree Ollison Foyesade Oluokun Amani Oruvariye Esezi Otomewo Ayo Oyelola Derek Parish Josh Pederson Gerrit Prince Kendric Pryor Shaquille Quarterman Sammis Reyes Calvin Riddey	WR N N N OB P LT LB P P IR N NOT LB A P NOT LB A P PS PS NOT NOT P RET WR	WR P QB P LTB P P P IR	WR P QB P LT LB P P R R NOT P S R R R R P P S R R R R R R R R R R R	WR P QB P LT N P P P R R LB A NOT P P R R R R R R W R W R	WR P QB P LT N P P P IR N IR LB N P S PS PS PS PS NOT P RET WR	WR P QB NT N LB P P P R R R NOT P P RET WR	WR P QB NT N LB P P P IR N N LB P N N N N R P P R R R R R R N R R R R R	WR N N R N R R P P P L B P P R R P S NOT P S NOT P R R R R R R R R R R R R R R R R R R	WR P QB P LG LB P P P IR PS IR P NOT LB A A A PS NOT PS NOT PS RET	P QB P LG LB P IR PS IR P A NOT LB A PS NOT PS NOT PS NOT NOT NOT PT RET WR	P QB P LG LB P P IR P IR P NOT LB A A A PS NOT PS NOT PS NOT PS RET WR	P QB P LT LB P IR P IR P S S S S S S S S S S S S S S S S S S	P QB P N LB P P P IR P PS IR P PS NOT LB A A A PS NOT P RET WR	IR P QB P LT LB P P IR PS IR PS NOT LB NOT P NOT P NOT P RET WR	IR P OB P LT LB P P IR PS IR PS NOT LB NOT PS NOT NOT P RET WR	IR P N P P P LB P P IR PS IR PS NOT LB NOT PS NOT P		12 14 15 16 16 16 0 0 0 0 16 0 0 0 0 0 16 0 0 0 0	12 0 15 2 11 14 0 0 0 0 0 0 0 0 0 0 0 0 0 0 0 0 0	0 0 0 0 0 0 0 0 0 0 0 0 0 0 0 0 0 0 0	2 1 0 3 2 0 0 0 0 0 0 0 0 0 0 0 0 0 0 0 0 0
Tyler Lacy Trevor Lawrence Jeremiah Ledbetter Walker Little Devin Lloyd Ross Matiscik Brandon McManus Ventrell Miller Henry Mondeaux Jaylon Moore Chad Muma Jimmy Murray Qadree Ollison Foyesade Oluokun Amani Oruwariye Esezi Otomewo Ayo Oyelola Derek Parish Josh Pederson Gerrit Prince Kendric Pryor Shaquille Quarterman Sammis Reyes Calvin Ridley Roy Robertson-Harris	WR   N   OB	WR P QB P LT LB P P IR A NOT LB A PS PS PS NOT P RET WR DE	WR P QB P LT LB P P IR A NOT LB A PS PS NOT NOT P RET WR DE	WR P QB P LT N P P IR A NOT LB A NOT LB A RET WR RET	WR P QB P LT N P P IR A NOT LB A NOT LB A RET WR DE	WR P QB NT N N LB P P IR	WR P QB NT N IB P P IR A NOT LB A NOT LB A NOT LB A RET WR DE	WR N QB P P P IR PS IR P S S IR P S NOT NOT P RET WR DE	WR P QB P LG P F F F F F NOT LB NOT F F NOT NOT F F RET WR DE	P  QB  P  LG  LB  P  IR  P  NOT  LB  A  NOT  PS  NOT  PS  NOT  PS  NOT  PS  NOT  PS  NOT  PS  NOT  PD  RET  WR  DE	P QB P LG LB P P IR P NOT LB NOT PS NOT NOT PS NOT PS NOT NOT PD RET WR DE	P     QB     P     LT     LB     P     IR     PS     IR     PS     NOT     P     NOT     P     PS     NOT     P     RE     PS     NOT     PS     RE     PS     NOT     PS     RE     PS     NOT     PS     RE     PS     NOT     PS     DE	P QB P N LB P P IR P P S NOT LB NOT P P NOT NOT P RET WR	IR P QB P LT LB P P IR PS IR PS IN P P NOT LB NOT NOT NOT P RET WR DE	IR P QB P LT LB P P IR PS IR PS IN P PS NOT LB NOT NOT NOT PS NOT NOT P RET WR	IR P N P P LB P P IR PS IR P PS IN OT LB  NOT LB NOT NOT PS NOT NOT PS NOT P RET WR		12 14 15 16 16 16 16 0 0 0 16 0 0 0 0 0 0 0 0 0	12 0 15 2 11 14 0 0 0 0 0 0 0 0 0 0 0 0 0 0 0 0 0	0 0 0 0 0 0 0 0 0 0 0 0 0 0 0 0 0 0 0	2 1 0 3 2 0 0 0 0 0 0 0 0 0 0 0 0 0 0 0 0 0
Tyler Lacy Trevor Lawrence Jeremiah Ledbetter Walker Little Devin Lloyd Ross Matiscik Brandon McManus Ventrell Miller Henry Mondeaux Jaylon Moore Chad Muma Jimmy Murray Qadree Ollison Foyesade Oluokun Amani Oruvariye Esezi Otomewo Ayo Oyelola Derek Parish Josh Pederson Gerrit Prince Kendric Pryor Shaquille Quarterman Sammis Reyes Calvin Riddey	WR N N N OB P LT LB P P IR N NOT LB A P NOT LB A P PS PS NOT NOT P RET WR	WR P QB P LTB P P P IR	WR P QB P LT LB P P R R NOT P S R R R R P P S R R R R R R R R R R R	WR P QB P LT N P P P R R LB A NOT P P R R R R R R W R W R	WR P QB P LT N P P P IR N IR LB N P S PS PS PS PS NOT P RET WR	WR P QB NT N LB P P P R R R NOT P P RET WR	WR P QB NT N LB P P P IR N N LB P N N N N R P P R R R R R R N N R R R R	WR N N R N R R P P P L B P P R R P S NOT P S NOT P R R R R R R R R R R R R R R R R R R	WR P QB P LG LB P P P IR PS IR P NOT LB A A A PS NOT PS NOT PS RET	P QB P LG LB P IR PS IR P A NOT LB A PS NOT PS NOT PS NOT NOT NOT PT RET WR	P QB P LG LB P P IR P IR P NOT LB A A A PS NOT PS NOT PS NOT PS RET WR	P QB P LT LB P IR P IR P S S S S S S S S S S S S S S S S S S	P QB P N LB P P P IR P PS IR P PS NOT LB A A A PS NOT P RET WR	IR P QB P LT LB P P IR PS IR PS NOT LB NOT P NOT P NOT P RET WR	IR P OB P LT LB P P IR PS IR PS NOT LB NOT PS NOT NOT P RET WR	IR P N P P P LB P P IR PS IR PS NOT LB NOT PS NOT P		12 14 15 16 16 16 0 0 0 0 16 0 0 0 0 0 16 0 0 0 0	12 0 15 2 11 14 0 0 0 0 0 0 0 0 0 0 0 0 0 0 0 0 0	0 0 0 0 0 0 0 0 0 0 0 0 0 0 0 0 0 0 0	2 1 0 3 2 0 0 0 0 0 0 0 0 0 0 0 0 0 0 0 0 0
Tyler Lacy Trevor Lawrence Jeremiah Ledbetter Walker Little Devin Lloyd Ross Matiscik Brandon McManus Ventrelt Miller Henry Mondeaux Jaylon Moore Chad Muma Jimmy Murray Qadree Ollison Foyesade Oluokun Amani Oruwariye Esezi Otomewo Ayo Oyelola Derek Parish Josh Pederson Gerrit Prince Kendric Pryor Shaquille Quarterman Sammin Reyes Calvin Ridley Roy Royer Bobertson-Harris Cam Robinson	WR   N   OB	WR P QB P LT LB P P IR	WR P QB P LT LB P P IR A NOT LB A PS PS NOT NOT RET WR DE R/SUS	WR P QB P LT N P P IR A NOT LB A NOT LB A RET WR RET WR RET R R R R R R R R R R R R R R R R R	WR P QB P LT N P P P IR A NOT LB A PS PS NOT NOT P RET WR OL	WR P QB NT N N LB P P IR	WR P QB NT N N IB P P P IR N NOT LB NOT LB NOT LB NOT NOT PS NOT NOT PS RET WR RG	WR N N R R R P P P P R R P S R R P S R R R R R	WR P QB P LG P F F F F F F F F F F F F F F F F F F	P  GB  R  B  F  F  F  F  F  F  NOT  F  NOT  F  R  R  R  R  R  R  R  R  R  R  R  R	P QB P P LG LB P P P IR P P P IR P P P P P P P P P P P	P	P QB P N LB P P IR P S NOT LB NOT P P NOT NOT P RET WR	IR P QB P LT LB P P IR PS IR P P S NOT P NOT NOT P RET WR DE	IR P OB P LT LB P P IR PS IR P P PS IR P PS NOT PS NOT P RET WR DE	IR P P P P P P P IR PS IR PS IR PS NOT PS NOT PS NOT PS NOT P RET WR DE		12 14 15 16 13 14 16 0 0 0 0 16 0 0 0 0 0 0 0 0 0 0 0 0 0	12 0 15 2 11 14 0 0 0 0 0 0 0 0 0 0 0 0 0 0 0 0 0	0 0 0 0 0 0 0 0 0 0 0 0 0 0 0 0 0 0 0	2 1 0 0 0 0 0 0 0 0 0 0 0 0 0 0 0 0 0 0
Tyler Lacy Trevor Lawrence Jeremiah Ledbetter Walker Little Devin Lloyd Ross Matiscik Brandon McManus Ventrell Miller Henry Mondeaux Jaylon Moore Chad Muma Jimmy Murray Qadree Ollison Foyesade Oluokun Amani Oruwariye Esezi Otomewo Ayo Oyelola Derek Parish Josh Pederson Gerrit Prince Kendric Pryor Shaquille Quarterman Sammin Reyes Calvin Ridley Roy Royerson Nathan Rourke Brandon Schefff Tyler Shattey	WR N N OB P LT LB P P IR A NOT NOT P RET WR R R R G P P R R R R G P P R R R R R R	WR P QB P LT LB P P IR	WR P QB P LT LB P P P IR A NOT P PS PS NOT NOT P RET WR DE R/SUS PS RG	WR P QB P LT N P P P IR A IR A NOT P PS PS NOT NOT P RET WR DE R/SUS PS RG C	WR P QB P LT N P P P IR A NOT LB A PS RET WR DE PS RG P	WR P QB NT N LB P P IR N N IR P NOT PS PS WR DE LT PS RG LG	WR P QB NT N LB P P P IR	WR N N R N R R P P P R R P P R P P R P N N R R R R	WR P QB P LG LB P P IR PS IR PS IN NOT NOT PS NOT WR DE LT PS RG R P	P  QB  P  LG  LB  P  P  IR  PS  IR  NOT  PS  NOT  PS  RET  WR  DE  R  P	P QB P QB P P LG LB P P P RET WR DE LT PS RG P P P RET PS RG P P P RET PS RG P P P P RET PS RG P P P P P P P P P P P P P P P P P P	P  OB  P  LT  LB  P  P  IR  PS  IR  PS  NOT  P  NOT  P  NOT  P  CE  CE  CE  CE  CE  CE  CE  CE  CE	P QB P P N	IR P OB P LT LB P P IR PS IR P P PS IR P PS NOT P NOT NOT P RET WR DE RG P P RG P RG P P RG P RG P RG P P RG P RG P RG P P RG RG P	IR P OB P LT LB P P IR PS IR P P PS IR P PS NOT PS NOT PS NOT PS RET UR P RET R P R R P R P R R P R P R P R R P R P	IR P P P P P P IR PS IR P P P P IR PS NOT NOT PS NOT P RET WR DE C C C		12 14 15 16 13 14 16 0 0 0 0 0 0 0 0 0 0 0 0 0 0 0 0 0 0	12 0 15 2 11 14 0 0 0 0 0 0 0 0 0 0 0 0 0 0 0 0 0	0 0 0 0 0 0 0 0 0 0 0 0 0 0 0 0 0 0 0	2 1 0 3 2 0 0 0 0 0 0 0 0 0 0 0 0 0 0 0 0 0
Tyler Lacy Trevor Lawrence Jeremiah Ledbetter Walker Little Devin Lloyd Ross Matiscik Brandon McManus Ventrell Miller Henry Mondeaux Jaylon Moore Chad Muma Jimmy Murray Qadree Ollison Foyesade Oluokun Amani Oruvariye Esezi Otomewo Ayo Oyelola Derek Parish Josh Pederson Gerrit Prince Kendric Pryor Shaquille Quarterman Sammis Reyes Calvin Riddey Roy Robertson-Harris Cam Robinson Nathan Rourke Brandon Scherff Tyler Shatley Dawuane Smoot	WR   N   N   OB   P   C   C   C   C   C   C   C   C   C	WR P QB P LT LB P P P IR NOT LB P S PS PS NOT P RET WR DE R/SUS RG P PUP	WR P QB P LT LB P P IR A NOT P P RET WR DE R/SUS RG P PUP	WR P QB P LT N P P P R R R LB A NOT LB A PS	WR P QB P LT N P P P IR N IR N IR N NOT P PS PS NOT NOT P RET WR DE OL PS RG P PUP	WR P QB NT N LB P P P R NOT NOT P RET WR DE LT S R G LG P P S R G LG P P R R G LG P P R R G LG P P R R G R G P P R R G P R R G P R R G P P R R G P P R R G P P R R G P P R R G P P P R R G P P P R R G P P P R R G P P P R R G P P P R R G P P P R R G P P P R R G P P P P	WR P QB NT N LB P P P IR N N LB N NOT PS NOT PS NOT PS R R G L B R G R G P P	WR N N R R P P P LB P P R R P S NOT P S NOT P R R R C R R C R C R C R C R C R C R C	WR P QB P LG LB P P P IR PS IR PS NOT PS NOT PS NOT PS RET WR DE LT PS RG P P	P  QB  P  LG  LB  P  P  IR  P  NOT  LB  A  A  NOT  PS  NOT  PS  NOT  PS  RG  P  P  REG  P  P	P QB P QB P P LG LB P P IR P P IR P P P P P P P P P P P P P	P	P QB P P N LB P P P N N T P P N N T P N N T P R E T W R C C C P P	IR P OB P LT LB P P IR PS IR PS NOT LB NOT P NOT NOT P RET R R R R R R R P P R R R P R R P R R P R R P R R P R R P R R P R R P P R R P P P R R P P P R R P P P P R R P P P P R R P P P P P P R P	IR P OB P LT LB P P IR PS IR PS NOT LB NOT NOT PS NOT NOT PS RET R R R R R R P P R R R P P R R R P P R R R P P R R P P R R P P R R P P P R R P P P P R R P P P P R R P P P P P P P R R P	IR P P P P LB P P P IR PS NOT LB A A A A A B B A C C C C C C C C C C C		12 14 15 16 13 14 16 0 0 0 0 16 0 0 0 0 0 0 16 0 0 0 0 0	12 0 15 2 11 14 0 0 0 0 0 0 0 0 0 0 0 0 0 0 0 0 0	0 0 0 0 0 0 0 0 0 0 0 0 0 0 0 0 0 0 0	2 1 0 0 0 0 0 0 0 0 0 0 0 0 0 0 0 0 0 0
Tyler Lacy Trevor Lawrence Jeremiah Ledbetter Walker Little Devin Lloyd Ross Matiscik Brandon McManus Ventrell Miller Henry Mondeaux Jaylon Moore Chad Muma Jimmy Murray Qadree Ollison Foyesade Oluokun Amani Oruwariye Esezi Otomewo Ayo Oyelola Derek Parish Josh Pederson Gerrit Prince Kendric Pryor Shaquille Quarterman Sammis Reyes Calvin Ridley Robyerson-Harris Cam Robinson Nathan Rourke Brandon Scherff Tyler Shatey Dawuane Strange	WR   N   OB	WR P QB P LT LB P P IR A NOT LB A PS PS PS NOT P RET WR RET WR P RF RG P P P P P P P P P P P P P P P P P P	WR   P   QB   P   LT   LB   P   P   P   P   P   P   P   P   P	WR P QB P LT N P P IR A A IR LB A A T P P P S NOT NOT P RET WR R R S C P UP P	WR P QB P LT N P P IR A A SI IR LB A A A PS PS NOT NOT P RET WR OL PS RG P P P P P P P P P P P P P P P P P P	WR P QB NT N N LB P P IR	WR P QB NT N IB P P P IR NOT LB NOT LB NOT LB NOT LB NOT NOT PS NOT NOT PS RET WR RET N R R R R R R R R R R R R R R R R R R	WR N N R N R R P P P P R R P S R R P S R R R R R R	WR P QB P LG LB P P IR PS IR PS NOT LB  ^ NOT NOT PS NOT NOT P RET WR DE LT PS RG P P	P  QB  P  LG  LB  P  IR  P  IR  P  NOT  LB  A  A  PS  NOT  PS  NOT  PS  NOT  PS  NOT  PS  RG  P  P  RG  P  P  RG  P  P  RG  P  TE	P QB P P QB P P P P P P P P P P P P P P	P	P QB P N LB P P IR P S NOT LB A NOT P P NOT NOT P RET WR C C P N NOT RG C C P N	IR P QB P LT LB P P IR PS IR PS NOT LB NOT NOT NOT NOT RET WR RG P P N RG P N N RG P N N RG P N N RE RG RG P N N N RE RG RG P N N N RE RG	IR P QB P LT LB P P IR PS IR PS NOT LB NOT NOT NOT NOT P RET WR P RG P P TE	IR P P P P LB P P P IR PS IR PS NOT LB    NOT NOT NOT P RET WR C C P TE		12 14 15 16 13 14 16 0 0 0 0 16 0 0 0 0 0 0 0 0 0 0 0 0 0	12 0 15 2 11 14 0 0 0 0 0 0 0 0 0 0 0 0 0 0 0 0 0	0 0 0 0 0 0 0 0 0 0 0 0 0 0 0 0 0 0 0	2 1 0 3 2 2 0 0 0 0 0 0 0 0 0 0 0 0 0 0 0 0
Tyler Lacy Trevor Lawrence Jeremiah Ledbetter Walker Little Devin Lloyd Ross Matiscik Brandon McManus Ventrelt Miller Henry Mondeaux Jaylon Moore Chad Muma Jimmy Murray Qadree Ollison Foyesade Oluokun Amani Oruwariye Esezi Otomewo Ayo Oyetola Derek Parish Josh Pederson Gerrit Prince Kendric Pryor Shaquille Quarterman Sammis Reyes Calvin Ridley Roy Robertson-Harris Cam Robinson Nathan Rourke Brandon Scherff Tyler Shatley Dawuane Smoot Brenton Strange Leonard Taylor	WR   N   OB	WR	WR P QB P LT LB P P IR A NOT P PS PS PS PS NOT NOT P RET WR DE R/SUS PS RG P P P P P R/SUS	WR P QB P LT N P P P IR A IR A NOT P PS PS PS PS PS PS RG C PUP P R/SUS	WR P QB P LT N P P P IR A NOT P PS P	WR P QB NT N N IB LB P P IR N N N IR P N NOT P P RET WR D E LT PS RG LG P T E IR	WR P QB NT N N IB P P P IR	WR N N R R P P P R R P P R R P P R R P R	WR P QB P LG LB P P IR PS IR PS IN NOT NOT PS RET WR DE LT PS RG P P IR	P  QB  P  LG  LB  P  P  IR  P  NOT  PS  NOT  PS  RET  WR  DE  LT  PS  RO  P  RET  RO  P  RET  RO  RO  RO  RO  RO  RO  RO  RO  RO  R	P QB P QB P P LG LB P P P P P P S NOT PS NOT PS NOT PS NOT PS NOT PS RET WR DE LT PS R P P P P P P IR	P	P QB P P N	IR P QB P LT LB P P IR PS IR P P P IR PS NOT P NOT NOT P RET WR DE RG P P N R P P R R P R P R R P R P R P R R P R P R R P R R P R R P R R P R R P R R R R P R	IR P OB P LT LB P P IR PS IR P P P IR PS NOT NOT PS NOT P RET WR DE R P P T T T	IR P P P P P P P IR PS IR P P P P IR PS NOT NOT PS NOT P RET WR DE C P T E F C P T E F C C P T E F C C P T E F C C P T E F C C C P T E C C C P T E C C C C P T E C C C C C C C C C C C C C C C C C C		12 14 15 16 16 16 16 0 0 0 0 0 0 0 0 0 0 0 0 0 0	12 0 15 2 11 14 0 0 0 0 0 0 0 0 0 0 0 0 0 0 0 0 0	0 0 0 0 0 0 0 0 0 0 0 0 0 0 0 0 0 0 0	2 1 0 3 2 0 0 0 0 0 0 0 0 0 0 0 0 0 0 0 0 0
Tyler Lacy Trevor Lawrence Jeremiah Ledbetter Walker Little Devin Lloyd Ross Matiscik Brandon McManus Ventrell Miller Henry Mondeaux Jaylon Moore Chad Muma Jimmy Murray Qadree Ollison Foyesade Olluson Sersis Josh Pederson Gerrit Prince Kendric Pryor Shaquille Quarterman Sammis Reyes Calvin Ridley Roy Robertson-Harris Cam Robinson Nathan Rourke Brandon Scherff Tyler Shatley Dawuane Smoot Brenton Strange Leeonard Taylor Daniel Thomas	WR   N   OB	WR   P   QB   P   LT   LT   LT   LT   LT   LT   LT	WR   P   QB   QB   P   LT   LB   P   P   LT   CT   CT   CT   CT   CT   CT   CT	WR   P   QB   P   C   C   C   C   C   C   C   C   C	WR   P   QB   P   C   C   C   C   C   C   C   C   C	WR P QB NT N N IB P P IR	WR P QB NT N IB P P IR A IR P A NOT LB A P S NOT NOT NOT NOT P RET WR C R G C C C C C C C C C C C C C C C C	WR N N QB P P P R R P S LB P P S LB A A A P S NOT NOT P R R G LG LG R G C LG P P R R R R R R R R R R R R R R R R R	WR P QB P LG LB P P P R R P R R P NOT P R R R R R R R P R R R R R R R R R R	P  QB  P  LG  LB  P  IR  P  IR  P  NOT  LB  A  A  NOT  PS  NOT  PS  NOT  PS  NOT  PS  RG  P  RG  P  IR  P  RG  P  RE  R  P  RE  R  P	P QB P QB P P LG LB P P P R P S NOT P S NOT P S NOT P R ET WR DE LT P P S R G P P P P R P P P P P P P P P P P P P	P	P QB P N LB P P IR P P S NOT LB A NOT P P NOT P RET WR DE IR N RG C P P P P P P P P P P P P P P P P P P	IR	IR	IR P P P P LB P P IR PS IR PS NOT LB A A A A A A A A A A A A A A A A A A		12 14 15 16 13 14 16 16 0 0 0 0 0 0 0 0 0 0 0 0 0 0 0 0 0	12 0 15 2 11 14 0 0 0 0 0 0 0 0 0 0 0 0 0 0 0 0 0	0 0 0 0 0 0 0 0 0 0 0 0 0 0 0 0 0 0 0	2 1 0 3 2 0 0 0 0 0 0 0 0 0 0 0 0 0 0 0 0 0
Tyler Lacy Trevor Lawrence Jeremiah Ledbetter Walker Little Devin Lloyd Ross Matiscik Brandon McManus Ventrell Miller Henry Mondeaux Jaylon Moore Chad Muma Jimmy Murray Qadree Ollison Foyesade Oluokun Amani Oruwariye Esezi Otomewo Ayo Oyelola Derek Parish Josh Pederson Gerrit Prince Kendric Pryor Shaquille Quarterman Sammin Reyes Calvin Ridley Roy Robertson-Harris Cam Robinson Nathan Rourke Brandon Scherff Tyler Shatley Dawuane Smoot Brenton Strange Leonard Taylor	WR   N   N   N   N   N   N   N   N   N	WR	WR P QB P LT LB P P IR A NOT P PS PS PS PS NOT NOT P RET WR DE R/SUS PS RG P P P P P R/SUS	WR P QB P LT N P P P IR A IR A NOT P PS PS PS PS PS PS RG C PUP P R/SUS	WR P QB P LT N P P P IR A NOT P PS P	WR P QB NT N N IB LB P P IR N N N IR P N NOT P P RET WR D E LT PS RG LG P T E IR	WR P QB NT N N IB P P P IR	WR N N R R P P P R R P P R R P P R R P R	WR P QB P LG LB P P IR PS IR PS IN NOT NOT PS RET WR DE LT PS RG P P IR	P  QB  P  LG  LB  P  P  IR  P  NOT  PS  NOT  PS  RET  WR  DE  LT  PS  RO  P  RET  RO  P  RET  RO  RO  RO  RO  RO  RO  RO  RO  RO  R	P QB P QB P P LG LB P P P P P P S NOT PS NOT PS NOT PS NOT PS NOT PS RET WR DE LT PS R P P P P P P IR	P	P QB P P N	IR P QB P LT LB P P IR PS IR P P P IR PS NOT P NOT NOT P RET WR DE RG P P N R P P R R P R P R R P R P R P R R P R P R R P R R P R R P R R P R R P R R R R P R	IR P OB P LT LB P P IR PS IR P P P IR PS NOT NOT PS NOT P RET WR DE R P P T T T	IR P P P P P P P IR PS IR P P P P IR PS NOT NOT PS NOT P RET WR DE C P T E F C P T E F C C P T E F C C P T E F C C P T E F C C C P T E C C C P T E C C C C P T E C C C C C C C C C C C C C C C C C C		12 14 15 16 16 16 16 0 0 0 0 0 0 0 0 0 0 0 0 0 0	12 0 15 2 11 14 0 0 0 0 0 0 0 0 0 0 0 0 0 0 0 0 0	0 0 0 0 0 0 0 0 0 0 0 0 0 0 0 0 0 0 0	2 1 0 3 2 0 0 0 0 0 0 0 0 0 0 0 0 0 0 0 0 0
Tyler Lacy Trevor Lawrence Jeremiah Ledbetter Walker Little Devin Lloyd Ross Matiscik Brandon McManus Ventrell Miller Henry Mondeaux Jaylon Moore Chad Muma Jimmy Murray Gadree Ollison Foyesade Oluokun Amani Oruvariye Esezi Otomewo Ayo Oyelola Derek Parish Josh Pederson Gerrit Prince Kendric Pryor Shaquille Quarterman Sammis Reyes Calvin Riddey Roy Robertson-Harris Cam Robinson Nathan Rourke Brandon Scherff Tyler Shattey Dawuane Smoot Brenton Strange Leonard Taylor Daniel Thomas Tommy Togiai Cole Van Lanen Travon Walker	WR   N   N   N   N   N   N   N   N   N	WR   P   QB   P   LT   LT   LT   LT   LT   LT   LT	WR   P   QB   P   LT   LB   P   P   LT   C   C   C   C   C   C   C   C   C	WR P QB P CB P LT N P P R IR A NOT LB A PS PS NOT NOT P R ET WR DE R/SUS R G C PUP P R/SUS P R/SUS P R SAM	WR P QB P IT N P P IR A IR LB A NOT LB A PS PS NOT NOT P RET WR DE OL P P IR IR A NOT LB A A A A A A A A A A A A A A A A A A	WR P QB NT N N IB P P IR	WR P QB NT N IB P P IR A IR P A NOT LB A PS NOT NOT NOT P RET WR DE LT IN R G LG P P IN R G R G LG P P R R G LG P P R R G LG P P R R R R R R R R R R R R R R R R R	WR N N QB P P P R R P P R R P S R R R R R R R R R	WR P QB P LG LB P P P IR PS IR PS IR PS NOT PS NOT PS RG P P IR PS RG P P R ROT NOT NOT NOT PS RG P P R RG P R ROT NOT NOT R R RG P R R R R R R R R R R R R R R R	P  QB  P  LG  LB  P  P  IR  P  NOT  LB  A  A  NOT  PS  NOT  PS  NOT  PS  RG  P  TE  IR  P  NOT  NOT  P  RET  IR  P  NOT  PS  NOT  PS  NOT  PS  NOT  PS  NOT  NOT  P  RET  NOT  NOT  NOT  NOT  NOT  NOT  NOT  P  RET  NOT  NOT  NOT  NOT  NOT  NOT  NOT  N	P QB P QB P P LG LB P P P R P S NOT P S NOT P P R ET WR DE LT P P P R G P P P P R G P P P P R G P P P P	P	P QB P P N LB P P P N N T P P N N T WR DE IR N R G C P P SAM	IR	IR	IR P P N P P P P IR PS NOT LB A A A A A A A A A A A A A A A A A A		12 14 15 16 13 14 16 0 0 0 0 16 0 0 0 0 0 0 0 0 0 0 0 0 0	12 0 15 2 11 14 0 0 0 0 0 0 0 0 0 0 0 0 0 0 0 0 0	0 0 0 0 0 0 0 0 0 0 0 0 0 0 0 0 0 0 0	2 1 0 0 0 0 0 0 0 0 0 0 0 0 0 0 0 0 0 0
Tyler Lacy Trevor Lawrence Jeremiah Ledbetter Walker Little Devin Lloyd Ross Matiscik Brandon McManus Ventrelt Miller Henry Mondeaux Jaylon Moore Chad Muma Jimmy Murray Qadree Ollison Foyesade Oluokun Amani Oruwariye Esezi Otomewo Ayo Oyelola Derek Parish Josh Pederson Gerrit Prince Kendric Pryor Shaquille Quarterman Sammin Reyes Calvin Ridley Roy Robertson-Harris Cam Robinson Nathan Rourke Brandon Schefff Tyler Shattey Dawuane Smoot Brenton Strange Leonard Taylor Daniel Thomas Tommy Togiai Cole Van Lanen Travon Walker Parker Washington	WR   N   OB	WR	WR   P   QB   P   LT   LB   P   P   P   P   P   P   P   P   P	WR   P   QB   P   C   C   C   P   P   P   P   R   C   P   P   P   R   C   P   P   P   P   P   P   P   P   P	WR P QB P LT N P P P IR A NOT LB A A PS PS NOT NOT P RET WR OL PS RG P P IR P P IR P P IR P IR NOT NOT P RET NOT NOT NOT P RET NOT NOT NOT P RET NOT NOT NOT NOT RET NOT NOT NOT NOT RET NOT NOT NOT NOT NOT NOT NOT NOT NOT NO	WR P QB NT N N LB P P P IR	WR P QB NT N IB P P P IR N NOT LB NOT LB NOT NOT PS NOT NOT P RET WR DE LT N R R P IR P NOT NOT P R R R R R P R R R R P R R R R R R R	WR N N R N R R P P P P IR PS IR PS IR P NOT NOT P RET WR P R G P IR P R R R R R R R R R R R R R R R R	WR P QB P LG LB P P IR PS IR PS IN NOT NOT P RET WR DE LT PS RG P P IR P NOT N NOT N SAM IR	P  GB  P  LG  LB  P  P  IR  PS  IR  P  NOT  NOT  PS  RET  WR  LT  PS  RG  P  P  RG  P  ROT  NOT  NOT  NOT  NOT  NOT  NOT  NOT	P QB P QB P P LG LB P P P P P P P P P P P P P P P P P P	P	P QB P P N N LB P P IR P P S N N O T P P S N O T P P S N O T P P S N O T P P S N O T P P S N O T P P S P S N O T P P S N O T P P S N O T P P S N O T P P S N O T P P S N O T P P S N O T P P S S N O T P P S S N O T P S N O T P S	IR	IR	IR		12 14 15 16 13 14 16 16 0 0 0 0 0 0 0 0 0 0 0 0 0 0 0 0 0	12 0 15 2 11 14 0 0 0 0 0 0 0 0 0 0 0 0 0 0 0 0 0	0 0 0 0 0 0 0 0 0 0 0 0 0 0 0 0 0 0 0	2 1 0 3 2 0 0 0 0 0 0 0 0 0 0 0 0 0 0 0 0 0
Tyler Lacy Trevor Lawrence Jeremiah Ledbetter Walker Little Devin Lloyd Ross Matiscik Brandon McManus Ventrelt Miller Henry Mondeaux Jaylon Moore Chad Muma Jimmy Murray Qadree Oltison Foyesade Oltokun Amani Oruvariye Esezi Otomewo Ayo Oyelola Derek Parish Josh Pederson Gerrit Prince Kendric Pryor Shaquille Quarterman Sammis Reyes Calvin Ridley Roy Robertson-Harris Cam Robinson Nathan Rourke Brandon Scherff Tyler Shatley Dawuane Smoot Brenton Strange Leonard Taylor Daniel Thomas Tommy Togjai Cole Van Lanen Travon Walker Parker Washington Darious Williams	WR   N   N   OB   P   LT   LB   CB   CB   CB   CB   CB   CB   CB	WR	WR   P   QB   P   LT   LB   P   P   P   P   P   P   P   P   P	WR   P   QB   P   CB   P   CB   P   CB   P   CB   P   CB   CB	WR P QB P LT N P P P IR	WR P QB NT N N LB P P P IR N N IR P N NOT P P SAM IR P NOT P TE IR P NOT P NOT P TE IR P NOT P TE IR P NOT P SAM IR CB	WR P QB NT N LB P P P IR	WR N N QB P P P R R P P R R P P R R P NOT NOT P R R R C B R R R P R R R R R R R R R R R R R R R	WR P QB P LG LB P P IR PS IR PS IR PS NOT NOT NOT PS RET WR DE LT PS RG P P P NOT	P  QB  P  LG  LB  P  P  IR  P  NOT  LB  A  A  S  NOT  PS  RG  P  T  IR  P  RG  RG  P  ROT  NOT  RG  RG  P  RG  RG  RG  RG  RG  RG  RG	P QB P QB P P P P P P P P P P P P P P P	P	P QB P P N LB P P P S NOT P P NOT NOT P P N N R G C P P S S M W R C B P S S M W R C B P N S M W R C B P N S M M R C B C C B S M M W R C B P S M M R C C B P S M M R C C B C C C B C C C C C C C C C C C C	IR P OB P LT LB P P IR PS IR P P P IR PS NOT P NOT NOT P RET WR DE R P NOT P C B C B C C B C C B C C B C C C B C	IR P OB P LT LB P P IR PS IR P P P IR PS NOT PS NOT P RET WR DE IR P P NOT P P T T P P T S AM P P T C B C B C B C B C B C B C B C B C B C	IR P P N P P P P IR PS IR PS IR PS NOT S NOT PS NOT NOT P T T R C C P T IR NOT NOT NOT P T R C C P T C C C P T C C C C C C C C C C C		12 14 15 16 13 14 16 0 0 0 0 0 16 0 0 0 0 0 0 0 0 0 0 0 0	12 0 15 2 11 14 0 0 0 0 0 0 0 0 0 0 0 0 0 0 0 0 0	0 0 0 0 0 0 0 0 0 0 0 0 0 0 0 0 0 0 0	2 1 0 0 0 0 0 0 0 0 0 0 0 0 0 0 0 0 0 0
Tyler Lacy Trevor Lawrence Jeremiah Ledbetter Walker Little Devin Lloyd Ross Matiscik Brandon McManus Ventrell Miller Henry Mondeaux Jaylon Moore Chad Muma Jimmy Murray Qadree Ollison Foyesade Olluson Foyesade Olusohu Amani Oruvariye Esezi Otomewo Ayo Oyelola Derek Parish Josh Pederson Gerrit Prince Kendric Pryor Shaquille Quarterman Sammis Reyes Calvin Riddey Roy Robertson-Harris Cam Robinson Nathan Rourke Brandon Scherff Tyler Shatley Dawuane Smoot Brenton Strange Leonard Taylor Daniel Thomas Tommy Togiai Cole Van Lanen Travon Walker Parker Washington Darious Williams	WR   N   N   OB   P   LT   C   C   C   C   C   C   C   C   C	WR   P   QB   P   LT   LB   P   P   P   P   P   P   P   P   P	WR   P   QB   P   LT   LB   P   P   P   P   P   P   P   P   P	WR P QB P IT N P P IR A A A B B B B B B B B B B B B B B B B	WR P QB P LT N P P IR A A NOT LB A A PS PS NOT NOT P RET WR DE OL PS RG P P IR P IR CB RG P P IR R CB RG P P IR R CB RG P P IR R CB RG P P R R R R R R R R R R R R R R R R	WR P QB NT N N IB P P IR	WR P QB NT N IB P P IR A A A A A A A A A A A A A A A A A A	WR N N QB P P P R R P P R R P S R R R R R R R R R	WR P QB P LG P F LB P P IR PS IR P A A A A A A A A A A A A A A A A A A	P  QB  P  LG  LB  P  P  IR  P  NOT  LB  ^  NOT  PS  NOT  PS  NOT  PS  RG  P  TE  IR  P  NOT  PS  RG  P  C  C  C  C  C  C  C  C  C  C  C  C	P	P	P QB P P N LB P P IR P P S N N O T P P N O T WR DE IR N P P S A M WR C B P S A M WR C C B P P S C D S A M WR C C B P P S C D C D S A M WR C C B P P S C D C D S A M WR C C B P P S C D C D C D C D C D C D C D C D C D C	IR	IR	IR		12 14 15 16 13 14 16 0 0 0 0 16 0 0 0 0 0 0 0 0 0 0 0 0 0	12 0 15 2 11 14 0 0 0 0 0 0 0 0 0 0 0 0 0 0 0 0 0	0 0 0 0 0 0 0 0 0 0 0 0 0 0 0 0 0 0 0	2 1 0 0 0 0 0 0 0 0 0 0 0 0 0 0 0 0 0 0
Tyler Lacy Trevor Lawrence Jeremiah Ledbetter Walker Little Devin Lloyd Ross Matiscik Brandon McManus Ventrell Miller Henry Mondeaux Jaylon Moore Chad Muma Jimmy Murray Qadree Ollison Foyesade Olluokun Amani Oruwariye Esezi Otomewo Ayo Oyelola Derek Parish Josh Pederson Gerrit Prince Kendric Pryor Shaquille Quarterman Sammis Reyes Calvin Ridley Roy Robertson-Harris Cam Robinson Nathan Rourke Brandon Scherff Tyler Shatley Dawuane Smoot Brenton Strange Leonard Taylor Daniel Thomas Tommy Togiai Cole Van Lanen Travon Walker Parker Washington Darice Vallitums	WR   N   N   OB   P   LT   LB   CB   CB   CB   CB   CB   CB   CB	WR	WR   P   QB   P   LT   LB   P   P   P   P   P   P   P   P   P	WR   P   QB   P   CB   P   CB   P   CB   P   CB   P   CB   CB	WR P QB P LT N P P P IR	WR P QB NT N N LB P P P IR N N IR P N NOT P P SAM IR P NOT P TE IR P NOT P NOT P TE IR P NOT P TE IR P NOT P SAM IR CB	WR P QB NT N LB P P P IR	WR N N QB P P P R R P P R R P P R R P NOT NOT P R R R C B R R R P R R R R R R R R R R R R R R R	WR P QB P LG LB P P IR PS IR PS IR PS NOT NOT NOT PS RET WR DE LT PS RG P P P NOT	P  QB  P  LG  LB  P  P  IR  P  NOT  LB  A  A  S  NOT  PS  RG  P  T  IR  P  RG  RG  P  ROT  NOT  RG  RG  P  RG  RG  RG  RG  RG  RG  RG	P QB P QB P P P P P P P P P P P P P P P	P	P QB P P N LB P P P S NOT P P NOT NOT P P N N R G C P P S S M W R C B P S S M W R C B P N S M W R C B P N S M M R C B C C B S M M W R C B P S M M R C C B P S M M R C C B C C C B C C C C C C C C C C C C	IR P OB P LT LB P P IR PS IR P P P IR PS NOT P NOT NOT P RET WR DE R P NOT P C B C B C C B C C B C C B C C C B C	IR P OB P LT LB P P IR PS IR P P P IR PS NOT PS NOT P RET WR DE IR P P NOT P P T T P P T S AM P P T C B C B C B C B C B C B C B C B C B C	IR P P N P P P P IR PS IR PS IR PS NOT S NOT PS NOT NOT P T T R C C P T IR NOT NOT NOT P T R C C P T C C C P T C C C C C C C C C C C		12 14 15 16 13 14 16 0 0 0 0 0 16 0 0 0 0 0 0 0 0 0 0 0 0	12 0 15 2 11 14 0 0 0 0 0 0 0 0 0 0 0 0 0 0 0 0 0	0 0 0 0 0 0 0 0 0 0 0 0 0 0 0 0 0 0 0	2 1 0 0 0 0 0 0 0 0 0 0 0 0 0 0 0 0 0 0

LEGEND

CAPS=Starter, P=Player was a substitution, X=Did Not Play (Non-injury), N=On Inactive List, PS=Practice Squad, NOT=Not on Roster, IR=Injured Reserve, RET=Reserve/Retired, #=Roster Exemption, IRD=Injured Reserve - Designated For Return, R/SUS=Reserve/League Susp., PUP=Active/PUP, ^=With Other Team



# **GAME-BY-GAME STARTERS**

						2023	REGULAR	SEASON							
							OFFENS	E							
DATE	OPPONENT	WR	WR	LT	LG	C	RG	RT	OL	TE	QB	RB	WR	TE	TE
9/10	at Indianapolis	C. Kirk	Z. Jones	W. Little	B. Bartch	L. Fortner	B. Scherff	A. Harrison		E. Engram	T. Lawrence	T. Etienne Jr.	C. Ridley		
9/17	Kansas City	C. Kirk	Z. Jones	W. Little	B. Bartch	L. Fortner	B. Scherff	A. Harrison		E. Engram	T. Lawrence	T. Etienne Jr.	C. Ridley		
9/24	Houston	C. Kirk		W. Little	B. Bartch	L. Fortner	B. Scherff	A. Harrison		E. Engram	T. Lawrence	T. Etienne Jr.	C. Ridley	L. Farrell	
10/1	Atlanta	C. Kirk	T. Jones	W. Little	T. Shatley	L. Fortner	B. Scherff	A. Harrison		E. Engram	T. Lawrence	T. Etienne Jr.	C. Ridley		
10/8	at Buffalo	C. Kirk		C. Robinson	W. Little	L. Fortner	B. Scherff	A. Harrison		E. Engram	T. Lawrence	T. Etienne Jr.	C. Ridley	L. Farrell	
10/15	Indianapolis	C. Kirk		C. Robinson	T. Shatley	L. Fortner	B. Scherff	A. Harrison		B. Strange	T. Lawrence	T. Etienne Jr.	C. Ridley	L. Farrell	
10/19	at New Orleans	C. Kirk	J. Agnew	C. Robinson	T. Shatley	L. Fortner	B. Scherff	A. Harrison		E. Engram	T. Lawrence	T. Etienne Jr.	C. Ridley		
10/29	at Pittsburgh	C. Kirk		C. Robinson	T. Shatley	L. Fortner	B. Scherff	A. Harrison		E. Engram	T. Lawrence	T. Etienne Jr.	C. Ridley	L. Farrell	
11/12	San Francisco	C. Kirk		C. Robinson	W. Little	L. Fortner	B. Scherff	A. Harrison		E. Engram	T. Lawrence	T. Etienne Jr.	C. Ridley	L. Farrell	
11/19	Tennessee	C. Kirk		C. Robinson	W. Little	L. Fortner	B. Scherff	A. Harrison		E. Engram	T. Lawrence	T. Etienne Jr.	C. Ridley	B. Strange	
11/26	at Houston	C. Kirk	Z. Jones	C. Robinson	W. Little	L. Fortner	B. Scherff	A. Harrison		E. Engram	T. Lawrence	T. Etienne Jr.	C. Ridley		
12/4	Cincinnati	C. Kirk	Z. Jones	W. Little	E. Cleveland	L. Fortner	B. Scherff	A. Harrison		E. Engram	T. Lawrence	T. Etienne Jr.	C. Ridley		
12/10	at Cleveland	P. Washington	Z. Jones	E. Cleveland	T. Shatley	L. Fortner	B. Scherff	A. Harrison		E. Engram	T. Lawrence	T. Etienne Jr.	C. Ridley		
12/17	Baltimore		Z. Jones	W. Little	E. Cleveland	L. Fortner	B. Scherff	A. Harrison	B. Hance	L. Farrell	T. Lawrence	T. Etienne Jr.	C. Ridley		
12/24	at Tampa Bay	C. Ridley		W. Little	E. Cleveland	L. Fortner	B. Scherff	A. Harrison		E. Engram	T. Lawrence	T. Etienne Jr.		L. Farrell	B. Strange
12/31	Carolina	C. Ridley		C. Robinson	T. Shatley	L. Fortner	B. Scherff	A. Harrison		E. Engram	C. Beathard	T. Etienne Jr.		L. Farrell	B. Strange
1/7	at Tennessee														

	2023 REGULAR SEASON														
	DEFENSE														
DATE	OPPONENT	NT	DL	DL	OLB	LB	LB	OLB	СВ	СВ	FS	SS	NICKEL		
9/10	at Indianapolis		F. Fatukasi	R. Robertson-Harris	J. Allen	F. Oluokun	D. Lloyd	T. Walker	T. Campbell	D. Williams	A. Cisco	R. Jenkins	T. Herndon		
9/17	Kansas City	A. Gotsis	F. Fatukasi	R. Robertson-Harris	J. Allen	F. Oluokun	D. Lloyd	T. Walker	T. Campbell	D. Williams	A. Cisco	R. Jenkins			
9/24	Houston	A. Gotsis	F. Fatukasi	R. Robertson-Harris	J. Allen	F. Oluokun	D. Lloyd	T. Walker	T. Campbell	D. Williams	A. Cisco	R. Jenkins			
10/1	Atlanta	A. Gotsis	F. Fatukasi	R. Robertson-Harris	J. Allen	F. Oluokun	C. Muma	T. Walker	T. Campbell	D. Williams	A. Cisco	R. Jenkins			
10/8	at Buffalo		F. Fatukasi	R. Robertson-Harris	J. Allen	F. Oluokun	C. Muma	T. Walker	T. Campbell	D. Williams	A. Cisco	R. Jenkins	T. Herndon		
10/15	Indianapolis	J. Ledbetter	F. Fatukasi	R. Robertson-Harris	J. Allen	F. Oluokun	D. Lloyd	T. Walker	T. Campbell	D. Williams	A. Cisco	R. Jenkins			
10/19	at New Orleans	J. Ledbetter	F. Fatukasi	R. Robertson-Harris	J. Allen	F. Oluokun	D. Lloyd	T. Walker	M. Brown	D. Williams	A. Cisco	R. Jenkins			
10/29	at Pittsburgh		F. Fatukasi	R. Robertson-Harris	J. Allen	F. Oluokun	D. Lloyd	T. Walker	M. Brown	D. Williams	A. Wingard	R. Jenkins	T. Herndon		
11/12	San Francisco	A. Gotsis	F. Fatukasi	R. Robertson-Harris	J. Allen	F. Oluokun	D. Lloyd	T. Walker	T. Campbell	D. Williams	A. Cisco	R. Jenkins			
11/19	Tennessee	A. Gotsis	F. Fatukasi	R. Robertson-Harris	J. Allen	F. Oluokun	D. Lloyd	T. Walker	M. Brown	D. Williams	A. Cisco	R. Jenkins			
11/26	at Houston	A. Gotsis	F. Fatukasi	R. Robertson-Harris	J. Allen	F. Oluokun	D. Lloyd	T. Walker	M. Brown	D. Williams	A. Cisco	R. Jenkins			
12/4	Cincinnati		F. Fatukasi	R. Robertson-Harris	J. Allen	F. Oluokun	D. Lloyd	T. Walker	T. Campbell	D. Williams	A. Cisco	R. Jenkins	T. Herndon		
12/10	at Cleveland	A. Gotsis	D. Hamilton	R. Robertson-Harris	J. Allen	F. Oluokun	D. Lloyd	T. Walker	M. Brown	D. Williams	A. Cisco	R. Jenkins			
12/17	Baltimore	D. Hamilton	F. Fatukasi	R. Robertson-Harris	J. Allen	F. Oluokun	D. Lloyd	T. Walker	M. Brown	D. Williams	A. Wingard	R. Jenkins			
12/24	at Tampa Bay		F. Fatukasi	R. Robertson-Harris	J. Allen	F. Oluokun	D. Lloyd	T. Walker	T. Campbell	D. Williams	A. Cisco	R. Jenkins	A. Johnson		
12/31	Carolina		F. Fatukasi	R. Robertson-Harris	J. Allen	F. Oluokun	D. Lloyd	T. Walker	T. Campbell	D. Williams	A. Cisco	R. Jenkins	A. Johnson		
1/7	at Tennessee														

Rookies underlined.

# **WEEK-BY-WEEK LEADERS**

		SCORING		RUSHING YA	RUSHING YARDS		s _	RECEIVING YAR	eds.	TACKLES	<b>S</b>	SOLO TACK	LES	SACKS		INTERCEPTIONS	FORCED FUMBI	ES	RECOVERED FUMBLES		PASSING YAR	DS_	CARRIES	
DATE	OPPONENT	PLAYER		PLAYER		RECEPTION: PLAYER				PLAYER		PLAYER		PLAYER	NO.					NO.			PLAYER	NO.
09/10	at Colts	B. McManus	7	T. Etienne Jr.	77	C. Ridley	8	C. Ridley 1	01	F. Oluokun	13	F. Oluokun	8	J. Allen	3.0	T. Campbell 1	A. Cisco T. Campbell	1	D. Lloyd	1	T. Lawrence	241	T. Etienne Jr.	18
09/17	Chiefs	B. McManus	9	T. Etienne Jr.	40	C. Kirk	11	C. Kirk	10	D. Lloyd	11	F. Oluokun R. Jenkins	6	K. Chaisson	1.0	A. Cisco 1	T. Herndon D. Williams	1	F. Oluokun	1	T. Lawrence	216	T. Etienne Jr.	12
09/24	Texans	T. Bigsby C. Kirk	6	T. Etienne Jr.	88	E. Engram	7	E. Engram	67	F. Oluokun	14	F. Oluokun	8			-					T. Lawrence	279	T. Etienne Jr.	19
10/01	Falcons	B. McManus	11	T. Etienne Jr.	55	C. Kirk	8	C. Kirk	84	F. Oluokun	9	F. Oluokun	8	J. Allen	3.0	D. Williams 1 A. Cisco	J. Allen	1	F. Oluokun A. Blackson	1	T. Lawrence	207	T. Etienne Jr.	20
10/08	at Bills	T. Etienne Jr.	14	T. Etienne Jr.	136	C. Ridley	7	C. Ridley 1	22	D. Williams	7	D. Williams	7	-		D. Williams 1	D. Williams	1	T. Walker	1	T. Lawrence	315	T. Etienne Jr.	26
10/15	Colts	B. McManus	13	T. Etienne Jr.	55	E. Engram	7	C. Kirk	49	F. Oluokun	15	F. Oluokun	10	J. Allen K. Chaisson	1.0	R. Jenkins 1 A. Cisco D. Williams	J. Allen	1			T. Lawrence	181	T. Etienne Jr.	18
10/19	at Saints	T. Etienne Jr.	12	T. Lawrence	59	C. Kirk	6	C. Kirk	90	F. Oluokun	14	F. Oluokun	9	D. Smoot	1.0	F. Oluokun 1	D. Smoot	1			T. Lawrence	204	T. Etienne Jr.	14
10/29	at Steelers	B. McManus	12	T. Etienne Jr.	79	E. Engram	10	E. Engram	88	F. Oluokun	11	F. Oluokun	9	J. Allen	2.0	A. Wingard 1 A. Johnson	F. Oluokun	1			T. Lawrence	292	T. Etienne Jr.	24
11/12	49ers	B. McManus	3	T. Etienne Jr.	35	C. Kirk	6	C. Kirk 1	04	D. Lloyd	10	D. Lloyd	7	F. Oluokun	2.0	-					T. Lawrence	185	T. Etienne Jr.	9
11/19	Titans	T. Lawrence C. Ridley	12	T. Etienne Jr.	52	C. Ridley	7	C. Ridley 1	03	D. Lloyd	11	D. Lloyd	5	F. Oluokun A. Cisco T. Walker J. Allen	0.5				F. Oluokun	1	T. Lawrence	262	T. Etienne Jr.	14
11/26	at Texans	B. McManus	10	T. Etienne Jr.	56	E. Engram C. Ridley	5	C. Kirk C. Ridley	89	F. Oluokun	11	F. Oluokun	8	J. Allen	2.5	_	-				T. Lawrence	364	T. Etienne Jr.	20
12/04	Bengals	B. McManus	7	T. Etienne Jr.	45	E. Engram	9	E. Engram	82	F. Oluokun	13	F. Oluokun D. Lloyd	8	J. Allen	1.5	J. Allen 1	-				T. Lawrence	258	T. Etienne Jr.	11
12/10	at Browns	E. Engram	12	T. Etienne Jr.	35	E. Engram	11	E. Engram	95	D. Lloyd	11	M. Brown	7	A. Johnson	1.0	D. Williams 1	A. Wingard A. Johnson	1	D. Lloyd J. Ledbetter	1	T. Lawrence	257	T. Etienne Jr.	14
12/17	Ravens	J. Agnew	6	T. Lawrence		C. Ridley Z. Jones	5			A. Wingard D. Lloyd	11	A. Wingard	10	R. Jenkins T. Walker A. Gotsis	1.0	R. Jenkins 1	-				T. Lawrence	264	T. Etienne Jr.	10
12/24	at Buccaneers	C. Ridley	12	T. Lawrence	29	E. Engram	10	E. Engram	95	F. Oluokun	12	F. Oluokun	7	T. Walker R. Robertson- Harris	1.0	_	-				T. Lawrence	211	T. Etienne Jr.	6
12/31	Panthers	B. McManus	14	T. Etienne Jr.	102	E. Engram	6	E. Engram	60	T. Campbell	8	T. Campbell T. Walker	6	J. Allen	3.0	A. Johnson 1					C. Beathard	178	T. Etienne Jr.	16
	at Titans					-		-						-		-					-			
	TIMES LED DING TIES)	B. MCMANUS		T. ETIENNE JR.	13	E. ENGRAM	8	C. KIRK E. ENGRAM	6	F. OLUOKUN	9	F. OLUOKUN	10	J. ALLEN	8	D. WILLIAMS 4	D. WILLIAMS J. ALLEN	2	F. OLUOKUN	3	T. LAWRENCE	15	T. ETIENNE JR.	16



# **DEFENSIVE STATS**

POS.	PLAYER	TKL.	AST.	<b>TOTAL</b>	TFL	SACKS/YDS.	PR	FR	FF	INT./YDS.	PD
LB	F. Oluokun	108	58	166	8	2.5/13.0	10	3	1	1/24	6
LB	D. Lloyd	71	51	122	2	0.0/0.0	0	2	0	0/0	7
S	R. Jenkins	59	34	93	5	1.0/8.0	1	0	0	2/42	9
OLB	J. Allen	41	20	61	16	16.5/120.5	31	0	2	1/8	1
S	A. Cisco	41	19	60	1	0.5/3.5	1	0	1	3/39	4
CB	T. Campbell	36	18	54	2	0.0/0.0	0	0	1	1/0	5
CB	D. Williams	43	8	51	3	0.0/0.0	0	0	2	4/72	19
OLB	T. Walker	26	24	50	9	9.0/67.5	17	1	0	0/0	2
CB	T. Herndon	30	15	45	1	0.0/0.0	3	0	1	0/0	8
S	A. Wingard	31	9	40	1	0.0/0.0	1	0	1	1/0	2
CB	M. Brown	25	9	34	0	0.0/0.0	0	0	0	0/0	4
DL	R. Robertson-Harris	15	17	32	3	3.5/26.5	11	0	0	0/0	1
DL	A. Gotsis	18	7	25	3	1.0/3.0	7	0	0	0/0	4
DL	F. Fatukasi	16	8	24	3	0.0/0.0	2	0	0	0/0	1
DL	J. Ledbetter	7	16	23	1	0.0/0.0	1	1	0	0/0	1
OLB	K. Chaisson	9	4	13	4	2.0/11.0	8	0	0	0/0	1
DT	A. Blackson	8	5	13	2	0.0/0.0	0	3	0	0/0	0
S	A. Johnson	9	3	12	0	1.0/4.0	1	0	1	2/50	3
DL	T. Lacy	5	7	12	1	0.0/0.0	2	0	0	0/0	1
LB	C. Muma	5	7	12	0	0.0/0.0	0	0	0	0/0	2
CB	G. Junior	7	4	11	2	0.0/0.0	0	0	0	0/0	1
0LB	D. Smoot	8	2	10	0	1.0/6.0	3	0	1	0/0	0
DT	D. Hamilton	4	4	8	1	0.0/0.0	0	0	0	0/0	0
OLB	Y. Abdullah	1	0	1	0	0.0/0.0	1	0	0	0/0	0
S	D. Thomas	0	1	1	0	0.0/0.0	0	0	0	0/0	0
	JAGUARS TOTALS	623	350	973	68	38.0/263.0	100	10	11	15/235	82
	OPP. TOTALS	670	333	1,003	81	41.0/251.0	90	15	19	12/110	68

Ast.=Assist, TFL=Tackle for a Loss	PR=Pressures,	Int.=Interception	, FR=Fumble Recovery	, FF=Forced Fumb	le, PD=Pass Defense

	2023 JAGUARS SPE	CIAL TE	AMS	
POS.	PLAYER	TKL.	AST.	COMB.
LS	Matiscik, Ross	8	0	8
S	Thomas, Daniel	7	0	7
LB	Johnson, Caleb	4	1	5
S	Wingard, Andrew	4	1	5
LB	Muma, Chad	3	0	3
S	Johnson, Antonio	2	1	3
LB	Quarterman, Shaquille	1	1	2
TE	Farrell, Luke	1	0	1
CB	Herndon, Tre	1	0	1
K	McManus, Brandon	1	0	1
S	Jenkins, Rayshawn	0	1	1
	TOTALS	32	5	37

				DEFENSIVE STATS BY RA	ANK				
SACKS		INTERCEPTIONS	3	TACKLES FOR LOS	S	PASSES DEFENSE	D	PRESSURES	
PLAYER	NO.	PLAYER	NO.	PLAYER	NO.	PLAYER	NO.	PLAYER	NO.
J. Allen	16.5	D. Williams	4	J. Allen	16	D. Williams	19	J. Allen	31
T. Walker	9.0	A. Cisco	3	T. Walker	9	R. Jenkins	9	T. Walker	17
R. Robertson-Harris	3.5	R. Jenkins	2	F. Oluokun	8	T. Herndon	8	R. Robertson-Harris	11
F. Oluokun	2.5	A. Johnson	2	R. Jenkins	5	D. Lloyd	7	F. Oluokun	10
K. Chaisson	2.0	J. Allen	1	K. Chaisson	4	F. Oluokun	6	K. Chaisson	8
A. Gotsis	1.0	T. Campbell	1	F. Fatukasi	3	T. Campbell	5	A. Gotsis	7
R. Jenkins	1.0	F. Oluokun	1	A. Gotsis	3	M. Brown	4	T. Herndon	3
A. Johnson	1.0	A. Wingard	1	R. Robertson-Harris	3	A. Cisco	4	D. Smoot	3
D. Smoot	1.0			D. Williams	3	A. Gotsis	4	F. Fatukasi	2
A. Cisco	0.5			A. Blackson	2	A. Johnson	3	T. Lacy	2
				T. Campbell	2	C. Muma	2	Y. Abdullah	1
				G. Junior	2	T. Walker	2	A. Cisco	1
				D. Lloyd	2	A. Wingard	2	R. Jenkins	1
				A. Cisco	1	J. Allen	1	A. Johnson	1
				D. Hamilton	1	K. Chaisson	1	J. Ledbetter	1
				T. Herndon	1	F. Fatukasi	1	A. Wingard	1
				T. Lacy	1	G. Junior	1		
				J. Ledbetter	1	T. Lacy	1		
				A. Wingard	1	J. Ledbetter	1		
						R. Robertson-Harris	1		

# **BIG PLAYS**

09/10 at Indianapolis 09/17 Kansas City 09/24 Houston	11	PLAYER Trevor Lawrence	QTR	DR RESULT	CAIN	PLAYER	OTD	DD DECLUT	CAIN	DLAVED	OTR	DD DECLUIT
09/17 Kansas City 09/24 Houston		Trevor Lawrence			GAIIN	PLATER	uik	DR RESULT	GAIN	FLATER	G.114	DR RESULT
09/17 Kansas City			4	TD	24	Calvin Ridley	1	TD	48	Jamal Agnew (PR)	4	Punt
09/24 Houston		Travis Etienne Jr.	4	TD	29	Calvin Ridley	2	TD		The state of the s		
09/24 Houston					26	Evan Engram	3	FG				
09/24 Houston	18	Trevor Lawrence	4	Downs	26	Calvin Ridley	2	FG				
,					45	Christian Kirk	3	FG				
,	11	Travis Etienne Jr.	3'	TD	28	Evan Engram	3	FG	33	Jamal Agnew (KR)	3	TD
		Travis Etienne Jr.	3	TD	21	Calvin Ridley	4'	TD		Samuer grieve (recy		
		Travis Ederine St.		.5	26t	Christian Kirk	4	TD				
10/01 Atlanta	22	Trevor Lawrence	1	TD	30t	Calvin Ridley	1	TD	61t	Darious Williams (INT)	2	INT
'		Trevor Lawrence	4	FG	30	Christian Kirk	1	FG	0.10	Darious Wittiams (IIVI)	-	
	11	Calvin Ridley	1	TD	30	Christian Kirk	1	TD				
		Trevor Lawrence	3,	Punt	20	Christian Kirk	1	FG				
	31		3,	Punt	22	Travis Etienne Jr.	2	Fumble				
	10	Travis Etienne Jr.	4'	TD	20		4	TD				
	11	Travis Etienne Jr.	4'	TD	32	Calvin Ridley	4	TD				
		Travis Etienne Jr.	4	TD	32	Calvin Ridley	4	10				
		Travis Etienne Jr.		TD	204	Objection Kink	2	TD	EO	Lancel Annance (ICD)	4	FG
.,		Travis Etienne Jr.	3	TD	29t	Christian Kirk	4	טו	53	Jamal Agnew (KR)	4	FG
	19	D'Ernest Johnson	2'	TD	01		1	TD				
,	26	Trevor Lawrence			21	Evan Engram	1	TD				
		Travis Etienne Jr.	2'	TD	44t	Christian Kirk	4	TD				
		Travis Etienne Jr.	4	Punt								
	23	Trevor Lawrence	4	Punt	<b>—</b>							
,	10	Trevor Lawrence	1	FG	26	Calvin Ridley	1	FG				
1		Travis Etienne Jr.	2	INT	29	Christian Kirk	1	Fumble				
1	10	Travis Etienne Jr.	2	FG	27	Calvin Ridley	2	INT				
	13	Travis Etienne Jr.	4	Punt	56t	Travis Etienne Jr.	3	TD				
					34	Evan Engram	4	FG				
11/12 San Francisco	16	Travis Etienne Jr.	2	Fumble	26	Christian Kirk	3	INT				
					39	Christian Kirk	3	Fumble				
11/19 Tennessee	18	Calvin Ridley	2	FG	20	Christian Kirk	1	TD				
	11	Travis Etienne Jr.	3	TD	34	Calvin Ridley	2	FG				
					34	D'Ernest Johnson	3	TD				
					26	Calvin Ridley	3'	TD				
					20t	Calvin Ridley	3	TD				
11/26 at Houston	20	Travis Etienne Jr.	4	Punt	21	Evan Engram	1	FG				
					42	D'Ernest Johnson	2	TD				
					42	Luke Farrell	2	FG				
					57	Christian Kirk	2	Half				
					45	Calvin Ridley	3	TD				
12/04 Cincinnati	10	Calvin Ridley	1	TD	26	Christian Kirk	1	TD	33	Parker Washington (KR)	3	Punt
	11	Travis Etienne Jr.	2	TD	21	Calvin Ridley	2'	TD				
	13	Travis Etienne Jr.	5	Punt	22t	Evan Engram	2'	TD				
					23	Zay Jones	3	TD				
					21	Evan Engram	4'	Miss FG				
					24	Zay Jones	4	Miss FG				
12/10 at Cleveland	16	Travis Etienne Jr.	1	Punt	23	Evan Engram	2	INT				
		Trevor Lawrence	4'	Downs	28	Luke Farrell	1	Miss FG	38	Jamal Agnew (KR)	4	Downs
		Trevor Lawrence	4'	Downs	36	Zay Jones	2	Half		3		
		Trevor Lawrence	4	Downs	65t	Jamal Agnew	3	TD				
		Trevor Lawrence	3'	TD	23	Elijah Cooks	2	Miss FG	31	Jamal Agnew (KR)	1	INT
		Trevor Lawrence	3	TD	24	Calvin Ridley	3	Fumble				
	-	Svor Luvi cricc			25	Calvin Ridley	3	Downs				
12/31 Carolina	62t	Travis Etienne Jr.	3	TD	22	Evan Engram	2	FG				
,		C.J. Beathard	3	FG	48	Jamal Agnew	2	FG				
1		Travis Etienne Jr.	4	TD	40	Jamai Ayriew	_	'0				
I			4	Game								
		Tank Bigsby										

<sup>&#</sup>x27; - result within the same drive

# **BIG YARDAGE GAMES**

		2	2023 REGULAR SEASO		AMES		
DATE	ODDONENT	PLAYER		ASS RECEIVERS	41/0		
	OPPONENT		REC.	YDS. 101	<b>AVG.</b> 12.6	<b>LG</b> 29	<b>TD</b> 1
9/10	at Colts	Calvin Ridley		110	10.0	45	· · · · · · · · · · · · · · · · · · ·
9/17	vs. Chiefs	Christian Kirk	11 7	110	17.4	45 32	0
10/8	at Bills	Calvin Ridley	•	•==		32 39	0
11/12	vs. 49ers	Christian Kirk	6	104	17.3		0
11/19	vs. Titans	Calvin Ridley	7	103	14.7	34	2
DATE	ODDONENT	PLAYER		D RUSHERS	41/0		
	OPPONENT		<b>ATT.</b> 26	<b>YDS.</b> 136	<b>AVG.</b> 5,2	LG 35T	TD
10/8	at Bills	Travis Etienne Jr.	16	102	6.4	62T	2
12/31	vs. Panthers	Travis Etienne Jr.		D PASSERS	6.4	621	2
DATE	OPPONENT	PLAYER			COMP	LG	TD
10/8	at Bills	Trevor Lawrence	<b>ATT.</b> 37	<b>YDS.</b> 315	<b>COMP.</b> 25	32	טו 1
11/26			38	364	23	57	1
11/26	at Texans	Trevor Lawrence	30	304	23	37	ļ
			2022 ODDONENTS	BIG YARDAGE GAME	-c		
				ASS RECEIVERS	-5		
DATE	OPPONENT	PLAYER	REC.	YDS.	AVG.	LG	TD
9/24	vs. Texans	Tank Dell	5	145	29.0	68T	1
10/8	at Bills	Gabe Davis	6	100	16.7	29	1
10/8	at Bills	Stefon Diggs	8	121	15.1	48	1
10/15	vs. Colts	Michael Pittman Jr.	9	109	12.1	40	0
11/12	vs. 49ers	George Kittle	3	116	38.7	66T	1
11/26	at Texans	Nico Collins	7	104	14.9	24	1
12/4	vs. Bengals	Ja'Marr Chase	11	149	13.5	76T	1
12/4	vs. Deligats	Ja Mari Criase	• •	D RUSHERS	10.0	701	'
DATE	OPPONENT	PLAYER	ATT.	YDS.	AVG.	LG	TD
10/1	vs. Falcons	Bijan Robinson	14	105	7.5	38	0
, .	707.7 41007.0	2.ju 1.02.1.00	300-YAR	D PASSERS			
DATE	OPPONENT	PLAYER	ATT.	YDS.	COMP.	LG	TD
9/17	vs. Chiefs	Patrick Mahomes	41	305	29	54	2
10/8	at Bills	Josh Allen	40	359	27	48	2
10/15	vs. Colts	Gardner Minshew II	55	329	33	45	1
10/19	at Saints	Derek Carr	55	301	33	21	1
11/26	at Texans	C.J. Stroud	36	304	26	34	2
12/4	vs. Bengals	Jake Browning	37	354	32	76T	1
12/10	at Browns	Joe Flacco	45	311	26	41T	3
.2, 13	at Diottilo	223 1 10000			=-		-

## TAKEAWAY/GIVEAWAY CHART

		FOF	RCED TURNOV	/ERS		TUR	NOVERS CONV	ERTED		OUTCOME
DATE	OPPONENT	FUM	INTS	TOTAL	TD	FG	PTS.	PTS. PCT.	TD PCT.	NET DIFF.
00/10	Jacksonville	2	1	3	1	0	7	33.3	100.0	+1
09/10	at Indianapolis	1	1	2	1	0	7	50.0	100.0	-1
00/15	Jacksonville	2	1	3	0	1	3	33.3	0.0	+2
09/17	Kansas City	1	0	1	0	0	0	0.0	0.0	-2
09/24	Jacksonville	0	0	0	0	0	0	0.0	0.0	-2
09/24	Houston	1	1	2	0	2	6	100.0	0.0	+2
10/01	Jacksonville	1	2	3	1	0	7	33.3	100.0	+3
10/01	Atlanta	0	0	0	0	0	0	0.0	0.0	-3
10/08	Jacksonville	1	1	2	1	0	7	50.0	100.0	0
10/08	at Buffalo	2	0	2	0	0	0	0.0	0.0	0
10/15	Jacksonville	1	3	4	2	1	17	75.0	66.7	+3
10/15	Indianapolis	0	1	1	0	0	0	0.0	0.0	-3
10/19	Jacksonville	0	1	1	1	0	7	100.0	100.0	-1
10/19	at New Orleans	2	0	2	0	2	6	100.0	0.0	+1
10/29	Jacksonville	0	2	2	0	1	3	50.0	0.0	-1
10/29	at Pittsburgh	2	1	3	0	1	3	33.3	0.0	+1
11/12	Jacksonville	0	0	0	0	0	0	0.0	0.0	-4
11/12	San Francisco	2	2	4	2	0	14	50.0	100.0	+4
11/19	Jacksonville	2	0	2	2	0	14	100.0	100.0	+2
11/19	Tennessee	0	0	0	0	0	0	0.0	0.0	-2
11/26	Jacksonville	0	0	0	0	0	0	0.0	0.0	-1
11/26	at Houston	0	1	1	1	0	7	100.0	100.0	+1
12/04	Jacksonville	0	1	1	1	0	7	100.0	100.0	+1
12/04	Cincinnati	0	0	0	0	0	0	0.0	0.0	-1
12/10	Jacksonville	2	1	3	2	0	14	66.7	100.0	-1
12/10	at Cleveland	1	3	4	2	0	14	50.0	100.0	+1
12/17	Jacksonville	0	1	1	0	0	0	0.0	0.0	-1
12/1/	Baltimore	2	0	2	1	1	10	100.0	50.0	+1
10/0/	Jacksonville	0	0	0	0	0	0	0.0	0.0	-4
12/24	at Tampa Bay	2	2	4	3	0	21	75.0	100.0	+4
12/21	Jacksonville	0	1	1	0	0	0	0.0	0.0	+1
12/31	Carolina	0	0	0	0	0	0	0.0	0.0	-1
01/07										
	JAGUARS	11	15	26	11	3	86	53.8	78.6	-2
	OPPONENTS	16	12	28	10	6	88	57.1	62.5	+2

# **RED ZONE EFFICIENCY**

								JAGI	JARS									
		Num				Miss			Blk/					Drive End	s		Score	
Date	Opponent	Drives	TD	PAT	2-Pt.	PAT	FG	FGA	MFG	INT	Fum	Dwns	Half	Game	Pts	TD%	Pct.	Pts/Poss
09/10	at Indianapolis	3	3	3	0	0	0	0	0	0	0	0	0	0	21	100.0	100.0	7.0
09/17	Kansas City	3	0	0	0	0	2	2	0	0	0	1	0	0	6	0.0	66.7	2.0
09/24	Houston	2	1	1	0	0	1	1	0	0	0	0	0	0	10	50.0	100.0	5.0
10/01	Atlanta	1	0	0	0	0	0	0	0	0	0	1	0	0	0	0.0	0.0	0.0
10/08	at Buffalo	4	2	1	1	0	0	0	0	0	1	0	0	1	15	50.0	50.0	3.8
10/15	Indianapolis	3	2	2	0	0	1	1	0	0	0	0	0	0	17	66.7	100.0	5.7
10/19	at New Orleans	2	2	2	0	0	0	0	0	0	0	0	0	0	14	100.0	100.0	7.0
10/29	at Pittsburgh	3	0	0	0	0	1	1	0	1	1	0	0	0	3	0.0	33.3	1.0
11/12	San Francisco	2	0	0	0	0	1	1	0	0	1	0	0	0	3	0.0	50.0	1.5
11/19	Tennessee	5	3	3	0	0	2	2	0	0	0	0	0	0	27	60.0	100.0	5.4
11/26	at Houston	3	2	1	1	0	0	0	0	0	0	0	1	0	15	66.7	66.7	5.0
12/04	Cincinnati	3	3	3	0	0	0	0	0	0	0	0	0	0	21	100.0	100.0	7.0
12/10	at Cleveland	4	4	3	0	0	0	0	0	0	0	0	0	0	27	100.0	100.0	6.8
12/17	Baltimore	3	0	0	0	0	0	0	0	0	1	1	1	0	0	0.0	0.0	0.0
12/24	at Tampa Bay	3	2	0	0	0	0	0	0	0	0	1	0	0	12	66.7	66.7	4.0
12/31	Carolina	5	1	1	0	0	4	4	0	0	0	0	0	0	19	20.0	100.0	3.8
01/07	at Tennessee																	
	TOTALS	49	25	20	2	0	12	12	0	1	4	4	2	1	210	51.0	75.5	4.3

								OPPO	NENT									
		Num				Miss			Blk/					Drive End	S		Score	
Date	Opponent	Drives	TD	PAT	2-Pt.	PAT	FG	FGA	MFG	INT	Fum	Dwns	Half	Game	Pts	TD%	Pct.	Pts/Poss
09/10	at Indianapolis	3	1	1	0	0	0	0	0	0	0	2	0	0	7	33.3	33.3	2.3
09/17	Kansas City	4	2	2	0	0	1	1	0	0	0	0	0	1	17	50.0	75.0	4.3
09/24	Houston	5	2	2	0	0	3	3	0	0	0	0	0	0	23	40.0	100.0	4.6
10/01	Atlanta	2	1	1	0	0	0	0	0	0	0	1	0	0	7	50.0	50.0	3.5
10/08	at Buffalo	3	3	2	0	0	0	0	0	0	0	0	0	0	20	100.0	100.0	6.7
10/15	Indianapolis	4	2	2	0	0	1	1	0	1	0	0	0	0	17	50.0	75.0	4.3
10/19	at New Orleans	5	2	1	1	0	2	2	0	0	0	1	0	0	21	40.0	80.0	4.2
10/29	at Pittsburgh	1	0	0	0	0	1	1	0	0	0	0	0	0	3	0.0	100.0	3.0
11/12	San Francisco	4	1	1	0	0	2	2	0	0	0	1	0	0	13	25.0	75.0	3.3
11/19	Tennessee	1	1	1	0	0	0	0	0	0	0	0	0	0	7	100.0	100.0	7.0
11/26	at Houston	3	3	3	0	0	0	0	0	0	0	0	0	0	21	100.0	100.0	7.0
12/04	Cincinnati	3	3	3	0	0	0	0	0	0	0	0	0	0	21	100.0	100.0	7.0
12/10	at Cleveland	1	1	1	0	0	0	0	0	0	0	0	0	0	7	100.0	100.0	7.0
12/17	Baltimore	5	2	2	0	0	3	3	0	0	0	0	0	0	23	40.0	100.0	4.6
12/24	at Tampa Bay	5	2	2	0	0	2	2	0	0	0	0	0	1	20	40.0	80.0	4.0
12/31	Carolina	0	0	0	0	0	0	0	0	0	0	0	0	0	0	0.0	0.0	0.0
01/07	at Tennessee																	
	TOTALS	49	26	24	1	0	15	15	0	1	0	5	0	2	227	53.1	83.7	4.6

# **GOAL TO GO SITUATIONS**

								JAGI	JARS									
						Miss			Blk/					Drive End	s		Score	
Date	Opponent	Pos	TD	PAT	2-Pt.	PAT	FG	FGA	MFG	INT	Fum	Dwns	Half	Game	Pts	TD%	Pct.	Pts/Poss
09/10	at Indianapolis	1	1	1	0	0	0	0	0	0	0	0	0	0	7	100.0	100.0	7.0
09/17	Kansas City	1	0	0	0	0	1	1	0	0	0	0	0	0	3	0.0	100.0	3.0
09/24	Houston	1	1	1	0	0	0	0	0	0	0	0	0	0	7	100.0	100.0	7.0
10/01	Atlanta	0	0	0	0	0	0	0	0	0	0	0	0	0	0	0.0	0.0	0.0
10/08	at Buffalo	2	2	1	1	0	0	0	0	0	0	0	0	0	15	100.0	100.0	7.5
10/15	Indianapolis	2	2	2	0	0	0	0	0	0	0	0	0	0	14	100.0	100.0	7.0
10/19	at New Orleans	1	1	1	0	0	0	0	0	0	0	0	0	0	7	100.0	100.0	7.0
10/29	at Pittsburgh	1	0	0	0	0	0	0	0	1	0	0	0	0	0	0.0	0.0	0.0
11/12	San Francisco	1	0	0	0	0	0	0	0	0	1	0	0	0	0	0.0	0.0	0.0
11/19	Tennessee	3	3	3	0	0	0	0	0	0	0	0	0	0	21	100.0	100.0	7.0
11/26	at Houston	3	2	1	1	0	0	0	0	0	0	0	1	0	15	66.7	66.7	5.0
12/04	Cincinnati	2	2	2	0	0	0	0	0	0	0	0	0	0	14	100.0	100.0	7.0
12/10	at Cleveland	2	2	1	0	0	0	0	0	0	0	0	0	0	13	100.0	100.0	6.5
12/17	Baltimore	1	0	0	0	0	0	0	0	0	0	0	1	0	0	0.0	0.0	0.0
12/24	at Tampa Bay	2	1	0	0	0	0	0	0	0	0	1	0	0	6	50.0	50.0	3.0
12/31	Carolina	2	1	1	0	0	1	1	0	0	0	0	0	0	10	50.0	100.0	5.0
01/07	at Tennessee	-		-	-					-		-			-			
	TOTALS	25	18	14	2	0	2	2	0	1	1	1	2	0	132	72.0	80.0	5.3

								OPPO	NENT									
						Miss			Blk/					Drive End	s		Score	
Date	Opponent	Pos	TD	PAT	2-Pt.	PAT	FG	FGA	MFG	INT	Fum	Dwns	Half	Game	Pts	TD%	Pct.	Pts/Poss
09/10	at Indianapolis	2	1	1	0	0	0	0	0	0	0	1	0	0	7	50.0	50.0	3.5
09/17	Kansas City	3	1	1	0	0	1	1	0	0	0	0	0	1	10	33.3	66.7	3.3
09/24	Houston	2	1	1	0	0	1	1	0	0	0	0	0	0	10	50.0	100.0	5.0
10/01	Atlanta	0	0	0	0	0	0	0	0	0	0	0	0	0	0	0.0	0.0	0.0
10/08	at Buffalo	2	2	1	0	0	0	0	0	0	0	0	0	0	13	100.0	100.0	6.5
10/15	Indianapolis	2	2	2	0	0	0	0	0	0	0	0	0	0	14	100.0	100.0	7.0
10/19	at New Orleans	3	1	1	0	0	1	1	0	0	0	1	0	0	10	33.3	66.7	3.3
10/29	at Pittsburgh	1	0	0	0	0	1	1	0	0	0	0	0	0	3	0.0	100.0	3.0
11/12	San Francisco	1	0	0	0	0	0	0	0	0	0	1	0	0	0	0.0	0.0	0.0
11/19	Tennessee	1	1	1	0	0	0	0	0	0	0	0	0	0	7	100.0	100.0	7.0
11/26	at Houston	2	2	2	0	0	0	0	0	0	0	0	0	0	14	100.0	100.0	7.0
12/04	Cincinnati	3	3	3	0	0	0	0	0	0	0	0	0	0	21	100.0	100.0	7.0
12/10	at Cleveland	0	0	0	0	0	0	0	0	0	0	0	0	0	0	0.0	0.0	0.0
12/17	Baltimore	3	2	2	0	0	1	1	0	0	0	0	0	0	17	66.7	100.0	5.7
12/24	at Tampa Bay	3	2	2	0	0	1	1	0	0	0	0	0	0	17	66.7	100.0	5.7
12/31	Carolina	0	0	0	0	0	0	0	0	0	0	0	0	0	0	0.0	0.0	0.0
01/07	at Tennessee																	
	TOTALS	28	18	17	0	0	6	6	0	0	0	3	0	1	143	64.3	85.7	5.1

W	EEK 1	: JAG	UAF	RS 31, COLT	TS 21																	SI	EPT	EMBE	R 10, 2023
100	P JAC	SUAR	s										C	) COL	TS										
#	RECD	LOST	POSS	OBTAINED	BEGAN	PLAYS	YDS	PEN	NET	1ST	ENDED	GIVEN UP	#	RECD	LOST	POSS	OBTAINED	BEGAN	PLAYS	YDS	PEN	NET	1ST	ENDED	GIVEN UP
1	13:35	12:42	0:53	Punt	JAX 37	3	6	0	6	0	JAX 43	Punt	1	15:00	13:35	1:25	Kickoff	IND 25	3	0	0	0	0	IND 25	Punt
2	10:25	05:18	5:07	Punt	JAX 39	9	61	0	61	4	IND 9	Touchdown	2	12:42	10:25	2:17	Punt	IND 6	3	9	0	9	0	IND 15	Punt
3	14:57	13:08	1:49	Kickoff	JAX 25	4	28	5	33	2	IND 42	Interception	3	05:18	14:57	5:21	Kickoff	IND 25	11	75	0	75	6	JAX 2	Touchdown
4	11:55	10:16	1:39	Downs	JAX 16	3	4	0	4	0	JAX 20	Punt	4	13:08	11:55	1:13	Interception	JAX 25	4	9	0	9	0	JAX 16	Downs
5	08:51	04:56	3:55	Downs	JAX 43	7	57	0	57	3	IND 18	Touchdown	5	10:16	08:51	1:25	Punt	JAX 48	4	11	-5	6	0	JAX 42	Downs
6	04:09	01:03	3:06	Fumble	JAX 32	6	25	0	25	2	IND 43	Punt	6	04:56	04:09	0:47	Kickoff	IND 24	3	26	15	41	2	JAX 41	Fumble
7	15:00	14:00	1:00	Kickoff	JAX 16	3	-1	0	-1	0	JAX 15	Punt	7	01:03	00:00	1:03	Punt	IND 8	3	6	0	6	1	IND 19	End Half
8	11:25	08:31	2:54	Kickoff	JAX 25	8	48	0	48	2	IND 27	Field Goal	8	14:00	11:25	2:35	Punt	IND 37	6	63	0	63	4	JAX 39	Touchdown
9	06:28	04:25	2:03	Punt	JAX 42	4	9	0	9	0	IND 49	Downs	9	08:31	06:28	2:03	Kickoff	IND 25	3	-4	0	-4	0	IND 21	Punt
10	03:10	02:27	0:43	Fumble	JAX 46	1	-10	-10	-20	0	JAX 36	Fumble	10	04:25	03:10	1:15	Downs	IND 49	4	7	0	7	0	JAX 42	Fumble
11	02:27	01:03	1:24	Kickoff	JAX 25	3	7	0	7	0	JAX 32	Punt	11	01:03	14:47	1:16	Punt	IND 27	3	7	-10	-3	0	IND 24	Punt
12	14:47	12:52	1:55	Punt	JAX 43	4	9	0	9	0	IND 48	Downs	12	12:52	10:46	2:06	Downs	IND 48	3	-3	5	2	0		Punt
13	10:46	05:14	5:32	Punt	IND 46	10	46	0	46	5	IND 1	Touchdown	13	05:14	05:00	0:14	Kickoff	IND 25	2	0	0	0	0	IND 25	Interception
14	05:00	04:08	0:52	Interception	IND 44	3	44	0	44	2	IND 26	Touchdown	14	04:08	00:45	3:23	Kickoff	IND 25	17	74	0	74	5	JAX 1	Downs
15	00:45	00:00	0:45	Downs	JAX 1	2	0	0	0	0	JAX 2	End Game													

١	VEEK 2	: JAG	JAR:	S 9, CHIEFS	17																		SEF	PTEMBI	R 17, 2023
	🐯 JAG	UARS											H	CHII	EFS										
#	RECD	LOST	POSS	OBTAINED	BEGAN	PLAYS	YDS	PEN	NET	1ST	ENDED	GIVEN UP	#	RECD	LOST	POSS	OBTAINED	BEGAN	PLAYS	YDS	PEN	NET	1ST	ENDED	GIVEN UP
1	15:00	10:52	4:08	Kickoff	JAX 25	7	29	0	29	2	KC 46	Punt	1	10:52	09:12	1:40	Punt	KC 10	3	9	0	9	0	KC 19	Punt
2	09:12																Punt	KC 14	9	59	-10	49	3	JAX 37	Punt
3	04:16	04:16 14:51 4:25 Punt JAX 2 7 21 11 32 2 JAX 34 Punt 3															Kickoff	KC 25	5	27	0	27	1	KC 39	Fumble
4	14:51	14:51   12:59   1:52   Muffed Punt   KC 17   4   8   -5   3   0   KC 14   Field Goal   4															Fumble	KC 43	2	1	-5	-4	0	KC 39	Interception
5	10:57	10:54	0:03	Fumble	KC 37	1	-5	0	-5	0	KC 37	Fumble	5	04:04	00:27	3:37	Downs		7	55	-5	50	3	JAX 9	Touchdown
6	09:41																Kickoff	KC 19	7	81	0	81	3	JAX 9	Touchdown
7	00:27	00:00	0:27	Kickoff	JAX 25	5	44	0	44	2	KC 31	Field Goal	7	08:25	04:45	3:40	Punt	KC 9	6	31	-18	13	1	KC 22	Punt
8	11:30   08:25   3:05   Kickoff   JAX 25   5   13   0   13   1   JAX 38   Punt   8														01:59	1:46	Punt	KC 23	3	-6	0	-6	0	KC 17	Punt
9	111:30 08:25 3:05 Kickoff JAX 25 5 13 0 13 1 JAX 38 Punt 6 04:45 03:45 1:00 Punt JAX 35 3 1 -5 -4 0 JAX 31 Punt 9														08:10	5:33	Kickoff	KC 25	13	65	-10	55	5	JAX 20	Field Goal
1	01:59	13:43	3:16	Punt	JAX 23	9	63	10	73	3	KC 4	Field Goal	10	04:18	00:00	4:18	Downs	KC 16	10	77	0	77	3	JAX 6	End Game
1	08:10	04:18	3:52	Kickoff	JAX 25	12	59	0	59	5	KC 16	Downs													

٧	VEEK 3	: JAG	UAR	S 17, TE	EXANS 3	37																SE	EPT	EMBER	24, 2023
*	🐯 JAG	UARS	;										\$	<b>⊭</b> TEX	ANS										
#	RECD	LOST	POSS	OBTAINED	BEGAN	PLAYS	YDS	PEN	NET	1ST	ENDED	GIVEN UP	#	RECD	LOST	POSS	OBTAINED	BEGAN	PLAYS	YDS	PEN	NET	1ST	ENDED	GIVEN UP
1	13:25	11:32	1:53	Punt	HOU 48	6	18	0	18	1	HOU 30	Missed FG	1	15:00	13:25	1:35	Kickoff	H0U 13	3	5	0	5	0	HOU 18	Punt
2	07:35	04:25	3:10	Kickoff	JAX 25	5	26	-5	21	1	JAX 46	Punt	2	11:32	07:35	3:57	Missed FG	HOU 38	7	62	0	62	3	JAX 1	Touchdown
3	01:43	11:51	4:52	Punt	JAX 17	11	50	0	50	3	HOU 33	Blocked FG	3	04:25	01:43	2:42	Punt	HOU 20	6	35	-5	30	2		Punt
4	07:27	04:55	2:32	Kickoff	JAX 23	4	27	-5	22	1	JAX 45	Punt	4	11:51	07:27	4:24	Blocked FG	JAX 41	7	46	-5	41	3	JAX 4	Touchdown
5	03:54	01:04	2:50	Punt	JAX 31	7	37	0	37	2	HOU 45	Fumble	5	04:55	03:54	1:01	Punt	HOU 15	3	5	-5	0	0	HOU 15	Punt
6	15:00	11:17	3:43	Kickoff	JAX 33	7	52	15	67	5	H0U 1	Touchdown	6	01:04	00:00	1:04	Fumble	H0U 34	9	56	0	56	3	JAX 10	Field Goal
7	09:19	04:35	4:44	Punt	JAX 32	8	53	0	53	2	H0U 15	Field Goal	7	11:17	09:19	1:58	Kickoff	HOU 25	4	12	-10	2	0	HOU 27	Punt
8	04:19	02:20	1:59	Kickoff	JAX 25	5	13	0	13	1	JAX 38	Interception	8	04:35	04:19	0:16	Kickoff	HOU 0	0	0	0	0	0	JAX 0	Touchdown
9	12:36	10:40	1:56	Kickoff	JAX 25	6	75	0	75	3	HOU 26	Touchdown	9	02:20	12:36	4:44	Interception	JAX 49	10	41	0	41	2	JAX 8	Field Goal
10	08:59	06:45	2:14	Kickoff	JAX 25	8	38	-19	19	2	JAX 44	Downs	10	10:40	08:59	1:41	Kickoff	HOU 25	3	75	0	75	1	HOU 32	Touchdown
11	02:10	00:00	2:10	Kickoff	JAX 13	5	15	0	15	1	JAX 27	End Game	11	06:45	02:10	4:35	Downs	JAX 44	7	29	0	29	1	JAX 15	Field Goal

W	VEEK 4: JAGUARS 23, FALCONS 7  TO JAGUARS																							OCTOE	ER 1, 2023
No.	👺 JAG	UAR!	S										1	FAL	CONS										
#	RECD         LOST         POSS         OBTAINED         BEGAN         PLAYS         YOS         PEN         NET         1ST         ENDED         GIVEN UP         #           15:00         11:25         3:35         Kirkoff         IAX 25         6         18         0         18         1         IAX 43         Punt         1														LOST	POSS	OBTAINED	BEGAN	PLAYS	YDS	PEN	NET	1ST	ENDED	GIVEN UP
1	15:00 11:25 3:35 Kickoff JAX 25 6 18 0 18 1 JAX 43 Punt 1														09:33	1:52	Punt	ATL 7	3	9	0	9	0	ATL 16	Punt
2	09:33	05:44	3:49	Punt	JAX 28	8	72	0	72	3	ATL 30	Touchdown	2	05:44	03:23	2:21	Kickoff	ATL 25	3	-4	5	1	0	ATL 26	Punt
3	03:23	14:51	3:32	Punt	JAX 16	8	56	-10	46	2	ATL 38	Field Goal	3	14:51	11:57	2:54	Kickoff	ATL 25	6	6	0	6	1	ATL 31	Punt
4	11:57	10:08	1:49	Punt	JAX 19	3	9	0	9	0	JAX 28	Punt	4	10:08	04:31	5:37	Punt	ATL 13	9	42	0	42	4	JAX 45	Interception
5	04:20	02:20	2:00	Interception	ATL 16	4	4	0	4	0	ATL 7	Downs	5	04:31	04:20	0:11	Kickoff	ATL 25	1	0	0	0	0	ATL 25	Interception
6	00:58	00:00	0:58	Punt	JAX 20	5	15	0	15	1	JAX 42	End Half	6	02:20	00:58	1:22	Downs	ATL 12	6	24	-5	19	1	ATL 31	Punt
7	11:38	07:24	4:14	Kickoff	JAX 25	7	21	0	21	2	JAX 46	Punt	7	15:00	11:38	3:22	Kickoff	ATL 25	8	75	0	75	3	JAX 15	Touchdown
8	02:57 10:36 7:21 Punt													07:24	02:57	4:27	Punt	ATL 7	8	47	-5	42	3	ATL 49	Punt
9	06:01	01:56	4:05	Downs	JAX 6	10	34	40	74	3	ATL 20	Field Goal	9	10:36	06:01	4:35	Kickoff	ATL 25	10	69	0	69	3	JAX 6	Downs
10	01:28	00:00	1:28	Fumble	ATL 44	3	-4	0	-4	0	ATL 47	End Game	10	01:56	01:28	0:28	Kickoff	ATL 25	3	19	0	19	2	JAX 47	Fumble



VAZE	CV E	. LAG	MAR	C 2E DIL	C 20 -																			OCTOR	ED 0 2022
		SUAR		S 25, BILI	LS 20								-	<b>∌</b> BIL	S									JCTOB	ER 8, 2023
	RECD	LOST		OBTAINED	BEGAN	PLAYS	S YDS	S PEN	NET	1ST	ENDED	GIVEN UP	#	RECD	LOST	POSS	OBTAINED	BEGAN	PLAYS	YDS	PEN	NET 1	ST E	NDED	GIVEN UP
	15:00	12:34	2:26	Kickoff	JAX 15	4	25		25	1	JAX 40	Punt	1	12:34	11:09	1:25			3	8	0			BUF 28	Punt
2	11:09	06:59	4:10	Punt	JAX 27	9	68	5	73	5	BUF 6	Touchdown	2	06:59	05:03	1:56	Kickoff	BUF 25	3	9	0	9 (	)	BUF 34	Punt
-	05:03	01:13	3:50	Punt	JAX 30	9	44	_	44	2	BUF 26	Field Goal	3	01:13	14:08	2:05	Kickoff	BUF 25	6	18	0	18	_	BUF 43	Punt
_	14:08	10:15	3:53	Punt	JAX 22	8	30		_	2	JAX 42	Punt	4	10:15	07:51	2:24		BUF 7	4	19	0	19		BUF 26	Punt
	07:51	05:44	2:07	Punt	JAX 21	3	13	_	8	0	JAX 29	Punt	5	05:44	01:14	4:30		BUF 14	11	86	0		_	JAX 15	Touchdown
$\rightarrow$	01:14	00:10	1:04	Kickoff	JAX 25	7	52	_	52	3	BUF 12	Fumble	6	00:10	00:00	0:10		BUF 23	1	-1	0	-	$\rightarrow$	BUF 23	End Half
$\rightarrow$	13:34	09:30	4:04	Punt	JAX 6	7	25	_	37	3	JAX 43	Punt	7	15:00	13:34	1:26		BUF 25	4	14	0	14	_	BUF 39	Punt
	07:56 13:06	14:49 07:44	8:07 5:22	Punt Interception	JAX 8 JAX 7	17 10	63 71		63 93	5	BUF 24 BUF 6	Fumble Touchdown	9	09:30 14:49	07:56 13:06	1:34		BUF 10 BUF 32	4 4	48 19	-10	48	$\rightarrow$	JAX 42 BUF 41	Punt Interception
	04:03	07.44	1:07	Kickoff	JAX 25	5	75		75	2	BUF 35	Touchdown	10	07:44	04:03	3:41			9	81	-6	1	_	JAX 19	Touchdown
	02:11	00:22	1:49	Kickoff	BUF 49	3	4	0	4	0	BUF 45	Punt	11	02:56	02:11	0:45		BUF 25	4	75	0		_	JAX 3	Touchdown
	00:13	00:00	0:13	Fumble	BUF 18	1	-1	0	-1	0	BUF 18	End Game	12	00:22	00:13	0:09		BUF 6	1	12	0		_	BUF 6	Fumble
WE	EK 6	s: JAG	UAR	S 37, COL	TS 20																		0	СТОВЕ	R 15, 2023
		SUAR											8	) col	TS										
#	RECD	LOST	POSS	OBTAINED	BEGAN	PLAYS	YDS	PEN	NET	1ST	ENDED	GIVEN UP	#	RECD	LOST	POSS	OBTAINED	BEGAN	PLA	YS Y	DS PE	N NET	1ST	ENDED	GIVEN UP
_	06:27	14:17	7:10	Kickoff	JAX 25	13	65	_	75	6	IND 2	Touchdown	1	15:00	06:27	8:33	Kickoff	IND 25	_	-	5 0	65	5	JAX 10	Field Goal
_	14:10	14:01	0:09	Fumble	IND 22	1	22		22	1	IND 22	Touchdown	2	14:17	14:10	0:07	Kickoff	IND 25				-6	0	IND 25	Fumble
_	12:57	10:42	2:15	Punt	JAX 17	5	25	0	25	1	JAX 42	Punt	3	14:01	12:57	1:04	Kickoff	IND 25		3	_	8	0	IND 33	Punt
_	08:08 04:39	06:44 01:40	1:24	Punt Interception	JAX 34 JAX 35	3	-4 65	n	-4 65	0	JAX 30 IND 29	Punt Touchdown	5	10:42 06:44	08:08 04:39	2:34 2:05	Punt Punt	IND 16 IND 25			7 -8 5 0	9 45	0	JAX 30	Punt Interception
_	00:06	00:00	0:06	Kickoff	JAX 35	1	-1	0	-1	0	JAX 25	End Half	6	01:40	00:06	1:34	Kickoff	IND 25		3		37	2	JAX 30	Field Goal
$\rightarrow$	15:00	14:33	0:27	Kickoff	JAX 25	3	0	0	0	0	JAX 25	Punt	7	14:33	12:31	2:02	Punt	IND 24		-	3 0	13	1	IND 37	Interception
_	12:31	10:44	1:47	Interception	IND 39	4	14		9	0	IND 30	Field Goal	8	10:44	08:33	2:11	Kickoff	IND 25			2 0	-2	0	IND 23	Punt
	08:33	03:51	4:42	Punt	JAX 31	9	51	18	69	5	IND 10	Touchdown	9	03:51	14:14	4:37	Kickoff	IND 25	_	7		75	4	JAX 2	Touchdown
0	14:14	13:24	0:50	Kickoff	JAX 25	3	6	0	6	0	JAX 31	Interception	10	13:24	11:06	2:18	Interception	JAX 40	6	2	0 5	25	1	JAX 15	Interception
1	11:06	08:42	2:24	Interception	JAX 20	3	-5	0	-5	0	JAX 15	Punt	11	08:42	07:14	1:28	Punt	IND 28	4		2 0	72	3	JAX 3	Touchdown
_	07:14	04:50	2:24	Kickoff	IND 37	4	6	0	6	0	IND 31	Field Goal	12	04:50	03:19	1:31	Kickoff	IND 25				-7	0	IND 18	Downs
_	03:19 01:45	03:00	0:19	Downs Downs	IND 19 IND 47	3	-9 -2	-5 0	-14 -2	0	IND 33 IND 48	Field Goal End Game	13	03:00	01:45	1:15	Kickoff	IND 25	7	2	2 0	22	1	IND 47	Downs
		7: JAG SUAR		S 31, SAII	NTS 24								6	SAI	NTS								0	СТОВЕ	R 19, 2023
	RECD	LOST	POSS	OBTAINED E	BEGAN F	PLAYS	YDS	PEN	NET	1ST	ENDED	GIVEN UP	#	RECD	LOST	POSS	OBTAINED	BEGAN	PLAYS	YDS	PEN	NET	1ST	ENDED	GIVEN UP
	15:00	09:44	5:16	Kickoff .	JAX 25 1	10	75	0	75	6	NO 2	Touchdown	1	09:44	05:16	4:28	Kickoff	NO 25	11	43	0			JAX 32	Missed FG
_	05:16	05:02	0:14		JAX 41 1	1	19	0	$\overline{}$	0	JAX 41	Fumble	2	05:02	03:36	1:26	Fumble	-	3	4	0			NO 45	Punt
	01:26	13:09	3:17	Kickoff	JAX 25	7	70	5	75	5	NO 17	Touchdown	3	03:36	01:26	2:10	Muffed Punt	JAX 17	6	12	0	12	1	JAX 5	Field Goal
	10:43	09:47	0:56	Downs	JAX 45	3	0	0	0	0	JAX 45	Punt	4	13:09	10:43	2:26	Kickoff	NO 25	6	31	0	31	1	JAX 44	Downs
	07:17	05:41	1:36		JAX 18 3			0		0	JAX 25	Punt	5	09:47	07:17	2:30	Punt		5	26	15			JAX 46	Punt
	01:57	00:32	1:25	Kickoff .	JAX 25 1	10	55	-5	50	3	NO 25	Field Goal	6	05:41	01:57	3:44	Punt	JAX 46	8	29	0	29	1	JAX 17	Field Goal
	09:49	07:39	2:10	Kickoff .	JAX 25	3	14	-5	9	0	JAX 34	Punt	7	00:32	00:00	0:32	Kickoff	NO 25	1	-6	0	-6	0	NO 25	End Half
	14:21	11:29	2:52		JAX 25	4	14	-	14	1	JAX 39	Punt	8	15:00	09:49	5:11	Kickoff	NO 25	11	62	-10	52	3	JAX 23	Field Goal
	10:27	07:29	2:58	Punt .	JAX 26	_	8	19	27	1	NO 47	Downs	9	07:39	06:47	0:52	Punt	NO 13	3	0	0	0	0	NO 13	Interception
	06:38	04:30	2:08		JAX 25		26	0	26		NO 49	Punt	10	06:47	14:21	7:26			16	73	2	_	- 1	JAX 1	Touchdown
	03:45	03:08	0:37		NO 46				46		NO 44	Touchdown	11	11:29	10:27	1:02	Punt		3	5	0			NO 12	Punt
2	00:21	00:00	0:21	Downs .	JAX 7	3	-4	0	-4	0	JAX 4	End Game	12	07:29	06:38	0:51			3	53	0		- 1	JAX 17	Touchdown
													13	04:30	03:45	0:45	Punt		3 12	69	0			NO 16 JAX 6	Punt
													14	03:08	00:21	2:47	Kickoff	NO 25	12	07	0	69	4	JAN 0	Downs
				S 20, STE	ELERS '	10																	0	СТОВЕ	R 29, 2023
	JAC RECD	SUAR LOST		OBTAINED	BEGAN	PLAYS	YDS	PEN	NET	1ST	ENDED	GIVEN UP	#	STE RECD	ELER LOST		OBTAINED	BEGAN	PLAY	rs yı	OS PE	N NET	1ST	ENDED	GIVEN UP
	14:03	10:47	3:16	Punt	JAX 47	6	19		21	1	PIT 32	Field Goal	1	15:00	14:03	0:57	Kickoff	PIT 25		-5	_	-5	0	PIT 20	Punt
_	09:23	05:54	3:29	Punt	JAX 32	7	36		36	1	PIT 32	Field Goal	2	10:47	09:23	1:24	Kickoff	PIT 25		4	_	4	0	PIT 29	Punt
	04:27	00:23	4:04	Punt	JAX 20	7	38		53	3	PIT 18	Fumble	3	05:54	04:27	1:27	Kickoff	PIT 25	3	8	0	8	0	PIT 33	Punt
_	13:35	10:15	3:20	Punt	JAX 37	6	57	0	57	3	PIT 6	Interception	4	00:23	13:35	1:48	Fumble	PIT 29		2	0	2	0	PIT 31	Punt
	03:59	01:04	2:55	Kickoff	JAX 37	9	38	5	43	3	PIT 20	Field Goal	5	10:15	03:59	6:16	Interception		12	6			5	JAX 5	Field Goal
_	15:00	10:22	4:38	Kickoff	JAX 25	9	39	0	39	3	PIT 35	Fumble	6	01:04	00:00	1:04	Kickoff	PIT 32	6	31	0 -5	25	2	JAX 43	Missed FG
_	08:57	07:33	1:24	Punt	JAX 30	3	5	0	5	0	JAX 35	Punt	7	10:22	08:57	1:25	Fumble	PIT 36		-9		-9	0	PIT 27	Punt
	05:18	05:05	0:13	Punt	JAX 44	2	56		56	1	JAX 44	Touchdown	8	07:33	05:18	2:15	Punt	PIT 11		14		16	1	PIT 27	Punt
$\rightarrow$			(F-00	Kickoff	1141/05	110	laa	-5	33	3	PIT 40	Punt		IOE.OE	IOO.EO	4:12	Kickoff	PIT 25	lo	7	5 0	175	1.	1111100	Touchdown
	00:53	10:14	5:39		JAX 27	10	38	_	_	1.			9	05:05	00:53	_						75	4	JAX 22	
0	09:20	04:35	4:45	Interception	JAX 41	7	55	-15	40	2	PIT 19	Field Goal	10	10:14	09:20	0:54	Punt	PIT 20	2	2	5	7	0	PIT 27	Interception
)								_	_	1.			÷			_			2		5 5 0	7 15	_		

12 01:52 00:00 1:52 Punt



62 -5 57 3 JAX 41 Interception

W	EEK 1	0: JA(	GUAF	RS 3, 49	ERS 34																	N	0۷	EMBEF	R 12, 2023
1	🖣 JAG	UARS											<b>(</b>	<b></b> 49E	RS										
#	RECD	LOST	POSS	OBTAINED	BEGAN	PLAYS	YDS	PEN	NET	1ST	ENDED	GIVEN UP	#	RECD	LOST	POSS	OBTAINED	BEGAN	PLAYS	YDS	PEN	NET	1ST	ENDED	GIVEN UP
1	15:00	13:39	1:21	Kickoff	JAX 25	3	-1	0	-1	0	JAX 24	Punt	1	13:39	11:34	2:05	Punt	SF 43	4	57	0	57	3	JAX 13	Touchdown
2	11:34 08:59 2:35 Kickoff JAX 25 3 0 -5 -5 0 JAX 20 Punt 2														04:21	4:38	Punt	SF 38	10	41	0	41	3	JAX 21	Field Goal
3	04:21 01:31 2:50 Kickoff JAX 23 6 21 0 21 1 JAX 44 Punt 3															1:41	Punt	SF 20	3	13	-10	3	0	SF 23	Punt
4	04:21 01:31 2:50 Kickoff JAX 23 6 21 0 21 1 JAX 44 Punt 3 14:50 13:22 1:28 Punt JAX 43 4 13 -5 8 1 SF 46 Fumble 4															1:26	Fumble	SF 49	3	4	-10	-6	0	SF 43	Punt
5	11:56	04:20	7:36	Punt	JAX 1	14	85	-5	80	5	SF 19	Field Goal	5	04:20	00:00	4:20	Kickoff	SF 22	11	59	2	61	4	JAX 17	Field Goal
6	14:10	10:37	3:33	Kickoff	JAX 25	6	41	0	41	1	SF 34	Interception	6	15:00	14:10	0:50	Kickoff	SF 25	2	75	0	75	1	SF 34	Touchdown
7	14:10   10:37   3:33   Kickoff   JAX 25   6   41   0   41   1   SF 34   Interception   6   08:29   05:17   3:12   Punt   JAX 15   8   63   15   78   3   SF 9   Fumble   7														08:29	2:08	Interception	SF 43	3	6	0	6	0	SF 49	Punt
8	08:29 05:17 3:12 Punt JAX 15 8 63 15 78 3 SF 9 Fumble 7 01:20 14:12 2:08 Kickoff JAX 23 5 -3 23 20 1 JAX 43 Interception 8														01:20	3:57	Fumble	SF 19	7	81	0	81	4	JAX 23	Touchdown
9	12:40	11:47	0:53	Kickoff	JAX 25	3	-4	-5	-9	0	JAX 16	Punt	9	14:12	12:40	1:32	Interception	JAX 40	3	40	0	40	2	JAX 22	Touchdown
10	02:56	01:43	1:13	Downs	JAX 5	3	6	0	6	0	JAX 11	Punt	10	11:47	02:56	8:51	Punt	SF 31	13	64	0	64	3	JAX 5	Downs
													11	01:43	00:00	1:43	Punt	SF 35	3	-3	0	-3	0	SF 33	End Game

١	<b>NEEK</b>	11: JA	GUA	RS 34, 1	TITANS	14																	NO	VEMBE	R 19, 2023
	W JA	GUAR	S										1	TIT	ANS										
#	RECD															POSS	OBTAINED	BEGAN	PLAYS	YDS	PEN	NET	1ST	ENDED	GIVEN UP
1	12:22	09:19	3:03	Punt	JAX 14	6	19	0	19	1	JAX 33	Punt	1	15:00	12:22	2:38	Kickoff	TEN 25	3	-5	5	0	0	TEN 25	Punt
2	07:41	02:58	4:43	Fumble	JAX 43	8	48	9	57	4	TEN 3	Touchdown	2	09:19	07:41	1:38	Punt	TEN 13	4	45	0	45	2	JAX 38	Fumble
3	08:59	02:43	6:16	Punt	JAX 11	11	50	27	77	4	TEN 12	Field Goal	3	02:58	08:59	8:59	Kickoff	TEN 26	13	30	4	34	3	JAX 40	Punt
4	01:48	00:14	1:34	Punt	JAX 29	11	60	5	65	3	TEN 6	Field Goal	4	02:43	01:48	0:55	Kickoff	TEN 21	3	9	0	9	0	TEN 30	Punt
5	15:00	09:12	5:48	Kickoff	JAX 27	9	73	0	73	4	TEN 9	Touchdown	5	00:14	00:00	0:14	Kickoff	TEN 25	1	-1	0	-1	0	TEN 25	End Half
6	06:51	03:22	3:29	Punt	JAX 20	6	80	0	80	4	TEN 20	Touchdown	6	09:12	06:51	2:21	Kickoff	TEN 18	3	14	-5	9	0	TEN 27	Punt
7	15:00	12:54	2:06	Kickoff	JAX 25	3	5	0	5	0	JAX 30	Punt	7	03:22	00:00	3:22	Kickoff	TEN 25	5	65	10	75	3	JAX 43	Touchdown
8	12:54	07:28	5:26	Fumble	TEN 36	9	36	0	36	3	TEN 5	Touchdown	8	07:28	04:28	3:00	Kickoff	TEN 25	5	75	0	75	4	JAX 2	Touchdown
9	04:28	00:27	4:01	Kickoff	TEN 46	8	18	0	18	1	TEN 28	Downs	9	00:27	00:00	0:27	Downs	TEN 28	1	-1	0	-1	0	TEN 28	End Game

١	WEEK 1	2: JA	GUA	RS 24, T	EXANS	21																N	0	EMBER	26, 2023
	💎 JAG	UARS											Ę.	<b>TE</b>	(ANS										
#	RECD	LOST	POSS	OBTAINED	BEGAN	PLAYS	YDS	PEN	NET	1ST	ENDED	GIVEN UP	#	RECD	LOST	POSS	OBTAINED	BEGAN	PLAYS	YDS	PEN	NET	1ST	ENDED	GIVEN UP
1	11:48	05:54	5:54	Punt	JAX 13	12	65	0	65	3	HOU 22	Field Goal	1	15:00	11:48	3:12	Kickoff	HOU 25	4	22	-6	16	1	HOU 41	Punt
2	04:24	03:34	0:50	Punt	JAX 45	3	4	0	4	0	JAX 49	Punt	2	05:54	04:24	1:30	Kickoff	HOU 25	3	9	-10	-1	0	HOU 24	Punt
3	14:22	09:43	4:39	Punt	JAX 32	8	64	4	68	4	HOU 1	Touchdown	3	03:34	14:22	4:12	Punt	HOU 9	6	19	-5	14	1	HOU 23	Punt
4	06:37	02:24	4:13	Kickoff	JAX 25	8	50	-5	45	2	HOU 30	Field Goal	4	09:43	06:37	3:06	Kickoff	HOU 25	5	75	0	75	3	JAX 7	Touchdown
5	00:20	00:00	0:20	Missed	JAX 40	4	64	-5	59	1	H0U 1	End Half	5	02:24	00:20	2:04	Kickoff	HOU 25	10	44	0	44	3	JAX 31	Missed FG
L				FG																					
6	15:00	11:49	3:11	Kickoff	JAX 16	7	41	-5	36	2	HOU 48	Interception	6	11:49	08:10	3:39	Interception	JAX 46	7	46	0	46	3	JAX 1	Touchdown
7	08:10	04:29	3:41	Kickoff	JAX 25	8	56	19	75	4	HOU 1	Touchdown	7	04:29	02:33	1:56	Kickoff	HOU 25	4	16	0	16	1	HOU 41	Punt
8	02:33	11:20	6:13	Punt	JAX 11	10	64	-10	54	4	HOU 35	Field Goal	8	11:20	09:15	2:05	Kickoff	HOU 25	5	21	0	21	1	HOU 46	Downs
9	09:15	07:05	2:10	Downs	HOU 46	6	9	0	9	1	HOU 37	Missed FG	9	07:05	05:15	1:50	Missed FG	HOU 45	5	55	0	55	2	JAX 17	Touchdown
1	0 05:15	03:01	2:14	Kickoff	JAX 25	5	29	0	29	1	HOU 46	Punt	10	03:01	00:29	2:32	Punt	HOU 11	11	45	5	50	4	JAX 39	Missed FG
1	1 00:29	00:00	0:29	Missed FG	JAX 48	1	-1	0	-1	0	JAX 48	End Game													

W	EEK 1	3: JA	GUA	RS 31, BEN	IGALS 3	34																	D	ECEME	BER 4, 2023
Sq.	🎙 JAG	UAR	S										1	BEN 3	GALS										
#	RECD	LOST	POSS	OBTAINED	BEGAN	PLAYS	YDS	PEN	NET	1ST	ENDED	GIVEN UP	#	RECD	LOST	POSS	OBTAINED	BEGAN	PLAYS	YDS	PEN	NET	1ST	ENDED	GIVEN UP
1	10:40	06:51	3:49	Downs	JAX 49	7	51	0	51	4	CIN 4	Touchdown	1	15:00	10:40	4:20	Kickoff	CIN 22	8	14	15	29	2	JAX 44	Downs
2	02:13	01:16	0:57	Missed FG	JAX 47	3	6	0	6	0	CIN 47	Punt	2	06:51	02:13	4:38	Kickoff	CIN 16	7	46	0	46	2	JAX 38	Missed FG
3	12:24	06:24	6:00	Kickoff	JAX 25	10	80	-5	75	5	CIN 22	Touchdown	3	01:16	12:24	3:52	Punt	CIN 8	8	92	0	92	5	JAX 6	Touchdown
4	01:04	00:22	0:42	Kickoff	JAX 25	4	13	0	13	1	JAX 38	Punt	4	06:24	01:04	5:20	Kickoff	CIN 25	12	75	0	75	6	JAX 2	Touchdown
5	15:00	13:21	1:39	Kickoff	JAX 32	3	9	0	9	0	JAX 41	Punt	5	00:22	00:00	0:22	Punt	CIN 25	1	5	0	5	0	CIN 25	End Half
6	11:50	05:26	6:24	Kickoff	JAX 16	12	79	5	84	5	CIN 14	Touchdown	6	13:21	11:50	1:31	Punt	CIN 16	3	84	0	84	1	CIN 24	Touchdown
7	05:16	03:10	2:06	Interception	CIN 9	4	9	0	9	1	CIN 1	Touchdown	7	05:26	05:16	0:10	Kickoff	CIN 25	1	0	0	0	0	CIN 25	Interception
8	00:50	14:43	1:07	Punt	JAX 9	3	7	-10	-3	0	JAX 6	Punt	8	03:10	00:50	2:20	Kickoff	CIN 25	4	33	0	33	1	JAX 42	Punt
9	09:27	04:59	4:28	Kickoff	JAX 25	8	45	0	45	3	CIN 30	Missed FG	9	14:43	09:27	5:16	Punt	JAX 48	9	43	5	48	5	JAX 1	Touchdown
10	02:28	00:26	2:02	Kickoff	JAX 25	9	53	0	53	2	CIN 22	Field Goal	10	04:59	02:28	2:31	Missed FG	CIN 38	7	36	-10	26	1	JAX 36	Field Goal
11	10:00	05:02	4:58	Kickoff	JAX 25	7	26	-10	16	2	JAX 41	Punt	11	00:26	00:00	0:26	Kickoff	CIN 25	3	21	0	21	1	CIN 46	End Half
				•	•								12	05:02	01:45	3:17	Punt	CIN 28	12	42	0	42	3	JAX 30	Field Goal

W	WEEK 14: JAGUARS 27, BROWNS 31																					[	DEC	EMBE	R 10, 2023
5																;									
#	RECD	LOST	POSS	OBTAINED	BEGAN	PLAYS	YDS	PEN	NET	1ST	ENDED	GIVEN UP	#	RECD	LOST	POSS	OBTAINED	BEGAN	PLAYS	YDS	PEN	NET	1ST	ENDED	GIVEN UP
1	11:39	09:18	2:21	Kickoff	JAX 16	3	7	0	7	0	JAX 23	Punt	1	15:00	11:39	3:21	Kickoff	CLE 25	6	75	0	75	3	JAX 34	Touchdown
2	07:48	05:32	2:16	Punt	JAX 16	6	45	-5	40	2	CLE 44	Punt	2	09:18	07:48	1:30	Punt	CLE 31	3	2	0	2	0	CLE 33	Punt
3	04:20	02:55	1:25	Punt	JAX 18	3	4	0	4	0	JAX 22	Punt	3	05:32	04:20	1:12	Punt	CLE 10	3	0	0	0	0	CLE 10	Punt
4	01:56 00:05 1:51 Punt JAX 22 5 12 0 12 1 JAX 34 Punt 4 13:40 13:27 0:13 Kickoff JAX 22 1 0 0 0 0 JAX 22 Interception 5															0:59	Punt	CLE 28	3	1	0	1	0	CLE 29	Punt
5	13:40	13:40   13:27   0:13   Kickoff   JAX 22   1   0   0   0   JAX 22   Interception   5															Punt	CLE 28	4	72	0	72	3	JAX 30	Touchdown
6	10:41	10:41   07:03   3:38   Interception   JAX 42   6   13   0   13   1   CLE 45   Punt   6															Interception	CLE 25	5	38	0	38	1	JAX 37	Interception
7	06:53																Punt	CLE 5	1	17	0	17	0	CLE 5	Fumble
8	04:01	01:47	2:14	Punt	JAX 44	6	37	-5	32	2	CLE 24	Interception	8	06:14	04:01	2:13	Kickoff	CLE 25	3	18	-20	-2	0	CLE 23	Punt
9	01:07	00:47	0:20	Punt	JAX 23	3	0	0	0	0	JAX 23	Punt	9	01:47	01:07	0:40	Interception	CLE 19	5	23	-5	18	1	CLE 37	Punt
10	00:05	00:00	0:05	Punt	JAX 21	1	-1	0	-1	0	JAX 21	End Half	10	00:47	00:05	0:42	Punt	CLE 25	5	20	0	20	1	CLE 45	Punt
11	15:00   14:04   0:56   Kickoff   JAX 25   3   2   -5   -3   0   JAX 14   Fumble   11														09:39	4:25	Fumble	JAX 22	7	22	0	22	2	JAX 4	Touchdown
12	09:39	07:38	2:01	Kickoff	JAX 25	3	0	0	0	0	JAX 25	Punt	12	07:38	07:26	0:12	Punt	CLE 33	2	-4	0	-4	0	CLE 33	Fumble
13															00:42	4:17	Kickoff	CLE 25	7	31	0	31	2	JAX 44	Punt
14	00:42	14:10	1:32	Punt	JAX 6	3	9	0	9	0	JAX 15	Interception	14	14:10	12:34	1:36	Interception	JAX 48	4	48	0	48	1	JAX 41	Touchdown
15	12:34	08:52	3:42	Kickoff	JAX 25	9	60	15	75	4	CLE 19	Touchdown	15	08:52	04:24	4:28	Kickoff	CLE 29	10	29	0	29	2	JAX 42	Punt
16	04:24	03:30	0:54	Punt	JAX 20	5	18	0	18	1	JAX 38	Downs	16	03:30	03:10	0:20	Downs	JAX 37	4	0	0	0	0	JAX 37	Field Goal
17	03:10	01:33	1:37	Kickoff	JAX 25	9	50	25	75	5	CLE 2	Touchdown	17	01:33	00:00	1:33	Kickoff	JAX 46	3	-3	0	-3	0	JAX 48	End Game

١	NEEK '	15: JA	GUA	RS 7, RAVE	NS 23																		DE	СЕМВЕ	R 17, 2023
	🤝 JA	GUAR	S										5	> RAV	<b>ENS</b>										
#	RECD	LOST	POSS	OBTAINED	BEGAN	PLAYS	YDS	PEN	NET	1ST	ENDED	GIVEN UP	#	RECD	LOST	POSS	OBTAINED	BEGAN	PLAYS	YDS	PEN	NET	1ST	ENDED	GIVEN UP
1	15:00	12:12	2:48	Kickoff	JAX 21	6	23	0	23	1	JAX 44	Punt	1	12:12	06:21	5:51	Punt	BAL 11	11	76	-12	64	4	JAX 25	Field Goal
2	06:21															2:04	Missed FG	BAL 40	3	-12	0	-12	0	BAL 28	Punt
3	00:59 13:01 2:58 Punt JAX 38 8 26 0 26 2 BAL 36 Missed FG														11:37	1:24	Missed FG	BAL 45	3	17	0	17	1	JAX 38	Interception
4	11:37	05:42	5:55	Interception	JAX 48	10	37	-5	32	2	BAL 23	Fumble	4	05:42	01:12	4:30	Fumble	BAL 40	13	85	-25	60	5	JAX 16	Touchdown
5	01:12	00:00	1:12	Kickoff	JAX 41	5	52	3	55	3	BAL 5	End Half	5	15:00	10:14	4:46	Kickoff	BAL 25	8	22	-4	18	2	BAL 43	Punt
6	10:14	07:15	2:59	Punt	JAX 12	5	88	0	88	2	JAX 35	Touchdown	6	07:15	04:14	3:01	Kickoff	BAL 25	7	37	-5	32	3	JAX 43	Punt
7	04:14	02:15	1:59	Punt	JAX 10	3	7	-16	-9	0	JAX 1	Punt	7	02:15	14:58	2:17	Punt	BAL 42	5	58	0	58	3	JAX 1	Touchdown
8	14:58															5:32	Punt	BAL 24	10	63	6	69	4	JAX 7	Field Goal
9	08:00	07:36	0:24	Kickoff	JAX 25	3	-6	0	-6	0	JAX 25	Fumble	9	07:36	06:01	1:35	Fumble	JAX 19	4	3	0	3	0	JAX 16	Field Goal
1	06:01	03:19	2:42	Kickoff	JAX 32	13	55	0	55	4	BAL 13	Downs	10	03:19	00:00	3:19	Downs	BAL 13	8	47	15	62	3	JAX 30	End Game

٧	VEEK 1	6: JA	GUAF	RS 12, B	UCCAN	IEERS	30															D	DEC	EMBEF	R 24, 2023
¥	💎 JAG	UARS											A	🂆 BU	CCAN	EERS	5								
#	RECD	LOST	POSS	OBTAINED	BEGAN	PLAYS	YDS	PEN	NET	1ST	ENDED	GIVEN UP	#	RECD	LOST	POSS	OBTAINED	BEGAN	PLAYS	YDS	PEN	NET	1ST	ENDED	GIVEN UP
1	07:22	04:00	3:22	Kickoff	JAX 32	7	21	0	21	2	TB 47	Interception	1	15:00	07:22	7:38	Kickoff	TB 25	14	69	0	69	4	JAX 6	Field Goal
2	12:53	06:20	6:33	Kickoff	JAX 25	11	41	0	41	3	TB 34	Missed FG	2	04:00	12:53	6:07	Interception	TB 44	11	56	0	56	5	JAX 3	Touchdown
3	02:27															3:53	Missed FG	TB 42	9	30	15	45	2	JAX 13	Field Goal
4	00:45	00:10	0:35	Kickoff	JAX 20	3	-1	0	-1	0	JAX 19	Punt	4	01:34	00:45	0:49	Interception	TB 35	7	70	-5	65	4	JAX 22	Touchdown
5	15:00	13:33	1:27	Kickoff	JAX 22	3	15	0	15	1	JAX 49	Fumble	5	00:10	00:00	0:10	Punt	TB 22	1	-1	0	-1	0	TB 22	End Half
6	11:30	09:21	2:09	Kickoff	JAX 25	7	40	-5	35	2	TB 40	Downs	6	13:33	11:30	2:03	Fumble	JAX 37	5	37	0	37	3	JAX 2	Touchdown
7	03:49	00:50	2:59	Kickoff	JAX 25	10	75	0	75	5	TB 18	Touchdown	7	09:21	03:49	5:32	Downs	TB 40	10	27	0	27	2	JAX 33	Field Goal
8	13:32	12:58	0:34	Punt	JAX 18	2	15	0	15	0	JAX 20	Fumble	8	00:50	13:32	2:18	Kickoff	TB 25	3	9	-5	4	0	TB 29	Punt
9	11:30	08:18	3:12	Downs	JAX 27	10	39	15	54	4	TB 19	Downs	9	12:58	11:30	1:28	Fumble	JAX 34	4	13	-5	8	0	JAX 26	Downs
10	05:45	04:36	1:09	Punt	JAX 49	5	37	14	51	5	TB 1	Touchdown	10	08:18	05:45	2:33	Downs	TB 19	3	-6	0	-6	0	TB 13	Punt
													11	04:36	00:00	4:36	Kickoff	JAX 44	9	31	0	31	2	JAX 12	End Game

W	EEK 1	7: JA	GUA	RS 26, PAN	ITHERS	0																	DE	СЕМВЕ	R 31, 2023
S	🎤 JAG	UAR!	S											PAN	NTHER	RS									
#	RECD	LOST	POSS	OBTAINED	BEGAN	PLAYS	YDS	PEN	NET	1ST	ENDED	GIVEN UP	#	RECD	LOST	POSS	OBTAINED	BEGAN	PLAYS	YDS	PEN	NET	1ST	ENDED	GIVEN UP
1	15:00	08:36	6:24	Kickoff	JAX 40	13	43	0	43	3	CAR 17	Field Goal	1	08:36	02:10	6:26	Kickoff	CAR 25	13	44	0	44	3	JAX 21	Downs
2	02:10	14:46	2:24	Downs	JAX 31	5	18	0	18	1	JAX 49	Punt	2	14:46	13:05	1:41	Punt	CAR 22	3	-8	0	-8	0	CAR 14	Punt
3	13:05	07:18	5:47	Punt	JAX 38	12	54	0	54	3	CAR 8	Field Goal	3	07:18	04:35	2:43	Kickoff	CAR 25	3	-8	-5	-13	0	CAR 12	Punt
4	04:35	02:45	1:50	Punt	JAX 40	6	54	0	54	1	CAR 6	Field Goal	4	02:45	01:48	0:57	Kickoff	CAR 25	3	0	0	0	0	CAR 25	Punt
5	01:48	00:48	1:00	Punt	JAX 27	3	-3	0	-3	0	JAX 24	Punt	5	00:48	00:20	0:28	Punt	CAR 42	3	6	0	6	0	CAR 48	Punt
6	00:20	00:00	0:20	Punt	JAX 20	1	-1	0	-1	0	JAX 20	End Half	6	15:00	12:47	2:13	Kickoff	CAR 25	3	7	0	7	0	CAR 32	Punt
7	12:47	11:56	0:51	Punt	JAX 34	2	66	0	66	1	JAX 38	Touchdown	7	11:56	10:24	1:32	Kickoff	CAR 25	3	8	0	8	0	CAR 33	Punt
8	10:24	03:00	7:24	Punt	JAX 17	12	52	15	67	4	CAR 16	Field Goal	8	03:00	09:53	8:07	Kickoff	CAR 25	14	50	-4	46	3	JAX 29	Downs
9	09:53	07:24	2:29	Downs	JAX 30	3	7	0	7	0	JAX 37	Punt	9	07:24	06:24	1:00	Punt	CAR 10	4	5	0	5	0	CAR 15	Downs
10	06:24	04:16	2:08	Downs	CAR 15	4	15	0	15	2	CAR 1	Touchdown	10	04:16	02:52	1:24	Kickoff	CAR 25	4	20	0	20	1	CAR 45	Interception
11	02:52	00:00	2:52	Interception	CAR 39	5	12	0	12	1	CAR 26	End Game													

## INDIVIDUAL GAME-BY-GAME STATS: RUSHING

RUSHI	NG:		TRAV	IS ETIENN	IE JR.			TREV	OR LAWR	ENCE			<u>T/</u>	ANK BIGSE	Y	
DATE	OPP.	NO.	YDS	AVG	LG	TD	NO.	YDS	AVG	LG	TD	NO.	YDS	AVG	LG	TD
09/10	at Indianapolis	18	77	4.3	26t	1	7	21	3.0	11	0	7	13	1.9	4	1
09/17	Kansas City	12	40	3.3	9	0	5	26	5.2	18	0	0	0	0.0		0
09/24	Houston	19	88	4.6	16	0	3	12	4.0	8	0	2	10	5.0	9	1
10/01	Atlanta	20	55	2.8	7	0	8	42	5.3	22	0	3	10	3.3	6	0
10/08	at Buffalo	26	136	5.2	35t	2	7	31	4.4	11	0	3	8	2.7	7	0
10/15	Indianapolis	18	55	3.1	22t	2	3	15	5.0	8	0	3	2	0.7	3	0
10/19	at New Orleans	14	53	3.8	17t	2	8	59	7.4	26	0	2	2	1.0	2	0
10/29	at Pittsburgh	24	79	3.3	13	0	1	10	10.0	10	0	3	9	3.0	9	0
11/12	San Francisco	9	35	3.9	16	0	2	7	3.5	4	0	3	5	1.7	3	0
11/19	Tennessee	14	52	3.7	11	0	5	17	3.4	9t	2	9	21	2.3	6	0
11/26	at Houston	20	56	2.8	20	0	2	0	0.0	1t	1	1	6	6.0	6	0
12/04	Cincinnati	11	45	4.1	13	1	5	8	1.6	2	1	0	0	0.0		0
12/10	at Cleveland	14	35	2.5	16	1	3	11	3.7	7	0	0	0	0.0		0
12/17	Baltimore	10	31	3.1	7	0	4	41	10.3	13	0	1	-2	-2.0	-2	0
12/24	at Tampa Bay	6	12	2.0	4	0	4	29	7.3	15	0	0	0	0.0		0
12/31	Carolina	16	102	6.4	62t	2		ON	INACTIVE L	IST		10	32	3.2	12	0
01/07	at Tennessee															
TOTALS	;	251	951	3.8	62T	11	67	329	4.9	26	4	47	116	2.5	12	2

RUSHII	NG:		D'ERI	NEST JOH	NSON			C.	J. BEATHA	RD			CA	LVIN RIDL	.EY	
DATE	OPP.	NO.	YDS	AVG	LG	TD	NO.	YDS	AVG	LG	TD	NO.	YDS	AVG	LG	TD
09/10	at Indianapolis	1	-4	-4.0	-4	0		DID NOT	PLAY (NON	I-INJURY)		0	0	0.0		0
09/17	Kansas City	1	8	8.0	8	0		DID NOT	PLAY (NON	I-INJURY)		0	0	0.0		0
09/24	Houston	3	6	2.0	3	0	0	0	0.0		0	0	0	0.0		0
10/01	Atlanta	1	-2	-2.0	-2	0		DID NOT	PLAY (NON	I-INJURY)		0	0	0.0		0
10/08	at Buffalo	0	0	0.0		0		DID NOT	PLAY (NON	I-INJURY)		2	14	7.0	11	0
10/15	Indianapolis	1	19	19.0	19	0	3	-2	-0.7		0	1	-4	-4.0	-4	0
10/19	at New Orleans	0	0	0.0		0		DID NOT	PLAY (NON	I-INJURY)		1	0	0.0		0
10/29	at Pittsburgh	2	8	4.0	4	0		DID NOT	PLAY (NON	I-INJURY)		0	0	0.0		0
11/12	San Francisco	3	12	4.0	5	0	0	0	0.0		0	0	0	0.0		0
11/19	Tennessee	7	20	2.9	9	0	0	0	0.0		0	1	18	18.0	18	0
11/26	at Houston	7	19	2.7	7	0		DID NOT	PLAY (NON	I-INJURY)		0	0	0.0		0
12/04	Cincinnati	5	4	8.0	4	0	1	7	7.0	7	0	3	7	2.3	10	0
12/10	at Cleveland	3	12	4.0	6	0		DID NOT	PLAY (NON	I-INJURY)		0	0	0.0		0
12/17	Baltimore	2	5	2.5	4	0		DID NOT	PLAY (NON	I-INJURY)		0	0	0.0		0
12/24	at Tampa Bay	1	2	2.0	2	0	1	6	6.0	6	0	1	-12	-12.0	-12	0
12/31	Carolina	3	0	0.0	1	0	3	24	8.0	19	0	0	0	0.0		0
01/07	at Tennessee															
TOTALS	;	40	109	2.7	19	0	8	35	4.4	19	0	9	23	2.6	18	0

RUSHIN	NG:		CHI	RISTIAN K	IRK			JA	MAL AGNE	W	
DATE	OPP.	NO.	YDS	AVG	LG	TD	NO.	YDS	AVG	LG	TD
09/10	at Indianapolis	0	0	0.0		0	2	-2	-1.0		0
09/17	Kansas City	0	0	0.0		0	0	0	0.0		0
09/24	Houston	0	0	0.0		0	0	0	0.0		0
10/01	Atlanta	0	0	0.0		0		ON	INACTIVE I	_IST	
10/08	at Buffalo	1	6	6.0	6	0	1	1	1.0	1	0
10/15	Indianapolis	0	0	0.0	-	0	0	0	0.0		0
10/19	at New Orleans	0	0	0.0		0	1	-1	-1.0	-1	0
10/29	at Pittsburgh	0	0	0.0		0	0	0	0.0		0
11/12	San Francisco	0	0	0.0	-	0	0	0	0.0		0
11/19	Tennessee	0	0	0.0		0		INJU	JRED RESE	RVE	
11/26	at Houston	0	0	0.0		0		INJU	JRED RESE	RVE	
12/04	Cincinnati	0	0	0.0	-	0		INJU	JRED RESE	RVE	
12/10	at Cleveland		INJU	JRED RESE	RVE			INJU	JRED RESE	RVE	
12/17	Baltimore		INJU	JRED RESE	RVE		0	0	0.0		0
12/24	at Tampa Bay		INJU	JRED RESE	RVE		0	0	0.0		0
12/31	Carolina		INJU	JRED RESE	RVE		0	0	0.0		0
01/07	at Tennessee										
TOTALS	;	1	6	6.0	6	0	4	-2	-0.5	1	0

## INDIVIDUAL GAME-BY-GAME STATS: RECEIVING

<b>RECEIV</b>	ING:		CA	LVIN RIDL	EY			EV	AN ENGRA	AM_			CHI	RISTIAN KI	RK	
DATE	OPP.	NO.	YDS	AVG	LG	TD	NO.	YDS	AVG	LG	TD	NO.	YDS	AVG	LG	TD
09/10	at Indianapolis	8	101	12.6	29	1	5	49	9.8	26	0	1	9	9.0	9	0
09/17	Kansas City	2	32	16.0	26	0	6	57	9.5	17	0	11	110	10.0	45	0
09/24	Houston	3	40	13.3	21	0	7	67	9.6	28	0	4	54	13.5	26t	1
10/01	Atlanta	2	38	19.0	30t	1	7	59	8.4	19	0	8	84	10.5	30	0
10/08	at Buffalo	7	122	17.4	32	0	4	28	7.0	9	0	6	78	13.0	30	0
10/15	Indianapolis	4	30	7.5	10	0	7	41	5.9	19	0	3	49	16.3	29t	1
10/19	at New Orleans	1	5	5.0	5	0	5	45	9.0	21	0	6	90	15.0	44t	1
10/29	at Pittsburgh	6	83	13.8	27	0	10	88	8.8	34	0	4	46	11.5	29	0
11/12	San Francisco	2	20	10.0	11	0	4	12	3.0	6	0	6	104	17.3	39	0
11/19	Tennessee	7	103	14.7	34	2	4	29	7.3	13	0	3	48	16.0	20	0
11/26	at Houston	5	89	17.8	45	1	5	49	9.8	21	0	4	89	22.3	57	0
12/04	Cincinnati	4	26	6.5	21	0	9	82	9.1	22t	1	1	26	26.0	26	0
12/10	at Cleveland	4	53	13.3	16	0	11	95	8.6	23	2		INJU	IRED RESE	RVE	
12/17	Baltimore	5	39	7.8	13	0	4	28	7.0	11	0		INJL	IRED RESE	RVE	
12/24	at Tampa Bay	6	90	15.0	25	2	10	95	9.5	14	0		INJU	IRED RESE	RVE	
12/31	Carolina	4	39	9.8	14	0	6	60	10.0	22	0		INJU	IRED RESE	RVE	
01/07	at Tennessee															
TOTALS	3	70	910	13.0	45	7	104	884	8.5	34	3	57	787	13.8	57	3

RECEIV	ING:		TRAV	IS ETIENN	IE JR.				ZAY JONES	5			JA	MAL AGNE	w	
DATE	OPP.	NO.	YDS	AVG	LG	TD	NO.	YDS	AVG	LG	TD	NO.	YDS	AVG	LG	TD
09/10	at Indianapolis	5	27	5.4	10	0	5	55	11.0	18t	1	0	0	0.0		0
09/17	Kansas City	2	2	1.0	3	0	0	0	0.0		0	1	5	5.0	5	0
09/24	Houston	4	50	12.5	18	0		ON	INACTIVE	LIST		4	49	12.3	14	0
10/01	Atlanta	3	17	5.7	8	0		ON	INACTIVE I	LIST			ON	NACTIVE I	LIST	
10/08	at Buffalo	4	48	12.0	22	0	3	23	7.7	10	1	0	0	0.0		0
10/15	Indianapolis	3	28	9.3	13	0		ON	INACTIVE	LIST		0	0	0.0		0
10/19	at New Orleans	3	24	8.0	15	0			INACTIVE	,		4	36	9.0	14	0
10/29	at Pittsburgh	3	70	23.3	56t	1		ON	INACTIVE I	LIST		0	0	0.0		0
11/12	San Francisco	2	9	4.5	5	0		ON	INACTIVE	LIST		0	0	0.0		0
11/19	Tennessee	3	7	2.3	5	0	4	20	5.0	8	0		INJU	IRED RESE	RVE	
11/26	at Houston	4	30	7.5	12	0	1	10	10.0	10	0		INJU	IRED RESE	RVE	
12/04	Cincinnati	4	34	8.5	19	0	5	78	15.6	24	0		INJU	IRED RESE	RVE	
12/10	at Cleveland	4	37	9.3	18	0	5	29	5.8	12	0		INJU	IRED RESE	RVE	
12/17	Baltimore	4	28	7.0	13	0	5	59	11.8	36	0	2	70	35.0	65t	1
12/24	at Tampa Bay	3	19	6.3	11	0		ON	INACTIVE	LIST		1	12	12.0	12	0
12/31	Carolina	2	16	8.0	8	0		ON	INACTIVE I	LIST		2	53	26.5	48	0
01/07	at Tennessee															
TOTALS	5	53	446	8.4	56T	1	28	274	9.8	36	2	14	225	16.1	65T	1

<b>RECEIV</b>	ING:		LU	KE FARRE	Ш			D'ERI	NEST JOH	NSON			PARKE	R WASHII	NGTON	
DATE	OPP.	NO.	YDS	AVG	LG	TD	NO.	YDS	AVG	LG	TD	NO.	YDS	AVG	LG	TD
09/10	at Indianapolis	0	0	0.0		0	0	0	0.0		0		ON	INACTIVE I	LIST	
09/17	Kansas City	0	0	0.0		0	1	9	9.0	9	0		ON	INACTIVE I	LIST	
09/24	Houston	1	4	4.0	4	0	2	6	3.0	6	0		ON	INACTIVE I	LIST	
10/01	Atlanta	2	10	5.0	7	0	0	0	0.0		0	0	0	0.0		0
10/08	at Buffalo	1	16	16.0	16	0	0	0	0.0		0		INJU	JRED RESE	RVE	
10/15	Indianapolis	0	0	0.0		0	0	0	0.0		0		INJU	JRED RESE	RVE	
10/19	at New Orleans	0	0	0.0		0	0	0	0.0	-	0		INJU	JRED RESE	RVE	
10/29	at Pittsburgh	1	5	5.0	5	0	0	0	0.0		0		INJU	JRED RESE	RVE	
11/12	San Francisco	0	0	0.0		0	2	28	14.0	15	0		INJU	JRED RESE	RVE	
11/19	Tennessee	2	21	10.5	14	0	1	34	34.0	34	0	0	0	0.0		0
11/26	at Houston	3	55	18.3	42	0	1	42	42.0	42	0	0	0	0.0		0
12/04	Cincinnati	1	9	9.0	9	0	1	5	5.0	5	0	6	61	10.2	18	1
12/10	at Cleveland	0	0	0.0		0	2	16	8.0	10	0	2	27	13.5	19t	1
12/17	Baltimore	1	28	28.0	28	0	0	0	0.0		0	4	12	3.0	6	0
12/24	at Tampa Bay	0	0	0.0		0	0	0	0.0		0	2	19	9.5	13	0
12/31	Carolina	1	7	7.0	7	0	0	0	0.0		0	1	2	2.0	2	0
01/07	at Tennessee															
TOTALS	5	13	155	11.9	42	0	10	140	14.0	42	0	15	121	8.1	19T	2

## INDIVIDUAL GAME-BY-GAME STATS: RECEIVING

RECEIVING:			TIM JONES	<u> </u>			EL	IJAH COO	KS_			BREN	ITON STRA	NGE	
DATE OPP.	NO.	YDS	AVG	LG	TD	NO.	YDS	AVG	LG	TD	NO.	YDS	AVG	LG	TD
09/10 at Indianapolis	0	0	0.0	-	0		ON	INACTIVE	LIST		0	0	0.0		0
09/17 Kansas City	0	0	0.0		0		ON	INACTIVE	LIST		0	0	0.0		0
09/24 Houston	2	11	5.5	6	0		ON	INACTIVE	LIST		2	7	3.5	4	0
10/01 Atlanta	1	-1	-1.0	-1	0		ON	INACTIVE	LIST		0	0	0.0		0
10/08 at Buffalo	0	0	0.0		0		ON	INACTIVE	LIST		0	0	0.0		0
10/15 Indianapolis	0	0	0.0		0	0	0	0.0		0	2	27	13.5	17	1
10/19 at New Orleans	2	17	8.5	13	0	0	0	0.0	-	0	0	0	0.0		0
10/29 at Pittsburgh	0	0	0.0		0	0	0	0.0		0	0	0	0.0		0
11/12 San Francisco	2	17	8.5	12	0	0	0	0.0		0	0	0	0.0		0
11/19 Tennessee	0	0	0.0		0		ON	INACTIVE	LIST		0	0	0.0		0
11/26 at Houston	0	0	0.0		0		ON	INACTIVE	LIST		0	0	0.0		0
12/04 Cincinnati	0	0	0.0		0		ON	INACTIVE	LIST			ON	INACTIVE I	_IST	
12/10 at Cleveland	0	0	0.0		0	0	0	0.0		0		ON	INACTIVE I	_IST	
12/17 Baltimore	0	0	0.0		0	0	0	0.0		0		ON	INACTIVE I	_IST	
12/24 at Tampa Bay	3	32	10.7	15	0	3	38	12.7	23	0	0	0	0.0		0
12/31 Carolina	0	0	0.0		0	0	0	0.0	_	0	1	1	1.0	1	0
01/07 at Tennessee															
TOTALS	10	76	7.6	15	0	3	38	12.7	23	0	5	35	7.0	17	1

RECEIVII	NG:		<u>T</u> /	ANK BIGSE	<u>sy</u>	
DATE	OPP.	NO.	YDS	AVG	LG	TD
09/10	at Indianapolis	0	0	0.0		0
09/17	Kansas City	0	0	0.0		0
09/24	Houston	0	0	0.0		0
10/01	Atlanta	0	0	0.0		0
10/08	at Buffalo	0	0	0.0		0
10/15	Indianapolis	1	6	6.0	6	0
10/19	at New Orleans	0	0	0.0		0
10/29	at Pittsburgh	0	0	0.0		0
11/12	San Francisco	0	0	0.0		0
11/19	Tennessee	0	0	0.0		0
11/26	at Houston	0	0	0.0		0
12/04	Cincinnati	0	0	0.0		0
12/10	at Cleveland	0	0	0.0		0
12/17	Baltimore	0	0	0.0		0
12/24	at Tampa Bay	0	0	0.0		0
12/31	Carolina	0	0	0.0		0
01/07	at Tennessee					
TOTALS		1	6	6.0	6	0

## INDIVIDUAL GAME-BY-GAME STATS: DEFENSIVE

					F	OYE	SADE	OLUC	KUI	Ī								DI	EVIN	LLOY	'D								<u>R</u>	AYS	HAWN JE	NKIN	IS			
DATE	OPP.	s	Α	TK	TFL	TFLY	SK	SKY	INT	FR	FF	PR	PD	s	A	TK	TFL	TFLY	SK	SKY	INT	FR	FF	PR	PD	s	Α	TK	TFL	TFLY	SK SKY	INT	FR	FF	PR	PD
09/10	at Indianapolis	8	5	13	0	0	0.0	0.0	0	0	0	1	1	1	2	3	0	0	0.0	0.0	0	1	0	0	0	5	0	5	1	3	0.0 0.0	0	0	0	0	0
09/17	Kansas City	6	4	10	0	0	0.0	0.0	0	1	0	0	0	5	6	11	0	0	0.0	0.0	0	0	0	0	2	6	2	8	0	0	0.0 0.0	0	0	0	0	2
09/24	Houston	8	6	14	0	0	0.0	0.0	0	0	0	0	0	2	3	5	0	0	0.0	0.0	0	0	0	0	1	6	1	7	1	3	0.0 0.0	0	0	0	0	0
10/01	Atlanta	8	1	9	3	9	0.0	0.0	0	1	0	0	0					ON	INAC	TIVE L	IST					2	0	2	0	0	0.0 0.0	0	0	0	0	0
10/08	at Buffalo	4	2	6	0	0	0.0	0.0	0	0	0	1	0					ON	INAC	TIVE L	IST					5	0	5	1	6	0.0 0.0	0	0	0	0	1
10/15	Indianapolis	10	5	15	1	1	0.0	0.0	0	0	0	0	2	7	2	9	0	0	0.0	0.0	0	0	0	0	2	3	5	8	0	0	0.0 0.0	1	0	0	0	1
10/19	at New Orleans	9	5	14	0	0	0.0	0.0	1	0	0	0	2	5	6	11	0	0	0.0	0.0	0	0	0	0	1	3	6	9	0	0	0.0 0.0	0	0	0	0	0
10/29	at Pittsburgh	9	2	11	0	0	0.0	0.0	0	0	1	1	0	7	2	9	0	0	0.0	0.0	0	0	0	0	0	3	0	3	0	0	0.0 0.0	0	0	0	0	0
11/12	San Francisco	6	3	9	3	11	2.0	9.0	0	0	0	2	0	7	3	10	0	0	0.0	0.0	0	0	0	0	0	3	2	5	0	0	0.0 0.0	0	0	0	0	1
11/19	Tennessee	1	5	6	0	0	0.5	4.0	0	1	0	1	0	5	6	11	0	0	0.0	0.0	0	0	0	0	0	1	2	3	0	0	0.0 0.0	0	0	0	0	0
11/26	at Houston	8	3	11	0	0	0.0	0.0	0	0	0	0	0	6	2	8	1	1	0.0	0.0	0	0	0	0	1	5	4	9	0	0	0.0 0.0	0	0	0	0	1
12/04	Cincinnati	8	5	13	0	0	0.0	0.0	0	0	0	1	0	8	3	11	0	0	0.0	0.0	0	0	0	0	0	5	2	7	1	1	0.0 0.0	0	0	0	0	0
12/10	at Cleveland	5	2	7	1	0	0.0	0.0	0	0	0	0	0	4	7	11	0	0	0.0	0.0	0	1	0	0	0	5	1	6	0	0	0.0 0.0	0	0	0	0	1
12/17	Baltimore	8	2	10	0	0	0.0	0.0	0	0	0	1	0	8	3	11	0	0	0.0	0.0	0	0	0	0	0	4	2	6	1	8	1.0 8.0	1	0	0	1	1
12/24	at Tampa Bay	7	5	12	0	0	0.0	0.0	0	0	0	1	0	3	2	5	1	2	0.0	0.0	0	0	0	0	0	3	4	7	0	0	0.0 0.0	0	0	0	0	0
12/31	Carolina	3	3	6	0	0	0.0	0.0	0	0	0	1	1	3	4	7	0	0	0.0	0.0	0	0	0	0	0	0	3	3	0	0	0.0 0.0	0	0	0	0	1
01/07	at Tennessee																																			
TOTALS		108	58	166	8	21	2.5	13.	1	3	1	10	6	71	51	122	2	3	0.0	0.0	0	2	0	0	7	59	34	93	5	21	1.0 8.0	2	0	0	1	9
								0																												

					Į	DARI	OUS WILL	IAM:	<u>s</u>									JOSH A	ALLEN										A	NDR	E CISC	<u>:0</u>				
DATE	OPP.	s	Α	TK	TFL	TFLY	SK SKY	INT	FR	FF	PR	PD	s	Α	TK	TFL	TFLY	SK	SKY	INT	FR	FF	PR	PD	s	A	TK	TFL	TFLY	SK	SKY	INT	FR	FF	PR	PD
09/10	at Indianapolis	1	0	1	0	0	0.0 0.0	0	0	0	0	1	7	3	10	3	6	3.0	3.0	0	0	0	2	0	7	3	10	0	0	0.0	0.0	0	0	1	0	0
09/17	Kansas City	4	1	5	1	0	0.0 0.0	0	0	1	0	1	1	0	1	0	0	0.0	0.0	0	0	0	1	0	1	1	2	0	0	0.0	0.0	1	0	0	0	2
09/24	Houston	1	1	2	0	0	0.0 0.0	0	0	0	0	1	0	2	2	0	0	0.0	0.0	0	0	0	3	0	4	3	7	0	0	0.0	0.0	0	0	0	0	0
10/01	Atlanta	4	1	5	0	0	0.0 0.0	1	0	0	0	3	3	0	3	2	22	3.0	31.0	0	0	1	3	0	4	0	4	1	1	0.0	0.0	1	0	0	0	1
10/08	at Buffalo	7	0	7	0	0	0.0 0.0	1	0	1	0	1	1	0	1	0	0	0.0	0.0	0	0	0	0	0	3	1	4	0	0	0.0	0.0	0	0	0	0	0
10/15	Indianapolis	3	0	3	0	0	0.0 0.0	1	0	0	0	2	3	1	4	1	4	1.0	6.0	0	0	1	2	0	5	0	5	0	0	0.0	0.0	1	0	0	0	1
10/19	at New Orleans	4	1	5	0	0	0.0 0.0	0	0	0	0	2	1	1	2	0	0	0.0	0.0	0	0	0	3	0	1	1	2	0	0	0.0	0.0	0	0	0	0	0
10/29	at Pittsburgh	2	0	2	0	0	0.0 0.0	0	0	0	0	3	3	2	5	2	15	2.0	15.0	0	0	0	2	0					ON	INAC	TIVE L	IST				
11/12	San Francisco	0	0	0	0	0	0.0 0.0	0	0	0	0	1	2	1	3	0	0	0.0	0.0	0	0	0	1	0	2	2	4	0	0	0.0	0.0	0	0	0	0	0
11/19	Tennessee	1	1	2	0	0	0.0 0.0	0	0	0	0	1	0	2	2	0	0	0.5	3.5	0	0	0	1	0	1	4	5	0	0	0.5	3.5	0	0	0	1	0
11/26	at Houston	1	0	1	0	0	0.0 0.0	0	0	0	0	0	4	1	5	2	27	2.5	31.5	0	0	0	4	0	1	2	3	0	0	0.0	0.0	0	0	0	0	0
12/04	Cincinnati	5	2	7	1	3	0.0 0.0	0	0	0	0	0	3	4	7	1	7	1.5	9.5	1	0	0	2	1	6	1	7	0	0	0.0	0.0	0	0	0	0	0
12/10	at Cleveland	2	0	2	0	0	0.0 0.0	1	0	0	0	3	5	0	5	2	1	0.0	0.0	0	0	0	0	0	3	0	3	0	0	0.0	0.0	0	0	0	0	0
12/17	Baltimore	3	1	4	0	0	0.0 0.0	0	0	0	0	0	2	2	4	0	0	0.0	0.0	0	0	0	2	0					ON	INAC	TIVE L	IST				
12/24	at Tampa Bay	4	0	4	0	0	0.0 0.0	0	0	0	0	0	1	0	1	0	0	0.0	0.0	0	0	0	1	0	1	0	1	0	0	0.0	0.0	0	0	0	0	0
12/31	Carolina	1	0	1	1	4	0.0 0.0	0	0	0	0	0	5	1	6	3	21	3.0	21.0	0	0	0	4	0	2	1	3	0	0	0.0	0.0	0	0	0	0	0
01/07	at Tennessee																																			
TOTALS		43	8	51	3	7	0.0 0.0	4	0	2	0	19	41	20	61	16	103	16.5	120. 5	1	0	2	31	1	41	19	60	1	1	0.5	3.5	3	0	1	1	4

						TYS	ON	CAMPI	BELL									AND	REW	WING	GARD									TF	RE HERNE	ON				
DATE	OPP.	s	А	TK	TFL	TFLY	S	SKY	INT	FR	FF	PR	PD	s	Α	TK	TFL	TFLY	SK	SKY	INT	FR	FF	PR	PD	s	Α	TK	TFL	TFLY	SK SKY	INT	FR	FF	PR	PD
09/10	at Indianapolis	6	0	6	0	0	0.0	0.0	1	0	1	0	1	0	0	0	0	0	0.0	0.0	0	0	0	0	0	0	1	1	0	0	0.0 0.0	0	0	0	1	1
09/17	Kansas City	3	5	8	0	0	0.0	0.0	0	0	0	0	0	1	0	1	0	0	0.0	0.0	0	0	0	0	0	4	3	7	0	0	0.0 0.0	0	0	1	0	1
09/24	Houston	2	1	3	0	0	0.0	0.0	0	0	0	0	0	1	0	1	0	0	0.0	0.0	0	0	0	0	0	0	1	1	0	0	0.0 0.0	0	0	0	0	0
10/01	Atlanta	5	1	6	0	0	0.0	0.0	0	0	0	0	2	2	0	2	0	0	0.0	0.0	0	0	0	0	0	3	1	4	0	0	0.0 0.0	0	0	0	0	1
10/08	at Buffalo	3	2	5	1	1	0.0	0.0	0	0	0	0	1	0	0	0	0	0	0.0	0.0	0	0	0	0	0	2	0	2	0	0	0.0 0.0	0	0	0	1	0
10/15	Indianapolis	1	2	3	0	0	0.0	0.0	0	0	0	0	0	1	0	1	0	0	0.0	0.0	0	0	0	0	0	2	1	3	0	0	0.0 0.0	0	0	0	0	1
10/19	at New Orleans						IN.	ACTIVE						4	1	5	0	0	0.0	0.0	0	0	0	0	0	5	2	7	0	0	0.0 0.0	0	0	0	1	2
10/29	at Pittsburgh					01	V INA	CTIVE L	IST					5	1	6	0	0	0.0	0.0	1	0	0	0	2	1	1	2	1	1	0.0 0.0	0	0	0	0	0
11/12	San Francisco	2	1	3	0	0	0.0	0.0	0	0	0	0	0	2	4	6	0	0	0.0	0.0	0	0	0	0	0	3	1	4	0	0	0.0 0.0	0	0	0	0	0
11/19	Tennessee					01	V INA	CTIVE L	IST					0	0	0	0	0	0.0	0.0	0	0	0	0	0	1	0	1	0	0	0.0 0.0	0	0	0	0	0
11/26	at Houston					01	V INA	CTIVE L	IST					0	0	0	0	0	0.0	0.0	0	0	0	0	0	3	1	4	0	0	0.0 0.0	0	0	0	0	0
12/04	Cincinnati	4	2	6	0	0	0.0	0.0	0	0	0	0	0	1	1	2	0	0	0.0	0.0	0	0	0	0	0	1	0	1	0	0	0.0 0.0	0	0	0	0	0
12/10	at Cleveland					01	V INA	CTIVE L	IST					2	1	3	0	0	0.0	0.0	0	0	1	1	0					01	INACTIVE	LIST				
12/17	Baltimore					01	V INA	CTIVE L	IST					10	1	11	0	0	0.0	0.0	0	0	0	0	0	0	0	0	0	0	0.0 0.0	0	0	0	0	0
12/24	at Tampa Bay	4	2	6	0	0	0.0	0.0	0	0	0	0	0	2	0	2	1	3	0.0	0.0	0	0	0	0	0	2	3	5	0	0	0.0 0.0	0	0	0	0	2
12/31	Carolina	6	2	8	1	4	0.0	0.0	0	0	0	0	1	0	0	0	0	0	0.0	0.0	0	0	0	0	0	3	0	3	0	0	0.0 0.0	0	0	0	0	0
01/07	at Tennessee																																			
TOTALS		36	18	54	2	5	0.	0.0	1	0	1	0	5	31	9	40	1	3	0.0	0.0	1	0	1	1	2	30	15	45	1	1	0.0 0.0	0	0	1	3	8

## INDIVIDUAL GAME-BY-GAME STATS: DEFENSIVE

						TR/	AVON	WAL	KER									MON	ITAR	IC BR	OWN	<u>l</u>								Α	DAM	1 GOTS	IS				
DATE	OPP.	s	Α	ΤK	TFL	TFLY	SK	SKY	INT	FR	FF	PR	PD	s	Α	TK	TFL	TFLY	SK	SKY	INT	FR	FF	PR	PD	s	Α	ΤK	TFL	TFLY	SK	SKY	INT	FR	FF	PR	PD
09/10	at Indianapolis	3	3	6	1	5	1.0	5.0	0	0	0	1	0	0	0	0	0	0	0.0	0.0	0	0	0	0	0	2	0	2	1	0	0.0	0.0	0	0	0	0	1
09/17	Kansas City	1	1	2	1	2	0.0	0.0	0	0	0	0	0	0	0	0	0	0	0.0	0.0	0	0	0	0	0	2	1	3	0	0	0.0	0.0	0	0	0	1	0
09/24	Houston	3	1	4	2	5	0.0	0.0	0	0	0	0	0				DII	TON C	PLAY	(NON	-INJU	RY)				1	0	1	1	2	0.0	0.0	0	0	0	0	0
10/01	Atlanta	2	0	2	0	0	1.0	0.0	0	0	0	2	0				DII	D NOT	PLAY	(NON	-INJU	RY)				1	0	1	0	0	0.0	0.0	0	0	0	0	0
10/08	at Buffalo	1	0	1	0	0	0.0	0.0	0	1	0	1	0	0	0	0	0	0	0.0	0.0	0	0	0	0	0	1	0	1	0	0	0.0	0.0	0	0	0	1	0
10/15	Indianapolis	1	3	4	0	0	0.5	4.5	0	0	0	2	0	2	2	4	0	0	0.0	0.0	0	0	0	0	0	1	1	2	0	0	0.0	0.0	0	0	0	0	0
10/19	at New Orleans	0	1	1	0	0	0.0	0.0	0	0	0	0	0	3	1	4	0	0	0.0	0.0	0	0	0	0	2	2	0	2	0	0	0.0	0.0	0	0	0	1	0
10/29	at Pittsburgh	1	1	2	1	5	1.0	5.0	0	0	0	2	0	1	2	3	0	0	0.0	0.0	0	0	0	0	0	1	0	1	0	0	0.0	0.0	0	0	0	1	0
11/12	San Francisco	0	0	0	0	0	0.0	0.0	0	0	0	2	1					OΝ	INAC	TIVE	IST					1	2	3	0	0	0.0	0.0	0	0	0	0	0
11/19	Tennessee	1	3	4	0	0	0.5	4.0	0	0	0	1	1	4	2	6	0	0	0.0	0.0	0	0	0	0	1	1	0	1	0	0	0.0	0.0	0	0	0	1	0
11/26	at Houston	1	2	3	0	0	0.5	4.5	0	0	0	1	0	4	1	5	0	0	0.0	0.0	0	0	0	0	0	1	1	2	0	0	0.0	0.0	0	0	0	0	0
12/04	Cincinnati	0	4	4	0	0	0.5	2.5	0	0	0	1	0					ON	INAC	TIVE L	IST					0	2	2	0	0	0.0	0.0	0	0	0	0	0
12/10	at Cleveland	1	1	2	0	0	0.0	0.0	0	0	0	0	0	7	0	7	0	0	0.0	0.0	0	0	0	0	1	1	0	1	0	0	0.0	0.0	0	0	0	0	0
12/17	Baltimore	2	2	4	1	15	1.0	15.0	0	0	0	1	0	4	1	5	0	0	0.0	0.0	0	0	0	0	0	1	0	1	1	3	1.0	3.0	0	0	0	2	0
12/24	at Tampa Bay	3	2	5	1	13	1.0	13.0	0	0	0	1	0	0	0	0	0	0	0.0	0.0	0	0	0	0	0	2	0	2	0	0	0.0	0.0	0	0	0	0	3
12/31	Carolina	6	0	6	2	14	2.0	14.0	0	0	0	2	0	0	0	0	0	0	0.0	0.0	0	0	0	0	0	0	0	0	0	0	0.0	0.0	0	0	0	0	0
01/07	at Tennessee																																				
TOTALS		26	24	50	9	59	9.0	67.5	0	1	0	17	2	25	9	34	0	0	0.0	0.0	0	0	0	0	4	18	7	25	3	5	1.0	3.0	0	0	0	7	4

																																				_
					<u>FC</u>	<u>DLOR</u>	UNSO FAT	UKA	<u>SI</u>							RO	Y RO	BER1	SON-	HAR	RIS								K'LA	VON	CHAI	SSOI	<u> </u>			
DATE	OPP.	S	Α	TK	TFL	TFLY	SK SKY	INT	FR	FF	PR	PD	S	Α	TK	TFL	TFLY	SK	SKY	INT	FR	FF	PR	PD	S	Α	TK	TFL	TFLY	SK	SKY	INT	FR	FF	PR	PD
09/10	at Indianapolis	2	1	3	0	0	0.0 0.0	0	0	0	1	0	2	2	4	0	0	0.0	0.0	0	0	0	0	0	0	0	0	0	0	0.0	0.0	0	0	0	0	0
09/17	Kansas City	0	0	0	0	0	0.0 0.0	0	0	0	0	0	1	1	2	0	0	0.0	0.0	0	0	0	1	0	1	1	2	1	7	1.0	7.0	0	0	0	1	0
09/24	Houston	2	0	2	1	0	0.0 0.0	0	0	0	0	0	2	3	5	0	0	0.0	0.0	0	0	0	0	0	1	0	1	0	0	0.0	0.0	0	0	0	1	0
10/01	Atlanta	0	1	1	0	0	0.0 0.0	0	0	0	0	0	1	1	2	0	0	0.0	0.0	0	0	0	1	0	0	0	0	0	0	0.0	0.0	0	0	0	1	0
10/08	at Buffalo	1	0	1	1	0	0.0 0.0	0	0	0	0	0	0	2	2	0	0	0.0	0.0	0	0	0	0	0	0	1	1	0	0	0.0	0.0	0	0	0	0	0
10/15	Indianapolis	1	0	1	0	0	0.0 0.0	0	0	0	0	0	0	1	1	0	0	0.5	4.5	0	0	0	3	0	1	0	1	1	4	1.0	4.0	0	0	0	1	0
10/19	at New Orleans	1	1	2	0	0	0.0 0.0	0	0	0	0	0	1	1	2	0	0	0.0	0.0	0	0	0	1	0	0	0	0	0	0	0.0	0.0	0	0	0	0	0
10/29	at Pittsburgh	1	1	2	0	0	0.0 0.0	0	0	0	0	0	1	2	3	0	0	0.0	0.0	0	0	0	1	0	1	0	1	0	0	0.0	0.0	0	0	0	1	1
11/12	San Francisco	0	1	1	0	0	0.0 0.0	0	0	0	1	1	0	1	1	0	0	0.0	0.0	0	0	0	0	0	1	0	1	0	0	0.0	0.0	0	0	0	0	0
11/19	Tennessee	1	1	2	0	0	0.0 0.0	0	0	0	0	0	0	1	1	0	0	0.0	0.0	0	0	0	0	0	0	1	1	0	0	0.0	0.0	0	0	0	0	0
11/26	at Houston	2	0	2	1	2	0.0 0.0	0	0	0	0	0	1	0	1	1	7	1.0	7.0	0	0	0	1	0	0	0	0	0	0	0.0	0.0	0	0	0	1	0
12/04	Cincinnati	0	1	1	0	0	0.0 0.0	0	0	0	0	0	0	0	0	0	0	0.0	0.0	0	0	0	1	0	2	0	2	2	7	0.0	0.0	0	0	0	1	0
12/10	at Cleveland					ON	INACTIVE L	IST					1	0	1	0	0	0.0	0.0	0	0	0	0	0	0	0	0	0	0	0.0	0.0	0	0	0	0	0
12/17	Baltimore	1	1	2	0	0	0.0 0.0	0	0	0	0	0	1	1	2	0	0	0.0	0.0	0	0	0	0	1	1	0	1	0	0	0.0	0.0	0	0	0	1	0
12/24	at Tampa Bay	2	0	2	0	0	0.0 0.0	0	0	0	0	0	3	1	4	1	5	1.0	5.0	0	0	0	1	0	1	1	2	0	0	0.0	0.0	0	0	0	0	0
12/31	Carolina	2	0	2	0	0	0.0 0.0	0	0	0	0	0	1	0	1	1	10	1.0	10.0	0	0	0	1	0	0	0	0	0	0	0.0	0.0	0	0	0	0	0
01/07	at Tennessee																	_		_																
TOTALS		16	8	24	3	2	0.0 0.0	0	0	0	2	1	15	17	32	3	22	3.5	26.5	0	0	0	11	1	9	4	13	4	18	2.0	11.	0	0	0	8	1

								O JOH										DAV	VUAN		<u>00T</u>									ANG	ELO B					
DATE	OPP.	S	Α	TK	TFL	TFLY	S	SKY	INT	FR	FF	PR	PD	S	Α	TK	TFL	TFLY	SK	SKY	INT	FR	FF	PR	PD	S	Α	TK	TFL	TFLY	SK	SKY	INT	FR	FF	PR PD
09/10	at Indianapolis					01	N INA	ACTIVE L	IST										ACTIVE	/PUF	)					0	0	0	0	0	0.0	0.0	0	1	0	0 0
09/17	Kansas City					01	N INA	CTIVE L	IST										ACTIVE	/PUF	)					1	1	2	0	0	0.0	0.0	0	0	0	0 0
09/24	Houston					01	N INA	CTIVE L	IST										ACTIVE	/PUF	)					0	0	0	0	0	0.0	0.0	0	0	0	0 0
10/01	Atlanta					01	N INA	CTIVE L	IST										ACTIVE	/PUF	,					1	1	2	0	0	0.0	0.0	0	1	0	0 0
10/08	at Buffalo	0	0	0	0	0	0.0	0.0	0	0	0	0	0						ACTIVE	/PUF	)					0	0	0	0	0	0.0	0.0	0	0	0	0 0
10/15	Indianapolis	0	0	0	0	0	0.0	0.0	0	0	0	0	0	1	1	2	0	0	0.0	0.0	0	0	0	0	0	0	0	0	0	0	0.0	0.0	0	1	0	0 0
10/19	at New Orleans	0	0	0	0	0	0.0	0.0	0	0	0	0	0	2	0	2	0	0	1.0	6.0	0	0	1	1	0	5	1	6	2	3	0.0	0.0	0	0	0	0 0
10/29	at Pittsburgh	0	0	0	0	0	0.0	0.0	1	0	0	0	1	1	0	1	0	0	0.0	0.0	0	0	0	1	0	0	0	0	0	0	0.0	0.0	0	0	0	0 0
11/12	San Francisco	0	0	0	0	0	0.0	0.0	0	0	0	0	0	2	0	2	0	0	0.0	0.0	0	0	0	0	0					OV	INACT	IVE LI	IST			
11/19	Tennessee	0	0	0	0	0	0.0	0.0	0	0	0	0	0	0	0	0	0	0	0.0	0.0	0	0	0	0	0	0	0	0	0	0	0.0	0.0	0	0	0	0 0
11/26	at Houston	0	0	0	0	0	0.0	0.0	0	0	0	0	0	0	0	0	0	0	0.0	0.0	0	0	0	0	0	0	1	1	0	0	0.0	0.0	0	0	0	0 0
12/04	Cincinnati	4	1	5	0	0	0.0	0.0	0	0	0	0	0	0	1	1	0	0	0.0	0.0	0	0	0	0	0					OV	INACT	IVE LI	IST			
12/10	at Cleveland	1	1	2	0	0	1.0	0 4.0	0	0	1	1	1	0	0	0	0	0	0.0	0.0	0	0	0	0	0	1	1	2	0	0	0.0	0.0	0	0	0	0 0
12/17	Baltimore	0	1	1	0	0	0.0	0.0	0	0	0	0	0	0	0	0	0	0	0.0	0.0	0	0	0	1	0					OV	INACT	IVE LI	IST			
12/24	at Tampa Bay	2	0	2	0	0	0.0	0.0	0	0	0	0	0	2	0	2	0	0	0.0	0.0	0	0	0	0	0					OV	INACT	IVE LI	IST			
12/31	Carolina	2	0	2	0	0	0.0	0.0	1	0	0	0	1	0	0	0	0	0	0.0	0.0	0	0	0	0	0					OV	INACT	IVE LI	IST			
01/07	at Tennessee																																			
TOTALS		9	3	12	0	0	1.	0 4.0	2	0	1	1	3	8	2	10	0	0	1.0	6.0	0	0	1	3	0	8	5	13	2	3	0.0	0.0	0	3	0	0 0

## INDIVIDUAL GAME-BY-GAME STATS: DEFENSIVE

					J	EREN	1IAH	LEDB	ETTE	R								GRE	GOR	1UL \	NOR									g	HAD	MUM	A				
DATE	OPP.	s	A	TK	TFL	TFLY	SK	SKY	INT	FR	FF	PR	PD	s	A	ΤK	TFL	TFLY	SK	SKY	INT	FR	FF	PR	PD	s	Α	ΤK	TFL	TFLY	SK	SKY	INT	FR	FF	PR	PD
09/10	at Indianapolis	0	1	1	0	0	0.0	0.0	0	0	0	0	0	0	0	0	0	0	0.0	0.0	0	0	0	0	0	0	0	0	0	0	0.0	0.0	0	0	0	0	0
09/17	Kansas City	0	0	0	0	0	0.0	0.0	0	0	0	0	0					INJ	URED	RESE	RVE					0	0	0	0	0	0.0	0.0	0	0	0	0	0
09/24	Houston	3	1	4	0	0	0.0	0.0	0	0	0	0	0					INJ	URED	RESE	RVE					0	2	2	0	0	0.0	0.0	0	0	0	0	0
10/01	Atlanta	0	0	0	0	0	0.0	0.0	0	0	0	0	0					INJ	URED	RESE	RVE					3	4	7	0	0	0.0	0.0	0	0	0	0	2
10/08	at Buffalo	0	0	0	0	0	0.0	0.0	0	0	0	1	0					INJ	URED	RESE	RVE					2	1	3	0	0	0.0	0.0	0	0	0	0	0
10/15	Indianapolis	0	3	3	0	0	0.0	0.0	0	0	0	0	0					INJ	URED	RESE	RVE					0	0	0	0	0	0.0	0.0	0	0	0	0	0
10/19	at New Orleans	0	3	3	0	0	0.0	0.0	0	0	0	0	0					INJ	URED	RESE	RVE					0	0	0	0	0	0.0	0.0	0	0	0	0	0
10/29	at Pittsburgh	0	0	0	0	0	0.0	0.0	0	0	0	0	0			INJUR	RED RE	SERV	E - DE	SIGNA	ATED .	FOR R	ETUR	N		0	0	0	0	0	0.0	0.0	0	0	0	0	0
11/12	San Francisco	0	2	2	0	0	0.0	0.0	0	0	0	0	0	1	1	2	0	0	0.0	0.0	0	0	0	0	0	0	0	0	0	0	0.0	0.0	0	0	0	0	0
11/19	Tennessee	0	1	1	0	0	0.0	0.0	0	0	0	0	0	0	0	0	0	0	0.0	0.0	0	0	0	0	0	0	0	0	0	0	0.0	0.0	0	0	0	0	0
11/26	at Houston	0	0	0	0	0	0.0	0.0	0	0	0	0	1	0	0	0	0	0	0.0	0.0	0	0	0	0	0	0	0	0	0	0	0.0	0.0	0	0	0	0	0
12/04	Cincinnati	0	1	1	0	0	0.0	0.0	0	0	0	0	0	5	1	6	2	0	0.0	0.0	0	0	0	0	1	0	0	0	0	0	0.0	0.0	0	0	0	0	0
12/10	at Cleveland	2	2	4	1	0	0.0	0.0	0	1	0	0	0	1	2	3	0	0	0.0	0.0	0	0	0	0	0	0	0	0	0	0	0.0	0.0	0	0	0	0	0
12/17	Baltimore	2	0	2	0	0	0.0	0.0	0	0	0	0	0	0	0	0	0	0	0.0	0.0	0	0	0	0	0	0	0	0	0	0	0.0	0.0	0	0	0	0	0
12/24	at Tampa Bay	0	1	1	0	0	0.0	0.0	0	0	0	0	0					ON	INAC	TIVE L	IST					0	0	0	0	0	0.0	0.0	0	0	0	0	0
12/31	Carolina	0	1	1	0	0	0.0	0.0	0	0	0	0	0	0	0	0	0	0	0.0	0.0	0	0	0	0	0	0	0	0	0	0	0.0	0.0	0	0	0	0	0
01/07	at Tennessee						•					•					•												•								
TOTALS		7	16	23	1	0	0.0	0.0	0	1	0	1	1	7	4	11	2	0	0.0	0.0	0	0	0	0	1	5	7	12	0	0	0.0	0.0	0	0	0	0	2

																															_					_	_
						1	YLE	ER LAC	<u>Y</u>									DAV	ON HAM	<u>ILT</u>	ON									YAS	SIR A	ABDUL	LAH				
DATE	OPP.	s	Α	TK	TFL	TFLY	SK	SKY	INT	FR	FF	PR	PD	s	Α	TK	TFL	TFLY	SK SK	/	NT	FR	FF	PR	PD	s	Α	TK	TFL	TFLY	SK	SKY	INT	FR	FF	PR	PD
09/10	at Indianapolis					01	V INA	CTIVE L	IST									INJ	URED RES	ΈR\	/E					0	0	0	0	0	0.0	0.0	0	0	0	0	0
09/17	Kansas City	0	1	1	0	0	0.0	0.0	0	0	0	0	0					INJ	URED RES	ΈR\	/E					0	0	0	0	0	0.0	0.0	0	0	0	0	0
09/24	Houston	0	0	0	0	0	0.0	0.0	0	0	0	0	0					INJ	URED RES	ERΝ	/E					0	0	0	0	0	0.0	0.0	0	0	0	0	0
10/01	Atlanta	0	0	0	0	0	0.0	0.0	0	0	0	0	0					INJ	URED RES	ERV	/E					1	0	1	0	0	0.0	0.0	0	0	0	0	0
10/08	at Buffalo	1	0	1	0	0	0.0	0.0	0	0	0	0	0					INJ	URED RES	ER	/E					0	0	0	0	0	0.0	0.0	0	0	0	1	0
10/15	Indianapolis	0	0	0	0	0	0.0	0.0	0	0	0	0	0		I	NJUR	ED RI	ESERV	E - DESIG	VAT	ED FC	R RET	TURN	1						01	I INA	CTIVE L	IST				
10/19	at New Orleans	1	0	1	0	0	0.0	0.0	0	0	0	0	0		I	NJUR	ED RI	ESERV	E - DESIG	VAT	ED FC	R RET	TURN	1							INA	ACTIVE					
10/29	at Pittsburgh					01	INA	CTIVE L	IST					0	0	0	0	0	0.0 0.0	1	0	0	0	0	0					01	√ INA	CTIVE L	JST				
11/12	San Francisco	0	3	3	0	0	0.0	0.0	0	0	0	1	0	0	1	1	0	0	0.0 0.0	)	0	0	0	0	0					01	INA	CTIVE L	IST				
11/19	Tennessee	1	1	2	0	0	0.0	0.0	0	0	0	0	0					ON	INACTIVE	LIS	T									01	INA	CTIVE L	IST				
11/26	at Houston	0	0	0	0	0	0.0	0.0	0	0	0	0	0					ON	INACTIVE	LIS	T									01	INA	CTIVE L	JST				
12/04	Cincinnati	0	0	0	0	0	0.0	0.0	0	0	0	0	0	0	1	1	0	0	0.0 0.0	1	0	0	0	0	0					01	INA	CTIVE L	IST				
12/10	at Cleveland	0	0	0	0	0	0.0	0.0	0	0	0	1	1	0	0	0	0	0	0.0 0.0	1	0	0	0	0	0					01	INA	CTIVE L	JST				
12/17	Baltimore	0	1	1	0	0	0.0	0.0	0	0	0	0	0	1	2	3	0	0	0.0 0.0	)	0	0	0	0	0					01	√ INA	CTIVE L	IST				
12/24	at Tampa Bay	2	0	2	1	4	0.0	0.0	0	0	0	0	0	3	0	3	1	4	0.0 0.0	)	0	0	0	0	0					01	V INA	CTIVE L	IST				
12/31	Carolina	0	1	1	0	0	0.0	0.0	0	0	0	0	0	0	0	0	0	0	0.0 0.0	)	0	0	0	0	0					01	√ INA	CTIVE L	IST				
01/07	at Tennessee						1																														
TOTALS		5	7	12	1	4	0.0	0.0	0	0	0	2	1	4	4	8	1	4	0.0 0.0	)	0	0	0	0	0	1	0	1	0	0	0.0	0.0	0	0	0	1	0

						1AC	NIEL'	HON	MAS				
DATE	OPP.	s	Α	TK	TFL	TFLY	SK	SKY	INT	FR	FF	PR	PD
09/10	at Indianapolis	0	0	0	0	0	0.0	0.0	0	0	0	0	0
09/17	Kansas City	0	0	0	0	0	0.0	0.0	0	0	0	0	0
09/24	Houston	0	0	0	0	0	0.0	0.0	0	0	0	0	0
10/01	Atlanta	0	0	0	0	0	0.0	0.0	0	0	0	0	0
10/08	at Buffalo	0	0	0	0	0	0.0	0.0	0	0	0	0	0
10/15	Indianapolis	0	0	0	0	0	0.0	0.0	0	0	0	0	0
10/19	at New Orleans	0	0	0	0	0	0.0	0.0	0	0	0	0	0
10/29	at Pittsburgh	0	0	0	0	0	0.0	0.0	0	0	0	0	0
11/12	San Francisco	0	0	0	0	0	0.0	0.0	0	0	0	0	0
11/19	Tennessee	0	0	0	0	0	0.0	0.0	0	0	0	0	0
11/26	at Houston	0	0	0	0	0	0.0	0.0	0	0	0	0	0
12/04	Cincinnati	0	0	0	0	0	0.0	0.0	0	0	0	0	0
12/10	at Cleveland	0	0	0	0	0	0.0	0.0	0	0	0	0	0
12/17	Baltimore	0	1	1	0	0	0.0	0.0	0	0	0	0	0
12/24	at Tampa Bay	0	0	0	0	0	0.0	0.0	0	0	0	0	0
12/31	Carolina					INJ	URED	RESE	RVE				
01/07	at Tennessee												
TOTALS		0	1	1	0	0	0.0	0.0	0	0	0	0	0

## **GAME-BY-GAME TEAM OFFENSE**

			20	122 DE	NIII AD (	CEACON	LACITA	DC CAN	IE DV C	AME O	FEENCE							
	09/10	09/17	09/24	10/01	10/08	SEASON 10/15	10/19	10/29	1E-BY-C	11/19	11/26	12/04	12/10	12/17	12/24	12/31	01/07	
	@	0,,,,	0.,2.	.0,0.	@	.0, .0	@	@	,	,	@	.2, 0	@	, .,	@	.2,0.	@	
	IND	KC	HOU	ATL	BUF	IND	NO	PIT	SF	TEN	HOU	CIN	CLE	BAL	TB	CAR	TEN	Totals
FIRST DOWNS										<u> </u>								
Total	20	18	22	16	29	17	18	20	12	24	22	23	20	16	23	16		316
Rushing	9	1	8	4	9	7	7	6	2 7	8	5	9	2	6	4	6		93
Passing	10 1	14 3	13 1	11 1	16 4	6 4	9 2	11 3	3	13 3	13 4	13 1	16 2	9 1	17 2	9 1		187 36
Penalty					4						-4							30
THIRD DOWNS	12	12	13	14	18	14	11	13	12	12	13	15	17	13	9	16		214
Attempts	3	3	5	5	10	4	2	6	4	4	7	6	7	3	3	7		79
Converted Percentage	25.0%	25.0%	38.5%	35.7%	55.6%	28.6%	18.2%	46.2%	33.3%	33.3%	53.8%	40.0%	41.2%	23.1%	33.3%	43.8%		36.9%
FOURTH DOWNS	20.070	23.070	30.370	00.770	33.070	20.070	10.270	40.270	33.370	00.070	33.070	40.070	41.270	20.170	00.070	40.070		001770
Attempts	3	2	1	2	0	1	2	0	1	4	0	2	1	3	3	1		26
Converted	1	0	0	1	0	1	1	Ö	0	3	Ö	2	0	2	1	1		13
Percentage	33.3%	0.0%	0.0%	50.0%	0	100.0%	50.0%	0	0.0%	75.0%	0	100.0%	0.0%	66.7%	33.3%	100.0%		50.0%
TOT. OFFENSE																		
Net Yards	342	271	404	300	474	233	330	377	221	389	445	376	293	333	305	317		5,410
Plays	69	64	69	64	82	62	56	65	54	69	68	68	74	61	61	62		1,048
Avg./Play	5.0	4.2	5.9	4.7	5.8	3.8	5.9	5.8	4.1	5.6	6.5	5.5	4.0	5.5	5.0	5.1		5.2
RUSHING																		
Net Yards	105	74	116	105	196	85	113	106	59	128	81	71	58	75	37	155		1,564
Rush. Att.	35	18	27	32	40	29	26	30	17	36	30	25	20	17	13	35		430
Avg./Att.	3.0	4.1	4.3	3.3	4.9	2.9	4.3	3.5	3.5	3.6	2.7	2.8	2.9	4.4	2.8	4.4		3.6
PASSING																		
Net Yards	237	197	288	195	278	148	217	271	162	261	364	305	235	258	268	162		3,846
Attempts	32	42	42	30	37	30	30	32	32	32	38	39	50	43	44	24		577
Completions	24	23	29	23	25	20	21	24	18	24	23	31	28	25	28	17		383
Intercepted	1	0	1	0	0	1	0	1	2	0	1	0	3	0	2	0		12
Gross Yards	241 2.0	215 4.0	288 0.0	207 2.0	315 5.0	181 3.0	217 0.0	292 3.0	190 5.0	262 1.0	364 0.0	321 4.0	257 4.0	264 1.0	305 4.0	178 3.0		4,097 41.0
Sacked Yards Lost	2.0 4	4.0 18	0.0	12	37	33	0.0	21	28	1.0	0.0	4.0 16	22	6	4.0 37	3.0 16		251
		10		12								10			- 37	10		201
ADVANCES Rushes	35	18	27	32	40	29	26	30	17	36	30	25	20	17	13	35		430
Completions	24	23	29	23	25	20	21	24	18	24	23	31	28	25	28	17		383
Totals	59	41	56	55	65	49	47	54	35	60	53	56	48	42	41	52		813
Total Drives	15	11	11	10	12	14	12	11	10	9	11	11	17	10	10	11		185
PENALTIES												-				-		
Number	4	2	6	3	8	5	5	6	5	4	6	7	7	6	2	1		77
Yards	45	10	49	25	56	25	42	72	39	29	35	55	40	47	20	15		604
FUMBLES																		
Number	3	3	1	2	4	0	2	2	2	0	0	3	1	2	3	0		28
Lost	1	1	1	0	2	0	2	2	2	0	0	0	1	2	2	0		16
PUNTING																		
Yards	223	243	94	160	247	203	224	131	268	103	77	203	321	148	65	140		2,850
Punts	5	5	2	3	5	4	5	3	5	2	2	5	7	3	1	3		60
Net Avg.	40.6	47.0	37.0	53.3	43.6	47.5	44.8	37.0	43.6	44.0	38.5	38.4	43.1	48.3	59.0	43.7		43.8
Gross Avg.	44.6	48.6	47.0	53.3	49.4	50.8	44.8	43.7	53.6	51.5	38.5	40.6	45.9	49.3	65.0	46.7		47.5
SCORING	_	_	_	_	_	_	_	_	_	_	_	_	_	_	_	_		
Points	31	9	17	23	25	37	31	20	3	34	24	31	27	7	12	26		357
Q1	7	0	0	7	11	0	7	6	0	7	3	7	0	0	0	3		58
Q2	7 3	6 0	0 10	10 0	0 0	21 10	10 7	3 8	3 0	6 14	10 8	7 14	7 7	0 7	0	6 10		96 104
Q3 Q4	ა 14	U 3	10 7	6	u 14	6	7	8 3	0	14 7	3	3	13	0	6 6	10 7		99
Q4 OT	0	0	0	0	0	0	0	0	0	0	0	о О	0	0	0	0		0
TD Rushing	2	0	1	0	2	2	2	0	0	2	1	2	1	0	0	2		17
TD Passing	2	0	1	1	1	2	1	1	0	2	i	2	3	1	2	0		20
TD KO Returns	0	0	0	0	0	0	0	0	0	0	0	0	0	0	0	Ö		0
TD Punt Returns	0	0	0	0	0	0	0	0	0	0	0	0	0	0	0	0		0
TD Sp. Teams	0	0	0	0	0	0	0	0	0	0	0	0	0	0	0	0		0
TD Def. Returns	0	0	0	1	0	0	1	0	0	0	0	0	0	0	0	0		2
FG Attempts	1	3	3	3	1	3	1	4	1	2	4	2	0	2	1	4		35
FG Made	1	3	1	3	1	3	1	4	1	2	3	1	0	0	0	4		28
Safety	0	0	0	0	0	0	0	0	0	0	0	0	0	0	0	0		0
2-Pt Attempts	0	0	0	0	1	0	0	1	0	0	1	0	1	0	2	0		6
2-Pt Made	0	0	0	0 22:51	20.12	0	0	1	0	0 36:26	1 33:54	0 24:12	0	0 25:71	0	0 33:29		3 493:16
Time of Possession	33:37	28:11	32:03	32:51	38:12	28:41	23:50	34:16	26:49	30:26	აა:54	34:12	28:11	25:41	22:53	33:27		473:10

## **GAME-BY-GAME TEAM DEFENSE**

Q3				201	33 DEC	III AD C	EASON	IACIIA	DC CAI	ME_BV_(	SAME DE	EENCE							
Mathematical		09/10	09/17										12/04	12/10	12/17	12/24	12/31	01/07	
PIREST DOWNS			0,,.,	07,2-	.0,0.		.0, .0			,	,.,		.2,0-		, .,		.2,0.		
Tractal 18 19 15 17 18 18 19 15 17 18 18 18 18 19 15 17 18 18 18 18 18 18 18 19 19 12 10 12 11 10 10 13 14 15 12 11 10 10 13 14 15 12 11 10 10 12 10 11 10 10 13 18 18 18 18 18 18 18 18 18 18 18 18 18			KC	HOU	ATL	BUF	IND	NO	PIT	SF	TEN	HOU	CIN	CLE	BAL		CAR		Totals
Rushing   A	FIRST DOWNS																		
Passing 12 12 12 11 11 11 13 13 14 15 12 11 1 1 12 13 14 15 12 11 1 1 2 13 17 17 17 5 1888 Primaty 2 0 0 0 1 2 13 15 12 12 17 18 1 12 12 10 2 10 2 10 1 1 17 18 13 12 17 18 18 18 18 18 18 18 18 18 18 18 18 18																			
Pambally   2	3																		
The Department   The																			
Attempts			U	U	U		U		I	ı ı		<u> </u>		U		<u> </u>	U		10
Converted   1,2   4   9   6   5   6   3   3   4   2   6   8   4   5   10   1   75   75   75   75   75   75   75	<del></del>	10	10	15	10	10	177	10	10	10	7	10	1,	10	10	10	10		210
Percentage   16.7%   30.8%   50.0%   50.0%   41.7%   35.7%   25.0%   33.3%   28.6%   46.2%   57.1%   22.2%   41.7%   52.4%   7.7%   32.6%   35.0%	•																		
FOURTH DOWNS																			
Attempts		10.770	30.076	00.076	30.076	41.770	33.376	10.770	23.076	33.370	20.070	40.270	37.170	22.270	41.770	J2.070	7.770		33.070
Convertised   10		-	2	0	1	0	4	4	2	2	1	1	2	2	1	2			40
Percentage   20.0%   10.0%   0   0,0%   0   0,0%   6.7%   0.0%					-						•				•				
No.   Post   No.   No.		•								•	•		-		•	•			
Net Yards		201070	1001070		0.070					00.070		0.075		1001070		00.070	00.070		
Plays		280	399	366	287	388	354	407	261	437	235	352	491	389	396	335	124		5.501
More																			
RUSHING  Net Yards  65 101 86 127 29 44 112 70 144 92 91 156 82 251 70 57 1,577  Net Yards  6 5 101 86 127 29 44 112 70 144 92 91 156 82 251 70 57 1,577  Rush, Art.  26 22 26 22 14 17 31 18 30 19 18 31 28 42 36 15 395  Avg./Art.  27 5 46 33 58 21 26 32 189 30 190 190 39 310 295 191 92 31 28 32 251 70 18 38 40  Ret Yards  8 7 10 31 40 355 55 43 28 17 36 335 307 145 265 35 27 30, 22 40 18 18 18 18 18 18 18 18 18 18 18 18 18																			
Net Yards	• •																		
Rush Att.    26		65	101	86	127	29	44	112	70	144	92	91	156	82	251	70	57		1,577
Marga   Marg																			
PASSING    Net Yards						2.1	2.6	3.6	3.9	4.8	4.8	5.1		2.9		1.9	3.8		4.0
Net Yards																			
Completions		215	298	280	160	359	310	295	191	293	143	261	335	307	145	265	67		3,924
Intercepted   1		39	41	30	31	40	55	55	43	28	17	36	39	45	24	35	32		590
Cross Yards	Completions	24	29	20	19	27	33	33	25	20	13	26	33	26	14	26	19		387
Sacked	Intercepted																		
Varies   V																			
AUVANCES Rushes																			
Rushes		8	7	Ü	31	0	19	6	20	9	15	43	12	4	26	18	45		263
Completions				<u>.</u> ,												<u> </u>			
Totals																			
Total Drives	•																		
PENALTIES   Number																			
Number		14	10	- 11	10	12	13	14	12	- 11		10	12	17	10	- ' '	10		100
Yards         35         94         75         50         109         46         34         52         90         66         49         35         75         54         44         24         932           FUMBLES         FUMBLES           Number         2         4         0         1         2         1         1         2         0         0         2         0         0         0         0         17           Lost         2         4         0         1         2         1         1         0         0         2         0         0         0         0         11           PUNTING           Yards         5         4         4         5         6         3         4         6         3         4         4         1         8         3         2         6         68           Net Avg.         30.0         47.0         43.3         50.8         42.2         45.7         40.0         45.5         42.5         33.0         41.1         37.3         45.5         43.3         42.0           Gross Avg.         41.6         48.3         43.2		,	10	0	2	11	,	2	,	7	7	7	,	0	,	,	2		102
FUMBLES   Number																			
Number		- 33		/3		107	40		JZ	70		47		/3		44			752
Designation   Control		2	/.	n	1	2	1	1	2	n	2	n	Ω	2	n	n	n		17
PUNTING Yards 208 193 173 271 258 143 169 257 141 214 192 33 412 129 101 297 3,191 Punts 5 4 4 5 6 3 4 6 3 4 4 1 8 3 2 6 6 Gross Avg. 41.6 48.3 43.3 54.2 43.0 47.7 42.3 42.8 47.0 53.5 48.0 33.0 51.5 43.0 50.5 49.5 46.9  SCORING  Points 21 17 37 7 20 20 20 24 10 34 14 21 34 31 23 30 0 34 30 36 36 40.9  Gross Avg. 7 7 10 0 0 3 3 3 3 0 10 0 0 0 0 0 0 0 0 7 3 3 3 0 36 36 40.9  Gross Avg. 7 7 7 10 0 0 7 3 3 3 3 3 0 10 10 0 0 0 7 3 3 3 0 3 3 3 0 3 3 3 0 3 3 3 3					-														
Yards         208         193         173         271         258         143         169         257         141         214         192         33         412         129         101         297         3,191           Punts         5         4         4         5         6         3         4         6         3         4         4         1         8         3         2         6         68           Net Avg.         30.0         47.0         43.3         50.8         42.2         42.7         42.0         48.5         42.5         33.0         41.1         37.3         45.5         43.0         40.9         46.9           Scoring           Hoints         21         17         37         7         20         20         20         41.0         34         41         21         34         31         23         30         0         343         31         23         30         0         343         31         23         30         0         343         31         23         30         0         343         33         3         3         3         0         7         7         7 <td></td> <td>•••</td>																			•••
Punts 5 4 4 4 5 6 8 8 8 9 4 4 5 6 6 3 4 6 3 4 6 3 4 4 1 8 8 3 2 6 68 8 8 8 8 8 9 4 4 1 1 8 8 3 2 6 68 8 8 8 8 8 9 8 9 8 9 9 9 9 9 9 9 9		200	102	172	271	250	1/2	140	257	1./.1	21/	102	33	612	120	101	207		2 101
Net Avg. 30.0 47.0 43.3 50.8 42.2 45.7 40.0 37.2 42.0 48.5 42.5 33.0 41.1 37.3 45.5 43.3 42.0 Gross Avg. 41.6 48.3 43.3 54.2 43.0 47.7 42.3 42.8 47.0 53.5 48.0 33.0 51.5 43.0 50.5 49.5 46.9 SCORING    Points																			
Gross Avg.   41.6   48.3   43.3   54.2   43.0   47.7   42.3   42.8   47.0   53.5   48.0   33.0   51.5   43.0   50.5   49.5   46.9				-									•						
SCORING           Points         21         17         37         7         20         20         24         10         34         14         21         34         31         23         30         0         343           Q1         0         0         0         7         0         0         3         3         0         10         0         0         7         3         3         0         34         14         21         34         31         23         30         0         36         36         02         7         7         7         10         0         7         3         3         3         0         7         14         7         7         17         0         95         95         95         93         14         7         7         7         0         10         97         95         96         90         90         0         0         0         0         0         0         0         0         97         7         7         7         7         10         10         0         11         11         15         0         0         0         0	•																		
Points 21 17 37 7 20 20 24 10 34 14 21 34 31 23 30 0 343 Q1 Q1 0 0 0 7 0 0 0 3 3 3 0 10 0 0 0 7 3 3 3 0 3 0 36 Q2 7 7 7 10 0 0 7 3 3 3 3 0 7 14 7 7 7 17 0 95 Q4																			
Q1		21	17	37	7	20	20	24	10	34	14	21	34	31	23	30	0		343
Q2         7         7         10         0         7         3         3         3         3         0         7         14         7         7         17         0         95            Q3         14         7         7         7         0         0         3         7         14         7         7         7         0         10         0         97           Q4         0         3         13         0         13         14         15         0         7         7         7         10         10         0         0         0         112         0																			
Q3	Q2	7				7	3		3		0	7	14		7	17	0		
OT	Q3	14			7	0	0		7						0	10			
TD Rushing 1 0 1 0 1 1 1 1 0 1 0 1 3 1 1 1 0 1 3 0 2 2 5 TD ROSAING 1 2 2 1 2 1 1 1 1 3 2 2 2 1 3 1 2 0 25 TD KO Returns 0 0 0 1 0 0 0 0 0 0 0 0 0 0 0 0 0 0 0	Q4																		
TD Passing 1 2 2 1 2 1 1 1 1 3 2 2 1 3 1 2 0 25 TD KO Returns 0 0 0 1 0 0 0 0 0 0 0 0 0 0 0 0 0 0 0	ОТ								-										
TD KO Returns  0 0 1 0 0 0 0 0 0 0 0 0 0 0 0 0 0 0 0	TD Rushing																		
TD Punt Returns 0 0 0 0 0 0 0 0 0 0 0 0 0 0 0 0 0 0 0	TD Passing	-							-										
TD Sp. Teams 0 0 0 0 0 0 0 0 0 0 0 0 0 0 0 0 0 0 0				-			-												
TD Def. Returns  1 0 0 0 0 0 0 0 0 0 0 0 0 0 0 0 0 0 0																			-
FG Attempts 0 1 3 0 0 2 4 2 2 0 2 3 1 3 3 0 26 FG Made 0 1 3 0 0 2 3 1 2 0 0 2 1 3 3 0 21 Safety 0 0 0 0 0 0 0 0 0 0 0 0 0 0 0 0 0 0 0	·						-												
FG Made 0 1 3 0 0 2 3 1 2 0 0 2 1 3 3 0 21 Safety 0 0 0 0 0 0 0 0 0 0 0 0 0 0 0 0 0 0 0		•																	
Safety         0 <td>•</td> <td></td>	•																		
2-Pt Attempts 0 0 0 0 1 0 1 0 0 0 0 0 0 0 0 0 2 2-Pt Made 0 0 0 0 0 0 0 0 0 0 0 0 0 0 1									-			-							
2-Pt Made 0 0 0 0 0 1 0 0 0 0 0 0 0 1							-		-							-			
	2-Pt Made							1											1
	Time of Possession	26:23	31:49	27:57	27:09	21:48	31:19	36:10	25:44	33:11	23:34	26:06	34:03	31:49	34:19	37:07	26:31		474:59

## THIRD DOWN EFFICIENCY

						AGUARS						
Date	Opponent	3rd & 1	3rd & 2	3rd & 3	3rd & 4	3rd & 5	3rd & 6	3rd & 7	3rd & 8	3rd & 9	3rd & 10+	Total
09/10	at Indianapolis	2/3	0 / 1	0 / 1	0/2	0 / 1	0/1	1 / 1	0/0	0/0	0/2	3 / 12
09/17	Kansas City	0/0	0 / 1	0/0	1/2	1 / 2	1/2	0/1	0/0	0/0	0/4	3 / 12
09/24	Houston	2/2	1 / 2	0/0	2/2	0/0	0/2	0/1	0 / 1	0/2	0 / 1	5 / 13
10/01	Atlanta	0/1	1/3	1 / 1	1 / 1	0/3	1/1	1/1	0/0	0 / 1	0/2	5 / 14
10/08	at Buffalo	2/3	0 / 1	0/0	2/3	3/3	1/1	1/1	0/1	0 / 1	1 / 4	10 / 18
10/15	Indianapolis	2/3	0 / 1	0/0	0/2	0/0	1/1	0/1	0/0	0/1	1/5	4 / 14
10/19	at New Orleans	0 / 1	0 / 1	1/2	0/0	0 / 1	0/1	1/1	0 / 1	0/0	0/3	2 / 11
10/29	at Pittsburgh	2/2	0/1	1/1	1/1	1/1	0/0	1/1	0/0	0/1	0/5	6 / 13
11/12	San Francisco	1/2	1/1	0/0	2 / 4	0 / 1	0/0	0/1	0/0	0/0	0/3	4 / 12
11/19	Tennessee	0 / 1	1/2	1/2	0/1	0 / 1	0/0	1/2	0/0	0 / 1	1/2	4 / 12
11/26	at Houston	2/2	0/0	0/0	0/0	1/1	1/1	0/2	1/1	0/0	2/6	7 / 13
12/04	Cincinnati	3/5	0/1	0/1	0/1	0/0	1/1	1/1	0/0	1/2	0/3	6 / 15
12/10	at Cleveland	1 / 2	2/3	1/1	1/2	0/0	1/1	0/0	0 / 1	0 / 1	1/6	7 / 17
12/17	Baltimore	1 / 1	1 / 2	0/0	1/1	0/0	0/3	0/0	0/1	0/0	0/5	3 / 13
12/24	at Tampa Bay	0 / 1	0/0	0 / 1	0/0	0/0	1/1	1/1	0/1	0/0	1 / 4	3 / 9
12/31	Carolina	2/2	0/0	0/1	1 / 2	2/6	1 / 2	0/0	0/0	0/1	1/2	7 / 16
01/07	at Tennessee											
	TOTALS	20 / 31	7 / 20	5 / 11	12 / 24	8 / 20	9 / 18	8 / 15	1 / 7	1 / 11	8 / 57	79 / 214
		64.5%	35.0%	45.5%	50.0%	40.0%	50.0%	53.3%	14.3%	9.1%	14.0%	36.9%
					0	PPONENT						
Date	Opponent	3rd & 1	3rd & 2	3rd & 3	3rd & 4	3rd & 5	3rd & 6	3rd & 7	3rd & 8	3rd & 9	3rd & 10+	Total
09/10	at Indianapolis	1/2	1/2	0/1	0/0	0/0	0/0	0/0	0/2	0/1	0/4	2 / 12
09/17	Kansas City	0/1	0/0	2/2	0/0	0/0	1/2	0/2	0/0	0/0	1/6	4 / 13
09/24	Houston	4/4	2/2	1/1	0/0	1/2	1/1	0/1	0/1	0/1	0/2	9 / 15
10/01	Atlanta	0/1	0/1	0/0	1/1	0/0	2/2	1/1	1/1	1/3	0/2	6 / 12
10/08	at Buffalo	2/2	1/2	0/1	1/1	0/0	1/2	0/1	0/0	0/0	0/3	5 / 12
10/15	Indianapolis	2/3	3 / 4	0/1	0/0	1/2	0/1	0/2	0/0	0/0	0/4	6 / 17
10/19	at New Orleans	0/1	1/2	1/2	1/3	0/2	0/4	0/1	0/1	0/0	0/2	3 / 18
10/29	at Pittsburgh	0/0	2/4	1/1	0/0	0/1	0/1	0/2	0/0	0/0	0/3	3 / 12
11/12	San Francisco	0/0	1 / 1	0/2	0 / 1	0/0	1/2	0/0	1/1	1/1	0/4	4 / 12
11/19	Tennessee	0/0	0/1	1/1	0/0	0/1	0/0	1/4	0/0	0/0	0/0	2/7
11/26	at Houston	3 / 4	0/0	0/0	1 / 1	0/0	1/2	0/0	1 / 1	0/2	0/3	6 / 13
12/04	Cincinnati	3/3	1 / 1	0/1	2/2	1/1	0/0	0/1	0/2	0/0	1/3	8 / 14
12/10	at Cleveland	2/4	0/0	1/2	0/1	0/1	0/1	1/3	0/0	0/1	0/5	4 / 18
12/17	Baltimore	3/3	0/0	0/0	0/0	0/1	1/1	0/5	0/0	0/1	1/1	5 / 12
12/24	at Tampa Bay	0/0	1/1	0/1	0/0	2/3	2/3	3/3	1/1	1/2	0/5	10 / 19
12/31	Carolina	0/0	1/2	0/2	0/1	0/1	0/1	0/2	0/2	0/0	0/2	1 / 13
01/07	at Tennessee											
	TOTALS	20 / 28	14 / 23	7 / 18	6 / 11	5 / 15	10 / 23	6 / 28	4 / 12	3 / 12	3 / 49	78 / 219

## FOURTH DOWN EFFICIENCY

				JAG	JARS					OPPO	DNENT		
Date	Opponent	4th & 1	4th & 2	4th & 3	4th & 4	4th & 5+	Total	4th & 1	4th & 2	4th & 3	4th & 4	4th & 5+	Total
09/10	at Indianapolis	0/2	1 / 1	0/0	0/0	0/0	1/3	0/3	0/0	0/0	0 / 1	1 / 1	1/5
09/17	Kansas City	0/0	0/0	0/0	0/0	0/2	0/2	1 / 1	1 / 1	0/0	0/0	0/0	2/2
09/24	Houston	0/0	0/0	0/0	0/0	0 / 1	0 / 1	0/0	0/0	0/0	0/0	0/0	0/0
10/01	Atlanta	1/2	0/0	0/0	0/0	0/0	1/2	0/0	0/0	0/1	0/0	0/0	0/1
10/08	at Buffalo	0/0	0/0	0/0	0/0	0/0	0/0	0/0	0/0	0/0	0/0	0/0	0/0
10/15	Indianapolis	1 / 1	0/0	0/0	0/0	0/0	1 / 1	1 / 1	1 / 1	0/0	0/0	1 / 4	3/6
10/19	at New Orleans	0 / 1	1 / 1	0/0	0/0	0/0	1 / 2	2/2	1 / 2	1 / 1	0/0	0 / 1	4/6
10/29	at Pittsburgh	0/0	0/0	0/0	0/0	0/0	0/0	0/0	0 / 1	0/0	0/0	0 / 1	0/2
11/12	San Francisco	0/0	0/0	0/0	0/0	0 / 1	0 / 1	0/0	0/0	0/0	0/0	1 / 2	1 / 2
11/19	Tennessee	2/2	0/0	0/0	1 / 1	0 / 1	3 / 4	1 / 1	0/0	0/0	0/0	0/0	1 / 1
11/26	at Houston	0/0	0/0	0/0	0/0	0/0	0/0	0/1	0/0	0/0	0/0	0/0	0/1
12/04	Cincinnati	2/2	0/0	0/0	0/0	0/0	2/2	0/0	0/0	1/2	0/0	0/0	1 / 2
12/10	at Cleveland	0/0	0/0	0 / 1	0/0	0/0	0 / 1	2/2	0/0	1 / 1	0/0	0/0	3/3
12/17	Baltimore	0/0	1 / 1	0/0	1/1	0/1	2/3	0/0	0/0	1 / 1	0/0	0/0	1 / 1
12/24	at Tampa Bay	1 / 1	0/0	0/0	0/0	0/2	1/3	0/0	1 / 2	0/0	0/0	0/0	1 / 2
12/31	Carolina	1 / 1	0/0	0/0	0/0	0/0	1 / 1	0/0	1 / 1	1 / 1	0/0	1 / 4	3/6
01/07	at Tennessee												
	TOTALS	8 / 12	3/3	0 / 1	2/2	0/8	13 / 26	7 / 11	5/8	5 / 7	0 / 1	4 / 13	21 / 40
		66.7%	100.0%	0.0%	100.0%	0.0%	50.0%	63.6%	62.5%	71.4%	0.0%	30.8%	52.5%



## WEEK 1

65,749 ■ Lucas Oil Stadium ■ Sep 10, 2023



Jacksonville Jaguars	7	7	3	14	_	31
Indianapolis Colts	0	7	14	0	_	21

			SCORING DRIVES		
TEAM	QTR	TIME	SCORING PLAY	JAX	IND
Jaguars	1	05:18	C.Ridley 9 yd. pass from T.Lawrence (B.McManus kick) (9-61, 5:07)	7	0
Colts	2	14:57	A.Richardson 2 yd. run (M.Gay kick) (11-75, 5:21)	7	7
Jaguars	2	04:56	Z.Jones 18 yd. pass from T.Lawrence (B.McManus kick) (7-57, 3:55)	14	7
Colts	3	11:25	M.Pittman 39 yd. pass from A.Richardson (M.Gay kick) (6-63, 2:35)	14	14
Jaguars	3	08:31	B.McManus 45 yd. Field Goal (8-48, 2:54)	17	14
Colts	3	02:27	D.Buckner 26 yd. fumble return (M.Gay kick)	17	21
Jaguars	4	05:14	T.Bigsby 1 yd. run (B.McManus kick) (10-46, 5:32)	24	21
Jaguars	4	04:08	T.Etienne 26 yd. run (B.McManus kick) (3-44, 0:52)	31	21

	JACKSO	INVILL	E JAGU	IARS				
PASSING	ATT	СР	YDS	SK/YD	TD	LG	INT	RTG
Trevor Lawrence	32	24	241	2/4	2	29	1	103.8
TOTAL	32	24	241	2/4	2	29	1	103.8

RUSHING	ATT	YDS	AVG	LG	TD
Travis Etienne Jr.	18	77	4.3	26t	1
Trevor Lawrence	7	21	3.0	11	0
Tank Bigsby	7	13	1.9	4	1
Jamal Agnew	2	-2	-1.0	0	0
D'Ernest Johnson	1	-4	-4.0	-4	0
TOTAL	35	105	3.0	26T	2

RECEIVING	NO	YDS	AVG	LG	TD
Calvin Ridley	8	101	12.6	29	1
Zay Jones	5	55	11.0	18t	1
Evan Engram	5	49	9.8	26	0
Travis Etienne Jr.	5	27	5.4	10	0
Christian Kirk	1	9	9.0	9	0
TOTAL	24	241	10.0	29	2

TOP DEFENSE	ТОТ	S0L0	AST	SCK	YDS	INT
Foyesade Oluokun	13	8	5	0.0	0.0	0
Josh Allen	10	7	3	3.0	3.0	0
Andre Cisco	10	7	3	0.0	0.0	0

FIELD GOALS	FGM/FGA	PERCENT	RESULTS
Brandon McManus	1-1	100.0	45G
TOTAL	1-1	100.0	

INDIANAPOLIS COLTS								
PASSING	ATT	СР	YDS	SK/YD	TD	LG	INT	RTG
Anthony Richardson	37	24	223	4/8	1	39t	1	79.0
Gardner Minshew II	2	0	0	0/0	0	0	0	39.6
TOTAL	39	24	223	4/8	1	39T	1	75.1

RUSHING	ATT	YDS	AVG	LG	TD
Anthony Richardson	10	40	4.0	12	1
Deon Jackson	13	14	1.1	7	0
Jake Funk	2	10	5.0	7	0
Evan Hull	1	1	1.0	1	0
TOTAL	26	65	2.5	12	1

RECEIVING	NO	YDS	AVG	LG	TD
Michael Pittman Jr.	8	97	12.1	39t	1
Deon Jackson	5	14	2.8	8	0
Kylen Granson	4	39	9.8	14	0
Josh Downs	3	30	10.0	22	0
Drew Ogletree	1	20	20.0	20	0
Jake Funk	1	12	12.0	12	0
Evan Hull	1	6	6.0	6	0
Alec Pierce	1	5	5.0	5	0
TOTAL	24	223	9.3	39T	1

TOP DEFENSE	TOT	SOLO	AST	SCK	YDS	INT
Zaire Franklin	17	10	7	0.0	0.0	0
Shaquille Leonard	8	3	5	0.0	0.0	0
De Conset Buelman	7	,	2	1.0	1.0	0

FIELD GOALS	FGM/FGA	PERCENT	RESULTS
	N- E:-I-LOI-		

Team Statistics	Jaguars	Colts
First Downs	20	18
3rd-Down Eff. (Made/Att/Pct)	3/12/25%	2/12/17%
4th-Down Eff. (Made/Att/Pct)	1/3/33%	1/5/20%
Total Net Yards	342	280
Total Plays	69	69
Yards Per Play	5.0	4.1
Rushes/Net Yards	35/105	26/65
Net Passing	237	215
Pass Attempts/Completions	32/24	39/24
Had Intercepted	1	1
Sacked/Yards Lost	2/4	4/8
Punts/Average	5/44.6	5/41.6
Penalties/Yards	4/45	4/35
Fumbles/Lost	3/1	2/2
Possession Time	33:37	26:23



## WEEK 2

69,615 ■ EverBank Stadium ■ Sep 17, 2023



Kansas City Chiefs	0	7	7	3	_	17
Jacksonville Jaguars	0	6	0	3	_	9

	SCORING DRIVES							
TEAM	QTR	TIME	SCORING PLAY	KC	JAX			
Jaguars	2	12:59	B.McManus 32 yd. Field Goal (4-3, 1:52)	0	3			
Chiefs	2	00:28	S.Moore 9 yd. pass from P.Mahomes (H.Butker kick) (7-50, 3:37)	7	3			
Jaguars	2	00:00	B.McManus 49 yd. Field Goal (5-44, 0:27)	7	6			
Chiefs	3	11:30	T.Kelce 9 yd. pass from P.Mahomes (H.Butker kick) (7-81, 3:30)	14	6			
Jaguars	4	13:43	B.McManus 22 yd. Field Goal (9-73, 3:16)	14	9			
Chiefs	4	08:10	H.Butker 38 yd. Field Goal (13-55, 5:33)	17	9			

JACKSONVILLE JAGUARS								
PASSING	ATT	СР	YDS	SK/YD	TD	LG	INT	RTG
Trevor Lawrence	41	22	216	4/18	0	45	0	68.8
Christian Kirk	1	1	-1	0/0	0	-1	0	79.2
TOTAL	42	23	215	4/18	0	45	0	69.0

RUSHING	ATT	YDS	AVG	LG	TD
Travis Etienne Jr.	12	40	3.3	9	0
Trevor Lawrence	5	26	5.2	18	0
D'Ernest Johnson	1	8	8.0	8	0
TOTAL	18	74	4.1	18	0

RECEIVING	NO	YDS	AVG	LG	TD
Christian Kirk	11	110	10.0	45	0
Evan Engram	6	57	9.5	17	0
Calvin Ridley	2	32	16.0	26	0
Travis Etienne Jr.	2	2	1.0	3	0
D'Ernest Johnson	1	9	9.0	9	0
Jamal Agnew	1	5	5.0	5	0
TOTAL	23	215	9.3	45	0

TOP DEFENSE	TOT	S0L0	AST	SCK	YDS	INT
Devin Lloyd	11	5	6	0.0	0.0	0
Foyesade Oluokun	10	6	4	0.0	0.0	0
Rayshawn Jenkins	8	6	2	0.0	0.0	0

FIELD GOALS	FGM/FGA	PERCENT	RESULTS
Brandon McManus	3-3	100.0	32G, 49G, 22G
ΤΟΤΔΙ	3-3	100.0	

KANSAS CITY CHIEFS								
PASSING	ATT	СР	YDS	SK/YD	TD	LG	INT	RTG
Patrick Mahomes	41	29	305	1/7	2	54	1	98.1
TOTAL	41	29	305	1/7	2	54	1	98.1

RUSHING	ATT	YDS	AVG	LG	TD
Isiah Pacheco	12	70	5.8	31	0
Patrick Mahomes	7	30	4.3	14	0
Kadarius Toney	1	3	3.0	3	0
Clyde Edwards-Helaire	1	0	0.0	0	0
Jerick McKinnon	1	-2	-2.0	-2	0
TOTAL	22	101	4.6	31	0

RECEIVING	NO	YDS	AVG	LG	TD
Kadarius Toney	5	35	7.0	17	0
Travis Kelce	4	26	6.5	9t	1
Skyy Moore	3	70	23.3	54	1
Justin Watson	3	62	20.7	34	0
Noah Gray	3	38	12.7	16	0
Jerick McKinnon	3	24	8.0	11	0
Rashee Rice	2	20	10.0	15	0
Clyde Edwards-Helaire	2	17	8.5	10	0
Marquez Valdes-Scantling	2	13	6.5	8	0
Isiah Pacheco	1	0	0.0	0	0
Donovan Smith	1	0	0.0	0	0
TOTAL	29	305	10.5	54	2

TOP DEFENSE	TOT	SOLO	AST	SCK	YDS	INT
Nick Bolton	8	5	3	0.0	0.0	0
L'Jarius Sneed	7	6	1	0.0	0.0	0
Justin Reid	6	5	1	0.0	0.0	0

FIELD GOALS	FGM/FGA	PERCENT	RESULTS
Harrison Butker	1-1	100.0	38G
TOTAL	1-1	100.0	

Team Statistics	Chiefs	Jaguars
First Downs	19	18
3rd-Down Eff. (Made/Att/Pct)	4/13/31%	3/12/25%
4th-Down Eff. (Made/Att/Pct)	2/2/100%	0/2/0%
Total Net Yards	399	271
Total Plays	64	64
Yards Per Play	6.2	4.2
Rushes/Net Yards	22/101	18/74
Net Passing	298	197
Pass Attempts/Completions	41/29	42/23
Had Intercepted	1	0
Sacked/Yards Lost	1/7	4/18
Punts/Average	4/48.3	5/48.6
Penalties/Yards	12/94	2/10
Fumbles/Lost	4/2	3/1
Possession Time	31:49	28:11



## WEEK 3

61,466 ■ EverBank Stadium ■ Sep 24, 2023



Houston Texans	7	10	7	13	_	37
Jacksonville Jaguars	0	0	10	7	_	17

	SCORING DRIVES							
TEAM	QTR	TIME	SCORING PLAY			HOU	JAX	
Texans	1	07:35	D.Pierce 1 yd. run (K.Fairbairn kick) (7-62, 3:57)			7	0	
Texans	2	07:27	B.Jordan 4 yd. pass from C.Stroud (K.Fairbairn kick	) (7-41, 4:24)		14	0	
Texans	2	00:00	K.Fairbairn 28 yd. Field Goal (9-56, 1:04)			17	0	
Jaguars	3	11:17	T.Bigsby 1 yd. run (B.McManus kick) (7-67, 3:43)			17	7	
Jaguars	3	04:35	B.McManus 33 yd. Field Goal (8-53, 4:44)			17	10	
Texans	3	04:19	A.Beck 85 yd. kickoff return (K.Fairbairn kick) (0-0, 0	0:16)		24	10	
Texans	4	12:36	K.Fairbairn 26 yd. Field Goal (10-41, 4:44)			27	10	
Jaquars	4	10:40	C.Kirk 26 yd. pass from T.Lawrence (B.McManus kic	:k) (6-75, 1:56)		27	17	
Texans	4	08:59	N.Dell 68 yd. pass from C.Stroud (K.Fairbairn kick) (	(3-75, 1:41)		34	17	
Texans	4	02:10	K.Fairbairn 33 yd. Field Goal (7-29, 4:35)			37	17	
		JACKS	SONVILLE JAGUARS		HOUSTON TEXANS			

JACKSONVILLE JAGUARS								
PASSING	ATT	СР	YDS	SK/YD	TD	LG	INT	RTG
Trevor Lawrence	40	27	279	0/0	1	28	1	85.3
C.J. Beathard	2	2	9	0/0	0	6	0	85.4
TOTAL	42	29	288	0/0	1	28	1	86.2
DU GUING		_					_	_

RUSHING	ATT	YDS	AVG	LG	TD
Travis Etienne Jr.	19	88	4.6	16	0
Trevor Lawrence	3	12	4.0	8	0
Tank Bigsby	2	10	5.0	9	1
D'Ernest Johnson	3	6	2.0	3	0
TOTAL	27	116	4.3	16	1

9.6	28	
	20	0
13.5	26t	1
12.5	18	0
12.3	14	0
13.3	21	0
5.5	6	0
3.5	4	0
3.0	6	0
4.0	4	0
9.9	28	1
	12.5 12.3 13.3 5.5 3.5 3.0 4.0	12.5 18 12.3 14 13.3 21 5.5 6 3.5 4 3.0 6 4.0 4

TOP DEFENSE	ТОТ	SOLO	AST	SCK	YDS	INT
Foyesade Oluokun	14	8	6	0.0	0.0	0
Rayshawn Jenkins	7	6	1	0.0	0.0	0
Andre Cisco	7	4	3	0.0	0.0	0

FIELD GOALS	FGM/FGA	PERCENT	RESULTS
Brandon McManus	1-3	33.3	48WR, 51B, 33G
TOTAL	1-3	33.0	

HOUSTON TEXANS								
PASSING	ATT	СР	YDS	SK/YD	TD	LG	INT	RTG
C.J. Stroud	30	20	280	0/0	2	68t	0	118.8
TOTAL	30	20	280	0/0	2	68T	0	118.8

RUSHING	ATT	YDS	AVG	LG	TD
Devin Singletary	9	41	4.6	14	0
Dameon Pierce	14	31	2.2	10	1
C.J. Stroud	3	14	4.7	11	0
TOTAL	26	86	3.3	14	1

RECEIVING	NO	YDS	AVG	LG	TD
Tank Dell	5	145	29.0	68t	1
Robert Woods	3	34	11.3	17	0
Dameon Pierce	3	28	9.3	11	0
Nico Collins	2	34	17.0	29	0
Brevin Jordan	2	13	6.5	9	1
John Metchie III	2	13	6.5	11	0
Devin Singletary	2	4	2.0	7	0
Dalton Schultz	1	9	9.0	9	0
TOTAL	20	280	14.0	68T	2

TOP DEFENSE	TOT	SOLO	AST	SCK	YDS	INT
Shaquill Griffin	10	7	3	0.0	0.0	0
Henry To'oTo'o	10	6	4	0.0	0.0	0
Jimmie Ward	8	5	3	0.0	0.0	0

FIELD GOALS	FGM/FGA	PERCENT	RESULTS
Ka'imi Fairbairn	3-3	100.0	28G, 26G, 33G
TOTAL	3-3	100.0	

Team Statistics	Texans	Jaguars
First Downs	15	22
3rd-Down Eff. (Made/Att/Pct)	9/15/60%	5/13/38%
4th-Down Eff. (Made/Att/Pct)	0/0/0%	0/1/0%
Total Net Yards	366	404
Total Plays	56	69
Yards Per Play	6.5	5.9
Rushes/Net Yards	26/86	27/116
Net Passing	280	288
Pass Attempts/Completions	30/20	42/29
Had Intercepted	0	1
Sacked/Yards Lost	0/0	0/0
Punts/Average	4/43.3	2/47.0
Penalties/Yards	8/75	6/49
Fumbles/Lost	0/0	1/1
Possession Time	27:57	32:03



### WEEK 4

85,716 ■ Wembley Stadium ■ Oct 1, 2023



Atlanta Falcons	0	0	7	0 -	_	7
Jacksonville Jaguars	7	10	0	6 .	_	23

									SCOR	ING DRIVES								
TEAM	QTR	TIME	SC	ORING P	LAY											A	\TL	JAX
Jaguars	1	05:44	C.R	idley 30	yd. pass f	rom T.	.Lawrer	nce (B.N	McManus	kick) (8-72, 3:49)							0	7
Jaguars	2	14:51	B.M	1cManus	56 yd. Fie	eld Goa	al (8-46,	, 3:32)									0	10
Jaguars	2	04:31	Dar	i.Willian	ns 61 yd. i	nterce	ption re	eturn (E	3.McManı	ıs kick)							0	17
Falcons	3	11:38	D.L	ondon 1	5 yd. pass	from I	D.Ridde	r (Y.Ko	oo kick) (8	3-75, 3:22)							7	17
Jaguars	4	10:36	B.M	1cManus	43 yd. Fie	eld Goa	al (13-6!	5, 7:21)									7	20
Jaguars	4	01:56	B.M	1cManus	38 yd. Fie	eld Goa	al (10-74	4, 4:05)									7	23
JACKSONVILLE JAGUARS ATLANTA FALCONS																		
PASSING		ATT	CP	YDS	SK/YD	TD	LG	INT	RTG	PASSING	ATT	CP	YDS	SK/YD	TD	LG	INT	RTG
Trevor Lawrence		30	23	207	2/12	1	30t	0	105.8	Desmond Ridder	31	19	191	4/31	1	33	2	62.7
TOTAL		30	23	207	2/12	1	30T	0	105.8	TOTAL	31	19	191	4/31	1	33	2	62.7
RUSHING			ATT	Y	DS	AVG		LG	TD	RUSHING		ATT	YD	ς	AVG		G	TD
Travis Etienne Jr.			20		55	2.8		7	0	Bijan Robinson		14	10		7.5		88	0
Trevor Lawrence			8		42	5.3		22	0	Tyler Allgeier		7	1	6	2.3		9	0
Tank Bigsby			3		10	3.3		6	0	Desmond Ridder		1		6	6.0		6	0
D'Ernest Johnson			1		-2	-2.0		-2	0	TOTAL		22	12	7	5.8	3	8	0
TOTAL			32	1	05	3.3		22	0									

RECEIVING	NO	YDS	AVG	LG	TD	RECEIVING	NO	YDS	AVG	LG	T
Christian Kirk	8	84	10.5	30	0	Jonnu Smith	6	95	15.8	33	
Evan Engram	7	59	8.4	19	0	Bijan Robinson	5	32	6.4	9	1
Travis Etienne Jr.	3	17	5.7	8	0	Drake London	3	28	9.3	15t	
Calvin Ridley	2	38	19.0	30t	1	Kyle Pitts	2	21	10.5	13	
Luke Farrell	2	10	5.0	7	0	KhaDarel Hodge	2	19	9.5	10	
Tim Jones	1	-1	-1.0	-1	0	Tyler Allgeier	1	-4	-4.0	-4	- 1
TOTAL	23	207	9.0	30T	1	TOTAL	19	191	10.1	33	

TOP DEFENSE	ТОТ	SOLO	AST	SCK	YDS	INT
Richie Grant	11	9	2	0.0	0.0	0
Nate Landman	9	7	2	0.0	0.0	0
Jessie Bates III	8	5	3	0.0	0.0	0

FIELD GOALS	FGM/FGA	PERCENT	RESULTS
•	No Field Goals		

TOTAL	23	207		9.0	30T	1
TOP DEFENSE	TOT	S0L0	AST	SCK	YDS	INT
Foyesade Oluokun	9	8	1	0.0	0.0	0
Chad Muma	7	3	4	0.0	0.0	0
Tyson Campbell	6	5	1	0.0	0.0	0
FIELD GOALS	FGM	/FGA	PERC	ENT	RE	SULTS
Brandon McManus		3-3	1	0.00	56G, 43	G, 38G
TOTAL		3-3	1	00.0		

Team Statistics	Falcons	Jaguars
First Downs	17	16
3rd-Down Eff. (Made/Att/Pct)	6/12/50%	5/14/36%
4th-Down Eff. (Made/Att/Pct)	0/1/0%	1/2/50%
Total Net Yards	287	300
Total Plays	57	64
Yards Per Play	5.0	4.7
Rushes/Net Yards	22/127	32/105
Net Passing	160	195
Pass Attempts/Completions	31/19	30/23
Had Intercepted	2	0
Sacked/Yards Lost	4/31	2/12
Punts/Average	5/54.2	3/53.3
Penalties/Yards	3/50	3/25
Fumbles/Lost	1/1	2/0
Possession Time	27:09	32:51



### WEEK 5

61,273 ■ Tottenham Hotspur Stadium ■ Oct 8, 2023



 Jacksonville Jaguars
 11
 0
 0
 14
 25

 Buffalo Bills
 0
 7
 0
 13
 20

			SCORING DRIVES		
TEAM	QTR	TIME	SCORING PLAY	JAX	BUF
Jaguars	1	06:59	Z.Jones 6 yd. pass from T.Lawrence (T.Etienne run) (9-73, 4:10)	8	0
Jaguars	1	01:13	B.McManus 44 yd. Field Goal (9-44, 3:50)	11	0
Bills	2	01:14	S.Diggs 15 yd. pass from J.Allen (T.Bass kick) (11-86, 4:30)	11	7
Jaguars	4	07:44	T.Etienne 6 yd. run (B.McManus kick) (10-93, 5:22)	18	7
Bills	4	04:03	G.Davis 19 yd. pass from J.Allen (pass failed) (9-75, 3:41)	18	13
Jaguars	4	02:56	T.Etienne 35 yd. run (B.McManus kick) (5-75, 1:07)	25	13
Bills	4	02:11	J.Allen 3 yd. run (T.Bass kick) (4-75, 0:45)	25	20

JACKSONVILLE JAGUARS											
PASSING	ATT	СР	YDS	SK/YD	TD	LG	INT	RTG			
Trevor Lawrence	37	25	315	5/37	1	32	0	102.9			
TOTAL	37	25	315	5/37	1	32	0	102.9			

RUSHING	ATT	YDS	AVG	LG	TD
Travis Etienne Jr.	26	136	5.2	35t	2
Trevor Lawrence	7	31	4.4	11	0
Calvin Ridley	2	14	7.0	11	0
Tank Bigsby	3	8	2.7	7	0
Christian Kirk	1	6	6.0	6	0
Jamal Agnew	1	1	1.0	1	0
TOTAL	40	196	4.9	35T	2

RECEIVING	NO	YDS	AVG	LG	TD
Calvin Ridley	7	122	17.4	32	0
Christian Kirk	6	78	13.0	30	0
Travis Etienne Jr.	4	48	12.0	22	0
Evan Engram	4	28	7.0	9	0
Zay Jones	3	23	7.7	10	1
Luke Farrell	1	16	16.0	16	0
TOTAL	25	315	12.6	32	1

TOP DEFENSE	TOT	S0L0	AST	SCK	YDS	INT
Darious Williams	7	7	0	0.0	0.0	1
Foyesade Oluokun	6	4	2	0.0	0.0	0
Rayshawn Jenkins	5	5	0	0.0	0.0	0

FIELD GOALS	FGM/FGA	PERCENT	RESULTS
Brandon McManus	1-1	100.0	44G
TOTAL	1-1	100.0	

BUFFALO BILLS								
PASSING	ATT	СР	YDS	SK/YD	TD	LG	INT	RTG
Josh Allen	40	27	359	0/0	2	48	1	102.0
TOTAL	40	27	359	0/0	2	48	1	102.0

RUSHING	ATT	YDS	AVG	LG	TD
Josh Allen	4	14	3.5	7	1
Damien Harris	3	13	4.3	6	0
Latavius Murray	2	6	3.0	4	0
James Cook	5	-4	-0.8	5	0
TOTAL	14	29	2.1	7	1

RECEIVING	NO	YDS	AVG	LG	TD
Stefon Diggs	8	121	15.1	48	1
Gabe Davis	6	100	16.7	29	1
James Cook	3	25	8.3	18	0
Dawson Knox	3	17	5.7	11	0
Deonte Harty	2	62	31.0	43	0
Dalton Kincaid	2	19	9.5	14	0
Khalil Shakir	1	11	11.0	11	0
Trent Sherfield Sr.	1	3	3.0	3	0
Latavius Murray	1	1	1.0	1	0
TOTAL	27	359	13.3	48	2

TOP DEFENSE	TOT	SOLO	AST	SCK	YDS	INT
Terrel Bernard	16	8	8	0.0	0.0	0
Kaiir Elam	11	8	3	0.0	0.0	0
Ed Oliver	0		/.	1.0	E 0	0

FIELD GOALS	FGM/FGA	PERCENT	RESULTS
	No Field Goals		

Team Statistics	Jaguars	Bills
First Downs	29	18
3rd-Down Eff. (Made/Att/Pct)	10/18/56%	5/12/42%
4th-Down Eff. (Made/Att/Pct)	0/0/0%	0/0/0%
Total Net Yards	474	388
Total Plays	82	54
Yards Per Play	5.8	7.2
Rushes/Net Yards	40/196	14/29
Net Passing	278	359
Pass Attempts/Completions	37/25	40/27
Had Intercepted	0	1
Sacked/Yards Lost	5/37	0/0
Punts/Average	5/49.4	6/43.0
Penalties/Yards	8/56	11/109
Fumbles/Lost	4/2	2/1
Possession Time	38:12	21:48



## WEEK 6

64,851 ■ EverBank Stadium ■ Oct 15, 2023



Indianapolis Colts	3	3	0	14	_	20
Jacksonville Jaguars	0	21	10	6	_	37

	SCORING DRIVES						
TEAM	QTR	TIME	SCORING PLAY	IND	JAX		
Colts	1	06:27	M.Gay 28 yd. Field Goal (16-65, 8:33)	3	0		
Jaguars	2	14:17	T.Etienne 2 yd. run (B.McManus kick) (13-75, 7:10)	3	7		
Jaguars	2	14:01	T.Etienne 22 yd. run (B.McManus kick) (1-22, 0:09)	3	14		
Jaguars	2	01:40	C.Kirk 29 yd. pass from T.Lawrence (B.McManus kick) (9-65, 2:59)	3	21		
Colts	2	00:06	M.Gay 56 yd. Field Goal (9-37, 1:34)	6	21		
Jaguars	3	10:44	B.McManus 48 yd. Field Goal (4-9, 1:47)	6	24		
Jaguars	3	03:51	B.Strange 10 yd. pass from T.Lawrence (B.McManus kick) (9-69, 4:42)	6	31		
Colts	4	14:14	J.Downs 2 yd. pass from G.Minshew (M.Gay kick) (12-75, 4:37)	13	31		
Colts	4	07:14	Z.Moss 3 yd. run (M.Gay kick) (4-72, 1:28)	20	31		
Jaguars	4	04:50	B.McManus 49 yd. Field Goal (4-6, 2:24)	20	34		
Jaguars	4	03:00	B.McManus 51 yd. Field Goal (414, 0:19)	20	37		

JACKSUNVILLE JAGUARS									
PASSING	ATT	СР	YDS	SK/YD	TD	LG	INT	RTG	
Trevor Lawrence	30	20	181	3/33	2	29t	1	91.1	
TOTAL	30	20	181	3/33	2	29T	1	91.1	
RUSHING		ATIT	ΥD	16	AVG		l G	TD	
RUSHING		AII I	10.	3	AVG		LG	עו	

RUSHING	ATT	YDS	AVG	LG	TD
Travis Etienne Jr.	18	55	3.1	22t	2
D'Ernest Johnson	1	19	19.0	19	0
Trevor Lawrence	3	15	5.0	8	0
Tank Bigsby	3	2	0.7	3	0
C.J. Beathard	3	-2	-0.7	0	0
Calvin Ridley	1	-4	-4.0	-4	0
TOTAL	29	85	2.9	22T	2

RECEIVING	NO	YDS	AVG	LG	TD
Evan Engram	7	41	5.9	19	0
Calvin Ridley	4	30	7.5	10	0
Christian Kirk	3	49	16.3	29t	1
Travis Etienne Jr.	3	28	9.3	13	0
Brenton Strange	2	27	13.5	17	1
Tank Bigsby	1	6	6.0	6	0
TOTAL	20	181	9.1	29T	2

TOP DEFENSE	TOT	S0L0	AST	SCK	YDS	INT
Foyesade Oluokun	15	10	5	0.0	0.0	0
Devin Lloyd	9	7	2	0.0	0.0	0
Rayshawn Jenkins	8	3	5	0.0	0.0	1

FIELD GOALS	FGM/FGA	PERCENT	RESULTS
Brandon McManus	3-3	100.0	48G, 49G, 51G
TOTAL	3-3	100.0	

INDIANAPOLIS COLTS									
PASSING	ATT	СР	YDS	SK/YD	TD	LG	INT	RTG	
Gardner Minshew II	55	33	329	3/19	1	45	3	60.3	
TOTAL 55 33 329 3/19 1 45 3 60.									

RUSHING	ATT	YDS	AVG	LG	TD
Zack Moss	7	21	3.0	9	1
Jonathan Taylor	8	19	2.4	5	0
Gardner Minshew II	2	4	2.0	2	0
TOTAL	17	44	2.6	9	1

RECEIVING	NO	YDS	AVG	LG	TD
Michael Pittman Jr.	9	109	12.1	40	0
Zack Moss	6	38	6.3	16	0
Jonathan Taylor	5	46	9.2	40	0
Josh Downs	5	21	4.2	9	1
Kylen Granson	3	67	22.3	45	0
Alec Pierce	3	25	8.3	14	0
Isaiah McKenzie	2	23	11.5	12	0
TOTAL	33	329	10.0	45	1

TOP DEFENSE	TOT	SOLO	AST	SCK	YDS	INT
Zaire Franklin	8	6	2	0.0	0.0	0
JuJu Brents	7	5	2	0.0	0.0	1
Shaquille Leonard	7	5	2	0.0	0.0	0

FIELD GOALS	FGM/FGA	PERCENT	RESULTS
Matt Gay	2-2	100.0	28G, 56G
TOTAL	2-2	100.0	

Team Statistics	Colts	Jaguars
First Downs	18	17
3rd-Down Eff. (Made/Att/Pct)	6/17/35%	4/14/29%
4th-Down Eff. (Made/Att/Pct)	3/6/50%	1/1/100%
Total Net Yards	354	233
Total Plays	75	62
Yards Per Play	4.7	3.8
Rushes/Net Yards	17/44	29/85
Net Passing	310	148
Pass Attempts/Completions	55/33	30/20
Had Intercepted	3	1
Sacked/Yards Lost	3/19	3/33
Punts/Average	3/47.7	4/50.8
Penalties/Yards	6/46	5/25
Fumbles/Lost	1/1	0/0
Possession Time	31:19	28:41





### WEEK 7

70,009 ■ Caesars Superdome ■ Oct 19, 2023



Jacksonville Jaguars	7	10	7	7	_	31
New Orleans Saints		3	3	15	_	24

	SCORING DRIVES								
TEAM	QTR	TIME	SCORING PLAY	JAX	NO				
Jaguars	1	09:44	T.Etienne 2 yd. run (B.McManus kick) (10-75, 5:16)	7	0				
Saints	1	01:26	B.Grupe 23 yd. Field Goal (6-12, 2:10)	7	3				
Jaguars	2	13:09	T.Etienne 17 yd. run (B.McManus kick) (7-75, 3:17)	14	3				
Saints	2	01:57	B.Grupe 35 yd. Field Goal (8-29, 3:44)	14	6				
Jaguars	2	00:32	B.McManus 43 yd. Field Goal (10-50, 1:25)	17	6				
Saints	3	09:49	B.Grupe 42 yd. Field Goal (11-52, 5:11)	17	9				
Jaguars	3	06:47	F.Oluokun 24 yd. interception return (B.McManus kick)	24	9				
Saints	4	14:21	T.Hill 1 yd. run (B.Grupe kick) (16-75, 7:26)	24	16				
Saints	4	06:38	M.Thomas 17 yd. pass from D.Carr (D.Carr-A.Kamara pass) (3-53, 0:51)	24	24				
Jaguars	4	03:08	C.Kirk 44 yd. pass from T.Lawrence (B.McManus kick) (2-46, 0:37)	31	24				

JACKSONVILLE JAGUARS										
PASSING	ATT	СР	YDS	SK/YD	TD	LG	INT	RTG		
Trevor Lawrence	29	20	204	0/0	1	44t	0	100.4		
Logan Cooke	1	1	13	0/0	0	13	0	118.8		
TOTAL	30	21	217	0/0	1	44T	0	101.7		

RUSHING	ATT	YDS	AVG	LG	TD
Trevor Lawrence	8	59	7.4	26	0
Travis Etienne Jr.	14	53	3.8	17t	2
Tank Bigsby	2	2	1.0	2	0
Calvin Ridley	1	0	0.0	0	0
Jamal Agnew	1	-1	-1.0	-1	0
TOTAL	26	113	4.3	26	2

RECEIVING	NO	YDS	AVG	LG	TD
Christian Kirk	6	90	15.0	44t	1
Evan Engram	5	45	9.0	21	0
Jamal Agnew	4	36	9.0	14	0
Travis Etienne Jr.	3	24	8.0	15	0
Tim Jones	2	17	8.5	13	0
Calvin Ridley	1	5	5.0	5	0
TOTAL	21	217	10.3	44T	1

TOP DEFENSE	TOT	SOLO	AST	SCK	YDS	INT
Foyesade Oluokun	14	9	5	0.0	0.0	1
Devin Lloyd	11	5	6	0.0	0.0	0
Rayshawn Jenkins	9	3	6	0.0	0.0	0

FIELD GOALS	FGM/FGA	PERCENT	RESULTS
Brandon McManus	1-1	100.0	43G
TOTAL	1-1	100.0	

NEW ORLEANS SAINTS										
PASSING	ATT	СР	YDS	SK/YD	TD	LG	INT	RTG		
Derek Carr	55	33	301	1/6	1	21	1	73.4		
TOTAL	55	33	301	1/6	1	21	1	73 4		

RUSHING	ATT	YDS	AVG	LG	TD
Alvin Kamara	17	62	3.6	17	0
Taysom Hill	5	18	3.6	6	1
Jamaal Williams	5	14	2.8	4	0
Derek Carr	3	14	4.7	10	0
Rashid Shaheed	1	4	4.0	4	0
TOTAL	31	112	3.6	17	1

RECEIVING	NO	YDS	AVG	LG	TD
Alvin Kamara	12	91	7.6	21	0
Chris Olave	7	57	8.1	14	0
Taysom Hill	4	50	12.5	19	0
Rashid Shaheed	4	28	7.0	12	0
Michael Thomas	3	42	14.0	17t	1
Foster Moreau	3	33	11.0	18	0
TOTAL	33	301	9.1	21	1

TOP DEFENSE	TOT	SOLO	AST	SCK	YDS	INT
Paulson Adebo	7	5	2	0.0	0.0	0
Carl Granderson	6	5	1	0.0	0.0	0
Alontae Tavlor	6	5	1	0.0	0.0	0

FIELD GOALS	FGM/FGA	PERCENT	RESULTS
Blake Grupe	3-4	75.0	51WR, 23G, 35G, 42G
TOTAL	3-4	75.0	

Team Statistics	Jaguars	Saints
First Downs	18	25
3rd-Down Eff. (Made/Att/Pct)	2/11/18%	3/18/17%
4th-Down Eff. (Made/Att/Pct)	1/2/50%	4/6/67%
Total Net Yards	330	407
Total Plays	56	87
Yards Per Play	5.9	4.7
Rushes/Net Yards	26/113	31/112
Net Passing	217	295
Pass Attempts/Completions	30/21	55/33
Had Intercepted	0	1
Sacked/Yards Lost	0/0	1/6
Punts/Average	5/44.8	4/42.3
Penalties/Yards	5/42	3/34
Fumbles/Lost	2/2	1/0
Possession Time	23:50	36:10



## **WEEK 8**

67,225 ■ Acrisure Stadium ■ Oct 29, 2023



Jacksonville Jaguars	6	3	8	3	_	20
Pittsburgh Steelers	0	3	7	0	_	10

			SCORING DRIVES		
TEAM	QTR	TIME	SCORING PLAY	JAX	PIT
Jaguars	1	10:47	B.McManus 50 yd. Field Goal (6-21, 3:16)	3	0
Jaguars	1	05:54	B.McManus 51 yd. Field Goal (7-36, 3:29)	6	0
Steelers	2	03:59	C.Boswell 22 yd. Field Goal (12-93, 6:16)	6	3
Jaguars	2	01:04	B.McManus 38 yd. Field Goal (9-43, 2:55)	9	3
Jaguars	3	05:05	T.Etienne 56 yd. pass from T.Lawrence (T.Etienne run) (2-56, 0:13)	17	3
Steelers	3	00:53	G.Pickens 22 yd. pass from M.Trubisky (C.Boswell kick) (8-75, 4:12)	17	10
Jaguars	4	04:35	B.McManus 37 yd. Field Goal (7-40, 4:45)	20	10

JACKSONVILLE JAGUARS									
PASSING	ATT	СР	YDS	SK/YD	TD	LG	INT	RTG	
Trevor Lawrence	32	24	292	3/21	1	56t	1	100.0	
TOTAL	32	24	292	3/21	1	56T	1	100.0	

RUSHING	ATT	YDS	AVG	LG	TD
Travis Etienne Jr.	24	79	3.3	13	0
Trevor Lawrence	1	10	10.0	10	0
Tank Bigsby	3	9	3.0	9	0
D'Ernest Johnson	2	8	4.0	4	0
TOTAL	30	106	3.5	13	0

RECEIVING	NO	YDS	AVG	LG	TD
Evan Engram	10	88	8.8	34	0
Calvin Ridley	6	83	13.8	27	0
Christian Kirk	4	46	11.5	29	0
Travis Etienne Jr.	3	70	23.3	56t	1
Luke Farrell	1	5	5.0	5	0
TOTAL	24	292	12.2	56T	1

TOP DEFENSE	TOT	SOLO	AST	SCK	YDS	INT
Foyesade Oluokun	11	9	2	0.0	0.0	0
Devin Lloyd	9	7	2	0.0	0.0	0
Andrew Wingard	6	5	1	0.0	0.0	1

FIELD GOALS	FGM/FGA	PERCENT	RESULTS
Brandon McManus	4-4	100.0	50G, 51G, 38G, 37G
TOTAL	/-/-	100.0	

PITTSBURGH STEELERS										
PASSING	ATT	СР	YDS	SK/YD	TD	LG	INT	RTG		
Mitch Trubisky	27	15	138	2/15	1	22t	2	51.2		
Kenny Pickett	16	10	73	1/5	0	16	0	73.2		
TOTAL	43	25	211	3/20	1	22T	2	59.4		

RUSHING	ATT	YDS	AVG	LG	TD
Jaylen Warren	5	19	3.8	8	0
Mitch Trubisky	3	18	6.0	8	0
Najee Harris	7	13	1.9	3	0
Calvin Austin III	2	10	5.0	10	0
Kenny Pickett	1	10	10.0	10	0
TOTAL	18	70	3.9	10	0

RECEIVING	NO	YDS	AVG	LG	TD
Diontae Johnson	8	85	10.6	16	0
Najee Harris	5	42	8.4	13	0
Connor Heyward	5	24	4.8	9	0
Jaylen Warren	4	19	4.8	11	0
Calvin Austin III	2	19	9.5	12	0
George Pickens	1	22	22.0	22t	1
TOTAL	25	211	8.4	22T	1

TOP DEFENSE	TOT	SOLO	AST	SCK	YDS	INT
Cole Holcomb	10	6	4	0.0	0.0	0
Keanu Neal	7	7	0	0.0	0.0	0
Damontae Kazee	5	5	0	0.0	0.0	1

FIELD GOALS	FGM/FGA	PERCENT	RESULTS
Chris Boswell	1-2	50.0	22G, 61WR
TOTAL	1-2	50.0	

Team Statistics	Jaguars	Steelers
First Downs	20	17
3rd-Down Eff. (Made/Att/Pct)	6/13/46%	3/12/25%
4th-Down Eff. (Made/Att/Pct)	0/0/0%	0/2/0%
Total Net Yards	377	261
Total Plays	65	64
Yards Per Play	5.8	4.1
Rushes/Net Yards	30/106	18/70
Net Passing	271	191
Pass Attempts/Completions	32/24	43/25
Had Intercepted	1	2
Sacked/Yards Lost	3/21	3/20
Punts/Average	3/43.7	6/42.8
Penalties/Yards	6/72	6/52
Fumbles/Lost	2/2	2/0
Possession Time	34:16	25:44



### WEEK 10

69,271 ■ EverBank Stadium ■ Nov 12, 2023



34

			SCORING DRIVES		
TEAM	QTR	TIME	SCORING PLAY	SF	JAX
49ers	1	11:34	B.Aiyuk 13 yd. pass from B.Purdy (J.Moody kick) (4-57, 2:05)	7	0
49ers	1	04:21	J.Moody 39 yd. Field Goal (10-41, 4:38)	10	0
Jaguars	2	04:20	B.McManus 37 yd. Field Goal (14-80, 7:36)	10	3
49ers	2	00:00	J.Moody 35 yd. Field Goal (11-61, 4:20)	13	3
49ers	3	14:10	G.Kittle 66 yd. pass from B.Purdy (J.Moody kick) (2-75, 0:50)	20	3
49ers	3	01:20	D.Samuel 23 yd. run (J.Moody kick) (7-81, 3:57)	27	3
49ers	4	12:40	K.Juszczyk 22 yd. pass from B.Purdy (J.Moody kick) (3-40, 1:32)	34	3

JACKSONVILLE JAGUARS									
PASSING	ATT	CP	YDS	SK/YD	TD	LG	INT	RTG	
Trevor Lawrence	29	17	185	5/28	0	39	2	48.8	
C.J. Beathard	2	1	5	0/0	0	5	0	56.2	
Christian Kirk	1	0	0	0/0	0	0	0	39.6	
TOTAL	32	18	190	5/28	0	39	2	47.7	

RUSHING	ATT	YDS	AVG	LG	TD
Travis Etienne Jr.	9	35	3.9	16	0
D'Ernest Johnson	3	12	4.0	5	0
Trevor Lawrence	2	7	3.5	4	0
Tank Bigsby	3	5	1.7	3	0
TOTAL	17	59	3.5	16	0

RECEIVING	NO	YDS	AVG	LG	TD
Christian Kirk	6	104	17.3	39	0
Evan Engram	4	12	3.0	6	0
D'Ernest Johnson	2	28	14.0	15	0
Calvin Ridley	2	20	10.0	11	0
Tim Jones	2	17	8.5	12	0
Travis Etienne Jr.	2	9	4.5	5	0
TOTAL	18	190	10.6	39	0

TOP DEFENSE	ТОТ	S0L0	AST	SCK	YDS	INT
Devin Lloyd	10	7	3	0.0	0.0	0
Foyesade Oluokun	9	6	3	2.0	9.0	0
Andrew Wingard	6	2	4	0.0	0.0	0

FIELD GOALS	FGM/FGA	PERCENT	RESULTS
Brandon McManus	1-1	100.0	37G
TOTAL	1-1	100.0	

SAN FRANCISCO 49ERS								
PASSING	ATT	СР	YDS	SK/YD	TD	LG	INT	RTG
Brock Purdy	26	19	296	2/9	3	66t	0	148.9
Sam Darnold	2	1	6	0/0	0	6	0	56.2
TOTAL	28	20	302	2/9	3	66T	0	142.3

RUSHING	ATT	YDS	AVG	LG	TD
Christian McCaffrey	16	95	5.9	19	0
Deebo Samuel	3	29	9.7	23t	1
Elijah Mitchell	8	23	2.9	8	0
Sam Darnold	3	-3	-1.0	-1	0
TOTAL	30	144	4.8	23T	1

RECEIVING	NO	YDS	AVG	LG	TD
Christian McCaffrey	6	47	7.8	17	0
Deebo Samuel	4	30	7.5	9	0
George Kittle	3	116	38.7	66t	1
Brandon Aiyuk	3	55	18.3	21	1
Kyle Juszczyk	2	26	13.0	22t	1
Ronnie Bell	1	20	20.0	20	0
Jauan Jennings	1	8	8.0	8	0
TOTAL	20	302	15.1	66T	3

TOP DEFENSE	тот	SOLO	AST	SCK	YDS	INT
Dre Greenlaw	8	6	2	0.0	0.0	0
Talanoa Hufanga	7	5	2	0.0	0.0	1
Deommodore Lenoir	7	4	3	0.0	0.0	0

FIELD GOALS	FGM/FGA	PERCENT	RESULTS
Jake Moody	2-2	100.0	39G, 35G
TOTAL	2-2	100.0	

Team Statistics	49ers	Jaguars
First Downs	20	12
3rd-Down Eff. (Made/Att/Pct)	4/12/33%	4/12/33%
4th-Down Eff. (Made/Att/Pct)	1/2/50%	0/1/0%
Total Net Yards	437	221
Total Plays	60	54
Yards Per Play	7.3	4.1
Rushes/Net Yards	30/144	17/59
Net Passing	293	162
Pass Attempts/Completions	28/20	32/18
Had Intercepted	0	2
Sacked/Yards Lost	2/9	5/28
Punts/Average	3/47.0	5/53.6
Penalties/Yards	7/90	5/39
Fumbles/Lost	0/0	2/2
Possession Time	33:11	26:49



## **WEEK 11**

67,175 ■ EverBank Stadium ■ Nov 19, 2023



Tennessee Titans	0	0	7	7	_	14
Jacksonville Jaguars	7	6	14	7	_	34

			SCORING DRIVES		
TEAM	QTR	TIME	SCORING PLAY	TEN	JAX
Jaguars	1	02:58	C.Ridley 3 yd. pass from T.Lawrence (B.McManus kick) (8-57, 4:43)	0	7
Jaguars	2	02:43	B.McManus 30 yd. Field Goal (11-77, 6:16)	0	10
Jaguars	2	00:14	B.McManus 25 yd. Field Goal (11-65, 1:34)	0	13
Jaguars	3	09:12	T.Lawrence 9 yd. run (B.McManus kick) (9-73, 5:48)	0	20
Jaguars	3	03:22	C.Ridley 20 yd. pass from T.Lawrence (B.McManus kick) (6-80, 3:29)	0	27
Titans	3	00:00	D.Hopkins 43 yd. pass from W.Levis (N.Folk kick) (5-75, 3:22)	7	27
Jaguars	4	07:28	T.Lawrence 5 yd. run (B.McManus kick) (9-36, 5:26)	7	34
Titans	4	04:28	J.Simmons 2 yd. pass from W.Levis (N.Folk kick) (5-75, 3:00)	14	34

JACKSONVILLE JAGUARS								
PASSING	ATT	СР	YDS	SK/YD	TD	LG	INT	RTG
Trevor Lawrence	32	24	262	1/1	2	34	0	119.5
TOTAL	32	24	262	1/1	2	34	0	119.5

RUSHING	ATT	YDS	AVG	LG	TD
Travis Etienne Jr.	14	52	3.7	11	0
Tank Bigsby	9	21	2.3	6	0
D'Ernest Johnson	7	20	2.9	9	0
Calvin Ridley	1	18	18.0	18	0
Trevor Lawrence	5	17	3.4	9t	2
TOTAL	36	128	3.6	18	2

RECEIVING	NO	YDS	AVG	LG	TD
Calvin Ridley	7	103	14.7	34	2
Evan Engram	4	29	7.3	13	0
Zay Jones	4	20	5.0	8	0
Christian Kirk	3	48	16.0	20	0
Travis Etienne Jr.	3	7	2.3	5	0
Luke Farrell	2	21	10.5	14	0
D'Ernest Johnson	1	34	34.0	34	0
TOTAL	24	262	10.9	34	2

TOP DEFENSE	TOT	S0L0	AST	SCK	YDS	INT
Devin Lloyd	11	5	6	0.0	0.0	0
Montaric Brown	6	4	2	0.0	0.0	0
Foyesade Oluokun	6	1	5	0.5	4.0	0

FIELD GOALS	FGM/FGA	PERCENT	RESULTS
Brandon McManus	2-2	100.0	30G, 25G
TOTAL	2-2	100.0	

TENNESSEE TITANS								
PASSING	ATT	CP	YDS	SK/YD	TD	LG	INT	RTG
Will Levis	17	13	158	2/15	2	49	0	143.8
TOTAL	17	13	158	2/15	2	49	n	143.8

RUSHING	ATT	YDS	AVG	LG	TD
Derrick Henry	10	38	3.8	16	0
Chris Moore	1	38	38.0	38	0
Tyjae Spears	4	14	3.5	5	0
Will Levis	4	2	0.5	4	0
TOTAL	19	92	4.8	38	0

RECEIVING	NO	YDS	AVG	LG	TD
DeAndre Hopkins	4	59	14.8	43t	1
Tyjae Spears	2	12	6.0	6	0
Chris Moore	1	49	49.0	49	0
Kyle Philips	1	10	10.0	10	0
Nick Westbrook-Ikhine	1	7	7.0	7	0
Josh Whyle	1	7	7.0	7	0
Derrick Henry	1	6	6.0	6	0
Chig Okonkwo	1	6	6.0	6	0
Jeffery Simmons	1	2	2.0	2t	1
TOTAL	13	158	12.2	49	2

TOP DEFENSE	TOT	SOLO	AST	SCK	YDS	INT
Monty Rice	8	5	3	0.0	0.0	0
K'Von Wallace	6	6	0	0.0	0.0	0
Harold Landry III	6	4	2	0.0	0.0	0

FIELD GOALS	FGM/FGA	PERCENT	RESULTS
	No Field Goals		

Team Statistics	Titans	Jaguars
First Downs	12	24
3rd-Down Eff. (Made/Att/Pct)	2/7/29%	4/12/33%
4th-Down Eff. (Made/Att/Pct)	1/1/100%	3/4/75%
Total Net Yards	235	389
Total Plays	38	69
Yards Per Play	6.2	5.6
Rushes/Net Yards	19/92	36/128
Net Passing	143	261
Pass Attempts/Completions	17/13	32/24
Had Intercepted	0	0
Sacked/Yards Lost	2/15	1/1
Punts/Average	4/53.5	2/51.5
Penalties/Yards	7/66	4/29
Fumbles/Lost	2/2	0/0
Possession Time	23:34	36:26



## **WEEK 12**

71,324 ■ NRG Stadium ■ Nov 26, 2023



Jacksonville Jaguars	3	10	8	3	_	24
Houston Texans	0	7	7	7	_	21

			SCORING DRIVES		
TEAM	QTR	TIME	SCORING PLAY	JAX	HOU
Jaguars	1	05:54	B.McManus 40 yd. Field Goal (12-65, 5:54)	3	0
Jaguars	2	09:43	T.Lawrence 1 yd. run (B.McManus kick) (8-68, 4:39)	10	0
Texans	2	06:37	T.Dell 7 yd. pass from C.Stroud (M.Ammendola kick) (5-75, 3:06)	10	7
Jaguars	2	02:24	B.McManus 48 yd. Field Goal (8-45, 4:13)	13	7
Texans	3	08:10	C.Stroud 1 yd. run (M.Ammendola kick) (7-46, 3:39)	13	14
Jaquars	3	04:29	C.Ridley 1 yd. pass from T.Lawrence (T.Lawrence-C.Ridley pass) (8-75, 3:41)	21	14
Jaguars	4	11:20	B.McManus 53 yd. Field Goal (10-54, 6:13)	24	14
Texans	4	05:15	N.Collins 17 yd. pass from C.Stroud (M.Ammendola kick) (5-55, 1:50)	24	21

	JACKSO	INVILL	E JAGU <i>i</i>	IRS				
PASSING	ATT	СР	YDS	SK/YD	TD	LG	INT	RTG
Trevor Lawrence	38	23	364	0/0	1	57	1	90.2
TOTAL	38	23	364	0/0	1	57	1	90.2
RUSHING		ATT	YD:	3	AVG	L		TD
Travis Etienne Jr.		20	5		2.8	20		0
D'Ernest Johnson		7	1'	-	2.7		, 7	0
Tank Bigsby		1		6	6.0		5	0
Trevor Lawrence		2		0	0.0	1	-	1
TOTAL		30	8	_	2.7	20	-	i
TOTAL		30	0		2.7	20	,	
RECEIVING		NO	YDS		AVG	LO	;	TD
Calvin Ridley		5	89	1	17.8	45	5	1
Evan Engram		5	49	,	9.8	21		0
Christian Kirk		4	89	•	22.3	57	7	0
Travis Etienne Jr.		4	30	l	7.5	12	2	0
Luke Farrell		3	55		18.3	42	2	0
D'Ernest Johnson		1	42	!	42.0	42	2	0
Zay Jones		1	10		10.0	10	)	0
TOTAL		23	364		15.8	57	7	1

TOP DEFENSE	TOT	SOLO	AST	SCK	YDS	INT
Foyesade Oluokun	11	8	3	0.0	0.0	0
Rayshawn Jenkins	9	5	4	0.0	0.0	0
Devin Lloyd	8	6	2	0.0	0.0	0

FIELD GOALS	FGM/FGA	PERCENT	RESULTS
Brandon McManus	3-4	75.0	40G, 48G, 53G, 55WR
TOTAL	2 /	75.0	

	HOU	STON	TEXAN	S				
PASSING	ATT	СР	YDS	SK/YD	TD	LG	INT	RTG
C.J. Stroud	36	26	304	4/43	2	34	0	116.0
TOTAL	36	26	304	4/43	2	34	0	116.0

RUSHING	ATT	YDS	AVG	LG	TD
C.J. Stroud	6	47	7.8	16	1
Devin Singletary	6	18	3.0	14	0
Dameon Pierce	5	14	2.8	4	0
Tank Dell	1	12	12.0	12	0
TOTAL	18	91	5.1	16	1

RECEIVING	NO	YDS	AVG	LG	TD
Nico Collins	7	104	14.9	24	1
Devin Singletary	6	54	9.0	33	0
Tank Dell	5	50	10.0	17	1
Robert Woods	2	40	20.0	26	0
Xavier Hutchinson	1	34	34.0	34	0
Brevin Jordan	1	9	9.0	9	0
John Metchie III	1	6	6.0	6	0
Dameon Pierce	1	4	4.0	4	0
Dalton Schultz	1	2	2.0	2	0
Andrew Beck	1	1	1.0	1	0
TOTAL	26	304	11.7	34	2

TOP DEFENSE	TOT	S0L0	AST	SCK	YDS	INT
Christian Harris	12	7	5	0.0	0.0	0
Jalen Pitre	9	5	4	0.0	0.0	0
Tardana Thanas		2	,	0.0	0.0	

FIELD GOALS	FGM/FGA	PERCENT	RESULTS
Matt Ammendola	0-2	0.0	50WR, 58CR
TOTAL	0-2	0.0	

Team Statistics	Jaguars	Texans
First Downs	22	19
3rd-Down Eff. (Made/Att/Pct)	7/13/54%	6/13/46%
4th-Down Eff. (Made/Att/Pct)	0/0/0%	0/1/0%
Total Net Yards	445	352
Total Plays	68	58
Yards Per Play	6.5	6.1
Rushes/Net Yards	30/81	18/91
Net Passing	364	261
Pass Attempts/Completions	38/23	36/26
Had Intercepted	1	0
Sacked/Yards Lost	0/0	4/43
Punts/Average	2/38.5	4/48.0
Penalties/Yards	6/35	7/49
Fumbles/Lost	0/0	0/0
Possession Time	33:54	26:06



### **WEEK 13**

67,951 ■ EverBank Stadium ■ Dec 4, 2023



Cincinnati Bengals	0	14	7	10	3	_	34
Jacksonville Jaguars	. 7	7	14	3	0	_	31

			SCORING DRIVES		
TEAM	QTR	TIME	SCORING PLAY	CIN	JAX
Jaguars	1	06:51	T.Etienne 4 yd. run (B.McManus kick) (7-51, 3:49)	0	7
Bengals	2	12:24	J.Mixon 6 yd. run (E.McPherson kick) (8-92, 3:52)	7	7
Jaguars	2	06:24	E.Engram 22 yd. pass from T.Lawrence (B.McManus kick) (10-75, 6:00)	7	14
Bengals	2	01:04	J.Mixon 2 yd. run (E.McPherson kick) (12-75, 5:20)	14	14
Bengals	3	11:50	J.Chase 76 yd. pass from J.Browning (E.McPherson kick) (3-84, 1:31)	21	14
Jaguars	3	05:26	P.Washington 14 yd. pass from T.Lawrence (B.McManus kick) (12-84, 6:24)	21	21
Jaguars	3	03:10	T.Lawrence 1 yd. run (B.McManus kick) (4-9, 2:06)	21	28
Bengals	4	09:27	J.Browning 1 yd. run (E.McPherson kick) (9-48, 5:16)	28	28
Bengals	4	02:28	E.McPherson 54 yd. Field Goal (7-26, 2:31)	31	28
Jaguars	4	00:26	B.McManus 40 yd. Field Goal (9-53, 2:02)	31	31
Bengals	OT	01:45	E.McPherson 48 yd. Field Goal (12-42, 3:17)	34	31

JACKSONVILLE JAGUARS								
PASSING	ATT	СР	YDS	SK/YD	TD	LG	INT	RTG
Trevor Lawrence	29	22	258	2/14	2	26	0	125.4
C.J. Beathard	10	9	63	2/2	0	19	0	92.9
TOTAL	39	31	321	4/16	2	26	0	118.1

RUSHING	ATT	YDS	AVG	LG	TD
Travis Etienne Jr.	11	45	4.1	13	1
Trevor Lawrence	5	8	1.6	2	1
Calvin Ridley	3	7	2.3	10	0
C.J. Beathard	1	7	7.0	7	0
D'Ernest Johnson	5	4	0.8	4	0
TOTAL	25	71	2.8	13	2

RECEIVING	NO	YDS	AVG	LG	TD
Evan Engram	9	82	9.1	22t	1
Parker Washington	6	61	10.2	18	1
Zay Jones	5	78	15.6	24	0
Travis Etienne Jr.	4	34	8.5	19	0
Calvin Ridley	4	26	6.5	21	0
Christian Kirk	1	26	26.0	26	0
Luke Farrell	1	9	9.0	9	0
D'Ernest Johnson	1	5	5.0	5	0
TOTAL	31	321	10.4	26	2

TOP DEFENSE	тот	S0L0	AST	SCK	YDS	INT
Foyesade Oluokun	13	8	5	0.0	0.0	0
Devin Lloyd	11	8	3	0.0	0.0	0
Andre Cisco	7	6	1	0.0	0.0	0

FIELD GOALS	FGM/FGA	PERCENT	RESULTS
Brandon McManus	1-2	50.0	48WR, 40G
TOTAL	1_2	50.0	

CINCINNATI BENGALS									
PASSING	ATT	СР	YDS	SK/YD	TD	LG	INT	RTG	
Jake Browning	37	32	354	2/12	1	76t	0	115.5	
Tyler Boyd	1	0	0	0/0	0	0	1	0.0	
Ja'Marr Chase	1	1	-7	0/0	0	-7	0	79.2	
TOTAL	39	33	347	2/12	1	76T	1	101.6	

RUSHING	ATT	YDS	AVG	LG	TD
Joe Mixon	19	68	3.6	18	2
Chase Brown	9	61	6.8	31	0
Jake Browning	2	22	11.0	21	1
Tyler Boyd	1	5	5.0	5	0
TOTAL	31	156	5.0	31	3

RECEIVING	NO	YDS	AVG	LG	TD
Ja'Marr Chase	11	149	13.5	76t	1
Joe Mixon	6	49	8.2	28	0
Tyler Boyd	5	37	7.4	10	0
Tanner Hudson	4	35	8.8	24	0
Tee Higgins	3	36	12.0	14	0
Trenton Irwin	1	25	25.0	25	0
Mitchell Wilcox	1	12	12.0	12	0
Drew Sample	1	11	11.0	11	0
Jake Browning	1	-7	-7.0	-7	0
TOTAL	33	347	10.5	76T	1

TOP DEFENSE	TOT	SOLO	AST	SCK	YDS	INT
Germaine Pratt	12	4	8	0.0	0.0	0
DJ Turner II	8	8	0	0.0	0.0	0
Chidobe Awuzie	8	6	2	0.0	0.0	0

FIELD GOALS	FGM/FGA	PERCENT	RESULTS
Evan McPherson	2-3	66.7	57CR, 54G, 48G
TOTAL	2-3	66.0	

Team Statistics	Bengals	Jaguars
First Downs	27	23
3rd-Down Eff. (Made/Att/Pct)	8/14/57%	6/15/40%
4th-Down Eff. (Made/Att/Pct)	1/2/50%	2/2/100%
Total Net Yards	491	376
Total Plays	72	68
Yards Per Play	6.8	5.5
Rushes/Net Yards	31/156	25/71
Net Passing	335	305
Pass Attempts/Completions	39/33	39/31
Had Intercepted	1	0
Sacked/Yards Lost	2/12	4/16
Punts/Average	1/33.0	5/40.6
Penalties/Yards	6/35	7/55
Fumbles/Lost	0/0	3/0
Possession Time	34:03	34:12





## **WEEK 14**





Jacksonville Jaguars	0	7	7	13 —	27
Cleveland Browns		7	7	10 —	31

			SCORING DRIVES		
TEAM	QTR	TIME	SCORING PLAY	JAX	CLE
Browns	1	11:39	D.Njoku 34 yd. pass from J.Flacco (D.Hopkins kick) (6-75, 3:21)	0	7
Browns	2	13:40	D.Njoku 30 yd. pass from J.Flacco (D.Hopkins kick) (4-72, 1:25)	0	14
Jaguars	2	06:14	E.Engram 10 yd. pass from T.Lawrence (B.McManus kick) (2-12, 0:39)	7	14
Browns	3	09:39	K.Hunt 4 yd. run (D.Hopkins kick) (7-22, 4:25)	7	21
Jaguars	3	04:59	T.Etienne 1 yd. run (B.McManus kick) (6-25, 2:27)	14	21
Browns	4	12:34	Dav.Bell 41 yd. pass from J.Flacco (D.Hopkins kick) (4-48, 1:36)	14	28
Jaguars	4	08:52	P.Washington 19 yd. pass from T.Lawrence (B.McManus kick) (9-75, 3:42)	20	28
Browns	4	03:10	D.Hopkins 55 yd. Field Goal (4-0, 0:20)	21	31
Jaguars	4	01:33	E.Engram 2 yd. pass from T.Lawrence (pass failed) (9-75, 1:37)	27	31

JAUKSUNVILLE JABUAKS								
PASSING	ATT	СР	YDS	SK/YD	TD	LG	INT	RTG
Trevor Lawrence	50	28	257	4/22	3	23	3	65.2
TOTAL	50	28	257	4/22	3	23	3	65.2
RUSHING		ATT	YD	S	AVG		LG	TD

RUSHING	ATT	YDS	AVG	LG	TD
Travis Etienne Jr.	14	35	2.5	16	1
D'Ernest Johnson	3	12	4.0	6	0
Trevor Lawrence	3	11	3.7	7	0
TOTAL	20	58	2.9	16	1

RECEIVING	NO	YDS	AVG	LG	TD
Evan Engram	11	95	8.6	23	2
Zay Jones	5	29	5.8	12	0
Calvin Ridley	4	53	13.3	16	0
Travis Etienne Jr.	4	37	9.3	18	0
Parker Washington	2	27	13.5	19t	1
D'Ernest Johnson	2	16	8.0	10	0
TOTAL	28	257	9.2	23	3

TOP DEFENSE	TOT	S0L0	AST	SCK	YDS	INT
Devin Lloyd	11	4	7	0.0	0.0	0
Montaric Brown	7	7	0	0.0	0.0	0
Foyesade Oluokun	7	5	2	0.0	0.0	0

FIELD GOALS	FGM/FGA	PERCENT	RESULTS
	No Field Coals		

CLEVELAND BROWNS								
PASSING	ATT	СР	YDS	SK/YD	TD	LG	INT	RTG
Joe Flacco	45	26	311	1/4	3	41t	1	92.0
TOTAL	45	26	311	1/4	3	41T	1	92.0

RUSHING	ATT	YDS	AVG	LG	TD
Jerome Ford	12	51	4.3	26	0
Kareem Hunt	10	27	2.7	9	1
Dorian Thompson-Robinson	1	5	5.0	5	0
Pierre Strong Jr.	1	0	0.0	0	0
Joe Flacco	4	-1	-0.3	2	0
TOTAL	28	82	2.9	26	1

RECEIVING	NO	YDS	AVG	LG	TD
Amari Cooper	7	77	11.0	17	0
David Njoku	6	91	15.2	34t	2
Jerome Ford	5	31	6.2	10	0
Elijah Moore	3	42	14.0	20	0
Cedric Tillman	2	23	11.5	14	0
David Bell	1	41	41.0	41t	1
Jordan Akins	1	3	3.0	3	0
Kareem Hunt	1	3	3.0	3	0
TOTAL	26	311	12.0	41T	3

TOP DEFENSE	TOT	SOLO	AST	SCK	YDS	INT
Jeremiah Owusu-Koramoah	8	8	0	0.0	0.0	0
Greg Newsome II	5	5	0	0.0	0.0	1
Grant Delpit	5	4	1	1.0	13.0	0

FIELD GOALS	FGM/FGA	PERCENT	RESULTS
Dustin Hopkins	1-1	100.0	55G
TOTAL	1-1	100.0	

Team Statistics	Jaguars	<b>Browns</b>
First Downs	20	16
3rd-Down Eff. (Made/Att/Pct)	7/17/41%	4/18/22%
4th-Down Eff. (Made/Att/Pct)	0/1/0%	3/3/100%
Total Net Yards	293	389
Total Plays	74	74
Yards Per Play	4.0	5.3
Rushes/Net Yards	20/58	28/82
Net Passing	235	307
Pass Attempts/Completions	50/28	45/26
Had Intercepted	3	1
Sacked/Yards Lost	4/22	1/4
Punts/Average	7/45.9	8/51.5
Penalties/Yards	7/40	8/75
Fumbles/Lost	1/1	2/2
Possession Time	28:11	31:49



#### **WEEK 15**



68,021 ■ EverBank Stadium ■ Dec 17, 2023

SCORING DRIVES

Baltimore Ravens	3	7	0	13	_	23
Jacksonville Jaguars	0	0	7	0	_	7

TEAM	QTR	TIME	SC	ORING PLA	Υ						
Ravens	1	06:21		ucker 43 yo							
Ravens	2	01:12	I.Li	ikely 16 yd.	pass fro	m L.Ja	ickson (	J.Tuck	er kick) (	13-60, 4:30)	
Jaguars	3	07:15	J.A	gnew 65 yo	l. pass f	rom T.L	awrenc	e (B.M	cManus	kick) (5-88, 2:59)	
Ravens	4	14:58	G.E	G.Edwards 1 yd. run (J.Tucker kick) (5-58, 2:17)							
Ravens	4	08:00	J.T	ucker 26 yo	I. Field (	Goal (10	0-69, 5:3	32)			
Ravens	4	06:01	J.T	ucker 34 yo	I. Field (	Goal (4-	-3, 1:35)				
		JACKSO	INVIL	LE JAGUAI	SS						
PASSING		ATT	CP		SK/YD	TD	LG	INT	RTG	PASSING	
Trevor Lawrence		43	25	264	1/6	1	65t	0	83.9	Lamar Jackso	
TOTAL		43	25	264	1/6	1	65T	0	83.9	TOTAL	
RUSHING			ATT	YDS		AVG	1	.G	TD	RUSHING	
Trevor Lawrence			4	41		10.3	1	3	0	Lamar Jackso	
Travis Etienne Jr.			10	31		3.1		7	0	Keaton Mitche	
D'Ernest Johnson			2	5		2.5		4	0	Gus Edwards	
Tank Bigsby			1	-2		-2.0		-2	0	Justice Hill	
TOTAL			17	75		4.4	1	3	0	TOTAL	
RECEIVING			NO	YDS		AVG	[	.G	TD	RECEIVING	
Zay Jones			5	59		11.8	3	36	0	Isaiah Likely	
Calvin Ridley			5	39		7.8	1	13	0	Rashod Batem	
Evan Engram			4	28		7.0	1	11	0	Keaton Mitche	
Travis Etienne Jr.			4	28		7.0	1	13	0	Charlie Kolar	
Parker Washington	1		4	12		3.0		6	0	Odell Beckhar	
Jamal Agnew			2	70		35.0	6	5t	1	Gus Edwards	
Luke Farrell			1	28		28.0	2	28	0	Zay Flowers	
TOTAL			25	264	1	10.6	65	iΤ	1	TOTAL	
TOP DEFENSE		Т0		SOLO	AST	SC	<i>.</i> \	/DS	INT	TOP DEFENSE	

11

10

8

0.0

0.0

0.0

0.0

0.0

0.0

0.0

50RU, 55WL

							23	/
	BALTI	MORE	RAVENS					
PASSING	ATT	СР	YDS	SK/YD		LG	INT	RTG
Lamar Jackson	24	14	171	3/26	1	26	1	76.9
TOTAL	24	14	171	3/26	1	26	1	76.9
RUSHING	I	TT	YDS		AVG		_G	TD
Lamar Jackson		12	97	'	8.1		21	0
Keaton Mitchell		9	73		8.1		24	0
Gus Edwards		16	58		3.6		20	1
Justice Hill		5	23		4.6		8	0
TOTAL		42	251		6.0	2	24	1
RECEIVING	1	10	YDS		AVG	I	G	TD
Isaiah Likely		5	70		14.0	- :	26	1
Rashod Bateman		3	39		13.0		18	0
Keaton Mitchell		2	15		7.5		15	0
Charlie Kolar		1	15		15.0		15	0
Odell Beckham Jr.		1	14		14.0		14	0
Gus Edwards		1	11		11.0		11	0
Zay Flowers		1	7		7.0		7	0
TOTAL		14	171		12.2	2	26	1
TOP DEFENSE	T01		S0L0	AST	SC	(	YDS	INT
Kyle Hamilton	7	1	6	1	0.0	)	0.0	0
Roquan Smith	7		4	3	0.0		0.0	0
Marcus Williams	5	5	4	1	0.0	)	0.0	0
FIELD GOALS		FGM/F			CENT			SULTS
Justin Tucker			3-3		100.0		43G, 2	6G, 34G
TOTAL			3-3	1	100.0			

Team Statistics	Ravens	Jaguars
First Downs	25	16
3rd-Down Eff. (Made/Att/Pct)	5/12/42%	3/13/23%
4th-Down Eff. (Made/Att/Pct)	1/1/100%	2/3/67%
Total Net Yards	396	333
Total Plays	69	61
Yards Per Play	5.7	5.5
Rushes/Net Yards	42/251	17/75
Net Passing	145	258
Pass Attempts/Completions	24/14	43/25
Had Intercepted	1	0
Sacked/Yards Lost	3/26	1/6
Punts/Average	3/43.0	3/49.3
Penalties/Yards	6/54	6/47
Fumbles/Lost	0/0	2/2
Possession Time	34:19	25:41

Andrew Wingard

Foyesade Oluokun

Brandon McManus TOTAL

Devin Lloyd

FIELD GOALS



#### **WEEK 16**

62,547 ■ Raymond James Stadium ■ Dec 24, 2023



Jacksonville Jaguars ...... 0 0 6 6 - 12 Tampa Bay Buccaneers ...... 3 17 10 0 - 30

SCORING DRIVES							
TEAM	QTR	TIME	SCORING PLAY	JAX	ТВ		
Buccaneers	1	07:22	C.McLaughlin 24 yd. Field Goal (14-69, 7:38)	0	3		
Buccaneers	2	12:53	M.Evans 3 yd. pass from B.Mayfield (C.McLaughlin kick) (11-56, 6:07)	0	10		
Buccaneers	2	02:27	C.McLaughlin 31 yd. Field Goal (9-45, 3:53)	0	13		
Buccaneers	2	00:45	M.Evans 22 yd. pass from B.Mayfield (C.McLaughlin kick) (7-65, 0:49)	0	20		
Buccaneers	3	11:30	R.White 2 yd. run (C.McLaughlin kick) (5-37, 2:03)	0	27		
Buccaneers	3	03:49	C.McLaughlin 51 yd. Field Goal (10-27, 5:32)	0	30		
Jaguars	3	00:50	C.Ridley 18 yd. pass from T.Lawrence (pass failed) (10-75, 2:59)	6	30		
Jaguars	4	04:36	C.Ridley 1 yd. pass from C.Beathard (pass failed) (5-51, 1:09)	12	30		

JACKSONVILLE JAGUARS								
PASSING	ATT	СР	YDS	SK/YD	TD	LG	INT	RTG
Trevor Lawrence	29	17	211	3/28	1	25	2	64.0
C.J. Beathard	15	11	94	1/9	1	15	0	111.5
TOTAL	44	28	305	4/37	2	25	2	80.2

RUSHING	ATT	YDS	AVG	LG	TD
Trevor Lawrence	4	29	7.3	15	0
Travis Etienne Jr.	6	12	2.0	4	0
C.J. Beathard	1	6	6.0	6	0
D'Ernest Johnson	1	2	2.0	2	0
Calvin Ridley	1	-12	-12.0	-12	0
TOTAL	13	37	2.8	15	0

RECEIVING	NO	YDS	AVG	LG	TD
Evan Engram	10	95	9.5	14	0
Calvin Ridley	6	90	15.0	25	2
Elijah Cooks	3	38	12.7	23	0
Tim Jones	3	32	10.7	15	0
Travis Etienne Jr.	3	19	6.3	11	0
Parker Washington	2	19	9.5	13	0
Jamal Agnew	1	12	12.0	12	0
TOTAL	28	305	10.9	25	2

TOP DEFENSE	TOT	SOLO	AST	SCK	YDS	INT
Foyesade Oluokun	12	7	5	0.0	0.0	0
Rayshawn Jenkins	7	3	4	0.0	0.0	0
Tyson Campbell	6	4	2	0.0	0.0	0

FIELD GOALS	FGM/FGA	PERCENT	RESULTS
Brandon McManus	0-1	0.0	52WR
TOTAL	∩-1	0.0	

TAMPA BAY BUCCANEERS								
PASSING	ATT	СР	YDS	SK/YD	TD	LG	INT	RTG
Baker Mayfield	35	26	283	2/18	2	25	0	116.7
TOTAL	35	26	283	2/18	2	25	0	116.7

RUSHING	ATT	YDS	AVG	LG	TD
Rachaad White	20	39	2.0	11	1
Chase Edmonds	10	25	2.5	6	0
Baker Mayfield	5	5	1.0	7	0
Chris Godwin	1	1	1.0	1	0
TOTAL	36	70	1.9	11	1

RECEIVING	N0	YDS	AVG	LG	TD
Mike Evans	7	86	12.3	22t	2
Chris Godwin	6	78	13.0	22	0
Rachaad White	6	38	6.3	16	0
Trey Palmer	4	42	10.5	18	0
Payne Durham	1	25	25.0	25	0
David Moore	1	7	7.0	7	0
Cade Otton	1	7	7.0	7	0
TOTAL	26	283	10.9	25	2

TOP DEFENSE	TOT	S0L0	AST	SCK	YDS	INT
Lavonte David	8	8	0	1.0	8.0	0
Christian Izien	6	4	2	0.0	0.0	0
Yava Diaby	5	4	1	1.5	15.0	0

FIELD GOALS	FGM/FGA	PERCENT	RESULTS
Chase McLaughlin	3-3	100.0	24G, 31G, 51G
TOTAL	3-3	100.0	

Team Statistics	Jaguars	Buccaneers
First Downs	23	22
3rd-Down Eff. (Made/Att/Pct)	3/9/33%	10/19/53%
4th-Down Eff. (Made/Att/Pct)	1/3/33%	1/2/50%
Total Net Yards	305	335
Total Plays	61	73
Yards Per Play	5.0	4.6
Rushes/Net Yards	13/37	36/70
Net Passing	268	265
Pass Attempts/Completions	44/28	35/26
Had Intercepted	2	0
Sacked/Yards Lost	4/37	2/18
Punts/Average	1/65.0	2/50.5
Penalties/Yards	2/20	6/44
Fumbles/Lost	3/2	0/0
Possession Time	22:53	37:07



#### **WEEK 17**

67,215 ■ EverBank Stadium ■ Dec 31, 2023



									0000	INO PRIVEO								
									SCUR	ING DRIVES								
TEAM	QTR	TII	ΜE	SCORI	NG PLAY											CA	R	JAX
Jaguars	1	08:	36	B.McM	anus 35 y	d. Fie	ld Goal	(13-43	, 6:24)							0		3
Jaguars	2	07:	18	B.McM	anus 26 y	d. Fie	ld Goal	(12-54	5:47)							0		6
Jaguars	2	02:	45	B.McM	anus 24 y	d. Fie	ld Goal	(6-54,	1:50)							0		9
Jaguars	3	11:	56	T.Etien	ne 62 yd.	run (I	B.McMa	nus ki	k) (2-66	, 0:51)						0		16
Jaguars	3	03:	00	B.McM	anus 34 y	d. Fie	ld Goal	(12-67	7:24)							0		19
Jaguars	4	03:	26	T.Etien	ne 1 yd. i	un (B.	.McMar	us kick	() (4-15,	2:08)						0		26
		JACKSO	NVILLI	E JAGUA	RS						CARO	LINA P	ANTHER	S				
PASSING		ATT	СР	YDS	SK/YD	TD	LG	INT	RTG	PASSING	ATT	СР	YDS	SK/YD	TD	LG	INT	RTG
C.J. Beathard		24	17	178	3/16	0	48	0	92.0	Bryce Young	32	19	112	6/45	0	18	1	53.1
TOTAL		24	17	178	3/16	0	48	0	92.0	TOTAL	32	19	112	6/45	0	18	1	53.1
RUSHING		/	ATT	YDS	Δ	VG		LG	TD	RUSHING		ATT	YD:	S	AVG	L	G	TD
Travis Etienne Jr.			16	102		6.4		2t	2	Chuba Hubbard		11	4		4.1		7	0
Tank Bigsby			10	32		3.2		12	0	Miles Sanders		2	1		5.0		7	0

RUSHING	AIT	YDS	AVG	LG	Ш	RUSHING	AII	YDS	AVG	LG	Ш
Travis Etienne Jr.	16	102	6.4	62t	2	Chuba Hubbard	11	45	4.1	7	0
Tank Bigsby	10	32	3.2	12	0	Miles Sanders	2	10	5.0	7	(
C.J. Beathard	3	24	8.0	19	0	Bryce Young	1	2	2.0	2	(
D'Ernest Johnson	3	0	0.0	1	0	Ihmir Smith-Marsette	1	0	0.0	0	(
Matt Barkley	3	-3	-1.0	-1	0	TOTAL	15	57	3.8	7	(
TOTAL	35	155	4.4	62T	2						
RECEIVING	NO	YDS	AVG	LG	TD	RECEIVING	NO	YDS	AVG	LG	TD
	,		400								

RECEIVING	NO	YDS	AVG	LG	TD	RECEIVING	NO	YDS	AVG	LG	TD
Evan Engram	6	60	10.0	22	0	Adam Thielen	6	38	6.3	14	0
Calvin Ridley	4	39	9.8	14	0	Chuba Hubbard	4	26	6.5	8	0
Jamal Agnew	2	53	26.5	48	0	Ihmir Smith-Marsette	3	12	4.0	9	0
Travis Etienne Jr.	2	16	8.0	8	0	Miles Sanders	2	12	6.0	7	0
Luke Farrell	1	7	7.0	7	0	Jonathan Mingo	2	0	0.0	4	0
Parker Washington	1	2	2.0	2	0	DJ Chark Jr.	1	18	18.0	18	0
Brenton Strange	1	1	1.0	1	0	Tommy Tremble	1	6	6.0	6	0
TOTAL	17	178	10.5	48	0	TOTAL	19	112	5.9	18	0

TOP DEFENSE	TOT	SOLO	AST	SCK	YDS	INT	TOP DEFENSE	TOT	SOLO	AST	SCK	YDS	INT
Tyson Campbell	8	6	2	0.0	0.0	0	Brian Burns	8	5	3	1.0	7.0	0
Devin Lloyd	7	3	4	0.0	0.0	0	Derrick Brown	8	3	5	0.0	0.0	0
Travon Walker	6	6	0	2.0	14.0	0	Deion Jones	7	4	3	1.0	8.0	0

FIELD GOALS	FGM/FGA	PERCENT	RESULTS	FIELD GOALS	FGM/FGA	PERCENT	RESULTS
Brandon McManus	4-4	100.0	35G, 26G, 24G, 34G	-	No Field Goals		
TOTAL	, ,	100.0					

Team Statistics	Panthers	Jaguars
First Downs	7	16
3rd-Down Eff. (Made/Att/Pct)	1/13/8%	7/16/44%
4th-Down Eff. (Made/Att/Pct)	3/6/50%	1/1/100%
Total Net Yards	124	317
Total Plays	53	62
Yards Per Play	2.3	5.1
Rushes/Net Yards	15/57	35/155
Net Passing	67	162
Pass Attempts/Completions	32/19	24/17
Had Intercepted	1	0
Sacked/Yards Lost	6/45	3/16
Punts/Average	6/49.5	3/46.7
Penalties/Yards	3/24	1/15
Fumbles/Lost	0/0	0/0
Possession Time	24.31	33.20



# YASIR ABDULLAH 56

**POSITION: OUTSIDE LINEBACKER** HT: 6-1 WT: 240 DOB: 4-12-2000 **COLLEGE: LOUISVILLE** HOMETOWN: MIRAMAR, FLA.

ACQ: D5-'23 EXP: R



@AbYasiir



yasirabdullah\_22



• Originally drafted by Jacksonville in the fifth round (136th overall) in the 2023 Draft

### 2023 (Jaguars)

- 12/31 vs. CAR: Inactive
- 12/24 at T.B.: Inactive
- 12/17 vs. BAL: Inactive 12/10 at CLE: Inactive

- 12/4 vs. CIN: Inactive 11/26 at HOU: Inactive
- **11/19 vs. TEN:** Inactive
- 11/12 vs. S.F.: Inactive 10/29 at PIT: Inactive

- 10/19 at N.O.: Inactive 10/15 vs. IND: Inactive
- 10/8 at BUF: Recorded one quarterback hit
- 10/1 vs. ATL: Recorded one solo tackle
- 9/24 vs. HOU: Saw action on defense
- 9/17 vs. K.C.: Saw action on defense
- 9/10 at IND: Saw action in first-career NFL game

#### COLLEGE

- Finished his career at Lousiville eighth in career sacks (23.5) and second in tackles for loss (43)
- Recorded 210 total tackles (124 solo) in five seasons
   In 2022, was named first-team All-ACC... Led the conference with 9.5 sacks which ranked 15th in the nation
   Played in the East-West Shrine Game

- His father, Xavier McCray, played football at Florida
  Majored in Sports Administration
- Favorite athlete growing up was Bills OLB Von Miller

				YAS	SIR	ABD	OULLA	H'S N	FL RE	GULAF	R SEAS	ON D	EFENS	IVE	STAT	ISTIC	S										
							T/	ACKLE	S				NTERO	EPT	IONS	;		0. F	UME	3			ST			MIS	SC
DATE	TEAM	GP	GS	ΤK	S	Α	TFL	YDS	SK	YDS	QBH	NO	YDS	LG	TD	PD	FF	FR	TD	YDS	TK	S	Α	FF	FR	S	Α
2023	Jaguars	5	0	1	1	0	0	0	0.0	0.0	1	0	0	0	0	0	0	0	0	0	0	0	0	0	0	0	0
NFL TO	TALS	5	0	1	1	0	0	0	0.0	0.0	1	0	0	0	0	0	0	0	0	0	0	0	0	0	0	0	0

### 2023 GAME-BY-GAME REGULAR-SEASON STATISTICS (JAGUARS)

						T	ACKL	ES			IN	ITERC	EPTI	ONS			0. F	UMB				ST			MIS	C		
DATE	OPPONENT	P/S	TK	S	Α	SK	YDS	TFL	YDS	QBH	NO	YDS	LG	TD	PD	FF	FR	TD	YDS	TK	S	Α	FF	FR	S	Α	W/L	SCORE
09/10	at Colts	Р	0	0	0	0.0	0.0	0	0	0	0	0	0	0	0	0	0	0	0	0	0	0	0	0	0	0	W	31-21
09/17	Chiefs	Р	0	0	0	0.0	0.0	0	0	0	0	0	0	0	0	0	0	0	0	0	0	0	0	0	0	0	L	9-17
09/24	Texans	Р	0	0	0	0.0	0.0	0	0	0	0	0	0	0	0	0	0	0	0	0	0	0	0	0	0	0	L	17-37
10/01	Falcons	Р	1	1	0	0.0	0.0	0	0	0	0	0	0	0	0	0	0	0	0	0	0	0	0	0	0	0	W	23-7
10/08	at Bills	Р	0	0	0	0.0	0.0	0	0	1	0	0	0	0	0	0	0	0	0	0	0	0	0	0	0	0	W	25-20
10/15	Colts											ON IN	NACT	IVE I	LIST	Γ											W	37-20
10/19	at Saints											- 1	NAC.	TIVE													W	31-24
10/29	at Steelers											ON IN	NACT	IVE I	LIST	Γ											W	20-10
11/12	49ers											ON IN	NACT	IVE I	LIST	Γ											L	3-34
11/19	Titans											ON IN	NACT	IVE I	LIST	Γ											W	34-14
11/26	at Texans											ON IN	NACT	IVE I	LIST	Γ											W	24-21
12/04	Bengals											ON IN	NACT	IVE I	LIST	Γ											L	31-34+
12/10	at Browns											ON IN	NACT	IVE I	LIST	Γ											L	27-31
12/17	Ravens											ON IN	NACT	IVE I	LIST	Γ											L	7-23
12/24	at Buccaneers											ON IN	NACT	IVE I	LIST	Γ											L	12-30
12/31	Panthers											ON IN	NACT	IVE I	LIST	Γ											W	26-0
2023 TO	TALS	5-0	1	1	0	0.0	0.0	0	0	1	0	0	0	0	0	0	0	0	0	0	0	0	0	0	0	0	9-7	

+ - Overtime





# JAMAL AGNEW 39

**POSITION: WIDE RECEIVER** HT: 5-10 | WT: 190 | DOB: 4-3-1995 **COLLEGE: SAN DIEGO** HOMETOWN: SAN DIEGO, CALIF. ACQ: UFA (DET)-'21



@jamalagnew



@two\_6ix



### **KEY TRANSACTIONS**

Originally selected by Detroit in the fifth round (165th overall) of the 2017 Draft
 Signed by Jacksonville as an unrestricted free agent on 3/17/21

EXP: 7th YEAR

 Leads the NFL with seven return TDs (four punt returns, two kickoff returns and one field goal return) since he entered the league in 2017
 He is one of four players in NFL history to record at least one rushing TD, one receiving TD, one kick return TD and one field goal return TD during their career

### 2023 (Jaguars)

- 12/31 vs. CAR: Recorded two receptions for 53 yards and saw action on special teams... Left the game in the second quarter with a lower leg injury

  12/24 at T.B.: Posted one reception for 12 yards... Returned five kicks for 106 yards and two punts for 10 yards
- 12/17 vs. BAL: Recorded two receptions for 70 yards and a touchdown... His 65-yard reception and marked the longest reception of his career... Returned three kicks for 91 yards and one punt for 17 yards
- 11/12 vs. S.F.: Saw action at wide receiver... Returned one kick for 22 yards... Left the game in the first quarter with a shoulder injury 10/29 at PIT: Saw action at wide receiver... Returned one kick for 22 yards... Left the game in the first quarter with a shoulder injury 10/29 at PIT: Saw action at wide receiver... Returned three punts for 34 yards and a 27-yard kickoff return... His 396 total punt return yards with the Jaguars ranks eighth all-time in team history passing WR Ace Sanders (367) 10/19 at N.O.: Started at wide receiver and recorded four receptions for 36 yards... Returned one punt for nine yards

- 10/15 vs. IND: Saw action at wide receiver, kickoff returner and punt returner... Recorded a 53-yard kickoff return in the second half 10/8 at BUF: Saw action at wide receiver and punt returner 10/1 vs. ATL: Inactive (quad) 9/24 vs. HOU: Recorded four receptions for 49 yards... Posted 73 yards on three kickoff returns, reaching over 4,000 total career return yards in his career 9/17 vs. K.C.: Saw action as punt returner and wide receiver
- 9/10 at IND: Returned two punts for 58 yards, with a long of 48 yards... Recorded one 20-yard kickoff return

### 2022 (Jaguars)

- · Was named to the 2023 Pro Bowl as a Return Specialist becoming the only player in franchise history to make the Pro Bowl as a return
- Saw action in 15 regular season games and both postseason games in 2022... During the regular season he caught 23 passes for 187 yards and three touchdowns and recorded a career-high 12 rushing attempts for 86 yards... He returned 25 punts for 205 yards and 21 kicks for 547 yards... In the postseason Agnew appeared in two games recording three receptions for seven yards and one rush for two yards... He set postseason single-game franchise records after returning a combined seven kicks for 265 yards... He also returned three punts for 23
- yards
  1/14 vs. LAC: Returned four kickoffs for a single-game postseason franchise record of 134 yards with a long of 52 yards... The following
  1/14 vs. LAC: Returned four kickoffs for a single-game postseason franchise record of 134 kickoff return vards after recording 131 week (1/21) Agnew was four yards away from breaking his postseason franchise record of 134 kickoff return yards after recording 131 kickoff return yards against the Kansas City Chiefs... He now holds the Jaguars top two spots for the most postseason kickoff yards recorded in a single-game

  • 11/27 vs. BAL: Caught a season-high five passes for 37 yards and one touchdown making it the fourth time Agnew has recorded five or
- more receptions in a single-game in his career
- 10/2 at PHI: Saw action at wide receiver and on special teams... Recorded four receptions for 50 yards and a career-high two touchdowns... Returned two punts for eight yards... Posted one special teams tackle... Agnew posted multiple touchdowns for the first time in his career

# 2021 (Jaguars)

- Became the second player in NFL history (Timmy Brown, 1962) to return a field goal for a TD, return a kickoff for a TD, catch a TD and run for a TD in the same season... Agnew and RB Maurice Jones-Drew are the only players in franchise history with a rushing TD, receiving TD
- and kickoff return for a TD in the same season
  Saw action in 10 games in 2021 and caught 24 passes for 229 yards and one touchdown and recorded seven rushes for 111 yards and a touchdown... He also returned 22 kicks for 525 yards and one touchdown
  Placed on injured reserve on 11/22 with a hip injury
- 11/14 at IND: Recorded a 66-yard rushing TD, marking the longest rush by a wide receiver in franchise history with 1 minute remaining in the first quarter... His 66-yard run was also the longest run by an NFL wide receiver since 2016 (Tyreek Hill, Dec. 25, 2016)... Agnew's 66-yard rushing TD was the longest rushing TD by a Jaguars player since RB Leonard Fournette scored on a 75-yard TD against the Rams in Week 6 of the 2017 season
- 9/26 vs. ARI: Returned a missed field goal 109 yards for a TD on the final play of the second quarter and tied the record for the longest return in NFL history... Became the ninth player in NFL history with multiple 100-plus yard special teams returns in the same season and the 15th player in NFL history with two return touchdowns through the first three weeks of an NFL season... Agnew became the first player in NFL history with 100-plus yard TDs in consecutive games
   9/19 vs. DEN: Posted a career-long 102-yard kickoff return for a TD, marking his sixth career return touchdown (four punt and two kickoff)... His 102-yard return was the longest kick return in franchise history and the first kickoff return for a TD for the team since Dec. 18, 2016 against Houston

### 2020 (Lions)

- Topped 1,000 all-purpose yards in 2020 for the first time in his career
- Recorded 13 receptions for 89 yards



Fielded 28 kickoffs for 783 yards (28.0 avg)

#### 2019 (Lions)

- Returned 17 kickoffs for 454 yards (26.7 avg) including a 100-yard kickoff returned for a touchdown
  Had 19 punt returns for 175 yards and one returned for a touchdown
  Was the only player in the NFL to have a kickoff return touchdown and punt return touchdown in 2019

### 2018 (Lions)

- Played in six games, and averaged 27 yards on eight kickoff returns
   Had 12 punt returns for 57 yards

#### 2017 (Lions)

- Voted First Team All-Pro as a punt returner in his rookie season
  NFC Special Teams Player of the Week in Week 2
  Led the NFL in punt return yards (447), punt return average (15.4) and punt return touchdowns (two)
  His 88-yard punt return for a touchdown was the league's longest of the season and the longest punt return touchdown by a rookie since WR Tavon Austin raced back a 98-yard return for the Rams in 2013

- Played 44 games and recorded 148 total tackles (118 solo), 59 pass defenses, 12.5 tackles for loss, one sack and one fumble recovery
   In 2016, posted 31 tackles, 13 pass defenses and two interceptions
- In 2015, recorded 30 tackles, four interceptions and 11 pass breakups en route to being named the Torero's Defensive MVP Finished his 2014 campaign leading the nation in pass defenses for FCS players (2.1 per game) In his freshman season he started 10 of the 11 games on which he appeared and was All-Pioneer Football League Honorable Mention

- Named San Diego's Most Outstanding First Year Player.

- Attended the 2023 UK Player Tour with OLB Josh Allen, LB Devin Lloyd, and six other players from different teams around the league
   Attended the 2022 DUUUVAL draft party at Daily's Place as a player panelist
   Attended Point Loma High School (San Diego, Calif)

- He is the youngest of five children (two brothers and two sisters)
  He is one of two players to be drafted from the University of San Diego (QB Josh Johnson)
  Shares his birthday (April 3) with his mother, Arlene

			JAMA	L AGNEW'S	NFL REGUL <i>i</i>	AR SEASON I	RUSHING/R	ECEIVING	STATISTICS				
					REC	EIVING				RU	SHING		
DATE	TEAM	GP	GS	NO.	YDS.	AVG.	LG	TD	NO.	YDS.	AVG.	LG	TD
2017	Lions	13	0	2	18	9.0	12	0	2	9	4.5	5	0
2018	Lions	6	0	0	0	0.0	0	0	1	17	17.0	17	0
2019	Lions	13	0	1	-2	-2.0	-2	0	1	9	9.0	9	0
2020	Lions	14	2	13	89	6.8	20	0	6	33	5.5	11	0
2021	Jaguars	10	2	24	229	9.5	29	1	7	111	15.9	66t	1
2022	Jaguars	15	0	23	187	8.1	24	3	12	86	7.2	30	0
2023	Jaguars	11	1	14	225	16.1	65t	1	4	-2	-0.5	1	0
NFL TO	TALS	82	5	77	746	9.7	65T	5	33	263	8.0	66T	1

			JA	MAL AGNEW	'S NFL POST	SEASON RUS	SHING/REC	EIVING ST	TATISTICS				
					REC	EIVING				RU:	SHING		
DATE	TEAM	GP	GS	NO.	YDS.	AVG.	LG	TD	NO.	YDS.	AVG.	LG	TD
2022	Jaguars	2	0	3	7	2.3	3	0	1	2	2.0	2	0
NFL TO	TALS	2	0	3	7	2.3	3	0	1	2	2.0	2	0

			JAMAI	L AGNEW'S N	FL REGULAR	SEASON R	ETURN STAT	ISTICS				
			KICKOF	<b>F RETURNS</b>					<b>PUNT RETU</b>	RNS		
DATE	TEAM	RET.	YDS.	AVG.	LG	TD	NO.	FC	YDS.	AVG.	LG	TD
2017	Lions	11	196	17.8	25	0	29	16	447	15.4	88t	2
2018	Lions	8	216	27.0	45	0	12	3	57	4.8	16	0
2019	Lions	17	454	26.7	100t	1	19	13	175	9.2	64t	1
2020	Lions	28	783	28.0	71	0	14	14	178	12.7	74t	1
2021	Jaguars	22	525	23.9	102t	1	11	21	74	6.7	14	0
2022	Jaguars	21	547	26.0	54	0	25	12	205	8.2	22	0
2023	Jaguars	15	391	26.1	53	0	14	9	144	10.3	48	0
NFL TO	TALS	122	3,112	25.5	102T	2	124	88	1,280	10.3	88T	4

			JAM	AL AGNEW'S	NFL POSTS	EASON RET	TURN STATIS	TICS				
			KICKOFF	RETURNS					PUNT RETU	RNS		
DATE	TEAM	RET.	YDS.	AVG.	LG	TD	NO.	FC	YDS.	AVG.	LG	TD
2022	Jaguars	7	265	37.9	63	0	3	2	23	7.7	9	0
NFL TO	TALS	7	265	37.9	63	0	3	2	23	7.7	9	0

### SINGLE-GAME HIGHS: RUSHING/RECEIVING

Rush Attempts 3 vs. Dallas Cowboys, Dec 18, 2022 Longest Kickoff Return 102t vs. Denver Broncos, Sep 19, 2021 3 at Indianapolis Colts, Nov 14, 2021 100t at Philadelphia Eagles, Sep 22, 2019 79 at Indianapolis Colts, Nov 14, 2021 Rushing Yards **Kickoff Return TDs** 1 vs. Denver Broncos, Sep 19, 2021 52 vs. Dallas Cowboys, Dec 18, 2022 1 at Philadelphia Eagles, Sep 22, 2019 Longest Runs 66t at Indianapolis Colts, Nov 14, 2021 **Fair Catches** 6 at Chicago Bears, Nov 10, 2019 30 vs. Dallas Cowboys, Dec 18, 2022 4 at Cincinnati Bengals, Dec 24, 2017 Rushing TDs 1 at Indianapolis Colts, Nov 14, 2021 **Punt Return Yards** 106 at New Orleans Saints, Oct 15, 2017 6 at Seattle Seahawks, Oct 31, 2021 Receptions 101 at New York Giants, Sep 18, 2017 6 vs. Tennessee Titans, Oct 10, 2021 **Longest Punt Return** 88t at New York Giants, Sep 18, 2017 Receiving Yards 78 vs. Miami Dolphins, Oct 17, 2021 74t vs. Tampa Bay Buccaneers, Dec 26, 2020 70 vs. Baltimore Ravens, Dec 17, 2023 ...1 more at 74. 15.6 vs. Miami Dolphins, Oct 17, 2021 **Punt Returns** 5 at Arizona Cardinals, Sep 08, 2019 Receiving Average 12.5 at Philadelphia Eagles, Oct 02, 2022 5 vs. Minnesota Vikings, Dec 23, 2018 Longest Receptions 65t vs. Baltimore Ravens, Dec 17, 2023 **Punt Return TDs** 1 vs. Tampa Bay Buccaneers, Dec 26, 2020 48 vs. Carolina Panthers, Dec 31, 2023 1 at Denver Broncos, Dec 22, 2019 ...2 more at 1. Receiving TDs 2 at Philadelphia Eagles, Oct 02, 2022 1 vs. Baltimore Ravens, Dec 17, 2023 **Punt Return Average** 33.7 at New York Giants, Sep 18, 2017 ...2 more at 1. 26.5 at New Orleans Saints, Oct 15, 2017 Kickoff Return Average 31.3 vs. Tennessee Titans, Jan 07, 2023 All-Purpose Yards 210 at Indianapolis Colts, Nov 14, 2021 178 vs. Baltimore Ravens, Dec 17, 2023 30.3 vs. Baltimore Ravens, Dec 17, 2023 Kickoff Returns 5 at Tampa Bay Buccaneers, Dec 24, 2023 **Special Teams Tackles** 2 vs. Tampa Bay Buccaneers, Dec 26, 2020 5 at Indianapolis Colts, Nov 14, 2021 2 at Green Bay Packers, Oct 14, 2019 ...1 more at 5. ...1 more at 2. **Kickoff Return Yards** 144 at San Francisco 49ers, Sep 16, 2018 **Most TDs** 2 at Philadelphia Eagles, Oct 02, 2022 125 vs. Tennessee Titans, Jan 07, 2023 1 vs. Baltimore Ravens, Dec 17, 2023 ...10 more at 1. Miscellaneous Tackles 2 vs. Houston Texans, Sep 24, 2023 1 vs. Kansas City Chiefs, Sep 17, 2023 ...1 more at 1.

#### SINGLE-GAME HIGHS - POSTSEASON: RUSHING/RECEIVING

Longest Runs 2 at Kansas City Chiefs, Jan 21, 2023 Longest Kickoff Return 63 at Kansas City Chiefs, Jan 21, 2023 Receptions 2 at Kansas City Chiefs, Jan 21, 2023 52 vs. Los Angeles Chargers, Jan 14, 2023 1 vs. Los Angeles Chargers, Jan 14, 2023 Fair Catches 1 at Kansas City Chiefs, Jan 21, 2023 5 at Kansas City Chiefs, Jan 21, 2023 1 vs. Los Angeles Chargers, Jan 14, 2023 Receiving Yards 2 vs. Los Angeles Chargers, Jan 14, 2023 **Punt Return Yards** 23 at Kansas City Chiefs, Jan 21, 2023 3 at Kansas City Chiefs, Jan 21, 2023 9 at Kansas City Chiefs, Jan 21, 2023 Longest Receptions **Longest Punt Return** 2 at Kansas City Chiefs, Jan 21, 2023 9 at Kansas City Chiefs, Jan 21, 2023 3 at Kansas City Chiefs, Jan 21, 2023 ...1 more at 2. **Punt Returns** 161 at Kansas City Chiefs, Jan 21, 2023 7.7 at Kansas City Chiefs, Jan 21, 2023 All-Purpose Yards **Punt Return Average** 136 vs. Los Angeles Chargers, Jan 14, 2023 Kickoff Return Average 43.7 at Kansas City Chiefs, Jan 21, 2023 4 vs. Los Angeles Chargers, Jan 14, 2023 **Kickoff Returns** 33.5 vs. Los Angeles Chargers, Jan 14, 2023 3 at Kansas City Chiefs, Jan 21, 2023

#### 2023 GAME-BY-GAME REGULAR-SEASON STATISTICS (JAGUARS)

			_	OZO UNITE	DI OMPLI	LUULAIN UI	LACON OI	AIIOIIOO V						
				REC	EIVING				RU:	SHING				
DATE	OPPONENT	P/S	NO.	YDS.	AVG.	LG	TD	NO.	YDS.	AVG.	LG	TD	W/L	SCORE
09/10	at Colts	Р	0	0	0.0	0	0	2	-2	-1.0	0	0	W	31-21
09/17	Chiefs	P	1	5	5.0	5	0	0	0	0.0	0	0	L	9-17
09/24	Texans	Р	4	49	12.3	14	0	0	0	0.0	0	0	L	17-37
10/01	Falcons					ON	INACTIVE	E LIST					W	23-7
10/08	at Bills	P	0	0	0.0	0	0	1	1	1.0	1	0	W	25-20
10/15	Colts	Р	0	0	0.0	0	0	0	0	0.0	0	0	W	37-20
10/19	at Saints	S	4	36	9.0	14	0	1	-1	-1.0	-1	0	W	31-24
10/29	at Steelers	P	0	0	0.0	0	0	0	0	0.0	0	0	W	20-10
11/12	49ers	Р	0	0	0.0	0	0	0	0	0.0	0	0	L	3-34
11/19	Titans					INJ	URED RES	SERVE					W	34-14
11/26	at Texans					INJ	URED RES	SERVE					W	24-21
12/04	Bengals					INJ	URED RES	SERVE					L	31-34+
12/10	at Browns					INJ	URED RES	SERVE					L	27-31
12/17	Ravens	Р	2	70	35.0	65t	1	0	0	0.0	0	0	L	7-23
12/24	at Buccaneers	P	1	12	12.0	12	0	0	0	0.0	0	0	L	12-30
12/31	Panthers	Р	2	53	26.5	48	0	0	0	0.0	0	0	W	26-0
2023 TO	OTALS	11-1	14	225	16.1	65T	1	4	-2	-0.5	1	0	9-7	

+ - Overtime

**Kickoff Return Yards** 



134 vs. Los Angeles Chargers, Jan 14, 2023 131 at Kansas City Chiefs, Jan 21, 2023

# 2022 GAME-BY-GAME REGULAR-SEASON STATISTICS (JAGUARS)

				REC	EIVING				RU:	SHING				
DATE	OPPONENT	P/S	NO.	YDS.	AVG.	LG	TD	NO.	YDS.	AVG.	LG	TD	W/L	SCORE
09/11	at Commanders	Р	1	6	6.0	6	0	1	6	6.0	6	0	L	22-28
09/18	Colts	Р	0	0	0.0	0	0	2	1	0.5	2	0	W	24-0
09/25	at Chargers	Р	1	17	17.0	17	0	0	0	0.0	0	0	W	38-10
10/02	at Eagles	Р	4	50	12.5	24	2	0	0	0.0	0	0	L	21-29
10/09	Texans	Р	0	0	0.0	0	0	1	3	3.0	3	0	L	6-13
10/16	at Colts	Р	1	5	5.0	5	0	1	19	19.0	19	0	L	27-34
10/23	Giants						INACTIV	/E					L	17-23
10/30	Broncos						INACTIV	/E					L	17-21
11/06	Raiders	Р	0	0	0.0	0	0	0	0	0.0	0	0	W	27-20
11/13	at Chiefs	Р	3	4	1.3	6	0	0	0	0.0	0	0	L	17-27
11/27	Ravens	Р	5	37	7.4	17	1	0	0	0.0	0	0	W	28-27
12/04	at Lions	Р	0	0	0.0	0	0	1	3	3.0	3	0	L	14-40
12/11	at Titans	Р	3	36	12.0	16	0	1	8	8.0	8	0	W	36-22
12/18	Cowboys	P	2	12	6.0	7	0	3	52	17.3	30	0	W	40-34+
12/22	at Jets	Р	1	8	8.0	8	0	0	0	0.0	0	0	W	19-3
01/01	at Texans	Р	1	4	4.0	4	0	2	-6	-3.0	0	0	W	31-3
01/07	Titans	Р	1	8	8.0	8	0	0	0	0.0	0	0	W	20-16
2022 TO	DTALS	15-0	23	187	8.1	24	3	12	86	7.2	30	0	9-8	

<sup>+ -</sup> Overtime

# 2022 GAME-BY-GAME POSTSEASON STATISTICS (JAGUARS)

				RECI	EIVING				RU!	SHING				
DATE	OPPONENT	P/S	NO.	YDS.	AVG.	LG	TD	NO.	YDS.	AVG.	LG	TD	W/L	SCORE
01/14	Chargers	Р	1	2	2.0	2	0	0	0	0.0	0	0	W	31-30
01/21	at Chiefs	Р	2	5	2.5	3	0	1	2	2.0	2	0	L	20-27
2022 T	OTALS	2-0	3	7	2.3	3	0	1	2	2.0	2	0	1-1	



# JOSH ALLEN 41

**POSITION: OUTSIDE LINEBACKER** HT: 6-5 WT: 255 DOB: 7-13-1997 **COLLEGE: KENTUCKY** HOMETOWN: MONTCLAIR, N.J. ACQ: D1-'19 EXP: 5th YEAR



@JoshAllen41



joshallen\_41



### **KEY TRANSACTIONS**

• Originally drafted by Jacksonville in the first round (7th overall) in the 2019 draft

### 2023 (Jaguars)

- 12/31 vs. CAR: Started at outside linebacker and posted six total tackles (five solo), four passes defensed and 3.0 sacks... His 16.5 sacks this season broke the single-season franchise record... Marks the third time recording at least 3.0 sacks in a single game, the most in franchise history... He is the second player since 1982 to record four games with at least 2.5 sacks within a season, joining Pro Football Hall of Famer Lawrence Taylor (four games in 1986)

  12/24 at T.B.: Started at outside linebacker and recorded one solo tackle and one quarterback hit... Saw action on special teams

  12/17 vs. BAL: Started at outside linebacker and posted four total tackles (two solo) and two quarterback hits... Saw action on special
- teams
  12/10 at CLE: Started at outside linebacker and recorded five solo tackles and two tackles for loss... Saw action on special teams

  12/10 at CLE: Started at outside linebacker and recorded five solo tackles and two tackles for loss... Saw action on special teams
- 12/4 vs. CIN: Started at outside linebacker and posted seven total tackles (three solo), two quarterback hits, 1.5 sacks and one interception... He is one of two Jaguars in franchise history to acheive 13.0 or more sacks in a single-season... His 13.5 sacks are currently tied for third in the NFL through 13 weeks... Saw action on special teams
- 11/26 at HOU: Started at outside linebacker and recorded five total tackles (four solo), four quarterback hits, 2.5 sacks and two tackles for loss... Surpassed DL Yannick Ngakoue for second place in franchise history with 39.5 sacks... His 12.0 sacks sets a single-season career high... Earned AFC Defensive Player of the Week honors
- 11/19 vs. TEN: Started at outside linebacker and posted three total tackles and a 0.5 sack... Saw action on special teams
- 11/12 vs. S.F.: Started at outside linebacker and recorded three total tackles (two solo) and one quarterback hit... Saw action on special
- 10/29 at PIT: Started at outside linebacker and posted five total tackles (three solo) and 2.0 sacks for a 15-yard loss... His 9.0 sacks are the second-most sacks through Week 8 in franchise history and is currently tied for second in the AFC... Saw action on special teams 10/19 at N.O.: Started at outside linebacker and recorded two total tackles (one solo) with three quarterback hits... Saw action on special
- 10/15 vs. IND: Started at outside linebacker... Posted four total tackles (three solo), two quarterback hits, one forced fumble and 1.0 sack for six yards... Has recorded the second-most sacks through Week 6 in franchise history... Surpassed Joel Smeenge for third-most career sacks in franchise history with 34.5 sacks
- 10/8 at BUF: Started at outside linebacker... Recorded one solo tackle and saw action on special teams 10/1 vs. ATL: Started at outside linebacker... Recorded 3.0 sacks for the second time this season... Posted one forced fumble... Set the record for most sacks by a Jaguars player in the first four games of a season in franchise history 9/24 vs. HOU: Started at outside linebacker... Recorded two tackles and three quarterback hits 9/17 vs. K.C.: Started at outside linebacker... Posted one tackle and one quarterback hit... Briefly left the game with a shoulder injury

- 9/10 at IND: Posted 3.0 sacks recording the second most single-game sacks by a Jaguars player in Week 1... Set a single-game career high in sacks with 3.0... Recorded 10 total tackles (eight solo)

#### 2022 (Jaguars)

- Voted a team captain for the 2022 season
- Voted a team captain for the 2022 season
  Started all 17 regular season games and both postseason games... In the regular season he posted 58 tackles (36 solo), 11 tackles for loss, 7.0 sacks, four forced fumbles, two fumble recoveries, one leading to a 38-yard return for a touchdown... In the postseason, he started both games and posted 11 tackles (four solo), 1.0 sack, and one tackle for loss

  1/7 vs. TEN: Started at outside linebacker and posted six tackles (four solo), including one tackle for loss, 1.0 sack, two QB hits, one forced fumble, and one fumble recovery that was returned 38 yards for his first career touchdown... His 38-yard touchdown return was the Jaguars longest fumble recovery for a touchdown since LB Telvin Smith returned a fumble for a 50-yard touchdown against the Steelers in the Divisional Round on 1/14/2018

  9/25 at LAC: Recorded a career-high eight QB pressures in the game, according to NextGen Stats, bringing his season total to 15
- 9/15 at LAC: Recorded a career-high eight QB pressures in the game, according to NextGen Stats, bringing his season total to 15
  9/18 vs. IND: Recorded 2.0 sacks, marking his second consecutive home game with at least 2.0 sacks... Allen forced a fumble for the second consecutive week, joining DE Yannick Ngakoue and DE Andre Branch as the only players to record two forced fumbles through the first two weeks of a season

### 2021 (Jaguars)

- Voted a team captain for the 2021 season
  1/9 vs. IND: Sacked QB Carson Wentz twice in the first half, marking the fourth multi-sack game of his career... Finished the game with four total tackles (three solo), including 2.0 sacks
  11/7 vs. BUF: Finished the game with a career-high eight tackles, including two tackles for loss and 1.0 sack... Allen also recorded the first INT of his career, becoming the second defensive lineman in franchise history to post at least 1.0 sack, one INT and one fumble recovery in a single game (DE Tony Brackens)... Allen is the only player in the NFL over the last three seasons (2019-21) to accomplish the feat... Allen sacked Bills QB Josh Allen, marking the first time a player sacked a QB with the same first and last name in NFL history
  9/12 at HOU: Started at outside linebacker and recorded five total tackles, including 1.0 sack, and two QB hits... With his sack, Allen joined DE Yannick Ngakoue and DE Tony Brackens as the only players in franchise history to tally at least 14.0 sacks in their first 25 career
- DE Yannick Ngakoue and DE Tony Brackens as the only players in franchise history to tally at least 14.0 sacks in their first 25 career games

#### 2020 (Jaguars)

- Saw action in eight games, making seven starts
   Tallied 13 tackles (seven solo), 2.5 sacks, two tackles for loss and one pass defensed



Named team captain as voted on by his teammates

Placed on injured reserve on Nov. 24 with a knee injury 9/24 vs. MIA: Started at defensive end and tallied two solo tackles, including his first sack of the season

• 11/8 vs. HOU: Started at defensive end and made four tackles, including a half-sack

#### 2019 (Jaguars)

Appeared in all 16 games, making four starts, during his rookie campaign
Became the seventh player in franchise history to compile double-digit sacks in a season
Amassed 44 tackles (31 solo), 11 tackles for loss, 10.5 sacks and two forced fumbles
Finished the year second on the team with 11 tackles for loss... His 10.5 sacks recorded in 2019 led all NFL rookies and were the most by a rookie in franchise history

One of five NFL players over the last 10 seasons to post at least 10.0 sacks and multiple forced fumbles in their rookie seasons Became the first rookie in Jaguars history to make the Pro Bowl 10/13 vs. N.O.: Notched two tackles and 1.0 sack, becoming the third player in franchise history to post at least 4.0 sacks through six career games, joining DE Yannick Ngakoue and former DT John Henderson

10/27 vs. NYJ: Saw action at DE, amassing 2.0 sacks, one tackle for loss and a forced fumble... Became the first Jaguars rookie since DE Yannick Ngakoue in 2016 to post at least 1.0 sack in four straight games
 12/15 at OAK: Saw action at DE and tallied three tackles (two solo), including 1.0 sack, his 10th of the season

#### COLLEGE

Did not miss a game during his four-year career with the Wildcats, playing in all 51 games with 35 starts
 Career totals include 220 tackles, 31.5 sacks, 11 forced fumbles, eight passes defensed and two fumble recoveries
 Named SEC Defensive Player of the Year, earned consensus First Team All American honors and was honored with the Bronco Nagurski

Award, presented to the nation's top defensive player, as a senior in 2018

Allen's 17.0 sacks in 2018 were the most by an SEC player in a single season since the NCAA started official sack records in 2000, finishing the season ranked second nationally in sacks (17.0), fourth in forced fumbles (five) and sixth in tackles for loss (21.5)

#### PERSONA

He and his wife, Kaitlyn, have two sons, Wesley and Julian, and one daughter, Vanessa
 Son of Kim Allen and Robert Allen

Josh's sister, Myisha Hines-Allen, played collegiate basketball at Louisville and is currently a forward for the Washington Mystics, the 2019 WNBA champions
Uncle, Gregory Hines, played college basketball at Hampton and went on to a 12-year pro career

- Majored in communications
  Attended the 2023 UK Player Tour with WR Jamal Agnew, LB Devin Lloyd, and six other players from different teams around the league In June of 2022, traveled to England to participate in An Evening With Jaguars Stars as a player panelist with Jaguars' fans in London and
- Manchester

				ال	ISH A	1111	N'S N	FL RE	GULAR	SEASO	N DEF	ENSI	VE ST	ATIS	III)												
							ΤA	CKLE	S			ΙΝ	ITERC	EPT	ONS	S		0. F	UME	3			ST			MIS	SC
DATE	TEAM	GP	GS	TK	S	Α	TFL	YDS	SK	YDS	QBH	NO	YDS	LG	TD	PD	井	FR	TD	YDS	ΤK	S	Α	FF	FR	S	Α
2019	Jaguars	16	4	44	31	13	11	77	10.5	74.0	23	0	0	0	0	0	2	0	0	0	0	0	0	0	0	0	0
2020	Jaguars	8	7	13	7	6	2	9	2.5	7.0	11	0	0	0	0	1	0	0	0	0	0	0	0	0	0	0	0
2021	Jaguars	16	15	71	46	25	12	81	7.5	70.0	14	1	11	11	0	4	1	1	0	0	0	0	0	0	0	0	0
2022	Jaguars	17	17	58	36	22	11	46	7.0	45.0	22	0	0	0	0	2	4	2	1	38	0	0	0	0	0	0	0
2023	Jaguars	16	16	61	41	20	16	103	16.5	120.5	31	1	8	8	0	1	2	0	0	0	0	0	0	0	0	0	0
NFL TO	TALS	73	59	247	161	86	52	316	44.0	316.5	101	2	19	11	0	8	9	3	1	38	0	0	0	0	0	0	0

				ال	ΙŊ¦	ALLE	N'S N	t PU		18UN L	EHA	SIVE	STAT	BIII	:5											
	TACKLES INTERCEPTIONS O. FUMB ST MISC  DATE TEAM GP GS TK S A TFL YDS SK YDS QBH NO YDS LG TD PD FF FR TD YDS TK S A FF FR S A																									
DATE TEAM	GP	GS	TK	S	A	TFL	YDS	SK	YDS	QBH	NO	YDS	LG	TD	PD	FF	FR	TD	YDS	TK	S	Α	FF	FR	S	Α
2022 Jaguars	2	2	11	4	7	1	6	1.0	6.0	4	0	0	0	0	0	0	0	0	0	0	0	0	0	0	0	0
NFL TOTALS	2	2	11	4	7	1	6	1.0	6.0	4	0	0	0	0	0	0	0	0	0	0	0	0	0	0	0	0

# SINGLE-GAME HIGHS: DEFENSIVE

Total Tackles	10 at Indianapolis Colts, Sep 10, 2023	Fumble Recoveries	1 vs. Tennessee Titans, Jan 07, 2023
	10 vs. San Francisco 49ers, Nov 21, 2021		1 at Tennessee Titans, Dec 11, 2022
Solo Tackles	8 vs. Buffalo Bills, Nov 07, 2021		1 more at 1.
	7 at Indianapolis Colts, Sep 10, 2023	Tackles For Loss	4 at Seattle Seahawks, Oct 31, 2021
Sacks	3.0 vs. Carolina Panthers, Dec 31, 2023		3 vs. Carolina Panthers, Dec 31, 2023
	3.0 vs. Atlanta Falcons, Oct 01, 2023		1 more at 3.
	1 more at 3.0.	Interceptions	1 vs. Cincinnati Bengals, Dec 04, 2023
Passes Defensed	1 vs. Cincinnati Bengals, Dec 04, 2023		1 vs. Buffalo Bills, Nov 07, 2021
	1 at Detroit Lions, Dec 04, 2022	Interception Return Yards	11 vs. Buffalo Bills, Nov 07, 2021
	6 more at 1.	-	8 vs. Cincinnati Bengals, Dec 04, 2023
Forced Fumbles	1 vs. Indianapolis Colts, Oct 15, 2023	Longest Opp Fumble Return	1 at Tennessee Titans, Dec 11, 2022
	1 vs. Atlanta Falcons, Oct 01, 2023		

...7 more at 1.

### SINGLE-GAME HIGHS - POSTSEASON: DEFENSIVE

Total Tackles	8 vs. Los Angeles Chargers, Jan 14, 2023	Sacks	1.0 vs. Los Angeles Chargers, Jan 14, 2023
	3 at Kansas City Chiefs, Jan 21, 2023	Tackles For Loss	1 vs. Los Angeles Chargers, Jan 14, 2023
Solo Tackles	3 vs. Los Angeles Chargers, Jan 14, 2023		



# 2023 GAME-BY-GAME REGULAR-SEASON STATISTICS (JAGUARS)

						TA	CKLES	;			IN	TERC	ΕPΤ	ONS	;		0. F	JMB			S			MIS	SC		
DATE	OPPONENT	P/S	TK	S	Α	SK	YDS	TFL	YDS	QBH	ИО	YDS	LG	TD	PD	FF	FR	TD	YDS	TK	S A	FF	FR	S	Α	W/L	SCORE
09/10	at Colts	S	10	7	3	3.0	3.0	3	6	2	0	0	0	0	0	0	0	0	0	0	0 0	0	0	0	0	W	31-21
09/17	Chiefs	S	1	1	0	0.0	0.0	0	0	1	0	0	0	0	0	0	0	0	0	0	0 0	0	0	0	0	L	9-17
09/24	Texans	S	2	0	2	0.0	0.0	0	0	3	0	0	0	0	0	0	0	0	0	0	0 0	0	0	0	0	L	17-37
10/01	Falcons	S	3	3	0	3.0	31.0	2	22	3	0	0	0	0	0	1	0	0	0	0	0 0	0	0	0	0	W	23-7
10/08	at Bills	S	1	1	0	0.0	0.0	0	0	0	0	0	0	0	0	0	0	0	0	0	0 0	0	0	0	0	W	25-20
10/15	Colts	S	4	3	1	1.0	6.0	1	4	2	0	0	0	0	0	1	0	0	0	0	0 0	0	0	0	0	W	37-20
10/19	at Saints	S	2	1	1	0.0	0.0	0	0	3	0	0	0	0	0	0	0	0	0	0	0 0	0	0	0	0	W	31-24
10/29	at Steelers	S	5	3	2	2.0	15.0	2	15	2	0	0	0	0	0	0	0	0	0	0	0 0	0	0	0	0	W	20-10
11/12	49ers	S	3	2	1	0.0	0.0	0	0	1	0	0	0	0	0	0	0	0	0	0	0 0	0	0	0	0	L	3-34
11/19	Titans	S	2	0	2	0.5	3.5	0	0	1	0	0	0	0	0	0	0	0	0	0	0 0	0	0	0	0	W	34-14
11/26	at Texans	S	5	4	1	2.5	31.5	2	27	4	0	0	0	0	0	0	0	0	0	0	0 0	0	0	0	0	W	24-21
12/04	Bengals	S	7	3	4	1.5	9.5	1	7	2	1	8	8	0	1	0	0	0	0	0	0 0	0	0	0	0	L	31-34+
12/10	at Browns	S	5	5	0	0.0	0.0	2	1	0	0	0	0	0	0	0	0	0	0	0	0 0	0	0	0	0	L	27-31
12/17	Ravens	S	4	2	2	0.0	0.0	0	0	2	0	0	0	0	0	0	0	0	0	0	0 0	0	0	0	0	L	7-23
12/24	at Buccaneers	S	1	1	0	0.0	0.0	0	0	1	0	0	0	0	0	0	0	0	0	0	0 0	0	0	0	0	L	12-30
12/31	Panthers	S	6	5	1	3.0	21.0	3	21	4	0	0	0	0	0	0	0	0	0	0	0 0	0	0	0	0	W	26-0
2023 TO	DTALS	16-16	61	41	20	16.5	120.5	16	103	31	1	8	8	0	1	2	0	0	0	0	0 0	0	0	0	0	9-7	

<sup>+ -</sup> Overtime

# 2022 GAME-BY-GAME REGULAR-SEASON STATISTICS (JAGUARS)

						TA	CKLES	S			ΙN	TERCE	PΤ	ONS			0. Fl	JMB				ŠΤ			MIS	C		
DATE	OPPONENT	P/S	TK	S	Α	SK	YDS	TFL	YDS	QBH	NO	YDS	LG	TD	PD	FF	FR	TD	YDS	TK	S	Α	FF	FR	S	Α	W/L	SCORE
09/11	at Commanders	S	4	3	1	0.0	0.0	2	10	1	0	0	0	0	0	1	0	0	0	0	0	0	0	0	0	0	L	22-28
09/18	Colts	S	3	2	1	2.0	11.0	1	9	2	0	0	0	0	0	1	0	0	0	0	0	0	0	0	0	0	W	24-0
09/25	at Chargers	S	1	0	1	0.0	0.0	0	0	4	0	0	0	0	1	0	0	0	0	0	0	0	0	0	0	0	W	38-10
10/02	at Eagles	S	7	3	4	1.0	10.0	1	10	2	0	0	0	0	0	0	0	0	0	0	0	0	0	0	0	0	L	21-29
10/09	Texans	S	1	1	0	0.0	0.0	1	0	0	0	0	0	0	0	0	0	0	0	0	0	0	0	0	0	0	L	6-13
10/16	at Colts	S	1	1	0	0.0	0.0	0	0	1	0	0	0	0	0	0	0	0	0	0	0	0	0	0	0	0	L	27-34
10/23	Giants	S	2	1	1	0.0	0.0	0	0	1	0	0	0	0	0	0	0	0	0	0	0	0	0	0	0	0	L	17-23
10/30	Broncos	S	2	2	0	0.0	0.0	0	0	1	0	0	0	0	0	0	0	0	0	0	0	0	0	0	0	0	L	17-21
11/06	Raiders	S	3	1	2	0.0	0.0	0	0	0	0	0	0	0	0	0	0	0	0	0	0	0	0	0	0	0	W	27-20
11/13	at Chiefs	S	7	4	3	0.0	0.0	0	0	1	0	0	0	0	0	0	0	0	0	0	0	0	0	0	0	0	L	17-27
11/27	Ravens	S	5	2	3	0.0	0.0	1	4	0	0	0	0	0	0	0	0	0	0	0	0	0	0	0	0	0	W	28-27
12/04	at Lions	S	2	2	0	0.0	0.0	0	0	0	0	0	0	0	1	0	0	0	0	0	0	0	0	0	0	0	L	14-40
12/11	at Titans	S	3	3	0	1.0	8.0	1	8	2	0	0	0	0	0	0	1	0	1	0	0	0	0	0	0	0	W	36-22
12/18	Cowboys	S	3	2	1	1.0	2.0	2	4	2	0	0	0	0	0	0	0	0	0	0	0	0	0	0	0	0	W	40-34+
12/22	at Jets	S	2	2	0	0.0	0.0	1	0	0	0	0	0	0	0	0	0	0	0	0	0	0	0	0	0	0	W	19-3
01/01	at Texans	S	6	3	3	1.0	9.0	0	0	3	0	0	0	0	0	1	0	0	0	0	0	0	0	0	0	0	W	31-3
01/07	Titans	S	6	4	2	1.0	5.0	1	1	2	0	0	0	0	0	1	1	1	37	0	0	0	0	0	0	0	W	20-16
2022 TC	TALS	17-17	58	36	22	7.0	45.0	11	46	22	0	0	0	0	2	4	2	1	38	0	0	0	0	0	0	0	9-8	

<sup>+ -</sup> Overtime

# 2022 GAME-BY-GAME POSTSEASON STATISTICS (JAGUARS)

						T	ACKL	ES			١N	ITERC	EPT	IONS	;		0. F	UMB	}		S	I			MIS	С		
DATE	OPPONENT	P/S	TK	S	Α	SK	YDS	TFL	YDS	QBH	NO	YDS	LG	TD	PD	FF	FR	TD	YDS	TK	S	۱ F	FF	R	S	Α	W/L	SCORE
01/14	Chargers	S	8	3	5	1.0	6.0	1	6	4	0	0	0	0	0	0	0	0	0	0	0	)	0	0	0	0	W	31-30
01/21	at Chiefs	S	3	1	2	0.0	0.0	0	0	0	0	0	0	0	0	0	0	0	0	0	0	)	0	0	0	0	L	20-27
2022 TO	TALS	2-2	11	4	7	1.0	6.0	1	6	4	0	0	0	0	0	0	0	0	0	0	0	) (	0	0	0	0	1-1	



# MATT BARKLEY 19

**POSITION: QUARTERBACK** HT: 6-2 WT: 234 DOB: 9-8-1990

**COLLEGE: USC** 

HOMETOWN: SANTA ANA, CALIF.

ACQ: FA-'23 EXP: 10th YEAR



### **KEY TRANSACTIONS**

- Originally a 4th-round (98th pick overall) draft choice by the Philadelphia Eagles in 2013
  Traded to the Arizona Cardinals for a conditional 7th-round draft choice on Sept. 4, 2015
  Released by Arizona on Sept. 3, 2016
  Signed to the Chicago Bears' practice squad on Sept. 5, 2016
  Activated from the Bears' practice squad on Sept. 22, 2016
  Signed as a free agent by the San Francisco 49ers on March 9, 2017
  Signed as a free agent by the Cipringati Bengals on March 17, 2018

- Signed as a free agent by the Cincinnati Bengals on March 17, 2018 Signed by the Buffalo Bills on Oct. 31, 2018

- Signed by the Buffalo Bills on Oct. 31, 2018
  Signed as a free agent by the Tennessee Titans on Aug. 5, 2021
  Released by Tennessee on Sept. 1, 2021
  Signed to the Titans' practice squad on Sept. 2, 2021
  Signed by the Carolina Panthers on Nov. 10, 2021
  Awarded off waivers to the Atlanta Falcons on Dec. 29, 2021
  Signed to the Falcons' practice squad on Jan. 6, 2022
  Re-signed by Buffalo on March 21, 2022
  Released by the Bills on Aug. 30, 2022 and signed to their practice squad the following day
  Signed to the Giants' practice squad on Oct. 31, 2023
- Signed to the Giants' practice squad on Oct. 31, 2023

#### 2023 (Jaguars)

• 12/31 vs. CAR: Saw action at quarterback

#### 2020 (Buffalo)

- 1/03 vs. MIA: Recorded six completions on 13 attempts for 164 yards and one touchodown
  12/28 at N.E.: Recorded two completions on three attempts for 11 yards
- 12/19 at N.E.: Saw action at quarterback 11/29 vs. N.E.: Saw action at quarterback
- 10/29 at TEN.: Recorded three completions on five attempts for 22 yards

#### 2019 (Buffalo)

- 12/29 vs. NYJ: Recorded 18 completions on 35 attempts for 232 yards
   9/29 VS. N.E.: Recorded nine completions on 16 attempts for 127 yards

• 11/11 at NYJ: Recorded 15 completions on 25 attempts for 232 yards and two touchdowns

#### 2016 (Chicago)

- 1/01 at NYJ: Recorded 10 completions on 14 attempts for 125 yards
   12/24 vs. WAS: Recorded 24 completions on 40 attempts 323 for two touchdowns

- 12/24 vs. WAS. Recorded 24 completions on 43 attempts 523 for two touchdowns
  12/18 vs. G.B.: Recorded 30 completions on 43 attempts for 362 yards and two touchdowns
  12/11 at DET: Recorded 20 completions on 32 attempts for 212 yards and one touchdown
  12/04 vs. S.F.: Recorded 11 completions on 18 attempts for 192 yards
  11/27 at TEN: Recorded 28 completions on 54 attempts for 316 yards and three touchdowns
  10/20 at G.B.: Recorded six completions on 15 attempts for 81 yards

#### 2014 (Philadelphia)

12/31 vs. CAR: Saw action at quarterback

### 2013 (Philadelphia)

- 11/03 at OAK: Recorded two completions on three attempts for 13 yards
- 10/27 vs. NYG: Recorded 17 completions on 26 attempts for 158 yards
   11/03 at OAK: Recorded 11 completions on 20 attempts for 129 yards

- Left USC with career records for competitions (1,001), passing yards (12,327), touchdown passes (116), 400-yard passing games (4) and 300-yard passing games (15)
  Barkley was the Pac-12's career passing leader and was the only player to throw more than 100 TDs (116) in a career
  In 2012, received the Wuerffel Trophy, which is given to the college football player who best combines exemplary community service with
- athletic and academic achievement

## PERSONAL



Barkley and his wife Brittany have 3 children
Matt and Brittany met in preschool
Finished as Mater Dei (Calif.) High School's career passing yardage leader, surpassing former NFL quarterback Todd Marinovich
Barkley was named 2007 football Gatorade National Player of the Year and 2007 Gatorade National Male Athlete of the Year, becoming the

first non-senior to win both awards
Barkley also won the 2007 Glenn Davis Award, given to the best high school football player in Southern California and the inaugural Joe
Montana Award as the nation's top high school quarterback

				MATT BAF	RKLEY'S NFI	L REGULAR	SEASON PA	SSING STA	TISTICS					
DATE	TEAM	GP	GS	ATT.	CMP.	PCT.	YDS	AVG.	TD	INT.	LG	SK	LST	RATE
2013	Eagles	3	0	49	30	61.2	300	6.1	0	4	26	3	24	44.6
2014	Eagles	1	0	1	0	0.0	0	0.0	0	0	0	0	0	39.6
2015	Cardinals	0	0	0	0	0.0	0	0.0	0	0	0	0	0	0.0
2016	Bears	7	6	216	129	59.7	1,611	7.5	8	14	37	6	43	68.3
2017	49ers	0	0	0	0	0.0	0	0.0	0	0	0	0	0	0.0
					Went fro	om San Fra	ncisco to Ar	izona.						
2017	Cardinals	0	0	0	0	0.0	0	0.0	0	0	0	0	0	0.0
2017	TOTAL	0	0	0	0	0.0	0	0.0	0	0	0	0	0	0.0
2018	Bills	1	1	25	15	60.0	232	9.3	2	0	47	1	8	117.4
2019	Bills	2	0	51	27	52.9	359	7.0	0	3	41	2	10	51.0
2020	Bills	7	0	21	11	52.4	197	9.4	1	1	56t	1	7	80.9
2021	Titans	0	0	0	0	0.0	0	0.0	0	0	0	0	0	0.0
					Went f	rom <b>Tenne</b> s	ssee to Card	olina.						
2021	Panthers	0	0	0	0	0.0	0	0.0	0	0	0	0	0	0.0
2021	TOTAL	0	0	0	0	0.0	0	0.0	0	0	0	0	0	0.0
2022	Bills	0	0	0	0	0.0	0	0.0	0	0	0	0	0	0.0
2023	Giants	0	0	0	0	0.0	0	0.0	0	0	0	0	0	0.0
TOTALS	;	21	7	363	212	58.4	2,699	7.4	11	22	56T	13	92	66.6

				MATT B	ARKLEY'S N	IFL POSTSE	ASON PAS	SING STATI	STICS					
DATE	TEAM	GP	GS	ATT.	CMP.	PCT.	YDS	AVG.	TD	INT.	LG	SK	LST	RATE
2013	Eagles	0	0	0	0	0.0	0	0.0	0	0	0	0	0	0.0
2015	Cardinals	0	0	0	0	0.0	0	0.0	0	0	0	0	0	0.0
2019	Bills	0	0	0	0	0.0	0	0.0	0	0	0	0	0	0.0
2020	Bills	0	0	0	0	0.0	0	0.0	0	0	0	0	0	0.0
2022	Bills	0	0	0	0	0.0	0	0.0	0	0	0	0	0	0.0
TOTAL:	S	0	0	0	0	0.0	0	0.0	0	0	0	0	0	0.0

		MAII BAKI	(LEY'S NFL RE	GULAR SEASON RUSHING STATISTICS		
DATE	TEAM	NO.	YDS.	AVG.	LG	TD
2013	Eagles	2	-2	-1.0	0	0
2014	Eagles	3	0	0.0	0	0
2015	Cardinals	0	0	0.0	0	0
2016	Bears	7	2	0.3	5	0
2017	49ers	0	0	0.0	0	0
			Went from 9	San Francisco to Arizona.		
2017	Cardinals	0	0	0.0	0	0
2017	TOTAL	0	0	0.0	0	0
2018	Bills	3	-2	-0.7	0	0
2019	Bills	2	-4	-2.0	0	0
2020	Bills	6	-6	-1.0	0	0
2021	Titans	0	0	0.0	0	0
			Went from	Tennessee to Carolina.		
2021	Panthers	0	0	0.0	0	0
2021	TOTAL	0	0	0.0	0	0
2022	Bills	0	0	0.0	0	0
2023	Giants	0	0	0.0	0	0
TOTALS		23	-12	-0.5	5	0

		MATT BA	RKLEY'S	S NFL POSTSEASON RUSHING STAT	TISTICS	
DATE	TEAM	NO.	YDS.	AVG.	LG	TD
2013	Eagles	0	0	0.0	0	0
2015	Cardinals	0	0	0.0	0	0
2019	Bills	0	0	0.0	0	0
2020	Bills	0	0	0.0	0	0
2022	Bills	0	0	0.0	0	0
TOTALS		0	0	0.0	0	0

			MA	ATT BAR	KLEY'S I	NFL REG	ULAR SE	ASON P	ASSIN	G/RUSI	HING S	TATIS	TICS						
								PASS	ING							RU:	SHING		
DATE	TEAM	GP	GS	ATT.	CMP.	PCT.	YDS	AVG.	TD	INT.	LG	SK	LST	RATE	NO.	YDS.	AVG.	LG	TD
2013	Eagles	3	0	49	30	61.2	300	6.1	0	4	26	3	24	44.6	2	-2	-1.0	0	0
2014	Eagles	1	0	1	0	0.0	0	0.0	0	0	0	0	0	39.6	3	0	0.0	0	0
2015	Cardinals	0	0	0	0	0.0	0	0.0	0	0	0	0	0	0.0	0	0	0.0	0	0
2016	Bears	7	6	216	129	59.7	1,611	7.5	8	14	37	6	43	68.3	7	2	0.3	5	0
2017	49ers	0	0	0	0	0.0	0	0.0	0	0	0	0	0	0.0	0	0	0.0	0	0
					1	Went fro	m San F	rancisco	to Ar	izona.									
2017	Cardinals	0	0	0	0	0.0	0	0.0	0	0	0	0	0	0.0	0	0	0.0	0	0
2017	TOTAL	0	0	0	0	0.0	0	0.0	0	0	0	0	0	0.0	0	0	0.0	0	0
2018	Bills	1	1	25	15	60.0	232	9.3	2	0	47	1	8	117.4	3	-2	-0.7	0	0
2019	Bills	2	0	51	27	52.9	359	7.0	0	3	41	2	10	51.0	2	-4	-2.0	0	0
2020	Bills	7	0	21	11	52.4	197	9.4	1	1	56t	1	7	80.9	6	-6	-1.0	0	0
2021	Titans	0	0	0	0	0.0	0	0.0	0	0	0	0	0	0.0	0	0	0.0	0	0
						Went fr	om <b>Ten</b> r	nessee t	o Caro	olina.									
2021	Panthers	0	0	0	0	0.0	0	0.0	0	0	0	0	0	0.0	0	0	0.0	0	0
2021	TOTAL	0	0	0	0	0.0	0	0.0	0	0	0	0	0	0.0	0	0	0.0	0	0
2022	Bills	0	0	0	0	0.0	0	0.0	0	0	0	0	0	0.0	0	0	0.0	0	0
2023	Giants	0	0	0	0	0.0	0	0.0	0	0	0	0	0	0.0	0	0	0.0	0	0
TOTALS	3	21	7	363	212	58.4	2,699	7.4	11	22	56T	13	92	66.6	23	-12	-0.5	5	0

				MATT B/	ARKLEY'S	S NFL PO	ISTSEA	SON PAS	SSING	/RUSHI	NG S1	ATIST	ICS						
								PASS	ING							RU:	SHING		
DATE	TEAM	GP	GS	ATT.	CMP.	PCT.	YDS	AVG.	TD	INT.	LG	SK	LST	RATE	NO.	YDS.	AVG.	LG	TD
2013	Eagles	0	0	0	0	0.0	0	0.0	0	0	0	0	0	0.0	0	0	0.0	0	0
2015	Cardinals	0	0	0	0	0.0	0	0.0	0	0	0	0	0	0.0	0	0	0.0	0	0
2019	Bills	0	0	0	0	0.0	0	0.0	0	0	0	0	0	0.0	0	0	0.0	0	0
2020	Bills	0	0	0	0	0.0	0	0.0	0	0	0	0	0	0.0	0	0	0.0	0	0
2022	Bills	0	0	0	0	0.0	0	0.0	0	0	0	0	0	0.0	0	0	0.0	0	0
TOTALS	;	0	0	0	0	0.0	0	0.0	0	0	0	0	0	0.0	0	0	0.0	0	0

# SINGLE-GAME HIGHS: QUARTERBACK

Pass Attempts	54 vs. Tennessee Titans, Nov 27, 2016	Completion Percentage	69.8 vs. Green Bay Packers, Dec 18, 2016
	43 vs. Green Bay Packers, Dec 18, 2016		65.4 vs. New York Giants, Oct 27, 2013
Pass Completions	30 vs. Green Bay Packers, Dec 18, 2016	Passer Rating	117.4 at New York Jets, Nov 11, 2018
	28 vs. Tennessee Titans, Nov 27, 2016		97.5 vs. San Francisco 49ers, Dec 04, 2016
Yards Passing	362 vs. Green Bay Packers, Dec 18, 2016	Rush Attempts	4 vs. San Francisco 49ers, Dec 04, 2016
	323 vs. Washington Redskins, Dec 24, 2016		3 at Jacksonville Jaguars, Dec 31, 2023
TD Passes	3 vs. Tennessee Titans, Nov 27, 2016		4 more at 3.
	2 at New York Jets, Nov 11, 2018	Rushing Yards	3 vs. San Francisco 49ers, Dec 04, 2016
	2 more at 2.	Longest Runs	5 vs. San Francisco 49ers, Dec 04, 2016
Long Passes	56t vs. Miami Dolphins, Jan 03, 2021		
	51 vs. Miami Dolphins, Jan 03, 2021		

# 300-YARD PASSING GAMES (3): REGULAR SEASON

DATE	TEAM	NO.	YDS.	AVG.	LG	TD
11/27/16	TITANS	28	316	11.3	23	3
12/18/16	PACKERS	30	362	12.1	34	2
12/24/16	COMMANDERS	24	323	13.5	37	2

# 2023 GAME-BY-GAME REGULAR-SEASON STATISTICS (GIANTS)

							P	ASSING							RUSHI	1G			
DATE	OPPONENT	P/S	ATT	CMP	YDS	PCT	Y/A	Y/C	TD I	NT L	G	SK/YD	RATE	ATT	YDS	LG	TD	W/L	SCORE
09/10	Cowboys							N	IOT ON A	NY TEA	١M							L	0-40
09/17	at Cardinals							N	IOT ON A	ANY TEA	١M							W	31-28
09/21	at 49ers							N	IOT ON A	ANY TEA	١M							L	12-30
10/02	Seahawks							N	IOT ON A	ANY TEA	MΑ							L	3-24
10/08	at Dolphins							N	IOT ON A	ANY TEA	١M							L	16-31
10/15	at Bills							N	IOT ON A	ANY TEA	MΑ							L	9-14
10/22	Commanders							N	IOT ON A	ANY TEA	١M							W	14-7
10/29	Jets							N	IOT ON A	ANY TEA	١M							L	10-13+
11/05	at Raiders							DID NO	T PLAY	(NON-I	NJU	IRY)						L	6-30
11/12	at Cowboys							DID NO	T PLAY	(NON-I	NJU	IRY)						L	17-49
11/19	at							DID NO	T PLAY	(NON-I	NJU	IRY)						W	31-19
	Commanders																		
11/26	Patriots							DID NO	T PLAY	(NON-I	NJU	IRY)						W	10-7
12/11	Packers							F	PRACTIC	E SQUA	۱D							W	24-22
12/17	at Saints							F	PRACTIC	E SQUA	۱D							L	6-24
12/25	at Eagles							F	PRACTIC	E SQUA	۱D							L	25-33
12/31	Rams								PRACTIC	E SQUA	۸D							L	25-26
2023 TO	DTALS	0-0	0	0	0	0.0	0.0	0.0	0	0 (	)	0/0	0.0	0	0	0	0	5-11	

<sup>+ -</sup> Overtime

# 2022 GAME-BY-GAME REGULAR-SEASON STATISTICS (BILLS)

							P/	ASSING						RUSHI	١G			
DATE	OPPONENT	P/S	ATT	СМР	YDS	PCT	Y/A	Y/C	TD I	NT LG	SK/YD	RATE	ATT	YDS	LG	ΔĮ	W/L	SCORE
09/08	at Rams							PF	RACTIC	E SQUAD	)						W	31-10
09/19	Titans							PF	RACTIC	E SQUAD	)						W	41-7
09/25	at Dolphins							PF	RACTIC	E SQUAD	)						L	19-21
10/02	at Ravens							PF	RACTIC	E SQUAD	)						W	23-20
10/09	Steelers							PF	RACTIC	E SQUAD	)						W	38-3
10/16	at Chiefs							PF	RACTIC	E SQUAD	)						W	24-20
10/30	Packers							PF	RACTIC	E SQUAD	)						W	27-17
11/06	at Jets							PF	RACTIC	E SQUAD	)						L	17-20
11/13	Vikings							PF	RACTIC	E SQUAD	)						L	30-33+
11/20	Browns							PF	RACTIO	E SQUAD	)						W	31-23
11/24	at Lions							PF	RACTIO	E SQUAD	)						W	28-25
12/01	at Patriots							PF	RACTIC	E SQUAD	)						W	24-10
12/11	Jets							PF	RACTIO	E SQUAD	)						W	20-12
12/17	Dolphins							PF	RACTIC	E SQUAD	)						W	32-29
12/24	at Bears							PF	RACTIC	E SQUAD	)						W	35-13
01/08	Patriots							PF	RACTIC	E SQUAD	)						W	35-23
2022 TC	TALS	0-0	0	0	0	0.0	0.0	0.0	0	0 0	0/0	0.0	0	0	0	0	13-3	

<sup>+ -</sup> Overtime

# 2022 GAME-BY-GAME POSTSEASON STATISTICS (BILLS)

							P/	ASSING	;						RUSHII	1G			
DATE	OPPONENT	P/S	ATT	CMP	YDS	PCT	Y/A	Y/C	TD	INT	LG	SK/YD	RATE	ATT	YDS	LG	TD	W/L	SCORE
01/15	Dolphins								PRAC1	TICE SO	QAU							W	34-31
01/22	Bengals							- 1	PRAC1	TICE SO	QAU							L	10-27
2022 TO	TALS	0-0	0	0	0	0.0	0.0	0.0	0	0	0	0/0	0.0	0	0	0	0	1-1	





# C.J. BEATHARD 3

**POSITION: QUARTERBACK** HT: 6-2 WT: 215 DOB: 11-16-1993 **COLLEGE: IOWA** HOMETOWN: FRANKLIN, TENN. ACQ: UFA (S.F.)-'21



@cjbeathard



@ceejaybeat\_hard



Originally drafted by San Francisco in the third round (107th overall) in the 2017 Draft
 Signed by Jacksonville as an unrestricted free agent on 3/24/21

EXP: 7th YEAR

#### PRO

#### 2023 (Jaguars)

- 12/31 vs. CAR: Started at quarterback and completed 17 of 24 passes for 128 yards... Rushed three times for 24 yards
- 12/24 at T.B.: Replaced Trevor Lawrence at quarterback in the fourth quarter... Completed 11 of 15 passes for 94 yards and a touchdown...

  Rushed one time for six yards
- 12/17 vs. BAL: Did not play against the Ravens
  12/10 at CLE: Did not play against the Browns
- 12/4 vs. CIN: Replaced Trevor Lawrence at quarterback in the fourth quarter... Completed nine passes on 10 attempts for 63 yards...
- Rushed for seven yards on one attempt 11/26 at HOU: Did not play against the Texans
- 11/19 vs. TEN: Saw action at quarterback
- 11/12 vs. S.F.: Recorded one completion for five yards

- 10/29 at PIT: Did not play against the Steelers
  10/19 at N.O.: Did not play against the Saints
  10/15 vs. IND: Replaced Trevor Lawrence at quarterback in the fourth quarter
  10/8 at BUF: Did not play against the Bills
- 10/1 vs. ATL: Did not play against the Falcons
- 9/24 vs. HOU: Recorded two completions for nine yards
- 9/17 vs. K.C.: Did not play against the Chiefs
- 9/10 at IND: Did not play in season opener

#### 2022 (Jaguars)

- Saw action in four games in 2022
- 1/1 at HOU: Replaced QB Trevor Lawrence in the third quarter and completed five of eight passes for 29 yards

# 2021 (Jaguars)

- Appeared in two games in 2021
  11/7 vs. BUF: Replaced QB Trevor Lawrence in the second quarter after Lawrence briefly left the game with an ankle injury... Finished the game 2-of-2 for 33 yards

# 2020 (49ers)

• Appeared in six games (two starts) and completed 66 of 104 attempts for 787 yards and six TDs.

### 2019 (49ers)

Did not play

### 2018 (49ers)

- Played in six games (five starts) and completed 102 of 169 attempts for 1,252 yards and eight TDs
   9/30 at LAC: Completed 23 of 37 attempts for 298 yards and tied his career high with two TDs

#### 2017 (49ers)

- Played in seven games (five starts) and completed 123 of 224 attempts for 1,430 yards and four TDs. Set the single-season franchise record for attempts (224), completions (123) and passing yards (1,430) by a rookie quarterback
- Added 26 carries for 136 yards and three TDs rushing
- His three rushing TDs set the single-season franchise record for rushing TDs by a rookie quaterback

# COLLEGE

- In four seasons with lowa, played in 41 games (28 starts) and completed 454 of 782 attempts for 5,562 yards, 40 TDs and 19 INTs
- Finished his collegiate career ranked sixth in school history in career TD passes (40), seventh in completions (454) and attempts (782) and eighth in passing yards (5,562)
- In 2016, was named a captain and earned Academic All-Big Ten and honorable mention All-Big Ten honors
   As a junior, was named the team's Most Valuable Player (offense) and was named a captain
   Also earned Second-Team All-Big Ten honors, the "Extra Heartbeat" Award (offense) and Players' Choice Award (offense)

# PERSONAL

- Attended Battle Ground Academy (Franklin, Tenn.) and led the state of Tennessee in passing yards, completions and TDs as a junior and
- Earned first-team all-state honors and was runner-up for "Mr. Football Award" in Tennessee as a senior
- Four-year letterman in both football and baseball
- Born Casey Jarrett Beathard



Majored in leisure studies (recreation and sport business) at Iowa
Has one daughter named Lyla
His dad Casey Beathard is a countrymusic songwriter and his brother Tucker is country music singer
His grandfather Bobby Beathard was inducted into the Pro Football Hall of Fame in 2018 for his role as the GM of the Commanders and Chargers.... In 38 seasons as an NFL executive, he appeared in seven supoer bowls winning four

				C.J. BEA1	THARD'S NF	L REGULAR	SEASON PA	ASSING STA	TISTICS					
DATE	TEAM	GP	GS	ATT.	CMP.	PCT.	YDS	AVG.	TD	INT.	LG	SK	LST	RATE
2017	49ers	7	5	224	123	54.9	1,430	6.4	4	6	83t	19	141	69.2
2018	49ers	6	5	169	102	60.4	1,252	7.4	8	7	82t	18	156	81.8
2019	49ers	0	0	0	0	0.0	0	0.0	0	0	0	0	0	0.0
2020	49ers	6	2	104	66	63.5	787	7.6	6	0	49t	9	71	105.7
2021	Jaguars	2	0	2	2	100.0	33	16.5	0	0	28	0	0	118.8
2022	Jaguars	4	0	11	7	63.6	35	3.2	0	1	11	1	5	30.5
2023	Jaguars	7	1	53	40	75.5	349	6.6	1	0	48	6	27	98.7
TOTALS	S	32	13	563	340	60.4	3,886	6.9	19	14	83T	53	400	82.1

				C.J. B	EATHARD'S	NFL POSTS	EASON PAS	SSING STAT	ISTICS					
DATE	TEAM	GP	GS	ATT.	CMP.	PCT.	YDS	AVG.	TD	INT.	LG	SK	LST	RATE
2019	49ers	0	0	0	0	0.0	0	0.0	0	0	0	0	0	0.0
2022	Jaguars	0	0	0	0	0.0	0	0.0	0	0	0	0	0	0.0
TOTAL:	S	0	0	0	0	0.0	0	0.0	0	0	0	0	0	0.0

		C.J. BEATH	ARD'S NI	FL REGULAR SEASON RUSHING STATIS	TICS	
DATE	TEAM	NO.	YDS.	AVG.	LG	TD
2017	49ers	26	136	5.2	16	3
2018	49ers	19	69	3.6	13	1
2019	49ers	0	0	0.0	0	0
2020	49ers	6	28	4.7	17	0
2021	Jaguars	1	2	2.0	2	0
2022	Jaguars	4	-4	-1.0	0	0
2023	Jaguars	8	35	4.4	19	0
TOTALS		64	266	4.2	19	4

		C.J. BEA	THARD'S	NFL POSTSEASON RUSHING STA	TISTICS	
DATE	TEAM	NO.	YDS.	AVG.	LG	TD
2019	49ers	0	0	0.0	0	0
2022	Jaguars	0	0	0.0	0	0
TOTALS		0	0	0.0	0	0

			C.,	J. BEAT	HARD'S	NFL REG	ULAR SE	ASON P	AISSIN	G/RUSI	HING S	TATIS	TICS						
								PASS	NG							RU:	SHING		
DATE	TEAM	GP	GS	ATT.	CMP.	PCT.	YDS	AVG.	TD	INT.	LG	SK	LST	RATE	NO.	YDS.	AVG.	LG	TD
2017	49ers	7	5	224	123	54.9	1,430	6.4	4	6	83t	19	141	69.2	26	136	5.2	16	3
2018	49ers	6	5	169	102	60.4	1,252	7.4	8	7	82t	18	156	81.8	19	69	3.6	13	1
2019	49ers	0	0	0	0	0.0	0	0.0	0	0	0	0	0	0.0	0	0	0.0	0	0
2020	49ers	6	2	104	66	63.5	787	7.6	6	0	49t	9	71	105.7	6	28	4.7	17	0
2021	Jaguars	2	0	2	2	100.0	33	16.5	0	0	28	0	0	118.8	1	2	2.0	2	0
2022	Jaguars	4	0	11	7	63.6	35	3.2	0	1	11	1	5	30.5	4	-4	-1.0	0	0
2023	Jaguars	7	1	53	40	75.5	349	6.6	1	0	48	6	27	98.7	8	35	4.4	19	0
TOTALS	5	32	13	563	340	60.4	3,886	6.9	19	14	83T	53	400	82.1	64	266	4.2	19	4

				C.J. BE <i>l</i>	THARD'	S NFL PI	ISTSEA	SON PAS	SSING	/RUSHI	NG S1	ATIST	ICS						
								PASS	ING							RU:	SHING		
DATE	TEAM	GP	GS	ATT.	CMP.	PCT.	YDS	AVG.	TD	INT.	LG	SK	LST	RATE	NO.	YDS.	AVG.	LG	TD
2019	49ers	0	0	0	0	0.0	0	0.0	0	0	0	0	0	0.0	0	0	0.0	0	0
2022	Jaguars	0	0	0	0	0.0	0	0.0	0	0	0	0	0	0.0	0	0	0.0	0	0
TOTALS	5	0	0	0	0	0.0	0	0.0	0	0	0	0	0	0.0	0	0	0.0	0	0

# SINGLE-GAME HIGHS: QUARTERBACK

Pass Attempts	54 vs. Arizona Cardinals, Oct 07, 2018	Passer Rating	153.3 at Dallas Cowboys, Dec 20, 2020
	51 vs. Arizona Cardinals, Nov 05, 2017		125.4 at Arizona Cardinals, Dec 26, 2020
Pass Completions	34 vs. Arizona Cardinals, Oct 07, 2018	Rush Attempts	7 at Los Angeles Chargers, Sep 30, 2018
	25 vs. Seattle Seahawks, Jan 03, 2021		6 vs. Seattle Seahawks, Nov 26, 2017
Yards Passing	349 vs. Arizona Cardinals, Oct 07, 2018		1 more at 6.
	298 at Los Angeles Chargers, Sep 30, 2018	Rushing Yards	40 at Philadelphia Eagles, Oct 29, 2017
TD Passes	3 at Arizona Cardinals, Dec 26, 2020		30 vs. Dallas Cowboys, Oct 22, 2017
	2 at Green Bay Packers, Oct 15, 2018	Rushing Average	2.7 at Los Angeles Chargers, Sep 30, 2018
	3 more at 2.	Longest Runs	19 vs. Carolina Panthers, Dec 31, 2023
Long Passes	83t vs. New York Giants, Nov 12, 2017	_	17 at Arizona Cardinals, Dec 26, 2020
	82t at Los Angeles Chargers, Sep 30, 2018	Rushing TDs	1 vs. Arizona Cardinals, Oct 07, 2018
Completion Percentag	e 76.0 vs. New York Giants, Nov 12, 2017		1 vs. New York Giants, Nov 12, 2017
	73.7 vs. Philadelphia Eagles, Oct 04, 2020		2 more at 1.

# 300-YARD PASSING GAMES (1): REGULAR SEASON

DATE	TEAM	NO.	YDS.	AVG.	LG	TD
10/07/18	CARDINALS	34	349	10.3	45	2

# 2023 GAME-BY-GAME REGULAR-SEASON STATISTICS (JAGUARS)

							P/	SSING							RUSHII	١G			
DATE	OPPONENT	P/S	ATT	СМР	YDS	PCT	Y/A	Y/C	TD	INT	LG	SK/YD	RATE	ATT	YDS	LG	TD	W/L	SCORE
09/10	at Colts							DID NO	T PLA	Y (NO	N-INJI	URY)						W	31-21
09/17	Chiefs							DID NO	T PLA	Y (NO	N-INJI	URY)						L	9-17
09/24	Texans	Р	2	2	9	100.0	4.5	4.5	0	0	6	0/0	85.4	0	0	0	0	L	17-37
10/01	Falcons							DID NO	T PLA	Y (NO	N-INJI	URY)						W	23-7
10/08	at Bills							DID NO	T PLA	Y (NO	N-INJI	URY)						W	25-20
10/15	Colts	Р	0	0	0	0.0	0.0	0.0	0	0	0	0/0	0.0	3	-2	0	0	W	37-20
10/19	at Saints							DID NO	T PLA	Y (NO	N-INJI	URY)						W	31-24
10/29	at Steelers							DID NO	T PLA	Y (NO	N-INJI	URY)						W	20-10
11/12	49ers	Р	2	1	5	50.0	2.5	5.0	0	0	5	0/0	56.2	0	0	0	0	L	3-34
11/19	Titans	Р	0	0	0	0.0	0.0	0.0	0	0	0	0/0	0.0	0	0	0	0	W	34-14
11/26	at Texans							DID NO	T PLA	Y (NO	N-INJI	URY)						W	24-21
12/04	Bengals	Р	10	9	63	90.0	6.3	7.0	0	0	19	2/2	92.9	1	7	7	0	L	31-34+
12/10	at Browns							DID NO	T PLA	Y (NO	N-INJI	URY)						L	27-31
12/17	Ravens							DID NO	T PLA	Y (NO	N-INJI	URY)						L	7-23
12/24	at Buccaneers	Р	15	11	94	73.3	6.3	8.5	1	0	15	1/9	111.5	1	6	6	0	L	12-30
12/31	Panthers	S	24	17	178	70.8	7.4	10.5	0	0	48	3/16	92.0	3	24	19	0	W	26-0
2023 TO	TALS	7-1	53	40	349	75.5	6.6	8.7	1	0	48	6/27	98.7	8	35	19	0	9-7	

<sup>+ -</sup> Overtime

# 2022 GAME-BY-GAME REGULAR-SEASON STATISTICS (JAGUARS)

							P	ASSING							RUSHII	١G			
DATE	OPPONENT	P/S	ATT	CMP	YDS	PCT	Y/A	Y/C	TD	INT	LG	SK/YD	RATE	ATT	YDS	LG	TD	W/L	SCORE
09/11	at							DID NO	T PLA	AY (NO	N-INJ	URY)						L	22-28
	Commanders											_							
09/18	Colts							DID NO	T PLA	AY (NO	N-INJ	URY)						W	24-0
09/25	at Chargers	P	0	0	0	0.0	0.0	0.0	0	0	0	0/0	0.0	1	-1	-1	0	W	38-10
10/02	at Eagles							DID NO	T PLA	AY (NO	N-INJ	URY)						L	21-29
10/09	Texans							DID NO	T PLA	AY (NO	N-INJ	URY)						L	6-13
10/16	at Colts							DID NO	T PLA	AY (NO	N-INJ	URY)						L	27-34
10/23	Giants							DID NO	T PLA	AY (NO	N-INJ	URY)						L	17-23
10/30	Broncos							DID NO	T PLA	AY (NO	N-INJ	URY)						L	17-21
11/06	Raiders							DID NO	T PLA	AY (NO	N-INJ	URY)						W	27-20
11/13	at Chiefs							DID NO	T PLA	AY (NO	N-INJ	URY)						L	17-27
11/27	Ravens							DID NO	T PLA	AY (NO	N-INJ	URY)						W	28-27
12/04	at Lions	Р	3	2	6	66.7	2.0	3.0	0	0	3	0/0	70.1	0	0	0	0	L	14-40
12/11	at Titans							DID NO	T PLA	AY (NO	N-INJ	URY)						W	36-22
12/18	Cowboys							DID NO	T PLA	AY (NO	N-INJ	URY)						W	40-34+
12/22	at Jets	Р	0	0	0	0.0	0.0	0.0	0	0	0	0/0	0.0	3	-3	-1	0	W	19-3
01/01	at Texans	Р	8	5	29	62.5	3.6	5.8	0	1	11	1/5	29.7	0	0	0	0	W	31-3
01/07	Titans							DID NO	T PL	Y (NO	N-INJ	URY)	'					W	20-16
2022 TO	TALS	4-0	11	7	35	63.6	3.2	5.0	0	1	11	1/5	30.5	4	-4	-1	0	9-8	

<sup>+ -</sup> Overtime

# 2022 GAME-BY-GAME POSTSEASON STATISTICS (JAGUARS)

				_						. •									
							P	ASSING							RUSHI	١G			
DATE	OPPONENT	P/S	ATT	CMP	YDS	PCT	Y/A	Y/C	TD	INT	LG	SK/YD	RATE	ATT	YDS	LG	TD	W/L	SCORE
01/14	Chargers																	31-30	
01/21	at Chiefs							DID NO	OT PL	AY (NC	N-INJ	URY)						L	20-27
2022 TO	DTALS	0-0	0	0	0	0.0	0.0	0.0	0	0	0	0/0	0.0	0	0	0	0	1-1	





# TANK BIGSBY 4

**POSITION: RUNNING BACK** HT: 5-11 | WT: 215 | DOB: 8-30-2002 **COLLEGE: AUBURN** HOMETOWN: LAGRANGE, GA.

ACQ: D3-'23 EXP: R







• Originally drafted by Jacksonville in the third round (88th overall) of the 2023 Draft

### 2023 (Jaguars)

- 12/31 vs. CAR: Rushed 10 times for 32 yards and saw action on special teams
- 12/14 at T.B.: Saw action on special teams
  12/17 vs. BAL: Saw action at running back and on special teams
  12/10 at CLE: Saw action at running back and on special teams
- 12/4 vs. CIN: Saw action at running back and on special teams
- 11/26 at HOU: Rushed for six yards on one attempt... Saw action on special teams
- 11/19 vs. TEN: Rushed for 21 yards on nine attempts... Saw action on special teams
- 11/12 vs. S.F.: Rushed for five yards on three attempts... Saw action on special teams 10/29 at PIT: Rushed for nine yards on three attempts

- 10/19 at N.O.: Saw action at running back 10/15 vs. IND: Saw action at running back... Recorded one reception for six yards
- 10/8 at BUF: Rushed for eight yards on three attempts 10/1 vs. ATL: Rushed for 10 yards on three attempts
- 9/24 vs. HOU: Rushed for 10 yards on two attempts including a one-yard rushing touchdown 9/17 vs. K.C.: Saw action at running back
- 9/10 at IND: Recorded 13 yards and a touchdown on seven attempts in NFL debut

- Recorded 2,903 rushing yards, 25 touchdowns, and 13 career 100-yard games while at Auburn
  Rushed for a career-high 192 yards on 12/12/20 at Mississippi State
  Recorded a career-high 268 all-purpose yards on 10/10/20 at Arkansas
  Was the 2020 SEC Freshman of the Year

- Given name is Cartavious
  His mother gave him the nickname Tank when he was seven years old
  Was one of 45 drafted players to attend the NFL Players Association Rookie Premiere
- Favorite movie is Friday

#### REGULAR SEASON COMPARISON: RECEIVING - TENNESSEE TITANS

DATE OPP	W/L	GP/GS	REC	YDS.	AVG.	TD	LG	TGTS	YAC
11/19/2 JAX vs. TEN	W	Р	0	0	0	0	0	0	0
TOTALS	1/0	1/0	0	0	0	0	0	0	0

			TAN	K BIGSBY'S	NFL REGULA	R SEASON RI	USHING/RE	CEIVING S	STATISTICS						
	RUSHING RECEIVING														
DATE	TEAM	GP	GS	NO.	YDS.	AVG.	LG	TD	NO.	YDS.	AVG.	LG	TD		
2023	Jaguars	16	0	47	116	2.5	12	2	1	6	6.0	6	0		
NFL TO	TALS	16	0	47	116	2.5	12	2	1	6	6.0	6	0		

			TANK	BIGSBY'S NF	L REGULAR	SEASON R	ETURN STAT	ISTICS							
	KICKOFF RETURNS PUNT RETURNS														
DATE	TEAM	RET.	YDS.	AVG.	LG	TD	NO.	FC	YDS.	AVG.	LG	TD			
2023	Jaguars	0	0	0.0	0	0	0	0	0	0.0	0	0			
NFL TO	TALS	0	0	0.0	0	0	0	0	0	0.0	0	0			



# SINGLE-GAME HIGHS: RUSHING/RECEIVING

Rush Attempts 10 vs. Carolina Panthers, Dec 31, 2023

Rushing Yards 9 vs. Tennessee Titans, Nov 19, 2023 32 vs. Carolina Panthers, Dec 31, 2023 21 vs. Tennessee Titans, Nov 19, 2023

Rushing Average 3.2 vs. Carolina Panthers, Dec 31, 2023 2.3 vs. Tennessee Titans, Nov 19, 2023 Longest Runs 12 vs. Carolina Panthers, Dec 31, 2023

12 vs. Carolina Panthers, Dec 31, 2023 9 at Pittsburgh Steelers, Oct 29, 2023

...1 more at 9.

**Rushing TDs** 

Longest Receptions All-Purpose Yards

**Most TDs** 

1 vs. Houston Texans, Sep 24, 2023 1 at Indianapolis Colts, Sep 10, 2023 6 vs. Indianapolis Colts, Oct 15, 2023 32 vs. Carolina Panthers, Dec 31, 2023 21 vs. Tennessee Titans, Nov 19, 2023 1 vs. Houston Texans, Sep 24, 2023

1 vs. Houston Texans, Sep 24, 2023 1 at Indianapolis Colts, Sep 10, 2023

## 2023 GAME-BY-GAME REGULAR-SEASON STATISTICS (JAGUARS)

				RU:	SHING				REC	EIVING			
DATE	OPPONENT	P/S	NO.	YDS.	AVG.	LG	TD	NO.	YDS.	AVG.	LG	TD W/L	SCORE
09/10	at Colts	Р	7	13	1.9	4	1	0	0	0.0	0	0 W	31-21
09/17	Chiefs	Р	0	0	0.0	0	0	0	0	0.0	0	0 L	9-17
09/24	Texans	Р	2	10	5.0	9	1	0	0	0.0	0	0 L	17-37
10/01	Falcons	Р	3	10	3.3	6	0	0	0	0.0	0	0 W	23-7
10/08	at Bills	Р	3	8	2.7	7	0	0	0	0.0	0	0 W	25-20
10/15	Colts	Р	3	2	0.7	3	0	1	6	6.0	6	0 W	37-20
10/19	at Saints	Р	2	2	1.0	2	0	0	0	0.0	0	0 W	31-24
10/29	at Steelers	Р	3	9	3.0	9	0	0	0	0.0	0	0 W	20-10
11/12	49ers	Р	3	5	1.7	3	0	0	0	0.0	0	0 L	3-34
11/19	Titans	Р	9	21	2.3	6	0	0	0	0.0	0	0 W	34-14
11/26	at Texans	Р	1	6	6.0	6	0	0	0	0.0	0	0 W	24-21
12/04	Bengals	Р	0	0	0.0	0	0	0	0	0.0	0	0 L	31-34+
12/10	at Browns	Р	0	0	0.0	0	0	0	0	0.0	0	0 L	27-31
12/17	Ravens	Р	1	-2	-2.0	-2	0	0	0	0.0	0	0 L	7-23
12/24	at Buccaneers	Р	0	0	0.0	0	0	0	0	0.0	0	0 L	12-30
12/31	Panthers	Р	10	32	3.2	12	0	0	0	0.0	0	0 W	26-0
2023 TO	OTALS	16-0	47	116	2.5	12	2	1	6	6.0	6	0 9-7	,

<sup>+ -</sup> Overtime



# ANGELO BLACKSON 90

**POSITION: DEFENSIVE TACKLE** HT: 6-4 WT: 319 DOB: 11-14-1992 **COLLEGE: AUBURN** HOMETOWN: BEAR, DEL.

ACQ: FA-'23 EXP: 6th YEAR



### **KEY TRANSACTIONS**

- Originally drafted by Tennessee in the fourth round (100th overall) of the 2015 Draft Walved by Tennessee on 9/2/17
- Signed with New England's practice squad on 9/4/17 Signed with Houston on 11/4/17 Re-signed by Houston on 3/15/18

- Signed a contract extension with Houston on 3/11/19
- Signed with Arizona on 9/8/20
- Signed two-year contract with Chicago on 3/19/21
   Signed with Jacksonville on 8/31/23

#### PRO

#### 2023 (Jaguars)

- 12/31 vs. CAR: Inactive 12/24 at T.B.: Inactive
- 12/17 vs. BAL: Inactive
- **/10 at CLE:** Posted two total tackles (one solo)
- 12/4 vs. CIN: Inactive
- 11/26 at HOU: Assisted on one tackle on defense
- 11/19 vs. TEN: Saw action on the defensive line

- 11/12 vs. S.F.: Inactive
  10/29 at PIT: Saw action on the defensive line
  10/19 at N.O.: Posted six total tackles (five solo) and two tackles for losses
- 10/15 vs. IND: Recorded one fumble recovery for the second time this season... Tied for most fumble recoveries in the NFL... Saw action
- 10/8 at BUF: Saw action on the defensive line
- 10/1 vs. ATL: Recorded two tackles (one solo) and a fumble recovery
- 9/24 vs. HOU: Saw action on the defensive line
- 9/17 vs. K.C.: Posted one tackle and assisted on one tackle... Saw action on special teams
- 9/10 at IND: Recorded a fumble recovery in Jaguars debut

# 2022 (Bears)

Appeared in 15 games (four starts) and posted 22 tackles, one pass defensed, and one tackle for loss

Appeared in 16 games (seven starts) and recorded tackles 43, 2.5 sacks, and two passes defensed

### 2020 (Cardinals)

Appeared in 16 games (nine starts) and recorded 24 tackles and 2.5 sacks

#### 2019 (Texans)

Started in 15 games and totaled 20 tackles, two tackles for loss

#### 2018 (Texans)

Appeared in 16 games (four starts) and recorded 24 tackles, three passes defensed, and 1.0 sack

### 2017 (Texans)

Appeared in nine games and recorded nine tackles and one pass defensed

Appeared in 13 games and recorded nine tackles, two tackles for loss and one pass defensed

### 2015 (Titans)

Appeared in 16 games and recorded 15 tackles, 2.5 sacks, and one forced fumble

- Played four seasons (2011-14) at Auburn (Ala.) University
- Appeared in 52 games with 18 starts and amassed 65 total tackles, 4.5 sacks, three forced fumbles, one fumble recovery and two passes
- Was on the field for the famous "Kick 6" play during the Auburn and Alabama game in 2013. Lined up on the defensive front to attempt to block the field goal and served as a blocker on the game winning missed field goal return for a touchdown



# **PERSONAL**

Attended Red Lion Christian High School in Bear, Del.

Posted 40 total tackles, 3.0 sacks, three forced fumbles, two passes defensed and one fumble recovery in just seven games as a senior

Majored in sociology at Auburn

				ANGEI	O BL	ACKS	SON'S	NFL	REGU	LAR S	EASON	DEF	ENSIVE	ST	ATIS	TICS											
							TAC	KLES				١N	ITERCE	РΤ	ONS			0. F	ЈМВ				ST			MIS	C
DATE	TEAM	GP	GS	TK	S	Α	TFL	YDS	SK	YDS	QBH	NO	YDS	LG	TD	PD	FF	FR	TD	YDS	TK	S	Α	FF	FR	S	Α
2015	Titans	16	0	15	8	7	2	14	2.5	17.5	3	0	0	0	0	0	1	0	0	0	0	0	0	0	0	0	0
2016	Titans	13	1	9	4	5	2	4	0.0	0.0	2	0	0	0	0	1	0	0	0	0	0	0	0	0	0	0	0
2017	Patriots	0	0	0	0	0	0	0	0.0	0.0	0	0	0	0	0	0	0	0	0	0	0	0	0	0	0	0	0
					·		Went	from	New	Engla	<b>nd</b> to	Hous	ton.	Ċ		Ċ	Ċ				Ċ	Ċ	Ċ	Ċ	Ċ	Ċ	
2017	Texans	9	1	9	8	1	0	0	0.0	0.0	1	0	0	0	0	1	0	0	0	0	0	0	0	0	0	0	0
2017	TOTAL	9	1	9	8	1	0	0	0.0	0.0	1	0	0	0	0	1	0	0	0	0	0	0	0	0	0	0	0
2018	Texans	16	4	24	18	6	1	7	1.0	7.0	2	0	0	0	0	3	0	1	0	0	0	0	0	0	0	0	0
2019	Texans	15	15	20	11	9	2	11	0.0	0.0	1	0	0	0	0	0	0	0	0	0	0	0	0	0	0	0	0
2020	Cardinals	16	9	24	15	9	4	14	2.5	15.5	8	0	0	0	0	0	0	0	0	0	0	0	0	0	0	0	0
2021	Bears	17	8	43	24	19	3	16	2.5	19.5	9	1	6	6	0	2	0	0	0	0	0	0	0	0	0	0	0
2022	Bears	15	4	22	10	12	1	2	0.0	0.0	1	0	0	0	0	1	0	0	0	0	0	0	0	0	0	0	0
2023	Jaguars	11	0	13	8	5	2	3	0.0	0.0	0	0	0	0	0	0	0	3	0	0	0	0	0	0	0	0	0
NFL TO	TALS	128	42	179	106	73	17	71	8.5	59.5	27	1	6	6	0	8	1	4	0	0	0	0	0	0	0	0	0

				A	NGE	LO	BLACK	(SON'S	S NFL	POST	SEASO	N DE	FENSI	VE SI	ATIS	STICS											
																MIS	SC										
DATE	TEAM	GP	GS	TK	S	Α	TFL	YDS	SK	YDS	QBH	NO	YDS	LG	TD	PD	FF	FR	TD	YDS	TK	S	Α	FF	FR	S	Α
2018	Texans	1	0	0	0	0	0	0	0.0	0.0	0	0	0	0	0	0	0	0	0	0	0	0	0	0	0	0	0
2019	Texans	2	2	4	3	1	0	0	0.0	0.0	0	0	0	0	0	0	0	0	0	0	0	0	0	0	0	0	0
NFL TO	TALS	3	2	4	3	1	0	0	0.0	0.0	0	0	0	0	0	0	0	0	0	0	0	0	0	0	0	0	0

#### SINGLE-GAME HIGHS: DEFENSIVE

6 at New Orleans Saints, Oct 19, 2023 **Fumble Recoveries** 1 at Indianapolis Colts, Sep 10, 2023 Total Tackles 1 at New York Jets, Dec 15, 2018 5 at New York Giants, Oct 02, 2022 ...3 more at 5. Tackles For Loss 2 vs. New York Giants, Jan 02, 2022 Solo Tackles 5 at New Orleans Saints, Oct 19, 2023 1 at Green Bay Packers, Sep 18, 2022 3 vs. New York Giants, Jan 02, 2022 ...12 more at 1. 1 vs. Cincinnati Bengals, Sep 19, 2021

...5 more at 3. Interceptions 1.0 at Minnesota Vikings, Jan 09, 2022 Interception Return Yards 6 vs. Cincinnati Bengals, Sep 19, 2021 1.0 vs. New York Giants, Jan 02, 2022 Safeties

...5 more at 1.0. Passes Defensed 1 vs. Houston Texans, Sep 25, 2022

1 vs. San Francisco 49ers, Oct 31, 2021 ...6 more at 1.

Forced Fumbles 1 at Tampa Bay Buccaneers, Sep 13, 2015

### SINGLE-GAME HIGHS - POSTSEASON: DEFENSIVE

**Total Tackles** 3 vs. Buffalo Bills, Jan 04, 2020 Solo Tackles 2 vs. Buffalo Bills, Jan 04, 2020 1 at Kansas City Chiefs, Jan 12, 2020 1 at Kansas City Chiefs, Jan 12, 2020

### 2023 GAME-BY-GAME REGULAR-SEASON STATISTICS (JAGUARS)

						T	ACKL	ES			١N	ITERC	EPT	IONS			0. F	UMB	3			ST			MIS	C		
DATE	OPPONENT	P/S	TK	S	Α	SK	YDS	TFL	YDS	QBH	ИО	YDS	LG	TD	PD	FF	FR	TD	YDS	TK	S	Α	FF	FR	S	Α	W/L	SCORE
09/10	at Colts	Р	0	0	0	0.0	0.0	0	0	0	0	0	0	0	0	0	1	0	0	0	0	0	0	0	0	0	W	31-21
09/17	Chiefs	Р	2	1	1	0.0	0.0	0	0	0	0	0	0	0	0	0	0	0	0	0	0	0	0	0	0	0	L	9-17
09/24	Texans	Р	0	0	0	0.0	0.0	0	0	0	0	0	0	0	0	0	0	0	0	0	0	0	0	0	0	0	L	17-37
10/01	Falcons	Р	2	1	1	0.0	0.0	0	0	0	0	0	0	0	0	0	1	0	0	0	0	0	0	0	0	0	W	23-7
10/08	at Bills	Р	0	0	0	0.0	0.0	0	0	0	0	0	0	0	0	0	0	0	0	0	0	0	0	0	0	0	W	25-20
10/15	Colts	Р	0	0	0	0.0	0.0	0	0	0	0	0	0	0	0	0	1	0	0	0	0	0	0	0	0	0	W	37-20
10/19	at Saints	Р	6	5	1	0.0	0.0	2	3	0	0	0	0	0	0	0	0	0	0	0	0	0	0	0	0	0	W	31-24
10/29	at Steelers	Р	0	0	0	0.0	0.0	0	0	0	0	0	0	0	0	0	0	0	0	0	0	0	0	0	0	0	W	20-10
11/12	49ers											ON II	NAC	ΓΙΥΕ	LIST	-											L	3-34
11/19	Titans	Р	0	0	0	0.0	0.0	0	0	0	0	0	0	0	0	0	0	0	0	0	0	0	0	0	0	0	W	34-14
11/26	at Texans	Р	1	0	1	0.0	0.0	0	0	0	0	0	0	0	0	0	0	0	0	0	0	0	0	0	0	0	W	24-21
12/04	Bengals											ON II	NAC	ΓΙΥΕ	LIST	-											L	31-34+
12/10	at Browns	Р	2	1	1	0.0	0.0	0	0	0	0	0	0	0	0	0	0	0	0	0	0	0	0	0	0	0	L	27-31
12/17	Ravens											ON II	NAC	ΓΙΥΕ	LIST	-											L	7-23
12/24	at Buccaneers											ON II	NAC	ΓΙΥΕ	LIST	-											L	12-30
12/31	Panthers											ON II	NAC	ΓΙΥΕ	LISŢ	-											W	26-0
2023 TO	OTALS	11-0	13	8	5	0.0	0.0	2	3	0	0	0	0	0	0	0	3	0	0	0	0	0	0	0	0	0	9-7	

+ - Overtime

Sacks



1 vs. New York Giants, Jan 02, 2022

# 2022 GAME-BY-GAME REGULAR-SEASON STATISTICS (BEARS)

						TA	CKLE	S			ΙN	TERC	ЕРТ	ONS			0. F	UME	3			ST			MIS	С		
DATE	OPPONENT	P/S	TK	S	Α	SK	YDS	TFL	YDS	QBH	NO	YDS	LG	TD	PD	FF	FR	TD	YDS	TK	S	Α	FF	FR	S	Α	W/L	SCORE
09/11	49ers	S	0	0	0	0.0	0.0	0	0	0	0	0	0	0	0	0	0	0	0	0	0	0	0	0	0	0	W	19-10
09/18	at Packers	S	2	1	1	0.0	0.0	1	2	0	0	0	0	0	0	0	0	0	0	0	0	0	0	0	0	0	L	10-27
09/25	Texans	S	2	1	1	0.0	0.0	0	0	0	0	0	0	0	1	0	0	0	0	0	0	0	0	0	0	0	W	23-20
10/02	at Giants	Р	5	2	3	0.0	0.0	0	0	0	0	0	0	0	0	0	0	0	0	0	0	0	0	0	0	0	L	12-20
10/09	at Vikings	Р	1	0	1	0.0	0.0	0	0	0	0	0	0	0	0	0	0	0	0	0	0	0	0	0	0	0	L	22-29
10/13	Commanders	Р	1	1	0	0.0	0.0	0	0	0	0	0	0	0	0	0	0	0	0	0	0	0	0	0	0	0	L	7-12
10/24	at Patriots	Р	1	1	0	0.0	0.0	0	0	0	0	0	0	0	0	0	0	0	0	0	0	0	0	0	0	0	W	33-14
10/30	at Cowboys	Р	2	0	2	0.0	0.0	0	0	0	0	0	0	0	0	0	0	0	0	0	0	0	0	0	0	0	L	29-49
11/06	Dolphins	Ρ	1	1	0	0.0	0.0	0	0	1	0	0	0	0	0	0	0	0	0	0	0	0	0	0	0	0	L	32-35
11/13	Lions	Р	2	1	1	0.0	0.0	0	0	0	0	0	0	0	0	0	0	0	0	0	0	0	0	0	0	0	L	30-31
11/20	at Falcons	Р	0	0	0	0.0	0.0	0	0	0	0	0	0	0	0	0	0	0	0	0	0	0	0	0	0	0	L	24-27
11/27	at Jets	Р	1	0	1	0.0	0.0	0	0	0	0	0	0	0	0	0	0	0	0	0	0	0	0	0	0	0	L	10-31
12/04	Packers	Р	0	0	0	0.0	0.0	0	0	0	0	0	0	0	0	0	0	0	0	0	0	0	0	0	0	0	L	19-28
12/18	Eagles	Ρ	1	0	1	0.0	0.0	0	0	0	0	0	0	0	0	0	0	0	0	0	0	0	0	0	0	0	L	20-25
12/24	Bills											IN	ACT	IVE													L	13-35
01/01	at Lions	S	3	2	1	0.0	0.0	0	0	0	0	0	0	0	0	0	0	0	0	0	0	0	0	0	0	0	L	10-41
01/08	Vikings										(	N INA	ACTI	VE L	IST												L	13-29
2022 TO	TALS	15-4	22	10	12	0.0	0.0	1	2	1	0	0	0	0	1	0	0	0	0	0	0	0	0	0	0	0	3-14	



# MONTARIC BROWN 30

**POSITION: CORNERBACK** HT: 6-0 WT: 190 DOB: 8-24-1999 **COLLEGE: ARKANSAS** 

HOMETOWN: ASHDOWN, ARK.

ACQ: D7-'22 EXP: 2nd YEAR



lockdown\_2121

montaric\_brown



#### **KEY TRANSACTIONS**

Originally selected by Jacksonville in the seventh round (222nd overall) in the 2022 draft

#### 2023 (Jaguars)

- 12/31 vs. CAR: Saw action on special teams
- 12/24 at T.B.: Saw action at cornerback and on special teams
- 12/17 vs. BAL: Started at cornerback and played 68 of 70 defensive snaps... Recorded five total tackles (four solo) and saw action on ecial teams
- 12/10 at CLE: Started at cornerback and posted seven solo tackles and one pass defensed... Saw action on special teams
- 12/4 vs. CIN: Inactive
- 11/26 at HOU: Started at cornerback and recorded five total tackles (four solo)... Saw action on 57 out of 60 defensive plays
- 11/19 vs. TEN: Started at cornerback and recorded six total tackles (four solo) with one pass defensed... Saw action on special teams

- 11/12 vs. S.F.: Inactive
  10/29 at PIT: Started at cornerback and played all 67 defensive snaps... Recorded three total tackles (one solo)
  10/19 at N.O.: Started at cornerback and posted four total tackles (three solo) and two passes defensed... Saw action on special teams
  10/15 vs. IND: Recorded four total tackles (two solo)... Saw action on special teams

- 10/8 at BUF: Saw action on special teams 10/1 vs. ATL: Did not play against the Falcons
- 9/24 vs. HOU: Did not play against the Texans
- 9/17 vs. K.C.: Saw action at cornerback
- 9/10 at IND: Saw action at cornerback in season opener

#### 2022 (Jaguars)

- Saw action in eight games with one start posting five tackles (four solo) on defense and one special teams tackle
- 11/13 at K.C.: Saw action on defense and special teams and recorded a career-high three solo tackles
   11/6 vs. L.V.: Saw action on defense and posted two total tackles and saw action on special teams
- 9/25 at LAC: Saw action on four special teams snaps in his regular season NFL debut

- Started all 13 games for the Razorbacks in his final season leading the Southeastern Conference with five interceptions and making 54 total tackles to earn First-Team All-SEC honors... His five interceptions were the most by a Razorback since Tramain Thomas in 2011
  As a junior, played and started in eight games at cornerback... Logged 31 tackles (20 solo) with 2.0 tackles for loss, one interception and one forced fumble... Led the team with six passes broken up
  Started all 10 games at cornerback he played in for the Razorbacks in 2019... Totaled 760 plays, according to Pro Football Focus, with 659 snaps on defense, also seeing time on Arkansas' various special teams units... Recorded 39 total tackles, 25 solo, with one for loss, as well as three pass breakups, an interception and a fumble recovery
  Played in 11 games, starting three for the Razorbacks as a freshman... Recorded nine tackles, eight unassisted, with one pass breakup

- No. 1 ranked player in Arkansas after his senior year of high school
   Chose Arkansas over Alabama, Auburn, LSU, Oklahoma, Oklahoma State, Baylor and Missouri
- His favorite athlete growing up was Sean Taylor

### REGULAR SEASON COMPARISON: DEFENSIVE - TENNESSEE TITANS

			Т	ACKLES									MISC	
DATE OPP	W/L	GP/GS	TOT	SOLO	ASST	SACK	YDS.	INT	TFL	PD	QBH	TD	FF	FR
12/11/2 JAX @ TEN 2	W	Р	0	0	0	0.0	0.0	0	0	0	0	0	0	0
11/19/2 JAX vs. TEN 3	W	S	6	4	2	0.0	0.0	0	0	1	0	0	0	0
TOTALS	2/0	2/1	6	4	2	0.0	0.0	0	0	1	0	0	0	0

				MON	ITAR	IC B	ROWN	I'S NFI	l REE	ULAR	SEASO	)N D	FENSI	VE S	TAT	STIC	S										
																MIS	SC										
DATE	TEAM	GP	GS	ΤK	S	Α	TFL	YDS	SK	YDS	QBH	NO	YDS	LG	TD	PD	FF	FR	TD	YDS	TK	S	Α	FF	FR	S	Α
2022	Jaguars	8	1	5	4	1	0	0	0.0	0.0	0	0	0	0	0	0	0	0	0	0	1	0	1	0	0	0	0
2023	Jaguars	12	6	34	25	9	0	0	0.0	0.0	0	0	0	0	0	4	0	0	0	0	0	0	0	0	0	0	0
NFL TO	TALS	20	7	39	29	10	0	0	0.0	0.0	0	0	0	0	0	4	0	0	0	0	1	0	1	0	0	0	0



# SINGLE-GAME HIGHS: DEFENSIVE

**Total Tackles** 7 at Cleveland Browns, Dec 10, 2023

6 vs. Tennessee Titans, Nov 19, 2023 7 at Cleveland Browns, Dec 10, 2023

4 vs. Baltimore Ravens, Dec 17, 2023

...2 more at 4.

### **Passes Defensed**

2 at New Orleans Saints, Oct 19, 2023 1 at Cleveland Browns, Dec 10, 2023

...1 more at 1.

## 2023 GAME-BY-GAME REGULAR-SEASON STATISTICS (JAGUARS)

						T/	CKLE	S			IN	TERC	EPTI	ONS		(	). Fl	JMB				SΤ			MIS	C		
DATE	OPPONENT	P/S	TK	S	Α	SK	YDS	TFL	YDS	QBH	ИО	YDS	LG	TD	PD	FF	FR	TD	YDS	ΤK	S	Α	FF	FR	S	Α	W/L	SCORE
09/10	at Colts	Р	0	0	0	0.0	0.0	0	0	0	0	0	0	0	0	0	0	0	0	0	0	0	0	0	0	0	W	31-21
09/17	Chiefs	Р	0	0	0	0.0	0.0	0	0	0	0	0	0	0	0	0	0	0	0	0	0	0	0	0	0	0	L	9-17
09/24	Texans										ID N	OT PL	AY (	NON	-INJ	URY)	)										L	17-37
10/01	Falcons									[	ID N	OT PL	AY (	NON	-INJ	URY)	)										W	23-7
10/08	at Bills	Р	0	0	0	0.0	0.0	0	0	0	0	0	0	0	0	0	0	0	0	0	0	0	0	0	0	0	W	25-20
10/15	Colts	Р	4	2	2	0.0	0.0	0	0	0	0	0	0	0	0	0	0	0	0	0	0	0	0	0	0	0	W	37-20
10/19	at Saints	S	4	3	1	0.0	0.0	0	0	0	0	0	0	0	2	0	0	0	0	0	0	0	0	0	0	0	W	31-24
10/29	at Steelers	S	3	1	2	0.0	0.0	0	0	0	0	0	0	0	0	0	0	0	0	0	0	0	0	0	0	0	W	20-10
11/12	49ers											ON IN	ACTI	VE L	IST												L	3-34
11/19	Titans	S	6	4	2	0.0	0.0	0	0	0	0	0	0	0	1	0	0	0	0	0	0	0	0	0	0	0	W	34-14
11/26	at Texans	S	5	4	1	0.0	0.0	0	0	0	0	0	0	0	0	0	0	0	0	0	0	0	0	0	0	0	W	24-21
12/04	Bengals											ON IN	ACTI	VE L	IST												L	31-34+
12/10	at Browns	S	7	7	0	0.0	0.0	0	0	0	0	0	0	0	1	0	0	0	0	0	0	0	0	0	0	0	L	27-31
12/17	Ravens	S	5	4	1	0.0	0.0	0	0	0	0	0	0	0	0	0	0	0	0	0	0	0	0	0	0	0	L	7-23
12/24	at Buccaneers	Р	0	0	0	0.0	0.0	0	0	0	0	0	0	0	0	0	0	0	0	0	0	0	0	0	0	0	L	12-30
12/31	Panthers	Р	0	0	0	0.0	0.0	0	0	0	0	0	0	0	0	0	0	0	0	0	0	0	0	0	0	0	W	26-0
2023 TO	TALS	12-6	34	25	9	0.0	0.0	0	0	0	0	0	0	0	4	0	0	0	0	0	0	0	0	0	0	0	9-7	


<sup>+ -</sup> Overtime

Solo Tackles

# 2022 GAME-BY-GAME REGULAR-SEASON STATISTICS (JAGUARS)

						T	ACKL	ES				NTER	CEPT	IONS			0. Fl	JMB				ST			MIS	C		
DATE	OPPONENT	P/S	TK	S	Α	SK	YDS	TFL	YDS	QBH	NO	YDS	LG	TD	PD	FF	FR	TD	YDS	TK	S	Α	FF	FR	S	A	W/L	SCORE
09/11	at Commanders												INAC	TIVE													L	22-28
09/18	Colts												INAC	TIVE													W	24-0
09/25	at Chargers	Р	0	0	0	0.0	0.0	0	0	0	0	0	0	0	0	0	0	0	0	0	0	0	0	0	0	0	W	38-10
10/02	at Eagles												INAC	TIVE													L	21-29
10/09	Texans												INAC	TIVE													L	6-13
10/16	at Colts												INAC	TIVE													L	27-34
10/23	Giants	Р	0	0	0	0.0	0.0	0	0	0	0	0	0	0	0	0	0	0	0	0	0	0	0	0	0	0	L	17-23
10/30	Broncos	Р	0	0	0	0.0	0.0	0	0	0	0	0	0	0	0	0	0	0	0	0	0	0	0	0	0	0	L	17-21
11/06	Raiders	Р	2	1	1	0.0	0.0	0	0	0	0	0	0	0	0	0	0	0	0	0	0	0	0	0	0	0	W	27-20
11/13	at Chiefs	Р	3	3	0	0.0	0.0	0	0	0	0	0	0	0	0	0	0	0	0	0	0	0	0	0	0	0	L	17-27
11/27	Ravens	Р	0	0	0	0.0	0.0	0	0	0	0	0	0	0	0	0	0	0	0	0	0	0	0	0	0	0	W	28-27
12/04	at Lions	S	0	0	0	0.0	0.0	0	0	0	0	0	0	0	0	0	0	0	0	1	0	1	0	0	0	0	L	14-40
12/11	at Titans	Р	0	0	0	0.0	0.0	0	0	0	0	0	0	0	0	0	0	0	0	0	0	0	0	0	0	0	W	36-22
12/18	Cowboys												INAC	TIVE													W	40-34+
12/22	at Jets												INAC	TIVE													W	19-3
01/01	at Texans												INAC	TIVE													W	31-3
01/07	Titans												INAC	TIVE													W	20-16
2022 TO	TALS	8-1	5	4	1	0.0	0.0	0	0	0	0	0	0	0	0	0	0	0	0	1	0	1	0	0	0	0	9-8	

<sup>+ -</sup> Overtime



# TYSON CAMPBELL 32

**POSITION: CORNERBACK** HT: 6-1 WT: 195 DOB: 3-17-2000 **COLLEGE: GEORGIA** HOMETOWN: MIRAMAR, FLA.

ACQ: D2-'21 EXP: 3rd YEAR



@tysoncampbell\_



@tysoncampbell\_



# **KEY TRANSACTIONS:**

Originally drafted by Jacksonville in the second round (33rd overall) in the 2021 draft

### 2023 (Jaguars)

- 12/31 vs. CAR: Started at cornerback and played all 54 defensive snaps... Recorded eight total tackles (six solo), one tackle for loss and one pass defensed

- 12/24 at T.B.: Started at cornerback and posted six total tackles (four solo)
  12/17 vs. BAL: Inactive (quad)
  12/10 at CLE: Inactive (quad)
  12/4 vs. CIN: Started at cornerback and recorded six total tackles (four solo)... Played all 73 defensive snaps
- 11/26 at HOU: Inactive (hamstring)
- 11/19 vs. TEN: Inactive (hamstring)
- 11/12 vs. S.F.: Started at cornerback and recorded three total tackles (two solo)... Saw action on special teams... Left the game with a 10/19 at N.O.: Inactive (hamstring)
  10/15 vs. IND: Started at cornerback and posted three tackles (one solo)... Saw action on special teams... Left the game with a hamstring

- 10/8 at BUF: Started at cornerback and recorded five total tackles (three solo) and one tackle for loss... Played all 60 defensive snaps and
- four snaps on special teams 10/1 vs. ATL: Started at cornerback and posted six total tackles (five solo) and two passes defensed... Played all 58 defensive snaps and three snaps on special teams
  9/24 vs. HOU: Started at cornerback and recorded three total tackles (two solo)
- 9/17 vs. K.C.: Started at cornerback and posted three solo tackles and five assisted tackles... Played all 67 defensive snaps
- 9/10 at IND: Started at cornerback and recorded one interception, marking his sixth-career interception and second in a season opener... Posted one forced fumble for the second time in his career... Recorded six solo tackles and a pass defensed

# 2022 (Jaguars)

- Started in all 17 regular season games and both postseason games... In the regular season he posted 70 tackles (55 solo), a career-high 15 passes defensed, a career-high three interceptions including one 29-yard return, two tackles for loss, two fumble recoveries and one forced fumble... In the postseason he totaled six tackles (five solo)
- 1/1 at HOU: Started at cornerback and recorded three tackles (two solo) and one fumble recovery that he returned for his first career touchdown to put the Jaguars ahead 21-0

  • 10/16 at IND: Started at cornerback and recorded seven tackles (seven solo), three passes defensed, and one forced fumble... Campbell
- rpassed 100 tackles for his career (101 total tackles)
- 9/11 at WAS: Started at cornerback and recorded three tackles (two solo) and his third career interception... Campbell became the first Jaquars player since 2020 (S Andrew Wingard and CB CJ Henderson) to record an interception in Week 1

### 2021 (Jaguars)

- Concluded his rookie season with 14 starts in 15 games played... Had 73 total tackles, two interceptions and 10 passes defensed
- 12/19 vs. HOU: Started at cornerback and recorded his second INT of the season, becoming the first Jaguars rookie cornerback since 2016 (Jalen Ramsey) to record at least two INTs in a season... Finished with four tackles, two passes defensed and one INT

  11/28 vs. ATL: Started at cornerback and posted the first INT of his career when he picked off Falcons QB Matt Ryan with 19 seconds
- remaining in the first half... Campbell finished the game with three tackles, three passes defensed and one INT... He is the fourth Jaquars rookie in the last 20 years to record at least three passes defensed and one INT in a single game, joining CBs CJ Henderson (2020), Jalen Ramsey (2016, twice) and S Marlon McCree (2002)

- Played in 33 games at Georgia, including 30 starts and recorded 89 tackles, 11 passes defensed, three fumble recoveries, one INT and one forced fumble
- In 2018 against Missouri, he forced, recovered and returned a first-quarter fumble for a 64-yard touchdown

- On June 10, 2023 hosted his first football camp with 300 local youth football athletes
- Attended the 2022 DUUUVAL draft party and Daily's Place as a player panelist
   2A state champion in the 100 meters and 200 meters
- Led American Heritage High School to a 50-5 record, including undefeated seasons as state champions in his junior and senior campaigns

				TYSC	IN CA	MPB	ELL'S	NFL F	REGU	LAR SI	EASON	DEF	ENSIV	E ST	ATIS	TICS											
							TAC	KLES				П	NTERC	EPT	IONS	;		0. F	UME	3			ST			MIS	SC
DATE	TEAM	GP	GS	TK	S	Α	TFL	YDS	SK	YDS	QBH	О	YDS	LG	TD	PD	FF	FR	TD	YDS	TK	S	Α	FF	FR	S	Α
2021	Jaguars	15	14	73	49	24	2	4	0.0	0.0	0	2	3	3	0	10	0	0	0	0	0	0	0	0	0	0	0
2022	Jaguars	17	17	70	55	15	2	9	0.0	0.0	0	3	32	29	0	15	1	2	1	12	0	0	0	0	0	0	0
2023	Jaguars	10	10	54	36	18	2	5	0.0	0.0	0	1	0	0	0	5	1	0	0	0	0	0	0	0	0	0	0
NFL TO	TALS	42	41	197	140	57	6	18	0.0	0.0	0	6	35	29	0	30	2	2	1	12	0	0	0	0	0	0	0

				Ţ	YSO	N	CAMPI	BELL'S	NFL	POSTS	SEASON	l DEF	ENSIV	E ST	ATIS	TICS											
							T/	ACKLE	S				NTERC	EPT	IONS	3		0. F	UMB	}			ST			MIS	SC.
DATE	TEAM	GP	GS	TK	S	Α	TFL	YDS	SK	YDS	QBH	NO	YDS	G	TD	PD	귀	FR	TD	YDS	TK	S	Α	FF	FR	S	Α
2022	Jaguars	2	2	6	5	1	0	0	0.0	0.0	0	0	0	0	0	0	0	0	0	0	0	0	0	0	0	0	0
NFL TO	TALS	2	2	6	5	1	0	0	0.0	0.0	0	0	0	0	0	0	0	0	0	0	0	0	0	0	0	0	0

## **SINGLE-GAME HIGHS: DEFENSIVE**

Total Tackles	9 at Cincinnati Bengals, Sep 30, 2021	Tackles For Loss	1 vs. Carolina Panthers, Dec 31, 2023
	8 vs. Carolina Panthers, Dec 31, 2023		1 at Buffalo Bills, Oct 08, 2023
	3 more at 8.		4 more at 1.
Solo Tackles	7 at New York Jets, Dec 22, 2022	Interceptions	1 vs. Tennessee Titans, Jan 07, 2023
	7 at Indianapolis Colts, Oct 16, 2022		1 vs. Denver Broncos, Oct 30, 2022
Passes Defensed	3 at Tennessee Titans, Dec 11, 2022		3 more at 1.
	3 at Indianapolis Colts, Oct 16, 2022	Interception Return Yards	29 vs. Tennessee Titans, Jan 07, 2023
	1 more at 3.		3 at Washington Commanders, Sep 11, 2022
Forced Fumbles	1 at Indianapolis Colts, Sep 10, 2023		1 more at 3.
	1 at Indianapolis Colts, Oct 16, 2022	Longest Opp Fumble Return	<b>n</b> 12 at Houston Texans, Jan 01, 2023
Fumble Recoveries	1 vs. Baltimore Ravens, Nov 27, 2022		

## SINGLE-GAME HIGHS - POSTSEASON: DEFENSIVE

Total Tackles4 vs. Los Angeles Chargers, Jan 14, 2023Solo Tackles3 vs. Los Angeles Chargers, Jan 14, 20232 at Kansas City Chiefs, Jan 21, 20232 at Kansas City Chiefs, Jan 21, 2023

# 2023 GAME-BY-GAME REGULAR-SEASON STATISTICS (JAGUARS)

						TA	CKLE	S			11	ITERCI	РΤ	ONS			0. Fl	JMB	}			ST			MIS	C		
DATE	OPPONENT	P/S	TK	S	Α	SK	YDS	TFL	YDS	QBH	NO	YDS	LG	TD	PD	FF	FR	TD	YDS	TK	S	Α	FF	FR	S	Α	W/L	SCORE
09/10	at Colts	S	6	6	0	0.0	0.0	0	0	0	1	0	0	0	1	1	0	0	0	0	0	0	0	0	0	0	W	31-21
09/17	Chiefs	S	8	3	5	0.0	0.0	0	0	0	0	0	0	0	0	0	0	0	0	0	0	0	0	0	0	0	L	9-17
09/24	Texans	S	3	2	1	0.0	0.0	0	0	0	0	0	0	0	0	0	0	0	0	0	0	0	0	0	0	0	L	17-37
10/01	Falcons	S	6	5	1	0.0	0.0	0	0	0	0	0	0	0	2	0	0	0	0	0	0	0	0	0	0	0	W	23-7
10/08	at Bills	S	5	3	2	0.0	0.0	1	1	0	0	0	0	0	1	0	0	0	0	0	0	0	0	0	0	0	W	25-20
10/15	Colts	S	3	1	2	0.0	0.0	0	0	0	0	0	0	0	0	0	0	0	0	0	0	0	0	0	0	0	W	37-20
10/19	at Saints											IN.	ACT	IVE													W	31-24
10/29	at Steelers											ON INA	CTI	VE LI	ST												W	20-10
11/12	49ers	S	3	2	1	0.0	0.0	0	0	0	0	0	0	0	0	0	0	0	0	0	0	0	0	0	0	0	L	3-34
11/19	Titans											ON INA	CTI	VE LI	ST												W	34-14
11/26	at Texans											ON INA	CTI	VE LI	ST												W	24-21
12/04	Bengals	S	6	4	2	0.0	0.0	0	0	0	0	0	0	0	0	0	0	0	0	0	0	0	0	0	0	0	L	31-34+
12/10	at Browns											ON INA	CTI	VE LI	ST												L	27-31
12/17	Ravens											ON INA	CTI	VE LI	ST												L	7-23
12/24	at Buccaneers	S	6	4	2	0.0	0.0	0	0	0	0	0	0	0	0	0	0	0	0	0	0	0	0	0	0	0	L	12-30
12/31	Panthers	S	8	6	2	0.0	0.0	1	4	0	0	0	0	0	1	0	0	0	0	0	0	0	0	0	0	0	W	26-0
2023 TO	TALS	10-10	54	36	18	0.0	0.0	2	5	0	1	0	0	0	5	1	0	0	0	0	0	0	0	0	0	0	9-7	

+ - Overtime


# 2022 GAME-BY-GAME REGULAR-SEASON STATISTICS (JAGUARS)

						TΑ	CKLES	5			IN.	TERC	EPT	ONS			0. Fl	JMB	}		5	I		١	4IS(	C		
DATE	OPPONENT	P/S	TK	S	Α	SK	YDS	TFL	YDS	QBH	NO	YDS	LG	TD	PD	FF	FR	TD	YDS	TK	S	A F	F FF	₹	S	Α	W/L	SCORE
09/11	at Commanders	S	3	2	1	0.0	0.0	0	0	0	1	3	3	0	1	0	0	0	0	0	0	0	0 (	)	0	0	L	22-28
09/18	Colts	S	3	3	0	0.0	0.0	0	0	0	0	0	0	0	0	0	0	0	0	0	0	0	0 (	וו	0	0	W	24-0
09/25	at Chargers	S	4	4	0	0.0	0.0	1	5	0	0	0	0	0	1	0	0	0	0	0	0	0	0 (	)	0	0	W	38-10
10/02	at Eagles	S	5	2	3	0.0	0.0	0	0	0	0	0	0	0	1	0	0	0	0	0	0	0	0 (	)	0	0	L	21-29
10/09	Texans	S	6	4	2	0.0	0.0	0	0	0	0	0	0	0	0	0	0	0	0	0	0	0	0 (	)	0	0	L	6-13
10/16	at Colts	S	7	7	0	0.0	0.0	0	0	0	0	0	0	0	3	1	0	0	0	0	0	0	0 (	)	0	0	L	27-34
10/23	Giants	S	7	5	2	0.0	0.0	0	0	0	0	0	0	0	0	0	0	0	0	0	0	0	0 (	)	0	0	L	17-23
10/30	Broncos	S	5	3	2	0.0	0.0	0	0	0	1	0	0	0	1	0	0	0	0	0	0	0	0 (	)	0	0	L	17-21
11/06	Raiders	S	2	2	0	0.0	0.0	0	0	0	0	0	0	0	1	0	0	0	0	0	0	0	0 (	)	0	0	W	27-20
11/13	at Chiefs	S	2	2	0	0.0	0.0	0	0	0	0	0	0	0	0	0	0	0	0	0	0	0	0 (	)	0	0	L	17-27
11/27	Ravens	S	1	1	0	0.0	0.0	0	0	0	0	0	0	0	0	0	1	0	0	0	0	0	0 (	)	0	0	W	28-27
12/04	at Lions	S	4	4	0	0.0	0.0	0	0	0	0	0	0	0	1	0	0	0	0	0	0	0	0 (	)	0	0	L	14-40
12/11	at Titans	S	1	0	1	0.0	0.0	0	0	0	0	0	0	0	3	0	0	0	0	0	0	0	0 (	)	0	0	W	36-22
12/18	Cowboys	S	5	4	1	0.0	0.0	0	0	0	0	0	0	0	0	0	0	0	0	0	0	0	0 (	)	0	0	W	40-34+
12/22	at Jets	S	7	7	0	0.0	0.0	1	4	0	0	0	0	0	2	0	0	0	0	0	0	0	0 (	)	0	0	W	19-3
01/01	at Texans	S	3	2	1	0.0	0.0	0	0	0	0	0	0	0	0	0	1	1	12	0	0	0	0 (	)	0	0	W	31-3
01/07	Titans	S	5	3	2	0.0	0.0	0	0	0	1	29	29	0	1	0	0	0	0	0	0	0	0 (	)	0	0	W	20-16
2022 TO	TALS	17-17	70	55	15	0.0	0.0	2	9	0	3	32	29	0	15	1	2	1	12	0	0	0	0 (	)	0	0	9-8	

<sup>+ -</sup> Overtime

# 2022 GAME-BY-GAME POSTSEASON STATISTICS (JAGUARS)

						_													-									
							ACKL	ES			11	NTERC	EPT	IONS	;		0. F	UME	}			ST			MIS	C		
DATE	OPPONENT	P/S	TK	S	Α	SK	YDS	TFL	YDS	QBH	NO	YDS	LG	TD	PD	FF	FR	TD	YDS	TK	S	Α	FF	FR	S	Α	W/L	SCORE
01/14	Chargers	S	4	3	1	0.0	0.0	0	0	0	0	0	0	0	0	0	0	0	0	0	0	0	0	0	0	0	W	31-30
01/21	at Chiefs	S	2	2	0	0.0	0.0	0	0	0	0	0	0	0	0	0	0	0	0	0	0	0	0	0	0	0	L	20-27
2022 TO	OTALS	2-2	6	5	1	0.0	0.0	0	0	0	0	0	0	0	0	0	0	0	0	0	0	0	0	0	0	0	1-1	



# K'LAVON CHAISSON 45

**POSITION: OUTSIDE LINEBACKER** HT: 6-3 WT: 245 DOB: 7-25-1999 **COLLEGE: LSU HOMETOWN: HOUSTON, TEXAS** ACQ: D1-'20



@S4CKGURU



@s4ckguru



• Originally drafted by Jacksonville in the first round (20th overall) in the 2020 draft... Pronounced KAY-luh-vahn Chase-on

### 2023 (Jaguars)

- 12/31 vs. CAR: Saw action on defense and on special teams
- 12/24 at T.B.: Posted two total tackles (one solo) and saw action on special teams
- 12/17 vs. BAL: Recorded one solo tackle and one quarterback hit... Saw action on special teams 12/10 at CLE: Saw action at outside linebacker and on special teams
- 12/4 vs. CIN: Posted two solo tackles and one quarterback hit... Both tackles were a tackle for loss... Saw action on special teams
- 11/26 at HOU: Recorded one quarterback hit and saw action on special teams

EXP: 4th YEAR

- 11/19 vs. TEN: Recorded one tackle and saw action on special teams... Played his 50th career game
- 11/12 vs. S.F.: Posted one solo tackle and saw action on special teams
- 10/29 at PIT: Recorded one solo tackle, one quarterback hit and one pass defensed... Saw action on special teams
- 10/19 at N.O.: Saw action on defense and on special teams
  10/15 vs. IND: Posted one tackle and 1.0 sack for a four-yard loss... Marked his second sack of the season... Saw action on special teams
- 10/8 at BUF: Recorded one tackle and saw action on special teams
- 10/1 vs. ATL: Posted one quarterback hit... Saw action on special teams
- 9/24 vs. HOU: Recorded one tackle and one quarterback hit... Saw action on special teams
- 9/17 vs. K.C.: Posted 1.0 sack for a seven-yard loss... Recorded two tackles and saw action on special teams
- 9/10 at IND: Saw action at outside linebacker and on special teams in season opener

#### 2022 (Jaguars)

- Saw action in nine regular season games and two postseason games... In the regular season he recorded nine tackles (six solo), 1.0 sack, and one special teams tackle... In the postseason he recorded two tackles and one special teams tackle
   1/1 at HOU: Saw action on defense and special teams and posted four tackles (three solo) and 1.0 sack
- 9/11 at WAS: Recorded one tackle and one special teams tackle

#### 2021 (Jaguars)

- Finished the season with eight starts in 15 games played... Produced 31 total tackles, four QB hits and 1.0 sack
- 10/10 vs. TEN: Started at outside linebacker and finished with a career-high six tackles, including 1.0 sack, two tackles for loss and three
- 9/30 at CIN: Saw action on defense and had one tackle and one QB hit

#### 2020 (Jaguars)

- Saw action in all 16 games as a rookie, starting three... Amassed 19 tackles (12 solo), three tackles for loss, 1.0 sack and one pass defensed
- 9/13 vs. IND: Saw extensive action (46 snaps) at defensive end in his NFL debut and posted two tackles (one solo) 9/20 at TEN: Saw action at defensive end and posted two tackles, including his first career sack
- 10/11 at HOU: Made his first career start at defensive end and tallied one tackle and one pass defensed

- Played in 26 games with 17 starts in his three years with the Tigers
  Capped career with 92 tackles, 19.0 tackles for loss and 9.5 sacks
  Three-time member of the SEC Academic Honor Roll

- Inspired by his late father, Kelvin, who was a linebacker at Baylor from 1999-2001
   "I'm not going to sit here and lie to you and say I've always dreamed of playing at the next level or I've always dreamed about playing in the NFL because that's not true. The inspiration to play the sport was something that ran deeper. With my size and the tradition in my family involving the sport, it was sort of an obligation or you were looked at differently."

  Created an Instagram account for his dog, Prince Nino: @lifeofnino.
- Also passionate about financial literacy, the environment and social justice

				K'LA	VON	CH/	ISSO	N'S NF	L RE	GULAR	SEASO	IN DE	FENS	VE S	STAT	ISTIC	S										
							TΑ	CKLES	3			I١	ITERC	EPT	IONS	5		0. F	UME	}			ST			MIS	SC
DATE	TEAM	GP	GS	TK	S	Α	TFL	YDS	SK	YDS	QBH	NO	YDS	LG	TD	PD	FF	FR	TD	YDS	TK	S	Α	FF	FR	S	Α
2020	Jaguars	16	3	19	12	7	3	13	1.0	8.0	9	0	0	0	0	1	0	0	0	0	0	0	0	0	0	0	0
2021	Jaguars	15	8	31	20	11	3	5	1.0	2.0	4	0	0	0	0	0	0	0	0	0	0	0	0	0	0	0	0
2022	Jaguars	9	0	9	6	3	1	9	1.0	9.0	2	0	0	0	0	0	0	0	0	0	1	1	0	0	0	0	0
2023	Jaguars	16	0	13	9	4	4	18	2.0	11.0	8	0	0	0	0	1	0	0	0	0	0	0	0	0	0	0	0
NFL TO	TALS	56	11	72	47	25	11	45	5.0	30.0	23	0	0	0	0	2	0	0	0	0	1	1	0	0	0	0	0



				K'	LAV	ON	CHAI	SSON'	s nfl	POST	SEASO	ON DE	FENSI	VE S	ATI	STIC	3										
							T	ACKLE	S				NTERO	EPTI	ONS	;		0. F	UME	3			ST			MIS	SC
DATE	TEAM	GP	GS	TK	S	Α	TFL	YDS	SK	YDS	QBH	ОИ	YDS	LG	TD	PD	FF	FR	TD	YDS	TK	S	Α	FF	FR	S	Α
2022	Jaguars	2	0	2	1	1	0	0	0.0	0.0	0	0	0	0	0	0	0	0	0	0	1	0	1	0	0	0	0
NFL TO	TALS	2	0	2	1	1	0	0	0.0	0.0	0	0	0	0	0	0	0	0	0	0	1	0	1	0	0	0	0

## SINGLE-GAME HIGHS: DEFENSIVE

**Passes Defensed** 

**Tackles For Loss** 

**Total Tackles** 6 vs. Tennessee Titans, Oct 10, 2021

4 at Houston Texans, Jan 01, 2023

...1 more at 4.

**Solo Tackles** 3 at Houston Texans, Jan 01, 2023

3 vs. San Francisco 49ers, Nov 21, 2021

...1 more at 3.

Sacks 1.0 at Houston Texans, Jan 01, 2023

1.0 vs. Tennessee Titans, Oct 10, 2021

...1 more at 1.0.

## SINGLE-GAME HIGHS - POSTSEASON: DEFENSIVE

**Total Tackles** 1 at Kansas City Chiefs, Jan 21, 2023

1 vs. Los Angeles Chargers, Jan 14, 2023

Solo Tackles 1 vs. Los Angeles Chargers, Jan 14, 2023

Special Teams Tackles 1 at Washington Commanders, Sep 11, 2022

1 at Pittsburgh Steelers, Oct 29, 2023 1 at Houston Texans, Oct 11, 2020

2 vs. Cincinnati Bengals, Dec 04, 2023

2 vs. Tennessee Titans, Oct 10, 2021

# 2023 GAME-BY-GAME REGULAR-SEASON STATISTICS (JAGUARS)

						T	ACKL	ES			IN	TERC	EPTI	ONS			0. F	UMB				ST			MIS	С		
DATE	OPPONENT	P/S	TK	S	Α	SK	YDS	TFL	YDS	QBH	NO	YDS	LG	TD	PD	FF	FR	TD	YDS	TK	S	Α	FF	FR	S	Α	W/L	SCORE
09/10	at Colts	Р	0	0	0	0.0	0.0	0	0	0	0	0	0	0	0	0	0	0	0	0	0	0	0	0	0	0	W	31-21
09/17	Chiefs	Р	2	1	1	1.0	7.0	1	7	1	0	0	0	0	0	0	0	0	0	0	0	0	0	0	0	0	L	9-17
09/24	Texans	Р	1	1	0	0.0	0.0	0	0	1	0	0	0	0	0	0	0	0	0	0	0	0	0	0	0	0	L	17-37
10/01	Falcons	Р	0	0	0	0.0	0.0	0	0	1	0	0	0	0	0	0	0	0	0	0	0	0	0	0	0	0	W	23-7
10/08	at Bills	Р	1	0	1	0.0	0.0	0	0	0	0	0	0	0	0	0	0	0	0	0	0	0	0	0	0	0	W	25-20
10/15	Colts	Р	1	1	0	1.0	4.0	1	4	1	0	0	0	0	0	0	0	0	0	0	0	0	0	0	0	0	W	37-20
10/19	at Saints	Р	0	0	0	0.0	0.0	0	0	0	0	0	0	0	0	0	0	0	0	0	0	0	0	0	0	0	W	31-24
10/29	at Steelers	Р	1	1	0	0.0	0.0	0	0	1	0	0	0	0	1	0	0	0	0	0	0	0	0	0	0	0	W	20-10
11/12	49ers	Р	1	1	0	0.0	0.0	0	0	0	0	0	0	0	0	0	0	0	0	0	0	0	0	0	0	0	L	3-34
11/19	Titans	Р	1	0	1	0.0	0.0	0	0	0	0	0	0	0	0	0	0	0	0	0	0	0	0	0	0	0	W	34-14
11/26	at Texans	Р	0	0	0	0.0	0.0	0	0	1	0	0	0	0	0	0	0	0	0	0	0	0	0	0	0	0	W	24-21
12/04	Bengals	Р	2	2	0	0.0	0.0	2	7	1	0	0	0	0	0	0	0	0	0	0	0	0	0	0	0	0	L	31-34+
12/10	at Browns	Р	0	0	0	0.0	0.0	0	0	0	0	0	0	0	0	0	0	0	0	0	0	0	0	0	0	0	L	27-31
12/17	Ravens	Р	1	1	0	0.0	0.0	0	0	1	0	0	0	0	0	0	0	0	0	0	0	0	0	0	0	0	L	7-23
12/24	at Buccaneers	Р	2	1	1	0.0	0.0	0	0	0	0	0	0	0	0	0	0	0	0	0	0	0	0	0	0	0	L	12-30
12/31	Panthers	Р	0	0	0	0.0	0.0	0	0	0	0	0	0	0	0	0	0	0	0	0	0	0	0	0	0	0	W	26-0
2023 TO	TALS	16-0	13	9	4	2.0	11.0	4	18	8	0	0	0	0	1	0	0	0	0	0	0	0	0	0	0	0	9-7	

<sup>+ -</sup> Overtime

### 2022 GAME-BY-GAME REGULAR-SEASON STATISTICS (JAGUARS)

						T	ACKL	ES			١N	ITERC	EPTI	ONS			0. Fl	JMB				ST			MIS	C		
DATE	OPPONENT	P/S	TK	S	Α	SK	YDS	TFL	YDS	QBH	NO	YDS	LG	TD	PD	FF	FR	TD	YDS	TK	S	Α	FF	FR	S	Α	W/L	SCORE
09/11	at Commanders	Р	1	1	0	0.0	0.0	0	0	0	0	0	0	0	0	0	0	0	0	1	1	0	0	0	0	0	L	22-28
09/18	Colts	Р	1	0	1	0.0	0.0	0	0	0	0	0	0	0	0	0	0	0	0	0	0	0	0	0	0	0	W	24-0
09/25	at Chargers	Р	0	0	0	0.0	0.0	0	0	0	0	0	0	0	0	0	0	0	0	0	0	0	0	0	0	0	W	38-10
10/02	at Eagles												NAC <sup>*</sup>	TIVE													L	21-29
10/09	Texans	Р	0	0	0	0.0	0.0	0	0	0	0	0	0	0	0	0	0	0	0	0	0	0	0	0	0	0	L	6-13
10/16	at Colts											INJU	RED I	RESE	RVI	Ε											L	27-34
10/23	Giants											INJU	RED I	RESE	RVI	Ε											L	17-23
10/30	Broncos											INJU	RED I	RESE	RVI	Ε											L	17-21
11/06	Raiders											INJU	RED I	RESE	RVI	Ε											W	27-20
11/13	at Chiefs											INJU	RED I	RESE	RVI	Ε											L	17-27
11/27	Ravens								INJ	URED	RES	ERVE	- DES	SIGN	ATE	D FO	R RI	ETUF	RN								W	28-27
12/04	at Lions								INJ	URED	RES	ERVE	- DES	SIGN	ATE	D FO	R RI	ETUF	RN								L	14-40
12/11	at Titans	Р	1	0	1	0.0	0.0	0	0	0	0	0	0	0	0	0	0	0	0	0	0	0	0	0	0	0	W	36-22
12/18	Cowboys	Р	0	0	0	0.0	0.0	0	0	1	0	0	0	0	0	0	0	0	0	0	0	0	0	0	0	0	W	40-34+
12/22	at Jets	Р	1	1	0	0.0	0.0	0	0	0	0	0	0	0	0	0	0	0	0	0	0	0	0	0	0	0	W	19-3
01/01	at Texans	Р	4	3	1	1.0	9.0	1	9	1	0	0	0	0	0	0	0	0	0	0	0	0	0	0	0	0	W	31-3
01/07	Titans	Р	1	1	0	0.0	0.0	0	0	0	0	0	0	0	0	0	0	0	0	0	0	0	0	0	0	0	W	20-16
2022 TO	OTALS	9-0	9	6	3	1.0	9.0	1	9	2	0	0	0	O	0	O	0	Ω	0	1	1	0	0	0	n	0	9-8	

<sup>+ -</sup> Overtime



# 2022 GAME-BY-GAME POSTSEASON STATISTICS (JAGUARS)

						T	ACKL	ES			II	ITERC	EPT	IONS			0. F	UMB	}			ST			MIS	C		
DATE	OPPONENT	P/S	TK	S	Α	SK	YDS	TFL	YDS	QBH	NO	YDS	LG	TD	PD	FF	FR	TD	YDS	TK	S	Α	FF	FR	S	Α	W/L	SCORE
01/14	Chargers	Р	1	1	0	0.0	0.0	0	0	0	0	0	0	0	0	0	0	0	0	0	0	0	0	0	0	0	W	31-30
01/21	at Chiefs	Р	1	0	1	0.0	0.0	0	0	0	0	0	0	0	0	0	0	0	0	1	0	1	0	0	0	0	L	20-27
2022 TO	TALS	2-0	2	1	1	0.0	0.0	0	0	0	0	0	0	0	0	0	0	0	0	1	0	1	0	0	0	0	1-1	



# ANDRE CISCO 5

**POSITION: SAFETY** HT: 6-0 WT: 210 DOB: 3-23-2000 **COLLEGE: SYRACUSE** HOMETOWN: QUEENS, N.Y. ACQ: D3-'21



andrecisco7



@cincocisco



Originally drafted by Jacksonville in the third round (65th overall) in the 2021 draft

EXP: 3rd YEAR

### 2023 (Jaguars)

- 12/31 vs. CAR: Started at safety and recorded three total tackles (two solo)... Saw action on special teams
- 12/24 at T.B.: Started at safety and posted one solo tackle... Saw action on special teams

- 12/17 vs. BAL: Inactive (groin)
  12/10 at CLE: Started at safety and recorded three solo tackles... Saw action on special teams... Left the game in the second half with a
- groin injury
  12/4 vs. CIN: Started at safety and played 70 of 73 defensive snaps... Recorded seven total tackles (six solo) and saw action on special
- 11/26 at HOU: Started at safety and played all 60 defensive snaps... Posted three total tackles (one solo) and saw action on special teams

11/19 vs. TEN: Started at safety and recorded five total tackles (one solo) and a 0.5 sack... Saw action on special teams 11/12 vs. S.F.: Started at safety and played all 62 defensive snaps... Recorded four total tackles (two solo) and saw action on special

- 10/29 at PIT: Inactive (hamstring)
  10/19 at N.O.: Started at safety and posted two total tackles (one solo)... Saw action on special teams... Left the game in the second half due to cramps
  10/15 vs. IND: Started at safety and recorded five solo tackles and one interception for 21 yards... Interception marked his third of the
- season... Tied for the most interceptions in the NFL... Saw action on special teams
- 10/8 at BUF: Started at safety and posted four total tackles (three solo)... Played all 60 defensive snaps and nine snaps on special teams 10/1 vs. ATL: Started at safety and recorded four solo tackles, one pass defensed and one interception for 18 yards... Saw action on
- 9/24 vs. HOU: Started at safety and posted seven total tackles (four solo)... Played all 56 defensive plays and 11 plays on special teams
- 9/17 vs. K.C.: Started at safety and recorded an interception for the fourth time in his career... Posted two combined tackles and two asses defensed... Saw action on special teams

• 9/10 at IND: Started at free safety and recorded a forced fumble with a single-game career-high 10 total tackles

### 2022 (Jaguars)

- Started in 15 regular season games after being inactive with a shoulder injury for two, and started both postseason games... In the regular season he posted a career-high 70 tackles (46 solo),10 passes defensed, three interceptions including one 59-yard touchdown return, 1.0 sack, and three solo tackles on special teams... In the postseason he recorded eight tackles (seven solo)... His 59-yard interception for a touchdown was the Jaguars longest interception touchdown return since S Tashaun Gipson recorded a 67-yard return in 2017

  • 12/22 at NYJ: Started at safety and recorded three tackles (one solo) and 1.0 sack... His sack in the first quarter marked the first of his
- career

10/16 at IND: Started at safety and posted a career-high nine tackles, including a career-high six solo
10/2 at PHI: Started at safety and recorded three tackles (two solo), one pass defensed, and one interception returned 59 yards for a touchdown... His pick six was the first of his career
• 9/18 vs. IND: Started at safety and recorded a team-high six tackles (four solo) and his first career interception

#### 2021 (Jaguars)

- Concluded his rookie season with 21 total tackles, two passes defensed and one forced fumble
- 1/9 vs. IND: Started at safety and recorded four total tackles (three solo) and one forced fumble 12/26 at NYJ: Made the first start of his NFL career... Recorded four total tackles (two solo) and one pass defensed
- 9/12 at HOU: Saw action on defense and special teams in his NFL debut... Recorded one solo tackle

- Played in 24 games at Syracuse
- Finished his career with 136 total tackles (94 solo), 13 interceptions and 29 passes defensed Three-year starter for the Orange and two-time All-ACC selection

His 12 INTs from 2018-19 were the most by any player in college football during that span

- In April of 2023, performed stand-up comedy at a open mic night in New Orleans
  Attended the 2022 and 2023 DUUUVAL Draft Party at Daily's Place as a player panelist
- Has two sisters
- As a senior at IMG Academy, had 15 tackles, one interception, four passes defensed and recovered three fumbles as IMG finished ranked No. 2 in the USA Today Super 25 poll



				AN	DRE (	CISC	0'S N	IFL RE	GULA	R SEA	SON D	EFEN	SIVE	STATI	STIC	S											
							TAC	KLES					NTER	CEPTI	ONS			0. F	UME	3			ST			MIS	C
DATE	TEAM	GP	GS	TK	S	Α	TFL	YDS	SK	YDS	QBH	ИО	YDS	LG	TD	PD	FF	FR	TD	YDS	ΤK	S	Α	FF	FR	S	Α
2021	Jaguars	17	3	21	17	4	0	0	0.0	0.0	0	0	0	0	0	2	1	0	0	0	5	2	3	1	0	0	0
2022	Jaguars	15	15	70	46	24	1	8	1.0	8.0	1	3	72	59t	1	10	0	0	0	0	3	3	0	0	0	0	0
2023	Jaguars	14	14	60	41	19	1	1	0.5	3.5	1	3	39	21	0	4	1	0	0	0	0	0	0	0	0	0	0
NFL TO	TALS	46	32	151	104	47	2	9	1.5	11.5	2	6	111	59T	1	16	2	0	0	0	8	5	3	1	0	0	0

					AN	DR	E CISI	co's N	IFL PO	ISTSE	ASON	1)444	NSIVE	STA	IISII	CS											
							T	ACKLE	S				NTERO	EPT	IONS	;		0. F	UME	3			ST			MI	SC
DATE	TEAM	GP	GS	ΤK	S	Α	TFL	YDS	SK	YDS	QBH	NO	YDS	LG	TD	PD	FF	FR	TD	YDS	TK	S	Α	FF	FR	S	Α
2022	Jaguars	2	2	8	7	1	0	0	0.0	0.0	0	0	0	0	0	1	0	0	0	0	0	0	0	0	0	0	0
NFL TO	TALS	2	2	8	7	1	0	0	0.0	0.0	0	0	0	0	0	1	0	0	0	0	0	0	0	0	0	0	0

## SINGLE-GAME HIGHS: DEFENSIVE

**Total Tackles** 10 at Indianapolis Colts, Sep 10, 2023 Tackles For Loss 1 vs. Atlanta Falcons, Oct 01, 2023 9 at Indianapolis Colts, Oct 16, 2022 1 at New York Jets, Dec 22, 2022 Solo Tackles 7 at Indianapolis Colts, Sep 10, 2023 Interceptions 1 vs. Indianapolis Colts, Oct 15, 2023 7 vs. New York Giants, Oct 23, 2022 1 vs. Atlanta Falcons, Oct 01, 2023 Sacks 1.0 at New York Jets, Dec 22, 2022 ...4 more at 1. 59 at Philadelphia Eagles, Oct 02, 2022 0.5 vs. Tennessee Titans, Nov 19, 2023 **Interception Return Yards Passes Defensed** 2 vs. Kansas City Chiefs, Sep 17, 2023 21 vs. Indianapolis Colts, Oct 15, 2023 2 vs. Baltimore Ravens, Nov 27, 2022 **Special Teams Tackles** 1 vs. Dallas Cowboys, Dec 18, 2022 ...1 more at 2. 1 at Philadelphia Eagles, Oct 02, 2022 Forced Fumbles ...6 more at 1. 1 at Indianapolis Colts, Sep 10, 2023 1 vs. Indianapolis Colts, Jan 09, 2022 Special Teams Forced Fumbles 1 at Tennessee Titans, Dec 12, 2021

#### SINGLE-GAME HIGHS - POSTSEASON: DEFENSIVE

Total Tackles 4 at Kansas City Chiefs, Jan 21, 2023 Passes Defensed 1 vs. Los Angeles Chargers, Jan 14, 2023

Solo Tackles

4 vs. Los Angeles Chargers, Jan 14, 2023
4 vs. Los Angeles Chargers, Jan 14, 2023
3 at Kansas City Chiefs, Jan 21, 2023

# 2023 GAME-BY-GAME REGULAR-SEASON STATISTICS (JAGUARS)

						IΑ	CKLE	5			IN	IERC	EPI	UNS			0. F	UMB				ŠΙ			MIS	C		
DATE	OPPONENT	P/S	TK	S	Α	SK	YDS	TFL	YDS	QBH	NO	YDS	LG	TD	PD	FF	FR	TD	YDS	TK	S	Α	FF	FR	S	Α	W/L	SCORE
09/10	at Colts	S	10	7	3	0.0	0.0	0	0	0	0	0	0	0	0	1	0	0	0	0	0	0	0	0	0	0	W	31-21
09/17	Chiefs	S	2	1	1	0.0	0.0	0	0	0	1	0	0	0	2	0	0	0	0	0	0	0	0	0	0	0	L	9-17
09/24	Texans	S	7	4	3	0.0	0.0	0	0	0	0	0	0	0	0	0	0	0	0	0	0	0	0	0	0	0	L	17-37
10/01	Falcons	S	4	4	0	0.0	0.0	1	1	0	1	18	18	0	1	0	0	0	0	0	0	0	0	0	0	0	W	23-7
10/08	at Bills	S	4	3	1	0.0	0.0	0	0	0	0	0	0	0	0	0	0	0	0	0	0	0	0	0	0	0	W	25-20
10/15	Colts	S	5	5	0	0.0	0.0	0	0	0	1	21	21	0	1	0	0	0	0	0	0	0	0	0	0	0	W	37-20
10/19	at Saints	S	2	1	1	0.0	0.0	0	0	0	0	0	0	0	0	0	0	0	0	0	0	0	0	0	0	0	W	31-24
10/29	at Steelers										0	N INA	ACTI	VE L	IST												W	20-10
11/12	49ers	S	4	2	2	0.0	0.0	0	0	0	0	0	0	0	0	0	0	0	0	0	0	0	0	0	0	0	L	3-34
11/19	Titans	S	5	1	4	0.5	3.5	0	0	1	0	0	0	0	0	0	0	0	0	0	0	0	0	0	0	0	W	34-14
11/26	at Texans	S	3	1	2	0.0	0.0	0	0	0	0	0	0	0	0	0	0	0	0	0	0	0	0	0	0	0	W	24-21
12/04	Bengals	S	7	6	1	0.0	0.0	0	0	0	0	0	0	0	0	0	0	0	0	0	0	0	0	0	0	0	L	31-34+
12/10	at Browns	S	3	3	0	0.0	0.0	0	0	0	0	0	0	0	0	0	0	0	0	0	0	0	0	0	0	0	L	27-31
12/17	Ravens										0	N INA	<b>ACTI</b>	VE L	IST												L	7-23
12/24	at Buccaneers	S	1	1	0	0.0	0.0	0	0	0	0	0	0	0	0	0	0	0	0	0	0	0	0	0	0	0	L	12-30
12/31	Panthers	S	3	2	1	0.0	0.0	0	0	0	0	0	0	0	0	0	0	0	0	0	0	0	0	0	0	0	W	26-0
2023 TC	TALS	14-14	60	41	19	0.5	3.5	1	1	1	3	39	21	0	4	1	0	0	0	0	0	0	0	0	0	0	9-7	

+ - Overtime

# 2022 GAME-BY-GAME REGULAR-SEASON STATISTICS (JAGUARS)

						TA	CKLE	S			ΙN	ITERC	EPTI	ONS		(	0. Fl	JMB			S	T			MIS	С		
DATE	OPPONENT	P/S	TK	S	Α	SK	YDS	TFL	YDS	QBH	NO	YDS	LG	TD	PD	FF	FR	TD	YDS	TK	S	A F	F FI	₹	S	Α	W/L	SCORE
09/11	at Commanders	S	5	5	0	0.0	0.0	0	0	0	0	0	0	0	0	0	0	0	0	0	0	0	0	0	0	0	L	22-28
09/18	Colts	S	6	4	2	0.0	0.0	0	0	0	1	1	1	0	1	0	0	0	0	0	0	0	)	0	0	0	W	24-0
09/25	at Chargers	S	4	2	2	0.0	0.0	0	0	0	0	0	0	0	0	0	0	0	0	1	1	0	)	0	0	0	W	38-10
10/02	at Eagles	S	3	2	1	0.0	0.0	0	0	0	1	59	59	1	1	0	0	0	0	1	1	0	0	0	0	0	L	21-29
10/09	Texans	S	2	1	1	0.0	0.0	0	0	0	0	0	0	0	0	0	0	0	0	0	0	0	)	0	0	0	L	6-13
10/16	at Colts	S	9	6	3	0.0	0.0	0	0	0	0	0	0	0	0	0	0	0	0	0	0	0	0	0	0	0	L	27-34
10/23	Giants	S	8	7	1	0.0	0.0	0	0	0	0	0	0	0	1	0	0	0	0	0	0	0	)	0	0	0	L	17-23
10/30	Broncos	S	4	3	1	0.0	0.0	0	0	0	0	0	0	0	1	0	0	0	0	0	0	0	)	0	0	0	L	17-21
11/06	Raiders	S	6	2	4	0.0	0.0	0	0	0	0	0	0	0	1	0	0	0	0	0	0	0	0	0	0	0	W	27-20
11/13	at Chiefs	S	3	3	0	0.0	0.0	0	0	0	1	8	8	0	2	0	0	0	0	0	0	0	)	0	0	0	L	17-27
11/27	Ravens	S	7	6	1	0.0	0.0	0	0	0	0	0	0	0	2	0	0	0	0	0	0	0	0	0	0	0	W	28-27
12/04	at Lions											IN	ACTI	VΕ													L	14-40
12/11	at Titans											IN	ACTI	VΕ													W	36-22
12/18	Cowboys	S	4	2	2	0.0	0.0	0	0	0	0	0	0	0	0	0	0	0	0	1	1	0	)	0	0	0	W	40-34+
12/22	at Jets	S	3	1	2	1.0	8.0	1	8	1	0	4	4	0	0	0	0	0	0	0	0	0	)	0	0	0	W	19-3
01/01	at Texans	S	1	1	0	0.0	0.0	0	0	0	0	0	0	0	0	0	0	0	0	0	0	0	)	0	0	0	W	31-3
01/07	Titans	S	5	1	4	0.0	0.0	0	0	0	0	0	0	0	1	0	0	0	0	0	0	0	)	0	0	0	W	20-16
2022 TO	TALS	15-15	70	46	24	1.0	8.0	1	8	1	3	72	59T	1	10	0	0	0	0	3	3	0	) (	0	0	0	9-8	

<sup>+ -</sup> Overtime

# 2022 GAME-BY-GAME POSTSEASON STATISTICS (JAGUARS)

	TACKLES INTERCEPTIONS O. FUMB ST MISC  OPPONENT P/S TK S A SK YDS TFL YDS QBH NO YDS LG TD PD FF FR TD YDS TK S A FF FR S A W/L SCORE																											
							ACKL	ES			11	NTERC	EPT	IONS	,		0. F	UME	3			ST			MIS	C		
DATE	OPPONENT	P/S	TK	S	Α	SK	YDS	TFL	YDS	QBH	NO	YDS	LG	TD	PD	FF	FR	TD	YDS	ΤK	S	Α	FF	FR	S	Α	W/L	SCORE
01/14	Chargers	S	4	4	0	0.0	0.0	0	0	0	0	0	0	0	1	0	0	0	0	0	0	0	0	0	0	0	W	31-30
01/21	at Chiefs	S	4	3	1	0.0	0.0	0	0	0	0	0	0	0	0	0	0	0	0	0	0	0	0	0	0	0	L	20-27
2022 TO	OTALS	2-2	8	7	1	0.0	0.0	0	0	0	0	0	0	0	1	0	0	0	0	0	0	0	0	0	0	0	1-1	



# EZRA CLEVELAND 76

**POSITION: OFFENSIVE LINEMAN** HT: 6-6 WT: 312 DOB: 5-8-1998

**COLLEGE: BOISE STATE** 

HOMETOWN: SPANAWAY, WASH.

ACQ: T (MIN)-'23 EXP: 4th YEAR



### **KEY TRANSACTIONS:**

- Selected in the second round (No. 58 overall) in the 2020 NFL Draft on 4/24/21.
  Acquired via trade by Jacksonville on 10/31/23

#### PRO

### 2023 (Jaguars)

- 12/31 vs. CAR: Saw action on special teams
- 12/24 at T.B.: Started at left guard and played all 66 offensive snaps and one snap on special teams 12/17 vs. BAL: Started at left guard and played all 62 offensive snaps... Saw action on special teams
- 12/10 at CLE: Started at left gaard and saw action on special teams... Left the game with a knee injury 12/4 vs. CIN: Started at left guard and played all 69 offensive snaps... Saw action on six special teams plays
- 11/26 at HOU: Replaced Cam Robinson on the offensive line for the remainder of the game due to injury in the first quarter... Saw action
- 11/19 vs. TEN: Saw action on the offensive line and on special teams
- 11/12 vs. S.F.: Saw action on special teams in Jaguars debut

#### 2023 (Minnesota Vikings)

- Missed Week 7 and 8 due to injury.
- Started at LG Weeks 1-6, appearing in 100% of the team's offensive snaps before leaving Week 6 at Chicago (10/15) with an injury.

#### 2022 (Minnesota Vikings)

- Started all 17 games at LG on the season, appearing in all but one snap, missing one vs. Dallas (11/20), blocking for Kirk Cousins who set a team record for passing attempts (698) and totaling the second-most completions (424) and passing yards (4,547) in club history.
  Paved the way for Dalvin Cook to secure his fourth 1,000-yard rushing season, tying him for the second-most in team history with Robert
- Smith, trailing only Adrian Peterson (7).

## 2021 (Minnesota Vikings)

- Started all 17 games at LG and played all 1,082 offensive snaps in 2021, joining RT Brian O'Neill as the only Vikings to do so on offense.
- Started his 10th career game at Cincinnati (9/12) in Week 1.
  Started at Arizona (9/19) and helped Dalvin Cook to a 131-yard rushing day.
  Started vs. Seattle (9/26) and helped team to first win of the season, posting a 100-yard rusher (Alexander Mattison, 112), a 100-yard receiver (Justin Jefferson, 118) and a 300-yard passer (Kirk Cousins, 323) for the first time on the season.
  Started at Carolina (10/17) and helped offense to a 100+ yard RB (Cook, 140), WR (Thielen, 126) and 300+ yard QB (Cousins, 373) in an OT

#### 2020 (Minnesota Vikings)

- Appeared in 13 games (9 starts) at RG as the Vikings offense totaled the seventh-most rushing yards (2,283) and the second-most scrimmage yards (6,548) in team history.
  Made NFL debut at Indianapolis (9/20) in Week 2.
  Made first career start vs. Atlanta (10/18) and went on to start next three games before being injured vs. Dallas and Carolina.
  Returned to action and helped the Vikings record 420 total net yards of offense vs. Jacksonville (12/6) in an OT win.

- Returned to action and helped the Vikings record 420 total net yards of offense vs. Jacksonville (12/6) in an OT win. Started the final five straight games of the season. Vikings ranked foruth in NFL total offense, a 12-spot jump from 2019 and scored 55 offensive touchdowns, the second-best mark in team history behind the 1998 squad. Helped RB Dalvin Cook rush for 1,557 yards, the third-best mark in Vikings history and the second-most in the NFL for the year. Cook had 16 rushing TDs, the second-best season mark in Vikings history, and earned a second-straight Pro Bowl berth. Cook tied a team record in win at Green Bay (11/1) by scoring four touchdowns in a game (three rushing, one receiving), only the third time in Vikings history the feat has been accomplished, and tied the team record with three rushing touchdowns in a game. Helped rookie WR Justin Jefferson rewrite the NFL and team record book with an NFL post-merger record 1,400 yards receiving and a team-record 88 catches en route to Second-Team Associated Press All-Pro honors and a Pro Bowl berth.
- Protected QB Kirk Cousins as he threw for a career-high 35 TD passes and a 105.0 passer rating, the second-most touchdown passes in a season by a Vikings QB and the first time in team history a QB had consecutive seasons with a 100+ passer rating.

- Started in all 40 of his college games after redshirting in 2016.
  Two-time First-Team All-Mountain West in 2018 and '19 and honorable mention in 2017 as a redshirt freshman.
  Boise State played in Mountain West Championship Game each season, winning conference title in 2017 and 2019.
  Helped Broncos to 12-2 mark in 2019, with the only losses coming at BYU and in Las Vegas Bowl to Washington.
  Squad went 10-3 in 2018 and 11-3 in 2017, winning Las Vegas Bowl over Oregon.
  Blocked for Mountain West Freshman of the Year, RB George Holani, in 2019.



- During his time as a Bronco, helped extended the team's streak of having a 1,000-yard rusher to 12 consecutive seasons. Alexander Mattison's rushing totals benefited from Cleveland in 2017 (1,086) and 2018 (1,415).
  Protected Mountain West Player of the Year, QB Brett Rypien, and the nation's 18th-ranked passing offense (292 ypg) in 2018.
  Started 14 games as a redshirt freshman while the Broncos finished second on the Mountain West in scoring (32.5 ppg).

# PERSONAL

- Earned academic All-Mountain West honors in 2017.
  One of 58 players that virtually attended the 2020 NFL Draft.
  Highest-drafted Boise State Bronco since Leighton Vander Esch was selected by Dallas in the first round of 2018 NFL Draft.
  Led the OL group at the NFL Combine with his 4.46 20-yard shuttle and 7.26 3-cone drill. Ran a 4.93 40-yard dash (third among OL) and 30 bench press reps (fifth among OL).
  Majored in construction management.
  Born three weeks premature but weighed 11 pounds at birth.
  Grew up in Spanaway, Washington, a suburb of Tacoma.

			2	ZRA CLEVELAND'S NFL REGULAR SEASON STATISTICS
DATE	TEAM	GP	GS	
2020	Vikings	13	9	
2021	Vikings	17	17	
2022	Vikings	17	17	
2023	Vikings	6	6	
				Went from Minnesota to Jacksonville.
2023	Jaguars	8	5	
2023	TOTAL	14	11	
NFL TO	TALS	61	54	

				EZRA CLEVELAND'S NFL POSTSEASON STATISTICS
DATE	TEAM	GP	GS	
2022	Vikings	1	1	
NFL TO	TALS	1	1	

## 2023 GAME-BY-GAME REGULAR-SEASON STATISTICS (VIKINGS/JAGUARS)

DATE	OPPONENT	P/S		W/L	SCORE
09/10	Buccaneers	S		L	17-20
09/14	at Eagles	S		L	28-34
09/24	Chargers	S		L	24-28
10/01	at Panthers	S		W	21-13
10/08	Chiefs	S		L	20-27
10/15	at Bears	S		W	19-13
10/23	49ers		ON INACTIVE LIST	W	22-17
10/29	at Packers		ON INACTIVE LIST	W	24-10
			Went from <b>Vikings</b> to <b>Jaguars</b> .		
11/12	49ers	Р		L	3-34
11/19	Titans	Р		W	34-14
11/26	at Texans	Р		W	24-21
12/04	Bengals	S		L	31-34+
12/10	at Browns	S		L	27-31
12/17	Ravens	S		L	7-23
12/24	at Buccaneers	S		L	12-30
12/31	Panthers	S		W	26-0
2023 TO	TALS	14-11		7-9	

<sup>+ -</sup> Overtime

# 2022 GAME-BY-GAME REGULAR-SEASON STATISTICS (VIKINGS)

DATE	OPPONENT	P/S	W/L	SCORE
09/11	Packers	S	W	23-7
09/19	at Eagles	S	L	7-24
09/25	Lions	S	W	28-24
10/02	at Saints	S	W	28-25
10/09	Bears	S	W	29-22
10/16	at Dolphins	S	W	24-16
10/30	Cardinals	S	W	34-26
11/06	at	S	W	20-17
	Commanders			1
11/13	at Bills	S	W	33-30+
11/20	Cowboys	S	L	3-40
11/24	Patriots	S	W	33-26
12/04	Jets	S	W	27-22
12/11	at Lions	S	L	23-34
12/17	Colts	S	W	39-36+
12/24	Giants	S	W	27-24
01/01	at Packers	S	L	17-41
01/08	at Bears	S	W	29-13
2022 T	OTALS	17-17	13-4	

<sup>+ -</sup> Overtime

# 2022 GAME-BY-GAME POSTSEASON STATISTICS (VIKINGS)

DATE	OPPONENT	P/S	W/L	SCORE
01/15	Giants	S	L	24-31
2022 TO	TALS	1-1	0-1	



# LOGAN COOKE 9

**POSITION: PUNTER** HT: 6-5 WT: 230 DOB: 7-28-1995 **COLLEGE: MISSISSIPPI STATE** HOMETOWN: DARBUN, MISS. ACQ: D7B-'18



@LoganCooke2



@logancooke9



# **KEY TRANSACTIONS**

• Originally drafted by Jacksonville in the seventh round (147th overall) of the 2018 draft

EXP: 6th YEAR

Since net punting average began being tracked in 1976, Cooke's career 43.2 net punting average is the highest in NFL history (min. 250 punts).

#### 2023 (Jaguars)

- 12/31 vs. CAR: Punted three times for 140 yards with one punt downed inside the 20
- 12/24 at T.B.: Punted one time for 65 yards
  12/17 vs. BAL: Punted three times for 148 yards with one punt downed inside the 20
  12/10 at CLE: Punted seven times for 321 yards with two punts downed inside the 20

- 12/4 vs. CIN: Punted five times for 203 yards with two punts downed inside the 20
  11/26 at HOU: Punted twice for 77 yards with both punts downed inside the 20
  11/19 vs. TEN: Punted twice for 103 yards with one punt downed inside the 20
  11/12 vs. S.F.: Punted five times for 268 yards
  10/29 at PIT: Punted three times for 131 yards with two punts downed inside the 20... Ranks second for the most punts inside the 20 (20)
- 10/19 at N.O.: Punted five times for 224 yards with four punts downed inside the 20... Successfully converted his sixth-career fake punt for a first down
  10/15 vs. IND: Punted four times for 203 yards with one punt downed inside the 20... Ranks second in the NFL for punts inside the 20
  10/8 at BUF: Punted five times for 247 yards with three punts downed inside the 20
  10/1 vs. ATL: Punted three times for 160 yards, all three punts were downed inside the 20... two of three punts were downed inside the 10

- 9/24 vs. HOU: Punted twice for 94 yards, one of two punts was downed inside the 20
  9/17 vs. K.C.: Punted five times for 243 yards, four of five punts were downed inside the 20
  9/10 at IND: Punted five times for 223 yards, two of which were downed inside the 20... One punt was downed at the 6 yard line by S Daniel Thomas

# 2022 (Jaguars)

- Was voted a captain for the 2022 season
- Saw action in 17 regular season games and two postseason games... In the regular season he totaled 58 punts for 2,862 yards (49.3 average), and 24 punts inside the 20... In the postseason he totaled seven punts for 315 yards and three inside the 20 1/21 at K.C.: Punted four times for 191 yards with a long of 58... Two punts were downed inside the 20, including one punt downed at the 2
- yard line by S Daniel Thomas
- 1/1 at HOU: Punted five times for 217 yards with a long of 57... Four punts were downed inside the 20... One punt was downed at the 1 yard line by CB Chris Claybrooks
- 11/27 vs. BAL: Punted three times for 206 yards with a long of 70 yards, a season high... The second-longest career punt... One punt was downed inside the 20... Recorded a career high gross punting average (68.7) and net punting average (55.3)
  10/2 at PHI: Punted three times for 160 yards with a long of 61 yards... Cooke's net average of 52.7 was the best in the NFL in Week 4

# 2021 (Jaguars)

- Handled the punting duties in 15 games and punted 64 times for a net average of 43.6 and a gross average of 47.3... He also placed 28
- 12/5 at LAR: Punted five times for 247 yards placing all five of his punts inside the 20... Cooke's net average of 49.4 was the third-highest in a single game in his career... Had a 68-yard punt downed on the 1-yard line
  11/28 vs. ATL: Punted three times for 130 yards, placing two of his three punts inside the 20... Cooke became the fourth punter in franchise history to down at least 100 punts inside the 20
  9/12 at HOU: Punted six times for 297 yards... Cooke's net punting average of 46.7 was the best among all punters in the NFL in Week 1

#### 2020 (Jaguars)

- Handled the team's punting duties in 14 games, punting 56 times for a gross punting average of 47.7, the second-highest season average in franchise history... His 43.4 net punting average was the third-highest in the AFC and is also the second-highest season average in franchise history

- 9/24 vs. MIA: Punted three times for 157 yards, including a 63-yard punt 10/11 at HOU: Punted three times for 143 yards (44.7 net avg.) which were all downed inside the 20 11/22 vs. PIT: Punted six times for 324 yards (54.0 gross avg. and 47.5 net avg.) and placed one punt inside the 20... Had a season-long 67-yard punt

# 2019 (Jaguars)

- Finished the season with career-highs in gross punting average (46.8) and net punting average (44.5)... His 44.5 net punting average led all NFL punters (min. 10 punts) and set a new franchise record... Completed two passes for 16 yards
  12/15 at OAK: Punted five times for 248 yards (49.6 gross avg.), including two punts inside the 20 and a season-long punt of 66 yards
  12/22 at ATL: Punted five times for 254 yards (50.8 gross avg.), including one downed inside the 20... Completed one pass for 7 yards to S Cody Davis on a fake punt that resulted in a first down in the second quarter



#### 2018 (Jaguars)

• Downed 37 punts inside the 20, a franchise record and the third-most in the NFL... Punted 86 times, placing 43.0 percent of his punts inside the 20, the highest mark by a rookie in franchise history

- Appeared in 45 career games serving as the primary punter his last three years and the primary kickoff specialist as a senior and freshman
- Averaged 41.7 yards per punt during his career, which ranked seventh in school history
   Of his 150 punts 35 traveled more than 50 yards, and 60 were pinned inside the 20

- Married the former Mary Menger Jones in February 2020, the couple has one son named Cooper born in 2021
   Attended Columbia (Miss.) Academy
- All-state punter tallied 24 punts for an average of 44.2 yards in his senior season, while also seeing action at wide receiver and defensive back
- Avid hunter and fisherman, who also owns an outdoorsman company that specializes in turkey calls
  Involved with the Catch-A-Dream Foundation, which takes children with life-threatening illnesses on hunting and fishing adventures of a lifetime
- After he and his wife learned of the limitations Kenyans have to clean water, they partnered with Zoe Ministries in the summer of 2021 to help fund the drilling of a water well in a remote village on the Kenya-Uganda border

				LOGAN CO	IOKE'S NFL I	REGULAR SE	ASON PUNT	ING STATISTIC	S				
DATE	TEAM	GP	NO.	YDS.	AVG.	OPP. RET.	YDS.	NET YDS.	AVG.	ТВ	IN20	LG	вк
2018	Jaguars	16	86	3,872	45.0	37	184	3,548	41.3	7	37	72	0
2019	Jaguars	16	75	3,507	46.8	24	127	3,340	44.5	2	25	66	0
2020	Jaguars	14	56	2,669	47.7	26	148	2,421	43.2	5	19	67	0
2021	Jaguars	15	64	3,026	47.3	22	173	2,833	43.6	1	28	68	1
2022	Jaguars	17	58	2,862	49.3	29	203	2,539	43.8	6	24	70	0
2023	Jaguars	16	60	2,850	47.5	22	143	2,627	43.8	4	29	65	0
NFL TO	TALS	94	399	18,786	47.1	160	978	17,308	43.3	25	162	72	1

LOGAN COOKE'S NFL POSTSEASON PUNTING STATISTICS													
DATE	TEAM	GP	NO.	YDS.	AVG.	OPP. RET.	YDS.	NET YDS.	AVG.	ТВ	IN20	LG	вк
2022	Jaguars	2	7	315	45.0	3	23	292	41.7	0	3	58	0
NFL TO	TALS	2	7	315	45.0	3	23	292	41.7	0	3	58	0

### SINGLE-GAME HIGHS: PUNTER

Punts	9 at Houston Texans, Dec 30, 2018	Inside the 20	5 at Los Angeles Rams, Dec 05, 2021
Gross Punting Yards	9 vs. Pittsburgh Steelers, Nov 18, 2018 449 at Houston Texans, Dec 30, 2018 415 vs. Pittsburgh Steelers, Nov 18, 2018	Pass Attempts	5 at Indianapolis Colts, Nov 14, 2021 1 at Atlanta Falcons, Dec 22, 2019 1 vs. Los Angeles Chargers, Dec 08, 2019
Gross Punting Avg	68.7 vs. Baltimore Ravens, Nov 27, 2022		1 more at 1.
	65.0 at Tampa Bay Buccaneers, Dec 24, 2023	Pass Completions	1 at Atlanta Falcons, Dec 22, 2019
Net Punting Yards	393 at Houston Texans, Dec 30, 2018 342 vs. Pittsburgh Steelers, Nov 18, 2018		1 vs. Los Angeles Chargers, Dec 08, 20191 more at 1.
Net Punting Avg	59.0 at Tampa Bay Buccaneers, Dec 24, 2023	Yards Passing	9 vs. Los Angeles Chargers, Dec 08, 2019
	55.3 vs. Baltimore Ravens, Nov 27, 2022		7 at Atlanta Falcons, Dec 22, 2019
Longest Punts	72 vs. Washington Redskins, Dec 16, 2018	Special Teams Tackles	1 vs. Houston Texans, Dec 19, 2021
	70 vs. Baltimore Ravens, Nov 27, 2022		1 vs. Arizona Cardinals, Sep 26, 2021 1 more at 1.

### SINGLE-GAME HIGHS - POSTSEASON: PUNTER

Punts	4 at Kansas City Chiefs, Jan 21, 2023	Net Punting Avg	42.0 at Kansas City Chiefs, Jan 21, 2023
Gross Punting Yards	3 vs. Los Angeles Chargers, Jan 14, 2023 191 at Kansas City Chiefs, Jan 21, 2023	Longest Punts	41.3 vs. Los Angeles Chargers, Jan 14, 2023 46 vs. Los Angeles Chargers, Jan 14, 2023
Gross Punting Avg	124 vs. Los Angeles Chargers, Jan 14, 2023 47.8 at Kansas City Chiefs, Jan 21, 2023	Inside the 20	2 at Kansas City Chiefs, Jan 21, 2023 1 vs. Los Angeles Chargers, Jan 14, 2023
Net Punting Yards	41.3 vs. Los Angeles Chargers, Jan 14, 2023 168 at Kansas City Chiefs, Jan 21, 2023		

124 vs. Los Angeles Chargers, Jan 14, 2023

						OPP.		NET							
DATE	OPPONENT		NO.	YDS.	AVG.	RET.	YDS.	YDS.	AVG	TB	IN20	LG	BK	W/L	SCORE
09/10	at Colts	Р	5	223	44.6	2	20	203	40.6	0	2	52	0	W	31-21
09/17	Chiefs	Р	5	243	48.6	3	8	235	47.0	0	4	57	0	L	9-17
09/24	Texans	Р	2	94	47.0	0	0	74	37.0	1	1	54	0	L	17-37
10/01	Falcons	Р	3	160	53.3	0	0	160	53.3	0	3	59	0	W	23-7
10/08	at Bills	Р	5	247	49.4	2	9	218	43.6	1	3	60	0	W	25-20
10/15	Colts	Р	4	203	50.8	2	13	190	47.5	0	1	62	0	W	37-20
10/19	at Saints	Р	5	224	44.8	0	0	224	44.8	0	4	54	0	W	31-24
10/29	at Steelers	Р	3	131	43.7	0	0	111	37.0	1	2	54	0	W	20-10
11/12	49ers	Р	5	268	53.6	4	30	218	43.6	1	0	62	0	L	3-34
11/19	Titans	Р	2	103	51.5	1	15	88	44.0	0	1	54	0	W	34-14
11/26	at Texans	Р	2	77	38.5	0	0	77	38.5	0	2	42	0	W	24-21
12/04	Bengals	Р	5	203	40.6	2	11	192	38.4	0	2	43	0	L	31-34+
12/10	at Browns	Р	7	321	45.9	2	19	302	43.1	0	2	57	0	L	27-31
12/17	Ravens	Р	3	148	49.3	1	3	145	48.3	0	1	60	0	L	7-23
12/24	at Buccaneers	Р	1	65	65.0	1	6	59	59.0	0	0	65	0	L	12-30
12/31	Panthers	Р	3	140	46.7	2	9	131	43.7	0	1	53	0	W	26-0
2023 TO	OTALS	16	60	2,850	47.5	22	143	2,627	43.8	4	29	65	0	9-7	

<sup>+ -</sup> Overtime

# 2022 GAME-BY-GAME REGULAR-SEASON STATISTICS (JAGUARS)

						OPP.		NET							
DATE	OPPONENT		NO.	YDS.	AVG.	RET.	YDS.	YDS.	AVG	TB	IN20	LG	BK	W/L	SCORE
09/11	at Commanders	Р	3	150	50.0	2	22	128	42.7	0	1	61	0	L	22-28
09/18	Colts	Р	5	228	45.6	3	19	189	37.8	1	1	55	0	W	24-0
09/25	at Chargers	Р	1	56	56.0	1	6	50	50.0	0	1	56	0	W	38-10
10/02	at Eagles	Р	3	160	53.3	1	2	158	52.7	0	0	61	0	L	21-29
10/09	Texans	Р	3	159	53.0	2	13	146	48.7	0	1	62	0	L	6-13
10/16	at Colts	Р	3	151	50.3	2	19	132	44.0	0	1	61	0	L	27-34
10/23	Giants	Р	2	106	53.0	1	2	104	52.0	0	0	57	0	L	17-23
10/30	Broncos	Р	6	287	47.8	4	22	245	40.8	1	4	63	0	L	17-21
11/06	Raiders	Р	3	163	54.3	3	29	134	44.7	0	0	60	0	W	27-20
11/13	at Chiefs	P	6	281	46.8	2	11	230	38.3	2	2	63	0	L	17-27
11/27	Ravens	Р	3	206	68.7	0	0	166	55.3	2	1	70	0	W	28-27
12/04	at Lions	Р	3	137	45.7	2	20	117	39.0	0	1	54	0	L	14-40
12/11	at Titans	Р	3	133	44.3	3	4	129	43.0	0	1	49	0	W	36-22
12/18	Cowboys	Р	3	160	53.3	1	16	144	48.0	0	0	61	0	W	40-34+
12/22	at Jets	Р	2	64	32.0	0	0	64	32.0	0	2	38	0	W	19-3
01/01	at Texans	Р	5	217	43.4	1	16	201	40.2	0	4	57	0	W	31-3
01/07	Titans	Р	4	204	51.0	1	2	202	50.5	0	4	56	0	W	20-16
2022 TO	OTALS	17	58	2,862	49.3	29	203	2,539	43.8	6	24	70	0	9-8	

<sup>+ -</sup> Overtime

						OPP.		NET							
DATE	OPPONENT		NO.	YDS.	AVG.	RET.	YDS.	YDS.	AVG	TB	IN20	LG	BK	W/L	SCORE
01/14	Chargers	Р	3	124	41.3	0	0	124	41.3	0	1	46	0	W	31-30
01/21	at Chiefs	P	4	191	47.8	3	23	168	42.0	0	2	58	0	L	20-27
2022 TO	DTALS	2	7	315	45.0	3	23	292	41.7	0	3	58	0	1-1	



# ELIJAH COOKS 14

**POSITION: WIDE RECEIVER** HT: 6-4 WT: 215 DOB: 10-13-1998 **COLLEGE: SAN JOSE STATE** HOMETOWN: ATASCADERO, CALIF. ACQ: FA-'23







Originally signed as an undrafted free agent with Jacksonville on 5/1/23

EXP: R

### 2023 (Jaguars)

- 12/31 vs. CAR: Saw action at wide receiver and on special teams
- 12/24 at T.B.: Recorded three receptions for 38 yards and saw action on special teams
- 12/17 vs. BAL: Saw action at wide receiver and on special teams 12/10 at CLE: Saw action at wide receiver and on special teams
- 12/4 vs. CIN: Inactive
- 11/26 at HOU: Inactive
- 11/19 vs. TEN: Inactive
- 11/12 vs. S.F.: Saw action at wide receiver and on special teams 10/29 at PIT: Saw action at wide receiver and on special teams
- 10/19 at N.O.: Saw action at wide receiver and on special teams
- 10/15 vs. IND: Saw action at wide receiver and on special teams in NFL debut
- 10/8 at BUF: Inactive
- 10/1 vs. ATL: Inactive
- 9/24 vs. HOU: Inactive
- **9/17 vs. K.C.:** Inactive
- 9/10 at IND: Inactive

#### COLLEGE

- Was selected to the 2022 All-Mountain West First Team
- In his final collegiate season at San Jose State, recorded a career-high in both touchdowns (10) and receiving yards (1,076) in 12 games
   Playing for Nevada from 2017-2021, Cooks appeared in 39 games, recorded 1,478 yards on 115 receptions and scored 18 touchdowns

- Majored in Sociology
  Lists Kobe Bryant as his sports hero
  His father, Adrian, played football at Fresno State and his sister, Mariah, played basketball at Washington State

	ELIJAH COOKS' NFL REGULAR SEASON RUSHING/RECEIVING STATISTICS													
				RU:	SHING									
DATE	TEAM	GP	GS	NO.	YDS.	AVG.	LG	TD	NO.	YDS.	AVG.	LG	TD	
2023	Jaguars	8	0	3	38	12.7	23	0	0	0	0.0	0	0	
NFL TO	TALS	8	3	38	12.7	23	0	0	0	0.0	0	0		

	ELIJAH COOKS' NFL REGULAR SEASON RETURN STATISTICS													
			KICKOFF	RETURNS				<b>PUNT RETU</b>	RNS					
DATE	TEAM	RET.	YDS.	AVG.	LG	TD	NO.	FC	YDS.	AVG.	LG	TD		
2023	Jaguars	0	0	0.0	0	0	0	0	0	0.0	0	0		
NFL TO	NFL TOTALS 0			0.0	0	0	0	0	0	0.0	0	0		

# SINGLE-GAME HIGHS: RECEIVING


Receptions 3 at Tampa Bay Buccaneers, Dec 24, 2023 Longest Receptions 23 at Tampa Bay Buccaneers, Dec 24, 2023 Receiving Yards 38 at Tampa Bay Buccaneers, Dec 24, 2023 13 at Tampa Bay Buccaneers, Dec 24, 2023

Receiving Average 12.7 at Tampa Bay Buccaneers, Dec 24, 2023 All-Purpose Yards 38 at Tampa Bay Buccaneers, Dec 24, 2023



				RECEIVING						SHING				
DATE	OPPONENT	P/S	NO.	YDS.	AVG.	LG	TD	NO.	YDS.	AVG.	LG	TD	W/L	SCORE
09/10	at Colts					ON	INACTIVE	LIST					W	31-21
09/17	Chiefs					ON	INACTIVE	LIST					L	9-17
09/24	Texans					ON	INACTIVE	LIST					L	17-37
10/01	Falcons					ON	INACTIVE	LIST					W	23-7
10/08	at Bills					ON	INACTIVE	LIST					W	25-20
10/15	Colts	Р	0	0	0.0	0	0	0	0	0.0	0	0	W	37-20
10/19	at Saints	Р	0	0	0.0	0	0	0	0	0.0	0	0	W	31-24
10/29	at Steelers	Р	0	0	0.0	0	0	0	0	0.0	0	0	W	20-10
11/12	49ers	Р	0	0	0.0	0	0	0	0	0.0	0	0	L	3-34
11/19	Titans					ON	INACTIVE	LIST					W	34-14
11/26	at Texans					ON	INACTIVE	LIST					W	24-21
12/04	Bengals					ON	INACTIVE	LIST					L	31-34+
12/10	at Browns	Р	0	0	0.0	0	0	0	0	0.0	0	0	L	27-31
12/17	Ravens	Р	0	0	0.0	0	0	0	0	0.0	0	0	L	7-23
12/24	at Buccaneers	Р	3	38	12.7	23	0	0	0	0.0	0	0	L	12-30
12/31	Panthers	Р	0	0	0.0	0	0	0	0	0.0	0	0	W	26-0
2023 TO	OTALS	8-0	3	38	12.7	23	0	0	0	0.0	0	0	9-7	

<sup>+ -</sup> Overtime



# EVAN ENGRAM 17

**POSITION: TIGHT END** HT: 6-3 WT: 240 DOB: 9-2-1994

**COLLEGE: MISSISSIPPI** HOMETOWN: POWDER SPRINGS, GA.

ACQ: UFA (NYG)-'22

EXP: 7th YEAR



@eazyengram



@eazyengram



### **KEY TRANSACTIONS**

- Originally drafted by the New York Giants in the first round (23rd overall) in the 2017 draft
   Signed by Jacksonville as an unrestricted free agent on 3/16/22

#### PRO

#### 2023 (Jaguars)

- 12/31 vs. CAR: Started at tight end and recorded six receptions for 60 yards... Became the eighth tight end in NFL history to record at
- 12/31 vs. CAR: Started at tight end and recorded six receptions for 60 yards... Became the eighth tight end in NFL history to record at least 100 receptions in a single season and became the second player in franchise history to reach 100 receptions
  12/24 at T.B.: Started at tight end and caught 10 receptions for 95 yards... His 824 receiving yards set a new single-season franchise record among tight ends, breaking the previous record he set last season of 766 receiving yards... Engram's 10 receptions ties the most in a single game against the Buccaneers in team history
  12/17 vs. BAL: Caught four receptions for 28 yards
  12/10 at CLE: Started at tight end and recorded 11 receptions for 95 yards and two touchdowns... His 84 receptions so far this season set a new single-season franchise record among tight ends, breaking the previous record he set last season of 73... His 11 receptions is the most in a single game by a Jaguar against Cleveland in team history
  12/4 vs. CIN: Started at tight end and posted pine receptions for 82 yards including one 22-yard touchdown. His five total touchdowns as
- 12/4 vs. CIN: Started at tight end and posted nine receptions for 82 yards including one 22-yard touchdown... His five total touchdowns as a Jaguar rank seventh among tight ends in franchise history... Engram's 606 receiving yards this season through Week 13 are the most among tight ends in franchise history.... He has tied his own single season franchise record of 73 receptions 11/26 at HOU: Started at tight end and recorded five receptions for 49 yards

- 11/26 at HOU: Started at tight end and recorded five receptions for 49 yards
  11/19 vs. TEN: Started at tight end and posted four receptions for 29 yards
  11/12 vs. S.F.: Started at tight end and recorded four receptions for 12 yards
  10/29 at PIT: Started at tight end and posted 10 receptions for 88 yards... Eclipsed 4,000 career receiving yards... Joins Jeremy Shockey as the only tight ends in NFL history with 40 or more receptions and 400 receiving yards in each of their first seven seasons
  10/19 at N.O.: Started at tight end and recorded five receptions for 45 yards
  10/18 at BUF: Started at tight end and recorded four receptions for 28 yards
  10/10 at Started at tight end and recorded four receptions for 28 yards

- 10/1 vs. ATL: Started at tight end and posted seven receptions for 59 yards
- 9/24 vs. HOU: Started at tight end and led the team with seven receptions for 67 yards... Recorded his second straight game with at least 50 yards after catch (52)

  • 9/17 vs. K.C.: Started at tight end and posted six repcetions for 57 yards

  • 9/10 at IND: Started at tight end and recorded five repcetions for 49 yards

#### 2022 (Jaguars)

- Saw action in 17 regular season games with 14 starts and started both postseason games... In the regular season he recorded a careerhigh 73 receptions for a career-high 766 receiving yards and four touchdowns... His 766 receiving yards ranked fourth among tight ends... He also had two rushing attempts for 13 yards... In the postseason he recorded 12 receptions for 124 yards and one touchdown... His 124 total receiving yards is the second-most by a tight end in Jaguars postseason history
  1/14 vs. LAC: Started at tight end and caught seven passes for a team-high 93 yards and one touchdown... Engram's 93 receiving yards were the most by a tight end and the fourth-most by any player in franchise history in a postseason game
  1/22 at NYJ: Started at tight end and caught seven passes for 113 yards... Broke Jaguars single-season record for receptions by a tight and

- 12/11 at TEN: Started at tight end and caught 11 passes for a career high 162 yards and 2 touchdowns... Set a career high in receiving yards in a game... First multi-TD game of his career... His 162 yards was the second-highest single-game performance by a tight end in 2022
- 10/30 vs. DEN: Started at tight end and caught four passes for a team-high 55 yards and one touchdown marking his first touchdown as a Jaguar

### 2021 (Giants)

- Appeared in 15 games and posted 46 catches for 408 yards and three TDs
   11/7 vs L.V.: Recorded three receptions for 38 yards and one TD

### 2020 (Giants)

- Selected to his first Pro Bowl
- Finished the season with 63 receptions for 654 yards and one TD
- 11/8 at WAS: Recorded five receptions for 48 yards and one TD

- Appeared in eight games with six starts and posted 44 receptions for 467 yards and three TDs
   9/8 at DAL: Caught 11 passes for 116 yards and one TD

- Finished the season with 45 receptions for 577 yards and three TDs
- 12/30 vs. DAL: Recorded five receptions for 81 yards and one TD



#### 2017 (Giants)

- Recorded the fifth most receptions (64) and receiving yards (722) by a rookie in franchise history... He also had the seventh most touchdown receptions (6) by a rookie in franchise history
   12/3 at OAK: Posted seven receptions for 99 yards and one TD

- All-time Ole Miss leader in receptions (162), receiving yards (2,320) and TD catches (15) by a tight end
  First player in school history to earn All-SEC honors four times
  Ended his career as nation's leader among active TEs in career receiving yards
  Among all Rebels, ranks fourth in career receptions, fifth in receiving yards and tied for sixth in TD catches
  Two-year team captain and started in 42 of 45 games played in his Rebel career

#### PERSONAL

- Sister, Mackenzie, played basketball at Georgia and was named Second Team All-SEC in her senior season (2017-18)
   Son of Michelle Zelina and Derrick Engram
   Made U.M.A.A. Honor Roll for Fall 2014
   Integrated marketing communications major
   Source of the Desker of Second Team All-SEC in her senior season (2017-18)

- Favorite music artist is Drake
  In June of 2022, traveled to England to participate in An Evening With Jaguars Stars, an event hosted by Sky Sports' Neil Reynolds, as a player panelist in London and Manchester

	EVAN ENGRAM'S NFL REGULAR SEASON RUSHING/RECEIVING STATISTICS												
					REC	EIVING				RU:	SHING		
DATE	TEAM	GP	GS	NO.	YDS.	AVG.	LG	TD	NO.	YDS.	AVG.	LG	TD
2017	Giants	15	11	64	722	11.3	35	6	1	14	14.0	14	0
2018	Giants	11	8	45	577	12.8	54	3	3	36	12.0	14	0
2019	Giants	8	6	44	467	10.6	75t	3	3	7	2.3	5	0
2020	Giants	16	14	63	654	10.4	53	1	6	26	4.3	9	1
2021	Giants	15	12	46	408	8.9	30t	3	1	-3	-3.0	-3	0
2022	Jaguars	17	14	73	766	10.5	36	4	2	13	6.5	13	0
2023	Jaguars	16	14	104	884	8.5	34	3	0	0	0.0	0	0
NFL TO	L TOTALS 98 79 439 4,478 10.2 75T 23 16 93 5.8 14 1												

	EVAN ENGRAM'S NFL POSTSEASON RUSHING/RECEIVING STATISTICS													
						RU:	SHING							
DATE	TEAM	GP	GS	NO.	YDS.	AVG.	LG	TD	NO.	YDS.	AVG.	LG	TD	
2022 Jaguars 2 2 12 124 10.3 24 1 0 0 0.0 0									0					
NFL TO	NFL TOTALS 2 2			12	124	10.3	24	1	0	0	0.0	0	0	

## SINGLE-GAME HIGHS: RUSHING/RECEIVING

Rush Attempts	2 at Philadelphia Eagles, Oct 22, 2020 2 at Dallas Cowboys, Oct 11, 2020	Receiving Average	25.7 at Washington Redskins, Dec 09, 2018 21.5 at Cincinnati Bengals, Nov 29, 2020
	2 more at 2.	Longest Receptions	75t at Tampa Bay Buccaneers, Sep 22, 2019
Rushing Yards	26 at Indianapolis Colts, Dec 23, 2018		54 vs. Tampa Bay Buccaneers, Nov 18, 2018
	14 vs. Philadelphia Eagles, Dec 17, 2017	Receiving TDs	2 at Cleveland Browns, Dec 10, 2023
Longest Runs	14 at Indianapolis Colts, Dec 23, 2018	_	2 at Tennessee Titans, Dec 11, 2022
•	14 vs. Philadelphia Eagles, Dec 17, 2017	All-Purpose Yards	162 at Tennessee Titans, Dec 11, 2022
Rushing TDs	1 at Dallas Cowboys, Oct 11, 2020	•	129 at Cincinnati Bengals, Nov 29, 2020
Receptions	11 at Cleveland Browns, Dec 10, 2023	Most TDs	2 at Cleveland Browns, Dec 10, 2023
•	11 at Tennessee Titans, Dec 11, 2022		2 at Tennessee Titans, Dec 11, 2022
	1 more at 11.	Miscellaneous Tackles	2 at Tampa Bay Buccaneers, Dec 24, 2023
Receiving Yards	162 at Tennessee Titans, Dec 11, 2022		1 at Cleveland Browns, Dec 10, 2023
3	129 at Cincinnati Bengals, Nov 29, 2020		7 more at 1.

### SINGLE-GAME HIGHS - POSTSEASON: RECEIVING

Receptions	7 vs. Los Angeles Chargers, Jan 14, 2023	Receiving TDs	1 vs. Los Angeles Chargers, Jan 14, 2023
	5 at Kansas City Chiefs, Jan 21, 2023	All-Purpose Yards	93 vs. Los Angeles Chargers, Jan 14, 2023
Receiving Yards	93 vs. Los Angeles Chargers, Jan 14, 2023		31 at Kansas City Chiefs, Jan 21, 2023
-	31 at Kansas City Chiefs, Jan 21, 2023	Most TDs	1 vs. Los Angeles Chargers, Jan 14, 2023
Receiving Average	13.3 vs. Los Angeles Chargers, Jan 14, 2023		-

# 100-YARD RECEIVING GAMES (5): REGULAR SEASON

DATE	TEAM	NO.	YDS.	AVG.	LG	TD
09/08/19	at Cowboys	11	116	10.5	22	1
09/22/19	at Buccaneers	6	113	18.8	75t	1
11/29/20	at Bengals	6	129	21.5	53	0
12/11/22	at Titans	11	162	14.7	25	2
12/22/22	at Jets	7	113	16.1	36	0



6.2 at Kansas City Chiefs, Jan 21, 2023

21 vs. Los Angeles Chargers, Jan 14, 2023

Longest Receptions 24 vs. Los Angeles Chargers, Jan 14, 2023

		RECEIVING RUSHING												
DATE	OPPONENT	P/S	NO.	YDS.	AVG.	LG	TD	NO.	YDS.	AVG.	LG	TD '	W/L	SCORE
09/10	at Colts	S	5	49	9.8	26	0	0	0	0.0	0	0	W	31-21
09/17	Chiefs	S	6	57	9.5	17	0	0	0	0.0	0	0	L	9-17
09/24	Texans	S	7	67	9.6	28	0	0	0	0.0	0	0	L	17-37
10/01	Falcons	S	7	59	8.4	19	0	0	0	0.0	0	0	W	23-7
10/08	at Bills	S	4	28	7.0	9	0	0	0	0.0	0	0	W	25-20
10/15	Colts	Р	7	41	5.9	19	0	0	0	0.0	0	0	W	37-20
10/19	at Saints	S	5	45	9.0	21	0	0	0	0.0	0	0	W	31-24
10/29	at Steelers	S	10	88	8.8	34	0	0	0	0.0	0	0	W	20-10
11/12	49ers	S	4	12	3.0	6	0	0	0	0.0	0	0	L	3-34
11/19	Titans	S	4	29	7.3	13	0	0	0	0.0	0	0	W	34-14
11/26	at Texans	S	5	49	9.8	21	0	0	0	0.0	0	0	W	24-21
12/04	Bengals	S	9	82	9.1	22t	1	0	0	0.0	0	0	L	31-34+
12/10	at Browns	S	11	95	8.6	23	2	0	0	0.0	0	0	L	27-31
12/17	Ravens	Р	4	28	7.0	11	0	0	0	0.0	0	0	L	7-23
12/24	at Buccaneers	S	10	95	9.5	14	0	0	0	0.0	0	0	L	12-30
12/31	Panthers	S	6	60	10.0	22	0	0	0	0.0	0	0	W	26-0
2023 TO	OTALS	16-14	104	884	8.5	34	3	0	0	0.0	0	0	9-7	

<sup>+ -</sup> Overtime

# 2022 GAME-BY-GAME REGULAR-SEASON STATISTICS (JAGUARS)

	RECEIVING RUSHING													
DATE	OPPONENT	P/S	NO.	YDS.	AVG.	LG	TD	NO.	YDS.	AVG.	LG	TD	W/L	SCORE
09/11	at	S	4	28	7.0	11	0	0	0	0.0	0	0	L	22-28
	Commanders													
09/18	Colts	S	7	46	6.6	12	0	0	0	0.0	0	0	W	24-0
09/25	at Chargers	S	1	9	9.0	9	0	1	0	0.0	0	0	W	38-10
10/02	at Eagles	P	1	16	16.0	16	0	0	0	0.0	0	0	L	21-29
10/09	Texans	S	6	69	11.5	28	0	0	0	0.0	0	0	L	6-13
10/16	at Colts	S	5	40	8.0	16	0	0	0	0.0	0	0	L	27-34
10/23	Giants	S	4	67	16.8	28	0	0	0	0.0	0	0	L	17-23
10/30	Broncos	S	4	55	13.8	22t	1	0	0	0.0	0	0	L	17-21
11/06	Raiders	Р	1	8	8.0	8	0	0	0	0.0	0	0	W	27-20
11/13	at Chiefs	Р	3	14	4.7	7	0	0	0	0.0	0	0	L	17-27
11/27	Ravens	S	1	4	4.0	4	0	0	0	0.0	0	0	W	28-27
12/04	at Lions	S	5	30	6.0	7	1	0	0	0.0	0	0	L	14-40
12/11	at Titans	S	11	162	14.7	25	2	0	0	0.0	0	0	W	36-22
12/18	Cowboys	S	8	62	7.8	13	0	0	0	0.0	0	0	W	40-34+
12/22	at Jets	S	7	113	16.1	36	0	0	0	0.0	0	0	W	19-3
01/01	at Texans	S	1	16	16.0	16	0	1	13	13.0	13	0	W	31-3
01/07	Titans	S	4	27	6.8	10	0	0	0	0.0	0	0	W	20-16
2022 TO	DTALS	17-14	73	766	10.5	36	4	2	13	6.5	13	0	9-8	

<sup>+ -</sup> Overtime

				RUS	SHING									
DATE	OPPONENT	P/S	NO.	YDS.	AVG.	LG	TD	NO.	YDS.	AVG.	LG	TD \	W/L	SCORE
01/14	Chargers	S	7	93	13.3	24	1	0	0	0.0	0	0	W	31-30
01/21	at Chiefs	S	5	31	6.2	16	0	0	0	0.0	0	0	L	20-27
2022 TO	022 TOTALS 2-2		12	124	10.3	24	1	0	0	0.0	0	0	1-1	



# TRAVIS ETIENNE JR. | 1

**POSITION: RUNNING BACK** HT: 5-10 WT: 215 DOB: 1-26-1999 **COLLEGE: CLEMSON** HOMETOWN: JENNINGS, LA.

ACQ: D1-'21 EXP: 3rd YEAR





@t.etiennejr



### **KEY TRANSACTIONS**

• Originally drafted by Jacksonville in the first round (25th overall) in the 2021 draft

### 2023 (Jaguars)

• 12/31 vs. CAR: Started at running back and rushed 16 times for 102 yards and two touchdowns... Eclipsed 2,000 rushing yards in his career... Became the first Jaguar since 2009 to record at least 10 rushing touchdowns in a single season... His 62-yard touchdown run tied 12/24 at T.B.: Started at running back and rushed 10 times for 31 yards... Recorded four receptions for 28 yards
12/10 at CLE: Started at running back and rushed 14 times for 35 yards and a touchdown

- 12/4 vs. CIN: Started at running back and rushed 11 times for 45 yards and a touchdown... Surpassed RB T.J. Yeldon (1,872) to move into seventh place for the the most rushing yards in franchise history 11/26 at HOU: Started at running back and rushed 20 times for 56 yards... Recorded four receptions for 30 yards... Now joins RB Maurice
- Jones-Drew as the only Jaguars to reach 1,000 scrimmage yards in their first two active NFL seasons... Surpassed 400-career rushes and 600-career receiving yards

600-career receiving yards
11/19 vs. TEN: Started at running back and rushed 14 times for 52 yards... Posted three receptions for seven yards... Surpassed QB David Garrad (1,746) to move into ninth place for the most rushing yards in franchise history
11/12 vs. S.F.: Started at running back and rushed nine times for 35 yards... Recorded two receptions for nine yards
10/29 at PIT: Started at running back and posted 79 rushing yards on 24 attempts... Recorded three receptions for 70 yards and a touchdown... Successfully rushed for a two-point conversion in the third quarter... Recorded the longest touchdown reception against the Steelers in team history... Posted his third-most scrimmage yards in his career with 149 yards... Ranks second in the NFL in scrimmage yards among running backs this season
10/19 at N.O.: Started at running back and recorded 53 rushing yards and two touchdowns on 14 attempts... Posted 24 receiving yards on three attempts. Recame the first player in franchise history to rush for multiple touchdowns in three consecutive games

10/15 vs. IND: Started at running back and recorded 53 rusning yards and two touchdowns on 14 attempts... Posted 24 receiving yards on three attempts... Became the first player in franchise history to rush for multiple touchdowns in three consecutive games 10/15 vs. IND: Started at running back and posted 55 rushing yards and two touchdowns on 18 attempts... Posted three receptions for 28 yards... Has recorded the second most scrimmage yards in the NFL this season 10/8 at BUF: Started at running back and recorded 136 rushing yards on 26 attempts, four receptions for 48 reciving yards and two touchdowns... Posted the most scrimmage yards in a game in his career with 184 yards... Recorded the most scrimmage yards in a single game at Tottenham Hotspur Stadium in NFL history 10/1 vs. ATL: Started at running back and recorded 55 rushing yards on 20 attempts... Posted two receptions for 13 yards totaling 68 secrimmage yards.

scrimmage yards

9/24 vs. HOU: Started at running back and posted 88 rushing yards on 19 attempts... Recorded four receptions for 50 yards and totaled

138 scrimmage yards

9/17 vs. K.C.: Started at running back and recorded 40 rushing yards on 12 attempts
 9/10 at IND: Started at running back and posted 77 yards on 18 attempts... Recorded a touchdown on a 26-yard run

#### 2022 (Jaguars)

He saw action in all 17 regular season games with 12 starts and started both postseason games... In the regular season he tallied 220 rushing attempts for 1,125 yards and five touchdowns... His 1,125 rushing yards ranked ninth in the NFL and was the second-most rushing yards for a player who had under 250 attempts, trailing 49ers RB Christian McCaffrey (1,139 yards) by only 14 yards... He also recorded 35 receptions for 316 yards... In the postseason he recorded 30 rushing attempts for 171 yards and one touchdown and 4 receptions for 30

1/14 vs. LAC: Started at running back and rushed for 109 yards on 20 attempts, marking the second-most rushing yards by a player in franchise history in their first career postseason game, trailing only Fred Taylor (162 yards)

12/22 at NYJ: Started at running back and rushed for 83 yards on 22 attempts... Became fourth player in franchise history to rush for

- 1,000 yards in his first 15 games
  1,000 yards in his first 15 games
  11/6 vs. L.V.: Started at running back and rushed for 109 yards and two touchdowns on 28 attempts... Caught two passes for 17 yards... Etienne joined Fred Taylor (twice) as the only players in téam history to record three consecutive games with at least 100 rushing yards and one TD
- 10/23 vs. NYG: Started at running back and rushed for 114 yards on 14 carries and one touchdown and caught one pass for five yards... Etienne Jr. also recorded a two-point conversion, which marked the first time the Jaguars scored eight points on their opening drive in franchise history (courtesy of Elias Sports)

### 2021 (Jaguars)

Missed the 2021 season with a foot injury suffered on 8/14 against New Orleans in the preseason

- Rushed 686 times for 4,952 yards with 70 rushing touchdowns and caught 102 passes for 1,155 yards and eight receiving TDs NCAA FBS record holder for most career games scoring a touchdown (46 of 55 career games) and is the ACC career record-holder for rushing yards (4,952), total touchdowns (78), rushing touchdowns (70) and points (468)

  Named ACC Offensive Player of the Year in 2018 and 2019

  Finished his career ranked No. 1 in ACC history in both rushing yards (4,952) and rushing touchdowns (70)

  Part of a senior class that helped Clemson to four ACC titles, four College Football Playoff berths, two national championship appearances and a national title, all while becoming the first FBS senior class since 2010 to go undefeated at home

# **PERSONAL**



- Father (Bobby Joe Evans) was the 1994-95 Texas Gatorade High School Player of the Year in basketball and played at Oklahoma (lettered 1996-98)
  Brother (Tay) played linebacker at OU during 2015 and 2016 seasons.
  Majored in human relations.

...5 more at 4.

	TRAVIS ETIENNE JR.'S NFL REGULAR SEASON RUSHING/RECEIVING STATISTICS												
						REC	EIVING						
DATE										YDS.	AVG.	LG	TD
2021	Jaguars	0	0	0	0	0.0	0	0	0	0	0.0	0	0
2022	Jaguars	17	12	220	1,125	5.1	62t	5	35	316	9.0	30	0
2023	Jaguars	16	16	251	951	3.8	62t	11	53	446	8.4	56t	1
NFL TOTALS 33 28 471 2,076 4.4 62T 16 88 762 8.7											56T	1	

	TRAVIS ETIENNE JR.'S NFL POSTSEASON RUSHING/RECEIVING STATISTICS													
	RUSHING RECEIVING													
DATE	TEAM	TD	NO.	YDS.	AVG.	LG	TD							
2022	Jaguars	2	2	30	171	5.7	25	1	4	30	7.5	12	0	
NFL TO	TALS	2	2	30	171	5.7	25	1	4	30	7.5	12	0	

## SINGLE-GAME HIGHS: RUSHING/RECEIVING

Rush Attempts	28 vs. Las Vegas Raiders, Nov 06, 2022	Receiving Yards	70 at Pittsburgh Steelers, Oct 29, 2023
	26 at Buffalo Bills, Oct 08, 2023		50 vs. Houston Texans, Sep 24, 2023
Rushing Yards	156 vs. Denver Broncos, Oct 30, 2022	Receiving Average	23.3 at Pittsburgh Steelers, Oct 29, 2023
	136 at Buffalo Bills, Oct 08, 2023		14.3 vs. Houston Texans, Oct 09, 2022
Rushing Average	12.0 at Houston Texans, Jan 01, 2023	Longest Receptions	56t at Pittsburgh Steelers, Oct 29, 2023
	8.6 at Indianapolis Colts, Oct 16, 2022		30 at Houston Texans, Jan 01, 2023
Longest Runs	62t vs. Carolina Panthers, Dec 31, 2023	Receiving TDs	1 at Pittsburgh Steelers, Oct 29, 2023
•	62t at Houston Texans, Jan 01, 2023	All-Purpose Yards	184 at Buffalo Bills, Oct 08, 2023
Rushing TDs	2 vs. Carolina Panthers, Dec 31, 2023	•	162 vs. Denver Broncos, Oct 30, 2022
•	2 at New Orleans Saints, Oct 19, 2023	Most TDs	2 vs. Carolina Panthers, Dec 31, 2023
	3 more at 2.		2 at New Orleans Saints, Oct 19, 2023
Receptions	5 at Indianapolis Colts, Sep 10, 2023		3 more at 2.
•	4 vs. Baltimore Ravens, Dec 17, 2023		

# SINGLE-GAME HIGHS - POSTSEASON: RUSHING/RECEIVING

Rush Attempts	20 vs. Los Angeles Chargers, Jan 14, 2023 10 at Kansas City Chiefs, Jan 21, 2023	Receiving Yards	18 at Kansas City Chiefs, Jan 21, 2023 12 vs. Los Angeles Chargers, Jan 14, 2023
Rushing Yards	109 vs. Los Angeles Chargers, Jan 14, 2023	Receiving Average	6.0 at Kansas City Chiefs, Jan 21, 2023
	62 at Kansas City Chiefs, Jan 21, 2023	Longest Receptions	12 vs. Los Angeles Chargers, Jan 14, 2023
Rushing Average	6.2 at Kansas City Chiefs, Jan 21, 2023		9 at Kansas City Chiefs, Jan 21, 2023
	5.5 vs. Los Angeles Chargers, Jan 14, 2023	All-Purpose Yards	121 vs. Los Angeles Chargers, Jan 14, 2023
Longest Runs	25 vs. Los Angeles Chargers, Jan 14, 2023		80 at Kansas City Chiefs, Jan 21, 2023
-	19 at Kansas City Chiefs, Jan 21, 2023	Most TDs	1 at Kansas City Chiefs, Jan 21, 2023
Rushing TDs	1 at Kansas City Chiefs, Jan 21, 2023		
Receptions	3 at Kansas City Chiefs, Jan 21, 2023		
	1 vs. Los Angeles Chargers, Jan 14, 2023		

# 100-YARD RUSHING GAMES (7): REGULAR SEASON

DATE	TEAM	ATT.	YDS.	AVG.	LG	TD
10/23/22	GIANTS	14	114	8.1	49	1
10/30/22	BRONCOS	24	156	6.5	49	1
11/06/22	RAIDERS	28	109	3.9	18	2
12/18/22	COWBOYS	19	103	5.4	16	0
01/01/23	at Texans	9	108	12.0	62t	1
10/08/23	at Bills	26	136	5.2	35t	2
12/31/23	PANTHERS	16	102	6.4	62t	2
		100-YARD R	RUSHING GAMES (1): POST	SEASON		
DATE	TEAM	ATT.	YDS.	AVG.	LG	TD
01/14/23	CHARGERS	20	109	5.5	25	0

				RU	SHING				REC	EIVING				
DATE	OPPONENT	P/S	NO.	YDS.	AVG.	LG	TD	NO.	YDS.	AVG.	LG	TD	W/L	SCORE
09/10	at Colts	S	18	77	4.3	26t	1	5	27	5.4	10	0	W	31-21
09/17	Chiefs	S	12	40	3.3	9	0	2	2	1.0	3	0	L	9-17
09/24	Texans	S	19	88	4.6	16	0	4	50	12.5	18	0	L	17-37
10/01	Falcons	S	20	55	2.8	7	0	3	17	5.7	8	0	W	23-7
10/08	at Bills	S	26	136	5.2	35t	2	4	48	12.0	22	0	W	25-20
10/15	Colts	S	18	55	3.1	22t	2	3	28	9.3	13	0	W	37-20
10/19	at Saints	S	14	53	3.8	17t	2	3	24	8.0	15	0	W	31-24
10/29	at Steelers	S	24	79	3.3	13	0	3	70	23.3	56t	1	W	20-10
11/12	49ers	S	9	35	3.9	16	0	2	9	4.5	5	0	L	3-34
11/19	Titans	S	14	52	3.7	11	0	3	7	2.3	5	0	W	34-14
11/26	at Texans	S	20	56	2.8	20	0	4	30	7.5	12	0	W	24-21
12/04	Bengals	S	11	45	4.1	13	1	4	34	8.5	19	0	L	31-34+
12/10	at Browns	S	14	35	2.5	16	1	4	37	9.3	18	0	L	27-31
12/17	Ravens	S	10	31	3.1	7	0	4	28	7.0	13	0	L	7-23
12/24	at Buccaneers	S	6	12	2.0	4	0	3	19	6.3	11	0	L	12-30
12/31	Panthers	S	16	102	6.4	62t	2	2	16	8.0	8	0	W	26-0
2023 TO	DTALS	16-16	251	951	3.8	62T	11	53	446	8.4	56T	1	9-7	

<sup>+ -</sup> Overtime

# 2022 GAME-BY-GAME REGULAR-SEASON STATISTICS (JAGUARS)

RUSHING RECEIVING														
				RUS	SHING				REC	EIVING				
DATE	OPPONENT	P/S	NO.	YDS.	AVG.	LG	TD	NO.	YDS.	AVG.	LG	TD	W/L	SCORE
09/11	at	Р	4	47	11.8	27	0	2	18	9.0	23	0	L	22-28
	Commanders													
09/18	Colts	Р	9	20	2.2	6	0	3	33	11.0	14	0	W	24-0
09/25	at Chargers	Р	13	45	3.5	9	0	3	30	10.0	16	0	W	38-10
10/02	at Eagles	Р	8	32	4.0	11	0	0	0	0.0	0	0	L	21-29
10/09	Texans	Р	10	71	7.1	30	0	3	43	14.3	20	0	L	6-13
10/16	at Colts	S	10	86	8.6	48	0	2	22	11.0	22	0	L	27-34
10/23	Giants	S	14	114	8.1	49	1	1	5	5.0	5	0	L	17-23
10/30	Broncos	S	24	156	6.5	49	1	3	6	2.0	6	0	L	17-21
11/06	Raiders	S	28	109	3.9	18	2	2	17	8.5	9	0	W	27-20
11/13	at Chiefs	S	11	45	4.1	10	0	3	28	9.3	24	0	L	17-27
11/27	Ravens	S	2	3	1.5	3	0	0	0	0.0	0	0	W	28-27
12/04	at Lions	S	13	54	4.2	13	0	3	12	4.0	13	0	L	14-40
12/11	at Titans	S	17	32	1.9	7	0	0	0	0.0	0	0	W	36-22
12/18	Cowboys	S	19	103	5.4	16	0	2	24	12.0	13	0	W	40-34+
12/22	at Jets	S	22	83	3.8	19	0	3	29	9.7	22	0	W	19-3
01/01	at Texans	S	9	108	12.0	62t	1	3	32	10.7	30	0	W	31-3
01/07	Titans	S	7	17	2.4	7	0	2	17	8.5	9	0	W	20-16
2022 TO	DTALS	17-12	220	1,125	5.1	62T	5	35	316	9.0	30	0	9-8	

<sup>+ -</sup> Overtime

# 2021 GAME-BY-GAME REGULAR-SEASON STATISTICS (JAGUARS)

				RU:	SHING				RECI	EIVING					
DATE	OPPONENT	P/S	NO.	YDS.	AVG.	LG	TD	NO.	YDS.	AVG.	LG	TD	W/L	SCORE	
09/12	at Texans					IN.	JURED R	ESERVE					L	21-37	
09/19	Broncos					IN.	JURED R	ESERVE					L	13-23	
09/26	Cardinals					IN.	JURED R	ESERVE					L	19-31	
09/30	at Bengals					IN.	JURED R	ESERVE					L	21-24	
10/10	Titans					IN.	JURED R	ESERVE					L	19-37	
10/17	Dolphins					IN.	JURED R	ESERVE					W	23-20	
10/31	at Seahawks					IN.	JURED R	ESERVE					L	7-31	
11/07	Bills			INJURED RESERVE W 9-6											
11/14	at Colts					IN.	JURED R	ESERVE					L	17-23	
11/21	49ers					IN.	JURED R	ESERVE					L	10-30	
11/28	Falcons					IN.	JURED R	ESERVE					L	14-21	
12/05	at Rams					IN.	JURED R	ESERVE					L	7-37	
12/12	at Titans					IN.	JURED R	ESERVE					L	0-20	
12/19	Texans					IN.	JURED R	ESERVE					L	16-30	
12/26	at Jets					RE:	SERVE/C	OVID-19					L	21-26	
01/02	at Patriots					IN.	JURED R	ESERVE					L	10-50	
01/09	Colts					IN.	JURED R	ESERVE					W	26-11	
2021 TO	OTALS	0-0	0	0	0.0	0	0	0	0	0.0	0	0	3-14		

				RUSHING					REC	EIVING				
DATE	OPPONENT	P/S	NO.	YDS.	AVG.	LG	TD	NO.	YDS.	AVG.	LG	TD W	V/L	SCORE
01/14	Chargers	S	20	109	5.5	25	0	1	12	12.0	12	0	W	31-30
01/21	at Chiefs	S	10	62	6.2	19	1	3	18	6.0	9	0	L	20-27
2022 TO	TALS	2-2	30	171	5.7	25	1	4	30	7.5	12	0 1	I <b>-</b> 1	



# LUKE FARRELL 89

**POSITION: TIGHT END** HT: 6-5 WT: 250 DOB: 10-14-1997

**COLLEGE: OHIO STATE** HOMETOWN: PERRY, OHIO

ACQ: D5-'21 EXP: 3rd YEAR



@LukeFarrell89



@lukefarrell89



• Originally selected by Jacksonville in the fifth round (145th overall) in the 2021 Draft

#### 2023 (Jaguars)

- 12/31 vs. CAR: Started at tight end and recorded one reception for seven yards... Saw action on special teams
- 12/14 at T.B.: Started at tight end and posted one tackle on special teams
  12/17 vs. BAL: Started at tight end and recorded one reception for 28 yards... Saw action on special teams
  12/10 at CLE: Saw action at tight end and on special teams

- 12/4 vs. CIN: Recorded one reception for nine yards... Saw action on special teams
  11/26 at HOU: Posted three receptions for 55 yards including a 42-yard reception... Saw action on special teams
  11/19 vs. TEN: Recorded two receptions for 21 yards and saw action on special teams

- 11/12 vs. S.F.: Started at tight end and saw action on special teams 10/29 at PIT: Started at tight end and recorded one reception for five yards... Saw action on special teams
- 10/19 at N.O.: Saw action at tight end and on special teams 10/15 vs. IND: Started at tight end and saw action on special teams
- 10/8 at BUF: Started at tight end and posted one reception for 16 yards... Saw action on special teams10/1 vs. ATL: Recorded two receptions for 10 yards... Saw action on special teams
- 9/24 vs. HOU: Started at tight end and posted one reception for four yards... Also saw action on special teams
- 9/17 vs. K.C.: Saw action at tight end and on special teams
- 9/10 at IND: Saw action at tight end

#### 2022 (Jaguars)

- Saw action in 15 regular season games with four starts and two postseason games... In the regular season he recorded seven receptions
- 1/7 vs. TEN: Saw action at tight end and on special teams and caught one pass for 11 yards
- 12/4 at DET: Saw action at tight end and on special teams... Caught one pass for 3 yards
- 11/6 vs. L.V.: Saw action at tight end and on special teams... Caught one pass for 15 yards

### 2021 (Jaguars)

- Finished his rookie campaign with four starts in 15 games played... Compiled seven receptions for 56 yards
- 9/30 at CIN: Started at tight end for the first time in his career... Recorded a 7-yard reception
- 9/19 vs DEN: Saw action on offense and special teams in home debut... Recorded a 6-yard catch, his first career reception
- 9/12 at HOU: Appeared on offense and special teams in NFL debut

### COLLEGE

- Played in 44 games for the Buckeyes and started 32 times
  Collegiate totals include 34 career receptions for 380 yards, four touchdowns and an 11.2 yards per reception average
  In 2020, caught a touchdown in the College Football Playoff semifinal versus Clemson

#### PERSONAL

- Farrell was an Associated Press All-State selection as a senior in 2015 after catching 33 passes for 446 yards at Perry High School
- The ninth tight end to be drafted in Jaguars history

- Graduated with his degree in human development and family studies
  Is the son of Kelly and Matt Farrell
  Has an older brother, Nolan, who attended Ohio State, and a sister, Celeste
  His favorite movie is The Big Lebowski

	LUKE FARRELL'S NFL REGULAR SEASON RUSHING/RECEIVING STATISTICS													
						RU!	SHING							
DATE	TEAM	GP	GS	NO.	YDS.	AVG.	LG	TD	NO.	YDS.	AVG.	LG	TD	
2021	Jaguars	15	4	7	56	8.0	21	0	0	0	0.0	0	0	
2022	Jaguars	17	0	4	40	10.0	15	0	0	0	0.0	0	0	
2023	Jaguars	16	8	13	155	11.9	42	0	0	0	0.0	0	0	
NFL TO	TALS	48	12	24	251	10.5	42	0	0	0	0.0	0	0	

			LU	KE FARRELL	'S NFL POST	SEASON RUS	HING/REC	EIVING ST	ATISTICS				
					REC	EIVING				RU:	SHING		
DATE	TEAM	GP	GS	NO.	YDS.	AVG.	LG	TD	NO.	YDS.	AVG.	LG	TD
2022	Jaguars	2	0	0	0	0.0	0	0	0	0	0.0	0	0
NFL TO	TALS	2	0	0	0	0.0	0	0	0	0	0.0	0	0



# SINGLE-GAME HIGHS: RECEIVING

2 vs. Tennessee Titans, Nov 19, 2023 2 vs. Atlanta Falcons, Oct 01, 2023 Receptions

55 at Houston Texans, Nov 26, 2023 **Receiving Yards** 28 vs. Baltimore Ravens, Dec 17, 2023

**Receiving Average** 18.3 at Houston Texans, Nov 26, 2023 **Longest Receptions** 

All-Purpose Yards

42 at Houston Texans, Nov 26, 2023 28 vs. Baltimore Ravens, Dec 17, 2023 55 at Houston Texans, Nov 26, 2023

28 vs. Baltimore Ravens, Dec 17, 2023

### 2023 GAME-BY-GAME REGULAR-SEASON STATISTICS (JAGUARS)

				REC	EIVING				RUS	SHING				
DATE	OPPONENT	P/S	NO.	YDS.	AVG.	LG	TD	NO.	YDS.	AVG.	LG	TD	W/L	SCORE
09/10	at Colts	Р	0	0	0.0	0	0	0	0	0.0	0	0	W	31-21
09/17	Chiefs	Р	0	0	0.0	0	0	0	0	0.0	0	0	L	9-17
09/24	Texans	S	1	4	4.0	4	0	0	0	0.0	0	0	L	17-37
10/01	Falcons	Р	2	10	5.0	7	0	0	0	0.0	0	0	W	23-7
10/08	at Bills	S	1	16	16.0	16	0	0	0	0.0	0	0	W	25-20
10/15	Colts	S	0	0	0.0	0	0	0	0	0.0	0	0	W	37-20
10/19	at Saints	Р	0	0	0.0	0	0	0	0	0.0	0	0	W	31-24
10/29	at Steelers	S	1	5	5.0	5	0	0	0	0.0	0	0	W	20-10
11/12	49ers	S	0	0	0.0	0	0	0	0	0.0	0	0	L	3-34
11/19	Titans	Р	2	21	10.5	14	0	0	0	0.0	0	0	W	34-14
11/26	at Texans	Р	3	55	18.3	42	0	0	0	0.0	0	0	W	24-21
12/04	Bengals	Р	1	9	9.0	9	0	0	0	0.0	0	0	L	31-34+
12/10	at Browns	Р	0	0	0.0	0	0	0	0	0.0	0	0	L	27-31
12/17	Ravens	S	1	28	28.0	28	0	0	0	0.0	0	0	L	7-23
12/24	at Buccaneers	S	0	0	0.0	0	0	0	0	0.0	0	0	L	12-30
12/31	Panthers	S	1	7	7.0	7	0	0	0	0.0	0	0	W	26-0
2023 TO	OTALS	16-8	13	155	11.9	42	0	0	0	0.0	0	0	9-7	

<sup>+ -</sup> Overtime

## 2022 GAME-BY-GAME REGULAR-SEASON STATISTICS (JAGUARS)

				REC	EIVING				RUS	HING				
DATE	OPPONENT	P/S	NO.	YDS.	AVG.	LG	TD	NO.	YDS.	AVG.	LG	TD	W/L	SCORE
09/11	at	Р	0	0	0.0	0	0	0	0	0.0	0	0	L	22-28
	Commanders													
09/18	Colts	P	0	0	0.0	0	0	0	0	0.0	0	0	W	24-0
09/25	at Chargers	Р	0	0	0.0	0	0	0	0	0.0	0	0	W	38-10
10/02	at Eagles	Р	0	0	0.0	0	0	0	0	0.0	0	0	L	21-29
10/09	Texans	Р	0	0	0.0	0	0	0	0	0.0	0	0	L	6-13
10/16	at Colts	Р	1	11	11.0	11	0	0	0	0.0	0	0	L	27-34
10/23	Giants	Р	0	0	0.0	0	0	0	0	0.0	0	0	L	17-23
10/30	Broncos	Р	0	0	0.0	0	0	0	0	0.0	0	0	L	17-21
11/06	Raiders	Р	1	15	15.0	15	0	0	0	0.0	0	0	W	27-20
11/13	at Chiefs	Р	0	0	0.0	0	0	0	0	0.0	0	0	L	17-27
11/27	Ravens	Р	0	0	0.0	0	0	0	0	0.0	0	0	W	28-27
12/04	at Lions	Р	1	3	3.0	3	0	0	0	0.0	0	0	L	14-40
12/11	at Titans	Р	0	0	0.0	0	0	0	0	0.0	0	0	W	36-22
12/18	Cowboys	Р	0	0	0.0	0	0	0	0	0.0	0	0	W	40-34+
12/22	at Jets	Р	0	0	0.0	0	0	0	0	0.0	0	0	W	19-3
01/01	at Texans	Р	0	0	0.0	0	0	0	0	0.0	0	0	W	31-3
01/07	Titans	Р	1	11	11.0	11	0	0	0	0.0	0	0	w	20-16
2022 TO	OTALS	17-0	4	40	10.0	15	0	0	0	0.0	0	0	9-8	

<sup>+ -</sup> Overtime

				RECI	EIVING				RU:	SHING				
DATE	OPPONENT	P/S	NO.	YDS.	AVG.	LG	TD	NO.	YDS.	AVG.	LG	TD	W/L	SCORE
01/14	Chargers	Р	0	0	0.0	0	0	0	0	0.0	0	0	W	31-30
01/21	at Chiefs	Р	0	0	0.0	0	0	0	0	0.0	0	0	L	20-27
2022 TO	OTALS	2-0	0	0	0.0	0	0	0	0	0.0	0	0	1-1	



# FOLORUNSO FATUKASI | 94

**POSITION: DEFENSIVE LINEMAN** HT: 6-4 WT: 318 DOB: 3-4-1995 **COLLEGE: CONNECTICUT** HOMETOWN: FAR ROCKAWAY, N.Y. ACQ: UFA (NYJ)-'22 EXP: 6th YEAR



#### **KEY TRANSACTIONS**

- Originally selected by the New York Jets in the 6th round (180th overall) in the 2018 draft
   Signed by Jacksonville as an unrestricted free agent on 3/17/22

#### PRO

#### 2023 (Jaguars)

- 12/31 vs. CAR: Started on the defensive line and recorded two solo tackles
- 12/24 at T.B.: Started on the defensive line and posted two solo tackles 12/17 vs. BAL: Started on the defensive line and recorded two total tackles (one solo)
- 12/10 at CLE: Inactive (heel)
  12/4 vs. CIN: Started on the defensive line and assisted on one tackle
- 11/26 at HOU: Started on the defensive line and recorded two solo tackles with one tackle for loss
- 11/19 vs. TEN: Started on the defensive line and posted two total tackles (one solo)... Saw action on special teams 11/12 vs. S.F.: Started on the defensive line and recorded one tackle, one quarterback hit and one pass defensed 10/29 at PIT: Started on the defensive line and posted two total tackles (one solo)... Saw action on special teams 10/19 at N.O.: Started on the defensive line and recorded two total tackles (one solo)

- 10/15 vs. IND: Started on the defensive line and recorded one tackle... Saw action on special teams 10/8 at BUF: Started on the defensive line and recorded one tackle for loss
- 10/1 vs. ATL: Started on the defensive line and posted one tackle
- 9/24 vs. HOU: Started on the defensive line and posted two solo tackles, including a tackle for loss
- 9/17 vs. K.C.: Started on the defensive line and appeared on special teams
- 9/10 at IND: Started on the defensive line and recorded three total tackles with one quarterback hit

#### 2022 (Jaguars)

- Saw action in 14 regular season games with 13 starts and both postseason games... He posted 24 tackles (13 solo), a career-high three passes defensed, two tackles for loss, and 1.5 sacks... In the postseason he posted five tackles (one solo) and one quarterback hit
- 12/11 at TEN: Started at defensive end and recorded one solo tackle and 1.0 sack
- 10/30 vs. DEN: Started at defensive end and recorded five total tackles (one solo) and one pass defensed
- 9/18 vs. IND: Started on the defensive line and recorded one solo tackle and one pass defensed
- 9/11 at WAS: Started at defensive tackle and recorded three solo tackles and one pass defensed

#### 2021 (Jets)

- Started in 15 games and finished the season with 46 tackles, including five tackles for loss
- Registered a single-season career high with 15 quarterback pressures
- 1/22 vs. T.B.: Tallied four tackles, including two tackles for loss

#### 2020 (Jets)

- Played in 15 games with eight starts and recorded 42 total tackles, 2.0 sacks, two passes defensed, one fumble recovery and one forced
- 12/13 at SEA: Recorded two tackles for loss and two quarterback hits

#### 2019 (Jets)

- Saw action in 14 games and tallied 27 total tackles, 1.0 sack and one pass defensed
- 12/22 vs. PIT: Recorded four tackles and 1.0 sack

## 2018 (Jets)

· Saw action in one game

- In 2016, started all 12 games at defensive tackle... Completed the season with 43 tackles, 2.5 tackles for loss, three sacks, four quarterback hurries and a blocked kick... Set a new career-high with 10 tackles and recorded a sack at ECU (Oct. 29)
- In 2015, named All-American Athletic Conference honorable mention. Also led the team with eight tackles for a loss and was third in sacks
- Played in all 12 games on the defensive line in 2014 and posted 31 tackles, including three tackles for loss

- Selected by his teammates as a defensive captain at the start of the 2021 season
- Recipient of the Dennis Byrd Most Inspirational Player
  2019 Kyle Clifton "Good Guy" Award winner
- A communication sciences major
- His younger brother Olakunle attended Rutgers University and currently plays for the New England Patriots



|         |  | Fl   | DLORU  | INSC   | I FA  | TUKAS   | I'S NE  | L RE   | GULAR   | SEAS  | ON D  | EFENS   
   
  | IVE  | STA   |  | CS  |  
  |  
   |  |  
  |  
   |  |  
  |  |   |  |
|---------|--|--|--|--|---|---|---|--|---|---|---
--
--|--|---|--
---
--
---
--
--|---
--
--|---
--|---|--|
|         |  |  |  |  |   | TAC   | KLES  |  |   |   | ΙΝ  | ITERC   
   
  | EPT  | IONS  | ;  |   | 0. F   
  | UME  
   | 3  |  
  |  
   | ST   |  
  |  | MIS   | SC   |
| TEAM    | GP   | GS   | TK   | S  | Α   | TFL   | YDS   | SK   | YDS   | QBH   | NO  | YDS   
   
  | LG   | TD  | PD   | FF  | FR   
  | TD   
   | YDS  | TK   
  | S  
   | Α  | FF   
  | FR   | S   | Α  |
| Jets    | 1  | 0  | 0  | 0  | 0   | 0   | 0   | 0.0  | 0.0   | 0   | 0   | 0   
   
  | 0  | 0   | 0  | 0   | 0  
  | 0  
   | 0  | 0  
  | 0  
   | 0  | 0  
  | 0  | 0   | 0  |
| Jets    | 14   | 0  | 27   | 14   | 13  | 7   | 20  | 1.0  | 5.0   | 3   | 0   | 0   
   
  | 0  | 0   | 1  | 0   | 0  
  | 0  
   | 0  | 0  
  | 0  
   | 0  | 0  
  | 0  | 0   | 0  |
| Jets    | 15   | 8  | 42   | 22   | 20  | 6   | 16  | 2.0  | 7.0   | 5   | 0   | 0   
   
  | 0  | 0   | 2  | 1   | 1  
  | 0  
   | 2  | 0  
  | 0  
   | 0  | 0  
  | 0  | 0   | 0  |
| Jets    | 15   | 15   | 45   | 25   | 20  | 5   | 24  | 0.0  | 0.0   | 5   | 0   | 0   
   
  | 0  | 0   | 0  | 0   | 0  
  | 0  
   | 0  | 0  
  | 0  
   | 0  | 0  
  | 0  | 0   | 0  |
| Jaguars | 14   | 13   | 24   | 13   | 11  | 2   | 5   | 1.5  | 5.5   | 3   | 0   | 0   
   
  | 0  | 0   | 3  | 0   | 0  
  | 0  
   | 0  | 0  
  | 0  
   | 0  | 0  
  | 0  | 0   | 0  |
| Jaguars | 15   | 15   | 24   | 16   | 8   | 3   | 2   | 0.0  | 0.0   | 2   | 0   | 0   
   
  | 0  | 0   | 1  | 0   | 0  
  | 0  
   | 0  | 0  
  | 0  
   | 0  | 0  
  | 0  | 0   | 0  |
| TALS    | 74   | 51   | 162  | 90   | 72  | 23  | 67  | 4.5  | 17.5  | 18  | 0   | 0   
   
  | 0  | 0   | 7  | 1   | 1  
  | 0  
   | 2  | 0  
  | 0  
   | 0  | 0  
  | 0  | 0   | 0  |
|         | Jets<br>Jets<br>Jets<br>Jets<br>Jaguars<br>Jaguars | Jets     1       Jets     14       Jets     15       Jets     15       Jaguars     14       Jaguars     15 | TEAM         GP         GS           Jets         1         0           Jets         14         0           Jets         15         8           Jets         15         15           Jaguars         14         13           Jaguars         15         15 | TEAM         GP         GS         TK           Jets         1         0         0           Jets         14         0         27           Jets         15         8         42           Jets         15         15         45           Jaguars         14         13         24           Jaguars         15         15         24 | TEAM         GP         GS         TK         S           Jets         1         0         0         0           Jets         14         0         27         14           Jets         15         8         42         22           Jets         15         15         45         25           Jaguars         14         13         24         13           Jaguars         15         15         24         16 | TEAM         GP         GS         TK         S         A           Jets         1         0         0         0         0           Jets         14         0         27         14         13           Jets         15         8         42         22         20           Jets         15         15         45         25         20           Jaguars         14         13         24         13         11           Jaguars         15         15         24         16         8 | TEAM         GP         GS         TK         S         A         TFL           Jets         1         0         0         0         0         0           Jets         14         0         27         14         13         7           Jets         15         8         42         22         20         6           Jets         15         15         45         25         20         5           Jaguars         14         13         24         13         11         2           Jaguars         15         15         24         16         8         3 | TEAM         GP         GS         TK         S         A         TFL         YDS           Jets         1         0 | TEAM         GP         GS         TK         S         A         TFL         YDS         SK           Jets         1         0 | TACKLES           TEAM         GP         GS         TK         S         A         TFL         YDS         SK         YDS           Jets         1         0         0         0         0         0         0         0.0 | TEAM         GP         GS         TK         S         A         TFL         YDS         SK         YDS         QBH           Jets         1         0         0         0         0         0         0         0.0 | TEAM         GP         GS         TK         S         A         TFL         YDS         SK         YDS         QBH         NO           Jets         1         0         0         0         0         0         0.0         0.0         0.0         0 </td <td>TEAM         GP         GS         TK         S         A         TFL         YDS         SK         YDS         QBH         NO         YDS           Jets         1         0         0         0         0         0         0.0         0.0         0.0         0</td> <td>TEAM         GP         GS         TK         S         A         TFL         YDS         SK         YDS         QBH         NO         YDS         LG           Jets         1         0         0         0         0         0         0.0         0.0         0.0         0</td> <td>TACKLES         INTERCEPTIONS           TEAM         GP         GS         TK         S         A         TFL         YDS         SK         YDS         QBH         NO         YDS         LG         TD
          Jets         1         0</td> <td>TEAM         GP         GS         TK         S         A         TFL         YDS         SK         YDS         QBH         NO         YDS         LG         TD         PD           Jets         1         0         0         0         0         0         0.0         0.0         0</td> <td>TEAM         GP         GS         TK         S         A         TFL         YDS         SK         YDS         QBH         NO         YDS         LG         TD         PD         FF           Jets         1         0         0         0         0         0         0.0         0.0         <td< td=""><td>TACKLES         INTERCEPTIONS         0. F           TEAM         GP         GS         TK         S         A         TFL         YDS         SK         YDS         QBH         NO         YDS         LG         TD         PD         FF         FR           Jets         1         0         0         0         0         0.0         0.0         <t< td=""><td>TEAM         GP         GS         TK         S         A         TFL         YDS         SK         YDS         QBH         NO         YDS         LG         TD         PD         FF         FR         TD           Jets         1         0         0         0         0         0.0         0.0         &lt;</td><td>TEAM         GP         GS         TK         S         A         TFL         YDS         SK         YDS         QBH         NO         YDS         LG         TD         PD         FF         FR         TD         YDS           Jets         1         0         <td< td=""><td>TEAM         GP         GS         TK         S         A         TFL         YDS         SK         YDS         QBH         NO         YDS         LG         TD         PD         FF         FR         TD         YDS         TK           Jets         1         0         <t< td=""><td>TEAM         GP         GS         TK         S         A         TFL         YDS         SK         YDS         QBH         NO         YDS         LG         TD         PD         FF         R         TD         YDS         TK         S           Jets         1         0         <td< td=""><td>TEAM         GP         GS         TK         S         A         TFL         YDS         SK         YDS         QBH         NO         YDS         LG         TD         PD         FF         R         TD         YDS         TK         S           Jets         1         0         <td< td=""><td>TEAM         GP         GS         TK         S         A         TFL         YDS         SK         YDS         QBH         NO         YDS         LG         TD         PD         FF         FR         TD         YDS         TK         S         A         FF           Jets         1         0         0         0         0         0         0         0         0         0         0         0         0         0         0         0         0         0         0         0     
   0         &lt;</td><td>TEAM         GP         GS         TK         S         A         TFL         YDS         SK         YDS         QBH         NO         YDS         LG         TD         PD         FF         FR         TD         YDS         TK         S         A         FF         FR           Jets         1         0</td><td>TEAM         GP         GS         TK         S         A         TFL         YDS         SK         YDS         QBH         NO         YDS         LG         TD         PD         FF         TD         YDS         TK         S         A         FF         FR         S         A         FF         <th< td=""></th<></td></td<></td></td<></td></t<></td></td<></td></t<></td></td<></td> | TEAM         GP         GS         TK         S         A         TFL         YDS         SK         YDS         QBH         NO         YDS           Jets         1         0         0         0         0         0         0.0         0.0         0.0         0 | TEAM         GP         GS         TK         S         A         TFL         YDS         SK         YDS         QBH         NO         YDS         LG           Jets         1         0         0         0         0         0         0.0         0.0         0.0         0 | TACKLES         INTERCEPTIONS           TEAM         GP         GS         TK         S         A         TFL         YDS         SK         YDS         QBH         NO         YDS         LG         TD           Jets         1         0 | TEAM         GP         GS         TK         S         A         TFL         YDS         SK         YDS         QBH         NO         YDS         LG         TD         PD           Jets         1         0         0         0         0         0         0.0         0.0         0 | TEAM         GP         GS         TK         S         A         TFL         YDS         SK         YDS         QBH         NO         YDS         LG         TD         PD         FF           Jets         1         0         0         0         0         0         0.0         0.0         0 <td< td=""><td>TACKLES         INTERCEPTIONS         0. F           TEAM         GP         GS         TK         S         A         TFL         YDS         SK         YDS         QBH         NO         YDS         LG         TD         PD         FF         FR           Jets         1         0         0         0         0         0.0         0.0         <t< td=""><td>TEAM         GP         GS         TK         S         A         TFL         YDS         SK         YDS         QBH         NO         YDS         LG         TD         PD         FF         FR         TD           Jets         1         0         0         0         0         0.0         0.0         &lt;</td><td>TEAM         GP         GS         TK         S         A         TFL         YDS         SK         YDS         QBH         NO         YDS         LG         TD         PD         FF         FR         TD         YDS           Jets         1         0         0         0         0         0         0         0         0         0         0         0         0         0         0         0         0         0         0         0      
  0         <td< td=""><td>TEAM         GP         GS         TK         S         A         TFL         YDS         SK         YDS         QBH         NO         YDS         LG         TD         PD         FF         FR         TD         YDS         TK           Jets         1         0         <t< td=""><td>TEAM         GP         GS         TK         S         A         TFL         YDS         SK         YDS         QBH         NO         YDS         LG         TD         PD         FF         R         TD         YDS         TK         S           Jets         1         0         <td< td=""><td>TEAM         GP         GS         TK         S         A         TFL         YDS         SK         YDS         QBH         NO         YDS         LG         TD         PD         FF         R         TD         YDS         TK         S           Jets         1         0         <td< td=""><td>TEAM         GP         GS         TK         S         A         TFL         YDS         SK         YDS         QBH         NO         YDS         LG         TD         PD         FF         FR         TD         YDS         TK         S         A         FF           Jets         1         0         &lt;</td><td>TEAM         GP         GS         TK         S         A         TFL         YDS         SK         YDS         QBH         NO         YDS         LG         TD         PD         FF         FR         TD         YDS         TK         S         A         FF         FR           Jets         1         0</td><td>TEAM         GP         GS         TK         S         A         TFL         YDS         SK         YDS         QBH         NO         YDS         LG         TD         PD         FF         TD         YDS         TK         S         A         FF         FR         S         A         FF         <th< td=""></th<></td></td<></td></td<></td></t<></td></td<></td></t<></td></td<> | TACKLES         INTERCEPTIONS         0. F           TEAM         GP         GS         TK         S         A         TFL         YDS         SK         YDS         QBH         NO         YDS         LG         TD         PD         FF         FR           Jets         1         0         0         0         0         0.0         0.0         0 <t< td=""><td>TEAM         GP         GS         TK         S         A         TFL         YDS         SK         YDS         QBH         NO         YDS         LG         TD         PD         FF         FR         TD           Jets         1         0         0         0         0         0.0         0.0         &lt;</td><td>TEAM         GP         GS         TK         S         A         TFL         YDS         SK         YDS         QBH         NO         YDS         LG         TD         PD         FF         FR         TD         YDS           Jets         1         0         <td< td=""><td>TEAM         GP         GS         TK         S         A         TFL         YDS         SK         YDS         QBH         NO         YDS         LG         TD         PD         FF         FR         TD         YDS         TK           Jets         1         0         0         0         0         0         0     
   0         <t< td=""><td>TEAM         GP         GS         TK         S         A         TFL         YDS         SK         YDS         QBH         NO         YDS         LG         TD         PD         FF         R         TD         YDS         TK         S           Jets         1         0         <td< td=""><td>TEAM         GP         GS         TK         S         A         TFL         YDS         SK         YDS         QBH         NO         YDS         LG         TD         PD         FF         R         TD         YDS         TK         S           Jets         1         0         <td< td=""><td>TEAM         GP         GS         TK         S         A         TFL         YDS         SK         YDS         QBH         NO         YDS         LG         TD         PD         FF         FR         TD         YDS         TK         S         A         FF           Jets         1         0         &lt;</td><td>TEAM         GP         GS         TK         S         A         TFL         YDS         SK         YDS         QBH         NO         YDS         LG         TD         PD         FF         FR         TD         YDS         TK         S         A         FF         FR           Jets         1         0</td><td>TEAM         GP         GS         TK         S         A         TFL         YDS         SK         YDS         QBH         NO         YDS         LG         TD         PD         FF         TD         YDS         TK         S         A         FF         FR         S         A         FF         <th< td=""></th<></td></td<></td></td<></td></t<></td></td<></td></t<> | TEAM         GP         GS         TK         S         A         TFL         YDS         SK         YDS         QBH         NO         YDS         LG         TD         PD         FF         FR         TD           Jets         1         0         0         0         0         0.0         0.0         < | TEAM         GP         GS         TK         S         A         TFL         YDS         SK         YDS         QBH         NO         YDS         LG         TD         PD         FF         FR         TD         YDS           Jets         1         0 <td< td=""><td>TEAM         GP         GS         TK         S         A         TFL         YDS         SK         YDS         QBH         NO         YDS         LG         TD         PD         FF         FR         TD         YDS         TK           Jets         1         0         <t< td=""><td>TEAM         GP         GS         TK         S         A         TFL         YDS         SK         YDS         QBH         NO         YDS         LG         TD         PD         FF         R         TD         YDS         TK         S           Jets         1         0         <td< td=""><td>TEAM         GP         GS         TK         S         A         TFL         YDS         SK         YDS         QBH         NO         YDS         LG         TD         PD         FF         R        
TD         YDS         TK         S           Jets         1         0         <td< td=""><td>TEAM         GP         GS         TK         S         A         TFL         YDS         SK         YDS         QBH         NO         YDS         LG         TD         PD         FF         FR         TD         YDS         TK         S         A         FF           Jets         1         0         &lt;</td><td>TEAM         GP         GS         TK         S         A         TFL         YDS         SK         YDS         QBH         NO         YDS         LG         TD         PD         FF         FR         TD         YDS         TK         S         A         FF         FR           Jets         1         0</td><td>TEAM         GP         GS         TK         S         A         TFL         YDS         SK         YDS         QBH         NO         YDS         LG         TD         PD         FF         TD         YDS         TK         S         A         FF         FR         S         A         FF         <th< td=""></th<></td></td<></td></td<></td></t<></td></td<> | TEAM         GP         GS         TK         S         A         TFL         YDS         SK         YDS         QBH         NO         YDS         LG         TD         PD         FF         FR         TD         YDS         TK           Jets         1         0 <t< td=""><td>TEAM         GP         GS         TK         S         A         TFL         YDS         SK         YDS         QBH         NO         YDS         LG         TD         PD         FF         R         TD         YDS         TK         S           Jets         1         0         <td< td=""><td>TEAM         GP         GS         TK         S         A         TFL         YDS         SK         YDS         QBH         NO         YDS         LG         TD         PD         FF         R         TD         YDS         TK         S           Jets         1         0         <td< td=""><td>TEAM         GP         GS         TK         S         A         TFL         YDS         SK         YDS         QBH         NO         YDS         LG         TD         PD         FF         FR         TD         YDS         TK         S         A         FF           Jets         1         0         &lt;</td><td>TEAM         GP         GS         TK         S         A         TFL         YDS         SK         YDS         QBH         NO         YDS         LG         TD         PD         FF         FR         TD         YDS         TK         S         A         FF         FR           Jets         1         0</td><td>TEAM         GP         GS         TK         S         A         TFL         YDS         SK         YDS         QBH         NO         YDS         LG         TD         PD         FF         TD         YDS         TK         S         A         FF         FR         S         A         FF         <th< td=""></th<></td></td<></td></td<></td></t<> | TEAM         GP         GS         TK         S         A         TFL         YDS         SK         YDS         QBH         NO         YDS         LG         TD         PD         FF         R         TD         YDS         TK         S           Jets         1         0
        0 <td< td=""><td>TEAM         GP         GS         TK         S         A         TFL         YDS         SK         YDS         QBH         NO         YDS         LG         TD         PD         FF         R         TD         YDS         TK         S           Jets         1         0         <td< td=""><td>TEAM         GP         GS         TK         S         A         TFL         YDS         SK         YDS         QBH         NO         YDS         LG         TD         PD         FF         FR         TD         YDS         TK         S         A         FF           Jets         1         0         &lt;</td><td>TEAM         GP         GS         TK         S         A         TFL         YDS         SK         YDS         QBH         NO         YDS         LG         TD         PD         FF         FR         TD         YDS         TK         S         A         FF         FR           Jets         1         0</td><td>TEAM         GP         GS         TK         S         A         TFL         YDS         SK         YDS         QBH         NO         YDS         LG         TD         PD         FF         TD         YDS         TK         S         A         FF         FR         S         A         FF         <th< td=""></th<></td></td<></td></td<> | TEAM         GP         GS         TK         S         A         TFL         YDS         SK         YDS         QBH         NO         YDS         LG         TD         PD         FF         R         TD         YDS         TK         S           Jets         1         0 <td< td=""><td>TEAM         GP         GS         TK         S         A         TFL         YDS         SK         YDS         QBH         NO         YDS         LG         TD         PD         FF         FR         TD         YDS         TK         S         A         FF           Jets         1         0         &lt;</td><td>TEAM         GP         GS         TK         S         A         TFL         YDS         SK         YDS         QBH         NO         YDS         LG         TD         PD         FF         FR         TD         YDS         TK         S         A         FF         FR           Jets         1         0</td><td>TEAM         GP         GS         TK         S         A         TFL         YDS         SK         YDS         QBH         NO         YDS         LG         TD         PD         FF         TD         YDS         TK         S         A         FF         FR         S         A         FF         <th< td=""></th<></td></td<> | TEAM         GP         GS         TK         S         A         TFL         YDS         SK         YDS         QBH         NO         YDS         LG         TD         PD         FF         FR         TD         YDS         TK         S         A         FF           Jets         1         0         < | TEAM         GP         GS         TK         S         A         TFL         YDS         SK         YDS         QBH         NO         YDS         LG         TD         PD         FF         FR         TD         YDS         TK         S         A         FF         FR           Jets         1         0 | TEAM         GP         GS         TK         S         A         TFL         YDS         SK         YDS         QBH         NO         YDS         LG         TD         PD         FF         TD         YDS         TK         S         A         FF         FR         S         A         FF <th< td=""></th<> |

				FOL	ORL	INS	O FA1	UKAS	I'S N	FL POS	TSEAS	SON D	<b>JEFENS</b>	SIVE	STAT	ISTI	CS										
							T/	ACKLE	S				NTERO	EPT	ONS	;		0. F	UME	3			ST			MI:	SC
DATE	TEAM	GP	GS	TK	S	Α	TFL	YDS	SK	YDS	QBH	NO	YDS	LG	TD	PD	FF	FR	TD	YDS	TK	S	Α	FF	FR	S	Α
2022	Jaguars	2	0	5	1	4	0	0	0.5	3.5	1	0	0	0	0	0	0	0	0	0	0	0	0	0	0	0	0
NFL TO	TALS	2	0	5	1	4	0	0	0.5	3.5	1	0	0	0	0	0	0	0	0	0	0	0	0	0	0	0	0

# SINGLE-GAME HIGHS: DEFENSIVE

Total Tackles 7 vs. New England Patriots, Nov 09, 2020 Forced Fumbles 1 vs. New England Patriots, Nov 09, 2020 6 at Los Angeles Chargers, Nov 22, 2020 Fumble Recoveries 1 vs. Cleveland Browns, Dec 27, 2020 7 Tackles For Loss 2 vs. Tampa Bay Buccaneers, Jan 02, 2022 4 vs. Tennessee Titans, Oct 03, 2021 2 at Seattle Seahawks, Dec 13, 2020

...1 more at 2.

Sacks 1.0 at Tennessee Titans, Dec 11, 2022 Longest Opp Fumble Return 2 vs. Cleveland Browns, Dec 27, 2020

1.0 at Seattle Seahawks, Dec 13, 2020 ...2 more at 1.0.

Passes Defensed 1 vs. Indianapolis Colts, Sep 18, 2022

1 at Washington Commanders, Sep 11, 2022

...3 more at 1.

...1 more at 4.

SINGLE-GAME HIGHS - POSTSEASON: DEFENSIVE

Total Tackles 3 at Kansas City Chiefs, Jan 21, 2023 Sacks 0.5 vs. Los Angeles Chargers, Jan 14, 2023

2 vs. Los Angeles Chargers, Jan 14, 2023 1 at Kansas City Chiefs, Jan 21, 2023

### 2023 GAME-BY-GAME REGULAR-SEASON STATISTICS (JAGUARS)

						T/	ACKLE	S			ΙN	TERC	EPTI	ONS			0. F	UMB				ST			MIS	C		
DATE	OPPONENT	P/S	TK	S	Α	SK	YDS	TFL	YDS	QBH	ИО	YDS	LG	TD	PD	FF	FR	TD	YDS	TK	S	Α	FF	FR	S	Α	W/L	SCORE
09/10	at Colts	S	3	2	1	0.0	0.0	0	0	1	0	0	0	0	0	0	0	0	0	0	0	0	0	0	0	0	W	31-21
09/17	Chiefs	S	0	0	0	0.0	0.0	0	0	0	0	0	0	0	0	0	0	0	0	0	0	0	0	0	0	0	L	9-17
09/24	Texans	S	2	2	0	0.0	0.0	1	0	0	0	0	0	0	0	0	0	0	0	0	0	0	0	0	0	0	L	17-37
10/01	Falcons	S	1	0	1	0.0	0.0	0	0	0	0	0	0	0	0	0	0	0	0	0	0	0	0	0	0	0	W	23-7
10/08	at Bills	S	1	1	0	0.0	0.0	1	0	0	0	0	0	0	0	0	0	0	0	0	0	0	0	0	0	0	W	25-20
10/15	Colts	S	1	1	0	0.0	0.0	0	0	0	0	0	0	0	0	0	0	0	0	0	0	0	0	0	0	0	W	37-20
10/19	at Saints	S	2	1	1	0.0	0.0	0	0	0	0	0	0	0	0	0	0	0	0	0	0	0	0	0	0	0	W	31-24
10/29	at Steelers	S	2	1	1	0.0	0.0	0	0	0	0	0	0	0	0	0	0	0	0	0	0	0	0	0	0	0	W	20-10
11/12	49ers	S	1	0	1	0.0	0.0	0	0	1	0	0	0	0	1	0	0	0	0	0	0	0	0	0	0	0	L	3-34
11/19	Titans	S	2	1	1	0.0	0.0	0	0	0	0	0	0	0	0	0	0	0	0	0	0	0	0	0	0	0	W	34-14
11/26	at Texans	S	2	2	0	0.0	0.0	1	2	0	0	0	0	0	0	0	0	0	0	0	0	0	0	0	0	0	W	24-21
12/04	Bengals	S	1	0	1	0.0	0.0	0	0	0	0	0	0	0	0	0	0	0	0	0	0	0	0	0	0	0	L	31-34+
12/10	at Browns											ON IN	ACT	VE L	IST												L	27-31
12/17	Ravens	S	2	1	1	0.0	0.0	0	0	0	0	0	0	0	0	0	0	0	0	0	0	0	0	0	0	0	L	7-23
12/24	at Buccaneers	S	2	2	0	0.0	0.0	0	0	0	0	0	0	0	0	0	0	0	0	0	0	0	0	0	0	0	L	12-30
12/31	Panthers	S	2	2	0	0.0	0.0	0	0	0	0	0	0	0	0	0	0	0	0	0	0	0	0	0	0	0	W	26-0
2023 TO	TALS	15-15	24	16	8	0.0	0.0	3	2	2	0	0	0	0	1	0	0	0	0	0	0	0	0	0	0	0	9-7	

+ - Overtime

Solo Tackles

						TA	CKLES	5			IN	TERC	EΡΤ	ONS			0. Fl	UMB	}			ìΤ			MIS	С		
DATE	OPPONENT	P/S	TK	S	Α	SK	YDS	TFL	YDS	QBH	ИО	YDS	LG	TD	PD	FF	FR	TD	YDS	TK	S	ΑI	FF	FR	S	Α	W/L	SCORE
09/11	at Commanders	S	3	3	0	0.0	0.0	0	0	0	0	0	0	0	1	0	0	0	0	0	0	0	0	0	0	0	L	22-28
09/18	Colts	S	1	1	0	0.0	0.0	0	0	0	0	0	0	0	1	0	0	0	0	0	0	0	0	0	0	0	W	24-0
09/25	at Chargers	S	0	0	0	0.0	0.0	0	0	0	0	0	0	0	0	0	0	0	0	0	0	0	0	0	0	0	W	38-10
10/02	at Eagles	S	0	0	0	0.0	0.0	0	0	0	0	0	0	0	0	0	0	0	0	0	0	0	0	0	0	0	L	21-29
10/09	Texans											IN	ACT	IVE	·												L	6-13
10/16	at Colts											IN	ACT	IVE													L	27-34
10/23	Giants	Р	3	3	0	0.0	0.0	0	0	0	0	0	0	0	0	0	0	0	0	0	0	0	0	0	0	0	L	17-23
10/30	Broncos	S	5	1	4	0.0	0.0	0	0	0	0	0	0	0	1	0	0	0	0	0	0	0	0	0	0	0	L	17-21
11/06	Raiders	S	3	1	2	0.0	0.0	0	0	0	0	0	0	0	0	0	0	0	0	0	0	0	0	0	0	0	W	27-20
11/13	at Chiefs	S	2	2	0	0.0	0.0	1	1	0	0	0	0	0	0	0	0	0	0	0	0	0	0	0	0	0	L	17-27
11/27	Ravens	S	1	1	0	0.0	0.0	0	0	0	0	0	0	0	0	0	0	0	0	0	0	0	0	0	0	0	W	28-27
12/04	at Lions	S	2	0	2	0.0	0.0	0	0	0	0	0	0	0	0	0	0	0	0	0	0	0	0	0	0	0	L	14-40
12/11	at Titans	S	1	1	0	1.0	4.0	1	4	1	0	0	0	0	0	0	0	0	0	0	0	0	0	0	0	0	W	36-22
12/18	Cowboys	S	1	0	1	0.5	1.5	0	0	1	0	0	0	0	0	0	0	0	0	0	0	0	0	0	0	0	W	40-34+
12/22	at Jets											IN	ACT	IVE	'									Ţ,			W	19-3
01/01	at Texans	S	0	0	0	0.0	0.0	0	0	1	0	0	0	0	0	0	0	0	0	0	0	0	0	0	0	0	W	31-3
01/07	Titans	S	2	0	2	0.0	0.0	0	0	0	0	0	0	0	0	0	0	0	0	0	0	0	0	0	0	0	W	20-16
2022 TO	TALS	14-13	24	13	11	1.5	5.5	2	5	3	0	0	0	0	3	0	0	0	0	0	0	0	0	0	0	0	9-8	

<sup>+ -</sup> Overtime

						_													-									
							ACKL	ES			11	NTERC	EPT	IONS	5		0. F	UME	}			ST			MIS	C		
DATE	OPPONENT	P/S	TK	S	Α	SK	YDS	TFL	YDS	QBH	NO	YDS	LG	TD	БD	FF	FR	TD	YDS	TK	S	Α	FF	FR	S	Α	W/L	SCORE
01/14	Chargers	Р	2	0	2	0.5	3.5	0	0	1	0	0	0	0	0	0	0	0	0	0	0	0	0	0	0	0	W	31-30
01/21	at Chiefs	Р	3	1	2	0.0	0.0	0	0	0	0	0	0	0	0	0	0	0	0	0	0	0	0	0	0	0	L	20-27
2022 TO	TALS	2-0	5	1	4	0.5	3.5	0	0	1	0	0	0	0	0	0	0	0	0	0	0	0	0	0	0	0	1-1	



# LUKE FORTNER 79

**POSITION: OFFENSIVE LINEMAN** HT: 6-4 WT: 307 DOB: 5-15-1998

**COLLEGE: KENTUCKY** 

HOMETOWN: SYLVANIA, OHIO

ACQ: D3-'22 **EXP: 2nd YEAR** 



@lukefortner79



@lfort79



Originally drafted by Jacksonville in the third round (65th overall) in the 2022 draft

### 2023 (Jaguars)

- 12/31 vs. CAR: Started at center and played all 63 offensive snaps and six snaps on special teams
- 12/14 at T.B.: Started at center and played all 66 offensive snaps and one snap on special teams
  12/17 vs. BAL: Started at center and played all 62 offensive snaps and three snaps on special teams
  12/10 at CLE: Started at center and played all 76 offensive snaps and three snaps on special teams
- 12/4 vs. CIN: Started at center and played all 69 offensive snaps and six snaps on special teams

- 12/4 vs. CIN: Started at center and played all 64 offensive snaps and six snaps on special teams 11/26 at HOU: Started at center and played all 76 offensive snaps and five snaps on special teams 11/19 vs. TEN: Started at center and played all 71 offensive snaps and one snap on special teams 11/12 vs. S.F.: Started at center and played all 57 offensive snaps and one snap on special teams 10/29 at PIT: Started at center and played all 71 offensive snaps and four snaps on special teams 10/19 at N.O.: Started at center and played all 56 offensive snaps and five snaps on special teams 10/15 vs. IND: Started at center and played all 64 offensive snaps and three snaps on special teams 10/14 vs. ATI: Started at center and played all 66 offensive snaps and five plays on special teams 10/14 vs. ATI: Started at center and played all 66 offensive snaps and five plays on special teams 10/1 vs. ATL: Started at center and played all 66 offensive snaps and five plays on special teams
- 9/24 vs. HOU: Started at center and played all 73 offensive snaps and one play on special teams 9/17 vs. K.C.: Started at center and played all 67 offensive snaps
- 9/10 at IND: Started at center and played all 70 offensive snaps

### 2022 (Jaguars)

- Started all 17 regular season games and both postseason games... He did not miss an offensive snap in all 19 games he appeared in 1/21 at K.C.: Started at center and played all 61 offensive snaps and four special teams snaps 1/14 vs. LAC: Started at center during his first playoff appearance and played all 74 offensive snaps and three special teams snaps 9/25 at LAC: Started at center and played all 76 offensive snaps and six special teams snaps

#### COLLEGE

- Played in 55 career games with 36 consecutive starts
- Elected as a team captain in his sixth season and finished as a Campbell trophy finalist
  In 2020, started in all 10 games he appeared in

- In 2018, started in all 10 games in 2019, started 13 games at right guard
   In 2018 appeared in 11 of 13 games... Blocked for All-SEC and All-American running back, Benny Snell Jr., UK's all-time leading rusher and the first player in school history to rush for 1,000 yards in three straight seasons
   As a redshirt freshman in 2017, saw action in eight games

- Graduated from Kentucky in December of 2019 with a degree in mechanical engineering ... Completed his master's degree requirements in
- Graduated from Kentucky in December of 2019 with a degree in mechanical engineering ... Completed his master's degree requirements in aerospace engineering and officially graduated in May of 2022
  Uncle, Don Svec, played football at Youngstown St.
  Along with other UK engineering students and a team of Toyota Manufacturing engineers, Fortner worked for months to help design, test and manufacture a specially-built push cart vehicle through a project called "Lift Them Up"... The push cart vehicle provided a Kentucky Children's Hospital patient the chance to both accompany the Wildcats on the Cat Walk and attend a game at Kroger Field
  His favorite athlete growing up was Cleveland Browns offensive lineman Joe Thomas

				LUKE FORTNER'S NFL REGULAR SEASON STATISTICS
DATE	TEAM	GP	GS	
2022	Jaguars	17	17	
2023	Jaguars	16	16	
NFL TO	TALS	33	33	

				LUKE FORTNER'S NFL POSTSEASON STATISTICS
DATE	TEAM	GP	GS	
2022	Jaguars	2	2	
NFL TO	TALS	2	2	



DATE	OPPONENT	P/S	W/L	SCORE
09/10	at Colts	S	W	31-21
09/17	Chiefs	S	L	9-17
09/24	Texans	S	L	17-37
10/01	Falcons	S	W	23-7
10/08	at Bills	S	W	25-20
10/15	Colts	S	W	37-20
10/19	at Saints	S	W	31-24
10/29	at Steelers	S	W	20-10
11/12	49ers	S	L	3-34
11/19	Titans	S	W	34-14
11/26	at Texans	S	W	24-21
12/04	Bengals	S	L	31-34+
12/10	at Browns	S	L	27-31
12/17	Ravens	S	L	7-23
12/24	at Buccaneers	S	L	12-30
12/31	Panthers	S	W	26-0
2023 TO	OTALS	16-16	9-7	


<sup>+ -</sup> Overtime

# 2022 GAME-BY-GAME REGULAR-SEASON STATISTICS (JAGUARS)

DATE	OPPONENT	P/S	W/L	SCORE
09/11	at Commanders	S	L	22-28
09/18	Colts	S	W	24-0
09/25	at Chargers	S	W	38-10
10/02	at Eagles	S	L	21-29
10/09	Texans	S	L	6-13
10/16	at Colts	S	L	27-34
10/23	Giants	S	L	17-23
10/30	Broncos	S	L	17-21
11/06	Raiders	S	W	27-20
11/13	at Chiefs	S	L	17-27
11/27	Ravens	S	W	28-27
12/04	at Lions	S	L	14-40
12/11	at Titans	S	W	36-22
12/18	Cowboys	S	W	40-34+
12/22	at Jets	S	W	19-3
01/01	at Texans	S	W	31-3
01/07	Titans	S	W	20-16
2022 T	OTALS	17-17	9-8	

<sup>+ -</sup> Overtime

ATE	OPPONENT	P/S
/14	Chargers	S
1/21	at Chiefs	S
022 TC	TALS	2-2



# ADAM GOTSIS | 96

**POSITION: DEFENSIVE LINEMAN** HT: 6-4 WT: 290 DOB: 9-23-1992 **COLLEGE: GEORGIA TECH** 

HOMETOWN: MELBOURNE, AUSTRALIA

ACQ: FA-'21 EXP: 8th YEAR



@gotsis96



@adamgotsis



- Originally drafted by Denver in the second round (63rd overall) in the 2016 NFL Draft
- Signed with Jacksonville on August 2, 2020

#### PRO

#### 2023 (Jaguars)

- 12/31 vs. CAR: Saw action on the defensive line and on special teams
- 12/14 at T.B.: Posted two solo tackles and three passes defensed... Saw action on special teams
  12/17 vs. BAL: Recorded two quarterback hits, 1.0 sack, one tackle and one tackle for loss... Saw action on special teams
  12/10 at CLE: Started on the defensive line and recorded one solo tackle... Saw action on special teams
- 12/4 vs. CIN: Assisted on two tackles and saw action on special teams
- 11/26 at HOU: Started on the defensive line and posted two total tackles (one solo)... Saw action on special teams
- 11/19 vs. TEN: Started on the defensive line and posted two total tackles (one solo)... Saw action on special teams 11/12 vs. S.F.: Started on the defensive line and recorded one tackle and one quarterback hit... Saw action on special teams 10/29 at PIT: Recorded one solo tackle and one quarterback hit... Saw action on special teams 10/19 at N.O.: Recorded two solo tackles and one quarterback hit... Saw action on special teams 10/15 vs. IND: Posted two tackles (one solo) and saw action on special teams 10/8 at BUF: Recorded one tackle and one quarterback hit on the defensive line... Saw action on special teams 10/10 vs. ATI: Started on the defensive line... Percorded one tackle and one quarterback hit on the defensive line... Saw action on special teams 10/10 vs. ATI: Started on the defensive line... Percorded one tackle and saw action on special teams

- 10/1 vs. ATL: Started on the defensive line... Recorded one tackle and saw action on special teams 9/24 vs. HOU: Started on the defensive line... Posted one tackle for loss and saw action on special teams
- 9/17 vs. K.C.: Started on the defensive line... Recorded three total tackles with one quarterback hit... Saw action on special teams
   9/10 at IND: Recorded two solo tackles, one tackle for loss and one pass defensed... Saw action on special teams

#### 2022 (Jaguars)

- Saw action in 15 regular season games with one start and both postseason games... On defense he posted 17 tackles (eight solo), three tackles for loss, two passes defensed and 1.5 sacks... Posted two solo tackles on special teams... In the postseason he recorded two
- 1/7 vs. TEN: Saw action on defense and special teams and posted two tackles (one solo), 0.5 sack, and one special teams tackle
  10/2 at PHI: Recorded four tackles, including 0.5 sack, two QB hits, and one pass defensed
  9/18 vs. IND: Recorded two solo tackles, including 1.0 sack... Also had three QB hits

### 2021 (Jaguars)

- Finished the season with three starts in 16 games... Posted 27 total tackles (20 solo), 3.0 sacks, and seven QB hits
  1/9 vs. IND: Saw action along the defensive line and posted four solo tackles, including 1.0 sack
  9/19 vs. DEN: Saw action along the defensive line and recorded two total tackles (two solo) including 1.0 sack, and two QB hits

#### 2020 (Jaguars)

- Saw action in all 16 games, starting 13... Totaled 37 tackles (18 solo), four tackles for loss, three passes defensed and one forced fumble
   10/18 vs. DET: Started at defensive end and posted two tackles, including one tackle for loss and one pass defensed
- 12/13 vs. TEN: Made his 40th career start at defensive end, assisting on three tackles and notching one tackle for loss

#### 2019 (Broncos)

Appeared in nine games with three starts before missing the last three contests due to a knee injury

#### 2018 (Broncos)

- Played in all 16 games and registered 38 tackles (25 solo), six passes defensed and 3.0 sacks
   12/15 vs. CLE: Tied a career high with six tackles, including a strip sack and a fourth-down tackle for loss in the fourth quarter

### 2017 (Broncos)

• Totaled 41 tackles (28 solo), four passes defensed and 2.0 sacks

### 2016 (Broncos)

Tallied 14 tackles (five solo), one pass defensed and one fumble recovery in his rookie season

- Appeared in 48 games (37 starts), totaling 110 tackles (69 solo), 12.5 sacks, two INTs, two fumble recoveries and four blocked kicks
   Named to the All-ACC Second Team by both the media and coaches as a junior

- Attended Kew High School in Abbotsford, Victoria, Australia
- Competed in Australian Rules Football for eight years before playing American Rules Football in the Gridiron Victoria (club league with 13 teams across the state of Victoria) for the Monash Warriors in Melbourne
- Became the highest-drafted Australian-born player in NFL history



				ΑI	JAM E	OTS	IS' N	FL REC	GULAR	SEAS	ON DEI	ENS	IVE S1	ATIS	TIC	S											
							TAC	KLES	;			II.	ITERC	EPT	ONS	;		0. F	UMB				ST			MIS	С
DATE	TEAM	GP	GS	TK	S	Α	TFL	YDS	SK	YDS	QBH	ИО	YDS	LG	TD	PD	FF	FR	TD	YDS	ΤK	S	Α	FF	FR	S	Α
2016	2016 Broncos 16 0 14 5 9 0 0 0.0 0.0 3 0 0 0 0 1 0 1 0 0 0 0 0 0 0															0	0										
2017	2017 Broncos 16 13 41 28 13 4 10 2.0 4.0 5 0 0 0 0 4 0 1 0 0 0 0 0 0 0															0	0	0									
2018	Broncos	16	12	38	25	13	4	16	3.0	17.0	7	0	0	0	0	6	2	1	0	0	0	0	0	0	0	0	0
2019	Broncos	9	3	16	11	5	1	2	0.0	0.0	0	0	0	0	0	2	0	0	0	0	0	0	0	0	0	0	0
2020	Jaguars	16	14	37	18	19	4	12	0.0	0.0	3	0	0	0	0	3	1	0	0	0	0	0	0	0	0	0	0
2021	Jaguars	16	3	27	20	7	6	24	3.0	17.0	7	0	0	0	0	0	0	0	0	0	0	0	0	0	0	0	0
2022	Jaguars	15	1	17	8	9	3	11	1.5	5.5	8	0	0	0	0	2	0	0	0	0	2	2	0	0	1	0	0
2023	Jaguars	16	7	25	18	7	3	5	1.0	3.0	7	0	0	0	0	4	0	0	0	0	0	0	0	0	0	0	0
NFL TO	TALS	120	53	215	133	82	25	80	10.5	46.5	40	0	0	0	0	22	3	3	0	0	2	2	0	0	1	0	0

					ŅΙ	IAM	GOT	SIS' N	FL PO	ISTSE/	ASON D	EFEN	ISIVE	STAT	ISTI	CS											
							T/	ACKLE	S			I	NTERC	EPT	IONS	3		0. F	UME	}			ST			MIS	SC
DATE	TEAM	GP	GS	TK	S	Α	TFL	YDS	SK	YDS	QBH	ИО	YDS	LG	TD	PD	귀	FR	TD	YDS	TK	S	Α	FF	FR	S	Α
2022	Jaguars	2	0	2	0	2	0	0	0.0	0.0	0	0	0	0	0	0	0	0	0	0	1	1	0	0	0	0	0
NFL TO	TALS	2	0	2	0	2	0	0	0.0	0.0	0	0	0	0	0	0	0	0	0	0	1	1	0	0	0	0	0

## SINGLE-GAME HIGHS: DEFENSIVE

Total Tackles	6 vs. Cleveland Browns, Dec 15, 2018 6 at Indianapolis Colts, Dec 14, 2017	Fumble Recoveries	1 at New York Jets, Oct 07, 2018 1 vs. New York Jets, Dec 10, 2017
Solo Tackles	5 vs. Cleveland Browns, Dec 15, 2018 5 vs. Los Angeles Chargers, Sep 11, 2017	Tackles For Loss	1 more at 1. 1 vs. Baltimore Ravens, Dec 17, 2023
Sacks	1.0 vs. Baltimore Ravens, Dec 17, 2023 1.0 vs. Indianapolis Colts, Sep 18, 2022		1 vs. Houston Texans, Sep 24, 202323 more at 1.
	8 more at 1.0.	Special Teams Tackles	1 vs. Tennessee Titans, Jan 07, 2023
Passes Defensed	3 at Tampa Bay Buccaneers, Dec 24, 2023		1 vs. Baltimore Ravens, Nov 27, 2022
	2 vs. Seattle Seahawks, Sep 09, 20181 more at 2.	Special Teams Fumble Recoveries	s 1 at Kansas City Chiefs, Nov 13, 2022
Forced Fumbles	1 at Baltimore Ravens, Dec 20, 2020 1 vs. Cleveland Browns, Dec 15, 2018		

SINGLE-GAME HIGHS - POSTSEASON: DEFENSIVE

Total Tackles 1 at Kansas City Chiefs, Jan 21, 2023 Special Teams Tackles 1 at Kansas City Chiefs, Jan 21, 2023

1 vs. Los Angeles Chargers, Jan 14, 2023

...1 more at 1.

# 2023 GAME-BY-GAME REGULAR-SEASON STATISTICS (JAGUARS)

						T/	ACKLE	S			ΙN	TERC	EPT	ONS	,		0. Fl	UMB				ST			MIS	C		
DATE	OPPONENT	P/S	TK	S	Α	SK	YDS	TFL	YDS	QBH	ИО	YDS	LG	TD	PD	FF	FR	TD	YDS	TK	S	Α	FF	FR	S	Α	W/L	SCORE
09/10	at Colts	Р	2	2	0	0.0	0.0	1	0	0	0	0	0	0	1	0	0	0	0	0	0	0	0	0	0	0	W	31-21
09/17	Chiefs	S	3	2	1	0.0	0.0	0	0	1	0	0	0	0	0	0	0	0	0	0	0	0	0	0	0	0	L	9-17
09/24	Texans	S	1	1	0	0.0	0.0	1	2	0	0	0	0	0	0	0	0	0	0	0	0	0	0	0	0	0	L	17-37
10/01	Falcons	S	1	1	0	0.0	0.0	0	0	0	0	0	0	0	0	0	0	0	0	0	0	0	0	0	0	0	W	23-7
10/08	at Bills	Р	1	1	0	0.0	0.0	0	0	1	0	0	0	0	0	0	0	0	0	0	0	0	0	0	0	0	W	25-20
10/15	Colts	Р	2	1	1	0.0	0.0	0	0	0	0	0	0	0	0	0	0	0	0	0	0	0	0	0	0	0	W	37-20
10/19	at Saints	Р	2	2	0	0.0	0.0	0	0	1	0	0	0	0	0	0	0	0	0	0	0	0	0	0	0	0	W	31-24
10/29	at Steelers	Р	1	1	0	0.0	0.0	0	0	1	0	0	0	0	0	0	0	0	0	0	0	0	0	0	0	0	W	20-10
11/12	49ers	S	3	1	2	0.0	0.0	0	0	0	0	0	0	0	0	0	0	0	0	0	0	0	0	0	0	0	L	3-34
11/19	Titans	S	1	1	0	0.0	0.0	0	0	1	0	0	0	0	0	0	0	0	0	0	0	0	0	0	0	0	W	34-14
11/26	at Texans	S	2	1	1	0.0	0.0	0	0	0	0	0	0	0	0	0	0	0	0	0	0	0	0	0	0	0	W	24-21
12/04	Bengals	Р	2	0	2	0.0	0.0	0	0	0	0	0	0	0	0	0	0	0	0	0	0	0	0	0	0	0	L	31-34+
12/10	at Browns	S	1	1	0	0.0	0.0	0	0	0	0	0	0	0	0	0	0	0	0	0	0	0	0	0	0	0	L	27-31
12/17	Ravens	Р	1	1	0	1.0	3.0	1	3	2	0	0	0	0	0	0	0	0	0	0	0	0	0	0	0	0	L	7-23
12/24	at Buccaneers	Р	2	2	0	0.0	0.0	0	0	0	0	0	0	0	3	0	0	0	0	0	0	0	0	0	0	0	L	12-30
12/31	Panthers	Р	0	0	0	0.0	0.0	0	0	0	0	0	0	0	0	0	0	0	0	0	0	0	0	0	0	0	W	26-0
2023 TC	TALS	16-7	25	18	7	1.0	3.0	3	5	7	0	0	0	0	4	0	0	0	0	0	0	0	0	0	0	0	9-7	

+ - Overtime

						Τ	ACKL	ES			IN	TERC	EPTI	ONS		(	). Fl	JMB				ST			MIS	С		
DATE	OPPONENT	P/S	TK	S	Α	SK	YDS	TFL	YDS	QBH	МО	YDS	LG	TD	PD	FF	FR	TD	YDS	TK	S	Α	FF	FR	S	Α	W/L/T	SCORE
09/11	at Commanders	Р	1	1	0	0.0	0.0	0	0	0	0	0	0	0	0	0	0	0	0	0	0	0	0	0	0	0	L	22-28
09/18	Colts	Р	2	2	0	1.0	4.0	1	4	3	0	0	0	0	0	0	0	0	0	0	0	0	0	0	0	0	W	24-0
09/25	at Chargers	Р	1	1	0	0.0	0.0	1	3	0	0	0	0	0	0	0	0	0	0	0	0	0	0	0	0	0	W	38-10
10/02	at Eagles	Р	4	0	4	0.5	1.5	0	0	2	0	0	0	0	1	0	0	0	0	0	0	0	0	0	0	0	L	21-29
10/09	Texans	S	1	1	0	0.0	0.0	0	0	0	0	0	0	0	1	0	0	0	0	0	0	0	0	0	0	0	L	6-13
10/16	at Colts	Р	2	1	1	0.0	0.0	1	4	0	0	0	0	0	0	0	0	0	0	0	0	0	0	0	0	0	L	27-34
10/23	Giants											- 1	NAC	TIVE													L	17-23
10/30	Broncos											I	NAC	TIVE													L	17-21
11/06	Raiders	Р	0	0	0	0.0	0.0	0	0	0	0	0	0	0	0	0	0	0	0	0	0	0	0	0	0	0	W	27-20
11/13	at Chiefs	Р	1	0	1	0.0	0.0	0	0	0	0	0	0	0	0	0	0	0	0	0	0	0	0	1	0	0	L	17-27
11/27	Ravens	Р	1	0	1	0.0	0.0	0	0	0	0	0	0	0	0	0	0	0	0	1	1	0	0	0	0	0	W	28-27
12/04	at Lions	Р	0	0	0	0.0	0.0	0	0	0	0	0	0	0	0	0	0	0	0	0	0	0	0	0	0	0	L	14-40
12/11	at Titans	Р	0	0	0	0.0	0.0	0	0	1	0	0	0	0	0	0	0	0	0	0	0	0	0	0	0	0	W	36-22
12/18	Cowboys	Р	1	0	1	0.0	0.0	0	0	0	0	0	0	0	0	0	0	0	0	0	0	0	0	0	0	0	W	40-34+
12/22	at Jets	Р	1	1	0	0.0	0.0	0	0	0	0	0	0	0	0	0	0	0	0	0	0	0	0	0	0	0	W	19-3
01/01	at Texans	Р	0	0	0	0.0	0.0	0	0	2	0	0	0	0	0	0	0	0	0	0	0	0	0	0	0	0	W	31-3
01/07	Titans	Р	2	1	1	0.0	0.0	0	0	0	0	0	0	0	0	0	0	0	0	1	1	0	0	0	0	0	W	20-16
2022 TO	TALS	15-1	17	8	9	1.5	5.5	3	11	8	0	0	0	0	2	0	0	0	0	2	2	0	0	1	0	0	9-8	

<sup>+ -</sup> Overtime

							ACKL	ES			II.	ITERC	EPT	IONS			0. F	UMB			9	šΤ			MIS	C		
DATE	OPPONENT	P/S	TK	S	Α	SK	YDS	TFL	YDS	QBH	NO	YDS	LG	TD	PD	FF	FR	TD	YDS	TK	S	Α	FF	FR	S	Α	W/L	SCORE
01/14	Chargers	Р	1	0	1	0.0	0.0	0	0	0	0	0	0	0	0	0	0	0	0	0	0	0	0	0	0	0	W	31-30
01/21	at Chiefs	Р	1	0	1	0.0	0.0	0	0	0	0	0	0	0	0	0	0	0	0	1	1	0	0	0	0	0	L	20-27
2022 TO	OTALS	2-0	2	0	2	0.0	0.0	0	0	0	0	0	0	0	0	0	0	0	0	1	1	0	0	0	0	0	1-1	



# DAVON HAMILTON 52

**POSITION: DEFENSIVE TACKLE** HT: 6-4 WT: 335 DOB: 2-1-1997

**COLLEGE: OHIO STATE** 

HOMETOWN: PICKERINGTON, OHIO

ACQ: D3-'20 EXP: 4th YEAR



@dmhamilton53



@davonhamilton53



• Originally selected by Jacksonville in the third round (73rd overall) of the 2020 draft

### 2023 (Jaguars)

- 12/31 vs. CAR: Saw action on defense
- 12/24 at T.B.: Posted three solo tackles and one pass defensed
- 12/17 vs. BAL: Started on the defensive line and recorded three total tackles (one solo) 12/10 at CLE: Started on the defensive line
- 12/4 vs. CIN: Assisted on one tackle on defense
- 11/26 at HOU: Inactive
- 11/19 vs. TEN: Inactive
- 11/12 vs. S.F.: Assisted on one tackle on defense
- 10/29 at PIT: Saw action on the defensive line in season debut

#### 2022 (Jaguars)

- Saw action in all 17 regular season games with 14 starts and started both postseason games... In the regular season he posted 56 tackles (27 solo), five tackles for loss, 2.5 sacks and one passes defensed... In the postseason he posted eight tackles (three solo), two passes defensed, one tackle for loss, and one quarterback hit
- 1/21 at K.C.: Started at defensive tackle and posted five tackles (three solo), including one tackle for loss, one QB hit, and one pass defensed

  12/22 at NYJ: Started at defensive tackle and recorded four tackles (two solo) and 1.0 sack
- 11/27 vs. BAL: Saw action on defense and on special teams and recorded three tackles (one solo) including one tackle for loss, 1.0 sack, one forced fumble, and one fumble recovery

#### 2021 (Jaguars)

- Finished the season with 46 total tackles (26 solo) including two tackles for loss and two passes defensed in 16 games (eight starts)
- 12/19 vs. HOU: Started at defensive tackle and recorded three solo tackles, including one tackle for loss, and one pass defensed
- 10/10 vs. TEN: Started at defensive tackle and tied for a team-high seven total tackles (five solo) and one pass defensed

#### 2020 (Jaguars)

- Saw action in 11 games during his rookie campaign, starting five, and totaled 30 tackles (14 solo), 1.0 sack, one fumble recovery, one pass defense and one tackle for loss... Placed on injured reserve on Dec. 5 with a knee injury 10/4 at CIN: Saw action at defensive tackle and collected a career-high five tackles
- 10/25 at LAC: Started at defensive end and posted a career-high eight tackles, including one tackle for loss, and two quarterback hits

- Played in 54 games with 17 starts during four seasons at Ohio State, accumulating 21 tackles for loss and 7.0 sacks
   Competed at the 2020 Senior Bowl
- Posted 33 reps on the bench press at the 2020 Combine, the most of any defensive lineman

- Named First-Team Associated Press All-State in 2014 after a 67-tackle, 13-tackle-for-loss season while helping Pickerington to an 11-1 record and into the second round of the state playoffs
- Named the Ohio Capital Conference's Ohio Division Player of the Year and Division I Central District Player of the Year as a senior
- Son of Sabrina and Damian Hamilton
- Him and his wife Julia have one child, Ace
- Younger brother, Ty, is a senior at Ohio State
   Has two dogs- Charlie and Woods

				DAV	ON H	AMI	LTON'	S NFL	REGL	LAR S	EASON	l DEF	ENSIV	E SI	ATIS	TICS	}										
							TA	CKLES				II	ITERC	EPT	IONS			0. F	UME	}			ST			MIS	SC.
DATE	TE TEAM GP GS TK S A TFL YDS SK YDS QBH NO YDS LG TD PD FF FR TD YDS TK S A															FF	FR	S	Α								
2020	Jaguars	11	6	30	14	16	2	11	1.0	10.0	5	0	0	0	0	1	0	1	0	0	0	0	0	0	0	0	0
2021	Jaguars	16	8	46	26	20	2	13	1.0	12.0	2	0	0	0	0	2	0	1	0	0	0	0	0	0	0	0	0
2022	Jaguars	17	14	56	27	29	5	10	2.5	7.0	6	0	0	0	0	1	1	1	0	0	0	0	0	0	0	0	0
2023	Jaguars	7	2	8	4	4	1	4	0.0	0.0	0	0	0	0	0	0	0	0	0	0	0	0	0	0	0	0	0
NFL TO	TALS	51	30	140	71	69	10	38	4.5	29.0	13	0	0	0	0	4	1	3	0	0	0	0	0	0	0	0	0



				I	AVI	IN	HAMII	TON'S	NFL	POSTS	SEASO	N DE	ENSIV	E ST	ATIS	TICS											
							T	ACKLE	S				NTERO	EPT	ONS	;		0. F	UME	3			ST			MIS	SC
DATE	TEAM	GP	GS	TK	S	Α	TFL	YDS	SK	YDS	QBH	NO	YDS	LG	TD	PD	FF	FR	TD	YDS	TK	S	A	FF	FR	S	Α
2022	Jaguars	2	2	8	3	5	1	3	0.0	0.0	1	0	0	0	0	2	0	0	0	0	0	0	0	0	0	0	0
NFL TO	TALS	2	2	8	3	5	1	3	0.0	0.0	1	0	0	0	0	2	0	0	0	0	0	0	0	0	0	0	0

# SINGLE-GAME HIGHS: DEFENSIVE

**Forced Fumbles** 

**Tackles For Loss** 

**Fumble Recoveries** 

**Total Tackles** 8 at Los Angeles Chargers, Oct 25, 2020

7 vs. New York Giants, Oct 23, 2022

...1 more at 7.

Solo Tackles 4 at New England Patriots, Jan 02, 2022

4 vs. Tennessee Titans, Oct 10, 2021

...2 more at 4.

Sacks 1.0 at New York Jets, Dec 22, 2022

1.0 vs. Baltimore Ravens, Nov 27, 2022

...2 more at 1.0.

Passes Defensed 1 vs. Dallas Cowboys, Dec 18, 2022

1 vs. Houston Texans, Dec 19, 2021

...2 more at 1.

### SINGLE-GAME HIGHS - POSTSEASON: DEFENSIVE

**Total Tackles** 5 at Kansas City Chiefs, Jan 21, 2023

3 vs. Los Angeles Chargers, Jan 14, 2023 3 at Kansas City Chiefs, Jan 21, 2023

**Passes Defensed** 1 vs. Los Angeles Chargers, Jan 14, 2023 Tackles For Loss

...7 more at 1.

1 at Kansas City Chiefs, Jan 21, 2023

1 vs. Baltimore Ravens, Nov 27, 2022

1 vs. Indianapolis Colts, Jan 09, 2022

1 vs. Baltimore Ravens, Nov 27, 2022

1 vs. Houston Texans, Nov 08, 2020

1 at New York Jets, Dec 22, 2022

# 2023 GAME-BY-GAME REGULAR-SEASON STATISTICS (JAGUARS)

							T	ACKL	ES				NTERC	EPT	IONS	,		0. Fl	UMB				ST			MIS	C		
DATE	OPPONENT	P/S	T	K	S.	A :	SK	YDS	TFL	YDS	QBH	NO	YDS	LG	TD	PD	FF	FR	TD	YDS	ΤK	S	Α	FF	FR	S	Α	W/L	SCORE
09/10	at Colts												INJU	RED	RESI	ERVI	Ε											W	31-21
09/17	Chiefs												INJU	RED	RESI	ERVI	Ε											L	9-17
09/24	Texans												INJU	RED	RESI	ERVI	Ε											L	17-37
10/01	Falcons												INJU	RED	RESI	ERVI	Ε											W	23-7
10/08	at Bills												INJU	RED	RESI	ERVI	Ε											W	25-20
10/15	Colts									INJ	URED	RES	ERVE	- DE	SIGN	ATE	D FC	R R	ETUF	RN								W	37-20
10/19	at Saints									INJ	URED	RES	ERVE	- DE	SIGN	ATE	D FC	R R	ETUF	RN								W	31-24
10/29	at Steelers	Р		0	0	0 (	0.0	0.0	0	0	0	0	0	0	0	0	0	0	0	0	0	0	0	0	0	0	0	W	20-10
11/12	49ers	Р		1	0	1 (	0.0	0.0	0	0	0	0	0	0	0	0	0	0	0	0	0	0	0	0	0	0	0	L	3-34
11/19	Titans												ON I	NAC	ΓΙΥΕ	LIST	-											W	34-14
11/26	at Texans												ON I	NAC	ΓΙΥΕ	LIST	-											W	24-21
12/04	Bengals	Р		1	0	1 (	0.0	0.0	0	0	0	0	0	0	0	0	0	0	0	0	0	0	0	0	0	0	0	L	31-34+
12/10	at Browns	S		0	0	0 (	0.0	0.0	0	0	0	0	0	0	0	0	0	0	0	0	0	0	0	0	0	0	0	L	27-31
12/17	Ravens	S		3	1	2 (	0.0	0.0	0	0	0	0	0	0	0	0	0	0	0	0	0	0	0	0	0	0	0	L	7-23
12/24	at Buccaneers	Р		3	3	0 (	0.0	0.0	1	4	0	0	0	0	0	0	0	0	0	0	0	0	0	0	0	0	0	L	12-30
12/31	Panthers	Р		0	0	0 (	0.0	0.0	0	0	0	0	0	0	0	0	0	0	0	0	0	0	0	0	0	0	0	W	26-0
2023 TO	TALS	7-2		8	4	4 (	0.0	0.0	1	4	0	0	0	0	0	0	0	0	0	0	0	0	0	0	0	0	0	9-7	

<sup>+ -</sup> Overtime

Solo Tackles

### 2022 GAME-BY-GAME REGULAR-SEASON STATISTICS (JAGUARS)

							- OAN		OAM	LIKEO	JEAN	ULAU				-	Ono	Onn			_							
						IA	CKLE	5			118	TERC	:PII	ONS			0. Fl	JME	3			šΤ			MIS	C		
DATE	OPPONENT	P/S	TK	S	Α	SK	YDS	TFL	YDS	QBH	NO	YDS	LG	TD	PD	FF	FR	TD	YDS	TK	S	Α	FF	FR	S	Α	W/L	SCORE
09/11	at Commanders	S	2	1	1	0.0	0.0	1	1	0	0	0	0	0	0	0	0	0	0	0	0	0	0	0	0	0	L	22-28
09/18	Colts	S	1	1	0	0.0	0.0	0	0	0	0	0	0	0	0	0	0	0	0	0	0	0	0	0	0	0	W	24-0
09/25	at Chargers	Р	0	0	0	0.0	0.0	0	0	0	0	0	0	0	0	0	0	0	0	0	0	0	0	0	0	0	W	38-10
10/02	at Eagles	S	5	3	2	0.0	0.0	0	0	0	0	0	0	0	0	0	0	0	0	0	0	0	0	0	0	0	L	21-29
10/09	Texans	S	2	1	1	0.0	0.0	0	0	1	0	0	0	0	0	0	0	0	0	0	0	0	0	0	0	0	L	6-13
10/16	at Colts	S	6	2	4	0.0	0.0	0	0	1	0	0	0	0	0	0	0	0	0	0	0	0	0	0	0	0	L	27-34
10/23	Giants	S	7	3	4	0.0	0.0	1	1	0	0	0	0	0	0	0	0	0	0	0	0	0	0	0	0	0	L	17-23
10/30	Broncos	S	4	3	1	0.0	0.0	0	0	0	0	0	0	0	0	0	0	0	0	0	0	0	0	0	0	0	L	17-21
11/06	Raiders	S	3	1	2	0.0	0.0	1	2	0	0	0	0	0	0	0	0	0	0	0	0	0	0	0	0	0	W	27-20
11/13	at Chiefs	S	1	1	0	0.0	0.0	0	0	1	0	0	0	0	0	0	0	0	0	0	0	0	0	0	0	0	L	17-27
11/27	Ravens	Р	3	1	2	1.0	1.0	1	1	1	0	0	0	0	0	1	1	0	0	0	0	0	0	0	0	0	W	28-27
12/04	at Lions	Р	5	0	5	0.5	1.0	0	0	1	0	0	0	0	0	0	0	0	0	0	0	0	0	0	0	0	L	14-40
12/11	at Titans	S	1	1	0	0.0	0.0	0	0	0	0	0	0	0	0	0	0	0	0	0	0	0	0	0	0	0	W	36-22
12/18	Cowboys	S	4	3	1	0.0	0.0	0	0	0	0	0	0	0	1	0	0	0	0	0	0	0	0	0	0	0	W	40-34+
12/22	at Jets	S	4	2	2	1.0	5.0	1	5	1	0	0	0	0	0	0	0	0	0	0	0	0	0	0	0	0	W	19-3
01/01	at Texans	S	2	1	1	0.0	0.0	0	0	0	0	0	0	0	0	0	0	0	0	0	0	0	0	0	0	0	W	31-3
01/07	Titans	S	6	3	3	0.0	0.0	0	0	0	0	0	0	0	0	0	0	0	0	0	0	0	0	0	0	0	W	20-16
2022 TO	TALS	17-14	56	27	29	2.5	7.0	5	10	6	0	0	0	0	1	1	1	0	0	0	0	0	0	0	0	0	9-8	





						T	ACKL	ES			١N	ITERC	EPT	IONS	;		0. F	UMB	}			ST			MIS	C		
DATE	OPPONENT	P/S	TK	S	Α	SK	YDS	TFL	YDS	QBH	NO	YDS	LG	TD	PD	FF	FR	TD	YDS	TK	S	Α	FF	FR	S	Α	W/L	SCORE
01/14	Chargers	S	3	0	3	0.0	0.0	0	0	0	0	0	0	0	1	0	0	0	0	0	0	0	0	0	0	0	W	31-30
01/21	at Chiefs	S	5	3	2	0.0	0.0	1	3	1	0	0	0	0	1	0	0	0	0	0	0	0	0	0	0	0	L	20-27
2022 TO	OTALS	2-2	8	3	5	0.0	0.0	1	3	1	0	0	0	0	2	0	0	0	0	0	0	0	0	0	0	0	1-1	



# BLAKE HANCE 73

**POSITION: OFFENSIVE LINEMAN** HT: 6-5 WT: 310 DOB: 1-11-1996 **COLLEGE: NORTHWESTERN** HOMETOWN: JACKSONVILLE, ILL.

ACQ: FA-'23 EXP: 3rd YEAR



#### **KEY TRANSACTIONS**

- Originally signed by Buffalo as a rookie free agent on 5/9/19 Signed by Washington on 6/3/19 Signed to Jacksonville's practice squad on 9/2/19 Signed by the New York Jets on 9/23/20

- Signed by Cleveland on 1/2/21
  Re-signed by Cleveland on 4/13/22
- Claimed off waivers by San Francisco on 8/31/22
- Claimed off waivers by Jacksonville on 11/1/22

## PRO

#### 2023 (Jaguars)

- 12/31 vs. CAR: Saw action on special teams
  12/24 at T.B.: Saw action on special teams
  12/17 vs. BAL: Started on the offensive line and saw action on special teams
- 12/10 at CLE: Replaced Ezra Cleveland on the offensive line due to injury... Saw action on special teams
- /4 vs. CIN: Saw action on the offensive line and on special teams
- 11/26 at HOU: Saw action on the offensive line and on special teams

- 11/19 vs. TEN: Saw action on the offensive line and on special teams
  11/12 vs. S.F.: Saw action on special teams
  10/29 at PIT: Saw action on special teams
  10/19 at N.O.: Saw action on special teams
  10/19 vs. IND: Replaced Brandon Scherff on the offensive line... Saw action on special teams
  10/18 vs. IND: Replaced Com Pobioson on the offensive line... Saw action on special teams
- 10/8 at BUF: Replaced Cam Robinson on the offensive line... Saw action on special teams
- 10/1 vs. ATL: Saw action on the offensive line and on special teams
- 9/24 vs. HOU: Saw action on special teams
- 9/17 vs. K.C.: Saw action on special teams
- 9/10 at IND: Saw action on the offensive line and on special teams

### Jaguars (2022)

- After joining the Jaguars roster in Week 8, he saw action in the remaining nine games and both postseason games
- 1/1 at HOU: Saw action on offense and special teams
  12/22 at NYJ: Replaced OL Brandon Scherff after he briefly left the game with an ankle injury and saw action on special teams
- 12/4 at DET: Saw action at guard and on special teams

#### 49ers (2022)

Played in seven games

#### **Browns (2021)**

· Played in 17 games with eight starts

#### 2020 (Jets)

· Spent the season on the Jets' practice squad

### 2019 (Commanders & Jaguars)

• Spent the season the Commanders and Jaguars' practice squad

- Appeared in 51 games with 46 starts in four years at Northwestern
  Started all 13 games in 2017, four at left guard and nine at left tackle
  Started 8 games as a freshman in 2015 and was named to the Big Ten All-Freshman Team

- · Attended Jacksonville High School in Ilinois where he earned four varsity letters as a tight end, defensive end, and long snapper
- Recorded 113 catches for 1,459 yards and seven touchdowns as well as 104 tackles and 9.0 sacks
  Also played four years of varsity basketball, earning the team's offensive MVP honor and was a two-year starting pitcher in varsity baseball
- Earned an undergraduate degree in economics and master's degree in management studies



				BLAKE HANCE'S NFL REGULAR SEASON STATISTICS
DATE	TEAM	GP	GS	
2019	Redskins	0	0	
2020	Jets	0	0	
2021	Browns	17	8	
2022	49ers	7	0	
				Went from San Francisco to Jacksonville.
2022	Jaguars	9	0	
2022	TOTAL	16	0	
2023	Jaguars	16	1	
NFL TO	TALS	49	9	

				BLAKE HANCE'S NFL POSTSEASON STATISTICS
DATE	TEAM	GP	GS	
2020	Browns	2	0	
2022	Jaguars	2	0	
NFL TO	TALS	4	0	

DATE	OPPONENT	P/S	W/L	SCORE
09/10	at Colts	Р	W	31-21
09/17	Chiefs	Р	L	9-17
09/24	Texans	Р	L	17-37
10/01	Falcons	Р	W	23-7
10/08	at Bills	Р	W	25-20
10/15	Colts	Р	W	37-20
10/19	at Saints	Р	W	31-24
10/29	at Steelers	Р	W	20-10
11/12	49ers	Р	L	3-34
11/19	Titans	Р	W	34-14
11/26	at Texans	Р	W	24-21
12/04	Bengals	Р	L	31-34+
12/10	at Browns	Р	L	27-31
12/17	Ravens	S	L	7-23
12/24	at Buccaneers	Р	L	12-30
12/31	Panthers	Р	W	26-0
2023 TO	OTALS	16-1	9-7	

<sup>+ -</sup> Overtime

# 2022 GAME-BY-GAME REGULAR-SEASON STATISTICS (49ERS/JAGUARS)

DATE	OPPONENT	P/S		W/L	SCORE
09/11	at Bears	Р		L	10-19
09/18	Seahawks	Р		W	27-7
09/25	at Broncos	Р		L	10-11
10/03	Rams	Р		W	24-9
10/09	at Panthers	Р		W	37-15
10/16	at Falcons	Р		L	14-28
10/23	Chiefs	Р		L	23-44
10/30	at Rams		NOT ON ROSTER	W	31-14
			Went from <b>49ers</b> to <b>Jaguars</b> .		
11/06	Raiders	Р		W	27-20
11/13	at Chiefs	Р		L	17-27
11/27	Ravens	Р		W	28-27
12/04	at Lions	Р		L	14-40
12/11	at Titans	Р		W	36-22
12/18	Cowboys	Р		W	40-34+
12/22	at Jets	Р		W	19-3
01/01	at Texans	Р		W	31-3
01/07	Titans	Р		W	20-16
2022 TO	OTALS	16-0		11-6	

<sup>+ -</sup> Overtime

	OPPONENT	P/S	w/i	L	ĺ
4	Chargers	Р	W	1	
1/21	at Chiefs	Р	L		
2022 TO	TALS	2-0	1-1	1	





# ANTON HARRISON 77

**POSITION: OFFENSIVE LINEMAN** HT: 6-4 WT: 315 DOB: 2-2-2002

**COLLEGE: OKLAHOMA** 

HOMETOWN: WASHINGTON, D.C.

ACQ: D1-'23

EXP: R



Ayee\_Tonn



ayeetonn



• Originally drafted by Jacksonville in the first round (27th overall) of the 2023 Draft

#### 2023 (Jaguars)

- 12/31 vs. CAR: Started at right tackle and played all 63 offensive snaps and six snaps on special teams
  12/24 at T.B.: Started at right tackle... Left the game in the third quarter with a back injury
  12/17 vs. BAL: Started at right tackle and played all 62 offensive snaps and three snaps on special teams
  12/10 at CLE: Started at right tackle and played all 76 offensive snaps and three snaps on special teams
  12/4 vs. CIN: Started at right tackle and played all 69 offensive snaps and six snaps on special teams
  11/26 at HOU: Started at right tackle and played all 71 offensive snaps and five snaps on special teams
  11/19 vs. TEN: Started at right tackle and played all 71 offensive snaps and one snap on special teams
  11/12 vs. S.F.: Started at right tackle and played all 57 offensive snaps and four snaps on special teams
  10/29 at PIT: Started at right tackle and played all 71 offensive snaps and five snaps on special teams
  10/19 at N.O.: Started at right tackle and played all 56 offensive snaps and five snaps on special teams
  10/15 vs. IND: Started on the offensive line and played all 64 offensive snaps and seven snaps on special teams
  10/8 at BUF: Started at right tackle and played all 88 offensive snaps and five snaps on special teams
  10/1 vs. ATL: Started at right tackle and played all 66 offensive snaps and five snaps on special teams

- 10/1 vs. ATL: Started at right tackle and played all 66 offensive snaps and five snaps on special teams
- 9/24 vs. HOU: Started at right tackle... Left the game with an ankle injury in the second half
- 9/17 vs. K.C.: Started at right tackle and played all 67 offensive snaps and three snaps on special teams
- 9/10 at IND: Started at right tackle and played all 70 offensive snaps and five snaps on special teams in NFL debut

- Played in 34 career games and made 24 starts in three seasons
- Started 23 games at left tackle and one game at right tackle
  Named to the All-Big 12 First Team by the league's coaches and AP in 2022
  In 2022, allowed just one sack and no QB hits in 447 pass-blocking plays

- Was the No. 3 recruit in the Washington, D.C., area by Rivals, No. 4 by ESPN and No. 5 by 247Sports coming out of high school
   Was a dual athlete at Archbishop Carroll Catholic high school and was offered to play both basketball and football at the University of Maryland before deciding to commit to the University of Oklahoma
   Son of Andre Harrison and Crystal Wiley... Has two brothers Donte Harrison and Mehki Moore
- · Majored in human relations

		Al	NTON HARRISON'S NFL REGULAR SEASON STATISTICS
DATE TEAM	GP	GS	
2023 Jaguars	16	16	
NFL TOTALS	16	16	

## 2023 GAME-BY-GAME REGULAR-SEASON STATISTICS (JAGUARS)

OPPONENT	P/S	W/L	
at Colts	S	W	
Chiefs	S	L	
Texans	S	L	
Falcons	S	W	
at Bills	S	W	
Colts	S	W	
9 at Saints	S	W	
29 at Steelers	S	W	
2 49ers	S	L	
19 Titans	S	W	
26 at Texans	S	W	
04 Bengals	S	L	3
10 at Browns	S	L	:
17 Ravens	S	L	
24 at Buccaneers	S	L	
31 Panthers	S	W	
23 TOTALS	16-16	9-7	

+ - Overtime





# TRE HERNDON 37

**POSITION: CORNERBACK** HT: 5-11 | WT: 190 | DOB: 3-5-1996 **COLLEGE: VANDERBILT** HOMETOWN: CHATTANOOGA, TENN.

ACQ: FA-'18 EXP: 6th YEAR



@ 423hern



@423hern\_



Originally signed by Jacksonville as an undrafted rookie on 4/30/18

### 2023 (Jaguars)

- 12/31 vs. CAR: Posted three solo tackles and saw action on special teams
- 12/24 at T.B.: Recorded five total tackles (two solo) and two passes defensed... Saw action on special teams
- 12/17 vs. BAL: Saw action at cornerback and on special teams
- 12/10 at CLE: Inactive (concussion)
- 12/4 vs. CIN: Started at cornerback and recorded one solo tackle... Left the game in the first quarter to be evaluated for a concussion 11/26 at HOU: Recorded four total tackles (three solo)... Saw action on special teams
- 11/19 vs. TEN: Posted one tackle on defense and one tackle on special teams
- 11/12 vs. S.F.: Recorded four total tackles (three solo) and saw action on special teams 10/29 at PIT: Started at cornerback and posted two total tackles (one solo) and one tackle for loss... Saw action on special teams
- 10/19 at N.O.: Recorded seven total tackles (five solo), two passes defensed and one quarterback hit... Saw action on special teams 10/15 vs. IND: Posted three tackles (two solo) and one quarterback hit... Saw action on special teams 10/8 at BUF: Started at cornerback and recorded two solo tackles and one quarterback hit... Saw action on special teams 10/1 vs. ATL: Posted four tackles (three solo) and one pass defensed... Saw action on special teams

- 9/24 vs. HOU: Recorded one tackle and saw action on special teams
- 9/17 vs. K.C.: Posted seven combined tackles with one pass defensed... Recorded one forced fumble
- 9/10 at IND: Started at cornerback and recorded one quarterback hit, one pass defensed and one tackle

#### 2022 (Jaguars)

- Saw action in 15 regular season games with one start and appeared in both postseason games... In the regular season he posted 34 tackles (27 solo), five passes defensed, two tackles for loss, one forced fumble, one fumble recovery, and two tackles on special teams... In the postseason he posted five solo tackles on defense
- 12/22 at NYJ: Saw action at cornerback and on special teams and recorded four solo tackles, including one tackle for loss, and one fumble recovery which was the first of his career
- 11/6 vs. L.V.: Saw action at cornerback and on special teams... Recorded three total tackles, one pass defensed and one forced fumble nich was the first of his career
- 9/25 at LAC: Started at cornerback and recorded six tackles (five solo) and one pass defensed

## 2021 (Jaguars)

- Appeared in nine games making three starts... Had 17 total tackles inclduing one tackle for loss
- 10/17 vs. MIA: Started at nickel cornerback and recorded five total tackles (three solo), including one tackle for loss
- 9/30 at CIN: Started at nickel in his first game of the 2021 season... Recorded five solo tackles

### 2020 (Jaguars)

- Saw action in all 16 games on the year, starting in 12... Amassed a career-high 76 tackles (64 solo), five passes defensed and 1.0 sack
   11/22 vs. PIT: Started at cornerback and notched a season-high seven tackles and one pass defensed
- 12/13 vs. TEN: Started at cornerback, tying a career-best nine tackles (seven solo) and notched one pass defensed

#### 2019 (Jaguars)

- Appeared in all 16 games, making 14 starts and led the team in both passes defensed (13) and INTs (three)... Also amassed 54 tackles (41)
- solo)
  9/15 at HOU: Recorded his first career start at cornerback, registering four tackles (three solo) and one pass defensed
- 12/22 at ATL: Started and posted three solo tackles, two passes defensed and one INT

### 2018 (Jaguars)

- Tallied seven tackles (six solo) in 11 appearances
- 9/9 at NYG: Saw action on special teams and recorded one special teams tackle in his NFL debut

- Played both outside cornerback and nickel back for the Commodores
- Appeared in 48 career games with 36 starts and totaled 126 tackles (93 solo), 25 passes defensed, 2.5 tackles for a loss, 2.0 sacks and two INTs
- Started 29 consecutive games starting his sophomore to senior season

- Three-year starter at East Hamilton (Chattanooga, Tenn.) High School where he helped the Hurricanes to a 10-3 record and 5A state playoffs in his senior year
- Named to Chattanooga Times-Free Press' "Best of Preps Team" and sportswriters' first-team all-state squad
   First football player from East Hamilton High School to sign a SEC scholarship
   Engaged to his fiancé, Treyleana, on July 17, 2021



Son of Sabrina and Willie Herndon Jr.

Has two dogs, a hound mix named Rambo and an American bull dog named Ali Herndon, along with his fiancé, Treyleana, donated 10,000 meals to Feeding Northeast Florida to those in need during COVID-19

Has a strong passion for real estate investment

				TR	E HER	NDO	IN'S N	IFL RE	GULA	R SEA	SON D	EFEN	ISIVE	STA	ISI	CS											
							TAC	KLES				11	NTERC	EPT	IONS	3		0. F	UME	}			ST			MIS	C
DATE	TEAM	GP	GS	TK	S	Α	TFL	YDS	SK	YDS	QBH	NO	YDS	LG	TD	PD	FF	FR	TD	YDS	ΤK	S	Α	FF	FR	S	Α
2018	Jaguars	11	0	7	6	1	0	0	0.0	0.0	0	0	0	0	0	0	0	0	0	0	6	4	2	0	0	0	0
2019	Jaguars	16	14	54	41	13	1	5	0.0	0.0	0	3	0	0	0	13	0	0	0	0	1	1	0	0	0	0	0
2020	Jaguars	16	12	76	64	12	4	16	1.0	8.0	2	0	0	0	0	5	0	0	0	0	0	0	0	0	0	0	0
2021	Jaguars	9	3	17	12	5	1	0	0.0	0.0	0	0	0	0	0	0	0	0	0	0	0	0	0	0	0	0	0
2022	Jaguars	15	1	34	27	7	2	2	0.0	0.0	1	0	0	0	0	5	1	1	0	14	2	0	2	0	0	0	0
2023	Jaguars	15	4	45	30	15	1	1	0.0	0.0	3	0	0	0	0	8	1	0	0	0	1	1	0	0	0	0	0
NFL TO	TALS	82	34	233	180	53	9	24	1.0	8.0	6	3	0	0	0	31	2	1	0	14	10	6	4	0	0	0	0

					IK	<b>4</b>	EKND	DN'S N	IFL PI	OSTSE	ASON I	DEFE	NSIVE	STA	TIST	CS											
							T	ACKLE	S				NTER	CEPT	IONS	3		0. F	UMB	}			ST			ΜI	SC
DATE	TEAM	GP	GS	ΤK	S	Α	TFL	YDS	SK	YDS	QBH	NO	YDS	LG	TD	PD	FF	FR	TD	YDS	TK	S	Α	FF	FR	S	Α
2022	Jaguars	2	0	5	5	0	0	0	0.0	0.0	0	0	0	0	0	0	0	0	0	0	0	0	0	0	0	0	0
NFL TO	TALS	2	0	5	5	0	0	0	0.0	0.0	0	0	0	0	0	0	0	0	0	0	0	0	0	0	0	0	0

#### SINGLE-GAME HIGHS: DEFENSIVE

**Total Tackles** 9 vs. Tennessee Titans, Dec 13, 2020 **Fumble Recoveries** 1 at New York Jets, Dec 22, 2022 9 at Minnesota Vikings, Dec 06, 2020 **Tackles For Loss** 2 vs. Houston Texans, Nov 08, 2020 ...1 more at 9. 1 vs. Tennessee Titans, Jan 07, 2023 8 at Minnesota Vikings, Dec 06, 2020 Solo Tackles ...5 more at 1. 7 at Indianapolis Colts, Jan 03, 2021 Interceptions 2 vs. New York Jets, Oct 27, 2019 ...2 more at 7. 1 at Atlanta Falcons, Dec 22, 2019 Sacks 1.0 vs. Houston Texans, Nov 08, 2020 Special Teams Tackles 2 vs. Tennessee Titans, Sep 23, 2018 Passes Defensed 2 at Tampa Bay Buccaneers, Dec 24, 2023 1 at Los Angeles Chargers, Sep 25, 2022 ...5 more at 1.

Longest Opp Fumble Return 14 at New York Jets, Dec 22, 2022

2 at New Orleans Saints, Oct 19, 2023

...5 more at 2.

1 vs. Kansas City Chiefs, Sep 17, 2023 Forced Fumbles 1 vs. Las Vegas Raiders, Nov 06, 2022

SINGLE-GAME HIGHS - POSTSEASON: DEFENSIVE

**Total Tackles** 5 at Kansas City Chiefs, Jan 21, 2023 Solo Tackles 5 at Kansas City Chiefs, Jan 21, 2023

### 2023 GAME-BY-GAME REGULAR-SEASON STATISTICS (JAGUARS)


						TA	CKLE	S			IN'	TERC	EPT	ONS			0. F	UME	3			ŝΤ			MIS	С		
DATE	OPPONENT	P/S	TK	S	Α	SK	YDS	TFL	YDS	QBH	NO	YDS	LG	TD	PD	FF	FR	TD	YDS	TK	S	Α	FF	FR	S	Α	W/L	SCORE
09/10	at Colts	S	1	0	1	0.0	0.0	0	0	1	0	0	0	0	1	0	0	0	0	0	0	0	0	0	0	0	W	31-21
09/17	Chiefs	Р	7	4	3	0.0	0.0	0	0	0	0	0	0	0	1	1	0	0	0	0	0	0	0	0	0	0	L	9-17
09/24	Texans	Р	1	0	1	0.0	0.0	0	0	0	0	0	0	0	0	0	0	0	0	0	0	0	0	0	0	0	L	17-37
10/01	Falcons	Р	4	3	1	0.0	0.0	0	0	0	0	0	0	0	1	0	0	0	0	0	0	0	0	0	0	0	W	23-7
10/08	at Bills	S	2	2	0	0.0	0.0	0	0	1	0	0	0	0	0	0	0	0	0	0	0	0	0	0	0	0	W	25-20
10/15	Colts	Р	3	2	1	0.0	0.0	0	0	0	0	0	0	0	1	0	0	0	0	0	0	0	0	0	0	0	W	37-20
10/19	at Saints	Р	7	5	2	0.0	0.0	0	0	1	0	0	0	0	2	0	0	0	0	0	0	0	0	0	0	0	W	31-24
10/29	at Steelers	S	2	1	1	0.0	0.0	1	1	0	0	0	0	0	0	0	0	0	0	0	0	0	0	0	0	0	W	20-10
11/12	49ers	Р	4	3	1	0.0	0.0	0	0	0	0	0	0	0	0	0	0	0	0	0	0	0	0	0	0	0	L	3-34
11/19	Titans	Р	1	1	0	0.0	0.0	0	0	0	0	0	0	0	0	0	0	0	0	1	1	0	0	0	0	0	W	34-14
11/26	at Texans	Р	4	3	1	0.0	0.0	0	0	0	0	0	0	0	0	0	0	0	0	0	0	0	0	0	0	0	W	24-21
12/04	Bengals	S	1	1	0	0.0	0.0	0	0	0	0	0	0	0	0	0	0	0	0	0	0	0	0	0	0	0	L	31-34+
12/10	at Browns										C	N INA	CTI	VE L	IST												L	27-31
12/17	Ravens	Р	0	0	0	0.0	0.0	0	0	0	0	0	0	0	0	0	0	0	0	0	0	0	0	0	0	0	L	7-23
12/24	at Buccaneers	Р	5	2	3	0.0	0.0	0	0	0	0	0	0	0	2	0	0	0	0	0	0	0	0	0	0	0	L	12-30
12/31	Panthers	Р	3	3	0	0.0	0.0	0	0	0	0	0	0	0	0	0	0	0	0	0	0	0	0	0	0	0	W	26-0
2023 TO	TALS	15-4	45	30	15	0.0	0.0	1	1	3	0	0	0	0	8	1	0	0	0	1	1	0	0	0	0	0	9-7	

+ - Overtime

						TA	CKLE	S			IN	TERC	EPTI	ONS			0. F	JME	3		9	šΤ			MIS	С		
DATE	OPPONENT	P/S	TK	S	Α	SK	YDS	TFL	YDS	QBH	NO	YDS	LG	TD	PD	FF	FR	TD	YDS	TK	S	Α	FF	FR	S	Α	W/L	SCORE
09/11	at Commanders	Р	0	0	0	0.0	0.0	0	0	0	0	0	0	0	0	0	0	0	0	0	0	0	0	0	0	0	L	22-28
09/18	Colts	Р	0	0	0	0.0	0.0	0	0	0	0	0	0	0	0	0	0	0	0	0	0	0	0	0	0	0	W	24-0
09/25	at Chargers	S	6	5	1	0.0	0.0	0	0	0	0	0	0	0	1	0	0	0	0	1	0	1	0	0	0	0	W	38-10
10/02	at Eagles	Р	0	0	0	0.0	0.0	0	0	0	0	0	0	0	0	0	0	0	0	0	0	0	0	0	0	0	L	21-29
10/09	Texans	Р	0	0	0	0.0	0.0	0	0	0	0	0	0	0	0	0	0	0	0	0	0	0	0	0	0	0	L	6-13
10/16	at Colts	Р	0	0	0	0.0	0.0	0	0	0	0	0	0	0	0	0	0	0	0	1	0	1	0	0	0	0	L	27-34
10/23	Giants	Р	3	1	2	0.0	0.0	0	0	0	0	0	0	0	1	0	0	0	0	0	0	0	0	0	0	0	L	17-23
10/30	Broncos	Р	5	5	0	0.0	0.0	0	0	0	0	0	0	0	0	0	0	0	0	0	0	0	0	0	0	0	L	17-21
11/06	Raiders	Р	3	3	0	0.0	0.0	0	0	0	0	0	0	0	1	1	0	0	0	0	0	0	0	0	0	0	W	27-20
11/13	at Chiefs	Р	1	1	0	0.0	0.0	0	0	0	0	0	0	0	0	0	0	0	0	0	0	0	0	0	0	0	L	17-27
11/27	Ravens											IN	<b>NACT</b>	IVE													W	28-27
12/04	at Lions											IN	<b>NACT</b>	IVE													L	14-40
12/11	at Titans	Р	3	1	2	0.0	0.0	0	0	0	0	0	0	0	2	0	0	0	0	0	0	0	0	0	0	0	W	36-22
12/18	Cowboys	Р	4	4	0	0.0	0.0	0	0	0	0	0	0	0	0	0	0	0	0	0	0	0	0	0	0	0	W	40-34+
12/22	at Jets	Р	4	4	0	0.0	0.0	1	1	0	0	0	0	0	0	0	1	0	14	0	0	0	0	0	0	0	W	19-3
01/01	at Texans	Р	3	2	1	0.0	0.0	0	0	0	0	0	0	0	0	0	0	0	0	0	0	0	0	0	0	0	W	31-3
01/07	Titans	Р	2	1	1	0.0	0.0	1	1	1	0	0	0	0	0	0	0	0	0	0	0	0	0	0	0	0	w	20-16
2022 TO	TALS	15-1	34	27	7	0.0	0.0	2	2	1	0	0	0	0	5	1	1	0	14	2	0	2	0	0	0	0	9-8	

<sup>+ -</sup> Overtime

						_													-									
						T	ACKL	ES			11	NTERC	EPT	IONS	;		0. F	UME	}			ST			MIS	C		
DATE	OPPONENT	P/S	TK	S	Α	SK	YDS	TFL	YDS	QBH	NO	YDS	LG	TD	PD	FF	FR	TD	YDS	ΤK	S	Α	FF	FR	S	Α	W/L	SCORE
01/14	Chargers	Р	0	0	0	0.0	0.0	0	0	0	0	0	0	0	0	0	0	0	0	0	0	0	0	0	0	0	W	31-30
01/21	at Chiefs	Р	5	5	0	0.0	0.0	0	0	0	0	0	0	0	0	0	0	0	0	0	0	0	0	0	0	0	L	20-27
2022 TO	TALS	2-0	5	5	0	0.0	0.0	0	0	0	0	0	0	0	0	0	0	0	0	0	0	0	0	0	0	0	1-1	



# RAYSHAWN JENKINS 2

**POSITION: SAFETY** HT: 6-1 WT: 200 DOB: 1-25-1994 COLLEGE: MIAMI (FLA.)

HOMETOWN: ST. PETERSBURG, FLA.

ACQ: UFA (LAC)-'21 EXP: 7th YEAR



Jenkz 26



@jenkz\_26



- Originally drafted by the Los Angeles Chargers in the fourth round (113th overall) of the 2017 draft
   Signed by Jacksonville as an unrestricted free agent on 3/15/21

#### PRO

#### 2023 (Jaguars)

- 12/31 vs. CAR: Started at strong safety and played all 54 defensive snaps... Assisted on three tackles and recorded one pass defensed... Saw action on special teams
- 12/24 at T.B.: Started at strong safety and played all 74 defensive snaps... Posted seven total tackles (three solo) and saw action on spęcial teams
- 12/17 vs. BAL: Started at strong safety and played all 70 defensive snaps... Recorded six total tackles (four solo), 1.0 sack, one tackle for loss, one interception and one pass defensed... Saw action on special teams 12/10 at CLE: Started at strong safety and played 74 of 76 defensive snaps... Posted six total tackles (five solo) and one pass defensed...
- Saw action on special teams
- 12/4 vs. CIN: Started at strong safety and recorded seven total tackle (five solo) and one tackle for loss... Played 72 of 73 defensive snaps... Assisted on one tackle on special teams
- 11/26 at HOU: Started at strong safety and posted nine total tackles (five solo) and one pass defensed... Played 57 out of 60 defensive
- snaps and saw action on special teams

  11/19 vs. TEN: Started at strong safety and recorded two total tackles (one solo)... Saw action on special teams

  11/12 vs. S.F.: Started at strong safety and played all 62 defensive snaps... Posted five total tackles (three solo) and one pass defensed... Saw action on special teams
- 10/29 at PIT: Started at strong safety and played all 67 defensive snaps... Recorded three solo tackles and saw action on special teams...
- Played his 100th career game

  10/19 at N.O.: Started at strong safety and posted nine total tackles (three solo)... Played 89 out of 90 defensive snaps and 11 snaps on
- special teams 10/15 vs. IND: Started at strong safety and recorded eight total tackles (three solo) and one 24-yard interception... Played all 78 defensive snaps and 15 snaps on special teams
- 10/8 at BUF: Started at strong safety and posted four solo tackles, one tackle for loss and one pass defensed... Played all 60 defensive snaps and 11 snaps on special teams

  10/1 vs. ATL: Started at strong safety and recorded two solo tackles... Also saw action on special teams
- 9/24 vs. HOU: Started at strong safety and posted seven total tackles (six solo), including one tackle for loss... Saw action on special
- 9/17 vs. K.C.: Started at strong safety and recorded eight total tackles (six solo) and two passes defensed... Saw action on special teams
   9/10 at IND: Started at strong safety and posted five solo tackles, one of which was a tackle for loss... Saw action on special teams

#### 2022 (Jaguars)

- Started all 17 regular season games and both postseason games... In the regular season he posted a career-high 112 tackles (71 solo), three interceptions including one 52 yard return, 12 passes defensed, three forced fumbles, and four tackles (two solo) on special teams... In the postseason he posted 12 tackles (eight solo) and one special teams tackle... His three forced fumbles tied for first among safeties in the 2022 season
- 1/7 vs. TEN: Started at safety and recorded seven tackles (four solo), 1.0 sack, one pass defensed, and one forced fumble that was returned by OLB Josh Allen for the game-winning touchdown to secure the AFC South title
  12/18 vs. DAL: Started at safety and recorded a career-high 18 tackles (nine solo) and a single-game career-high two interceptions, including a pick-6 to give the Jaguars the win in overtime... According to Pro Football Reference, Jenkins is the only player in NFL history to record at least 18 tackles and two interceptions in a game
  10/9 vs. HOU: Started at safety and recorded a career-high 12 tackles (seven solo)
  9/18 vs. IND: Started at safety and recorded three tackles (two solo), four passes defensed and one interception

#### 2021 (Jaguars)

- Voted a team captain for the 2021 season

- Voted a teal Captain for the 2021 season
   Started in 14 games and tallied 66 tackles (49 solo), including one tackle for loss and recorded three passes defensed
   11/14 at IND: Started at safety and recorded six total tackles (four solo) and one special teams tackle
   9/12 at HOU: Started at safety and had six solo tackles, one tackle for loss, one pass defensed and one QB hit in his Jaguars debut

## 2020 (Chargers)

 Played and started in 15 games... Had a career-high 84 tackles (58 solo), four tackles for loss and two interceptions... Also had 1.0 sack and tied a career high with four passes defensed

#### 2019 (Chargers)

- Started all 16 games at safety, registering 52 tackles (34 solo) and two tackles for loss
- Recorded three INTs and four passes defensed on the year... Had three tackles on special teams

### 2018 (Chargers)

Appeared in 15 contests with one start at safety



- Posted 13 tackles (eight solo)... Recorded a half-sack, the first of his career, and 1.5 tackles for loss... Registered 10 tackles on special teams
- Started both postseason games at safety, recording 12 tackles (eight solo)... Added a special teams tackle

### 2017 (Chargers)

- Played in 15 games, missing one with a concussion
- Totaled five tackles (four solo), a pass defensed and 11 tackles on special teams, pinning the opponent inside their own 20 four times

- Played four seasons (2012-13, '15-16) at Miami with a medical redshirt in 2014, appearing in 49 career games with 33 starts
  Finished with 201 tackles, including eight tackles for loss and 1.5 sacks
  Posted nine INTs, 28 passes defensed and a fumble recovery

- Earned honorable mention All-Atlantic Coast Conference as a senior when he ranked third on the team with 76 tackles (56 solo) while leading the team with two INTs.

- Attended the 2022 DUUUVAL draft party at Daily's Place as a player panelist
   Has 17 siblings
- Earned a degree in criminology with a minor in sports administration from Miami
- Played quarterback, wide receiver, running back and defensive back at Admiral Farragut Academy in St. Petersburg, Fla. Also ran track as was named the school's Athlete of the Year after winning the 1A state title in the 110-meter hurdles and finishing second in the 300-meter hurdles
- Lettered four years in football and three in track & field

				RAYS	HAW	N JEN	KINS	' NFL	REGL	JLAR S	EASO	N DE	FENSI	VE ST	ATIS	YIC	3										
							TAC	KLES				11	NTER	CEPTI	ONS	;		0. F	UME	3			ST			MIS	SC
DATE	TEAM	GP	GS	TK	S	Α	TFL	YDS	SK	YDS	QBH	NO	YDS	LG	TD	PD	FF	FR	TD	YDS	TK	S	Α	FF	FR	S	Α
2017	Chargers	15	0	5	4	1	0	0	0.0	0.0	1	0	0	0	0	1	0	0	0	0	8	6	2	0	0	0	0
2018	Chargers	15	1	13	8	5	1	1	0.5	3.5	2	0	0	0	0	0	0	0	0	0	10	5	5	0	0	0	0
2019	Chargers	16	16	53	34	19	2	9	0.0	0.0	0	3	10	8	0	4	0	0	0	0	1	0	1	0	0	0	0
2020	Chargers	15	15	81	56	25	4	9	1.0	6.0	1	2	23	23	0	4	0	0	0	0	3	2	1	0	0	0	0
2021	Jaguars	14	14	66	49	17	1	0	0.0	0.0	1	0	0	0	0	3	0	0	0	0	7	7	0	0	0	0	0
2022	Jaguars	17	17	112	71	41	3	9	1.0	0.0	2	3	64	52t	1	12	3	0	0	0	4	2	2	0	0	0	0
2023	Jaguars	16	16	93	59	34	5	21	1.0	8.0	1	2	42	24	0	9	0	0	0	0	1	0	1	0	0	0	0
NFL TO	TALS	108	79	423	281	142	16	49	3.5	17.5	8	10	139	52T	1	33	3	0	0	0	34	22	12	0	0	0	0

				K/	YSH	AWN	I JEN	KINS'	NFL I	צוצטי	WANT.	Utt	WEAR		AHS	IILS											
							TΑ	CKLES	3			11	NTERC	EPT	ONS	;		0. F	UMB	}			ST			MI:	SC
DATE	TEAM	GP	GS	TK	S	Α	TFL	YDS	SK	YDS	QBH	NO	YDS	LG	TD	PD	FF	FR	TD	YDS	TK	S	Α	FF	FR	S	Α
2018	Chargers	2	2	12	8	4	0	0	0.0	0.0	0	0	0	0	0	0	0	0	0	0	1	0	1	0	0	0	0
2022	Jaguars	2	2	14	8	6	0	0	0.0	0.0	0	0	0	0	0	1	0	0	0	0	0	0	0	0	0	0	0
NFL TO	TALS	4	4	26	16	10	0	0	0.0	0.0	0	0	0	0	0	1	0	0	0	0	1	0	1	0	0	0	0

### SINGLE-GAME HIGHS: DEFENSIVE

Total Tackles	18 vs. Dallas Cowboys, Dec 18, 2022 12 vs. Houston Texans, Oct 09, 2022	Tackles For Loss	2 vs. Carolina Panthers, Sep 27, 2020 2 at Miami Dolphins, Sep 29, 2019
Solo Tackles	9 vs. Dallas Cowboys, Dec 18, 2022 7 at Indianapolis Colts, Oct 16, 2022 4 more at 7.	Interceptions	2 vs. Dallas Cowboys, Dec 18, 2022 1 vs. Baltimore Ravens, Dec 17, 2023 7 more at 1.
Sacks	1.0 vs. Baltimore Ravens, Dec 17, 2023 1.0 vs. Tennessee Titans, Jan 07, 2023	Interception Return Yards	54 vs. Dallas Cowboys, Dec 18, 2022 24 vs. Indianapolis Colts, Oct 15, 2023
Passes Defensed	1 more at 1.0. 4 vs. Indianapolis Colts, Sep 18, 2022 2 vs. Kansas City Chiefs, Sep 17, 2023 3 more at 2.	Special Teams Tackles	3 vs. Denver Broncos, Nov 18, 2018 3 at Cleveland Browns, Oct 14, 2018

Forced Fumbles 1 vs. Tennessee Titans, Jan 07, 2023 1 vs. Baltimore Ravens, Nov 27, 2022

...1 more at 1.

### SINGLE-GAME HIGHS - POSTSEASON: DEFENSIVE

Total Tackles 9 at New England Patriots, Jan 13, 2019 **Passes Defensed** 1 vs. Los Angeles Chargers, Jan 14, 2023 7 at Kansas City Chiefs, Jan 21, 2023 Special Teams Tackles 1 at Baltimore Ravens, Jan 06, 2019

...1 more at 7.

Solo Tackles 5 at Kansas City Chiefs, Jan 21, 2023 5 at New England Patriots, Jan 13, 2019

						TA	CKLES	5			IN	ΓERC	EPT	IONS			0. Fl	JMB	}			ST			MIS	C		
DATE	OPPONENT	P/S	TK	S	Α	SK	YDS	TFL	YDS	QBH	NO	YDS	LG	TD	PD	FF	FR	TD	YDS	TK	S	Α	FF	FR	S	Α	W/L	SCORE
09/10	at Colts	S	5	5	0	0.0	0.0	1	3	0	0	0	0	0	0	0	0	0	0	0	0	0	0	0	0	0	W	31-21
09/17	Chiefs	S	8	6	2	0.0	0.0	0	0	0	0	0	0	0	2	0	0	0	0	0	0	0	0	0	0	0	L	9-17
09/24	Texans	S	7	6	1	0.0	0.0	1	3	0	0	0	0	0	0	0	0	0	0	0	0	0	0	0	0	0	L	17-37
10/01	Falcons	S	2	2	0	0.0	0.0	0	0	0	0	0	0	0	0	0	0	0	0	0	0	0	0	0	0	0	W	23-7
10/08	at Bills	S	5	5	0	0.0	0.0	1	6	0	0	0	0	0	1	0	0	0	0	0	0	0	0	0	0	0	W	25-20
10/15	Colts	S	8	3	5	0.0	0.0	0	0	0	1	24	24	0	1	0	0	0	0	0	0	0	0	0	0	0	W	37-20
10/19	at Saints	S	9	3	6	0.0	0.0	0	0	0	0	0	0	0	0	0	0	0	0	0	0	0	0	0	0	0	W	31-24
10/29	at Steelers	S	3	3	0	0.0	0.0	0	0	0	0	0	0	0	0	0	0	0	0	0	0	0	0	0	0	0	W	20-10
11/12	49ers	S	5	3	2	0.0	0.0	0	0	0	0	0	0	0	1	0	0	0	0	0	0	0	0	0	0	0	L	3-34
11/19	Titans	S	3	1	2	0.0	0.0	0	0	0	0	0	0	0	0	0	0	0	0	0	0	0	0	0	0	0	W	34-14
11/26	at Texans	S	9	5	4	0.0	0.0	0	0	0	0	0	0	0	1	0	0	0	0	0	0	0	0	0	0	0	W	24-21
12/04	Bengals	S	7	5	2	0.0	0.0	1	1	0	0	0	0	0	0	0	0	0	0	1	0	1	0	0	0	0	L	31-34+
12/10	at Browns	S	6	5	1	0.0	0.0	0	0	0	0	0	0	0	1	0	0	0	0	0	0	0	0	0	0	0	L	27-31
12/17	Ravens	S	6	4	2	1.0	8.0	1	8	1	1	18	18	0	1	0	0	0	0	0	0	0	0	0	0	0	L	7-23
12/24	at Buccaneers	S	7	3	4	0.0	0.0	0	0	0	0	0	0	0	0	0	0	0	0	0	0	0	0	0	0	0	L	12-30
12/31	Panthers	S	3	0	3	0.0	0.0	0	0	0	0	0	0	0	1	0	0	0	0	0	0	0	0	0	0	0	W	26-0
2023 TO	TALS	16-16	93	59	34	1.0	8.0	5	21	1	2	42	24	0	9	0	0	0	0	1	0	1	0	0	0	0	9-7	

<sup>+ -</sup> Overtime

# 2022 GAME-BY-GAME REGULAR-SEASON STATISTICS (JAGUARS)

						TAC	KLES	;			II.	ITERC	EPTI	ONS			0. F	UME	3		S	ľ			MIS	С		
DATE	OPPONENT	P/S	TK	S	Α	SK	YDS '	TFL	YDS	QBH	NO	YDS	LG	TD	PD	FF	FR	TD	YDS	TK	SA	\ FI	F	R	S	Α	W/L	SCORE
09/11	at Commanders	S	2	1	1	0.0	0.0	0	0	1	0	0	0	0	1	0	0	0	0	0	0 (	) (	)	0	0	0	L	22-28
09/18	Colts	S	3	2	1	0.0	0.0	0	0	0	1	10	10	0	4	0	0	0	0	0	0 (	) (	)	0	0	0	W	24-0
09/25	at Chargers	S	5	4	1	0.0	0.0	0	0	0	0	0	0	0	0	0	0	0	0	0	0 (	) (	)	0	0	0	W	38-10
10/02	at Eagles	S	6	4	2	0.0	0.0	0	0	0	0	0	0	0	1	0	0	0	0	0	0 (	) (	)	0	0	0	L	21-29
10/09	Texans	S	12	7	5	0.0	0.0	0	0	0	0	0	0	0	0	0	0	0	0	0	0 (	) (	)	0	0	0	L	6-13
10/16	at Colts	S	8	7	1	0.0	0.0	0	0	0	0	0	0	0	1	0	0	0	0	0	0 (	) (	)	0	0	0	L	27-34
10/23	Giants	S	5	3	2	0.0	0.0	0	0	0	0	0	0	0	2	0	0	0	0	0	0 (	) (	)	0	0	0	L	17-23
10/30	Broncos	S	7	5	2	0.0	0.0	0	0	0	0	0	0	0	0	0	0	0	0	1	0 '	(	)	0	0	0	L	17-21
11/06	Raiders	S	5	2	3	0.0	0.0	1	2	0	0	0	0	0	0	0	0	0	0	0	0 (	) (	)	0	0	0	W	27-20
11/13	at Chiefs	S	5	4	1	0.0	0.0	0	0	0	0	0	0	0	0	1	0	0	0	0	0 (	) (	)	0	0	0	L	17-27
11/27	Ravens	S	7	5	2	0.0	0.0	0	0	0	0	0	0	0	0	1	0	0	0	0	0 (	) (	)	0	0	0	W	28-27
12/04	at Lions	S	5	3	2	0.0	0.0	0	0	0	0	0	0	0	0	0	0	0	0	0	0 (	) (	)	0	0	0	L	14-40
12/11	at Titans	S	4	3	1	0.0	0.0	0	0	0	0	0	0	0	0	0	0	0	0	2	1 '	(	)	0	0	0	W	36-22
12/18	Cowboys	S	18	9	9	0.0	0.0	0	0	0	2	54	52	1	2	0	0	0	0	0	0 (	) (	)	0	0	0	W	40-34+
12/22	at Jets	S	8	4	4	0.0	0.0	1	7	0	0	0	0	0	0	0	0	0	0	1	1 (	) (	)	0	0	0	W	19-3
01/01	at Texans	S	5	4	1	0.0	0.0	1	0	0	0	0	0	0	0	0	0	0	0	0	0 (	) (	)	0	0	0	W	31-3
01/07	Titans	S	7	4	3	1.0	0.0	0	0	1	0	0	0	0	1	1	0	0	0	0	0 (	) (	)	0	0	0	W	20-16
2022 TO	TALS	17-17	112	71	41	1.0	0.0	3	9	2	3	64	52T	1	12	3	0	0	0	4	2 2	2	)	0	0	0	9-8	

<sup>+ -</sup> Overtime

						Ī	ACKL	ES			11	NTERC	EPT	IONS			0. F	UME	3			ST			MIS	SC		
DATE	OPPONENT	P/S	TK	S	Α	SK	YDS	TFL	YDS	QBH	NO	YDS	LG	TD	PD	FF	FR	TD	YDS	TK	S	Α	FF	FR	S	Α	W/L	SCORE
01/14	Chargers	S	7	3	4	0.0	0.0	0	0	0	0	0	0	0	1	0	0	0	0	0	0	0	0	0	0	0	W	31-30
01/21	at Chiefs	S	7	5	2	0.0	0.0	0	0	0	0	0	0	0	0	0	0	0	0	0	0	0	0	0	0	0	L	20-27
2022 TO	TALS	2-2	14	R	6	በበ	በበ	n	n	n	n	n	n	n	1	n	n	n	n	Λ	n	n	n	Λ	n	Ω	1-1	



# ANTONIO JOHNSON 26

**POSITION: SAFETY** 

HT: 6-2 WT: 198 DOB: 10-29-2001

**COLLEGE: TEXAS A&M** 

HOMETOWN: EAST ST. LOUIS, ILL.

ACQ: D5-'23

EXP: R



Antonio\_johns0n



iamaj2x



• Originally drafted by Jacksonville in the 5th round (160 overall) of the 2023 Draft

#### 2023 (Jaguars)

- 12/31 vs. CAR: Started at safety and posted two solo tackles, one pass defensed and one interception for a 27-yard gain... Became one of five rookies to record multiple interceptions this season... Saw action on special teams
- 12/24 at T.B.: Started at safety and recorded two solo tackles... Saw action on special teams 12/17 vs. BAL: Assisted on one tackle and saw action on special teams 12/17 vs. BAL: Assisted on the tackle and saw action on special teams 12/17 vs. BAL: Assisted on the tackle and saw action on special teams 12/17 vs. BAL: Assisted on the tackle and saw action on special teams 12/17 vs. BAL: Assisted on the tackle and saw action on special teams 12/17 vs. BAL: Assisted on the tackle and saw action on special teams 12/17 vs. BAL: Assisted on the tackle and saw action on special teams 12/17 vs. BAL: Assisted on the tackle and saw action on special teams 12/17 vs. BAL: Assisted on the tackle and saw action on special teams 12/17 vs. BAL: Assisted on the tackle and saw action on special teams 12/17 vs. BAL: Assisted on the tackle and saw action on special teams 12/17 vs. BAL: Assisted on the tackle and saw action on special teams 12/17 vs. BAL: Assisted on the tackle and saw action on special teams 12/17 vs. BAL: Assisted on the tackle and saw action on special teams 12/17 vs. BAL: Assisted on the tackle and saw action on special teams 12/17 vs. BAL: Assisted on the tackle and saw action on special teams 12/17 vs. BAL: Assisted on the tackle and the tackle

12/10 at CLE: Posted two total tackles (one solo), one forced fumble, 1.0 sack and one pass defensed... Saw action on special teams

12/4 vs. CIN: Recorded five total tackles (four solo) and saw action on special teams

- 11/26 at HOU: Saw action on special teams
- 11/19 vs. TEN: Recorded one tackle on special teams... Saw action at safety

11/12 vs. S.F.: Recorded one tackle on special teams
10/29 at PIT: Recorded his first career interception... Saw action on special teams

10/19 at N.O.: Saw action on special teams

- 10/15 vs. IND: Saw action at safety and on special teams
- 10/8 at BUF: Saw action at safety and on special teams in NFL debut
- 10/1 vs. ATL: Inactive 9/24 vs. HOU: Inactive 9/17 vs. K.C.: Inactive
- 9/10 vs. IND: Inactive

- Played in 28 games making 22 starts in three years at Texas A&M
  Recorded 164 total tackles (97 solo), 14 tackles for loss and eight passes defensed
  Was a member of the 2022 AP All-SEC First Team and 2021 PFF All-America First Team

- Finished his senior season at East St. Louis High School in Illinois as an Army All-American
   Played both offense and defense in high school, recording 98 tackles, two interceptions, 39 receptions for 830 yards, and scored seven touchdowns

Has one dog named Rambo

Favorite player growing up was Troy Polamalu

# **REGULAR SEASON COMPARISON: DEFENSIVE - TENNESSEE TITANS**

			1	ACKLES									MISC	
DATE OPP	W/L	GP/GS	TOT	SOLO	ASST	SACK	YDS.	INT	TFL	PD	QBH	TD	FF	FR
11/19/2 JAX vs. TEN 3	W	Р	0	0	0	0.0	0.0	0	0	0	0	0	0	0
TOTALS	1/0	1/0	0	0	0	0.0	0.0	0	0	0	0	0	0	0

				ANT	ONI	0 J	OHNS	ON'S N	NFL R	EGULA	R SEA	SON	DEFEN	SIVE	STA	TISTI	CS										
							T	ACKLE	S				NTERO	EPT	IONS			0. F	UME	3			ST			MIS	SC.
DATE	TEAM	GP	GS	ΤK	S	Α	TFL	YDS	SK	YDS	QBH	Ю	YDS	LG	TD	PD	FF	FR	TD	YDS	TK	S	Α	FF	FR	S	Α
2023	Jaguars	12	2	12	9	3	0	0	1.0	4.0	1	2	50	27	0	3	1	0	0	0	3	2	1	0	0	0	0
NFL TO	TALS	12	2	12	9	3	0	0	1.0	4.0	1	2	50	27	0	3	1	0	0	0	3	2	1	0	0	0	0

### SINGLE-GAME HIGHS: DEFENSIVE

**Total Tackles** Interceptions 1 vs. Carolina Panthers, Dec 31, 2023 5 vs. Cincinnati Bengals, Dec 04, 2023

2 vs. Carolina Panthers, Dec 31, 2023 1 at Pittsburgh Steelers, Oct 29, 2023

...2 more at 2. Interception Return Yards 23 at Pittsburgh Steelers, Oct 29, 2023

4 vs. Cincinnati Bengals, Dec 04, 2023 Special Teams Tackles 2 vs. San Francisco 49ers, Nov 12, 2023 2 vs. Carolina Panthers, Dec 31, 2023 1 vs. Tennessee Titans, Nov 19, 2023

...1 more at 2.

1 at Cleveland Browns, Dec 10, 2023

1 vs. Carolina Panthers, Dec 31, 2023

...1 more at 1.



Solo Tackles

**Passes Defensed** 

							ACKL	ES			IN	TERC	EPTI	ONS			0. FL	JMB				ST			MIS	SC		
DATE	OPPONENT	P/S	TK	S	Α	SK	YDS	TFL	YDS	QBH	NO	YDS	LG	TD	PD	FF	FR	TD	YDS	TK	S	Α	FF	FR	S	Α	W/L	SCORE
09/10	at Colts											II NO	NACT	IVE I	LIST												W	31-21
09/17	Chiefs											II NO	NACT	IVE I	LIST												L	9-17
09/24	Texans											II NO	NACT	IVE I	LIST												L	17-37
10/01	Falcons											II NO	NACT	IVE I	LIST												W	23-7
10/08	at Bills	Р	0	0	0	0.0	0.0	0	0	0	0	0	0	0	0	0	0	0	0	0	0	0	0	0	0	0	W	25-20
10/15	Colts	Р	0	0	0	0.0	0.0	0	0	0	0	0	0	0	0	0	0	0	0	0	0	0	0	0	0	0	W	37-20
10/19	at Saints	Р	0	0	0	0.0	0.0	0	0	0	0	0	0	0	0	0	0	0	0	0	0	0	0	0	0	0	W	31-24
10/29	at Steelers	Р	0	0	0	0.0	0.0	0	0	0	1	23	23	0	1	0	0	0	0	0	0	0	0	0	0	0	W	20-10
11/12	49ers	Р	0	0	0	0.0	0.0	0	0	0	0	0	0	0	0	0	0	0	0	2	1	1	0	0	0	0	L	3-34
11/19	Titans	Р	0	0	0	0.0	0.0	0	0	0	0	0	0	0	0	0	0	0	0	1	1	0	0	0	0	0	W	34-14
11/26	at Texans	Р	0	0	0	0.0	0.0	0	0	0	0	0	0	0	0	0	0	0	0	0	0	0	0	0	0	0	W	24-21
12/04	Bengals	Р	5	4	1	0.0	0.0	0	0	0	0	0	0	0	0	0	0	0	0	0	0	0	0	0	0	0	L	31-34+
12/10	at Browns	Р	2	1	1	1.0	4.0	0	0	1	0	0	0	0	1	1	0	0	0	0	0	0	0	0	0	0	L	27-31
12/17	Ravens	Р	1	0	1	0.0	0.0	0	0	0	0	0	0	0	0	0	0	0	0	0	0	0	0	0	0	0	L	7-23
12/24	at Buccaneers	S	2	2	0	0.0	0.0	0	0	0	0	0	0	0	0	0	0	0	0	0	0	0	0	0	0	0	L	12-30
12/31	Panthers	S	2	2	0	0.0	0.0	0	0	0	1	27	27	0	1	0	0	0	0	0	0	0	0	0	0	0	W	26-0
2023 TO	TALS	12-2	12	9	3	1.0	4.0	0	0	1	2	50	27	0	3	1	0	0	0	3	2	1	0	0	0	0	9-7	

<sup>+ -</sup> Overtime



# CALEB JOHNSON 57

**POSITION: LINEBACKER** HT: 6-2 WT: 220 DOB: 7-28-1998 **COLLEGE: HOUSTON BAPTIST** HOMETOWN: POINT LOMA, CALIF. ACQ: W (CHI)-'22 EXP: 3rd YEAR





#### **KEY TRANSACTIONS**

- Originally signed as a rookie free agent by Chicago on 5/14/21
  Claimed off of waivers by Jacksonville on 9/1/22

### PRO

#### 2023 (Jaguars)

- 12/31 vs. CAR: Recorded one solo tackle on special teams
- 12/24 at T.B.: Recorded one solo tackle on special teams 12/17 vs. BAL: Saw action on special teams

- 12/10 at CLE: Saw action on special teams
  12/4 vs. CIN: Saw action on special teams
  11/26 at HOU: Saw action on special teams

- 11/19 vs. TEN: Saw action on special teams
  11/12 vs. S.F.: Saw action on special teams
  10/29 at PIT: Recorded one tackle on special teams

- 9/24 vs. HOU: Assisted on one tackle on special teams
- 9/17 vs. K.C.: Saw action at linebacker and on special teams
- 9/10 at IND: Saw action at linebacker and on special teams

## 2022 (Jaguars)

- Saw action in 13 regular season games and both postseason games... In the regular season on special teams he posted 12 tackles (six solo) and one forced fumble... In the postseason he posted one special teams tackle
   11/13 at K.C.: Saw action on 17 special teams snaps and recorded two special teams tackles and one forced fumble
- 9/11 at WAS: Saw action on 17 special teams snaps and recorded two special teams solo tackles

### 2021 (Bears)

- Played in 14 games with Chicago, primarily on special teams... Tallied seven special teams tackles and one fumble recovery
   9/26/21 at CLE: Recovered a fumble on special teams

- Three-year starter at Houston Baptist... Became first player in Houston Baptist football program's seven-year history to sign with an NFL
- Named Southland Conference co-defensive player of the year in 2020 after recording 49 tackles while playing in just four games
   Ranks first all-time in school history with seven fumble recoveries, second with 10.0 sacks and third with 278 tackles

#### REGULAR SEASON COMPARISON: DEFENSIVE - TENNESSEE TITANS

			T	ACKLES									MISC	
DATE OPP	W/L	GP/GS	TOT	SOLO	ASST	SACK	YDS.	INT	TFL	PD	QBH	TD	FF	FR
12/11/2 JAX @ TEN 2	W	Р	0	0	0	0.0	0.0	0	0	0	0	0	0	0
1/7/23 JAX vs. TEN	W	0	0	0	0	0.0	0.0	0	0	0	0	0	0	0
11/19/2 JAX vs. TEN 3	W	Р	0	0	0	0.0	0.0	0	0	0	0	0	0	0
TOTALS	3/0	3/1	0	0	0	0.0	0.0	0	0	0	0	0	0	0

				CAI	EB	JO	HNSO	N'S N	FL RE	GULAF	R SEAS	ONI	DEFENS	SIVE	STA	181	CS										
							T/	ACKLE	S			П	NTERC	EPT	IONS	;		0. F	UMB				ST			MIS	C
DATE	TEAM	GP	GS	TK	S	Α	TFL	YDS	SK	YDS	QBH	NO	YDS	LG	TD	PD	FF	FR	TD	YDS	ΤK	S	Α	FF	FR	S	Α
2021	Bears	14	0	1	0	1	0	0	0.0	0.0	0	0	0	0	0	0	0	0	0	0	7	4	3	0	1	0	0
2022	Jaguars	13	0	0	0	0	0	0	0.0	0.0	0	0	0	0	0	0	0	0	0	0	16	10	6	1	0	0	0
								Went	from	Jacks	onville	to C	hicag	0.													
2022	Bears	0	0	0	0	0	0	0	0.0	0.0	0	0	Ō	0	0	0	0	0	0	0	0	0	0	0	0	0	0
2022	TOTAL	13	0	0	0	0	0	0	0.0	0.0	0	0	0	0	0	0	0	0	0	0	16	10	6	1	0	0	0
2023	Jaguars	16	0	0	0	0	0	0	0.0	0.0	0	0	0	0	0	0	0	0	0	0	5	4	1	0	0	0	0
NFL TO	TALS	43	0	1	0	1	0	0	0.0	0.0	0	0	0	0	0	0	0	0	0	0	28	18	10	1	1	0	0



	DATE TEAM OF 63 TK 3 A TTE TD3 3K TD3 QDT NO TD3 E6 TD FD TT TK TD TD3 TK 3 A TT TK																												
TACKLES												INTERCEPTIONS O. FUMB												ST					
DATE	TEAM	GP	GS	TK	S	Α	TFL	YDS	SK	YDS	QBH	ИО	YDS	LG	TD	PD	FF	FR	TD	YDS	TK	S	Α	FF	FR	S	Α		
2022	Jaguars	2	0	0	0	0	0	0	0.0	0.0	0	0	0	0	0	0	0	0	0	0	1	0	1	0	0	0	0		
NFL TO	TALS	2	0	0	0	0	0	0	0.0	0.0	0	0	0	0	0	0	0	0	0	0	1	0	1	0	0	0	0		

## SINGLE-GAME HIGHS: DEFENSIVE

Total Tackles Special Teams Tackles 1 at Detroit Lions, Nov 25, 2021 3 vs. Detroit Lions, Oct 03, 2021 2 at Houston Texans, Jan 01, 2023 Special Teams Fumble Recoveries 1 at Cleveland Browns, Sep 26, 2021

...4 more at 2.

SINGLE-GAME HIGHS - POSTSEASON: DEFENSIVE

**Special Teams Tackles** 1 at Kansas City Chiefs, Jan 21, 2023

## 2023 GAME-BY-GAME REGULAR-SEASON STATISTICS (JAGUARS)

			TACKLES							INTERCEPTIONS						O. FUMB								MIS	С			
DATE	OPPONENT	P/S	TK	S	Α	SK	YDS	TFL	YDS	QBH	NO	YDS	LG	TD	PD	FF	FR	TD	YDS	TK	S	Α	FF	FR	S	Α	W/L	SCORE
09/10	at Colts	Р	0	0	0	0.0	0.0	0	0	0	0	0	0	0	0	0	0	0	0	1	1	0	0	0	0	0	W	31-21
09/17	Chiefs	Р	0	0	0	0.0	0.0	0	0	0	0	0	0	0	0	0	0	0	0	0	0	0	0	0	0	0	L	9-17
09/24	Texans	Р	0	0	0	0.0	0.0	0	0	0	0	0	0	0	0	0	0	0	0	1	0	1	0	0	0	0	L	17-37
10/01	Falcons	Р	0	0	0	0.0	0.0	0	0	0	0	0	0	0	0	0	0	0	0	0	0	0	0	0	0	0	W	23-7
10/08	at Bills	Р	0	0	0	0.0	0.0	0	0	0	0	0	0	0	0	0	0	0	0	0	0	0	0	0	0	0	W	25-20
10/15	Colts	Р	0	0	0	0.0	0.0	0	0	0	0	0	0	0	0	0	0	0	0	0	0	0	0	0	0	0	W	37-20
10/19	at Saints	Р	0	0	0	0.0	0.0	0	0	0	0	0	0	0	0	0	0	0	0	0	0	0	0	0	0	0	W	31-24
10/29	at Steelers	Р	0	0	0	0.0	0.0	0	0	0	0	0	0	0	0	0	0	0	0	1	1	0	0	0	0	0	W	20-10
11/12	49ers	Р	0	0	0	0.0	0.0	0	0	0	0	0	0	0	0	0	0	0	0	0	0	0	0	0	0	0	L	3-34
11/19	Titans	Р	0	0	0	0.0	0.0	0	0	0	0	0	0	0	0	0	0	0	0	0	0	0	0	0	0	0	W	34-14
11/26	at Texans	Р	0	0	0	0.0	0.0	0	0	0	0	0	0	0	0	0	0	0	0	0	0	0	0	0	0	0	W	24-21
12/04	Bengals	Р	0	0	0	0.0	0.0	0	0	0	0	0	0	0	0	0	0	0	0	0	0	0	0	0	0	0	L	31-34+
12/10	at Browns	Р	0	0	0	0.0	0.0	0	0	0	0	0	0	0	0	0	0	0	0	0	0	0	0	0	0	0	L	27-31
12/17	Ravens	Р	0	0	0	0.0	0.0	0	0	0	0	0	0	0	0	0	0	0	0	0	0	0	0	0	0	0	L	7-23
12/24	at Buccaneers	Р	0	0	0	0.0	0.0	0	0	0	0	0	0	0	0	0	0	0	0	1	1	0	0	0	0	0	L	12-30
12/31	Panthers	Р	0	0	0	0.0	0.0	0	0	0	0	0	0	0	0	0	0	0	0	1	1	0	0	0	0	0	W	26-0
2023 TO	TALS	16-0	0	0	0	0.0	0.0	0	0	0	0	0	0	0	0	0	0	0	0	5	4	1	0	0	0	0	9-7	

<sup>+ -</sup> Overtime

# 2022 GAME-BY-GAME REGULAR-SEASON STATISTICS (JAGUARS)

			TACKLES								INTERCEPTIONS							UMB	}	ST					MIS	C		
DATE	OPPONENT	P/S	TK	S	Α	SK	YDS	TFL	YDS	QBH	NO	YDS	LG	TD	PD	FF	FR	TD	YDS	TK	S	Α	FF	FR	S	Α	W/L	SCORE
09/11	at Commanders	Р	(	0 (	0	0.0	0.0	0	0	0	0	0	0	0	0	0	0	0	0	2	2	0	0	0	0	0	L	22-28
09/18	Colts	Р	(	0 (	0	0.0	0.0	0	0	0	0	0	0	0	0	0	0	0	0	1	0	1	0	0	0	0	W	24-0
09/25	at Chargers	Р	(	0 (	0	0.0	0.0	0	0	0	0	0	0	0	0	0	0	0	0	0	0	0	0	0	0	0	W	38-10
10/02	at Eagles	Р	(	0 (	0	0.0	0.0	0	0	0	0	0	0	0	0	0	0	0	0	1	0	1	0	0	0	0	L	21-29
10/09	Texans	Р	(	0 (	0	0.0	0.0	0	0	0	0	0	0	0	0	0	0	0	0	0	0	0	0	0	0	0	L	6-13
10/16	at Colts	Р	(	0 (	0	0.0	0.0	0	0	0	0	0	0	0	0	0	0	0	0	2	0	2	0	0	0	0	L	27-34
10/23	Giants	Р	(	0 (	0	0.0	0.0	0	0	0	0	0	0	0	0	0	0	0	0	0	0	0	0	0	0	0	L	17-23
10/30	Broncos	Р	(	0 (	0	0.0	0.0	0	0	0	0	0	0	0	0	0	0	0	0	0	0	0	0	0	0	0	L	17-21
11/06	Raiders	Р	(	0 (	0	0.0	0.0	0	0	0	0	0	0	0	0	0	0	0	0	1	1	0	0	0	0	0	W	27-20
11/13	at Chiefs	Р	(	0 (	0	0.0	0.0	0	0	0	0	0	0	0	0	0	0	0	0	2	2	0	1	0	0	0	L	17-27
11/27	Ravens	Р	(	0 (	0	0.0	0.0	0	0	0	0	0	0	0	0	0	0	0	0	2	0	2	0	0	0	0	W	28-27
12/04	at Lions	Р	(	0 (	0	0.0	0.0	0	0	0	0	0	0	0	0	0	0	0	0	1	1	0	0	0	0	0	L	14-40
12/11	at Titans	Р	(	0 (	0	0.0	0.0	0	0	0	0	0	0	0	0	0	0	0	0	0	0	0	0	0	0	0	W	36-22
2022 TO	TALS	13-0	(	0	0	0.0	0.0	0	0	0	0	0	0	0	0	0	0	0	0	12	6	6	1	0	0	0	5-8	

			TACKLES							II.	INTERCEPTIONS					O. FUMB				ST				MIS				
DATE	OPPONENT	P/S	TK	S	Α	SK	YDS	TFL	YDS	QBH	NO	YDS	LG	TD	PD	FF	FR	TD	YDS	TK	S	Α	FF	FR	S	Α	W/L	SCORE
01/14	Chargers	Р	0	0	0	0.0	0.0	0	0	0	0	0	0	0	0	0	0	0	0	0	0	0	0	0	0	0	W	31-30
01/21	at Chiefs	Р	0	0	0	0.0	0.0	0	0	0	0	0	0	0	0	0	0	0	0	1	0	1	0	0	0	0	L	20-27
2022 TO	DTALS	2-0	0	0	0	0.0	0.0	0	0	0	0	0	0	0	0	0	0	0	0	1	0	1	0	0	0	0	1-1	





# D'ERNEST JOHNSON 25

**POSITION: RUNNING BACK** HT: 5-10 | WT: 208 | DOB: 2-27-1996 **COLLEGE: SOUTH FLORIDA** HOMETOWN: IMMOKALEE, FLA. ACQ: UFA (CLE) - '23 EXP: 5th YEAR



DernestJohnson2



dernestjohnson2



- Originally signed with Cleveland on 5/16/19 after going undrafted in 2018
- Signed with Jacksonville as an unrestricted free agent on 3/22/23

#### PRO

#### 2023 (Jaguars)

- 12/31 vs. CAR: Saw action at running back and on special teams

- 12/31 vs. CAR: Saw action at running back and on special teams
  12/24 at T.B.: Rushed one time for two yards and saw action on special teams
  12/17 vs. BAL: Rushed twice for five yards
  12/10 at CLE: Rushed for 12 yards on three attempts and saw action on special teams
  12/4 vs. CIN: Rushed for four yards on five attempts and recorded one reception for five yards
  11/26 at HOU: Rushed for 19 yards on seven attempts... Recorded one reception for 42 yards... Saw action on special teams
  11/19 vs. TEN: Rushed for 20 yards on seven attempts... Posted one reception for 34 yards... Saw action on special teams
  11/12 vs. S.F.: Rushed for 12 yards on three attempts... Recorded two receptions for 28 yards... Saw action on special teams
  10/29 at PIT: Rushed for eight yards on two attempts... Saw action on special teams
  10/19 at N.O.: Saw action at running back and on special teams
  10/15 vs. IND: Rushed for 19 yards on one attempt... Saw action on special teams
  10/18 at BUF: Saw action at running back and on special teams
  10/19 vs. ATL: Saw action at running back and on special teams
  9/24 vs. HOU: Ran for six yards on three attempts... Saw action on special teams

- 9/24 vs. HOU: Ran for six yards on three attempts... Saw action on special teams
- 9/17 vs. K.C.: Saw action at running back... Ran for eight yards on one attempt and caught one pass for nine yards
- 9/10 at IND: Saw action at running back and on special teams

#### 2022 (Browns)

Appeared in 15 games and rushed for 17 yards on four carries... Caught three passes for seven yards

### 2021 (Browns)

- Appeared in 17 games with two starts and rushed for 534 yards on 100 attempts and scored three touchdowns... Caught 19 passes for 137 yards Rushed for a career high 146 yards on 22 carries and scored his first NFL touchdown against the Broncos on 10/21/21
- Returned six kickoffs for 139 yards

### 2020 (Browns)

- Appeared in 16 games and rushed for 166 yards on 33 attempts... Caught three passes for 14 yards
   Returned three punts for 13 yards and 14 kickoffs for 351 yards

#### 2019 (Browns)

- Made his NFL debut in the season opener against Tennessee
   Appeared in 16 games and rushed for 21 yards on 4 carries... Caught six passes for 71 yards
- Returned two punts for nine yards and five kickoffs for 129 yards

- Appeared in 50 games and rushed for 1,796 yards on 421 carries and scored 16 touchdowns
- Caught 73 passes for 909 yards and scored 12 touchdowns Returned 28 punts for 289 yards and returned 49 kickoffs for 1,192 yards
- Finished as USF's career leader in all-purpose yards (4,186), receptions by a running back (73), and receiving yards by a running back (909)

## **PERSONAL**

- · Before being signed in 2019, spent six weeks working on a fishing boat in Key West reeling in mahi mahi
- Worked as a personal trainer in Gainesville

## REGULAR SEASON COMPARISON: RECEIVING - TENNESSEE TITANS

DATE OPF	•	W/L	GP/GS	REC	YDS.	AVG.	TD	LG	TGTS	YAC
9/8/19 CLV	vs. TEN	L	Р	2	23	11.5	0	12	2	15
12/6/20 CLV	@ TEN	W	Р	1	5	5.0	0	5	1	5
11/19/2 JAX	vs. TEN	W	Р	1	34	34.0	0	34	1	24
3										
TOTALS		2/1	3/0	4	62	15.5	0	34	4	44



			D'ERNES	T JOHNSON	I'S NFL REGL	ILAR SEASON	RUSHING	/RECEIVIN	G STATISTI	CS					
					RU:	SHING				REC	EIVING				
DATE															
2019	Browns	16	0	4	21	5.3	13	0	6	71	11.8	27	0		
2020	Browns	16	0	33	166	5.0	28	0	3	14	4.7	5	0		
2021	Browns	17	2	100	534	5.3	30	3	19	137	7.2	18	0		
2022	Browns	15	0	4	17	4.3	7	0	3	7	2.3	7	0		
2023	Jaguars	16	0	40	109	2.7	19	0	10	140	14.0	42	0		
NFL TO	TALS	80	2	181	847	4.7	30	3	41	369	9.0	42	0		

	D'ERNEST JOHNSON'S NFL POSTSEASON RUSHING/RECEIVING STATISTICS												
	RUSHING RECEIVING												
DATE	TEAM	GP	GS	TD	NO.	YDS.	AVG.	LG	TD				
2020	Browns	2	0	0	0	0.0	0	0	0	0	0.0	0	0
NFL TOTALS 2 0 0 0 0.0 0 0											0.0	0	0

	D'ERNEST JOHNSON'S NFL REGULAR SEASON RETURN STATISTICS												
			KICKOFF	RETURNS					<b>PUNT RETU</b>	RNS			
DATE	TEAM	RET.	YDS.	AVG.	LG	TD	NO.	FC	YDS.	AVG.	LG	TD	
2019	Browns	5	129	25.8	47	0	2	1	9	4.5	9	0	
2020	Browns	14	351	25.1	43	0	3	4	13	4.3	10	0	
2021	Browns	6	139	23.2	29	0	0	0	0	0.0	0	0	
2022	Browns	1	27	27.0	27	0	0	0	0	0.0	0	0	
2023	Jaguars	7	126	18.0	22	0	0	0	0	0.0	0	0	
NFL TO	TALS	33	772	23.4	47	0	5	5	22	4.4	10	0	

	D'ERNEST JOHNSON'S NFL POSTSEASON RETURN STATISTICS													
	KICKOFF RETURNS PUNT RETURNS													
DATE	TEAM	RET.	YDS.	AVG.	TD	NO.	FC	YDS.	AVG.	LG	TD			
2020	Browns	5	120	24.0	33	0	0	0	0	0.0	0	0		
NFL TO	TALS	5	120	24.0	33	0	0	0	0	0.0	0	0		

# SINGLE-GAME HIGHS: RUSHING/RECEIVING

Rush Attempts	25 vs. Cincinnati Bengals, Jan 09, 2022 22 vs. Denver Broncos, Oct 21, 2021	Kickoff Returns	5 at Pittsburgh Steelers, Jan 03, 2022 4 vs. Pittsburgh Steelers, Jan 03, 2021
Rushing Yards	146 vs. Denver Broncos, Oct 21, 2021 123 vs. Cincinnati Bengals, Jan 09, 2022	Kickoff Return Yards	113 at Pittsburgh Steelers, Jan 03, 2022 107 vs. Pittsburgh Steelers, Jan 03, 2021
Rushing Average	7.3 at Dallas Cowboys, Oct 04, 2020 6.6 vs. Denver Broncos, Oct 21, 2021	Longest Kickoff Return	47 at Cincinnati Bengals, Dec 29, 2019 43 at Jacksonville Jaguars, Nov 29, 2020
Longest Runs	30 at Green Bay Packers, Dec 25, 2021 28 vs. Indianapolis Colts, Oct 11, 2020	Fair Catches	4 at New York Jets, Dec 27, 2020 1 at Cincinnati Bengals, Dec 29, 2019
Rushing TDs	1 more at 28. 1 vs. Cincinnati Bengals, Jan 09, 2022	Punt Return Yards	13 at New York Jets, Dec 27, 2020 9 at Cincinnati Bengals, Dec 29, 2019
•	1 vs. Pittsburgh Steelers, Oct 31, 20211 more at 1.	Longest Punt Return	10 at New York Jets, Dec 27, 2020 9 at Cincinnati Bengals, Dec 29, 2019
Receptions	7 at New England Patriots, Nov 14, 2021 4 vs. Las Vegas Raiders, Dec 20, 2021	Punt Returns	2 at New York Jets, Dec 27, 2020 1 vs. Washington Football Team, Sep 27, 2020
Receiving Yards	58 at New England Patriots, Nov 14, 2021 42 at Houston Texans, Nov 26, 2023 1 more at 42.	Kickoff Return Average	2 more at 1. 31.0 at Jacksonville Jaguars, Nov 29, 2020 26.8 vs. Pittsburgh Steelers, Jan 03, 2021
Receiving Average	14.0 at New York Jets, Sep 16, 2019 8.3 at New England Patriots, Nov 14, 2021	Special Teams Tackles	2 at Cincinnati Bengals, Dec 29, 2019 1 at Minnesota Vikings, Oct 03, 2021
Longest Receptions	42 at Houston Texans, Nov 26, 2023 34 vs. Tennessee Titans, Nov 19, 2023	Most TDs	5 more at 1. 1 vs. Cincinnati Bengals, Jan 09, 2022
All-Purpose Yards	168 vs. Denver Broncos, Oct 21, 2021 157 at New England Patriots, Nov 14, 2021		1 vs. Pittsburgh Steelers, Oct 31, 20211 more at 1.

# SINGLE-GAME HIGHS - POSTSEASON: RUSHING/RECEIVING

	SINDLE-DAME LIDUS - LOS	I SEASUN: KUSHINU/ KECEIVINU	
All-Purpose Yards	83 at Pittsburgh Steelers, Jan 10, 2021 37 at Kansas City Chiefs, Jan 17, 2021	Longest Kickoff Return	33 at Pittsburgh Steelers, Jan 10, 2021 30 at Pittsburgh Steelers, Jan 10, 2021
Kickoff Returns Kickoff Return Yards	3 at Pittsburgh Steelers, Jan 10, 2021 2 at Kansas City Chiefs, Jan 17, 2021 83 at Pittsburgh Steelers, Jan 10, 2021 37 at Kansas City Chiefs, Jan 17, 2021	<b>-</b>	27.7 at Pittsburgh Steelers, Jan 10, 2021 3 at Pittsburgh Steelers, Jan 10, 2021 1 at Kansas City Chiefs, Jan 17, 2021



# 100-YARD RUSHING GAMES (2): REGULAR SEASON

DATE	TEAM	ATT.	YDS.	AVG.	LG	TD
10/21/21	BRONCOS	22	146	6.6	20	1
01/09/22	BENGALS	25	123	4.9	13	1

# 2023 GAME-BY-GAME REGULAR-SEASON STATISTICS (JAGUARS)

				RU:	SHING				REC	EIVING				
DATE	OPPONENT	P/S	NO.	YDS.	AVG.	LG	TD	NO.	YDS.	AVG.	LG	TD	W/L	SCORE
09/10	at Colts	Р	1	-4	-4.0	-4	0	0	0	0.0	0	0	W	31-21
09/17	Chiefs	Р	1	8	8.0	8	0	1	9	9.0	9	0	L	9-17
09/24	Texans	Р	3	6	2.0	3	0	2	6	3.0	6	0	L	17-37
10/01	Falcons	Р	1	-2	-2.0	-2	0	0	0	0.0	0	0	W	23-7
10/08	at Bills	Р	0	0	0.0	0	0	0	0	0.0	0	0	W	25-20
10/15	Colts	Р	1	19	19.0	19	0	0	0	0.0	0	0	W	37-20
10/19	at Saints	Р	0	0	0.0	0	0	0	0	0.0	0	0	W	31-24
10/29	at Steelers	Р	2	8	4.0	4	0	0	0	0.0	0	0	W	20-10
11/12	49ers	Р	3	12	4.0	5	0	2	28	14.0	15	0	L	3-34
11/19	Titans	Р	7	20	2.9	9	0	1	34	34.0	34	0	W	34-14
11/26	at Texans	Р	7	19	2.7	7	0	1	42	42.0	42	0	W	24-21
12/04	Bengals	Р	5	4	8.0	4	0	1	5	5.0	5	0	L	31-34+
12/10	at Browns	Р	3	12	4.0	6	0	2	16	8.0	10	0	L	27-31
12/17	Ravens	Р	2	5	2.5	4	0	0	0	0.0	0	0	L	7-23
12/24	at Buccaneers	Р	1	2	2.0	2	0	0	0	0.0	0	0	L	12-30
12/31	Panthers	P	3	0	0.0	1	0	0	0	0.0	0	0	W	26-0
2023 TO	OTALS	16-0	40	109	2.7	19	0	10	140	14.0	42	0	9-7	

<sup>+ -</sup> Overtime

# 2022 GAME-BY-GAME REGULAR-SEASON STATISTICS (BROWNS)

				RU:	SHING				REC	EIVING				
DATE	OPPONENT	P/S	NO.	YDS.	AVG.	LG	TD	NO.	YDS.	AVG.	LG	TD	W/L	SCORE
09/11	at Panthers					10	N INACTIV	E LIST					W	26-24
09/18	Jets					10	N INACTIV	E LIST					L	30-31
09/22	Steelers	P	0	0	0.0	0	0	0	0	0.0	0	0	W	29-17
10/02	at Falcons	Р	0	0	0.0	0	0	0	0	0.0	0	0	L	20-23
10/09	Chargers	Р	0	0	0.0	0	0	0	0	0.0	0	0	L	28-30
10/16	Patriots	Р	0	0	0.0	0	0	2	9	4.5	7	0	L	15-38
10/23	at Ravens	Р	0	0	0.0	0	0	0	0	0.0	0	0	L	20-23
10/31	Bengals	Р	4	17	4.3	7	0	0	0	0.0	0	0	W	32-13
11/13	at Dolphins	Р	0	0	0.0	0	0	1	-2	-2.0	-2	0	L	17-39
11/20	at Bills	Р	0	0	0.0	0	0	0	0	0.0	0	0	L	23-31
11/27	Buccaneers	Р	0	0	0.0	0	0	0	0	0.0	0	0	W	23-17+
12/04	at Texans	P	0	0	0.0	0	0	0	0	0.0	0	0	W	27-14
12/11	at Bengals	Р	0	0	0.0	0	0	0	0	0.0	0	0	L	10-23
12/17	Ravens	P	0	0	0.0	0	0	0	0	0.0	0	0	W	13-3
12/24	Saints	Р	0	0	0.0	0	0	0	0	0.0	0	0	L	10-17
01/01	at	P	0	0	0.0	0	0	0	0	0.0	0	0	W	24-10
	Commanders													
01/08	at Steelers	Р	0	0	0.0	0	0	0	0	0.0	0	0	L	14-28
2022 TO	OTALS	15-0	4	17	4.3	7	0	3	7	2.3	7	0	7-10	

<sup>+ -</sup> Overtime





# TIM JONES 15

**POSITION: WIDE RECEIVER** HT: 6-1 WT: 200 DOB: 5-15-1998 **COLLEGE: SOUTHERN MISSISSIPPI** HOMETOWN: BILOXI, MISS.

ACQ: FA-'21 EXP: 2nd YEAR



@Timnjones5



@timnjones



Originally signed with Jacksonville as an undrafted free agent on 5/1/2021

#### 2023 (Jaguars)

- 12/31 vs. CAR: Saw action at wide receiver and on special teams
- 12/24 at T.B.: Recorded three receptions for 32 yards and saw action on special teams
- 12/17 vs. BAL: Saw action at wide receiver and on special teams 12/10 at CLE: Saw action at wide receiver and on special teams
- 12/4 vs. CIN: Saw action at wide receiver and on special teams
- 11/26 at HOU: Saw action at wide receiver and on special teams
- 11/19 vs. TEN: Saw action at wide receiver and on special teams

- 11/12 vs. S.F.: Posted two receptions for 17 yards and saw action on special teams
  10/29 at PIT: Saw action at wide receiver and on special teams
  10/19 at N.O.: Recorded two receptions for 17 yards, one of which was on a fake punt... Saw action on special teams
  10/15 vs. IND: Saw action at wide receiver and on special teams
- 10/8 at BUF: Saw action at wide receiver and on special teams
- 10/1 vs. ATL: Started at wide receiver and saw action on special teams
- 9/24 vs. HOU: Posted two receptions for 11 yards... Saw action on special teams
- 9/17 vs. K.C.: Recorded a fumble recovery for the first time in his career on special teams
- 9/10 at IND: Saw action at wide receiver and on special teams

#### 2022 (Jaguars)

- Saw action in 17 regular season games with one start and both postseason games... In the regular season he recorded three receptions for 30 yards and three special teams tackles (one solo)... In the postseason he recorded one special teams tackle
   10/16 at IND: Saw action at wide receiver and on special teams... Caught one pass for 20 yards
- 10/2 at PHI: Made his first career NFL start at wide receiver and saw action on special teams

#### 2021 (Jaguars)

Spent season on the practice squad

- At Southern Mississippi, played in six games during his senior campaign... Caught 30 passes for 480 yards and a career-best four touchdown receptions during the season... Finished his four-year career fourth in receptions at the school (150) Started in all 13 games his junior year and was voted Second Team All-Conference USA... Led the team in receptions (73) and second in receiving yards (902)

- Second-team Class 6A All-State selection by the Mississippi Association of Coaches at wide receiver
   Selected first-team 4-6A All-Region
- Finished prep career with 209 catches for 3,524 yards and 29 touchdowns
- Jones is an avid fisherman

	TIM JONES' NFL REGULAR SEASON RUSHING/RECEIVING STATISTICS													
	RECEIVING RUSHING													
DATE	TEAM	GP	GS	NO.	YDS.	AVG.	LG	TD	NO.	YDS.	AVG.	LG	TD	
2021	Jaguars	0	0	0	0	0.0	0	0	0	0	0.0	0	0	
2022	Jaguars	17	1	3	30	10.0	20	0	0	0	0.0	0	0	
2023	Jaguars	16	1	10	76	7.6	15	0	0	0	0.0	0	0	
NFL TO	TALS	33	2	13	106	8.2	20	0	0	0	0.0	0	0	

	TIM JONES' NFL POSTSEASON RUSHING/RECEIVING STATISTICS													
	RECEIVING RUSHING													
DATE TEAM GP GS NO. YDS. AVG. LG TO									NO.	YDS.	AVG.	LG	TD	
2022	Jaguars	2	0	0	0	0.0	0	0	0	0	0.0	0	0	
NFL TO	NFL TOTALS 2 0 0 0 0.0 0								0	0	0.0	0	0	



# SINGLE-GAME HIGHS: RECEIVING

**Receptions** 3 at Tampa Bay Buccaneers, Dec 24, 2023

2 vs. San Francisco 49ers, Nov 12, 2023

...2 more at 2.

**Receiving Yards** 32 at Tampa Bay Buccaneers, Dec 24, 2023

20 at Indianapolis Colts, Oct 16, 2022

Receiving Average 10.7 at Tampa Bay Buccaneers, Dec 24, 2023

Longest Receptions

20 at Indianapolis Colts, Oct 16, 2022

All-Purpose Yards 32 at Tampa Bay Bu

15 at Tampa Bay Buccaneers, Dec 24, 2023 32 at Tampa Bay Buccaneers, Dec 24, 2023

20 at Indianapolis Colts, Oct 16, 2022

## 2023 GAME-BY-GAME REGULAR-SEASON STATISTICS (JAGUARS)

				REC	EIVING				RUS	SHING				
DATE	OPPONENT	P/S	NO.	YDS.	AVG.	LG	TD	NO.	YDS.	AVG.	LG	TD	W/L	SCORE
09/10	at Colts	Р	0	0	0.0	0	0	0	0	0.0	0	0	W	31-21
09/17	Chiefs	Р	0	0	0.0	0	0	0	0	0.0	0	0	L	9-17
09/24	Texans	Р	2	11	5.5	6	0	0	0	0.0	0	0	L	17-37
10/01	Falcons	S	1	-1	-1.0	-1	0	0	0	0.0	0	0	W	23-7
10/08	at Bills	Р	0	0	0.0	0	0	0	0	0.0	0	0	W	25-20
10/15	Colts	Р	0	0	0.0	0	0	0	0	0.0	0	0	W	37-20
10/19	at Saints	Р	2	17	8.5	13	0	0	0	0.0	0	0	W	31-24
10/29	at Steelers	Р	0	0	0.0	0	0	0	0	0.0	0	0	W	20-10
11/12	49ers	Р	2	17	8.5	12	0	0	0	0.0	0	0	L	3-34
11/19	Titans	Р	0	0	0.0	0	0	0	0	0.0	0	0	W	34-14
11/26	at Texans	Р	0	0	0.0	0	0	0	0	0.0	0	0	W	24-21
12/04	Bengals	Р	0	0	0.0	0	0	0	0	0.0	0	0	L	31-34+
12/10	at Browns	Р	0	0	0.0	0	0	0	0	0.0	0	0	L	27-31
12/17	Ravens	Р	0	0	0.0	0	0	0	0	0.0	0	0	L	7-23
12/24	at Buccaneers	Р	3	32	10.7	15	0	0	0	0.0	0	0	L	12-30
12/31	Panthers	Р	0	0	0.0	0	0	0	0	0.0	0	0	W	26-0
2023 TO	DTALS	16-1	10	76	7.6	15	0	0	0	0.0	0	0	9-7	

<sup>+ -</sup> Overtime

## 2022 GAME-BY-GAME REGULAR-SEASON STATISTICS (JAGUARS)

				REC	EIVING				RUS	HING				
DATE	OPPONENT	P/S	NO.	YDS.	AVG.	LG	TD	NO.	YDS.	AVG.	LG	TD	W/L	SCORE
09/11	at Commanders	Р	0	0	0.0	0	0	0	0	0.0	0	0	L	22-28
09/18	Colts	Р	0	0	0.0	0	0	0	0	0.0	0	0	W	24-0
09/25	at Chargers	Р	0	0	0.0	0	0	0	0	0.0	0	0	W	38-10
10/02	at Eagles	S	0	0	0.0	0	0	0	0	0.0	0	0	L	21-29
10/09	Texans	Р	0	0	0.0	0	0	0	0	0.0	0	0	L	6-13
10/16	at Colts	Р	1	20	20.0	20	0	0	0	0.0	0	0	L	27-34
10/23	Giants	Р	1	7	7.0	7	0	0	0	0.0	0	0	L	17-23
10/30	Broncos	Р	0	0	0.0	0	0	0	0	0.0	0	0	L	17-21
11/06	Raiders	Р	0	0	0.0	0	0	0	0	0.0	0	0	W	27-20
11/13	at Chiefs	Р	0	0	0.0	0	0	0	0	0.0	0	0	L	17-27
11/27	Ravens	Р	0	0	0.0	0	0	0	0	0.0	0	0	W	28-27
12/04	at Lions	Р	1	3	3.0	3	0	0	0	0.0	0	0	L	14-40
12/11	at Titans	Р	0	0	0.0	0	0	0	0	0.0	0	0	W	36-22
12/18	Cowboys	Р	0	0	0.0	0	0	0	0	0.0	0	0	W	40-34+
12/22	at Jets	Р	0	0	0.0	0	0	0	0	0.0	0	0	W	19-3
01/01	at Texans	Р	0	0	0.0	0	0	0	0	0.0	0	0	W	31-3
01/07	Titans	Р	0	0	0.0	0	0	0	0	0.0	0	0	W	20-16
2022 TO	OTALS	17-1	3	30	10.0	20	0	0	0	0.0	0	0	9-8	

<sup>+ -</sup> Overtime

						RU	SHING							
DATE	ATE OPPONENT P/S NO. YDS. AVG. LG TD								YDS.	AVG.	LG	TD	W/L	SCORE
01/14	Chargers	Р	0	0	0.0	0	0	0	0	0.0	0	0	W	31-30
01/21	at Chiefs	Р	0	0	0.0	0	0	0	0	0.0	0	0	L	20-27
2022 TO	PIATO	2-0	n	n	0.0	n	n	n	n	0.0	n	n	1_1	





# ZAY JONES 7

**POSITION: WIDE RECEIVER** HT: 6-2 WT: 200 DOB: 3-30-1995 **COLLEGE: EAST CAROLINA HOMETOWN: AUSTIN, TEXAS** ACQ: UFA (L.V.)-'22 EXP: 7th YEAR



@zayjones11



@zay



- Originally drafted by Buffalo in the second round (37th overall) in the 2017 draft
  Acquired via trade by Las Vegas from Buffalo on 3/19/19
  Signed by Jacksonville as an unrestricted free agent on 3/16/22

## 2023 (Jaguars)

- 12/31 vs. CAR: Inactive (hamstring)
  12/24 at T.B.: Inactive (hamstring)
  12/17 vs. BAL: Started at wide receiver and posted five receptions for 59 yards
  12/10 at CLE: Started at wide receiver and recorded five receptions for 29 yards
  12/10 at CLE: Started at wide receiver and recorded five receptions for 29 yards
- 12/4 vs. CIN: Started at wide receiver and recorded five receptions for 78 yards
- 11/26 at HOU: Started at wide receiver and posted one reception for 10 yards... Played his 100th-career game
- 11/19 vs. TEN: Recorded four receptions for 20 yards

- 11/12 vs. IEN: Recorded four receptions for 20 yards
  11/12 vs. S.F.: Inactive (knee)
  10/29 at PIT: Inactive (knee)
  10/19 at N.O.: Inactive (knee)
  10/15 vs. IND: Inactive (knee)
  10/8 at BUF: Recorded three receptions for 23 yards and a touchdown... Left the game with a knee injury
  10/1 vs. ATL: Inactive (knee)
- 9/24 vs. HOU: Inactive (knee)
- 9/17 vs. K.C.: Started at wide receiver
   9/10 at IND: Started at wide receiver and posted five receptions for 55 yards including an 18-yard touchdown

#### 2022 (Jaguars)

- Saw action in 16 regular season games with 15 starts and started both postseason games... In the regular season he recorded careerhigh's in receptions (82), receiving yards (823), had the Jaguars longest receiving play (59 yards), and recorded five receiving touchdowns... In the postseason he recorded 13 receptions for 157 yards and one touchdown
  1/14 vs. LAC: Started at wide receiver and caught eight passes for 74 yards and one touchdown
  12/18 vs. DAL: Started at wide receiver and caught six passes for 109 yards and a career-high three touchdowns, marking the third multitouchdown game of his career... Jones' 59-yard touchdown reception was the longest of his career... Jones joined Marcedes Lewis (2017), Allen Robinson (2015) and Jimmy Smith (2000) as the only players in franchise history with three receiving TDs in a single game
  12/11 at TEN: Started at wide receiver and caught eight passes for 77 yards and one touchdown
  11/27 vs. BAL: Started at wide receiver and set career highs in receptions (11) and receiving yards (145)... Caught the game-winning two-noist conversion
- point conversion

# 2021 (Raiders)

- Appeared in all 17 games and made nine starts, compiling 47 receptions for 546 yards and one TD...Finished third on the team in receptions (47) and fourth in receiving yards (546)
- 1/15/22 at CIN: In wild card game against Cincinnati started and recorded five receptions for 61 yards with one TD
- 1/2/22 at IND: Set career highs in receptions (eight) and receiving yards (120)...Marked his first career 100-yard receiving game

#### 2020 (Raiders)

• Appeared in all 16 games for the second time in his career with two starts...Recorded 14 receptions for 154 yards with one TD in his second season with the Raiders

#### 2019 (Bills/Raiders)

- Appeared in 15 games with nine starts between Buffalo and Oakland
- Recorded 20 catches for 147 yards after joining the Silver and Black prior to Week 7
   Ended the season with 27 receptions for 216 yards

#### 2018 (Bills)

- Appeared in 16 games for the first time in his career, making 15 starts and logged a career-high 56 receptions for 652 yards and seven TDs. His seven TDs were tied for the second-most in the NFL by a second-year wide receiver in 2018
   Logged five TDs in December, the second-most by a player in December in franchise history...His five TD receptions over the last five games were tied for the most in the NFL with WR Julio Jones

Appeared in 15 contests as a rookie, making 10 starts and compiled 27 receptions for 316 yards (11.7 avg.) and two TDs

- Played four seasons at East Carolina and appeared in 50 games with 41 starts over his four years (2013-16) with the program Owns FBS, American Athletic Conference and ECU career (399) and single-season (158) standards in receptions... Fred Biletnikoff Award, William V. Campbell Trophy and Senior CLASS Award Finalist in 2016



- Stands 13th on the all-time NCAA (FBS) receiving yards list with 4,279 yards... Became 19th player in FBS history with 4,000-plus receiving
- yards

   Was named first team All-American in 2016 at East Carolina after he led all NCAA FBS receivers with 158 receptions and 1,746 yards.

   Set a NCAA FBS record with 399 receptions during his collegiate career (2013-16)

Attended the 2023 DUUUVAL Draft Party at Daily's Place as a player panelist
A first-team All-District (15-5A) selection at wide receiver and kick returner in 2012 at Stephen F. Austin (Texas) High School
Father is Robert Jones, who played 10 seasons in the NFL for the Cowboys, Rams, Dolphins and Washington... He was drafted in the first round of the 1992 NFL Draft and won three super bowls with the Cowboys
His brother Cayleb Jones also played in the NFL for the Philadelphia Eagles and Minnesota Vikings

	ZAY JONES' NFL REGULAR SEASON RUSHING/RECEIVING STATISTICS													
					RU:	SHING								
DATE	TEAM	GP	GS	NO.	YDS.	AVG.	LG	TD	NO.	YDS.	AVG.	LG	TD	
2017	Bills	15	10	27	316	11.7	33	2	0	0	0.0	0	0	
2018	Bills	16	15	56	652	11.6	57	7	1	0	0.0	0	0	
2019	Bills	5	2	0	0	0.0	0	0						
					Went fro	om <b>Buffalo</b> to	Oakland.							
2019	Raiders	10	7	20	147	7.4	16	0	1	3	3.0	3	0	
2019	TOTAL	15	9	27	216	8.0	23	0	1	3	3.0	3	0	
2020	Raiders	16	2	14	154	11.0	37	1	0	0	0.0	0	0	
2021	Raiders	17	9	47	546	11.6	43	1	2	3	1.5	4	0	
2022	Jaguars	16	15	82	823	10.0	59t	5	4	18	4.5	14	0	
2023	Jaguars	8	6	28	274	9.8	36	2	0	0	0.0	0	0	
NFL TO	TALS	103	66	281	2,981	10.6	59T	18	8	24	3.0	14	0	

	ZAY JUNES' NFL POSTSEASON RUSHING/RECEIVING STATISTICS													
	RECEIVING RUSHING													
DATE	TEAM	GP	GS	TD	NO.	YDS.	AVG.	LG	TD					
2017	Bills	1	0	0	0	0	0.0	0	0					
2021	Raiders	1	1	5	61	12.2	17	1	0	0	0.0	0	0	
2022	Jaguars	12.1	39t	1	0	0	0.0	0	0					
NFL TOTALS 4 3 20 238 11.9 39T 2 0 0 0.0 0										0				

## SINGLE-GAME HIGHS: RUSHING/RECEIVING

Rush Attempts	1 at Indianapolis Colts, Jan 02, 2022 1 at Dallas Cowboys, Nov 25, 2021	Longest Receptions	59t vs. Dallas Cowboys, Dec 18, 2022 57 vs. Los Angeles Chargers, Sep 16, 2018
	2 more at 1.	Receiving TDs	3 vs. Dallas Cowboys, Dec 18, 2022
Rushing Yards	14 vs. New York Giants, Oct 23, 2022		2 vs. Miami Dolphins, Dec 30, 2018
	7 vs. Denver Broncos, Oct 30, 2022		1 more at 2.
Longest Runs	14 vs. New York Giants, Oct 23, 2022	All-Purpose Yards	145 vs. Baltimore Ravens, Nov 27, 2022
	7 vs. Denver Broncos, Oct 30, 2022		119 at Indianapolis Colts, Jan 02, 2022
Receptions	11 vs. Baltimore Ravens, Nov 27, 2022	Special Teams Tackles	1 vs. Cincinnati Bengals, Nov 21, 2021
	10 at Los Angeles Chargers, Sep 25, 2022		1 vs. Miami Dolphins, Sep 26, 2021
Receiving Yards	145 vs. Baltimore Ravens, Nov 27, 2022	Most TDs	3 vs. Dallas Cowboys, Dec 18, 2022
•	120 at Indianapolis Colts, Jan 02, 2022		2 vs. Miami Dolphins, Dec 30, 2018
Receiving Average	18.2 vs. Dallas Cowboys, Dec 18, 2022		1 more at 2.
	17.0 at Los Angeles Chargers, Nov 19, 2017	Miscellaneous Tackles	1 at Indianapolis Colts, Jan 02, 2022 1 vs. Kansas City Chiefs, Nov 14, 2021 4 more at 1.

## SINGLE-GAME HIGHS - POSTSEASON- RECEIVING

	SHOLL DAML HIGHS	I UUTULAUUN. KLULIVINU	
Receptions	8 vs. Los Angeles Chargers, Jan 14, 2023	Receiving TDs	1 vs. Los Angeles Chargers, Jan 14, 2023
	5 at Kansas City Chiefs, Jan 21, 2023		1 at Cincinnati Bengals, Jan 15, 2022
	1 more at 5.	All-Purpose Yards	83 at Kansas City Chiefs, Jan 21, 2023
Receiving Yards	83 at Kansas City Chiefs, Jan 21, 2023		74 vs. Los Angeles Chargers, Jan 14, 2023
•	74 vs. Los Angeles Chargers, Jan 14, 2023	Most TDs	1 vs. Los Angeles Chargers, Jan 14, 2023
Receiving Average	16.6 at Kansas City Chiefs, Jan 21, 2023		1 at Cincinnati Bengals, Jan 15, 2022
	12.2 at Cincinnati Bengals, Jan 15, 2022	Miscellaneous Tackles	1 at Cincinnati Bengals, Jan 15, 2022
Longest Receptions	39t vs. Los Angeles Chargers, Jan 14, 2023		

## 100-YARD RECEIVING GAMES (3): REGULAR SEASON

DATE	TEAM	NO.	YDS.	AVG.	LG	TD
01/02/22	at Colts	8	120	15.0	42	0
11/27/22	RAVENS	11	145	13.2	29	0
12/18/22	COWBOYS	6	109	18.2	59t	3



37 at Kansas City Chiefs, Jan 21, 2023

				REC	EIVING				RUS	SHING						
DATE	OPPONENT	P/S	NO.	YDS.	AVG.	LG	TD	NO.	YDS.	AVG.	LG	TD	W/L	SCORE		
09/10	at Colts	S	5	55	11.0	18t	1	0	0	0.0	0	0	W	31-21		
09/17	Chiefs	S	0	0	0.0	0	0	0	0	0.0	0	0	L	9-17		
09/24	Texans					ON	INACTIVI	E LIST					L	17-37		
10/01	Falcons					ON	INACTIVI	E LIST					W	23-7		
10/08	at Bills	P	3	23	7.7	10	1	0	0	0.0	0	0	W	25-20		
10/15	Colts					ON	INACTIVI	E LIST					W	37-20		
10/19	at Saints			INACTIVE W 31-24												
10/29	at Steelers			ON INACTIVE LIST W 20-10												
11/12	49ers					ON	INACTIVI	E LIST					L	3-34		
11/19	Titans	Р	4	20	5.0	8	0	0	0	0.0	0	0	W	34-14		
11/26	at Texans	S	1	10	10.0	10	0	0	0	0.0	0	0	W	24-21		
12/04	Bengals	S	5	78	15.6	24	0	0	0	0.0	0	0	L	31-34+		
12/10	at Browns	S	5	29	5.8	12	0	0	0	0.0	0	0	L	27-31		
12/17	Ravens	S	5	59	11.8	36	0	0	0	0.0	0	0	L	7-23		
12/24	at Buccaneers					ON	INACTIVI	E LIST					L	12-30		
12/31	Panthers		ON INACTIVE LIST W 26-0													
2023 TO	DTALS	8-6	28	274	9.8	36	2	0	0	0.0	0	0	9-7			

<sup>+ -</sup> Overtime

# 2022 GAME-BY-GAME REGULAR-SEASON STATISTICS (JAGUARS)

	RECEIVING RUSHING													
DATE	OPPONENT	P/S	NO.	YDS.	AVG.	LG	TD	NO.	YDS.	AVG.	LG	TD	W/L	SCORE
09/11	at Commanders	S	6	65	10.8	18	0	0	0	0.0	0	0	L	22-28
09/18	Colts	Р	3	23	7.7	10	0	0	0	0.0	0	0	W	24-0
09/25	at Chargers	S	10	85	8.5	16	1	1	0	0.0	0	0	W	38-10
10/02	at Eagles						INACTIV	Έ					L	21-29
10/09	Texans	S	3	12	4.0	7	0	0	0	0.0	0	0	L	6-13
10/16	at Colts	S	5	42	8.4	18	0	0	0	0.0	0	0	L	27-34
10/23	Giants	S	4	54	13.5	20	0	1	14	14.0	14	0	L	17-23
10/30	Broncos	S	3	28	9.3	17	0	1	7	7.0	7	0	L	17-21
11/06	Raiders	S	5	40	8.0	22	0	0	0	0.0	0	0	W	27-20
11/13	at Chiefs	S	8	68	8.5	14	0	0	0	0.0	0	0	L	17-27
11/27	Ravens	S	11	145	13.2	29	0	0	0	0.0	0	0	W	28-27
12/04	at Lions	S	2	16	8.0	10	0	0	0	0.0	0	0	L	14-40
12/11	at Titans	S	8	77	9.6	20t	1	0	0	0.0	0	0	W	36-22
12/18	Cowboys	S	6	109	18.2	59t	3	0	0	0.0	0	0	W	40-34+
12/22	at Jets	S	1	14	14.0	14	0	1	-3	-3.0	-3	0	W	19-3
01/01	at Texans	S	3	24	8.0	11	0	0	0	0.0	0	0	W	31-3
01/07	Titans	S	4	21	5.3	8	0	0	0	0.0	0	0	W	20-16
2022 TO	OTALS	16-15	82	823	10.0	59T	5	4	18	4.5	14	0	9-8	

<sup>+ -</sup> Overtime

					RUS	SHING							
DATE	OPPONENT	P/S	NO.	YDS.	AVG.	LG	TD	NO.	YDS.	AVG.	LG	TD W/L	SCORE
01/14	Chargers	S	8	74	9.3	39t	1	0	0	0.0	0	0 W	31-30
01/21	at Chiefs	S	5	83	16.6	37	0	0	0	0.0	0	0 L	20-27
2022 TO	2-2 TOTALS 2-2		13	157	12.1	39T	1	0	0	0.0	0	0 1-1	



# **GREGORY JUNIOR** 34

**POSITION: CORNERBACK** HT: 6-0 WT: 190 DOB: 6-21-1999 **COLLEGE: OUACHITA BAPTIST** HOMETOWN: CROSSETT, ARK.

ACQ: D6-'22 EXP: 2nd YEAR





## **KEY TRANSACTIONS**

• Originally drafted by Jacksonville in the sixth round (197th overall) in the 2022 draft

### 2023 (Jaguars)

- 12/31 vs. CAR: Saw action on special teams
- 12/24 at T.B.: Inactive
- 12/17 vs. BAL: Saw action on special teams
  12/10 at CLE: Posted three total tackles (one solo) and saw action on special teams
- 12/4 vs. CIN: Recorded six total tackles (five solo), two tackles for loss and one pass defensed... Saw action on special teams
- 11/26 at HOU: Saw action on special teams
- 11/19 vs. TEN: Saw action at cornerback and on special teams
- 11/12 vs. S.F.: Recorded two total tackles (one solo) and saw action on special teams after missing seven games due to injury
- 9/10 at IND: Saw action at cornerback and on special teams

### 2022 (Jaguars)

- Saw action in one regular season game and posted six tackles (four solo)
  1/1 at HOU: Appeared in his first career game and recorded six tackles (four solo)

- Appeared in 11 games in 2021 and totaled 46 tackles (33 solo) and seven passes defensed
  In 2019, played in nine games and had 26 tackles and one pass defensed
  In his sophomore season, saw action in 13 games and recorded 42 tackles (26 solo), five passes defensed and one INT
  In 2017, played in 10 games and recorded 14 tackles (13 solo) and three passes defensed

- Became the first ever draft pick in the history of Ouachita Baptist University
   Graduated with a degree in kinesiology and pre-professional studies
   Favorite athlete growing up was LeBron James

#### REGULAR SEASON COMPARISON: DEFENSIVE - TENNESSEE TITANS

	TACKLES														
DATE OPP	W/L	GP/GS	TOT	S0L0	ASST	SACK	YDS.	INT	TFL	PD	QBH	TD	FF	FR	
11/19/2 JAX vs. TEN	W	Р	0	0	0	0.0	0.0	0	0	0	0	0	0	0	
TOTALS	1/0	1/0	0	0	0	0.0	0.0	0	0	0	0	0	0	0	

				GR	EGOK	Y J	UNIOI	R'S NF	L REC	GULAR	SEASO	ON D	EFENS	VE S	TAT	STIC	S										
	TACKLES INTERCEPTIONS O. FUMB TEAM GP GS TK S A TFL YDS SK YDS QBH NO YDS LG TD PD FF FR TD YDS T																	ST			MIS	C					
DATE	TEAM	GP	GS	TK	S	Α	TFL	YDS	SK	YDS	QBH	ИО	YDS	LG	TD	PD	FF	FR	TD	YDS	TK	S	Α	FF	FR	S	Α
2022	Jaguars	1	0	6	4	2	0	0	0.0	0.0	0	0	0	0	0	0	0	0	0	0	0	0	0	0	0	0	0
2023	Jaguars	8	0	11	7	4	2	0	0.0	0.0	0	0	0	0	0	1	0	0	0	0	0	0	0	0	0	0	0
NFL TO	TALS	9	0	17	11	6	2	0	0.0	0.0	0	0	0	0	0	1	0	0	0	0	0	0	0	0	0	0	0

### SINGLE-GAME HIGHS: DEFENSIVE

**Total Tackles** 6 vs. Cincinnati Bengals, Dec 04, 2023 **Passes Defensed** 1 vs. Cincinnati Bengals, Dec 04, 2023 6 at Houston Texans, Jan 01, 2023 Tackles For Loss 2 vs. Cincinnati Bengals, Dec 04, 2023

Solo Tackles 5 vs. Cincinnati Bengals, Dec 04, 2023 4 at Houston Texans, Jan 01, 2023



						T	ACKL	ES			IN	ITERC	EPTI	ONS		(	). Fl	JMB				ST			MIS	С		
DATE	OPPONENT	P/S	TK	S	Α	SK	YDS	TFL	YDS	QBH	ИО	YDS	LG	TD F	D	FF	FR	TD '	YDS	TK	S	Α	FF	FR	S	Α	W/L	SCORE
09/10	at Colts	Р	0	0	0	0.0	0.0	0	0	0	0	0	0	0	0	0	0	0	0	0	0	0	0	0	0	0	W	31-21
09/17	Chiefs											INJUF	RED	RESEF	RVE	Ē											L	9-17
09/24	Texans											INJUF	RED	RESEF	RVE												L	17-37
10/01	Falcons											INJUF	RED	RESEF	RVE												W	23-7
10/08	at Bills											INJUF	RED	RESEF	RVE	Ξ											W	25-20
10/15	Colts											INJUF	RED	RESEF	RVE												W	37-20
10/19	at Saints											INJUF	RED	RESEF	RVE	Ξ											W	31-24
10/29	at Steelers								INJ	URED	RES	ERVE -	- DES	SIGNA	TEI	D F0	r re	TUR	RN								W	20-10
11/12	49ers	Р	2	1	1	0.0	0.0	0	0	0	0	0	0	0	0	0	0	0	0	0	0	0	0	0	0	0	L	3-34
11/19	Titans	Р	0	0	0	0.0	0.0	0	0	0	0	0	0	0	0	0	0	0	0	0	0	0	0	0	0	0	W	34-14
11/26	at Texans	Р	0	0	0	0.0	0.0	0	0	0	0	0	0	0	0	0	0	0	0	0	0	0	0	0	0	0	W	24-21
12/04	Bengals	Р	6	5	1	0.0	0.0	2	0	0	0	0	0	0	1	0	0	0	0	0	0	0	0	0	0	0	L	31-34+
12/10	at Browns	Р	3	1	2	0.0	0.0	0	0	0	0	0	0	0	0	0	0	0	0	0	0	0	0	0	0	0	L	27-31
12/17	Ravens	Р	0	0	0	0.0	0.0	0	0	0	0	0	0	0	0	0	0	0	0	0	0	0	0	0	0	0	L	7-23
12/24	at Buccaneers											ON IN	<b>IACT</b>	IVE L	IST												L	12-30
12/31	Panthers	Р	0	0	0	0.0	0.0	0	0	0	0	0	0	0	0	0	0	0	0	0	0	0	0	0	0	0	W	26-0
2023 TO	TALS	8-0	11	7	4	0.0	0.0	2	0	0	0	0	0	0	1	0	0	0	0	0	0	0	0	0	0	0	9-7	

<sup>+ -</sup> Overtime

# 2022 GAME-BY-GAME REGULAR-SEASON STATISTICS (JAGUARS)

						T	ACKL	.ES				INT	ERC	EPTI(	INS		(	). Fl	JMB				ST			MIS	C		
DATE	OPPONENT	P/S	Tŀ	<b>(</b>	5 A	SK	YDS	TFL	YDS	QBH	l N	0 Y	YDS	LG '	TD P	D	FF	FR	TD	YDS	TK	S	Α	FF	FR	S	Α	W/L	SCORE
09/11	at											F	PRAC	CTICE	SQU	ΑD												L	22-28
	Commanders																												
09/18	Colts													CTICE														W	24-0
09/25	at Chargers											F	PRAC	CTICE	SQU	ΑD												W	38-10
10/02	at Eagles											F	PRAC	CTICE	SQU	ΑD												L	21-29
10/09	Texans											F	PRAC	CTICE	SQU	ΑD												L	6-13
10/16	at Colts											F	PRAC	CTICE	SQU	ΑD												L	27-34
10/23	Giants											F	PRAC	CTICE	SQU	ΑD												L	17-23
10/30	Broncos											F	PRAC	CTICE	SQU	ΑD												L	17-21
11/06	Raiders											F	PRAC	CTICE	SQU	ΑD												W	27-20
11/13	at Chiefs											F	PRAC	CTICE	SQU	ΑD												L	17-27
11/27	Ravens											F	PRAC	CTICE	SQU	ΑD												W	28-27
12/04	at Lions											F	PRAC	CTICE	SQU	ΑD												L	14-40
12/11	at Titans											F	PRAC	CTICE	SQU	ΑD												W	36-22
12/18	Cowboys											F	PRAC	CTICE	SQU	ΑD												W	40-34+
12/22	at Jets												- 1	NACT	IVE													W	19-3
01/01	at Texans	Р	(	6 1	4 2	0.0	0.0	0	0	(	וכ	0	0	0	0	0	0	0	0	0	(	0 (	0	0	0	0	0	W	31-3
01/07	Titans												- 1	NACT	IVE						,							W	20-16
2022 TO	OTALS	1-0	(	6 4	. 2	0.0	0.0	0	0	(	)	0	0	0	0	0	0	0	0	0	C	0	0	0	0	0	0	9-8	

<sup>+ -</sup> Overtime



# TYLER LACY 93

**POSITION: DEFENSIVE LINEMAN** HT: 6-4 WT: 279 DOB: 11-10-1999 **COLLEGE: OKLAHOMA STATE HOMETOWN: SACHSE, TEXAS** ACQ: D4-'23



tylerlacy85



tylerlacy85



• Originally drafted by Jacksonville in the fourth round (130th overall) of the 2023 Draft

### 2023 (Jaguars)

• 12/31 vs. CAR: Assisted on one tackle and saw action on special teams

EXP: R

- 12/14 at T.B.: Recorded two solo tackles and one tackle for loss... Saw action on special teams
  12/17 vs. BAL: Assisted on one tackle and saw action on special teams
  12/10 at CLE: Recorded one guarterback hit and one pass defensed... Saw action on special teams
- 12/4 vs. CIN: Saw action on the defensive line and on special teams
- 11/26 at HOU: Saw action on the defensive line
- 11/19 vs. TEN: Recorded two total tackles (one solo)
- 11/12 vs. S.F.: Assisted on three tackles and recorded one guarterback hit
- 10/29 at PIT: Inactive
- 10/19 at N.O.: Recorded one solo tackle on defense 10/15 vs. IND: Saw action on defensive line
- 10/8 at BUF: Recorded one tackle on the defensive line
- 10/1 vs. ATL: Saw action on defensive line
- 9/24 vs. HOU: Saw action on defensive line
- 9/17 vs. K.C.: Saw action on defensive line and assisted on one tackle in his NFL debut
- 9/10 at IND: Inactive (Hip)

# COLLEGE

- Started 44 career games and recorded 113 career tackles (59 solo), 11.5 sacks and three forced fumbles
  Was a three-time All-Big 12 Honorable Mention
  Participated in the 2023 Reese's Senior Bowl

· Majored in Sports Management

## REGULAR SEASON COMPARISON: DEFENSIVE - TENNESSEE TITANS

			1	ACKLES									MISC	
DATE OPP	W/L	GP/GS	TOT	S0L0	ASST	SACK	YDS.	INT	TFL	PD	QBH	TD	FF	FR
11/19/2 JAX vs. TEN 3	W	Р	2	1	1	0.0	0.0	0	0	0	0	0	0	0
TOTALS	1/0	1/0	2	1	1	0.0	0.0	0	0	0	0	0	0	0

					YL	Rí	ACY'	S NFL	REGU	LAR S	EASON	DEF	ENSIV	E ST	ATIS	ics											
							T	ACKLE	S				NTERC	EPT	IONS	;		0. F	UME	3			ST			MIS	C
DATE	TEAM	GP	GS	TK	S	Α	TFL	YDS	SK	YDS	QBH	Ы	YDS	Ŋ	TD	PD	FF	FR	TD	YDS	TK	S	Α	FF	FR	S	Α
2023	Jaguars	14	0	12	5	7	1	4	0.0	0.0	2	0	0	0	0	1	0	0	0	0	0	0	0	0	0	0	0
NFL TO	TALS	14	0	12	5	7	1	4	0.0	0.0	2	0	0	0	0	1	0	0	0	0	0	0	0	0	0	0	0

# SINGLE-GAME HIGHS: DEFENSIVE

3 vs. San Francisco 49ers, Nov 12, 2023 Tackles For Loss Total Tackles 1 at Tampa Bay Buccaneers, Dec 24, 2023

2 at Tampa Bay Buccaneers, Dec 24, 2023

...1 more at 2.

Solo Tackles 2 at Tampa Bay Buccaneers, Dec 24, 2023

1 vs. Tennessee Titans, Nov 19, 2023

...2 more at 1.



						T	ACKL	ES			IN	TERC	EPT	ONS			0. Fl	UMB				ST			MIS	C		
DATE	OPPONENT	P/S	TK	S	Α	SK	YDS	TFL	YDS	QBH	NO	YDS	LG	TD	PD	FF	FR	TD	YDS	TK	S	Α	FF	FR	S	Α	W/L	SCORE
09/10	at Colts											ON IN	IAC1	IVE L	IST	•											W	31-21
09/17	Chiefs	Р	1	0	1	0.0	0.0	0	0	0	0	0	0	0	0	0	0	0	0	0	0	0	0	0	0	0	L	9-17
09/24	Texans	Р	0	0	0	0.0	0.0	0	0	0	0	0	0	0	0	0	0	0	0	0	0	0	0	0	0	0	L	17-37
10/01	Falcons	Р	0	0	0	0.0	0.0	0	0	0	0	0	0	0	0	0	0	0	0	0	0	0	0	0	0	0	W	23-7
10/08	at Bills	Р	1	1	0	0.0	0.0	0	0	0	0	0	0	0	0	0	0	0	0	0	0	0	0	0	0	0	W	25-20
10/15	Colts	Р	0	0	0	0.0	0.0	0	0	0	0	0	0	0	0	0	0	0	0	0	0	0	0	0	0	0	W	37-20
10/19	at Saints	Р	1	1	0	0.0	0.0	0	0	0	0	0	0	0	0	0	0	0	0	0	0	0	0	0	0	0	W	31-24
10/29	at Steelers											ON IN	IAC1	IVE L	IST												W	20-10
11/12	49ers	Р	3	0	3	0.0	0.0	0	0	1	0	0	0	0	0	0	0	0	0	0	0	0	0	0	0	0	L	3-34
11/19	Titans	Р	2	1	1	0.0	0.0	0	0	0	0	0	0	0	0	0	0	0	0	0	0	0	0	0	0	0	W	34-14
11/26	at Texans	Р	0	0	0	0.0	0.0	0	0	0	0	0	0	0	0	0	0	0	0	0	0	0	0	0	0	0	W	24-21
12/04	Bengals	Р	0	0	0	0.0	0.0	0	0	0	0	0	0	0	0	0	0	0	0	0	0	0	0	0	0	0	L	31-34+
12/10	at Browns	Р	0	0	0	0.0	0.0	0	0	1	0	0	0	0	1	0	0	0	0	0	0	0	0	0	0	0	L	27-31
12/17	Ravens	Р	1	0	1	0.0	0.0	0	0	0	0	0	0	0	0	0	0	0	0	0	0	0	0	0	0	0	L	7-23
12/24	at Buccaneers	Р	2	2	0	0.0	0.0	1	4	0	0	0	0	0	0	0	0	0	0	0	0	0	0	0	0	0	L	12-30
12/31	Panthers	Р	1	0	1	0.0	0.0	0	0	0	0	0	0	0	0	0	0	0	0	0	0	0	0	0	0	0	W	26-0
2023 TO	TALS	14-0	12	5	7	0.0	0.0	1	4	2	0	0	0	0	1	0	0	0	0	0	0	0	0	0	0	0	9-7	

<sup>+ -</sup> Overtime



# TREVOR LAWRENCE 16

POSITION: QUARTERBACK HT: 6-6 WT: 220 DOB: 10-6-1999 **COLLEGE: CLEMSON** HOMETOWN: CARTERSVILLE, GA.

ACQ: D1-'21 EXP: 3rd YEAR



@Trevorlawrencee



@tlawrence16



# **KEY TRANSACTIONS**

Originally drafted by Jacksonville in the first round (1st overall) in the 2021 draft

Was named to the 2023 Pro Bowl Games

#### 2023 (Jaguars)

12/31 vs. CAR: Inactive (shoulder)
12/24 at T.B.: Completed 17 of 29 attempts for 211 yards and a touchdown... Rushed four times for 29 yards... Left the game at the end of the third quarter with a shoulder injury

12/17 vs. BAL: Completed 25 of 43 áttémpts for 264 yards and a 65-yard touchdown... This marks the longest completion of his career...

Rushed four times for 41 yards

12/10 at CLE: Completed 28 passes on 50 attempts for 257 yards and three touchdowns... Rushed three times for 11 yards

12/4 vs. CIN: Completed 22 passes on 29 attempts for 258 yards and two touchdowns... Rushed five times for eight yards and one touchdown... Eclipsed 1,000 career completions and 50-career passing touchdowns... Left the game in the fourth quarter with an ankle

11/26 at HOU: Completed 23 passes on 38 attempts for 364 yards with one touchdown and one rushing touchdown... Recorded the most

11/26 at HOU: Completed 23 passes on 38 attempts for 364 yards with one touchdown and one rushing touchdown... Recorded the most passing yards in a single game against the Texans in franchise history, passing QB Chad Henne (354) in Week 11 of the 2012 season... Set the second-most single-game passing yards in his career
11/19 vs. TEN: Completed 24 passes for 262 yards and two touchdowns... Rushed for 17 yards and two touchdowns on five attempts... Eclipsed 10,000 total career passing yards becoming the third youngest player in NFL history to reach 10,000 passing yards... Marked the first time in franchise history a quarterback recorded two passing touchdowns and two rushing touchdowns in a single game... Named AFC Offensive Player of the Week
11/12 vs. S.F.: Completed 17 of 29 passes for 185 yards... Rushed for seven yards on two attempts
10/29 at PIT: Completed 24 passes for 292 yards and a touchdown... Recorded his eighth consecutive game with at least 20 completions, setting a single-season franchise record... Posted the most completions by a Jaguar through Week 8 in team history
10/19 at N.O.: Completed 20 of 29 passes for 204 yards and a touchdown... Rushed for 59 yards on eight attempts... Surpassed 900 completions for his career

completions for his career

10/15 vs. IND: Completed 20 of 30 passes for 181 yards and two touchdowns... Rushed for 15 yards on three attempts... Ranks fourth all-

time in passing yards in team history... Left the game in the fourth quarter with a knee injury

• 10/8 at BUF: Completed 25 of 37 passes for 315 yards and a touchdown... Marked the seventh time throwing for at least 300 yards in a game... Recorded the most completions against Buffalo in team history with 25

10/1 vs. ATL: Completed 23 of 30 passes for 207 yarsd and a touchdown... Rushed for 42 yards on eight attempts including a 22-yard run 9/24 vs. HOU: Completed 27 of 40 passes for 279 yards and a touchdown 9/17 vs. K.C.: Completed 22 passes on 41 attempts for 216 yards... Surpassed 8,000 career passing yards 9/10 at IND: Completed 24 of 32 passes for 241 yards, two passing touchdowns and a 103.8 rating... Marked the third consecutive season throwing for at least 240 yards in Week 1

### 2022 (Jaguars)

- Was voted a team captain for the 2022 season
   Started all 17 regular season games and both playoff games... In the regular season he completed 387-of-584 passes for 4,113 yards and 25 touchdowns... His 4,113 passing yards ranked the ninth across the league and his 25 passing touchdowns ranked eighth... Had 62 rushing attempts for 291 yards and five touchdowns... In the postseason he completed 52-of-86 passes for 505 yards and five touchdowns and rushed four times for 34 yards... Despite only playing in two postseason games, Lawrence's five passing touchdowns tied with Cowboys Dak Prescott for second-most in the posteason only behind Chiefs QB Patrick Mahomes who completed seven passing
- 1/14 vs. LAC: Completed 28-of-47 passes for 288 yards and four TDs in his first postseason contest... Lawrence's four TDs were the most thrown by any player in franchise history in a postseason game... Became the youngest player in postseason history to throw four touchdowns in one game
- 12/11 at TEN: Lawrence completed 30-of-42 passes for a career high 368 yards, three passing touchdowns, one rushing touchdown, and a 121.9 rating... Lawrence surpassed 3,000 passing yards this season, becoming the first Jaguars QB to throw for at least 3,000 yards in each of the first two seasons of his career... Became the first player in franchise history with at least 300 passing yards, multiple passing touchdowns, and a rushing touchdown in a single game

• 11/27 vs. BÁL: Lawrence completed 29-of-37 passes for 321 yards and 3 TDs, including a TD to WR Marvin Jones Jr. with 14 seconds remaining and a completion to WR Zay Jones for the game-winning two-point conversion... Finished with a career-high 129.8 rating, marking the highest in franchise history among quarterbacks with 37-or-more passing attempts... It marked his fourth career gamewinning drive

11/6 vs. L.V.: Completed 25-of-31 passes for 235 yards and one touchdown and a 109.0 QB rating... His 80.6 completion percentage was his third game over 80 percent, tying him with QB Mark Brunell and QB David Garrard for the most in franchise history... Rushed for a career-high 53 yards on six attempts

# 2021 (Jaguars)

Voted a team captain for the 2021 season
Finished his rookie season 359-of-602 for 3,641 passing yards and 12 touchdowns... Also compiled 334 rushing yards on 73 attempts and two touchdowns

1/9 vs. IND: Completed 23-of-32 passes for 223 yards and two TDs for a career-high passer rating of 111.8... Completed his first 12 passes of the game and capped off Jacksonville's first drive with a 2-yard TD pass to WR Laquon Treadwell
 9/12 at HOU: Finished his Jaguars and NFL debut 28-of-51 for 332 yards, 3 TDs and 3 INTs... Lawrence's 332 yards passing was the fourth-



most by a rookie quarterback in their first start in NFL history... Lawrence is the only rookie in franchise history to throw for 300-plus yards and at least three TDs in a single game and is one of nine players in NFL history to throw for 300-plus yards and three TDs in their first career start

#### COLLEGE

- Started 36 of 40 games in three years at Clemson (2018-20)
- His career 34-2 record as a starter is the third-best winning percentage by a starting quarterback with at least 30 career starts since Division I split in 1978
- Completed 758-of-1138 career passes (66.6 percent) for 10,098 yards with 90 touchdowns
- Became the first quarterback in Atlantic Coast Conference history to win three ACC Championship games and was only the sixth quarterback in ACC history to record at least 10,000 career passing yards One of only 19 players in Clemson history to be a three-time All-ACC Academic Team honoree
- Holds Clemson career records in career winning percentage (.944), pass efficiency rating (164.3), yards per passing attempt (8.87) and tied for the most wins against Top 25 opponents (nine)
   2018 ACC Rookie of the Year, ACC Offensive Rookie of the Year, Second-Team All-ACC, AP ACC Newcomer of the Year and All-ACC
- Academic selection
- 2019 First-team All-ACC selection and second straight All-ACC Academic selection
   2020 voted ACC Player of the Year, ACC Offensive Player of the Year and First-Team All-ACC honoree

- Attended the 2023 DUUUVAL Draft Party at Daily's Place as a player panelist
  Lawrence was the first No. 1 overall selection in Jaguars history
  Married his longtime girlfriend, Marissa, on April 10, 2021 shortly before the 2021 NFL Draft
  One of 19 players in Clemson history to be a three-time All-ACC Academic Team honoree
  Started growing out his hair on a dare with three teammates during his freshman year of high school
  Has two dogs, Indi and Jones
  Favorite band is Queen

				REVOR LAW	RENCE'S N	FL REGULA	R SEASON PA	ASSING ST	ATISTICS					
DATE	TEAM	GP	GS	ATT.	CMP.	PCT.	YDS	AVG.	TD	INT.	LG	SK	LST	RATE
2021	Jaguars	17	17	602	359	59.6	3,641	6.0	12	17	58	32	238	71.9
2022	Jaguars	17	17	584	387	66.3	4,113	7.0	25	8	59t	27	184	95.2
2023	Jaguars	15	15	521	341	65.5	3,736	7.2	19	12	65t	35	224	89.1
TOTALS	6	49	49	1,707	1,087	63.7	11,490	6.7	56	37	65T	94	646	85.1

				TREVOR I	LAWRENCE'	S NFL POS1	TSEASON P	PASSING ST	ATISTICS					
DATE	TEAM	GP	GS	ATT.	CMP.	PCT.	YDS	AVG.	TD	INT.	LG	SK	LST	RATE
2022	Jaguars	2	2	86	52	60.5	505	5.9	5	5	39t	4	27	72.1
TOTAL!	S	2	2	86	52	60.5	505	5.9	5	5	39T	4	27	72.1

		TREVOR LAW	RENCE'S	NFL REGULAR SEASON RUSHING	STATISTICS	
DATE	TEAM	NO.	YDS.	AVG.	LG	TD
2021	Jaguars	73	334	4.6	26	2
2022	Jaguars	62	291	4.7	24	5
2023	Jaguars	67	329	4.9	26	4
TOTALS		202	954	4.7	26	11

		TREVOR LA	AWRENCE	'S NFL POSTSEASON RUSHING S	STATISTICS	
DATE	TEAM	NO.	YDS.	AVG.	LG	TD
2022	Jaguars	4	34	8.5	12	0
TOTALS		4	34	8.5	12	0

			TREV	OR LAW	RENCE'S	NFL RE	GULAR SE	ASON P	ASSII	NG/RUS	SHING	STATI	STICS						
								PASSI	NG							RU:	SHING		
DATE	TEAM	GP	GS	ATT.	CMP.	PCT.	YDS	AVG.	TD	INT.	LG	SK	LST	RATE	NO.	YDS.	AVG.	LG	TD
2021	Jaguars	17	17	602	359	59.6	3,641	6.0	12	17	58	32	238	71.9	73	334	4.6	26	2
2022	Jaguars	17	17	584	387	66.3	4,113	7.0	25	8	59t	27	184	95.2	62	291	4.7	24	5
2023	Jaguars	15	15	521	341	65.5	3,736	7.2	19	12	65t	35	224	89.1	67	329	4.9	26	4
TOTALS	5	49	49	1,707	1,087	63.7	11,490	6.7	56	37	65T	94	646	85.1	202	954	4.7	26	111

			TR	EVOR L	AWRENC	E'S NFL	POSTS	EASON F	PASSII	NG/RUS	SHING S	STATIS	TICS						
		PASSING Eam gp gs att. cmp. pct. yds avg. td int. lg sk lst rat															SHING		
DATE	TEAM	GP	GS	ATT.	CMP.	PCT.	YDS	AVG.	TD	INT.	LG	SK	LST	RATE	NO.	YDS.	AVG.	LG	TD
2022	Jaguars	2	2	86	52	60.5	505	5.9	5	5	39t	4	27	72.1	4	34	8.5	12	0
TOTALS	;	2	2	86	52	60.5	505	5.9	5	5	39T	4	27	72.1	4	34	8.5	12	0

# SINGLE-GAME HIGHS: QUARTERBACK

Pass Attempts	54 at Seattle Seahawks, Oct 31, 2021 51 at Houston Texans, Sep 12, 2021	Passer Rating	129.8 vs. Baltimore Ravens, Nov 27, 2022 125.4 vs. Cincinnati Bengals, Dec 04, 2023
Pass Completions	32 at Seattle Seahawks, Oct 31, 2021 30 at Tennessee Titans, Dec 11, 2022	Rush Attempts	10 vs. Indianapolis Colts, Jan 09, 2022 8 at New Orleans Saints, Oct 19, 2023
Yards Passing	368 at Tennessee Titans, Dec 11, 2022	Rushing Yards	2 more at 8.
TD Passes	364 at Houston Texans, Nov 26, 2023 4 vs. Dallas Cowboys, Dec 18, 2022	Rushing farus	59 at New Orleans Saints, Oct 19, 2023 53 vs. Las Vegas Raiders, Nov 06, 2022
	3 at Cleveland Browns, Dec 10, 20234 more at 3.	Rushing Average	7.4 at New Orleans Saints, Oct 19, 2023 7.3 at New York Jets, Dec 22, 2022
Long Passes	65t vs. Baltimore Ravens, Dec 17, 2023 59t vs. Dallas Cowboys, Dec 18, 2022	Longest Runs	26 at New Orleans Saints, Oct 19, 2023 26 at New York Jets, Dec 26, 2021
Completion Percentage	90.9 at Indianapolis Colts, Oct 16, 2022 83.3 vs. Indianapolis Colts, Sep 18, 2022	Rushing TDs	2 vs. Tennessee Titans, Nov 19, 2023 2 at Indianapolis Colts, Oct 16, 2022

# SINGLE-GAME HIGHS - POSTSEASON: QUARTERBACK

Pass Attempts	47 vs. Los Angeles Chargers, Jan 14, 2023	Completion Percentage	e 61.5 at Kansas City Chiefs, Jan 21, 2023
	39 at Kansas City Chiefs, Jan 21, 2023		59.6 vs. Los Angeles Chargers, Jan 14, 2023
Pass Completions	28 vs. Los Angeles Chargers, Jan 14, 2023	Passer Rating	74.4 at Kansas City Chiefs, Jan 21, 2023
	24 at Kansas City Chiefs, Jan 21, 2023		70.2 vs. Los Angeles Chargers, Jan 14, 2023
Yards Passing	288 vs. Los Angeles Chargers, Jan 14, 2023	Rush Attempts	3 at Kansas City Chiefs, Jan 21, 2023
	217 at Kansas City Chiefs, Jan 21, 2023		1 vs. Los Angeles Chargers, Jan 14, 2023
TD Passes	4 vs. Los Angeles Chargers, Jan 14, 2023	Rushing Yards	26 at Kansas City Chiefs, Jan 21, 2023
	1 at Kansas City Chiefs, Jan 21, 2023		8 vs. Los Angeles Chargers, Jan 14, 2023
Long Passes	39t vs. Los Angeles Chargers, Jan 14, 2023	Longest Runs	12 at Kansas City Chiefs, Jan 21, 2023
	39 vs. Los Angeles Chargers, Jan 14, 2023		11 at Kansas City Chiefs, Jan 21, 2023

# 300-YARD PASSING GAMES (8): REGULAR SEASON

DATE	TEAM	NO.	YDS.	AVG.	LG	TD
09/12/21	at Texans	28	332	11.9	41t	3
10/17/21	DOLPHINS	25	319	12.8	29	1
10/23/22	GIANTS	22	310	14.1	34	0
11/27/22	RAVENS	29	321	11.1	29	3
12/11/22	at Titans	30	368	12.3	25	3
12/18/22	COWBOYS	27	318	11.8	59t	4
10/08/23	at Bills	25	315	12.6	32	1
11/26/23	at Texans	23	364	15.8	57	1

# 2023 GAME-BY-GAME REGULAR-SEASON STATISTICS (JAGUARS)

							P/	ASSING							RUSHII	١G			
DATE	OPPONENT	P/S	ATT	СМР	YDS	PCT	Y/A	Y/C	TD	INT	LG	SK/YD	RATE	ATT	YDS	LG	TD	W/L	SCORE
09/10	at Colts	S	32	24	241	75.0	7.5	10.0	2	1	29	2/4	103.8	7	21	11	0	W	31-21
09/17	Chiefs	S	41	22	216	53.7	5.3	9.8	0	0	45	4/18	68.8	5	26	18	0	L	9-17
09/24	Texans	S	40	27	279	67.5	7.0	10.3	1	1	28	0/0	85.3	3	12	8	0	L	17-37
10/01	Falcons	S	30	23	207	76.7	6.9	9.0	1	0	30t	2/12	105.8	8	42	22	0	W	23-7
10/08	at Bills	S	37	25	315	67.6	8.5	12.6	1	0	32	5/37	102.9	7	31	11	0	W	25-20
10/15	Colts	S	30	20	181	66.7	6.0	9.1	2	1	29t	3/33	91.1	3	15	8	0	W	37-20
10/19	at Saints	S	29	20	204	69.0	7.0	10.2	1	0	44t	0/0	100.4	8	59	26	0	W	31-24
10/29	at Steelers	S	32	24	292	75.0	9.1	12.2	1	1	56t	3/21	100.0	1	10	10	0	W	20-10
11/12	49ers	S	29	17	185	58.6	6.4	10.9	0	2	39	5/28	48.8	2	7	4	0	L	3-34
11/19	Titans	S	32	24	262	75.0	8.2	10.9	2	0	34	1/1	119.5	5	17	9t	2	W	34-14
11/26	at Texans	S	38	23	364	60.5	9.6	15.8	1	1	57	0/0	90.2	2	0	1t	1	W	24-21
12/04	Bengals	S	29	22	258	75.9	8.9	11.7	2	0	26	2/14	125.4	5	8	2	1	L	31-34+
12/10	at Browns	S	50	28	257	56.0	5.1	9.2	3	3	23	4/22	65.2	3	11	7	0	L	27-31
12/17	Ravens	S	43	25	264	58.1	6.1	10.6	1	0	65t	1/6	83.9	4	41	13	0	L	7-23
12/24	at Buccaneers	S	29	17	211	58.6	7.3	12.4	1	2	25	3/28	64.0	4	29	15	0	L	12-30
12/31	Panthers							C	N INA	CTIVE	LIST		·					W	26-0
2023 TO	OTALS	15-15	521	341	3,736	65.5	7.2	11.0	19	12	65T	35/224	89.1	67	329	26	4	9-7	

<sup>+ -</sup> Overtime

							P/	ASSING							RUSHII	NG			
DATE	OPPONENT	P/S	ATT	CMP	YDS	PCT	Y/A	Y/C	TD	INT	LG	SK/YD	RATE	ATT	YDS	LG	TD	W/L	SCORE
09/11	at Commanders	S	42	24	275	57.1	6.5	11.5	1	1	49	2/15	75.0	2	4	6	0	L	22-28
09/18	Colts	S	30	25	235	83.3	7.8	9.4	2	0	26	0/0	121.5	3	11	8	0	W	24-0
09/25	at Chargers	S	39	28	262	71.8	6.7	9.4	3	0	35	0/0	115.5	3	7	6	0	W	38-10
10/02	at Eagles	S	23	11	174	47.8	7.6	15.8	2	1	45	4/26	84.3	2	7	7	0	L	21-29
10/09	Texans	S	47	25	286	53.2	6.1	11.4	0	2	37	0/0	54.0	4	29	12	0	L	6-13
10/16	at Colts	S	22	20	165	90.9	7.5	8.3	1	0	22	4/29	113.1	6	23	13	2	L	27-34
10/23	Giants	S	43	22	310	51.2	7.2	14.1	0	0	34	0/0	74.8	4	3	1t	1	L	17-23
10/30	Broncos	S	31	18	133	58.1	4.3	7.4	1	2	25	2/19	52.2	3	15	9	0	L	17-21
11/06	Raiders	S	31	25	235	80.6	7.6	9.4	1	0	23	0/0	109.0	6	53	24	0	W	27-20
11/13	at Chiefs	S	40	29	259	72.5	6.5	8.9	2	0	33	5/19	106.1	4	26	18	0	L	17-27
11/27	Ravens	S	37	29	321	78.4	8.7	11.1	3	0	29	4/27	129.8	2	1	1	0	W	28-27
12/04	at Lions	S	31	17	179	54.8	5.8	10.5	1	0	37	2/14	82.6	4	32	12	0	L	14-40
12/11	at Titans	S	42	30	368	71.4	8.8	12.3	3	0	25	0/0	121.9	3	7	7	1	W	36-22
12/18	Cowboys	S	42	27	318	64.3	7.6	11.8	4	1	59t	1/7	109.0	3	21	11	0	W	40-34+
12/22	at Jets	S	31	20	229	64.5	7.4	11.5	0	0	36	1/11	86.6	7	51	15	1	W	19-3
01/01	at Texans	S	21	17	152	81.0	7.2	8.9	0	1	30	1/8	77.0	2	4	4	0	W	31-3
01/07	Titans	S	32	20	212	62.5	6.6	10.6	1	0	33	1/9	92.2	4	-3	1	0	W	20-16
2022 TO	DTALS	17-17	584	387	4,113	66.3	7.0	10.6	25	8	59T	27/184	95.2	62	291	24	5	9-8	

<sup>+ -</sup> Overtime

				_															
							P.	ASSING	;						RUSHII	٧G			
DATE	OPPONENT	P/S	ATT	CMP	YDS	PCT	Y/A	Y/C	TD	INT	LG	SK/YD	RATE	ATT	YDS	LG	TD	W/L	SCORE
01/14	Chargers	S	47	28	288	59.6	6.1	10.3	4	4	39t	2/15	70.2	1	8	8	0	W	31-30
01/21	at Chiefs	S	39	24	217	61.5	5.6	9.0	1	1	37	2/12	74.4	3	26	12	0	L	20-27
2022 TO	OTALS	2-2	86	52	505	60.5	5.9	9.7	5	5	39T	4/27	72.1	4	34	12	0	1-1	



# JEREMIAH LEDBETTER 99

**POSITION: DEFENSIVE LINEMAN** HT: 6-3 | WT: 299 | DOB: 5-29-1994 **COLLEGE: ARKANSAS** HOMETOWN: GAINESVILLE, GA.

ACQ: FA-'21 EXP: 6th YEAR



@leddy\_55



@leddy5455



- Originally selected by Detroit in the sixth round (205th overall) of the 2017 Draft Signed to Tampa Bay's practice squad on 9/3/18 Signed to Baltimore's practice squad on 10/2/19

- Signed to Tampa Bay's practice squad on 10/22/19
- Signed to Arizona's practice squad on 9/3/21
  Signed to Jacksonville's practice squad on 11/1/21
- Signed to Jacksonville's active roster on 12/28/22

#### PRO

### 2023 (Jaguars)

- 12/31 vs. CAR: Assisted on one tackle and saw action on special teams
- 12/24 at T.B.: Assisted on one tackle and saw action on special teams
- 12/17 vs. BAL: Recorded two solo tackles and saw action on special teams
- 12/10 at CLE: Recorded four total tackles (two solo), one tackle for loss and one fumble recovery... Saw action on special teams
- 12/4 vs. CIN: Assisted on one tackle and saw action on special teams
- 11/26 at HOU: Recorded one pass defensed and saw action on special teams
- 11/19 vs. TEN: Assisted on one tackle and saw action on special teams
- 11/12 vs. S.F.: Assisted on two tackles and saw action on special teams 10/29 at PIT: Saw action on the defensive line and on special teams
- 10/19 at N.O.: Recorded three total tackles and saw action on special teams
- 10/15 vs. IND: Started on the defensive line and posted three total tackles
- 10/8 at BUF: Recorded one quarterback hit on the defensive line... Saw action on special teams
- 10/1 vs. ATL: Saw action on defensive line and on special teams
- 9/24 vs. HOU: Recorded four total tackles (three solo)... Saw action on special teams
- 9/17 vs. K.C.: Saw action on defensive line and on special teams
- 9/10 at IND: Saw action on defensive line and on special teams

#### 2022 (Jaguars)

- Spent most of the season on the practice squad and saw action against the Jets in Week 16
   12/22 at NYJ: Saw action on defense

## 2021 (Jaguars)

Spent the season on the practice squad

#### 2020 (Buccaneers)

Appeared in three games and recorded two tackles, incuding 1.0 sack, one tackle for loss and two QB hits

#### 2019 (Ravens)

Member of Ravens practice squad

#### 2018 (Buccaneers)

· Appeared in one game and recorded one tackle

Played in 16 games and recorded six total tackles including 0.5 sack and four QB Hits

- In two seasons at Arkansas, compiled 104 tackles, including 15.0 for loss and 7.5 sacks... Started 25 of 26 games played
   Played two seasons at Hutchinson Community College (2013-14)... Finished his junior college career with 144 total tackles and 22.5 career sacks ... His 22.5 career sacks ranks second in Blue Dragons history

- Father, Weldon, played running back at Oklahoma from 1979-82 and was selected in the seventh round of the 1983 NFL Draft by the Tampa
- Cousin, Isaac Byrd, played wide receiver at Kansas and was a sixth round selection by the Tennessee Titans in the 1997 NFL Draft



			ل	EREN	MAH	LED	B <b>aii</b> i	R'S N	FL R	GULA	R SEAS	SON D	EFENS	SIVE	STA	TISTI	CS										
							TA	CKLES	3			ΙN	TERC	EPTI	ONS	;		0. F	UME	3			ST			MIS	SC
DATE	TEAM	GP	GS	TK	S	Α	TFL	YDS	SK	YDS	QBH	NO	YDS	LG	TD	PD	FF	FR	TD	YDS	TK	S	Α	FF	FR	S	Α
2017	Lions	16	0	14	6	8	0	0	0.5	1.5	4	0	0	0	0	0	0	0	0	0	0	0	0	0	0	0	0
2018	Buccaneers	1	0	1	1	0	0	0	0.0	0.0	0	0	0	0	0	0	0	0	0	0	0	0	0	0	0	0	0
2019	Buccaneers	0	0	0	0	0	0	0	0.0	0.0	0	0	0	0	0	0	0	0	0	0	0	0	0	0	0	0	0
2020	Buccaneers	3	0	3	2	1	1	11	1.0	11.0	2	0	0	0	0	0	0	0	0	0	0	0	0	0	0	0	0
2021	Cardinals	0	0	0	0	0	0	0	0.0	0.0	0	0	0	0	0	0	0	0	0	0	0	0	0	0	0	0	0
					į.	Ċ	W	ent fro	om Air	izona	to Jac	kson	/ille.														
2021	Jaguars	0	0	0	0	0	0	0	0.0	0.0	0	0	0	0	0	0	0	0	0	0	0	0	0	0	0	0	0
2021	TOTAL	0	0	0	0	0	0	0	0.0	0.0	0	0	0	0	0	0	0	0	0	0	0	0	0	0	0	0	0
2022	Jaguars	1	0	0	0	0	0	0	0.0	0.0	1	0	0	0	0	0	0	0	0	0	0	0	0	0	0	0	0
2023	Jaguars	16	2	23	7	16	1	0	0.0	0.0	1	0	0	0	0	1	0	1	0	0	0	0	0	0	0	0	0
NFL TO	TALS	37	2	41	16	25	2	11	1.5	12.5	8	0	0	0	0	1	0	1	0	0	0	0	0	0	0	0	0

## SINGLE-GAME HIGHS: DEFENSIVE

**Total Tackles** 4 at Cleveland Browns, Dec 10, 2023 4 vs. Houston Texans, Sep 24, 2023

Solo Tackles 3 vs. Houston Texans, Sep 24, 2023

2 vs. Baltimore Ravens, Dec 17, 2023

...1 more at 2.

Sacks 1.0 at Detroit Lions, Dec 26, 2020

0.5 at Chicago Bears, Nov 19, 2017

Fumble Recoveries 1 at Cleveland Browns, Dec 10, 2023 Tackles For Loss 1 at Cleveland Browns, Dec 10, 2023

1 at Detroit Lions, Dec 26, 2020

# 2023 GAME-BY-GAME REGULAR-SEASON STATISTICS (JAGUARS)

						T/	ACKLE	S			ΙN	TERC	EPT	ONS			0. F	UMB	}			ÌΪ			MIS	С		
DATE	OPPONENT	P/S	TK	S	Α	SK	YDS	TFL	YDS	QBH	NO	YDS	LG	TD	PD	FF	FR	TD	YDS	ΤK	S	Α	FF	FR	S	Α	W/L	SCORE
09/10	at Colts	Р	1	0	1	0.0	0.0	0	0	0	0	0	0	0	0	0	0	0	0	0	0	0	0	0	0	0	W	31-21
09/17	Chiefs	Р	0	0	0	0.0	0.0	0	0	0	0	0	0	0	0	0	0	0	0	0	0	0	0	0	0	0	L	9-17
09/24	Texans	Р	4	3	1	0.0	0.0	0	0	0	0	0	0	0	0	0	0	0	0	0	0	0	0	0	0	0	L	17-37
10/01	Falcons	Р	0	0	0	0.0	0.0	0	0	0	0	0	0	0	0	0	0	0	0	0	0	0	0	0	0	0	W	23-7
10/08	at Bills	Р	0	0	0	0.0	0.0	0	0	1	0	0	0	0	0	0	0	0	0	0	0	0	0	0	0	0	W	25-20
10/15	Colts	S	3	0	3	0.0	0.0	0	0	0	0	0	0	0	0	0	0	0	0	0	0	0	0	0	0	0	W	37-20
10/19	at Saints	S	3	0	3	0.0	0.0	0	0	0	0	0	0	0	0	0	0	0	0	0	0	0	0	0	0	0	W	31-24
10/29	at Steelers	Р	0	0	0	0.0	0.0	0	0	0	0	0	0	0	0	0	0	0	0	0	0	0	0	0	0	0	W	20-10
11/12	49ers	Р	2	0	2	0.0	0.0	0	0	0	0	0	0	0	0	0	0	0	0	0	0	0	0	0	0	0	L	3-34
11/19	Titans	Р	1	0	1	0.0	0.0	0	0	0	0	0	0	0	0	0	0	0	0	0	0	0	0	0	0	0	W	34-14
11/26	at Texans	Р	0	0	0	0.0	0.0	0	0	0	0	0	0	0	1	0	0	0	0	0	0	0	0	0	0	0	W	24-21
12/04	Bengals	Р	1	0	1	0.0	0.0	0	0	0	0	0	0	0	0	0	0	0	0	0	0	0	0	0	0	0	L	31-34+
12/10	at Browns	Р	4	2	2	0.0	0.0	1	0	0	0	0	0	0	0	0	1	0	0	0	0	0	0	0	0	0	L	27-31
12/17	Ravens	Р	2	2	0	0.0	0.0	0	0	0	0	0	0	0	0	0	0	0	0	0	0	0	0	0	0	0	L	7-23
12/24	at Buccaneers	Р	1	0	1	0.0	0.0	0	0	0	0	0	0	0	0	0	0	0	0	0	0	0	0	0	0	0	L	12-30
12/31	Panthers	Р	1	0	1	0.0	0.0	0	0	0	0	0	0	0	0	0	0	0	0	0	0	0	0	0	0	0	W	26-0
2023 TO	TALS	16-2	23	7	16	0.0	0.0	1	0	1	0	0	0	0	1	0	1	0	0	0	0	0	0	0	0	0	9-7	

<sup>+ -</sup> Overtime

## 2022 GAME-BY-GAME REGULAR-SEASON STATISTICS (JAGUARS)

									J. OA			*** 02/	1001				·	OUNI	,									
						T	ACKL	ES			I	NTERC	EPT	IONS			0. F	UMB				ST			MI:	SC		
DATE	OPPONENT	P/S	TK	S	Α	SK	YDS	TFL	YDS	QBH	NO	YDS	LG	TD I	PD	FF	FR	TD	YDS	ΤK	S	Α	FF	FR	S	Α	W/L	SCORE
10/16	at Colts											PRA	CTIC	E SQL	JAD												L	27-34
10/23	Giants											PRA	CTIC	E SQL	JAD												L	17-23
10/30	Broncos											PRA	CTIC	E SQL	JAD												L	17-21
11/06	Raiders											PRA	CTIC	E SQL	JAD												W	27-20
11/13	at Chiefs											PRA	CTIC	E SQL	JAD												L	17-27
11/27	Ravens											PRA	CTIC	E SQL	JAD												W	28-27
12/04	at Lions											PRA	CTIC	E SQL	JAD												L	14-40
12/11	at Titans											PRA	CTIC	E SQL	JAD												W	36-22
12/18	Cowboys											PRA	CTIC	E SQL	JAD												W	40-34+
12/22	at Jets	Р	0	0	0	0.0	0.0	0	0	1	0	0	0	0	0	0	0	0	0	0	0	0	0	0	0	0	W	19-3
01/01	at Texans												INAC	TIVE													W	31-3
01/07	Titans												INAC	TIVE													W	20-16
2022 TO	TALS	1-0	0	0	0	0.0	0.0	0	0	1	0	0	0	0	0	0	0	0	0	0	0	0	0	0	0	0	7-5	

<sup>+ -</sup> Overtime

					T	ACKL	ES			١N	ITERC	EPT	ONS		C	). Fl	JMB			S			MIS	C		
DATE	OPPONENT	P/S	TK :	S A	SK	YDS	TFL	YDS	QBH	NO	YDS	LG	TD	PD I	FF I	FR	TD '	YDS	ΤK	S A	FF	FR	S	Α	W/L	SCORE
01/14	Chargers											NAC	TIVE												W	31-30
01/21	at Chiefs											NAC	TIVE												L	20-27
2022 TO	TALS		0	0 0	0.0	0.0	0	0	0	0	0	0	0	0	0	0	0	0	0	0 0	0 (	0	0	0	1-1	



					T	ACKL	ES				NTERO	EPT	ONS		(	). FU	JMB			5	T		М	ISC		
DATE	OPPONENT	P/S	TK	S A	SK	YDS	TFL	YDS	QBH	NO	YDS	LG	TD F	ם כ	FF I	FR '	TD	YDS	TK	S	A F	F FI	₹ 5	A	W/L	SCORE
01/09	at Football Team										ON I	NAC	IVE L	IST											W	31-23
01/17	at Saints										ON I	NAC	IVE L	IST											W	30-20
01/24	at Packers										ON I	NAC	IVE L	IST											W	31-26
02/07	Chiefs										ON I	NAC	IVE L	IST											W	31-9
2020 TO	TALS		0	0 0	0.0	0.0	0	0	0	0	0	0	0	0	0	0	0	0	0	0	)	0	) (	0	4-0	



# WALKER LITTLE 72

**POSITION: OFFENSIVE LINEMAN** HT: 6-7 WT: 325 DOB: 4-1-1999 **COLLEGE: STANFORD HOMETOWN: HOUSTON, TEXAS** 

ACQ: D2-'21 EXP: 3rd YEAR





# **KEY TRANSACTIONS**

• Originally drafted by Jacksonville in the second round (45th overall) in the 2021 draft

### 2023 (Jaguars)

- 12/31 vs. CAR: Saw action on the offensive line and on special teams
- 12/24 at T.B.: Started at left tackle and played all 66 offensive snaps
  12/17 vs. BAL: Started at left tackle and played all 62 offensive snaps and two snaps on special teams
  12/10 at CLE: Inactive (knee)
- 12/4 vs. CIN: Started at left tackle and saw action on special teams... Left the game in the fourth quarter with a hamstring injury
- 11/26 at HOU: Started at left guard and played all 76 offensive snaps... Switched to left tackle in the first quarter due to an injury on the offensive line... Saw action on special teams
  11/19 vs. TEN: Started at left guard and played all 76 offensive snaps... Switched to left tackle in the foffensive line... Saw action on special teams
  11/12 vs. S.F.: Started at left guard and saw action on special teams
  10/29 at PIT: Saw action on special teams
  10/19 at N.O.: Inactive (knee)

- 10/15 vs. IND: Inactive (knee)
  10/15 vs. IND: Inactive (knee)
  10/8 at BUF: Started at left guard... Left the game in the first quarter with a knee injury
  10/1 vs. ATL: Started at left tackle and played all 66 offensive snaps and five special teams snaps
  9/24 vs. HOU: Started at left tackle and played all 73 offensive snaps and five special teams snaps
  9/17 vs. K.C.: Started at left tackle and played all 67 offensive snaps and three special teams snaps • 9/10 at IND: Started at left tackle and played all 70 offensive snaps and five special teams snaps
- 2022 (Jaguars)
  - Saw action in all 17 regular season games with three starts and started both postseason games
  - 1/14 vs. LAC: Started at left tackle and played all 74 offensive snaps and three special teams snaps
     12/22 at NYJ: Started at left tackle and played all 72 offensive snaps and six special teams snaps

#### 2021 (Jaguars)

- Appeared in nine games with three starts as a rookie
- 1/9 vs. IND: Started at left tackle and played all 68 offensive snaps
  11/7 vs. BUF: Started at left tackle for the first time in his career and played all 61 offensive snaps... Replaced an injured Cam Robinson
- 10/17 vs. MIA: Saw action on RB James Robinson's 1-yard touchdown run in the second quarter... Helped Robinson'score a rushing TD in his fourth straight game

#### COLLEGE

- Started 13 games in 2018 and earned All-Pac 12 First Team honors as a sophomore in 2018 prior to missing the 2019 season (knee injury)
   Opted out of the 2020 season due to COVID-19

- Voted Pac-12 Freshman Co-Offensive Player of the year as well as All-Pac-12 honorable mention in 2017
   Helped Bryce Love set single-game school record with 301 rushing yards (vs. Arizona State) in third career start
   Stanford's first true freshman to start at left tackle since 2000 (Kirk Chambers)

- Is one-quarter Jamaican from his maternal grandmother and has visited Jamaica throughout his high school and college years
- · Led his high school (Episcopal) to a state title in 2014
- Grandfather, Gene Little, played football at Rice and professionally for the New York Giants
   Uncle, Jack Little, played football at Texas A&M and professionally for the Baltimore Colts

				WALKER LITTLE'S NFL REGULAR SEASON STATISTICS
DATE	TEAM	GP	GS	
2021	Jaguars	9	3	
2022	Jaguars	17	3	
2023	Jaguars	13	11	
NFL TO	TALS	39	17	

				WALKER LITTLE'S NFL POSTSEASON STATISTICS
DATE	TEAM	GP	GS	
2022	Jaguars	2	2	
NFL TO	TALS	2	2	



DATE	OPPONENT	P/S		W/L	SCORE
09/10	at Colts	S		W	31-21
09/17	Chiefs	S		L	9-17
09/24	Texans	S		L	17-37
10/01	Falcons	S		W	23-7
10/08	at Bills	S		W	25-20
10/15	Colts		ON INACTIVE LIST	W	37-20
10/19	at Saints		INACTIVE	W	31-24
10/29	at Steelers	Р		W	20-10
11/12	49ers	S		L	3-34
11/19	Titans	S		W	34-14
11/26	at Texans	S		W	24-21
12/04	Bengals	S		L	31-34+
12/10	at Browns		ON INACTIVE LIST	L	27-31
12/17	Ravens	S		L	7-23
12/24	at Buccaneers	S		L	12-30
12/31	Panthers	Р		W	26-0
2023 TO	DTALS	13-11		9-7	

<sup>+ -</sup> Overtime

# 2022 GAME-BY-GAME REGULAR-SEASON STATISTICS (JAGUARS)

DATE	OPPONENT	P/S	W/L	SCORE
09/11	at Commanders	Р	L	22-28
09/18	Colts	Р	W	24-0
09/25	at Chargers	Р	W	38-10
10/02	at Eagles	Р	L	21-29
10/09	Texans	Р	L	6-13
10/16	at Colts	Р	L	27-34
10/23	Giants	Р	L	17-23
10/30	Broncos	Р	L	17-21
11/06	Raiders	Р	W	27-20
11/13	at Chiefs	Р	L	17-27
11/27	Ravens	Р	W	28-27
12/04	at Lions	Р	L	14-40
12/11	at Titans	Р	W	36-22
12/18	Cowboys	Р	W	40-34+
12/22	at Jets	S	W	19-3
01/01	at Texans	S	W	31-3
01/07	Titans	S	W	20-16
2022 T	OTALS	17-3	9-8	

<sup>+ -</sup> Overtime

ATE	OPPONENT	P/S	W/L	
/14	Chargers	S	W	
1/21	at Chiefs	S	L	
022 TO	TALS	2-2	1-1	





# DEVIN LLOYD 33

**POSITION: LINEBACKER** HT: 6-3 WT: 235 DOB: 9-30-1998 **COLLEGE: UTAH** HOMETOWN: CHULA VISTA, CALIF. ACQ: D1-'22



@DevinLloyd\_



@devinlloyd\_



• Originally drafted by Jacksonville in the first round (27th overall) in the 2022 draft

**EXP: 2nd YEAR** 

### 2023 (Jaguars)

- 12/31 vs. CAR: Started at linebacker and posted seven total tackles (three solo)... Saw action on special teams
- 12/24 at T.B.: Started at linebacker and played all 74 defensive snaps... Recorded five total tackles (three solo) and one tackle for loss...
- Saw action on special teams
  12/17 vs. BAL: Started at linebacker and played 68 of 70 defensive snaps... Posted 11 total tackles (eight solo) and saw action on special
- 12/10 at CLE: Started at linebacker and played all 76 defensive snaps... Recorded 11 total tackles (four solo) and one fumble recovery...
- Saw action on special teams

  12/4 vs. CIN: Started at linebacker and played 72 of 73 defensive snaps... Posted 11 total tackles (eight solo) and saw action on special
- 11/26 at HOU: Started at linebacker and played all 60 defensive snaps... Recorded eight total tackles (six solo) with one tackle for loss and one pass defensed... Saw action on special teams... Achieved 100-career solo tackles

  11/19 vs. TEN: Started at linebacker and posted 11 total tackles (five solo)... Saw action on special teams
- 11/12 vs. S.F.: Started at linebacker and played all 62 defensive snaps... Recorded 10 total tackles (seven solo) and saw action on special teams... Tied for the third-most single game tackles against the 49ers in team history

  10/29 at PIT: Started at linebacker and posted nine total tackles (seven solo) and one pass defensed... Played all 67 defensive snaps and
- five snaps on special teams

  10/19 at N.O.: Started at linebacker and recorded 11 total tackles (five solo) and one pass defensed... Played 89 of 90 defensive snaps and six snaps on special teams
- 10/15 vs. IND: Started at linebacker and posted nine total tackles (seven solo) and two passes defensed... Played 76 out of 78 defensive snaps and saw action on special teams 10/8 at BUF: Inactive (thumb)
- 10/1 vs. ATL: Inactive (thumb)
- 9/24 vs. HOU: Started at linebacker and recorded five total tackles (two solo) and one pass defensed... Saw action on special teams
- 9/17 vs. K.C.: Started at linebacker and posted 11 total tackles (five solo) and two passes defensed... Saw action on special teams
- 9/10 at IND: Started at linebacker and recorded one fumble recovery with three total tackles... Saw action on special teams

# 2022 (Jaguars)

- Started 15 out of 17 regular season games and started both postseason games... In the regular season he posted 115 tackles (59 solo), eight passes defensed, three interceptions, and two fumble recoveries... In the postseason he posted 13 tackles (seven solo), two quartback hits, one tackle for loss, and one pass defensed... Lloyd's three interceptions tied for the most interceptions by a linebacker in the 2022 season
- · Voted the Defensive Rookie of the Month for the month of September after posting 24 total tackles, six passes defensed and two interceptions
- 10/2 at PHI: Started at linebacker and recorded a career-high 14 tackles (four solo)
- 9/25 at LAC: Posted an INT in his second consecutive game and is leading all NFL rookies in INTs... He is the first rookie in franchise history to record two INTs in their first three career games... Recorded seven tackles (five solo) and three passes defensed

  • 9/18 vs. IND: Recorded a team-high six tackles (three solo) and one pass defensed... Posted his first career interception in second career
- game
  9/11 at WAS: Started at linebacker and recorded a team-high 11 tackles (8 solo) in his NFL debut... 11 tackles is the most by a player in his NFL debut since LB Devin Bush recorded 11 tackles in 2019

## COLLEGE

- 47 career games as a Ute with 32 starts
  2021 Consensus All-America, the tenth such Ute in program history
- Finished his career with 43 tackles for loss, fourth-most in program history Tied for second-most TFLs in a season (22 in 2021)
- Finished the 2021 season as the only active Pac-12 player with three career interception return TDs
- One of six Utes all-time with three-plus career interception return TDs Three games in 2021 with a 90-plus grade by PFF, leading all linebackers nationally
- Ten career All-America accolades, including eight First Team honors in 2021
   Two-time Butkus Award Finalist (2020, 2021)

# **PERSONAL**

- Attended the 2023 UK Player Tour with WR Jamal Agnew, OLB Josh Allen, and six other players from different teams around the league
- Son of Joe Lloyd and Ronyta Johnson
- Both his mother and his father served in the military
- Communications major
- Born in Kansas City



				D	EVIN 1	LOYD	'S NF	L REG	ULAR	SEAS	ON DE	FENS	SIVE S	TATI	STIC	S											
							TAC	KLES				11	NTERC	EPT	ONS	5		0. F	UME	3			ST			MIS	SC.
DATE	TEAM	GP	GS	TK	S	Α	TFL	YDS	SK	YDS	QBH	О	YDS	LG	TD	PD	FF	FR	TD	YDS	TK	S	Α	FF	FR	S	Α
2022	Jaguars	17	15	115	59	56	0	0	0.0	0.0	2	3	42	19	0	8	0	2	0	28	0	0	0	0	0	0	0
2023	Jaguars	14	14	122	71	51	2	3	0.0	0.0	0	0	0	0	0	7	0	2	0	13	0	0	0	0	0	0	0
NFL TO	TALS	31	29	237	130	107	2	3	0.0	0.0	2	3	42	19	0	15	0	4	0	41	0	0	0	0	0	0	0

					DE	VIN	LLOY	O'S N	FL PO	ISTSE	ASON I	DEFEN	ISIVE	STAT	ISTI	S											
							T/	ACKLE	S				NTERO	EPT	ONS	;		0. F	UME	3			ST			MIS	SC
DATE	TEAM	GP	GS	TK	S	Α	TFL	YDS	SK	YDS	QBH	О	YDS	LG	TD	PD	FF	FR	TD	YDS	TK	S	Α	FF	FR	S	Α
2022	Jaguars	2	2	13	7	6	1	0	0.0	0.0	2	0	0	0	0	1	0	0	0	0	0	0	0	0	0	0	0
NFL TO	TALS	2	2	13	7	6	1	0	0.0	0.0	2	0	0	0	0	1	0	0	0	0	0	0	0	0	0	0	0

## SINGLE-GAME HIGHS: DEFENSIVE

**Total Tackles** 14 at Philadelphia Eagles, Oct 02, 2022 Tackles For Loss 1 at Tampa Bay Buccaneers, Dec 24, 2023 11 vs. Baltimore Ravens, Dec 17, 2023 1 at Houston Texans, Nov 26, 2023 ...7 more at 11. Interceptions 1 at New York Jets, Dec 22, 2022 Solo Tackles 8 vs. Baltimore Ravens, Dec 17, 2023 1 at Los Angeles Chargers, Sep 25, 2022 8 vs. Cincinnati Bengals, Dec 04, 2023 ...1 more at 1. ...1 more at 8. **Interception Return Yards** 19 at New York Jets, Dec 22, 2022 **Passes Defensed** 3 at Los Angeles Chargers, Sep 25, 2022 13 vs. Indianapolis Colts, Sep 18, 2022 3 vs. Indianapolis Colts, Sep 18, 2022 Longest Opp Fumble Return 17 at Kansas City Chiefs, Nov 13, 2022 **Fumble Recoveries** 1 at Cleveland Browns, Dec 10, 2023 13 at Cleveland Browns, Dec 10, 2023 1 at Indianapolis Colts, Sep 10, 2023 ...2 more at 1.

## SINGLE-GAME HIGHS - POSTSEASON: DEFENSIVE

Total Tackles 8 at Kansas City Chiefs, Jan 21, 2023 Passes Defensed 1 vs. Los Angeles Chargers, Jan 14, 2023 Tackles For Loss 1 vs. Los Angeles Chargers, Jan 14, 2023 Solo Tackles 4 vs. Los Angeles Chargers, Jan 14, 2023

#### 2023 GAME-BY-GAME REGULAR-SEASON STATISTICS (JAGUARS)

						TAC	CKLES				ΙN	ITERC	EPT	ONS		(	). Fl	JME	3		9	T			MIS	C		
DATE	OPPONENT	P/S	TK	S	Α	SK	YDS	TFL	YDS	QBH	NO	YDS	LG	TD	PD	FF	FR	TD	YDS	TK	S	A F	F	FR	S	Α	W/L	SCORE
09/10	at Colts	S	3	1	2	0.0	0.0	0	0	0	0	0	0	0	0	0	1	0	0	0	0	0	0	0	0	0	W	31-21
09/17	Chiefs	S	11	5	6	0.0	0.0	0	0	0	0	0	0	0	2	0	0	0	0	0	0	0	0	0	0	0	L	9-17
09/24	Texans	S	5	2	3	0.0	0.0	0	0	0	0	0	0	0	1	0	0	0	0	0	0	0	0	0	0	0	L	17-37
10/01	Falcons										C	N INA	CTI	/E LI	ST												W	23-7
10/08	at Bills										C	N INA	CTI	/E LI	ST												W	25-20
10/15	Colts	S	9	7	2	0.0	0.0	0	0	0	0	0	0	0	2	0	0	0	0	0	0	0	0	0	0	0	W	37-20
10/19	at Saints	S	11	5	6	0.0	0.0	0	0	0	0	0	0	0	1	0	0	0	0	0	0	0	0	0	0	0	W	31-24
10/29	at Steelers	S	9	7	2	0.0	0.0	0	0	0	0	0	0	0	0	0	0	0	0	0	0	0	0	0	0	0	W	20-10
11/12	49ers	S	10	7	3	0.0	0.0	0	0	0	0	0	0	0	0	0	0	0	0	0	0	0	0	0	0	0	L	3-34
11/19	Titans	S	11	5	6	0.0	0.0	0	0	0	0	0	0	0	0	0	0	0	0	0	0	0	0	0	0	0	W	34-14
11/26	at Texans	S	8	6	2	0.0	0.0	1	1	0	0	0	0	0	1	0	0	0	0	0	0	0	0	0	0	0	W	24-21
12/04	Bengals	S	11	8	3	0.0	0.0	0	0	0	0	0	0	0	0	0	0	0	0	0	0	0	0	0	0	0	L	31-34+
12/10	at Browns	S	11	4	7	0.0	0.0	0	0	0	0	0	0	0	0	0	1	0	13	0	0	0	0	0	0	0	L	27-31
12/17	Ravens	S	11	8	3	0.0	0.0	0	0	0	0	0	0	0	0	0	0	0	0	0	0	0	0	0	0	0	L	7-23
12/24	at Buccaneers	S	5	3	2	0.0	0.0	1	2	0	0	0	0	0	0	0	0	0	0	0	0	0	0	0	0	0	L	12-30
12/31	Panthers	S	7	3	4	0.0	0.0	0	0	0	0	0	0	0	0	0	0	0	0	0	0	0	0	0	0	0	W	26-0
2023 TC	TALS	14-14	122	71	51	0.0	0.0	2	3	0	0	0	0	0	7	0	2	0	13	0	0	0	0	0	0	0	9-7	

+ - Overtime

3 at Kansas City Chiefs, Jan 21, 2023

						TA	CKLES	;			IN	ITERC	EPT	ONS			0. Fl	JMB	}		ST			MI:	SC		
DATE	OPPONENT	P/S	TK	S	Α	SK	YDS	TFL	YDS	QBH	NO	YDS	LG	TD	PD	FF	FR	TD	YDS	TK	S A	FF	FR	S	Α	W/L	SCORE
09/11	at Commanders	S	11	8	3	0.0	0.0	0	0	0	0	0	0	0	0	0	0	0	0	0	0 0	0	0	0	0	L	22-28
09/18	Colts	S	6	3	3	0.0	0.0	0	0	0	1	13	13	0	3	0	0	0	0	0	0 0	0	0	0	0	W	24-0
09/25	at Chargers	S	7	5	2	0.0	0.0	0	0	0	1	10	10	0	3	0	0	0	0	0	0 0	0	0	0	0	W	38-10
10/02	at Eagles	S	14	4	10	0.0	0.0	0	0	0	0	0	0	0	0	0	0	0	0	0	0 0	0	0	0	0	L	21-29
10/09	Texans	S	11	6	5	0.0	0.0	0	0	0	0	0	0	0	0	0	0	0	0	0	0 0	0	0	0	0	L	6-13
10/16	at Colts	S	7	5	2	0.0	0.0	0	0	0	0	0	0	0	0	0	0	0	0	0	0 0	0	0	0	0	L	27-34
10/23	Giants	S	7	2	5	0.0	0.0	0	0	0	0	0	0	0	0	0	0	0	0	0	0 0	0	0	0	0	L	17-23
10/30	Broncos	S	5	0	5	0.0	0.0	0	0	1	0	0	0	0	0	0	0	0	0	0	0 0	0	0	0	0	L	17-21
11/06	Raiders	S	1	1	0	0.0	0.0	0	0	1	0	0	0	0	1	0	1	0	11	0	0 0	0	0	0	0	W	27-20
11/13	at Chiefs	S	3	2	1	0.0	0.0	0	0	0	0	0	0	0	0	0	1	0	17	0	0 0	0	0	0	0	L	17-27
11/27	Ravens	Р	3	2	1	0.0	0.0	0	0	0	0	0	0	0	0	0	0	0	0	0	0 0	0	0	0	0	W	28-27
12/04	at Lions	Р	6	2	4	0.0	0.0	0	0	0	0	0	0	0	0	0	0	0	0	0	0 0	0	0	0	0	L	14-40
12/11	at Titans	S	8	4	4	0.0	0.0	0	0	0	0	0	0	0	0	0	0	0	0	0	0 0	0	0	0	0	W	36-22
12/18	Cowboys	S	9	7	2	0.0	0.0	0	0	0	0	0	0	0	0	0	0	0	0	0	0 0	0	0	0	0	W	40-34+
12/22	at Jets	S	9	6	3	0.0	0.0	0	0	0	1	19	19	0	1	0	0	0	0	0	0 0	0	0	0	0	W	19-3
01/01	at Texans	S	6	1	5	0.0	0.0	0	0	0	0	0	0	0	0	0	0	0	0	0	0 0	0	0	0	0	W	31-3
01/07	Titans	S	2	1	1	0.0	0.0	0	0	0	0	0	0	0	0	0	0	0	0	0	0 0	0	0	0	0	W	20-16
2022 TO	TALS	17-15	115	59	56	0.0	0.0	0	0	2	3	42	19	0	8	0	2	0	28	0	0 0	0	0	0	0	9-8	

<sup>+ -</sup> Overtime

																		-									
						TAC	<b>(LES</b>			11	NTERC	EPT	IONS			0. F	UMB			S	Ì			MIS	C		
DATE	OPPONENT	P/S	TK	S	A S	K YE	S TF	L YDS	QBH	NO	YDS	LG	TD	PD	FF	FR	TD	YDS	TK	S	A	FF I	FR	S	Α	W/L	SCORE
01/14	Chargers	S	5	4	1 (	.0 0	.0	1 0	0	0	0	0	0	1	0	0	0	0	0	0	0	0	0	0	0	W	31-30
01/21	at Chiefs	S	8	3	5 (	.0 0	.0	0 0	2	0	0	0	0	0	0	0	0	0	0	0	0	0	0	0	0	L	20-27
2022 TO	OTALS	2-2	13	7	6 0	.0 0	.0	1 0	2	0	0	0	0	1	0	0	0	0	0	0	0	0	0	0	0	1-1	



# ROSS MATISCIK 46

**POSITION: LONG SNAPPER** HT: 6-0 WT: 240 DOB: 9-13-1996 **COLLEGE: BAYLOR HOMETOWN: MCKINNEY, TEXAS** ACQ: FA-'20

EXP: 4th YEAR



@rossmatiscik



@ross\_matiscik



Originally signed by Jacksonville as a rookie free agent on 4/28/20

### 2023 (Jaguars)

- 12/31 vs. CAR: Served as team's long snapper on nine special teams snaps
- 12/24 at T.B.: Served as team's long snapper on two special teams snaps
- 12/17 vs. BAL: Served as team's long snapper on six special teams snaps
  12/10 at CLE: Served as team's long snapper on 10 special teams snaps... Posted two tackles on special teams... Holds the most solo tackles by a long snapper in the NFL 12/4 vs. CIN: Served as team's long snapper on 11 special teams snaps... Recorded two tackles on special teams

- 11/26 at HOU: Served as team's long snapper on seven special teams snaps
  11/19 vs. TEN: Recorded one tackle, one forced fumble and one fumble recovery on special teams... Became the first longsnapper since
  49ers' LS Brian Jennings (2005) to record a forced fumble and a fumble recovery in a single game
- 11/12 vs. S.F.: Served as team's long snapper on six special teams snaps 10/29 at PIT: Served as team's long snapper on seven special teams snaps 10/19 at N.O.: Served as team's long snapper on 11 special teams snaps 10/15 vs. IND: Served as team's long snapper on 11 special teams snaps 10/15 vs. IND: Served as team's long snapper on 11 special teams snaps 10/15 vs. IND: Served as team's long snapper on 11 special teams snaps

- 10/8 at BUF: Served as team's long snapper on eight special teams snaps 10/1 vs. ATL: Served as team's long snapper on eight special teams snaps
- 9/24 vs. HOU: Served as team's long snapper on seven special teams snaps
- 9/17 vs. K.C.: Served as team's long snapper on eight special teams snaps and recorded one special teams tackle
- 9/10 at IND: Served as team's long snapper on ten special teams snaps and recorded one special teams tackle

## 2022 (Jaguars)

- Handled long snapping duties in all 17 regular season games and both postseason games... He recorded four special teams tackles (one
- 12/11 at TEN: Served as team's long snapper on six special teams snaps and recorded one special teams tackle
- 12/4 at DET: Served as team's long snapper on five special teams snaps and recorded one special teams tackle
- 10/16 at IND: Served as team's long snapper on six special teams snaps and recorded one special teams tackle

## 2021 (Jaguars)

- Handled long snapping duties in all 17 games in 2021
  10/17 vs. MIA: Handled long snapping duties, helping K Matthew Wright convert on the game-tying 54-yard and game-winning 53-yard
- 9/19 vs. DEN: Served as team's long snapper and recorded one special teams tackle on a punt return

## 2020 (Jaguars)

- Handled the team's long snapping duties in all 16 games on the season
- 9/13 vs. IND: Served as the team's long snapper in NFL debut

## COLLEGE

- Appeared in 52 games throughout his college career, seeing time as a longsnapper for punts and place kicks, while also appearing at
- Played in 14 games in 2019, snapping on all punts and kicks and made 13 tackles, including 1.0 sack
- Served as the team's longsnapper for all 13 games and made 11 tackles on defense in 2018
   Played in 12 games as a sophomore in 2017 and totaled four tackles, one fumble recovery and one forced fumble
   Played in 12 games as a freshman and served as the primary long snapper

- Attended McKinney Boyd (McKinney, Texas) High School and was a 2014 all-state selection at linebacker
- Father, Marty, played football at Bowling Green
- Brother, Paine, played football at Rice

		RI	ISS MATISCIK'S NFL REGULAR SEASON STATISTICS
DATE	TEAM	GP	
2020	Jaguars	16	
2021	Jaguars	17	
2022	Jaguars	17	
2023	Jaguars	16	
NFL TO	TALS	66	



			ROSS MATISCIK'S NFL POSTSEASON STATISTICS
DATE	TEAM	GP	
2022	Jaguars	2	
NFL TO	TALS	2	

DATE	OPPONENT		W/L	SC
09/10	at Colts	Р	W	31
09/17	Chiefs	Р	L	9.
09/24	Texans	Р	L	17
10/01	Falcons	Р	W	23
10/08	at Bills	Р	W	25-
10/15	Colts	Р	W	37-
10/19	at Saints	Р	W	31-
10/29	at Steelers	Р	W	20-
11/12	49ers	Р	L	3-3
11/19	Titans	Р	W	34-
11/26	at Texans	Р	W	24-
12/04	Bengals	Р	L	31-
12/10	at Browns	Р	L	27-
12/17	Ravens	Р	L	7-2
12/24	at Buccaneers	Р	L	12-
12/31	Panthers	Р	W	26
2023 TO	TALS	16	9-7	

<sup>+ -</sup> Overtime

# 2022 GAME-BY-GAME REGULAR-SEASON STATISTICS (JAGUARS)

DATE	OPPONENT		W/L	SCOR
09/11	at Commanders	Р	L	22-28
09/18	Colts	Р	W	24-0
09/25	at Chargers	Р	W	38-10
10/02	at Eagles	Р	L	21-29
10/09	Texans	Р	L	6-13
10/16	at Colts	Р	L	27-34
10/23	Giants	Р	L	17-23
10/30	Broncos	Р	L	17-21
11/06	Raiders	Р	W	27-20
11/13	at Chiefs	Р	L	17-27
11/27	Ravens	Р	W	28-27
12/04	at Lions	Р	L	14-40
12/11	at Titans	Р	W	36-22
12/18	Cowboys	Р	W	40-34+
12/22	at Jets	Р	W	19-3
01/01	at Texans	Р	W	31-3
01/07	Titans	Р	W	20-16
2022 TO	TALS	17	9-8	

<sup>+ -</sup> Overtime

DATE	OPPONENT		W/L	SCORE
01/14	Chargers	Р	W	31-30
01/21	at Chiefs	Р	L	20-27
2022 TO	OTALS	2	1-1	





# BRANDON MCMANUS 10

**POSITION: KICKER** HT: 6-3 WT: 201 DOB: 7-25-1991

**COLLEGE: TEMPLE** HOMETOWN: LANSDALE, PA.

ACQ: FA-'23 EXP: 10th YEAR



thekidmcmanus



thekidmcmanus



- Originally signed by Indianapolis as a rookie free agent on 4/30/13 Signed to a futures contract by the New York Giants on 8/25/13 Traded to Denver on 8/26/14

- Waived by Denver on 11/25/14
- Signed to Denver's practice squad on 12/5/14
   Signed to Denver's active roster on 12/6/14
- Signed by Jacksonville as a free agent on 5/25/23

#### PRO

### 2023 (Jaguars)

- Named Special Teams Player of the Month (October)
  12/31 vs. CAR: Successfully made all four field goal attempts and two extra points
  12/24 at T.B.: Served as team's kicker on two kickoffs and one onside kick
  12/17 vs. BAL: Made one extra point attempt
  12/10 at CLE: Made all four extra point attempts

- 12/4 vs. CIN: Made one field goal and four extra points
- 11/26 at HOU: Made three field goal attempts with one from 53 yards and one extra point... Recorded 300 extra points made in his career... His 23 field goals made this season is the third-most through Week 12 in franchise history
- 11/19 vs. TEN: Successfully converted both field goal attempts and four extra points... His 20 field goals this season are the third-most 11/12 vs. S.F.: Made a 37-yard field goal
   10/29 at PIT: Successfully converted all four of his field goal attempts, two of which were from 50+ yards... Ranks seventh all time in
- made 50+ yard field goals with 44
  10/19 at N.O.: Made a 43-yard field goal and four extra points... Reached 1,000 career-points across 151 games since 2014
  10/15 vs. IND: Made all three field goal attempts and four extra points

- 10/8 at BUF: Made a 44-yard field goal and two extra points
- 10/1 vs. ATL: Made all three field goal attempts and two extra points... 56-yard field goal in first half matched the fifth-longest in team history... Named AFC Special Teams Player of the Week 7/24 vs. HOU: Made a 33-yard field goal and two extra points
- 9/17 vs. K.C.: Successfully converted all three of his field goal attempts
- 9/10 at IND: Made a 45-yard field goal and four extra points

### 2022 (Broncos)

 Finished the season 28-of-36 on field goal attempts (77.8%), including 8-of-13 on attempts of 50+ yards... Also had 51 touchbacks on 71 kickoffs

#### 2021 (Broncos)

- Converted 26-of-31 field goal attempts (83.9 %)
  1/2 at LAC: Made a career-long 61-yard field goal in the second quarter

## 2020 (Broncos)

- Led the NFL with 10 successful field goals from 50+ vards
- Concluded the season 28-of-34 (82.4%) on his field goal attempts with a long of 58 yards
- Converted a field goal attempt of 50+ yards in three straight games

### 2019 (Broncos)

Finished his 2019 campaign 29-of-34 (85.3%) with a long of 53 yards

#### 2018 (Broncos)

Connected on 20-of-25 field goals (80.0%) and converted all 35 extra point attempts

#### 2017 (Broncos)

- Ended the season 24-of-32 (75.0%) on field goal attempts and a perfect 27-for-27 on extra point attempts
- 11/5 at PHI: Nailed a pair of 50-plus yard attempts (52, 53)

#### 2016 (Broncos)

Connected on 29 field goals—three from 50-plus yards on 34 attempts

#### 2015 (Broncos)

Did not miss a field goal attempt in the postseason en route to helping the Broncos win Super Bowl 50



• Set career-highs in both field goal percentage (85.7%) and field goals made (30) after finishing the season 30-of-35, including three game

winning kicks

Began the season converting his first 13 attempts

Named AFC Special Teams Player for the Month for October after connecting on 10-of-11 field goals, including the first two game-winning kicks of his career

#### 2014 (Broncos)

• Finished his first season nine-of-13 on field goal attempts... Had a career-high 64 touchbacks on 91 kickoffs

- Holds Temple University career records for points scored (338), field goals made (60) and attempted (83) and punting average (45.4)
  Named the recipient of the 2012 College Football Performance Awards Specialist Trophy as the nation's best overall kicker after converting 14-of-17 field goals and 32-of-33 extra point tries for 74 points
  Punted 54 times for 2,433 yards (45.1 avg.), including 15 kicks of 50-plus yards as a senior
  Earned All-Big East first team honors as a punter and was a second-team choice as a kicker

- He was a four-year letter winner as a kicker and punter at North Penn High School in Lansdale, Pa
  Selected to play in the 2009 Big 33 All-Star Game
  Majored in biology/pre-med at Temple

			BRAND	ON MCMANUS	S' NFL REGULA	R SEASON K	(ICKING STATI	STICS			
DATE	TEAM	GP	FGM	FGA	PCT.	LG	ХP	XPA	PCT.	BLK	PTS
2014	Broncos	15	9	13	69.2	44	41	41	100.0	0	68
2015	Broncos	16	30	35	85.7	57	35	36	97.2	0	125
2016	Broncos	16	29	34	85.3	55	32	33	97.0	0	119
2017	Broncos	16	24	32	75.0	53	27	27	100.0	2	99
2018	Broncos	16	20	25	80.0	53	35	35	100.0	0	95
2019	Broncos	16	29	34	85.3	53	25	26	96.2	0	112
2020	Broncos	15	28	34	82.4	58	24	27	88.9	2	108
2021	Broncos	17	26	31	83.9	61	33	34	97.1	1	111
2022	Broncos	17	28	36	77.8	55	25	27	92.6	2	109
2023	Jaguars	16	28	35	80.0	56	33	33	100.0	1	117
NFL TO	TALS	160	251	309	81.2	61	310	319	97.2	8	1,063

			BRAI	NDON MCMANI	JS' NFL POSTS	EASON KICK	ING STATIST	ICS			
DATE	TEAM	GP	FGM	FGA	PCT.	LG	ХP	XPA	PCT.	BLK	PTS
2014	Broncos	1	0	0	0.0	0	0	0	0.0	0	0
2015	Broncos	3	10	10	100.0	52	3	3	100.0	0	33
NFL TO	TALS	4	10	10	100.0	52	3	3	100.0	0	33

			BRANDON MC	CMANUS' NFL	REGULAR SE <i>i</i>	ASON FIELD-GO	DAL ACCURAC	Y STATISTICS			
DATE	TEAM	1-19	PCT.	20-29	PCT.	30-39	PCT.	40-49	PCT.	50+	PCT.
2014	Broncos	0-0	0.0	5-5	100.0	2-3	66.7	2-3	66.7	0-2	0.0
2015	Broncos	0-0	0.0	12-12	100.0	8-8	100.0	5-8	62.5	5-7	71.4
2016	Broncos	0-0	0.0	9-9	100.0	10-10	100.0	7-9	77.8	3-6	50.0
2017	Broncos	0-0	0.0	6-8	75.0	11-12	91.7	4-6	66.7	3-6	50.0
2018	Broncos	0-0	0.0	5-5	100.0	6-6	100.0	7-7	100.0	2-7	28.6
2019	Broncos	0-0	0.0	6-6	100.0	9-9	100.0	10-12	83.3	4-7	57.1
2020	Broncos	0-0	0.0	6-6	100.0	4-5	80.0	8-8	100.0	10-15	66.7
2021	Broncos	0-0	0.0	7-8	87.5	6-6	100.0	8-8	100.0	5-9	55.6
2022	Broncos	0-0	0.0	6-7	85.7	4-6	66.7	10-10	100.0	8-13	61.5
2023	Jaguars	0-0	0.0	4-4	100.0	9-9	100.0	10-12	83.3	5-10	50.0
NFL TO	TALS	0-0	0.0	66-70	94.3	69-74	93.2	71-83	85.5	45-82	54.9

			BRANDON MO	CMANUS' NFL I	POSTSEASON	FIELD-GOAL A	CCURACY STA	TISTICS			
DATE	TEAM	1-19	PCT.	20-29	PCT.	30-39	PCT.	40-49	PCT.	50+	PCT.
2014	Broncos	0-0	0.0	0-0	0.0	0-0	0.0	0-0	0.0	0-0	0.0
2015	Broncos	0-0	0.0	1-1	100.0	4-4	100.0	3-3	100.0	2-2	100.0
NFL TO	TALS	0-0	0.0	1-1	100.0	4-4	100.0	3-3	100.0	2-2	100.0

SINGLE-GAME HIGHS: KICKER

Field Goals Made 4 vs. Carolina Panthers, Dec 31, 2023

4 at Pittsburgh Steelers, Oct 29, 2023

...5 more at 4.

Field Goal Attempts 6 vs. Las Vegas Raiders, Jan 03, 2021

5 vs. Indianapolis Colts, Sep 18, 2016

...2 more at 5.

Longest Field Goals Made 61 at Los Angeles Chargers, Jan 02, 2022 58 vs. New Orleans Saints. Nov 29, 2020

Longest Field Goals Attempt 70 vs. Las Vegas Raiders, Jan 03, 2021

64 at Seattle Seahawks, Sep 12, 2022

...1 more at 64.

PATs Made 6 at Arizona Cardinals, Oct 18, 2018

6 vs. Dallas Cowboys, Sep 17, 2017

...1 more at 6.

PAT Attempts 6 at Arizona Cardinals, Oct 18, 2018

6 vs. Dallas Cowboys, Sep 17, 2017

...1 more at 6.

Points 14 vs. Carolina Panthers, Dec 31, 2023

14 vs. New York Jets, Sep 26, 2021

...2 more at 14.

Special Teams Tackles 1 at Los Angeles Chargers, Jan 02, 2022

1 at Pittsburgh Steelers, Sep 20, 2020

...7 more at 1.

**Kickoff Average**67.6 at Cincinnati Bengals, Dec 22, 2014
67.3 vs. Green Bay Packers, Nov 01, 2015

Extra Point Attempt Percentage 100.0 vs. Detroit Lions, Dec 12, 2021

100.0 at Houston Texans, Dec 08, 2019

...6 more at 100.0.

Field Goal Percentage 100.0 vs. Carolina Panthers, Dec 31, 2023

100.0 at Pittsburgh Steelers, Oct 29, 2023

...2 more at 100.0.

**Touchbacks** 8 at New York Jets, Oct 01, 2020

8 vs. Arizona Cardinals, Oct 05, 2014

SINGLE-GAME HIGHS - POSTSEASON: KICKER

Field Goals Made 5 vs. Pittsburgh Steelers, Jan 17, 2016 3 vs. Carolina Panthers, Feb 07, 2016

Field Goal Attempts 5 vs. Pittsburgh Steelers, Jan 17, 2016 3 vs. Carolina Panthers, Feb 07, 2016

**Longest Field Goals Made** 52 vs. New England Patriots, Jan 24, 2016 51 vs. Pittsburgh Steelers, Jan 17, 2016

Longest Field Goals Attempt 52 vs. New England Patriots, Jan 24, 2016 51 vs. Pittsburgh Steelers, Jan 17, 2016

PATs Made 2 vs. New England Patriots, Jan 24, 2016 1 vs. Carolina Panthers, Feb 07, 2016 PAT Attempts 2 vs. New England Patriots, Jan 24, 2016

Points 1 vs. Carolina Panthers, Feb 07, 2016 15 vs. Pittsburgh Steelers, Jan 17, 2016 10 vs. Carolina Panthers, Feb 07, 2016

Kickoff Average 65.3 vs. Carolina Panthers, Feb 07, 2016

65.0 vs. Pittsburgh Steelers, Jan 17, 2016 **Field Goal Percentage** 100.0 vs. Pittsburgh Steelers, Jan 17, 2016

6 vs. Pittsburgh Steelers, Jan 17, 2016 4 vs. Carolina Panthers, Feb 07, 2016

...1 more at 4.

## 2023 GAME-BY-GAME REGULAR-SEASON STATISTICS (JAGUARS)

Touchbacks

				FIELD GOA	LS			EXT	RA POINTS				
DATE	OPPONENT		FGM	FGA	PCT	LG	XP	XPA	PCT	BLK	PTS	W/L	SCORE
09/10	at Colts	Р	1	1	100.0	45	4	4	100.0	0	7	W	31-21
09/17	Chiefs	Р	3	3	100.0	49	0	0	0.0	0	9	L	9-17
09/24	Texans	Р	1	3	33.3	33	2	2	100.0	0	5	L	17-37
10/01	Falcons	Р	3	3	100.0	56	2	2	100.0	0	11	W	23-7
10/08	at Bills	Р	1	1	100.0	44	2	2	100.0	0	5	W	25-20
10/15	Colts	Р	3	3	100.0	51	4	4	100.0	0	13	W	37-20
10/19	at Saints	Р	1	1	100.0	43	4	4	100.0	0	7	W	31-24
10/29	at Steelers	Р	4	4	100.0	51	0	0	0.0	0	12	W	20-10
11/12	49ers	Р	1	1	100.0	37	0	0	0.0	0	3	L	3-34
11/19	Titans	Р	2	2	100.0	30	4	4	100.0	0	10	W	34-14
11/26	at Texans	Р	3	4	75.0	53	1	1	100.0	0	10	W	24-21
12/04	Bengals	Р	1	2	50.0	40	4	4	100.0	0	7	L	31-34+
12/10	at Browns	Р	0	0	0.0	0	3	3	100.0	0	3	L	27-31
12/17	Ravens	Р	0	2	0.0	0	1	1	100.0	0	1	L	7-23
12/24	at Buccaneers	Р	0	1	0.0	0	0	0	0.0	0	0	L	12-30
12/31	Panthers	Р	4	4	100.0	35	2	2	100.0	0	14	W	26-0
2023 TO	OTALS	16	28	35	0.08	56	33	33	100.0	0	117	9-7	

+ - Overtime

# 2022 GAME-BY-GAME REGULAR-SEASON STATISTICS (BRONCOS)

				FIELD GOA	LS			EXT	RA POINTS			
DATE	OPPONENT		FGM	FGA	PCT	LG	XP	XPA	PCT	BLK	PTS W	L SCORE
09/12	at Seahawks	Р	3	4	75.0	40	1	1	100.0	0	10 L	16-17
09/18	Texans	Р	3	3	100.0	50	1	1	100.0	0	10 W	16-9
09/25	49ers	Р	1	2	50.0	55	0	0	0.0	0	3 W	11-10
10/02	at Raiders	Р	1	1	100.0	28	2	3	66.7	0	5 L	23-32
10/06	Colts	Р	3	4	75.0	45	0	0	0.0	0	9 L	9-12+
10/17	at Chargers	P	3	3	100.0	51	1	1	100.0	0	10 L	16-19+
10/23	Jets	Р	1	2	50.0	44	0	1	0.0	0	3 L	9-16
10/30	at Jaguars	P	0	0	0.0	0	3	3	100.0	0	3 W	21-17
11/13	at Titans	Р	1	1	100.0	39	1	1	100.0	0	4 L	10-17
11/20	Raiders	Р	3	4	75.0	52	1	1	100.0	0	10 L	16-22+
11/27	at Panthers	P	1	2	50.0	27	1	1	100.0	0	4 L	10-23
12/04	at Ravens	Р	3	4	75.0	52	0	0	0.0	0	9 L	9-10
12/11	Chiefs	Р	0	0	0.0	0	4	4	100.0	0	4 L	28-34
12/18	Cardinals	Р	1	2	50.0	52	3	3	100.0	0	6 W	24-15
12/25	at Rams	Р	2	2	100.0	54	0	0	0.0	0	6 L	14-51
01/01	at Chiefs	P	1	1	100.0	49	3	3	100.0	0	6 L	24-27
01/08	Chargers	Р	1	1	100.0	33	4	4	100.0	0	7 W	31-28
2022 TO	OTALS	17	28	36	77.8	55	25	27	92.6	0	109 5-1	2

<sup>+ -</sup> Overtime



# CHAD MUMA 48

**POSITION: LINEBACKER** HT: 6-3 WT: 239 DOB: 8-18-1999 **COLLEGE: WYOMING** HOMETOWN: LONE TREE, COLO.

ACQ: D3-'22 EXP: 2nd YEAR





## **KEY TRANSACTIONS**

Originally drafted by Jacksonville in the third round (70th overall) in the 2022 draft

#### 2023 (Jaguars)

- 12/31 vs. CAR: Saw action on special teams
- 12/24 at T.B.: Saw action on special teams
- 12/17 vs. BAL: Saw action at linebacker and on special teams 12/10 at CLE: Saw action at linebacker and on special teams
- 12/4 vs. CIN: Saw action at linebacker and on special teams
- 11/26 at HOU: Saw action at linebacker and on special teams
- 11/19 vs. TEN: Saw action at linebacker and on special teams
- 11/12 vs. S.F.: Recorded two tackles on special teams 10/29 at PIT: Saw action on special teams
- 10/19 at N.O.: Saw action at linebacker and on special teams 10/15 vs. IND: Saw action on special teams
- 10/8 at BUF: Started at linebacker and recorded three solo tackles... Posted one tackle on special teams
- 10/1 vs. ATL: Started at linebacker and posted seven tackles (three solo) and two passes defensed... Also saw action on special teams
- 9/24 vs. HOU: Recorded two total tackles and saw action on special teams
- 9/17 vs. K.C.: Saw action at linebacker and on special teams
- 9/10 at IND: Saw action on defense and special teams

#### 2022 (Jaguars)

- Saw action in 16 regular season games with two and both postseason games... In the regular season he posted 37 tackles (22 solo), three tackles for loss, three quarterback hits, 1.5 sacks and one pass defensed... On special teams he posted nine tackles (five solo).... In the posted three solo tackles
- 1/7 vs. TEN: Saw action at linebacker and on special teams and posted seven tackles (five solo), including one tackle for loss
- 12/4 at DET: Started at linebacker and posted 11 tackles (seven solo) and 1.5 sack
- 11/27 vs. BAL: Made his first career start at linebacker and played all 72 defensive snaps and 9 special teams snaps... Muma recorded a career high in tackles (9) and solo tackles (4)

## COLLEGE

- Named 2021 Second Team All American by both the Walter Camp Football Foundation and Pro Football Focus (PFF)
- 2021 Third Team All-America selection by Associated Press
- 2021 Third Team Att-America Selection by Associated Press
  One of only six national finalists for this year's Butkus Award, honoring the nation's best linebacker, and he was one of 18 national semifinalists for the Chuck Bednarik Award, recognizing the nation's outstanding defensive player
  Ranked No. 3 in the nation in solo tackles (6.5 per game) and ranked No. 4 in the nation in total tackles (10.9 per game) for the 2021 season
  Tied for No. 2 in the nation in interceptions returned for touchdowns, with two "Pick Sixes" on the year
  Credited with 142 tackles for the 2021 season, which ranks as the fourth best single season total in school history

- Tallied 267 career total tackles
- Elected a team captain as both a junior and senior at Wyoming

- Nearing completion of his bachelor's degree in mechanical engineering
   Named to the National Football Foundation Hampshire Honor Society in 2022
   Earned Academic All-Mountain West Conference honors four consecutive years
- The son of former Wyoming Cowboy Ty Muma, who lettered for the Cowboys in 1990 and '91

## REGULAR SEASON COMPARISON: DEFENSIVE - TENNESSEE TITANS

			7	ACKLES									MISC	
DATE OPP	W/L	GP/GS	TOT	SOLO	ASST	SACK	YDS.	INT	TFL	PD	QBH	TD	FF	FR
1/7/23 JAX vs. TEN	W	Р	7	5	2	0.0	0.0	0	1	0	0	0	0	0
11/19/2 JAX vs. TEN	W	Р	0	0	0	0.0	0.0	0	0	0	0	0	0	0
TOTALS	2/0	2/0	7	5	2	0.0	0.0	0	1	0	0	0	0	0

					CHAD	MU	MA'S	NFL RI	EGUL	AR SE	ASON	DEFE	NSIVE	STA	TIST	CS											
TACKLES INTERCEPTIONS O. FUMB ST MISC															SC												
DATE	TEAM	GP	GS	ΤK	S	Α	TFL	YDS	SK	YDS	QBH	О	YDS	LG	TD	PD	FF	FR	TD	YDS	ΤK	S	Α	FF	FR	S	Α
2022	Jaguars	16	2	37	22	15	3	4	1.5	2.0	3	0	0	0	0	1	0	0	0	0	9	5	4	0	0	0	0
2023	Jaguars	16	2	12	5	7	0	0	0.0	0.0	0	0	0	0	0	2	0	0	0	0	3	3	0	0	0	0	0
NFL TO	TALS	32	4	49	27	22	3	4	1.5	2.0	3	0	0	0	0	3	0	0	0	0	12	8	4	0	0	0	0



					CH	ĄΙ	MUM	A'S N	£ PO	ISTSE/	ASON E	EFEN	ISIVE	STAT	STIC	S											
							T	ACKLE	S			I	NTERO	EPT	ONS	;		0. F	UME	}			ST			MIS	C
DATE	TEAM	GP	GS	TK	S	Α	TFL	YDS	SK	YDS	QBH	8	YDS	LG	TD	PD	FF	FR	TD	YDS	TK	S	Α	FF	FR	S	Α
2022	Jaguars	2	0	3	3	0	0	0	0.0	0.0	0	0	0	0	0	0	0	0	0	0	0	0	0	0	0	0	0
NFL TO	TALS	2	0	3	3	0	0	0	0.0	0.0	0	0	0	0	0	0	0	0	0	0	0	0	0	0	0	0	0

## SINGLE-GAME HIGHS: DEFENSIVE

**Tackles For Loss** 

Total Tackles 11 at Detroit Lions, Dec 04, 2022 9 vs. Baltimore Ravens, Nov 27, 2022 Solo Tackles 7 at Detroit Lions, Dec 04, 2022

7 at Detroit Lions, Dec 04, 2022 5 vs. Tennessee Titans, Jan 07, 2023

Sacks 1.5 at Detroit Lions, Dec 04, 2022

Passes Defensed 2 vs. Atlanta Falcons, Oct 01, 2023

1 vs. Las Vegas Raiders, Nov 06, 2022 2 at Detroit Lions, Dec 04, 2022

Special Teams Tackles 3 vs. Indianapolis Colts, Sep 18, 2022 2 vs. San Francisco 49ers, Nov 12, 2023

...1 more at 2.

## SINGLE-GAME HIGHS - POSTSEASON: DEFENSIVE

Total Tackles 3 vs. Los Angeles Chargers, Jan 14, 2023 Solo Tackles 3 vs. Los Angeles Chargers, Jan 14, 2023

## 2023 GAME-BY-GAME REGULAR-SEASON STATISTICS (JAGUARS)

			TACKLES							IN	ITERC	EPTI	ONS			0. F	UMB				ST			MIS	С			
DATE	OPPONENT	P/S	TK	S	Α	SK	YDS	TFL	YDS	QBH	NO	YDS	LG	TD	PD	FF	FR	TD	YDS	TK	S	Α	FF	FR	S	Α	W/L	SCORE
09/10	at Colts	Р	0	0	0	0.0	0.0	0	0	0	0	0	0	0	0	0	0	0	0	0	0	0	0	0	0	0	W	31-21
09/17	Chiefs	Р	0	0	0	0.0	0.0	0	0	0	0	0	0	0	0	0	0	0	0	0	0	0	0	0	0	0	L	9-17
09/24	Texans	Р	2	0	2	0.0	0.0	0	0	0	0	0	0	0	0	0	0	0	0	0	0	0	0	0	0	0	L	17-37
10/01	Falcons	S	7	3	4	0.0	0.0	0	0	0	0	0	0	0	2	0	0	0	0	0	0	0	0	0	0	0	W	23-7
10/08	at Bills	S	3	2	1	0.0	0.0	0	0	0	0	0	0	0	0	0	0	0	0	1	1	0	0	0	0	0	W	25-20
10/15	Colts	Р	0	0	0	0.0	0.0	0	0	0	0	0	0	0	0	0	0	0	0	0	0	0	0	0	0	0	W	37-20
10/19	at Saints	Р	0	0	0	0.0	0.0	0	0	0	0	0	0	0	0	0	0	0	0	0	0	0	0	0	0	0	W	31-24
10/29	at Steelers	Р	0	0	0	0.0	0.0	0	0	0	0	0	0	0	0	0	0	0	0	0	0	0	0	0	0	0	W	20-10
11/12	49ers	Р	0	0	0	0.0	0.0	0	0	0	0	0	0	0	0	0	0	0	0	2	2	0	0	0	0	0	L	3-34
11/19	Titans	Р	0	0	0	0.0	0.0	0	0	0	0	0	0	0	0	0	0	0	0	0	0	0	0	0	0	0	W	34-14
11/26	at Texans	Р	0	0	0	0.0	0.0	0	0	0	0	0	0	0	0	0	0	0	0	0	0	0	0	0	0	0	W	24-21
12/04	Bengals	Р	0	0	0	0.0	0.0	0	0	0	0	0	0	0	0	0	0	0	0	0	0	0	0	0	0	0	L	31-34+
12/10	at Browns	Р	0	0	0	0.0	0.0	0	0	0	0	0	0	0	0	0	0	0	0	0	0	0	0	0	0	0	L	27-31
12/17	Ravens	Р	0	0	0	0.0	0.0	0	0	0	0	0	0	0	0	0	0	0	0	0	0	0	0	0	0	0	L	7-23
12/24	at Buccaneers	Р	0	0	0	0.0	0.0	0	0	0	0	0	0	0	0	0	0	0	0	0	0	0	0	0	0	0	L	12-30
12/31	Panthers	Р	0	0	0	0.0	0.0	0	0	0	0	0	0	0	0	0	0	0	0	0	0	0	0	0	0	0	W	26-0
2023 TO	TALS	16-2	12	5	7	0.0	0.0	0	0	0	0	0	0	0	2	0	0	0	0	3	3	0	0	0	0	0	9-7	

<sup>+ -</sup> Overtime

#### 2022 GAME-BY-GAME REGULAR-SEASON STATISTICS (JAGUARS)

						TA	CKLE	S			IN	TERC	ΕΡΤ	ONS			0. F	UME	3			ST			MIS	C		
DATE	OPPONENT	P/S	TK	S	Α	SK	YDS	TFL	YDS	QBH	NO	YDS	LG	TD	PD	FF	FR	TD	YDS	TK	S	Α	FF	FR	S	Α	W/L	SCORE
09/11	at Commanders	Р	0	0	0	0.0	0.0	0	0	0	0	0	0	0	0	0	0	0	0	1	0	1	0	0	0	0	L	22-28
09/18	Colts	Р	0	0	0	0.0	0.0	0	0	0	0	0	0	0	0	0	0	0	0	3	1	2	0	0	0	0	W	24-0
09/25	at Chargers	Р	0	0	0	0.0	0.0	0	0	0	0	0	0	0	0	0	0	0	0	0	0	0	0	0	0	0	W	38-10
10/02	at Eagles	Р	0	0	0	0.0	0.0	0	0	0	0	0	0	0	0	0	0	0	0	0	0	0	0	0	0	0	L	21-29
10/09	Texans	Р	1	0	1	0.0	0.0	0	0	0	0	0	0	0	0	0	0	0	0	0	0	0	0	0	0	0	L	6-13
10/16	at Colts	Р	0	0	0	0.0	0.0	0	0	0	0	0	0	0	0	0	0	0	0	0	0	0	0	0	0	0	L	27-34
10/23	Giants	Р	0	0	0	0.0	0.0	0	0	0	0	0	0	0	0	0	0	0	0	0	0	0	0	0	0	0	L	17-23
10/30	Broncos	Р	0	0	0	0.0	0.0	0	0	0	0	0	0	0	0	0	0	0	0	2	1	1	0	0	0	0	L	17-21
11/06	Raiders	Р	0	0	0	0.0	0.0	0	0	0	0	0	0	0	1	0	0	0	0	1	1	0	0	0	0	0	W	27-20
11/13	at Chiefs	Р	5	3	2	0.0	0.0	0	0	0	0	0	0	0	0	0	0	0	0	0	0	0	0	0	0	0	L	17-27
11/27	Ravens	S	9	4	5	0.0	0.0	0	0	0	0	0	0	0	0	0	0	0	0	0	0	0	0	0	0	0	W	28-27
12/04	at Lions	S	11	7	4	1.5	2.0	2	2	2	0	0	0	0	0	0	0	0	0	0	0	0	0	0	0	0	L	14-40
12/11	at Titans											IN	ACT	IVE													W	36-22
12/18	Cowboys	Р	0	0	0	0.0	0.0	0	0	0	0	0	0	0	0	0	0	0	0	1	1	0	0	0	0	0	W	40-34+
12/22	at Jets	Р	0	0	0	0.0	0.0	0	0	0	0	0	0	0	0	0	0	0	0	0	0	0	0	0	0	0	W	19-3
01/01	at Texans	Р	4	3	1	0.0	0.0	0	0	1	0	0	0	0	0	0	0	0	0	1	1	0	0	0	0	0	W	31-3
01/07	Titans	Р	7	5	2	0.0	0.0	1	2	0	0	0	0	0	0	0	0	0	0	0	0	0	0	0	0	0	W	20-16
2022 TO	TALS	16-2	37	22	15	1.5	2.0	3	4	3	0	0	0	0	1	0	0	0	0	9	5	4	0	0	0	0	9-8	

<sup>+ -</sup> Overtime

						T	ACKL	ES			١N	ITERC	EPT	IONS	;		0. F	UMB	}			ŝΤ			MIS	C		
DATE	OPPONENT	P/S	TK	S	Α	SK	YDS	TFL	YDS	QBH	NO	YDS	LG	TD	PD	FF	FR	TD	YDS	TK	S	Α	FF	FR	S	Α	W/L	SCORE
01/14	Chargers	Р	3	3	0	0.0	0.0	0	0	0	0	0	0	0	0	0	0	0	0	0	0	0	0	0	0	0	W	31-30
01/21	at Chiefs	Р	0	0	0	0.0	0.0	0	0	0	0	0	0	0	0	0	0	0	0	0	0	0	0	0	0	0	L	20-27
2022 TO	TALS	2-0	3	3	0	0.0	0.0	0	0	0	0	0	0	0	0	0	0	0	0	0	0	0	0	0	0	0	1-1	





# FOYESADE OLUOKUN 23

**POSITION: LINEBACKER** HT: 6-2 WT: 230 DOB: 8-2-1995 **COLLEGE: YALE** HOMETOWN: ST. LOUIS, MO. ACQ: UFA (ATL)-'22 EXP: 6th YEAR



@foyelicious



@foyelicious



# **KEY TRANSACTIONS**

- Originally drafted by Atlanta in the sixth round (200th overall) of the 2018 draft
   Signed by Jacksonville as an unrestricted free agent on 3/16/22

#### PRO

#### 2023 (Jaguars)

- 12/31 vs. CAR: Started at linebacker and played all 54 defensive snaps... Recorded six total tackles (three solo), one pass defensed and
- one quarterback hit... Saw action on special teams

   12/24 at T.B.: Started at linebacker and played all 74 defensive snaps... Posted 12 total tackles (seven solo) and one quarterback hit... Became the fifth player in the NFL since 2000 to record three consecutive seasons with at least 150 tackles... Reached 500-career solo tackles... Saw action on special teams

  12/17 vs. BAL: Started at linebacker and played all 70 defensive snaps... Recorded 10 total tackles (eight solo) and one quarterback hit...
- Saw action on special teams
- 12/10 at CLE: Started at linebacker and played all 76 defensive snaps... Posted seven total tackles (five solo) and one tackle for loss... Saw action on special teams
  12/4 vs. CIN: Started at linebacker and played 72 of 73 defensive snaps... Recorded 13 tackles (eight solo) and one quarterback hit... Saw
- action on special teams
  11/26 at HOU: Started at linebacker and posted 12 total tackles (nine solo) and saw action on special teams... Surpassed 300 total tackles
- as a Jaguar 11/19 vs. TEN: Started at linebacker and recorded six total tackles (two solo), one fumble recovery and a 0.5 sack... Saw action on special
- 11/12 vs. S.F.: Started at linebacker and played all 62 defensive snaps and six snaps on special teams... Recorded nine total tackles (six solo) including three tackles for losses... Posted 2.0 sacks for a nine-yard loss, marking a single-game career-high sacks
  10/29 at PIT: Started at linebacker and played all 67 defensive snaps and five snaps on special teams... Posted 11 total tackles (nine solo), one quarterback hit and one forced fumble... Marked his sixth game recording double-digit tackles this season... Ranks third in the league for most tackles at 92
- for most tackles at 92
- 10/19 at N.O.: Started at linebacker and played all 90 defensive snaps and six snaps on special teams... Posted 14 total tackles (nine solo), two passes defensed and a 24-yard interception resulting in a touchdown for the first time in his career 10/15 vs. IND: Started at linebacker and played all 78 defensive snaps... Recorded 15 total tackles (10 solo), two passes defensed and one
- tackle for loss... Tied the most tackles in a single game against the Colts in team history

  10/8 at BUF: Started at linebacker and played all 60 defensive snaps... Posted seven total tackles (five solo) and one quarterback hit...
- v action on special teams
- 10/1 vs. ATL: Started at linebacker and played all 58 defensive snaps...Recorded nine total tackles (eight solo) including three tackles for loss...Posted one fumble recovery and saw action on special teams

  9/24 vs. HOU: Started at linebacker and played all 56 defensive snaps... Posted 14 total tackles (eight solo) marking his sixth consecutive
- game with double digit tackles
  9/17 vs. K.C.: Started at linebacker and played all 67 defensive snaps... Recorded 10 combined tackles (six solo) and a fumble recovery...
- Posted double digit tackles for the fifth consecutive game dating back to last season 9/10 at IND: Started at linebacker and posted 12 total tackles (eight solo), one quarterback hit and one pass defensed... Played all

## 2022 (Jaguars)

• Voted a captain for the 2022 season

defensive snaps and four plays on special teams

- Started all 17 games and both postseason games... In the regular season he led the NFL with 184 tackles (128 solo), 12 tackles for loss, • Started at 17 games and both postseason games... In the regular season he ted the NFL with 164 tackles (126 solo), 12 tackles for loss, five passes defensed, 2.0 sacks, two forced fumbles, and two fumble recoveries... In the postseason he posted 27 tackles (12 solo) and two quarterback hits... Oluokun's 184 single-season total tackles and 128 solo tackles are the most in franchise history
  • 1/7 vs. TEN: Started at linebacker and recorded a team-leading 13 tackles (eight solo), 1.0 sack, and one pass defensed
  • 12/22 at NYJ: Started at linebacker and recorded six tackles (three solo), one QB hit, two passes defensed, and two forced fumbles
  • 12/18 vs. DAL: Started at linebacker and recorded 14 tackles (9 solo), including one tackle for loss... Oluokun surpassed 600 career

- tackles in the game
- 11/27 vs. BAL: Recorded a career-high 18 tackles (13 solo)... Oluokun's 18 tackles tied for the third-most single-game tackles in the 2022 season and were the most by any Jaquars player since LB Paul Posluszny recorded 18 in 2015

#### 2021 (Falcons)

- Started all 17 games totaling 192 total tackles (102 solo), four tackles for loss, seven quarterback hits, one forced fumble, 2.0 sacks, three interceptions and six passes defensed
  In 2021, led the NFL in tackles (192) and also set new single-season career-highs in passes defensed (six), interceptions (three)
  9/26 at NYG: Matched his career-high with 14 total tackles (nine solo), one tackle for loss and one quarterback hit in Week 3 vs. the New York Circles
- York Giants

#### 2020 (Falcons)

- Set single-season career-highs in sacks (3.0), forced fumbles (four) and quarterback hits (nine) in 15 games with 15 starts in 2020
   11/8 vs. DEN: Recorded 10 tackles and 1.0 sack

## 2019 (Falcons)



Recorded 56 tackles (32 solo), two tackles for loss and six special teams tackles in 16 games in 2019

#### 2018 (Falcons)

During rookie campaign, played in 16 games with seven starts, tallying 89 tackles (50 solo), two tackles for loss, two QB hits, one pass defensed and one special teams tackle

- Played in 42 total games for the Bulldogs and tallied 271 total tackles, 13.5 tackles for loss, and four interceptions
  Made 75 total stops in 2016, earning Ivy League Honor Roll in games against Cornell and Princeton
  Played in just three games before suffering an injury in 2015. Blocked two FG attempts with eight tackles and two pass breakups
  Earned second-team All-Ivy League honors after playing in all 10 games and tallying a team-high 79 total tackles (36 solo) with two interceptions, one blocked kick, two pass breakups, and 1.5 tackles for a loss in 2014
  Named a second-team All-Ivy League performer after starting all 10 games during his freshman season... Received Yale's Charles Loftus Award for the most valuable freshman, posting 59 tackles, one tackle for loss, and four pass breakups

- Attended the 2023 DUUUVAL Draft Party at Daily's Place as a player panelist
  Named all-league, all-district, and first-team all-state during his senior year at Johns Burroughs High School
  Earned eight varsity letters between football and basketball and was a team captain, all-league, and all-district in basketball
- Played high school football with Dallas Cowboys running back Ezekiel Elliott
   In 2019, he served as a celebrity chef at a March of Dimes fundraiser at the College Football Hall of Fame
   <a href="https://www.foyeoluokun.com/">https://www.foyeoluokun.com/</a> (Has his own clothing line and website)

				FOYES	SADE	OLUOI	(UN'S	NFL I	REGU	LAR S	EASON	l DEF	ENSIV	E ST	ATIS	TICS											
							TAC	KLES					NTERC	EPT	ONS	3		0. F	UME	3			ST			MIS	SC
DATE	TEAM	GP	GS	TK	S	Α	TFL	YDS	SK	YDS	QBH	NO	YDS	LG	TD	PD	FF	FR	TD	YDS	TK	S	Α	FF	FR	S	Α
2018	Falcons	16	7	89	55	34	2	4	0.0	0.0	2	0	0	0	0	1	1	0	0	0	2	1	1	0	0	0	0
2019	Falcons	16	3	56	32	24	2	3	0.0	0.0	0	0	0	0	0	0	1	0	0	0	6	4	2	0	0	0	0
2020	Falcons	15	15	117	78	39	4	18	3.0	19.0	9	2	65	51	0	4	4	1	0	0	0	0	0	0	0	0	0
2021	Falcons	17	17	192	102	90	4	19	2.0	14.0	7	3	80	56	0	6	1	0	0	0	0	0	0	0	0	0	0
2022	Jaguars	17	17	184	128	56	12	26	2.0	12.0	9	0	0	0	0	5	2	2	0	0	0	0	0	0	0	0	0
2023	Jaguars	16	16	166	108	58	8	21	2.5	13.0	10	1	24	24t	1	6	1	3	0	0	0	0	0	0	0	0	0
NFL TO	TALS	97	75	804	503	301	32	91	9.5	58.0	37	6	169	56	1	22	10	6	0	0	8	5	3	0	0	0	0

				FO	YES	ADE	OLUO	KUN'S	NFL	POSTS	EASON	DEF	ENSIV	E ST	ATIS	TICS											
							TΑ	CKLES	3			11	NTERC	EPT					UME				ST			MI:	SC
DATE	TEAM	GP	GS	TK	S	Α	TFL	YDS	SK	YDS	QBH	NO	YDS	LG	TD	PD	FF	FR	TD	YDS	TK	S	Α	FF	FR	S	Α
2022	Jaguars	2	2	27	12	15	0	0	0.0	0.0	2	0	0	0	0	0	0	0	0	0	0	0	0	0	0	0	0
NFL TO	TALS	2	2	27	12	15	0	0	0.0	0.0	2	0	0	0	0	0	0	0	0	0	0	0	0	0	0	0	0

## SINGLE-GAME HIGHS: DEFENSIVE

Total Tackles	18 vs. Baltimore Ravens, Nov 27, 2022 16 at Philadelphia Eagles, Oct 02, 2022 1 more at 16.	Fumble Recoveries	1 vs. Tennessee Titans, Nov 19, 2023 1 vs. Atlanta Falcons, Oct 01, 2023
Solo Tackles	13 vs. Baltimore Ravens, Nov 27, 2022 12 at Philadelphia Eagles, Oct 02, 2022 1 more at 12.	Tackles For Loss	4 more at 1. 3 vs. San Francisco 49ers, Nov 12, 2023 3 vs. Atlanta Falcons, Oct 01, 20232 more at 3.
Sacks	2.0 vs. San Francisco 49ers, Nov 12, 2023 1.0 vs. Tennessee Titans, Jan 07, 2023 6 more at 1.0.	Interceptions	1 at New Orleans Saints, Oct 19, 2023 1 at Buffalo Bills, Jan 02, 2022 4 more at 1.
Passes Defensed	2 at New Orleans Saints, Oct 19, 2023 2 vs. Indianapolis Colts, Oct 15, 2023	Interception Return Yards	56 at Miami Dolphins, Oct 24, 2021 51 at Kansas City Chiefs, Dec 27, 2020
Forced Fumbles	2 more at 2. 3 at Dallas Cowboys, Sep 20, 2020 2 at New York Jets. Dec 22, 2022	Special Teams Tackles	2 vs. Los Angeles Rams, Oct 20, 2019 1 vs. Carolina Panthers, Dec 08, 2019 5 more at 1.

## SINGLE-GAME HIGHS - POSTSEASON: DEFENSIVE

Total Tackles 14 at Kansas City Chiefs, Jan 21, 2023 Solo Tackles 8 vs. Los Angeles Chargers, Jan 14, 2023 13 vs. Los Angeles Chargers, Jan 14, 2023 4 at Kansas City Chiefs, Jan 21, 2023

						TAC	CKLES				11	NTERC	EPTI	ONS	;		0. F	UME	3		S	I		M	1ISC	2		
DATE	OPPONENT	P/S	TK	S	Α	SK	YDS	TFL	YDS	QBH	NO	YDS	LG	TD	PD	FF	FR	TD	YDS	TK	S	\ FF	FR		S.	Α	W/L	SCORE
09/10	at Colts	S	13	8	5	0.0	0.0	0	0	1	0	0	0	0	1	0	0	0	0	0	0 (	) (	) (	)	0	0	W	31-21
09/17	Chiefs	S	10	6	4	0.0	0.0	0	0	0	0	0	0	0	0	0	1	0	0	0	0 (	) (		)	0	0	L	9-17
09/24	Texans	S	14	8	6	0.0	0.0	0	0	0	0	0	0	0	0	0	0	0	0	0	0 (	) (	) (	)	0	0	L	17-37
10/01	Falcons	S	9	8	1	0.0	0.0	3	9	0	0	0	0	0	0	0	1	0	0	0	0 (	) (		)	0	0	W	23-7
10/08	at Bills	S	6	4	2	0.0	0.0	0	0	1	0	0	0	0	0	0	0	0	0	0	0 (	) (		)	0	0	W	25-20
10/15	Colts	S	15	10	5	0.0	0.0	1	1	0	0	0	0	0	2	0	0	0	0	0	0 (	) (	) (	)	0	0	W	37-20
10/19	at Saints	S	14	9	5	0.0	0.0	0	0	0	1	24	24	1	2	0	0	0	0	0	0 (	) (		)	0	0	W	31-24
10/29	at Steelers	S	11	9	2	0.0	0.0	0	0	1	0	0	0	0	0	1	0	0	0	0	0 (	) (		)	0	0	W	20-10
11/12	49ers	S	9	6	3	2.0	9.0	3	11	2	0	0	0	0	0	0	0	0	0	0	0 (	) (		)	0	0	L	3-34
11/19	Titans	S	6	1	5	0.5	4.0	0	0	1	0	0	0	0	0	0	1	0	0	0	0 (	) (		)	0	0	W	34-14
11/26	at Texans	S	11	8	3	0.0	0.0	0	0	0	0	0	0	0	0	0	0	0	0	0	0 (	) (		)	0	0	W	24-21
12/04	Bengals	S	13	8	5	0.0	0.0	0	0	1	0	0	0	0	0	0	0	0	0	0	0 (	) (		)	0	0	L	31-34+
12/10	at Browns	S	7	5	2	0.0	0.0	1	0	0	0	0	0	0	0	0	0	0	0	0	0 (	) (	) (	)	0	0	L	27-31
12/17	Ravens	S	10	8	2	0.0	0.0	0	0	1	0	0	0	0	0	0	0	0	0	0	0 (	) (	(	)	0	0	L	7-23
12/24	at Buccaneers	S	12	7	5	0.0	0.0	0	0	1	0	0	0	0	0	0	0	0	0	0	0 (	) (	) (	)	0	0	L	12-30
12/31	Panthers	S	6	3	3	0.0	0.0	0	0	1	0	0	0	0	1	0	0	0	0	0	0 (	) (	) (	)	0	0	W	26-0
2023 TO	OTALS	16-16	166	108	58	2.5	13.0	8	21	10	1	24	24T	1	6	1	3	0	0	0	0 (	) (	0	)	0	0	9-7	

<sup>+ -</sup> Overtime

# 2022 GAME-BY-GAME REGULAR-SEASON STATISTICS (JAGUARS)

							-/										<i>,</i> ,,,,,,,	"…									
						TAC	KLES				IN	TERC	EPT	IONS			0. F	UME	3		S.			MIS	SC		
DATE	OPPONENT	P/S	TK	S	Α	SK	YDS	TFL	YDS	QBH	NO	YDS	LG	TD	PD	FF	FR	TD	YDS	ΤK	S A	FF	FR	S	Α	W/L	SCORE
09/11	at Commanders	S	10	6	4	0.0	0.0	0	0	0	0	0	0	0	0	0	1	0	0	0	0 0	0	0	0	0	L	22-28
09/18	Colts	S	4	3	1	0.0	0.0	0	0	2	0	0	0	0	1	0	0	0	0	0	0 0	0	0	0	0	W	24-0
09/25	at Chargers	S	8	7	1	0.0	0.0	0	0	1	0	0	0	0	0	0	1	0	0	0	0 0	0	0	0	0	W	38-10
10/02	at Eagles	S	16	12	4	0.0	0.0	3	4	0	0	0	0	0	0	0	0	0	0	0	0 0	0	0	0	0	L	21-29
10/09	Texans	S	8	6	2	1.0	8.0	2	8	2	0	0	0	0	0	0	0	0	0	0	0 0	0	0	0	0	L	6-13
10/16	at Colts	S	12	6	6	0.0	0.0	0	0	1	0	0	0	0	0	0	0	0	0	0	0 0	0	0	0	0	L	27-34
10/23	Giants	S	12	6	6	0.0	0.0	1	1	0	0	0	0	0	0	0	0	0	0	0	0 0	0	0	0	0	L	17-23
10/30	Broncos	S	9	8	1	0.0	0.0	0	0	0	0	0	0	0	0	0	0	0	0	0	0 0	0	0	0	0	L	17-21
11/06	Raiders	S	9	7	2	0.0	0.0	1	0	0	0	0	0	0	0	0	0	0	0	0	0 0	0	0	0	0	W	27-20
11/13	at Chiefs	S	7	7	0	0.0	0.0	0	0	0	0	0	0	0	0	0	0	0	0	0	0 0	0	0	0	0	L	17-27
11/27	Ravens	S	18	13	5	0.0	0.0	3	2	0	0	0	0	0	0	0	0	0	0	0	0 0	0	0	0	0	W	28-27
12/04	at Lions	S	15	11	4	0.0	0.0	0	0	1	0	0	0	0	0	0	0	0	0	0	0 0	0	0	0	0	L	14-40
12/11	at Titans	S	14	10	4	0.0	0.0	0	0	0	0	0	0	0	0	0	0	0	0	0	0 0	0	0	0	0	W	36-22
12/18	Cowboys	S	14	10	4	0.0	0.0	1	7	0	0	0	0	0	0	0	0	0	0	0	0 0	0	0	0	0	W	40-34+
12/22	at Jets	S	6	3	3	0.0	0.0	0	0	1	0	0	0	0	2	2	0	0	0	0	0 0	0	0	0	0	W	19-3
01/01	at Texans	S	9	5	4	0.0	0.0	0	0	0	0	0	0	0	1	0	0	0	0	0	0 0	0	0	0	0	W	31-3
01/07	Titans	S	13	8	5	1.0	4.0	1	4	1	0	0	0	0	1	0	0	0	0	0	0 0	0	0	0	0	W	20-16
2022 TO	TALS	17-17	184	128	56	2.0	12.0	12	26	9	0	0	0	0	5	2	2	0	0	0	0 0	0	0	0	0	9-8	

<sup>+ -</sup> Overtime

						TΑ	CKLE	S			II	ITERC	EPTI	ONS	5		0. F	UME	3		S	Τ			MIS	C		
DATE	OPPONENT	P/S	TK	S	Α	SK	YDS	TFL	YDS	QBH	NO	YDS	LG	TD	D	FF	FR	TD	YDS	TK	S	۱ F	F F	R	S	Α	W/L	SCORE
01/14	Chargers	S	13	8	5	0.0	0.0	0	0	1	0	0	0	0	0	0	0	0	0	0	0 (	)	0	0	0	0	W	31-30
01/21	at Chiefs	S	14	4	10	0.0	0.0	0	0	1	0	0	0	0	0	0	0	0	0	0	0 (	)	0	0	0	0	L	20-27
2022 TO	OTALS	2-2	27	12	15	0.0	0.0	0	0	2	0	0	0	0	0	0	0	0	0	0	0 (	)	0	0	0	0	1-1	



# SHAQUILLE QUARTERMAN 50

**POSITION: LINEBACKER** HT: 6-0 WT: 240 DOB: 10-28-1997

COLLEGE: MIAMI (FLA.)

HOMETOWN: ORANGE PARK, FLA.

ACQ: D4-'20 EXP: 4th YEAR



@OgBoobie\_Shaq



shaq\_da\_gr8



• Originally drafted by Jacksonville in the fourth round (140th overall) of the 2020 draft

#### 2023 (Jaguars)

- 12/31 vs. CAR: Saw action on special teams
- 12/24 at T.B.: Saw action on special teams
- 12/17 vs. BAL: Saw action at linebacker and on special teams 12/10 at CLE: Saw action on special teams
- 12/4 vs. CIN: Assisted on one tackle on special teams
- 11/26 at HOU: Saw action at linebacker and on special teams
- 11/19 vs. TEN: Saw action at linebacker and on special teams
- 11/12 vs. S.F.: Saw action on special teams 10/29 at PIT: Saw action on special teams

- 10/19 at N.O.: Saw action on special teams 10/15 vs. IND: Saw action on special teams
- 10/8 at BUF: Saw action on special teams 10/1 vs. ATL: Saw action at linebacker and on special teams
- 9/24 vs. HOU: Saw action on special teams
- 9/17 vs. K.C.: Saw action on special teams
   9/10 at IND: Saw action on special teams

#### 2022 (Jaguars)

- Saw action in all 17 regular season games and both postseason games... In the regular season he posted four tackles (three solo), one forced fumble, and 12 tackles (five solo) on special teams
- 1/1 at HOU: Saw action at linebacker and on special teams and recorded three tackles (two solo)
- 12/11 at TEN: Saw action on defense and special teams and posted one solo tackle, one forced fumble, and two special teams tackles

#### 2021 (Jaguars)

- Appeared in all 17 games and posted 25 tackles from scrimmage and five special teams tackles
- 1/2 at N.E.: Saw action on defense and posted six total tackles (four solo)
  12/26 at NYJ: Saw action on defense and special teams... Finished the game with four total tackles (two solo)
- 11/28 vs. ATL: Saw action on defense and special teams... Recorded five total tackles (three solo)
- 9/12 at HOU: Saw action on defense and special teams... Recorded two assisted tackles and one assisted special teams tackle

## 2020 (Jaguars)

- Saw action in 12 games during his rookie campaign, playing primarily on special teams and posting five special teams tackles... Placed on injured reserve on Nov. 7 with a knee injury... Activated from injured reserve on Dec. 5 **9/13 vs. IND:** Saw 13 snaps on special teams in NFL debut
- 10/4 at CIN: Saw action on special teams and tallied one special teams tackle

- Only player in Miami (Fla.) history to start 52 games without missing a single start
   Finished his career with 356 tackles, which ranks ninth place in Miami (Fla.) history... Totaled 46.5 tackles for loss, 13.0 sacks, 13 passes defensed, five fumble recoveries, five fumble recoveries and one INT
- · Named to the All-ACC team all four seasons, including earning First-Team honors as a junior and a senior

- Attended Oakleaf (Orange Park, Fla.) High School, which is fewer than 25 miles from EverBank Stadium
   Considers former Miami Hurricanes (and Panthers/Giants) LB Jon Beason his mentor
   Played Pop Warner football for the Orange Park Pee Wee Cyclones

- Was gathered with family in Jacksonville when he was drafted by the Jaguars
- Has a daughter, NaniBig fan of battle rap

			SH	AQUI	LLE	QUA	RTER	MAN'S	NFL	REGU	LAR SE	ASO	N DEF	18	VE S	TAT	STI	S									
							TA	CKLES	3			11	NTERC	EPT	IONS	;		0. F	UMB	3			ST			MIS	C
DATE	TEAM	GP	GS	TK	S	Α	TFL	YDS	SK	YDS	QBH	NO	YDS	LG	TD	PD	FF	FR	TD	YDS	ΤK	S	Α	FF	FR	S	Α
2020	Jaguars	12	0	0	0	0	0	0	0.0	0.0	0	0	0	0	0	0	0	0	0	0	6	4	2	0	0	0	0
2021	Jaguars	17	0	25	13	12	1	1	0.0	0.0	0	0	0	0	0	0	0	0	0	0	5	3	2	0	0	0	0
2022	Jaguars	17	0	4	3	1	0	0	0.0	0.0	0	0	0	0	0	0	1	0	0	0	12	5	7	0	0	0	0
2023	Jaguars	16	0	0	0	0	0	0	0.0	0.0	0	0	0	0	0	0	0	0	0	0	2	1	1	0	0	0	0
NFL TO	TALS	62	0	29	16	13	1	1	0.0	0.0	0	0	0	0	0	0	1	0	0	0	25	13	12	0	0	0	0



				SHAO	JUIL	LE	QUAR	TERM/	N'S I	NFL PC	ISTSE/	ASON	DEFEN	ISIVE	ST/	\TIST	ICS										
							T	ACKLE	S				NTERO	EPTI	ONS	;		0. F	UME	3			ST			MIS	SC
DATE	TEAM	GP	GS	TK	S	Α	TFL	YDS	SK	YDS	QBH	ОИ	YDS	LG	TD	PD	FF	FR	TD	YDS	TK	S	A	FF	FR	S	Α
2022	Jaguars	2	0	1	1	0	0	0	0.0	0.0	0	0	0	0	0	0	0	0	0	0	0	0	0	0	0	0	0
NFL TO	TALS	2	0	1	1	0	0	0	0.0	0.0	0	0	0	0	0	0	0	0	0	0	0	0	0	0	0	0	0

## SINGLE-GAME HIGHS: DEFENSIVE

**Total Tackles** 6 at New England Patriots, Jan 02, 2022 5 vs. Atlanta Falcons, Nov 28, 2021

4 at New England Patriots, Jan 02, 2022 3 vs. Atlanta Falcons, Nov 28, 2021

Forced Fumbles 1 at Tennessee Titans, Dec 11, 2022

Tackles For Loss Special Teams Tackles 1 vs. Denver Broncos, Sep 19, 2021 2 at Tennessee Titans, Dec 11, 2022 2 vs. Denver Broncos, Oct 30, 2022

...4 more at 2.

### 2023 GAME-BY-GAME REGULAR-SEASON STATISTICS (JAGUARS)

						T	ACKL	ES			IN	ITERC	EPTI	ONS			0. F	UMB				ST			MIS	С		
DATE	OPPONENT	P/S	TK	S	Α	SK	YDS	TFL	YDS	QBH	NO	YDS	LG	TD	PD	FF	FR	TD	YDS	TK	S	Α	FF	FR	S	Α	W/L	SCORE
09/10	at Colts	Р	(	0	0	0.0	0.0	0	0	0	0	0	0	0	0	0	0	0	0	0	0	0	0	0	0	0	W	31-21
09/17	Chiefs	Р	0	0	0	0.0	0.0	0	0	0	0	0	0	0	0	0	0	0	0	1	1	0	0	0	0	0	L	9-17
09/24	Texans	Р	0	0	0	0.0	0.0	0	0	0	0	0	0	0	0	0	0	0	0	0	0	0	0	0	0	0	L	17-37
10/01	Falcons	Р	C	) (	0	0.0	0.0	0	0	0	0	0	0	0	0	0	0	0	0	0	0	0	0	0	0	0	W	23-7
10/08	at Bills	Р	(	0	0	0.0	0.0	0	0	0	0	0	0	0	0	0	0	0	0	0	0	0	0	0	0	0	W	25-20
10/15	Colts	Р	0	0	0	0.0	0.0	0	0	0	0	0	0	0	0	0	0	0	0	0	0	0	0	0	0	0	W	37-20
10/19	at Saints	Р	0	0	0	0.0	0.0	0	0	0	0	0	0	0	0	0	0	0	0	0	0	0	0	0	0	0	W	31-24
10/29	at Steelers	Р	(	0	0	0.0	0.0	0	0	0	0	0	0	0	0	0	0	0	0	0	0	0	0	0	0	0	W	20-10
11/12	49ers	Р	(	0	0	0.0	0.0	0	0	0	0	0	0	0	0	0	0	0	0	0	0	0	0	0	0	0	L	3-34
11/19	Titans	Р	(	0	0	0.0	0.0	0	0	0	0	0	0	0	0	0	0	0	0	0	0	0	0	0	0	0	W	34-14
11/26	at Texans	Р	(	0	0	0.0	0.0	0	0	0	0	0	0	0	0	0	0	0	0	0	0	0	0	0	0	0	W	24-21
12/04	Bengals	Р	0	0	0	0.0	0.0	0	0	0	0	0	0	0	0	0	0	0	0	1	0	1	0	0	0	0	L	31-34+
12/10	at Browns	Р	0	0	0	0.0	0.0	0	0	0	0	0	0	0	0	0	0	0	0	0	0	0	0	0	0	0	L	27-31
12/17	Ravens	Р	C	) (	0	0.0	0.0	0	0	0	0	0	0	0	0	0	0	0	0	0	0	0	0	0	0	0	L	7-23
12/24	at Buccaneers	Р	C	) (	0	0.0	0.0	0	0	0	0	0	0	0	0	0	0	0	0	0	0	0	0	0	0	0	L	12-30
12/31	Panthers	Р	(	) (	0	0.0	0.0	0	0	0	0	0	0	0	0	0	0	0	0	0	0	0	0	0	0	0	W	26-0
2023 TO	TALS	16-0	0	0	0	0.0	0.0	0	0	0	0	0	0	0	0	0	0	0	0	2	1	1	0	0	0	0	9-7	

<sup>+ -</sup> Overtime

Solo Tackles

# 2022 GAME-BY-GAME REGULAR-SEASON STATISTICS (JAGUARS)

						T	ACKL	ES			١N	TERC	EPTI	ONS			0. Fl	JMB				ST			MIS	C		
DATE	OPPONENT	P/S	TK	S	Α	SK	YDS	TFL	YDS	QBH	NO	YDS	LG	TD	PD	FF	FR	TD	YDS	TK	S	Α	FF	FR	S	Α	W/L	SCORE
09/11	at Commanders	Р	0	0	0	0.0	0.0	0	0	0	0	0	0	0	0	0	0	0	0	0	0	0	0	0	0	0	L	22-28
09/18	Colts	Р	0	0	0	0.0	0.0	0	0	0	0	0	0	0	0	0	0	0	0	2	0	2	0	0	0	0	W	24-0
09/25	at Chargers	Р	0	0	0	0.0	0.0	0	0	0	0	0	0	0	0	0	0	0	0	0	0	0	0	0	0	0	W	38-10
10/02	at Eagles	Р	0	0	0	0.0	0.0	0	0	0	0	0	0	0	0	0	0	0	0	0	0	0	0	0	0	0	L	21-29
10/09	Texans	Р	0	0	0	0.0	0.0	0	0	0	0	0	0	0	0	0	0	0	0	1	1	0	0	0	0	0	L	6-13
10/16	at Colts	Р	0	0	0	0.0	0.0	0	0	0	0	0	0	0	0	0	0	0	0	1	1	0	0	0	0	0	L	27-34
10/23	Giants	Р	0	0	0	0.0	0.0	0	0	0	0	0	0	0	0	0	0	0	0	0	0	0	0	0	0	0	L	17-23
10/30	Broncos	Р	0	0	0	0.0	0.0	0	0	0	0	0	0	0	0	0	0	0	0	2	1	1	0	0	0	0	L	17-21
11/06	Raiders	Р	0	0	0	0.0	0.0	0	0	0	0	0	0	0	0	0	0	0	0	1	0	1	0	0	0	0	W	27-20
11/13	at Chiefs	Р	0	0	0	0.0	0.0	0	0	0	0	0	0	0	0	0	0	0	0	1	0	1	0	0	0	0	L	17-27
11/27	Ravens	Р	0	0	0	0.0	0.0	0	0	0	0	0	0	0	0	0	0	0	0	0	0	0	0	0	0	0	W	28-27
12/04	at Lions	Р	0	0	0	0.0	0.0	0	0	0	0	0	0	0	0	0	0	0	0	0	0	0	0	0	0	0	L	14-40
12/11	at Titans	Р	1	1	0	0.0	0.0	0	0	0	0	0	0	0	0	1	0	0	0	2	0	2	0	0	0	0	W	36-22
12/18	Cowboys	Р	0	0	0	0.0	0.0	0	0	0	0	0	0	0	0	0	0	0	0	1	1	0	0	0	0	0	W	40-34+
12/22	at Jets	Р	0	0	0	0.0	0.0	0	0	0	0	0	0	0	0	0	0	0	0	0	0	0	0	0	0	0	W	19-3
01/01	at Texans	Р	3	2	1	0.0	0.0	0	0	0	0	0	0	0	0	0	0	0	0	0	0	0	0	0	0	0	W	31-3
01/07	Titans	Р	0	0	0	0.0	0.0	0	0	0	0	0	0	0	0	0	0	0	0	1	1	0	0	0	0	0	W	20-16
2022 TO	TALS	17-0	4	3	1	0.0	0.0	0	0	0	0	0	0	0	0	1	0	0	0	12	5	7	0	0	0	0	9-8	

<sup>+ -</sup> Overtime

						_													-									
							ACKL	ES			II.	NTERC	EPT	IONS	;		0. F	UMB	3			ST			MI:	SC		
DATE	OPPONENT	P/S	TK	S	Α	SK	YDS	TFL	YDS	QBH	NO	YDS	LG	TD	PD	FF	FR	TD	YDS	TK	S	Α	FF	FR	S	Α	W/L	SCORE
01/14	Chargers	Р	0	0	0	0.0	0.0	0	0	0	0	0	0	0	0	0	0	0	0	0	0	0	0	0	0	0	W	31-30
01/21	at Chiefs	Р	1	1	0	0.0	0.0	0	0	0	0	0	0	0	0	0	0	0	0	0	0	0	0	0	0	0	L	20-27
2022 TO	OTALS	2-0	1	1	0	0.0	0.0	0	0	0	0	0	0	0	0	0	0	0	0	0	0	0	0	0	0	0	1-1	





# CALVIN RIDLEY O

**POSITION: WIDE RECEIVER** HT: 6-1 WT: 190 DOB: 12-20-1994 **COLLEGE: ALABAMA** HOMETOWN: FORT LAUDERDALE, FLA. ACQ: T (ATL)-'22





### **KEY TRANSACTIONS**

Originally selected in the first round (26<sup>th</sup> overall) by Atlanta in the 2018 NFL Draft
 Acquired via trade by Jacksonville on 11/1/22

EXP: 5th YEAR

#### PRO

#### 2023 (Jaguars)

- 12/31 vs. CAR: Started at wide receiver and posted four receptions for 39 yards
- 12/24 at T.B.: Started at wide receiver and recorded six receptions for 90 yards and two touchdowns

- 12/17 vs. BAL: Started at wide receiver and posted five receptions for 39 yards
  12/10 at CLE: Started at wide receiver and posted five receptions for 53 yards
  12/4 vs. CIN: Started at wide receiver and posted four receptions for 53 yards
  12/4 vs. CIN: Started at wide receiver and posted four receptions for 26 yards... Rushed for seven yards on three attempts
  11/26 at HOU: Started at wide receiver and recorded five receptions for 89 yards, one touchdown and one two-point conversion... Eclipsed 4,000 career receiving yards
- 11/19 vs. TEN: Started at wide receiver and posted seven receptions for 103 yards and two touchdowns... rushed for 18 yards on one attempt... Marked his third game of the season recording at least 100 receiving yards
- 11/12 vs. S.F.: Started at wide receiver and recorded two receptions for 20 yards 10/29 at PIT: Started at wide receiver and posted six receptions for 83 yards
- 10/19 at N.O.: Started at wide receiver and recorded one reception for five yards
- 10/15 vs. IND: Started at wide receiver and recorded one receptions for 30 yards
  10/8 at BUF: Started at wide receiver and posted four receptions for 122 yards... Rushed for 14 yards on two attempts
  10/1 vs. ATL: Started at wide receiver and posted two receptions for 38 yards including a 30-yard touchdown
- 9/24 vs. HOU: Started at wide receiver and recorded three receptions for 40 yads
- 9/17 vs. K.C.: Started at wide receiver and posted two receptions for 32 yards
- 9/10 at IND: Started at wide receiver and posted eight receptions for 101 yards and a touchdown in Jaguars debut

#### Falcons (2021)

Started five games, totaling 31 receptions for 281 yards (9.6 avg.)

### Falcons (2020)

- Tallied single-season career-highs in receptions (90) and receiving yards (1,374) with nine touchdown catches in 15 games
  Eclipsed 100 receiving yards in eight of 15 games, the most in the NFL in the 2020 season
- 12/20 vs. T.B.: Recordéd a season high in receptions (10) and receiving yards (163) and scored one touchdown

#### Falcons (2019)

- Saw action in 13 games with 10 starts, totaling 63 receptions for 866 yards and seven touchdowns before spending the remainder of the
- 11/17 at CAR: Recorded a season high in receiving yards (143) on eight receptions and scored one touchdown

### Falcons (2018)

- Appeared in 16 games with five starts, totaling 821 yards on 64 receptions, scoring 10 touchdowns
  9/16 vs. CAR: Caught a career-long TD pass of 75 yards
  9/23 vs. N.O.: Recorded a season-high in receiving yards (146) and scored a career-high three touchdowns

#### COLLEGE

- Had 224 receptions for 2,781 yards and 19 touchdowns in his three seasons at Alabama
- Finished second in Alabama history for receptions (224) and receiving touchdowns (19), while ranking third in receiving yards with 2,781 yards... Added eight 100-yard receiving games in his career to tie for third in school annals
- One of the nation's most explosive wide receivers, caught 63 passes for 967 yards and five touchdowns, while averaging 15.3 yards per catch in his final season with the Crimson Tide
- Totaled 32 yards on four catches, including a game-tying seven-yard touchdown reception in the College Football Playoff National Championship game at Mercedes-Benz Stadium

- The Fort Lauderdale, Fla. native was the nation's top-ranked wide receiver coming out of high school by ESPN, 247Sports, and Rivals
- Was only able to play three games during his senior season due to age restrictions but hauled in 18 passes for 420 yards and four touchdowns in those three games
- Caught 41 passes for 1,131 yards and 12 touchdowns as a junior in 2013

			CALV	IN RIDLEY'S	NFL REGULA	R SEASON R	USHING/RE	CEIVING S	TATISTICS				
					REC	EIVING				RU:	SHING		
DATE	TEAM	GP	GS	NO.	YDS.	AVG.	LG	TD	NO.	YDS.	AVG.	LG	TD
2018	Falcons	16	5	64	821	12.8	75t	10	6	27	4.5	9	0
2019	Falcons	13	10	63	866	13.7	36	7	2	34	17.0	19	0
2020	Falcons	15	15	90	1,374	15.3	63	9	5	1	0.2	8	0
2021	Falcons	5	5	31	281	9.1	22	2	0	0	0.0	0	0
2022	Falcons	0	0	0	0	0.0	0	0	0	0	0.0	0	0
2023	Jaguars	16	16	70	910	13.0	45	7	9	23	2.6	18	0
NFL TO	TALS	65	51	318	4,252	13.4	75T	35	22	85	3.9	19	0

			CALVIN	I RIDLEY'S NI	L REGULAR	SEASON R	RETURN STA1	ISTICS				
			KICKOFF	RETURNS					<b>PUNT RETU</b>	RNS		
DATE	TEAM	RET.	YDS.	AVG.	LG	TD	NO.	FC	YDS.	AVG.	LG	TD
2018	Falcons	2	50	25.0	32	0	0	0	0	0.0	0	0
2019	Falcons	0	0	0.0	0	0	0	0	0	0.0	0	0
2020	Falcons	0	0	0.0	0	0	0	0	0	0.0	0	0
2021	Falcons	0	0	0.0	0	0	0	0	0	0.0	0	0
2022	Falcons	0	0	0.0	0	0	0	0	0	0.0	0	0
2023	Jaguars	0	0	0.0	0	0	0	0	0	0.0	0	0
NFL TO	TALS	2	50	25.0	32	0	0	0	0	0.0	0	0

# SINGLE-GAME HIGHS: RUSHING/RECEIVING

Rush Attempts	3 vs. Cincinnati Bengals, Dec 04, 2023 2 at Buffalo Bills, Oct 08, 2023	Receiving TDs	3 vs. New Orleans Saints, Sep 23, 2018 2 vs. Tennessee Titans, Nov 19, 2023
Rushing Yards	19 at New Orleans Saints, Nov 10, 2019		3 more at 2.
	18 vs. Tennessee Titans, Nov 19, 2023	All-Purpose Yards	163 vs. Tampa Bay Buccaneers, Dec 20, 2020
Longest Runs	19 at New Orleans Saints, Nov 10, 2019		155 vs. New Orleans Saints, Sep 23, 2018
	18 vs. Tennessee Titans, Nov 19, 2023	Kickoff Returns	2 vs. Carolina Panthers, Sep 16, 2018
Receptions	10 vs. Tampa Bay Buccaneers, Dec 20, 2020	Kickoff Return Yards	50 vs. Carolina Panthers, Sep 16, 2018
	9 vs. Seattle Seahawks, Sep 13, 2020	Longest Kickoff Return	32 vs. Carolina Panthers, Sep 16, 2018
Receiving Yards	163 vs. Tampa Bay Buccaneers, Dec 20, 2020		18 vs. Carolina Panthers, Sep 16, 2018
	146 vs. New Orleans Saints, Sep 23, 2018	Most TDs	3 vs. New Orleans Saints, Sep 23, 2018
Receiving Average	30.0 at Carolina Panthers, Dec 23, 2018		2 at Tampa Bay Buccaneers, Dec 24, 2023
	26.0 at Kansas City Chiefs, Dec 27, 2020		4 more at 2.
Longest Receptions	75t at Carolina Panthers, Dec 23, 2018	Miscellaneous Tackles	1 at Miami Dolphins, Oct 24, 2021
	75t vs. New Orleans Saints, Sep 23, 2018		1 at Tampa Bay Buccaneers, Jan 03, 2021
			1 more at 1.

# 100-YARD RECEIVING GAMES (14): REGULAR SEASON

DATE	TEAM	NO.	YDS.	AVG.	LG	TD
09/23/18	SAINTS	7	146	20.9	75t	3
09/15/19	EAGLES	8	105	13.1	34t	1
11/17/19	at Panthers	8	143	17.9	36	1
09/13/20	SEAHAWKS	9	130	14.4	22	2
09/20/20	at Cowboys	7	109	15.6	25	2
09/27/20	BEARS	5	110	22.0	63	0
10/11/20	PANTHERS	8	136	17.0	26	0
12/06/20	SAINTS	5	108	21.6	31	0
12/13/20	at Chargers	8	124	15.5	39t	1
12/20/20	BUCCANEERS	10	163	16.3	33	1
12/27/20	at Chiefs	5	130	26.0	54	0
09/10/23	at Colts	8	101	12.6	29	1
10/08/23	at Bills	7	122	17.4	32	0
11/19/23	TITANS	7	103	14.7	34	2

				REC	EIVING				RU	SHING				
DATE	OPPONENT	P/S	NO.	YDS.	AVG.	LG	TD	NO.	YDS.	AVG.	LG	TD	W/L	SCORE
09/10	at Colts	S	8	101	12.6	29	1	0	0	0.0	0	0	W	31-21
09/17	Chiefs	S	2	32	16.0	26	0	0	0	0.0	0	0	L	9-17
09/24	Texans	S	3	40	13.3	21	0	0	0	0.0	0	0	L	17-37
10/01	Falcons	S	2	38	19.0	30t	1	0	0	0.0	0	0	W	23-7
10/08	at Bills	S	7	122	17.4	32	0	2	14	7.0	11	0	W	25-20
10/15	Colts	S	4	30	7.5	10	0	1	-4	-4.0	-4	0	W	37-20
10/19	at Saints	S	1	5	5.0	5	0	1	0	0.0	0	0	W	31-24
10/29	at Steelers	S	6	83	13.8	27	0	0	0	0.0	0	0	W	20-10
11/12	49ers	S	2	20	10.0	11	0	0	0	0.0	0	0	L	3-34
11/19	Titans	S	7	103	14.7	34	2	1	18	18.0	18	0	W	34-14
11/26	at Texans	S	5	89	17.8	45	1	0	0	0.0	0	0	W	24-21
12/04	Bengals	S	4	26	6.5	21	0	3	7	2.3	10	0	L	31-34+
12/10	at Browns	S	4	53	13.3	16	0	0	0	0.0	0	0	L	27-31
12/17	Ravens	S	5	39	7.8	13	0	0	0	0.0	0	0	L	7-23
12/24	at Buccaneers	S	6	90	15.0	25	2	1	-12	-12.0	-12	0	L	12-30
12/31	Panthers	S	4	39	9.8	14	0	0	0	0.0	0	0	W	26-0
2023 TO	OTALS	16-16	70	910	13.0	45	7	9	23	2.6	18	0	9-7	

<sup>+ -</sup> Overtime

# 2022 GAME-BY-GAME REGULAR-SEASON STATISTICS (FALCONS)

				REC	EIVING				RU:	SHING				
DATE	OPPONENT	P/S	NO.	YDS.	AVG.	LG	TD	NO.	YDS.	AVG.	LG	TD V	N/L	SCORE
09/11	Saints					RESEF	RVE/LEAG	UE SUSP.					L	26-27
09/18	at Rams					RESEF	RVE/LEAG	UE SUSP.					L	27-31
09/25	at Seahawks					RESEF	RVE/LEAG	UE SUSP.					W	27-23
10/02	Browns					RESEF	RVE/LEAG	UE SUSP.					W	23-20
10/09	at Buccaneers					RESEF	RVE/LEAG	UE SUSP.					L	15-21
10/16	49ers					RESEF	RVE/LEAG	UE SUSP.					W	28-14
10/23	at Bengals					RESEF	RVE/LEAG	UE SUSP.					L	17-35
10/30	Panthers					RESEF	RVE/LEAG	UE SUSP.					W	37-34+
11/06	Chargers					N	OT ON ROS	STER					L	17-20
11/10	at Panthers					N	OT ON ROS	STER					L	15-25
11/20	Bears					N	OT ON ROS	STER					W	27-24
11/27	at					N	OT ON ROS	STER					L	13-19
	Commanders													
12/04	Steelers					N	OT ON ROS	STER					L	16-19
12/18	at Saints					N	OT ON RO	STER					L	18-21
12/24	at Ravens					N	OT ON ROS	STER					L	9-17
01/01	Cardinals					N	OT ON ROS	STER					W	20-19
01/08	Buccaneers					N	OT ON RO	STER					W	30-17
2022 TO	DTALS	0-0	0	0	0.0	0	0	0	0	0.0	0	0 7	7-10	

<sup>+ -</sup> Overtime



# ROY ROBERTSON-HARRIS | 95

**POSITION: DEFENSIVE LINEMAN** HT: 6-5 WT: 290 DOB: 7-23-1993 **COLLEGE: TEXAS-EL PASO** HOMETOWN: OAKLAND, CALIF. ACQ: UFA (CHI)-'21 EXP: 7th YEAR



@BigXander95



@bigxander95



### **KEY TRANSACTIONS**

- Orginally signed by Chicago as an undrafted free agent on 5/9/16
   Signed by Jacksonville as an unrestricted free agent on 3/17/21

#### PRO

## 2023 (Jaguars)

- 12/31 vs. CAR: Started on the defensive line and posted one solo tackle, one tackle for loss and 1.0 sack... His 3.5 sacks sets a singleseason career-high
- 12/24 at T.B.: Started on the defensive line and recorded four total tackles (three solo), 1.0 sack and one tackle for loss... Saw action on
- /17 vs. BAL: Started on the defensive line and posted two total tackles (one solo) and one pass defensed... Saw action on special teams
- 12/10 at CLE: Started on the defensive line and recorded one solo tackle... Saw action on special teams
- 12/4 vs. CIN: Started on the defensive line and posted two quarterback hits... Saw action on special teams
- 11/26 at HOU: Started on the defensive line and recorded one solo tackle and 1.0 sack for a seven-yard loss... Saw action on special teams

- 11/19 vs. TEN: Started on the defensive line and assisted on one tackle... Saw action on special teams
  11/19 vs. S.F.: Started on the defensive line and assisted on one tackle... Saw action on special teams
  10/29 at PIT: Started on the defensive line and recorded three tackles (one solo) and one quarterback hit... Saw action on special teams
  10/19 at N.O.: Started on the defensive line and posted two tackles (one solo) and one quarterback hit... Saw action on special teams
- 10/15 vs. IND: Started on the defensive line and recorded one tackle, three passes defensed and 0.5 sack for 4.5 yards... Saw action on special teams
  10/8 at BUF: Started on the defensive line and posted one tackle... Saw action on special teams
  10/1 vs. ATL: Started on the defensive line and recorded two total tackles (one solo) and one quarterback hit... Saw action on special

- 9/24 vs. HOU: Started on the defensive line and posted five total tackles (two solo)... Saw action on special teams
- 9/17 vs. K.C.: Started on the defensive line and recorded two combined tackles and one quarterback hit... Saw action on special teams
- 9/10 at IND: Started on the defensive line and saw action on special teams

#### 2022 (Jaguars)

- Started all 17 regular season games and both postseason games... In the regular season he posted a career-high 45 tackles (28 solo), seven tackles for loss, four passes defensed, and 3.0 sacks... In the postseason he posted 14 tackles (seven solo), five tackles for loss, two passes defensed, and one sack
- /14 vs. LAC: Started at defensive end and recorded seven tackles (five solo), 1.0 sack, and two passes defensed
- 12/22 at NYJ: Started at defensive end and recorded two tackles (one solo), 1.0 sack, and one pass defensed
- 10/2 at PHI: Started on the defensive line and recorded nine tackles (three solo)... His nine total tackles set a new career high

# 2021 (Jaguars)

- Played in 14 games and recorded a career-high 37 tackles and 3.0 sacks
   12/19 vs. HOU: Started along the defensive line and recorded five total tackles (two solo)
- 12/12 at TEN: Started along the defensive line and posted four total tackles (three solo), including 1.0 sack and one QB hit
- 11/28 vs. ATL: Started along the defensive line and posted four total tackles (three solo), including 1.0 sack and one QB hit at least 1.0 sack in back-to-back games
   11/21 vs. S.F.: Started along the defensive line and totaled three tackles, including 1.0 sack and two QB hits
   9/12 at HOU: Started at defensive end and recorded five total tackles (two solo) and one QB hit in Jaguars debut

#### 2020 (Bears)

- Started the first four games along the defensive front
  9/13 vs. DET: Recorded two QBHs in the win over the Lions
- Was placed on Injured Reserve prior to Week 10

#### 2019 (Bears)

- Appeared in 15 games with seven starts, recording 30 tackles, 2.5 sacks, three pass defenses and three tackles for loss
  9/5 vs. GB: Posted three tackles, 1.0 sack, two tackles for loss and three quarterback hits
  9/29 vs. MIN: Had three tackles, 1.5 sacks for minus-13 yards and two quarterback hits

#### 2018 (Bears)

- Appeared in 16 games, recording 20 tackles, 3.0 sacks, two passes defensed 9/9 at GB: Had 1.0 sack in the opener
- 1/6/19 vs. PHI: Appeared as a reserve in Wild Card playoff game

 Appeared in 13 games as a reserve, recording 12 tackles, 2.0 sacks, two tackles for loss, one pass defensed, one fumble recovery and one special teams tackle

## COLLEGE



• Tallied 138 career tackles, 25 tackles for loss, 10.5 sacks and nine pass breakups in four seasons at UTEP (2012-15)

#### PERSONAL

Attended South Grand Prairie High School

· Cousin, Carl Nicks, played for the New Orleans Saints and Tampa Bay Buccaneers and was a two-time Pro Bowler

Multidisciplinary studies major at UTEP

			RO	IY RO	BERT	SON-	HARI	RIS' N	FL REG	JULAR S	SEASO	N DE	ENSI	VE S	TATI	STIC	S										
							TA	CKLE	S			١١	ITERC	EPT	IONS	3		0. F	UME	3			ST			MIS	SC
DATE	TEAM	GP	GS	TK	S	Α	TFL	YDS	SK	YDS	QBH	NO	YDS	LG	TD	PD	FF	FR	TD	YDS	TK	S	Α	FF	FR	S	Α
2017	Bears	13	0	12	7	5	2	7	2.0	7.0	4	0	0	0	0	1	0	0	0	0	1	1	0	0	1	0	0
2018	Bears	16	0	22	10	12	3	22	3.0	25.0	11	0	0	0	0	2	0	0	0	0	0	0	0	0	0	0	0
2019	Bears	15	7	30	22	8	3	21	2.5	23.5	10	0	0	0	0	3	0	0	0	0	0	0	0	0	0	0	0
2020	Bears	8	6	10	7	3	1	5	0.0	0.0	5	0	0	0	0	0	0	0	0	0	0	0	0	0	0	0	0
2021	Jaguars	14	13	37	21	16	4	23	3.0	23.0	9	0	0	0	0	2	0	0	0	0	0	0	0	0	0	0	0
2022	Jaguars	17	17	45	28	17	7	33	3.0	21.0	12	0	0	0	0	4	0	0	0	0	0	0	0	0	0	0	0
2023	Jaguars	16	16	32	15	17	3	22	3.5	26.5	11	0	0	0	0	1	0	0	0	0	0	0	0	0	0	0	0
NFL TO	TALS	99	59	188	110	78	23	133	17.0	126.0	62	0	0	0	0	13	0	0	0	0	1	1	0	0	1	0	0

				ROY	RO	ßK	ITSON	-HARR	IS' N	FL PO	STSEA	SON	DEFEN	SIVE	STA	IISII	CS										
							T/	ACKLE	S				NTERC	EPT	ONS			0. F	UME	3			ST			MI:	SC
DATE	TEAM	GP	GS	ΤK	S	Α	TFL	YDS	SK	YDS	QBH	NO	YDS	LG	TD	PD	FF	FR	TD	YDS	TK	S	Α	FF	FR	S	Α
2018	Bears	1	0	0	0	0	0	0	0.0	0.0	0	0	0	0	0	0	0	0	0	0	0	0	0	0	0	0	0
2020	Bears	0	0	0	0	0	0	0	0.0	0.0	0	0	0	0	0	0	0	0	0	0	0	0	0	0	0	0	0
2022	Jaguars	2	2	14	7	7	5	20	1.0	7.0	2	0	0	0	0	2	0	0	0	0	0	0	0	0	0	0	0
NFL TO	TALS	3	2	14	7	7	5	20	1.0	7.0	2	0	0	0	0	2	0	0	0	0	0	0	0	0	0	0	0

#### SINGLE-GAME HIGHS: DEFENSIVE

**Total Tackles** 9 at Philadelphia Eagles, Oct 02, 2022 **Tackles For Loss** 2 vs. Indianapolis Colts, Sep 18, 2022 5 vs. Houston Texans, Sep 24, 2023 2 at Tennessee Titans, Dec 12, 2021

...5 more at 5. ....1 more at 2.

Solo Tackles 5 vs. Dallas Cowboys, Dec 18, 2022 Special Teams Tackles 1 at Baltimore Ravens, Oct 15, 2017

4 at Tennessee Titans, Dec 12, 2021 Special Teams Fumble Recoveries 1 vs. Atlanta Falcons, Sep 10, 2017

...2 more at 4.

Sacks 1.5 vs. Minnesota Vikings, Sep 29, 2019

1.5 vs. Minnesota Vikings, Sep 29, 2019 1.0 vs. Tennessee Titans, Jan 07, 2023

...10 more at 1.0.

Passes Defensed 1 vs. Baltimore Ravens, Dec 17, 2023

1 at New York Jets, Dec 22, 2022

...11 more at 1.

### SINGLE-GAME HIGHS - POSTSEASON: DEFENSIVE

Total Tackles 7 at Kansas City Chiefs, Jan 21, 2023 Passes Defensed 2 vs. Los Angeles Chargers, Jan 14, 2023 7 vs. Los Angeles Chargers, Jan 14, 2023 Tackles For Loss 4 vs. Los Angeles Chargers, Jan 14, 2023

Solo Tackles 5 vs. Los Angeles Chargers, Jan 14, 2023 1 at Kansas City Chiefs, Jan 21, 2023

2 at Kansas City Chiefs, Jan 21, 2023 Sacks 1.0 vs. Los Angeles Chargers, Jan 14, 2023

#### 2023 GAME-BY-GAME REGULAR-SEASON STATISTICS (JAGUARS)

						ΤA	CKLES	3			IN	TERC	EΡΤΙ	ONS			O. Fl	JMB	}			ìΤ			MIS	С		
DATE	OPPONENT	P/S	TK	S	Α	SK	YDS	TFL	YDS	QBH	МО	YDS	LG	TD	PD	FF	FR	TD	YDS	TK	S	A I	FF	FR	S	Α	W/L	SCORE
09/10	at Colts	S	4	2	2	0.0	0.0	0	0	0	0	0	0	0	0	0	0	0	0	0	0	0	0	0	0	0	W	31-21
09/17	Chiefs	S	2	1	1	0.0	0.0	0	0	1	0	0	0	0	0	0	0	0	0	0	0	0	0	0	0	0	L	9-17
09/24	Texans	S	5	2	3	0.0	0.0	0	0	0	0	0	0	0	0	0	0	0	0	0	0	0	0	0	0	0	L	17-37
10/01	Falcons	S	2	1	1	0.0	0.0	0	0	1	0	0	0	0	0	0	0	0	0	0	0	0	0	0	0	0	W	23-7
10/08	at Bills	S	2	0	2	0.0	0.0	0	0	0	0	0	0	0	0	0	0	0	0	0	0	0	0	0	0	0	W	25-20
10/15	Colts	S	1	0	1	0.5	4.5	0	0	3	0	0	0	0	0	0	0	0	0	0	0	0	0	0	0	0	W	37-20
10/19	at Saints	S	2	1	1	0.0	0.0	0	0	1	0	0	0	0	0	0	0	0	0	0	0	0	0	0	0	0	W	31-24
10/29	at Steelers	S	3	1	2	0.0	0.0	0	0	1	0	0	0	0	0	0	0	0	0	0	0	0	0	0	0	0	W	20-10
11/12	49ers	S	1	0	1	0.0	0.0	0	0	0	0	0	0	0	0	0	0	0	0	0	0	0	0	0	0	0	L	3-34
11/19	Titans	S	1	0	1	0.0	0.0	0	0	0	0	0	0	0	0	0	0	0	0	0	0	0	0	0	0	0	W	34-14
11/26	at Texans	S	1	1	0	1.0	7.0	1	7	1	0	0	0	0	0	0	0	0	0	0	0	0	0	0	0	0	W	24-21
12/04	Bengals	S	0	0	0	0.0	0.0	0	0	1	0	0	0	0	0	0	0	0	0	0	0	0	0	0	0	0	L	31-34+
12/10	at Browns	S	1	1	0	0.0	0.0	0	0	0	0	0	0	0	0	0	0	0	0	0	0	0	0	0	0	0	L	27-31
12/17	Ravens	S	2	1	1	0.0	0.0	0	0	0	0	0	0	0	1	0	0	0	0	0	0	0	0	0	0	0	L	7-23
12/24	at Buccaneers	S	4	3	1	1.0	5.0	1	5	1	0	0	0	0	0	0	0	0	0	0	0	0	0	0	0	0	L	12-30
12/31	Panthers	S	1	1	0	1.0	10.0	1	10	1	0	0	0	0	0	0	0	0	0	0	0	0	0	0	0	0	W	26-0
2023 TO	TALS	16-16	32	15	17	3.5	26.5	3	22	11	0	0	0	0	1	0	0	0	0	0	0	0	0	0	0	0	9-7	

+ - Overtime



						TA	CKLES	6			ΙN	TERCE	PΤ	ONS			0. Fl	JMB	}			ìΤ			MIS	С		
DATE	OPPONENT	P/S	TK	S	Α	SK	YDS	TFL	YDS	QBH	NO	YDS	LG	TD	PD	FF	FR	TD	YDS	TK	S	Α	FF	FR	S	Α	W/L	SCORE
09/11	at Commanders	S	3	1	2	0.0	0.0	0	0	0	0	0	0	0	1	0	0	0	0	0	0	0	0	0	0	0	L	22-28
09/18	Colts	S	3	3	0	1.0	8.0	2	12	2	0	0	0	0	0	0	0	0	0	0	0	0	0	0	0	0	W	24-0
09/25	at Chargers	S	1	1	0	0.0	0.0	0	0	0	0	0	0	0	0	0	0	0	0	0	0	0	0	0	0	0	W	38-10
10/02	at Eagles	S	9	3	6	0.0	0.0	1	1	0	0	0	0	0	0	0	0	0	0	0	0	0	0	0	0	0	L	21-29
10/09	Texans	S	1	1	0	0.0	0.0	0	0	0	0	0	0	0	0	0	0	0	0	0	0	0	0	0	0	0	L	6-13
10/16	at Colts	S	2	0	2	0.0	0.0	0	0	1	0	0	0	0	1	0	0	0	0	0	0	0	0	0	0	0	L	27-34
10/23	Giants	S	2	2	0	0.0	0.0	1	4	1	0	0	0	0	0	0	0	0	0	0	0	0	0	0	0	0	L	17-23
10/30	Broncos	S	4	3	1	0.0	0.0	0	0	0	0	0	0	0	0	0	0	0	0	0	0	0	0	0	0	0	L	17-21
11/06	Raiders	S	2	2	0	0.0	0.0	1	3	0	0	0	0	0	0	0	0	0	0	0	0	0	0	0	0	0	W	27-20
11/13	at Chiefs	S	2	2	0	0.0	0.0	0	0	1	0	0	0	0	0	0	0	0	0	0	0	0	0	0	0	0	L	17-27
11/27	Ravens	S	1	0	1	0.0	0.0	0	0	0	0	0	0	0	0	0	0	0	0	0	0	0	0	0	0	0	W	28-27
12/04	at Lions	S	1	0	1	0.0	0.0	0	0	0	0	0	0	0	0	0	0	0	0	0	0	0	0	0	0	0	L	14-40
12/11	at Titans	S	3	1	2	0.0	0.0	0	0	0	0	0	0	0	1	0	0	0	0	0	0	0	0	0	0	0	W	36-22
12/18	Cowboys	S	5	5	0	0.0	0.0	0	0	1	0	0	0	0	0	0	0	0	0	0	0	0	0	0	0	0	W	40-34+
12/22	at Jets	S	2	1	1	1.0	8.0	1	8	2	0	0	0	0	1	0	0	0	0	0	0	0	0	0	0	0	W	19-3
01/01	at Texans	S	2	1	1	0.0	0.0	0	0	2	0	0	0	0	0	0	0	0	0	0	0	0	0	0	0	0	W	31-3
01/07	Titans	S	2	2	0	1.0	5.0	1	5	2	0	0	0	0	0	0	0	0	0	0	0	0	0	0	0	0	W	20-16
2022 TO	TALS	17-17	45	28	17	3.0	21.0	7	33	12	0	0	0	0	4	0	0	0	0	0	0	0	0	0	0	0	9-8	

<sup>+ -</sup> Overtime

																			-									
						T	ACKL	ES			II.	ITERC	EPT	IONS			0. F	UMB	}			ST			MIS	C		
DATE	OPPONENT	P/S	TK	S	Α	SK	YDS	TFL	YDS	QBH	NO	YDS	LG	TD	PD	FF	FR	TD	YDS	TK	S	Α	FF	FR	S	Α	W/L	SCORE
01/14	Chargers	S	7	5	2	1.0	7.0	4	18	2	0	0	0	0	2	0	0	0	0	0	0	0	0	0	0	0	W	31-30
01/21	at Chiefs	S	7	2	5	0.0	0.0	1	2	0	0	0	0	0	0	0	0	0	0	0	0	0	0	0	0	0	L	20-27
2022 TO	OTALS	2-2	14	7	7	1.0	7.0	5	20	2	0	0	0	0	2	0	0	0	0	0	0	0	0	0	0	0	1-1	



# CAM ROBINSON 74

**POSITION: OFFENSIVE LINEMAN** HT: 6-6 WT: 335 DOB: 10-9-1995 **COLLEGE: ALABAMA** HOMETOWN: WEST MONROE, LA. ACQ: D2-'17



@crobinson 68



@\_crob68



- Originally drafted by Jacksonville in the second round (34th overall) of the 2017 draft on choice obtained from Seattle for Jaguars' second-round (35th) and sixth-round (187th overall) picks
- Jacksonville placed the franchise tag on Robinson on 3/9/21
- Reached a contract extension with Jacksonville on 6/13/22

#### PRO

#### 2023 (Jaguars)

- 12/31 vs. CAR: Started at left tackle and played 56 of 63 offensive snaps... Was ejected due to unsportsmanlike conduct 11/26 at HOU: Started at left tackle... Left the game in the first quarter with a knee injury 11/19 vs. TEN: Started at left tackle and played 63 of 71 offensive snaps 11/12 vs. S.F.: Started at left tackle and played all 57 offensive snaps 10/29 at PIT: Started at left tackle and played all 71 offensive snaps 10/19 the Control of the first played all 57 offensive snaps 10/19 the Control of the first played all 57 offensive snaps 10/19 the first play

EXP: 7th YEAR

- 10/19 at N.O.: Started at left tackle and played all 56 offensive snaps
- 10/15 vs. IND: Started at left tackle and played all 64 offensive snaps
  10/8 at BUF: Started at left tackle and played 85 of 88 offensive snaps in season debut... Left the game briefly with an elbow injury but returned to action... Saw action on special teams

#### 2022 (Jaguars)

- Started 14 regular season games before suffering a knee injury Placed on injured reserve on 12/26/22

- 12/11 at TEN: Started at left tackle and played all 72 offensive snaps 10/30 vs. DEN: Started at left tackle and played all 72 offensive snaps
- 10/9 vs. HOU: Started at left tackle and played all 75 offensive snaps and one special team snap
- 9/25 at LAC: Started at left tackle and played in 75 offensive snaps and two special teams snaps

# 2021 (Jaguars)

- Started 14 games at left tackle 12/26 at NYJ: Started at left tackle and played all 73 offensive snaps

- 11/28 vs. ATL: Started at left tackle and played all 73 offensive snaps
  10/10 vs. TEN: Started at left tackle and helped RB James Robinson rush for a career-high 149 yards
  9/26 vs. ARI: Started at left tackle and helped the offense rush for 159 yards on 29 attempts... Briefly left the game with a shoulder injury but returned to finish the contest

### 2020 (Jaguars)

- Started all 16 games in which he appeared at left tackle... Part of an offensive line that helped rookie RB James Robinson tally the most scrimmage yards (1,414) and the second-most rushing yards (1,070) by an undrafted rookie in NFL history
  • 9/20 at TEN: Started at left tackle and helped the team rush for 165 yards

### 2019 (Jaguars)

- Saw action and started in 14 games at left tackle after missing the first two weeks of the season with a knee injury... Part of an offensive line that helped RB Leonard Fournette gain 1,674 yards from scrimmage... Fournette became the only Jaguars player since 2011 to post at least 1,500 scrimmage yards in a single season... Winner of the 2019 Ed Block Courage Award
- 9/29 at DEN: Started and aided in RB Leonard Fournette's career-high 225 yards rushing and an average of 7.1 yards per carry... The team finished with 269 total net rushing yards, the second-most in franchise history
- 10/6 at CAR: Started at left tackle, helping RB Leonard Fournette eclipse the 100-yard mark in back-to-back games for the first time since Fournette's rookie season in 2017

#### 2018 (Jaguars)

Started in the first two games of the season before having his 2018 campaign end early due to a knee injury

#### 2017 (Jaguars)

- Part of an offensive line that helped the team lead the league in rushing for the first time in franchise history and allowed a franchise-low
- 9/10 at HOU: Made his NFL debut and started at left tackle and helped pave the way for the team to rush for 155 yards... Did not allow a
- 1/14 at PIT: Started and helped the team rush for 164 yards and did not allow a sack

- Started all 43 games at left tackle during his three seasons in Tuscaloosa
   Paved the way for 28 100-yard rushing performances
- Unanimous All-American and Outland Trophy winner, given annually to the nation's top interior lineman on offense or defense, in 2015 Named First-Team All-SEC by both the conference coaches and the Associated Press Earned Freshman All-American honors by Sporting News and the Football Writers Association of America



## **PERSONAL**

- Played at West Monroe (Louisiana) High School for Head Coach Jerry Arledge
  First-Team All-USA selection by the USA Today
  Rated as the No. 2 player in the nation by Scout.com
  ESPN rated him the No. 1 offensive tackle, No. 2 player in the state and No. 2 prospect in the ESPN 300

				CAM ROBINSON'S NFL REGULAR SEASON STATISTICS
DATE	TEAM	GP	GS	
2017	Jaguars	15	15	
2018	Jaguars	2	2	
2019	Jaguars	14	14	
2020	Jaguars	16	16	
2021	Jaguars	14	14	
2022	Jaguars	14	14	
2023	Jaguars	8	8	
NFL TO	TALS	83	83	

				CAM ROBINSON'S NFL POSTSEASON STATISTICS
DATE	TEAM	GP	GS	
2017	Jaguars	3	3	
2022	Jaguars	0	0	
NFL TO	TALS	3	3	

# 2023 GAME-BY-GAME REGULAR-SEASON STATISTICS (JAGUARS)

DATE	OPPONENT	P/S		W/L	SCORE
09/10	at Colts		RESERVE/LEAGUE SUSP.	W	31-21
09/17	Chiefs		RESERVE/LEAGUE SUSP.	L	9-17
09/24	Texans		RESERVE/LEAGUE SUSP.	L	17-37
10/01	Falcons		RESERVE/LEAGUE SUSP.	W	23-7
10/08	at Bills	S		W	25-20
10/15	Colts	S		W	37-20
10/19	at Saints	S		W	31-24
10/29	at Steelers	S		W	20-10
11/12	49ers	S		L	3-34
11/19	Titans	S		W	34-14
11/26	at Texans	S		W	24-21
12/04	Bengals		INJURED RESERVE	L	31-34+
12/10	at Browns		INJURED RESERVE	L	27-31
12/17	Ravens		INJURED RESERVE	L	7-23
12/24	at Buccaneers		INJURED RESERVE	L	12-30
12/31	Panthers	S		W	26-0
2023 TC	TALS	8-8		9-7	

<sup>+ -</sup> Overtime

# 2022 GAME-BY-GAME REGULAR-SEASON STATISTICS (JAGUARS)

DATE	OPPONENT	P/S		W/L	SCORE
09/11	at	S		L	22-28
	Commanders				
09/18	Colts	S		W	24-0
09/25	at Chargers	S		W	38-10
10/02	at Eagles	S		L	21-29
10/09	Texans	S		L	6-13
10/16	at Colts	S		L	27-34
10/23	Giants	S		L	17-23
10/30	Broncos	S		L	17-21
11/06	Raiders	S		W	27-20
11/13	at Chiefs	S		L	17-27
11/27	Ravens	S		W	28-27
12/04	at Lions	S		L	14-40
12/11	at Titans	S		W	36-22
12/18	Cowboys	S		W	40-34+
12/22	at Jets		INACTIVE	W	19-3
01/01	at Texans		INJURED RESERVE	W	31-3
01/07	Titans		INJURED RESERVE	W	20-16
2022 TO		14-14	TEOERTE	9-8	23 10

+ - Overtime

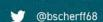


DATE	OPPONENT	P/S		W/L	SCORE
01/14	Chargers		INJURED RESERVE	W	31-30
01/21	at Chiefs		INJURED RESERVE	L	20-27
2022 T	OTALS	0-0		1-1	



# BRANDON SCHERFF | 68

**POSITION: OFFENSIVE LINEMAN** HT: 6-5 WT: 315 DOB: 12-26-1991 **COLLEGE: IOWA** HOMETOWN: DENISON, IOWA ACQ: UFA (WAS)-'22 EXP: 9th YEAR





#### **KEY TRANSACTIONS**

- Originally drafted by Washington in the first round (5th overall) in the 2015 draft
   Signed by Jacksonville as an unrestricted free agent on 3/16/22

#### 2023 (Jaguars)

- 12/31 vs. CAR: Started at right guard and played all 63 offensive snaps
  12/24 at T.B.: Started at right guard and played all 66 offensive snaps
  12/17 vs. BAL: Started at right guard and played 61 of 62 offensive snaps
  12/10 at CLE: Started at right guard and played all 76 offensive snaps
  12/4 vs. CIN: Started at right guard and played all 69 offensive snaps
  11/26 at HOU: Started at right guard and played all 76 offensive snaps
  11/19 vs. TEN: Started at right guard and played 63 of 71 offensive snaps
  11/12 vs. S.F.: Started at right guard and played all 57 offensive snaps
  10/29 at PIT: Started at right guard and played all 71 offensive snaps
  10/19 at N.O.: Started at right guard and played all 56 offensive snaps
  10/15 vs. IND: Started on the offensive line... Played 23 offensive snaps before leaving the game with an ankle injury
  10/8 at BUF: Started at right guard and played all 88 offensive snaps... Saw action on special teams
  10/1 vs. ATL: Started at right guard and played 63 of 66 offensive snaps
  9/24 vs. HOU: Started at right guard and played all 73 offensive snaps
  9/17 vs. K.C.: Started at right guard and played all 67 offensive snaps
  9/10 at IND: Started at right guard and played all 67 offensive snaps
  9/10 at IND: Started at right guard in the second half with an ankle injury

- 9/10 at IND: Started at right guard... Left game in the second half with an ankle injury

#### 2022 (Jaguars)

- Voted a captain for the 2022 season
- Started all 17 regular season games and both postseason games 1/14 vs. LAC: Started at right guard and played all 74 offensive snaps 10/9 vs. HOU: Started at right guard and played all 75 offensive snaps
- 9/25 at LAC: Started at right guard and played 75 offensive snaps

#### 2021 (Washington)

- Started in 11 games and only allowed 2.0 sacks
  Finished the 2021-22 season as the fourth-highest ranked guard according to PFF... He registered a 86.3 overall grade

## 2020 (Washington)

- Played and started in all 13 games he appeared in
- Named first-team All-Pro becoming the first Washington player to be named first-team All-Pro since punter Matt Turk in 1996
   Ranked 98th on the NFL Top 100 Players of 2021 list

#### 2019 (Washington)

Played and started in 11 games... Placed on injured reserve on [12/17].... Only gave up one and half sacks

## 2018 (Washington)

Started in all eight games in which he appeared, allowing only one sack on the season

## 2017 (Washington)

· Started all 14 games in which he appeared, earning his second Pro Bowl selection

#### 2016 (Washington)

- Earned first career Pro Bowl selection
- Started all 16 games at right guard, joining Chris Samuels (2000-01) and Jon Jansen (1999-2000) as the only Washington offensive linemen to open their careers by starting 16 games in each of their first two NFL seasons

#### 2015 (Washington)

- Started all 16 regular season games and one postseason game played by the organization, earning PFWA All-Rookie honors
   Missed only one offensive snap on the year, exiting the field momentarily after losing his shoe... Became only the third rookie offensive lineman to start 16 games for Washington (Jon Jansen in 1999 and Chris Samuels in 2000)

- Played collegiately at Iowa from 2011-14, appearing in 43 games with 36 starts... In 2014, won the Outland Trophy, which is awarded annually to the nation's most outstanding interior lineman
- Started all 26 games over final two seasons at left tackle and had 36 career starts



• One of five seniors named to 2014 Leadership Group

### PERSONAL

- Played for Jaguars Offensive Line Coach Phil Rauscher in Washington from 2018-19... Rauscher was the assistant offensive line coach for Washington in 2018 and promoted to offensive line coach in 2019
  Played with Jaguars QB C.J. Beathard in college
  Attended Denison (Iowa) High School, where he was a five sport athlete, competing in football, basketball, baseball, tennis and track and

- Has a wife, Jenni, and a 5-year old son, Easton and a daughter, Baylor
  Has two german shorthaired pointers dogs, Trigger and Rusty... Both also serve as hunting dogs
  Avid fisherman and hunter... Hunted in South Dakota in the 2021 offseason and has also went ice fishing
  Spends his offseason back home in lowa

			B	RANDON SCHERFF'S NFL REGULAR SEASON STATISTICS
DATE	TEAM	GP	GS	
2015	Redskins	16	16	
2016	Redskins	16	16	
2017	Redskins	14	14	
2018	Redskins	8	8	
2019	Redskins	11	11	
2020	Football Team	13	13	
2021	Football Team	11	11	
2022	Jaguars	17	17	
2023	Jaguars	16	16	
NFL TO	TALS	122	122	

				BRANDON SCHERFF'S NFL POSTSEASON STATISTICS
DATE	TEAM	GP	GS	
2015	Redskins	1	1	
2020	Football Team	1	1	
2022	Jaguars	2	2	
NFL TO	TALS	4	4	

## 2023 GAME-BY-GAME REGULAR-SEASON STATISTICS (JAGUARS)

DATE	OPPONENT	P/S	W/L	SCORE
09/10	at Colts	S	W	31-21
09/17	Chiefs	S	L	9-17
09/24	Texans	S	L	17-37
10/01	Falcons	S	W	23-7
10/08	at Bills	S	W	25-20
10/15	Colts	S	W	37-20
10/19	at Saints	S	W	31-24
10/29	at Steelers	S	W	20-10
11/12	49ers	S	L	3-34
11/19	Titans	S	W	34-14
11/26	at Texans	S	W	24-21
12/04	Bengals	S	L	31-34+
12/10	at Browns	S	L	27-31
12/17	Ravens	S	L	7-23
12/24	at Buccaneers	S	L	12-30
12/31	Panthers	S	W	26-0
2023 TC	TALS	16-16	9-7	

<sup>+ -</sup> Overtime

DATE	OPPONENT	P/S	W/L	SCORE
09/11	at	S	L	22-28
	Commanders			
09/18	Colts	S	W	24-0
09/25	at Chargers	S	W	38-10
10/02	at Eagles	S	L	21-29
10/09	Texans	S	L	6-13
10/16	at Colts	S	L	27-34
10/23	Giants	S	L	17-23
10/30	Broncos	S	L	17-21
11/06	Raiders	S	W	27-20
11/13	at Chiefs	S	L	17-27
11/27	Ravens	S	W	28-27
12/04	at Lions	S	L	14-40
12/11	at Titans	S	W	36-22
12/18	Cowboys	S	W	40-34+
12/22	at Jets	S	W	19-3
01/01	at Texans	S	W	31-3
01/07	Titans	S	W	20-16
2022 TO	OTALS	17-17	9-8	

<sup>+ -</sup> Overtime

ATE	OPPONENT	P/S	W/L	
1/14	Chargers	S	W	
01/21	at Chiefs	S	L	
2022 TC	TALS	2-2	1-1	



# TYLER SHATLEY 69

**POSITION: OFFENSIVE LINEMAN** HT: 6-3 WT: 305 DOB: 5-5-1991 **COLLEGE: CLEMSON** HOMETOWN: ICARD, N.C.

ACQ: FA-'14 EXP: 10th YEAR



@tyler\_shatley



@tyler.shatley



## **KEY TRANSACTIONS**

- Originally signed by Jacksonville as an undrafted rookie on 5/12/14
   Re-signed with Jacksonville on 3/29/19

### PRO

#### 2023 (Jaguars)

- 12/31 vs. CAR: Started at left guard and played all 63 offensive snaps and six snaps on special teams
- 12/24 at T.B.: Saw action on special teams 12/17 vs. BAL: Saw action on the offensive line and on special teams
- 12/10 at CLE: Started at left guard and played all 76 offensive snaps and three snaps on special teams 12/4 vs. CIN: Saw action on special teams
- 11/26 at HOU: Saw action on the offensive line and on special teams... Recorded the sixth-most games played in franchise history with 139
- 11/19 vs. TEN: Saw action on the offensive line and on special teams

- 11/12 vs. S.F.: Saw action on special teams
  10/29 at PIT: Started at left guard and played all 71 offensive snaps and four snaps on special teams
  10/19 at N.O.: Started at left guard and played all 56 offensive snaps and five snaps on special teams
  10/15 vs. IND: Started at left guard and played all 64 offensive snaps and seven snaps on special teams... Recorded the most consecutive games played in Jaguars history at 129 games
  10/8 at BUF: Replaced Walker Little on the offensive line... Saw action on special teams... Tied the franchise record with Joe Zelenka for
- most consecutive games played at 128
- 10/1 vs. ATL: Started at left guard and played all 66 offensive snaps... Also played five snaps on special teams 9/24 vs. HOU: Saw action on special teams 9/17 vs. K.C.: Saw action on special teams

- 9/10 at IND: Saw action on the offensive line and on special teams

### 2022 (Jaguars)

- Saw action in 17 regular season games with 12 starts and started both postseason games 1/14 vs. LAC: Started at left guard and played all 74 offensive snaps and three special teams snaps 12/18 vs. DAL: Started at left guard and played all 70 offensive snaps and six special teams snaps... Surpassed DT John Henderson for
- 12/10 at TEN: Started at left guard and played all 70 offensive snaps and six special teams snaps... Tied DT John Henderson for 10th all time in franchise history in games played (125)
   12/11 at TEN: Started at left guard and played all 72 offensive snaps and six special teams snaps... Tied DT John Henderson for 10th all time in franchise history in games played (124)
   10/30 vs. DEN: Started at left guard and played all 72 offensive snaps and three special teams snaps... Recorded one fumble recovery

### 2021 (Jaguars)

- Appeared in 17 games and made eight starts
- 1/9 vs. IND: Started at center and played all 68 offensive snaps
- 11/14 at IND: Started at center and played all 66 offensive snaps
  11/14 by Started at center and played all 66 offensive snaps
  10/31 at SEA: Started at center and played all 76 offensive snaps
  10/17 vs. MIA: Started at center and played all 66 offensive snaps

### 2020 (Jaguars)

- Appeared in all 16 games, making 10 starts along the offensive line... Part of an offensive line that helped rookie RB James Robinson tally the most scrimmage yards (1,414) and the second-most rushing yards (1,070), by an undrafted rookie in NFL history
   9/20 at TEN: Saw action at center, replacing 0L Brandon Linder after he left the game with a knee injury in the third quarter, and on special teams... Helped the team rush for 165 yards

#### 2019 (Jaguars)

· Appeared in all 16 games, primarily assisting on special teams

#### 2018 (Jaguars)

• Stepped in as the starting center after OL Brandon Linder was placed on injured reserve prior to Week 11

#### 2017 (Jaguars)

- Part of an offensive line that helped the team lead the league in rushing for the first time in franchise history and allowed a franchise-low
- 11/5 vs. CIN: Started at center and helped the team rush for 149 yards... Part of a unit that did not allow a sack for the third time this season

#### 2016 (Jaguars)

Made two starts at center and two at left guard while seeing action in all 16 games



### 2015 (Jaguars)

• Saw action in 13 games, primarily on special teams

### 2014 (Jaguars)

• Earned spot on opening day roster after joining club as a rookie free agent... Was inactive for 15 games

#### COLLEGE

- Began his career as a fullback for the Tigers, before moving to the defensive line in 2010 and the offensive line in the spring of 2012
   Played in 51 games with 27 starts
- Started 25 games on offense over his final two seasons and registered 60 knockdowns on 1,776 snaps
- As a senior in 2013, was a team captain and earned Third-Team All-ACC honors
   As a junior in 2013, named a Strength & Conditioning All-American by the NSCA
- Graduated with a degree in civil engineering

### PERSONAL

- Attended East Burke (Icard, N.C.) High School where he was the No. 3 rated fullback in the nation by Tom Lemming
  Did not play on the offensive line in high school
  As a fullback, had 2,000 rushing yards and 31 TDs in his junior and senior seasons
  Also served as the team's punter and averaged 40.7 yards per punt

- Full name is Christian Tyler Shatley
- He and his wife, Natalie, have two sons, Boone and Deacon, and a daughter, Sutton
- Is an avid fisherman

				TYLER SHATLEY'S NFL REGULAR SEASON STATISTICS
DATE	TEAM	GP	GS	
2014	Jaguars	1	0	
2015	Jaguars	13	0	
2016	Jaguars	16	4	
2017	Jaguars	16	4	
2018	Jaguars	16	7	
2019	Jaguars	16	0	
2020	Jaguars	16	10	
2021	Jaguars	17	8	
2022	Jaguars	17	12	
2023	Jaguars	16	6	
NFL TO	TALS	144	51	

				TYLER SHATLEY'S NFL POSTSEASON STATISTICS
DATE	TEAM	GP	GS	
2017	Jaguars	3	0	
2022	Jaguars	2	2	
NFL TO	TALS	5	2	

### 2023 GAME-BY-GAME REGULAR-SEASON STATISTICS (JAGUARS)

DATE	OPPONENT	P/S	W/L	SCORE
09/10	at Colts	Р	W	31-21
09/17	Chiefs	Р	L	9-17
09/24	Texans	Р	L	17-37
10/01	Falcons	S	W	23-7
10/08	at Bills	Р	W	25-20
10/15	Colts	S	W	37-20
10/19	at Saints	S	W	31-24
10/29	at Steelers	S	W	20-10
11/12	49ers	Р	L	3-34
11/19	Titans	Р	W	34-14
11/26	at Texans	Р	W	24-21
12/04	Bengals	Р	L	31-34+
12/10	at Browns	S	L	27-31
12/17	Ravens	Р	L	7-23
12/24	at Buccaneers	Р	L	12-30
12/31	Panthers	S	W	26-0
2023 TC	TALS	16-6	9-7	

<sup>+ -</sup> Overtime



DATE	OPPONENT	P/S	W/L	SCO
09/11	at	Р	L	22
	Commanders			
09/18	Colts	Р	W	24
09/25	at Chargers	Р	W	38-
10/02	at Eagles	Р	L	21-
10/09	Texans	Р	L	6-
10/16	at Colts	S	L	27-
10/23	Giants	S	L	17-
10/30	Broncos	S	L	17-
11/06	Raiders	S	W	27-
11/13	at Chiefs	S	L	17-
11/27	Ravens	S	W	28-
12/04	at Lions	S	L	14-
12/11	at Titans	S	W	36-
12/18	Cowboys	S	W	40-
12/22	at Jets	S	W	19
1/01	at Texans	S	W	31
01/07	Titans	S	W	20
2022 TO	TALS	17-12	9-8	

<sup>+ -</sup> Overtime

Έ (	OPPONENT	P/S	W/L	
4 (	Chargers	S	W	
′21 a	at Chiefs	S	L	
022 TOT	ALS	2-2	1-1	



# DAWUANE SMOOT 91

**POSITION: OUTSIDE LINEBACKER** HT: 6-3 WT: 275 DOB: 3-2-1995

**COLLEGE: ILLINOIS** 

HOMETOWN: GROVEPORT, OHIO

ACQ: FA-'23 EXP: 7th YEAR



@Bigsmoot\_94



@bigsmoot\_94



- Originally drafted by Jacksonville in the third round (68th overall) of the 2017 draft
- Re-signed by Jacksonville in February 2021

#### PRO

#### 2023 (Jaguars)

- 12/31 vs. CAR: Saw action at outside linebacker
  12/24 at T.B.: Posted two solo tackles on defense
  12/17 vs. BAL: Recorded one quarterback hit and saw action on special teams
  12/10 at CLE: Saw action at outside linebacker and on special teams
  12/4 vs. CIN: Assisted on one tackle on defense

- 11/26 at HOU: Saw action at outside linebacker
- 11/19 vs. TEN: Saw action at outside linebacker and on special teams
- 11/12 vs. S.F.: Recorded two solo tackles
  10/29 at PIT: Recorded one solo tackle and one quarterback hit
- 10/19 at N.O.: Posted two total tackles, one forced fumble and 1.0 sack for a six-yard loss... Saw action on special teams 10/15 vs. IND: Recorded two total tackles (one solo) and saw action on special teams in season debut

#### 2022 (Jaguars)

- Placed on Injured reserve on 12/26/22
  12/22 vs. NYJ: Saw action along the defensive line and posted one tackle... Suffered an Achilles injury in the second half
  12/18 vs. DAL: Saw action on defense and special teams and recorded six tackles (four solo), including three tackles for loss, two QB hits, and one pass defensed
- 12/11 at TEN: Saw action on defense and recorded one QB hit and one fumble recovery 12/4 at DET: Saw action on defense and recorded three tackles (one solo)

- 11/27 vs. BAL: Saw action on defense and recorded one QB hit
  11/13 at K.C.: Saw action on defense and recorded one solo tackle
  11/6 vs. L.V.: Posted 2.0 sacks on 29 defensive snaps... Marked the sixth career multisack game of his career
- 10/30 vs. DEN: Recorded three total tackles (one solo) including one tackle for loss, and 1.5 sack
- 10/23 vs. NYG: Saw action on defense and recorded one tackle and one pass defensed 10/16 at IND: Saw action on defense
- 10/9 vs. HOU: Saw action on defense and special teams and recorded one solo tackle 10/2 at PHI: Recorded one tackle, one QB hit and 0.5 sack
- **25 at LAC:** Recorded two solo tackles, 1.0 sack for 11 yards, one QB hit, and one forced fumble
- 9/18 vs. IND: Saw action on 14 defensive snaps
- 9/11 at WAS: Saw action along the defensive line and posted one solo tackle

#### 2021 (Jaguars)

- Appeared in 16 games making 10 starts... Recorded 36 total tackles (22 solo), 6.0 sacks and 16 QB hits
  1/9 vs. IND: Started at outisde linebacker and finished the game with 1.0 sack and one pass defensed
  12/12 at TEN: Started along the defensive line and posted two total tackles, including 1.0 sack and three QB hits
- 10/10 vs. TEN: Sacked QB Ryan Tannehill for an 11-yard loss in the third quater and finished the game with 1.5 sacks, marking the third multi-sack game of his career

#### 2020 (Jaguars)

- Saw action in all 16 games, starting seven... Notched a career-best 25 tackles (21 solo) and led the team with 5.5 sacks... Also posted five tackles for loss and two forced fumbles
  10/11 at HOU: Earned his first career start at defensive end and collected two tackles, including 1.0 sack... One of his three pressures
- helped force CB Sidney Jones IV's second-quarter INT

  12/20 at BAL: Started at defensive end and tallied three solo tackles, 1.0 sack and one forced fumble

## 2019 (Jaguars)

- Appeared in all 16 games, amassing 17 tackles (12 solo), 6.0 sacks and one fumble recovery
  9/19 vs. TEN: Posted three tackles (two solo) including his first two career sacks
  12/22 at ATL: Saw action at defensive end and notched 1.0 sack

- 12/29 vs. IND: Posted two tackles, 1.0 sack and one fumble recovery

### 2018 (Jaguars)

- 11/11 at IND: Made his season debut and recorded one tackle
- 12/2 vs. IND: Saw action on the defensive line, posting two tackles (one solo)

#### 2017 (Jaguars)

9/10 at HOU: Made his NFL debut and recorded one solo tackle



• 11/26 at ARI: Recorded two solo tackles and two solo special teams tackles

- Finished his career with 24 straight starts
  Tied for sixth in Illinois history with 38.5 tackles for a loss and eighth with 16.5 career sacks
- Named team captain as a senior, starting all 12 games at defensive tackle and totaled 56 tackles, 15 for a loss, 10 QB pressures, 5.0 sacks, two forced fumbles and one pass defensed
- Recorded 8.0 sacks in his junior year

#### PERSONAL

- Attended Groveport Madison (Ohio) High School
   In his final two seasons, totaled 204 tackles, 24.0 sacks, five forced fumbles, four passes defensed and one fumble recovery

- Earned defensive MVP at Madison his junior and senior years
   Has his own personal YouTube channel, 'Smoot TV', that chronicles his NFL journey on and off the field
   Received national media attention from various outlets after delivering his wife's baby, Ahlani, in his living room in 2021
- Does mixed martial arts training in the offseason

				DAW	UAN	E SN	100N	S NFL	REGU	LAR SE	ASON	DEFE	NSIVE	STA	ATIST	ics											
							T/	CKLE	S			II.	ITERC	EPT	IONS	3		0. F	UME	}			ST			MIS	SC
DATE	TEAM	GP	GS	TK	S	Α	TFL	YDS	SK	YDS	QBH	NO	YDS	LG	TD	PD	FF	FR	TD	YDS	ΤK	S	Α	FF	FR	S	Α
2017	Jaguars	16	0	15	11	4	2	1	0.0	0.0	5	0	0	0	0	0	0	0	0	0	5	3	2	0	0	0	0
2018	Jaguars	8	0	4	3	1	1	1	0.0	0.0	3	0	0	0	0	0	0	0	0	0	0	0	0	0	0	0	0
2019	Jaguars	16	0	17	12	5	6	32	6.0	32.0	7	0	0	0	0	0	0	1	0	0	0	0	0	0	0	0	0
2020	Jaguars	16	7	25	21	4	5	23	5.5	23.0	17	0	0	0	0	0	2	0	0	0	0	0	0	0	0	0	0
2021	Jaguars	16	10	36	22	14	7	48	6.0	48.5	16	0	0	0	0	3	1	0	0	0	0	0	0	0	0	0	0
2022	Jaguars	15	0	21	14	7	6	21	5.0	34.5	12	0	0	0	0	2	1	1	0	0	0	0	0	0	0	0	0
2023	Jaguars	11	0	10	8	2	0	0	1.0	6.0	3	0	0	0	0	0	1	0	0	0	0	0	0	0	0	0	0
NFL TO	TALS	98	17	128	91	37	27	126	23.5	144.0	63	0	0	0	0	5	5	2	0	0	5	3	2	0	0	0	0

				0	ΑW	UAN	NE SM	OOT'S	NFL	POSTS	SEASO	N DE	ENSIV	E ST	ATIS	TICS											
							T/	ACKLE	S				NTERO	EPTI	ONS	;		0. F	UME	3			ST			MIS	SC
DATE	TEAM	GP	GS	TK	S	Α	TFL	YDS	SK	YDS	QBH	NO	YDS	LG	TD	PD	FF	FR	TD	YDS	TK	S	A	FF	FR	S	Α
2017	Jaguars	3	0	0	0	0	0	0	0.0	0.0	2		0	0	0	0	0	0	0	0	1	1	0	0	0	0	0
2022	Jaguars	0	0	0	0	0	0	0	0.0	0.0	0	0	0	0	0	0	0	0	0	0	0	0	0	0	0	0	0
NFL TO	TALS	3	0	0	0	0	0	0	0.0	0.0	2	0	0	0	0	0	0	0	0	0	1	1	0	0	0	0	0

## SINGLE-GAME HIGHS: DEFENSIVE

Total Tackles	5 vs. Dallas Cowboys, Dec 18, 2022 5 vs. Houston Texans, Dec 19, 2021 2 more at 5.	Forced Fumbles	1 at Los Angeles Chargers, Sep 25, 2022 1 vs. Buffalo Bills, Nov 07, 2021 2 more at 1.
Solo Tackles	4 vs. Dallas Cowboys, Dec 18, 2022 3 at New York Jets, Dec 26, 2021	Fumble Recoveries Tackles For Loss	1 vs. Indianapolis Colts, Dec 29, 2019 3 vs. Dallas Cowboys, Dec 18, 2022
Sacks	6 more at 3. 2.0 vs. Las Vegas Raiders, Nov 06, 2022	7468865 7 57 2555	2 vs. Las Vegas Raiders, Nov 06, 2022 3 more at 2.

2.0 vs. Las Vegas Raiders, Nov 06, 2022

2.0 at Minnesota Vikings, Dec 06, 2020 Special Teams Tackles 2 at Arizona Cardinals, Nov 26, 2017 ...1 more at 2.0.

**Passes Defensed** 1 vs. Dallas Cowboys, Dec 18, 2022

1 vs. New York Giants, Oct 23, 2022

...3 more at 1.

## SINGLE-GAME HIGHS - POSTSEASON: DEFENSIVE

Special Teams Tackles

1 at New England Patriots, Jan 21, 2018

1 vs. Indianapolis Colts, Dec 03, 2017

...2 more at 1.

							T	ACKL	ES			IN	ITERC	EPT	ONS			0. Fl	JMB				ST			MIS	C		
DATE	OPPONENT	P/S	1	Κ	S	Α	SK	YDS	TFL	YDS	QBH	ИО	YDS	LG	TD	PD	FF	FR	TD	YDS	TK	S	Α	FF	FR	S	Α	W/L	SCORE
09/10	at Colts												AC	TIVE	E/PU	Ρ												W	31-21
09/17	Chiefs												AC	TIVE	E/PU	Р												L	9-17
09/24	Texans												AC	TIVE	E/PU	Р												L	17-37
10/01	Falcons												AC	TIVE	E/PU	Р												W	23-7
10/08	at Bills												AC	TIVE	E/PU	Ρ.												W	25-20
10/15	Colts	Р		2	1	1	0.0	0.0	0	0	0	0	0	0	0	0	0	0	0	0	0	0	0	0	0	0	0	W	37-20
10/19	at Saints	Р		2	2	0	1.0	6.0	0	0	1	0	0	0	0	0	1	0	0	0	0	0	0	0	0	0	0	W	31-24
10/29	at Steelers	Р		1	1	0	0.0	0.0	0	0	1	0	0	0	0	0	0	0	0	0	0	0	0	0	0	0	0	W	20-10
11/12	49ers	Р		2	2	0	0.0	0.0	0	0	0	0	0	0	0	0	0	0	0	0	0	0	0	0	0	0	0	L	3-34
11/19	Titans	Р		0	0	0	0.0	0.0	0	0	0	0	0	0	0	0	0	0	0	0	0	0	0	0	0	0	0	W	34-14
11/26	at Texans	Р		0	0	0	0.0	0.0	0	0	0	0	0	0	0	0	0	0	0	0	0	0	0	0	0	0	0	W	24-21
12/04	Bengals	Р		1	0	1	0.0	0.0	0	0	0	0	0	0	0	0	0	0	0	0	0	0	0	0	0	0	0	L	31-34+
12/10	at Browns	Р		0	0	0	0.0	0.0	0	0	0	0	0	0	0	0	0	0	0	0	0	0	0	0	0	0	0	L	27-31
12/17	Ravens	Р		0	0	0	0.0	0.0	0	0	1	0	0	0	0	0	0	0	0	0	0	0	0	0	0	0	0	L	7-23
12/24	at Buccaneers	Р		2	2	0	0.0	0.0	0	0	0	0	0	0	0	0	0	0	0	0	0	0	0	0	0	0	0	L	12-30
12/31	Panthers	Р		0	0	0	0.0	0.0	0	0	0	0	0	0	0	0	0	0	0	0	0	0	0	0	0	0	0	W	26-0
2023 TO	OTALS	11-0	ĺ	0	8	2	1.0	6.0	0	0	3	0	0	0	0	0	1	0	0	0	0	0	0	0	0	0	0	9-7	


<sup>+ -</sup> Overtime

# 2022 GAME-BY-GAME REGULAR-SEASON STATISTICS (JAGUARS)

						T/	ACKLE	S			ΙN	TERC	ΕΡΤΙ	ONS			0. F	UME	3			ST			MIS	C		
DATE	OPPONENT	P/S	TK	S	Α	SK	YDS	TFL	YDS	QBH	NO	YDS	LG	TD	PD	FF	FR	TD	YDS	TK	S	Α	FF	FR	S	Α	W/L	SCORE
09/11	at Commanders	Р	1	1	0	0.0	0.0	0	0	1	0	0	0	0	0	0	0	0	0	0	0	0	0	0	0	0	L	22-28
09/18	Colts	Р	0	0	0	0.0	0.0	0	0	0	0	0	0	0	0	0	0	0	0	0	0	0	0	0	0	0	W	24-0
09/25	at Chargers	Р	2	2	0	1.0	11.0	0	0	1	0	0	0	0	0	1	0	0	0	0	0	0	0	0	0	0	W	38-10
10/02	at Eagles	Р	1	0	1	0.5	1.5	0	0	1	0	0	0	0	0	0	0	0	0	0	0	0	0	0	0	0	L	21-29
10/09	Texans	Р	1	1	0	0.0	0.0	0	0	0	0	0	0	0	0	0	0	0	0	0	0	0	0	0	0	0	L	6-13
10/16	at Colts	Р	0	0	0	0.0	0.0	0	0	0	0	0	0	0	0	0	0	0	0	0	0	0	0	0	0	0	L	27-34
10/23	Giants	Р	1	0	1	0.0	0.0	0	0	0	0	0	0	0	1	0	0	0	0	0	0	0	0	0	0	0	L	17-23
10/30	Broncos	Р	3	1	2	1.5	11.0	1	7	3	0	0	0	0	0	0	0	0	0	0	0	0	0	0	0	0	L	17-21
11/06	Raiders	Р	2	2	0	2.0	11.0	2	11	2	0	0	0	0	0	0	0	0	0	0	0	0	0	0	0	0	W	27-20
11/13	at Chiefs	Р	1	1	0	0.0	0.0	0	0	0	0	0	0	0	0	0	0	0	0	0	0	0	0	0	0	0	L	17-27
11/27	Ravens	Р	0	0	0	0.0	0.0	0	0	1	0	0	0	0	0	0	0	0	0	0	0	0	0	0	0	0	W	28-27
12/04	at Lions	Р	3	1	2	0.0	0.0	0	0	0	0	0	0	0	0	0	0	0	0	0	0	0	0	0	0	0	L	14-40
12/11	at Titans	Р	0	0	0	0.0	0.0	0	0	1	0	0	0	0	0	0	1	0	0	0	0	0	0	0	0	0	W	36-22
12/18	Cowboys	Р	5	4	1	0.0	0.0	3	3	2	0	0	0	0	1	0	0	0	0	0	0	0	0	0	0	0	W	40-34+
12/22	at Jets	Р	1	1	0	0.0	0.0	0	0	0	0	0	0	0	0	0	0	0	0	0	0	0	0	0	0	0	W	19-3
01/01	at Texans										- 1	NJURI	ED R	RESE	RVĖ												W	31-3
01/07	Titans										- 1	NJURI	ED R	RESE	RVE												W	20-16
2022 TO	TALS	15-0	21	14	7	5.0	34.5	6	21	12	0	0	0	0	2	1	1	0	0	0	0	0	0	0	0	0	9-8	

<sup>+ -</sup> Overtime

					T	ACKL	ES			II.	ITERC	EPT	IONS		0. F	UME	3		S	T		MIS	SC		
DATE	OPPONENT	P/S	TK	S A	SK	YDS	TFL	YDS	QBH	NO	YDS	LG	TD P	D FF	FR	TD	YDS	TK	S	A FF	FR	S	Α	W/L	SCORE
01/14	Chargers										INJUI	RED	RESEF	VE										W	31-30
01/21	at Chiefs										INJUI	RED	RESEF	VE										L	20-27
2022 TO	OTALS		0	0 0	0.0	0.0	0	0	0	0	0	0	0	0 0	0	0	0	0	0	0 0	0	0	0	1-1	



# **BRENTON STRANGE | 85**

**POSITION: TIGHT END** 

HT: 6-4 WT: 253 DOB: 12-27-2000

**COLLEGE: PENN STATE** 

HOMETOWN: PARKERSBURG, W. VA.

ACQ: D2-'23 EXP: R



BrentonStrange



brentonstrange\_



• Originally drafted by Jacksonville in the second round (61st overall) in the 2023 NFL Draft

#### 2023 (Jaguars)

- 12/31 vs. CAR: Started at tight end and recorded one reception... Saw action on special teams
- 12/14 at T.B.: Started at tight end and saw action on special teams
  12/10 at CLE: Inactive (foot)
  12/14 vs. CIN: Inactive (foot)
  12/14 vs. CIN: Inactive (foot)

- 11/26 at HOU: Saw action at tight end and on special teams
- 11/19 vs. TEN: Started at tight end and saw action on special teams

- 11/12 vs. S.F.: Saw action at tight end and on special teams
  10/29 at PIT: Saw action at tight end and on special teams
  10/19 at N.O.: Saw action at tight end and on special teams
  10/19 vs. IND: Started at tight end and recorded two receptions for 27 yards and his first-career touchdown... Saw action on special teams
  10/19 vs. IND: Started at tight end and recorded two receptions for 27 yards and his first-career touchdown... Saw action on special teams
- 10/8 at BUF: Saw action at tight end and on special teams
- 10/1 vs. ATL: Saw action at tight end and on special teams
- 9/24 vs. HOU: Recorded two receptions for seven yards... Saw action on special teams
- 9/17 vs. K.C.: Saw action at tight end and on special teams
- 9/10 at IND: Saw action at tight end and on special teams in NFL debut

- Appeared in 37 games while at Penn State, making 31 starts
  Caught 70 passes for 755 yards, scoring 11 touchdowns
  In 2022, caught a career-high six passes for 80 yards at Auburn on 9/17
  Was named to the 2022 Mackey Award watch list
- In his sophomore season, was named All-Big Ten honorable mention
- Redshirted his freshman year and played the next three seasons

Majored in Recreation, Park and Tourism Management

### REGULAR SEASON COMPARISON: RECEIVING - TENNESSEE TITANS

DATE OPP	W/L	GP/GS	REC	YDS.	AVG.	TD	LG	TGTS	YAC
11/19/2 JAX vs. TEN	W	S	0	0	0	0	0	0	0
3									
TOTALS	1/0	1/1	0	0	0	0	0	0	0

			BRENTO	IN STRANGE	'S NFL REGU	LAR SEASON	RUSHING	/RECEIVIN	IG STATISTIC	S			
					REC	EIVING				RU:	SHING		
DATE	TEAM	GP	GS	NO.	YDS.	AVG.	LG	TD	NO.	YDS.	AVG.	LG	TD
2023	Jaguars	13	4	5	35	7.0	17	1	0	0	0.0	0	0
NFL TO	TALS	13	4	5	35	7.0	17	1	0	0	0.0	0	0

			BRENTON	I STRANGE'S	NFL REGUL	AR SEASON	I RETURN ST	ATISTICS				
			KICKOFF	RETURNS					<b>PUNT RETU</b>	RNS		
DATE	TEAM	RET.	YDS.	AVG.	LG	TD	NO.	FC	YDS.	AVG.	LG	TD
2023	Jaguars	0	0	0.0	0	0	0	0	0	0.0	0	0
NFL TO	TALS	0	0	0.0	0	0	0	0	0	0.0	0	0

#### SINGLE-GAME HIGHS: RECEIVING

Receptions **Receiving TDs** 2 vs. Indianapolis Colts, Oct 15, 2023 1 vs. Indianapolis Colts, Oct 15, 2023 27 vs. Indianapolis Colts, Oct 15, 2023 2 vs. Houston Texans, Sep 24, 2023 All-Purpose Yards

Receiving Yards 27 vs. Indianapolis Colts, Oct 15, 2023 7 vs. Houston Texans, Sep 24, 2023 7 vs. Houston Texans, Sep 24, 2023 Most TDs 1 vs. Indianapolis Colts, Oct 15, 2023

17 vs. Indianapolis Colts, Oct 15, 2023 **Longest Receptions** 10t vs. Indianapolis Colts, Oct 15, 2023



				REC	EIVING				RUS	SHING				
DATE	OPPONENT	P/S	NO.	YDS.	AVG.	LG	TD	NO.	YDS.	AVG.	LG	TD	W/L	SCORE
09/10	at Colts	Р	0	0	0.0	0	0	0	0	0.0	0	0	W	31-21
09/17	Chiefs	Р	0	0	0.0	0	0	0	0	0.0	0	0	L	9-17
09/24	Texans	Р	2	7	3.5	4	0	0	0	0.0	0	0	L	17-37
10/01	Falcons	Р	0	0	0.0	0	0	0	0	0.0	0	0	W	23-7
10/08	at Bills	Р	0	0	0.0	0	0	0	0	0.0	0	0	W	25-20
10/15	Colts	S	2	27	13.5	17	1	0	0	0.0	0	0	W	37-20
10/19	at Saints	Р	0	0	0.0	0	0	0	0	0.0	0	0	W	31-24
10/29	at Steelers	Р	0	0	0.0	0	0	0	0	0.0	0	0	W	20-10
11/12	49ers	P	0	0	0.0	0	0	0	0	0.0	0	0	L	3-34
11/19	Titans	S	0	0	0.0	0	0	0	0	0.0	0	0	W	34-14
11/26	at Texans	Р	0	0	0.0	0	0	0	0	0.0	0	0	W	24-21
12/04	Bengals					ON	INACTIVI	E LIST					L	31-34+
12/10	at Browns					ON	INACTIVI	E LIST					L	27-31
12/17	Ravens					ON	INACTIVI	E LIST					L	7-23
12/24	at Buccaneers	S	0	0	0.0	0	0	0	0	0.0	0	0	L	12-30
12/31	Panthers	S	1	1	1.0	1	0	0	0	0.0	0	0	W	26-0
2023 TO	TALS	13-4	5	35	7.0	17	1	0	0	0.0	0	0	9-7	

<sup>+ -</sup> Overtime



# COLE VAN LANEN 70

**POSITION: OFFENSIVE LINEMAN** HT: 6-5 WT: 312 DOB: 4-23-1998 **COLLEGE: WISCONSIN** HOMETOWN: GREEN BAY, WIS.

ACQ: T (G.B.)-'22 **EXP: 3rd YEAR** 





### **KEY TRANSACTIONS**

- Originally selected by Green Bay in the sixth round (214th overall) of the 2021 Draft
   Traded to Jacksonville on 8/23/2022

### PRO

#### 2023 (Jaguars)

- 12/31 vs. CAR: Inactive 12/24 at T.B.: Saw action on the offensive line and on special teams 12/17 vs. BAL: Saw action on special teams
- 12/10 at CLE: Saw action on special teams 12/4 vs. CIN: Saw action on special teams
- 11/26 at HOU: Inactive
- 11/19 vs. TEN: Inactive
- 11/12 vs. S.F.: Inactive 10/29 at PIT: Inactive
- 10/19 at N.O.: Saw action on special teams
- 10/15 vs. IND: Saw action on special teams 10/8 at BUF: Inactive

- 10/1 vs. ATL: Did not play against the Falcons 9/24 vs. HOU: Replaced Anton Harrison on the offensive line after he left the game with an ankle injury... Also saw action on special teams
- 9/17 vs. K.C.: Saw action on special teams
- 9/10 at IND: Saw action on special teams

#### 2022 (Jaguars)

- Saw action in 16 regular season games and both postseason games
- 1/1 at HOU: Saw action on offense and special teams
- 12/22 at NYJ: Saw action on offense and special teams

#### 2021 (Jaguars)

Spent majority of the season on the practice squad... Appeared in one game

- Played in 45 games with 19 starts at left tackle in his four seasons with the Badgers, with 18 of those starts coming over his final two seasons
- Earned first-team All-Big Ten honors as a senior in 2020.
- Helped the Badgers rank in the top 15 in the country in rushing in both 2018 (273.4 ypg, No. 6) and 2019 (233.1 ypg, No. 15) as RB Jonathan Taylor posted back-to-back 2,000-yard rushing seasons.
- Received second-team All-Big Ten recognition from the coaches and media as a junior in 2019

- Swept discus and shot put titles at 2015 Wisconsin Division 1 state meet as a junior
- Invited to 2016 U.S. Army All-American Bowl
- Earned his degree in personal finance
- Father, Thomas, won the Wisconsin Division 2 state titles in discus and shot put for West De Pere (Wis.) High School in 1994

				COLE VAN LANEN'S NFL REGULAR SEASON STATISTICS
DATE	TEAM	GP	GS	
2021	Packers	1	0	
2022	Jaguars	16	0	
2023	Jaguars	9	0	
NFL TO	TALS	26	0	

				COLE VAN LANEN'S NFL POSTSEASON STATISTICS
DATE	TEAM	GP	GS	
2021	Packers	0	0	
2022	Jaguars	2	0	
NFL TO	TALS	2	0	



DATE	OPPONENT	P/S		W/L	SCORE
09/10	at Colts	Р		W	31-21
09/17	Chiefs	Р		L	9-17
09/24	Texans	Р		L	17-37
10/01	Falcons		DID NOT PLAY (NON-INJURY)	W	23-7
10/08	at Bills		ON INACTIVE LIST	W	25-20
10/15	Colts	Р		W	37-20
10/19	at Saints	Р		W	31-24
10/29	at Steelers		ON INACTIVE LIST	W	20-10
11/12	49ers		ON INACTIVE LIST	L	3-34
11/19	Titans		ON INACTIVE LIST	W	34-14
11/26	at Texans		ON INACTIVE LIST	W	24-21
12/04	Bengals	Р		L	31-34+
12/10	at Browns	Р		L	27-31
12/17	Ravens	Р		L	7-23
12/24	at Buccaneers	Р		L	12-30
12/31	Panthers		ON INACTIVE LIST	W	26-0
2023 TO	OTALS	9-0		9-7	

<sup>+ -</sup> Overtime

# 2022 GAME-BY-GAME REGULAR-SEASON STATISTICS (JAGUARS)

DATE	OPPONENT	P/S		W/L	SCORE
09/11	at	Р		L	22-28
	Commanders				
09/18	Colts	Р		W	24-0
09/25	at Chargers	Р		W	38-10
10/02	at Eagles		INACTIVE	L	21-29
10/09	Texans	Р		L	6-13
10/16	at Colts	Р		L	27-34
10/23	Giants	Р		L	17-23
10/30	Broncos	Р		L	17-21
11/06	Raiders	Р		W	27-20
11/13	at Chiefs	Р		L	17-27
11/27	Ravens	Р		W	28-27
12/04	at Lions	Р		L	14-40
12/11	at Titans	Р		W	36-22
12/18	Cowboys	Р		W	40-34+
12/22	at Jets	Р		W	19-3
01/01	at Texans	Р		W	31-3
01/07	Titans	Р		W	20-16
2022 TO	TALS	16-0		9-8	

<sup>+ -</sup> Overtime

DATE	OPPONENT	P/S	W/L	S
01/14	Chargers	Р	W	(.)
01/21	at Chiefs	Р	L	2
2022 TO	OTALS	2-0	1-1	





# TRAVON WALKER 44

**POSITION: OUTSIDE LINEBACKER** HT: 6-5 WT: 272 DOB: 12-18-2000

**COLLEGE: GEORGIA** 

HOMETOWN: THOMASTON, GA.

ACQ: D1-'22 **EXP: 2nd YEAR** 



@44Ytw



ytw\_44



• Originally drafted by Jacksonville in the first round (1st overall) in the 2022 draft

#### 2023 (Jaguars)

- 12/31 vs. CAR: Started at outside linebacker and recorded six solo tackles, two tackles for loss, and 2.0 sacks... His 9.0 sacks this season
- are the second-most among Jaguars

  12/24 at T.B.: Started at outside linebacker and posted five total tackles (three solo), 1.0 sack and one tackle for loss... Saw action on special teams
- 12/17 vs. BAL: Started at outside linebacker and recorded four total tackles (two solo), 1.0 sack and one tackle for loss... Saw action on special teams
- 12/10 at CLE: Started at outside linebacker and posted two total tackles (one solo)... Saw action on special teams
- 12/4 vs. CIN: Started at outside linebacker and assisted on four tackles... Recorded a 0.5 sack and saw action on special teams
- 11/26 at HOU: Started at outside linebacker and assisted on two tackles... Posted 0.5 sack and saw action on special teams
- 11/19 vs. TEN: Started at outside linebacker and recorded four total tackles (one solo), one pass defensed and a 0.5 sack... Saw action on special teams
- 11/12 vs. S.F.: Started at outside linebacker and posted two quarterback hits and one pass defensed... Saw action on special teams 10/29 at PIT: Started at outside linebacker and recorded two total tackles (one solo), two quarterback hits, one tackle for loss and 1.0 sack for five yards... Saw action on special teams

  10/19 at N.O.: Started at outside linebacker and posted one tackle... Saw action on special teams
- 10/15 vs. IND: Started at outside linebacker and recorded four total tackles (one solo), two passes defensed and 0.5 sack for 4.5 yards... w action on special teams
- 10/8 at BUF: Started at outside linebacker and posted one tackle, one quarterback hit and one fumble recovery... Saw action on special
- 10/1 vs. ATL: Started at outside linebacker and recorded two solo tackles, two quarterback hits and 1.0 sack... Saw action on special
- 9/24 vs. HOU: Started at outside linebacker and posted four tackles (three solo), including two tackles for loss... Saw action on special teams
- 9/17 vs. K.C.: Started at outside linebacker and recorded two total tackles including one tackle for loss... Saw action on special teams
- 9/10 at IND: Started at outside linebacker and posted six tackles (three solo), 1.0 sack for a loss of five yards and saw action on special teams... Made 1.0 sack in Week 1 for the second consecutive season

#### 2022 (Jaguars)

- Started 14 of his 15 regular season game appearances and started both postseason games... In the regular season he posted 49 tackles (24 solo), five tackles for loss, 3.5 sacks, one interception and one forced fumble... In the postseason he posted five tackles (two solo), three quarterback hits, one tackle for loss, one pass defensed, and 0.5 sacks
- 1/21 at K.C.: Started at outside linebacker and recorded three tackles (two solo), incluing one tackle for loss, one QB hit, and one pass defensed
- 12/11 at TEN: Started at outside linebacker and recorded three tackles (two solo), 1.0 sack, and one forced fumble
- 10/23 vs. NYG: Started at outside linebacker and recorded five tackles (two solo) and recorded 1.0 sack
- 9/11 at WAS: Started at outside linebacker and posted four tackles, including 1.0 sack, and one INT... Walker became the second player in franchise history (Kevin Hardy) to record at least 1.0 sack and one INT in their first career game... It's the first time a player has accomplished the feat in their NFL debut since 2018

#### COLLEGE

- In 2021, started at defensive tackle in all 15 games
- Finished with 37 total tackles, second among interior linemen and had 6.0 QB sacks, 7.5 tackles for loss, and a team-high 36 QB hurries
- Career-high seven QB pressures in CFP Championship Game vs. Alabama 2021 Pre-season third-team All-SEC, as voted by the league's 14 head coaches, as well as by attendees at SEC Media Days
- Freshman All-SEC Team, as voted by the league's 14 head coaches

## PERSONAL

- His full name is Yury Travon Walker
   Father, Stead Walker served in the Marine Corps
- Has two older sisters, Charmine and Nakeria
- Recipient of the Bill and Susan Robbins Family Football Scholarship
- Won back to back Class 4A state championships in basketball in high school
- His favorite athlete growing up was Kobe Bryant
  City officials proclaimed Jan. 18, 2022, Travon Walker Day in Walker's hometown, Thomaston, Ga.
  In May of 2023, Walker's No. 44 was officially retired at Upson-Lee High School in his hometown



				TR	AVO	W/	ALKER	'S NFL	REGU	LAR S	EASON	DEF	ENSIV	E ST	ATIS	TICS											
							T/	ACKLE	S			١N	ITERC	EPT	IONS	;		0. F	UME	3			ST			MI:	SC
DATE	TEAM	GP	GS	TK	S	7	TFL	YDS	SK	YDS	QBH	NO	YDS	LG	TD	PD	7	FR	TD	YDS	TK	S	Α	FF	FR	S	Α
2022	Jaguars	16	15	49	24	25	5	20	3.5	23.0	10	1	9	9	0	2	1	0	0	0	0	0	0	0	0	0	0
2023	Jaguars	16	16	50	26	24	9	59	9.0	67.5	17	0	0	0	0	2	0	1	0	0	0	0	0	0	0	0	0
NFL TO	TALS	32	31	99	50	49	14	79	12.5	90.5	27	1	9	9	0	4	1	1	0	0	0	0	0	0	0	0	0

				Ī	R۸۱	/ON	WAL	KER'S	NFL	POSTS	EASO	I DEF	ENSIV	E ST	ATIS	TICS											
							T	ACKLE	S				NTERO	EPT	IONS	;		0. F	UME	3			ST			MIS	SC
DATE	TEAM	GP	GS	TK	S	Α	TFL	YDS	SK	YDS	QBH	ОИ	YDS	Ŋ	TD	PD	Ŧ	FR	TD	YDS	TK	S	Α	FF	FR	S	Α
2022	Jaguars	2	2	5	2	3	1	0	0.5	3.5	3	0	0	0	0	1	0	0	0	0	0	0	0	0	0	0	0
NFL TO	TALS	2	2	5	2	3	1	0	0.5	3.5	3	0	0	0	0	1	0	0	0	0	0	0	0	0	0	0	0

### SINGLE-GAME HIGHS: DEFENSIVE

**Fumble Recoveries** 

Tackles For Loss

Interceptions

1 at Buffalo Bills, Oct 08, 2023

Interception Return Yards 9 at Washington Commanders, Sep 11, 2022

2 vs. Carolina Panthers, Dec 31, 2023

1 at Washington Commanders, Sep 11, 2022

2 vs. Houston Texans, Sep 24, 2023

Total Tackles 6 vs. Carolina Panthers, Dec 31, 2023 6 at Indianapolis Colts, Sep 10, 2023

Solo Tackles 6 vs. Carolina Panthers, Dec 31, 2023 3 at Tampa Bay Buccaneers, Dec 24, 2023

...5 more at 3.

Sacks 2.0 vs. Carolina Panthers, Dec 31, 2023 1.0 at Tampa Bay Buccaneers, Dec 24, 2023

...7 more at 1.0.

Passes Defensed 1 vs. Tennessee Titans, Nov 19, 2023

1 vs. San Francisco 49ers, Nov 12, 2023

...2 more at 1.

## SINGLE-GAME HIGHS - POSTSEASON: DEFENSIVE

Total Tackles 3 at Kansas City Chiefs, Jan 21, 2023 Passes Defensed 2 vs. Los Angeles Chargers, Jan 14, 2023 Tackles For Loss 1 at Kansas City Chiefs, Jan 21, 2023 1 at Kansas City Chiefs, Jan 21, 2023

Solo Tackles 2 at Kansas Čity Chiefs, Jan 21, 2023 Sacks 0.5 vs. Los Angeles Chargers, Jan 14, 2023

#### 2023 GAME-BY-GAME REGULAR-SEASON STATISTICS (JAGUARS)

						TA	CKLES	5			IN	TERC	PΤ	ONS			O. Fl	JMB	3			ST			MIS	C		
DATE	OPPONENT	P/S	TK	S	Α	SK	YDS	TFL	YDS	QBH	NO	YDS	LG	TD	PD	FF	FR	TD	YDS	TK	S	Α	FF	FR	S	Α	W/L	SCORE
09/10	at Colts	S	6	3	3	1.0	5.0	1	5	1	0	0	0	0	0	0	0	0	0	0	0	0	0	0	0	0	W	31-21
09/17	Chiefs	S	2	1	1	0.0	0.0	1	2	0	0	0	0	0	0	0	0	0	0	0	0	0	0	0	0	0	L	9-17
09/24	Texans	S	4	3	1	0.0	0.0	2	5	0	0	0	0	0	0	0	0	0	0	0	0	0	0	0	0	0	L	17-37
10/01	Falcons	S	2	2	0	1.0	0.0	0	0	2	0	0	0	0	0	0	0	0	0	0	0	0	0	0	0	0	W	23-7
10/08	at Bills	S	1	1	0	0.0	0.0	0	0	1	0	0	0	0	0	0	1	0	0	0	0	0	0	0	0	0	W	25-20
10/15	Colts	S	4	1	3	0.5	4.5	0	0	2	0	0	0	0	0	0	0	0	0	0	0	0	0	0	0	0	W	37-20
10/19	at Saints	S	1	0	1	0.0	0.0	0	0	0	0	0	0	0	0	0	0	0	0	0	0	0	0	0	0	0	W	31-24
10/29	at Steelers	S	2	1	1	1.0	5.0	1	5	2	0	0	0	0	0	0	0	0	0	0	0	0	0	0	0	0	W	20-10
11/12	49ers	S	0	0	0	0.0	0.0	0	0	2	0	0	0	0	1	0	0	0	0	0	0	0	0	0	0	0	L	3-34
11/19	Titans	S	4	1	3	0.5	4.0	0	0	1	0	0	0	0	1	0	0	0	0	0	0	0	0	0	0	0	W	34-14
11/26	at Texans	S	3	1	2	0.5	4.5	0	0	1	0	0	0	0	0	0	0	0	0	0	0	0	0	0	0	0	W	24-21
12/04	Bengals	S	4	0	4	0.5	2.5	0	0	1	0	0	0	0	0	0	0	0	0	0	0	0	0	0	0	0	L	31-34+
12/10	at Browns	S	2	1	1	0.0	0.0	0	0	0	0	0	0	0	0	0	0	0	0	0	0	0	0	0	0	0	L	27-31
12/17	Ravens	S	4	2	2	1.0	15.0	1	15	1	0	0	0	0	0	0	0	0	0	0	0	0	0	0	0	0	L	7-23
12/24	at Buccaneers	S	5	3	2	1.0	13.0	1	13	1	0	0	0	0	0	0	0	0	0	0	0	0	0	0	0	0	L	12-30
12/31	Panthers	S	6	6	0	2.0	14.0	2	14	2	0	0	0	0	0	0	0	0	0	0	0	0	0	0	0	0	W	26-0
2023 TO	TALS	16-16	50	26	24	9.0	67.5	9	59	17	0	0	0	0	2	0	1	0	0	0	0	0	0	0	0	0	9-7	

+ - Overtime

						TΑ	CKLES	5			١N	ITERC	EPT	IONS			0. Fl	JMB			Ş	T			MIS	С		
DATE	OPPONENT	P/S	TK	S	Α	SK	YDS	TFL	YDS	QBH	NO	YDS	LG	TD	PD	FF	FR	TD	YDS	TK	S.	A I	FF	FR	S	Α	W/L	SCORE
09/11	at Commanders	S	4	3	1	1.0	8.0	1	8	1	1	9	9	0	1	0	0	0	0	0	0	0	0	0	0	0	L	22-28
09/18	Colts	S	2	2	0	0.0	0.0	0	0	1	0	0	0	0	0	0	0	0	0	0	0	0	0	0	0	0	W	24-0
09/25	at Chargers	S	2	0	2	0.0	0.0	0	0	0	0	0	0	0	1	0	0	0	0	0	0	0	0	0	0	0	W	38-10
10/02	at Eagles	S	5	3	2	0.0	0.0	1	2	0	0	0	0	0	0	0	0	0	0	0	0	0	0	0	0	0	L	21-29
10/09	Texans	S	5	3	2	0.0	0.0	0	0	0	0	0	0	0	0	0	0	0	0	0	0	0	0	0	0	0	L	6-13
10/16	at Colts	S	4	1	3	0.0	0.0	0	0	1	0	0	0	0	0	0	0	0	0	0	0	0	0	0	0	0	L	27-34
10/23	Giants	S	5	2	3	1.0	2.0	1	2	1	0	0	0	0	0	0	0	0	0	0	0	0	0	0	0	0	L	17-23
10/30	Broncos	S	5	1	4	0.5	4.0	0	0	1	0	0	0	0	0	0	0	0	0	0	0	0	0	0	0	0	L	17-21
11/06	Raiders	S	2	2	0	0.0	0.0	0	0	0	0	0	0	0	0	0	0	0	0	0	0	0	0	0	0	0	W	27-20
11/13	at Chiefs	S	2	1	1	0.0	0.0	0	0	1	0	0	0	0	0	0	0	0	0	0	0	0	0	0	0	0	L	17-27
11/27	Ravens	S	1	0	1	0.0	0.0	0	0	0	0	0	0	0	0	0	0	0	0	0	0	0	0	0	0	0	W	28-27
12/04	at Lions	S	5	2	3	0.0	0.0	1	6	1	0	0	0	0	0	0	0	0	0	0	0	0	0	0	0	0	L	14-40
12/11	at Titans	S	3	2	1	1.0	9.0	0	0	1	0	0	0	0	0	1	0	0	0	0	0	0	0	0	0	0	W	36-22
12/18	Cowboys											IN	ACT	IVE													W	40-34+
12/22	at Jets											IN	ACT	IVE													W	19-3
01/01	at Texans	Р	0	0	0	0.0	0.0	0	0	1	0	0	0	0	0	0	0	0	0	0	0	0	0	0	0	0	W	31-3
01/07	Titans	S	4	2	2	0.0	0.0	1	2	1	0	0	0	0	0	0	0	0	0	0	0	0	0	0	0	0	W	20-16
2022 TO	TALS	15-14	49	24	25	3.5	23.0	5	20	10	1	9	9	0	2	1	0	0	0	0	0	0	0	0	0	0	9-8	

<sup>+ -</sup> Overtime

						_													-									
							ACKL	ES			11	NTERC	EPT	IONS	5		0. F	UMB	}			ST			MIS	C		
DATE	OPPONENT	P/S	TK	S	Α	SK	YDS	TFL	YDS	QBH	NO	YDS	LG	TD	PD	FF	FR	TD	YDS	TK	S	Α	FF	FR	S	Α	W/L	SCORE
01/14	Chargers	S	2	0	2	0.5	3.5	0	0	2	0	0	0	0	0	0	0	0	0	0	0	0	0	0	0	0	W	31-30
01/21	at Chiefs	S	3	2	1	0.0	0.0	1	0	1	0	0	0	0	1	0	0	0	0	0	0	0	0	0	0	0	L	20-27
2022 TO	OTALS	2-2	5	2	3	0.5	3.5	1	0	3	0	0	0	0	1	0	0	0	0	0	0	0	0	0	0	0	1-1	



# PARKER WASHINGTON 11

**POSITION: WIDE RECEIVER** HT: 5-10 | WT: 204 | DOB: 3-21-2002 **COLLEGE: PENN STATE HOMETOWN: SUGARLAND, TEXAS** 

ACQ: D6-'23

EXP: R



CPW11





• Originally drafted by Jacksonville in the sixth round (185th overall) of the 2023 Draft

#### 2023 (Jaguars)

- 12/31 vs. CAR: Recorded one reception for two yards and returned two punts for 17 yards
- 12/24 at T.B.: Posted two receptions for 19 yards

- 12/17 vs. BAL: Recorded four receptions for 12 yards
  12/10 at CLE: Posted two receptions for 27 yards and a touchdown... Returned five punts for 63 yards
  12/4 vs. CIN: Recorded six receptions for 61 yards and his first-career touchdown... Returned two kicks for 51 yards
- 11/26 at HOU: Returned one punt for 22 yards and saw action at wide receiver
- 11/19 vs. TEN: Saw action at wide receiver and on special teams after returning from Reserve/Injured List
- 10/1 vs. ATL: Saw action at wide receiver and on special teams... Left the game with knee injury
- 9/24 vs. HOU: Inactive
- 9/17 vs. K.C.: Inactive
   9/10 at IND: Inactive

- Caught a pass in every game of his college career, totaling 146 receptions, ranking 10th all-time at Penn State
  Recorded 1,920 receiving yards and scored 12 touchdowns
  Appeared in 32 games and made 24 starts in three seasons
  Was Penn State's primary punt returner in 2022, returning 18 punts for 99 yards

- Sister, Ashton, is a player personnel coordinator for the Chicago Bears
   Cousin Tyler Tolbert plays baseball for the Kansas City Royals
- Enjoys fishing and hunting
- Majored in Recreation, Park and Tourism Management

## REGULAR SEASON COMPARISON: RECEIVING - TENNESSEE TITANS

DATE OPP	W/L	GP/GS	REC	YDS.	AVG.	TD	LG	TGTS	YAC
11/19/2 JAX vs. TEN	W	Р	0	0	0	0	0	0	0
3									
TOTALS	1/0	1/0	0	0	0	0	0	0	0

			PARKER '	WASHINGTO	IN'S NFL REC	GULAR SEASI	ON RUSHINE	/RECEIVII	NG STATIST	ICS			
					REC	EIVING				RU:	SHING		
DATE	TEAM	GP	GS	NO.	YDS.	AVG.	LG	TD	NO.	YDS.	AVG.	LG	TD
2023	Jaguars	8	1	15	121	8.1	19t	2	0	0	0.0	0	0
NFL TO	TALS	8	1	15	121	8.1	19T	2	0	0	0.0	0	0

			PARKER V	VASHINGTON'S	S NFL REGU	LAR SEAS	ON RETURN S	TATISTICS				
			KICKOFF	RETURNS					<b>PUNT RETU</b>	RNS		
DATE	TEAM	RET.	YDS.	AVG.	LG	TD	NO.	FC	YDS.	AVG.	LG	TD
2023	Jaguars	2	51	25.5	33	0	10	4	107	10.7	26	0
NFL TO	TALS	2	51	25.5	33	0	10	4	107	10.7	26	0



## SINGLE-GAME HIGHS: RUSHING/RECEIVING

6 vs. Cincinnati Bengals, Dec 04, 2023 Receptions 4 vs. Baltimore Ravens, Dec 17, 2023 Receiving Yards 61 vs. Cincinnati Bengals, Dec 04, 2023

27 at Cleveland Browns, Dec 10, 2023 10.2 vs. Cincinnati Bengals, Dec 04, 2023 3.0 vs. Baltimore Ravens, Dec 17, 2023

**Longest Receptions** 19t at Cleveland Browns, Dec 10, 2023 18 vs. Cincinnati Bengals, Dec 04, 2023 1 at Cleveland Browns, Dec 10, 2023 Receiving TDs 1 vs. Cincinnati Bengals, Dec 04, 2023

All-Purpose Yards 112 vs. Cincinnati Bengals, Dec 04, 2023 90 at Cleveland Browns, Dec 10, 2023 Kickoff Returns 2 vs. Cincinnati Bengals, Dec 04, 2023

Longest Kickoff Return 33 vs. Cincinnati Bengals, Dec 04, 2023

18 vs. Cincinnati Bengals, Dec 04, 2023 **Fair Catches** 3 at Houston Texans, Nov 26, 2023

1 at Cleveland Browns, Dec 10, 2023 **Punt Return Yards** 63 at Cleveland Browns, Dec 10, 2023 22 at Houston Texans, Nov 26, 2023

26 at Cleveland Browns, Dec 10, 2023 **Longest Punt Return** 22 at Houston Texans, Nov 26, 2023 **Punt Returns** 5 at Cleveland Browns, Dec 10, 2023 2 vs. Carolina Panthers, Dec 31, 2023

**Punt Return Average** 12.6 at Cleveland Browns, Dec 10, 2023 **Most TDs** 1 at Cleveland Browns, Dec 10, 2023

1 vs. Cincinnati Bengals, Dec 04, 2023

### 2023 GAME-BY-GAME REGULAR-SEASON STATISTICS (JAGUARS)

										NULLA				
				REC	EIVING				RUS	HING				
DATE	OPPONENT	P/S	NO.	YDS.	AVG.	LG	TD	NO.	YDS.	AVG.	LG	TD	W/L	SCORE
09/10	at Colts					ON	INACTIVE	LIST					W	31-21
09/17	Chiefs					ON	INACTIVE	LIST					L	9-17
09/24	Texans					ON	INACTIVE	LIST					L	17-37
10/01	Falcons	Р	0	0	0.0	0	0	0	0	0.0	0	0	W	23-7
10/08	at Bills					INJU	JRED RES	ERVE					W	25-20
10/15	Colts					INJU	JRED RES	ERVE					W	37-20
10/19	at Saints					INJU	JRED RES	ERVE					W	31-24
10/29	at Steelers					INJU	JRED RES	ERVE					W	20-10
11/12	49ers					INJU	JRED RES	ERVE					L	3-34
11/19	Titans	Р	0	0	0.0	0	0	0	0	0.0	0	0	W	34-14
11/26	at Texans	Р	0	0	0.0	0	0	0	0	0.0	0	0	W	24-21
12/04	Bengals	Р	6	61	10.2	18	1	0	0	0.0	0	0	L	31-34+
12/10	at Browns	S	2	27	13.5	19t	1	0	0	0.0	0	0	L	27-31
12/17	Ravens	Р	4	12	3.0	6	0	0	0	0.0	0	0	L	7-23
12/24	at Buccaneers	Р	2	19	9.5	13	0	0	0	0.0	0	0	L	12-30
12/31	Panthers	Р	1	2	2.0	2	0	0	0	0.0	0	0	W	26-0
2023 TO	TALS	8-1	15	121	8.1	19T	2	0	0	0.0	0	0	9-7	

<sup>+ -</sup> Overtime

Receiving Average



# DARIOUS WILLIAMS 31

**POSITION: CORNERBACK** HT: 5-9 WT: 187 DOB: 3-15-1993 **COLLEGE: ALABAMA-BIRMINGHAM** HOMETOWN: JACKSONVILLE, FLA. ACQ: UFA (LAR)-'22 EXP: 6th YEAR



@Dee\_Willl2



@dwill\_222



### **KEY TRANSACTIONS**

- Originally signed as an undrafted rookie by Baltimore following the 2018 draft
  Claimed off of waivers by the Los Angeles Rams on 10/8/18
  Signed by Jacksonville as an unrestricted free agent on 3/16/22

#### 2023 (Jaguars)

- 12/31 vs. CAR: Started at cornerback and played all 54 defensive snaps... Recorded one solo tackle with one tackle for loss... Saw action
- on special teams
  12/24 at T.B.: Started at cornerback and recorded four solo tackles... Saw action on special teams
  12/17 vs. BAL: Started at cornerback and played 64 of 70 defensive snaps... Posted four total tackles (three solo) and saw action on spęcial teams
- 12/10 at CLE: Started at cornerback and recorded two solo tackles, three passes defensed and one interception... Saw action on special
- 12/4 vs. CIN: Started at cornerback and posted seven total tackles (five solo) and one tackle for loss... Saw action on special teams
- 11/26 at HOU: Started at cornerback and recorded one solo tackle... Saw action on 55 out of 60 defensive snaps

- 11/26 at HOU: Started at cornerback and recorded one solo tackle... Saw action on 55 out of 60 defensive snaps
  11/19 vs. TEN: Started at cornerback and posted two total tackles (one solo) and one pass defensed... Saw action on special teams
  11/12 vs. S.F.: Started at cornerback and recorded one pass defensed
  10/29 at PIT: Started at cornerback and posted three passes defensed and two solo tackles... Played 65 out of 67 defensive snaps and saw
  action on special teams... Leads the NFL in passes defensed with 14... Holds the longest active streak in the NFL for consecutive games
  with a pass defensed (nine games), dating back to Week 18 of the 2022 season
  10/19 at N.O.: Started at cornerback and recorded five total tackles (four solo) and two passes defensed... Saw action on special teams
  10/15 vs. IND: Started at cornerback and played all 78 defensive snaps... Posted three solo tackles, two passes defensed and one
  interception. Marked his third-straight game recording an interception. Saw action on special teams
- interception... Marked his third-straight gamé recording an interception... Saw action on special teams
- 10/8 at BUF: Started at cornerback and posted seven solo tackles, one forced fumble and one interception... Saw action on special teams 10/1 vs. ATL: Started at cornerback and recorded five total tackles (four solo) and three passes defensed... Recorded an interception
- resulting in 61-yard touchdown return... Saw action on special teams

  9/24 vs. HOU: Started at cornerback and posted three total tackles (two solo) and one pass defensed... Saw action on special teams

  9/17 vs. K.C.: Started at cornerback and recorded five total tackles (four solo) and one pass defensed... Posted one forced fumble... Saw
- action on five special teams plays
- 9/10 at IND: Started at cornerback and played in all defensive snaps... Saw action on eight special teams plays

#### 2022 (Jaguars)

- Saw action in 17 regular season games (12 starts) and both postseason games (one start)... In the regular season he posted 53 tackles (35 solo), a career-high 16 passes defensed, and two tackles for loss... In the postseason he posted six tackles (two solo) and one pass defensed... His 16 passes defensed led the team in 2022 and he tied for fourth-most passes defensed across the league

- 1/7 vs. TEN: Started at cornerback and recorded eight tackles (six solo) and one pass defensed
  12/4 at DET: Started at cornerback and recorded three tackles (two solo) and two passes defensed
  10/23 vs. NYG: Started at cornerback and saw action on special teams... Recorded eight tackles (five solo) and three passes defensed
  9/25 at LAC: Started at cornerback and posted four tackles (three solo) and two passes defensed

#### 2021 (Rams)

- Appeared in 14 games (13 starts) and posted 71 total tackles, nine passes defensed and one fumble recovery
   Won Super Bowl LVI with the Rams

#### 2020 (Rams)

- Played in all 16 games (10 starts) and tallied 44 tackles, 14 passes defensed and four INTs (including one pick-six)
- Finished tied for third in the NFC in interceptions (four) and was ranked the fourth-best cornerback in the league by PFF... Also led the team in interceptions (four) and passes defensed (14) and registered a career-best 44 tackles

#### 2019 (Rams)

Played in four games with three starts and recorded 11 tackles, four passes defensed and two INTs

#### 2018 (Rams/Ravens)

Saw action in four games

## COLLEGE

- Attended Alabama Birmingham and was named First Team All-America by Pro Football Focus...First Team All-Conference USA
- Started all 13 games at the cornerback position and led Conference USA and ranked fifth in the NCAA in passes defended with 20 (1.5/game) Earned first-team All-SEC honors as a return man and as an all-purpose player in both 2016 and 2017

- Son of Dexter and Renita Williams
- Attended the 2023 NCAA Leadership Development Conference and aspires to become a general manager after he completes his NFL



- Has one brother, Dexter
  Majored in Communications and Nutrition
  Attended Creekside High School in Jacksvonille

					DARI	OUS 1	WILL	AMS'	NFL I	REGU	LAR S	EASON	DEF	ENSIV	E STA	TIST	ICS										
								TAC	KLES					NTER	EPTI	ONS			0. F	UMB			S	П		MI:	SC
DATE	TEAM	G	•	GS	TK	S	Α	TFL	YDS	SK	YDS	QBH	NO	YDS	LG	TD	PD	FF	FR	TD	YDS	TK	S	\ FF	FR	S	Α
2018	Ravens		3	0	0	0	0	0	0	0.0	0.0	0	0	0	0	0	0	0	0	0	0	0	0 (	0 0	0	0	0
				Ţ,				Wen	t fron	n <b>Bal</b>	timor	to L.	۸. Ra	ms.		· ·											
2018	Rams		1	0	0	0	0	0	0	0.0	0.0	0	0	0	0	0	0	0	0	0	0	0	0 0	0 (	0	0	0
2018	TOTAL		4	0	0	0	0	0	0	0.0	0.0	0	0	0	0	0	0	0	0	0	0	0	0 (	0 0	0	0	0
2019	Rams	1	2	3	12	11	1	1	3	0.0	0.0	0	2	0	0	0	4	0	0	1	0	3	3 (	0	1	0	0
2020	Rams	1	6	10	44	37	7	1	1	0.0	0.0	0	4	21	19	0	14	0	0	0	0	0	0 0	0 0	0	0	0
2021	Rams	1	4	13	71	60	11	3	4	0.0	0.0	0	0	0	0	0	9	0	1	0	0	0	0 0	0 0	0	0	0
2022	Jaguars	1	7	12	53	35	18	2	1	0.0	0.0	0	0	0	0	0	16	0	0	0	0	0	0 0	0 0	0	0	0
2023	Jaguars	1	6	16	51	43	8	3	7	0.0	0.0	0	4	72	61t	1	19	2	0	0	0	0	0 0	0	0	0	0
NFL TO		7	9	54	231	186	45	10	16	0.0	0.0	0	10	93	61T	1	62	2	1	1	0	3	3 (	0	1	0	0
	•	•																									_

				D	ARIC	OUS	WILLI	AMS' I	NFL P	OSTSE	EASON	DEFE	NSIVI	STA	181	CS											
							ΤA	CKLES	3			I	NTER	CEPTI	ONS			0. F	UMB				ST			MIS	SC
DATE	TEAM	GP	GS	TK	S	Α	TFL	YDS	SK	YDS	QBH	NO	YDS	LG	TD	PD	FF	FR	TD	YDS	ΤK	S	Α	FF	FR	S	Α
2018	Rams	0	0	0	0	0	0	0	0.0	0.0	0	0	0	0	0	0	0	0	0	0	0	0	0	0	0	0	0
2020	Rams	2	1	7	6	1	0	0	0.0	0.0	0	1	42	42t	1	2	0	0	0	0	0	0	0	0	0	0	0
2021	Rams	4	4	24	13	11	1	2	0.0	0.0	0	0	0	0	0	3	0	0	0	0	0	0	0	0	0	0	0
2022	Jaguars	2	1	6	2	4	0	0	0.0	0.0	0	0	0	0	0	1	0	0	0	0	0	0	0	0	0	0	0
NFL TO	TALS	8	6	37	21	16	1	2	0.0	0.0	0	1	42	42T	1	6	0	0	0	0	0	0	0	0	0	0	0

# SINGLE-GAME HIGHS: DEFENSIVE

Total Tackles	8 vs. Tennessee Titans, Jan 07, 2023	Tackles For Loss	1 vs. Cincinnati Bengals, Dec 04, 2023
	8 vs. New York Giants, Oct 23, 2022		1 vs. Kansas City Chiefs, Sep 17, 2023
Solo Tackles	7 at Buffalo Bills, Oct 08, 2023		7 more at 1.
	7 at Green Bay Packers, Nov 28, 2021	Interceptions	2 vs. Seattle Seahawks, Nov 15, 2020
	1 more at 7.		1 vs. Indianapolis Colts, Oct 15, 2023
Passes Defensed	3 at Cleveland Browns, Dec 10, 2023		6 more at 1.
	3 at Pittsburgh Steelers, Oct 29, 2023	Interception Return Yards	61 vs. Atlanta Falcons, Oct 01, 2023
	4 more at 3.	•	19 vs. Seattle Seahawks, Nov 15, 2020
Forced Fumbles	1 at Buffalo Bills, Oct 08, 2023	Special Teams Tackles	2 at Atlanta Falcons, Oct 20, 2019
	1 vs. Kansas City Chiefs, Sep 17, 2023	·	1 at Cleveland Browns, Sep 22, 2019
Fumble Recoveries	1 at Baltimore Ravens, Jan 02, 2022	Special Teams Fumble Recoveri	ies 1 at Atlanta Falcons, Oct 20, 2019

# SINGLE-GAME HIGHS - POSTSEASON: DEFENSIVE

Total Tackles	8 at Cincinnati Bengals, Feb 13, 2022	Tackles For Loss	1 at Tampa Bay Buccaneers, Jan 23, 2022
	7 at Tampa Bay Buccaneers, Jan 23, 2022	Interceptions	1 at Seattle Seahawks, Jan 09, 2021
Solo Tackles	5 at Tampa Bay Buccaneers, Jan 23, 2022 3 at Cincinnati Bengals, Feb 13, 2022 3 more at 3.	Interception Return Yards	42 at Seattle Seahawks, Jan 09, 2021

Passes Defensed 1 at Kansas City Chiefs, Jan 21, 2023 1 at Cincinnati Bengals, Feb 13, 2022

...4 more at 1.

# 2023 GAME-BY-GAME REGULAR-SEASON STATISTICS (JAGUARS)

						T/	ACKL	S			II.	ITERO	EPTI	ONS			0. F	JME	}			Τ			MIS	С		
DATE	OPPONENT	P/S	TK	S	Α	SK	YDS	TFL	YDS	QBH	NO	YDS	LG	TD	PD	FF	FR	TD	YDS	TK	S	ΑI	FF I	FR	S	Α	W/L	SCORE
09/10	at Colts	S	1	1	0	0.0	0.0	0	0	0	0	0	0	0	1	0	0	0	0	0	0	0	0	0	0	0	W	31-21
09/17	Chiefs	S	5	4	1	0.0	0.0	1	0	0	0	0	0	0	1	1	0	0	0	0	0	0	0	0	0	0	L	9-17
09/24	Texans	S	2	1	1	0.0	0.0	0	0	0	0	0	0	0	1	0	0	0	0	0	0	0	0	0	0	0	L	17-37
10/01	Falcons	S	5	4	1	0.0	0.0	0	0	0	1	61	61	1	3	0	0	0	0	0	0	0	0	0	0	0	W	23-7
10/08	at Bills	S	7	7	0	0.0	0.0	0	0	0	1	0	0	0	1	1	0	0	0	0	0	0	0	0	0	0	W	25-20
10/15	Colts	S	3	3	0	0.0	0.0	0	0	0	1	0	0	0	2	0	0	0	0	0	0	0	0	0	0	0	W	37-20
10/19	at Saints	S	5	4	1	0.0	0.0	0	0	0	0	0	0	0	2	0	0	0	0	0	0	0	0	0	0	0	W	31-24
10/29	at Steelers	S	2	2	0	0.0	0.0	0	0	0	0	0	0	0	3	0	0	0	0	0	0	0	0	0	0	0	W	20-10
11/12	49ers	S	0	0	0	0.0	0.0	0	0	0	0	0	0	0	1	0	0	0	0	0	0	0	0	0	0	0	L	3-34
11/19	Titans	S	2	1	1	0.0	0.0	0	0	0	0	0	0	0	1	0	0	0	0	0	0	0	0	0	0	0	W	34-14
11/26	at Texans	S	1	1	0	0.0	0.0	0	0	0	0	0	0	0	0	0	0	0	0	0	0	0	0	0	0	0	W	24-21
12/04	Bengals	S	7	5	2	0.0	0.0	1	3	0	0	0	0	0	0	0	0	0	0	0	0	0	0	0	0	0	L	31-34+
12/10	at Browns	S	2	2	0	0.0	0.0	0	0	0	1	11	11	0	3	0	0	0	0	0	0	0	0	0	0	0	L	27-31
12/17	Ravens	S	4	3	1	0.0	0.0	0	0	0	0	0	0	0	0	0	0	0	0	0	0	0	0	0	0	0	L	7-23
12/24	at Buccaneers	S	4	4	0	0.0	0.0	0	0	0	0	0	0	0	0	0	0	0	0	0	0	0	0	0	0	0	L	12-30
12/31	Panthers	S	1	1	0	0.0	0.0	1	4	0	0	0	0	0	0	0	0	0	0	0	0	0	0	0	0	0	W	26-0
2023 TO	TALS	16-16	51	43	8	0.0	0.0	3	7	0	4	72	61T	1	19	2	0	0	0	0	0	0	0	0	0	0	9-7	

+ - Overtime



						TA	CKLE	S			IN <sup>°</sup>	TERC	EPTI	ONS		(	0. Fl	UME	3			ST			MIS	C		
DATE	OPPONENT	P/S	TK	S	Α	SK	YDS	TFL	YDS	QBH	NO	YDS	LG	TD	PD	FF	FR	TD	YDS	TK	S	Α	FF	FR	S	Α	W/L	SCORE
09/11	at Commanders	Р	3	3	0	0.0	0.0	1	1	0	0	0	0	0	0	0	0	0	0	0	0	0	0	0	0	0	L	22-28
09/18	Colts	Р	1	0	1	0.0	0.0	0	0	0	0	0	0	0	0	0	0	0	0	0	0	0	0	0	0	0	W	24-0
09/25	at Chargers	S	4	3	1	0.0	0.0	0	0	0	0	0	0	0	2	0	0	0	0	0	0	0	0	0	0	0	W	38-10
10/02	at Eagles	Р	1	1	0	0.0	0.0	0	0	0	0	0	0	0	1	0	0	0	0	0	0	0	0	0	0	0	L	21-29
10/09	Texans	Р	0	0	0	0.0	0.0	0	0	0	0	0	0	0	1	0	0	0	0	0	0	0	0	0	0	0	L	6-13
10/16	at Colts	Р	2	1	1	0.0	0.0	0	0	0	0	0	0	0	0	0	0	0	0	0	0	0	0	0	0	0	L	27-34
10/23	Giants	S	8	5	3	0.0	0.0	0	0	0	0	0	0	0	3	0	0	0	0	0	0	0	0	0	0	0	L	17-23
10/30	Broncos	S	3	0	3	0.0	0.0	0	0	0	0	0	0	0	1	0	0	0	0	0	0	0	0	0	0	0	L	17-21
11/06	Raiders	S	4	3	1	0.0	0.0	0	0	0	0	0	0	0	1	0	0	0	0	0	0	0	0	0	0	0	W	27-20
11/13	at Chiefs	S	3	3	0	0.0	0.0	0	0	0	0	0	0	0	0	0	0	0	0	0	0	0	0	0	0	0	L	17-27
11/27	Ravens	S	3	2	1	0.0	0.0	0	0	0	0	0	0	0	0	0	0	0	0	0	0	0	0	0	0	0	W	28-27
12/04	at Lions	S	3	2	1	0.0	0.0	0	0	0	0	0	0	0	2	0	0	0	0	0	0	0	0	0	0	0	L	14-40
12/11	at Titans	S	3	2	1	0.0	0.0	1	0	0	0	0	0	0	1	0	0	0	0	0	0	0	0	0	0	0	W	36-22
12/18	Cowboys	S	2	1	1	0.0	0.0	0	0	0	0	0	0	0	1	0	0	0	0	0	0	0	0	0	0	0	W	40-34+
12/22	at Jets	S	1	1	0	0.0	0.0	0	0	0	0	0	0	0	2	0	0	0	0	0	0	0	0	0	0	0	W	19-3
01/01	at Texans	S	4	2	2	0.0	0.0	0	0	0	0	0	0	0	0	0	0	0	0	0	0	0	0	0	0	0	W	31-3
01/07	Titans	S	8	6	2	0.0	0.0	0	0	0	0	0	0	0	1	0	0	0	0	0	0	0	0	0	0	0	W	20-16
2022 TO	TALS	17-12	53	35	18	0.0	0.0	2	1	0	0	0	0	0	16	0	0	0	0	0	0	0	0	0	0	0	9-8	

<sup>+ -</sup> Overtime

						I	ACKL	ES			11	NTERC	EPT	IONS			0. F	UMB			9	Τ			MIS	C		
DATE	OPPONENT	P/S	TK	S	Α	SK	YDS	TFL	YDS	QBH	NO	YDS	LG	TD	PD	FF	FR	TD	YDS	TK	S.	A	FF I	FR	S	Α	W/L	SCORE
01/14	Chargers	Р	3	0	3	0.0	0.0	0	0	0	0	0	0	0	0	0	0	0	0	0	0	0	0	0	0	0	W	31-30
01/21	at Chiefs	S	3	2	1	0.0	0.0	0	0	0	0	0	0	0	1	0	0	0	0	0	0	0	0	0	0	0	L	20-27
2022 TO	22 TOTALS 2-1				4	0.0	0.0	0	0	0	0	0	0	0	1	0	0	0	0	0	0	0	0	0	0	0	1-1	



# ANDREW WINGARD | 42

**POSITION: SAFETY** HT: 6-0 | WT: 200 | DOB: 12-5-1996 **COLLEGE: WYOMING** HOMETOWN: ARVADA, COLO. ACQ: FA-'19

@deweywingard



### **KEY TRANSACTIONS**

Originally signed by Jacksonville as an undrafted rookie on 5/10/19

**EXP: 5th YEAR** 

#### 2023 (Jaguars)

- 12/31 vs. CAR: Saw action at safety and recorded one solo tackle on special teams
- 12/24 at T.B.: Posted two solo tackles and one tackle for loss... Saw action on special teams
- 12/17 vs. BAL: Started at safety and played 69 of 70 defensive snaps... Recorded 11 total tackles (10 solo) and saw action on special teams 12/10 at CLE: Recorded three total tackles (two solo), one quarterback hit and one forced fumble... Saw action on special teams
- 12/4 vs. CIN: Posted two total tackles (one solo) and saw action on special teams
- 11/26 at HOU: Saw action at safety and on special teams
- 11/19 vs. TEN: Recorded two tackles on special teams... Saw action at safety
- 11/12 vs. S.F.: Posted six total tackles (two solo) and one tackle on special teams
- 10/29 at PIT: Started at safety and recorded six total tackles (five solo), two passes defensed and one interception... Saw action on special
- 10/19 at N.O.: Posted five total tackles (one solo) and saw action on special teams

- 10/15 vs. IND: Recorded one solo tackle and saw action on special teams 10/8 at BUF: Saw action at safety and on special teams 10/1 vs. ATL: Posted two solo tackles and saw action on special teams
- 9/24 vs. HOU: Recorded one tackle and saw action on special teams
- 9/17 vs. K.C.: Saw action at safety and on special teams... Posted three tackles (two solo)
- 9/10 at IND: Saw action at safety and on special teams

#### 2022 (Jaguars)

- Saw action in 17 regular season games with two starts and both postseason games with one start... In the regular season on defense he posted 23 tackles (19 solo), two tackles for loss, one interception, one pass defensed, and one forced fumble... On special teams he posted 14 tackles (eight solo)... In the postseason he posted one solo tackle
- 12/11 at TEN: Started at safety and recorded seven tackles (six solo), including one tackle for loss, one QB hit, and one interception
- 12/4 at DET: Started at safety and recorded a season-high nine tackles (seven solo)
- 11/27 vs. BAL: Started at safety and saw action on special teams... Recorded two tackles (one solo), one forced fumble, and one special teams tackle

## 2021 (Jaguars)

- Finished the season with 86 total tackles (56 solo), 1.0 sack and one interception in 15 games played (15 starts)
- 10/17 vs. MIA: Started at safety and totaled seven tackles (five solo), including one tackle for loss
- 9/26 vs. ARI: Started at safety and recorded seven total tackles (four solo), one interception and one pass defensed... Recorded the third INT of his career when he intercepted QB Kyler Murray and returned it 22 yards in the third quarter
- 9/19 vs. DEN: Started at safety and tallied a team-high eight tackles, including his second career sack

#### 2020 (Jaguars)

- Saw action in 13 games, starting four... Tallied 42 tackles (30), five passes defensed, two INTs and one fumble recovery... Also made eight stops on special teams
  9/13 vs. IND: Saw action at free safety, recording his first career INT in the fourth quarter, and on special teams, leading the team with
- two special teams stops
- 9/20 at TEN: Started at free safety and posted a career-high nine tackles (seven solo)
- 11/29 vs. CLE: Started at safety and tallied three tackles (one solo), one pass defensed and his first-career fumble recovery, which he returned for 17 yards

## 2019 (Jaguars)

his career

- Apppeared in all 16 games, making two starts, while compiling 19 tackles (14 solo), 1.0 sack and one forced fumble... Led the team with 11
- special teams tackles
  9/8 vs. K.C.: Made his NFL debut, seeing action at safety and on special teams and totaled one solo tackle and two special teams tackles 12/1 vs. T.B.: Made his first career start at strong safety, recording six tackles (five solo), including a strip-sack, marking the first sack of

## COLLEGE

- Finished second in Wyoming school history with 454 tackles while adding 18 passes defensed, 10 INTs and five forced fumbles
- Recorded 87 tackles (46 solo), three passes defensed and two INTs as a senior in 2018, earning First-Team All-Mountain West honors
   Named First-Team All-Mountain West as a junior in 2017 after totaling 114 tackles and a career-high five INTs
   Recorded 131 total tackles in 2016, which ranked fourth in the FBS and first in the Mountain West
   Played in all 12 games (11 starts) as a freshman in 2015 and registered 122 total tackles
   His 6.9 solo tackles per game ranked No. 1 in the Mountain West and No. 4 in the NCAA

Attended Ralston Valley (Arvada, Colo.) High School and rushed for 1,653 yards on 190 carries in his senior season



Earned first-team all-state honors after totaling 2,702 all-purpose yards

Father, Dan, was a punter at the University of Nebraska
 Avid skier and golfer

				ANDR	EW V	/ING	ARD'S	S NFL	REGL	JLAR S	SEASO	N DE	FENSI	VE S	TAT	ISTIC	S										
							TAC	KLES				I۱	ITERO	EPT	ION:	S		0. F	UMI	3			ST			MIS	C
DATE	TEAM	GP	GS	TK	S	Α	TFL	YDS	SK	YDS	QBH	ИО	YDS	LG	TD	PD	FF	FR	TD	YDS	ΤK	S	Α	FF	FR	S	Α
2019	Jaguars	16	2	19	14	5	0	0	1.0	3.0	2	0	0	0	0	0	1	0	0	0	11	8	3	0	0	0	0
2020	Jaguars	13	4	42	30	12	3	8	0.0	0.0	0	2	31	19	0	5	0	1	0	17	8	5	3	0	0	0	0
2021	Jaguars	15	15	86	56	30	2	2	1.0	1.0	1	1	23	23	0	1	0	0	0	0	2	1	1	0	0	0	0
2022	Jaguars	17	3	23	19	4	2	1	0.0	0.0	1	1	13	13	0	1	1	0	0	0	14	8	6	0	0	0	0
2023	Jaguars	16	2	40	31	9	1	3	0.0	0.0	1	1	0	0	0	2	1	0	0	0	5	4	1	0	0	0	0
NFL TO	TALS	77	26	210	150	60	8	14	2.0	4.0	5	5	67	23	0	9	3	1	0	17	40	26	14	0	0	0	0

				A	\ I] <u>k</u>	EW	WINE	ARD'S	S NFL	POST	SEASO	N DE	FENSI	VE S	ATIS	STICS											
							T/	ACKLE	S				NTERC	EPT	IONS			0. F	UME	3			ST			MI	SC
DATE	TEAM	GP	GS :	ΤK	S	Α	TFL	YDS	SK	YDS	QBH	NO	YDS	G	TD	PD	FF	FR	TD	YDS	TK	S	Α	Ή	FR	S	Α
2022	Jaguars	2	1	1	1	0	0	0	0.0	0.0	0	0	0	0	0	0	0	0	0	0	1	0	1	0	0	0	0
NFL TO	TALS	2	1	1	1	0	0	0	0.0	0.0	0	0	0	0	0	0	0	0	0	0	1	0	1	0	0	0	0

### SINGLE-GAME HIGHS: DEFENSIVE

**Total Tackles** 11 vs. Baltimore Ravens, Dec 17, 2023 Tackles For Loss 3 at Indianapolis Colts, Jan 03, 2021 9 at Detroit Lions, Dec 04, 2022 1 at Tampa Bay Buccaneers, Dec 24, 2023 ...3 more at 9. ...4 more at 1. Solo Tackles 10 vs. Baltimore Ravens, Dec 17, 2023 Interceptions 1 at Pittsburgh Steelers, Oct 29, 2023

7 at Detroit Lions, Dec 04, 2022 1 at Tennessee Titans, Dec 11, 2022

...1 more at 7. ...3 more at 1.

Sacks 1.0 vs. Denver Broncos, Sep 19, 2021 Interception Return Yards 23 vs. Arizona Cardinals, Sep 26, 2021 1.0 vs. Tampa Bay Buccaneers, Dec 01, 2019 19 at Indianapolis Colts, Jan 03, 2021 **Passes Defensed** 2 at Pittsburgh Steelers, Oct 29, 2023 **Special Teams Tackles** 3 vs. Tennessee Titans, Nov 19, 2023

1 at Tennessee Titans, Dec 11, 2022 3 at Atlanta Falcons, Dec 22, 2019 Longest Opp Fumble Return 17 vs. Cleveland Browns, Nov 29, 2020

...6 more at 1. Forced Fumbles 1 vs. Baltimore Ravens, Nov 27, 2022

1 vs. Tampa Bay Buccaneers, Dec 01, 2019

Fumble Recoveries 1 vs. Cleveland Browns, Nov 29, 2020

## SINGLE-GAME HIGHS - POSTSEASON: DEFENSIVE

Total Tackles 1 at Kansas City Chiefs, Jan 21, 2023 Solo Tackles 1 at Kansas City Chiefs, Jan 21, 2023

# 2023 GAME-BY-GAME REGULAR-SEASON STATISTICS (JAGUARS)

						TΑ	CKLE	S			IN'	TERC	EPT	ONS			0. Fl	UMB	}			ST			MIS	C		
DATE	OPPONENT	P/S	TK	S	Α	SK	YDS	TFL	YDS	QBH	NO	YDS	LG	TD	PD	FF	FR	TD	YDS	TK	S	Α	FF	FR	S	Α	W/L	SCORE
09/10	at Colts	Р	0	0	0	0.0	0.0	0	0	0	0	0	0	0	0	0	0	0	0	0	0	0	0	0	0	0	W	31-21
09/17	Chiefs	Р	1	1	0	0.0	0.0	0	0	0	0	0	0	0	0	0	0	0	0	0	0	0	0	0	0	0	L	9-17
09/24	Texans	Р	1	1	0	0.0	0.0	0	0	0	0	0	0	0	0	0	0	0	0	0	0	0	0	0	0	0	L	17-37
10/01	Falcons	Р	2	2	0	0.0	0.0	0	0	0	0	0	0	0	0	0	0	0	0	0	0	0	0	0	0	0	W	23-7
10/08	at Bills	Р	0	0	0	0.0	0.0	0	0	0	0	0	0	0	0	0	0	0	0	0	0	0	0	0	0	0	W	25-20
10/15	Colts	Р	1	1	0	0.0	0.0	0	0	0	0	0	0	0	0	0	0	0	0	0	0	0	0	0	0	0	W	37-20
10/19	at Saints	Р	5	4	1	0.0	0.0	0	0	0	0	0	0	0	0	0	0	0	0	0	0	0	0	0	0	0	W	31-24
10/29	at Steelers	S	6	5	1	0.0	0.0	0	0	0	1	0	0	0	2	0	0	0	0	0	0	0	0	0	0	0	W	20-10
11/12	49ers	Р	6	2	4	0.0	0.0	0	0	0	0	0	0	0	0	0	0	0	0	1	1	0	0	0	0	0	L	3-34
11/19	Titans	Р	0	0	0	0.0	0.0	0	0	0	0	0	0	0	0	0	0	0	0	3	2	1	0	0	0	0	W	34-14
11/26	at Texans	Р	0	0	0	0.0	0.0	0	0	0	0	0	0	0	0	0	0	0	0	0	0	0	0	0	0	0	W	24-21
12/04	Bengals	Р	2	1	1	0.0	0.0	0	0	0	0	0	0	0	0	0	0	0	0	0	0	0	0	0	0	0	L	31-34+
12/10	at Browns	Р	3	2	1	0.0	0.0	0	0	1	0	0	0	0	0	1	0	0	0	0	0	0	0	0	0	0	L	27-31
12/17	Ravens	S	11	10	1	0.0	0.0	0	0	0	0	0	0	0	0	0	0	0	0	0	0	0	0	0	0	0	L	7-23
12/24	at Buccaneers	Р	2	2	0	0.0	0.0	1	3	0	0	0	0	0	0	0	0	0	0	0	0	0	0	0	0	0	L	12-30
12/31	Panthers	Р	0	0	0	0.0	0.0	0	0	0	0	0	0	0	0	0	0	0	0	1	1	0	0	0	0	0	W	26-0
2023 TO	TALS	16-2	40	31	9	0.0	0.0	1	3	1	1	0	0	0	2	1	0	0	0	5	4	1	0	0	0	0	9-7	

+ - Overtime

						TΑ	CKLE	S			IN.	TERC	EPT	ONS			0. Fl	JMB				ŝΤ			MIS	C		
DATE	OPPONENT	P/S	TK	S	Α	SK	YDS	TFL	YDS	QBH	NO	YDS	LG	TD	PD	FF	FR	TD	YDS	TK	S	Α	FF	FR	S	Α	W/L	SCORE
09/11	at Commanders	Р	0	0	0	0.0	0.0	0	0	0	0	0	0	0	0	0	0	0	0	1	1	0	0	0	0	0	L	22-28
09/18	Colts	Р	0	0	0	0.0	0.0	0	0	0	0	0	0	0	0	0	0	0	0	2	1	1	0	0	0	0	W	24-0
09/25	at Chargers	Р	0	0	0	0.0	0.0	0	0	0	0	0	0	0	0	0	0	0	0	0	0	0	0	0	0	0	W	38-10
10/02	at Eagles	Р	0	0	0	0.0	0.0	0	0	0	0	0	0	0	0	0	0	0	0	2	2	0	0	0	0	0	L	21-29
10/09	Texans	Р	0	0	0	0.0	0.0	0	0	0	0	0	0	0	0	0	0	0	0	1	1	0	0	0	0	0	L	6-13
10/16	at Colts	Р	0	0	0	0.0	0.0	0	0	0	0	0	0	0	0	0	0	0	0	0	0	0	0	0	0	0	L	27-34
10/23	Giants	Р	0	0	0	0.0	0.0	0	0	0	0	0	0	0	0	0	0	0	0	1	0	1	0	0	0	0	L	17-23
10/30	Broncos	Р	0	0	0	0.0	0.0	0	0	0	0	0	0	0	0	0	0	0	0	1	0	1	0	0	0	0	L	17-21
11/06	Raiders	Р	1	1	0	0.0	0.0	0	0	0	0	0	0	0	0	0	0	0	0	2	1	1	0	0	0	0	W	27-20
11/13	at Chiefs	Р	0	0	0	0.0	0.0	0	0	0	0	0	0	0	0	0	0	0	0	1	0	1	0	0	0	0	L	17-27
11/27	Ravens	S	2	1	1	0.0	0.0	0	0	0	0	0	0	0	0	1	0	0	0	1	0	1	0	0	0	0	W	28-27
12/04	at Lions	S	9	7	2	0.0	0.0	0	0	0	0	0	0	0	0	0	0	0	0	0	0	0	0	0	0	0	L	14-40
12/11	at Titans	S	7	6	1	0.0	0.0	1	1	1	1	13	13	0	1	0	0	0	0	0	0	0	0	0	0	0	W	36-22
12/18	Cowboys	Р	0	0	0	0.0	0.0	0	0	0	0	0	0	0	0	0	0	0	0	1	1	0	0	0	0	0	W	40-34+
12/22	at Jets	Р	1	1	0	0.0	0.0	1	0	0	0	0	0	0	0	0	0	0	0	0	0	0	0	0	0	0	W	19-3
01/01	at Texans	Р	2	2	0	0.0	0.0	0	0	0	0	0	0	0	0	0	0	0	0	1	1	0	0	0	0	0	W	31-3
01/07	Titans	Р	1	1	0	0.0	0.0	0	0	0	0	0	0	0	0	0	0	0	0	0	0	0	0	0	0	0	W	20-16
2022 TO	TALS	17-3	23	19	4	0.0	0.0	2	1	1	1	13	13	0	1	1	0	0	0	14	8	6	0	0	0	0	9-8	

<sup>+ -</sup> Overtime

						_													-									
							ACKL	ES			11	NTERC	EPT	IONS	;		0. F	UME	}			ST			MIS	C		
DATE	OPPONENT	P/S	TK	S	Α	SK	YDS	TFL	YDS	QBH	NO	YDS	LG	TD	PD	FF	FR	TD	YDS	TK	S	Α	FF	FR	S	Α	W/L	SCORE
01/14	Chargers	S	0	0	0	0.0	0.0	0	0	0	0	0	0	0	0	0	0	0	0	0	0	0	0	0	0	0	W	31-30
01/21	at Chiefs	Р	1	1	0	0.0	0.0	0	0	0	0	0	0	0	0	0	0	0	0	1	0	1	0	0	0	0	L	20-27
2022 TO	TALS	1	1	0	0.0	0.0	0	0	0	0	0	0	0	0	0	0	0	0	1	0	1	0	0	0	0	1-1		