# 2

## THURSDAY, OCT. 11, 2018 • METLIFE STADIUM

# PHILADELPHIA EAGLES GAME NOTES

# PHILADELPHIA EAGLES GAME NOTES 🖌



#### PHILADELPHIA EAGLES (2-3)

Head Coach: Doug Pederson (3rd Year) Division: NFC East (T-2nd)

#### NEW YORK GIANTS (1-4) Head Coach: Pat Shurmur (1st Year)

**Division:** NFC East (4th)

#### THURSDAY, OCT. 11, 2018 · 8:20 PM (FOX/NFLN) · METLIFE STADIUM (82,500)

 The Eagles are 84-86-2 (.494) in the all-time series against the Giants, including a 6-2 (.750) record at MetLife Stadium. Philadelphia has won each of its last 3 games vs. New York, as well as 7 of the last 8 overall (.875).

#### **BROADCAST INFORMATION**

#### **TELEVISION (FOX)**

Joe Buck (play-by-play) • Troy Aikman (analyst) Erin Andrews (sideline) • Kristina Pink (sideline)

EAGLES RADIO (94 WIP) Merrill Reese (play-by-play) Mike Quick (analyst) • Howard Eskin (sideline)

NATIONAL RADIO (Westwood One) Ian Eagle (play-by-play) • Tony Boselli (analyst) Westwood Ond

**94WIP** 

#### EAGLES SPANISH RADIO (WTTM 1680 AM) Rickie Ricardo (play-by-play)

**ONLINE STREAMING (Amazon Prime Video)** 

Gus Salazar (analyst) • Maria Berral (reporter)

Hannah Storm (play-by-play) Andrea Kramer (analyst)

PRESEASON 1	PRESEASON 2	PRESEASON 3	PRESEASON 4	WEEK 1	WEEK 2	WEEK 3	WEEK 4
Steelers			JETS	Ŧ	No.	U	
THU · AUG 9 7:00 PM LINCOLN FINANCIAL FIELD L, 14-31	<b>THU · AUG 16</b> <b>7:30 PM</b> GILLETTE STADIUM <b>L, 20-37</b>	THU · AUG 23 8:00 PM Firstenergy stadium L, 0-5	THU • AUG 30 7:00 PM Lincoln Financial Field W, 10-9	THU · SEP 6 8:20 PM LINCOLN FINANCIAL FIELD W, 18-12	SUN · SEP 16 1:00 PM RAYMOND JAMES STADIUM L, 21-27	SUN · SEP 23 1:00 PM Lincoln Financial Field W, 20-16	SUN · SEP 30 1:00 PM NISSAN STADIUM L, 23-26 (OT)
WEEK 5	WEEK 6	WEEK 7	WEEK 8	WEEK 10	WEEK 11	WEEK 12	WEEK 13
×	ny			$\bigstar$	-	ny	
SUN • OCT 7 4:25 PM Lincoln Financial Field	THU · OCT 11 8:20 PM Metlife stadium	SUN • OCT 21 1:00 PM Lincoln Financial Field	SUN · OCT 28 9:30 AM Wembley stadium	SUN • NOV 11 8:20 PM Lincoln Financial Field	SUN · NOV 18 1:00 PM Mercedes-Benz Superdome	SUN • NOV 25 1:00 PM Lincoln Financial Field	MON · DEC 3 8:15 PM Lincoln Financial Field
L, 21-23	FOX 🕅 Network	FOX	🕅 Network	1	FOX	FOX	ESPN
WEEK 14	WEEK 15	WEEK 16	WEEK 17	□ Lincoln Fir		) /PhiladelphiaEagles @philadelphiaeagles	✓ @Eagles ▲ @eagles
<b>SUN · DEC 9</b> <b>4:25 PM</b> At&t stadium	SUN · DEC 16 8:20 PM L.A. Memorial coliseum	SUN · DEC 23 1:00 PM Lincoln Financial Field	SUN · DEC 30 1:00 PM FEDEXFIELD	FLY	EAG	LES	FLY
FOX	212	CBS	FOX	w w w	.philadelphi	aeagles.co	m
••••••	•••••••••••	• • • • • • • • • • • • • • • • • • • •		•••••	• • • • • • • • • • • • • • • • • • • •	•••••	•••••
H O M E	A W A Y	LONDON	WILD CARD JAN 5-6 ·	DIVISIONAL JAN 12-13	CHAMPIONSHIP JAN 20	· PRO BOWL JAN 27 · S	<b>UPER BOWL LIII FEB</b> 3

#### 2018 RANKINGS

#### 

	EAG	ES	GIAN	TS
<u>Category</u>	<u>Stats</u>	<u>Rk</u>	<u>Stats</u>	<u>Rk</u>
Total Offense	363.8	21	337.8	25
Rush Offense	110.8	16	75.6	28
Pass Offense	253.0	19	262.2	17
Points Per Game	20.6	25	20.8	24
3rd-Down Off. %	37.7	23	40.0	16t
4th-Down Off. %	66.7	8t	50.0	19t
Red Zone Off. (TD%)	52.6	18	53.9	17

•••••	··· DEFE	NSE	•••••	•••••
	EAG	LES	GIAN	TS
<u>Category</u>	<u>Stats</u>	<u>Rk</u>	<u>Stats</u>	<u>Rk</u>
Total Defense	343.2	10	353.8	12
Rush Defense	66.4	2	124.4	27
Pass Defense	276.8	22	229.4	8
Points Per Game	20.8	8	25.6	19
3rd-Down Def. %	29.7	4	34.4	11
4th-Down Def. %	66.7	17t	100.0	29t
Red Zone Def. (TD%)	40.0	5t	36.8	3

•••••	···· IEA		•••••	•••••
	EAG	LES	GIAN	ITS
<u>Category</u>	<u>Stats</u>	<u>Rk</u>	<u>Stats</u>	<u>Rk</u>
Turnover Diff.	(-4)	28t	(-3)	27
Penalties/Game	8.6	29t	5.2	1t
Penalty Yards/Game	79.0	29	43.2	3

# **2018 GIANTS STATS**

#### NEW YORK GIANTS / WEEK 5 / THROUGH SUNDAY, OCTOBER 7, 2018

NEW YORK GIANTS	/ WEEK 5 / THROU	GH SUNDAY, OC	TOBER 7, 2018	
WON 1 TOOM /			* RUSHING	No. Yds Avg Long TD
WON 1, LOST 4 09/09 L 15-20	Jacksonville	77,992		No. Yds Avg Long TD 71 308 4.3 68t 3
09/16 L 13-20	at Dallas	90,512	Barkley Gallman	10 32 3.2 8 0
09/23 W 27-22	at Houston	71,838	Stewart	6 17 2.8 5 0
09/30 L 18-33	New Orleans	78,213		8 12 1.5 6 0
10/07 L 31-33	at Carolina	74,221	Manning Beckham	3 9 3.0 10 0
10/11	Philadelphia	14,221	TEAM	98 378 3.9 68t 3
10/22	at Atlanta		OPPONENTS	135 622 4.6 49t 4
10/28	Washington		* RECEIVING	
11/12	at San Francisc	0	Beckham	No. Yds Avg Long TD 39 462 11.8 33t 1
11/12	Tampa Bay	0	Barkley	31 274 8.8 57t 2
11/25	at Philadelphia		S. Shepard	28 304 10.9 28 2
12/02	Chicago		Ellison	$11 \ 106 \ 9.6 \ 17 \ 1$
12/02	at Washington		Engram	10 104 10.4 19 1
12/16	Tennessee		Gallman	6 37 6.2 11 0
12/23	at Indianapolis		R. Shepard	4 61 15.3 40 0
12/30	Dallas		Latimer	3 56 18.7 37 0
12/30	NY-G	Opp.	J. Davis	2 27 13.5 22 0
TOTAL FIRST DOWN		100	Simonson	$ \begin{array}{cccccccccccccccccccccccccccccccccccc$
Rushing	13 93	31	TEAM	135 1438 10.7 57t 7
Passing	68	61	OPPONENTS	98 1185 12.1 64t 6
Penalty	6	8	* INTERCEPTIONS	No. Yds Avg Long TD
3rd Down: Made		21/61	Ja. Jenkins	2 29 14.5 29 0
3rd Down Pct.	40.0	34.4	Riley	1 12 12.0 12 0
4th Down: Made		5/5	Ogletree	1 12 12.0 12 0 1 0 0.0 0 0
4th Down Pct.	50.0	100.0	TEAM	4 41 10.3 29 0
POSSESSION AVG.	30:21	29:39	OPPONENTS	3 50 16.7 32t 1
TOTAL NET YARDS	1689	1769	* PUNTING	No. Yds Avg Net TB In Lq B
Avg. Per Game	337.8	353.8	Dixon	21 1008 48.0 42.0 3 4 60 0
Total Plays	302	308	TEAM	21 1008 48.0 42.0 3 4 60 0
Avg. Per Play	5.6	5.7	OPPONENTS	19 840 44.2 42.2 0 7 57 0
NET YARDS RUSHIN		622	* PUNT RETURNS	Ret FC Yds Avg Long TD
Avg. Per Game	75.6	124.4	Clay	5 1 15 3.0 6 0
Total Rushes	98	135	Beckham	4 1 18 4.5 15 0
NET YARDS PASSIN		1147	Colev LG	2 1 6 3.0 6 0
Avg. Per Game	262.2	229.4	Coley TM	2 1 6 3.0 6 0
Sacked/Yards L		6/38	J. Davis	
Gross Yards	1438	1185	TEAM	11 4 39 3.5 15 0
Att./Completic		167/98	OPPONENTS	10 5 67 6.7 27 0
Completion Pct		58.7	* KICKOFF RETURNS	No. Yds Avg Long TD
Had Intercepte		4	J. Davis	5 113 22.6 29 0
PUNTS/AVERAGE	21/48.0	19/44.2	Latimer	4 89 22.3 30 0
NET PUNTING AVG.		19/42.2	Coley LG	2 27 13.5 21 0
PENALTIES/YARDS	26/216	33/289	Coley TM	2 27 13.5 21 0
FUMBLES/BALL LOS		4/1	Beckham	1 26 26.0 26 0
TOUCHDOWNS	10	12	Riley	0 -33 0
Rushing	3	4	S. Shepard	0 27 27 0
Passing	7	6	TEAM	12 279 23.3 50 0
Returns	0	2	OPPONENTS	6 103 17.2 27 0
* SCORE BY PERIC	DS Q1 Q2 Q3	Q4 OT PTS	* FIELD GOALS	1-19 20-29 30-39 40-49 50+
TEAM	20 26 12		Rosas	0/0 2/2 5/5 3/3 1/1
OPPONENTS	23 38 13		TEAM	0/0 2/2 5/5 3/3 1/1
	D-Ru-Pa-Rt K-PAT	FG S PTS	OPPONENTS	0/0 4/4 6/6 3/3 2/2
Rosas	0 0 0 0 7/7	11/11 0 40	Rosas: (27G,31G,44	G) (28G, 38G) (44G, 30G) (33G) (42G,
Barkley	5 3 2 0	0 30	53G,36G)	
S. Shepard	2 0 2 0	0 14	OPP: (39G, 39G) (37G	G,29G)(23G,28G,54G)(42G,34G,
Ellison	1 0 1 0	0 8	37G,26G) (47G,47G,3	39G,63G)
Beckham	1 0 1 0	0 6		
Engram	1 0 1 0	0 6		
TEAM 1	.0 3 7 0 7/7	11/11 0 104		
OPPONENTS 1	.2 4 6 2 11/11	15/15 0 128		
2-Pt Conv: Ellis	son, S. Shepard,	TM 2-3,		
OPP 0-1				
SACKS: Hill 2, B	Barwin 1, Carter	1, Edwards 1,		
Goodson 0.5, Wyn	n 0.5, TM 6, OPP	16		
FUM/LOST: Mannin	ng 3/2, Beckham 1	/1,		
Clay 1/1, Coley(	(LG) 1/0, Coley(T	M) 1/0,		
Gallman 1/1, S.				
* PASSING	Att Cm	p Yds Cmp%	Yds/Att TD TD% In	t Int% Long Sack/Lost Rating
Manning	187 1	34 1381 71.7	7.39 6 3.2 3	1.6 40 16/ 127 96.6
Beckham	1	1 57 100.0		
TEAM	188 1	35 1438 71.8	8 7.65 7 3.7 3	1.6 57t 16/ 127 99.6
OPPONENTS	167	98 1185 58.7	7.10 6 3.6 4	2.4 64t 6/ 38 82.5



# **JEFFREY LURIE** CHAIRMAN & CEO

In 1994, **Jeffrey Lurie** purchased the Philadelphia Eagles, launching the most successful run in franchise history.

During his time as Chairman and CEO, the Eagles have become a perennial contender, establishing a winning tradition by capturing eight NFC East titles, playing in six NFC Championships and making appearances in **Super Bowls XXXIX** and **LII**. In 2017, Philadelphia captured the first **Super Bowl** victory in franchise history by defeating the New



England Patriots, 41-33, in **Super Bowl LII**. This unprecedented run of success has led to a greater overall winning percentage, more playoff games (26), and more playoff victories (14) than under all previous ownership groups combined.

While Lurie's teams have thrived on the field, he has also built a successful business and community-oriented organization over the two decades that he has served as Chairman and CEO.

After purchasing the Eagles, Lurie recognized that the organization was in need of a total reconstruction, design, and relocation of its office headquarters, practice facility, and stadium. He immediately committed to providing the franchise with everything it needed to succeed and constructed two state-of-the-art facilities in South Philadelphia: the **NovaCare Complex** (2001) and **Lincoln Financial Field** (2003).

Although **Lincoln Financial Field** was erected specifically to house its primary tenant, the Philadelphia Eagles, Lurie also created a multidimensional event destination that could house a wide variety of events. Fittingly, the first ticketed event at the new stadium was a soccer match between Manchester United and FC Barcelona in August 2003.

Since then, **Lincoln Financial Field** has continued to evolve with an ever-changing entertainment landscape and underwent a two-year, \$125 million revitalization in 2013. Over the years, the venue has hosted high-profile events including sold-out concerts, national and international soccer matches, the NCAA Lacrosse Championships, the Army-Navy Game, Monster Jam, Temple University football games, and more.

A thoughtful and compassionate philanthropist with family ties to autism, Lurie is devoted to raising both money and awareness for research on the causes of the neurodevelopmental disorder.

In 2017, Lurie launched **Eagles Autism Challenge** to raise money to address the complex medical and scientific issues associated with the condition of autism. The Challenge is a signature biking and 5K run/walk event that directs 100 percent of participant-raised funds to autism research and programs. The inaugural event, held on May 19, 2018, raised \$2.5 million. Over 3,300 participants came out to bike, run and walk for the cause, with 24,700 donors across 20 countries supporting their fundraising efforts.

"Autism is one of the most under-funded conditions in the country and we need to turn awareness into action," Lurie has noted. "Those who have autism are wonderful people, usually highly intelligent, sweet, and caring. They are often unable to effectively communicate with others. We need to support as much dynamic research as possible in order to create real breakthroughs."

#### CONFERENCE CHAMPIONSHIP APPEARANCES (SINCE 1995)

	· · · · · · · · · · · · · · · · · · ·	
Rk	Team	Appearances
1.	New England Patriots	13
2.	Pittsburgh Steelers	8
3.	Green Bay Packers	7
4.	Philadelphia Eagles	6
5t.	Denver Broncos	5
	Indianapolis Colts	5

#### REGULAR-SEASON RECORDS & PLAYOFF APPEARANCES (SINCE 1995)

Rk	Team	Record (Pct.)	Appearances
1.	New England Patriots	261-112 (.700)	18
2.	Green Bay Packers	236-135-2 (.635)	17
3.	Pittsburgh Steelers	235-136-2 (.633)	17
4.	Denver Broncos	224-149 (.601)	14
5.	Indianapolis Colts	218-155 (.584)	13
6.	Philadelphia Eagles	208-163-2 (.560)	13
7.	Seattle Seahawks	203-169-1 (.546)	12

#### **LURIE'S LANDMARKS**



- Is the winningest owner in Eagles history and has led the franchise longer than any owner in team history
- One of Lurie's philanthropic endeavors was the creation of the team's non-profit charitable wing in 1995. For 20 years, Eagles Youth Partnership (EYP) served more than 50,000 at-risk children in the greater Philadelphia region annually with a focus on health and education programming
- In 2015, Lurie oversaw EYP's transition to the Eagles Charitable Foundation that now provides children in the local community with greater access to vision care and autism research and services. Its signature program

   the Eagles Eye Mobile – travels to local schools to provide free eye exams and prescription eye glasses to under- and uninsured students
- Under Lurie's direction, the Eagles launched the groundbreaking **Go Green!** initiative aimed at reducing the organization's impact on the environment and creating programs that improve the quality of life in the Philadelphia region. In 2008, the Eagles received the Ongoing Commitment Award from the Environmental Media Association
- Lurie's Screen Pass Pictures served as executive producers of *Inside Job*, the 2010 documentary film, which earned the Academy Award for Best Documentary Feature and *Inocente*, which earned an Academy Award for Best Short Documentary in 2013
- Lurie is a director of the NLM Family Foundation, which devotes resources to autism research and education, and he also established the Lurie Family Foundation

# **JEFFREY LURIE** CHAIRMAN & CEO

During the 2018 offseason, Lurie was honored by the Fritz Pollard Alliance with the 2018 Paul "Tank" Younger Award. The award is granted annually to an NFL executive, coach or owner who promotes racial and gender diversity. Lurie's efforts to foster civic responsibility throughout the organization have also led to the Philadelphia Eagles being recognized by many for supporting social justice and human rights initiatives.

In 2011, in acknowledgment of the organization's commitment to the community, as well as their **Tackling Breast Cancer** and **Go Green!** campaigns, the Eagles were presented with the coveted Sports Team of the Year Award by Beyond Sport.

Prior to entering business, Lurie served as an adjunct assistant professor of social policy at Boston University. He earned a B.A. from Clark University, a master's in psychology from Boston University, and a Ph.D. in social policy from Brandeis University.

Currently, he serves on numerous NFL committees, including the Finance Committee, Broadcast Committee, International Committee, and the Super Bowl Advisory Committee.

Born on September 8, 1951, Lurie has two children. He is married and resides in the Philadelphia area with his wife, Tina. In his free time, he enjoys traveling, golfing, tennis, movies, music, and discovering great restaurants.

#### **BEHIND THE SCENES**

En

- Favorite Philadelphia restaurants: Barclay Prime, Nomad, Osteria, Radicchio Café, Tequilas Restaurant, Tinto, Vernick and Vietnam Restaurant
  Favorite Philadelphia breakfast spot: Honey's Sit N Eat
- Favorite music: Ranges from The Doors to Bob Marley to Shakira
- First concert attended: Beach Boys
- Favorite player growing up: Bobby Orr

**Favorite TV shows of all-time:** Hogan's Heroes, The Fugitive, 24

Favorite books: When Breath Becomes Air, The Kite Runner

Favorite all-time movies: The Great Escape, The Godfather Part II, Silver Linings Playbook Favorite recent movie: Lion

Favorite dog breeds: Bernese Mountain Dog, Wheaten Terrier



# **DON SMOLENSKI** PRESIDENT

**Don Smolenski**, now in his 20th season with the organization, was originally hired by the team in 1998 as chief financial officer. He was promoted to senior vice president/chief financial officer in 2001 and was named the team's chief operating officer in 2010. In 2012, he was named to his current role of team president.



As president, Smolenski directs the club's business and strategic efforts,

including sales, marketing, communications, and operations. He has played a key role in significant projects from the construction of **Lincoln Financial Field** to the club's internationally recognized environmental and philanthropic programs. During his tenure as president, Smolenski has infused energy and creativity throughout the organization with his engaging leadership style. In 2015, he was named to the Most Admired CEOs list by the *Philadelphia Business Journal* and the Philadelphia Eagles were twice named to Philly.com's Top Workplaces list in 2016 and 2018.

During his time as the team's president, Smolenski and the Eagles saw their first **Super Bowl** victory in franchise history after defeating the New England Patriots, 41-33, in **Super Bowl LII**.

In his first year as president, Smolenski spearheaded a twoyear, \$125 million Lincoln Financial Field revitalization project that added 1,600 seats, HD video boards, and graphics paying tribute to the team's history. Over the years, Lincoln Financial Field has hosted high-profile events including sold-out concerts, national and international soccer matches, the NCAA Lacrosse Championships, the Army-Navy Game, Monster Jam, Temple University football, and more.


Smolenski plays an important role in the team's environmental initiatives. Because of their **Go Green** program, the Eagles have emerged as a leader in environmental stewardship in the sports industry. Those efforts include conservation efforts, recycling programs, and use of renewable energy including wind and solar.

Smolenski serves as the treasurer of the team's public charity, **Eagles Charitable Foundation**, which provides children in the Philadelphia region with greater access to vision care and provides funds to support autism research and services. In 2018, Smolenski helped launch the **Eagles Autism Challenge**, a one-day bike ride and family-friendly 5K run/walk dedicated to raising funds for innovative research and programs to help unlock the mystery of autism. In addition, Smolenski helped launch the **Eagles Care** initiative in 2013. The **Eagles Care** program forges annual, strategic partnerships with five local nonprofit organizations in order to deepen the impact of the team's community efforts. The Eagles also host an annual **Huddle Up For Autism** event at **Lincoln Financial Field** in partnership with the Center for Autism Research at the Children's Hospital of Philadelphia. In addition to his leadership roles within the Eagles organization, Smolenski is a member of the Greater Philadelphia Chamber of Commerce Board, the FM Global Advisory Board, the Philadelphia Sports Congress, the Panasonic Advisory Board, and the Children's Hospital of Philadelphia (CHOP) Foundation Board of Overseers. Smolenski is also the co-chair of the CHOP Corporate Council and is involved with Leadership Philadelphia, a nonprofit organization that promotes leadership and community involvement. In 2017, in partnership with the Philadelphia Sports Congress, Smolenski assisted in bringing the NFL Draft back to Philadelphia for the first time since 1961.

Before joining the Eagles, Smolenski served as chief financial officer for the International Hockey League, where he oversaw all league financial matters and played an integral role in the expansion of the league. Through the development of expansion models and the analysis of league performance models, Smolenski saw the league grow from 12 to 19 teams.

Smolenski began his career as a public accountant with Arthur Andersen.

An outdoor enthusiast, Smolenski enjoys an active lifestyle and has completed the Detroit, Pittsburgh, and Boston Marathons. He earned his Bachelor of Arts degree in biology from Amherst College and holds a Master of Science degree in accounting. Don and his wife, Karen, have two sons, Jake and Shane.



# HOWIE ROSEMAN EXECUTIVE VICE PRESIDENT OF FOOTBALL OPERATIONS



**Howie Roseman**, executive vice president of football operations, is in his 19th season with the Philadelphia Eagles. Roseman is an influential voice within the organization and provides valuable perspective pertaining to both football and business decisions that help shape the franchise.



Roseman was named 2017 Executive of the Year by the Pro Football Writers of America for his integral role in

constructing the team's **Super Bowl LII**-winning roster. In addition, Roseman was voted the 2017 *Sporting News* NFL Executive Of The Year by league executives. During the 2017 offseason, Roseman and the Eagles front office utilized free agency to add key veterans such as **LeGarrette Blount**, **Nick Foles**, **Alshon Jeffery**, **Chris Long**, **Patrick Robinson** and **Torrey Smith**, while also executing trades for veteran defenders **Ronald Darby** and **Tim Jernigan**. The team later traded for running back **Jay Ajayi** just before the NFL trade deadline in October. Additionally, Roseman infused the roster with talent and youth during April's NFL Draft, which was held in Philadelphia for the first time since 1961. Roseman's moves paid dividends when the Eagles captured the first **Super Bowl** title in franchise history with a 41-33 victory over the New England Patriots.

In addition to 2017's acquisitions, Roseman has overseen the reshaping of a roster that included two separate trades that allowed the Eagles to move up in the first round of the 2016 NFL draft to select North Dakota State QB **Carson Wentz**. Eight days prior to the start of the 2016 regular season, Roseman executed another trade that sent QB **Sam Bradford** to the Minnesota Vikings in exchange for a 2017 first-round pick, which the Eagles used to select Tennessee's **Derek Barnett**, and a 2018 fourth-round pick. Prior to the 2016 and 2017 seasons, Roseman continued to solidify the team's core by retaining key veterans while adding to the team through free agency and the draft.

Prior to being promoted to his current role, Roseman served as the team's general manager from 2010-14. At the time of his 2010 promotion to general manager, Roseman became the youngest NFL executive to be named to the post in three decades, at just 34 years old. In his first year as general manager, he oversaw a major overhaul of the roster, making it one of the youngest in the NFL. The revamped Eagles squad earned an NFC East division crown in 2010 and then again in 2013. In 2014, the Eagles won ten games with an NFC-high nine **Pro Bowl** players.

Since hiring Roseman in 2000, the Eagles have earned 11 playoff berths, eight division titles, six NFC Championship appearances, two NFC Championship crowns and trips to **Super Bowl XXXIX** and **Super Bowl LII**.

In addition to overseeing the team's roster moves, Roseman is also responsible for establishing the organization's scouting and personnel department, as well as overseeing the executives who specialize in analytics, sports science, player engagement and NFL compliance.

#### REGULAR-SEASON & POSTSEASON WINNING PERCENTAGE (SINCE 2016)

Rk	Team	Record (Pct.)	Postseason
1.	New England Patriots	32-6 (.842)	5-1 (.833)
2.	Pittsburgh Steelers	26-10 (.722)	2-2 (.500)
3.	Dallas Cowboys	22-11 (.667)	0-1 (.000)
4.	Philadelphia Eagles	23-12 (.657)	3-0 (1.000)
5.	Atlanta Falcons	24-13 (.649)	3-2 (.600)

#### REGULAR-SEASON WINNING PERCENTAGE (2017)

Rk	Team	Appearances				
1t.	Philadelphia Eagles	13-3 (.813)				
	Minnesota Vikings	13-3 (.813)				
	New England Patriots	13-3 (.813)				
	Pittsburgh Steelers	13-3 (.813)				

After relentlessly pursuing jobs in NFL front offices, Roseman finally got his foot in the door as an intern with the Eagles when the team was headquartered at Veterans Stadium.

Roseman was elevated to director of football administration in 2003 and then to vice president of football administration in 2006. In that role, he worked in the personnel department evaluating players around the NFL and for the draft. He also represented the team to the NFL on contract, salary cap and player personnel matters.

In 2007, Roseman was invited to participate in the NFL-Stanford Program for managers at the Stanford Graduate School of Business, a program developed by the NFL to promote development of leaders within the league.

From 2008-09, Roseman served as the team's vice president of player personnel. In that role, he managed the college scouting staff, organized and ran draft meetings, and scouted the top college prospects around the country.

Roseman is also active in the Philadelphia-area community, contributing to a variety of initiatives involving military and children. He was named Honorary Commander for the Joint Base McGuire-Dix-Lakehurst for his continued efforts with the military. His charitable endeavors have benefited the Alex's Lemonade Stand Foundation, the Boys & Girls Clubs of America, USA Football, Pop Warner and Cop Wheels. He is also a member of the Governing Body of the Global Sports Management Summit and YPO. In 2018, Roseman was the recipient of the Steinberg-DeNicola Humanitarian Award, an honor presented by the Maxwell Football Club to an NFL representative that has committed themselves to doing good in their community.

Born in Brooklyn, NY, Roseman earned his bachelor's degree from the University of Florida before earning a JD degree from Fordham Law School. Howie and his wife, Mindy, reside in suburban Philadelphia with their four children.

# JOE DOUGLAS VICE PRESIDENT OF PLAYER PERSONNEL

**Joe Douglas**, who was hired by the Eagles on May 11, 2016, enters his third season as vice president of player personnel.

During the 2017 offseason, Douglas, along with Executive Vice President of Football Operations **Howie Roseman**, identified and acquired key veterans such as **LeGarrette Blount**, **Nick Foles**, **Alshon Jeffery**, **Chris Long**, **Patrick Robinson** and **Torrey Smith**, while also



executing trades for veteran defenders **Ronald Darby** and **Tim Jernigan**. The team later traded for running back **Jay Ajayi** just before the NFL trade deadline in October. Additionally, Roseman, Douglas and the scouting department infused the roster with talent and youth during April's NFL Draft, which was held in Philadelphia for the first time since 1961. This extensive series of personnel transactions paid dividends when the Eagles captured the first **Super Bowl** title in franchise history with a 41-33 victory over the New England Patriots.

Prior to joining the Eagles, Douglas spent the 2015 season as the director of college scouting for the Chicago Bears after working in the Baltimore Ravens' personnel department for 16 years (2000-15).

During his time in Baltimore, Douglas was instrumental in acquiring a number of key performers for the Ravens, both through the draft and during the undrafted free agent signing period. Some of the players that he had a hand in obtaining included QB **Joe Flacco**, G **Ben Grubbs**, LB **Pernell McPhee**, LB **C.J. Mosley**, K **Justin Tucker**, CB **Lardarius Webb** and G **Marshal Yanda**. Grubbs, Mosley, Yanda and Tucker have combined for 10 **Pro Bowls** with the Ravens.

"I have known Joe for several years and have admired his work with both the Ravens and the Bears," said **Howie Roseman**, Eagles executive vice president of football operations. "He is a guy that we had targeted from the outset. I feel that we are very fortunate to have him lead our player personnel department. [Ravens general manager] **Ozzie Newsome** and [Bears general manager] **Ryan Pace** spoke very highly of him and his work. He is passionate about football, passionate about scouting and he played a vital role in the success of the Ravens over the last decade."

As a member of the Ravens organization, Douglas held various posts which included serving as the club's national scout (2012-15), Southeast area scout (2009-11), East Coast area scout (2008) and Northeast area scout (2003-07). Douglas was first hired by Baltimore in 2000, where he worked as a player personnel assistant for three years. He was responsible for fall and spring scouting assignments, college workouts and draft visit coordination, managing the team's college video library and assisting the pro personnel department with special teams evaluations of club opponents and unrestricted free agents.

#### **SCOUTING DEPARTMENT**



Joe Douglas, Vice President of Player Personnel Andy Weidl, Director of Player Personnel Tom Donahoe, Senior Football Advisor Anthony Patch, Senior Director of College Scouting Ian Cunningham, Director of College Scouting Dwayne Joseph, Director of Pro Scouting **T.J. McCreight**, Player Personnel Executive Brandon Brown, Assistant Director of Pro Scouting Alan Wolking, Assistant Director of College Scouting Shawn Heinlen, Southwest Area Scout Ryan Myers, West Coast Area Scout Jim Ward, Northeast Area Scout Matt Holland, Pro Scout Patrick Stewart, National Scout Phil Bhaya, NFS Scout Casey Weidl, Player Personnel Coordinator John Hill, Pro Scouting Coordinator Lee DiValerio, Scouting Assistant Chris Nolan, Scouting Assistant

An All-Atlantic 10 selection, Douglas started 45 consecutive games at tackle for the University of Richmond. Following his collegiate playing career, he transitioned into a volunteer assistant coach with the Spiders' football team in 1999.

As an offensive lineman at Lee-Davis (Mechanicsville, VA) High School, Douglas was recognized as a two-time all-state honoree.

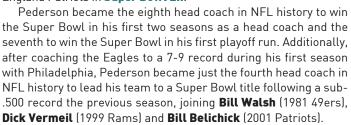
He and his wife, Shannon, have two daughters, Addison and Leighton, and a son, Thomas.



## **DOUG PEDERSON HEAD COACH**

**Doug Pederson** was named head coach of the Philadelphia Eagles on January 18, 2016, following a three-year run as the offensive coordinator of the Kansas City Chiefs from 2013-15.

In just his second season as an NFL head coach, Pederson led the Eagles to a 13-3 regular-season record, an NFC East title, the No. 1 seed in the NFC playoffs and the first **Super Bowl** title in franchise history with a 41-33 victory over the New England Patriots in **Super Bowl LII**.



As a first-year head coach with the Eagles in 2016, Pederson developed rookie quarterback **Carson Wentz**, the No. 2-overall pick in the NFL Draft, and prepared the first-year signal caller to start the regular-season opener vs. the Cleveland Browns.

Under Pederson's direction, Wentz went on to set a team and all-time NFL rookie record with 379 completions, while posting franchise rookie records in pass attempts (607), passing yards (3,782), passing touchdowns (16) and completion percentage (62.4%). Wentz also produced the 4th-most passing yards (3,782) in single-season team history and NFL rookie history. Wentz started all 16 games in his rookie season, becoming the first Eagles quarterback to start all 16 regular-season games since **Donovan McNabb** in 2008.

Prior to arriving in Philadelphia, Pederson served as the offensive coordinator in Kansas City from 2013-15 and helped guide the Chiefs to a 31-17 regular-season record.

During his time in Kansas City, the Chiefs excelled at protecting the football and committed the third-fewest turnovers (50) in the NFL from 2013-15. Over that span, Kansas City's +29 turnover differential ranked third in the league.

In 2015, Pederson helped the Chiefs rebound from a 1-5 start to win a franchise-record 11 consecutive games, including Kansas City's first playoff victory in 22 years. During the Chiefs' regular-season winning streak, which began in Week 7, the club ranked tied for first in the NFL in rushing touchdowns (14), fourth in rushing yards per game (143.8) and tied for fifth in points per game (27.8). Limited turnovers helped propel the team's run, as the Chiefs committed just seven turnovers (four INTs, three fumbles) after Week 6 and finished the 2015 regular season with the second-fewest turnovers in the league (15).

Kansas City acquired QB **Alex Smith** via trade in 2013 and the 10-year veteran experienced the most productive stretch of his career under Pederson's tutelage: a three-year span during which he set a Chiefs record for wins by a starting quarterback in his first three years as a starter (30). During his three years in Pederson's offense, Smith notched three consecutive 3,000yard seasons, threw the second-fewest interceptions among quarterbacks with at least 1,000 attempts (20) and ranked fourth among all quarterbacks with 1,183 rushing yards. Smith's 20 interceptions from 2013-15 marked the lowest three-season total of his career in years that he played more than 10 games.

Before joining Kansas City, Pederson served as the quarterbacks coach in Philadelphia from 2011-12. In his first season as the Eagles quarterbacks coach, Pederson helped QB **Michael Vick** become the second quarterback in NFL history to top the 3,000-yard passing and 500-yard rushing plateaus in consecutive seasons. That year, under Pederson's direction, Vick set career highs in completions (253) and passing yards (3,303) while throwing the third-most touchdowns of his career (18). Vick's yards through the air, combined with his 589 rushing yards, helped Philadelphia's offense record a then-franchise-record 6,386 net yards (now the second-highest total) and notch a team-record 356 first downs. Additionally, the 2011 Eagles offense ranked second in the league in plays of 10-plus yards (258) and tied for second in plays of 20-plus yards (84).

Pederson began his pro coaching career as an offensive quality control coach with the Eagles from 2009-10. During that span, the Eagles scored 868 points and set single-season franchise scoring records in back-to-back years (429 in 2009 and 439 in 2010).

In 2010, Pederson assisted an Eagles offense that recorded a then-franchise-record 6,230 net yards (now fourth), which ranked second in the NFL that season, and a then-franchise-record 439 points, which ranked third in the league.

During Pederson's first season as an NFL coach (2009), the Eagles offense recorded the fifth-most passing yards in team history (4,089), which at the time ranked second in club annals.

A 12-year NFL veteran, Pederson played quarterback for the Green Bay Packers, Miami Dolphins, Philadelphia Eagles and Cleveland Browns after originally being drafted by the Carolina Panthers in the 1995 expansion draft. Pederson was coached by three of the most successful coaches in NFL history: **Don Shula**, **Mike Holmgren** and **Andy Reid**. Additionally, Pederson played alongside Pro Bowl quarterbacks **Brett Favre**, **Dan Marino**, **Donovan McNabb** and **Jim McMahon**.

Pederson served as a backup quarterback for Green Bay from 1995-98 and 2001-04, and was part of Packer teams that won **Super Bowl XXXI**, two NFC Championships (1996 and 1997) and six division titles. Pederson made eight starts for the Browns in 2000 and logged 1,047 yards and two touchdowns on 117 completions. In 1999, Pederson made nine starts for the Eagles, completing 119 passes for 1,276 yards and seven touchdowns.

In a 1993 contest against the Eagles, Pederson was pressed into duty when Dolphins starter **Scott Mitchell** left the game with a shoulder injury. In the second half, he helped guide Miami to a 19-14 win that marked **Don Shula**'s 325th career victory.

Pederson attended Northeast Louisiana (now Louisiana Monroe) where he was a three-year starter at quarterback. He finished his college career with 6,445 yards and 33 TDs on 571-of-1,032 passing. As a senior, Pederson led the Southland Conference in passing when he completed 205 of 367 passes for 2,282 yards and 10 TDs. In 1989, he set a school record with 619 passing yards against Stephen F. Austin. Pederson graduated from Northeast Louisiana with a B.B.A. in business management.

The Bellingham, WA, native (born January 31, 1968) earned three letters each in football, baseball and basketball at Ferndale (WA) H.S., where he was an all-league selection at quarterback, safety and kicker and finished his high school career with 1,880 yards and 19 TDs on 106-of-250 passing.

Pederson and his wife, Jeannie, have three sons: Drew, Josh and Joel. Jeannie played basketball at Louisiana College.



# **COACHES CAPSULES**

#### MIKE GROH

#### Offensive Coordinator 2nd year in Philadelphia



- Originally joined the Eagles in 2017 as wide receivers coach and was promoted to offensive coodinator in 2018
- During his first season with the Eagles, coached a unit that made significant improvements. The Eagles were the only team with two wide receivers that produced eight-or-more receiving TDs. Alshon Jeffery tied for fourth in the NFL with nine receiving TDs and Nelson Agholor enjoyed a breakout year as he tied for 2nd on the team with a career-high eight receiving TDs and ranked 1st in the NFL in third-down receiving average
- Served as passing game coordinator/receivers coach for the L.A. Rams in 2016
- Coached receivers for the Chicago Bears from 2013-15 and oversaw a position group that featured Pro Bowlers Alshon Jeffery and Brandon Marshall
- Won national championships in 2011-12 as wide receivers coach and recruiting coordinator for the University of Alabama
- Coached at UVA from 2001-08 and served as the OC in his final 3 seasons. Also played QB for the Cavaliers and led the team to bowl victories in 1994 and 1995
- The son of longtime NFL coach Al Groh

#### JIM SCHWARTZ Defensive Coordinator 3rd year in Philadelphia



- During Philadelphia's 2017 Super Bowl LII-winning campaign, led an Eagles defense that finished No. 1 in the NFL against the run (79.2 ypg), produced the fourth-most takeaways in the league (31) and ranked 3rd in third-down defense (32.2%). The Eagles gave up just seven rushing TDs on the year, which tied with the 2008 defense for the fewest rushing TDs surrendered by an Eagles defense since 2002. In total, Philadelphia's defense gave up 31 TDs on the season, which marks the fewest TDs surrendered by an Eagles defense since 2008 (26)
- In 2016, his first season with the Eagles, guided the team's transition from a 3-4 to a 4-3 defense and oversaw a unit that featured Pro Bowl DT Fletcher Cox and second-team All-Pro Brandon Graham. In addition to Cox and Graham's accolades, second-year linebacker Jordan Hicks led all NFL LBs with five INTs. The Eagles defense finished third in the NFL in red zone defense [45.1 pct.]

- In 2014, directed a Bills defense that allowed the second-fewest points in the NFL [16.9 ppg], notched a league-high 54 sacks, held opponents to a leaguebest 33.2 percent third-down conversion rate and allowed the second-lowest quarterback rating [74.5]
- Served as head coach of the Detroit Lions from 2009-2013. Guided the team to its first playoff berth since 1999 when he coached Detroit to a 10-6 record in 2011
- Spent 10 years with the Tennessee Titans, serving as defensive coordinator from 2001-08. Helped the Titans reach Super Bowl XXXIV and win three division titles
- Attended Georgetown, where he was a four-year letterwinner at linebacker

#### DAVE FIPP Special Teams Coordinator 6th year in Philadelphia

- In 2017, tutored rookie kicker Jake Elliott after the team lost veteran kicker Caleb Sturgis to injury in Week 1. Elliott enjoyed a historic rookie campaign, kicking the longest regular-season (61 yards vs. NYG in Week 3) and postseason FGs (53 yards in the Divisional Round vs. Atl.) in franchise and NFL rookie history. He also kicked the two longest FGs by a rookie in Super Bowl history (42 and 46 yards) in Philadelphia's 41-33 win vs. New England in Super Bowl LII
- In 2016, the Eagles ranked second in the NFL with a franchise record 27.314 kickoff return average, led the league with five kickoff returns of 50-plus yards, and were the only team to record multiple kickoff returns for TDs (two)
- Under his direction in 2015, the Eagles ranked 2nd in the NFL in punt return average (11.4)
- In 2014, the Eagles ranked first in the annual *Dallas Morning News* special teams rankings compiled by Rick Gosselin. That year, special teams accounted for a franchise-best and NFL-high seven TDs
- Served as assistant special teams coach with the Miami Dolphins (2011-12) and the San Francisco 49ers (2008-10)
- Coached in college for 10 years at San Jose St., Nevada, Cal Poly, Holy Cross and his alma mater, Arizona
- Walked on at Arizona and played from 1994-97 as a safety and special teamer

#### DUCE STALEY Assistant Head Coach/ Running Backs 8th year in Philadelphia



- Originally a third-round pick of Eagles in 1997, enters his 8th year as a member of the Philadelphia coaching staff. Earned the added title of assistant head coach during the 2018 offseason
- Philadelphia ranks 5th in the NFL in rushing offense (127.9 ypg) during his tenure as running backs coach (2013-17)
- The Eagles ground game helped propel the team to its first Super Bowl title in 2017, ranking 3rd overall in rushing offense (132.2 yards per game) and 4th in rushing average (4.47 yards per attempt)
- In 2013, helped All-Pro RB LeSean McCoy become the first Eagle to lead the NFL in rushing and scrimmage yards since 1947
- Worked first two seasons in Philadelphia as an assistant special teams coach, while helping with the running backs
- Gained 5,785 yards during his 10-year NFL career with Philadelphia (1997-2003) and Pittsburgh (2004-06)
- Ranks 5th on team's all-time rushing list. Is one of three Eagles to top 200 yards rushing in a game (Steve Van Buren and McCoy)
- Won a Super Bowl with Pittsburgh in 2005
- His Eagle teammates voted him offensive MVP three times (1998, 1999, and 2002)

#### GUNTER BREWER Wide Receivers 1st year in Philadelphia



- Enters his first season with the Eagles as the team's wide receivers coach and brings more than 30 years of coaching experience to Philadelphia
- Spent the previous six seasons (2012-17) as co-offensive coordinator/wide receivers coach at the University of North Carolina. During that span, UNC set the school record for passing yards five times, throwing for more than 3,500 yards each year from 2012-16
- Coached some of the most productive WRs in UNC history, including Eagles second-year wideout Mack Hollins
- Tutored three Biletnikoff Award finalists during his time in the collegiate ranks: Justin Blackmon (Oklahoma State, 2010), Dez Bryant (Oklahoma State, 2008 – runner-up) and Randy Moss (Marshall, 1997 – winner)
- Was a two-year letter-winner as a wide receiver at Wake Forest

# **COACHES CAPSULES**

#### **KEN FLAJOLE** Linebackers

#### 3rd year in Philadelphia



- In 2017, helped the defense overcome the loss of starting MLB Jordan Hicks in Week 7 by preparing veteran LB Nigel Bradham to take over the radio and call the defense. Bradham led Eagles LBs with 85 tackles (67 solo) and had a career-high 8 PDs, adding 12 tackles (10 solo) and a sack during the team's Super Bowl LII-winning postseason run
- In 2016, Hicks led all NFL LBs with 5 INTs
- · Has coached every defensive position in his 38-year coaching career
- Served as the St. Louis Rams' defensive coordinator from 2009-2011 and coached the Carolina Panthers LBs from 2003-08
- Spent 21 years coaching in the college ranks prior to entering the NFL in 1998
- Played collegiately at Pacific Lutheran and Wenatchee Valley CC

#### TIM HAUCK Safeties

3rd year in Philadelphia



- Under Hauck's direction in 2017, S Malcolm Jenkins earned his second career Pro Bowl nod after finishing the regular season with a team-high 119 tackles
- In 2016, Jenkins returned 2 INTs for TDs and Rodney McLeod set career highs in tackles (117), INTs (3) and PDs (10)
- Served as the defensive coordinator and CBs coach for UNLV from 2013-14
- Enjoyed a 13-year NFL playing career and appeared in 183 regular-season games. Totaled 357 tackles, 16 PDs, six FFs, four FRs and 162 special teams tackles
- Played in 51 games for the Eagles (1999-2002) and logged 158 tackles on defense and 47 tackles on special teams. Started alongside Brian Dawkins in 1999 and finished second on the team with 122 tackles
- Was a two-time first-team All-American safety at Montana

#### JUSTIN PEELLE **Tight Ends**

#### 6th year in Philadelphia

• Under Peelle's direction, Eagles TEs excelled during the team's 2017 Super Bowl season. Philadelphia was one of just two teams in the NFL to boast two TEs with at least 5 receiving TDs (Zach Ertz and Trey Burton). Ertz was named to his first career Pro Bowl after finishing 3rd among NFL tight ends with 824 receiving yards and logging a career-high 8 TDs

- In 2016, Ertz recorded a career-high 78 catches, marking the second-most by an Eagles TE in franchise history
- Drafted by the Chargers in 4th round in 2002. Played TE for 10 seasons in NFL with San Diego, Miami, Atlanta and San Francisco. Caught 123 passes and 12 TDs



• Originally joined the Eagles as the team's offensive line coach in 2013 and took on the added responsibility of run game coordinator during the 2018 offseason

Coordinator

- In 2017, coached one of the most dominant offensive lines in the NFL. Philadelphia's line paved the way for a ground attack that ranked 3rd in the NFL in rushing offense (132.2 yards per game) and 4th in rushing average (4.47 yards per carry). T Lane Johnson and G Brandon Brooks were voted to their first career Pro Bowls, while Johnson and C Jason Kelce earned Associated Press All-Pro recognition. Helped the Eagles overcome a season-ending injury to All-Pro LT Jason Peters in Week 7 by preparing second-year T Halapoulivaati Vaitai to step into the starting lineup
- In 2016, helped the Eagles battle injuries by fielding seven different starting offensive line combinations. His only two linemen to start all 16 games (Peters and Kelce) both made the Pro Bowl
- Coached one of the best lines in the nation at Alabama from 2011-12 and helped the team to a National Championship in 2012
- Also coached successful offensive lines at • Miami, FL (2007-10), Michigan St. (2000-06), Syracuse (1999) and Cornell (1993-96)



- Joined the Eagles as an offensive quality control coach in 2013, added the responsibility of assistant guarterbacks coach in 2016 and was promoted to guarterbacks coach during the 2018 offseason
- Philadelphia's QBs excelled during the 2017 season. Carson Wentz received his first career Pro Bowl nod and was named Associated Press second-team All-Pro after leading the Eagles to an 11-2 record and ranking 2nd in the NFL with a franchise-record 33 passing TDs. Following a season-ending injury to Wentz, Nick Foles led Philadelphia to its first Super Bowl title, recording a 100-plus passer rating in all three playoff games and earning Super Bowl LII MVP honors

- In 2016, his first season with the added responsibilities of assistant QBs coach, worked with rookie Wentz and helped him set a team and all-time NFL rookie record with 379 completions
- Lettered two years as a QB at Marshall after transferring from Butler Community College, where he led the school to two JUCO championships (2007-08)
- Brother, Zac, was named L.A. Rams guarterbacks coach during the 2018 offseason

#### **CORY UNDLIN Defensive Backs** 4th vear in Philadelphia



- During Philadelphia's 2017 Super Bowl LII-winning campaign, the Eagles defense produced the 4th-most takeaways in the league (31) and ranked 3rd in thirddown defense (32.2%). On the year, Philadelphia gave up 24 TD receptions, which marked the fewest TDs surrendered by an Eagles defense since 2008 (19). S Malcolm Jenkins was named to his second career Pro Bowl
- Coached the safety tandem of Jenkins and Rodney McLeod in 2016 and helped McLeod set career highs in tackles (117), INTs (3) and PDs (10). In his first year coaching Eagles DBs (2015), Jenkins earned his first career trip to the Pro Bowl
- Spent three years with the Denver Broncos prior to arriving in Philadelphia and worked with three Pro Bowl DBs in 2014 -Agib Talib, Chris Harris Jr., and T.J. Ward
- Also held NFL coaching positions in Jacksonville, Cleveland and New England

CHRIS WILSON **Defensive Line** 3rd year in Philadelphia



- In 2017, the Eagles defensive line featured four players with 5-plus sacks, marking the first time since 2002 that four individual Eagles defensive linemen recorded 5-plus sacks in a season. DE Brandon Graham led the team with a career-high 9.5 sacks, followed by Pro Bowl DT Fletcher Cox (5.5), DE Chris Long (5.0) and rookie DE Derek Barnett (5.0)
- In his first season with the Eagles, oversaw the line's transition to a 4-3. Graham was named second-team AP All-Pro in his first season back at DE and Cox was named to the Pro Bowl
- Coached 23 years in the college ranks including positions at Missouri, USC, Georgia, Mississippi State and Oklahoma
- Played collegiately at Oklahoma where he recorded 303 tackles. Was a 12th-round draft pick of the Chicago Bears in 1992

# **COACHES CAPSULES**

#### EUGENE CHUNG Assistant Offensive Line/ Tight Ends/Run Game 6th year in Philadelphia



- In 2017, Chung and offensive line coach Jeff Stoutland coached one of the most dominant offensive lines in the NFL. Philadelphia's rushing attack ranked 3rd in the NFL in rushing offense (132.2 yards per game) and 4th in rushing average (4.47 yards per carry). T Lane Johnson and G Brandon Brooks were voted to their first career Pro Bowls, while Johnson and C Jason Kelce earned Associated Press All-Pro recognition
- Rejoined Eagles staff in 2016, having previously served as the team's offensive line assistant from 2010-12. Has coached with Eagles Head Coach Doug Pederson in both Philly and Kansas City
- In 2016, helped offensive line coach Jeff Stoutland field seven different starting offensive line combinations
- Was the assistant offensive line coach for the Chiefs from 2013-15. In those three seasons, the Chiefs ranked first in the NFL with 54 rushing TDs
- Originally a first-round pick of the New England Patriots in 1992 (13th overall), enjoyed a six-year playing career

MATTHEW HARPER Assistant Special Teams

6th year in Philadelphia



- Enters his sixth year in Philadelphia and his fifth as the team's assistant special teams coach. Worked as assistant defensive backs coach in 2015
- In 2017, the Eagles special teams unit featured rookie kicker Jake Elliott, who enjoyed a historic rookie campaign, kicking the longest regular-season (61 yards vs. NYG in Week 3) and postseason FGs (53 yards in the Divisional Round vs. Atl.) in franchise and NFL rookie history
- In 2016, the Eagles ranked 2nd in the NFL with a franchise record 27.314 kickoff return average, led the league with five kickoff returns of 50-plus yards, and were the only team to record multiple kickoff returns for TDs (two). Additionally, the Eagles finished 2nd in the NFL in punt return average (12.9)
- In 2014, the Eagles ranked first in Rick Gosselin's annual *Dallas Morning News* special teams ranking
- Was as a coaching intern and G.A. at Oregon from 2009-12. Played two seasons as a safety at Oregon (2006-07) after transferring from City College of San Francisco
- Son of two-time Nebraska All-America DE and 11-year NFL vet Willie Harper

#### CARSON WALCH Assistant Wide Receivers 1st year in Philadelphia

- Joined the Eagles in 2018 after two seasons with the Edmonton Eskimos as offensive coordinator/receivers coach (2017) and receivers/passing game coordinator (2016)
- From 2013-14, served as an offensive quality control coach with the Chicago Bears, where he worked with Eagles offensive coordinator and former Bears wide receivers coach Mike Groh
- An All-American, all-region and all-conference running back, receiver and return specialist for Winona State from 1996-99. During his final season, was named a regional finalist for the Harlon Hill Award, which is earned by the top player in NCAA Division II football

#### PHILLIP DANIELS Defensive Quality Control/ Assistant Defensive Line 3rd year in Philadelphia

- In 2017, the defensive line featured four players with 5-plus sacks, marking the first time since 2002 that four individual Eagles defensive linemen recorded 5-plus sacks in a single season. DE Brandon Graham led the team with a career-high 9.5 sacks, followed by Pro Bowl DT Fletcher Cox (5.5), DE Chris Long (5.0) and rookie DE Derek Barnett (5.0)
- Joined the Eagles in 2016 and assisted Chris Wilson with a defensive line that featured Pro Bowl DT Fletcher Cox and second-team All-Pro DE Graham
- Originally a fourth-round pick of the Seahawks in 1996, he played for Seattle (1996-99), Chicago (2000-03) and Washington (2004-10). Totaled 512 tackles, 62 sacks, 51 PDs, 15 forced fumbles and 12 fumble recoveries in his career

#### TRENT MILES Offensive Quality Control/ Assistant Running Backs 2nd year in Philadelphia

- Served as a coaching assistant for the Eagles in 2017 and was promoted to offensive quality control coach in 2018
- Was the head coach at Georgia State from 2013-2016. Named Sun Belt Coach of the Year in 2015
- Played wide receiver at Indiana State from 1982-86. Was a member of the 1984 Sycamores team that was ranked No. 1 in the nation for much of the season and was inducted into the Indiana State Hall of Fame in 2002

#### RYAN PAGANETTI Defensive Quality Control/ Assistant Linebackers 4th year in Philadelphia



- Originally joined the Eagles as an analyst in March 2015, was named a coaching assistant in 2017 and worked with the linebackers. Was elevated to defensive quality control and assistant linebackers coach during the 2018 offseason
- Played running back at Dartmouth

T.J. PAGANETTI Offensive Quality Control/ Assistant Offensive Line 4th year in Philadelphia



- Enters his second season as the Eagles offensive quality control/assistant offensive line coach. Originally joined the organization in 2013 as an analyst working with the offense and quarterbacks
- Held numerous stints with the Oregon Ducks football program including undergraduate intern (2007-2008) and student assistant coach (2009-2012). After two seasons with the Eagles as an analyst (2013-14), Paganetti returned to Oregon as a Graduate Assistant/Linebackers coach for the 2015-2016 seasons

#### SPENCER PHILLIPS Offensive Quality Control/ Assistant Quarterbacks 3rd year in Philadelphia



- Promoted to offensive quality control/ assistant quarterbacks during the 2018 offseason. Originally joined the Eagles as a coaching assistant/assistant to the head coach during the 2016 offseason
- Spent 2015 as the defensive quality control coach at Samford University
- Was an All-Conference quarterback at West Los Angeles Junior College before transferring to Murray State University

#### DINO VASSO Defensive Quality Control/ Assistant Secondary 3rd year in Philadelphia

- During the 2017 Super Bowl campaign, the Eagles defense produced the 4thmost takeaways in the league (31). On the year, Philadelphia's secondary gave up 24 TD receptions, which marks the fewest TDs surrendered by an Eagles defense since 2008 (19)
- Served as a coaching assistant with the Kansas City Chiefs (2013-15). Worked primarily with the secondary in K.C.
- Was a four-year DB at New Hampshire
- A native of Crum Lynne, PA, lettered in football at Ridley H.S. in Folsom, PA

# RB JOSH ADAMS 33

#### **6-2 | 225 ® Rookie** DOB: Oct. 29, 1996 (Age 21)

Warrington, Pennsylvania

Central Bucks South High School



**Notre Dame** UDFA ('18) by Philadelphia

#### **HIGHEST RUSHING AVG.**

#### **NOTRE DAME ALL-TIME HISTORY**

6.7	Josh Adams (2015-17)
5.7	Randy Kinder (1993-96)
5.4	Cierre Wood (2010-12)
5.4	Tony Brooks (1987-91)
52	Vagas Ferguson (1976-79)

(min. 400 attempts)

From 2015-17, Adams ranked 3rd in the NCAA in yards per carry (6.7), behind Bryce Love (7.8) and Rashaad Penny (7.5).

#### BIRDSEED

Adams prepped at Central Bucks South (PA) HS, where he was an allstate honoree at running back. In 2012, he rushed for 2,085 yards and 28 TDs and led C.B. South to a 10-2 record and the Pennsylvania District 1 Class AAA quarterfinals. He majored in psychology at Notre Dame. Josh Adams was signed by the Eagles as an undrafted rookie during the 2018 offseason. An all-state running back at Central Bucks South (Warrington, PA) High School, Adams played collegiately at Notre Dame, where he recorded the highest rushing average (6.7) in Fighting Irish career history (min. 400 attempts) and finished with the 5th-most rushing yards (3,201) in school history.

#### **MOST RUSHING YARDS**

**NOTRE DAME ALL-TIME HISTORY** 

Autry Denson	4,318
Allen Pinkett	4,131
Vagas Ferguson	3,472
Darius Walker	3,249
Josh Adams	3,201

As a junior in 2017, Adams registered career highs in rushing yards (1,430) and rushing TDs (9) for the Fighting Irish.

#### **COLLEGE HIGHLIGHTS**

- Rushed 480 times for 3,201 yards (6.7 avg.) and 20 TDs in 37 career games at Notre Dame. Added 41 catches for 336 yards and 2 TDs
- Finished his Fighting Irish career with the highest rushing average in school history. From 2015-17, ranked 3rd in the NCAA in yards per carry, trailing only Bryce Love (7.8) and Rashaad Penny (7.5)
- His 3,201 rushing yards rank 5th in Notre Dame history. Was the fastest running back in school history to reach 1,000+ and 2,000+ rushing yards by carries
- As a junior in 2017, posted career highs in rushing yards (1,430) and TDs (9). Included on several award watch lists, including the Doak Walker Award, Maxwell Award and Heisman Trophy

FAGLES

# **RB JOSH ADAMS 33**

	CAREER STATISTICS															
					RUSHING	;			R	ECEIVIN	G			OFF SNAP		
Year	Team	GP/S	Att	Yds	Avg	Lg	TD	Rec	Yds	Avg	Lg	TD	TYS	No	Pct	
2018	Philadelphia	3/0	7	29	4.1	16	0	0	0			0	29	10	3%	
Total	5	3/0	7	29	4.1	16	0	0	0			0	29			

	CAREER HIGHS									
Rush Attempts	6	9/23/18 vs. Ind.								
Rushing Yards	30	9/23/18 vs. Ind.								
Rushing Long	16	9/23/18 vs. Ind.								
Rushing TDs										
Receptions										
Receiving Yards										
Receiving Long										
Receiving TDs										

#### **COLLEGE HIGHLIGHTS** (Continued)

 Set the Notre Dame record for rushing yards (838) by a freshman in 2015. Posted the longest rushing play (98-yard TD) in Fighting Irish history vs. Wake Forest (11/14/15)

#### **TRANSACTIONS**

2018	Signed by PHI as undrafted free agent
9/1/18	Waived by PHI
9/2/18	Signed by PHI to practice squad
9/18/18	Activated by PHI from practice squad to
	53-man roster



						GAME-B										
						RUSHING	;			R	RECEIVIN	G			SN	APS
Date	Орр		GP/S	Att	Yds	Avg	Lg	TD	Rec	Yds	Avg	Lg	TD	TYS	No	Pct
				ACTIVATE	ED BY PH	ILADELP	HIA FROM	M PRACTI	CE SQUA	D TO 53-	MAN ROS	STER (9/1	8/18)			
Sep 23	Ind	W	1/0	6	30	5.0	16	0	0	0	0	0	0	30	8	10%
Sep 30	at Ten	L	1/0	0	0	0	0	0	0	0	0	0	0	0	1	1%
Oct 7	Min	L	1/0	1	-1	-1.0	-1	0	0	0	0	0	0	-1	1	2%
Oct 11	at NYG															
Oct 21	Car															
Oct 28	at Jax															
Nov 11	Dal															
Nov 18	at NO															
Nov 25	NYG															
Dec 3	Was															
Dec 9	at Dal															
Dec 16	at LAR															
Dec 23	Hou															
Dec 30	at Was															
Totals			3/0	7	29	4.1	16	0	0	0			0	29	10	3%

# WR NELSON AGHOLOR 13

#### **6-0 | 198** @ <u>4th Year</u> DOB: May 24, 1993 (Age 25)

Tampa, Florida Berkeley ☆ Prep



D1-15 (20th overall) by Philadelphia

#### **20+ YARD RECEPTIONS**

**EAGLES PLAYERS IN 2017** 

Nelson Agholor

8 Alshon Jeffery

7 Zach Ertz

#### **THREE STEP DROP**

If he could be a superhero: The Flash

- First job: Cashier at PDQ
- Hobbies: Cooking. "My best meal is rice, pork chops and plantains."

Pregame ritual: Calls his mother on the phone to pray with her

Best player he has faced: "Patrick Peterson is a great competitor."

Favorite books: Things Fall Apart by Chinua Achebe & Oh, the Places You'll Go by Dr. Seuss

Three favorite throwback jerseys: Michael Jordan, Emsley A. Laney High School; Reggie Bush, USC; Charlie Ward, Florida State Originally selected by Philadelphia with the 20th-overall pick in 2015, Nelson Agholor (pronounced AGGuh-lore) enjoyed a breakout season in 2017, producing career highs in receptions (62), receiving yards (768) and receiving TDs (8). Agholor also recorded a career-high 9 receptions for 84 yards in Super Bowl LII.

#### **MOST RECEIVING TDS** NFL PLAYERS IN 2017

DeAndre Hopkins (Hou.)	13
Davante Adams (GB)	10
Jimmy Graham (Sea.)	10
Alshon Jeffery (Phi.)	9
Antonio Brown (Pit.)	9
Marvin Jones Jr. (Det.)	9
Jarvis Landry (Mia.)	9
Nelson Agholor (Phi.)	8
Zach Ertz (Phi.)	8
Several players tied	8

#### THIRD-DOWN RECEIVING AVERAGE

**NFL PLAYERS IN 2017** 

Nelson Agholor (Phi.)	17.5
Antonio Brown (Pit.)	17.0
Keenan Allen (LAC)	15.3
Julio Jones (Atl.)	15.2
DeAndre Hopkins (Hou.)	14.5

(min. 20 receptions)

#### **CAREER HIGHLIGHTS**

Recorded a career-high 9 catches for 84 yards in **Super Bowl LII** at NE (2/4/18). Tied for the 2nd-most receptions in Eagles playoff history, behind **Brent Celek**'s 10 catches on 1/18/09 at Arizona

EAGLES

# WR NELSON AGHOLOR 13

		CARE	ER S	TATIS	STICS	S			
				RE	CEIVIN	IG		OFF S	NAPS
Year	Team	GP/S	Rec	Yds	Avg	Lg	TD	No	Pct
2015	Philadelphia	13/12	23	283	12.3	53t	1	671	58%
2016	Philadelphia	15/14	36	365	10.1	40t	2	883	78%
2017	Philadelphia	16/10	62	768	12.4	72t	8	813	72%
2018	Philadelphia	5/5	29	212	7.3	50	1	344	93%
Totals	5	49/41	150	1628	10.9	72t	12		
		·	PLAY	OFFS	3		·	·	·
2017	Philadelphia	3/3	15	167	11.1	42	0	154	74%
Totals	5	3/3	15	167	11.1	42	0		
	A		DNAL	. STAT	risti	CS			
Rushi	i <b>ng:</b> 8 for 39 yar	ds (4.9 a	ıvg.) -	2018 (2	2-18); 2	2017 (	1-7); 1	2016 (5	5-14)
Posts	eason Rushing	• 4 for 2	9 yard:	s (7.3 a	vg.) in	2017			
Passi	<b>ng:</b> 1-of-1 for 1	5 yards	[9/6/18	3 vs. At	l.)				
Kicko	ff Returns: 5 fo	or 92 yar	ds (18	.4 avg.]	l in 201	16			
Fumb	les/Lost: 3/1 -	2018 (1/	′0); 20	16 (1/0	); 2015	5 (1/1)			
Fumb	le Recovery TD	<b>):</b> 1 - 11/	16/17	vs. Chi	i.				

	CAREER	HIGHS
Receptions	9	2/4/18 at NE (SB)
Receiving Yards	141	12/3/17 at Sea.
Receiving Long	72t	10/8/17 vs. Ari.
Receiving TDs	1	12x, last: 9/16/18 at TB

#### **CAREER HIGHLIGHTS** (Continued)

#### 2018 - PHILADELPHIA EAGLES (5/5)

- Recorded season highs in catches (8, tied) and receiving yards (88) at TB (9/16/18). Became just the 2nd player in Eagles history to post 8+ receptions in 3 straight games (including playoffs), joining Zach Ertz (12/20/15-1/3/16)
- Led the Eagles with a season-high 8 catches for 33 yards in the season-opening win vs. Atl. (9/7/18)

#### 2017 - PHILADELPHIA EAGLES (16/10, 3/3)

- Enjoyed a breakout season, producing career highs in receptions (62), receiving yards (768) and receiving TDs (8)
- Tied for 8th in the NFL in receiving TDs (8), behind DeAndre Hopkins (13), Davante Adams (10), Jimmy Graham (10), Antonio Brown (9), Alshon Jeffery (9), Marvin Jones Jr. (9) and Jarvis Landry (9)
- Led Philadelphia with nine 20+ yard receptions, including two 50+ yard receiving TDs, which are the most by an Eagle in a single season since Jeremy Maclin in 2014 (3)
- Ranked 1st in the NFL in third-down yards per reception (17.5) (min. 20 receptions)

	2018	GAI	NE-BA	-GAN	NE SI	TATIS	TICS	S (PH	<b>I</b> )	
					RE	SN	APS			
Date	Орр		GP/S	Rec	Yds	Avg	Lg	TD	No	Pct
Sep 6	Atl	W	1/1	8	33	4.1	10	0	68	94%
Sep 16	at TB	L	1/1	8	88	11.0	50	1	72	91%
Sep 23	Ind	W	1/1	4	24	6.0	10	0	80	98%
Sep 30	at Ten	L	1/1	5	22	4.4	10	0	72	92%
Oct 7	Min	L	1/1	4	45	11.3	20	0	52	88%
Oct 11	at NYG									
Oct 21	Car									
Oct 28	at Jax									
Nov 11	Dal									
Nov 18	at NO									
Nov 25	NYG									
Dec 3	Was									
Dec 9	at Dal									
Dec 16	at LAR									
Dec 23	Hou									
Dec 30	at Was									
								-		

212 7.3

50

1

344 93%

5/5

29

Totals



					RE	CEIVIN	IG		SN	APS
Date	Орр		GP/S	Rec	Yds	Avg	Lg	TD	No	Pct
Sep 10	at Was	W	1/0	6	86	14.3	58t	1	42	62%
Sep 17	at KC	L	1/0	1	9	9.0	9	1	55	76%
Sep 24	NYG	W	1/0	2	20	10.0	11	0	45	59%
Oct 1	at LAC	W	1/1	3	58	19.3	36	0	61	77%
Oct 8	Ari	W	1/1	4	93	23.3	72t	1	47	70%
Oct 12	at Car	W	1/1	4	55	13.8	24t	1	48	77%
Oct 23	Was	W	1/1	4	45	11.3	14	1	47	72%
Oct 29	SF	W	1/1	3	26	8.7	17	0	36	51%
Nov 5	Den	W	1/0	2	36	18.0	35	0	40	58%
Nov 19	at Dal	W	1/0	1	-2	-2.0	-2	0	47	73%
Nov 26	Chi	W	1/1	3	32	10.7	15t	1	65	83%
Dec 3	at Sea	L	1/1	7	141	20.1	51	1	66	88%
Dec 10	at LAR	W	1/1	8	64	8.0	18	0	77	85%
Dec 17	at NYG	W	1/1	7	59	8.4	16	1	49	72%
Dec 25	Oak	W	1/1	4	35	8.8	12	0	58	85%
Dec 31	Dal	L	1/0	3	11	3.7	7	0	30	51%
Totals			16/10	62	768	12.4	72t	8	813	72%
				PLAY	OFFS	;				
Jan 13	Atl	W	1/1	3	24	8.0	10	0	51	76%
Jan 21	Min	W	1/1	3	59	19.7	42	0	46	71%
Feb 4	at NE	W	1/1	9	84	9.3	24	0	57	76%
Totals			3/3	15	167	11.1	42	0	154	74%

#### **CAREER HIGHLIGHTS (Continued)**

- Posted a career-high 9 receptions for 84 yards in Super Bowl LII at NE (2/4/18). Tied for the 2nd-most receptions in Eagles playoff history, trailing only Brent Celek's 10 catches on 1/18/09 at Arizona
- Helped set up an Eagles TD drive (1-yard rushing TD by LeGarrette Blount) with a 21-yard gain on an end-around in the 15-10 win vs. Atl. (1/13/18) in the Divisional Round. Marked the longest rush ever by an Eagles WR in the playoffs and the longest overall by an Eagles WR since DeSean Jackson on 10/17/10 vs. Atlanta (31 yards)
- Paced the Eagles with 7 receptions for a career-high 141 receiving yards and 1 TD at Sea. (12/3/17). Became the first Eagle to produce 140+ receiving yards and 1+ TD in a single game since Jordan Matthews on 12/20/15 vs. Ari. (159-1)
- Recorded 2 TDs in the 31-3 win vs. Chi. (11/26/17). Caught a 15-yard TD in the second quarter and also registered his first career fumble recovery TD in the fourth quarter
- Posted 4 receptions for 45 yards and 1 TD in the 34-24 win vs. Was. (10/23/17). Marked his 3rd consecutive game with a receiving TD, the longest streak of his career
- Caught a 24-yard TD in the fourth quarter and finished with 55 yards on 4 receptions in the 28-23 win at Car. (10/12/17)

#### **HIGH SCHOOL STANDOUT**

Agholor attended Berkeley Prep (Tampa, FL), where he earned All-America honors as a senior running back, wide receiver, cornerback and safety. In his career, Agholor notched 4,732 rushing yards, 921 receiving yards, 12 INTs and 8 kickoff return TDs.

As a senior, Agholor totaled 212 carries for 1,983 yards and 28 TDs and 10 receptions for 117 yards and 2 TDs. He also racked up 35 tackles and 3 INTs on defense.

As a junior, Agholor had 1,440 yards on offense, 3 INTs on defense and 323 return yards.

As a sophomore, Agholor ran for 970 yards with 15 TDs and had 14 receptions for 239 yards with 3 TDs, while totaling 31 tackles and 4 INTs on defense.

Agholor also played basketball at Berkeley, where he averaged 12.8 points, 4.8 rebounds, 4.3 assists and 2.3 steals as a senior.

#### BIRDSEED

Agholor, who majored in communication at USC, was born in Nigeria and moved to the United States when he was 5 years old. Agholor is the son of Felix and Caroline and has four siblings. His father played highlevel soccer in Nigeria.





# WR KAMAR AIKEN 81

#### 6-2 216 🕷 <u>6th Year</u> DOB: May 30, 1989 (Age 29)

Hollywood, Florida

**Chaminade-Maddona High School** 

**Central Florida** UDFA ('11) by Buffalo **Acquired: FA-Ind-18** 

**RECEIVING TDS BALTIMORE RAVENS (2015)** 

5

4

3

Kamar Aiken

Kyle Juszczyk

Crockett Gillmore Steve Smith Sr.





Kamar Aiken rejoined the Eagles in Week 2 of 2018 after originally signing with the team during training camp. Aiken entered the NFL as an undrafted free agent with Buffalo in 2011 and has since played in 66 career regularseason games (27 starts). In 2015, he led the Ravens with career highs in receptions (75), receiving yards (944) and receiving TDs (5).

#### **MOST RECEPTIONS**

**BALTIMORE RAVENS IN 2015** 

Kamar Aiken	75	
Steve Smith Sr.	46	
Javorius Allen	45	
Kyle Juszczyk	41	
Crockett Gillmore	33	

#### **MOST RECEIVING YARDS BALTIMORE RAVENS IN 2015**

Kamar Aiken	944	
Steve Smith Sr.	670	
Crockett Gillmore	412	
Jeremy Butler	363	
Javorius Allen	353	

#### BIRDSEED

FABLES

#### @Kamar Aiken88

Aiken prepped at Chaminade-Madonna (FL) High School, where he earned all-state honors as a senior.

Aiken, who majored in criminal justice at UCF, participated in a shadowing program with the FBI and Secret Service during the summer of 2014. Aiken is certified in scuba diving and would someday like to dive in Aruba.

#### **CAREER HIGHLIGHTS**

With the Ravens in 2015, recorded career and team highs in receptions (75), receiving yards (944) and receiving TDs (5)



# WR KAMAR AIKEN 81

		CARE	ER S	TATIS	STICS	5			
				RE	OFF SNAPS				
Year	Team	GP/S	Rec	Yds	Avg	Lg	TD	No	Pct
2011	Buffalo	2/0	0	0			0	N/A	N/A
2012	New England	1/0	0	0			0	3	1%
2014	Baltimore	16/0	24	267	11.1	24	3	273	25%
2015	Baltimore	16/14	75	944	12.6	48t	5	937	83%
2016	Baltimore	16/6	29	328	11.3	29	1	595	52%
2017	Indianapolis	15/7	15	133	8.9	21	0	588	57%
2018	Philadelphia	4/1	6	53	8.8	18	0	117	32%
Totals	5	70/28	149	1725	11.6	48t	9		
			PLAY	<b>OFFS</b>	3				
2012	New England	0/0	0	0			0	0	0%
2014	Baltimore	2/0	2	23	11.5	19t	1	55	41%
Totals	5	2/0	2	23	11.5	19t	1		
	A	DDITI	ONAL	. STAT	FISTI	CS			
Fumb	les/Lost: 1/1 -	2015 (1/	(1) <b>F</b> u	mble I	Recove	eries:	2 - 20	)16 (2)	
Speci	al Teams Tackl	<b>es:</b> 7 - 2	2016 (2	?); 2014	(4); 20	011 (1,	1		
Speci	al Teams TDs:	Returne	d a blo	ocked p	ount vs	. Jax.	(12/1	4/14)	

	CAREER	HIGHS
Receptions	8	2x, last: 12/27/15 vs. Pit.
<b>Receiving Yards</b>	128	12/20/15 vs. KC
Receiving Long	48	2x, last: 12/20/15 vs. KC ( <i>48t</i> )
Receiving TDs	1	9x, last: 12/18/16 vs. Phi.

	2018	GAN	ЛЕ-ВҮ	-GAN	AE SI	ATIS	TICS	(PH	)	
	SN	APS								
Date	Орр		GP/S	Rec	Yds	Avg	Lg	TD	No	Pct
Sep 16	at TB	L	1/1	5	39	7.8	18	0	62	78%
Sep 23	Ind W		1/0	0	0	0.0	0	0	45	55%
Sep 30	at Ten	L	1/0	1	14	14.0	14	0	9	12%
Oct 7	Min	L	1/0	0	0			0	1	2%
Oct 11	at NYG									
Oct 21	Car									
Oct 28	at Jax									
Nov 11	Dal									
Nov 18	at NO									
Nov 25	NYG									
Dec 3	Was									
Dec 9	at Dal									
Dec 16	at LAR									
Dec 23	Hou									
Dec 30	at Was									
Totals			4/1	6	53	8.8	18	0	117	32%

#### 2017 GAME-BY-GAME STATISTICS (IND)

	2017	C. I.I.I.		C. III			1100			
					RE	CEIVIN	IG		SN	APS
Date	Орр		GP/S	Rec	Yds	Avg	Lg	TD	No	Pct
Sep 10	at LAR	L	1/0	1	3	3.0	3	0	26	52%
Sep 17	Ari	L	1/1	3	31	10.3	14	0	63	89%
Sep 24	Cle	W	1/1	1	9	9.0	9	0	5	8%
Oct 1	at Sea	L	1/0	1	4	4.0	4	0	51	85%
Oct 8	SF	W	1/1	2	22	11.0	13	0	67	88%
Oct 16	at Ten	L	1/1	2	21	10.5	14	0	51	88%
Oct 22	Jax	L	1/1	2	8	4.0	7	0	43	64%
Oct 29	at Cin	L	1/1	2	33	16.5	21	0	47	64%
Nov 5	at Hou	W	1/1	0	0			0	49	74%
Nov 12	Pit	L	0/0			IN	IACTIV	/Ε		
Nov 26	Ten	L	1/0	0	0			0	7	11%
Dec 3	at Jax	L	1/0	0	0			0	21	30%
Dec 10	at Buf	L	1/0	0	0			0	42	59%
Dec 14	Den	L	1/0	0	0			0	34	63%
Dec 23	at Bal	L	1/0	0	0			0	50	81%
Dec 31	Hou	W	1/0	1	2	2.0	2	0	32	50%
Totals			15/7	15	133	8.9	21	0	588	57%

#### **CAREER HIGHLIGHTS** (Continued)

#### 2017 - INDIANAPOLIS COLTS (15/7)

 Finished the regular season with 15 catches for 133 yards (8.9 avg.)

#### 2016 - BALTIMORE RAVENS (16/6)

 Totaled 29 receptions for 328 yards (11.3 avg.) and 1 TD. Also had 2 special teams tackles

#### 2015 - BALTIMORE RAVENS (16/14)

- Posted career and team highs in receptions (75), receiving yards (944) and receiving TDs (5) for the league's No.
   8-ranked passing attack (266.9 ypg)
- Finished with 5+ receptions in 9 straight games, which was the longest such streak in Ravens history and the NFL's 3rdlongest streak to close out the 2015 season
- Posted career highs with 8 receptions for 128 yards (16.0 avg.) in his first career 100+ yard game vs. KC (12/20/15)

#### 2014 - BALTIMORE RAVENS (16/0, 2/0)

- Registered 24 catches for 267 yards (11.1 avg.) and 3 TDs and posted 4 special teams tackles in the first full season of his NFL career
- Notched the first 4 receptions of his career for 30 yards (7.5 avg.) in his Ravens debut vs. Cin. (9/7/14)
- Logged the first TD of his career at TB (10/12/14)
- Returned a blocked punt by S Darian Stewart 11 yards for a TD vs. Jax. (12/14/14) and added 2 special teams stops

# RB JAY AJAYI 26

#### **6-0 | 223** @ <u>4th Year</u> DOB: June 15, 1993 (Age 25)

Frisco, Texas



 $\Delta$ 



Boise State D5b-15 (149th overall) by Miami Acquired: T-Mia-17

#### **THREE STEP DROP**

Nickname: Jay Train

**Bucket list: Travel to Greece** 

If he could play another sport, what position/team: Forward for Arsenal F.C.

First job: Chick-fil-A

Desired talent: "I would love to be able to cut and sew."

Moment left star struck: "I was in Miami at a Drake concert and when I was backstage Rihanna walked past me."

Favorite quote: "Humble but hungry."

Favorite movies: Kill Bill series

Favorite TV show: Stranger Things

Favorite meal: "My mom's spaghetti and African food."

Jay Ajayi (pronounced uh-JYE-ee) was acquired by Philadelphia in a trade with Miami in Week 9 of 2017 and went on to lead the Eagles with 184 rushing yards during the team's Super Bowl LII-winning postesason run. Since 2016, Ajayi ranks 7th in the NFL in rushing yards (2,329).

#### **MOST RUSHING YARDS** NFL PLAYERS SINCE 2016

Ezekiel Elliott	3,094
Jordan Howard	2,638
Todd Gurley	2,605
LeSean McCoy	2,575
Le'Veon Bell	2,559
Melvin Gordon	2,436
Jay Ajayi	2,329
Carlos Hyde	2,274

#### MOST RUSHING YARDS PER GAME

**NFL PLAYERS SINCE 2016** 

<i>y</i>	Ezekiel Elliott	103.1	
	Le'Veon Bell	94.8	
	Jordan Howard	75.4	
	LeSean McCoy	73.6	
	Todd Gurley	72.4	
	Melvin Gordon	71.6	
	Jay Ajayi	70.6	
	(min. 400 attempts)		

#### **CAREER HIGHLIGHTS**

- Led the Super Bowl LII-winning Eagles with 184 rushing yards during the 2017 postseason
- In 2017, became the first player in NFL history to produce 400+ rushing yards with two different teams in the same season, doing so with Miami (465) and Philadelphia (408)

# RB JAY AJAYI 26

						CAR	EER ST/	ATISTIC	S						
					RUSHING	;			F	RECEIVIN	G			OFF S	SNAPS
Year	Team	GP/S	Att	Yds	Avg	Lg	TD	Rec	Yds	Avg	Lg	TD	TYS	No	Pct
2015	Miami	9/0	49	187	3.8	24	1	7	90	12.9	20	0	277	158	15%
2016	Miami	15/12	260	1272	4.9	62t	8	27	151	5.6	15	0	1423	581	61%
2017	Miami	7/7	138	465	3.4	21	0	14	67	4.8	15	0	532	320	71%
	Philadelphia	7/1	70	408	5.8	71	1	10	91	9.1	32	1	499	189	17%
	Totals	14/8	208	873	4.2	71	1	24	158	6.6	32	1	1031		
2018	Philadelphia	4/3	45	184	4.1	20	3	5	20	4.0	12	0	204	121	33%
Total	5	42/23	562	2516	4.5	71	13	63	419	6.7	32	1	2935		
		·					PLAYO	FFS	·			·			
2016	Miami	1/1	16	33	2.1	8	0	3	12	4.0	5	0	45	43	66%
2017	Philadelphia	3/2	42	184	4.4	26	0	6	70	11.7	32	0	254	84	41%
Total	5	4/3	58	217	3.7	26	0	9	82	9.1	32	0	299		
						ADDITI	IONAL S	STATIST	ICS		-				
Fumb	les/Lost: 8/4 -	2018 (1/1)	; 2017 (3,	/2); 2016 (	4/1) <b>Pos</b>	tseason	Fumbles,	/Lost: 1/1	- 2017 (1	/1) <b>Kick</b>	off Retur	ns: 1 for 2	20 yards o	n 12/14/1	5 vs. NY
2-Pt.	Conversions: 2	- 12/6/15	vs. Bal.,	9/6/18 vs	. Atl. Mis	cellaneo	us Tackl	es: 2 - <i>20</i>	16 (2) M	liscellane	ous Fum	ble Reco	veries: 2	- 2016 (2	<u>?]</u>



	CAREER	HIGHS
Rush Attempts	32	12/24/16 at Buf.
Rushing Yards	214	10/23/16 vs. Buf.
Rushing Long	71	11/19/17 at Dal.
Rushing TDs	2	2x, last: 9/6/18 vs. Atl.
Receptions	6	12/4/16 at Bal.
Receiving Yards	52	11/29/15 at NYJ
Receiving Long	32	2x, last: 1/13/18 vs. Atl. (Div.)
Receiving TDs	1	12/25/17 vs. Oak.
Scrimmage Yards	216	10/23/16 vs. Buf.
Offensive TDs	2	2x, last: 9/6/18 vs. Atl.

#### **CAREER HIGHLIGHTS** (Continued)

- Earned his first career **Pro Bowl** nod following the 2016 season with Miami after recording career highs in rush attempts (260), rushing yards (1,272), rushing average (4.89) and rushing TDs (8)
- In 2016, became just the fourth player in NFL history to register 3 games with 200+ rushing yards in the same season, joining **Tiki Barber** in 2005 (3), **Earl Campbell** in 1980 (4) and **O.J. Simpson** in 1973 (3)

#### 2018 - PHILADELPHIA EAGLES (4/3)

- Scored his team-leading third rushing TD at TB (9/16/18)
- Registered the second multi-TD game of his career when he rushed for 2 second-half TDs in the season-opening win vs. Atl. (9/6/18). Scored the game-winning TD with just over two minutes remaining in regulation and converted the 2-point conversion to give the Eagles an 18-12 victory. Became the third player in Eagles history to rush for multiple TDs in a season opener, joining Wilbert Montgomery on 9/12/82 vs. Was. (2) and Tom Woodeshick on 9/17/67 vs. Was. (2)

#### **BIRDSEED**

Ajayi was born in London, England, to his father, Ibi, and mother, Kemi, who are both natives of Nigeria. Ajayi was raised in Texas and prepped at Liberty (Frisco, TX) High School, where he earned two letters in football and one in track and field.

As a senior, Ajayi was named second-team all-state and was voted as a Parade All-American after recording 225 carries for 2,240 yards (10.0 avg.) and 35 TDs. As a junior, Ajayi tallied 209 carries for 1,627 yards (7.8 avg.) and 20 TDs.

In track and field, Ajayi was a member of the 4x400m, 4x200m and 4x100m district championship track teams.

Ajayi was a member of the National Society of High School Scholars. Ajayi has served as a NFL UK Ambassador, making appearances on BBC Sports and Sky Sports.

#### ØJayTrain23

# RB JAY AJAYI 26

					2018 (	GAME-B	BY-GAM	IE STAT	ISTICS	(PHILA	DELPH	IA)				
						RUSHING	;			F	RECEIVIN	G			SN	APS
Date	Орр		GP/S	Att	Yds	Avg	Lg	TD	Rec	Yds	Avg	Lg	TD	TYS	No	Pct
Sep 6	Atl	W	1/0	15	62	4.1	11t	2	0	0			0	62	29	40%
Sep 16	at TB	L	1/1	7	23	3.3	20	1	1	4	4.0	4	0	27	22	28%
Sep 23	Ind	W	0/0						INA	CTIVE (B	ACK)			ļ.		
Sep 30	at Ten	L	1/1	15	70	4.7	15	0	3	11	3.7	12	0	81	41	53%
Oct 7	Min	L	1/1	8	29	3.6	9	0	1	5	5.0	5	0	34	29	49%
Oct 11	at NYG															
Oct 21	Car															
Oct 28	at Jax															
Nov 11	Dal															
Nov 18	at NO															
Nov 25	NYG															
Dec 3	Was															
Dec 9	at Dal															
Dec 16	at LAR															
Dec 23	Hou															
Dec 30	at Was															
Totals			4/3	45	184	4.1	20	3	5	20	4.0	12	0	204	121	33%



	100+ YARD RUSHING GAM	NES (6	)	
Date	Opponent	Yds	Att	TDs
10/23/16	vs. Buffalo (W, 28-25)	214	28	1
12/24/16	at Buffalo (W, 34-31)	206	32	1
10/16/16	vs. Pittsburgh (W, 30-15)	204	25	2
10/15/17	at Atlanta (W, 20-17)	130	26	0
9/17/17	at L.A. Chargers (W, 19-17)	122	28	0
11/6/16	vs. N.Y. Jets (W, 27-23)	111	24	1

	MULTI-TOUCHDOWN GAMES (1)											
Date Opponent Tot Rush Re												
9/6/18	vs. Atlanta (W, 18-12)	2	2	0								
10/16/16	vs. Pittsburgh (W, 30-15)	2	2	0								

#### **CAREER HIGHLIGHTS (Continued)**

#### 2017 - MIAMI DOLPHINS & PHILADELPHIA EAGLES (14/8, 3/2)

- Led the Super Bowl LII-winning Eagles with 184 rushing yards during the teams' postseason run
- Led the Eagles with 99 scrimmage yards in the 38-7 victory vs. Min. (1/21/18) in the NFC Championship
- Registered a team-high 98 scrimmage yards (54 rushing, 44 receiving) in the 15-10 Divisional Round win vs. Atl. (1/13/18). Recorded a career-high-tying 32-yard reception in the fourth quarter
- Between Miami (465) and Philadelphia (408), became the first player in NFL history to produce 400+ rushing yards with two different teams in the same regular season
- Led the Eagles with 91 rushing yards on 7 attempts (13.0 avg.) in the 37-9 win at Dal. (11/19/17), including a career-long 71-yard run in the third quarter
- Posted a 46-yard rushing TD vs. Den. (11/5/17)
- Started each of his 7 games with the Dolphins and rushed 138 times for 465 yards, including a 130-yard game at Atl. (10/15/17) and 122-yard game at LAC (9/17/17)

#### 2016 - MIAMI DOLPHINS (15/12, 1/1)

- Earned his first career **Pro Bowl** nod after recording career highs in rush attempts (260), rushing yards (1,272), rushing average (4.89) and rushing TDs (8)
- Became just the fourth player in NFL history to register 3 games with 200+ rushing yards in the same season, joining Tiki Barber in 2005 (3), Earl Campbell in 1980 (4) and O.J. Simpson in 1973 (3)

# LB D.J. ALEXANDER 57

#### **6-2 | 233** @ <u>4th Year</u> DOB: Sept. 30, 1991 (Age 27)

Palm Desert, California

Palm Desert High School



27

Oregon State D5-15 (172nd overall) by Kansas City Acquired: W-Sea-18

#### **BIRDSEED**

Alexander played both linebacker and wide receiver at Palm Desert (CA) High School, where he was named Co-Desert Valley League MVP as a senior after making 118 tackles, including 12 TFL, and 7.0 sacks. Alexander was also a standout in track, breaking the school record in the 100 and 200 meter events.

Alexander majored in human development and family science at Oregon State.



Alexander was named to the Pro Bowl as a special teams player after leading the Chiefs with 12 special teams tackles in 2016. Originally selected by Kansas City in the 5th round (172nd overall) of the 2015 NFL Draft, D.J. Alexander was claimed off waivers by the Eagles from Seattle prior to the start of the 2018 campaign. Alexander, who was named to the 2017 Pro Bowl as a special teams player, has totaled 33 special teams tackles in 49 career NFL games.

# SPECIAL TEAMS TACKLES

**KANSAS CITY CHIEFS IN 2016** 

GEAHAWKS

	D.J. Alexander	12	
	Anthony Sherman	9	
	Daniel Sorenson	9	
	J. O'Shaughnessy	7	
	Several players tied	6	
1	KANSAS CITY CHIEFS	IN 2015	
	D.J. Alexander	11	
	D.J. Alexander Frank Zombo	11 8	
	Frank Zombo	8	
	Frank Zombo Jamell Fleming	8 7	

#### **CAREER HIGHLIGHTS**

- Earned his first-career **Pro Bowl** nod as a special teams player following the 2016 season after leading Kansas City with 12 special teams tackles
- Has accumulated 33 special teams tackles and 9 tackles (8 solo) on defense during his career

#### 2017 - SEATTLE SEAHAWKS (12/0)

 Recorded 8 special teams tackles along with 2 solo tackles on defense

#### 2016 - KANSAS CITY CHIEFS (16/1, 1/0)

 Named to his first-career **Pro Bowl** as a special teams player after leading the Chiefs with 12 special teams tackles. Also posted 5 solo tackles on defense

#### 2015 - KANSAS CITY CHIEFS (16/0, 2/0)

 Led the Chiefs with 11 special teams tackles in the regular season. Added 2 tackles (1 solo) on defense

# LB D.J. ALEXANDER 57

							CAREE	R ST/	TIST	CS								
	TACKLES         PASS DEFENSE         FUMBLES         DEF SNAPS																	
Year	Team	GP/S	Total	Solo	Asst	TFL	Sacks	Int	Yds	Lg	TD	PD	QPH	FF	FR	Yds	No	Pct
2015	Kansas City	16/0	2	1	1	0	0.0	0	0		0	0	0	0	0	0	9	1%
2016	Kansas City	16/1	5	5	0	1	0.0	0	0		0	0	0	1	0	0	48	4%
2017	Seattle	12/0	2	2	0	1	0.0	0	0		0	0	0	0	0	0	20	2%
2018	Philadelphia	5/0	0	0	0	0	0.0	0	0		0	0	0	0	0	0	0	0%
Total	5	49/1	9	8	1	2	0.0	0	0		0	0	0	1	0	0		
		·			·		P	LAYO	FFS									·
2015	Kansas City	2/0	0	0	0	0	0.0	0	0		0	0	0	0	0	0	1	1%
2016	Kansas City	1/0	0	0	0	0	0.0	0	0		0	0	0	0	0	0	0	0%
Total	5	3/0	0	0	0	0	0.0	0	0		0	0	0	0	0	0		
	ADDITIONAL STATISTICS																	

Special Teams Tackles: 33 - 2018 (2); 2017 (8); 2016 (12); 2015 (11) Postseason Special Teams Tackles: 1 - 2015 (1)

CAREER HIGHS							
Tackles	4	12/18/16 vs. Ten.					
Sacks							
INTs							
PDs							
FFs	1	11/6/16 vs. Jax.					
FRs							

	201	86	AME	-BY-	GAN	IE S1	[ATI	STI	CS	(PH	)	
Date	Opp		GP/S	Tot	Solo	Sk	Int	PD	FF	FR	Snaps	Pct
Sep 6	Atl	W	1/0	0	0	0.0	0	0	0	0	0	0%
Sep 16	at TB	L	1/0	0	0	0.0	0	0	0	0	0	0%
Sep 23	Ind	W	1/0	0	0	0.0	0	0	0	0	0	0%
Sep 30	at Ten	L	1/0	0	0	0.0	0	0	0	0	0	0%
Oct 7	Min	L	1/0	0	0	0.0	0	0	0	0	0	0%
Oct 11	at NYG											
Oct 21	Car											
Oct 28	at Jax											
Nov 11	Dal											
Nov 18	at NO											
Nov 25	NYG											
Dec 3	Was											
Dec 9	at Dal											
Dec 16	at LAR											
Dec 23	Hou											
Dec 30	at Was											
Totals			5/0	0	0	0.0	0	0	0	0	0	

#### **COLLEGE HIGHLIGHTS**

 Played in 44 career games (32 starts) at Oregon State, recording 209 tackles (120 solo), including 8.5 sacks and 23 TFL, 4 PDs, 2 FFs and 1 INT

#### **TRANSACTIONS**

2016	Drafted by KC in 5th round (172nd overall)
	Signed 4-year contract
7/28/17	Acquired by SEA from KC in exchange for LB
	Kevin Pierre-Louis
9/1/18	Waived by SEA
9/2/18	Acquired by PHI off waivers from SEA



# DE DEREK BARNETT 96

# **6-3 259 2nd Year DOB**: June 25, 1996 (Age 22)

Brentwood, Tennessee

#### Brentwood Academy



 $\widehat{\Delta}$ 

**Tennessee** D1-17 (14th overall) by Philadelphia

#### **TACKLES FOR LOSS**

**EAGLES PLAYERS IN 2017** 

16	Brandon Graham
13	Vinny Curry
11	Malcolm Jenkins
9	Derek Barnett
9	Tim Jernigan

#### **THREE STEP DROP**

First job: Worked on a farm cutting grass and weeding

**Bucket list: Travel to Africa** 

- Prized possession: His old college and high school jerseys
- **Desired talent: Ability to sing**
- If he could play another sport: Baseball
- Best player he ever lined up against: Jason Peters in practice
- Player he models his game after: Eagles DE Michael Bennett

Favorite movie: Boyz n the Hood

Favorite meal: Crab legs



FAGLES

Originally selected by the Eagles with the 14th-overall pick in the 2017 NFL Draft, Derek Barnett was named to the PFWA All-Rookie Team after finishing his debut season with 5.0 sacks, the most by an Eagles rookie since Fletcher Cox (5.5) in 2012. Barnett played at the University of Tennessee, where he produced a school-record 33.0 career sacks.

#### MOST SACKS EAGLES PLAYERS IN 2017

Brandon Graham	9.5	
Fletcher Cox	5.5	
Derek Barnett	5.0	
Chris Long	5.0	
Vinny Curry	3.0	

EAGLES ROOKIE HISTORY (SINCE 1982)

Corey Simon (2000)	9.5
Derrick Burgess (2001)	6.0
Fletcher Cox (2012)	5.5
Mike Mamula (1995)	5.5
Derek Barnett (2017)	5.0
Trent Cole (2005)	5.0

At the University of Tennessee, Barnett set a school-record with 33.0 career sacks, breaking the previous mark of 32.0 set by Pro Football Hall of Famer and Eagles legend Reggie White (1980-83).

#### **CAREER HIGHLIGHTS**

- Named to the PFWA All-Rookie Team in 2017 after producing the most sacks (5.0) by an Eagles rookie since Fletcher Cox (5.5) during the 2012 season
- Delivered on the most important defensive play of Super Bowl LII when he recovered the fumble on Brandon Graham's fourthquarter strip-sack of Patriots QB Tom Brady. The takeaway set up a 46-yard FG by Jake Elliott that gave the Eagles a 41-33 lead with 1:05 remaining

# DE DEREK BARNETT 96



#### **MOTHER'S INSPIRATION**

Barnett considers his mother, Christine, his best friend and inspiration. Christine, who works in a UPS warehouse and at times has held three jobs to support her three children, instilled a humble attitude in Barnett at an early age.

"She always told me, 'Stay humble and put your head down and just work.' I think I get that attitude from her. Even though she worked a lot, she was still always there and made sure I had everything I needed."

Barnett noted in his pre-draft *Players' Tribune* article that his mother deserves to be taken care of for all of her hard work, but she admirably prefers to live her life as usual.

"She's already told me that she's going to keep her same job at the UPS warehouse — on her feet, sweating, sorting packages on a tight deadline — even after I make it to the league."



#### **NFL DRAFT COVER LETTER**

Prior to the 2017 NFL Draft, Barnett penned a letter in *The Players' Tribune* to the league's general managers.

"I just thought it was a great way to express my feelings, and my mom thought it would be a good idea to get that letter out as well."

Barnett expressed his admiration for Reggie White, whose career sacks record he broke at the University of Tennessee, but assured readers that his work was not done yet.

"Right now, you might know me as the kid who broke Reggie White's sack record at Tennessee, but that's not the only thing I'm going to be remembered for by the time I leave this game. I promise you that."



#### **REGGIE WHITE'S RECORD**

As a junior at the University of Tennessee in 2016, Barnett set a new school record with 33.0 career sacks, surpassing the previous record of 32.0 set by Pro Football Hall of Famer and Eagles legend Reggie White (1980-83). After breaking the record, Barnett received a phone call from Sara White.

"She was just congratulating me on everything I've accomplished. Even though I broke the record, I told her Reggie is still Reggie. I don't think I'm better than Reggie. It meant a lot."

Barnett admires the games of several other NFL players, past and present. "I like watching [Eagles DE] Michael Bennett play. I like his demeanor. He uses his hands very well. When I was younger, [Pro Football Hall of Famer and former Giants DE] Michael Strahan was one of the best to do it. I look up to a lot of those guys."

#### **MAKING AN IMPRESSION**

Prior to the 2017 NFL Combine, Barnett caught the flu and his numbers were not as good as he originally anticipated. However, that did not keep him from making an impression on NFL teams, especially the Eagles.

"I caught the flu a few days before we ran, and I knew I probably wasn't going to test my best. But I knew it was an important job interview and I knew I had to go out there and grind it out. I told myself to just go out there and do my best and control what I can control, and I did so."

#### BIRDSEED

Barnett lettered at Brentwood Academy (Brentwood, TN), where he earned all-state honors as a defensive end. As a senior, Barnett recorded 60 tackles, 18 TFL, 5.5 sacks and 1 FF and helped lead his team to a state semifinal berth.

Barnett began playing football at an early age as both a guard and defensive end. He developed an immediate love for the game.

"The first time I picked it up, I started playing football in fifth grade, and I always used to play backyard football when I was younger. When I picked it up the first day of practice I had a blast, and I knew I was going to go a long way with it." Barnett majored in communication studies at Tennessee.





# DE DEREK BARNETT 96

CAREER STATISTICS																		
TACKLES PASS DEFENSE FUMBLES DEF SNAPS																		
Year	Team	GP/S	Total	Solo	Asst	TFL	Sacks	Int	Yds	Lg	TD	PD	QPH	FF	FR	Yds	No	Pct
2017	Philadelphia	15/0	25	18	7	9	5.0	0	0		0	0	32	1	2	0	424	41%
2018	Philadelphia	4/4	15	9	6	3	2.5	0	0		0	0	8	0	0	0	167	52%
Total	5	19/4	40	27	13	12	7.5	0	0		0	0	40	1	2	0		
							P	LAYO	FFS		·							
2017	Philadelphia	3/0	3	3	0	1	1.0	0	0		0	0	8	1	1	-3	83	40%
Total	5	3/0	3	3	0	1	1.0	0	0		0	0	8	1	1	-3		
	ADDITIONAL STATISTICS																	

Fumble Recovery TD: 12/25/17 vs. Oak. Blocked FG: 10/29/17 vs. SF Blocked PAT: 12/17/17 at NYG Blocked FG Recovery: 10/29/17 vs. SF

CAREER HIGHS								
Tackles	5	2x, last: 9/23/18 vs. Ind.						
Sacks	2.0	2x, last: 11/19/17 at Dal.						
INTs								
PDs								
FFs	1	2x, last: 1/21/18 vs. Min. (Conf.)						
FRs	1	3x, last: 2/4/18 at NE (SB)						

#### **CAREER HIGHLIGHTS** (Continued)

#### 2018 - PHILADELPHIA EAGLES (4/4)

- Sacked Titans QB Marcus Mariota for a 7-yard loss in the second quarter at Ten. (9/30/18). Has recorded 1.0+ sacks in back-to-back games for the first time in his career
- Produced his third-career multi-sack game after totaling 1.5 sacks against Colts QB Andrew Luck vs. Ind. (9/23/18). Also registered a career-high-tying 5 tackles (3 solo)
- Posted a career-high 5 tackles (3 solo) at TB (9/16/18)

#### 2017 - PHILADELPHIA EAGLES (15/0, 3/0)

- Named to the PFWA All-Rookie Team after producing the most sacks (5.0) by an Eagles rookie since Fletcher Cox (5.5) during the 2012 season
- Delivered on the most important defensive play of Super Bowl LII when he recovered the fumble on Brandon Graham's fourth-quarter strip-sack of Patriots QB Tom Brady. The takeaway set up a 46-yard FG by Jake Elliott that gave the Eagles a 41-33 lead with 1:05 remaining
- Strip-sacked QB Case Keenum (recovered by Chris Long) to halt a Vikings red zone drive in the NFC Championship win vs. Min. (1/21/18). Became the first Eagles rookie to record a strip-sack in a playoff game since Derrick Burgess on 1/27/02 at St. Louis (Kurt Warner). The takeaway set up a 76-yard TD drive that gave the Eagles a 21-7 advantage
- Capped off the Eagles' 19-10 victory vs. Oak. (12/25/17) with a 23-yard fumble recovery TD as time expired. Became the first Eagles rookie to register a fumble recovery TD since Brian Rolle on 11/7/11 vs. Chicago (22-yard TD)

	201	86	AME	-BY-	GAN	IE ST	<b>FAT</b>	ISTI	CS	(PH	)	
Date	Opp		GP/S	Tot	Solo	Sk	Int	PD	FF	FR	Snaps	Pct
Sep 6	Atl	W	1/1	2	1	0.0	0	0	0	0	40	57%
Sep 16	at TB	L	1/1	5	3	0.0	0	0	0	0	35	60%
Sep 23	Ind	W	1/1	5	3	1.5	0	0	0	0	38	64%
Sep 30	at Ten	L	1/1	3	2	1.0	0	0	0	0	54	76%
Oct 7	Min	L	0/0			INA	CTIV	E (SF	IOUL	DER	2]	
Oct 11	at NYG											
Oct 21	Car											
Oct 28	at Jax											
Nov 11	Dal											
Nov 18	at NO											
Nov 25	NYG											
Dec 3	Was											
Dec 9	at Dal											
Dec 16	at LAR											
Dec 23	Hou											
Dec 30	at Was											
Totals			4/4	15	9	2.5	0	0	0	0	167	52%



# DE MICHAEL BENNETT 77

#### **6-4 | 274** 📾 <u>10th Year</u> DOB: Nov. 13, 1985 (Age 32)

Alief, Texas Alief Taylor High School



Texas A&M UDFA ('09) by Seattle Acquired: T-Sea-18

#### BIRDSEED



Bennett was nominated for the **Walter Payton Man of the Year Award** in 2017.

Bennett's foundation works to fight obesity through OCEAN (fighting Obesity through Community, Education, Activity and Nutrition) sports camps.

Bennett pledged his endorsement money in 2017 to rebuild minority communities through STEAM (science, technology, engineering, arts, and mathematics) programs and initiatives that directly affect minority women.

Bennett has also partnered with multiple organizations to start gardening programs for youth in juvenile detention.

Bennett's brother, Martellus (TE), was selected by Dallas in the 2008 NFL Draft and has played in 144 career games. A three-time Pro Bowler and Super Bowl XLVIII champion with Seattle, Michael Bennett was acquired by the Eagles in a trade with the Seahawks during the 2018 offseason. In 2017, Bennett recorded 8.5 sacks and led Seattle's defense in tackles for loss (14) and QB hits (24).

### SACK LEADERS

SEATTLE SEAHAWKS (2017)

Frank Clark	9.0
Michael Bennett	8.5
Dion Jordan	4.0
Dwight Freeney	3.0
Marcus Smith	2.5

SEATTLE SEAHAWKS (2013-17)

Michael Bennett	39.0
Cliff Avril	34.5
Frank Clark	22.0
Bruce Irvin	14.0
Bobby Wagner	13.5

#### **UNDRAFTED NFL PLAYERS (SINCE 2009)**

Cameron Wake	93.0
James Harrison	56.0
Michael Bennett	55.0
Chris Clemons	52.0
Mario Addison	39.0

#### **CAREER HIGHLIGHTS**

- Earned three consecutive **Pro Bowl** nods following the 2015-17 seasons
- Played a key role on Seattle's Super Bowl XLVIII-winning defense in 2013. Led the team with 8.5 sacks and 14 TFL while adding 1.5 sacks, 2 FFs and 2 FRs in the postseason
- His 55.0 career sacks are the 3rd-most by an undrafted NFL player since he entered the league in 2009, trailing only Cameron Wake (93.0) and James Harrison (56.0)
- I Is one of 12 NFL players with 5.0+ sacks in every season dating back to 2012 (careerhigh 10.0 sacks with Seattle in 2015)
- Led Seattle with 39.0 sacks from 2013-17

# DE MICHAEL BENNETT 77

							CAREE	R ST/	TIST	CS								
				٦		5			F	PASS D	EFENS	E		F	UMBLE	S	DEF S	SNAPS
Year	Team	GP/S	Total	Solo	Asst	TFL	Sacks	Int	Yds	Lg	TD	PD	QPH	FF	FR	Yds	No	Pct
2009	Tampa Bay	7/0	5	4	1	4	1.0	0	0		0	0	0	0	0	0	N/A	N/A
2010	Tampa Bay	13/2	21	14	7	4	1.0	0	0		0	0	6	0	0	0	N/A	N/A
2011	Tampa Bay	14/10	47	32	15	9	4.0	0	0		0	0	13	1	2	0	N/A	N/A
2012	Tampa Bay	16/16	41	34	7	18	9.0	0	0		0	3	18	3	0	0	956	89%
2013	Seattle	16/3	31	17	14	9	8.5	0	0		0	0	25	1	1	22t	598	57%
2014	Seattle	16/16	39	27	12	14	7.0	0	0		0	0	19	1	0	0	829	85%
2015	Seattle	16/16	52	33	19	18	10.0	0	0		0	0	29	2	0	0	812	82%
2016	Seattle	11/11	34	23	11	14	5.0	0	0		0	0	20	0	0	0	565	52%
2017	Seattle	16/16	40	25	15	14	8.5	0	0		0	1	24	0	0	0	931	85%
2018	Philadelphia	5/1	6	4	2	2	1.0	0	0		0	1	13	0	0	0	189	59%
Total	S	130/91	316	213	103	106	55.0	0	0		0	5	167	8	3	22		
							P	LAYO	FFS									
2013	Seattle	3/1	11	6	5	1	1.5	0	0		0	0	1	2	2	17	138	69%
2014	Seattle	3/3	9	5	4	2	0.0	0	0		0	0	5	0	0	0	192	91%
2015	Seattle	2/2	10	7	3	1	0.0	0	0		0	2	1	1	0	0	109	88%
2016	Seattle	2/2	6	5	1	3	2.0	0	0		0	1	2	0	0	0	113	89%
Total	s	10/8	36	23	13	7	3.5	0	0		0	3	9	3	2	17		

	CAREER	HIGHS
Tackles	7	1/17/16 at Car. (Div.)
Sacks	3.5	10/22/15 at SF
PDs	2	9/23/12 at Dal.
FFs	1	11x, last: 1/17/16 at Car. (Div.)
FRs	1	5x, last: 1/19/14 vs. SF (Div.)



	MULTI-SACK GAMES (8)	
Date	Opponent	Sacks
10/22/15	at San Francisco 49ers (W, 20-3)	3.5
9/4/14	vs. Green Bay Packers (W, 36-16)	2.0
12/9/12	vs. Philadelphia Eagles (L, 21-23)	2.0
9/23/12	at Dallas Cowboys (L, 10-16)	2.0
10/3/11	vs. Indianapolis Colts (W, 24-17)	2.0
10/29/17	vs. Houston Texans (W, 41-38)	1.5
9/10/17	at Green Bay Packers (L, 9-17)	1.5
9/22/13	vs. Jacksonville Jaguars (W, 45-17)	1.5

#### **CAREER HIGHLIGHTS** (Continued)

#### 2018 - PHILADELPHIA EAGLES (5/1)

- Through Week 4, is tied for 2nd on the defense with 13 combined quarterback hits and pressures
- Recorded his first sack as an Eagle in Week 4 at Ten. (9/30/18)

#### 2017 - SEATTLE SEAHAWKS (16/16)

 Voted to his third career **Pro Bowl** after ranking 2nd on the Seahawks defense in sacks (8.5) and leading the team in tackles for loss (14) and QB hits (24)

#### 2016 - SEATTLE SEAHAWKS (11/11, 2/2)

 Selected to his second career **Pro Bowl** despite missing 5 games with a knee injury. Posted 5.0 sacks while leading Seattle in tackles for loss (14)

#### 2015 - SEATTLE SEAHAWKS (16/16, 2/2)

- Named to his first career **Pro Bowl** after leading the team with a career-high 10.0 sacks
- Produced a career-high 3.5 sacks in the 20-3 win at SF (10/22/15). Became just the seventh player in Seahawks history to record at least 3.5 sacks in a single game (first since Chris Clemons' 4.0-sack game on 9/14/12 vs. GB)

#### 2014 - SEATTLE SEAHAWKS (16/16, 3/3)

 Posted 7.0 sacks and helped Seattle's defense lead the league in scoring defense for a third consecutive year, becoming just the third team in NFL history to do so

# DE MICHAEL BENNETT 77

	201	8 G	AME	-BY-	GAN	IE ST	TAT	ISTI	CS	(PH	I)	
Date	Орр		GP/S	Tot	Solo	Sk	Int	PD	FF	FR	Snaps	Pct
Sep 6	Atl	W	1/0	2	1	0.0	0	0	0	0	45	64%
Sep 16	at TB	L	1/0	2	1	0.0	0	0	0	0	24	41%
Sep 23	Ind	W	1/0	1	1	0.0	0	1	0	0	35	59%
Sep 30	at Ten	L	1/0	1	1	1.0	0	0	0	0	36	51%
Oct 7	Min	L	1/1			0.0	0		0	0	49	79%
Oct 11	at NYG											
Oct 21	Car											
Oct 28	at Jax											
Nov 11	Dal											
Nov 18	at NO											
Nov 25	NYG											
Dec 3	Was											
Dec 9	at Dal											
Dec 16	at LAR											
Dec 23	Hou											
Dec 30	at Was											
Totals			5/1	6	4	1.0	0	1	0	0	189	<b>59%</b>

	TOUCHDOWNS (1)									
Date	Opponent	TDs								
12/2/13	vs. New Orleans Saints (W, 34-7)	22-yard FR								



	201	7 G	AME-	BY-	GAM	IE ST	ATI	STI	CS	(SE	)	
Date	Орр		GP/S	Tot	Solo	Sk	Int	PD	FF	FR	Snaps	Pct
Sep 10	at GB	L	1/1	3	2	1.5	0	0	0	0	66	81%
Sep 17	SF	W	1/1	3	2	1.0	0	1	0	0	42	86%
Sep 24	at Ten	L	1/1	3	3	0.0	0	0	0	0	64	88%
Oct 1	Ind	W	1/1	2	0	0.5	0	0	0	0	51	85%
Oct 8	at LAR	W	1/1	4	3	1.0	0	0	0	0	60	81%
Oct 22	at NYG	W	1/1	0	0	0.0	0	0	0	0	52	88%
Oct 29	Hou	W	1/1	6	4	1.5	0	0	0	0	59	83%
Nov 5	Was	L	1/1	2	1	1.0	0	0	0	0	58	92%
Nov 9	at Ari	W	1/1	3	1	0.0	0	0	0	0	68	85%
Nov 20	Atl	L	1/1	2	2	0.0	0	0	0	0	55	89%
Nov 26	at SF	W	1/1	4	3	1.0	0	0	0	0	54	76%
Dec 3	Phi	W	1/1	1	0	0.0	0	0	0	0	67	89%
Dec 10	at Jax	L	1/1	1	1	0.0	0	0	0	0	57	86%
Dec 17	LAR	L	1/1	1	0	0.0	0	0	0	0	52	77%
Dec 24	at Dal	W	1/1	4	3	1.0	0	0	0	0	68	92%
Dec 31	Ari	L	1/1	1	0	0.0	0	0	0	0	58	82%
Totals			16/16	40	25	8.5	0	1	0	0	931	85%

#### **CAREER HIGHLIGHTS (Continued)**

#### 2013 - SEATTLE SEAHAWKS (16/3, 3/1)

- Played a key role on Seattle's Super Bowl XLVIII-winning defense. Led the team with 8.5 sacks, 14 TFL and 25 QB hits while adding 1.5 sacks, 2 FFs and 2 FRs in the postseason
- Helped the Seahawks lead the NFL in total defense, passing defense, turnover margin and points allowed
- Recovered the fumble on a Cliff Avril strip-sack of Saints QB Drew Brees and returned it 22 yards for his first career TD in the 34-7 win vs. NO (12/2/13)

#### 2012 - TAMPA BAY BUCCANEERS (16/16)

Led the Buccaneers with 9.0 sacks

#### **COLLEGE HIGHLIGHTS**

 Recorded 42 tackles, 12 TFL and 2.0 sacks as a full-time starter at Texas A&M in 2008. Named honorable mention All-Big 12 by the league's coaches in 2007

#### TRANSACTIONS

2009	Signed by SEA as UDFA
10/10/09	Waived by SEA
10/12/09	Claimed off waivers by TB
3/19/12	Signed by TB to 1-year tender
3/16/13	Signed by SEA
3/11/14	Signed by SEA to 4-year contract extension
12/30/16	Signed by SEA to 3-year contract extension
3/14/18	Traded with 2018 7th-round draft choice from SEA
	to PHI in exchange for WR Marcus Johnson and
	2018 5th-round draft choice

# LB NIGEL BRADHAM 53

# **6-2 | 241** 7th Year DOB: Sept. 4, 1989 (Age 29)

Crawfordville, Florida

Wakulla High School



Florida State D4a-12 (105th overall) by Buffalo Acquired: FA-Buf-16

#### **THREE STEP DROP**

First job: Stocked frozen foods in the dairy section at Winn-Dixie. "I quit after three days. It was too cold!"

"Welcome to the NFL" moment: Having to hit former NFL fullback Vonta Leach his rookie year. "I was sore after that one."

Unique training methods: Yoga

NFL players he looked up to growing up: Derrick Brooks & Ray Lewis

If he could play another sport, what position: First or third base for the Miami Marlins

Three favorite throwback jerseys: Deion Sanders, Atlanta Falcons; Derrick Brooks, Tampa Bay Buccaneers; Dick Butkus, Chicago Bears Nigel Bradham (pronounced BRAD-em) was signed by Philadelphia to a 5-year contract in the 2018 offseason after leading all Eagles LBs in tackles (184), sacks (3.0), FFs (3) and PDs (13) from 2016-17. In 2017, Bradham played a key role in Philadelphia's Super Bowl LII-winning defense and finished 3rd on the team with 85 tackles in the regular season.

#### **MOST TACKLES** EAGLES PLAYERS IN 2017

ABLES

Malcolm Jenkins	119	
Jalen Mills	86	
Nigel Bradham*	85	
Rodney McLeod	78	
Mychal Kendricks*	72	
EAGLES PLAYERS IN 20	16	
Rodney McLeod	117	
Malaaluu laulaina	441	

Malcolm Jenkins	114
Nigel Bradham*	99
Jordan Hicks*	95
Jalen Mills	67

\* Eagles linebackers

#### **CAREER HIGHLIGHTS**

#### 2018 - PHILADELPHIA EAGLES (4/4)

- Recovered a fumble by Vikings RB
   Roc Thomas in the fourth quarter vs. Min. (10/7/18). Has recovered a fumble in each of the last three seasons with the Eagles
- Posted 7 tackles (3 solo) and 1.0 sack of Buccaneers QB Ryan Fitzpatrick in his season debut at TB (9/16/18)

#### 2017 - PHILADELPHIA EAGLES (15/15, 3/3)

 Led Eagles LBs with 85 tackles (67 solo) and had a career-high 8 PDs. Added 12 tackles (10 solo), 1.0 sack and 1 PD during the team's Super Bowl LII-winning postseason run

# **LB NIGEL BRADHAM 53**

							CAREE	R ST/	TIST	CS								
				٦		S			I	PASS D	EFENS	E		F	UMBLE	S	DEF S	5NAPS
Year	Team	GP/S	Total	Solo	Asst	TFL	Sacks	Int	Yds	Lg	TD	PD	QPH	FF	FR	Yds	No	Pct
2012	Buffalo	16/11	47	27	20	2	0.0	0			0	1	0	0	1	0	395	36%
2013	Buffalo	16/2	38	21	17	1	0.0	0			0	0	0	0	0		285	25%
2014	Buffalo	14/14	102	65	37	6	2.5	1	0	0	0	7	7	2	0		805	74%
2015	Buffalo	11/11	57	42	15	4	1.0	0			0	4	3	0	0		728	67%
2016	Philadelphia	16/16	99	67	32	7	2.0	1	28	28	0	5	2	2	1	0	990	97%
2017	Philadelphia	15/15	85	67	18	5	1.0	0			0	8	2	1	1	37	923	90%
2018	Philadelphia	4/4	14	8	6	1	1.0	0	0		0	0	0	0	1	0	204	64%
Totals	5	92/73	436	293	143	26	7.5	2	28	28	0	25	14	5	4	37		
							P	LAYO	FFS									
2017	Philadelphia	3/3	12	10	2	1	1.0	0			0	1	1	0	0		206	100%
Totals	5	3/3	12	10	2	1	1.0	0			0	1	1	0	0			
		1	1			A	DDITIO	NAL S	TATIS	TICS	1	1	1					

Fumble Recovery TD: 11/19/17 at Dal. (37 yards) Special Teams Tackles: 28 - 2016 (3); 2015 (1); 2014 (1); 2013 (13); 2012 (10)



	CAREER	HIGHS
Tackles	14	12/22/16 vs. NYG
Sacks	1.5	9/28/14 at Hou.
INTs	1	2x, last: 9/19/16 at Chi.
PDs	2	4x, last: 12/17/17 at NYG
FFs	1	5x, last: 12/10/17 at LAR
FRs	1	3x, last: 11/19/17 at Dal.

#### **CAREER HIGHLIGHTS** (Continued)

- Sacked Falcons QB Matt Ryan on third down in the third quarter of the NFC Divisional Playoff vs. Atl. (1/13/18). Helped set up a scoring drive that culminated with a gamewinning, 37-yard FG by **Jake Elliott**
- Forced a fumble of Rams WR **Tavon Austin** on a lateral play that was picked up by Brandon Graham and returned for the victory sealing TD in the division-clinching, 43-35 win at LAR (12/10/17)
- Recovered the fumble on a Derek Barnett strip-sack of Cowboys QB Dak Prescott and returned it 37 yards for his first career TD at Dal. (11/19/17)

#### 2016 - PHILADELPHIA EAGLES (16/16)

- Led Eagles LBs with 99 tackles (67 solo) and a career-high 7 TFL while tying for the team-lead with 2 FFs. Also started a career-high 16 games
- Totaled a career-high 14 tackles vs. NYG (12/22/16)
- Intercepted Bears QB Jay Cutler in the third quarter at Chi. (9/19/16). Returned it 28 yards to Chicago's 2-yard line to set up a Carson Wentz-to-Trey Burton TD

#### BIRDSEED

Bradham was a consensus five-star prospect and earned Parade All-America honors after finishing his career at Wakulla High School with over 430 tackles and 20 sacks. As a senior in 2007, Bradham earned first-team 3A All-State honors and was named the Tallahassee Democrat All-Big Bend Defensive Player of the Year, compiling 145 tackles, 8 sacks and 4 INTs. He was a finalist for the 2008 U.S. Army Player of the Year award and earned a spot in the U.S. Army All-American Bowl.

Bradham graduated from Florida State in December 2011 with a degree in social science.

@NigelBradham\_13 🔘 @5trey\_

	201	80	AME	-BY-	GAN	IE ST	TATI	STI	CS	(PH	<b>I)</b>	
Date	Орр		GP/S	Tot	Solo	Sk	Int	PD	FF	FR	Snaps	Pct
Sep 6	Atl W		0/0									
Sep 16	at TB	L	1/1	7	3	1.0	0	0	0	0	47	81%
Sep 23	Ind	W	1/1	1	1	0.0	0	0	0	0	41	69%
Sep 30	at Ten	L	1/1	6	4	0.0	0	0	0	0	57	80%
Oct 7	Min	L	1/1			0.0	0		0	1	59	95%
Oct 11	at NYG											
Oct 21	Car											
Oct 28	at Jax											
Nov 11	Dal											
Nov 18	at NO											
Nov 25	NYG											
Dec 3	Was											
Dec 9	at Dal											
Dec 16	at LAR											
Dec 23	Hou											
Dec 30	at Was											
Totals			4/4	14	8	1.0	0	0	0	1	204	64%



	201	7 (	AME	-BY-	GAN	IE SI	TATI	STI	CS	(PH	I)	
Date	Opp		GP/S	Tot	Solo	Sk	Int	PD	FF	FR	Snaps	Pct
Sep 10	at Was	W	1/1	4	3	0.0	0	1	0	0	63	100%
Sep 17	at KC	L	1/1	4	2	0.0	0	0	0	0	53	100%
Sep 24	NYG	W	1/1	7	6	0.0	0	0	0	0	69	100%
Oct 1	at LAC	W	1/1	5	5	0.0	0	0	0	0	57	100%
Oct 8	Ari	W	1/1	7	7	0.0	0	0	0	0	45	75%
Oct 12	at Car	W	1/1	10	7	0.0	0	2	0	0	78	95%
Oct 23	Was	W	1/1	3	3	0.0	0	0	0	0	64	100%
Oct 29	SF	W	1/1	3	2	0.0	0	1	0	0	66	100%
Nov 5	Den	W	1/1	5	4	1.0	0	0	0	0	54	84%
Nov 19	at Dal	W	1/1	6	5	0.0	0	0	0	1	63	100%
Nov 26	Chi	W	1/1	1	0	0.0	0	0	0	0	44	80%
Dec 3	at Sea	L	1/1	6	4	0.0	0	0	0	0	62	100%
Dec 10	at LAR	W	1/1	5	4	0.0	0	2	1	0	48	100%
Dec 17	at NYG	W	1/1	10	7	0.0	0	2	0	0	88	100%
Dec 25	Oak	W	1/1	9	8	0.0	0	0	0	0	69	100%
Dec 31	Dal	L	0/0	INACTIVE								
Totals			15/15	85	67	1.0	0	8	1	1	923	90%
				P	PLAY	OFFS	5					
Jan 13	Atl	W	1/1	3	2	1.0	0	1	0	0	63	100%
Jan 21	Min	W	1/1	3	3	0.0	0	0	0	0	67	100%
Feb 4	at NE	W	1/1	6	5	0.0	0	0	0	0	76	100%
Totals	I		3/3	12	10	1.0	0	1	0	0	206	100%

#### **CAREER HIGHLIGHTS** (Continued)

#### 2015 - BUFFALO BILLS (11/11)

Registered 57 tackles (42 solo), 1.0 sack and 4 PDs

#### 2014 · BUFFALO BILLS (14/14)

- Set career highs in tackles (102) and sacks (2.5)
- Recorded the first INT of his career when he picked off Texans QB Ryan Fitzpatrick at Hou. (9/28/14)

#### 2013 - BUFFALO BILLS (16/2)

 Finished with 38 tackles (21 solo) and also posted a careerhigh 13 special teams tackles

#### 2012 · BUFFALO BILLS (16/11)

 Started the final 11 contests of his rookie season and recorded 47 tackles (27 solo), 1 PD and 1 FR

#### **COLLEGE HIGHLIGHTS**

 Appeared in 53 games (39 starts) at Florida State. During his four-year career, recorded 306 tackles (189 solo), 21.5 TFL and 9.0 sacks. Led the Seminoles in tackles in three consecutive seasons (2009-11)

# G BRANDON BROOKS 79

#### **6-5 | 335** 🕸 <u>7th Year</u> DOB: Aug. 19, 1989 (Age 29)

Milwaukee, Wisconsin

ন্দ্র

Riverside University High School



Miami (Ohio) D3b-12 (76th overall) by Houston Acquired: FA-Hou-16

#### **THREE STEP DROP**

First jersey: Ray Allen, Milwaukee Bucks

If he could be any superhero: Deadpool, The Flash, or Wolverine

First job: Worked on the grounds crew in college at Miami. Landscaped and poured concrete

Best players he has faced: Geno Atkins and Ndamukong Suh

Hobbies: Golfing and reading

Favorite Halloween costume: The Black Ranger from *Power Rangers* 

Three favorite throwback jerseys: Reggie White, Philadelphia Eagles; Satchel Paige; George Gervin

Favorite Philadelphia restaurant: Ralph's Italian Resturant

Favorite books: Zero to One by Peter Thiel, Outliers by Malcolm Gladwell, and The Road to Character by David Brooks One of the top offensive guards in the NFL, Brandon Brooks was named to his first career Pro Bowl in 2017. Originally selected by the Texans in the 3rd round (76th overall) of the 2012 NFL Draft, Brooks signed a 5-year contract with the Eagles during the 2016 offseason.

#### **CAREER HIGHLIGHTS**

- Earned his first career Pro Bowl nod after playing an integral role on the Eagles' Super Bowl LII-winning offensive line. In 2017, helped the team rank 3rd in the NFL in offensive points (414, tied) and rushing offense (132.2) and 7th in total offense (365.8)
- Started 14 games at right guard in his first season with the Eagles in 2016
- In 2015, started 14 games for Houston, opening 13 contests at right guard and 1 at left guard. Also started the Texans' Wild Card game vs. KC (1/9/16)
- Opened 15 games for the Texans at right guard in 2014 and paved the way for the Texans ground game to accumulate 2,161 yards, the 2ndmost rushing yards in a single season in franchise history and the 5thhighest total in the NFL that season. Was part of an offensive line that surrendered just 26 sacks, marking the 4th-best total in the NFL
- Became a full-time starter in 2013 and opened 15 contests for the Texans at right guard

#### **COLLEGE HIGHLIGHTS**

- Started 41 of the 45 games he played for the Miami University (Ohio) RedHawks and was a three-time All-Mid-American Conference secondteam selection
- Registered 287 knockdowns and 47 touchdown-resulting blocks, including 35 touchdown-resulting blocks on the RedHawks' 40 rushing touchdowns during his career

. . . . . . . . . . . . . . . .

# G BRANDON BROOKS 79





#### **COMMENCEMENT SPEECH**

In May 2018, Brooks returned to his alma mater at Miami (Ohio) to deliver a commencement speech to a graduating class of more than 4,000 students. His inspirational speech highlighted his battle with anxiety and also touched on the importance of having a positive outlook on life.

"I am proud of a number of accomplishments I achieved this year - Pro Bowl, Super Bowl - but I am especially proud of defeating the anxiety that has affected me in the past. Truth be told - today I'm feeling a little anxious, but I've learned through therapy to not worry or care about making a mistake. Why? Because the best thing about life is that it goes on."

#### **HOMETOWN PRIDE**

An avid fan of Wisconsin sports, Brooks' favorite teams growing up were the Green Bay Packers, Milwaukee Brewers and Milwaukee Bucks. His favorite athletes as a kid were Ray Allen, Sam Cassell, Brett Favre, Ahman Green and Glenn Robinson. The first jersey he ever owned was a Ray Allen Bucks jersey. If he could play another professional sport, he would want to be a pitcher for the Brewers.

#### **AN EARLY INFLUENCE**

Brooks took up football at the age of 12 when he played tight end and middle linebacker for the Riverside Tigers. He cites his former neighbor, Jarrod Johnson, as the biggest influence on his football career. Johnson, a former offensive lineman himself, played with the San Diego Chargers, the Pittsburgh Steelers and the Sacramento Surge of the World League. The two still talk to this day.

#### BIRDSEED

Brooks attended Riverside University (Milwaukee, WI) HS, where he played both offense and defense. Brooks was named a two-time team MVP and served as a captain as a senior, leading the team to an 11-2 record and an appearance in the state playoffs. He also played basketball and baseball for the Tigers and threw the shotput.

Brooks is the son of Dorothy and Robert Brooks. He earned his degree in psychology from Miami University (Ohio).



#### **COLLEGE HIGHLIGHTS** (Continued)

- Made the switch to right guard for his senior season (2011) and started all 12 games, earning an appearance in the East-West Shrine Game
- Missed the beginning of his junior season (2010) with an injury, but returned to start two games at left tackle and four games at left guard, helping the RedHawks go 6-0 in those contests. Despite the injury, earned All-MAC second-team honors for a second-consecutive season
- As a sophomore in 2009, earned second-team All-MAC honors after starting 12 games at left tackle and registering 12 touchdown-resulting blocks
- Was named the RedHawks Freshman of the Year as a redshirt freshman in 2008 after he started all 12 games at left guard and recorded 70 knockdowns

#### TRANSACTIONS

2012 Drafted by HOU in 3rd round (76th overall)
 Signed 4-year contract
 3/9/16 Agreed to terms with PHI on a 5-year contract

CAREER STATISTICS							
			STA	RTS	OFF SNAPS		
Year	Team	GP/S	LG	RG	No	Pct	
2012	Houston	6/0	0	0	110	10%	
2013	Houston	15/15	0	15	1043	93%	
2014	Houston	15/15	0	15	985	89%	
2015	Houston	14/14	1	13	981	83%	
2016	Philadelphia	14/14	0	14	991	87%	
2017	Philadelphia	16/16	0	16	1077	95%	
2018	Philadelphia	5/5	0	5	369	99%	
Totals		85/79	1	78			
PLAYOFFS							
2012	Houston	2/0	0	0	63	40%	
2015	Houston	1/1	0	1	64	100%	
2017	Philadelphia	3/3	0	3	207	100%	
Totals		6/4	0	4			

# WR DEANDRE CARTER 16

#### **5-8 | 190** @ <u>1st Year</u> DOB: April 10, 1993 (Age 25)

Fremont, California

 $\overleftarrow{}$ 

Washington High School



Sacramento State UDFA ('15) by Baltimore Acquired: FA-18

#### **TRANSACTIONS**

2015	Signed by BAL as UDFA
8/31/15	Waived by BAL
9/16/15	Signed by OAK to
	practice squad
12/1/15	Released from OAK
	practice squad
12/15/15	Signed by NE to
12,10,10	practice squad
1/12/16	
	Released from NE practice squad
1/13/16	Signed by NE to practice squad
1/25/16	Re-signed by NE
9/3/16	Waived by NE
2/24/17	Signed by SF to a 2-year contract
9/2/17	Waived by SF
9/3/17	Signed by SF to practice squad
1/2/18	Signed by SF
5/15/18	Waived by SF
7/28/18	Signed by PHI to
	1-year contract
9/18/18	Waived by PHI
9/20/18	Signed by PHI to practice squad
9/29/18	Signed by PHI from practice squad
,,_,, 10	to active roster

DeAndre Carter was signed by the Eagles during training camp in 2018. Originally signed by Baltimore as an undrafted free agent in 2015, he has previously spent time with the Ravens, Raiders, Patriots and 49ers. Carter played at Sacramento State, where he produced the most receiving TDs (35) by a Hornet since 1996.

#### **MOST RECEIVING TDS** SACRAMENTO STATE SINCE 1996

DeAndre Carter	35	
Fred Amey	27	
Morris Norrise	19	
Lamont Webb	16	

In 2014, Carter led the Big Sky Conference in receiving TDs (17) and ranked 2nd in receptions (99) and receiving yards (1,321).

. . . . . . . . . . . . . . .

#### **COLLEGE HIGHLIGHTS**

- Earned first-team All-Big Sky honors his senior season following his senior season in 2014, the only player unanimously chosen. Also garnered all-conference accolades as a junior in 2013.
- Named to the AP All-America secondteam in 2014 and played in the NFLPA All-Star game
- Led the Big Sky in 2014 in receiving TDs (17), and ranked 2nd in receptions (99), receiving yards (1,321), and receiving yards per game (110.1)
- Led the Big Sky in 2013 in receiving TDs (14), and led the Hornets in receiving yards (934), yards per catch (14.6) and receiving yards per game (84.9)
- Set Sacramento State single-game records in receptions (16) and receiving yards (273) against Southern Utah, earning both FCS and Big Sky Player of the Week honors

ARTES

# WR DEANDRE CARTER 16

CAREER STATISTICS														
RECEIVING OFF SNAPS														
leam 🛛	GP/S	Rec	Yds	Avg	Lg	TD	No	Pct						
Philadelphia	4/1	1	10	10.0	10	0	72	19%						
	4/1	1	10			0								
ADDITIONAL STATISTICS														
eturns: 2018:	2-42	Kick	Retur	<b>ns:</b> 20	18: 4-	86								
	Philadelphia	Philadelphia 4/1 4/1	hiladelphia 4/1 1 4/1 1 ADDITIONAL	ream GP/S Rec Yds Philadelphia 4/1 1 10 4/1 1 10 ADDITIONAL STAT	GP/S     Rec     Yds     Avg       Philadelphia     4/1     1     10     10.0       4/1     1     10        ADDITIONAL STATISTI	GP/S         Rec         Yds         Avg         Lg           Philadelphia         4/1         1         10         10.0         10           4/1         1         10             ADDITIONAL STATISTICS	GP/S         Rec         Yds         Avg         Lg         TD           Philadelphia         4/1         1         10         10.0         10         0           4/1         1         10          0           ADDITIONAL STATISTICS	GP/S         Rec         Yds         Avg         Lg         TD         No           Philadelphia         4/1         1         10         10.0         10         0         72           4/1         1         10           0            ADDITIONAL STATISTICS						

	CAREER	HIGHS
Receptions	1	9/6/18 vs. ATL
<b>Receiving Yards</b>	10	9/6/18 vs. ATL
Receiving Long	10	9/6/18 vs. ATL
Receiving TDs		



#### **2018 GAME-BY-GAME STATISTICS (PHI)** RECEIVING SNAPS Date Opp GP/S Rec Yds Avg Lg TD No Pct Sep 6 W 1/1 1 10 10.0 10 0 53 74% Atl Sep 16 at TB L 1/0 0 0 0 0 0 19 24% WAIVED BY EAGLES (9/18/18) SIGNED BY EAGLES TO PRACTICE SQUAD (9/20/18) ACTIVATED FROM PRACTICE SQUAD TO 53-MAN ROSTER (9/29/18) 0 0 Sep 30 at Ten L 1/0 0 0 0 0 0% Oct 7 Min L 1/0 0 0 0 0 0 0 0% Oct 11 at NYG Oct 21 Car Oct 28 at Jax Nov 11 Dal Nov 18 at NO Nov 25 NYG Dec 3 Was Dec 9 at Dal Dec 16 at LAR Dec 23 Hou

10.0

10

10

0

72

1**9**%

Dec 30

Totals

at Was

4/1

1

## **RB COREY CLEMENT 30**

# **5-10 220 2nd Year DOB:** Nov. 2, 1994 (Age 23)

Ŵ

Glassboro, New Jersey

Glassboro High School



**Wisconsin** UDFA (\*17) by Philadelphia

#### MOST SUPER BOWL RECEIVING YARDS

**NFL ROOKIE HISTORY** 

109	Chris Matthews (XLIX)	
109	Torry Holt (XXXIV)	
107	Cris Collinsworth (XVI)	
100	Corey Clement (LII)	

### **THREE STEP DROP**

Prized possession: His college degree

Desired talent: Ability to sing like Bruno Mars

Surprisingly good at: Making breakfast

If he could play another sport, what position: NBA point guard

Player he models his game after: Le'Veon Bell

Favorite athletes growing up: Marshall Faulk, Derek Fisher, Steve Nash, Barry Sanders

Favorite TV show: Friends

Corey Clement (pronounced CLEM-int) was the only undrafted rookie to make the Eagles opening day roster in 2017. Clement led the Eagles with 4 rushing TDs and added 2 receiving TDs, marking the most offensive TDs (6) by an Eagles rookie RB since 1953. He also posted a team-high 100 receiving yards and 1 TD in Super Bowl LII.

## MOST OFFENSIVE TDS

ALL-TIME EAGLES ROOKIE RBs

Mel Bleeker (1944)	8
Don Johnson (1953)	7
Steve Van Buren (1944)	7
Corey Clement (2017)	6
Hal Giancanelli (1953)	6
Bob Thurbon (1943)	6

#### **UNDRAFTED ROOKIE RBs SINCE 2008**

Isaiah Crowell (2014)	8	
Robert Kelley (2016)	7	
Corey Clement (2017)	6	
LeGarrette Blount (2010)	6	
Javarris James (2010)	6	

## **CAREER HIGHLIGHTS**

- Recorded a career-high 100 receiving yards in Super Bowl LII, including a 22-yard TD reception. Became just the fourth rookie in NFL history to produce 100+ receiving yards in the Super Bowl, joining Chris Matthews (109 - XLIX with Seattle), Torry Holt (109 - XXXIV with St. Louis) and Cris Collinsworth (107 - XVI with Cincinnati)
- Fielded the snap on one of most memorable trick plays in NFL history in Super Bowl LII, known as the "Philly Special," when Nick Foles caught a TD from Trey Burton on fourth down
- His 6 TDs (including a team-high 4 rushing TDs) in the 2017 regular season tied for the 4th-most ever by an Eagles rookie RB, trailing only **Mel Bleeker** in 1944 (8), **Don Johnson** in 1953 (7) and **Steve Van Buren** in 1944 (7)

## **RB COREY CLEMENT 30**

								CAF	REER	STAT	ISTI	CS									
				RE	CEIVIN	IG			OFF S	NAPS		KICK	RETU	RNS		ST					
Year	Team	GP/S	Att	Yds	Avg	Lg	TD	Rec	Yds	Avg	Lg	TD	TYS	No	Pct	Ret	Yds	Avg	Lg	TD	т
2017	Philadelphia	16/0	74	321	4.3	28	4	10	123	12.3	28	2	444	256	23%	2	49	24.5	35	0	10
2018	Philadelphia	3/0	27	112	4.1	21	1	8	74	9.3	19	0	186	91	25%	0	0			0	1
Total	5	19/0	101	433	4.3	28	5	18	197	10.9	28	2	630			2	49	24.5	35	0	11
									PLA	YOFF	S										
2017	Philadelphia	3/0	6	33	5.5	14	0	10	139	13.9	55	1	172	61	29%	2	47	23.5	25	0	0
Total	5	3/0	6	33	5.5	14	0	10	139	13.9	55	1	172			2	47	23.5	25	0	0
		·		·			A		IONA	L ST	ATIS	TICS			·						

Fumbles/Lost: 0/0 ST Fumbles/Lost: 2/0 - 2018 (2/0) Punt Returns: 6 for 17 (2.8 avg.) in 2018 2-Point Conversions: 1 rushing at Dal. (11/19/17)



	CAREER	HIGHS
Rush Attempts	16	9/23/18 vs. Ind.
Rushing Yards	56	9/23/18 vs. Ind.
Rushing Long	28	11/5/17 vs. Den.
Rushing TDs	2	11/5/17 vs. Den.
Receptions	5	2x, last: 9/16/18 at TB
Receiving Yards	100	2/4/18 at NE (SB)
Receiving Long	55	2/4/18 at NE (SB)
Receiving TDs	1	3x, last: 2/4/18 at NE (SB)
Scrimmage Yards	108	2/4/18 at NE (SB)
Offensive TDs	3	11/5/17 vs. Den.
Kick Returns	1	4x, last: 2/4/18 at NE (SB)
Kick Return Yards	35	9/24/17 vs. NYG
Kick Return Long	35	9/24/17 vs. NYG

## **CAREER HIGHLIGHTS** (Continued)

#### 2018 - PHILADELPHIA EAGLES (3/0)

- Logged career highs in rush attempts (16) and rushing yards (56) in the 20-16 win vs. Ind. (9/23/18)
- Rushed for a 15-yard TD at TB (9/16/18) to tie the game 7-7 in the second quarter. The score tied for the longest rushing TD of his career (also 9/24/17 vs. NYG)

#### 2017 - PHILADELPHIA EAGLES (16/0, 3/0)

- Recorded a career-high 100 receiving yards in Super Bowl LII at NE (2/4/18), including a 22-yard TD reception. Became just the fourth rookie in NFL history to produce 100+ receiving yards in the Super Bowl, joining Chris Matthews (109 - XLIX with Seattle), Torry Holt (109 - XXXIV with St. Louis) and Cris Collinsworth (107 - XVI with Cincinnati)
- Registered a career-long 55-yard reception in Super Bowl
   LII, which marked the longest reception by a RB in the Super Bowl since Kenny King's 80-yard receiving TD vs. Philadelphia with Oakland in Super Bowl XV
- Fielded the snap on one of most memorable trick plays in NFL history in Super Bowl LII, known as the "Philly Special," when Nick Foles caught a TD from Trey Burton on fourth down

#### BIRDSEED

Clement prepped at Glassboro HS (Glassboro, NJ), where he was coached by Mark Maccarone. He was selected to the Semper Fidelis All-American Bowl after finishing his high school career with an outstanding 6,245 rushing yards, 34 rushing TDs and 90 total TDs. Clement, who set the New Jersey state record with 479 yards against Gloucester City, earned first-team all-state honors after rushing for 2,323 yards and 33 TDs while also recording 47 tackles and 8.0 sacks as a senior. He also ran for 2,510 yards and 36 total TDs as a junior and tallied 1,205 rushing yards and 15 TDs as a sophomore.

Clement is the son of Latanya and Steve Clement. He majored in life sciences communication at the University of Wisconsin and interned at Merrill Lynch during the summer of 2016.

🥖 @CoreyClement\_6 🛛 @yeroc\_

## **RB COREY CLEMENT 30**

					2	D18 G	AME	-BY-(	GAME	STA'	TISTI	CS (P	HILA	\DELP	HIA)						
					R	USHIN	G			RE		IG			SN	APS		KICK	RETU	RNS	
Date	Орр		GP/S	Att	Yds	Avg	Lg	TD	Rec	Yds	Avg	Lg	TD	TYS	No	Pct	Ret	Yds	Avg	Lg	TD
Sep 6	Atl	W	1/0	5	26	5.2	21	0	0	0			0	26	13	18%	0	0			0
Sep 16	at TB	L	1/0	6	30	5.0	15t	1	5	55	11.0	19	0	85	33	42%	0	0			0
Sep 23	Ind	W	1/1	16	56	3.5	16	0	3	19	6.3	8	0	75	45	55%	0	0			0
Sep 30	at Ten	L	0/0								INA	CTIVE	QUAE	RICEP	)						
Oct 7	Min	L	0/0									DID N	OT PL	AY							
Oct 11	at NYG																				
Oct 21	Car																				
Oct 28	at Jax																				
Nov 11	Dal																				
Nov 18	at NO																				
Nov 25	NYG																				
Dec 3	Was																				
Dec 9	at Dal																				
Dec 16	at LAR																				
Dec 23	Hou																				
Dec 30	at Was																				
Totals			3/0	27	112	4.1	21	1	8	74	9.3	19	0	186	91	25%	0	0			0



	MULTI-TOUCHDOWN GAN	<b>IES (1</b> )	)	
Date	Opponent	Tot	Rush	Rec
11/5/17	vs. Denver (W, 51-23)	3	2	1

	100+ YARD RECEIVING GA	MES (1	)	
Date	Opponent	Yds	Rec	TDs
2/4/18	at New England (SB) (W, 41-33)	100	4	1

### **CAREER HIGHLIGHTS (Continued)**

- Totaled a career-high 5 receptions in the Divisional Playoff win vs. Atl. (1/13/18). Became the first Eagles rookie with 5+ receptions in a playoff game since Jeremy Maclin (7) on 1/9/10 at Dallas
- His 6 TDs (including a team-high 4 rushing TDs) in the regular season tied for the 4th-most ever by an Eagles rookie RB, trailing only **Mel Bleeker** in 1944 (8), **Don Johnson** in 1953 (7) and **Steve Van Buren** in 1944 (7)
- Ranked 2nd on the team with 10 special teams tackles
- Tacked on the first 2-point conversion of his career after scoring his 6th TD of the season (4th rushing) on the opening drive of the second half at Dal. (11/19/17)
- Produced a career-high 3 TDs (2 rushing, 1 receiving) vs. Den. (11/5/17). Became the first Eagle to record 2+ rushing TDs and 1+ receiving TD in a game since Brian Westbrook on 11/27/08 vs. Arizona and the first Eagles rookie to do so since Don Johnson on 11/15/53 at Baltimore
- Led the team with a career-high 54 yards vs. SF (10/29/17)
- Made an acrobatic catch to record his first career receiving TD on a 9-yard pass from Carson Wentz in the third quarter vs. Was. (10/23/17)
- Registered his first career TD on a 15-yard run that tied the game, 21-21, with less than 6 minutes remaining in regulation vs. NYG (9/24/17)

# **DT FLETCHER COX 91**

## 6-4 310 # <u>7th Year</u> DOB: Dec. 13, 1990 (Age 27)

Yazoo City. Mississippi Yazoo City **High School** 



**Missisippi State** D1-12 (12th overall) by Philadelphia

## **MOST SACKS**

**EAGLES PLAYERS IN 2017** 

9.5	Brandon Graham
5.5	Fletcher Cox
5.0	Several players tied

### **THREE STEP DROP**

Favorite meal: Mom's baked beans, mac and cheese, grilled chicken and pork chops

Best player he has ever faced: **Cowboys T Tyron Smith** 

If he could play another sport, what position: First baseman, **New York Yankees** 

First jersey owned: LaDanian Tomlinson, San Diego Chargers

Three favorite throwback jerseys: Michael Jordan, Chicago Bulls; Ronnie Lott, San Francisco 49ers; Ken Griffey Jr., Cincinnati Reds

One of the NFL's best defensive players, Fletcher Cox was originally selected by Philadelphia with the 12th-overall pick in the 2012 NFL Draft, which the Eagles traded up three spots to move into. A three-time Pro Bowler and three-time second-team All-Pro honoree, Cox ranks 2nd among all-time Eagles interior DL with 37.0 career sacks, trailing only Andy Harmon (39.5, 1991-97).



## CAREER SACKS ALL-TIME EAGLES INTERIOR DL





37.0





**CORFY SIMON** 32.5 32.0

### **CAREER HIGHLIGHTS**

- Named to the **Pro Bowl** following the 2015, 2016 and 2017 seasons. His three Pro Bowl nods are tied with Charlie Johnson (1980-82) and Floyd Peters (1965, 1967-68) for the most ever by an Eagles DT
- Voted second-team **All-Pro** by the Associated Press in 2014, 2015 and 2017
- Ranks 2nd among all-time Eagles interior DL with 37.0 career sacks, trailing only **Andy Harmon** (39.5, 1991-97)
- Posted a team-high-tying 13 QB pressures and hits along with 1.0 sack and a teamleading 2 TFL during the Eagles' Super Bowl LII-winning postseason run

. . . . . . . . . . . . . . . . . .

NIK

麗

# DT FLETCHER COX 91

						c					FFFNC	-		-		-	DEE	
								DEFS	F SNAPS									
Year	Team	GP/S	Total	Solo	Asst	TFL	Sacks	Int	Yds	Lg	TD	PD	QPH	FF	FR	Yds	No	Pct
2012	Philadelphia	15/9	65	46	19	7	5.5	0	0		0	2	24	0	0	0	509	49%
2013	Philadelphia	16/16	66	44	22	1	3.0	0	0		0	3	21	0	1	3	882	73%
2014	Philadelphia	16/16	70	59	11	7	4.0	0	0		0	0	14	1	3	21	921	80%
2015	Philadelphia	16/16	104	80	24	16.5	9.5	0	0		0	0	32	3	2	0	983	81%
2016	Philadelphia	16/16	53	34	19	10	6.5	0	0		0	4	21	1	1	0	773	76%
2017	Philadelphia	14/14	35	23	12	4	5.5	0	0		0	3	34	1	2	20	608	59%
2018	Philadelphia	5/5	16	12	4	5	3.0	0	0		0	0	25	0	0	0	276	86%
Total	5	98/92	409	298	111	50.5	37.0	0	0		0	12	171	6	9	44		
							P	LAYO	FFS									
2013	Philadelphia	1/1	3	3	0	0	0.0	0	0		0	0	0	0	0	0	61	85%
2017	Philadelphia	3/3	13	10	3	2	1.0	0	0		0	0	13	0	0	0	178	86%
Total	5	4/4	16	13	3	2	1.0	0	0		0	0	13	0	0	0		

Fumble Recovery TDs: 2 - 9/10/17 at Washington (20 yards); 9/7/14 at Jacksonville (17 yards)

	CAREER	HIGHS
Tackles	13	12/7/14 vs. Sea.
Sacks	3.0	10/11/15 vs. NO
INTs		
PDs	2	10/12/17 at Car.
FFs	2	10/11/15 vs. NO
FRs	1	9x, last: 12/25/17 vs. Oak.



#### **THE MECHANIC**

One of Cox's passions off the field is fixing up old cars. In fact, he believes he'd most likely work as a mechanic if he wasn't playing football. "I didn't have much of a choice. It runs in the family," said Cox, who now has his own drag racing team using a 1991 Ford Mustang drag radial, which is driven by Shawn Ayers. The team competes in professional events around the country.

🏾 @fcoxx\_91 🛛 🗿 @fcoxx\_91

### **CAREER HIGHLIGHTS (Continued)**

#### 2018 - PHILADELPHIA EAGLES (5/5)

- Combined with Derek Barnett to sack Colts QB Andrew Luck in the win vs. Ind. (9/24/18). Contributed to sacks in each of the first 3 games of the season
- Sacked Buccaneers QB Ryan Fitzpatrick in the first quarter at TB (9/16/18). Also totaled a season-high 7 tackles (5 solo), 2 TFL and a team-high 7 QB pressures and hits
- Recorded 1.5 sacks and 1 TFL along with a team-leading 7 QB pressures and hits vs. Atl. (9/6/18)

#### 2017 - PHILADELPHIA EAGLES (14/14, 3/3)

- Was named to his third consecutive Pro Bowl and earned second-team All-Pro honors from the Associated Press
- Posted a team-high-tying 13 QB pressures and hits along with 1.0 sack and a team-leading 2 TFL during the Eagles' Super Bowl LII-winning postseason run
- Totaled a team-high 8 QB pressures and hits in Super Bowl LII at NE (2/4/18)
- Recorded a season-high 7 tackles, including 2 TFL, and notched a sack of Falcons QB Matt Ryan in the team's Divisional Playoff win vs. Atl. (1/13/18)
- Recovered a forced fumble by Vinny Curry in the third quarter to set up a game-tying 35-yard FG by Jake Elliott in the 19-10 victory vs. Oak. (12/25/17)
- Made an impact play to preserve a 31-29 lead late in the third quarter at NYG (12/17/17) when he sacked Giants QB
   Eli Manning on a 2-point conversion attempt

## DT FLETCHER COX 91

	201	8 G	AME	-BY-	GAN	IE ST	TAT	STI	CS	(PH	I)	
Date	Орр		GP/S	Tot	Solo	Sk	Int	PD	FF	FR	Snaps	Pct
Sep 6	Atl	W	1/1	2	2	1.5	0	0	0	0	65	93%
Sep 16	at TB	L	1/1	7	5	1.0	0	0	0	0	46	79%
Sep 23	Ind	W	1/1	5	3	0.5	0	0	0	0	52	88%
Sep 30	at Ten	L	1/1	2	2	0.0	0	0	0	0	60	85%
Oct 7	Min	L	1/1			0.0	0		0	0	53	85%
Oct 11	at NYG											
Oct 21	Car											
Oct 28	at Jax											
Nov 11	Dal											
Nov 18	at NO											
Nov 25	NYG											
Dec 3	Was											
Dec 9	at Dal											
Dec 16	at LAR											
Dec 23	Hou											
Dec 30	at Was					<u> </u>						
Totals			5/5	16	12	3.0	0	0	0	0	276	86%

### **CAREER HIGHLIGHTS (Continued)**

- Provided a boost to the Eagles defense at Car. (10/12/17) after missing 2 games due to a calf injury. With Carolina leading, 10-3, in the second quarter, bulled Panthers G Trai Turner into QB Cam Newton to force an errant pass that was intercepted by Rasul Douglas inside the CAR 20. The turnover led to an Eagles TD that tied the game, 10-10. Philadelphia never trailed again following the score. Also recorded a half-sack of Newton at the end of the first half to push Carolina out of FG range
- Sealed the victory for Philadelphia in the season opener at Was. (9/10/17) when he grabbed a fourth-quarter fumble and returned it 20 yards for his second career TD. Also stripsacked Redskins QB Kirk Cousins in the first quarter

#### 2016 - PHILADELPHIA EAGLES (16/16)

- Voted to the Pro Bowl for the second time in his career after tying for the 5th-most sacks (6.5) by an NFL DT, trailing only Geno Atkins (9.0), Aaron Donald (8.0), Gerald McCoy (7.0) and Leonard Williams (7.0)
- Posted 1.5 sacks of Redskins Cousins vs. Was. (12/11/16), marking his fifth-career multi-sack game
- Named NFC Defensive Player of the Month for September 2016 after totaling 3.0 sacks and 1 FF in three contests
- Sacked Steelers QB Ben Roethlisberger twice and forced him to fumble once (recovered by Brandon Graham) as part of an 8-tackle effort vs. Pit. (9/25/16)
- With a sack of Browns QB Robert Griffin III vs. Cle. (9/11/16), became the ninth player since 1982 to record a sack on opening day in at least four of his first five NFL seasons

	201	7 6	AME	-RY-	GAN	IF SI	ΓΛΤΙ	STI	CS.	(PH	1)	
Date	Орр	7 6	GP/S	Tot	Solo	Sk	Int	PD	FF	FR	Snaps	Pct
Sep 10	at Was	W	1/1	1	1	1.0	0	0	1	1	43	68%
Sep 17	at KC	L	1/1	3	2	1.0	0	0	0	0	44	83%
Sep 24	NYG	W	1/1	1	1	0.0	0	0	0	0	17	25%
Oct 1	at LAC	W	0/0				NAC	TIVE	(CAL	_F)		
Oct 8	Ari	W	0/0		INACTIVE (CALF)							
Oct 12	at Car	W	1/1	2	0	0.5	0	2	0	0	65	79%
Oct 23	Was	W	1/1	1	1	1.0	0	0	0	0	51	80%
Oct 29	SF	W	1/1	4	1	1.0	0	1	0	0	45	68%
Nov 5	Den	W	1/1	2	2	0.0	0	0	0	0	39	61%
Nov 19	at Dal	W	1/1	3	3	0.0	0	0	0	0	46	73%
Nov 26	Chi	W	1/1	3	3	1.0	0	0	0	0	35	64%
Dec 3	at Sea	L	1/1	4	2	0.0	0	0	0	0	51	82%
Dec 10	at LAR	W	1/1	5	3	0.0	0	0	0	0	37	77%
Dec 17	at NYG	W	1/1	2	1	0.0	0	0	0	0	70	80%
Dec 25	Oak	W	1/1	4	3	0.0	0	0	0	1	62	90%
Dec 31	Dal	L	1/1	0	0	0.0	0	0	0	0	3	4%
Totals			14/14	35	23	5.5	0	3	1	2	608	<b>59%</b>
				ł	PLAY	OFFS	S					
Jan 13	Atl	W	1/1	7	6	1.0	0	0	0	0	57	90%
Jan 21	Min	W	1/1	4	3	0.0	0	0	0	0	53	79%
Feb 4	at NE	W	1/1	2	1	0.0	0	0	0	0	68	90%
Totals			3/3	13	10	1.0	0	0	0	0	178	86%

MULTI-SACK GAMES (6)									
Date Opponent									
10/11/15	vs. New Orleans Saints (W, 39-17)	3.0							
9/25/16	vs. Pittsburgh Steelers (W, 34-3)	2.0							
12/26/15	vs. Washington Redskins (L, 24-38)	2.0							
9/6/18	vs. Atlanta Falcons (W, 18-12)	1.5							
12/11/16	vs. Washington Redskins (L, 22-27)	1.5							
12/13/12	vs. Cincinnati Bengals (L, 13-34)	1.5							

#### **SMALL TOWN ROOTS**

Cox grew up in the small town of Yazoo, MS, which has a population of less than 30,000 people.

Cox's graduating class was just 100 students.

### **HIGH SCHOOL STANDOUT**

Cox attended Yazoo City HS (Yazoo, MS), where he recorded 104 tackles, 10 sacks, 1 INT and 1 FR as a senior. Cox notched 103 tackles, 11 sacks and 2 INTs (one of which he returned for a TD) during his junior season. He also played basketball and participated in track in the second leg of the 4 x 100 meter team.

	201	6 0	AME	-BY-	GAN	IE SI	FAT	STI	CS	(PH	)	
Date	Opp		GP/S	Tot	Solo	Sk	Int	PD	FF	FR	Snaps	Pct
Sep 11	Cle	W	1/1	4	4	1.0	0	0	0	0	38	73%
Sep 19	at Chi	W	1/1	2	2	0.0	0	0	0	0	42	81%
Sep 25	Pit	W	1/1	8	6	2.0	0	0	1	0	41	68%
Oct 9	at Det	L	1/1	2	2	1.0	0	0	0	0	53	87%
Oct 16	at Was	L	1/1	0	0	0.0	0	0	0	0	55	74%
Oct 23	Min	W	1/1	5	2	0.0	0	0	0	0	54	71%
Oct 30	at Dal	L	1/1	5	3	0.0	0	0	0	0	64	82%
Nov 6	at NYG	L	1/1	5	3	0.0	0	1	0	0	50	78%
Nov 13	Atl	W	1/1	1	0	0.0	0	0	0	0	41	82%
Nov 20	at Sea	L	1/1	4	2	0.0	0	1	0	0	45	67%
Nov 28	GB	L	1/1	2	0	0.0	0	0	0	0	57	80%
Dec 4	at Cin	L	1/1	3	2	0.0	0	1	0	0	47	73%
Dec 11	Was	L	1/1	4	3	1.5	0	0	0	0	34	71%
Dec 18	at Bal	L	1/1	2	1	1.0	0	0	0	1	46	79%
Dec 22	NYG	W	1/1	3	1	0.0	0	1	0	0	66	74%
Jan 1	Dal	W	1/1	3	3	0.0	0	0	0	0	40	71%
Totals			16/16	53	34	6.5	0	4	1	1	773	<b>76</b> %

#### **BIGGEST INFLUENCES**

Cox claims the biggest influence on his life and career is his late older brother, Shaddrick, who passed away during the 2015 offseason. Said Cox, "He was my father figure. I always looked up to him, especially for decision making. He always taught me about doing the right things and being successful in life. I try to emulate him every day. He taught me my love for cars."

Cox also credits his high school guidance counselor, Christie Cater, and his late high school position coach, Kyle Wallace, for his success. "Coach Wallace picked me up every day for summer workouts. He pushed me to my limits."

#### BIRDSEED

Cox is the son of Melissa Cox, who works at a Nissan dealership. He has two sisters, Fantasia and Nakeia, and an older brother, Shaddrick, who passed away during the 2015 offseason. Cox owns two pitbulls named Debow and Nina.

	2015 GAME-BY-GAME STATISTICS (PHI)											
Date	Орр		GP/S	Tot	Solo	Sk	Int	PD	FF	FR	Snaps	Pct
Sep 14	at Atl	L	1/1	4	3	1.0	0	0	0	0	69	90%
Sep 20	Dal	L	1/1	7	5	0.0	0	0	0	1	68	80%
Sep 27	at NYJ	W	1/1	5	2	0.0	0	0	0	0	62	78%
Oct 4	at Was	L	1/1	7	4	0.0	0	0	0	0	73	87%
Oct 11	NO	W	1/1	9	9	3.0	0	0	2	1	46	67%
Oct 19	NYG	W	1/1	6	4	1.0	0	0	1	0	56	82%
Oct 25	at Car	L	1/1	4	3	0.0	0	0	0	0	52	85%
Nov 8	at Dal	W	1/1	5	3	0.0	0	0	0	0	65	83%
Nov 15	Mia	L	1/1	7	4	0.5	0	0	0	0	59	88%
Nov 22	ТВ	L	1/1	8	5	0.0	0	0	0	0	59	76%
Nov 26	at Det	L	1/1	8	8	0.0	0	0	0	0	52	72%
Dec 6	at NE	W	1/1	2	2	0.0	0	0	0	0	66	74%
Dec 13	Buf	W	1/1	8	8	1.0	0	0	0	0	60	81%
Dec 20	Ari	L	1/1	7	6	1.0	0	0	0	0	59	78%
Dec 26	Was	L	1/1	9	8	2.0	0	0	0	0	64	85%
Jan 3	at NYG	W	1/1	8	6	0.0	0	0	0	0	73	87%
Totals			16/16	104	80	9.5	0	0	3	2	983	81%

### **CAREER HIGHLIGHTS (Continued)**

#### 2015 - PHILADELPHIA EAGLES (16/16)

- Produced career highs with 104 tackles (80 solo), 9.5 sacks and 3 FFs en route to his first-career **Pro Bowl** selection. His 9.5 sacks were the most by an Eagles interior defensive lineman since **Corey Simon** (9.5) in 2000. Also named **second-team All-Pro** by the *Associated Press* for a second straight season
- Posted 2.0 sacks among 9 tackles vs. Was. (12/26/15)
- Earned his first-career NFC Defensive Player of the Week honors vs. NO (10/11/15) as he became the first Eagle ever and first NFL player since 2007 to record 3.0 sacks, 2 FFs and 1 FR in a single game. His 3.0 sacks were a career high and his 2 FFs resulted in 9 points

#### 2014 - PHILADELPHIA EAGLES (16/16)

- Earned second-team **All-Pro** honors from the Associated Press and all-NFC honors from the PFWA
- Totaled a career-high 13 tackles (11 solo) vs. Sea. (12/7/14)
- Scored the first TD of his career on a 17-yard fumble return, sealing a victory vs. Jax. (9/7/14)



# CB RONALD DARBY 21

## **5-11 | 193** 📾 <u>4th Year</u> DOB: Jan. 2, 1994 (Age 24)

Oxon Hill, Maryland

> Potomac High School



Florida State D2-15 (50th overall) by Buffalo Acquired: T-Buf-17

#### BIRDSEED

Darby has not only excelled on the gridiron during his athletic career, he was also a high school track star. Darby was a member of the USA medley relay team that brought home a gold medal from the 2011 World Youth Championships in France.

Darby is the son of Jarina and Ronald Darby Sr. He majored in social science at Florida State.





#### **THREE STEP DROP**

First jersey: Darrell Green, Washington Redskins

Favorite movie: Black Hawk Down

Favorite TV show: Power

Favorite meal: Hibachi

Originally selected by Buffalo in the 2nd round (50th overall) of the 2015 NFL Draft, Ronald Darby was acquired by Philadelphia in exchange for WR Jordan Matthews and a 2018 thirdround pick. In his debut season with the Eagles in 2017, Darby tied for 2nd on the defense with a career-high 3 INTs and also led the team with 7 PDs in the postseason.

2017

#### **MOST INTERCEPTIONS** EAGLES PLAYERS IN 2017

. . . . . . . . . . . . . .

EAGLES PLAYERS IN ZUI

Patrick Robinson	4
Ronald Darby	3
Rodney McLeod	3
Jalen Mills	3
Several players tied	2

## **MOST PASSES DEFENSED**

**EAGLES IN 2017 POSTSEASON** 

Ronald Darby	7
Jalen Mills	6
Malcolm Jenkins	3
Rodney McLeod	3
Patrick Robinson	2

### **CAREER HIGHLIGHTS**

#### 2018 - PHILADELPHIA EAGLES (5/5)

- Registered a career-high-tying 10 tackles (8 solo) at Ten. (9/30/18)
- Picked off Buccaneers QB Ryan Fitzpatrick on a ball tipped by Rodney McLeod in the first quarter at TB (9/16/18). Marked his 6th-career INT and 4th with the Eagles. Has posted 3 INTs in his previous 5 regular-season games dating back to 2017
- Led the Eagles with a career-high 5 PDs and recorded 6 tackles (5 solo) in the win vs. Atl. (9/6/18)

# CB RONALD DARBY 21

			·				CAREE	R ST/	TIST	CS								
	TACKLES         PASS DEFENSE         FUMBLES         DEF SNAF										NAPS							
Year	Team	GP/S	Total	Solo	Asst	TFL	Sacks	Int	Yds	Lg	TD	PD	QPH	FF	FR	Yds	No	Pct
2015	Buffalo	15/15	68	61	7	3	0.0	2	48	27	0	21	0	0	0	0	914	84%
2016	Buffalo	14/14	69	60	9	1	0.0	0	0		0	12	1	0	0	0	821	77%
2017	Philadelphia	8/7	39	35	4	1	0.0	3	42	37	0	11	0	0	0	0	382	37%
2018	Philadelphia	5/5	30	26	4	1	0.0	1	0		0	8	0	0	0	0	308	96%
Totals	5	42/41	206	182	24	6	0.0	6	90	37	0	52	1	0	0	0		
	PLAYOFFS																	
2017	Philadelphia	3/3	22	17	5	1	0.0	0	0		0	7	0	0	0	0	203	99%
Totals	5	3/3	22	17	5	1	0.0	0	0		0	7	0	0	0	0		

CAREER HIGHS									
Tackles	10	4x, last: 9/30/18 at Ten.							
Sacks									
INTs	1	6x, last: 9/16/18 at TB							
PDs	5	9/6/18 vs. Atl.							
FFs									
FRs									

## **CAREER HIGHLIGHTS** (Continued)

#### 2017 - PHILADELPHIA EAGLES (8/7, 3/3)

- Led the Eagles with 22 tackles (17 solo) and 7 PDs during their Super Bowl LII-winning playoff run
- Produced a career-high-tying 4 PDs in the NFC Championship vs. Min. (1/21/18). Also registered a career-high-tying 10 tackles (8 solo) in the Divisional Round vs. Atl. (1/13/18)
- Despite missing 8 games due to injury, ranked 2nd on the Eagles defense with a career-high 3 INTs
- Picked off Raiders QB Derek Carr with less than 1 minute remaining in regulation vs. Oak. (12/25/17). Set up an Eagles drive that resulted in a game-winning FG by Jake Elliott
- Sparked an Eagles comeback with an INT of Giants QB Eli Manning in the win at NYG (12/17/17). The pick led to a 14point run that helped Philadelphia recapture a 21-20 lead
- Intercepted Cowboys QB Dak Prescott in the second quarter and led the team with 8 solo tackles at Dal. (11/19/17)

#### 2016 · BUFFALO BILLS (14/14)

- Recorded a career-high 69 tackles (60 solo) and 12 PDs
- After batting down a pass at Sea. (11/7/16), became the fastest Bills player to reach 30 career PDs
- Registered a career-high-tying 10 tackles (7 solo) vs. Pit. (12/11/16)

#### 2015 - BUFFALO BILLS (14/14)

Named the NFL's Defensive Rookie of the Year by Pro Football Focus and voted to the PFWA All-Rookie Team after recording a career-high 21 PDs and 2 INTs

	201	86	AME	-BY-	GAN	IE ST	<b>FAT</b>	STI	CS	(PH	)	
Date	Орр		GP/S	Tot	Solo	Sk	Int	PD	FF	FR	Snaps	Pct
Sep 6	Atl	W	1/1	6	5	0.0	0	5	0	0	65	93%
Sep 16	at TB	L	1/1	9	8	0.0	1	1	0	0	54	93%
Sep 23	Ind	W	1/1	5	5	0.0	0	1	0	0	59	100%
Sep 30	at Ten	L	1/1	10	8	0.0	0	1	0	0	70	99%
Oct 7	Min	L	1/1			0.0	0		0	0	60	97%
Oct 11	at NYG											
Oct 21	Car											
Oct 28	at Jax											
Nov 11	Dal											
Nov 18	at NO											
Nov 25	NYG											
Dec 3	Was											
Dec 9	at Dal											
Dec 16	at LAR											
Dec 23	Hou											
Dec 30	at Was											
Totals			5/5	30	26	0.0	1	8	0	0	308	96%



## CB RASUL DOUGLAS 32

## **6-2 | 209** @ 2nd Year DOB: Aug. 29, 1995 (Age 23)

East Orange, 7

East Orange High School



**West Virginia** D3-17 (99th overall) by Philadelphia

#### **MOST PASSES DEFENSED**

**EAGLES PLAYERS IN 2017** 

22	Jalen Mills
22	Patrick Robinson
14	Rasul Douglas

### **THREE STEP DROP**

#### **Hobbies: Bowling**

If he could play another sport: Shortstop, baseball

Favorite athletes growing up: Brian Dawkins, Derek Jeter, Dirk Nowitzki, Ed Reed

Moment left star struck: When he went to the Vince Carter basketball camp

Favorite quote: "If you don't plan, you are planning to fail."

Favorite movie: Law Abiding Citizen

Favorite TV show: Power

Favorite meal: Chicken alfredo

Rasul Douglas (pronounced RAH-sool) was selected by the Eagles in the 3rd round (99th overall) of the 2017 NFL Draft. The New Jersey native totaled 39 tackles (32 solo) along with 2 INTs and ranked 3rd on the team with 14 PDs in 14 games (5 starts) as a rookie. Douglas played collegiately at West Virginia, where he tied for the NCAA lead with 8 INTs as a senior in 2016.

## MOST INTERCEPTIONS

**EAGLES PLAYERS IN 2017** 

Patrick Robinson	4
Ronald Darby	3
Rodney McLeod	3
Jalen Mills	3
Rasul Douglas	2
Corey Graham	2
Malcolm Jenkins	2
NCAA PLAYERS IN 2016	6

Rasul Douglas (WVU)	8	
T. McFadden (FSU)	8	
Malik Hooker (OSU)	7	
Damontae Kazee (SDSU)	7	
W. Steelhammer (AF)	7	
T. Thompson (Colorado)	7	

### **CAREER HIGHLIGHTS**

#### 2018 - PHILADELPHIA EAGLES (1/0)

 Halted a Falcons red zone drive with a fourth-quarter INT of QB Matt Ryan at the PHI 4 vs Atl. (9/6/18)

#### 2017 - PHILADELPHIA EAGLES (14/5, 3/0)

- Recorded the 2nd-most PDs (14) on the team, behind Jalen Mills (22) and Patrick Robinson (22). Also finished with 2 INTs
- Notched his 2nd career INT in the 28-23 victory at Car. (10/12/17). With the Eagles down 10-3 in the second quarter, picked off Panthers QB **Cam Newton** at the CAR 19 and returned it to the 12. The pick set up a **Carson Wentz** TD pass that tied the game at 10-10

# CB RASUL DOUGLAS 32

							CAREE	R ST/	ATISTI	CS								
	TACKLES PASS DEFENSE										FUMBLES			DEF SNAPS				
Year	Team	GP/S	Total	Solo	Asst	TFL	Sacks	Int	Yds	Lg	TD	PD	QPH	FF	FR	Yds	No	Pct
2017	Philadelphia	14/5	39	32	7	0	0.0	2	7	7	0	14	0	0	0	0	420	41%
2018	Philadelphia	5/0	0	0	0	0	0.0	1	0	0	0	1	0	0	0	0	9	3%
Total	S	19/5	39	32	7	0	0.0	3	7	7	0	15	0	0	0	0		
							P	LAYO	FFS									
2017	Philadelphia	3/0	0	0	0	0	0.0	0	0		0	0	0	0	0	0	0	0%
Totals		3/0	0	0	0	0	0.0	0	0		0	0	0	0	0	0		
	ADDITIONAL STATISTICS																	

Special Teams Tackes: 2 - 2017 (2)



CAREER HIGHS										
Tackles	7	12/31/17 vs. Dal.								
Sacks										
INTs	1	3x, last: 09/06/18 vs. Atl.								
PDs	3	2x, last: 11/26/17 vs. Chi.								
FFs										
FRs										

	201	8 0	AME	-BY-	GAN	IE ST	TATI	STI	CS	(PH	)	
Date	Орр		GP/S	Tot	Solo	Sk	Int	PD	FF	FR	Snaps	Pct
Sep 6	Atl	W	1/0	0	0	0.0	1	1	0	0	2	3%
Sep 16	at TB	L	1/0	0	0	0.0	0	0	0	0	1	2%
Sep 23	Ind	W	1/0	0	0	0.0	0	0	0	0	3	5%
Sep 30	at Ten	L	1/0	0	0	0.0	0	0	0	0	0	0%
Oct 7	Min	L	1/0	0	0	0.0	0	0	0	0	3	5%
Oct 11	at NYG											
Oct 21	Car											
Oct 28	at Jax											
Nov 11	Dal											
Nov 18	at NO											
Nov 25	NYG											
Dec 3	Was											
Dec 9	at Dal											
Dec 16	at LAR											
Dec 23	Hou											
Dec 30	at Was											
Totals			5/0	0	0	0.0	1	1	0	0	9	3%

### **CAREER HIGHLIGHTS** (Continued)

Made his first career start in the 27-24 win vs. NYG (9/24/17). Picked off Giants QB Eli Manning for his first career INT. Became the first Eagle to record an INT within his first 2 career games since Nate Allen in 2010

### **COLLEGE HIGHLIGHTS**

- Collected first-team All-Big 12 honors as a senior in 2016, when he tied for the NCAA lead with 8 INTs (also Florida State's **Tarvarus McFadden**). Returned an interception 54 yards for a TD in a win vs. Brigham Young (9/24/16)
- Played in 11 games as a junior in 2015, adding depth at CB and seeing action on special teams. Recorded his 1st INT with the Mountaineers in a win at Kansas (11/21/15)

#### BIRDSEED

Douglas is one of seven siblings and was raised by his grandmother in East Orange, NJ. He credits his little league baseball coach, Mike Davis, for helping turn his life around. Davis was also the P.A. announcer for East Orange HS and a mentor for at-risk youth. "He was the one who took me out of the streets. He made sure we did what we had to do."

Nassau Community College had no dorms, so Douglas lived in an apartment eight miles from campus and took the bus to and from school and practice each day. On his own financially, Douglas slept on the floor and battled hunger.

Douglas would wait until the end of the day to eat and often ordered off the dollar menu at McDonald's, eating half of the meal and saving the rest for later. "Every time I eat, I always think I'm making up a meal that I missed in junior college ... It definitely fuels me all the time, just thinking about what I went through."

# K JAKE ELLIOTT 4

# **5-9 | 167** @ 2nd Year DOB: Jan. 21, 1995 (Age 23)

La Grange, Illinois

Lyons Township High School



Memphis D5a-17 (153rd overall) by Cincinnati Acquired: PS-Cin-17

#### **THREE STEP DROP**

Hobbies: Golf

First job: Tennis instructor

**Bucket list: Travel to Australia** 

If he could play another sport, what position/ team: Shortstop, Chicago Cubs

Player he models his game after: Fellow Memphis alum Stephen Gostkowski

Favorite meal: Deep dish pizza

Favorite quote: "Success isn't owned. It's rented and rent is due every day."

## **50+ YARD FIELD GOALS**

EAGLES SINGLE-SEASON HISTORY

- 5 Jake Elliott (2017)
- 4 Caleb Sturgis (2016)

4 Cody Parkey (2014)

Jake Elliott was signed by the Eagles from the Bengals practice squad in Week 2 of 2017 and enjoyed a historic rookie campaign, kicking the longest regularseason (61 yards vs. NYG in Week 3) and playoff FGs (53 yards in the Divisional Round vs. Atl.) in team and NFL rookie history. He also kicked the two longest FGs by a rookie in Super Bowl history (42 and 46 yards) in Philadelphia's 41-33 win vs. New England.

2017

FAGLES

#### LONGEST FIELD GOALS NFL HISTORY

Matt Prater (12/8/13 vs. Ten.)	64	
Graham Gano (10/7/18 vs. NYG)	63	
David Akers (9/9/12 at GB)	63	
S. Janikowski (9/12/11 at Den.)	63	
<b>Jason Elam</b> (10/25/98 vs. Jax.)	63	
Tom Dempsey (11/8/70 vs. Det.)	63	
Matt Prater (10/22/06 vs. Phi.)	62	
Jake Elliott (9/24/17 vs. NYG)	61	
Several players tied	61	
Several players tied EAGLES HISTORY	61	
	61 61	
EAGLES HISTORY		
EAGLES HISTORY Jake Elliott (9/24/17 vs. NYG)	61	
EAGLES HISTORY Jake Elliott (9/24/17 vs. NYG) Tony Franklin (11/12/79 at Dal.)	61 59	

Jake Elliott (1/13/18 vs. Atl.) 53

 David Akers (1/4/09 at Min.)
 51

 David Akers (1/7/07 vs. NYG)
 48

## **CAREER HIGHLIGHTS**

- Kicked the longest regular-season (61 yards vs. NYG in Week 3) and postseason FGs (53 yards in Divisional Round vs. Atl.) in Eagles and NFL rookie history in 2017
- Produced the most 50+ yard FGs (5) in single-season franchise history in 2017
- Recorded the two longest FGs by a rookie in Super Bowl history (43 and 46 yards) in Philadelphia's 41-33 win vs. New England in Super Bowl LII

# **K JAKE ELLIOTT 4**

	CAREER STATISTICS														
Year	Team	GP	FG-FGA	Pct	0-19	20-29	30-39	40-49	50+	Lg	XP-XPA	Pct	Pts	КО	TB
2017	Philadelphia	15	26-31	83.9	0-0	5-5	4-7	12-13	5-6	61	39-42	92.9	117	83	42
2018	Philadelphia	5	8-10	80.0	0-0	4-4	4-4	0-1	0-1	37	9-9	100.0	33	22	19
Total	5	20	34-41	82.9	0-0	9-9	8-11	12-14	5-7	61	48-51	94.1	150	105	61
							PLAYOI	FFS							
2017	Philadelphia	3	7-7	100.0	0-0	2-2	2-2	2-2	1-1	53	7-9	77.8	28	19	13
Totals		3	7-7	100.0	0-0	2-2	2-2	2-2	1-1	53	7-9	77.8	28	19	13
						ADDITIC	DNAL S	TATIST	ICS		÷				

Successful Onside Kick: 9/17/17 at KC



	CAREER	HIGHS
Points	14	10/1/17 at LAC
FGs	4	10/1/17 at LAC
FG Attempts	4	10/1/17 at LAC
Longest FG	61	9/24/17 vs. NYG
Longest Attempt	61	9/24/17 vs. NYG
PATs	6	11/5/17 vs. Den.

ļ	IELD GOAL S	PLITS	
	FG-FGA	Pct	Lg
vs. NFC	24-28	85.7	61
vs. AFC	17-20	85.0	53
Home	21-25	84.0	61
Away	17-20	85.0	53
Turf	6-7	85.7	46
Grass	35-41	85.4	61
Indoors	3-3	100.0	46
Outdoors	38-45	84.4	61
September	10-14	71.4	61
October	14-15	93.3	53
November	2-3	66.7	45
December	8-9	88.9	48
January	4-4	100.0	53
February	3-3	100.0	46
When Tied	7-8	87.5	61

## **CAREER HIGHLIGHTS (Continued)**

#### 2018 - PHILADELPHIA EAGLES (5/0)

 Converted 3-of-3 FG attempts at Ten. (9/30/18), including a 37-yard FG in overtime to give the Eagles a 23-20 lead

#### 2017 - PHILADELPHIA EAGLES (15/0, 3/0)

- Recorded the two longest FGs by a rookie in Super Bowl history (43 and 46 yards) in Super Bowl LII. His 46-yarder gave the Eagles a 41-33 lead with 1:05 remaining
- Kicked the longest FG (53 yards) in team and NFL rookie postseason history in the 15-10 win vs. Atl. (1/13/18) in the Divisional Round, breaking the previous mark of 51 yards by David Akers on 1/4/09 at Minnesota
- Produced the most 50+ yard FGs (5) in single-season franchise history. Also tied **David Akers** in 2004 for the most 40+ yard FGs (17) in Eagles single-season history
- Named NFC Special Teams Player of the Week for Week 3 after kicking a game-winning, franchise-record 61-yard FG as time expired vs. NYG (9/24/17). Erased a 24-21 deficit with FGs from 46 and 61 yards in the last 0:51
- His 61-yard FG is tied for the 8th-longest in NFL history (rookie record), behind Matt Prater (64 on 12/8/13 vs. Ten.), Graham Gano (63 on 10/7/18 vs. NYG), David Akers (63 on 9/9/12 at GB), Sebastian Janikowski (63 on 9/12/11 at Den.), Jason Elam (63 on 10/25/98 vs. Jax.), Tom Dempsey (63 on 11/8/70 vs. Det.) and Matt Bryant (62 on 10/22/06 vs. Phi.). Also tied for the 4th-longest game-ending FG in NFL history, behind Graham, Dempsey and Bryant

50+ YARD FIELD GOALS (6)										
Date	Opponent	Yds								
9/24/17	vs. New York Giants (W, 27-24)	61								
1/13/18	vs. Atlanta Falcons (Div.) (W, 15-10)	53								
10/1/17	at Los Angeles Chargers (W, 26-24)	53								
10/29/17	vs. San Francisco 49ers (W, 33-10)	51								
10/23/17	vs. Washington Redskins (W, 34-24)	50								
10/12/17	at Carolina Panthers (W, 28-23)	50								

## **K JAKE ELLIOTT 4**

	2018 GAME-BY-GAME STATISTICS (PHILADELPHIA)													
Date	Орр		FG-FGA	Pct	0-19	20-29	30-39	40-49	50+	Lg	XP-XPA	Pct	Pts	Kick by Kick
Sep 6	Atl	W	1-1	100.0	0-0	1-1	0-0	0-0	0-0	26	1-1	100.0	4	(26)
Sep 16	at TB	L	0-1	0.0	0-0	0-0	0-0	0-1	0-0		3-3	100.0	3	42RU
Sep 23	Ind	W	2-3	66.7	0-0	1-1	1-1	0-0	0-1	33	2-2	100.0	8	55WL, (33), (24)
Sep 30	at Ten	L	3-3	100.0	0-0	1-1	2-2	0-0	0-0	37	2-2	100.0	11	(27), (30), (37)
Oct 7	Min	L	2-2	100.0	0-0	1-1	1-1	0-0	0-0	30	1-1	100.0	7	(30), (28)
Oct 11	at NYG													
Oct 21	Car													
Oct 28	at Jax													
Nov 11	Dal													
Nov 18	at NO													
Nov 25	NYG													
Dec 3	Was													
Dec 9	at Dal													
Dec 16	at LAR													
Dec 23	Hou													
Dec 30	at Was													
Totals			8-10	80.0	0-0	4-4	4-4	0-1	0-1	37	9-9	100.0	33	

	GAME-WINNING FIELD GOALS (4)												
Date	Opponent	Score	Time (Q)	Yds	Final								
1/13/18	vs. Atl. (Div.)	9-10	0:15 (3)	37	15-10								
12/25/17	vs. Oak.	10-10	0:27 (4)	48	19-10								
12/10/17	at LAR	34-35	3:50 (4)	41	43-35								
9/24/17	vs. NYG	24-24	0:01 (4)	61	27-24								

WEEKLY AWARDS (1)						
Award Week						
NFC Special Teams Player of the Week	Week 3	2017				



### **COLLEGE HIGHLIGHTS**

- Four-time Lou Groza Award semifinalist (top collegiate placekicker), including finalist recognition in 2015
- Totaled school-best 445 career points, topping Stephen
   Gostkowski (369) and DeAngelo Williams (362)
- During his four seasons at Memphis, ranked 2nd among NCAA kickers in points (445), behind Zane Gonzalez (492)
- Holds school record for longest FG (56 yards) and kicked 4 of the 5 longest FGs in program history (56, 54, 53, 53)

#### **TRANSACTIONS**

2017	Drafted by CIN in 5th round (153rd overall)
	Signed 4-year contract
9/2/17	Waived by CIN
9/3/17	Signed by CIN to practice squad
9/12/17	Signed by PHI from CIN practice squad

#### BIRDSEED

Elliott prepped at Lyons Township High School (La Grange, IL), which is located outside of Chicago. Elliott connected on 15-of-21 FGs as a senior, as well as 43-of-44 PATs, en route to being named All-Illinois First Team by the *Chicago Tribune*. Elliott was named the 2016 American Athletic Conference Football Scholar-Athlete of the Year. He was also a seven-time Dean's List student and three-time AAC All-Academic Team member.



## TE ZACH ERTZ 86

# **6-5 | 250 6th Year** DOB: Nov. 10, 1990 (Age 27)

Danville, California Monte Vista

**High School** 

Ê



Stantoru D2-13 (35th overall) by Philadelphia

#### **MOST RECEPTIONS**

NFL TIGHT ENDS IN 2017

83	Travis Kelce (KC)
80	Jack Doyle (Ind.)
74	Zach Ertz (Phi.)
74	Delanie Walker (Ten
69	Rob Gronkowski (NE

### **THREE STEP DROP**

**Bucket list: Skydiving** 

Talent he'd most like to have: The ability to read minds

'Welcome to the NFL' moment: Seeing Michael Vick in a meeting

Favorite musician: Jason Aldean

Favorite TV shows: Game of Thrones and Homeland Originally selected by the Eagles in the 2nd round (35th overall) of the 2013 NFL Draft, Zach Ertz earned his first career Pro Bowl nod in 2017 after leading the team in receptions (74) and receiving yards (824) and tying for the 2nd-most receiving TDs (8) by an NFL TE. He also caught the game-winning TD vs. New England

in Super Bowl LII.

2017

## MOST RECEIVING YARDS

NFL TIGHT ENDS IN 2017

Rob Gronkowski (NE)	1,084	
Travis Kelce (KC)	1,038	
Zach Ertz (Phi.)	824	
Delanie Walker (Ten.)	807	
Evan Engram (NYG)	722	

## **MOST RECEIVING TDS**

NFL TIGHT ENDS IN 2017

Jimmy Graham (Sea.)	10
Zach Ertz (Phi.)	8
Rob Gronkowski (NE)	8
Travis Kelce (KC)	8
Kyle Rudolph (Min.)	8

#### **ALL-TIME EAGLES TIGHT ENDS**

Pete Retzlaff (1965)	10
Zach Ertz (2017)	8
Brent Celek (2009)	8
Pete Retzlaff (1964)	8
Pete Retzlaff (1961)	8

## **CAREER HIGHLIGHTS**

- Caught the game-winning TD in Super Bowl LII at NE (2/4/18) on an 11-yard pass from Nick Foles that gave the Eagles a 38-33 lead with 2:21 remaining
- Owns the 2nd-most receptions (362) by an NFL TE since 2013, behind Jimmy Graham (363)

## TE ZACH ERTZ 86

CAREER STATISTICS									
				RE	CEIVIN	IG		OFF SNAPS	
Year	Team	GP/S	Rec	Yds	Avg	Lg	TD	No	Pct
2013	Philadelphia	16/3	36	469	13.0	38	4	450	41%
2014	Philadelphia	16/5	58	702	12.1	35t	3	587	50%
2015	Philadelphia	15/7	75	853	11.4	60	2	790	68%
2016	Philadelphia	14/12	78	816	10.5	30	4	851	75%
2017	Philadelphia	14/13	74	824	11.1	53	8	778	69%
2018	Philadelphia	5/5	41	437	10.7	34	1	358	97%
Totals	5	80/45	362	4101	11.3	60	21		
			PLAY	<b>OFFS</b>	3				
2013	Philadelphia	1/0	3	22	7.3	15	1	23	40%
2017	Philadelphia	3/2	18	192	10.7	36	1	176	85%
Totals	5	21	214	10.2	36	2			
	ADDITIONAL STATISTICS								
Fumb	Fumbles/Lost: 3/3 - 2017 (1/1); 2015 (1/1); 2014 (1/1)								

Forced Fumbles: 1 - 11/22/15 vs. TB


CAREER HIGHS							
Receptions	15	12/20/14 at Was.					
<b>Receiving Yards</b>	152	1/3/16 at NYG					
Receiving Long	60	1/3/16 at NYG					
Receiving TDs	2	3x, last: 10/12/17 at Car.					

## **CAREER HIGHLIGHTS** (Continued)

- Has recorded the 8th-most receptions (362) in Eagles all-time history (4th-most among Eagles TEs). Also has a franchise-record 8 career games with 10+ receptions, which are the 3rd-most by an NFL TE since 1999, behind Tony Gonzalez (15) and Jason Witten (12)
- Since 2013, ranks 6th among NFL TEs in receiving yards (4,101), behind Rob Gronkowski (4,824), Jimmy Graham (4,397), Travis Kelce (4,307), Greg Olsen (4,225) and Delanie Walker (4,208)
- Produced the most receptions (321) and receiving yards (3,664) by an Eagles TE in their first five NFL seasons. Is the first Eagles TE to post three consecutive seasons with 800+ receiving yards since Pete Retzlaff from 1963-65

#### 2018 - PHILADELPHIA EAGLES (5/5)

- Ranks 1st among NFL TEs in receptions (41). Is the first NFL TE to record 40+ receptions in the first 5 games of the season since Antonio Gates in 2007 (40)
- Also leads all NFL TEs in receiving yards (437), which are the most by an Eagle through 5 games since **DeSean** Jackson in 2013 (525)
- Is the first Eagle to ever record 40+ receptions and 400+ receiving yards through 5 games



#### **POWER COUPLE**

Ertz and his wife, Julie, who is a star defender on the U.S. Women's National Soccer team, got married in the 2017 offseason. The couple was also featured in *ESPN Magazine*'s "The Body Issue."

#### **HOLIDAY SPIRIT**

Ertz partners annually with Bringing Hope Home's Adopt-A-Family program during the holiday season and does all of a family's holiday shopping. He also hosts the family at a home game, where he hands out presents and gives a tour of the locker room.

### **HIGH SCHOOL STANDOUT**

Ertz graduated from Monte Vista HS (Danville, CA), where he was a first-team all-state selection as a senior after catching 56 passes for 756 yards and 14 TDs. He earned All-Northern California first-team honors from *NorCalPreps.com*, first-team All-Metro honors from the *San Francisco Chronicle*, All-East Bay honors from the *Contra Costa Times* and first-team All-East Bay Athletic League honors and was also named the 2008 *Cal-Hi Sports* North Coast Section Scholar Athlete of the Year.

Ertz also played high school basketball with Mark Appel, who was selected by the Houston Astros with the No. 1-overall pick in the 2013 MLB Draft and now plays in the Phillies organization. Their basketball team went 32-4 and lost in the NorCal finals. Ertz was a center and Appel was a small forward.

#### BIRDSEED

Ertz is the son of Lisa and Douglas, and has three younger brothers: Shane, Nic and Jackson. Lisa is an office manager and legal assistant, and Doug is a software salesman. Ertz also has a Bernese Mountain dog named Apollo. His father, Douglas, played football at Lehigh University from 1981-84 and his uncle, Davis, played baseball at Vermont from 1970-72.

Ertz earned his bachelor's degree in management science and engineering at Stanford.



## TE ZACH ERTZ 86

		RECEIVING					APS			
Date	Орр	p GP/S Rec	GP/S	Yds	Avg	Lg	TD	No	Pct	
Sep 6	Atl	W	1/1	5	48	9.6	18	0	70	97%
Sep 16	at TB	L	1/1	11	94	8.5	34	0	74	94%
Sep 23	Ind	W	1/1	5	73	14.6	28	0	81	99%
Sep 30	at Ten	L	1/1	10	112	11.2	24	0	76	97%
Oct 7	Min	L	1/1	10	110	11.0	23	1	57	97%
Oct 11	at NYG									
Oct 21	Car									
Oct 28	at Jax									
Nov 11	Dal									
Nov 18	at NO									
Nov 25	NYG									
Dec 3	Was									
Dec 9	at Dal									
Dec 16	at LAR									
Dec 23	Hou									
Dec 30	at Was									
Totals 5/5		41	437	10.7	34	1	358	97%		



100+ YARD RECEIVING GAMES (8)								
Date	Opponent	Yds	Rec	TDs				
1/3/16	at New York Giants (W, 35-30)	152	9	0				
1/1/17	vs. Dallas Cowboys (W, 27-13)	139	13	2				
12/26/15	vs. Washington Redskins (L, 24-38)	122	13	0				
12/20/14	at Washington Redskins (L, 24-27)	115	15	0				
9/30/18	at Tennessee Titans (L, 23-26) (OT)	112	10	0				
12/11/16	vs. Washington Redskins (L, 22-27)	112	10	0				
10/7/18	vs. Minnesota Vikings (L, 21-23)	110	10	1				
11/26/17	vs. Chicago Bears (W, 31-3)	103	10	1				

MULTI-TOUCHDOWN GAMES (3)								
Date	Date Opponent							
10/12/17	at Carolina Panthers (W, 28-23)	2						
1/1/17	vs. Dallas Cowboys (W, 27-13)	2						
12/1/13	vs. Arizona Cardinals (W, 24-21)	2						

## 2017 GAME-BY-GAME STATISTICS (PHI)

		RE	CEIVIN	IG		SN	APS			
Date	Орр		GP/S	Rec	Yds	Avg	Lg	TD	No	Pct
Sep 10	at Was	W	1/1	8	93	11.6	23	0	60	88%
Sep 17	at KC	L	1/1	5	97	19.4	53	0	60	83%
Sep 24	NYG	W	1/1	8	55	6.9	12	1	75	99%
Oct 1	at LAC	W	1/1	5	81	16.2	38	0	60	76%
Oct 8	Ari	W	1/1	6	61	10.2	14	1	57	85%
Oct 12	at Car	W	1/1	2	18	9.0	17t	2	49	79%
Oct 23	Was	W	1/0	5	89	17.8	46	1	53	82%
Oct 29	SF	W	1/1	4	34	8.5	14	1	64	91%
Nov 5	Den	W	0/0		INA	ACTIVE	(HAM	ISTRI	NG)	
Nov 19	at Dal	W	1/1	2	8	4.0	6	0	60	94%
Nov 26	Chi	W	1/1	10	103	10.3	22	1	65	83%
Dec 3	at Sea	L	1/1	2	24	12.0	14	0	45	60%
Dec 10	at LAR	W	0/0		INA	CTIVE	(CON	CUSS	ION)	
Dec 17	at NYG	W	1/1	6	56	9.3	17	1	60	88%
Dec 25	Oak	W	1/1	9	81	9.0	25	0	56	82%
Dec 31	Dal	L	1/1	2	24	12.0	15	0	14	24%
Totals			14/13	74	824	11.1	53	8	778	69%
				PLAY	OFFS	3				
Jan 13	Atl	W	1/0	3	32	10.7	11	0	59	88%
Jan 21	Min	W	1/1	8	93	11.6	36	0	53	82%
Feb 4	at NE	W	1/1	7	67	9.6	19	1	64	85%
Totals 3/2			3/2	18	192	10.7	36	1	176	85%

## **CAREER HIGHLIGHTS** (Continued)

- Caught his first TD of the season and posted his second consecutive game with 10+ catches (10) and 100+ receiving yards (110) vs. Min. (10/7/18). Became the first Eagle to produce 10+ receptions and 100+ receiving yards in backto-back games since **Pete Pihos** from 12/4/55-12/11/55. Is the first NFL TE to accomplish the feat since **Tony Gonzalez** with Kansas City from 12/25/04-1/2/05
- Led the Eagles in both receptions (10) and receiving yards (112) at Ten. (9/30/18), marking his franchise-record 7th career game with 10+ receptions as well as his 7th career game with 100+ receiving yards
- Tied with Dallas Goedert for the team lead with 73 receiving yards in the win vs. Ind. (9/23/18). Ertz and Goedert became the first pair of Eagles TEs to record 70+ receiving yards in the same game since Ray Poage (5-142) and Pete Retzlaff (6-118) on 12/5/65 vs. Dallas
- Recorded his franchise-record 6th-career game with 10+ receptions after leading the team in receptions (11) and receiving yards (94) at TB (9/16/18). His 6 career games with 10+ receptions ranks 1st among NFL TEs since he entered the league in 2013

## 6-6 243 🕫 7th Year DOB: Jan. 20, 1989 (Age 29)

23

Austin, Texas

Westlake **High School** 



Arizona D3-12 (88th overall) by Philadelphia Acquired: FA-KC-2017

#### **MOST SUPER BOWL PASSING YARDS**

SUPER BOWL-WINNING OUARTERBACKS

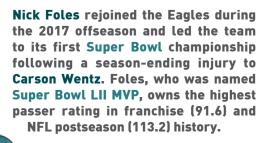
466	Tom Brady (NE) <i>(LI)</i>
414	Kurt Warner (StL) (XXXIV)
373	Nick Foles (Phi.) (LII)
357	Joe Montana (SF) <i>(XXIII)</i>
354	Tom Brady (NE) <i>(XXXVIII)</i>

### **COMPLETION PERCENTAGE**

**NFL SINGLE-POSTSEASON HISTORY** 

72.6%	Nick Foles (Phi.) (2017)
71.1%	Peyton Manning (Den.) (2013)
70.6%	Tom Brady (NE) (2007)
70.6%	Drew Brees (NO) (2009)
<b>68.9</b> %	Tom Brady (NE) (2014)

(min. 100 attempts)



## **HIGHEST PASSER RATING**

**EAGLES ALL-TIME HISTORY** 

Nick Foles (2012-14, 18)	91.6
Carson Wentz (2016-18)	89.9
Mike Vick (2009-13)	87.7
D. McNabb (1999-2009)	86.5
Sonny Jurgensen (1957-63)	79.1

(min. 600 attempts)

2017

**NFL POSTSEASON HISTORY** 

Nick Foles (2012-17)	113.2
Bart Starr (1956-71)	104.8
Kurt Warner (1998-2009)	102.8
Matt Ryan (2008-17)	100.8
Drew Brees (2001-17)	100.7

(min. 125 attempts)

#### 7 PASSING TOUCHDOWNS **NFL SINGLE-GAME HISTORY**



MANNING

9/5/13

vs. Bal.

at Was.



JOE KAPP 9/28/69 vs. Bal.



DREW

BREES

11/1/15

Y.A. TITTLE 10/28/62 vs. Was.



vs. NYT

NICK

FOLES

11/3/13

at Oak.

**ADRIAN** BURK 10/17/54



LUCKMAN 11/43/43 at NYG

							CAR	EEK S		ISTIC	5										
							PASS	ING						R	USHIN	G		OFF S	OFF SNAPS		
Year	Team	GP/S	Att	Cmp	Pct	Yds	Y/A	TD	Int	Lg	Sk/Yd	Rate	Att	Yds	Avg	Lg	TD	No	Pct		
2012	Philadelphia	7/6	265	161	60.8	1699	6.4	6	5	46	20/131	79.1	11	42	3.8	14	1	454	40%		
2013	Philadelphia	13/10	317	203	64.0	2891	9.1	27	2	63t	28/173	119.2	57	221	3.9	21	3	702	64%		
2014	Philadelphia	8/8	311	186	59.8	2163	7.0	13	10	68t	9/74	81.4	16	68	4.3	14	0	545	46%		
2015	St. Louis	11/11	337	190	56.4	2052	6.1	7	10	68	14/98	69.0	17	20	1.2	10	1	653	68%		
2016	Kansas City	3/1	55	36	65.5	410	7.5	3	0	49	4/34	105.9	4	-4	-1.0	-1	0	106	10%		
2017	Philadelphia	7/3	101	57	56.4	537	5.3	5	2	35	5/44	79.5	11	3	0.3	9	0	212	19%		
2018	Philadelphia	2/2	82	54	65.9	451	5.5	1	1	50	5/26	78.9	4	7	1.8	4	0	151	41%		
Totals	5	51/41	1468	887	60.4	10203	7.0	62	30	68t	85/580	87.0	120	357	3.0	21	5				
								PLA	YOFF	S				1							
2013	Philadelphia	1/1	33	23	69.7	195	5.9	2	0	40	2/19	105.0	1	3	3.0	3	0	58	100%		
2016	Kansas City	0/0	0	0		0		0	0		0/0		0	0			0	0	0%		
2017	Philadelphia	3/3	106	77	72.6	971	9.2	6	1	55	2/14	115.7	5	-2	-0.4	1	0	204	99%		
Totals	5	4/4	139	100	71.9	1166	8.4	8	1	55	4/33	113.2	6	1	0.2	3	0				
						A	DDITI	ONA	L ST/	TIST	ICS			1	1		1				

Fumbles/Lost: 29/13 - 2018 (2/1), 2017 (6/2); 2015 (5/2); 2014 (4/3); 2013 (4/2); 2012 (8/3) Postseason Fumbles/Lost: 2/0 - 2017 (2/0) Regular-season Receptions: 15-yard catch vs. Atl. (9/6/18) Postseason Receptions: 1-yard TD at NE (2/4/18) (Super Bowl LII)



	CAREER	HIGHS
Pass Attempts	62	10/26/14 at Ari.
Completions	36	10/26/14 at Ari.
Passing Yards	428	12/15/13 at Min.
Yards/Attempt	14.5	11/3/13 at Oak.
Passing Long	68t	9/7/14 vs. Jax.
Passing TDs	7	11/3/13 at Oak.
Completion %	84.0	12/22/13 vs. Chi.
Passer Rating	158.3	11/3/13 at Oak.
Rush Attempts	9	11/17/13 vs. Was.
Rushing Yards	47	11/17/13 vs. Was.
Rushing Long	21	12/15/13 at Min.
Rushing TDs	1	5x, last: 9/13/15 vs. Sea.

#### **CAREER HIGHLIGHTS**

- Led the Eagles to the first Super Bowl championship in franchise history in 2017 after taking over as the starting QB when Carson Wentz sustained a season-ending knee injury in Week 14 at L.A. Rams
- Became the first backup QB to win the Super Bowl since Tom Brady with New England in 2001. Only three QBs in NFL history have won the Super Bowl after starting 3-orfewer games in the regular season: Foles in 2017 (3), Jeff Hostetler with N.Y Giants in 1990 (2) and Doug Williams with Washington in 1987 (2)
- Named Super Bowl LII MVP after completing 28-of-43 (65.1%) attempts for 373 yards, 3 TDs, 1 INT and a 106.1 passer rating in the 41-33 victory over New England. Also became the first NFL QB to catch a TD in the Super Bowl when he caught a 1-yard pass from Trey Burton on fourth down on one of the most memorable trick plays in NFL history, known as the "Philly Special"
- Turned in one of the best postseason performances in NFL history in 2017, recording a 100+ passer rating in all 3 playoff games. Finished the stretch 77-of-106 (72.6%) for 971 yards, 6 TDs, 1 INT and a 115.7 passer rating
- In 2017, produced the highest completion percentage (72.6%) in NFL single-postseason history and 3rd-highest passer rating (115.7), behind Joe Flacco in 2012 (117.2) and Drew Brees in 2009 (117.0) (min. 100 attempts)
- Owns the highest passer rating in NFL postseason history (113.2) (min. 125 attempts). Is the only QB in NFL history to record a 100+ passer rating in each of his first 4 career playoff games (min. 20 attempts per game)

					20	18 GA	ME-BY	/-GAN	IE SI	TATIS	TICS	(PHILA	DELPH	IIA)							
								PAS	SING						R	USHIN	IG		SN	SNAPS	
Date	Орр		GP/S	Att	Cmp	Pct	Yds	Y/A	TD	Int	Lg	Sk/Yd	Rat	Att	Yds	Avg	Lg	TD	No	Pct	
Sep 6	Atl	W	1/1	34	19	55.9	117	3.4	0	1	18	2/13	50.7	1	-1	-1.0	-1	0	72	100%	
Sep 16	at TB	L	1/1	48	35	72.9	334	7.0	1	0	50	3/13	98.8	3	8	2.7	4	0	79	100%	
Sep 23	Ind	W	0/0								DI	D NOT PL	AY								
Sep 30	at Ten	L	0/0								DI	D NOT PL	AY								
Oct 7	Min	L	0/0								DI	D NOT PL	AY								
Oct 11	at NYG																				
Oct 21	Car																				
Oct 28	at Jax																				
Nov 11	Dal																				
Nov 18	at NO																				
Nov 25	NYG																				
Dec 3	Was																				
Dec 9	at Dal																				
Dec 16	at LAR																				
Dec 23	Hou																				
Dec 30	at Was																				
Totals	1		2/2	82	54	65.9	451	5.5	1	1	50	5/26	78.9	4	7	1.8	4	0	151	49%	

### **CAREER HIGHLIGHTS** (Continued)

- Ranks 1st in Eagles history with a 91.6 career QB rating (min. 600 attempts) and 10th all-time in passing yards (7,741)
- Selected to his first career Pro Bowl and earned Pro Bowl MVP honors following a career year in 2013. Completed 203-of-317 (64.0%) attempts for 2,891 yards, 27 TDs, 2 INTs and a 119.2 passer rating in only 10 starts
- Produced the best TD-INT ratio (27-2) in NFL history in 2013. Is the only QB in NFL history to record 20+ passing TDs with no more than 2 INTs
- Led the NFL in passer rating (119.2) in 2013. Became the first Eagle to lead the league in passer rating since **Tommy Thompson** in 1949 (84.4)
- In just his 9th career start at Oak. (11/3/13), became the seventh QB (now eight) in NFL history to throw 7 TDs in a single game, joining Peyton Manning (9/5/13 vs. Bal.), Joe Kapp (9/28/69 vs. Bal.), Y.A. Tittle (10/28/62 vs. Was.), George Blanda (11/19/61 vs. N.Y. Titans), Adrian Burk (10/17/54 at Was.) and Sid Luckman (11/14/43 at NYG)
- Is only the third QB in NFL history to throw 7 TDs with 0 INTs in a single game, joining Peyton Manning (9/5/13 vs. Bal.) and Y.A. Tittle (10/28/62 vs. Was.). Is the only NFL QB to do so before the start of the fourth quarter

#### 2018 - PHILADELPHIA EAGLES (2/2)

 Threw for 334 yards in the team's Week 2 loss at TB (9/16/18) marking his 11th 300-yard passing game as an Eagle, which ranks as the 4th-most 300-yard passing games in franchise history

	3+ PASSING TD GAMES (10)										
Date	Opponent	TDs									
11/3/13	at Oakland Raiders (W, 49-20)	7									
12/17/17	at New York Giants (W, 34-29)	4									
2/4/18	at New England Patriots (SB) (W, 41-33)	3									
1/21/18	vs. Minnesota Vikings (Conf.) (W, 38-7)	3									
10/4/15	at Arizona Cardinals (W, 24-22)	3									
9/21/14	vs. Washington Redskins (W, 37-34)	3									
12/15/13	at Minnesota Vikings (L, 30-48)	3									
12/1/13	vs. Arizona Cardinals (W, 24-21)	3									
11/10/13	at Green Bay Packers (W, 27-13)	3									
10/13/13	at Tampa Bay Buccaneers (W, 31-20)	3									

	300+ YARD GAMES (11)										
Date	Opponent	Yards									
12/15/13	at Minnesota Vikings (L, 30-48)	428									
10/26/14	at Arizona Cardinals (L, 20-24)	411									
11/3/13	at Oakland Raiders (W, 49-20)	406									
12/9/12	at Tampa Bay Buccaneers (W, 23-21)	381									
2/4/18	at New England Patriots (SB) (W, 41-33)	373									
1/21/18	vs. Minnesota Vikings (Conf.) (W, 38-7)	352									
12/23/12	vs. Washington Redskins (L, 20-27)	345									
9/16/18	at Tampa Bay Buccaneers (L, 21-27)	334									
9/15/14	at Indianapolis Colts (W, 30-27)	331									
9/21/14	vs. Washington Redskins (W, 37-34)	325									
9/7/14	vs. Jacksonville Jaguars (W, 34-17)	322									

					20	17 GA	ME-BY	/-GAN	NE ST	TATIS	STICS	S (PHILA	DELPH	IIA)						
								PAS	SING						R	USHIN	IG		SN	APS
Date	Opp		GP/S	Att	Cmp	Pct	Yds	Y/A	TD	Int	Lg	Sk/Yd	Rat	Att	Yds	Avg	Lg	TD	No	Pct
Sep 10	at Was	W	0/0								DI	D NOT PL	AY							
Sep 17	at KC	L	0/0		DID NOT PLAY															
Sep 24	NYG	W	0/0		DID NOT PLAY															
Oct 1	at LAC	W	0/0								DI	D NOT PL	AY							
Oct 8	Ari	W	0/0								DI	D NOT PL	AY							
Oct 12	at Car	W	0/0								DI	D NOT PL	AY							
Oct 23	Was	W	0/0								DI	D NOT PL	AY							
Oct 29	SF	W	1/0	0	0		0		0	0		0/0		2	-2	-1.0	-1	0	9	13%
Nov 5	Den	W	1/0	1	1	100.0	35	35.0	0	0	35	1/8	118.8	1	-1	-1.0	-1	0	14	20%
Nov 19	at Dal	W	0/0								DI	D NOT PL	AY							
Nov 26	Chi	W	1/0	3	3	100.0	21	7.0	0	0	22	0/0	95.8	4	-3	-0.8	0	0	11	14%
Dec 3	at Sea	L	0/0								DI	D NOT PL	AY					-		
Dec 10	at LAR	W	1/0	10	6	60.0	42	4.2	0	0	16	1/7	69.6	1	9	9.0	9	0	23	25%
Dec 17	at NYG	W	1/1	38	24	63.2	237	6.2	4	0	32	1/4	115.8	2	0	0.0	1	0	68	100%
Dec 25	Oak	W	1/1	38	19	50.0	163	4.3	1	1	25	2/25	59.4	0	0			0	68	100%
Dec 31	Dal	L	1/1	11	4	36.4	39	3.6	0	1	15	0/0	9.3	1	0	0.0	0	0	19	32%
Totals			7/3	101	57	56.4	537	5.3	5	2	35	5/44	79.5	11	3	0.4	9	0	212	19%
									PLA	YOFF	S									
Jan 13	Atl	W	1/1	30	23	76.7	246	8.2	0	0	32	1/8	100.1	5	-2	-0.4	1	0	67	100%
Jan 21	Min	W	1/1	33	26	78.8	352	10.7	3	0	53t	1/6	141.4	0	0			0	62	95%
Feb 4	at NE	W	1/1	43	28	65.1	373	8.7	3	1	55	0/0	106.1	0	0			0	75	100%
Totals	1		3/3	106	77	72.6	971	9.2	6	1	55	2/14	115.7	5	-2	-0.4	1	0	204	99%

## **CAREER HIGHLIGHTS** (Continued)

Started the season opener vs. Atl. (9/6/18) and led two second-half touchdown drives to help the Eagles defeat the Falcons 18-12. Became the first NFL QB to post receptions in consecutive games since Marc Bulger with the Rams in 2008 (according to ESPN Stats & Info) when he hauled in a 15-yard reception from WR Nelson Agholor on a third-down trick play in the 3rd quarter. The catch helped set up Philadelphia's first touchdown of the night

#### 2017 - PHILADELPHIA EAGLES (7/3, 3/3)


- Led the Eagles to the first Super Bowl championship in franchise history after taking over as the starting QB when Carson Wentz sustained a season-ending knee injury in Week 14 at L.A. Rams
- Named Super Bowl LII MVP after completing 28-of-43 (65.1%) attempts for 373 yards, 3 TDs, 1 INT and a 106.1 passer rating in the 41-33 victory over New England. Also became the first NFL QB to catch a TD in the Super Bowl when he caught a 1-yard pass from Trey Burton on fourth down on one of the most memorable trick plays in NFL history, known as the "Philly Special"
- Turned in one of the best postseason performances in NFL history, recording a 100+ passer rating in all 3 playoff games.

Finished the stretch 77-of-106 (72.6%) for 971 yards, 6 TDs, 1 INT and a 115.7 passer rating

- Produced the highest completion percentage (72.6%) in NFL single-postseason history and 3rd-highest passer rating (115.7), behind Joe Flacco with Baltimore in 2012 (117.2) and Drew Brees with New Orleans in 2009 (117.0) (min. 100 attempts)
- Became the first QB in franchise history to throw for 300+ yards (352), 3 TDs and 0 INTs in a playoff game in the 38-7 win vs. Min. (1/21/18) in the NFC Championship
- Earned his first career playoff win in the 15-10 victory vs. Atl. (1/13/18) in the Divisional Round. Completed 23-of-30 (76.7%) attempts for 246 yards and a 100.1 passer rating. His 76.7% completion percentage was the highest single-game mark in Eagles postseason history
- Threw for 237 yards, 4 TDs, 0 INTs and a 115.8 passer rating in the 34-29 win at NYG (12/17/17), which marked his first start as an Eagle since the 2014 season. The win secured a first-round playoff bye for Philadelphia
- Relieved an injured Carson Wentz trailing, 31-35, in the fourth quarter at LAR (12/10/17) and led back-to-back scoring drives to give the Eagles a 37-35 lead. Philadelphia won, 43-35, to clinch its first NFC East title since 2013. Marked his 7th career game-winning drive and 6th career fourth-quarter comeback

#### **BELIEVE IT**

In July 2018, Foles published an autobiography, **Believe It**, which was written with Joshua Cooley through Tyndale House. The book, which recounts Foles' "journey of success, failure and overcoming the odds," debuted at No. 5 on the *New York Times*' best-seller list for hardcover nonfiction and additionally appeared on the *Publishers Weekly* and *USA Today* best-seller lists. Foles donated 100 percent of *Believe It*'s profits to charity.





#### **BEST CHAMPIONSHIP PERFORMANCE**

At the 26th annual **ESPY Awards** in July 2018, Foles was awarded the ESPY for "**Best Championship Performance**," beating out Villanova's Donte DiVincenzo, Golden State Warriors' Kevin Durant and Houston Astros' George Springer for the honor. Foles delivered a powerful and passionate acceptance speech:

"It's been a crazy career. If any of y'all know my career path, it doesn't make sense. But you know, I'm here right now. My teammates, coaches, you know what, we faced so much adversity this year, we have an amazing team. It's so much fun to go to work in that locker room every single day. I couldn't have done it without y'all. We see what happened. We won the first Super Bowl in Philadelphia history, so we've got a special group of guys.

And then to the Philadelphia fans. Y'all get a (bad) rap everywhere, but the passion, y'all bring it every single day. So thank y'all. And finally, there's a lot of kids watching this and it's kind of been the theme. There are going to be people who doubt you. Don't listen to them. What matters is what's in here (taps on chest) and the people who love you and support you. Go out there every day and be bold. Thank you."



	100+ RATING GAMES (19)	
Date	Opponent	Rating
11/3/13	at Oakland Raiders (W, 49-20)	158.3
11/10/13	at Green Bay Packers (W, 27-13)	149.3
1/21/18	vs. Minnesota Vikings (Conf.) (W, 38-7)	141.4
10/30/16	at Indianapolis Colts (W, 30-14)	135.2
10/13/13	at Tampa Bay Buccaneers (W, 31-20)	133.3
12/22/13	vs. Chicago Bears (W, 54-11)	131.7
10/4/15	at Arizona Cardinals (W, 24-22)	126.9
12/29/13	at Dallas Cowboys (W, 24-22)	124.4
12/17/17	at New York Giants (W, 34-29)	115.8
9/13/15	vs. Seattle Seahawks (W, 34-31)	115.8
10/6/13	at New York Giants (W, 36-21)	114.9
9/21/14	vs. Washington Redskins (W, 37-34)	114.4
12/1/13	vs. Arizona Cardinals (W, 24-21)	112.0
2/4/18	at New England Patriots (SB) (W, 41-33)	106.1
1/4/14	vs. New Orleans Saints (WC) (L, 24-26)	105.0
11/17/13	vs. Washington Redskins (W, 24-16)	104.3
12/15/13	at Minnesota Vikings (L, 30-48)	103.5
11/1/15	vs. San Francisco 49ers (W, 27-6)	101.9
1/13/18	vs. Atlanta Falcons (Div.) (W, 15-10)	100.1

MONTHLY AWARDS (1)										
Award	Month	Year								
NFC Offensive Player of the Month	November	2013								

WEEKLY AWARDS (2)										
Award	Week	Year								
NFC Offensive Player of the Week	Week 9	2013								
NFC Offensive Player of the Week	Week 6	2013								

# LB NATHAN GERRY 47

## **6-2 | 230** @ 2nd Year DOB: Feb. 23, 1995 (Age 23)

Sioux Falls, South Dakota

Washington 🟠 High School



**Nebraska** D5b-17 (184th overall) by Philadelphia

### **MOST INTERCEPTIONS**

NCAA SAFETIES (2014-16)

14	Gerod Holliman (Louisville)
14	Xavier Woods (La. Tech)
13	Nathan Gerry (Nebraska)
12	Dylan Hainos (Toyas)

## **THREE STEP DROP**

First job: Host at Famous Dave's

- Best player he ever lined up against: Lions RB Ameer Abdullah
- Player he models his game after: Vikings S Harrison Smith

Moment left star stuck:

"My first preseason game. I was on the sidelines and Green Bay made a play on our sideline and I was like, 'Oh wow, that's Clay Matthews.' That was probably the first one that I was really star struck by."

Favorite quote: "A winner never quits and a quitter nevers wins." Nathan Gerry (pronounced GARY) was selected by the Eagles in the 5th round (184th overall) of the 2017 NFL Draft. Formerly a safety at Nebraska, Gerry made the transition to linebacker as a rookie and saw action primarily on the special teams units. He finished tied for 6th on the team with 181 special teams snaps and registered 6 special teams tackles in 10 games.

#### SPECIAL TEAMS SNAPS EAGLES PLAYERS IN 2017

Kamu Grugier-Hill	345 (75%)
Trey Burton	308 (67%)
Najee Goode	293 (64%)
Corey Clement	291 (64%)
Mack Hollins	<b>232</b> (51%)
Nathan Gerry	181 (40%)
Corey Graham	181 (40%)

Gerry ranked 2nd among Eagles rookies with 6 special teams tackles in 2017, trailing only Corey Clement (10).

## **CAREER HIGHLIGHTS**

#### 2017 - PHILADELPHIA EAGLES (10/1, 3/0)

- Finished tied for 6th on the team with 181 special teams snaps and registered 6 special teams tackles
- Saw the first defensive action of his NFL career vs. Dal. (12/31/17) and recorded 1 solo tackle and 1 PD

### **COLLEGE HIGHLIGHTS**

Named a Bednarik Award semifinalist, earned All-America recognition and received first-team All-Big Ten honors as a senior in 2016. Played in 11 games (all starts) and finished 2nd on the team with 74 tackles. Added 4 INTs for the third-consecutive season

EAGLES

開

# LB NATHAN GERRY 47

							CAREE	R ST/	ATIST	ICS								
TACKLES PASS DEFENSE FUMBLES DEF SNA													SNAPS					
Year	Team	GP/S	Total	Solo	Asst	TFL	Sacks	Int	Yds	Lg	TD	PD	QPH	FF	FR	Yds	No	Pct
2017	Philadelphia	10/1	1	1	0	0	0.0	0	0		0	1	0	0	0	0	20	2%
2018	Philadelphia	5/1	1	1	0	0	0.0	0	0		0	1	0	0	0	0	31	10%
Totals 15/		15/2	2	2	0	0	0.0	0	0		0	2	0	0	0	0		
							P	LAYO	FFS									
2017	Philadelphia	3/0	0	0	0	0	0.0	0	0		0	0	0	0	0	0	1	1%
Totals	5	3/0	0	0	0	0	0.0	0	0		0	0	0	0	0	0		
		1	1		1	A	DDITIO	NAL S	TATIS	TICS	1	1	1	1		1		

Special Teams Tackles: 6 - 2017 (6)

CAREER HIGHS										
Tackles	1	2x, last: 9/6/18 vs. Atl.								
Sacks										
INTs										
PDs	1	2x, last: 9/6/18 vs. Atl.								
FFs										
FRs										



#### BIRDSEED

Gerry is the son of Kelli and Brian Gerry. During college, Gerry majored in sociology and volunteered his time with team hospital visits, Big Brothers/Big Sisters and Uplifting Athletes.

Gerry helped lead Washington (SD) High School's football team to a 48-3 record and three state championships. He was a two-way starter, playing running back and wide receiver. Gerry also handled kicking and punting duties as a senior.

Gerry was also a track standout in high school, winning his second straight 200-meter state title as a senior as well as the 100-meter event. Gerry set the state record in the 200 meters with a time of 21.52.

🛛 @NathanGerry 🛛 🔟 @nathangerry

**2018 GAME-BY-GAME STATISTICS (PHI)** GP/S Tot Solo Int PD Sk FF FR Snaps Pct Date Opp Atl W 1/1 1 1 0.0 0 1 0 0 26 37% Sep 6 Sep 16 at TB L 1/0 0 0 0.0 0 0 0 0 4 7% 1/0 W 0 0 0.0 0 0 0 0 0% Sep 23 Ind Ω 1 Sep 30 at Ten L 1/0 0 0 0.0 0 0 0 0 1% Oct 7 Min L 1/0 0 0 0.0 0 0 0 0 0 0% Oct 11 at NYG Oct 21 Car Oct 28 at Jax Nov 11 Dal Nov 18 at NO Nov 25 NYG Dec 3 Was Dec 9 at Dal Dec 16 at LAR Dec 23 Hou Dec 30 at Was Totals 5/1 1 1 0.0 0 1 0 0 31 10%

## **COLLEGE HIGHLIGHTS** (Continued)

- Voted third-team All-Big Ten by the media as a junior in 2015 after leading the Huskers with 79 tackles and 4 INTs
- Earned Honorable Mention All-Big Ten accolades as a sophomore in 2014. Started every game and led Nebraska with a career-high 5 INTs, all in conference games. Totaled a career-high 15 tackles and an INT at Iowa (11/28/14) to earn Big Ten Defensive Player of the Week honors

#### TRANSACTIONS

2017	Drafted by PHI in 5th round (184th overall)
	Signed 4-year contract
9/2/17	Waived by PHI
9/4/17	Signed by PHI to practice squad
10/19/17	Signed by PHI from practice squad to active roster

# WR SHELTON GIBSON 18

# **5-11 | 191 March 20, 1995 (Age 23)**

Cleveland, Ohio

Cleveland Heights High School



West Virginia D5a-17 (166th overall) by Philadelphia

### **MOST RECEIVING TDS**

**BIG 12 CONFERENCE PLAYERS (2015-16)** 

21	Dede Westbrook (Oklahoma)
20	Corey Coleman (Baylor)
20	James Washington (OSU)
19	K.D. Cannon (Baylor)
17	Shelton Gibson (WVU)

### **THREE STEP DROP**

Nickname: Gibby

First job: Busboy and dishwasher at Asian stir-fry restaurant

Favorite movies: Rugrats in Paris and Homeward Bound: The Incredible Journey

Favorite TV show: Quantico

Favorite meal: Hot wings and fries with ranch dressing

Three favorite throwback jerseys: Michael Jordan, Space Jam Tune Squad; LeBron James, Cleveland Cavaliers; Coco Crisp, Cleveland Indians



FAGLES

Originally selected by the Eagles in the 5th round (166th overall) of the 2017 NFL Draft, Shelton Gibson carved out a special teams role as a gunner on the punt team in his debut season. An All-Big 12 honoree at West Virginia, Gibson ranked 2nd in the NCAA in yards per reception (23.0) from 2015-16.

## **RECEIVING AVERAGE**

NCAA PLAYERS (2015-16)

Jalen Robinette (Air Force)	26.2
Shelton Gibson (WVU)	23.0
Mack Hollins (UNC)	22.9
Chris Moore (Cincinnati)	21.8
Bryce Treggs (California)	21.2

(min. 40 receptions)

## **CAREER HIGHLIGHTS**

#### 2018 - PHILADELPHIA EAGLES (5/0)

 Hauled in a career-long 48-yard reception from QB Carson Wentz vs. Min. (10/7/18)

. . . . . . . . . . . . . . . .

#### 2017 - PHILADELPHIA EAGLES (5/0, 3/0)

- Saw action primarily as a gunner on the punt team in the second half of the season. Played 44 special teams snaps and posted 1 special teams tackle
- Recorded the first 2 receptions of his career for 11 yards in the season finale vs. Dal. (12/31/17)
- Made his NFL debut in the 31-3 win vs. Chi. (11/26/17)

### **COLLEGE HIGHLIGHTS**

- Totaled 84 receptions for 1,898 yards (22.6 avg.) and 17 TDs in 38 career games at West Virginia. Also recorded 53 kickoff returns for 1,244 yards (23.5 avg.)
- Earned second-team All-Big 12 honors after ranking 4th in the NCAA in receiving average (22.1) as a junior in 2016. Registered career highs in receptions (43) and receiving yards (951)

# WR SHELTON GIBSON 18

	CAREER STATISTICS													
RECEIVING OFF SNAPS KICK RETURNS														
Year	Team	GP/S	Rec	Yds	Avg	Lg	TD	No	Pct	Ret	Yds	Avg	Lg	TD
2017	Philadelphia	5/0	2	11	5.5	6	0	17	2%	0	0			0
2018	Philadelphia	5/0	1	48	48.0	48	0	52	14%	2	43	21.5	30	0
Total	Totals		3	59	19.7	48	0			2	43	21.5	30	0
						PL	AYOFFS							
2017	Philadelphia	3/0	0	0			0	0	0%	0	0			0
Totals		3/0	0	0			0			0	0			0
	ADDITIONAL STATISTICS													

**Special Teams Tackles:** 2 - 2018 (1); 2017 (1)

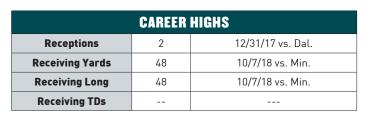
	2018 GAME-BY-GAME STATISTICS (PHI)														
	RECEIVING SNAPS KICK RETURNS														
Date	Орр		GP/S	Rec	Yds	Avg	Lg	TD	No	Pct	Ret	Yds	Avg	Lg	TD
Sep 6	Atl	W	1/0	0	0			0	4	6%	2	43	21.5	30	0
Sep 16	at TB	L	1/0	0	0			0	35	44%	0	0			0
Sep 23	Ind	W	1/0	0	0			0	1	1%	0	0			0
Sep 30	at Ten	L	1/0	0	0			0	3	4%	0	0			0
Oct 7	Min	L	1/0	1	48	48.0	48	0	9	15%	0	0			0
Oct 11	at NYG														
Oct 21	Car														
Oct 28	at Jax														
Nov 11	Dal														
Nov 18	at NO														
Nov 25	NYG														
Dec 3	Was														
Dec 9	at Dal														
Dec 16	at LAR														
Dec 23	Hou														
Dec 30	at Was														
Totals	I		5/0	1	48	48.0	48	0	52	14%	2	43	21.5	30	0

#### BIRDSEED

Gibson is the son of Shalett and Shelton Gibson and has four siblings. He majored in multi-disciplinary studies.

Gibson prepped at Cleveland Heights HS (Cleveland, OH), where he finished with 700 receiving yards as a senior while scoring as a receiver, rusher, kickoff returner, punt returner and passed for a TD.

Gibson also lettered in track and field, participating in sprints and relays.







## TE DALLAS GOEDERT 88

## **6-5 | 256** @ <u>Rookie</u> DOB: Jan. 3, 1995 (Age 23)

5.7

Britton, South Dakota

> Britton-Hecla High School



**South Dakota State** D2-18 (49th overall) by Philadelphia

## **MOST RECEIVING YARDS**

NCAA FCS PLAYERS (2016-17)

2,404	Dallas Goedert (SDSU)*
2,410	Keelan Doss (UC Davis)
2,570	Troy Pelletier (Lehigh)
2,652	Nathan Stewart (SHSU)

\* Led all NCAA FCS tight ends

NCAA FCS TIGHT ENDS IN 2017

1,111Dallas Goedert (SDSU)817Donald Parham (Stetson)773Andrew Vollert (Weber St.)

### **THREE STEP DROP**

First job: Owned a lawn care company

Surprisingly good at: Unicycling

Players he models his game after: Zach Ertz and Travis Kelce

Favorite athletes growing up: Brett Favre and Aaron Rodgers

Favorite TV show: *The Office* 

Favorite music: Country, Sam Hunt

Originally selected by the Eagles in the 2nd round (49th overall) of the 2018 NFL Draft, Dallas Goedert (pronounced GOD-ert) was a two-time FCS All-American (2016-17) at South Dakota State, where he amassed 1,000+ receiving yards as a junior and senior and totaled a schoolrecord 92 catches in 2016.

#### MOST RECEPTIONS NCAA FCS PLAYERS (2016-17)

. . . . . . . . . . . . . . . . .

•	/	
Troy Pelletier (Lehigh)	201	
Keelan Doss (UC Davis)	181	
Justin Watson (Penn)	170	
Dallas Goedert (SDSU)*	164	

\* Led all NCAA FCS tight ends

NCAA FCS TIGHT ENDS IN 2017

Dallas Goedert (SDSU)	72
A. Vollert (Weber St.)	61
Donald Parham (Stetson)	58

### **MOST RECEIVING TDs**

NCAA FCS TIGHT ENDS (2016-17)

Ross Dwelley (San Diego)	20	
Dallas Goedert (SDSU)	18	
Andrew Vollert (Weber St.)	12	

## **CAREER HIGHLIGHTS**

#### 2018 - PHILADELPHIA EAGLES (5/2)

Led the team in receptions (7) and receiving yards (73) in Week 3 vs. Ind. (9/23/18) and hauled in his first NFL TD on a 13-yard catch from QB Carson Wentz on the game's opening drive. Became the first Eagles rookie TE with 70+ receiving yards and 1+ TD in a single game since Keith Jackson on 12/18/88 at Dal. (92 yards, 1 TD). Fellow TE Zach Ertz finished the game with 5 catches for 73 yards and the two became the first Eagles TE duo to register 70+ receiving yards in the same game since Ray Poage (5 receptions, 142 yards) and Pete Retzlaff (6 receptions, 118 yards) on 12/5/65 vs. Dal.

Made his NFL debut vs. Atl. (9/6/18) and caught one pass for 4 yards

	CAREER STATISTICS											
RECEIVING OFF SNAPS												
Year	Team	GP/S	Rec	Yds	Avg	Lg	TD	No	Pct			
2018	Philadelphia 5/2		12	106	7.3	19	1	155	42%			
Totals	5	5/2	12	106	7.3	19	1					

	CAREER HIGHS										
Receptions	7	9/23/18 vs. Ind.									
Receiving Yards	73	9/23/18 vs. Ind.									
Receiving Long	19	9/23/18 vs. Ind.									
Receiving TDs	1	9/23/18 vs. Ind.									

	2018	GAN	ИЕ-ВУ	-GAN	AE SI	TATIS	TICS	(PH			
					RE	CEIVIN	IG		SNAPS		
Date	Орр		GP/S	Rec	Yds	Avg	Lg	TD	No	Pct	
Sep 6	Atl	W	1/0	1	4	4.0	4	0	17	24%	
Sep 16	at TB	L	1/0	0	0			0	17	22%	
Sep 23	Ind	W	1/1	7	73	10.4	19	1	55	67%	
Sep 30	at Ten	L	1/1	2	13	6.5	10	0	31	40%	
Oct 7	Min	L	1/0	2	16	8.0	11	0	35	59%	
Oct 11	at NYG										
Oct 21	Car										
Oct 28	at Jax										
Nov 11	Dal										
Nov 18	at NO										
Nov 25	NYG										
Dec 3	Was										
Dec 9	at Dal										
Dec 16	at LAR										
Dec 23	Hou										
Dec 30	at Was										
Totals	·		5/2	12	106	7.3	19	1	155	42%	



### **EXPERT UNICYCLIST**

Goedert is not just an athlete in the traditional sense - he is also a skilled unicyclist. "I was looking through the JCPenney catalog one day - the Christmas catalog, the thick one. I saw a unicycle and I told my mom that I wanted one. She said, 'Well, your grandpa has a bunch of unicycles. We used to ride them all the time.' So I said, 'Can we go get one?' Let's do it.' So I learned how. I have three other cousins that know how, too. And we ride in parades or centennials, 125th, Fourth of July parades in small towns around Britain. It was one of the biggest attractions in the parade, people love seeing it." Perhaps the greatest feat of Goedert's unicycling career is learning how to ride a six-foot unicycle, which he says requires starting off the back of a truck.

### **DALLAS IN PHILLY**

Goedert's first name, Dallas, comes from his dad, who was a Dallas Cowboys fan, though his stepdad raised him to root for the Green Bay Packers. That being said, Goedert assures that everyone in his family now loves the Eagles. Additionally, shortly after he was selected by Philadelphia in the 2nd round of the 2018 NFL Draft, Goedert took notice of a handful of GoFundMe pages lobbying for him to change his name to 'Philly.'

"We're going to have a little bit of trouble with that, but hopefully I can make enough plays that they'll get over [my name being Dallas]."

## **BASKETBALL STAR**

Goedert was a very talented basketball player and considers the sport his first 'true love.' However, his mom helped him focus on football with some friendly advice. "She said I'm going to have a better chance playing college football than basketball because 22 people start in football and only five start in basketball. I think she was just telling me that being 6'5" is being too short to be a three, four or five guy in the NBA."

Goedert definitely notices the impact that basketball has had on his football career. "Beating man coverage is a lot like driving to the hole, doing a crossover to get by somebody. And then any time you're in the red zone you're using your body like you're boxing out, or go up and catch a fade ball like you are high-pointing a rebound. A lot of things translate."

#### BIRDSEED

Goedert was a two-time honorable mention all-state selection and three-time all-conference pick in both football and basketball at Britton-Hecla High School.



# **DE BRANDON GRAHAM 55**

AP

2016

## 6-2 265 🕷 9th Year **DOB: April 3, 1988 (Age 30)**

Detroit. **Michigan** 

Crockett Vocational **Technical** 



**Michigan** D1-10 (13th overall) by Philadelphia

#### **TACKLES FOR LOSS**

**EAGLES PLAYERS IN 2017** 

16	Brandon Graham
13	Vinny Curry
11	Malcolm Jenkins
9	Derek Barnett
9	Tim Jernigan

### **THREE STEP DROP**

**Bucket list: Drive a NASCAR car** 

First jersey: Dave Bing, Detroit Pistons

First job: Working the grill at McDonald's

Favorite Halloween costume: Batman, when he was 10 years old

Favorite movie: Equalizer

Favorite book: New Money: Staying Rich by Phillip **Buchanon** 

Favorite quote: "Those who stay, will be champions." - Bo Schembechler



**Originally selected by Philadelphia with** the 13th-overall pick in the 2010 NFL Draft, Brandon Graham is the longesttenured member of the Eagles defense. In 2017, Graham was named a Pro Bowl first alternate after leading the team with career highs in sacks (9.5).

## MOST SACKS

**EAGLES PLAYERS IN 2017** 

Brandon Graham	9.5	
Fletcher Cox	5.5	
Derek Barnett	5.0	
Chris Long	5.0	

#### **MOST FORCED FUMBLES NFL PLAYERS SINCE 2014**

Lavonte David (TB)	15
Chandler Jones (Ari.)	14
Bruce Irvin (Oak.)	13
Khalil Mack (Chi.)	13
Jamie Collins (Cle.)	12
Ryan Kerrigan (Was.)	12
Von Miller (Den.)	12
Julius Peppers (Car.)	12
Robert Quinn (LAR)	12
Cameron Wake (Mia.)	12
Brandon Graham (Phi.)	11
2 Others Tied With	11

### **CAREER HIGHLIGHTS**

- Recorded the top defensive play of Super Bowl LII when he strip-sacked Patriots QB Tom Brady in the fourth quarter (recovered by **Derek Barnett**). The takeaway set up a 46-yard FG by Jake Elliott that gave the Eagles a 41-33 lead with 1:05 remaining
- Is tied for 6th in franchise history with 39.5 career sacks
- Voted second-team All-Pro in 2016
- Is tied for 10th in FFs (11) in the NFL since 2014

# DE BRANDON GRAHAM 55

							CAREE	R ST/	TIST	CS								
				-	TACKLES	5			I	PASS D	EFENS	E		F	UMBLE	S	DEF S	NAPS
Year	Team	GP/S	Total	Solo	Asst	TFL	Sacks	Int	Yds	Lg	TD	PD	QPH	FF	FR	Yds	No	Pct
2010	Philadelphia	13/6	19	12	7	1	3.0	0	0		0	0	13	2	0	0	N/A	N/A
2011	Philadelphia	3/0	4	2	2	1	0.0	0	0		0	0	1	0	0	0	N/A	N/A
2012	Philadelphia	16/6	50	34	16	7	5.5	0	0		0	1	27	2	1	0	420	40%
2013	Philadelphia	16/0	21	14	7	2	3.0	0	0		0	0	7	1	0	0	323	27%
2014	Philadelphia	16/1	43	29	14	13.5	5.5	0	0		0	0	18	4	0	0	499	43%
2015	Philadelphia	16/10	63	44	19	12.5	6.5	0	0		0	1	7	3	0	0	858	71%
2016	Philadelphia	16/16	64	50	14	14	5.5	0	0		0	1	30	2	1	4	764	75%
2017	Philadelphia	15/15	51	43	8	16	9.5	0	0		0	1	27	2	1	0	666	65%
2018	Philadelphia	5/5	16	13	3	4	1.0	0	0		0	0	5	0	0	0	212	66%
Total	5	116/59	331	241	90	71	39.5	0	0		0	4	135	15	3	4		
							P	LAYO	FFS				·					
2010	Philadelphia	0/0					PLACE	ED ON I	INJURE	D RESI	ERVE (M	(NEE) (	N 12/1	4/10				
2013	Philadelphia	1/0	2	1	1	0	1.0	0	0		0	0	1	0	0	0	22	31%
2017	Philadelphia	3/3	5	4	1	0	1.0	0	0		0	0	13	1	0	0	162	79%
Total	5	3/2	7	5	2	0	2.0	0	0		0	0	14	1	0	0		
		·				A	DITIO	NAL S	TATIS	TICS								
Sneci	al Teams Tackl	<b>es.</b> 15 - '	2017 (8)	. 2013 (5	7)													

**Special leams lackles:** 15 - 2014 (8); 2013 (7)

	CAREER	HIGHS
Tackles	10	12/13/12 vs. Cin.
Sacks	2.5	12/13/12 vs. Cin.
INTs		
PDs	1	4x, last: 10/23/17 vs. Was.
FFs	2	11/8/15 at Dal.
FRs	1	2x, last: 9/25/16 vs. Pit.



#### **BIGGEST INFLUENCE**

Graham names his mother, Tasha Graham, as being the most influential person in his life. A cancer survivor, Tasha was diagnosed with leukemia at a young age. She spent most of her life working at a Chrysler auto plant to support Brandon and his three sisters.

Recalled Tasha, "The doctors told me I would never be able to have kids, so I cherish them because of that. When I was working at Chrysler, working hard, trying to make ends meet, it was for them and Brandon saw that."

#### **THE SELECT 100**

Graham organized a co-ed, high school football camp in Michigan called the Select 100 that takes 10 students (five boys and five girls) from each of Detroit's 20 public schools. The inaugural camp helps promote teamwork, confidence through sports and self esteem.

#### **FUTURE PLANS**

Graham is currently nine credits shy of obtaining a degree in sports management and plans to finish following his football career. He has also taken an interest in sports broadcasting and would like to attend the NFL's Broadcast Boot Camp.

#### **HIGH SCHOOL STANDOUT**

Graham was a four-year starter at Crockett Vocational Technical (Detroit, MI) and earned *Parade, EA Sports* and *USA Today* first-team All-America honors as a senior. That year, he was also named the Michigan Gatorade Player of the Year. Graham recorded 307 tackles, including 112 TFL, 56 sacks, 16 FRs, 6 FFs and 2 INTs during his high school career. Additionally, Graham averaged more than 40 yards per attempt as a punter. Outside of football, Graham lettered in basketball and track and field. He regularly donates uniforms and equipment to his high school alma mater.

## DE BRANDON GRAHAM 55

	201	8 0	AME	-BY-	GAN	IE ST	TATI	STI	CS	(PH	)	
Date	Opp		GP/S	Tot	Solo	Sk	Int	PD	FF	FR	Snaps	Pct
Sep 6	Atl	W	1/1	2	2	0.0	0	0	0	0	46	66%
Sep 16	at TB	L	1/1	8	6	0.0	0	0	0	0	39	67%
Sep 23	Ind	W	1/1	2	2	0.0	0	0	0	0	34	58%
Sep 30	at Ten	L	1/1	4	3	0.0	0	0	0	0	41	58%
Oct 7	Min	L	1/1			1.0	0		0	0	52	84%
Oct 11	at NYG											
Oct 21	Car											
Oct 28	at Jax											
Nov 11	Dal											
Nov 18	at NO											
Nov 25	NYG											
Dec 3	Was											
Dec 9	at Dal											
Dec 16	at LAR											
Dec 23	Hou											
Dec 30	at Was											
Totals			5/5	16	13	1.0	0	0	0	0	212	66%

### **CAREER HIGHLIGHTS (Continued)**

#### 2017 - PHILADELPHIA EAGLES (15/15, 3/3)

- Recorded the top defensive play of Super Bowl LII when he strip-sacked Patriots QB Tom Brady in the fourth quarter (recovered by Derek Barnett). The takeaway set up a 46yard FG by Jake Elliott that gave the Eagles a 41-33 lead with 1:05 remaining
- Named a Pro Bowl first alternate after leading the team with a career-high 9.5 sacks, which are the most by an Eagle since Fletcher Cox in 2015 (9.5)
- Sealed the victory with a 16-yard fumble recovery TD forced by Nigel Bradham in the 43-35 win at LAR (12/10/17). Marked the first TD of his NFL career
- Recorded 2.0 sacks at Was. (9/10/17), including a strip-sack of Redskins QB Kirk Cousins that led to a 20-yard fumble recovery TD by Fletcher Cox

#### 2016 - PHILADELPHIA EAGLES (16/16)

- Named second-team All-Pro by the Associated Press and voted a first alternate to the Pro Bowl after leading the NFL with 78 combined sacks, hurries and QB knockdowns (according to Stats LLC)
- Started all 16 games for the first time in his career and led the Eagles with career highs in TFL (14) and hurries (30)
- Was a disruptive force throughout a 21-10 win vs. Min. (10/23/16), recording 3 tackles (2 solo), 6 hurries and a strip-sack of Vikings QB Sam Bradford
- Registered sacks in 3 straight games to open the year, becoming the first Eagle to accomplish that feat since Jason Babin, Trent Cole and Cullen Jenkins in 2011

	201	7 0	AME	-BY-	GAN	IE ST	<b>TATI</b>	STI	CS	(PH	)	
Date	Opp		GP/S	Tot	Solo	Sk	Int	PD	FF	FR	Snaps	Pct
Sep 10	at Was	W	1/1	4	3	2.0	0	0	1	0	43	68%
Sep 17	at KC	L	1/1	5	5	0.5	0	0	0	0	38	72%
Sep 24	NYG	W	1/1	1	1	0.0	0	0	0	0	46	67%
Oct 1	at LAC	W	1/1	2	1	0.0	0	0	0	0	44	77%
Oct 8	Ari	W	1/1	4	4	1.0	0	0	0	0	43	72%
Oct 12	at Car	W	1/1	3	1	0.5	0	0	0	0	62	76%
Oct 23	Was	W	1/1	1	1	0.0	0	1	0	0	44	69%
Oct 29	SF	W	1/1	3	2	1.0	0	0	0	0	44	67%
Nov 5	Den	W	1/1	5	5	0.0	0	0	0	0	40	62%
Nov 19	at Dal	W	1/1	4	4	1.0	0	0	0	0	44	70%
Nov 26	Chi	W	1/1	5	5	1.0	0	0	1	0	34	62%
Dec 3	at Sea	L	1/1	5	4	1.5	0	0	0	0	47	76%
Dec 10	at LAR	W	1/1	1	1	0.0	0	0	0	1	36	75%
Dec 17	at NYG	W	1/1	4	3	1.0	0	0	0	0	63	72%
Dec 25	Oak	W	1/1	4	3	0.0	0	0	0	0	38	55%
Dec 31	Dal	L	0/0			IN	IACT	IVE (	ANK	LE)		
Totals			15/15	51	43	9.5	0	1	2	1	666	65%
				P	PLAY	OFFS	5					
Jan 13	Atl	W	1/1	3	2	0.0	0	0	0	0	57	90%
Jan 21	Min	W	1/1	0	0	0.0	0	0	0	0	53	79%
Feb 4	at NE	W	1/1	2	2	1.0	0	0	1	0	52	68%
Totals		3/3	5	4	1.0	0	0	1	0	162	<b>79</b> %	



BIRDSEED

#### @brandongraham55

Graham is the son of Tasha Graham and Derrick Walton and has three younger sisters: Brittany, Mikayla and Brianna. Graham married Carlyne Williams in 2014 and resides in Philadelphia. The couple gave birth to their first child, daughter Emerson, in the winter of 2016. They also have a cocker spaniel named Midnight.

Graham began playing football as a linebacker, center and running back for the Detroit Giants when he was 7 years old. His greatest love besides football growing up was doing flips in gymnastics. "I started doing it when I was young and I just got better and better. It's really fun. I can do about 10 in a row now."

	201	60	AME	-BY-	GAN	IE ST	TATI	STI	CS	(PH	)	
Date	Opp		GP/S	Tot	Solo	Sk	Int	PD	FF	FR	Snaps	Pct
Sep 11	Cle	W	1/1	3	2	1.0	0	0	1	0	36	69%
Sep 19	at Chi	W	1/1	4	4	1.0	0	0	0	0	37	71%
Sep 25	Pit	W	1/1	4	2	1.0	0	0	0	1	42	70%
Oct 9	at Det	L	1/1	6	5	0.0	0	0	0	0	53	87%
Oct 16	at Was	L	1/1	3	2	0.0	0	0	0	0	57	77%
Oct 23	Min	W	1/1	3	2	1.0	0	0	1	0	57	75%
Oct 30	at Dal	L	1/1	6	4	0.0	0	1	0	0	64	82%
Nov 6	at NYG	L	1/1	1	1	0.0	0	0	0	0	52	81%
Nov 13	Atl	W	1/1	3	3	1.0	0	0	0	0	38	76%
Nov 20	at Sea	L	1/1	2	1	0.0	0	0	0	0	48	72%
Nov 28	GB	L	1/1	6	5	0.0	0	0	0	0	54	76%
Dec 4	at Cin	L	1/1	9	9	0.0	0	0	0	0	49	77%
Dec 11	Was	L	1/1	2	2	0.0	0	0	0	0	33	79%
Dec 18	at Bal	L	1/1	6	3	0.5	0	0	0	0	43	74%
Dec 22	NYG	W	1/1	4	3	0.0	0	0	0	0	63	71%
Jan 1	Dal	W	1/1	2	2	0.0	0	0	0	0	38	68%
Totals	Totals			64	50	5.5	0	1	2	1	764	75%



	MULTI-SACK GAMES (8)											
Date	Opponent	TDs										
12/13/12	vs. Cincinnati Bengals (L, 13-34)	2.5										
9/10/17	at Washington Redskins (W, 30-17)	2.0										
12/6/15	at New England Patriots (W, 35-28)	2.0										
11/8/15	at Dallas Cowboys (W, 33-27)	2.0										
12/1/13	vs. Arizona Cardinals (W, 24-21)	2.0										
12/3/17	at Seattle Seahawks (L, 10-24)	1.5										
11/10/14	vs. Carolina Panthers (W, 45-21)	1.5										
12/2/12	at Dallas Cowboys (L, 33-38)	1.5										

	2015 GAME-BY-GAME STATISTICS (PHI)											
Date	Opp		GP/S	Tot	Solo	Sk	Int	PD	FF	FR	Snaps	Pct
Sep 14	at Atl	L	1/1	3	3	0.0	0	0	0	0	53	69%
Sep 20	Dal	L	1/1	3	2	0.0	0	0	0	0	67	79%
Sep 27	at NYJ	W	1/0	4	2	0.0	0	0	0	0	49	62%
Oct 4	at Was	L	1/1	7	7	1.0	0	0	0	0	56	67%
Oct 11	NO	W	1/0	0	0	0.0	0	0	1	0	44	64%
Oct 19	NYG	W	1/1	3	2	1.0	0	0	0	0	45	66%
Oct 25	at Car	L	1/1	5	3	0.0	0	0	0	0	39	64%
Nov 8	at Dal	W	1/1	9	5	2.0	0	0	0	0	61	78%
Nov 15	Mia	L	1/1	3	1	0.5	0	0	2	0	51	76%
Nov 22	ТВ	L	1/1	4	3	0.0	0	0	0	0	56	72%
Nov 26	at Det	L	1/0	5	4	0.0	0	0	0	0	47	65%
Dec 6	at NE	W	1/1	4	4	2.0	0	0	0	0	67	75%
Dec 13	Buf	W	1/1	4	1	0.0	0	1	0	0	63	85%
Dec 20	Ari	L	1/0	3	3	0.0	0	0	0	0	56	74%
Dec 26	Was	L	1/0	2	1	0.0	0	0	0	0	58	77%
Jan 3	at NYG	W	1/0	4	3	0.0	0	0	0	0	46	55%
Totals			16/10	63	44	6.5	0	1	3	0	858	71%

### **CAREER HIGHLIGHTS (Continued)**

#### 2015 - PHILADELPHIA EAGLES (16/10)

- Finished the season tied for the team lead with 3 FFs and ranked 3rd with a then-career-high 6.5 sacks
- Posted his sixth-career multi-sack game after taking down Patriots QB **Tom Brady** twice at NE (12/6/15)
- Recorded 2.0 sacks against Cowboys QB Matt Cassel at Dal. (11/8/15), jarring the ball loose on both takedowns
- His career-high 2 FFs at Dal. (11/8/15) made him just the fifth Eagle since 1994 to post 2 sacks and 2 FFs in the same game, joining Fletcher Cox (10/11/15 vs. NO), Jevon Kearse (11/20/05 at NYG), Bobby Taylor (9/15/97 at Dal.) and William Fuller (10/29/95 vs. StL)

#### 2014 - PHILADELPHIA EAGLES (16/1)

- Ranked 3rd in the NFL with a career-high 4 FFs, trailing only Ryan Kerrigan (5) and Robert Quinn (5). Also produced the 2nd-most TFL (13.5) on the team
- Tallied 1.5 sacks vs. Car. (11/10/14), including a strip-sack of Panthers QB Cam Newton

#### 2013 - PHILADELPHIA EAGLES (16/0, 1/0)

- Sacked Saints QB Drew Brees in his first career playoff game in the NFC Wild Card game vs. NO (1/4/14)
- In just 13 defensive snaps, notched 2.0 sacks of Cardinals QB Carson Palmer vs. Ari. (12/1/13)

#### 2012 - PHILADELPHIA EAGLES (16/6)

 Tied with Jason Babin and Fletcher Cox for the team lead with 5.5 sacks (4.0 in the final 6 games of the season)

# S COREY GRAHAM 24

## **6-0 | 196** 👼 <u>12th Year</u> DOB: July 25, 1985 (Age 33)

#### Buffalo, New York





New Hampshire D5-07 (168th overall) by Chicago Acquired: FA-17

#### **MOST TACKLES**

**EAGLES PLAYERS IN 2017 POSTSEASON** 

22	Ronald Darby
21	Malcolm Jenkins
20	Nigel Bradham
18	Rodney McLeod
17	Corey Graham

#### BIRDSEED

Graham attended Turner Carroll High School in Buffalo, NY. He and his wife, Alison, have a son, Chance.

Graham was named to his first career Pro Bowl as a special teams player following the 2011 season, when he led the Bears with 22 special teams tackles.



Corey Graham re-signed with the Eagles during training camp in 2018 after playing a key role on Philadelphia's Super Bowl LII-winning defense in 2017. Originally a 5th-round draft choice (168th overall) by Chicago in 2007, Graham has played in 176 career games, won two Super Bowls and was named a Pro Bowl special teams player following the 2011 season.

## SPECIAL TEAMS TACKLES

**EAGLES PLAYERS IN 2017** 

Kamu Grugier-Hill	19
Corey Graham	10
Corey Clement	10
Najee Goode	10
Trey Burton	9

### **CAREER HIGHLIGHTS**

- Is a two-time Super Bowl champion, winning Super Bowl XLVII with the Ravens (W, 34-31 at San Francisco) and Super Bowl LII with the Eagles (W, 41-33 at New England)
- Earned his first career Pro Bowl honor as a special teams player in 2011 after leading the Bears with 22 special teams tackles

#### 2018 - PHILADELPHIA EAGLES (5/2)

 Recorded a career-high 16 tackles at Ten. (9/30/18)

#### 2017 · PHILADELPHIA EAGLES (14/1, 3/0)

- Ranked 5th on the Eagles defense with 17 postseason tackles
- Intercepted QB Case Keenum in the 38-7 win vs. Min. (1/21/18) in the NFC Championship
- Finished the regular season tied for 2nd on the team with 10 special teams tackles, trailing only Kamu Grugier-Hill (19)

. . . . . . . . . . . .

# S COREY GRAHAM 24

							CAREE	R ST/	TIST	CS								
				٦		5			I	PASS D	EFENS	E		F	UMBLE	S	DEF S	NAPS
Year	Team	GP/S	Total	Solo	Asst	TFL	Sacks	Int	Yds	Lg	TD	PD	QPH	FF	FR	Yds	No	Pct
2007	Chicago	13/0	0	0	0	0	0.0	0	0		0	0	0	0	0	0	N/A	N/A
2008	Chicago	16/9	93	73	20	3	0.0	1	6	6	0	6	0	1	1	0	N/A	N/A
2009	Chicago	16/1	18	14	4	0	0.0	0	0		0	4	1	0	0	0	N/A	N/A
2010	Chicago	16/0	0	0	0	0	0.0	0	0		0	0	0	0	0	0	N/A	N/A
2011	Chicago	16/0	5	4	1	0	0.0	3	11	10	0	3	1	1	0	0	N/A	N/A
2012	Baltimore	16/8	54	36	18	1	0.0	2	20	20	0	8	0	1	0	0	574	50%
2013	Baltimore	16/5	68	51	17	5	1.0	4	28	28	0	12	2	1	0	0	687	64%
2014	Buffalo	16/9	77	59	18	0	0.0	2	75	45	0	16	0	0	1	0	778	72%
2015	Buffalo	16/16	122	91	31	4	1.0	2	60	44t	1	4	8	0	2	29	980	90%
2016	Buffalo	16/16	82	57	25	2	1.0	1	0	0	0	6	1	0	1	0	1052	98%
2017	Philadelphia	14/1	47	32	15	1	0.0	2	73	59	0	6	4	0	0	0	370	36%
2018	Philadelphia	5/2	27	14	13	1	0.0	0	0		0	2	0	0	0	0	177	55%
Total	5	176/67	593	431	162	17	3.0	17	273	59	1	67	17	4	5	29		
		·			·		P	LAYO	FFS				·					
2010	Chicago	2/0	0	0	0	0.0	0.0	0	0		0	0	0	0	0	0	N/A	N/A
2012	Baltimore	4/4	32	20	12	0.0	0.5	2	39	39t	1	7	2	0	0	0	328	99%
2017	Philadelphia	3/0	17	14	3	0.0	0.0	1	0	0	0	2	0	0	0	0	123	60%
Total	5	9/4	42	28	14	0.0	0.5	3	39	39t	1	9	2	0	0	0		
		·				A	DDITIO	NAL S	TATIS	TICS								

Special Teams Tackles: 142 - 2018 (1); 2017 (10); 2016 (5); 2015 (5); 2014 (6); 2013 (5); 2012 (6); 2011 (22); 2010 (25); 2009 (23); 2008 (14); 2007 (20) Special Teams FR: 12/20/15 at Was. Postseason Special Teams FF: 1/23/11 vs. GB Kickoff Returns: 1 for 7 yards on 12/23/12 vs. NYG



	CAREER	HIGHS
Tackles	16	9/30/18 at Ten.
Sacks	1.0	3x, last: 9/25/16 vs. Ari.
INTs	2	2x, last: 11/24/13 vs. NYJ
PDs	3	6x, last: 9/25/16 vs. Ari.
FFs	1	4x, last: 9/29/13 at Buf.
FRs	1	5x, last: 10/9/16 at LAR

TOUCHDOWNS (2)										
Date	Opponent	TDs								
10/25/15	at Jacksonville Jaguars (L, 31-34)	44-yard INT								
1/12/13	at Denver Broncos (Div.) (W, 38-35)	39-yard INT								

## **CAREER HIGHLIGHTS** (Continued)

- Intercepted QB Mitchell Trubisky in the 31-3 win vs. Chi. (11/26/17)
- Picked off QB Kirk Cousins in the 34-24 victory vs. Was. (10/23/17) on Monday Night Football

### **CAREER HIGHLIGHTS (Continued)**

#### 2016 · BUFFALO BILLS (16/16)

 Started all 16 games at safety and ranked 3rd on the Bills defense in tackles (82) and passes defensed (9)

#### 2015 · BUFFALO BILLS (16/16)

- Started all 16 games at safety and registered career highs in tackles (team-high 122), hurries (8) and fumble recoveries (2). Posted multiple INTs for the fifth consecutive season
- Scored on a 44-yard INT-TD at Jax. (London) (10/25/15)
- Produced a game-high 10 tackles (8 solo), including 1.0 TFL, and added 2 special teams stops at Ten. (10/11/15). Became the first Bills defensive back to record 10+ tackles in three straight contests since George Wilson in 2011
- Set a career-high with 13 tackles (8 solo) vs. NYG (10/4/15)

	2018 GAME-BY-GAME STATISTICS (PHI)											
Date	Орр		GP/S	Tot	Solo	Sk	Int	PD	FF	FR	Snaps	Pct
Sep 6	Atl	W	1/1	5	3	0.0	0	0	0	0	40	57%
Sep 16	at TB	L	1/0	1	0	0.0	0	0	0	0	16	28%
Sep 23	Ind	W	1/0	5	2	0.0	0	2	0	0	47	80%
Sep 30	at Ten	L	1/1	16	9	0.0	0	0	0	0	71	100%
Oct 7	Min	L	1/0			0.0	0		0	0	3	5%
Oct 11	at NYG											
Oct 21	Car											
Oct 28	at Jax											
Nov 11	Dal											
Nov 18	at NO											
Nov 25	NYG											
Dec 3	Was											
Dec 9	at Dal											
Dec 16	at LAR											
Dec 23	Hou											
Dec 30	at Was											
Totals			5/2	27	14	0.0	0	2	0	0	177	55%

### **CAREER HIGHLIGHTS (Continued)**

#### 2014 · BUFFALO BILLS (16/9)

- Played in all 16 games (nine starts) and recorded a careerhigh 16 PDs, marking his second consecutive season with double-digit passes defensed
- Made his first career start at safety vs. NE (10/12/14)
- In his Buffalo debut at Chi. (9/7/14), picked off Jay Cutler in the 2nd quarter and returned it for a career-long 43 yards

#### 2013 - BALTIMORE RAVENS (16/5)

- Appeared in all 16 contests (five starts) and led the Ravens with a career-high 4 INTs
- Registered a career-high-tying 2 INTs in a 19-3 victory vs. NYJ (11/24/13)

#### 2012 - BALTIMORE RAVENS (16/8, 4/4)

- Finished tied for 2nd on the team with 32 tackles in the postseason. Also posted a team-leading 7 PDs, 2 INTs (returned 1 for a TD) and a half-sack
- Produced 8 tackles (7 solo), a team-leading 3 PDs and tied a playoff-franchise record with 2 INTs in the 38-35 doubleovertime win in the Divisional game at Den. (1/12/13). Returned his first INT 39 yards for a TD, while his second INT in overtime set up Justin Tucker's game-winning FG

#### 2011 - CHICAGO BEARS (16/0)

- Earned his first **Pro Bowl** nod as a special teamer after leading the Bears with 22 special teams tackles
- Recorded INTs in 3 consecutive games: 11/13/11 vs. Det, 11/20/11 vs. SD, 11/27/11 at Oak.

	201	7 G	AME	-BY-	GAN	IE SI	TATI	STI	CS	(PH	)	
Date	Орр		GP/S	Tot	Solo	Sk	Int	PD	FF	FR	Snaps	Pct
Sep 10	at Was	W	1/0	2	1	0.0	0	0	0	0	18	29%
Sep 17	at KC	L	1/0	5	3	0.0	0	0	0	0	41	77%
Sep 24	NYG	W	0/0			INA	CTIVE	E (HA	MST	RIN	3)	
Oct 1	at LAC	W	0/0		INACTIVE (HAMSTRING)							
Oct 8	Ari	W	1/0	3	1	0.0	0	0	0	0	40	67%
Oct 12	at Car	W	1/0	0	0	0.0	0	1	0	0	7	9%
Oct 23	Was	W	1/0	7	4	0.0	1	1	0	0	32	50%
Oct 29	SF	W	1/0	2	1	0.0	0	0	0	0	14	21%
Nov 5	Den	W	1/0	3	3	0.0	0	1	0	0	18	28%
Nov 19	at Dal	W	1/0	1	0	0.0	0	0	0	0	10	16%
Nov 26	Chi	W	1/0	4	3	0.0	1	1	0	0	20	36%
Dec 3	at Sea	L	1/0	3	3	0.0	0	0	0	0	23	37%
Dec 10	at LAR	W	1/0	0	0	0.0	0	0	0	0	10	21%
Dec 17	at NYG	W	1/0	9	7	0.0	0	2	0	0	54	61%
Dec 25	0ak	W	1/0	2	1	0.0	0	0	0	0	15	22%
Dec 31	Dal	L	1/1	6	5	0.0	0	0	0	0	68	100%
Totals			14/1	47	32	0.0	2	6	0	0	370	36%
				1	PLAY	OFF	S					
Jan 13	Atl	W	1/0	1	1	0.0	0	0	0	0	24	38%
Jan 21	Min	W	1/0	7	6	0.0	1	1	0	0	35	52%
Feb 4	at NE	W	1/0	9	7	0.0	0	1	0	0	64	84%
Totals		-	3/0	17	14	0.0	1	2	0	0	123	60%



# LB KAMU GRUGIER-HILL 54

# **6-2 | 230** 📾 <u>3rd Year</u> DOB: May 16, 1994 (Age 24)

Honolulu, Hawaii

Kamehameha High School

▲ ●



EASTERN

Eastern Illinois D6a-16 (208th overall) by New England Acquired: W-NE-16

### **THREE STEP DROP**

Hobbies: Surfing and going to the beach

If he could be a superhero: Incredible Hulk

Biggest pet peeve: Making plans with someone who doesn't follow through

Favorite teams/athletes growing up: San Francisco 49ers, Brian Dawkins and Randy Moss

First jersey owned: Randy Moss, Minnesota Vikings

Favorite athletes to watch now: Steph Curry and Lionel Messi

Favorite food: Hawaiian foods, especially Laulau (pig wrapped in a luau leaf)

Favorite movies: Horrible Bosses 1 and 2, Wedding Crashers

Favorite TV show: Shark Tank



AHAES

NFL

Kamu Grugier-Hill (pronounced KAHmoo GREW-jay) was acquired by the Eagles off waivers from New England in 2016 and has developed into one of Philadelphia's special teams aces. In 2017, Grugier-Hill was named a Pro Bowl alternate after leading the Eagles with 19 special teams tackles.

# MOST SPECIAL TEAMS TACKLES

**EAGLES PLAYERS IN 2017** 

	Kamu Grugier-Hill	19
	Corey Clement	10
	Najee Goode	10
	Corey Graham	10
	Trey Burton	9
	EAGLES PLAYERS SINCE 2	009
	Moise Fokou (2009)	20
	Sean Jones (2009)	20
	K. Grugier-Hill (2017)	19
	Trey Burton (2015)	19
	Moise Fokou (2010)	19
1	Joe Mays (2009)	19

# **CAREER HIGHLIGHTS**

#### 2018 - PHILADELPHIA EAGLES (5/4)

 Made his first career start in Week 2 at TB (9/16/18) and totaled 3 tackles. Also added a tackle on special teams

#### 2017 - PHILADELPHIA EAGLES (16/0, 3/0)

- Named a Pro Bowl alternate after registering a team-high 19 special teams tackles, which is tied for the 3rd-most by an Eagle since 2009
- Also ranked 1st on the team with 345 special teams snaps (75%)
- Made several impact special teams plays in the win at NYG (12/17/17). With the Eagles trailing 14-20 in the second quarter, blocked a punt deep in NYG territory to help set up a TD drive that gave Philadelphia a 21-20 lead. Also notched a team season-high 4 special teams tackles

# LB KAMU GRUGIER-HILL 54

							CAREE	R ST/	TISTI	CS													
TACKLES PASS DEFENSE FUMBLES DE														DEF S	EF SNAPS								
Year	Team	GP/S	Total	Solo	Asst	TFL	Sacks	Int	Yds	Lg	TD	PD	QPH	FF	FR	Yds	No	Pct					
2016	Philadelphia	12/0	1	1	0	1	0.0	0	0		0	0	0	0	0	0	1	0%					
2017	Philadelphia	16/0	9	8	1	0	0.0	0	0		0	0	0	0	0	0	85	8%					
2018	Philadelphia	5/4	6	2	4	1	0.0	0	0		0	0	0	0	0	0	97	30%					
Totals	5	33/4	16	11	5	2	0.0	0	0		0	0	0	0	0	0							
		·					P	LAYO	FFS								·						
2017	Philadelphia	3/0	0	0	0	0	0.0	0	0		0	0	0	0	0	0	0	0%					
Totals	Totals 3/0 0 0 0 0.0										0	0	0	0	0	0							
		1	1			A	DDITIO	NAL S	TATIS	TICS	1	1				J	1						
Speci	al Teams Tackl	<b>es:</b> 27 - 1	2018 (3);	2017 (1	9); 2016	(5) <b>B</b>	locked P	<b>unt:</b> 12	2/17/17	Special Teams Tackles: 27 - 2018 (3); 2017 (19); 2016 (5) Blocked Punt: 12/17/17 at N.Y. Giants													

	CAREER HIGHS													
Tackles	4	12/31/17 vs. Dal.												
Sacks														
INTs														
PDs														
FFs														
FRs														



#### BIRDSEED

Grugier-Hill is the son of Elina Grugier-Hill and has three siblings: two older brothers and one older sister. Grugier-Hill started playing football as a junior in high school. He began playing because one of his best friends suggested he try out for the team. Before Grugier-Hill began playing football, he played soccer and volleyball. Grugier-Hill was a safety and punter at Kamehameha (HI) High School, where he totaled 86 tackles and 5.0 sacks as a senior in 2011 and was named first-team All-Interscholastic League.

Grugier-Hill earned his bachelor's degree in kinesiology from Eastern Illinois.

🍠 @k\_grugierhill

**@kamugrugierhill** 

# **CAREER HIGHLIGHTS** (Continued)

 Stepped forward to handle kickoff duties following an early injury to K Jake Elliott at Dal. (11/19/17). Kicked off 4 times and posted 1 touchback

#### 2016 - PHILADELPHIA EAGLES (12/0)

 Finished his rookie year tied for 6th on the Eagles with 5 special teams tackles and added 1 solo tackle on defense

### **COLLEGE HIGHLIGHTS**


- Played in 49 games (27 starts) at Eastern Illinois, where he finished his career with 236 tackles, 9.0 sacks, 6 INTs, 9 PDs, 4 FFs and 5 FRs
- Made 10 starts as a senior in 2015 and was named firstteam Ohio Valley Conference after compiling 70 tackles and a career-high 6.5 sacks. Also registered an INT and set a single-season career high with 3 FRs
- Appeared in 12 games (11 starts) as a junior in 2014 and garnered first-team OVC accolades after leading the team with a career-high 97 tackles. Added 1.5 sacks, 2 FFs, 2 FRs and 3 INTs. Named OVC Defensive Player of the Week after posting 19 tackles in a win at Tennessee Tech (11/1/14)

#### **TRANSACTIONS**

2016	Drafted by NE in 6th round (208th overall)
	Signed 4-year contract
9/3/16	Waived by NE
9/4/16	Acquired off waivers by PHI

# LB KAMU GRUGIER-HILL 54

	201	80	AME	-BY-	GAN	IE S1	TATI	STI	CS	(PH	)	
Date	Орр		GP/S	Tot	Solo	Sk	Int	PD	FF	FR	Snaps	Pct
Sep 6	Atl	W	1/0	1	1	0.0	0	0	0	0	28	40%
Sep 16	at TB	L	1/1	3	0	0.0	0	0	0	0	22	38%
Sep 23	Ind	W	1/1	0	0	0.0	0	0	0	0	9	15%
Sep 30	at Ten	L	1/1	2	1	0.0	0	0	0	0	18	25%
Oct 7	Min	L	1/1			0.0	0		0	0	20	32%
Oct 11	at NYG											
Oct 21	Car											
Oct 28	at Jax											
Nov 11	Dal											
Nov 18	at NO											
Nov 25	NYG											
Dec 3	Was											
Dec 9	at Dal											
Dec 16	at LAR											
Dec 23	Hou											
Dec 30	at Was											
Totals			5/4	6	2	0.0	0	0	0	0	97	30%



	201	7 G	AME	-BY-	GAN	IE S1	TATI	STI	CS	(PH	)	
Date	Opp		GP/S	Tot	Solo	Sk	Int	PD	FF	FR	Snaps	Pct
Sep 10	at Was	W	1/0	0	0	0.0	0	0	0	0	0	0%
Sep 17	at KC	L	1/0	0	0	0.0	0	0	0	0	0	0%
Sep 24	NYG	W	1/0	0	0	0.0	0	0	0	0	0	0%
Oct 1	at LAC	W	1/0	0	0	0.0	0	0	0	0	0	0%
Oct 8	Ari	W	1/0	1	1	0.0	0	0	0	0	7	12%
Oct 12	at Car	W	1/0	0	0	0.0	0	0	0	0	0	0%
Oct 23	Was	W	1/0	0	0	0.0	0	0	0	0	0	0%
Oct 29	SF	W	1/0	0	0	0.0	0	0	0	0	0	0%
Nov 5	Den	W	1/0	1	1	0.0	0	0	0	0	10	16%
Nov 19	at Dal	W	1/0	0	0	0.0	0	0	0	0	0	0%
Nov 26	Chi	W	1/0	2	2	0.0	0	0	0	0	11	20%
Dec 3	at Sea	L	1/0	0	0	0.0	0	0	0	0	2	3%
Dec 10	at LAR	W	1/0	0	0	0.0	0	0	0	0	0	0%
Dec 17	at NYG	W	1/0	1	1	0.0	0	0	0	0	2	2%
Dec 25	0ak	W	1/0	0	0	0.0	0	0	0	0	0	0%
Dec 31	Dal	L	1/0	4	3	0.0	0	0	0	0	53	78%
Totals			16/0	9	8	0.0	0	0	0	0	85	8%
				P	PLAY	OFF	S					
Jan 13	Atl	W	1/0	0	0	0.0	0	0	0	0	0	0%
Jan 21	Min	W	1/0	0	0	0.0	0	0	0	0	0	0%
Feb 4	at NE	W	1/0	0	0	0.0	0	0	0	0	0	0%
Totals			3/0	0	0	0.0	0	0	0	0	0	0%

	201	6 6	AME	-BY-	GAN	IE ST	TATI	STI	CS	(PH	)	
Date	Орр		GP/S	Tot	Solo	Sk	Int	PD	FF	FR	Snaps	Pct
Sep 11	Cle	W	1/0	1	1	0.0	0	0	0	0	1	2%
Sep 19	at Chi	W	1/0	0	0	0.0	0	0	0	0	0	0%
Sep 25	Pit	W	1/0	0	0	0.0	0	0	0	0	0	0%
Oct 9	at Det	L	1/0	0	0	0.0	0	0	0	0	0	0%
Oct 16	at Was	L	1/0	0	0	0.0	0	0	0	0	0	0%
Oct 23	Min	W	1/0	0	0	0.0	0	0	0	0	0	0%
Oct 30	at Dal	L	0/0	INACTIVE (HAMSTRING)								
Nov 6	at NYG	L	0/0			INAC	CTIVE	E (HA	MST	RIN	G)	
Nov 13	Atl	W	0/0			INA	CTIVE	E (HA	MST	RIN	G)	
Nov 20	at Sea	L	1/0	0	0	0.0	0	0	0	0	0	0%
Nov 28	GB	L	1/0	0	0	0.0	0	0	0	0	0	0%
Dec 4	at Cin	L	1/0	0	0	0.0	0	0	0	0	0	0%
Dec 11	Was	L	0/0				IN	IACT	IVE			
Dec 18	at Bal	L	1/0	0 0 0.0 0 0 0 0 0 0 0%								
Dec 22	NYG	W	1/0	0	0	0.0	0	0	0	0	0	0%
Jan 1	Dal	W	1/0	0	0	0.0	0	0	0	0	0	0%
Totals			12/0	1	1	0.0	0	0	0	0	1	0%

# S DEIONDRE' HALL 36

# **6-2 206 3rd Year DOB:** May 31, 1994 (Age 24)

Blue Springs, Missouri

> Blue Springs High School



Northern Iowa D4-16 (127th overall) by Chicago Acquired: T-Chi-18 Originally selected by the Bears in the 4th round (127th overall) of the 2016 NFL Draft, Deiondre' Hall was acquired by Philadelphia in a trade with Chicago prior to the start of the 2018 season. Hall, who has appeared in 10 career NFL contests, played collegiately at Northern Iowa, where he amassed 242 tackles, 16 TFL, 15 PDs, 13 INTs (4 TDs), 3.0 sacks and 3 FFs in 51 games.

# **MOST INTERCEPTIONS**

**NORTHERN IOWA PLAYERS IN 2015** 

Deiondre' Hall	6	
Tim Kilfoy	3	
Brett McMakin	2	
Several players tied	1	

In 2015, Hall registered a career-high 6 INTs at Northern Iowa after leading the conference with 5 INTs the previous season.

# **CAREER HIGHLIGHTS**

#### 2017 - CHICAGO BEARS (2/0)

 Saw action in 2 contests after spending the first 12 weeks of the season on Injured Reserve (hamstring)

#### 2016 - CHICAGO BEARS (8/0)

- Totaled 7 tackles (6 solo), 3 PDs and 1 INT in his debut season. Also added 1 special teams tackle
- Recorded his first-career INT when he picked off Lions QB Matthew Stafford vs. Det. (10/2/16)

### **COLLEGE HIGHLIGHTS**

 Played in 51 games over four seasons (2012-15) at Northern Iowa, posting 242 tackles, 16 TFL, 15 PDs, 13 INTs (4 TDs), 3.0 sacks and 3 FFs. Added 15 kickoff returns for 313 yards (20.9 avg.) and 5 punt returns for 39 yards (7.8 avg.) on special teams

#### **BIRDSEED**

Hall prepped at Blue Springs (MO) HS, where he was a two-way starter at wide receiver and free safety, earning first-team all-state and first-team all-metro honors. He was also named to the all-Simone team (top players in the Kansas City area) and named a finalist for the Otis Taylor Award (best receiver or tight end in the Kansas City area).

During the 2018 offseason, Hall participated in a mission trip to Harmons, Jamaica, where for eight days he helped build homes for members of the community.



🛛 🔘 @dhall\_island1

As a rookie with the Bears in 2016, Hall posted his first-career INT when he picked off Lions QB Matthew Stafford vs. Detroit (10/2/16).

# S DEIONDRE' HALL 36

	CAREER STATISTICS																	
	TACKLES         PASS DEFENSE         FUMBLES         DEF SNAPS														NAPS			
Year	Team	GP/S	Total	Solo	Asst	TFL	Sacks	Int	Yds	Lg	TD	PD	QPH	FF	FR	Yds	No	Pct
2016	Chicago	8/0	7	6	1	0	0.0	1	0	0	0	3	1	0	0	0	79	7%
2017	Chicago	2/0	0	0	0	0	0.0	0	0		0	0	0	0	0	0	1	1%
2018	Philadelphia	4/0	0	0	0	0	0.0	0	0		0	0	0	0	0	0	0	0%
Total	5	7	6	1	0	0.0	1	0	0	0	3	1	0	0	0			



	CAREER HIGHS												
Tackles	3	9/11/16 at Hou.											
Sacks													
INTs	1	10/2/16 vs. Det.											
PDs	1	3x, last: 10/2/16 vs. Det.											
FFs													
FRs													

### **COLLEGE HIGHLIGHTS (Continued)**

- Appeared in 14 games (all starts) as a senior in 2015, notching a career-high 6 INTs along with 82 tackles, 5.5 TFL, 3 FFs and 2 return TDs
- As a junior in 2014, led the conference with 5 INTs (1 TD) while also recording 74 tackles

#### **TRANSACTIONS**

- **2016** Drafted by CHI in 4th round (127th overall) Signed 4-year contract
- 9/4/17 Placed on Injured Reserve (hamstring)
- 8/20/18 Suspended by NFL for 1 game
- 9/1/18 Acquired by PHI from CHI in exchange for conditional 7th-round draft choice in 2019

#### 2018 GAME-BY-GAME STATISTICS (PHI)

Date	Орр		GP/S	Tot	Solo	Sk	Int	PD	FF	FR	Snaps	Pct
Sep 6	Atl	W	0/0			SU	SPEI	NDE	) BY	NFL		
Sep 16	at TB	L	1/0	0	0	0.0	0	0	0	0	0	0%
Sep 23	Ind	W	1/0	0	0	0.0	0	0	0	0	0	0%
Sep 30	at Ten	L	1/0	0	0	0.0	0	0	0	0	0	0%
Oct 7	Min	L	1/0	0	0	0.0	0	0	0	0	0	0%
Oct 11	at NYG											
Oct 21	Car											
Oct 28	at Jax											
Nov 11	Dal											
Nov 18	at NO											
Nov 25	NYG											
Dec 3	Was											
Dec 9	at Dal											
Dec 16	at LAR											
Dec 23	Hou											
Dec 30	at Was											
Totals			4/0	0	0	0.0	0	0	0	0	0	0%

	201	7 G	AME	·BY-	GAM	IE S1	ATI	STI	CS	(CH	)	
Date	Орр		GP/S	Tot	Solo	Sk	Int	PD	FF	FR	Snaps	Pct
PLACED ON INJURED RESERVE (HAMSTRING) (9/4/17)												
ACTIVATED FROM INJURED RESERVE IN WEEK 13												
Dec 3	SF	L	1/0	0	0	0.0	0	0	0	0	0	0%
Dec 10	at Cin	W	1/0	0	0	0.0	0	0	0	0	1	2%
Dec 16	at Det	L	0/0				IN	IACT	IVE			
Dec 24	Cle	W	0/0				IN	IACT	IVE			
Dec 31	Dec 31 at Min L 0/0 INACTIVE											
Totals 2/0 0 0.0									0	0	1	1%

# DT TREYVON HESTER 90

# **6-2 | 304** @ <u>2nd Year</u> DOB: Sept. 21, 1992 (Age 26)

**Penn Hills, Pennsylvania** 





**Toledo** D7-17 (244th overall) by Oakland Acquired: FA-18

#### **CAREER HIGHLIGHTS**

#### 2017 - OAKLAND RAIDERS (14/1)

- Totaled 21 tackles (12 solo) and 1 FF
- Earned his first-career start vs. Dal. (12/ 17/17), totaling 1 tackle
- Set a season-high with 4 TFL and added his first-career FF vs. NE (11/19/17)
- Played in his first-career NFL game at Ten. (9/10/17), rotating in on the defensive line and posting 2 tackles

### **COLLEGE HIGHLIGHTS**

- Played in 47 career games (42 starts) at Toledo, registering 161 tackles (77 solo), 13.0 sacks, 31.5 TFL and 4 FF
- As a senior in 2016, served as a team captain and was named to watch lists for the Bronko Nagurski Trophy (top defensive player) and Outland Trophy (top interior lineman)
- Following his senior season, earned secondteam All-MAC honors after recording 39 tackles (22 solo), a career-high 5.0 sacks (T-8th in the MAC) and 1 FF
- Started in all 12 games at defensive tackle as a junior in 2015, finishing with 34 tackles (17 solo), 2.5 sacks and 1 FF

Treyvon Hester was elevated from the Eagles practice squad to the active roster in Week 5 of 2018. Originally a 7th-round draft choice (244th overall) by Oakland in 2017, Hester has played in 14 career games (1 start), totaling 21 tackles (12 solo) and 1 FF. The Pittsburgh-area native played collegiately at the University of Toledo, where he was a team captain and earned All-MAC honors as a senior.

# MOST SACKS

**TOLEDO PLAYERS IN 2016** 

Treyvon Hester	5.0
John Stepec	5.0
0. Adeniyi	4.0
Jawuan Woodley	3.5

Hester's career-high 5.0 sacks tied for the 8thmost in the Mid-American Conference in 2016.

### **BIRDSEED**

Hester prepped at Penn Hills (PA) High School, where he earned first-team all-state and first-team All-WPIAL honors as a senior and made second-team all-state as an offensive lineman as a junior.

Hester majored in criminal justice at the University of Toledo.

As a senior in 2016, Hester was named to watch lists for the Bronko Nagurski Trophy (top defensive player) and Outland Trophy (top interior lineman).

> As a rookie with Oakland in 2017, Hester registered 21 tackles (12 solo) and 1 FF in 14 games (1 start).

# DT TREYVON HESTER 90

							CAREE	R STA	TISTI	CS								
				F	PASS D	EFENS	E		F	UMBLE	S	DEF S	DEF SNAPS No Pct					
Year	Team	GP/S	Total	Solo	Asst	TFL	Sacks	Int	Yds	Lg	TD	PD	QPH	FF	FR	Yds	No	Pct
2017	Oakland	14/1	21	12	9	1	0.0	0	0		0	0	4	1	0	0	346	33%
2018 Philadelphia 1/0		1/0	0	0	0	0	0.0	0	0		0	0	0	0	0	0	11	3%
Totals	5	21	12	9	1	0.0	0	0		0	0	4	1	0	0			

	CAREER HIGHS												
Tackles	4	2x, last: 12/10/17 at KC											
Sacks													
INTs													
PDs													
FFs	1	11/19/17 vs. NE											
FRs													



# **COLLEGE HIGHLIGHTS (Continued)**

- As a sophomore in 2014, recorded 49 tackles (22 solo), 2.0 sacks and 2 FF, earning second-team All-MAC honors
- In 2013, played in all 12 games (9 starts) as a redshirt freshman. Named third-team All-MAC after registering 39 tackles (16 solo) and 3.5 sacks

#### TRANSACTIONS

2016	Drafted by OAK in 7th round (244th overall) Signed 4-year contract
9/3/18	Waived by OAK
9/7/18	Signed by PHI to practice squad
10/2/18	Activated by PHI from practice squad to
	active roster

Date	0.00		GP/S	Tet	Solo	Sk	Int	PD	FF	FR	Snaps	Pct		
Dale	Opp		-								Slighz	FLL		
	SI	GNI	ED BY F	PHII	0 PRA	ACTIC	E SQ	UAD	(9/7)	/18]				
ACTIVATED FROM PRACTICE SQUAD TO 53-MAN ROSTER (10/2/18)														
Oct 7	Min	L	1/0	0	0	0.0	0	0	0	0	11	18%		
Oct 11	at NYG													
Oct 21	Car													
Oct 28	at Jax													
Nov 11	Dal													
Nov 18	at NO													
Nov 25	NYG													
Dec 3	Was													
Dec 9	at Dal													
Dec 16	at LAR													
Dec 23	Hou													
Dec 30	at Was													
Totals	,		1/0	0	0	0.0	0	0	0	0	11	3%		

	201	7 G	AME-	BY-	GAM	IE ST	ATI	STI	CS (	(OAI	K)	
Date	Opp		GP/S	Tot	Solo	Sk	Int	PD	FF	FR	Snaps	Pct
Sep 10	at Ten	W	1/0	2	0	0.0	0	0	0	0	31	48%
Sep 17	NYJ	W	1/0	1	1	0.0	0	0	0	0	14	25%
Sep 24	at Was	L	1/0	0	0	0.0	0	0	0	0	26	38%
Oct 1	at Den	L	1/0	1	0	0.0	0	0	0	0	24	38%
Oct 8	Bal	L	1/0	0	0	0.0	0	0	0	0	19	29%
Oct 15	LAC	L	1/0	3	2	0.0	0	0	0	0	34	52%
Oct 19	KC	W	1/0	0	0	0.0	0	0	0	0	32	52%
Oct 29	at Buf	L	1/0	2	1	0.0	0	0	0	0	30	44%
Nov 5	at Mia	W	1/0	0	0	0.0	0	0	0	0	23	34%
Nov 19	NE	L	1/0	4	2	0.0	0	0	1	0	24	40%
Nov 26	Den	W	1/0	3	2	0.0	0	0	0	0	29	49%
Dec 3	NYG	W	1/0	0	0	0.0	0	0	0	0	22	36%
Dec 10	at KC	L	1/0	4	3	0.0	0	0	0	0	31	41%
Dec 17	Dal	L	1/1	1	1	0.0	0	0	0	0	7	11%
Dec 25	at Phi	L	0/0			IN	ACT	IVE (	ANK	LE)		
Dec 31	at LAC	L	0/0			IN	IACT	IVE (	ANK	LE)		
Totals			14/1	21	12	0.0	0	0	1	0	346	33%

# **LB JORDAN HICKS 58**

# 6-1 236 🕷 <u>4th Year</u> DOB: June 27, 1992 (Age 26)

Cincinnati. Ohio

Lakota West **High School** 



ক্র

Texas D3-15 (84th overall) by Philadelphia

Hicks has recorded 12 takeaways (7 INTs, 5 FRs) in 31 career NFL games (28 starts).

## **THREE STEP DROP**

- First job: Worked for a real estate company during high school taking photos of foreclosed homes
- Talent he'd most like to have: To be multilingual
- If he could play another sport, what position: Point guard. N.Y. Knicks

Favorite TV show: The Fresh Prince of Bel-Air

- Favorite movie: Cool Runnings
- Favorite book: Quiet Strength by Tony Dungy

Favorite throwback jerseys: Michael Jordan, Chicago Bulls; Michael Jordan, UNC: Ronaldinho, F.C. Barcelona

2017 LIP FABLES

Originally selected by the Eagles in the 3rd round (84th overall) of the 2015 NFL Draft, Jordan Hicks enjoyed a breakout year in 2016, leading all NFL LBs with a career-high 5 INTs. Hicks, who has totaled 13 takeaways in 36 career games (33 starts), is tied for the 2nd-most INTs (7) by an NFL LB since 2015.

#### **MOST INTERCEPTIONS NFL LINEBACKERS IN 2016**

	-	
Jordan Hicks (Phi.)	5	
C.J. Mosley (Bal.)	4	
Thomas Davis (Car.)	3	
Deion Jones (Atl.)	3	
Zachary Orr (Bal.)	3	
Ryan Shazier (Pit.)	3	
NFL LINEBACKERS SINCE	2015	
Luke Kuechly (Car.)	9	
Jordan Hicks (Phi.)	7	
Thomas Davis (Con.)		

Jordan Hicks (Phi.)	7
Thomas Davis (Car.)	7
Deion Jones (Atl.)	7
Ryan Shazier (Pit.)	7

#### **7 INTS IN FIRST 3 NFL SEASONS**

ALL-TIME EAGLES LINEBACKERS



JORDAN HICKS 2015-17

SETH JOYNER 1986-88 1956-59

BOB PELLEGRINI

## **CAREER HIGHLIGHTS**

- Is tied for 2nd among NFL LBs with 7 INTs since 2015, trailing only Luke Kuechly (9). Joins Seth Joyner (1986-88) and Bob Pellegrini (1956-59) as the only Eagles LBs to record 7 INTs in their first three NFL seasons
- Led all NFL LBs with a careerhigh 5 INTs in 2016

# LB JORDAN HICKS 58

							CAREE	R ST/	TIST	CS								
				٦		5			I	PASS D	EFENS	E		F	UMBLE	S	DEF SNAPS	
Year	Team	GP/S	Total	Solo	Asst	TFL	Sacks	Int	Yds	Lg	TD	PD	QPH	FF	FR	Yds	No	Pct
2015	Philadelphia	8/5	54	44	10	2	1.0	2	67	67t	1	0	0	1	3	11	453	75%
2016	Philadelphia	16/16	95	68	27	4	1.0	5	41	34	0	6	4	0	1	0	971	95%
2017	Philadelphia	7/7	28	24	4	0	0.0	0	0		0	0	2	0	1	0	268	26%
2018	Philadelphia	5/5	32	24	8	1	1.5	0	0		0	2	0	0	1	0	320	100%
Total	5	36/33	209	160	49	7	3.5	7	108	67t	1	8	6	1	6	11		
	PLAYOFFS																	
2017	Philadelphia	iladelphia 0/0 PLACED ON INJURED RESERVE (ACHILLES) (10/31/17)																
Total	Fotals 0/0 0 0 0 0 0.0 0 0 0 0 0 0 0 0																	



	CAREER HIGHS												
Tackles	14	9/27/15 at NYJ											
Sacks	1.5	9/6/18 vs. Atl.											
INTs	2	1/1/17 vs. Dal.											
PDs	2	2x, last: 9/23/18 vs. Ind.											
FFs	1	9/20/15 vs. Dal.											
FRs	1	6x, last: 9/16/18 at TB											

TOUCHDOWNS (1)									
Date	Date Opponent								
11/8/15	at Dallas Cowboys (W, 33-27) (OT)	67-yard INT							

### **CAREER HIGHLIGHTS** (Continued)

#### 2018 - PHILADELPHIA EAGLES (5/5)

- Recovered the fumble after Malcolm Jenkins punched the ball out of Buccaneers WR Mike Evans' hands in the fourth quarter at TB (9/16/18). Marked his 6th-career FR as well as the 13th takeaway of his NFL career. Also logged season-high 10 tackles (5 solo) in the contest
- Posted a career-high 1.5 sacks along with 7 tackles (5 solo) in the win vs. Atl. (9/6/18)

#### 2017 - PHILADELPHIA EAGLES (7/7, 0/0)

 Recovered the fumble on a strip-sack by Fletcher Cox at Was. (9/10/17), marking his 12th career takeaway

#### 2016 - PHILADELPHIA EAGLES (16/16)

- Led all NFL LBs with a career-high 5 INTs, which is tied for the 4th-most by a non-defensive back in team history (most since **Bill Bergey** in 1974 - also 5)
- According to *Elias Sports Bureau*, became the first NFL LB to record 11+ takeaways in his first 24 career games (2015-16) since Hall of Famer Jack Ham (1971-72)
- Totaled a career-high 2 INTs vs. Dal. (1/1/17). Became the first Eagles LB to produce multiple INTs in a single game since William Thomas (2) on 9/22/96 at Atlanta

#### **TOPTIER WEALTH MANAGEMENT**

In March 2018, Hicks joined teammate Chris Maragos and former teammate Trey Burton to launch **TopTier Wealth Management**, a wealth management firm that aides professional athletes with their financial planning. TopTier provides players and outside investors with financial and investment plans and will oversee retirement plans and second-career help. Hicks, Maragos and Burton are owners in the firm and will serve as player liaisons, helping mentor young players who need comprehensive advice.



#### **HOW HE GOT HIS START**

Hicks is the son of Scott Hicks, who coaches high school basketball in Indianapolis, and Kelly Justice. He has an older sister, Taylor, and three younger brothers: Scotty, Cameron and Ethan.

Hicks began his football career in the 5th grade while playing running back and safety in the Lexington Termites League in South Carolina. Hicks grew up a big fan of the Carolina Panthers and the University of Texas football team.

The best advice he was ever given growing up came from his mother, Kelly Justice, who always told him to "stay humble."

#### **EARLY MOTIVATION**

Hicks was a three-year starter at Lakota West High School and earned numerous accolades, including the Butkus Award in 2009, given annually to the nation's best linebacker. He was also named Gatorade's Ohio High School Football Player of the Year.

Hicks also lettered in basketball and holds the district record for most varsity basketball games played in a career (87) and set the district record for steals (170).

#### **ADAPTING TO CHANGE**

Hicks was born in Colorado Springs, CO, and lived in Indiana (ages 1-6) and South Carolina (ages 6-11) before moving to Ohio. He also played for two head coaches and four defensive coordinators at Texas.

"Change does not scare me and I don't take anything for granted. I also think I'm able to see the positives of every different situation I'm in. It's enhanced my confidence and humility all at the same time."

#### **OFF THE FIELD**

Hicks' hobbies include playing video games, especially FIFA and NBA2K, as well as playing basketball and hanging out with friends by the lake in Austin, TX. Hicks married his wife, Ivana, during the 2017 offseason.





#### **2018 GAME-BY-GAME STATISTICS (PHI)**

					GAN						/	
Date	Opp		GP/S	Tot	Solo	Sk	Int	PD	FF	FR	Snaps	Pct
Sep 6	Atl	W	1/1	7	5	1.5	0	0	0	0	70	100%
Sep 16	at TB	L	1/1	10	5	0.0	0	0	0	1	58	100%
Sep 23	Ind	W	1/1	8	8	0.0	0	0	0	0	59	100%
Sep 30	at Ten	L	1/1	7	6	0.0	0	0	0	0	71	100%
Oct 7	Min	L	1/1			0.0	0		0	0	62	100%
Oct 11	at NYG											
Oct 21	Car											
Oct 28	at Jax											
Nov 11	Dal											
Nov 18	at NO											
Nov 25	NYG											
Dec 3	Was											
Dec 9	at Dal											
Dec 16	at LAR											
Dec 23	Hou											
Dec 30	at Was											
Totals	Totals			32	24	1.5	0	0	0	1	320	100%

### **CAREER HIGHLIGHTS (Continued)**

#### 2015 - PHILADELPHIA EAGLES (8/5)

- Became the first NFL rookie to register opponent fumble recoveries in 3 consecutive games (9/27/15-10/11/15) since Jack Del Rio in 1985. Was the first Eagle to accomplish the feat since Byron Evans in 1993
- Returned an INT of Cowboys QB Matt Cassell for a 67-yard TD at Dal. (11/8/15), marking the longest INT-TD by an Eagles LB since Shawn Barber (80 yards) on 12/21/02 at Dallas and the first by an Eagles rookie since Bill Bradley (56 yards) on 10/19/69 at Dallas
- Made his first career NFL start at NYJ (9/27/15), logging a career-high 14 tackles. Recorded a fourth-quarter INT of Jets QB Ryan Fitzpatrick and recovered a fumble by Jets WR Brandon Marshall. His INT was the first by an Eagles rookie LB since Stewart Bradley in 2009
- Pressed into his first career action on defense due to injuries to Mychal Kendricks and Kiko Alonso vs. Dal. (9/20/15). Registered a sack-fumble of Cowboys QB Tony Romo

#### **COLLEGE HIGHLIGHTS**

- Recorded 147 tackles as a senior at Texas, which tied for the 7th-highest total in school annals (most since Winfred Tubbs notched 157 in 1992)
- Named honorable mention Big 12 Defensive Freshman of the Year by the conference's coaches after appearing in all 12 games and totaling 23 tackles and 1.0 sack

# WR ALSHON JEFFERY 17

# **6-3 | 218** therefore the second state of the

St. Matthews, South Carolina



1



South Carolina D2-12 (45th overall) by Chicago Acquired: FA-Chi-17

#### **THREE STEP DROP**

First job: Doing inventory at a kids store at the mall

**Desired talent: Ability to sing** 

If he could play another sport, what position/team: Point guard or shooting guard, Chicago Bulls

Best player he ever lined up against: "Myself, because you have to beat yourself first before you do anything else."

Player he models his game after: Randy Moss

Favorite movie: Friday

Favorite TV shows: Power and Game of Thrones

Favorite meal: Lasagna

Three favorite throwback jerseys: Michael Jordan, Chicago Bulls; Penny Hardaway, Orlando Magic; Kobe Bryant, Los Angeles Lakers



One of the top free agent signings of the 2017 offseason, Alshon Jeffery tied for the 4th-most receiving TDs (9) in the NFL in his first season with Philadelphia. Jeffery, who signed a 4-year contract extension during the regular season, also led the Eagles in receiving yards (219) and receiving TDs (3) during their Super Bowl LIIwinning playoff run.

#### MOST RECEIVING TDS NFL PLAYERS IN 2017

. . . . . . . . . . . . . . . . . .

DeAndre Hopkins (Hou.)	13
Davante Adams (GB)	10
Jimmy Graham (Sea.)	10
Alshon Jeffery (Phi.)	9
Antonio Brown (Pit.)	9
Marvin Jones Jr. (Det.)	9
Jarvis Landry (Mia.)	9

#### **RECEIVING AVERAGE**

NFL PLAYERS SINCE 2013

Rob Gronkowski (NE)	15.6
T.Y. Hilton (Ind.)	15.6
Julio Jones (Atl.)	15.4
Mike Evans (TB)	14.8
A.J. Green (Cin.)	14.8
Alshon Jeffery (Phi.)	14.7

(min. 300 receptions)

### **CAREER HIGHLIGHTS**

- Since 2013, ranks 6th in the NFL in yards per reception (14.7) (min. 300 receptions)
- Led the Eagles with 219 receiving yards and 3 TDs during the team's Super Bowl LII-winning playoff run. Both totals marked franchise records for receiving yards and receiving TDs in a single postseason
- Caught 3 passes for 73 yards (24.3 avg.) in Super Bowl LII at NE (2/4/18), including a 34-yard TD from QB Nick Foles that gave the Eagles a 9-3 lead in the first quarter

# WR ALSHON JEFFERY 17

				RE		IG		OFF S	NAPS
Year	Team	GP/S	Rec	Yds	Avg	Lg	TD	No	Pct
2012	Chicago	10/6	24	367	15.3	55	3	431	41%
2013	Chicago	16/14	89	1421	16.0	80t	7	963	91%
2014	Chicago	16/16	85	1133	13.3	74	10	957	90%
2015	Chicago	9/8	54	807	14.9	50	4	502	46%
2016	Chicago	12/12	52	821	15.8	54	2	692	69%
2017	Philadelphia	16/16	57	789	13.8	53t	9	927	82%
2018	Philadelphia	2/2	10	144	14.4	31	1	119	32%
Totals	5	81/74	371	5482	14.8	80t	36		
			PLAY	OFFS	;				
2017	Philadelphia	3/3	12	219	18.3	53t	3	184	89%
Totals	5	3/3	12	219	18.3	53t	3		
	l		ONAL	. STAT	ſISTI	CS	1	1	
Rushi	ng: 22-138 (6.3	avg.) - 2	2014 (8	6-33); 2	2013 (1	6-105	)		
Fumb	les/Lost: 6/1 -	2018 (1/	(0); 20	15 (1/0	); 2014	(1/0);	2013	(3/1)	
	Conversions: 3 /17 at Dal. Pas		-	·			., 10/	29/17	vs. SF

	CAREER HIGHS										
Receptions	12/1/13 at Min.										
Receiving Yards	249	12/1/13 at Min.									
Receiving Long	80t	12/1/13 at Min.									
Receiving TDs	2	4x, last: 1/21/18 vs. Min.									





## **CAREER HIGHLIGHTS** (Continued)

#### 2018 - PHILADELPHIA EAGLES (2/2)

- Has caught a TD in each of his last 3 games played (4 TDs overall), including the 2017 NFC Championship and Super Bowl LII
- Produced his 14th career 100+ yard game (first as an Eagle) after logging 8 receptions for 105 yards and 1 TD in his season debut at Ten. (9/30/18)

#### 2017 - PHILADELPHIA EAGLES (16/16, 3/3)

- Led the Eagles with 219 receiving yards and 3 TDs during the team's Super Bowl LII-winning playoff run. Both totals marked franchise records for receiving yards and receiving TDs in a single postseason
- Caught 3 passes for 73 yards (24.3 avg.) in Super Bowl LII at NE (2/4/18), including a 34-yard TD from QB Nick Foles that gave the Eagles a 9-3 lead in the first quarter. Became the first Eagle since Fred Barnett in 1992 to record multiple 30+ yard TD catches in the same postseason
- Recorded 5 receptions for 85 yards and 2 TDs (53 and 5 yards) in the NFC Championship vs. Min. (1/21/18)

#### **BIRDSEED**

Jeffery attended Calhoun County (SC) High School, where he was named first-team all-state as a defensive back. As a senior, he caught 35 passes for 740 yards and 14 TDs, averaged 65 yards on kickoff returns and 35 yards on punt returns with 3 TDs and totaled 50 tackles on defense. Jeffery, who was also a standout basketball player, helped lead Calhoun County to four state titles.



@calhounpresident

				-GAME STATISTICS (PHI) RECEIVING SN							
Date	Орр		GP/S	Rec	Yds	Avg	Lg	TD	No	Pct	
Sep 6	Atl	W	0/0		IN	ACTIV	E (SHO	) ULDI	ER)		
Sep 16	at TB	L	0/0		IN	ACTIV	E (SHC	ULDI	ER)		
Sep 23	Ind	W	0/0		IN	ACTIV	E (SHC	ULDI	ER)		
Sep 30	at Ten	L	1/1	8	105	13.1	31	1	65	21%	
Oct 7	Min	L	1/1	2	39	19.5	31	0	54	92%	
Oct 11	at NYG										
Oct 21	Car										
Oct 28	at Jax										
Nov 11	Dal										
Nov 18	at NO										
Nov 25	NYG										
Dec 3	Was										
Dec 9	at Dal										
Dec 16	at LAR										
Dec 23	Hou										
Dec 30	at Was										
Totals			2/2	10	144	14.4	31	1	119	32%	

### **CAREER HIGHLIGHTS** (Continued)

- Led the Eagles offense with 61 receiving yards in the Divisional Playoff vs. Atl. (1/13/18)
- Finished with a team-high 9 receiving TDs, which marks the 2nd-highest total of his career. His 9 receiving TDs also tied for the 4th-most in the NFL, trailing only **DeAndre Hopkins** (13), Davante Adams (10) and Jimmy Graham (10)
- Converted the most 2-point conversions (3, all receiving) in a single season since **Reggie Bush** in 2007 (also 3)

#### 2016 - CHICAGO BEARS (12/12)

Led the Bears in yards per reception (15.8) and receiving yards per game (68.4) (min. 20 receptions)

#### 2015 - CHICAGO BEARS (9/8)

- Tallied 54 catches for a team-high 807 yards (14.9) and 4 TDs, despite appearing in just 9 games
- Registered 4 games with 100+ receiving yards (147 -10/18/15 at Det.; 116 - 11/1/15 vs. Min.; 151 - 11/9/15 at SD; 107 - 12/13/15 vs. Was.). His 3 consecutive games with 100+ receiving yards tied for Chicago's franchise record

#### 2014 - CHICAGO BEARS (16/16)

- Recorded his second consecutive 1,000+ yard receiving campaign after leading the Bears with 1,133 yards and a career-high 10 TDs on 85 receptions (13.3 avg.)
- Caught TDs in 6 straight games from 11/16-12/14/14. Became just the third player in franchise history to accomplish the feat

	2017 GAME-BY-GAME STATISTICS (PHI)										
					RE	CEIVIN	IG		SNAPS		
Date	Орр		GP/S	Rec	Yds	Avg	Lg	TD	No	Pct	
Sep 10	at Was	W	1/1	3	38	12.7	24	0	60	88%	
Sep 17	at KC	L	1/1	7	92	13.1	18	1	61	85%	
Sep 24	NYG	W	1/1	4	56	14.0	19	0	67	88%	
Oct 1	at LAC	W	1/1	3	29	9.7	13	1	68	86%	
Oct 8	Ari	W	1/1	3	31	10.3	16	0	53	79%	
Oct 12	at Car	W	1/1	4	71	17.8	37	0	56	90%	
Oct 23	Was	W	1/1	2	37	18.5	24	0	53	82%	
Oct 29	SF	W	1/1	2	62	31.0	53t	1	48	69%	
Nov 5	Den	W	1/1	6	84	14.0	32t	2	49	71%	
Nov 19	at Dal	W	1/1	4	67	16.8	22	1	47	73%	

52

61

52

49

Ω

8

10.4

15.3

10.4

12.3

8.0

16 1

23

15

19

8

0

1

1

0

0

67

70

86

61

63

18

86%

93%

95%

90%

93%

31%

Nov 26

Dec 3

Dec 10

Dec 17

Dec 25

Dec 31

Chi

at Sea

at LAR

at NYG

0ak

Dal

W

L

W

W

W

L.

1/1

1/1

1/1

1/1

1/1

1/1

		16/16	57	789	13.8	53t	9	927	82%
			PLAY	OFFS	3				
Atl	W	1/1	4	61	15.3	21	0	56	84%
Min	W	1/1	5	85	17.0	53t	2	59	91%
at NE	W	1/1	3	73	24.3	34t	1	69	92%
		3/3	12	219	18.3	53t	3	184	89%
	Min	Min W	Atl         W         1/1           Min         W         1/1           at NE         W         1/1	Atl         W         1/1         4           Min         W         1/1         5           at NE         W         1/1         3	Atl         W         1/1         4         61           Min         W         1/1         5         85           at NE         W         1/1         3         73	Atl         W         1/1         4         61         15.3           Min         W         1/1         5         85         17.0           at NE         W         1/1         3         73         24.3	Atl         W         1/1         4         61         15.3         21           Min         W         1/1         5         85         17.0         53t           at NE         W         1/1         3         73         24.3         34t	Atl         W         1/1         4         61         15.3         21         0           Min         W         1/1         5         85         17.0         53t         2           at NE         W         1/1         3         73         24.3         34t         1	Atl         W         1/1         4         61         15.3         21         0         56           Min         W         1/1         5         85         17.0         53t         2         59           at NE         W         1/1         3         73         24.3         34t         1         69

5

4

5

4

0

1



AP

2010

# **6-0 | 204** 10th Year DOB: Dec. 20, 1987 (Age 30)

Piscataway, New Jersey

> Piscataway High School



Ohio State D1-09 (14th overall) by New Orleans Acquired: FA-N0-14

#### **MOST TACKLES**

**EAGLES PLAYERS IN 2017** 

119	Malcolm Jenkins
86	Jalen Mills
85	Nigel Bradham
78	Rodney McLeod

# **THREE STEP DROP**

First job: Working in the township parks department in high school

Favorite movie: School Daze

If he could play another sport, what position/team: Anchor for the U.S. Olympic track team in the 4x4 relay

Best player he has lined up against: Former Lions WR Calvin Johnson

Favorite athlete growing up: Ray Lewis

Three favorite throwback jerseys: Joe Namath, New York Jets; Sean Taylor, Washington Redskins; Michael Jordan, UNC Malcolm Jenkins signed with Philadelphia in 2014 and has emerged as a pillar in the Eagles locker room, earning two Pro Bowl nods while also leading the team's Super Bowl LII-winning defense. Jenkins is one of only four NFL players to record 6+ INT-TDs since he entered the league with New Orleans in 2009.

# **MOST INT-TD**S

**NFL PLAYERS SINCE 2009** 

Aqib Talib	10
Janoris Jenkins	7
Malcolm Jenkins	6
Charles Tillman	6
Several players tied	5
NFL PLAYERS SINCE 20	014
Aqib Talib	6
Malcolm Jenkins	4
William Gay	4
Janoris Jenkins	4
Several players tied	3

#### **EAGLES ALL-TIME HISTORY**

Eric Allen (1988-94)	5
M. Jenkins (2014-present)	4
Sheldon Brown (2002-09)	3
Lito Sheppard (2002-08)	3
Joe Scarpati (1964-69)	3

# **CAREER HIGHLIGHTS**

- A member of two Super Bowl-winning teams with New Orleans in 2009 (XLIV) and Philadelphia in 2017 (LII)
- Earned Pro Bowl honors following the 2015 and 2017 seasons with the Eagles and was also named second-team All-Pro by the Associated Press in 2010 with the Saints
- Is one of just four NFL players (only safety) with 6 INT-TDs since he entered the league with New Orleans in 2009, joining Aqib Talib (10), Janoris Jenkins (7) and Charles Tillman (6)



#### **HUMBLE BEGINNINGS**

For a player who won a Super Bowl and played in a Pro Bowl, Jenkins' career did not exactly begin in a blaze of glory. Jenkins was originally a 9-year-old, back-up guard for the Piscataway Braves of his Pop Warner squad in New Jersey. Jenkins recalled that he played just seven plays per game that was mandatory for all players in that league. "All I remember is that I got my seven plays in and from there it was a race to get the free hot dog."



#### **MALCOLM JENKINS FOUNDATION**

Launched in 2010, the **Malcolm Jenkins Foundation** aims to provide resources, experiences and opportunities for the underserved youth. The organization's goal is to inspire and create positive change in the lives of children. Said Jenkins, "For as much as I have been given in life, I feel obligated to give children the guidance, experience and an opportunity. And then watch them take off." For more info, please visit **TheMalcolmJenkinsFoundation.org**.



#### **CELEBRITY FAMILY FEUD**

In 2016, Jenkins participated in a NFL version of *Celebrity Family Feud* hosted by Steve Harvey, which aired on July 3. Jenkins and the rest of the NFC defense defeated the AFC offense and collected \$25,000 for Got Your 6 charity.

#### THE WALKING DEAD

After reading *The Zombie Survival Guide* by Max Brooks, Jenkins began collecting an array of different survival tools in what he describes as a "half-hearted attempt at doomsday prepping." Jenkins' favorite TV show is *The Walking Dead*.

#### BIRDSEED

Jenkins is the son of Willie Lee and Gwendolyn V. Jenkins. His dad is a software engineer for Comcast and his mom is the president of the Malcolm Jenkins Foundation. Jenkins was a leader in the Omega Psi Phi fraternity at Ohio State, graduating with a bachelor's degree in communications.

# STYLIN' IN THE SECONDARY

Jenkins has immersed himself in the world of fashion and, more specifically, the bow tie. At the suggestion from his wife, Morrisa, Jenkins launched his own company, **Rock Avenue Bow Ties**, which specializes in the design and creation of neck wear



and pocket squares and encourages self expression in its customers. For more info, visit **rockavenuebowties.com**.

During the 2017 offseason, Jenkins opened his own custom suite store in Philadelphia, **Damari Savile**.

#### **MOTIVATING VOICES**

Jenkins credits many for helping him get to where he is today, but he singled out three people: his father, Lee Jenkins; his high school football and track coach, Larry Lester; and his college coach, Jim Tressel. "My father's best advice was, 'You don't know what you don't know,' meaning you constantly need to learn more. Larry Lester taught me how to prepare and how to train. We'd sometimes be the only two people on the field on a weekend, just trying to get myself better. And Coach Tressel taught me about integrity and how to be a pro before I even became a pro."

### **BYRON "WHIZZER" WHITE AWARD**

In February 2017, Jenkins was announced as the recipient of the NFLPA's Byron "Whizzer" White Award for his outstanding charitable efforts off the field. As the winner, Jenkins received \$100,000 to donate to the charity of his choice. Jenkins joined Brian Dawkins, Troy Vincent and Reggie White as Eagles who have won the Byron "Whizzer" White Award. Byron "Whizzer" White led the NFL in rushing yards in 1938 and 1940 and later served as a Supreme Court Justice from 1962-93.

#### **MALCOLM & MORRISA**

Jenkins and his wife, Morrisa, have two daughters, Elle and Selah. Malcolm and Morrisa met on Facebook while he was a senior at Ohio State. "She was at Southern Miss, so we talked on Facebook for a while and I just happened to get drafted by the Saints. New Orleans was only an hour and 10 minutes from where she was in Hattiesburg, so we started hanging out and the rest is history."

Morrisa recently started a company called Meaux Moisture (meauxmoisture.com), which sells all-natural body care products. "I give all the credit for my beard to my wife."

MalcolmJenkins



							CAREE	R ST/	TIST	CS								
				Ī		5			I	PASS D	EFENS	E		F	UMBLE	S	DEF SNAPS	
Year	Team	GP/S	Total	Solo	Asst	TFL	Sacks	Int	Yds	Lg	TD	PD	QPH	FF	FR	Yds	No	Pct
2009	New Orleans	14/6	55	49	6	0	0.0	1	14	14	0	4	2	0	0	0	N/A	N/A
2010	New Orleans	15/15	64	54	10	3	1.0	2	105	96t	1	12	1	1	2	0	N/A	N/A
2011	New Orleans	15/15	77	63	14	0	1.0	0	0		0	9	4	1	1	30	N/A	N/A
2012	New Orleans	13/13	94	65	29	2	0.0	1	55	55t	1	7	2	0	0	0	873	77%
2013	New Orleans	14/14	68	44	24	4	2.5	2	35	31	0	6	3	2	0	0	819	84%
2014	Philadelphia	16/16	113	68	45	3	0.0	3	67	53t	1	14	0	0	1	0	1153	99%
2015	Philadelphia	16/16	120	92	28	13	0.0	2	99	99t	1	15	0	3	1	0	1214	99%
2016	Philadelphia	16/16	114	82	32	5	1.0	3	98	64t	2	13	3	0	1	0	1019	99%
2017	Philadelphia	16/16	119	83	36	11	1.0	2	0	0	0	12	5	1	1	0	948	92%
2018	Philadelphia	5/5	27	19	8	3	0.0	0	0		0	3	1	1	0	0	319	99%
Total	5	140/132	851	619	232	44	6.5	16	473	99t	6	95	21	9	7	30		
							P	LAYO	FFS				·		·	·		
2009	New Orleans	2/0	5	5	0	1	0.0	0	0		0	1	0	0	0	0	N/A	N/A
2010	New Orleans	0/0	0	0	0	0	0.0	0	0		0	0	0	0	0	0	N/A	N/A
2011	New Orleans	2/2	13	12	1	1	1.0	0	0		0	1	1	0	0	0	N/A	N/A
2013	New Orleans	2/2	8	4	4	0	0.0	0	0		0	0	0	0	0	0	118	100%
2017	Philadelphia	3/3	21	16	5	0	0.0	0	0		0	3	2	0	0	0	206	100%
Total	5	9/7	47	37	10	2	1.0	0	0		0	5	3	0	0	0		
		·				A	DDITIO	NAL S	TATIS	TICS								
Block	ed Field Goals	2 - 12/1	7/17 at I	NYG (Ald	Irick Ros	sas); 11,	/25/12 vs	s. SF (D	avid Ak	ers)								

Special Teams FFs: 3 - 2014 (1); 2009 (2) Special Teams FRs: 1 - 2009 (1) Lost Fumbles: 1 - 2017 (1)

Special Teams Tackles: 39 - 2018 (1); 2017 (8); 2016 (3); 2015 (9); 2014 (4); 2013 (1); 2010 (4); 2009 (9)



	CAREER HIGHS										
Tackles	14	9/20/15 vs. Dal.									
Sacks	1.5	10/13/13 at NE									
INTs	2	2x, last: 12/22/16 vs. NYG									
PDs	3	10x, last: 2/4/18 at NE (SB)									
FFs	2	9/27/15 at NYJ									
FRs	1	7x, last: 12/25/17 vs. Oak.									

# **CAREER HIGHLIGHTS** (Continued)

- Since he joined the Eagles in 2014, is tied with William Gay and Janoris Jenkins for the 2nd-most INT-TDs (4) in the NFL, trailing only Aqib Talib (6). His 4 INT-TDs also rank 2nd in Eagles history, behind Eric Allen (5, 1988-94)
- Is one of six NFL players with 12+ INTs (12) and 6+ FFs (6) since 2013, joining Marcus Peters (19 INTs, 6 INTs), Glover Quin (19 INTs, 7 FFs), Mike Adams (15 INTs, 9 FFs), Earl Thomas (15 INTs, 7 FFs) and Eric Weddle (13 INTs, 6 FFs)

#### 2018 - PHILADELPHIA EAGLES (5/5)

 Punched the ball out of Buccaneers WR Mike Evans' hands (fumble recovered by Jordan Hicks) in the fourth quarter at TB (9/6/18). Marked his 5th-career FF with the Eagles and 9th overall of his career. Also registered a season-high 9 tackles (5 solo)

#### 2017 - PHILADELPHIA EAGLES (16/16, 3/3)

- Earned his second career **Pro Bowl** nod after finishing the regular season with a team-high 119 tackles, which marked the 2nd-highest total of his career (120 in 2015)
- Led the Eagles with 3 PDs in Super Bowl LII at NE (2/4/18), which tied a single-game career high

	201	8 G	AME	-BY-	GAN	IE ST	TAT	ISTI	CS	(PH	1)	
Date	Opp		GP/S	Tot	Solo	Sk	Int	PD	FF	FR	Snaps	Pct
Sep 6	Atl	W	1/1	4	2	0.0	0	0	0	0	70	100%
Sep 16	at TB	L	1/1	9	5	0.0	0	0	1	0	58	100%
Sep 23	Ind	W	1/1	5	4	0.0	0	2	0	0	59	100%
Sep 30	at Ten	L	1/1	9	8	0.0	0	1	0	0	70	99%
Oct 7	Min	L	1/1			0.0	0		0	0	62	100%
Oct 11	at NYG											
Oct 21	Car											
Oct 28	at Jax											
Nov 11	Dal											
Nov 18	at NO											
Nov 25	NYG											
Dec 3	Was											
Dec 9	at Dal											
Dec 16	at LAR											
Dec 23	Hou											
Dec 30	at Was											
Totals	-		5/5	27	19	0.0	0	3	1	0	319	<b>99</b> %

### **CAREER HIGHLIGHTS (Continued)**

- With the Raiders threatening to break a 10-10 tie late in the fourth quarter vs. Oak. (12/25/17), ripped the ball away from RB Jalen Richard and recovered the fumble
- Blocked his 2nd career FG in the fourth quarter at NYG (12/17/17) to preserve Philadelphia's lead in an eventual 34-29 win that secured a first-round playoff bye
- Snagged an INT for the 2nd consecutive game when he picked off Bears QB Mitchell Trubisky vs. Chi. (11/26/17)
- Registered his first INT of the season in Week 11 at Dal. (11/19/17) when he picked off Cowboys QB Dak Prescott in the end zone during the fourth quarter

#### 2016 - PHILADELPHIA EAGLES (16/16)

- Was one of only four NFL players to produce 2 INT-TDs in 2016 (also Eric Berry, Deion Jones and Bradley Roby). Became just the fourth player in Eagles history to record multiple INT-TDs in a single season, joining Lito Sheppard (2 in 2004), Eric Allen (4 in 1993), Seth Joyner (2 in 1992) and Bibbles Bawel (2 in 1955)
- Intercepted Giants QB Eli Manning twice (1 for TD) vs. NYG (12/22/16), giving him his second-career multi-INT game. Became the first Eagle with 2 INTs and 1 TD in a single game since Dimitri Patterson (11/15/10 at Was.). His performance earned him his fourth-career NFC Defensive Player of the Week award (second with the Eagles)
- In his 100th career start, became the first player in team history to record an INT-TD in three consecutive seasons after picking off Redskins QB Kirk Cousins for a 64-yard score at Was. (10/16/16)

	201	7 6	AME	-BY-	GAN	IE SI	TATI	STI	CS	(PH	)	
Date	Opp		GP/S	Tot	Solo	Sk	Int	PD	FF	FR	Snaps	Pct
Sep 10	at Was	W	1/1	6	3	0.0	0	1	0	0	63	100%
Sep 17	at KC	L	1/1	6	4	0.0	0	1	0	0	53	100%
Sep 24	NYG	W	1/1	11	6	0.0	0	0	0	0	69	100%
Oct 1	at LAC	W	1/1	7	6	0.0	0	0	0	0	57	100%
Oct 8	Ari	W	1/1	9	5	0.0	0	2	0	0	60	100%
Oct 12	at Car	W	1/1	10	5	0.0	0	1	0	0	82	100%
Oct 23	Was	W	1/1	13	13	1.0	0	0	0	0	64	100%
Oct 29	SF	W	1/1	8	6	0.0	0	1	0	0	66	100%
Nov 5	Den	W	1/1	8	5	0.0	0	2	0	0	54	84%
Nov 19	at Dal	W	1/1	5	4	0.0	1	2	0	0	63	100%
Nov 26	Chi	W	1/1	4	3	0.0	1	1	0	0	44	80%
Dec 3	at Sea	L	1/1	6	6	0.0	0	0	0	0	62	100%
Dec 10	at LAR	W	1/1	4	3	0.0	0	0	0	0	48	100%
Dec 17	at NYG	W	1/1	10	6	0.0	0	1	0	0	88	100%
Dec 25	0ak	W	1/1	10	8	0.0	0	0	1	1	69	100%
Dec 31	Dal	L	1/1	2	0	0.0	0	0	0	0	6	9%
Totals			16/16	119	83	1.0	2	12	1	1	948	92%
				ł	PLAY	OFFS	S					
Jan 13	Atl	W	1/1	8	6	0.0	0	0	0	0	63	100%
Jan 21	Min	W	1/1	7	6	0.0	0	0	0	0	67	100%
Feb 4	at NE	W	1/1	6	4	0.0	0	3	0	0	76	100%
Totals			3/3	21	16	0.0	0	3	0	0	206	100%

	TOUCHDOWNS (7)	
Date	Opponent	TDs
12/6/15	at New England Patriots (W, 35-28)	99-yard INT
12/12/10	vs. St. Louis Rams (W, 31-13)	96-yard INT
10/16/16	at Washington Redskins (L, 20-27)	64-yard INT
11/18/12	at Oakland Raiders (W, 38-17)	55-yard INT
9/28/14	at San Francisco 49ers (L, 21-26)	53-yard INT
12/22/16	vs. New York Giants (W, 24-19)	34-yard INT
12/26/11	vs. Atlanta Falcons (W, 45-16)	30-yard FR



# DT TIM JERNIGAN 93

# **6-2 | 295** 5th Year DOB: Sept. 24, 1992 (Age 25)

Lake City, 🏠 Florida

> Columbia High School



Florida State D2-14 (48th overall) by Baltimore Acquired: T-Bal-17

#### **THREE STEP DROP**

First job: Bag boy at Winn-Dixie

Hobbies: Antique cars. Owns 1964 and 1972 Chevrolet Impalas

Bucket list: Learning how to ski

If he could play another sport: "Every big man dreams of being a point guard. I would've definitely been a point guard if I could've had it my way."

Best players he's lined up against: Mike and Maurkice Pouncey

Favorite athletes: Muhammad Ali, Mike Tyson, Terrell Owens

Moment left star struck: Meeting Michael Vick after playing the Steelers in 2015

Favorite movie: Next Friday

Favorite TV show: Power

Favorite music: Rick Ross



Originally selected by the Ravens in the 2nd round (48th overall) of the 2014 NFL Draft, Tim Jernigan was acquired by the Eagles in a trade with Baltimore during the 2017 offseason. In his debut season with Philadelphia, Jernigan totaled 33 tackles (21 solo), 9 TFL, 2.5 sacks and 18 QB pressures and hits in 15 games (all starts).

#### TACKLES FOR LOSS EAGLES PLAYERS IN 2017

. . . . . . . . . . . .

Brandon Graham	16	
Vinny Curry	13	
Malcolm Jenkins	11	
Tim Jernigan	9	
Derek Barnett	9	

Jernigan has posted 4.0+ sacks in three of his first four NFL seasons, including a career-high 5.0 sacks with Baltimore in 2016.

# **CAREER HIGHLIGHTS**

2017 - PHILADELPHIA EAGLES (15/15, 3/3)

- Sacked Cowboys QB Dak Prescott in the fourth quarter of the 37-9 win at Dal. (11/19/17)
- Combined with Brandon Graham to sack Chiefs QB Alex Smith at KC [9/17/17]
- Recorded his first sack as an Eagle against Redskins QB Kirk Cousins at Was. (9/10/17). Became the first Eagles DL to post a sack in his first game with the team since Fletcher Cox on 9/9/12 at Cleveland

#### 2016 - BALTIMORE RAVENS (16/15)

 Produced 31 tackles (16 solo) and registered career highs with 5.0 sacks and 9 TFL

# DT TIM JERNIGAN 93

			-			-	CAREE	R ST/	ATISTI	ICS								
				1		5			1	PASS D	EFENS	E		F	UMBLE	S	DEF S	NAPS
Year	Team	GP/S	Total	Solo	Asst	TFL	Sacks	Int	Yds	Lg	TD	PD	QPH	FF	FR	Yds	No	Pct
2014	Baltimore	12/3	23	11	12	3	4.0	0	0		0	0	10	0	0	0	304	28%
2015	Baltimore	15/6	37	18	19	4	4.0	0	0		0	0	14	0	0	0	531	50%
2016	Baltimore	16/15	31	16	15	9	5.0	1	0	0	0	3	11	0	1	0	630	60%
2017	Philadelphia	15/15	33	21	13	9	2.5	0	0		0	0	18	0	0	0	492	48%
Total	5	58/39	125	66	59	25	15.5	1	0	0	0	3	53	0	1	0		
							P	LAYO	FFS		·	·	·					·
2014	Baltimore	1/0	2	2	0	1	1.0	0	0		0	0	2	0	0	0	18	26%
2017	Philadelphia	3/3	7	2	5	0	0.0	0	0		0	0	2	0	0	0	95	46%
Total	5	4/3	9	4	5	1	1.0	0	0		0	0	4	0	0	0		

CAREER HIGHS								
Tackles	6	3x, last: 9/18/16 at Cle.						
Sacks	2.0	12/14/14 vs. Jax.						
INTs	1	11/6/16 vs. Pit.						
PDs	2	9/25/16 at Jax.						
FFs								
FRs	1	10/23/16 at NYJ						



### **CAREER HIGHLIGHTS (Continued)**

- Intercepted a Steelers QB Ben Roethlisberger pass tipped by DT Brandon Williams for his first career INT in the 21-14 victory vs. Pit. (11/6/16)
- Recorded his first career fumble recovery and tallied 4 tackles, 2 hurries and 1.0 sack at NYJ (10/23/16)
- Posted 2 tackles, a career-high 2 PDs (one of which led to an INT) and 1.0 sack in the 19-17 win at Jax. (9/25/16)
- Tied his career-high with 6 tackles (4 solo) and notched 1.0 sack, 3 hurries and 2 TFL in a 25-20 win at Cle. (9/18/16)

#### 2015 - BALTIMORE RAVENS (15/6)

- Established a career high with 37 tackles (18 solo) and added
   4.0 sacks for a second consecutive season
- Led all Ravens defensive linemen with a career-high-tying 6 tackles at Cin. (1/3/16)
- Posted a career-high 6 tackles (3 solo) vs. KC (12/20/15)

#### 2014- BALTIMORE RAVENS (12/3, 1/0)

- Contributed 23 tackles (11 solo) and 4.0 sacks as a rookie
- Saw action in his first career postseason game, posting 2 tackles and 1.0 sack in the Divisional playoff at NE (1/10/15)
- Started his first career game vs. Jax. (12/14/14), tallying 4 tackles (3 solo) and a career-high 2.0 sacks
- Collected 4 tackles and his first career sack in the 21-7 victory vs. Ten. (11/9/14)
- Saw action in his first career NFL game and recorded the first tackles (2) of his career vs. Cin. (9/7/14)

#### BIRDSEED

Jernigan prepped at Columbia High School (Lake City, FL), where he earned U.S. Army All-American and All-USA first-team defense recognition (*USA Today*), was named to the 2010 All-First Coast first-team (*Florida Times-Union*) and was rated a five-star defensive lineman (*Scout.com*). Jernigan recorded 77 tackles, 32 TFL, 14.0 sacks and 1 INT as a senior, while also scoring 4 goal-line TDs as a short-yardage running back.

# T LANE JOHNSON 65

ন্দ্র

AP

2017

聞

2017

PABLES

# **6-6 | 317** @ <u>6th Year</u> DOB: May 8, 1990 (Age 28)

Groveton, Texas

> **Groveton** High School



**Oklahoma** D1-13 (4th overall) by Philadelphia

### **THREE STEP DROP**

Hobbies: Hunting and fishing

Favorite movie: Forrest Gump

Favorite TV show: Impractical Jokers

First job: Grave digger in high school

Biggest pet peeve: Drivers that take a long time to make a turn

Favorite teams/athletes growing up: Houston Rockets, Green Bay Packers & Brett Favre

If he could play another sport, what position/team: Small forward, Houston Rockets

Three favorite throwback jerseys: Hakeem Olajuwon, Houston Rockets; Michael Vick, Atlanta Falcons; Bo Jackson, Los Angeles Raiders Lane Johnson was originally selected by the Eagles with the No. 4-overall pick in the 2013 NFL Draft. One of the league's top offensive tackles, Johnson played a vital role on Philadelphia's Super Bowl LII-winning offensive line and finished the 2017 season with his first career Pro Bowl nod as well as first-team All-Pro honors from the Associated Press.

## **CAREER HIGHLIGHTS**

- Earned his first career **Pro Bowl** nod and first-team **All-Pro** honors from the Associated Press after playing an integral role on the Eagles' **Super Bowl LlI**-winning offensive line. In 2017, helped the team rank 3rd in the NFL in offensive points (414, tied) and rushing offense (132.2) and 7th in total offense (365.8)
- Started all 16 games in 2015, opening 14 contests at RT and his first 2 career starts at LT at Dal. (11/8/15) and vs. Mia. (11/15/15)
- Opened 12 contests at RT in 2014, helping pave the way for the NFL's 3rd-leading rusher, LeSean McCoy (1,319 yards). Allowed just 1 sack
- In 2013, helped the Eagles set then-team records in points (442) and total yards (6,676). Was part of an offensive line that blocked for the NFL's leading rusher, LeSean McCoy (team-record 1,607 yards)
- Made his debut at Was. (9/9/13), becoming the first Eagles rookie to start at tackle on opening day since John Welbourn in 1999

### **COLLEGE HIGHLIGHTS**

As a senior in 2012, started 11 games at LT and garnered third-team All-America accolades from CBSSports.com and second-team All-Big 12 honors from the league's coaches. Anchored a Sooner offense that ranked 12th in the nation with 497.9 total yards per game and posted a team-best 123 knockdowns. Led the Big 12 with 19 TD-resulting blocks

### **LIFE IN THE FAST LANE**

Johnson did not start playing football until the 7th grade when he was a quarterback for his middle school team in Coldspring, TX. He earned all-state honors as a QB in high school, but did not receive a scholarship offer.

He began his college career at Kilgore (TX) College, where, at 202 pounds, he quarterbacked the Rangers in 2008. After transfering to Oklahoma as a tight end in 2009, he redshirted for one year before playing tight end and defensive end in 2010.

He finally settled in as a right tackle in 2011 before moving to the left side in 2012.

#### **MOTHER'S INFLUENCE**

Johnson credits his mother, Ray Ann, for being where he is today. Ray Ann has a degree in criminal justice and works as a social worker with death-row inmates at a prison in Riverside, TX. Lane was proud to purchase his mother a new home in 2014.

"She was a single mother and she raised me by herself. She didn't have a lot, but she made sure I was happy."

#### **FAMILY TIES**

Johnson leans on the advice of his father-in-law, John Goodman, who played defensive line for the Pittsburgh Steelers from 1981-85.

"He's been a mentor to me. He's been in my shoes been there, done that. He's taught me how to best work through adversity and the tough times."

#### **SMALL TOWN ROOTS**

Johnson's graduating class from Groveton High School consisted of just 35 students. In fact, Groveton's listed population in 2010 was just 1,057.

Johnson played quarterback and safety at Groveton, where he was an all-region and honorable mention all-state selection. Johnson also lettered in track and field, as he placed 4th in the shot put at the state's track championships. He was also a member of Groveton's baseball and basketball teams.

#### BIRDSEED

Johnson and his wife, Chelsea, reside in Edmond, OK. They have a son, Jace; a daughter, Journey Lane; and a dog, Mox. Johnson majored in human relations at Oklahoma.

@Lanejohnson65 🚺 @lanejohnson65

CAREER STATISTICS								
			STA	RTS	OFF S	NAPS		
Year	Team	GP/S	LT	RT	No	Pct		
2013	Philadelphia	16/16	0	16	1102	100%		
2014	Philadelphia	12/12	0	12	889	76%		
2015	Philadelphia	16/16	2	14	1156	100%		
2016	Philadelphia	6/6	0	6	407	36%		
2017	Philadelphia	15/15	0	15	964	85%		
2018	Philadelphia	5/5	0	5	370	100%		
Total	5	70/70	2	68				
		P	LAYOFFS	3				
2013	Philadelphia	1/1	0	1	58	100%		
2017	Philadelphia	3/3	0	3	207	100%		
Total	5	4/4	0	4				



#### **COLLEGE HIGHLIGHTS (Continued)**

- Started 12 games at RT as a junior in 2011 as the Sooners ranked 10th in the nation in scoring (39.5 ppg), 5th in offense (512.3 ypg) and 5th in passing (349.4 ypg), while allowing the 7th-fewest sacks in the nation (11)
- Began his sophomore season in 2010 as a TE before converting to the defensive line
- Was a two-time Academic All-Big 12 first-team honoree
- Redshirted in 2009 after transferring from Kilgore (TX)
- Appeared in 9 games as a reserve QB at Kilgore, completing 32 of 61 passes for 510 yards, 3 TDs and 7 INTs, while adding 24 yards and 1 TD on 17 carries

#### TRANSACTIONS

2013	Drafted by PHI in 1st round (4th overall)
	Signed 4-year contract
7/23/14	Suspended by NFL for 4 games
9/29/14	Activated from reserve/suspended list
1/29/16	Signed 6-year contract through 2021
10/11/16	Suspended by NFL for 10 games
12/20/16	Activated from reserve/suspended list

# **P CAMERON JOHNSTON 1**

# **5-11 | 194** 📾 <u>1st Year</u> DOB: Feb. 24, 1992 (Age 26)

<mark>Geelong</mark>, Australia





Ohio State UDFA ('17) by Philadelphia Acquired: FA-18

#### BIRDSEED

In 2010, Johnston was drafted by the Melbourne Demons of the Australian Football League with the 52nd selection in the NAB Rookie Draft. Although he never played in a game for Melbourne, he made 6 appearances for the Casey Scorpions, a reserve squad for Melbourne which competes in the Victorian Football League.

Johnston trained at Prokick Australia in Melbourne, where he worked with founder Nathan Chapman to hone his craft in order to make the transition to American football.



@camjjohnston

Johnston landed 109 punts inside the 20 during his career, shattering the previous Ohio State record of 78 set by A.J. Trapasso (2005-08). Cameron Johnston rejoined the Eagles in 2018 after originally spending training camp with the team as an undrafted rookie in 2017. The Australia native played collegiately at Ohio State, where he led the Big Ten and ranked 5th in the nation with a 46.7 punting average as a senior in 2016.

# **PUNTING AVERAGE**

**OHIO STATE CAREER HISTORY** 

Andy Groom (2001-02)	45.0	
C. Johnston (2013-16)	44.9	
Tom Tupa (1984-87)	44.7	
NCAA PLAYERS IN 2016		
J. Townsend (Florida)	47.9	
M. Wishnowsky (Utah)	47.7	
Michael Dickson (Texas)	47.4	
J.K. Scott (Alabama)	47.2	
C. Johnston (Ohio State)	46.7	

# **CAREER HIGHLIGHTS**

#### 2018 - PHILADELPHIA EAGLES (5/0)

- Through Week 5, ranks 1st in the NFL in gross punting average (50.7 yards) and 3rd in net punting average (43.5 yards)
- Recorded the 2nd-highest single-game gross punting average in Eagles history (56.0) at TB (9/16/18) and landed three punts inside the 20
- Made his NFL debut vs. Atl. (9/6/18) and registered 6 punts for 313 yards (52.2 gross avg.; 47.0 net avg.)

## **COLLEGE HIGHLIGHTS**

- Finished second all-time in Ohio State history with a 44.9 punting average, trailing only Andy Groom (45.0)
- In 2016, was named Big Ten Eddleman-Fields Punter of the Year, earned firstteam All-Big Ten honors and was a second-team All-America selection. Also was a finalist for the Ray Guy Award. Ranked 5th in the nation in punting average (46.7)
- Named second-team All-Big Ten and was a semifinalist for the Ray Guy Award after ranking 2nd in the Big Ten in punting average (43.9) in 2015

# P CAMERON JOHNSTON 1

	CAREER STATISTICS													
Year	Team	GP	No	Yds	Avg	Opp Ret	Yds	ТВ	Net Yds	Net Avg	In20	Lg	Blk	ST
2018	Philadelphia	5	24	1216	50.7	11	72	5	1044	43.5	8	68	0	0
Total	5	5	24	1216	50.7	11	72	5	1044	43.5	8	68	0	0

	CAREER	HIGHS
Punts	6	2x: last - 9/30/18 at Ten.
Yards	313	9/6/18 vs. Atl.
Long	68	9/30/18 at Ten.
Inside 20	3	9/16/18 at TB
Gross Avg.	56.0	9/16/18 at TB
Net Avg.	47.0	9/6/18 vs. Atl.

# **COLLEGE HIGHLIGHTS** (Continued)

 Earned honorable mention All-Big Ten recognition and was a semifinalist for the Ray Guy Award after leading the Big Ten in punting average (45.1) in 2014

#### TRANSACTIONS

2017	Signed by PHI as UDFA
9/2/17	Waived by PHI
1/3/18	Signed by PHI to reserve/
	future contract

	201	8 0	AME	-BY-G	AME	STAT	ISTIC	S (PH		
Date	Opp		No	Yds	Avg	Net	ТВ	In20	Lg	Blk
Sep 6	Atl	W	6	313	52.2	47.0	1	1	65	0
Sep 16	at TB	L	5	280	56.0	46.2	1	3	65	0
Sep 23	Ind	W	3	128	42.7	42.0	0	0	52	0
Sep 30	at Ten	L	6	308	51.3	40.0	3	2	68	0
Oct 7	Min	L	4	187	46.8	41.3	0	2	57	0
Oct 11	at NYG									
Oct 21	Car									
Oct 28	at Jax									
Nov 11	Dal									
Nov 18	at NO									
Nov 25	NYG									
Dec 3	Was									
Dec 9	at Dal									
Dec 16	at LAR									
Dec 23	Hou									
Dec 30	at Was									
Totals		-	24	1216	50.7	43.5	5	8	68	0



# **CB SIDNEY JONES 22**

# **6-0 | 181 @ <u>2nd Year</u>** DOB: May 21, 1996 (Age 22)

Diamond Bar, California

> West Covina High School

FAULES



Washington D2-17 (43rd overall) by Philadelphia

### **THREE STEP DROP**

Nickname: Sid the Kid

**Bucket list: Skydiving** 

Surprisingly good at: Cooking

If he could play another sport, what position/team: Center, L.A. Lakers

Players he models his game after: Marcus Peters, Richard Sherman, Desmond Trufant

Favorite athletes growing up: Randy Moss, Kobe Bryant

Favorite movie: Transformers

Favorite music: Hip Hop, R&B

Favorite meal: Pasta

Three favorite throwback jerseys: Kobe Bryant, Los Angeles Lakers; Kevin Durant, Seattle Supersonics; Allen Iverson, Philadelphia 76ers Sidney Jones was selected by the Eagles in the 2nd round (43rd overall) of the 2017 NFL Draft and made his career debut in Week 17 vs. Dallas. Jones attended the University of Washington, where he was a two-time first-team All-Pac-12 selection (2015-16) and second-team All-America honoree in 2016. In 40 career games with the Huskies, Jones posted 145 tackles, 30 PDs, 9 INTs, 6 FFs and 3 FRs.

# **CAREER INTERCEPTIONS**

WASHINGTON PLAYERS (SINCE 1996)

Marcus Peters (2012-14)	11	
Sean Parker (2010-13)	11	
Derrick Johnson (2000-04)	11	
Sidney Jones (2014-16)	9	
Evan Benjamin (2002-05)	8	
Tony Parrish (1996-97)	8	

# **CAREER HIGHLIGHTS**

#### 2017 - PHILADELPHIA EAGLES (1/0, 0/0)

 Activated from the Non-Football Injury List (Achilles) to the 53-man roster in Week 17 and recorded 3 tackles (2 solo) in his NFL debut vs. Dal. (12/31/17). Saw action in 29 defensive snaps at cornerback and 7 special teams snaps on the punt return unit

### **COLLEGE HIGHLIGHTS**

- In 2016, was named second-team All-America (Sports Illustrated, Football Writers) while garnering first-team All-Pac-12 accolades
- Started all 14 games of the 2016 season and finished with 9 PDs, 3 INTs and 2 FFs. Made 7 tackles in the win at Arizona (9/24/16), earning himself the team's defensive player of the week honors. Named the Pac-12 Player of the Week after intercepting two passes and adding two other PDs in a win at California (11/5/16). Totaled 3 tackles and 1 FF in the Pac-12 Championship Game victory vs. Colorado (12/2/16)

# **CB SIDNEY JONES 22**

	CAREER STATISTICS																	
				TACKLES			PASS DEFENSE					FUMBLES			DEF SNAPS			
Year	Team	GP/S	Total	Solo	Asst	TFL	Sacks	Int	Yds	Lg	TD	PD	QPH	FF	FR	Yds	No	Pct
2017	Philadelphia	1/0	3	2	1	0	0.0	0	0		0	0	0	0	0	0	29	3%
2018	Philadelphia	5/0	14	9	5	1	0.0	0	0		0	2	0	0	0	0	210	66%
Total	5	6/0	17	11	6	1	0.0	0	0		0	2	0	0	0	0		
							P	LAYO	FFS									
2017	Philadelphia	0/0	0	0	0	0	0.0	0	0		0	0	0	0	0	0	0	0%
Total	5	0/0	0	0	0	0	0.0	0	0		0	0	0	0	0	0		

CAREER HIGHS										
Tackles	5	9/23/18 vs. Ind.								
Sacks										
INTs										
PDs	1	2x, last: 9/30/18 at Ten.								
FFs										
FRs										



	201	8 0	AME	-BY-	GAN	IE ST	TATI	ISTI	CS	(PH	<b>I)</b>	
Date	Орр		GP/S	Tot	Solo	Sk	Int	PD	FF	FR	Snaps	Pct
Sep 6	Atl	W	1/0	4	2	0.0	0	0	0	0	45	64%
Sep 16	at TB	L	1/0	2	0	0.0	0	0	0	0	31	53%
Sep 23	Ind	W	1/0	5	4	0.0	0	1	0	0	46	78%
Sep 30	at Ten	L	1/0	3	3	0.0	0	1	0	0	48	68%
Oct 7	Min	L	1/0			0.0	0		0	0	40	65%
Oct 11	at NYG											
Oct 21	Car											
Oct 28	at Jax											
Nov 11	Dal											
Nov 18	at NO											
Nov 25	NYG											
Dec 3	Was											
Dec 9	at Dal											
Dec 16	at LAR											
Dec 23	Hou											
Dec 30	at Was											
Totals			5/0	14	9	0.0	0	2	0	0	210	66%

#### BIRDSEED

Jones prepped at West Covina (CA) High School, where he was named Hacienda League Defensive Player of the Year and earned first-team All-CIF Southern Section Southeast Division honors at defensive back as a senior in 2013. Jones, who played cornerback, free safety, running back and wide receiver while also returning kicks and punts for the Bulldogs, helped lead West Covina into the CIF Southern Section Southeast Division playoffs that year as well.

As a junior in 2012, Jones received first-team All-CIF SS Southeast Division and first-team All-Hacienda League honors at defensive back and helped lead the Bulldogs to the CIF-SS Southeast Division semifinals. As a sophomore in 2011, West Covina finished the season 13-1 and won the CIF-SS Southeast Division, beating La Serna, 84-21, in the championship game. That squad scored 240 points in four postseason contests.



**@**sidneyjonesiv

# C JASON KELCE 62

# **6-3 | 295** 🕷 <u>8th Year</u> DOB: Nov. 5, 1987 (Age 30)

Cleveland, Ohio AP

2017

Cleveland Heights High School



**Cincinnati** D6a-11 (191st overall) by Philadelphia

### **THREE STEP DROP**

If he could play another sport: Center for the Philadelphia Flyers

First job: Worked a youth hockey camp when he was 14 years old

First football team: Played LB and FB for the Roxboro Rockets in 7th grade

Three items needed on deserted island: Duct tape, lighter, fishing pole

Three favorite throwback jerseys: Chuck Bednarik, Philadelphia Eagles Jim Brown, Cleveland Browns Wayne Gretzky, Edmonton Oilers

Pregame ritual: Listens to Christmas music and combs his beard

Favorite movies: The Big Lebowski and The Last Gladiators

Favorite teams/athletes as a kid: All Cleveland teams. Michael Jordan, Wayne Gretzky and Jerome Bettis Originally selected by the Eagles in the 6th round (191st overall) of the 2011 NFL Draft out of the University of Cincinnati, Jason Kelce is a two-time Pro Bowler and was named first-team All-Pro by the Associated Press following the 2017 season. The veteran center has led the Eagles in offensive snaps in each of the last three seasons (2015-17).

# **CAREER HIGHLIGHTS**

- Named first-team All-Pro by the Associated Press after playing an integral role on the Eagles' Super Bowl LII-winning offensive line. In 2017, helped the team rank 3rd in the NFL in offensive points (414, tied) and rushing offense (132.2) as well as 7th in total offense (365.8)
- In 2016, earned his second Pro Bowl nod in three seasons after seeing action in all 1,133 of the Eagles' offensive snaps
- Voted to the **Pro Bowl** for the first time in 2014, becoming the first Eagles center to gain such recognition since **Jim Ringo** was named to his 10th Pro Bowl following the 1967 campaign
- Was the recipient of the team's Ed Block Courage Award in 2013. The award honors those NFL players who exemplify commitment to the principles of sportsmanship and courage and is given by a vote of the team for efforts as well as individual performance. Also garnered USA Today's 2013 All-Joe team honors, which recognizes the NFL players whose work doesn't necessarily garner headlines, but is integral to their team's success
- In 2013, helped the Eagles set a team record with 6,676 total yards and a then-team record 442 points
- Was named to Dallas Morning News columnist Rick Gosselin's NFL All-Rookie team after starting all 16 games for an offense that set a team record in first downs (356) and a then-team record in total net yards (6,386)

# C JASON KELCE 62

	CAREER STATISTICS									
			STARTS	OFF S	NAPS					
Year	Team	GP/S	С	No	Pct					
2011	Philadelphia	16/16	16	N/A	N/A					
2012	Philadelphia	2/2	2	136	12%					
2013	Philadelphia	16/16	16	1095	99%					
2014	Philadelphia	12/12	12	828	70%					
2015	Philadelphia	16/16	16	1156	100%					
2016	Philadelphia	16/16	16	1133	100%					
2017	Philadelphia	16/16	16	1079	95%					
2018	Philadelphia	5/5	5	369	99%					
Total	5	99/99	99							
		PLA	YOFFS							
2013	Philadelphia	1/1	1	58	100%					
2017	Philadelphia	3/3	3	207	100%					
Total	5	4/4	4							

## **CAREER HIGHLIGHTS** (Continued)

 Became the first Eagles rookie offensive lineman to start all 16 games since **Doug Brzezineski** did so in 1999 and the first rookie in team history to start every game at center

### **COLLEGE HIGHLIGHTS**

- Started his final 38 games at Cincinnati during a 47-game career – 26 at left guard and 12 at center
- Started 12 games at center in 2010, and was an All-American honorable mention and All-Big East Conference first-team selection by *The NFL Draft Report*, adding second-team All-Big East honors from the league's coaches
- As a junior in 2009, earned All-Big East Conference secondteam honors while starting all 13 games at left guard
- In 2008, earned Sophomore All-American third-team and All-Big East Conference second-team honors from *The NFL Draft Report* in his first season as a starter
- In 2007, the former walk-on linebacker added more than 40 pounds to his frame during the offseason, shifting to the offensive line, where he competed in nine games as a reserve at center and both offensive guard positions
- Joined the team as a walk-on in 2006, earning Scout Team Defensive Player of the Year honors while lining up as a 240pound linebacker

### **TRANSACTIONS**

2011	Drafted by PHI in 6th round (191st overall)
	Signed 4-year contract
9/8/12	Placed on Injured Reserve (knee)
2/27/14	Signed by PHI to a 7-year contract through 2020



### **HUNGRY DOGS RUN FASTER**

Dressed in Mummers regalia at the podium atop the steps of the Philadelphia Museum of Art, Kelce closed the Eagles' Parade of Champions with an emotional, powerful and memorable speech that solidified his unique place in Philadelphia folklore. Inspired by the "underdog" theme associated with the Eagles' playoff run, Kelce delivered an ode to his teammates and the resilient spirit of the city of Philadelphia.

"It was a very real moment for myself and I think that the fans and really everybody watching it picked up on that as well, that it was really coming from the heart. It wasn't some sort of show, even though it might have looked like it with the Mummer outfit and all the spectacle around it. It was something that came from a burning place down inside that had been engrained through a lot of hard work, a lot of failures, a lot of success throughout my entire career, and the same thing with the city and this entire organization."

#### **FOOTBALL IS FAMILY**

Kelce comes from a football lineage, as his younger brother, Travis, was a teammate at Cincinnati (2008-10) as a tight end and was drafted by Kansas City in 2013. His uncle, Don Blalock, played defensive tackle for Purdue (1976-77) and his grandfather, Don Blalock, played football at Ohio University.

#### BIRDSEED

Kelce is the son of Donna and Ed Kelce. Donna works in banking, while Ed is a sales rep in the steel business. He cites his dad as the biggest influence on his career.

Kelce graduated from Cincinnati with a bachelor's degree in marketing.

# DE CHRIS LONG 56

# **6-3 270 11th Year DOB:** March 28, 1985 (Age 33)

Charlottesville, Virginia





Virginia D1-08 (2nd overall) by St. Louis Acquired: FA-NE-17

### **FORCED FUMBLES**

NFL PLAYERS IN 2017

6	Yannick Ngakoue (Jax.)
5	Lavonte David (TB)
5	Aaron Donald (LAR)

- 4 Chris Long (Phi.)
- 4 Several players tied

#### **EAGLES PLAYERS IN 2017**

4	Chris Long
2	Brandon Graham
1	Several players tied

## **MOST SACKS**

**EAGLES PLAYERS IN 2017** 

9.5	Brandon Graham
5.5	Fletcher Cox
5.0	Chris Long
5.0	Derek Barnett
3.0	Vinny Curry
	C



Chris Long is one of four players in NFL history to win back-toback Super Bowls with different teams, doing so with the Patriots in 2016 and the Eagles in 2017. In his first year with Philadelphia, Long led the team with a careerhigh 4 FFs. He also tied for the team lead with 13 QB pressures and hits during the playoffs.

#### MOST STRIP-SACKS NFL PLAYERS SINCE 2017

Yannick Ngakoue (Jax.) 6.0 Khalil Mack (Oak./Chi.) 5.0 Terrell Suggs (Bal.) 5.0 4.5 Chris Long (Phi.) Joey Bosa (LAC) 4.0 4.0 Aaron Donald (LAR) B. Irvin (Oak.) 4.0 C. Jones (Ari.) 4.0 D. Lawrence (Dal.) 4.0

## **CAREER HIGHLIGHTS**

 Is one of just four players in NFL history to win back-toback Super Bowls with different teams (2016-17, NE & Phi.), joining LeGarrette Blount (2016-17, NE & Phi.), Deion Sanders (1993-94, SF & Dal.) and Ken Norton Jr. (1992-93, Dal. & SF) (according to NFL research)

#### 2018 - PHILADELPHIA EAGLES (5/0)

- Through Week 4, is tied for 2nd on the defense with 13 combined QB pressures and hits
- Recorded a sack and forced fumble of Falcons QB Matt Ryan in the season-opening win vs. Atl. (9/6/18)

#### 2017 - PHILADELPHIA EAGLES (16/1, 3/0)

 Tied for the team lead with 13 QB pressures and hits during the Eagles' Super Bowl LII-winning postseason run

# DE CHRIS LONG 56

							CAREE	R ST/	TIST	CS								
				٦		5			F	PASS D	EFENS	E		FUMBLES			DEF SNAPS	
Year	Team	GP/S	Total	Solo	Asst	TFL	Sacks	Int	Yds	Lg	TD	PD	QPH	FF	FR	Yds	No	Pct
2008	St. Louis	16/16	61	40	21	10	4.0	0	0		0	0	12	0	1	2	N/A	N/A
2009	St. Louis	16/4	56	36	20	7	5.0	0	0		0	1	12	1	0	0	N/A	N/A
2010	St. Louis	16/16	35	22	13	8	8.5	0	0		0	2	20	3	1	0	N/A	N/A
2011	St. Louis	16/16	46	30	16	15	13.0	0	0		0	2	21	1	0	0	N/A	N/A
2012	St. Louis	16/16	56	35	21	15	11.5	0	0		0	1	19	0	0	0	877	82%
2013	St. Louis	16/16	59	35	24	13	8.5	0	0		0	3	12	2	2	45	839	79%
2014	St. Louis	6/6	21	11	10	3	1.0	0	0		0	0	1	0	1	0	232	22%
2015	St. Louis	12/5	29	18	11	2	3.0	0	0		0	0	5	1	0	0	484	42%
2016	New England	16/7	35	22	13	7	4.0	0	0		0	3	10	1	1	0	677	65%
2017	Philadelphia	16/1	32	23	9	3	5.0	0	0		0	0	38	4	0	0	495	48%
2018	Philadelphia	5/0	7	4	3	2	1.0	0	0		0	0	13	1	0	0	158	49%
Total	5	151/103	437	276	161	85	64.5	0	0		0	12	163	14	6	47		
				·	·		P	LAYO	FFS									
2016	New England	3/0	1	1	0	0	0.0	0	0		0	0	1	0	0	0	62	33%
	Philadelphia	3/0	5	4	0	0	0.0	0	0		0	0	13	0	1	0	92	45%
2017		1					0.0	0	0	1	0	0	14	0	1	0		1

umple Recovery 1D: 11/10/13 vs. Indianapolis (45 yards)

CAREER HIGHS										
Tackles	8	3x, last: 9/15/13 at Atl.								
Sacks	3.0	3x, last: 10/28/13 vs. Sea.								
PDs	1	12x, last: 1/1/17 at Mia.								
FFs	1	14x, last: 9/6/18 vs. Atl.								
FRs	1	7x, last: 1/21/18 vs. Min. (Conf.)								

## **CAREER HIGHLIGHTS (Continued)**

- Registered 8 QB pressures and hits in the NFC Championship vs. Min. (1/21/18), one of which forced a Case Keenum INT that was returned 50 yards for a TD by **Patrick Robinson**. The pick-6 tied the score at 7-7 in the first quarter and sparked an Eagles run of 38 unanswered points. Also recovered a red zone fumble in the second quarter
- Registered a team-leading, career-high 4 FFs and tied for 2nd in the NFL with 4.0 strip-sacks in the regular season, trailing only Yannick Ngakoue (6.0). Also finished 2nd on the defense with 38 QB pressures
- Posted a strip-sack and a career-high 8 QB pressures and hits of Raiders QB Derek Carr vs. Oak. (12/25/17)
- Made a game-defining play in the fourth quarter at LAR (12/10/17) when he strip-sacked Rams QB Jared Goff deep in Rams' territory (recovered by Rodney McLeod). The turnover set up a game-winning FG by Jake Elliott
- Sacked Broncos QB Brock Osweiler in the third quarter vs. Den. (11/5/17) and jarred the ball loose

	2018 GAME-BY-GAME STATISTICS (PHI)													
Date	Opp		GP/S	Tot	Solo	Sk	Int	PD	FF	FR	Snaps	Pct		
Sep 6	Atl	W	1/0	4	1	1.0	0	0	1	0	39	56%		
Sep 16	at TB	L	1/0	2	2	0.0	0	0	0	0	25	43%		
Sep 23	Ind	W	1/0	1	1	0.0	0	0	0	0	36	61%		
Sep 30	at Ten	L	1/0	0	0	0.0	0	0	0	0	29	41%		
Oct 7	Min	L	1/0			0.0	0		0	0	29	47%		
Oct 11	at NYG													
Oct 21	Car													
Oct 28	at Jax													
Nov 11	Dal													
Nov 18	at NO													
Nov 25	NYG													
Dec 3	Was													
Dec 9	at Dal													
Dec 16	at LAR													
Dec 23	Hou													
Dec 30	at Was													
Totals			5/0	7	4	1.0	0	0	1	0	158	<b>49</b> %		



# DE CHRIS LONG 56

	201	7 G	AME	-BY-	GAN	IE SI	<b>TAT</b>	STI	CS	(PH	)	
Date	Орр		GP/S	Tot	Solo	Sk	Int	PD	FF	FR	Snaps	Pct
Sep 10	at Was	W	1/0	2	1	0.0	0	0	0	0	26	41%
Sep 17	at KC	L	1/0	1	1	1.0	0	0	0	0	20	38%
Sep 24	NYG	W	1/0	0	0	0.0	0	0	0	0	27	39%
Oct 1	at LAC	W	1/0	1	1	1.0	0	0	1	0	21	37%
Oct 8	Ari	W	1/0	1	1	0.0	0	0	0	0	29	48%
Oct 12	at Car	W	1/0	2	1	0.0	0	0	0	0	41	50%
Oct 23	Was	W	1/0	2	2	0.0	0	0	0	0	38	59%
Oct 29	SF	W	1/0	1	0	0.0	0	0	0	0	33	50%
Nov 5	Den	W	1/0	3	2	1.0	0	0	1	0	35	55%
Nov 19	at Dal	W	1/0	4	3	0.0	0	0	0	0	31	49%
Nov 26	Chi	W	1/0	1	1	0.0	0	0	0	0	27	49%
Dec 3	at Sea	L	1/0	2	1	0.0	0	0	0	0	26	42%
Dec 10	at LAR	W	1/0	2	2	1.0	0	0	1	0	18	43%
Dec 17	at NYG	W	1/0	0	0	0.0	0	0	0	0	39	44%
Dec 25	Oak	W	1/0	3	2	1.0	0	0	1	0	42	61%
Dec 31	Dal	L	1/1	6	5	0.0	0	0	0	0	42	62%
Totals			16/1	32	23	5.0	0	0	4	0	495	48%
				B	PLAY	OFFS	5					
Jan 13	Atl	W	1/0	1	1	0.0	0	0	0	0	20	32%
Jan 21	Min	W	1/0	2	2	0.0	0	0	0	1	31	46%
Feb 4	at NE	W	1/0	2	1	0.0	0	0	0	0	41	54%
Totals			3/0	5	4	0.0	0	0	0	1	92	45%

	201	6	GAME	-BY	-GAN	NE S'	TAT	IST	ICS	(NE	)	
Date	Орр		GP/S	Tot	Solo	Sk	Int	PD	FF	FR	Snaps	Pct
Sep 11	at Ari	W	1/1	3	3	1.0	0	0	0	0	39	64%
Sep 18	Mia	W	1/1	2	2	0.0	0	1	0	1	45	70%
Sep 22	Hou	W	1/1	2	0	0.0	0	1	0	0	55	78%
Oct 2	Buf	L	1/1	4	2	0.0	0	0	0	0	60	77%
Oct 9	at Cle	W	1/0	1	0	0.0	0	0	0	0	47	75%
Oct 16	Cin	W	1/1	3	1	0.0	0	0	0	0	41	60%
Oct 23	at Pit	W	1/1	2	1	0.0	0	0	0	0	50	69%
Oct 30	at Buf	W	1/1	4	4	0.0	0	0	0	0	53	69%
Nov 13	Sea	L	1/0	0	0	0.0	0	0	0	0	37	53%
Nov 20	at SF	W	1/0	3	1	0.0	0	0	0	0	45	71%
Nov 27	at NYJ	W	1/0	1	1	1.0	0	0	1	0	30	53%
Dec 4	LAR	W	1/0	1	1	1.0	0	0	0	0	30	59%
Dec 12	Bal	W	1/0	4	2	0.0	0	0	0	0	46	66%
Dec 18	at Den	W	1/0	2	2	0.0	0	0	0	0	33	53%
Dec 24	NYJ	W	1/0	2	1	1.0	0	0	0	0	31	55%
Jan 1	at Mia	W	1/0	1	1	0.0	0	1	0	0	35	59%
Totals	1		16/7	35	22	4.0	0	3	1	1	677	65%
		-		ľ	PLAY	OFFS	S					
Jan 14	Hou	W	1/0	0	0	0.0	0	0	0	0	27	39%
Jan 22	Pit	W	1/0	1	1	0.0	0	0	0	0	20	29%
Feb 5	Atl	W	1/0	0	0	0.0	0	0	0	0	15	31%
Totals	<u>I</u>		3/0	1	1	0.0	0	0	0	0	62	33%



	MULTI-SACK GAMES (8)	
Date	Opponent	Sacks
10/28/13	vs. Seattle Seahawks (L, 9-14)	3.0
12/30/12	at Seattle Seahawks (L, 13-20)	3.0
10/30/11	vs. New Orleans Saints (W, 31-21)	3.0
11/18/12	vs. New York Jets (L, 13-27)	2.0
9/23/12	at Chicago Bears (L, 6-23)	2.0
12/4/11	at San Francisco 49ers (L, 0-26)	2.0
10/17/10	vs. San Diego Chargers (W, 20-17)	2.0
10/26/08	at New England Patriots (L, 16-23)	2.0

# **CAREER HIGHLIGHTS** (Continued)

- Strip-sacked Chargers QB Philip Rivers in Eagles territory (recovered by Derek Barnett) on the game's opening possession at LAC (10/1/17)
- Recorded his first sack as an Eagle at KC (9/17/17) when he dropped Chiefs QB Alex Smith for a 5-yard loss on third down in the third quarter

#### 2016 - NEW ENGLAND PATRIOTS (16/7, 3/0)

 Helped the Patriots win Super Bowl LI after making his first-career postseason appearance. Played 677 snaps (65%) in 16 regular-season games (7 starts) and recorded 4.0 sacks, 3 PDs, 1 FF and 1 FR

#### 2015 - ST. LOUIS RAMS (12/5)

 Produced 29 tackles (18 solo), including 2 TFL, 3.0 sacks and 1 FF in 12 games (5 starts)

#### 2014 · ST. LOUIS RAMS (6/6)

 Totaled 21 tackles (11 solo), including 3 TFL, 1.0 sack and 1 FR in 6 games (all starts). Spent 10 weeks on the Injured Reserve - Designated to Return List with an ankle injury

	2015 GAME-BY-GAME STATISTICS (STL)													
Date	Opp		GP/S	Tot	Solo	Sk	Int	PD	FF	FR	Snaps	Pct		
Sep 13	Sea	W	1/1	5	3	0.0	0	0	0	0	53	65%		
Sep 20	at Was	L	1/1	5	3	1.0	0	0	0	0	50	69%		
Sep 27	Pit	L	1/1	0	0	0.0	0	0	0	0	45	71%		
Oct 4	at Ari	W	1/1	2	1	1.0	0	0	0	0	51	69%		
Oct 11	at GB	L	1/1	1	0	0.0	0	0	0	0	15	24%		
Oct 25         Cle         W         0/0         INACTIVE (KNEE)														
Nov 1	SF	W 0/0 INACTIVE (KNEE)												
Nov 8	at Min	L	0/0				NAC	TIVE	(KNE	EE)				
Nov 15	Chi	L	0/0				NAC	TIVE	(KNE	EE)				
Nov 22	at Bal	L	1/0	1	0	0.0	0	0	0	0	35	46%		
Nov 29	at Cin	L	1/0	5	3	0.0	0	0	0	0	33	56%		
Dec 6	Ari	L	1/0	3	2	0.0	0	0	0	0	48	57%		
Dec 13	Det	W	1/0	1	1	0.0	0	0	0	0	40	56%		
Dec 17	ТВ	W	1/0	1	1	0.0	0	0	0	0	39	48%		
Dec 27	at Sea	W	1/0	2	2	0.0	0	0	1	0	41	56%		
Jan 3	at SF	L	1/0	3	2	1.0	0	0	0	0	34	42%		
Totals			12/5	29	18	3.0	0	0	1	0	484	42%		

#### **CHRIS LONG FOUNDATION**

In 2015, the **Chris Long Foundation** was launched to raise money for **Waterboys**, an initiative dedicated to building wells for communities in East Africa.

Long was named the NFLPA Community MVP for Week 2 of the 2017 season for "his ongoing efforts to enhance the lives of others through programs focused on youth, clean water, military appreciation and homelessness."

Early in the 2017 season, The Chris Long Foundation, in partnership with Boys & Girls Clubs of Central Virginia and St. Anne's-Belfield School, announced that Long donated his first six game checks of the season to fund two seven-year scholarships in his hometown of Charlottesville, VA.

Later in the year, Long announced that he would donate the remainder of his game checks (10) to organizations supporting educational equity and opportunity in St. Louis, Boston and Philadelphia. Through the **Pledge 10 for Tomorrow** campaign, fans and businesses were encouraged to make their own pledge to one of the three cities. The effort raised over \$1.3 million, in addition to the \$50,000 that Long donated to College Bound and The Little Bit Foundation, which are located in the St. Louis area (regional winner).

For more information on the Chris Long Foundation visit: **chrislongfoundation.org**. For more information on Waterboys visit: **waterboys.org**.

	201	4 6	AME	-BY-	GAN	IE ST	ATI	STI	CS	(ST	L)				
Date	Орр		GP/S	Tot	Solo	Sk	Int	PD	FF	FR	Snaps	Pct			
Sep 7	Min	L	1/1	4	0	0.0	0	0	0	0	28	48%			
Sep 14	at TB	W	0/0	II	IR - DESIGNATED TO RETURN (ANKLE)										
Sep 21	Dal	L	0/0	II	IR - DESIGNATED TO RETURN (ANKLE)										
Oct 5	at Phi	L	0/0	II	R - DE	ESIGN	ATE	о то	RET	URN	(ANKL	.E)			
Oct 13	13 SF L 0/0 IR - DESIGNATED TO RETURN (ANKLE)														
Oct 19 Sea W 0/0 IR - DESIGNATED TO RETURN (ANKLE)															
Oct 26	at KC	L	0/0	II	R - DE	ESIGN	ATE	о то	RET	URN	(ANKL	.E)			
Nov 2	at SF	W	0/0	II	R - DE	ESIGN	ATE	о то	RET	URN	(ANKL	.E)			
Nov 9	at Ari	L	0/0	II	R - DE	ESIGN	ATE	о то	RET	URN	(ANKL	.E)			
Nov 16	Den	W	0/0	II	R - DE	ESIGN	ATE	о то	RET	URN	(ANKL	.E)			
Nov 23	at SD	L	0/0	11	R - DE	ESIGN	ATE	о то	RET	URN	(ANKL	E)			
Nov 30	Oak	W	1/1	7	6	1.0	0	0	0	1	38	49%			
Dec 7	at Was	W	1/1	3	2	0.0	0	0	0	0	30	54%			
Dec 11	Ari	L	1/1	4	2	0.0	0	0	0	0	48	71%			
Dec 21	NYG	L	1/1	1 1 0.0 0 0 0 0 45 63%											
Dec 28	at Sea	L	1/1	2 0 0.0 0 0 0 0 43 69%											
Totals			6/6	21	11	1.0	0	0	0	1	232	22%			

## **CAREER HIGHLIGHTS (Continued)**

#### 2013 - ST. LOUIS RAMS (16/16)

- Recovered a fumble of Colts QB Andrew Luck forced by Robert Quinn and returned it 45 yards for his first career TD at Ind. (11/10/13). Also tallied 4 tackles and 1.0 sack
- Posted a career-high-tying 3.0 sacks (third such game of his career) of Seahawks QB Russell Wilson vs. Sea. (10/28/13) while adding 5 tackles, including 4 TFL

#### 2012 - ST. LOUIS RAMS (16/16)

- Led the Rams in sacks for the second straight season with 11.5 QB takedowns. Tied for the 9th-most sacks in the NFL, trailing only J.J. Watt (20.5), Aldon Smith (19.5), Von Miller (18.5), Cameron Wake (15.0), Clay Matthews (13.0), Geno Atkins (12.5), Charles Johnson (12.5) and Jared Allen (12.0). Added 56 tackles (35 solo), 15.0 TFL and 1 PD
- Notched his second-career 3.0-sack game when he took down Seahawks QB Russell Wilson a career-high-tying three times vs. Sea. (12/30/12)
- Registered 3.0 TFL and 2.0 sacks of Jets QB Mark Sanchez vs. NYJ (11/18/12)
- Totaled 2.0 sacks of Bears QB **Jay Cutler** at Chi. (9/23/12)

#### 2011 - ST. LOUIS RAMS (16/16)

- Started all 16 games and posted a career-high 13.0 sacks, ranking 7th in the NFL behind Jared Allen (22.0), DeMarcus
   Ware (19.5), Jason Babin (18.0), Jason Pierre-Paul (16.5), Aldon Smith (14.0) and Terrell Suggs (14.0)
- Collected a pair of sacks against 49ers QB Alex Smith at SF (12/4/11). Finished with 5 tackles (4 solo)

# LS RICK LOVATO 45

# **6-2 | 249** @ 2nd Year DOB: Sept. 9, 1992 (Age 26)

Middletown, New Jersey

Middletown South  $\stackrel{ ext{theta}}{ ext{High School}}$ 



Old Dominion UDFA ('15) by Chicago Acquired: FA-16

#### BIRDSEED

Lovato began long-snapping as a freshman at Middletown South (NJ) High School, where he also played center and defensive line. Following his senior year, Lovato was named third-team all-Monmouth County and was an all-conference selection.

### **THREE STEP DROP**

First job: Worked at his dad's sub shop

Hobbies: Playing guitar and skateboarding

Surprisingly good at: "Flexibility. I'm probably the most flexible person on the team."

Favorite athlete growing up: Derek Jeter

Moment left star struck: "When I first met Aaron Rodgers when I was with Green Bay."

Favorite movie: Fast and Furious

Favorite TV show: The Office

Rick Lovato was signed by the Eagles in Week 15 of 2016 and took over as the team's long snapper in 2017, when kicker Jake Elliott enjoyed a record-breaking rookie campaign. The New Jersey native played collegiately at Old Dominion, where he snapped in 50 career games and was an FCS All-America selection.

2017

FAGLES

### **CAREER HIGHLIGHTS**

- Snapped for the Super Bowl LIIwinning Eagles in his first full season in 2017
- Helped rookie Jake Elliott set franchise records in 50+ yard FGs
   (5) and longest FG (61 yards in Week 3 vs. NYG)

#### **COLLEGE HIGHLIGHTS**

- Served as Old Dominion's long snapper in all 50 games during his four-year career
- Earned FCS All-America honors as a sophomore in 2012

### **TRANSACTIONS**

2015	Signed by CHI as UDFA
8/31/15	Waived by CHI
12/22/15	Signed by GB
9/3/16	Waived by GB
11/19/16	Signed by WAS
11/29/16	Waived by WAS
12/12/16	Signed by PHI

	CAREER SERV	/ICE	
			ST
Year	Team	GP	Т
2015	Green Bay	2	0
2016	Washington	2	0
	Philadelphia	3	0
	Totals	5	0
2017	Philadelphia	16	4
2018	Philadelphia	5	2
Totals		28	6
	PLAYOFFS	5	
2015	Green Bay	2	0
2017	Philadelphia	3	0
Totals		5	0

# **CB AVONTE MADDOX 29**

# **5-9 | 184** @ <u>Rookie</u> DOB: March 31, 1996 (Age 22)

Detroit, Michigan

Martin Luther King High School



**Pittsburgh** D4a-18 (125th overall) by Philadelphia

#### **MOST SACKS**

**ACC DEFENSIVE BACKS IN 2017** 

4.0	Avonte Maddox (Pitt) 🧨
3.0	C.J. Avery (Louisville)
3.0	Shawn Boone (NC State)
2.0	Amari Carter (Miami)
2.0	Terrell Edmunds (Va. Tech)
2.0	Mook Reynolds (Va. Tech)
2.0	M.J. Stewart (UNC)

### **THREE STEP DROP**

Hobbies: Bowling and playing video games

Surprisingly good at: Playing the piano

Favorite movie: All About the Benjamins

Favorite TV show: The Flash

Favorite music: R&B and hip-hop

Favorite meal: Crab legs and shrimp

If he could play another sport, what position/team: Shortstop, Detroit Tigers

FAGLES

Originally selected by the Eagles in the 4th round (125th overall) of the 2018 NFL Draft, Avonte Maddox (pronounced uh-VONtay) was one of the top defensive backs in the ACC during his time at the University of Pittsburgh. In 46 career games, Maddox produced 183 tackles (136 solo), 42 PDs, 8 INTs (including 2 TDs), 7.0 sacks, 3 FFs and 1 FR.

# **MOST INTERCEPTIONS**

ACC PLAYERS (2015-17)

T. Washington (UL)	10
Greg Stroman (VT)	9
C. Tankersley (Clem)	9
Chucky Williams (UL)	9
Avonte Maddox (Pitt)	8
Lukas Denis (BC)	8
T. McFadden (FSU)	8
DITTODUDOU DANTUEDO /2	015 17)

PITTSBURGH PANTHERS (2015-17)

	Avonte Maddox	8
	Dane Jackson	3
	Terrish Webb	3
1	Jordan Whitehead	3
/	Saleem Brightwell	2
	Matt Galambos	2
	Ryan Lewis	2

# **CAREER HIGHLIGHTS**

#### 2018 - PHILADELPHIA EAGLES (5/1)

- Made his 1st-career start and played every defensive snap vs. Min. (10/7/18)
- Picked off Titans QB Marcus Mariota for his 1st-career INT at Ten. (9/30/18). The takeaway set up a 27-yard FG to give the Eagles a 10-3 halftime lead

### **COLLEGE HIGHLIGHTS**

- One of the top defensive backs in the Atlantic Coast Conference (ACC) during his time at Pitt. In 46 career games, produced 183 tackles (136 solo), 42 PDs, 8 INTs (including 2 TDs), 7.0 sacks, 3 FFs and 1 FR
- From 2015-17, his 8 career INTs led the Panthers and tied for 5th in the ACC

# CB AVONTE MADDOX 29

	CAREER STATISTICS																	
	TACKLES         PASS DEFENSE         FUMBLES         DEF SNAPS																	
Year	Team	GP/S	Total	Solo	Asst	TFL	Sacks	Int	Yds	Lg	TD	PD	QPH	FF	FR	Yds	No	Pct
2018	Philadelphia	5/1	3	2	1	0	0.0	1	23	23	0	1	0	0	0	0	82	26%
Total	otals 5/1 3 2 1 0 0.0 1 23 23 0 1 0 0 0 0 0																	
						A	DITIO	NAL S	TATIS	TICS								İ.

Special Teams Tackles: 5 - 2018 (5)

CAREER HIGHS					
Tackles	3	9/30/18 at Ten.			
Sacks					
INTs	1	9/30/18 at Ten.			
PDs	1	9/30/18 at Ten.			
FFs					
FRs					

### **COLLEGE HIGHLIGHTS** (Continued)

- As a senior in 2017, posted a team-high 11 PDs and 2 INTs. Also ranked 2nd in the ACC with a team-leading 3 FFs and led all ACC defensive backs with a career-high 4.0 sacks
- Following his senior season, earned All-ACC honors from the league's coaches and Associated Press. Also named the Eastern College Athletic Conference (ECAC) Defensive Player of the Year
- Led the Panthers with 3 INTs and 11 PDs (tied) for the second straight season as a junior in 2016. Closed out the Panthers' win over Marshall with a 33-yard INT-TD (10/1/16)
- Received All-ACC recognition after leading Pitt with 3 INTs and 15 PDs as a sophomore in 2015. Blocked an extra-point attempt in the Military Bowl (12/28/15). Had a career-high 4 PDs and 30-yard INT-TD vs. Louisville (11/21/15). Returned a kickoff 89 yards for a TD vs. Youngstown State (9/5/15)

#### TRANSACTIONS

2018

Drafted by PHI in 4th round (125th overall) *Signed 4-year contract* 

	201	80	AME	-BY-	GAN	IE SI	IATI	STI	CS	(PH	I)	
Date	Орр		GP/S	Tot	Solo	Sk	Int	PD	FF	FR	Snaps	Pct
Sep 6	Atl	W	1/0	0	0	0.0	0	0	0	0	0	0%
Sep 16	at TB	L	1/0	0	0	0.0	0	0	0	0	0	0%
Sep 23	Ind	W	1/0	0	0	0.0	0	0	0	0	0	0%
Sep 30	at Ten	L	1/0	3	2	0.0	1	1	0	0	20	28%
Oct 7	Min	L	1/1			0.0	0		0	0	62	100%
Oct 11	at NYG											
Oct 21	Car											
Oct 28	at Jax											
Nov 11	Dal											
Nov 18	at NO											
Nov 25	NYG											
Dec 3	Was											
Dec 9	at Dal											
Dec 16	at LAR											
Dec 23	Hou											
Dec 30	at Was											
Totals			5/1	3	2	0.0	1	1	0	0	82	26%



#### BIRDSEED

One of the top athletes in the state of Michigan, Maddox played only two years of football at Martin Luther King (Detroit) High School as a slot receiver, running back, defensive back and kick returner. He also played baseball and basketball. Maddox is the son of Michael and Melanie Jackson and has two brothers and one sister. Maddox majored in communication at Pitt.

🥑 @2live\_AM 🛛 [0] @2live\_am

# T JORDAN MAILATA 68

# **6-8 | 346** @ <u>Rookie</u> DOB: March 31, 1997 (Age 21)

Sydney, Australia



D7-18 (233rd overall) by Philadelphia

### **THREE STEP DROP**

First job: McDonald's

**Hobbies: Playing guitar** 

**Desired talent: Swimming** 

If he could play another sport: Horse jockey

Player he models his game after: Jason Peters

Favorite athlete growing up: Usain Bolt

Moment left star struck: Getting drafted

Favorite sports moment: Winning the Rugby Grand Final when he was 14 years old

Favorite quote: "You think darkness is your ally? I was born in it, molded by it." - Bane, *The Dark Knight Rises* 

Favorite movies: The Lord of the Rings trilogy and Star Wars movies

Favorite TV show: The Walking Dead

Favorite music: Everything

#### overall) of the 2018 NFL Draft, despite having no prior football experience. In 2017, Mailata, who was a front rower for the National Rugby League's South Sydney Rabbitohs, entered the NFL's International Pathway program and also trained at IMG Academy in Florida. The 6-8, 346 pound offensive tackle is currently the youngest player on the Eagles roster.

A former professional rugby player

and an Australian native of Samoan heritage, Jordan Mailata (pronounced

my-LOT-uh) was originally selected by Philadelphia in the 7th round (233rd

#### BIRDSEED

Mailata's size was no longer compatible for playing rugby, as he was asked to drop 50 pounds from his 310-pound playing weight. That goal quickly became unrealistic given his 10-percent body fat.

Mailata played rugby for the South Sydney Rabbitohs, a club owned by actor Russell Crowe.

Mailata, who was born Lafoga Jordan Mailata, is named after NBA legend Michael Jordan.

### **CAREER HIGHLIGHTS**

 Originally selected by the Eagles as an offensive tackle in the 7th round (233rd overall) of the 2018 NFL Draft

#### **TRANSACTIONS**

2018 Drafted by PHI in 7th round (233rd overall) Signed 4-year contract

#### **CAREER STATISTICS**

		OFF SNAPS			
Year	Team	GP/S	No	Pct	
2018	Philadelphia	0/0	0	0%	
Totals		0/0			

# S CHRIS MARAGOS 42

# **5-10 | 200 @ 9th Year** DOB: Jan. 6, 1987 (Age 31)

Racine, Wisconsin

☆

William Horlick High School



Wisconsin UDFA ('10) by San Francisco Acquired: FA-Sea-14

### **THREE STEP DROP**

Biggest pet peeve: Sitting in traffic

If he could play another sport, what position/team: Second baseman, Milwaukee Brewers

Favorite quote: From his father - "Whatever your mind can conceive and believe, it can achieve."

Favorite TV show: Shark Tank

Favorite family tradition: Going to every Wisconsin home football game as a kid

Three favorite throwback jerseys: Michael Jordan, Chicago Bulls; Julius Erving, Philadelphia 76ers; Magic Johnson, Los Angeles Lakers One of the top special teams players in the NFL, Chris Maragos joined the Eagles during the 2014 offseason and leads the team with 49 special teams tackles in that span. A two-time Super Bowl champion with Seattle in 2013 (XLVIII) and Philadelphia in 2017 (LII), Maragos has appeared in 99 career regular-season games after signing with the 49ers as an undrafted free agent in 2010.

#### SPECIAL TEAMS TACKLES EAGLES PLAYERS SINCE 2014

. . . . . . . . . . . . . . . . . . .

Chris Maragos	49
Trey Burton	42
Najee Goode	34

### **BIRDSEED**

2013

Maragos took a long and arduous road to even reach the NFL. He made it despite not receiving any offers to play football coming out of high school or any sort of ranking on Rivals. He walked on at both Western Michigan and Wisconsin as a receiver and earned a scholarship offer for only his final season with the Badgers. Maragos joined the 49ers as a rookie free agent in 2010 with a signing bonus of \$4,000 but became a special teams standout during a 3-year tenure with the Seahawks.

# **CAREER HIGHLIGHTS**

- Has recorded 84 special teams tackles in 99 career regular-season games, including an Eagles-high 49 tackles from 2014-17
- Was a force on the NFL's top-ranked special teams units in 2014, leading the Eagles with 14 special teams tackles, while forcing a fumble, blocking a punt and scoring his first career TD after a blocked punt. Voted a **Pro Bowl** second alternate

# S CHRIS MARAGOS 42

							CAREE	R ST/	TIST	CS								
				-	TACKLE	5			F	PASS D	EFENS	E		F	UMBLE	S	DEF S	NAPS
Year	Team	GP/S	Total	Solo	Asst	TFL	Sacks	Int	Yds	Lg	TD	PD	QPH	FF	FR	Yds	No	Pct
2010	San Francisco	3/0	0	0	0	0	0.0	0	0		0	0	0	0	0	0	N/A	N/A
2011	Seattle	11/0	1	1	0	0	0.0	0	0		0	0	0	0	0	0	N/A	N/A
2012	Seattle	16/0	3	2	1	0	0.0	0	0		0	0	1	0	0	0	32	3%
2013	Seattle	16/0	3	3	0	1	0.0	0	0		0	0	0	0	0	0	51	5%
2014	Philadelphia	16/0	0	0	0	0	0.0	0	0		0	0	0	0	0	0	15	1%
2015	Philadelphia	15/2	18	10	8	0	0.0	0	0		0	1	0	0	0	0	305	25%
2016	Philadelphia	16/0	0	0	0	0	0.0	0	0		0	0	0	0	0	0	1	0%
2017	Philadelphia	6/1	9	6	3	1	0.0	0	0		0	0	0	0	0	0	69	7%
Total	5	99/3	34	22	12	2	0.0	0	0		0	1	1	0	0	0		
							P	LAYO	FFS									
2012	Seattle	2/0	0	0	0	0	0.0	0	0		0	0	0	0	0	0	0	0%
2013	Seattle	3/0	0	0	0	0	0.0	0	0		0	0	0	0	0	0	1	1%
2017	Philadelphia	0/0		1			PLACE	ED ON I	NJURE	D RESI	ERVE (M	(NEE) C	N 10/19	7/17				
Total	5	5/0	0	0	0	0	0.0	0	0		0	0	0	0	0	0		
						A	DDITIO	NAL S	TATIS	TICS		1					1	
Speci	al Teams Tackl	<b>es:</b> 84 -	2017 (6)	, 2016 (1	3); 2015	(16); 20	)14 (14);	2013 (1	0); 2012	2 (9); 20	011 (11)	; 2010 (	5)					
Posts	eason Special 1	Feams Ta	ackles:	3 - 2013	(2): 201	2 (1) <b>S</b> I	pecial Te	ams F	<b>F:</b> 12/28	3/14 at	N.Y. Gia	nts SI	pecial T	eams I	<b>-R:</b> 9/8/	'13 at C	arolina	

Blocked Punt Return TD: 10/5/14 vs. St. Louis (10 yards)



	CAREER	HIGHS
Tackles	9	9/24/17 vs. NYG
Sacks		
INTs		
PDs	1	11/15/15 vs. Mia.

### **CAREER HIGHLIGHTS** (Continued)

#### 2017 - PHILADELPHIA EAGLES (6/1, 0/0)

 Made his third career start at safety in a win vs. NYG (9/24/17) where he played every snap on defense and recorded a career-high 9 tackles

#### 2016 - PHILADELPHIA EAGLES (16/0)

 Registered a team-high 13 special teams tackles, marking the second time he led the Eagles in that category since joining the team in 2014

#### 2015 - PHILADELPHIA EAGLES (15/2)

 Blocked a punt by Ryan Allen at NE (12/6/15) that was returned for a TD by Najee Goode

#### **TOPTIER WEALTH MANAGEMENT**

In March 2018, Maragos joined teammate Jordan Hicks and former teammate Trey Burton to launch **TopTier Wealth Management**, a wealth management firm that aides professional athletes with their financial planning. TopTier provides players and outside investors with financial and investment plans and will oversee retirement plans and second-career help. Maragos, Hicks and Burton are owners in the firm and will serve as player liaisons, helping mentor young players who need comprehensive advice.



	201	7 G	AME	-BY-	GAN	IE S1	AT	STI	CS	(PH	)	
Date	Орр		GP/S	Tot	Solo	Sk	Int	PD	FF	FR	Snaps	Pct
Sep 10	at Was	W	1/0	0	0	0.0	0	0	0	0	0	0%
Sep 17	at KC	L	1/0	0	0	0.0	0	0	0	0	0	0%
Sep 24	Sep 24 NYG W		1/1	9	6	0.0	0	0	0	0	69	100%
Oct 1	at LAC	W	1/0	0	0	0.0	0	0	0	0	0	0%
Oct 8	Ari	W	1/0	0	0	0.0	0	0	0	0	0	0%
Oct 12	at Car	W	1/0	0	0	0.0	0	0	0	0	0	0%
	PLACED ON INJURED RESERVE (KNEE) ON 10/19/17											
Totals	Totals 6/1 9 6 0.0 0 0 0 69 7%											

### **CAREER HIGHLIGHTS** (Continued)

#### 2014 - PHILADELPHIA EAGLES (16/0)

- Voted a Pro Bowl second alternate
- Forced a fumble by Giants WR Preston Parker on the kickoff team at NYG (12/28/14)
- Deflected a Steve Weatherford punt vs. NYG (10/12/14)
- Scooped up a Johnny Hekker punt (blocked by Eagles TE James Casey) and returned it 10 yards for his first career NFL touchdown vs. StL (10/5/14)

#### 2013 - SEATTLE SEAHAWKS (16/0, 3/0)

 Served as a key special teams contributor on a Seahawks team that captured Super Bowl XLVIII. Tallied 10 special teams tackles in the regular season (2 in the playoffs)

	201	6 6	AME	-BY-	GAN	IE ST	TATI	ISTI	CS	(PH	)	
Date	Opp		GP/S	Tot	Solo	Sk	Int	PD	FF	FR	Snaps	Pct
Sep 11	Cle	W	1/0	0	0	0.0	0	0	0	0	1	2%
Sep 19	at Chi	W	1/0	0	0	0.0	0	0	0	0	0	0%
Sep 25	Pit	W	1/0	0	0	0.0	0	0	0	0	0	0%
Oct 9	at Det	L	1/0	0	0	0.0	0	0	0	0	0	0%
Oct 16	at Was	L	1/0	0	0	0.0	0	0	0	0	0	0%
Oct 23	Min	W	1/0	0	0	0.0	0	0	0	0	0	0%
Oct 30	at Dal	L	1/0	0	0	0.0	0	0	0	0	0	0%
Nov 6	at NYG	L	1/0	0	0	0.0	0	0	0	0	0	0%
Nov 13	Atl	W	1/0	0	0	0.0	0	0	0	0	0	0%
Nov 20	at Sea	L	1/0	0	0	0.0	0	0	0	0	0	0%
Nov 28	GB	L	1/0	0	0	0.0	0	0	0	0	0	0%
Dec 4	at Cin	L	1/0	0	0	0.0	0	0	0	0	0	0%
Dec 11	Was	L	1/0	0	0	0.0	0	0	0	0	0	0%
Dec 18	at Bal	L	1/0	0	0	0.0	0	0	0	0	0	0%
Dec 22	NYG	W	1/0	0	0	0.0	0	0	0	0	0	0%
Jan 1	Dal	W	1/0	0	0	0.0	0	0	0	0	0	0%
Totals			16/0	0	0	0.0	0	0	0	0	1	0%





#### **THE SOCIAL NETWORK**

Maragos used an unlikely source to get his shot at Wisconsin: Facebook. "I was a walk-on receiver at Western Michigan, but it was always a dream of mine to play at Wisconsin. My brother was the mascot there and he knew some guys on the team. So, I decided to give it a shot."

Maragos looked up Wisconsin's starting WR Luke Swan on Facebook and sent him a message. "I told him my brother was Bucky Badger and I wanted a shot to play at Wisconsin. He responded and got my film in front of the coaches. Next thing I knew they were asking me to walk on. It was amazing."

#### BIRDSEED

Maragos and his wife, Serah, have two sons, Micah and Mason, and a daughter, Cambria. The family resides in Philadelphia and Naples, FL. Maragos is the son of Nick and Cindy Maragos. His father, Nick, played safety at Northern Iowa, and his brother, Troy, served as Bucky Badger, the Wisconsin mascot. Troy is currently a pastor in Naples, FL.

Maragos earned many awards during his tenure at Wisconsin: UW Tom Wiesner Award (best Wisconsin-born student athlete), UW 2009 male student-athlete of the year, and AFCA Good Works team. Maragos earned his bachelor's degree in life sciences and communication at Wisconsin.

Maragos was a three-year starter, two-time captain and team MVP at William Horlick (WI) HS, where he earned allstate, all-southeast conference, all-district and all-county accolades as a wide receiver. He was also named Wisconsin's Gatorade Player of the Year in 2004.

Maragos was a 12-time all-conference recipient between football and track at William Horlick, and he also earned letters in both baseball and basketball.

ChrisMaragos @



# WR JORDAN MATTHEWS 80

AHAR

# **6-3 | 215** # 5th Year DOB: July 16, 1992 (Age 26)

Madison, Alabama

Madison Academy

 $\frac{1}{2}$ 



Vanderbilt D2-14 (42nd overall) by Philadelphia Acquired: FA-18

### **THREE STEP DROP**

Best player he has faced: "Myself. I am constantly competing against myself."

If he could play another sport, what position/team: Small forward, Philadelphia 76ers

**Desired talent: Ability to play the piano** 

If he could be a superhero: Spider-Man

Favorite athletes growing up: Jerry Rice and Ray Allen

Favorite movies: Gladiator and Remember the Titans

Favorite book: A Man Thinketh by James Allen

Favorite meal: Salmon burger with coleslaw, jalapenos, ketchup and mustard

Three favorite throwback jerseys: Cris Carter, Philadelphia Eagles; Allen Iverson, Philadelphia 76ers; Jerry Rice, San Francisco 49ers Originally selected by Philadelphia in the 2nd round (42nd overal) of the 2014 NFL Draft, Jordan Matthews rejoined the Eagles in Week 3 of 2018 following stints with Buffalo and New England. Philadelphia's all-time leader in receptions per game (4.67, min. 40 games), Matthews is one of just five players in NFL history to record 65+ receptions and 800+ receiving yards in each of their first three seasons.

### **RECEPTIONS PER GAME**

EAGLES ALL-TIME HISTORY (min. 40 games)

J. Matthews (2014-16, 18-)	4.67
Irving Fryar (1996-98)	4.63
Jeremy Maclin (2009-14)	4.57
Zach Ertz (2013-)	4.53
DeSean Jackson (2008-13)	4.09

### 65+ RECEPTIONS & 800+ RECEIVING YARDS

EACH OF FIRST THREE NFL SEASONS



MATTHEWS BECKHAM JI (2014-16) (2014-16)

K. EVANJ (2014-16)



#### **MOST RECEIVING TDS** EAGLES PLAYERS SINCE 2014

Jordan Matthews	20
Zach Ertz	18
Nelson Agholor	12
Alshon Jeffery	10
Jeremy Maclin	10

# WR JORDAN MATTHEWS 80

		CARE	ER S	TATIS	STICS	5							
				RE	CEIVIN	IG		OFF S	NAPS				
Year	Team	GP/S	Rec	Yds	Avg	Lg	TD	No	Pct				
2014	Philadelphia	16/10	67	872	13.0	44t	8	764	65%				
2015	Philadelphia	16/12	85	997	11.7	78t	8	920	79%				
2016	Philadelphia	14/13	73	804	11.0	54	3	844	74%				
2017	Buffalo	10/7	25	282	11.3	47	1	508	48%				
2018	Philadelphia	3/1	4	81	20.3	56t	1	102	28%				
Total	Totals 59/43 254 3036 12.0 78t 21												
	ADDITIONAL STATISTICS												
Fumb	les/Lost: 4/2 -	2017 (1/	(1); 20	16 (1/0	); 2015	(2/1)							

	CAREER	HIGHS
Receptions	11	10/30/16 at Dal.
Receiving Yards	159	12/20/15 vs. Ari.
Receiving Long	78t	12/20/15 vs. Ari.
Receiving TDs	2	3x, last: 1/3/16 at NYG

	2018	GAN	ИЕ-ВУ	/-GAN	NE ST	TATIS	TICS	(PH		
					RE	CEIVIN	IG		SN	APS
Date	Орр		GP/S	Rec	Yds	Avg	Lg	TD	No	Pct
		SIG	NED BY	PHIL	ADELP	HIA (9	/19/18	)		
Sep 23	Ind	W	1/0	2	21	10.5	14	0	33	40%
Sep 30	at Ten	L	1/0	1	56	56.0	56t	1	47	60%
Oct 7	Min	L	1/1	1	4	4.0	4	0	22	37%
Oct 11	at NYG									
Oct 21	Car									
Oct 28	at Jax									
Nov 11	Dal									
Nov 18	at NO									
Nov 25	NYG									
Dec 3	Was									
Dec 9	at Dal									
Dec 16	at LAR									
Dec 23	Hou									
Dec 30	at Was									
Totals			3/1	4	81	20.3	56t	1	102	28%





### **CAREER HIGHLIGHTS**

- Ranks 1st in team history in receptions per game (4.75)
- Leads the Eagles with 20 receiving TDs since 2014
- In 2016, joined Odell Beckham Jr. (2014-16), Mike Evans (2014-16), A.J. Green (2011-13) and Randy Moss (1998-2000) as the only players in NFL history with 65+ receptions and 800+ receiving yards in each of their first three seasons

#### 2018 - PHILADELPHIA EAGLES (3/1)

 Capped a 97-yard drive with a 56-yard TD reception that gave the Eagles a 7-3 lead in the second quarter at Ten. (9/30/18). Marked the 2nd-longest TD catch of his career (78-yard TD on 12/20/15 vs. Arizona)

#### 2017 - BUFFALO BILLS (10/7)

 Finished his only season in Buffalo with 25 receptions for 282 yards (11.3 avg.) and 1 TD

#### 2016 - PHILADELPHIA EAGLES (14/13)

- Totaled a career-high 11 receptions at Dal. (10/30/16)
- Caught 7 passes for a season-high 114 yards and 1 TD in the season-opening victory vs. Cle. (9/11/16). Became the first Eagle since 1960 to produce 100+ receiving yards in backto-back season openers (102 yards on 9/14/15 at Atl.)

#### 2015 - PHILADELPHIA EAGLES (16/12)

- Led the team in receptions (85), receiving yards (997), receiving TDs (8) and 100+ yard games (4)
- Established a career-high 159 yards on 8 receptions vs. Ari. (12/20/15), including a career-long 78-yard TD
- Caught a game-winning 41-yard TD in the 33-27 overtime win at Dal. (11/8/15), becoming the first Eagle to record an overtime TD since Clyde Simmons scored on a blocked FG return on 11/20/88 at NYG

#### 2014 - PHILADELPHIA EAGLES (16/10)

 Ranked 2nd on the team in receptions (67), receiving yards (872) and receiving TDs (8), trailing only Jeremy Maclin (85 receptions, 1,318 yards, 10 TDs) in each category

# WR JORDAN MATTHEWS 80

					RE	SNAPS				
Date	Орр		GP/S	Rec	Yds	Avg	Lg	TD	No	Pct
Sep 10	NYJ	W	1/1	2	61	30.5	47	0	67	87%
Sep 17	at Car	L	1/1	3	30	10.0	15	0	50	93%
Sep 24	Den	W	1/1	3	61	20.3	28	0	50	77%
Oct 1	at Atl	W	1/0	2	10	5.0	9t	1	39	65%
Oct 8 at Cin L 0/0 INACTIVE (THUMB)										
Oct 22	ТВ	W	1/1	2	10	5.0	8	0	55	81%
Oct 29	Oak	W	1/1	3	21	7.0	9	0	48	70%
Nov 2	at NYJ	L	1/1	6	46	7.7	12	0	71	95%
Nov 12	NO	L	1/0	1	14	14.0	14	0	36	75%
Nov 19	at LAC	L	0/0			INACT	IVE (Þ	(NEE)		
Nov 26	at KC	W	1/0	2	15	7.5	8	0	41	59%
Dec 3	NE	L	1/0	1	14	14.0	14	0	51	76%
	PLAC	ED 0	N INJU	RED F	RESER	/E (KN	EE) (1	2/5/1	7)	
Totals			10/7	25	282	11.3	47	1	508	48%

### **CAREER HIGHLIGHTS (Continued)**

- Posted the 2nd-most receptions (81, Keith Jackson in 1988) and receiving yards (912, DeSean Jackson in 2008) ever by an Eagles rookie. Also tied for the 2nd-most receiving TDs (9, Calvin Williams in 1990) in franchise rookie history
- Became the fourth rookie in Eagles history to produce three 100+ yard receiving games, joining Fred Barnett (3 in 1990), Charle Young (4 in 1973) and Don Looney (3 in 1940)
- Recorded 138 yards and 2 TDs on 7 receptions in the 45-21 win vs. Car. (11/10/14). Became just the 2nd rookie in team history with 125+ yards and 2+ TDs in a single game, joining Jeremy Maclin (142 yards, 2 TDs on 10/11/09 vs. TB)

### **COLLEGE HIGHLIGHTS**

- A four-year letterman at Vanderbilt, finished his career as the SEC's all-time leader in receptions (262) and receiving yards (3,759) and totaled a school-record 24 receiving TDs
- Earned All-America and All-SEC honors as a senior in 2013 after posting a conference-record 112 receptions. His 1,477 receiving yards ranked 3rd in SEC history
- Garnered first-team All-SEC honors as a junior in 2012 after amassing 1,323 yards and 8 TDs on 94 receptions

### **TRANSACTIONS**

2014	Drafted by PHI in 2nd round (42nd overall)
	Signed 4-year contract
8/11/17	Traded with 2018 3rd-round draft pick to BUF in
	exchange for CB Ronald Darby
12/5/17	Placed on Injured Reserve (knee)
4/6/18	Signed by NE
8/1/18	Released by NE
9/19/18	Signed by PHI

	2016	GAN	NE-BY	-GAN	AE SI	IATIS	TICS	(PH			
					RE	CEIVIN	IG		SNAPS		
Date	Орр		GP/S	Rec	Yds	Avg	Lg	TD	No	Pct	
Sep 11	Cle	W	1/1	7	114	16.3	28	1	71	92%	
Sep 19	at Chi	W	1/1	6	71	11.8	32	0	71	99%	
Sep 25	Pit	W	1/1	2	19	9.5	12t	1	55	85%	
Oct 9	at Det	L	1/1	4	65	16.3	27	0	57	93%	
Oct 16	at Was	L	1/0	3	75	25.0	54	0	47	90%	
Oct 23	Min	W	1/1	3	10	3.3	10	0	45	78%	
Oct 30	at Dal	L	1/1	11	65	5.9	13	1	70	90%	
Nov 6	at NYG	L	1/1	6	88	14.7	33	0	65	87%	
Nov 13	Atl	W	1/1	6	73	12.2	20	0	75	95%	
Nov 20	at Sea	L	1/1	5	59	11.8	26	0	73	91%	
Nov 28	GB	L	1/1	4	47	11.8	20	0	24	41%	
Dec 4	at Cin	L	0/0			INACT	IVE (A	NKLE	]		
Dec 11	Was	L	1/1	8	79	9.9	16	0	76	97%	
Dec 18	at Bal	L	1/1	6	27	4.5	8	0	76	87%	
Dec 22	NYG	W	1/1	2	12	6.0	7	0	39	70%	
Jan 1	Dal	W	0/0	INACTIVE (ANKLE)							
Totals	-		14/13	73	804	11.0	54	3	844	74%	



#### 100+ YARD RECEIVING GAMES (8)

Date	Opponent	Yds	Rec	TDs							
12/20/15	vs. Arizona Cardinals (L, 17-40)	159	8	1							
11/10/14	vs. Carolina Panthers (W, 45-21)	138	7	2							
11/8/15	at Dallas Cowboys (W, 33-27) (OT)	133	9	1							
9/11/16	vs. Cleveland Browns (W, 29-10)	114	7	1							
11/16/14	at Green Bay Packers (L, 20-53)	107	5	1							
12/28/14	at New York Giants (W, 34-26)	105	8	1							
12/26/15	vs. Washington Redskins (L, 24-38)	104	6	1							
9/14/15	at Atlanta Falcons (L, 24-26)	102	10	0							

# MULTI-TOUCHDOWN GAMES (3) Date Opponent TDs 1/3/16 at New York Giants (W, 35-30) 2

2

2

vs. Carolina Panthers (W, 45-21)

vs. Washington Redskins (W, 37-34)

11/10/14

9/21/14

# CB JALEN MILLS 31

# **6-0 | 191 3rd Year**DOB: April 6, 1994 (Age 24)





**Louisiana State** D7a-16 (233rd overall) by Philadelphia

## **THREE STEP DROP**

First job: Sold a local newspaper door-to-door when he was 14

Bucket list: Go on a safari, scuba dive with sharks, travel to Australia, Dubai and Paris

Desired talent: Be a genius. "I would want to be the next Albert Einstein."

Player he models his game after: Texans S Tyrann Mathieu

First jersey: Allen Iverson, Philadelphia 76ers (black jersey)

Favorite athletes growing up: Allen Iverson, Tracy McGrady, Roy Jones Jr.

Favorite athletes to watch now: LeBron James, Derrick Rose, Usain Bolt, Serena Williams

Favorite movies: Belly, Finding Nemo, Paid in Full, Scarface

Favorite music: Future, Kodak Black, Lil Uzi Vert, Young Thug

Favorite meal: Shrimp and rice



FAGLES

Originally selected by the Eagles in the 7th round (233rd overall) of the 2016 NFL Draft, Jalen Mills earned a starting role on Philadelphia's defense in 2017, when he tied for the team lead with 22 PDs, ranked 2nd with 86 total tackles and tied for 2nd with 3 INTs (including 1 TD). Mills was a four-year starter at LSU, where he earned All-America honors in 2015.

# PASSES DEFENSED

**EAGLES PLAYERS IN 2017** 

Jalen Mills	22
Patrick Robinson	22
Rasul Douglas	14

### **MOST TACKLES**

**EAGLES PLAYERS IN 2017** 

Malcolm Jenkins	119
Jalen Mills	86
Nigel Bradham	85

#### **MOST INTERCEPTIONS** EAGLES PLAYERS IN 2017

Patrick Robinson	4
Jalen Mills	3
Ronald Darby	3
Rodney McLeod	3

### **CAREER HIGHLIGHTS**

#### 2018 - PHILADELPHIA EAGLES (5/5)

 Recorded a career-high 4 PDs vs. Ind. (9/23/18) and added 5 solo tackles

#### 2017 - PHILADELPHIA EAGLES (15/15, 3/3)

As Philadelphia held a 15-10 lead with just over a minute remaining in the Divisional Playoff vs. Atl. (1/13/18), blanketed Falcons WR Julio Jones on fourth-and-goal and forced an incompletion in the corner of the end zone to seal the win. Led the defense with a career-high-tying 3 PDs

# CB JALEN MILLS 31

	CAREER STATISTICS																	
				۱		5			I	PASS D	EFENS	E		FUMBLES			DEF SNAPS	
Year	Team	GP/S	Total	Solo	Asst	TFL	Sacks	Int	Yds	Lg	TD	PD	QPH	FF	FR	Yds	No	Pct
2016	Philadelphia	16/2	67	55	12	0	0.0	0	0		0	10	0	0	0	0	661	65%
2017	Philadelphia	15/15	86	68	18	1	0.0	3	53	37t	1	22	0	0	0	0	932	90%
2018	Philadelphia	5/5	24	20	4	2	0.0	0	0		0	7	0	0	0	0	313	98%
Totals	5	36/22	177	143	34	3	0.0	3	53	37t	1	39	0	0	0	0		
		·					P	LAYO	FFS									
2017	Philadelphia	3/3	15	11	4	0	0.0	0	0		0	6	0	0	0	0	206	100%
Totals	5	3/3	15	11	4	0	0.0	0	0		0	6	0	0	0	0		



CAREER HIGHS										
Tackles	12	9/24/17 vs. NYG								
Sacks										
INTs	1	3x, last: 10//29/17 vs. SF								
PDs	4	9/23/18 vs. Ind.								
FFs										
FRs										

WEEKLY AWARDS (1)								
Award Week Year								
NFC Defensive Player of the Week	Week 8	2017						

TOUCHDOWNS (1)								
Date	Opponent	TDs						
10/29/17	vs. San Francisco 49ers (W, 33-10)	37-yard INT						

## FÚTBOL FAN

A big soccer fan to this day, Mills played left midfield and left forward in high school. He attended the COPA America Centenario games at Lincoln Financial Field in the 2016 offseason and says if he could play any other sport he would be a forward for the U.S. national team. His favorite soccer players are Cristiano Ronaldo and Lionel Messi.

#### 🥑 @greengoblin

### **CAREER HIGHLIGHTS (Continued)**

- Tied for the team lead with 22 PDs, ranked 2nd with 86 total tackles and tied for 2nd with 3 INTs
- Named NFC Defensive Player of the Week after posting a 37-yard INT-TD (49ers QB C.J. Beathard) in the win vs. SF (10/29/17). Marked his first career TD. Became the first Eagle to win the award since 2007
- Tallied his 2nd INT of the season at Car. (10/12/17) when he picked off Panthers QB Cam Newton deep in Eagles territory late in the fourth quarter
- Earned a starting job in his second season and recorded his first career INT in the season opener at Was. (9/10/17). With the Eagles clinging to a 2-point lead and the Redskins threatening to score in the fourth quarter, picked off a **Kirk Cousins** pass on the goal line

#### 2016 - PHILADELPHIA EAGLES (16/2)

- Finished his rookie campaign tied for 4th on the Eagles defense with 10 PDs and ranked 5th with 67 total tackles
- Made the first start of his career at Was. (10/16/16) and recorded 7 tackles (5 solo) and 1 PD
- Had 2 tackles and 1 PD in his NFL debut vs. Cle. (9/11/16)

### **COLLEGE HIGHLIGHTS**

 Played in 7 games as a senior in 2015 after breaking his ankle in the preseason. Was a first-team All-America selection by CBS Sports after finishing the season with 30 tackles, 1.0 sack and 3 PDs

#### BIRDSEED

Mills is the son of Kisa Mills and has an older brother, Jaquan, and a dog, a Morkie named Baby. Mills spent one season at DeSoto (TX) High School and helped lead his team to a 10-2 record as a senior, after transferring from Lancaster High School. He moved to WR and QB before switching to the secondary as a junior in high school.



# **CB JALEN MILLS 31**

	201	80	AME	-BY-	GAN	IE ST	<b>FAT</b> I	STI	CS	(PH	)	
Date	Орр		GP/S	Tot	Solo	Sk	Int	PD	FF	FR	Snaps	Pct
Sep 6	Atl	W	1/1	6	6	0.0	0	2	0	0	67	96%
Sep 16	at TB	L	1/1	7	6	0.0	0	0	0	0	58	100%
Sep 23	Ind	W	1/1	5	5	0.0	0	4	0	0	55	93%
Sep 30	at Ten	L	1/1	6	3	0.0	0	1	0	0	71	100%
Oct 7	Min	L	1/1			0.0	0		0	0	62	100%
Oct 11	at NYG											
Oct 21	Car											
Oct 28	at Jax											
Nov 11	Dal											
Nov 18	at NO											
Nov 25	NYG											
Dec 3	Was											
Dec 9	at Dal											
Dec 16	at LAR											
Dec 23	Hou											
Dec 30	at Was											
Totals			5/5	24	20	0.0	0	7	0	0	313	<b>98%</b>



## **COLLEGE HIGHLIGHTS** (Continued)

- As a junior in 2014, started 12 games at safety and one at nickelback and tallied 62 tackles, 1 INT and 5 PDs
- Picked up 67 tackles, 3.0 sacks and 3 INTs (tied for the team lead) over 13 starts as a sophomore in 2013
- Earned 2012 Freshman First-Team All-America honors after starting all 13 games at cornerback and finishing 4th on the team with 57 total tackles, while adding 2 INTs and 5 PDs

### **TRANSACTIONS**

2016

Drafted by PHI in 7th round (233rd overall) *Signed 4-year contract* 

	201	7 6	AME	-BY-	GAN	IE ST	TATI	STI	CS	(PH	)	
Date	Opp		GP/S	Tot	Solo	Sk	Int	PD	FF	FR	Snaps	Pct
Sep 10	at Was	W	1/1	9	9	0.0	1	2	0	0	63	100%
Sep 17	at KC	L	1/1	2	2	0.0	0	0	0	0	53	100%
Sep 24	NYG	W	1/1	12	11	0.0	0	2	0	0	69	100%
Oct 1	at LAC	W	1/1	5	3	0.0	0	1	0	0	57	100%
Oct 8	Ari	W	1/1	6	5	0.0	0	3	0	0	58	97%
Oct 12	at Car	W	1/1	5	3	0.0	1	1	0	0	81	99%
Oct 23	Was	W	1/1	6	6	0.0	0	0	0	0	64	100%
Oct 29	SF	W	1/1	8	5	0.0	1	2	0	0	61	92%
Nov 5	Den	W	1/1	4	3	0.0	0	2	0	0	64	100%
Nov 19	at Dal	W	1/1	8	7	0.0	0	3	0	0	63	100%
Nov 26	Chi	W	1/1	2	2	0.0	0	1	0	0	44	80%
Dec 3	at Sea	L	1/1	7	5	0.0	0	1	0	0	60	97%
Dec 10	at LAR	W	1/1	0	0	0.0	0	0	0	0	48	100%
Dec 17	at NYG	W	1/1	4	3	0.0	0	2	0	0	85	97%
Dec 25	Oak	W	1/1	8	4	0.0	0	2	0	0	62	90%
Dec 31	Dal	L	0/0			IN	IACT	IVE (	ANK	LE)		
Totals			15/15	86	68	0.0	3	22	0	0	932	90%
				ľ	PLAY	OFFS	5					
Jan 13	Atl	W	1/1	1	1	0.0	0	3	0	0	63	100%
Jan 21	Min	W	1/1	5	4	0.0	0	1	0	0	67	100%
Feb 4	at NE	W	1/1	9	6	0.0	0	2	0	0	76	100%
Totals			3/3	15	11	0.0	0	6	0	0	206	100%

	2016 GAME-BY-GAME STATISTICS (PHI)											
Date	Орр		GP/S	Tot	Solo	Sk	Int	PD	FF	FR	Snaps	Pct
Sep 11	Cle	W	1/0	2	2	0.0	0	1	0	0	12	23%
Sep 19	at Chi	W	1/0	6	6	0.0	0	1	0	0	43	83%
Sep 25	Pit	W	1/0	8	7	0.0	0	0	0	0	53	88%
Oct 9	at Det	L	1/0	4	4	0.0	0	1	0	0	24	39%
Oct 16	at Was	L	1/1	7	5	0.0	0	1	0	0	73	99%
Oct 23	Min	W	1/0	4	4	0.0	0	1	0	0	27	36%
Oct 30	at Dal	L	1/0	4	3	0.0	0	1	0	0	47	60%
Nov 6	at NYG	L	1/0	2	1	0.0	0	0	0	0	36	56%
Nov 13	Atl	W	1/1	7	6	0.0	0	1	0	0	50	100%
Nov 20	at Sea	L	1/0	1	0	0.0	0	0	0	0	40	60%
Nov 28	GB	L	1/0	5	5	0.0	0	2	0	0	49	69%
Dec 4	at Cin	L	1/0	4	2	0.0	0	0	0	0	23	36%
Dec 11	Was	L	1/0	1	1	0.0	0	0	0	0	40	83%
Dec 18	at Bal	L	1/0	3	3	0.0	0	0	0	0	34	59%
Dec 22	NYG	W	1/0	9	6	0.0	0	0	0	0	66	74%
Jan 1	Dal	W	1/0	0	0	0.0	0	0	0	0	44	79%
Totals			16/2	67	55	0.0	0	9	0	0	661	65%

# DT HALOTI NGATA 94

# **6-4 | 340** @ <u>13th Year</u> DOB: Jan. 21, 1984 (Age 34)

Salt Lake City, Utah

Highland High School

☆



#### BIRDSEED

Ngata was voted as the Lions' nominee for the 2017 Walter Payton Man of the Year Award and was also named one of eight finalists for the Art Rooney Sportsmanship Award.

The **Haloti Ngata Family Foundation**, whose mission is to improve the lives of others through love and strength, raises awareness about the importance of education and provides free college entrance exam preparation courses to students through the Ofa Ngata College Preparation Fund, which honors Ngata's mother's memory.

Ngata and his wife, Christina, have three sons: Solomone "Sam," Max and Colt.

🏹 @Haloti\_Ngata92

Haloti Ngata (pronounced ha-LOWtee NAH-tah) was signed by the Eagles during the 2018 offseason following a three-year stint with the Lions (2015-17). Selected by the Ravens with the 12th-overall pick of the 2006 NFL Draft, Ngata is a five-time Pro Bowler, five-time All-Pro selection and Super Bowl XLVII Champion.

PRO BOWL 2010	PRO BOWL 2011	PRO BOWL 2012	PRO BOWL 2013	PRO BOWL 2014
AP	ΑΡ	ΑΡ	ΑΡ	AP
2008	2009	2010	2011	2012

#### **GAMES PLAYED**

**DEFENSIVE TACKLES (SINCE 2006)** 

Haloti Ngata	188
J. Babineaux	177
Kyle Williams	173
Kevin Williams	164
Cullen Jenkins	159

(includes regular season and postseason games)

## **INTERCEPTIONS**

**DEFENSIVE TACKLES (SINCE 2006)** 

Haloti Ngata	5	
Jonathan Babineaux	4	
Randy Starks	4	

# **CAREER HIGHLIGHTS**

- Is a five-time Pro Bowler (2010-14), five-time Associated Press All-Pro selection (2008-12) and Super Bowl XLVII Champion with Baltimore
- Is one of only five active NFL defensive tackles with five career
   Pro Bowl nods, joining Geno Atkins (six), Gerald McCoy (six),
   Ndamukong Suh (five) and Kevin Williams (five)

FABLES

# DT HALOTI NGATA 94

							CAREE	-										
		r		1		5			F	PASS D	EFENS	E		F	UMBLE	S	DEF S	SNAPS
Year	Team	GP/S	Total	Solo	Asst	TFL	Sacks	Int	Yds	Lg	TD	PD	QPH	FF	FR	Yds	No	Pct
2006	Baltimore	16/16	51	28	23	0	1.0	1	60	60	0	3	3	0	0	0	N/A	N/A
2007	Baltimore	16/16	94	58	36	0	3.0	0	0		0	2	10	1	0	0	N/A	N/A
2008	Baltimore	16/16	77	43	34	6	1.0	2	8	7	0	5	9	0	0	0	N/A	N/A
2009	Baltimore	14/13	41	23	18	7	1.5	0	0		0	0	7	1	1	0	N/A	N/A
2010	Baltimore	16/15	65	48	17	12	5.5	0	0		0	5	14	0	1	0	N/A	N/A
2011	Baltimore	16/16	65	37	28	6	5.0	0	0		0	5	8	2	3	28	N/A	N/A
2012	Baltimore	14/14	51	33	18	7	5.0	0	0		0	1	14	0	0	0	819	72%
2013	Baltimore	15/15	52	23	29	3	1.5	0	0		0	3	6	0	0	0	700	65%
2014	Baltimore	12/12	32	19	13	2	2.0	2	16	13	0	7	3	2	0	0	529	49%
2015	Detroit	14/14	24	15	9	6	2.5	0	0		0	3	8	0	0	0	596	57%
2016	Detroit	13/13	22	11	11	0	1.5	0	0		0	3	3	0	0	0	527	51%
2017	Detroit	5/5	7	7	0	2	2.0	0	0		0	1	3	0	0	0	145	13%
2018	Philadelphia	4/3	6	3	3	2	1.0	0	0		0	0	2	0	0	0	117	37%
Total	5	171/168	587	348	239	53	32.5	5	84	60	0	38	90	6	5	28		
							P	LAYO	FFS									
2006	Baltimore	1/1	7	3	4	0	0.0	0	0		0	0	0	0	0	0	N/A	N/A
2008	Baltimore	3/3	12	10	2	4	1.0	0	0		0	0	1	0	0	0	N/A	N/A
2009	Baltimore	2/2	7	4	3	3	1.0	0	0		0	0	1	0	0	0	N/A	N/A
2010	Baltimore	2/2	4	3	1	0	0.5	0	0		0	1	1	0	0	0	N/A	N/A
2011	Baltimore	2/2	6	2	4	0	0.0	0	0		0	1	2	1	0	0	N/A	N/A
2012	Baltimore	4/4	13	10	3	0	0.0	0	0		0	1	5	0	0	0	232	71%
2014	Baltimore	2/2	3	1	2	1	1.0	0	0		0	1	1	0	0	0	98	69%
2016	Detroit	1/1	3	2	1	1	1.0	0	0		0	0	2	0	0	0	50	68%
Total	5	17/17	55	35	20	9	4.5	0	0		0	4	13	1	0	0		
		1					DDITIO				I	1						

Fumble Recovery TD: 28-yard TD at StL (9/25/11)

	CAREER	HIGHS
Tackles	11	2x, last: 11/13/11 at Sea.
Sacks	2.0	2x, last: 11/24/11 vs. SF
INTs	1	5x, last: 10/5/14 at Ind.
PDs	2	3x, last: 10/5/14 at Ind.
FFs	1	7x, last: 11/9/14 vs. Ten.
FRs	2	9/11/11 vs. Pit.



## **CAREER HIGHLIGHTS** (Continued)

- Has played in a combined 184 games (167 regular season; 17 postesason), which are the most by an NFL defensive tackle since 2006
- Leads all NFL defensive tackles with 5 INTs since 2006, including a career-high 2 INTs in 2008 and 2014
- During his nine seasons with Baltimore (2006-14), the Ravens defense led the NFL in opponent rushing TDs (71) and ranked 2nd in opponent rushing yards per game (92.5)

#### 2018 - PHILADELPHIA EAGLES (4/3)

Recorded his first sack as an Eagle at Ten. (9/30/18)

#### 2017 · DETROIT LIONS (5/5)

- Posted 7 tackles (2 TFL), 2.0 sacks and 1 PD in 5 games
- Placed on Injured Reserve (biceps) on 10/11/17

# DT HALOTI NGATA 94

	201	8 G	AME	-BY-	GAN	IE ST	<b>FAT</b> I	STI	CS	(PH	)	
Date	Орр		GP/S	Tot	Solo	Sk	Int	PD	FF	FR	Snaps	Pct
Sep 6	Atl	W	1/0	0	0	0.0	0	0	0	0	17	24%
Sep 16	at TB	L	1/1	1	0	0.0	0	0	0	0	36	62%
Sep 23	Ind	W	1/1	1	0	0.0	0	0	0	0	27	46%
Sep 30	at Ten	L	1/1	4	3	1.0	0	0	0	0	37	52%
Oct 7	Min	L	0/0	INACTIVE (CALF)								
Oct 11	at NYG											
Oct 21	Car											
Oct 28	at Jax											
Nov 11	Dal											
Nov 18	at NO											
Nov 25	NYG											
Dec 3	Was											
Dec 9	at Dal											
Dec 16	at LAR											
Dec 23	Hou											
Dec 30	at Was											
Totals			4/3	6	3	1.0	0	0	0	0	117	37%

### **CAREER HIGHLIGHTS (Continued)**

#### 2016 - DETROIT LIONS (13/13, 1/1)

 Generated pressure against the Seahawks in the NFC Wild Card Game at Sea. (1/7/17), sacking QB Russell Wilson, recording 2 QB hits and tallying 3 tackles (1 TFL)

#### 2015 - DETROIT LIONS (14/14)

- Finished with 24 tackles, 2.5 sacks and 3 PDs
- Recorded 1 PD vs. Den. (9/27/15) that led to an interception by Glover Quin. The deflection marked his 5th career PD that resulted in an interception
- Combined with Josh Bynes on a sack and forced fumble of 49ers QB Blaine Gabbert vs. SF (12/27/14). The fumble was recovered by Tahir Whitehead on the 1-yard line and culminated in a 1-yard TD by Joique Bell

#### 2014 - BALTIMORE RAVENS (12/12, 2/2)

- Finished his final season in Baltimore with 32 tackles, a career-high 7 PDs, 2 FFs and a career-high-tying and teamleading 2 INTs
- Started both postseason games and totaled 3 tackles, 1.0 sack and 1 PD. As a unit, the Ravens defense produced 7.0 sacks and allowed only 82 rushing yards in 2 games

#### 2017 GAME-BY-GAME STATISTICS (DET)

Date	Орр		GP/S	Tot	Solo	Sk	Int	PD	FF	FR	Snaps	Pct
Sep 10	Ari	W	1/1	0	0	0.0	0	1	0	0	40	53%
Sep 18	at NYG	W	1/1	2	2	1.0	0	0	0	0	28	50%
Sep 24	Atl	L	1/1	3	3	0.0	0	0	0	0	34	50%
Oct 1	at Min	W	1/1	0	0	0.0	0	0	0	0	27	48%
Oct 8	Car	L	1/1	2	2	1.0	0	0	0	0	16	24%
	PLACED ON INJURED RESERVE (BICEPS) (10/11/17)											
Totals			5/5	7	7	2.0	0	1	0	0	145	13%

	201	6 G	AME	BY-	GAM	IE ST	AT	STI	CS	(DE'	T)	
Date	Орр		GP/S	Tot	Solo	Sk	Int	PD	FF	FR	Snaps	Pct
Sep 11	at Ind	W	1/1	2	1	0.0	0	1	0	0	45	64%
Sep 18	Ten	L	1/1	2	1	0.5	0	0	0	0	40	60%
Sep 25	at GB	L	1/1	1	1	1.0	0	0	0	0	36	67%
Oct 2	at Chi	L	1/1	3	2	0.0	0	0	0	0	45	65%
Oct 9	Phi	W	1/1	0	0	0.0	0	0	0	0	31	51%
Oct 16	LAR	W	0/0			INA	CTIV	E (SF	IOUL	DER	:)	
Oct 23	Was	W	0/0			INA	CTIV	E (SF	IOUL	DER	:)	
Oct 30	at Hou	L	0/0			INA	CTIV	E (SF	IOUL	DER	:)	
Nov 6	at Min	W	1/1	2	0	0.0	0	0	0	0	44	63%
Nov 20	Jax	W	1/1	3	2	0.0	0	0	0	0	38	58%
Nov 24	Min	W	1/1	1	1	0.0	0	1	0	0	39	67%
Dec 4	at NO	W	1/1	1	0	0.0	0	1	0	0	41	66%
Dec 11	Chi	W	1/1	1	1	0.0	0	0	0	0	41	73%
Dec 18	at NYG	L	1/1	3	1	0.0	0	0	0	0	45	70%
Dec 26	at Dal	L	1/1	2	1	0.0	0	0	0	0	37	65%
Jan 1	GB	L	1/1	1	0	0.0	0	0	0	0	45	60%
Totals			13/13	22	11	1.5	0	3	0	0	527	51%
				P	PLAY	OFFS	S					
Jan 7	at Sea	L	1/1	3	2	1.0	0	2	0	0	50	68%
Totals			1/1	3	2	1.0	0	2	0	0	50	68%



#### BIRDSEED

Ngata (full name is Etuini Haloti Ngata) was born in Inglewood, CA, and prepped at Highland High School in Salt Lake City, UT, where he was rated as the top defensive player in the nation by SuperPrep and PrepStar and was the 2001 Utah Gatorade Player of the Year as a senior. Ngata also played rugby in high school.

# TE JOSHUA PERKINS 83

# **6-3** | **223** @ <u>2nd Year</u> DOB: Aug. 5, 1993 (Age 25)

Cerritos, California



Joshua Perkins was signed by the Eagles to a reserve/future contract in 2018 after spending the previous two years on the Falcons practice squad and active roster. Perkins, who broke into the NFL as an undrafted free agent with Atlanta in 2016, played collegiately at the University of Washington, earning All-Pac-12 honors as a senior in 2015.

> Originally signed by the Falcons as an undrafted free agent in 2016, Perkins has seen action in 11 career NFL games (including playoffs).

# **CAREER HIGHLIGHTS**

#### 2016 - ATLANTA FALCONS (8/1, 3/0)

- Saw action in 11 games during his rookie season (including playoffs). Posted 3 catches for 42 yards (14.0 avg.) and 1 TD
- Caught his first career TD on a 26-yard pass from Matt Ryan to cap Atlanta's opening drive at Car. (12/24/16)
- Recorded his first career reception in the first quarter vs. SF (12/18/16). Pulled in an 8-yard reception to set up a 5-yard TD by Devonta Freeman
- Made his NFL debut at TB (11/3/16)

## **COLLEGE HIGHLIGHTS**

- Totaled 66 receptions for 911 yards (13.8 avg.) and 9 TDs in 27 career games at Washington
- Played in all 13 games (8 starts) as a senior in 2015, earning honorable mention All-Pac-12 accolades. Also named a midseason All-America first-teamer by SI.com

### TRANSACTIONS

2016	Signed by ATL as UDFA
9/2/17	Waived by ATL
9/3/17	Signed by ATL to practice squad
10/11/17	Released by ATL
1/15/18	Signed by PHI to reserve/future contract

Washington UDFA ('16) by Atlanta Acquired: FA-18

#### BIRDSEED

Perkins attended Gahr (CA) High School and during his senior year he was a first-team all-area selection after catching 70 passes for 1,072 yards and 11 TDs. In the top game of his senior season, Perkins caught 12 passes for 170 yards and 2 TDs.

🥤 @lifesonlyperk 🛛 🙆 @

(Instantional Content of Content

Perkins was an All-Pac-12 honoree at the University of Washington, where he totaled 66 receptions for 911 yards (13.8 avg.) and 9 TDs in 27 career games.

# TE JOSHUA PERKINS 83

	CAREER STATISTICS												
				RE	CEIVIN	IG		OFF S	NAPS				
Year	Team	GP/S	Rec	Yds	Avg	Lg	TD	No	Pct				
2016	Atlanta	8/1	3	42	14.0	26t	1	72	7%				
2018	Philadelphia	5/1	5	67	13.4	30	0	70	19%				
Total	5	13/2	8	109	13.6	30	1						
			PLAY	/OFFS	3								
2016	Atlanta	3/0	0	0			0	11	6%				
Total	5	3/0	0	0			0						
	ADDITIONAL STATISTICS												
Canad	al Taama Taaki	2 (	001/ (0	)									

Special Teams Tackles: 2 - 2016 (2)

	CAREER HIGHS										
Receptions	4	9/16/18 at TB									
Receiving Yards	57	9/16/18 at TB									
Receiving Long	30	9/16/18 at TB									
Receiving TDs	1	12/24/16 at Car.									



	2010	uni		GAN					/	
					RE	CEIVIN	IG		SN	APS
Date	Орр		GP/S	Rec	Yds	Avg	Lg	TD	No	Pct
Sep 6	Atl	W	1/0	0	0			0	4	6%
Sep 16	at TB	L	1/0	4	57	14.3	30	0	26	33%
Sep 23	Ind	W	1/1	1	10	10.0	10	0	31	38%
Sep 30	at Ten	L	1/0	0	0			0	8	10%
Oct 7	Min	L	1/0	0	0			0	1	2%
Oct 11	at NYG									
Oct 21	Car									
Oct 28	at Jax									
Nov 11	Dal									
Nov 18	at NO									
Nov 25	NYG									
Dec 3	Was									
Dec 9	at Dal									
Dec 16	at LAR									
Dec 23	Hou									
Dec 30	at Was									
Totals			5/1	5	67	13.4	30	0	70	19%

**2018 GAME-BY-GAME STATISTICS (PHI)** 

#### 2016 GAME-BY-GAME STATISTICS (ATL)

					RE	CEIVIN	IG		SN	APS		
Date	Орр		GP/S	Rec	Yds	Avg	Lg	TD	No	Pct		
Sep 11	ТВ	L	0/0		INACTIVE							
Sep 18	at Oak	W	0/0		INACTIVE							
Sep 26	at NO	W	0/0			IN	IACTIV	/E				
Oct 2	Car	W	0/0			IN	IACTIV	/E				
Oct 9	at Den	W	0/0			IN	IACTIV	/E				
Oct 16	at Sea	L	0/0			IN	IACTIV	/Ε				
Oct 23	SD	L	0/0			IN	IACTIV	/E				
Oct 30	GB	W	0/0			IN	IACTIV	/E				
Nov 3	at TB	W	1/0	0	0			0	8	11%		
Nov 13	at Phi	L	1/0	0	0			0	4	8%		
Nov 27	Ari	W	1/0	0	0			0	3	4%		
Dec 4	KC	L	1/0	0	0			0	1	1%		
Dec 11	at LAR	W	1/0	0	0			0	5	9%		
Dec 18	SF	W	1/0	1	8	8.0	8	0	10	15%		
Dec 24	at Car	W	1/1	2	34	17.0	26t	1	27	43%		
Jan 1	NO	W	1/0	0	0			0	14	23%		
Totals			8/1	3	42	14.0	26t	1	72	7%		
PLAYOFFS												
Jan 14	Sea	W	1/0	0	0			0	7	10%		
Jan 22	GB	W	1/0	0	0			0	4	73%		
Feb 5	NE	L	1/0	0	0			0	0	0%		
Totals			3/0	0	0		-	0	11	6%		

# T JASON PETERS 71

# **6-4 | 328** 15th Year DOB: Jan. 22, 1982 (Age 36)



Queen City High School



**Arkansas** UDFA ('04) by Buffalo Acquired: T-Buf-09

### **THREE STEP DROP**

Hobbies: Dominoes, fishing, camping in Texas and DJing

Favorite teams/athletes growing up: Buffalo Bills, Texas Rangers, Bruce Smith

First jersey: Shaquille O'Neal, Magic

First job: Working the grill at a Wendy's in Atlanta, TX. "After practice, I would ride three miles on my bike to get to work."

If he could play another sport: Pitcher, New York Yankees

Best player he ever faced: Dwight Freeney. "He'll change the whole game around if you can't block him."

Talent he'd like to have: To be an engineer for Microsoft and invent something as impactful as the Internet In 2000, Jason Peters was a redshirt defensive lineman laboring on Arkansas' scout team. In 2004, he was an undrafted rookie tight end working to earn playing time in Buffalo. Now, he is a nine-time Pro Bowl and six-time All-Pro offensive tackle who is building his resume for a spot in the Pro Football Hall of Fame. Widely regarded as the best offensive tackle in the NFL, the 15-year veteran has anchored the Eagles offensive line since he was acquired in a trade with Buffalo in 2009.

AP	AP	AP	AP	AP
2007	2008	2010	2011	2013
<b>AP</b> 2014				PRO BOWL 2011
~				
PRO BOWL	PRO BOWL 2014	PRO BOWL 2015	PRO BOWL	PRO BOWL

#### PRO BOWL BERTHS EAGLES ALL-TIME HISTORY



#### **EAGLES ALL-TIME TACKLES**



2018 PHILADELPHIA EAGLES MEDIA GUIDE

# T JASON PETERS 71



#### **AN UNCONVENTIONAL PATH**

Peters originally signed with the Buffalo Bills in 2004 as a tight end with a signing bonus of \$5,000. He went undrafted despite an impressive workout at the combine, which included a 4.8 time in the 40-yard dash.

He began the 2004 season on the Bills practice squad, but was elevated to the 53-man roster in November and saw action at both tight end and offensive tackle. In a Dec. 19 contest at Cincinnati, Peters started his first career NFL game when the team opened up in a two-TE set. During the contest, he blocked a punt and recovered it in the end zone for a TD (pictured above).

In 2005, Peters made the transition from tight end to tackle and credits former Bills coach **Mike Mularkey** for the careerchanging move. "Offensive line was one of our weak points and I remember wanting to get on the field any way I could. Coach Mularkey told me about it and Mouse (offensive line coach **Jim McNally**) and I got to work."

Peters officially made the switch to tackle in the middle of the season and started the final nine games of the year at RT. He went on to open the 2006 season as the starting RT and switched to LT for the final nine games of the season. That year, he was named to Peter King's SI.com All-Pro team. After proving to be the Bills' most dominant offensive lineman in 2006, Peters opened 15 contests at LT in 2007 and garnered Pro Bowl honors for the first time in his career.

In 2009, the Eagles acquired Peters in a trade with Buffalo in exchange for a first-round draft pick in 2009, a fourthround pick in 2009 and a sixth-round pick in 2010. Since then, Peters has made the Pro Bowl seven times, marking the second-most Pro Bowl berths in franchise history.

#### **EARLY ATHLETICISM**

As a 9-year old, Peters was taken out of a baseball game after the umpire and opposing coach were convinced he was too old to play in the league. "I struck out 9 batters in the first three innings. My mother had to go home and get my birth certificate before I was allowed back in the game. After I did, I hit a home run."

Peters attended Queen City (TX) High School and earned All-District and All-Area honors as a defensive end. He also lettered in basketball, averaging 18.4 points per game to garner All-District and All-Area honors.



#### **CUSTOM WHEELS**

Peters owns a business in Shreveport, LA, named Greedy Boy Customs. "We do custom car work or on really anything with wheels," said Peters. "We've actually done work on a few golf carts." ... Thanks to his grandfather, Dallas Wiggins, buying and restoring cars has been a passion in Jason's life. "He used to take all these old cars and fix them up. When I was little, I was always hanging around watching him and my uncle, and I got hooked."



#### **BRAND JORDAN**

Peters started a collection of Jordans in 2006 and now has a collection of over 2,500 that he displays in one closet in his home. His personal favorites are the "black and red 13's."

#### BIRDSEED

Full name is Jason Raynard Peters. His mother is Teledeo (pronounced Toledo) Simington and his stepfather is Ivory Simington. He has two sisters, Ivy and Chrissy.

Jason is quick to name his mother as the hero in his life, "My mom means everything to me. I definitely wouldn't be where I am today without her. She worked multiple jobs so she could provide for us. In the last year or so she lost over 100 pounds before undergoing two knee replacement surgeries. Now she's doing so much better. She continues to be such a big inspiration to me."

He is single and resides in South Jersey and in Atlanta, TX. He has a son, Jayshaun, who plays football, baseball, and basketball.

Majored in vocational education at Arkansas.

				STARTS		OFF S	NAPS
Year	Team	GP/S	LT	RT	TE	No	Pct
2004	Buffalo	5/1	0	0	1	N/A	N/A
2005	Buffalo	16/10	0	9	1	N/A	N/A
2006	Buffalo	16/16	9	7	0	N/A	N/A
2007	Buffalo	15/15	15	0	0	N/A	N/A
2008	Buffalo	13/13	13	0	0	N/A	N/A
2009	Philadelphia	15/15	15	0	0	N/A	N/A
2010	Philadelphia	13/13	13	0	0	N/A	N/A
2011	Philadelphia	14/14	14	0	0	N/A	N/A
2012	Philadelphia	0/0	PLAC	ED ON I	R (ACHIL	LES) (8/2	27/12)
2013	Philadelphia	16/16	16	0	0	1018	92%
2014	Philadelphia	16/16	16	0	0	1146	97%
2015	Philadelphia	14/14	14	0	0	760	66%
2016	Philadelphia	16/16	16	0	0	1100	97%
2017	Philadelphia	7/7	7	0	0	422	37%
2018	Philadelphia	5/5	5	0	0	294	79%
Total	5	181/171	153	16	2		
			PLAYOI	FFS			
2009	Philadelphia	1/1	1	0	0	N/A	N/A
2010	Philadelphia	1/1	1	0	0	N/A	N/A
2013	Philadelphia	1/1	1	0	0	58	100%
Total	5	3/3	3	0	0		



### **CAREER HIGHLIGHTS**

- With his 9th Pro Bowl selection and 7th as an Eagle in 2016, Peters has garnered the second-most Pro Bowl nods in team history behind Chuck Bednarik (eight)
- Earned Associated Press All-Pro honors following the 2007, '08, '10, '11, '13 and '14 campaigns. Was named to the first team in 2011 and 2013
- Joined Frank "Bucko" Kilroy (1953-55) as the only two offensive linemen in franchise history to earn a Pro Bowl berth in three consecutive years
- Since Peters' first Pro Bowl selection in 2007, only Joe Thomas (10) has been selected to as many Pro Bowls as an offensive lineman
- Has two career touchdowns: Blocked a punt and recovered it in the end zone (12/19/04 at Cin.) and caught J.P. Losman's first career TD pass (9/11/05 vs. Hou.)
- In 2014, was named a second-team AP All-Pro and garnered All-NFC honors from the Pro Football Writers of America
- Was part of an Eagles offensive line in 2013 that blocked for the NFL's leading rusher, LeSean McCoy, who finished with a franchise-best 1,607 rushing yards. Also helped the Eagles set a team record with 6,676 total yards and record the second-most points in franchise history (442)

### **COLLEGE HIGHLIGHTS**

- Left Arkansas after his junior season. Played in 36 games and caught 28 passes for 300 yards and 4 TDs as a tight end
- In 2003, earned All-SEC second team honors after starting every game at TE and ranking third on the team with 21 receptions for 218 yards and four TDs
- Played in 13 games (12 starts) as a tight end in 2002
- In 2001, played in 10 games (three starts). He began the season as a reserve defensive end and tackle, moving to tight end for the Auburn contest
- Redshirted in 2000, spending the season as a scout team defensive lineman

### **TRANSACTIONS**

2004	Signed by BUF as undrafted free agent
9/1/04	Waived by BUF
9/7/04	Signed by BUF to practice squad
11/13/04	Signed by BUF from practice squad to active roster
7/14/06	Signed by BUF to 5-year contract extension
4/17/09	Traded from BUF to PHI for a 1st-round draft pick
	in 2009, a 4th-round pick in 2009 and a 6th-round
	pick in 2010 Signed by PHI to 6-year contract
8/27/12	Placed on Reserve/Non-Football Injury List
	(Achilles)
2/26/14	Signed by PHI to a 5-year contract
6/14/17	Signed a 1-year contract extension
10/25/17	Placed on Injured Reserve (knee)

# G/T MATT PRYOR 69

# **6-7 | 332** Rookie DOB: Dec. 16, 1994 (Age 23)

Lakewood, California

> Lakewood High School



**TCU** D6-18 (206th overall) by Philadelphia

### **THREE STEP DROP**

First job: Was a bouncer at Varsity Bar near TCU's campus

Surprisingly good skill: Proficient at graphic design and using technology

First jersey: Magic Johnson, L.A. Lakers

Three favorite throwback jerseys: Michael Jordan, Chicago Bulls; Allen Iverson, Philadelphia 76ers; Kobe Bryant, Los Angeles Lakers

Best player he has faced: San Francisco 49ers and former Oregon DE DeForest Buckner

Favorite TV shows: Breaking Bad, Sons of Anarchy and Blacklist

Prized possession: His family

Matt Pryor was originally selected by the Eagles in the 6th round (206th overall) of the 2018 NFL Draft. The California native played collegiately at TCU, where he started in 31 games (23 at guard) and earned All-Big 12 honors following his senior season in 2017.

## **COLLEGE HIGHLIGHTS**

- Started in 31 games (23 at guard) during his tenure with the Horned Frogs, including an Alamo Bowl victory over Stanford to end his collegiate career
- Started every game his junior and senior seasons, winning 17 games during that span
- Named second-team All-Big 12 at the guard position as a senior, when he helped TCU rank 17th in the nation in total touchdowns (62)
- Blocked for QB Kenny Hill, who threw for 3,152 yards and rushed for 325 yards in 2017. Helped Hill achieve the 2nd-best completion percentage in the Big 12

### **TRANSACTIONS**

2018

Drafted by PHI in 6th round (206th overall) *Signed 4-year contract* 

. . . . . . . . . . . . . . .

CAREER STATISTICS							
OFF SNAPS							
Year	Team	GP/S	No	Pct			
2018	Philadelphia	0/0	0	0%			
Total	5	0/0					



# LB LAROY REYNOLDS 50

# **6-1 | 240** @ <u>6th Year</u> DOB: Nov. 3, 1990 (Age 27)

Norfolk, Virginia





Virginia UDFA ('13) by Jacksonville Acquired: FA-18

In 2017, Reynolds recovered 2 fumbles on special teams during Atlanta's postseason run.

### **CAREER HIGHLIGHTS**

- Has registered a league-leading 4 special teams FRs since entering the NFL in 2013 (including postseason). The only other player with 4 special teams fumble recoveries since 2013 is threetime Pro Bowl and two-time first-team All-Pro special teamer Justin Bethel
- Recovered 2 fumbles on special teams in the 2017 playoffs

#### 2017 - ATLANTA FALCONS (9/0, 2/0)

Spent the first 7 games on Injured Reserve, but was activated on 10/31/17 and served as a key special teams contributor during Atlanta's playoff run. Recovered 1 special teams fumble in each of Atlanta's postseason games at LAR (1/6/18) and at Phi. (1/13/18). Both FRs led to Falcons' scores and leads



FARIARS

LaRoy Reynolds signed with the Eagles in the 2018 offseason after spending the previous two seasons with Atlanta (2016-17). Reynolds, who entered the NFL as an undrafted rookie with the Jaguars in 2013, has totaled 54 tackles (37 solo) and 34 special teams tackles in 68 career games (7 starts).

#### SPECIAL TEAMS TACKLES

**JAGUARS PLAYERS IN 2014** 

LaRoy Reynolds	10	
Will Ta'ufo'ou	7	
Jordan Todman	7	

### SPECIAL TEAMS FUMBLE RECOVERIES

. . . . . . . . . . . . . . . .

NFL PLAYERS SINCE 2013\*

LaRoy Reynolds	4	
Justin Bethel	4	
* Includes postseason		

Reynolds is tied for the most special teams fumble recoveries (4) in the NFL since 2013.

#### 2016 - ATLANTA FALCONS (16/3, 3/0)

- Played in all 16 regular-season games and each of the Falcons' 3 playoff contests, including Super Bowl LI vs. NE (2/5/17)
- Made 3 starts and registered career highs in tackles (23) and defensive snaps (138)

#### 2014 - JACKSONVILLE JAGUARS (16/3)

 Appeared in all 16 games and made the first starts of his pro career (3). Registered 13 tackles on defense and led the Jaguars with a career-high 10 special teams tackles

# LB LAROY REYNOLDS 50

							CAREE	R ST/	TIST	ICS								
				•	TACKLE	5			I	PASS D	EFENS	E		F	UMBLE	S	DEF S	SNAPS
Year	Team	GP/S	Total	Solo	Asst	TFL	Sacks	Int	Yds	Lg	TD	PD	QPH	FF	FR	Yds	No	Pct
2013	Jacksonville	12/0	9	7	2	0	0.0	0	0		0	1	0	0	0	0	57	6%
2014	Jacksonville	16/3	13	9	4	1	0.0	0	0		0	0	1	0	0	0	116	10%
2015	Jacksonville	2/0	0	0	0	0	0.0	0	0		0	0	0	0	0	0	0	0%
	Chicago	13/1	7	7	0	1	0.0	0	0		0	0	0	0	0	0	78	8%
	Totals	15/1	7	7	0	1	0.0	0	0		0	0	0	0	0	0		
2016	Atlanta	16/3	23	13	10	0	0.0	0	0		0	0	1	0	0	0	138	12%
2017	Atlanta	9/0	2	1	1	0	0.0	0	0		0	0	0	0	0	0	14	1%
2018	Philadelphia	5/0	0	0	0	0	0.0	0	0		0	0	0	0	0	0	2	1%
Total	5	73/7	54	37	17	2	0.0	0	0		0	1	2	0	0	0		
							P	LAYO	FFS								·	
2016	Atlanta	3/0	0	0	0	0	0.0	0	0		0	0	0	0	0	0	5	2%
2017	Atlanta	2/0	0	0	0	0	0.0	0	0		0	0	0	0	0	0	2	1%
Total	5	5/0	0	0	0	0	0.0	0	0		0	0	0	0	0	0		
						A	DITIO	NAL <u>s</u>	TATIS	TICS								
Speci	al Teams Tackl	<b>es:</b> 36 -	2018 (2)	; 2017 (	5); 2016	(7); 201	5 (6); 201	4 (10);	2013 (6	) Post	season	Specia	l Team	s Tackl	<b>es:</b> 3 -	2017 (3	)	
Speci	al Teams FRs:	2 - 9/26/	16 at NC	); 10/19/	/14 vs. C	le. <b>Pos</b>	tseason	Specia	al Team	s FRs:	2 - 1/13	3/18 at	Phi.; 1/6	5/18 at	LAR			

CAREER HIGHS						
Tackles	6	2x, last: 9/7/14 at Phi.				
Sacks						
PDs	1	12/29/13 at Ind.				
FFs						
FRs						

	2018 GAME-BY-GAME STATISTICS (PHI)											
Date	Opp		GP/S	Tot	Solo	Sk	Int	PD	FF	FR	Snaps	Pct
Sep 6	Atl	W	1/0	0	0	0.0	0	0	0	0	1	1%
Sep 16	at TB	L	1/0	0	0	0.0	0	0	0	0	0	0%
Sep 23	Ind	W	1/0	0	0	0.0	0	0	0	0	0	0%
Sep 30	at Ten	L	1/0	0	0	0.0	0	0	0	0	0	0%
Oct 7	Min	L	1/0	0	0	0.0	0	0	0	0	1	2%
Oct 11	at NYG											
Oct 21	Car											
Oct 28	at Jax											
Nov 11	Dal											
Nov 18	at NO											
Nov 25	NYG											
Dec 3	Was											
Dec 9	at Dal											
Dec 16	at LAR											
Dec 23	Hou											
Dec 30	at Was											
Totals			5/0	0	0	0.0	0	0	0	0	2	1%

## **COLLEGE HIGHLIGHTS**

- Played in 45 games over four season at the University of Virginia and earned All-ACC honorable mention as a senior in 2012. Was named a team captain that season and finished second on the team in tackles (90) and TFL (9.5). Also finished second on the team in tackles (81) as a junior in 2011
- As a sophomore in 2010, made the transition from safety to linebacker. Despite switching positions, led the team with 66 tackles

### TRANSACTIONS

2013	Signed by JAX as undrafted free agent
11/12/13	Suspended by NFL for 4 games
12/6/13	Suspension lifted
9/26/15	Waived by Jaguars
9/29/15	Signed by CHI
3/16/16	Signed by ATL
3/9/17	Re-signed by ATL
5/15/18	Signed by PHI



# OL ISAAC SEUMALO 73

# **6-4 | 303** 📾 <u>3rd Year</u> DOB: Oct. 29, 1993 (Age 24)

Corvallis, Oregon

Corvallis High School



 $\sum$ 

**Oregon State** D3-16 (79th overall) by Philadelphia

#### BIRDSEED

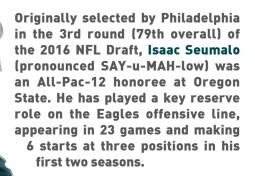
Seumalo is the son of Karen and Joe Seumalo and has three brothers (Andrew, Levi and Noah) and one sister (Jessi).

Seumalo prepped at Corvallis (OR) High School, where he was named 5A First-Team All-State as an offensive and defensive lineman in both his junior and senior seasons. He was also an Under Armour and ESPN All-American.

### **THREE STEP DROP**

- Favorite sports moment: Hawaii's 2008 Sugar Bowl season
- If he could play another sport: Ping pong
- First job: Delivering newspapers in his neighborhood. Woke up at 3 a.m. to start his route
- Favorite meal: Hawaiian food

Favorite TV show: It's Always Sunny in Philadelphia



In his first two seasons, Seumalo has played in 23 games while making 6 starts at three different positions.

## **CAREER HIGHLIGHTS**

- Played in a career-high 14 games in 2017, starting 2 games at LG
- Proved to be a key reserve on the offensive line as a rookie in 2016, seeing action in 9 games and starting 4 contests at three different positions (2 at RG, 1 at LG, 1 at RT)
- Made the first start of his career when he opened at RG vs. GB (11/28/16)

### **COLLEGE HIGHLIGHTS**

- Made 37 career starts at Oregon State, opening contests at every position on the offensive line except for left guard
- Sat out the 2014 season recovering from a foot injury, but returned to the field as a redshirt junior in 2015 and went on to start all 12 games for the Beavers (9 at RG, 3 at LT). Prior to the season, was named to the Outland Trophy and Rotary Lombardi Award watch lists and finished the year with All-Pac-12 Honorable Mention and Pac-12 All-Academic First Team honors
- Started 10 games at center and 2 games at RT as a sophomore in 2013, earning Pac-12 All-Conference Second Team honors, while also being named to the Capital One Academic All-District team and the Pac-12 All-Academic First Team

# OL ISAAC SEUMALO 73

	CAREER STATISTICS									
	STARTS OFF SNAPS									
Year	Team	GP/S	LG	RG	RT	No	Pct			
2016	Philadelphia	9/4	1	2	1	335	30%			
2017	Philadelphia	14/2	2	0	0	284	25%			
2018	Philadelphia	5/1	1	0	0	72	19%			
Total	5	28/7	4	2	1					
		l	PLAYOI	FFS						
2017	Philadelphia	3/0	0	0	0	23	11%			
Total	5	3/0	0	0	0					



#### **FOOTBALL IS FAMILY**

Seumalo's father, Joe, played college football at Hawaii and is currently the defensive line coach at San Jose State. Prior to coaching, Joe played professionally in NFL Europe and the Canadian Football League.

Joe Seumalo and Eagles head coach Doug Pederson were teammates in 1995 with the Rhein Fire.

Seumalo's brother, Andrew, is the defensive line coach at Lafayette (PA) College and played DT for OSU from 2009-2012. Isaac and Andrew teamed up for one season when Isaac was a freshman and Andrew was a senior.

Seumalo's sister, Jessi, played volleyball for the Beavers and is a football recruiting assistant at her alma mater.

## **COLLEGE HIGHLIGHTS** (Continued)

 In 2012, became the first freshman starting center for Oregon State since **Roger Levasa** in 1978. Was just one of two true freshmen in the country to start their team's season opener at center. Earned All-Pac-12 honorable mention and was named Freshman All-America by *Phil Steele* and *CBSSports.com*

#### TRANSACTIONS

2016

Drafted by PHI in 3rd round (79th overall) Signed 4-year contract

# **RB WENDELL SMALLWOOD 28**

# **5-10 | 208** @ <u>3rd Year</u> DOB: Jan. 20, 1994 (Age 24)

Elkton, Maryland Eastern Christian Academy



West Virginia D5a-16 (153rd overall) by Philadelphia

#### **MOST RUSHING YARDS**

WEST VIRGINI	A SINGLE-SEASON HISTORY
1,744	Steve Slaton (2006)
1,710	Avon Cobourne (2002)
1 590	Amos Zaragua (1997)

1,589	Amos Zereoue (1997)
1,519	W. Smallwood (2015)

### **THREE STEP DROP**

First job: Counselor at the YMCA

- Favorite quote: "Do you not know that in a race all the runners run, but only one gets the prize? Run in such a way as to get the prize." - Corinthians 9:24
- If he could play another sport, what position: Shooting guard, Philadelphia 76ers
- Player he models his game after: Marshall Faulk

Three favorite throwback jerseys: Brian Westbrook, Philadelphia Eagles; Michael Vick, Atlanta Falcons; Michael Jordan, North Carolina



FAGLES

A native of Wilmington, DE, Wendell Smallwood was selected by the Eagles in the 5th round (153rd overall) of the 2016 NFL Draft. Smallwood was an All-Big 12 honoree at West Virginia, where he rushed for the 4th-most yards (1,519) in single-season school history as a junior in 2015.

#### KICKOFF RETURN AVG. NFL PLAYERS (2016-17)

Alvin Kamara	31.5	
Marqise Lee	30.3	
Cordarrelle Patterson	30.2	
Bobby Rainey	28.5	
Jordan Todman	28.1	
Tyreek Hill	27.4	
Wendell Smallwood	27.2	

(min. 10 kickoff returns)

## **CAREER HIGHLIGHTS**

#### 2018 - PHILADELPHIA EAGLES (5/1)

- Recorded the 1st receiving TD and 2-point conversion (run) of his career to bring the Eagles within a TD, 20-14, in the 4th quarter vs. Min. (10/7/18)
- Capped off a 17-play, 11:18 drive with a 4-yard rushing TD to put the team ahead, 20-16, late in the 4th quarter vs. Ind. (9/23/18). Finished the day with 56 rushing yards on 10 carries (5.6 avg.) and 35 receiving yards on 3 receptions (11.7 avg.)

#### 2017 - PHILADELPHIA EAGLES (8/3, 0/0)

- Posted a career-high-tying 4 receptions for a career-high 45 yards and recorded his 2nd career rushing TD at LAC (10/1/17)
- Rushed 12 times for a team-high 71 rushing yards (5.9 avg.) vs. NYG (9/24/17), marking the 2ndhighest single-game total of his career (79 yards on 9/25/16 vs. Pit.)

# **RB WENDELL SMALLWOOD 28**

							(	CAREE	R ST	ATIST	ICS									
	Image: style																			
Year	Team	GP/S	Att	Yds	Avg	Lg	TD	Rec	Yds	Avg	Lg	TD	TYS	No	Pct	Ret	Yds	Avg	Lg	TD
2016																				
2017	Philadelphia	8/3	47	174	3.7	26	1	13	103	7.9	24	0	277	172	15%	4	93	23.3	28	0
2018	Philadelphia	5/1	25	150	6.0	15	1	10	96	9.6	34	1	246	119	32%	2	33	16.5	17	0
Totals	6	26/7	149	636	4.3	26	3	29	254	8.8	34	1	890			15	387	25.8	86t	1
								P	LAYO	FFS										
2017	Philadelphia	0/0	0	0			0	0	0			0	0	0	0%	0	0			0
Totals	als 0/0 0 0 0 0 0 0 0 0 0																			
		l					ADI	DITIO	NAL S	STATI	STICS	S			J					

Fumbles/Lost: 1/1 - 2016 (1/1) Special Teams Tackles: 3 - 2018 (1); 2016 (2)

#### **CAREER HIGHLIGHTS** (Continued)

#### 2016 - PHILADELPHIA EAGLES (13/3)

- Registered his first-career kickoff return TD (86 yards) at Was. (10/16/16), becoming the first Eagles rookie RB to do so since **Derrick Witherspoon** on 12/17/95 vs. Arizona (86 yards)
- Smallwood and Josh Huff (98-yard TD vs. Min. on 10/23/16) became the first duo in Eagles history and NFL's fifth since 1970 to produce kickoff return TDs in consecutive weeks
- Rushed for a career-high 79 yards on 17 carries (4.6 avg.) and recorded the first TD of his NFL career vs. Pit. (9/25/16). His 79 rushing yards were the most by an Eagles rookie since Bryce Brown on 12/2/12 at Dal. (169 yards)

#### **COLLEGE HIGHLIGHTS**

- Appeared in 38 games (22 starts) and finished his three-year college career with 425 carries for 2,462 yards (5.8 avg.) and 12 TDs. Ended his West Virginia career ranked 9th all-time on the school's rushing list
- Compiled 68 career receptions for 618 yards (9.1 avg.), finishing 5th all-time among RBs in school history in both receptions and receiving yards

 In 2015, led the Big 12 in rushing yards with the 4th-highest single-season total in school history (1,519). Was named second-team All-Big 12 by the Associated Press

#### TRANSACTIONS

2016

12/12/16

Drafted by PHI in 5th round (153rd overall) *Signed 4-year contract* Placed on Injured Reserve (knee)

	CAREER	HIGHS
Rush Attempts	17	9/25/16 vs. Pit.
Rushing Yards	79	9/25/16 vs. Pit.
Rushing Long	26	11/5/17 vs. Den.
Rushing TDs	1	3x, last: 9/23/18 vs. Ind.
Receptions	4	2x, last: 10/1/17 at LAC
Receiving Yards	45	10/1/17 at LAC
Receiving Long	34	9/23/18 vs. Ind.
Receiving TDs	1	10/7/18 vs. Min.
Scrimmage Yards	91	9/23/18 vs. Ind.
Offensive TDs	1	4x, last: 10/7/18 vs. Min.
Kick Returns	2	5x, last: 9/23/18 vs. Ind.
Kick Return Yards	86	10/16/16 at Was.
Kick Return Long	86t	10/16/16 at Was.

#### **ALWAYS AN EAGLE**

Smallwood grew up a fan of the Philadelphia Eagles in nearby Wilmington, DE. One of his favorite games he attended was the Eagles-Packers playoff game on January 11, 2004, when he witnessed the Eagles' 4th-and-26 conversion that led to a comeback win in overtime.

Smallwood's favorite all-time Eagle was Duce Staley, who now serves as his position coach. "I was star-struck at the combine after meeting him. I even asked for a picture with him."



#### BIRDSEED

Smallwood, who majored in criminology with a minor in communications at West Virginia, is the son of Nichelle Barber and Wendell Smallwood. Smallwood owns a pit bull named Prince.

Smallwood began playing football as a fullback and guard for the Claymont (DE) Falcons as a 7-year-old. He played his first three high school seasons at Red Lion Christian Academy in Bear, DE, before finishing high school at Eastern Christian Academy in Elkton, MD.

@weetwiththe\_wam

# **RB WENDELL SMALLWOOD 28**

					2	D18 G	AME	-BY-(	GAME	E STA	TISTI	CS (P	HIL/	<b>\DELP</b>	HIA)						
					R	USHIN	G			RE		IG			SN	APS		KICK	RETU	RNS	
Date	Орр		GP/S	Att	Yds	Avg	Lg	TD	Rec	Yds	Avg	Lg	TD	TYS	No	Pct	Ret	Yds	Avg	Lg	TD
Sep 6	Atl	W	1/0	0	0			0	0	0			0	0	1	1%	0	0			0
Sep 16	at TB	L	1/0	7	28	4.0	8	0	1	2	2.0	2	0	30	24	30%	0	0			0
Sep 23	Ind	W	1/1	10	56	5.6	11	1	3	35	11.7	34	0	91	29	35%	2	33	16.5	17	0
Sep 30	at Ten	L	1/0	5	39	7.8	15	0	3	15	5.0	11	0	54	36	46%	0	0			0
Oct 7	Min	L	1/0	3	27	9.0	13	0	3	44	14.7	23	1	71	29	49%	0	0			0
Oct 11	at NYG																				
Oct 21	Car																				
Oct 28	at Jax																				
Nov 11	Dal																				
Nov 18	at NO																				
Nov 25	NYG																				
Dec 3	Was																				
Dec 9	at Dal																				
Dec 16	at LAR																				
Dec 23	Hou																				
Dec 30	at Was																				
Totals	1		5/1	25	150	6.0	15	1	10	96	9.6	34	1	246	119	32%	2	33	16.5	17	0



5

# 5-6 190 @ 14th Year DOB: June 20, 1983 (Age 35)

Olathe. Kansas

**Olathe North High School** 



D4-05 (130th overall) by San Diego Acquired: T-NO-14

### **THREE STEP DROP**

If he could play another sport, what position/team: Point guard, Chicago Bulls

Talent he'd most like to have: Ability to play drums

If he could be any superhero: Batman

Actor that would play him in a movie: **Omar Epps** 

Left starstruck: Meeting Michael Jordan at NBA All-Star Weekend in Houston

Favorite hobby: Golfing

Favorite meal: Grandma's fried chicken

Favorite TV show: The Wire

First job: Working on the assembly line at Culligan Water

Three favorite throwback jerseys: LaDainian Tomlinson, San Diego Chargers; Steve Atwater, Denver Broncos; Marshall Faulk, St. Louis Rams

the Saints in 2014. The three-time Pro Bowler is the only player in NFL history to record 30+ receiving TDs (30), 20+ AP rushing TDs (22), 1+ kickoff return TD (2) and 1+ punt return TD (7). Sproles 2015 also leads all active players and ranks 6th all-time with 19,216 career allpurpose yards. **MOST CAREER ALL-PURPOSE YARDS** NFL HISTORY JERRY RICE 23.546 EMMITT SMITH 21.564 MARSHALL FAULK 19.190

STEVE SMITH SR.

19.180

BRIAN MITCHELL

23.330

TIM

BROWN

19.682

One of the most versatile weapons in the NFL, Darren Sproles was originally acquired by the Eagles in a trade with

. . . . . . . . . . . . . . . . . .

PAYTON 21.803

DARREN

**SPROLES** 

19.216

**Sproles is the** only player in NFL history with ...

**30+ receiving TDs** 20+ rushing TDs 1+ kickoff return TD **1+ punt return TD** 

										C	ARE	ER S	STATI	ISTIC	S											
				RI	JSHIN	G			RE	CEIVII	NG			OFF S	NAPS		P	UNT RE	TURN	IS			кіскої	FF RE	URN:	5
Year	Team	GP/S	Att	Yds	Avg	Lg	TD	Rec	Yds	Avg	Lg	TD	TYS	No	Pct	Ret	FC	Yds	Avg	Lg	TD	Ret	Yds	Avg	Lg	TC
2005	SD	15/0	8	50	6.3	21	0	3	10	3.3	6	0	60	N/A	N/A	18	5	108	6.0	23	0	63	1528	24.3	58	0
2006	SD	0/0								Ρ	LACE	D ON	INJURE	ED RES	ERVE (	ANKLI	E) ON	8/31/08	ò							
2007	SD	15/0	37	164	4.4	34	2	10	31	3.1	14	0	195	N/A	N/A	24	2	229	9.5	45t	1	37	1008	27.2	89t	1
2008	SD	16/0	61	330	5.4	37	1	29	342	11.8	66t	5	672	N/A	N/A	22	12	249	11.3	43	0	53	1376	26.0	103t	1
2009	SD	16/2	93	343	3.7	21	3	45	497	11.0	81t	4	840	N/A	N/A	26	12	183	7.0	77t	1	54	1300	24.1	66	0
2010	SD	16/3	50	267	5.3	34	0	59	520	8.8	57t	2	787	N/A	N/A	24	11	166	6.9	16	0	51	1257	24.6	45	0
2011	NO	16/4	87	603	6.9	36	2	86	710	8.3	39	7	1313	N/A	N/A	29	19	294	10.1	72t	1	40	1089	27.2	92	0
2012	NO	13/6	48	244	5.1	47	1	75	667	8.9	44	7	911	444	40%	23	14	183	8.0	37	0	18	483	26.8	48	0
2013	NO	15/4	53	220	4.2	38	2	71	604	8.5	48	2	824	357	32%	29	21	194	6.7	28	0	12	225	21.3	32	0
2014	Phi	15/0	57	329	5.8	49t	6	40	387	9.7	57	0	716	337	29%	39	16	506	13.0	82t	2	1	15	15.0	15	0
2015	Phi	16/4	83	317	3.8	27	3	55	388	7.1	35t	1	705	394	34%	38	18	446	11.7	89t	2	1	20	20.0	20	0
2016	Phi	15/5	94	438	4.7	25t	2	52	427	8.2	73t	2	865	511	45%	17	13	224	13.2	66	0	1	19	19.0	19	0
2017	Phi	3/0	15	61	4.1	12	0	7	73	10.4	16	0	134	88	8%	1	5	10	10.0	10	0	0	0			0
2018	Phi	1/1	5	10	2.0	5	0	4	22	5.5	9	0	32	29	8%	3	1	29	9.7	12	0	0	0			0
Totals		172/29	691	3376	4.9	49t	22	536	4678	8.7	81t	30	8054			293	149	2821	9.6	89t	7	331	8350	25.2	103t	2
												PLA	YOFF	S												
2006	SD	0/0								Р	LACE	D ON	INJURE	ED RES	ERVE (	ANKLI	E) ON	8/31/06	6							
2007	SD	3/0	4	35	8.8	26	0	3	61	20.3	56t	1	96	N/A	N/A	5	2	28	5.6	13	0	10	223	22.3	30	0
2008	SD	2/1	33	120	3.6	22t	2	10	136	13.6	62t	1	256	N/A	N/A	5	0	76	15.2	28	0	9	270	30.0	63	0
2009	SD	1/0	3	33	11.0	22	0	3	30	10.0	19	0	63	N/A	N/A	2	1	3	1.5	3	0	2	44	22.0	27	0
2011	NO	2/2	13	54	4.2	17t	2	19	152	8.0	44t	1	206	N/A	N/A	5	2	33	6.6	13	0	4	92	23.0	28	0
2013	NO	2/0	7	31	4.4	13	0	9	63	7.0	14	0	94	62	42%	3	2	31	10.3	14	0	6	141	23.5	39	0
2017	Phi	0/0								F	PLACE	DON	INJUR	ED RES	SERVE	(KNEE	) ON 9	25/17								
Totals		10/3	60	273	4.6	26	4	44	442	10.0	62t	3	715	-	-	20	7	171	8.6	28	0	31	770	24.8	63	0
			_	_	_	_				ADI	DITI	DNA	L ST/	TIST	ICS		_	_	_	_						
Fumbl	es/Lost	21/12 -	2017	(1/1): 1	2016 [	1/0]: 2	015 (2	2/0]: 21	014 (2/	1); 201	3 (2/2	); 201	0 (3/31:	2009 (	3/1): 20	08 (3/	2); 20	07 (1/0	; 2005	5 (3/2)						



		CAREER	R HIGHS		
Rush Attempts	25	12/16/07 vs. Det.	Scrimmage Yards	178	9/15/14 at Ind.
Rushing Yards	122	12/16/07 vs. Det.	Kickoff Returns	8	10/26/08 at NO
Rushing Long	49t	9/7/14 vs. Jax.	Kickoff Return Yards	201	10/26/08 at NO
Rushing TDs	2	4x, last: 1/7/12 vs. Det. (WC)	Kickoff Return Long	103t	9/14/08 at Den.
Receptions	15	1/14/12 at SF (Div.)	Punt Returns	7	11/15/15 vs. Mia.
<b>Receiving Yards</b>	152	9/15/14 at Ind.	Punt Return Yards	115	12/6/15 at NE
Receiving Long	81t	9/20/09 vs. Bal.	Punt Return Long	89t	9/27/15 at NYJ
Receiving TDs	2	12/4/08 vs. Oak.	All-Purpose Yards	278	9/20/09 vs. Bal.

							201	8 G	AME	-BY-	GAN	IE S	TAT	ISTI	CS (	PHI	.ADE	LPH	IIA)								
					RU	SHIN	G			REC	CEIVIN	IG			SN	APS		Pl	JNT RE	TURN	S		ľ	ICKOF	FRET	URN	5
Date	Opp		GP/S	Att	Yds	Avg	Lg	TD	Rec	Yds	Avg	Lg	TD	TYS	No	Pct	Ret	FC	Yds	Avg	Lg	TD	Ret	Yds	Avg	Lg	TD
Sep 6	Atl	W	1/1	5	10	2.0	5	0	4	22	5.5	9	0	32	29	40%	3	1	29	9.7	12	0	0	0			0
Sep 16	at TB	L	0/0		INACTIVE (HAMSTRING)																						
Sep 23	Ind	W	0/0																								
Sep 30	at Ten	L	0/0											INACT	IVE (H	AMST	RING)										
Oct 7	Min	L	0/0											INACT	IVE (H	AMST	RING)										
Oct 11	at NYG																										
Oct 21	Car																										
Oct 28	at Jax																										
Nov 11	Dal																										
Nov 18	at NO																										
Nov 25	NYG																										
Dec 3	Was																										
Dec 9	at Dal																										
Dec 16	at LAR																										
Dec 23	Hou																										
Dec 30	at Was																										
Totals			1/1	5	10	2.0	5	0	4	22	5.5	9	0	32	29	8%	3	1	29	9.7	12	0	0	0			0



#### **MOTHER KNOWS BEST**

Sproles credits his late mother, Annette, for helping him become the person he is today. Annette bravely fought cancer for five years after being diagnosed in 2000. Even though Sproles was recruited by several schools to play football, he chose to attend Kansas State to be close to his mother.

"I wanted to be near her for my family. I wanted it to be easy for her to see my games if she wanted to go. She was a true fighter. I miss her every day."

When Annette passed away in 2004, Sproles honored a promise to his mother to return to school his senior year to complete his degree in criminal justice. "My mom is my hero. She kept me focused on the right things."

#### **SPROLES EMPOWERED YOUTH**

The **Sproles Empowered Youth Foundation** is a non-profit organization founded in 2011 that is designed to benefit underserved youth and empower teen boys and girls with life skills that will encourage them to become successful and responsible adults. For more information on Sproles Empowered Youth, please visit **SprolesEmpoweredYouth.org**.

#### **HIGH SCHOOL STANDOUT**

Sproles was a two-time all-state, all-metro and all-league selection at Olathe High School, where he finished his career with 79 TDs and 5,230 rushing yards. As a senior, he was named Kansas Player of the Year by *USA Today* and earned a spot in the Kansas Hall of Fame after helping lead the school to its fourth state championship in five years.



#### BIRDSEED

Sproles is the son of Larry and Annette Sproles. He also has a younger brother, Terrance. Sproles and his wife, Michel, have two daughters: Devyn and Rhyan. Sproles' father, Larry, played at MidAmerica Nazarene University. "My dad had the same build as me, same type of player. He was shifty, quick and did a lot of things just like me."





							201	7 G	AME	-BY-	GAN	IE S	TAT	ISTI	CS (	PHI	LADE	ELPH	IA)								
					RU	SHIN	G			REC	EIVIN	IG			SN	APS		Pl	JNT RE	TURN	s		ŀ	ICKOF	FRET	URN	5
Date	Opp		GP/S	Att	Yds	Avg	Lg	TD	Rec	Yds	Avg	Lg	TD	TYS	No	Pct	Ret	FC	Yds	Avg	Lg	TD	Ret	Yds	Avg	Lg	TD
Sep 10	at Was	W	1/0	2	2	1.0	2	0	5	43	8.6	15	0	45	33	49%	0	2	0			0	0	0			0
Sep 17	at KC	L	1/0	10	48	4.8	12	0	2	30	15.0	16	0	78	50	69%	1	2	10	10.0	10	0	0	0			0
Sep 24	NYG	W	1/0	3	11	3.7	11	0	0	0			0	11	5	7%	0	1	0			0	0	0			0
									PLAC	ED ON	I INJU	RED	RESE	RVE (KI	NEE) (	DN 9/2	25/17										
Totals			3/0	15	61	4.1	12	0	7	73	10.4	16	0	134	88	8%	1	5	10	10.0	10	0	0	0			0

							201	6 G	AME	-BY-	GAN	IE S	TAT	ISTI	CS (	PHI	.ADE	LPH	IA)								
					RU	ISHIN	3			REC	EIVIN	G			SN	APS		Pl	JNT RE	TURN	s		ŀ	CICKOF	F RET	URN	5
Date	Орр		GP/S	Att	Yds	Avg	Lg	TD	Rec	Yds	Avg	Lg	TD	TYS	No	Pct	Ret	FC	Yds	Avg	Lg	TD	Ret	Yds	Avg	Lg	TD
Sep 11	Cle	W	1/1	5	12	2.4	6	0	2	24	12.0	15	0	36	38	49%	4	1	59	14.8	40	0	1	19	19.0	19	0
Sep 19	at Chi	W	1/1	12	40	3.3	14	0	2	8	4.0	6	0	48	41	57%	0	3	0			0	0	0			0
Sep 25	Pit	W	1/0	2	-1	-0.5	0	0	6	128	21.3	73t	1	127	24	48%	2	0	16	8.0	14	0	0	0			0
Oct 9	at Det	L	1/0	5	45	9.0	15	0	4	23	5.8	11	0	68	34	56%	1	0	6	6.0	6	0	0	0			0
Oct 16	at Was	L	1/0	4	20	5.0	11	0	1	4	4.0	4	0	24	23	44%	3	0	31	10.3	14	0	0	0			0
Oct 23	Min	W	1/0	3	26	8.7	17	0	2	23	11.5	19	0	49	26	45%	0	1	0			0	0	0			0
Oct 30	at Dal	L	1/0	15	86	5.7	19	0	5	17	3.4	12	0	103	63	81%	2	1	9	4.5	9	0	0	0			0
Nov 6	at NYG	L	1/1	13	57	4.4	17	0	3	14	4.7	6	0	71	60	80%	2	1	76	38.0	66	0	0	0			0
Nov 13	Atl	W	1/0	2	19	9.5	11	0	8	57	7.1	12	0	76	31	39%	0	3	0			0	0	0			0
Nov 20	at Sea	L	1/1	2	15	7.5	8	0	1	6	6.0	6	0	21	10	13%	1	1	15	15.0	15	0	0	0			0
Nov 28	GB	L	1/0	3	6	2.0	3	0	5	48	9.6	17	0	54	31	53%	0	0	0			0	0	0			0
Dec 4	at Cin	L	1/0	7	14	2.0	5	1	6	35	5.8	8	0	49	44	55%	1	0	7	7.0	7	0	0	0			0
Dec 11	Was	L	1/0	5	27	5.4	8	0	2	13	6.5	9	1	40	30	38%	1	0	5	5.0	5	0	0	0			0
Dec 18	Dec 18 at Bal L 0/0 INACTIVE (CONCUSSION)																										
Dec 22	NYG	W	1/0	7	40	5.7	25t	1	2	23	11.5	17	0	63	27	48%	0	1	0			0	0	0			0
Jan 1	Dal	W	1/1	9	32	3.6	11	0	3	4	1.3	11	0	36	29	38%	0	1	0			0	0	0			0
Totals	-		15/5	94	438	4.7	25t	2	52	427	8.2	73t	2	865	511	45%	17	13	224	13.2	66	0	1	19	19.0	19	0



#### **CAREER HIGHLIGHTS**

- Is the only player in NFL history with 30+ receiving TDs (30), 20+ rushing TDs (22), 1+ kickoff return TD (2) and 1+ punt return TD (7). Overall, is one of just eight players to post 30+ receiving TDs and 20+ rushing TDs
- Leads all active NFL players and ranks 6th all-time with 19,216 career all-purpose yards, behind Jerry Rice (23,546, 1985-2004), Brian Mitchell (23,330, 1990-2003), Walter Payton (21,803, 1975-87), Emmitt Smith (21,564, 1990-2004) and Tim Brown (19,682, 1988-2004)
- Is one of just two players in NFL history to record 500+ receptions (532), 500+ rush attempts (686) and 500+ kickoff and punt returns (621), joining Eric Metcalf (1989-2002)
- His 9 career return TDs (7 punt returns, 2 kickoff returns) are tied for the 6th-most in NFL history, behind Devin Hester (19, 2006-present), Brian Mitchell (13, 1990-2003), Dante Hall (12, 2000-08), Eric Metcalf (12, 1989-2002) and Josh Cribbs (11, 2005-14)

							201	5 G	AME	-BY-	GAN	IE S	TAT	ISTI	CS (	PHI	.ADE	LPH	IA)								
					RU	SHIN	3			REC	EIVIN	G			SN	APS		PL	JNT RE	TURN	s		ŀ	(ICKOF	FRET	URN	s
Date	Орр		GP/S	Att	Yds	Avg	Lg	TD	Rec	Yds	Avg	Lg	TD	TYS	No	Pct	Ret	FC	Yds	Avg	Lg	TD	Ret	Yds	Avg	Lg	TD
Sep 14	at Atl	L	1/0	5	50	10.0	27	0	7	76	10.9	24	0	126	25	34%	3	0	25	8.3	15	0	0	0			0
Sep 20	Dal	L	1/0	1	-4	-4.0	-4	0	4	23	5.8	11	0	19	16	26%	2	2	20	10.0	15	0	0	0			0
Sep 27	at NYJ	W	1/1	11	17	1.5	12	1	4	19	4.8	9	0	36	33	45%	3	2	89	29.7	89t	1	0	0			0
Oct 4	at Was	L	1/1	4	17	4.3	11	0	0	0			0	17	22	39%	1	2	45	45.0	45	0	0	0			0
Oct 11	NO	W	1/0	5	27	5.4	14	0	1	10	10.0	10	0	37	25	30%	0	1	0			0	0	0			0
Oct 19	NYG	W	1/1	2	4	2.0	4	0	1	3	3.0	3	0	7	24	31%	4	1	25	6.3	13	0	0	0			0
Oct 25	at Car	L	1/0	3	9	3.0	6	0	5	31	6.2	9	0	40	28	34%	1	2	2	2.0	2	0	0	0			0
Nov 8	at Dal	W	1/0	5	23	4.6	8	0	2	3	1.5	7	0	26	22	30%	0	3	0			0	0	0			0
Nov 15	Mia	L	1/0	3	0	0.0	2	0	5	34	6.8	10	0	34	17	18%	7	0	57	8.1	16	0	1	20	20.0	20	0
Nov 22	ТВ	L	1/0	6	21	3.5	7	0	3	38	12.7	35t	1	59	29	41%	2	0	6	3.0	7	0	0	0			0
Nov 26	at Det	L	1/0	2	4	2.0	5	0	4	21	5.3	16	0	25	19	32%	2	2	3	1.5	5	0	0	0			0
Dec 6	at NE	W	1/1	15	66	4.4	13	0	4	34	8.5	16	0	100	35	57%	5	0	115	23.0	83t	1	0	0			0
Dec 13	Buf	W	1/0	7	41	5.9	15	1	2	4	2.0	3	0	44	27	35%	4	1	47	11.8	28	0	0	0			0
Dec 20	Ari	L	1/0	6	9	1.5	3	0	3	16	5.3	6	0	25	30	47%	2	1	12	6.0	6	0	0	0			0
Dec 26	Was	L	1/0	5	9	1.8	8	0	7	56	8.0	14	0	65	31	38%	2	1	0	0.0	0	0	0	0			0
Jan 3	at NYG	W	1/0	3	24	8.0	13	1	3	20	6.7	14	0	44	11	17%	0	0	0			0	0	0			0
Totals			16/4	83	317	3.8	27	3	55	388	7.1	35t	1	705	394	34%	38	18	446	11.7	89t	2	1	20	20.0	20	0



	MULTI-TOUCHDOW	/N GAN	IES (14	l)	
Date	Opponent	Rush	Rec	Ret	Total
12/25/09	at Ten. (W, 42-17) (WC)	2	1	0	3
9/27/15	at NYJ (W, 24-17)	1	0	1	2
11/10/14	vs. Car. (W, 45-21)	1	0	1	2
11/10/13	vs. Dal. (W, 49-17)	1	1	0	2
9/30/13	vs. Mia. (W, 38-17)	1	1	0	2
12/9/12	at NYG (L, 27-52)	1	1	0	2
1/7/12	vs. Det. (WC) (W, 45-28)	2	0	0	2
10/23/11	vs. Ind. (W, 62-7)	1	1	0	2
1/3/09	vs. Ind. (WC) (W, 23-17)	2	0	0	2
12/28/08	vs. Den. (W, 52-21)	1	1	0	2
12/4/08	vs. 0ak. (W, 34-7)	0	2	0	2
9/14/08	at Den. (L, 38-39)	0	1	1	2
12/16/07	vs. Det. (W, 51-14)	2	0	0	2
11/11/07	vs. Ind. (W, 23-21)	0	0	2	2

### **CAREER HIGHLIGHTS (Continued)**

- Is tied for the 7th-most punt return TDs (7) in NFL history, behind Devin Hester (14, 2006-16), Eric Metcalf (10, 1989-2002), Brian Mitchell (9, 1993-2003), Jack Christiansen (8, 1951-58), Desmond Howard (8, 1992-2002) and Rick Upchurch (8, 1975-83)
- Is tied with **DeSean Jackson** (2008-13) for the most punt return TDs (4) in Eagles history
- Ranks 7th in NFL history with 11,171 combined kickoff and punt return yards, trailing only Brian Mitchell (19,013, 1990-2003), Allen Rossum (15,003, 1998-2009), Josh Cribbs (13,488, 2005-14), Mel Gray (13,003, 1986-97), Glyn Milburn (12,772, 1993-2001) and Dante Hall (12,397, 2000-08)
- Is one of just four players in NFL history to record a rushing TD and punt return TD in the same game multiple times, joining Gale Sayers (12/3/67 and 12/12/65), Curly Oden (1926) and Ockie Anderson (1921)

#### 2017 - PHILADELPHIA EAGLES (3/0, 0/0)

 Totaled 15 carries for 61 yards (4.1 avg.), 7 receptions for 73 yards (10.4 avg.) and 1 punt return for 10 yards in 3 games. Sustained a season-ending knee injury vs. NYG (9/24/17)

#### 2016 - PHILADELPHIA EAGLES (15/5)

 Led the Eagles in all-purpose yards (1,108) and scrimmage yards (865) and was selected to the **Pro Bowl** for the third consecutive season. Paced all team RBs in receptions (52), receiving yards (427), receiving TDs (2) and rushing average (4.7) (min. 50 attempts)

# QB NATE SUDFELD 7

201

AGLES

Wilson

# **6-6 | 227** 📾 <u>3rd Year</u> DOB: Oct. 7, 1993 (Age 25)

Modesto, California

 $\int$ 

Modesto Christian High School



Indiana D6-16 (187th overall) by Washington Acquired: FA-17

### **THREE STEP DROP**

Nickname: Suddy

Hobbies: Golf and surfing

Desired talents: Ability to sing, play the piano and be incredible at golf

Surprisingly good at: Pop-a-shot basketball

Favorite athletes growing up: Terrell Davis, John Elway, Barry Bonds and Michael Jordan

Favorite music: Musicals (Hamilton, The Greatest Showman and Les Miserables)

Favorite movie: Miracle

Favorite TV show: The Office

Favorite quote: "You miss 100 percent of the shots you don't take." - Wayne Gretzky and/or Michael Scott Nate Sudfeld was signed to the Eagles active roster in Week 9 of 2017 after spending the first 8 weeks of the season on Philadelphia's practice squad. Originally a 6th-round draft choice (187th overall) by the Redskins in 2016, Sudfeld finished his collegiate career as Indiana's all-time leader in passing yards (7,879) and passing TDs (61).

## **MOST PASSING YARDS**

**ALL-TIME INDIANA HISTORY** 

Nate Sudfeld (2012-15)	7,879
A. Randle El (1998-2001)	7,469
Ben Chappell (2007-10)	7,251

## **MOST PASSING TD**s

**ALL-TIME INDIANA HISTORY** 

Nate Sudfeld (2012-15)	61
Kellen Lewis (2006-08)	48
Ben Chappell (2007-10)	45

### **CAREER HIGHLIGHTS**

#### 2017 - PHILADELPHIA EAGLES (1/0, 1/0)

- Appeared in his first career playoff game in the NFC Championship vs. Min. (1/21/18), kneeling 3 times to close the 38-7 victory
- Made his NFL debut in relief of Nick Foles in the regular-season finale vs. Dal. (12/31/17). Completed 19-of-23 (82.6%) attempts for 134 yards and a 90.9 passer rating
- His 82.6% completion percentage was the 2nd-highest by an NFL player in their first career game since 1970, trailing only Marcus Mariota on 9/13/15 at TB (86.7%) (min. 15 attempts)

#### 2016 - WASHINGTON REDSKINS (0/0)

Spent the entire season on the Redskins
 53-man roster. Rendered inactive in all
 16 regular-season games

# QB NATE SUDFELD 7

							CAR	EER S	STATI	ISTIC	S		•	•	•				
							PASS	ING						R	USHIN	G		OFF SNAPS	
Year	Team	GP/S	Att	Cmp	Pct	Yds	Y/A	TD	Int	Lg	Sk/Yd	Rate	Att	Yds	Avg	Lg	TD	No	Pct
2016	Washington	0/0	0	0		0		0	0		0/0		0	0			0	0	0%
2017	Philadelphia	1/0	23	19	82.6	134	5.8	0	0	16	3/24	90.9	1	22	22.0	22	0	40	4%
2018	Philadelphia	0/0	0	0		0		0	0		0/0		0	0			0	0	0%
Total	5	1/0	23	19	82.6	134	5.8	0	0	16	3/24	90.9	1	22	22.0	22	0		
	·							PLA	YOFF	S									
2017	Philadelphia	1/0	0	0		0		0	0		0/0		3	-4	-1.3	-1	0	3	1%
Total	5	1/0	0	0		0		0	0		0/0		3	-4	-1.3	-1	0		

	CAREER	HIGHS
Pass Attempts	23	12/31/17 vs. Dal.
Completions	19	12/31/17 vs. Dal.
Passing Yards	134	12/31/17 vs. Dal.
Yards/Attempt	5.8	12/31/17 vs. Dal.
Passing Long	16	12/31/17 vs. Dal.
Passing TDs		
Completion %	82.6	12/31/17 vs. Dal.
Passer Rating	90.9	12/31/17 vs. Dal.
Rush Attempts	3	1/21/18 vs. Min. (Conf.)
Rushing Yards	22	12/31/17 vs. Dal.
Rushing Long	22	12/31/17 vs. Dal.
Rushing TDs		



#### **COLLEGE HIGHLIGHTS**

- Played collegiately at Indiana from 2012-15, appearing in 37 games with 26 starts
- Finished as the Hoosiers' all-time leader in passing TDs (61) and passing yards (7,879). Also ranked 2nd in school history in completions (593) and completion percentage (60.3%) and 3rd in total offense (8,011)
- Earned third-team All-Big Ten honors as a senior after leading the Big Ten in passing yards (3,573), TDs (27) and passing efficiency (151.0)
- Led the Hoosiers to the Pinstripe Bowl, which was the program's first bowl berth in seven years

### TRANSACTIONS

2016	Drafted by WAS in 6th round (187th overall)
	Signed 4-year contract
9/2/17	Waived by WAS
9/3/17	Signed by PHI to practice squad
11/1/17	Signed by PHI from practice squad to active roster

#### BIRDSEED

Sudfeld is the son of Michelle and Ralph Sudfeld. His brothers, Matthew and Zach, each played college football. Matthew was a WR at Brown (2007-11) and Zach was a TE at Nevada (2007-12) who played two seasons in the NFL.

Sudfeld attended Modesto (CA) Christian HS, where he earned Trans Valley League Offensive MVP, secondteam all-state and first-team all-district honors.

Sudfeld, who was a liberal studies major at Indiana, has completed mission trips to Uganda with **Assist International**, an aid organization started by his grandfather, Bob Pagett.

@NateSudfeld

@natesudfeld

# QB NATE SUDFELD 7

					20	18 GA	ME-BY	-GAN	NE SI	FATIS	TICS	(PHILA	DELPH	IIA)						
								PAS	SING						R	USHIN	G		SN	APS
Date	Орр		GP/S	Att	Cmp	Pct	Yds	Y/A	TD	Int	Lg	Sk/Yd	Rat	Att	Yds	Avg	Lg	TD	No	Pct
Sep 6	Atl	W	0/0								DI	D NOT PL	ΔY							
Sep 16	at TB	L	0/0								DI	D NOT PL	ΔY							
Sep 23	Ind	W	0/0									INACTIVE								
Sep 30	at Ten	W	0/0									INACTIVE								
Oct 7	Min	L	0/0									INACTIVE								
Oct 11	at NYG																			
Oct 21	Car																			
Oct 28	at Jax																			
Nov 11	Dal																			
Nov 18	at NO																			
Nov 25	NYG																			
Dec 3	Was																			
Dec 9	at Dal																			
Dec 16	at LAR																			
Dec 23	Hou																			
Dec 30	at Was																			
Totals			0/0	0	0		0		0	0		0/0		0	0			0	0	



# DE JOSH SWEAT 75

# **6-5 | 251 @ <u>Rookie</u>** DOB: March 29, 1997 (Age 21)

Chesapeake, Virginia

#### Oscar Smith High School



**Florida State** D4b-18 (130th overall) by Philadelphia

### **FUMBLE RECOVERIES**

- ATLANTIC COAST CONFERENCE (2015)
- 3 Josh Sweat (Florida State)
- 3 Connor Strachan (BC)
- 3 Kwontie Moore (Virginia)
  - Justin Simmons (BC)

### **THREE STEP DROP**

**Bucket list: Learn to snowboard** 

If he could play another sport: Soccer goalie

Players he models his game after: Von Miller and Jadeveon Clowney

Favorite athletes growing up: Jared Allen and Clay Matthews

Favorite movie: Monsters, Inc.

Favorite TV show: The Amazing World of Gumball

Favorite music: R&B

Favorite throwback jersey: 1929 Green Bay Packers jersey

Favorite quote: "Just because you're right doesn't mean you are correct."

Josh Sweat was selected by the Eagles in the 4th round (130th overall) of the 2018 NFL Draft following a three-year career at Florida State, where he finished with 138 tackles, 29 TFL, 14.5 sacks, 3 FRs and 1 FF in 37 career games. As a junior in 2017, Sweat was named to the Bronco Nagurski Award watch list and led the Seminoles with 5.5 sacks.

# SACK LEADERS

FLORIDA STATE UNIVERSITY (2015-17)

. . . . . . . . . . . . . . . . .

D. Walker (2015-16)	26.5
Josh Sweat (2015-17)	14.5
Brian Burns (2016-17)	14.0
Derrick Nnadi (2015-17)	11.5

## **COLLEGE HIGHLIGHTS**

- In 37 career games for the Seminoles, compiled 138 tackles (77 solo), 29 TFL, 14.5 sacks, 1 FF and 3 FRs
- As a junior in 2017, was named to the Bronco Nagurski Award watch list and led Florida State with 5.5 sacks. Also notched a career-high 56 tackles, marking the third-highest total on the team
- In 2016, was part of a Seminoles defense that ranked No. 1 in the nation in sacks per game (3.92) and No. 2 overall in total sacks (51.0). Posted a career-high 7.0 sacks
- Despite suffering a significant knee injury as a high school senior, played all 13 games as a true freshman at Florida State in 2015 and earned Freshman All-America Honorable Mention accolades from *CampusInsiders.com*. Finished his first season with 41 tackles, 2 sacks, an INT and 3 FRs. The 3 FRs tied for the most in the Atlantic Coast Conference (ACC) and ranked 7th in the nation

# TRANSACTIONS

2018

Drafted by PHI in 4th round (130th overall) *Signed 4-year contract* 

# DE JOSH SWEAT 75

							CAREE	R ST <i>i</i>	TIST	CS								
				٦	TACKLES	5			I	PASS D	EFENSI			F	UMBLE	S	DEF S	NAPS
Year	Team	GP/S	Total	Solo	Asst	TFL	Sacks	Int	Yds	Lg	TD	PD	QPH	FF	FR	Yds	No	Pct
2018	Philadelphia	1/0	0	0	0	0	0	0	0		0	0	0	0	0	0	8	3%
Total	5	1/0	0	0	0	0	0.0	0	0		0	0	0	0	0	0		

	CAREER	HIGHS		201	8 (	AME	-BY-	GAN	IE ST	FATI	ISTI	CS	(PH	I)	
Tackles			Date	Opp		GP/S	Tot	Solo	Sk	Int	PD	FF	FR	Snaps	Pct
Sacks			Sep 6	Atl	W				I	NAC	TIVE				
PDs			Sep 16	at TB	L				I	NAC	TIVE				
FFs			Sep 23	Ind	W				DIE	0 N 0	T PL	۹Y			
FRs			Sep 30	at Ten	L				I	NAC	TIVE				
-			Oct 7	Min	L	1/0	0	0	0.0	0	0	0	0	8	13%
State State			Oct 11	at NYG											
			Oct 21	Car											
			Oct 28	at Jax											
			Nov 11	Dal											
	TE		Nov 18	at NO											
31.34			Nov 25	NYG											
			Dec 3	Was											
	AL-A	1.50	Dec 9	at Dal											

#### BIRDSEED

A consensus five-star defensive end prospect out of Oscar Smith High School in Chesapeake, VA, Sweat was named to the 2015 Under Armour All-America Game and was ranked No. 1 in the nation at his position by *Scout.com* and *247Sports*. Additionally, Sweat was named the No. 5 and No. 11 overall prospect in the country by *Scout.com* and ESPN, respectively.

Dec 16 at LAR Dec 23 Hou Dec 30 at Was

1/0

0

0.0 0 0 0 8

0

3%

Totals

Sweat played in two games as a senior in high school before a knee injury derailed his final season. As a junior, Sweat compiled 94 tackles, including 31 TFL, and an astounding 22 sacks.



# DT DESTINY VAEAO 97

# 6-4 299 🕷 3rd Year DOB: Jan. 15, 1994 (Age 24)

#### Pago Pago, **American Samoa**

Tafuna **High School** 



**Washington State UDFA ('16) by Philadelphia** 

In 2016, Vaeao joined Sam Rayburn in 2003(2.0) as the only undrafted rookies in Eagles history to produce multiple sacks in a season.

## **THREE STEP DROP**

If he could play another sport, what team/position: Forward for the Manu Samoa rugby squad

- If he could be any superhero: Superman
- Favorite family tradition: Tonai (a big, traditional family dinner on Sundays in Samoa)
- Favorite movie: Lord of the Rings
- Favorite meal: Taro and palusami
- Favorite hobby: Swimming

Favorite quote: "When you have confidence, you can have a lot of fun. And when you have fun. vou can do amazing things." - Joe Namath

A native of American Samoa, Destiny Vaeao (pronounced VIE-ow) originally joined the Eagles as an undrafted free agent in 2016 and has totaled 36 tackles (19 solo), 2.0 sacks and 1 FF in 27 career games. Vaeao, who had never set foot in the United States until he enrolled at Washington State, finished his college career with 84 tackles, 7.0 sacks, 2 FFs and 2 FRs in 44 contests.

2017

CARTES

骪

# CAREER HIGHLIGHTS

#### 2018 - PHILADELPHIA EAGLES (5/2)

Made his 1st-career start vs. Atl. (9/6/18)

#### 2017 - PHILADELPHIA EAGLES (11/0, 1/0)

- Recorded 17 tackles (8 solo) and 1 PD in 11 regular-season games
- Made his NFL postseason debut in the NFC Championship vs. Min. (1/21/18) and posted 1 tackle

#### 2016 - PHILADELPHIA EAGLES (16/0)

- Played in all 16 games as a rookie and finished with 19 tackles (11 solo). 2.0 sacks and 1 FF
- Sacked Giants QB Eli Manning and notched a career-high 4 tackles at NYG (11/6/16)
- Strip-sacked Bears QB Jay Cutler at Chi. (9/19/16). Marked his first career sack and forced fumble

## **COLLEGE HIGHLIGHTS**

- Named to the All-Pac-12 Second Team after registering 41 tackles, 12 TFL, 4.5 sacks, 1 FF, 1 FR and 1 blocked kick in 13 starts as a senior in 2015
- Started all 10 games he appeared in as a junior in 2014, posting 14 tackles, 3.5 TFL, 2.0 sacks and 1 FR
- Appeared in 11 games (10 starts) as a sophomore in 2013, producing 24 tackles and 3.5 TFL

#### TRANSACTIONS

2016

Signed by PHI as UDFA

# DT DESTINY VAEAO 97

							CAREE	R ST/	ATISTI	CS								
				٦		5			F	PASS D	EFENS	E		F	UMBLE	S	DEF S	NAPS
Year	Team	GP/S	Total	Solo	Asst	TFL	Sacks	Int	Yds	Lg	TD	PD	QPH	FF	FR	Yds	No	Pct
2016	Philadelphia	16/0	19	11	8	1	2.0	0	0		0	0	3	1	0	0	268	26%
2017	Philadelphia	11/0	17	8	9	0	0.0	0	0		0	1	0	0	0	0	230	22%
2018	Philadelphia	5/2	3	1	2	0	0.0	0	0		0	0	2	0	0	0	130	41%
Total	S	32/2	39	20	19	1	2.0	0	0		0	1	5	1	0	0		
							P	LAYO	FFS									
2017	Philadelphia	1/0	1	1	0	0	0.0	0	0		0	0	0	0	0	0	11	5%
Total	5	1/0	1	1	0	0	0.0	0	0		0	0	0	0	0	0		

	CAREER	HIGHS
Tackles	4	11/6/16 at NYG
Sacks	1.0	2x, last: 11/6/16 at NYG
INTs		
PDs	1	11/19/17 at Dal.
FFs	1	9/19/16 at Chi.
FRs		



	201	80	AME	-BY-	GAN	IE ST	<b>FAT</b>	ISTI	CS	(PH		
Date	Орр		GP/S	Tot	Solo	Sk	Int	PD	FF	FR	Snaps	Pct
Sep 6	Atl	W	1/1	1	1	0.0	0	0	0	0	27	39%
Sep 16	at TB	L	1/0	1	0	0.0	0	0	0	0	23	40%
Sep 23	Ind	W	1/0	0	0	0.0	0	0	0	0	13	22%
Sep 30	at Ten	L	1/0	1	0	0.0	0	0	0	0	21	30%
Oct 7	Min	L	1/1			0.0	0		0	0	46	74%
Oct 11	at NYG											
Oct 21	Car											
Oct 28	at Jax											
Nov 11	Dal											
Nov 18	at NO											
Nov 25	NYG											
Dec 3	Was											
Dec 9	at Dal											
Dec 16	at LAR											
Dec 23	Hou											
Dec 30	at Was											
Totals			5/2	3	1	0.0	0	0	0	0	130	41%

#### **BIRDSEED**

Vaeao, who earned a degree in criminal justice from Washington State in May 2015, is the son of Naomi Vaeao and the late Tepatasi Vaeao and has three brothers and one sister. His older sister also attended Washington State.

Vaeao reached the Island Championship game with Tafuna High School (Pago Pago, American Samoa) in each of his last two seasons, winning the title his junior year. As a senior, he produced 500 receiving yards and 8 TDs as a tight end. Vaeao was selected to play in the International Bowl All-Star Game for high school seniors from Samoa and Canada against seniors from other states. He participated in the 2011 Samoa Bowl, 2012 IFAF World Game and 2012 IFAF Samoa vs. Australia Game.

Vaeao also played soccer, rugby and volleyball in high school.



# T HALAPOULIVAATI VAITAI 72

麗

## **6-6 | 320** @ <u>3rd Year</u> DOB: June 16, 1993 (Age 25)

Haltom, Texas 🛱 Haltom





D5b-16 (164th overall) by Philadelphia

### **THREE STEP DROP**

If he could be a superhero: Batman

If he could play another sport: WWE wrestler

Favorite athlete as a kid: Yao Ming

Favorite athlete to watch now: Jason Peters

Favorite meal: Hamburger and french fries

Strangest thing he likes to eat: Octopus

Favorite movies: Action, comedies, thrillers

Favorite TV shows: Fresh Prince of Bel-Air and Friends

Favorite music: Enjoys all types of music, especially country and island reggae

Favorite quote: "I don't have to do this, I get to do this."

A valuable member of Philadelphia's offensive line, Halapoulivaati Vaitai (pronounced hal-lah-poo-lee-VAH-tee VIE-tie) was originally selected in the 5th round (164th overall) of the 2016 NFL Draft. In Week 8 of 2017, Vaitai took over as the Eagles' starting LT following a season-ending injury to Jason Peters and played a crucial role on Philadelphia's Super Bowl LII-winning offensive line.

2017

Vaitai played a career-high 16 regular-season games in 2017, including 10 starts (9 at LT, 1 at RT).

## **CAREER HIGHLIGHTS**

- Appeared in a career-high 16 regularseason games in 2017, including 10 starts (9 at LT, 1 at RT). In Week 8, took over as the starting LT following a seasonending injury to Jason Peters and played a crucial on the Eagles' Super Bowl LIIwinning offensive line. Helped the team rank 3rd in the NFL in offensive points (414, tied) and rushing offense (132.2) and 7th in total offense (365.8)
- Filled in at RT for the Eagles as a rookie in 2016, appeared in 7 games (6 starts)
- Started and played in his first career game at Was. (10/16/16)

### **COLLEGE HIGHLIGHTS**

- Competed in 42 games (31 starts) at both tackle positions for TCU (2012-15), where he was a two-time All-Big 12 second-team selection
- As a senior in 2015, was awarded with second-team All-Big 12 accolades after starting in 11 of 12 contests, anchoring an o-line that contributed to a 1,000-yard receiver and a 1,000-yard rusher in the same season for just the second time in TCU history

## T HALAPOULIVAATI VAITAI 72



### **BAND OF BROTHERS**

Halapoulivaati is the oldest of three Vaitai brothers. Twins Kevin and Will are just 11 months younger than 'Big V' and the three played on the offensive line together at Haltom (TX) HS. After playing TE as a freshman, 'Big V' moved to RT as a sophomore and immediately earned a starting job. That year, he was joined on the o-line by Kevin (LG) and Will (RG). Big V stayed at RT for his final two years at Haltom, while Kevin moved to C and Will moved to LG.

### **POLYNESIAN ROOTS**

Vaitai learned to play the guitar at a young age when his cousin taught him three chords. He plays by ear and does not read music. "Polynesians are very musically talented and they always play by ear. I also know how to play the ukulele, but prefer the guitar because it's bigger." Growing up, Vaitai and his family ate a lot of traditional Polynesian foods. "Roasted pig is a staple and spinach is a main ingredient in every dish."



### **APPLIED LEARNING**

Vaitai majored in criminal justice at TCU with a minor in social work. After his playing career is over, he wants to work for the Department of Homeland Security. In Fall 2015, Vaitai interned with Youth Advocate Programs, Inc., an agency that provides direct service to vulnerable and high-need youth and families. As a part of his internship, Big V was paired with a sixth grader who suffered from severe ADHD. "My job was to mentor him and take him out after school. It was a very eye-opening experience. The hardest part of the job is having to shut down your feelings and emotions. You get exposed to serious and dire living conditions, but our only job is to be a big brother to the kids. We can't try to fix everything."

### BIRDSEED

Vaitai is named after his father's cousin. His parents, Talikavili and Shirley Vaitai, are originally from Tonga and moved to the United States in the 1980s. Vaitai and his wife, Caitlin, have one son, Vaati. The family has two dogs: a terrier named Abby and a chihuahua named Coffee.



	CAREER STATISTICS														
	STARTS OFF SNAPS														
Year	Team	GP/S	LT	RT	No	Pct									
2016	Philadelphia	7/6	0	6	423	37%									
2017	Philadelphia	16/10	9	1	829	73%									
2018	Philadelphia	5/0	0	0	81	22%									
Total	5	28/16	9	7											
		P	LAYOFFS	;											
2017	Philadelphia	3/3	3	0	207	100%									
Total	5	3/3	3	0											

## **COLLEGE HIGHLIGHTS (Continued)**

Earned All-Big 12 second-team honors in 2014 after starting at right tackle for all 13 games. Was part of an offense that ranked second in the nation in scoring (46.5 ppg) and tied for fifth in total offense (533.0 ypg), in addition to setting singleseason school records for points (604), passing yards (4,240), total yards (6,929), first downs (331) and plays (1,038)

### **TRANSACTIONS**

2016

Drafted by PHI in 5th round (164th overall) Signed 4-year contract

# G CHANCE WARMACK 67

## **6-2 | 323** @ <u>6th Year</u> DOB: Sept. 14, 1991 (Age 28)

Atlanta, Georgia

Westlake High School

 $\widehat{}$ 



Alabama D1-13 (10th overall) by Tennessee Acquired: FA-Ten-17

### **THREE STEP DROP**

Hobbies: Making music, watching anime

**Bucket list: Travel the world** 

Desired talent: Play the electric guitar

Surprisingly good at: Eating a lot of food very fast, especially burgers

Best player ever lined up against: Aaron Donald

Favorite athlete growing up: Larry Allen

Moment left star struck: Meeting Jason Peters for the first time

Favorite quote: "Hungry dogs run faster."

Favorite movie: Little Giants

Favorite TV show: Rick and Morty

Favorite music: J Cole

Favorite meal: Pizza with mushrooms and onions

First jersey: Terrell Owens, Philadelphia Eagles Chance Warmack was signed by the Eagles during the 2017 offseason after spending the first four seasons of his career with the Titans. Warmack, who was selected by Tennessee with the 10th-overall pick in 2013, was a part of three national championship teams at Alabama, where he was tutored by Eagles OL coach Jeff Stoutland.

2017

## **CAREER HIGHLIGHTS**

- Saw action in 10 games in his first season with the Eagles, including 3 starts at left guard
- With starts in all 16 games at RG in 2013, became the first Titans rookie OL to start every game since Michael Roos in 2005
- Became the first OL selected by the Titans/Oilers in the 1st round (10th overall) since tackle
   Brad Hopkins (13th overall) in 1993 and the first guard drafted with the club's 1st-round choice since Bruce Matthews (9th overall) in 1983

### **COLLEGE HIGHLIGHTS**

- In a four-year career at Alabama, appeared in 45 games, including starts in his final 40 contests at LG. Credited with 49 TDresulting blocks while clearing lanes for individual ball carriers to record 25 performances of 100+ yards during his time in the starting lineup. Also totaled 316 key blocks/knockdowns for the Crimson Tide
- As a senior in 2012, was a firstteam All-American selection while helping Alabama to a national championship, starting all 14 contests. Added All-SEC first-team accolades and was rated the best interior offensive lineman eligible for the 2013 NFL Draft by The NFL Draft Report

. . . . . . . . . . .

CAREER STATISTICS									
			STARTS	OFF S	NAPS				
Year	Team	GP/S	LG	No	Pct				
2013	Tennessee	16/16	16	1075	100%				
2014	Tennessee	16/16	16	965	99%				
2015	Tennessee	14/14	14	830	80%				
2016	Tennessee	2/2	2	134	13%				
2017	Philadelphia	10/3	3	318	28%				
2018	Philadelphia	0/0	0 0		0%				
Totals	5	58/51	51						
		PLA	YOFFS	·	·				
2017	Philadelphia	2/0	0	5	2%				
Totals	5	2/0	0						



## **COLLEGE HIGHLIGHTS** (Continued)

- Also in 2012, paced a veteran front wall with 37 pancakes, 128 key blocks/knockdowns and 19 TD-resulting blocks. Blocked for ten 100+ yard rushing performances, opening holes for a rushing offense that ranked 16th in the nation (227.5 yards per game), in addition to paving the way for the team's 445.5 yards per game in total offense
- As a junior in 2011, started all 13 games for the second consecutive season and was named honorable mention All-America by *Pro Football Weekly* and second-team All-SEC by the league's coaches. Helped Alabama rank 16th nationally in rushing offense (214.5 yards per game), while blocking for eleven 100+ yard rushers
- As a sophomore in 2010, took over the first-string LG duties, starting all 13 games. Helped the Crimson Tide rank 22nd nationally in total offense (444.1 yards per game). Anchored an offensive line that provided time for the nation's No. 4 quarterback in passing efficiency

### **TRANSACTIONS**

2013	Drafted by TEN in 1st round (10th overall)
	Signed 4-year contract
3/10/17	Signed by PHI to 1-year contract
9/2/17	Signed by PHI to 1-year contract extension

### BIRDSEED

At Alabama, Warmack developed the custom of rolling up his jersey to just under the numbers as a way to stay cooler. Soon, the look became known as "Warmacking," and fans began posting photos on social media of their exposed bellies. Warmack highlighted the best fan photos with what he called "Warmackin' Wednesdays."

Warmack's brother, Dallas, followed in his footsteps and played offensive line at Alabama before moving to Oregon as a graduate transfer in May 2018.

Warmack attended Westlake (GA) High School, where he played with Panthers QB **Cam Newton** during his freshman and sophomore years.



AP

2017

## 

Bismarck, North Dakota

> ☆ Century High School



North Dakota State D1-16 (2nd overall) by Philadelphia

## **HIGHEST PASSER RATING**

NFL QUARTERBACKS IN 2017

104.7	Alex Smith (KC)
103.9	Drew Brees (NO)
102.8	Tom Brady (NE)
101.9	Carson Wentz (Phi.)
100.5	Jared Goff (LAR)

### **THREE STEP DROP**

Hobbies: Hunting, going to lakes, relaxing with friends and spending time with his golden retrievers (Henley & Jersey)

First job: Umpired youth baseball games

Favorite TV show: Friday Night Lights

Favorite movie: The Dark Knight Rises

If he could play another sport, what position: Baseball, either as a closing pitcher or third baseman

Favorite throwback jerseys: Walter Payton, Chicago Bears; Brett Favre, Minnesota Vikings; Roger Maris, New York Yankees Originally selected by the Eagles with the 2nd-overall pick of the 2016 NFL Draft, Carson Wentz played a crucial role in Philadelphia's Super Bowl LIIwinning season, leading the team to an 11-2 record in games that he started and throwing a franchise-record 33 TDs. Wentz earned All-Pro honors from the Associated Press and was named to his first-career Pro Bowl.

## **MOST PASSING TD**s

NFL QUARTERBACKS IN 2017

Russell Wilson (Sea.)	34	
Carson Wentz (Phi.)*	33	
Tom Brady (NE)	32	
Matthew Stafford (Det.)	29	
Several players tied	28	

\* Missed last 3 games of regular season due to injury EAGLES SINGLE-SEASON HISTORY

Carson Wentz (2017)	33
Sonny Jurgensen (1961)	32
Donovan McNabb (2004)	31
R. Cunningham (1990)	30
Norm Snead (1967)	29

## **CAREER HIGHLIGHTS**

- Named second-team All-Pro by the Associated Press and earned his first career Pro Bowl nod as the NFC starting QB following the 2017 season. Also finished 3rd in MVP voting, behind Tom Brady and Todd Gurley II
- Led the Super Bowl LII-winning Eagles to an 11-2 record in games that he started in 2017 (sustained season-ending knee injury in Week 14 at L.A. Rams)
- Established an Eagles singleseason record with a career-high 33 passing TDs in 2017, breaking the previous mark of 32 set by Sonny Jurgensen in 1961
- Set a franchise and NFL rookie record with a career-high 379 completions in 2016

### **CARSON WENTZ A01 FOUNDATION**

Last summer, Wentz launched the **Carson Wentz A01 Foundation**, which is a nonprofit whose mission is to "uplift individuals and communities around the world by demonstrating God's love for His people."

In June 2018, Wentz hosted the inaugural **A01 Foundation Softball Game** at Citizens Bank Park, which featured a home run derby and game played by his teammates. The event sold 25,000 tickets and raised more than \$800,000. Also that evening, Wentz announced the launch of **Thy Kingdom Crumb**, a food truck service that will freely distribute quality food to people in need throughout the Philadelphia area.

The A01 Foundation has partnered with **Mission of Hope** to build a youth multi-sports complex and education center in Haiti, which is now in its second phase of construction. In May 2018, Wentz raised \$260,000 during a two-week fundraising campaign for the complex and personally matched that total, resulting in a \$520,000 pledge through his foundation.

Wentz also established **Camp Conquerers**, which is a youth camp created to provide outdoor opportunities to individuals with physical challenges and life-threatening illnesses.







### **THE DUTCH DESTROYER**

In May 2017, Wentz befriended a boy named Lukas Kusters, who earned the nickname "**Dutch Destroyer**" for his fearless spirit on the football field. Lukas, who was diagnosed with a tumor in his abdomen when he was 8 years old, had received an inspirational video message from Wentz and his only wish was to thank his favorite player for the gesture.

The Eagles invited Lukas' family to the NovaCare Complex and what was supposed to be a short visit turned into hours. As part of his thank you, Lukas gave Wentz a wristband that says, "Dutch Destroyer," and Wentz has worn it every day since.

Less than two weeks after his visit, Lukas passed away at 10 years old and was buried in Wentz's jersey. Wentz wears his "Dutch Destroyer" wristband every game because Lukas' dream was to play for the Eagles, and with Wentz he can be on an NFL field every Sunday.

Wentz, who regularly keeps in touch with Lukas' family, helped share Lukas' story with ESPN's Tom Rinaldi, and weeks after the interview aired, the family raised nearly \$200,000 through wristband purchases that went towards charities that aid families fighting childhood cancer.

"It's so much deeper than football is what it comes down to. It's so much more than just a game."

### **MISSION OF HOPE**

During the offseason, Wentz travels to Port-au-Prince, Haiti, with **Mission of Hope**, a Christian organization that seeks transformative change for the people of Haiti. During each mission trip, Wentz embraces the culture while sharing his faith, playing with kids and helping paint homes in the community.

"It was very eye-opening to see how much need there really is, and how they're lacking so many things materialistically. But emotionally and mentally, it was one of the most joyful communities. I think the biggest thing I learned about myself was life isn't all about stuff. Going there and seeing it gave me an entirely different perspective just because they don't have much at all."





							CAR	EER S	STAT	ISTIC	S								
							PASS	ING						R	USHIN	G		OFF S	<b>NAPS</b>
Year	Team	GP/S	Att	Cmp	Pct	Yds	Y/A	TD	Int	Lg	Sk/Yd	Rate	Att	Yds	Avg	Lg	TD	No	Pct
2016	Philadelphia	16/16	607	379	62.4	3782	6.2	16	14	73t	33/213	79.3	46	150	3.3	17	2	1127	99%
2017	Philadelphia	13/13	440	265	60.2	3296	7.5	33	7	72t	28/162	101.9	64	299	4.7	24	0	879	78%
2018	Philadelphia	3/3	122	82	67.2	914	7.5	5	1	56t	12/89	99.6	10	44	4.4	11	0	219	59%
Total	S	32/32	1169	726	62.1	7992	6.8	54	22	73t	73/464	89.9	120	493	4.1	24	2		
								PLA	YOFF	S									
2017	Philadelphia	0/0					PLA	CED C	DN INJ	URED	RESERVE	(KNEE)	ON 12	2/12/1	7				
Total	5	0/0	0	0		0		0	0		0/0		0	0			0		
	ADDITIONAL STATISTICS																		
<b>F</b> unda	mbles / est. 24/0 2019 (2/2) 2017 (0/2) 2014 (1/2) Decentions 1 for 7 yords on 12//14 of Cin (exuption ness timed by Will Clarks)																		

Fumbles/Lost: 26/9 - 2018 (3/3); 2017 (9/3); 2016 (14/3) Receptions: 1 for 7 yards on 12/4/16 at Cin. (caught own pass tipped by Will Clarke)



	CAREER	HIGHS
Pass Attempts	60	12/4/16 at Cin.
Completions	36	12/4/16 at Cin.
Passing Yards	364	11/6/16 at NYG
Yards/Attempt	10.7	10/23/17 vs. Was.
Passing Long	73t	9/25/16 vs. Pit.
Passing TDs	4	4x, last: 12/10/17 at LAR
Completion %	75.8	10/9/16 at Det.
Passer Rating	128.3	10/8/17 vs. Ari.
Rush Attempts	8	10/23/17 vs. Was.
Rushing Yards	63	10/23/17 vs. Was.
Rushing Long	24	9/17/17 at KC
Rushing TDs	1	2x, last: 12/18/16 at Bal.

MONTHLY AWARDS (2)									
Award	Month	Year							
NFC Offensive Player of the Month	October	2017							
NFC Offensive Rookie of the Month	September	2016							

WEEKLY AWARDS (2)									
Award	Week	Year							
NFC Offensive Player of the Week	Week 7	2017							
NFC Offensive Player of the Week	Week 3	2016							

## **CAREER HIGHLIGHTS** (Continued)

 Has thrown a TD in 18 straight games, which is tied with Randall Cunningham (9/13/87-10/10/88) for the longest streak ever by an Eagles QB

#### 2018 - PHILADELPHIA EAGLES (3/3)

- Recorded his second consecutive game with 300+ passing yards (311), 2 TDs and 0 INTs vs. Min. (10/7/18), becoming the first Eagles QB to accomplish that feat since Randall Cunningham from 9/494-9/12/94. Also posted season highs in completion percentage (68.6%, 24-of-35), yards per attempt (8.9) and passer rating (115.3)
- Completed 33-of-50 (66.0%) attempts for 348 yards, 2 TDs, 0 INTs and a 99.4 passer rating at Ten. (9/30/18). Became the first Eagles QB to register 30+ completions with 2+ TDs and 0 INTs since **Nick Foles** on 12/9/12 at Tampa Bay (32 completions, 2 TDs, 0 INTs)
- Orchestrated his third-career game-winning drive with a fourth-quarter comeback in his season debut vs. Ind. (9/23/18). The 17-play, 75-yard scoring drive was the Eagles' longest possession by time (11:18) in the last 20 seasons

#### 2017 - PHILADELPHIA EAGLES (13/13, 0/0)

- Named second-team All-Pro by the Associated Press and earned his first career Pro Bowl nod as the NFC starting QB. Also finished 3rd in MVP voting, behind Tom Brady and Todd Gurley II
- Led the Super Bowl LII-winning Eagles to an 11-2 record in games that he started (sustained season-ending knee injury in Week 14 at L.A. Rams)
- Established an Eagles single-season record with a careerhigh 33 passing TDs, breaking the previous mark of 32 set by Sonny Jurgensen in 1961
- Ranked 2nd in the NFL with 33 passing TDs, trailing only Russell Wilson (34). Led the NFL in TDs per game (2.54) and passing TD percentage (7.5%) (min. 400 attempts)

					20	18 GAI	ME-BY	/-GAN	NE SI	TATIS	STICS	(PHILA	DELPH	IA)						
					PASSING								RUSHING					SNAPS		
Date	Орр		GP/S	Att	Cmp	Pct	Yds	Y/A	TD	Int	Lg	Sk/Yd	Rat	Att	Yds	Avg	Lg	TD	No	Pct
Sep 6	Atl	W	0/0								INA	CTIVE (KN	IEE)							
Sep 16	at TB	L	0/0								INA	CTIVE (KN	IEE)							
Sep 23	Ind	W	1/1	37	25	67.6	255	6.9	1	1	34	5/28	84.9	3	10	3.3	6	0	82	100%
Sep 30	at Ten	L	1/1	50	33	66.0	348	7.0	2	0	56t	4/33	99.4	2	8	4.0	6	0	78	100%
Oct 7	Min	L	1/1	35	24	68.6	311	8.9	2	0	48	3/28	115.3	5	26	5.2	11	0	59	100%
Oct 11	at NYG																			
Oct 21	Car																			
Oct 28	at Jax																			
Nov 11	Dal																			
Nov 18	at NO																			
Nov 25	NYG																			
Dec 3	Was																			
Dec 9	at Dal																			
Dec 16	at LAR																			
Dec 23	Hou																			
Dec 30	at Was																			
Totals		1	3/3	122	82	67.2	914	7.5	5	1	56t	12/89	99.6	10	44	4.4	11	0	219	59%



3+ PASSING TD GAMES (6)										
Date	Opponent	TDs								
12/10/17	at Los Angeles Rams (W, 43-35)	4								
11/5/17	vs. Denver Broncos (W, 51-23)	4								
10/23/17	vs. Washington Redskins (W, 34-24)	4								
10/8/17	vs. Arizona Cardinals (W, 34-7)	4								
11/26/17	vs. Chicago Bears (W, 31-3)	3								
10/12/17	at Carolina Panthers (W, 28-23)	3								

300+ YARD GAMES (10)							
Date	Opponent	Yards					
11/6/16	at New York Giants (L, 23-28)	364					
9/30/18	at Tennessee Titans (L, 23-26) (OT)	348					
12/3/17	at Seattle Seahawks (L, 10-24)	348					
9/17/17	at Kansas City Chiefs (L, 20-27)	333					
12/11/16	vs. Washington Redskins (L, 22-27)	314					
10/7/18	vs. Minnesota Vikings (L, 21-23)	311					
12/4/16	at Cincinnati Bengals (L, 14-32)	308					
9/10/17	at Washington Redskins (W, 30-17)	307					
10/8/17	vs. Arizona Cardinals (W, 34-7)	304					
9/25/16	vs. Pittsburgh Steelers (W, 34-3)	301					

## **CAREER HIGHLIGHTS (Continued)**

- Became just the third QB in NFL history to throw 33+ TDs and no more than 7 INTs through 13 games, joining Tom Brady in 2015 (33-6) and 2007 (45-5) and Aaron Rodgers in 2014 (35-3) and 2011 (39-6)
- Only three NFL QBs have recorded 33+ passing TDs and a 100+ passer rating in their first or second season: Wentz in 2017 (33-101.9), Kurt Warner in 1999 (41-109.2) and Dan Marino in 1984 (48-108.9)
- Ranked 4th in the NFL with a career-high 101.9 passer rating, behind Alex Smith (104.7), Drew Brees (103.9) and Tom Brady (102.8)
- Registered the best red zone passer rating (116.0) in the NFL. Became the first NFL QB with 20+ TDs (23), 0 INTs and 0 sacks in the red zone since **Drew Brees** (23) in 2007
- Led the NFL in third-down passing TDs (14), third-down passer rating (123.7), third-down yards per attempt (9.50) and third-down passing first down percentage (49.2%)
- Posted a career-high-tying 4 TDs in the 43-35, divisionclinching win at LAR (12/10/17). Connected with Alshon Jeffery on a 2-yard TD on fourth down to give the Eagles a 31-28 lead in the third quarter. The score set the singleseason franchise record for passing TDs (33)
- Between Weeks 8-13 (10/29/17-12/3/17), recorded 135 consecutive pass attempts without an INT, which marked the longest streak of his career

					20	17 GA	ME-BY	/-GAN	IE ST	TATIS	TICS	(PHILA	DELPH	IIA)						
								PAS	SING						R	USHIN	G		SN	APS
Date	Орр		GP/S	Att	Cmp	Pct	Yds	Y/A	TD	Int	Lg	Sk/Yd	Rat	Att	Yds	Avg	Lg	TD	No	Pct
Sep 10	at Was	W	1/1	39	26	66.7	307	7.9	2	1	58t	2/9	96.8	4	6	1.5	4	0	68	100%
Sep 17	at KC	L	1/1	46	25	54.3	333	7.2	2	1	53	6/34	83.0	4	55	13.8	24	0	72	100%
Sep 24	NYG	W	1/1	31	21	67.7	176	5.7	1	0	19	3/15	92.9	6	22	3.7	11	0	76	100%
Oct 1	at LAC	W	1/1	31	17	54.8	242	7.8	1	0	38	1/2	91.1	6	14	2.3	12	0	79	100%
Oct 8	Ari	W	1/1	30	21	70.0	304	10.1	4	1	72t	1/7	128.3	6	11	1.8	7	0	67	100%
Oct 12	at Car	W	1/1	30	16	53.3	222	7.4	3	0	37	3/13	110.7	6	25	4.2	21	0	62	100%
Oct 23	Was	W	1/1	25	17	68.0	268	10.7	4	1	64t	3/24	126.3	8	63	7.9	21	0	65	100%
Oct 29	SF	W	1/1	32	18	56.3	211	6.6	2	1	53t	3/19	84.2	2	7	3.5	6	0	61	87%
Nov 5	Den	W	1/1	27	15	55.6	199	7.4	4	0	32t	1/4	118.7	2	8	4.0	7	0	55	80%
Nov 19	at Dal	W	1/1	27	14	51.9	168	6.2	2	0	28	0/0	95.9	6	13	2.2	6	0	64	100%
Nov 26	Chi	W	1/1	36	23	63.9	227	6.3	3	0	22	1/4	109.4	5	29	5.8	16	0	67	86%
Dec 3	at Sea	L	1/1	45	29	64.4	348	7.7	1	1	51	3/21	86.2	6	30	5.0	12	0	75	100%
Dec 10	at LAR	W	1/1	41	23	56.1	291	7.1	4	1	46	1/10	100.8	3	16	5.3	6	0	68	75%
						PLA	CED ON	INJUF	RED RI	ESERV	E (KN	EE) ON 12	/12/17							
Totals			13/13	440	265	60.2	3296	7.5	33	7	72t	28/162	101.9	64	299	4.7	24	0	879	78%



100+ RATING GAMES (10)							
Date	Opponent	Rating					
10/8/17	vs. Arizona Cardinals (W, 34-7)	128.3					
10/23/17	vs. Washington Redskins (W, 34-24)	126.3					
9/25/16	vs. Pittsburgh Steelers (W, 34-3)	125.9					
11/5/17	vs. Denver Broncos (W, 51-23)	118.7					
10/7/18	vs. Minnesota Vikings (L, 21-23)	115.3					
10/12/17	at Carolina Panthers (W, 28-23)	110.7					
11/26/17	vs. Chicago Bears (W, 31-3)	109.4					
10/9/16	at Detroit Lions (L, 23-24)	102.8					
9/11/16	vs. Cleveland Browns (W, 29-10)	101.0					
12/10/17	at Los Angeles Rams (W, 43-35)	100.8					

GAME-WINNING DRIVES (3)							
Date Opponent Score Fina							
9/23/18	vs. Indianapolis Colts	13-16	20-16				
9/24/17	vs. New York Giants	13-15	24-15				
11/13/16	vs. Atlanta Falcons	24-24	27-24				

## **CAREER HIGHLIGHTS** (Continued)

- Registered a career-high-tying 4 TDs and posted a 118.7 passer rating in the 51-23 win vs. Den. (11/5/17). Became the first Eagles QB to throw 4+ TDs with 0 INTs in a single game since Nick Foles (7-0) on 11/3/13 at Oakland
- Selected as NFC Offensive Player of the Month for the first time in his career after throwing for 1,247 yards, 14 TDs and 3 INTs, while recording a 110.4 QB rating and leading the Eagles to a 5-0 record in October. Became the first Eagle to win the award since LeSean McCoy in December 2013
- Named NFC Offensive Player of the Week after throwing a career-high-tying 4 TDs, registering a 126.3 passer rating and rushing for a career-high 63 yards in the 34-24 Monday Night Football victory vs. Was. (10/23/17)
- Posted career highs with 4 passing TDs and a 128.3 passer rating in the 34-7 win vs. Ari. (10/8/17)

#### 2016 - PHILADELPHIA EAGLES (16/16)

- Set a franchise and NFL rookie record with a career-high 379 completions
- Produced the 4th-most passing yards (3,782) in Eagles single-season history, behind Donovan McNabb in 2008 (3,916) and 2004 (3,875) and Randall Cunningham in 1988 (3,808). His 3,782 yards rank 4th in NFL rookie history, trailing only Andrew Luck in 2012 (4,374), Cam Newton in 2011 (4,051) and Jameis Winston in 2015 (4,042)
- Became the first Eagles QB to start all 16 regular-season games since **Donovan McNabb** in 2008

## G/C STEFEN WISNIEWSKI 61

## **6-3 | 305** @ <u>8th Year</u> DOB: March 22, 1989 (Age 29)

Pittsburgh, Pennsylvania

Central Catholic High School



**Penn State** D2-11 (48th overall) by Oakland Acquired: FA-Jax-16

### **THREE STEP DROP**

Biggest influence: His father, Leo, who also played at Penn State and was selected by the Baltimore Colts in the 1982 NFL Draft

First jersey: His uncle, Steve, who was an eight-time Pro Bowler and two-time All-Pro selection at guard with the L.A. Rams and Oakland Raiders (1989-2001)

Best player he has faced: Dontari Poe

Best part of playing offensive line: "It's the strongest community and it's a genuine unit. There's a real camaraderie on the offensive line."

Most challenging aspect of playing o-line: "It's an unnatural position. When you pass block, you're moving backward trying to stop someone coming at you at full force. It takes a lot of training."

Position he'd like to play: Defensive end Originally a 2nd-round draft choice of the Oakland Raiders in 2011, Stefen Wisniewski (pronounced STEF-in wiz-NEW-skee) signed with the Eagles as a free agent during the 2016 offseason and re-signed with the club in 2017 on a 3-year deal. The versatile Penn State lineman earned the starting left guard job during the 2017 season to help solidify Philadelphia's Super Bowl LII-winning offensive line.

2017

## **CAREER HIGHLIGHTS**

 Has played in 107 regular-season games with 94 starts during his seven-year career. Versatility has allowed him to start 32 games at LG and 62 games at C

- Earned the starting left guard job during the 2017 season to help solidify the Eagles' Super Bowl LII-winning offensive line. Helped the team rank 3rd in the NFL in offensive points (414, tied) and rushing offense (132.2), and 7th in total offense (365.8)
- Proved to be a key reserve on the Eagles offensive line in his first season with the club in 2016. Played in all 16 games and made 6 starts at LG. Made his first start of the season at LG at NYG (11/6/16), marking the first time he started a game at the guard position since his rookie year in 2011
- In 2015, started all 16 games at center for the Jacksonville Jaguars and helped protect second-year QB Blake Bortles, who set career highs in completions (355), passing yards (4,428) and TD passes (35)
- Despite suffering a torn labrum in 2014, battled through the injury to start all 16 games at center for the Raiders and allowed just 1.5 sacks on the season. Protected Raiders QB **Derek Carr** as the rookie posted the 2nd-most completions (348) and the 5th-most passing touchdowns (21) by a rookie in NFL history

詭

## G/C STEFEN WISNIEWSKI 61

CAREER STATISTICS									
			STA	RTS	OFF SNAPS				
Year	Team	GP/S	LG	С	No	Pct			
2011	Oakland	16/16	15	1	N/A	N/A			
2012	Oakland	15/15	0	15	1008	93%			
2013	Oakland	14/14	0	14	904	87%			
2014	Oakland	16/16	0	16	1013	98%			
2015	Jacksonville	16/16	0	16	1058	100%			
2016	Philadelphia	16/6	6	0	607	54%			
2017	Philadelphia	14/11	11	0	696	62%			
2018	Philadelphia	4/4	4	0	311	84%			
Total	5	111/98	36	62					
	PLAYOFFS								
2017	Philadelphia	3/3	3	0	202	98%			
Total	5	3/3	3	0					



## **CAREER HIGHLIGHTS** (Continued)

- After playing left guard as a rookie, made the transition to center during the 2012 offseason and started 15 games at the position for the Raiders after missing the season opener with a calf injury
- Started all 16 games at left guard for Oakland as a rookie and was named to the *Pro Football Weekly* All-Rookie Team.
   Was a part of an offensive line that surrendered a singleseason franchise-low 25 sacks, marking the third-lowest total in the league

### **COLLEGE HIGHLIGHTS**

- Earned four letters for the Penn State Nittany Lions and became the first student-athlete in school history to be named an ESPN Academic All-American three times (2008-2010). Appeared in 46 games with 39 starts
- Started all 13 games at right guard as a senior in 2010 and was named a first-team All-American
- Made the switch from guard to center for the 2009 season and started every game for the Nittany Lions, playing 905 snaps and earning first-team All-Big Ten recognition from the coaches and media. Also earned third-team All-American honors from Collegefootballnews.com



### **FOOTBALL IS FAMILY**

Stefen's father, Leo Wisniewski (pictured left), was selected by the Baltimore Colts with the 1st pick in the 2nd round of the 1982 NFL Draft (28th overall) and played NT in the league for three seasons (1982-1984). Leo played in 36 games for the Colts and compiled 14.5 sacks, including a career-high 7 in 1984, the first year the Colts played in Indianapolis. Like Stefen, Leo played collegiately at Penn State where he earned three letters and served as a team captain as a senior in 1981.

The NFL ties do not stop with Stefen's father, as his uncle, Steve Wisniewski (pictured right), was an eight-time Pro Bowler and two-time first-team all-pro as a guard for the Raiders from 1989-1991. Seven years after his older brother Leo was selected with the 1st pick of the 2nd round, Steve also became the 1st pick of the 2nd round (29th overall) when he was selected by the Dallas Cowboys in the 1989 NFL Draft. Cowboys rookie head coach Jimmy Johnson immediately traded Steve to the Raiders in exchange for 2nd-round, 3rd-round and 5th-round selections, one of which (2nd round, 39th overall) he used to select current FOX analyst and former FB Daryl Johnston. Like brother Leo and nephew Stefen, Steve played collegiately at Penn State. Steve is pictured above playing in the 1998 Pro Bowl.



## PHILADELPHIA 18, ATLANTA 12

THURSDAY, SEPTEMBER 6, 2018 - LINCOLN FINANCIAL FIELD



### **POST-GAME NOTES**

#### SEASON-OPENING SUCCESS

- Philadelphia has won each of its last three season openers, tying for the 3rd-longest streak in franchise history, behind 1942-47 (six) and 2011-14 (four). The Eagles have won nine of their last 11 season openers since 2008, including seven of their last eight overall.
- Doug Pederson became just the fourth head coach in Eagles history to win three straight season openers, joining Rich Kotite (three, 1991-93), Dick Vermeil (three, 1979-81) and Greasy Neale (six, 1942-47).

#### HOME, SWEET HOME

- Since 2016, Philadelphia has produced a 16-3 record at Lincoln Financial Field (including playoffs), which marks the best home winning percentage (.842) in the NFL in that span.
- The Eagles have won 12 of their last 13 home games dating back to Week 16 of 2016 (including playoffs), with their only loss coming in the 2017 season finale vs. Dallas (L, 0-6 on 12/31/17).

#### **JAY TRAIN COMES THROUGH**

- Jay Ajayi scored each of the Eagles' TDs, marking his 2nd career game with multiple rushing TDs (also 2 TDs on 10/16/16 vs. Pittsburgh with Miami).
- Ajayi became just the third player in Eagles history to rush for multiple TDs in a season opener, joining Wilbert Montgomery on 9/12/82 vs. Washington (2 TDs) and Tom Woodeshick on 9/17/67 vs. Washington (2 TDs). The last Eagles RB to record multiple offensive TDs in a season opener was DeMarco Murray on 9/14/15 at Atlanta (1 rushing TD, 1 receiving TD).

#### **SPROLES MOVES UP THE RECORD BOOKS**

Darren Sproles now ranks 6th in the NFL history with 19,216 career all-purpose yards, trailing only Jerry Rice (23,546), Brian Mitchell (23,330), Walter Payton (21,803), Emmitt Smith (21,564) and Tim Brown (19,682). With 61 all-purpose yards in the season-opening game, Sproles surpassed Steve Smith Sr. (19,180) and Marshall Faulk (19,190).



TEAM STATISTICS							
	ATLANTA	PHILADELPHIA					
First Downs	16	18					
Net Yards Gained	299	232					
Rushes/Yards	18/74	27/113					
Net Yards Passing	225	119					
Att/Comp/INT	43/21/1	35/20/1					
Sacked/Yards Lost	4/26	2/13					
Punts/Average	6/47.7	6/52.2					
Fumbles/Lost	1/0	2/1					
Penalties/Yards	15/135	11/101					
Time of Possession	27:50	32:10					
<b>3rd-Down Efficiency</b>	4/15	8/16					
Turnover Ratio	+1	-1					

	SCORING RECAP								
Team	Team         Qtr.         Time         Play Description (Extra Point) (Drive Info)         Falcons				Eagles				
Falcons	1	5:01	M.Bryant 21 yd. FG (9-41, 4:07)	3	0				
Eagles	2	6:09	J.Elliott 26 yd. FG (14-52, 8:03)	3	3				
Falcons	2	2:08	M.Bryant 52 yd. FG (8-41, 4:01) 6		3				
Eagles	3	4:37	J.Ajayi 1 yd. run (J.Elliott kick) (11-63, 5:34)	6	10				
Falcons	4	9:48	T.Coleman 9 yd. run (kick failed, hru) (2-27, 0:47)	12	10				
Eagles	4	2:19	J.Ajayi 11 yd. run (J.Ajayi run) (8-54, 2:32)	12	18				

#### EAGLES INDIVIDUAL STATISTICS

RUSHING: J.Ajayi 15-62-2TDs, C.Clement 5-26, N.Agholor 1-16, D.Sproles 5-10, N.Foles 1--1

RECEIVING: N.Agholor 8-33, Z.Ertz 5-48, D.Sproles 4-22, N.Foles 1-15, D.Carter 1-10, D.Goedert 1-4

**PASSING:** N.Foles 19-34-117-0TDs-1, N.Agholor 1-1-15-0TDs-0

**INTERCEPTIONS:** R.Douglas 1-0

SACKS: F.Cox 1.5, J.Hicks 1.5, C.Long 1.0

FIELD GOALS: J.Elliott (26G)

#### FALCONS INDIVIDUAL STATISTICS

RUSHING: D.Freeman 6-36, T.Coleman 9-19-1TD, J.Jones 1-11, M.Ryan 2-8

RECEIVING: J.Jones 10-169, M.Sanu 4-18, A.Hooper 3-24, D.Freeman 3-14, T.Coleman 1-26

PASSING: M.Ryan 21-43-251-0TDs-1

**INTERCEPTIONS:** D.Jones 1-20

SACKS: T.McKinley 1.0, B.Poole 1.0

FIELD GOALS: M.Bryant (21G, 52G)

## PHILADELPHIA 21, TAMPA BAY 27

SUNDAY, SEPTEMBER 16, 2018 - RAYMOND JAMES STADIUM



### **POST-GAME NOTES**

#### **OFFENSIVE NOTES**

- Nick Foles surpassed Norm Van Brocklin (7,497; 1958-60) for the 9th-most passing yards in Eagles history. Foles also eclipsed 10,000 career passing yards. Foles finished the game with 334 passing yards (35-of-48) and 1 TD for a 98.8 QB rating.
- Foles registered his 11th 300-yard passing game as an Eagle (including playoffs) and has now recorded the 4th-most 300yard passing games in franchise history.
- Zach Ertz led all Eagles receivers in receptions (11) and yards (94), recording his franchise-record 6th-career game with 10+ receptions. Ertz's 6 career games with 10+ receptions lead all NFL TEs since he entered the league in 2013.

#### **DEFENSIVE NOTES**

- Fletcher Cox's first-quarter sack of Buccaneers QB Ryan Fitzpatrick moved him into sole possession of 9th place on the Eagles' all-time sacks list. His 36.5 career sacks are the 2ndmost ever by an Eagles interior defensive lineman, trailing only Andy Harmon (39.5; 1991-97).
- Ronald Darby recorded his first INT of the season when he picked off a ball tipped by Rodney McLeod on a deep pass intended for Buccaneers TE 0.J. Howard in the first quarter. It marked Darby's 6th-career INT and 4th overall with the Eagles. Darby has posted 3 INTs in his last 5 regular-season games dating back to 2017.
- In the fourth quarter, Malcolm Jenkins (9th-career FF) punched the ball out of Buccaneers WR Mike Evans' hands and was recovered by Jordan Hicks (6th-career FR).

#### **SPECIAL TEAMS NOTES**

 First-year punter Cameron Johnston recorded a 56.0 yard gross punting average on five punts, marking the 2nd-highest single-game gross punting average in franchise history. Mat McBriar owns the Eagles' record with a 56.6 gross punting average on 10/14/12 vs. Detroit.



TEAM STATISTICS							
	PHILADELPHIA	TAMPA BAY					
First Downs	24	18					
Net Yards Gained	412	436					
Rushes/Yards	24/91	23/43					
Net Yards Passing	321	393					
Att/Comp/INT	48/35/0	33/27/1					
Sacked/Yards Lost	3/13	2/9					
Punts/Average	5/56.0	6/43.3					
Fumbles/Lost	2/2	1/1					
Penalties/Yards	6/55	4/44					
Time of Possession	35:39	24:21					
<b>3rd-Down Efficiency</b>	5/15	4/10					
Turnover Ratio	Even	Even					

	SCORING RECAP								
Team	Team         Qtr.         Time         Play Description (Extra Point) (Drive Info)		Eagles	Buccaneers					
Buccaneers	1	14:49	D.Jackson 75 yd. pass from R.Fitzpatrick (C.Catanzaro kick) (1-75, 0:11)	0	7				
Eagles	2	4:51	C.Clement 15 yd. run (J.Elliott kick) (13-78, 6:09)	7	7				
Buccaneers	2	4:39	O.Howard 75 yd. pass from R.Fitzpatrick (kick failed, wr) (1-75, 0:12)	7	13				
Buccaneers	2	0:42	C.Godwin 8 yd. pass from R.Fitzpatrick (C.Catanzaro kick) (6-70, 1:44)	7	20				
Buccaneers	3	9:19	M.Evans 4 yd. pass from R.Fitzpatrick (C.Catanzaro kick) (7-54, 3:17)	7	27				
Eagles	3	0:09	J.Ajayi 2 yd. run (J.Elliott kick) (9-84, 3:42)	14	27				
Eagles	4	2:46	N.Agholor 2 yd. pass from N.Foles (J.Elliott kick) (8-78, 3:50)	21	27				

#### EAGLES INDIVIDUAL STATISTICS

RUSHING: C.Clement 6-30-1TD, W.Smallwood 7-28, J.Ajayi 7-23-1TD, N.Foles 3-8, N.Agholor 1-2

**RECEIVING:** Z.Ertz 11-94, N.Agholor 8-88-1TD, C.Clement 5-55, K.Aiken 5-39, J.Perkins 4-57, J.Ajayi 1-4, W.Smallwood 1-2, N.Foles 0--5 **PASSING:** N.Foles 35-48-334-1TD-0

INTERCEPTIONS: R.Darby 1-16

SACKS: N.Bradham 1.0, F.Cox 1.0

FIELD GOALS: J.Elliott (42RU)

#### **BUCCANEERS INDIVIDUAL STATISTICS**

RUSHING: P.Barber 16-22, J.Rodgers 5-13, S.Wilson 1-9, R.Fitzpatrick 1--1

RECEIVING: M.Evans 10-83-1TD, C.Godwin 5-56-1TD, D.Jackson 4-129-1TD, O.Howard 3-96-1TD, J.Rodgers 3-23, A.Humphries 1-8, P.Barber 1-7

PASSING: R.Fitzpatrick 27-33-402-4TDs-1

INTERCEPTIONS: NONE

SACKS: K.Alexander 1.0, G.McCoy 1.0, J.Pierre-Paul 1.0

FIELD GOALS: NONE

## **PHILADELPHIA 20, INDIANAPOLIS 16**

SUNDAY, SEPTEMBER 23, 2018 - LINCOLN FINANCIAL FIELD



### **POST-GAME NOTES**

#### WINNING WAYS

Including playoffs, Philadelphia is 17-3 (.850) in its last 20 games, as well as 20-4 (.833) in its last 24 overall. The Eagles' 17-3 record since Week 3 of 2017 marks their best 20-game stretch since 12/7/03-12/19/04 (also 17-3). The last time Philadelphia won 20+ games over a 24-game stretch was 11/16/03-12/27/04 (also 20-4).

#### HOME, SWEET HOME

 Since 2016, Philadelphia owns a 17-3 record at Lincoln Financial Field (including playoffs), marking the best home winning percentage (.850) in the NFL in that span.

#### WENTZ RETURNS


- Sunday marked Carson Wentz's 2018 debut and first game back since sustaining a season-ending injury in Week 14 of 2017.
- Wentz orchestrated his third-career game-winning drive with a 17-play, 65-yard touchdown march that lasted 11:18 and gave the Eagles a 20-16 advantage with 3:02 remaining. The fourth-quarter comeback marked the Eagles' longest drive in terms of time (11:18) since at least 1999. The next highest was a 10:26 drive on 9/18/05 vs. San Francisco.

#### TIGHT END PRODUCTION

- Eagles TEs combined for 13 receptions, 156 yards and 1 TD in Sunday's win, with Dallas Goedert and Zach Ertz each tying for the team lead with 73 receiving yards (Joshua Perkins also had 1 reception for 10 yards).
- Sunday marked the first time two Eagles TEs registered 70+ receiving yards in the same game since Ray Poage (5 receptions, 142 yards) and Pete Retzlaff (6 receptions, 118 yards) on 12/5/65 vs. Dallas.

#### **DEFENSE STANDS STRONG**

- Philadelphia's defense limited Indianapolis to just 2-of-12 (16.7%) on third down, marking the Eagles' best opponent third-down percentage since 11/23/14 vs. Tennessee (also 2-of-12, 16.7%) (min. 10 third-down attempts).
- The Eagles took a 10-7 lead into halftime and have not allowed more than 10 points in the first half in 13 consecutive games at Lincoln Financial Field (dating back to Week 17 of 2016). In that span, Philadelphia has held opponents to just 73 first-half points at home, amounting to 5.6 points per half.



TEAM STATISTICS						
	INDIANAPOLIS	PHILADELPHIA				
First Downs	14	26				
Net Yards Gained	209	379				
Rushes/Yards	13/68	35/152				
Net Yards Passing	141	227				
Att/Comp/INT	41/25/0	37/25/1				
Sacked/Yards Lost	2/23	5/28				
Punts/Average	5/44.4	3/42.7				
Fumbles/Lost	0/0	4/1				
Penalties/Yards	11/77	10/110				
Time of Possession	19:48	40:12				
3rd-Down Efficiency	2/12	6/14				
Turnover Ratio	+2	-2				

The Eagles took a 10-7 lead into halftime against the Colts. The Eagles have not allowed more than 10 points in the first half in 13 consecutive games at Lincoln Financial Field (dating back to Week 17 of 2016). In that span, Philadelphia has held opponents to just 73 first-half points at home, amounting to 5.6 points per half.

SCORING RECAP							
Team	Qtr.	Time	Play Description (Extra Point) (Drive Info)	Colts	Eagles		
Eagles	1	7:10	D.Goedert 13 yd. pass from C.Wentz (J.Elliott kick) (12-79, 5:11)	0	7		
Colts	1	0:24	R.Grant 5 yd. pass from A.Luck (A.Vinatieri kick) (6-55, 1:52)	7	7		
Eagles	2	3:05	J.Elliott 33 yd. FG (11-75, 6:40)	7	10		
Colts	3	9:41	A.Vinatieri 35 yd. FG (9-48, 3:35)	10	10		
Colts	3	8:23	A.Vinatieri 31 yd. FG (4-4, 1:07)	13	10		
Eagles	3	2:50	J.Elliott 24 yd. FG (13-75, 5:33)	13	13		
Colts	4	14:20	A.Vinatieri 28 yd. FG (4-3, 0:56)	16	13		
Eagles	4	3:02	W.Smallwood 4 yd. run (J.Elliott kick) (17-75, 11:18)	16	20		

#### **EAGLES INDIVIDUAL STATISTICS**

RUSHING: C.Clement 16-56, W.Smallwood 10-56-1TD, J.Adams 6-30, C.Wentz 3-10

**RECEIVING:** D.Goedert 7-73-1TD, Z.Ertz 5-73, N.Agholor 4-24, W.Smallwood 3-35, C.Clement 3-19, J.Matthews 2-21, J.Per-kins 1-10

PASSING: C.Wentz 25-37-255-1TD-1

INTERCEPTIONS: NONE

SACKS: D.Barnett 1.5, F.Cox 0.5

FIELD GOALS: J.Elliott (55WL, 33G, 24G)

#### COLTS INDIVIDUAL STATISTICS

RUSHING: A.Luck 1-33, J.Wilkins 6-19, N.Hines 5-18, M.Johnson 1--2

**RECEIVING:** T.Hilton 5-50, E.Ebron 5-33, N.Hines 5-25, R.Grant 3-35-1TD, C.Rogers 2-14, J.Wilkins 2-1, E.Swoope 1-7, Z.Pas-cal 1-3, R.Kelly 1--4

PASSING: A.Luck 25-40-164-1TD-0, J.Brissett 0-1-0-0TDs-0

**INTERCEPTIONS:** A.Walker 1-11

SACKS: D.Leonard 2.0, K.Turay 1.5, M.Hunt 1.0, J.Sheard 0.5

FIELD GOALS: A.Vinatieri (35G, 31G, 28G)

## PHILADELPHIA 23, TENNESSEE 26 (0T)

SUNDAY, SEPTEMBER 30, 2018 - NISSAN STADIUM



### **POST-GAME NOTES**

#### **OFFENSIVE NOTES**

- Zach Ertz led the Eagles in receptions (10) and receiving yards (112). Ertz's performance marked his franchise-record 7th career game with 10+ receptions as well as his 7th career game with 100+ receiving yards.
- Alshon Jeffery produced his 14th career 100+ yard game (first as an Eagle) after logging 8 receptions for 105 yards and 1 TD. The last time Jeffery had 100+ yards and 1 TD in a single game was on 12/13/15 vs. Washington with Chicago (107 yards, 1 TD). His 8 receptions were his most in a single game since 11/9/15 at San Diego with Chicago (10 receptions).
- Ertz (112 yards) and Jeffery (105 yards) each recorded 100+ receiving yards in the contest. The last time the Eagles had multiple 100+ yard receivers in the same game was on 12/26/15 vs. Washington (Ertz 122 yards, Jordan Matthews 104 yards).
- Carson Wentz completed 33-of-50 (66.0%) attempts for 348 yards, 2 TDs, 0 INTs and a 99.4 passer rating. Wentz's 33 completions are the 2nd-most he has ever recorded in a single game (36 completions on 12/4/16 at Cincinnati.). His 348 passing yards (9th career game with 300+ passing yards) tied for the 2nd-most of his career (also 12/3/17 at Seattle), behind a 364-yard performance on 11/6/16 at N.Y. Giants.
- Wentz became the first Eagles QB to register 30+ completions with 2+ TDs and 0 INTs since Nick Foles on 12/9/12 at Tampa Bay (32 completions, 2 TDs, 0 INTs).
- Wentz moved into 10th place on the Eagles' all-time passing yardage list (now 7,681), surpassing Norm Van Brocklin (7,497, 1958-60).
- Jordan Matthews' 56-yard receiving TD in the second quarter was the 2nd-longest reception of his career (78-yard TD on 12/20/15 vs. Arizona). Matthews leads all Eagles players with 20 receiving TDs dating back to the 2014 season.



TEAM STATISTICS							
	PHILADELPHIA	TENNESSEE					
First Downs	25	22					
Net Yards Gained	432	397					
Rushes/Yards	22/117	22/70					
Net Yards Passing	315	327					
Att/Comp/INT	50/33/0	43/30/1					
Sacked/Yards Lost	4/33	3/17					
Punts/Average	6/51.3	5/50.8					
Fumbles/Lost	3/1	1/0					
Penalties/Yards	8/77	4/30					
Time of Possession	34:25	35:30					
<b>3rd-Down Efficiency</b>	5/15	5/16					
Turnover Ratio	Even	Even					

	SCORING RECAP											
Team	Qtr.	Time	Play Description (Extra Point) (Drive Info)	Eagles	Titans							
Titans	1	11:22	R.Succop 42 yd. FG (8-51, 3:38)	0	3							
Eagles	2	4:04	J.Matthews 56 yd. pass from C.Wentz (J.Elliott kick) (8-97, 4:52)	7	3							
Eagles	2	0:00	J.Elliott 27 yd. FG (4-8, 0:26)	10	3							
Eagles	3	7:36	A.Jeffery 16 yd. pass from C.Wentz (J.Elliott kick) (12-75, 7:24)	17	3							
Titans	3	2:51	M.Mariota 2 yd. run (R.Succop kick) (8-75, 4:45)	17	10							
Titans	4	9:18	R.Succop 33 yd. FG (9-20, 4:45)	17	13							
Titans	4	5:01	T.Sharpe 11 yd. pass from M.Mariota (R.Succop kick) (5-75, 2:54)	17	20							
Eagles	4	0:16	J.Elliott 30 yd. FG (6-27, 1:25)	20	20							
Eagles	5 (OT)	6:19	J.Elliott 37 yd. FG (9-56, 3:41)	23	20							
Titans	5 (OT)	0:05	C.Davis 10 yd. pass from M.Mariota (16-75, 6:14)	23	26							

RUSHING: J.Ajayi 15-70, W.Smallwood 5-39, C.Wentz 2-8

**RECEIVING:** Z.Ertz 10-112, A.Jeffery 8-105-1TD, N.Agholor 5-22, W.Smallwood 3-15, J.Ajayi 3-11, D.Goedert 2-13, J.Matthews 1-56-1TD, K.Aiken 1-14

PASSING: C.Wentz 33-50-348-2TDs-0

INTERCEPTIONS: A.Maddox 1-23

SACKS: D.Barnett 1.0, M.Bennett 1.0, H.Ngata 1.0

**FIELD GOALS:** J.Elliott (27G, 30G, 37G)

#### TITANS INDIVIDUAL STATISTICS

RUSHING: M.Mariota 10-46-1TD, D.Henry 8-24, D.Lewis 4-0

**RECEIVING:** C.Davis 9-161-1TD, D.Lewis 9-66, T.Taylor 7-77, T.Sharpe 2-27-1TD, D.Henry 2-7, D.Jennings 1-6

PASSING: M.Mariota 30-43-344-2TDs-1

#### INTERCEPTIONS: NONE

SACKS: J.Brown 1.0, M.Butler 1.0, S.Finch 1.0, H.Landry 1.0 FIELD GOALS: R.Succop (426, 336)

## PHILADELPHIA 21, MINNESOTA 23

SUNDAY, OCTOBER 7, 2018 - LINCOLN FINANCIAL FIELD



#### WENTZ THROWS FOR 300+ YARDS

- Carson Wentz recorded season highs in completion percentage (68.6%, 24-of-35), yards per attempt (8.9), passing TDs (2, tied) and passer rating (115.3).
- Wentz became the first Eagles QB to throw for 300+ yards, 2+ TDs and 0 INTs in consecutive games since Randall Cunningham from 9/4/94-9/12/94.
- Wentz has thrown 1+ TD in 18 consecutive games, which is tied with Randall Cunningham (9/13/87-10/10/88) for the longest streak ever by an Eagles QB.
- Wentz recorded his 10th career game with 300+ passing yards, which is tied with Michael Vick (2009-13) and Sonny Jurgensen (1957-63) for the 5th-most such games in franchise history. Wentz also produced his 10th career game with a 100+ passer rating, tying Nick Foles (2012-14, 17-present) for the 6th-most such games in team history.
- Wentz surpassed Tommy Thompson (723, 1941-50) for the 6th-most completions in Eagles history (now 726). Wentz also moved past Nick Foles (7,741, 2012-14, 17-present) for sole possession of 9th place on the club's all-time passing yardage list (now 7,992).

#### **ERTZ LEADS EAGLES IN RECEIVING**

- Zach Ertz led the Eagles with 10 receptions for 110 yards (11.0 avg.) and 1 TD. Ertz became the first Eagle to register 10+ receptions and 100+ receiving yards in back-to-back games since Pete Pihos from 12/4/55-12/11/55. Ertz is the first NFL TE to accomplish the feat since Tony Gonzalez with Kansas City from 12/25/04-1/2/05.
- Ertz surpassed DeSean Jackson (356, 2008-13) for the 8thmost receptions in Eagles history (now 362). Ertz needs only 1 reception to tie Mike Quick (363, 1982-90) for the 7th-most catches in franchise history.

#### **MORE FROM THE GAME**

 Brandon Graham recorded his first sack of the season and now has 39.5 career sacks, which are tied with Andy Harmon (1991-97) for the 6th-most in Eagles history.



٦	EAM STATISTICS			
	MINNESOTA	PHILADELPHIA		
First Downs	19	21		
Net Yards Gained	375	364		
Rushes/Yards	23/77	17/81		
Net Yards Passing	298	283		
Att/Comp/INT	37/30/0	35/24/0		
Sacked/Yards Lost	1/3	3/28		
Punts/Average	2/39.0	4/46.8		
Fumbles/Lost	2/1	2/2		
Penalties/Yards	4/23	8/52		
Time of Possession	32:47	27:13		
<b>3rd-Down Efficiency</b>	4/11	2/9		
Turnover Ratio	+1	-1		

	SCORING RECAP												
Team	Qtr.	Time	Play Description (Extra Point) (Drive Info)	Vikings	Eagles								
Vikings	1	5:02	D.Bailey 37 yd. FG (5-31, 2:02)	3	0								
Eagles	2	12:24	J.Elliott 30 yd. FG (5-55, 2:11)	3	3								
Vikings	2	4:12	L.Joseph 64 yd. fumble return (D.Bailey kick) (8-56, 2:24)	10	3								
Vikings	2	0:21	A.Thielen 3 yd. pass from K.Cousins (D.Bailey kick) (8-56, 2:24)	17	3								
Vikings	3	7:32	D.Bailey 22 yd. FG (6-91, 2:01)	20	3								
Eagles	3	2:57	J.Elliott 28 yd. FG (8-67, 4:35)	20	6								
Eagles	4	12:05	W.Smallwood 12 yd. pass from C.Wentz (W.Smallwood run) (10-66, 4:14)	20	14								
Vikings	4	2:47	D.Bailey 52 yd. Field Goal (11-55, 6:24)	23	14								
Eagles	4	1:09	Z.Ertz 7 yd. pass from C.Wentz (J.Elliott kick) (7-75, 1:38)	23	21								

#### **EAGLES INDIVIDUAL STATISTICS**

RUSHING: J.Ajayi 8-29, W.Smallwood 3-27, C.Wentz 5-26, J.Adams 1--1

**RECEIVING:** Z.Ertz 10-110-1TD, N.Agholor 4-45, W.Smallwood 3-44-1TD, A.Jeffery 2-39, D.Goedert 2-16, S.Gibson 1-48, J.Ajayi 1-5, J.Matthews 1-4

PASSING: C.Wentz 24-35-311-2TDs-0

**INTERCEPTIONS: NONE** 

SACKS: B.Graham 1.0

FIELD GOALS: J.Elliott (30G, 28G)

#### VIKINGS INDIVIDUAL STATISTICS

**RUSHING:** L.Murray 11-42, S.Diggs 2-25, R.Thomas 4-8, K.Cousins 5-1, M.Boone 1-1

**RECEIVING:** S.Diggs 10-91, A.Thielen 7-116-1TD, K.Rudolph 5-41, L.Treadwell 3-21, L.Murray 2-14, C.Ham 1-7, R.Thomas 1-6, D.Morgan 1-5

PASSING: K.Cousins 30-37-301-1TD-0

#### INTERCEPTIONS: NONE

SACKS: D.Hunter 1.0, L.Joseph 1.0, S.Weatherly 1.0

FIELD GOALS: D.Bailey (28LU, 37G, 45WR, 22G, 52G)

## **2018 UNOFFICIAL DEPTH CHART**



OFFEN	SE					
WR	17	Alshon Jeffery	18	Shelton Gibson		
LT	71	Jason Peters	72	Halapoulivaati Vaitai	68	Jordan Mailata
LG	61	Stefen Wisniewski	67	Chance Warmack		
С	62	Jason Kelce	73	Isaac Seumalo		
RG	79	Brandon Brooks	69	Matt Pryor		
RT	65	Lane Johnson	72	Halapoulivaati Vaitai		
TE	86	Zach Ertz	88	Dallas Goedert	83	Joshua Perkins
WR	13	Nelson Agholor	80	Jordan Matthews	16	DeAndre Carter
WR	81	Kamar Aiken	80	Jordan Matthews		
RB	26	Jay Ajayi	43	Darren Sproles	30	Corey Clement
			28	Wendell Smallwood	33	Josh Adams
QB	11	Carson Wentz	9	Nick Foles	7	Nate Sudfeld
DEFEN	SE					
DE	96	Derek Barnett	77	Michael Bennett		
DT	94	Haloti Ngata	97	Destiny Vaeao		
DT	91	Fletcher Cox	90	Treyvon Hester		
DE	55	Brandon Graham	56	Chris Long	75	Josh Sweat
OLB	54	Kamu Grugier-Hill	50	LaRoy Reynolds		
MLB	58	Jordan Hicks	47	Nathan Gerry		
OLB	53	Nigel Bradham	47	Nathan Gerry	57	D.J. Alexander
СВ	31	Jalen Mills	22	Sidney Jones	29	Avonte Maddox
СВ	21	Ronald Darby	32	Rasul Douglas		
S	24	Corey Graham				
S	27	Malcolm Jenkins	36	Deiondre' Hall		
SPECI	AL TE	AMS				
Р	1	Cameron Johnston				
к	4	Jake Elliott				
н	1	Cameron Johnston				
LS	45	Rick Lovato				
PR	43	Darren Sproles	30	Corey Clement	13	Nelson Agholor
KR	18	Shelton Gibson	30	Corey Clement	28	Wendell Smallwood

PRONUNICIATIO	PRONUNICIATION GUIDE											
Nelson Agholor	AGG-uh-lore	Alshon Jeffery	AL-shon jeff-ree	Wendell Smallwood	when-DELL							
Jay Ajayi	uh-JYE-ee	Jason Kelce	KELL-see	Destiny Vaeao	VIE-ow							
Corey Clement	CLEM-int	Rick Lovato	luh-VAH-toe	Halapoulivaati Vaitai	hal-lah-P00-lee VAH-tee VIE-tie							
Rasul Douglas	RAH-sool	Avonte Maddox	uh-VON-tay	Stefen Wisniewski	STEFF-in wiz-NEW-ski							
Nathan Gerry	GARY	Jordan Mailata	my-LOT-uh									
Dallas Goedert	GOD-ert	Haloti Ngata	ha-LOW-tee NAH-tah									
Kamu Grugier-Hill	KAH-moo GREW-jay	Isaac Seumalo	say-uh-MAH-low									

## **ALPHABETICAL ROSTER**

NO	NAME	POS	HT	WT	DOB	AGE	EXP	COLLEGE	HOMETOWN	HOW ACQ
33	Adams, Josh	RB	6-2	225	10/29/96	21	R	Notre Dame	Warrington, PA	UDFA-18
13	Agholor, Nelson	WR	6-0	198	5/24/93	25	4	USC	Tampa, FL	D1-15
81	Aiken, Kamar	WR	6-2	216	5/30/89	29	6	Central Florida	Hollywood, FL	FA-Ind-18
26	Ajayi, Jay	RB	6-0	223	6/15/93	25	4	Boise State	Frisco, TX	T-Mia-17
57	Alexander, D.J.	LB	6-2	233	9/30/91	27	4	Oregon State	Palm Desert, CA	W-Sea-18
96	Barnett, Derek	DE	6-3	259	6/25/96	22	2	Tennessee	Brentwood, TN	D1-17
77	Bennett, Michael	DE	6-4	274	11/13/85	32	10	Texas A&M	Alief, TX	T-Sea-18
53	Bradham, Nigel	LB	6-2	241	9/4/89	29	7	Florida State	Crawfordville, FL	FA-Buf-16
79	Brooks, Brandon	G	6-5 5-8	335	8/19/89	29	7 1	Miami (OH)	Milwaukee, WI	FA-Hou-16
16 30	Carter, DeAndre	WR RB	5-8	190 220	4/10/93 11/2/94	25 23	2	Sacramento State	Fremont, CA	FA-18
- 30 91	Clement, Corey Cox, Fletcher	DT	5-10 6-4	310	12/13/90	23	7	Wisconsin Mississippi State	Glassboro, NJ Yazoo City, MS	UDFA-17 D1-12
21	Darby, Ronald	CB	5-11	193	1/2/94	24	4	Florida State	Oxon Hill, MD	T-Buf-17
32	Douglas, Rasul	CB	6-2	209	8/29/95	24	2	West Virginia	East Orange, NJ	D3-17
4	Elliott, Jake	K	5-9	167	1/21/95	23	2	Memphis	La Grange, IL	PS-Cin-17
86	Ertz, Zach	TE	6-5	250	11/10/90	27	6	Stanford	Danville, CA	D2-13
9	Foles, Nick	QB	6-6	243	1/20/89	29	7	Arizona	Austin, TX	FA-KC-17
47	Gerry, Nathan	LB	6-2	230	2/23/95	23	2	Nebraska	Sioux Falls, SD	D5b-17
18	Gibson, Shelton	WR	5-11	191	3/20/95	23	2	West Virginia	Cleveland, OH	D5a-17
88	Goedert, Dallas	TE	6-5	256	1/3/95	23	R	South Dakota State	Britton, SD	D2-18
55	Graham, Brandon	DE	6-2	265	4/3/88	30	9	Michigan	Detroit, MI	D1-10
24	Graham, Corey	S	6-0	196	7/25/85	33	12	New Hampshire	Buffalo, NY	FA-17
54	Grugier-Hill, Kamu	LB	6-2	230	5/16/94	24	3	Eastern Illinois	Honolulu, HI	W-NE-16
36	Hall, Deiondre'	S	6-2	206	5/31/94	24	3	Northern Iowa	Blue Springs, MO	T-Chi-18
90	Hester, Treyvon	DT	6-2	304	9/21/92	26	2	Toledo	Penn Hills, PA	FA-18
58	Hicks, Jordan	LB	6-1	236	6/27/92	26	4	Texas	Cincinnati, OH	D3-15
17	Jeffery, Alshon	WR	6-3	218	2/14/90	28	7	South Carolina	St. Matthews, SC	FA-Chi-17
27	Jenkins, Malcolm	S	6-0	204	12/20/87	30	10	Ohio State	Piscataway, NJ	FA-N0-14
65	Johnson, Lane	T	6-6	317	5/8/90	28	6	Oklahoma	Groveton, TX	D1-13
1	Johnston, Cameron	P	5-11	194	2/24/92	26	1	Ohio State	Geelong, Australia	FA-18
22 62	Jones, Sidney	CB C	6-0	181	5/21/96	22 30	1 8	Washington	Diamond Bar, CA	D2-17
62 56	Kelce, Jason Long, Chris	DE	6-3 6-3	295 270	11/5/87 3/28/85	30	8 11	Cincinnati Virginia	Cleveland, OH Charlottesville, VA	D6a-11 FA-NE-17
45	Long, chi is Lovato, Rick	LS	6-2	249	9/9/92	26	2	Old Dominion	Middletown, NJ	FA-16
29	Maddox, Avonte	CB	6-2 5-9	184	3/31/96	20	Ŕ	Pittsburgh	Detroit, MI	D4a-18
68	Mailata, Jordan	T	6-8	346	3/31/97	21	R		Sydney, Australia	D4a-10
80	Matthews, Jordan	wR	6-3	215	7/16/92	26	5	Vanderbilt	Madison, AL	FA-18
31	Mills, Jalen	CB	6-0	191	4/6/94	24	3	LSU	DeSoto, TX	D7a-16
94	Ngata, Haloti	DT	6-4	340	1/21/84	34	13	Oregon	Salt Lake City, UT	FA-Det-18
83	Perkins, Joshua	TE	6-3	223	8/5/93	25	2	Washington	Cerritos, CA	FA-18
71	Peters, Jason	Т	6-4	328	1/22/82	36	15	Arkansas	Queen City, TX	T-Buf-09
69	Pryor, Matt	G/T	6-7	332	12/16/94	23	R	TCU	Lakewood, CA	D6-18
50	Reynolds, LaRoy	LB	6-1	240	11/3/90	27	6	Virginia	Norfolk, VA	FA-Atl-18
73	Seumalo, Isaac	OL	6-4	303	10/29/93	24	3	Oregon State	Corvallis, OR	D3-16
28	Smallwood, Wendell	RB	5-10	208	1/20/94	24	3	West Virginia	Elkton, MD	D5a-16
43	Sproles, Darren	RB	5-6	190	6/20/83	35	14	Kansas State	Olathe, KS	T-N0-14
7	Sudfeld, Nate	QB	6-6	227	10/7/93	25	3	Indiana	Modesto, CA	FA-17
75	Sweat, Josh	DE	6-5	251	3/29/97	21	R	Florida State	Chesapeake, VA	D4b-18
97	Vaeao, Destiny	DT	6-4	299	1/15/94	24	3	Washington State	Pago Pago, AS	UDFA-16
72	Vaitai, Halapoulivaati	T	6-6	320	6/16/93	25	3	TCU	Haltom, TX	D5b-16
67	Warmack, Chance	G QB	6-2 6-5	323 237	9/14/91	27 25	6 3	Alabama North Dokoto State	Atlanta, GA	FA-Ten-17
11 61	Wentz, Carson Wisniewski, Stefen	G/C	6-5 6-3	237	12/30/92 3/22/89	25 29	3 8	North Dakota State Penn State	Bismarck, ND Pittsburgh, PA	D1-16 FA-Jax-16
01	wishiewski, stelefi	0/0	0-3	305	3/22/01	27	0	Feilli Sidle	Fittsbulyli, FA	rA-Jdx-10

	PRACTICE SQUAD												
63	Andrews, Josh	С	6-2	311	6/21/91	27	3	Oregon State	Ontario, CA	FA-18			
52	Brown, Asantay	LB	6-0	215	2/3/95	23	R	Western Michigan	Muskegon, MI	UDFA-18			
85	Brown, Billy	TE	6-4	255	3/20/93	25	1	Shepherd	Gaithersburg, MD	UDFA-17			
98	Hector, Bruce	DT	6-2	296	10/7/94	24	R	South Florida	Tampa, FL	UDFA-18			
89	Miller, Braxton	WR	6-2	215	11/30/92	25	3	Ohio State	Huber Heights, OH	FA-18			
84	Miller, Dorren	WR	6-0	196	8/3/94	24	R	Carson-Newman	Lilburn, GA	FA-18			
95	Ostman, Joe	DE	6-3	259	7/12/95	23	R	Central Michigan	St. Ignace, MI	UDFA-18			
39	Sullivan, Chandon	CB	5-11	195	8/7/96	22	R	Georgia State	Winder, GA	UDFA-18			
37	Sullivan, Tre	S	6-0	200	11/1/93	24	1	Shepherd	Brandywine, MD	UDFA-17			
49	Wilson, Kyle	LB	6-0	231	11/2/95	22	R	Arkansas State	Wichita, KS	UDFA-18			

					<b>RESERVE/N</b>	ION-FOO	TBALL I	NJURY				
93	Jernigan, Tim	DT	6-2	295	9/24/92	26	5	Florida State	Lake City, FL	T-Bal-17		
						_						
	RESERVE/PHYSICALLY UNABLE TO PERFORM											
42	Maragos, Chris	S	5-10	200	1/6/87	31	9	Wisconsin	Racine, WI	FA-Sea-14		
	INJURED RESERVE											
-	Bouka, Elie	CB	6-1	205	8/15/92	26	2	Calgary	Laval, QC, Canada	FA-18		
10	Hollins, Mack	WR	6-4	221	9/16/93	25	2	North Carolina	Rockville, MD	D4a-17		
23	McLeod, Rodney	S	5-10	195	6/23/90	28	7	Virginia	Hyattsville, MD	FA-LAR-16		
82	Rodgers, Richard	TE	6-4	257	1/22/92	26	5	California	Shrewsbury, MA	FA-GB-18		
14	Wallace, Mike	WR	6-0	200	8/1/86	32	10	Mississippi	New Orleans, LA	FA-Bal-18		
-	Worrilow, Paul	LB	6-0	230	5/1/90	28	6	Delaware	Wilmington, DE	FA-Det-18		

## **NUMERICAL ROSTER**

1         Cameron Johnston         P         5-11         194         2/2/2/75         26         1         Ohio State         Geolong, Australia         FA-18           Jake Ellotti         0         B         6-6         227         10/7/93         25         3         Indiana         Modesto, CA         FA-17           Nick Folos         B         6-6         227         10/7/93         25         3         Morth Dakota State         Bismarck, ND         D1-14           11         Carson Wentz         0         B         5-5         237         1/2/2/47         25         3         Nerth Dakota State         Bismarck, ND         D1-14           13         Netson Apholor         WR         5-5         198         5/2/4/3         25         1         Sacarmento State         Fremont, A. S.         FA-18           14         Bakinon Olaron         WR         5-5         193         1/2/1/4         22         5/2/2/2/2         Swetzinand         Disonod Bar, C. S.         FA-18         Diso Sate         Dison Hill, MD         Diso Sate	NO	NAME	POS	HT	WT	DOB	AGE	EXP	COLLEGE	HOMETOWN	HOW ACQ
7         Nick Folos         0B         6-6         227         10/7/93         25         3         Indiana         Modestic, CA         FA-17           11         Carson Wentz         0B         6-5         237         12/20/92         25         3         North Dakot State         Bismarck, ND         D1-16           11         Carson Wentz         0B         6-5         237         12/20/92         25         3         North Dakot State         Firemont, CA         FA-Ch17           16         DeAndre Carter         WR         6-3         218         21/4/90         28         4         USC         Tampa, FL         D1-16           17         Alston Jeffery         WR         5-3         119         12/2/46         23         4         Went Cartinas         Cleveland, OH         T-Bairt           18         Shetton Gibson         WR         5         60         149         7/2/46         23         120         Now Hangshine         Buffalo, NY         Carter         FA-17           20         Jay Ajaji         RB         6.0         120         12/2/46         24         120         Nortinas State         DorantiL, MD         Da-16           27         Vanotte M	1	Cameron Johnston	Р	5-11	194	2/24/92	26	1	Ohio State	Geelong, Australia	FA-18
9         Nick Foles         0B         6-6         223         1/20/59         29         7         Arizona         Austin, Tx         FA-RC-17           13         Nelson Agholor         WR         6-0         198         5/24/53         25         4         USC         Tampa, FL         D1-15           13         Nelson Agholor         WR         6-0         198         5/24/53         25         1         Sacramento State         Fremont, CA         FA-18           17         Alshon Jeffery         WR         6-3         218         2/14/00         28         7         South Carolinan         5.         Mathews, SC         FA-Chi-17           18         Shelton Gibson         WR         5-11         193         1/2/94         24         4         Florida State         Drival, T         Drival, T         Bara, Agio, NY         FA-17           24         Singi Jones         CB         6-0         184         7/21/64         21         Wasins State         Drival, NJ         FA-17           24         Jaya, Agio, Mathins         BB         6-10         220         1/20/44         23         2         Wiscons State         Dirata         Drival, Adian         Drival, Adian         D	4	Jake Elliott	к	5-9	167	1/21/95	23	2	Memphis	La Grange, IL	PS-Cin-17
11         Carson Wentz         08         6-5         237         12/30/92         25         3         North Datos State         Bismarck, ND         D1-16           16         DeAndre Carter         WR         5-8         190         4/10/93         25         1         Sacramento State         Fremont, CA         FA-18           17         Alshon Jeffery         WR         5-3         218         Z/14/90         22         West Virginia         Cleveland, OH         D5a-17           18         Shelton Gibson         WR         5-11         191         3/20/95         23         2         West Virginia         Cleveland, OH         D5a-17           21         Ronald Darby         CB         6-0         181         5/21/96         22         1         Washington         Diamond Bar, CA         D2-17           24         Corey Graham         5         6-0         196         7/21/96         22         1         Washington         Diamond Bar, CA         D2-17           24         Greey Graham         5         6-0         12/20/97         30         10         Diohio State         Frisca TX         T-Ma-17           24         Marchi Jankin, Milab         CB         5/21/97						10/7/93				Modesto, CA	FA-17
13       Nelson Agholor       WR       6-0       198       5/24/93       25       4       USC       Tampa, FL       D1-15         16       DeAndre Carter       WR       6-3       218       2/14/90       28       7       South Carolina       St. Matthews, SC       FA-18         17       Alshon Jeffery       WR       6-3       218       2/14/90       28       7       South Carolina       St. Matthews, SC       FA-18         18       Shetton Gibson       WR       6-3       218       2/14/90       28       7       South Carolina       St. Matthews, SC       FA-17         21       Sindey Jones       CB       6-1       181       S/21/96       21       Washington       Diamond Bar, CA       22-17         24       Jay Ajavi       RB       6-0       212/21/87       30       10       Ohio State       Piscataway, NJ       FA-N0-14         27       Matchin Jenkins       5       6-0       204       1/20/94       24       3       West Virginia       Elkton, ND       D6a-16         27       Avonte Madox       CB       5-9       184       3/31/96       22       Rest Virginia       Deiototic, ND       D6a-16       D6a-17	-										
16       DeAndré Carter       WR       5-8       190 $\lambda'/10'3$ 25       1       Sacramento Sate       Fremönt, CA       FA-18         7       Alshon Jeffery       WR       5-11       191       3/20/95       23       2       West Virginia       Cleveland, OH       D5a-17         18       Shelton Gibson       WR       5-11       191       3/20/95       23       2       West Virginia       Cleveland, OH       D5a-17         22       Sidney Jones       CB       6-0       181       5/21/96       22       West Virginia       Diamond Bar, CA       D2-17         24       Corey Graham       5       6-0       196       7/25/85       31       New Hampshire       Buffalo, NY       FA-17         25       Match Madox       RB       6-10       206       1/20/94       24       Bois State       Frisca TX       T-Ma-17         26       Avonte Madox       CB       5-10       208       1/20/94       23       2       Wisconia       Elskon, MD       D5a-16         27       Avonte Madox       CB       5-10       220       1/20/94       23       2       Wisconia       Elskon, MD       D5a-16         27								-		,	
17       Alshon Jeffery       WR       6-3       218       2/14/00       28       7       South Carolina       St. Matthews, SC       FA-Chi-17         21       Sonde Gabon       Gibon       WR       6-3       218       Yets Virginia       Cleveland, OH       D5a-17         21       Sindey Jones       CB       6-0       181       S/21/94       24       4       Florida State       Oxon Hill, MD       T-Bu-177         22       Sindey Jones       CB       6-0       181       S/21/94       24       4       Washington       Diamond Bar, CA       D2-17         24       Jay Jayi       RB       6-0       223       6/15/93       32       1       New Hampshire       Buffalo, NY       FA-Chi-14         27       Matcolin Jenkins       S       6-0       204       1/20/94       24       3       West Virginia       Diatostate       Piscataway, NJ       FA-Chi-14         28       Woned Emaltion       RB       5-10       204       1/20/94       24       3       West Virginia       Diatostate       Diatosta											
18         Shelton Gibson         WR         6-11         191         3/2/0/95         23         2         West Virginia         Cleveland, 0H         D5-17           21         Ronald Darby         CB         6-0         181         5/21/96         22         1         Washington         Diamond Bar, CA         D2-17           22         Sidney Jones         CB         6-0         196         7/25/85         31         12         Washington         Diamond Bar, CA         D2-17           24         Corey Graham         S         6-0         196         1/22/0/87         31         Diamond Bar, CA         D2-17           24         Macolan Jenkins         S         6-0         23         6/15/93         25         West Virginia         Elkton, MD         D5a-16           30         Corey Clement         RB         5-10         220         1/2/9/4         23         Witsonsin         Glassboro, NJ         UDFA-17           31         Jaten Milis         CB         6-10         191         4/6/9         23         LSU         Destor, X         D7a-16           32         Roat Adams         RB         5-10         0/6/2/97         23         West Virginia         East Orange,											
21         Ronald Darby         CB         6-11         193         1/2/9/4         24         4         Florida         State         Down Hill, MD         T-Bul-17           22         Sidney Jones         CB         6-0         181         5/21/96         33         12         New Hampshire         Buffalo, NY         FA-17           24         Jay Ajayi         RB         6-0         23         6/15/93         35         12         New Hampshire         Buffalo, NY         FA-17           27         Malcolm Jenkins         S         6-0         23         6/15/93         35         4         Boise State         Flicstaway, NJ         FA-NO-14           28         Avonte Maddox         CB         5-9         184         3/31/96         22         R         Witsconsin         Glassor, NJ         D4/19           31         Jalen Milis         CB         6-0         191         4/6/94         24         3         LSU         Desoto, TX         D7a-16           32         Rasul Douglas         CB         6-2         205         1/2/2/4         24         3         LSU         Desoto, TX         D/7-17           32         Daskidams         RB         6-2 <td></td> <td></td> <td></td> <td></td> <td></td> <td></td> <td></td> <td></td> <td></td> <td>•</td> <td></td>										•	
22       Sidney Jones       C.B       6-0       181       5/21/96       22       1       Washington       Diamond Bar, CA       D2-17         24       Corey Graham       S       6-0       196       7/25/65       33       12       New Hampshire       Buffalo, NY       FA-17         25       Jay Ajayi       RB       6-0       223       6/15/93       25       4       Boite State       Piscavay, JJ       FA-NO-14         28       Wendell Smallwood       RB       5-10       208       1/20/94       24       3       West Wrignia       Elkton, MD       D5-16         29       Avonte Maddox       CB       5-10       220       11/2/94       23       2       Witsburgh       Detroit, MI       D4-18         30       Corey Clement       RB       5-10       220       11/2/94       23       2       West Wrignia       East Orange, NJ       D3-17         31       Jatah dams       RB       6-2       220       10/29/95       23       2       West Virginia       Dastronge, NJ       UDFA-18         34       Darten Sproles       RB       5-4       10/20/83       35       14       Kasnas State       Olatok, KS       T-No-14											
24         Jay Ajayi         RB         6-0         23         25/48         Boties State         Frisco, TX         T-Hin-17           27         Malcolm Jenkins         5         6-0         223         6/15/97         25         4         Boties State         Frisco, TX         T-Min-17           27         Malcolm Jenkins         5         6-0         223         6/15/97         25         4         Boties State         Frisco, TX         T-Min-17           27         Malcolm Jenkins         5         6-0         223         1/20/94         24         West Wirginia         Elkton, MD         D5a-16           28         Avonte Maddox         CB         5-10         220         11/20/94         23         LSU         Destroints         Discontroints								-			
26         Jay Ágyi         RB         6-0         223         6/15/93         25         4         Biotan         Frisco, TX         T-Mia-17           27         Malcolin Jenkins         S         6-0         204         1/2/20/94         24         3         West Virginia         Elkton, MD         D5a-16           28         Wendell Smallwood         RB         5-10         208         1/2/20/94         22         R         Witsburgh         Detroit, MI         D6a-18           29         Avonte Maddox         CB         5-9         184         3/31/94         22         R         Witsburgh         Detroit, MI         D6a-18           20         Corey Clement         RB         5-10         220         1/2/2/95         23         2         West Virginia         Eastor, TX         D7a-16           21         Jash Adams         RB         6-2         225         10/29/96         21         R         Northern Iowa         Blue Springs, MO         T-ch-18           33         Jash Adams         RB         5-2         240         9/9/92         26         0d Dominol         Mideletown, NJ         FA-16           34         Darren Sproles         RB         5-6 <t< td=""><td></td><td></td><td></td><td></td><td></td><td></td><td></td><td></td><td></td><td></td><td></td></t<>											
27         Marcolm Jenkins         S         6-0         204         12/20/87         30         10         Ohis State         Piscatiway, NJ         FA-NO-14           28         Wendell Smaltwood         RB         5-10         208         1/20/94         24         3         West Virginia         Elkton, MO         D5a-16           29         Avonte Maddoor         RB         5-10         220         11/2/94         22         R         Witsomsin         Glassboro, NJ         UDFA-17           Jalan Mills         Corey Clement         RB         5-10         220         8/2/975         23         2         West Virginia         East Grange, NJ         D3-17           Jash Adams         RB         6-2         225         10/2/9/6         21         R         Notre Dame         Warrington, PA         UDFA-18           30         Adams         RB         6-2         206         5/31/94         24         3         Notre Dame         Warrington, PA         UDFA-16           31         Jash Adams         S         6-2         206         5/31/94         24         3         Natton         Ditha, KS         T-No-14           42         Barichanam         Baron         6											
28         Wendell Smallwood         RB         5-10         208         1/20/94         24         3         West Virginia         Elkton, MD         D5a-16           29         Avonte Maddox         CB         5-9         184         3/31/94         22         Wisconsin         Glassboro, NJ         UDFA-17           31         Jalen Milts         CB         6-0         191         4/4/94         23         2         West Virginia         East Orange, NJ         UDFA-17           33         Josh Adams         RB         6-2         209         8/29/95         23         2         West Virginia         East Orange, NJ         D03-17           33         Josh Adams         RB         6-2         206         5/31/34         24         3         Northern Iowa         Blue Springs, MO         T-Chi-18           43         Darren Sproles         RB         5-6         190         6/20/83         51         14         Kanas State         Olathe, KS         T-NO-14           45         Rick Lovato         LB         6-2         230         2/2/375         23         Netraina         Northern Iowa         Blue Springs, MO         T-Chi-18           47         Nathan Gerry         LB											
29         Avonte Madox         CB         5-9         194         3/31/96         22         R         Pittsburgh         Detroit, MI         Da-18           30         Corey Clement         RB         5-10         220         11/2/94         23         2         Wisconsin         Blassborn, NJ         UDFA-17           31         Jalen Mills         CB         6-0         191         4/6/94         24         3         LSU         Desoto, TX         D7a-16           32         Rasul Douglas         CB         6-2         225         10/29/96         21         R         Notre Dame         Warrington, PA         UDFA-18           34         Deindre' Hall         5         6-2         226         10/29/96         3         Norther Dame         Blue Springs, MO         T-Ch-18           34         Darren Sprotes         RB         6-1         240         11/3/90         27         6         Virginia         Norther/NUL, KS         T-No-14           45         Kamu Grugier-Hill         LB         6-2         230         2/2/3/9         7         Florida State         Crawford/NuL, FA         FA-8u-16           50         LaRoy Reynolds         LB         6-1         236			-								
30         Corey Clement         RB         5-10         220         1/12/94         23         2         WisconsTin         Glassboro, NJ         UDFA-17           31         Jalen Milts         CB         6-0         191         4/4/94         24         3         LSU         De5ot, TX         D7a-16           32         Rasul Douglas         CB         6-2         209         8/29/95         23         2         West Virginia         East Orange, NJ         D3-17           33         Josh Adams         RB         6-2         206         5/31/94         24         3         Notre Dame         Warrington, PA         UDFA-18           34         Derondre' Hall         S         6-2         206         5/31/97         24         3         Notre Dame         Warrington, PA         UDFA-18           35         Diatory Reynolds         LB         6-2         200         2/23/95         23         2         Nebraska         Sioux Falts, SD         D5b-17           50         LaRoy Reynolds         LB         6-1         240         11/3/90         27         Florida State         Crawfordville, FL         FA-Bul-16           53         Brandon Graham         DE         6-2									3		
31         Jaleń Mills         CB         6-0         191         4/k/9/4         24         3         LSU         DeSoto, TX         D7a-16           32         Rasu Douglas         CB         6-2         209         8/29/95         23         2         WetV Irginia         East Orange, NJ         D3-17           33         Josh Adams         RB         6-2         225         10/29/96         21         R         Northern Iowa         Blue Springs, MO         T-Chi-18           34         Darren Sproles         RB         5-6         106         6/20/83         35         14         Kanas State         Olatherwick         T-NO-14           45         Rick Lovato         LS         6-2         249         9/9/92         26         2         Old Dominion         Middletown, NJ         FA-16           45         Karua Grugier-Hill         LB         6-1         240         11/3/90         27         Florida State         Crawfordville, FL         FA-Bui-16           58         Brandon Graham         DE         6-2         230         5/16/94         24         3         Eastern Illinois         Honolulu, H         W-NE-16           56         Brando Graham         DE											
32         Rasul Douglas         CB         6-2         209         8/29/95         23         2         West Virginia         East 0range, NJ         D3-17           33         Josh Adams         RB         6-2         225         10/29/96         21         R         Notre Dame         Warrington, PA         UDFA-18           34         Deiondre' Hall         S         6-2         206         5/31/94         24         3         Northern Iowa         Blue Springs, MO         T-Chi-18           44         Darren Sproles         RB         5-6         190         6/20/83         514         Kansas State         Olathe, KS         T-NO-14           45         Rick Lovato         L5         6-2         200         Diomion         Middetwm, NJ         FA-16           47         Nathan Gerry         LB         6-2         200         11/3/90         27         6         Virginia         Caravfordville, FL         FA-Buf-16           53         Nigel Bradham         LB         6-2         201         5/16/4         24         3         Eastern Illinois         Dontoit, NI         FA-Euf-16           54         Kanus Grugerier-Hill         LB         6-2         233         9/30/91											
33         Josh Adams         RB         6-2         225         10/29/96         21         R         Notre Dame         Warrington, PA         UDFA-18           36         Deiondre 'Hall         5         6-2         206         5/31/94         24         3         Northern Iowa         Blue Springs, MO         T-Chi-18           37         Darren Sproles         RB         5-6         190         6/20/83         35         14         Kansas State         Olathe, KS         T-NO-14           45         Rick Lovato         LS         6-2         240         9/9/92         26         2         0ld Dominion         Middletown, NJ         FA-16           47         Natha Gerry         LB         6-1         240         11/3/90         27         6         Virginia         Norfolk, VA         FA-atl-18           58         Brandon Graham         LB         6-2         230         5/14/94         24         3         Eastern Illinois         Honolulu, HI         W-NE-16           55         Brandon Graham         DE         6-2         230         5/16/94         26         4         Texas         Cincinnati         D1-10         FA-NE-17           56         Dris Lang											
36         Deiondre' Hall         5         6-2         206         5/31/94         24.2         3         Northern Iowa         Blue 5prings, MO         T-Chi-18           43         Darren Sproles         RB         5-6         190         6/20/83         35         14         Kansa State         Olathe, KS         T-NO-14           43         Darren Sproles         LB         6-2         249         9/9/92         26         2         Old Dominion         Middletown, NJ         FA-16           47         Nathan Gerry         LB         6-2         230         2/23/95         23         2         Nebraska         Sioux Falls, SD         D5b-17           50         LaRoy Reynolds         LB         6-2         240         1/1/90         27         6         Virginia         Northern Iowa         Blue Sprindry         FA-Atl-18           53         Nigel Bradham         LB         6-2         240         9/4/89         29         7         Florida State         Crawfordville, FL         FA-Bu-T-16           54         Kamu Grugier-Hill         LB         6-2         230         5/31/94         27         4         Oregon State         Palts         Mathicks         Ja-Ath         FA-HE-17 <td></td>											
43       Darren Sproles       RB       5-6       190       6/20/83       35       14       Kansas State       Olathe, KS       T-NO-14         45       Rick Lovato       LS       6-2       249       9/9/92       23       2       Nebraska       Sioux Falls, SD       D5b-17         50       LaRoy Reynolds       LB       6-1       240       11/3/90       27       4       Nirpinia       Norfolk, VA       FA-16         51       Nigel Bradham       LB       6-2       230       2/23/95       23       2       Nebraska       Sioux Falls, SD       D5b-17         53       Nigel Bradham       LB       6-2       230       5/16/94       24       3       Eastern Illinois       Honolulu, HI       W-NE-16         55       Brandon Graham       DE       6-2       230       5/16/94       24       3       Eastern Illinois       Honolulu, HI       W-NE-16         56       Chris Long       DE       6-2       230       5/30/91       27       4       Oregon State       Palm Desert, CA       W-Sea-18         51       Jordan Hicks       LB       6-1       236       6/27/92       26       4       Texas       Chanco Narmack				6-2							
47       Nathan Gerry       LB       6-2       230       2/23/95       23       2       Nebraska       Sioux Falls, 5D       D5b-17         50       LaRoy Reynolds       LB       6-1       240       11/3/90       27       6       Virginia       Norfolk, VA       FA-Atl-18         51       Nigel Bradham       LB       6-2       241       9/4/89       29       7       Florida State       Crawfordville, FL       FA-Bul-16         54       Kamu Grugier-Hill       LB       6-2       245       5/16/94       24       3       Eastern Illinois       Honolutu, HI       W-NE-16         55       Brandon Graham       DE       6-2       245       5/16/94       24       3       Eastern Illinois       Honolutu, HI       W-NE-16         56       Chris Long       DE       6-2       233       9/30/91       27       4       Oregon State       Palm Desert, CA       W-Sea-18         51       Jordan Hicks       LB       6-1       236       6/27/92       26       4       Texas       Cincinnati, 0H       D3-15         61       Stefen Wisniewski       G/C       6-3       305       3/22/89       29       8       Penn State       Pi		Darren Sproles									
47       Nathan Gerry       LB       6-2       230       2/33/95       23       2       Nebraska       Sioux Falls, SD       D5b-17         50       LaRoy Reynolds       LB       6-1       240       11/3/90       27       6       Virginia       Norfolk, VA       FA-AtL-18         51       Nigel Bradham       LB       6-2       241       9/4/89       29       7       Florida State       Crawfordville, FL       FA-Bul-16         54       Kamu Grugier-Hill       LB       6-2       245       5/16/94       24       3       Eastern Illinois       Honolutu, HI       W-NE-16         55       Brandon Graham       DE       6-2       235       7/3/28/85       33       11       Virginia       Charlottesville, VA       FA-NE-17         56       D.J. Alexander       LB       6-1       236       6/27/92       26       4       Texas       Cincinnati, OH       D3-15         61       Stefen Wisniewski       6/C       6-3       305       3/22/89       29       8       Penn State       Pittsburgh, PA       FA-Jax-16         62       Jason Kelce       C       6-3       305       3/21/89       28       6       Oklahoma       G	45	Rick Lovato	LS	6-2	249	9/9/92	26	2	Old Dominion	Middletown, NJ	FA-16
53         Niget Bradham         LB         6-2         241         9/4/89         29         7         Florida State         Crawfordville, FL         FA-Buf-16           54         Kamu Grugier-Hill         LB         6-2         230         5/16/94         24         3         Eastern Illinois         Honolulu, HI         W-NE-16           55         Brandon Graham         DE         6-2         265         4/3/88         30         9         Michigan         Detroit, MI         D1-10           56         Chris Long         DE         6-3         270         3/28/85         33         11         Virginia         Charlottexville, VA         FA-NE-17           57         D.J. Alexander         LB         6-1         236         6/27/92         26         4         Texas         Cincinnati, OH         D3-15           61         Stefen Wisniewski         G/C         6-3         305         3/22/89         9         B         Penn State         Pittsburgh, PA         FA-Jax-16           62         Jason Kelce         C         6-3         305         3/22/89         29         8         Cincinnati         Clevetand, OH         D6a-11           64         Jason Kelce         C<	47	Nathan Gerry	LB	6-2	230	2/23/95	23	2	Nebraska		D5b-17
54         Kamu Grugier-Hill         LB         6-2         230         5/16/94         24         3         Eastern Illinois         Honolulu, HI         W-NE-16           55         Brandon Graham         DE         6-2         245         4/3/88         30         9         Michigan         Detroit, MI         D1-10           56         Chris Long         DE         6-2         233         9/30/91         27         4         Oregon State         Palm Desert, CA         W-Sea-18           57         D.J. Alexander         LB         6-1         236         6/27/92         26         4         Texas         Cincinnati         Oregon State         Palm Desert, CA         W-Sea-18           58         Jordan Hicks         LB         6-1         236         6/27/92         26         4         Texas         Cincinnati         Oregon State         Palm Desert, CA         W-Sea-18           54         Lane Johnson         T         6-6         317         5/8/90         28         Oklahoma         Groveton, TX         D1-13           67         Lane Johnson         T         6-6         232         9/14/91         27         6         Alabama         Attanta, GA         FA-Ten-17	50	LaRoy Reynolds	LB	6-1	240	11/3/90	27		Virginia	Norfolk, VA	FA-Atl-18
55         Brandon Graham         DE         6-2         265         4/3/88         30         9         Michigan         Detroit, MI         D1-10           56         Chris Long         DE         6-3         270         3/28/85         33         11         Virginia         Charlottesville, VA         FA-NE-17           57         D.J. Alexander         LB         6-2         233         9/30/91         27         4         Oregon State         Palm Desert, CA         W-Sea-18           58         Jordan Hicks         LB         6-1         236         6/27/92         26         4         Texas         Cincinnati, OH         D3-15           61         Stefen Wisniewski         G/C         6-3         305         3/22/89         9         Penn State         Pittsburgh, PA         FA-Jax-16           62         Jason Kelce         C         6         6-2         323         9/14/91         27         6         Alabama         Atlanta, GA         FA-Ten-17           64         Jordan Mailata         T         6-6         317         5/8/90         28         6         Oklahoma         Groveton, TX         D1-13           67         Chance Warmack         G         6	53	Nigel Bradham	LB	6-2	241	9/4/89	29	7	Florida State	Crawfordville, FL	FA-Buf-16
56         Chris Long         DE         6-3         270         3/28/85         33         11         Virginia         Charlottesville, VA         FA-NE-17           57         D.J. Alexander         LB         6-2         233         9/30/91         27         4         Oregon State         Palm Desert, CA         W-Sea-18           58         Jordan Hicks         LB         6-1         236         6/27/92         26         4         Texas         Cincinnati, 0H         D3-15           61         Stefen Wisniewski         G/C         6-3         305         3/22/89         29         8         Penn State         Pittsburgh, PA         FA-Jax-16           62         Jason Kelce         C         6-3         295         11/5/87         30         8         Cincinnati         Cleveland, 0H         D6-11           64         Jason Kelce         C         6-3         323         9/14/91         27         6         Alabama         Atlanta, GA         FA-Ten-17           64         Jason Paters         T         6-4         323         12/16/94         23         R         TCU         Lakewood, CA         D6-18           71         Jason Peters         T         6-4 <td></td> <td>Kamu Grugier-Hill</td> <td></td> <td></td> <td></td> <td></td> <td></td> <td></td> <td>Eastern Illinois</td> <td></td> <td>W-NE-16</td>		Kamu Grugier-Hill							Eastern Illinois		W-NE-16
57       D.J. Alexander       LB       6-2       233       9/30/91       27       4       Oregon State       Palm Desert, CA       W-Sea-18         58       Jordan Hicks       LB       6-1       236       6/27/92       26       4       Texas       Cincinnati, 0H       D3-15         61       Stefen Wisniewski       G/C       6-3       305       3/22/89       29       8       Penn State       Pittsburgh, PA       FA-Jax-16         62       Jason Ketce       C       6-3       295       11/5/87       30       8       Cincinnati       Cleveland, OH       D6a-11         65       Lane Johnson       T       6-6       317       5/8/90       28       6       Oklahoma       Groveton, TX       D1-13         67       Chance Warmack       G       6-2       323       9/14/91       27       6       Alabama       Atlanta, GA       FA-Ten-17         68       Jordan Mailata       T       6-6       323       9/14/91       27       6       Alabama       Atlanta, GA       D6/18       D6-18         71       Jason Peters       T       6-4       328       1/22/82       36       15       Arkansas       Queen City, TX											
58         Jordan Hicks         LB         6-1         236         6/27/92         26         4         Texas         Cincinnati, 0H         D3-15           61         Stefen Wisniewski         G/C         6-3         305         3/22/89         29         8         Penn State         Pittsburgh, PA         FA-Jax-16           62         Jason Kelce         C         6-3         295         11/5/87         30         8         Cincinnati         Cleveland, 0H         D6a-11           64         Jason Kelce         C         6-3         295         11/5/87         30         8         Cincinnati         Cleveland, 0H         D6a-11           65         Lane Johnson         T         6-6         317         5/8/90         28         6         Oklahoma         Groveton, TX         D1-13           67         Chance Warmack         G         6-2         323         9/14/91         27         6         Alabama         Atlanta, GA         FA-Ten-17           69         Matt Pryor         G/T         6-7         332         12/16/94         23         R         TCU         Lakewood, CA         D6-18           71         Jason Peters         T         6-4         32											
61       Stefen Wisniewski       6/C       6-3       305       3/22/89       29       8       Penn State       Pittsburgh, PA       FA-Jax-16         62       Jason Kelce       C       6-3       295       11/5/87       30       8       Cincinnati       Cleveland, 0H       D6a-11         65       Lane Johnson       T       6-6       317       5/8/90       28       6       Oklahoma       Groveton, TX       D1-13         67       Chance Warmack       G       6-2       323       9/14/91       27       6       Alabama       Attanta, GA       FA-Ten-17         68       Jordan Mailata       T       6-8       3/6       3/31/97       21       R        Sydney, Australia       D7-18         69       Matt Pryor       G/T       6-7       332       12/16/94       23       R       TCU       Lakewood, CA       D6-18         71       Jason Peters       T       6-4       320       6/16/93       25       3       TCU       Haltom, TX       D5b-16         73       Isaac Seumalo       OL       6-4       303       10/29/97       21       R       Florida State       Chesapeake, VA       D4b-18											
62         Jason Kelce         C         6-3         295         11/5/87         30         8         Cincinnati         Cleveland, 0H         D6a-11           65         Lane Johnson         T         6-6         317         5/8/90         28         6         Oklahoma         Groveton, TX         D1-13           67         Chance Warmack         G         6-2         323         9/14/91         27         6         Alabama         Atlanta, GA         FA-Ten-17           68         Jordan Mailata         T         6-6         3/31/97         21         R          Sydney, Australia         D7-18           69         Matt Pryor         G/T         6-7         332         12/16/94         23         R         TCU         Lakewood, CA         D6-18           71         Jason Peters         T         6-4         328         1/22/82         36         15         Arkansas         Queen City, TX         T-Buf-09           72         Halapoulivaati Vaitai         T         6-6         320         6/16/93         25         3         TCU         Haltom, TX         D5b-16           73         Isaac Seumalo         OL         6-4         303         10/29/								-			
65       Lane Johnson       T       6-6       317       5/8/90       28       6       Oklahoma       Groveton, TX       D1-13         67       Chance Warmack       6       6-2       323       9/14/91       27       6       Alabama       Atlanta, GA       FA-Ten-17         68       Jordan Mailata       T       6-8       346       3/31/97       21       R        Sydney, Australia       D7-18         69       Matt Pryor       G/T       6-7       332       12/16/94       23       R       TCU       Lakewood, CA       D6-18         71       Jason Peters       T       6-4       320       6/16/93       25       3       TCU       Haltom, TX       D5b-16         73       Isaac Seumalo       OL       6-4       303       10/29/93       24       3       Oregon State       Corvallis, OR       D3-16         75       Josh Sweat       DE       6-4       274       11/13/85       32       10       Texas A&M       Alief, TX       T-Sea-18         77       Michael Bennett       DE       6-4       274       1/1/13/85       32       10       Texas A&M       Alief, TX       T-Sea-18											
67       Chance Warmack       6       6-2       323       9/14/91       27       6       Atabama       Atlanta, GA       FA-Ten-17         68       Jordan Mailata       T       6-8       346       3/31/97       21       R        Sydney, Australia       D7-18         69       Matt Pryor       G/T       6-7       332       12/16/94       23       R       TCU       Lakewood, CA       D6-18         71       Jason Peters       T       6-6       328       1/22/82       36       15       Arkansas       Queen City, TX       T-Buf-09         72       Halapoulivaati Vaitai       T       6-6       320       6/16/93       25       3       TCU       Haltom, TX       D5b-16         73       Isaac Seumalo       OL       6-4       303       10/29/93       24       3       Oregon State       Corvallis, OR       D3-16         75       Josh Sweat       DE       6-5       251       3/29/97       21       R       Florida State       Chesapeake, VA       D4b-18         77       Michael Bennett       DE       6-4       274       11/18/85       32       10       Texas A&M       Alief, TX       T-Sea-18			-					-		,	
68         Jordan Mailata         T         6-8         346         3/31/97         21         R          Sydney, Australia         D7-18           69         Matt Pryor         G/T         6-7         332         12/16/94         23         R         TCU         Lakewood, CA         D6-18           71         Jason Peters         T         6-4         328         1/22/82         36         15         Arkansas         Queen City, TX         T-Buf-09           72         Halapoulivaati Vaitai         T         6-6         320         6/16/93         25         3         TCU         Haltom, TX         D5b-16           73         Isaac Seumalo         0L         6-4         320         10/29/93         24         3         Oregon State         Corvallis, OR         D3-16           75         Josh Sweat         DE         6-5         251         3/29/97         21         R         Florida State         Chesapeake, VA         D4b-18           77         Michael Bennett         DE         6-4         274         11/13/85         32         10         Texas A&M         Alief, TX         T-Sea-18           79         Brandon Brooks         G         6-5			-								
69       Matt Pryor       6/T       6-7       332       12/16/94       23       R       TCU       Lakewood, CA       D6-18         71       Jason Peters       T       6-4       328       1/2/82       36       15       Arkansas       Queen City, TX       T-Buf-09         72       Halapoulivaati Vaitai       T       6-6       320       6/16/93       25       3       TCU       Haltom, TX       D5b-16         73       Isaac Seumalo       OL       6-4       303       10/29/93       24       3       Oregon State       Corvallis, OR       D3-16         75       Josh Sweat       DE       6-5       251       3/29/97       21       R       Florida State       Chesapeake, VA       D4b-18         77       Michael Bennett       DE       6-4       274       11/13/85       32       10       Texas A&M       Alief, TX       T-Sea-18         79       Brandon Brooks       G       6-5       335       8/19/89       29       7       Miami (OH)       Milwaukee, WI       FA-Hou-16         80       Jordan Matthews       WR       6-2       216       5/30/89       29       6       Central Florida       Hollywood, FL			-								
71       Jason Peters       T       6-4       328       1/22/82       36       15       Arkansas       Queen City, TX       T-Buf-09         72       Halapoulivaati Vaitai       T       6-6       320       6/16/93       25       3       TCU       Haltom, TX       D5b-16         73       Isaac Seumalo       OL       6-4       303       10/29/93       24       3       Oregon State       Corvaltis, OR       D3-16         75       Josh Sweat       DE       6-5       251       3/29/97       21       R       Florida State       Chesapeake, VA       D4b-18         77       Michael Bennett       DE       6-4       274       11/13/85       32       10       Texas A&M       Alief, TX       T-Sea-18         79       Brandon Brooks       G       6-5       335       8/19/89       29       7       Miami (OH)       Milwaukee, WI       FA-Hou-16         80       Jordan Matthews       WR       6-3       2215       7/16/92       26       5       Vanderbilt       Madison, AL       FA-18         81       Kamar Aiken       WR       6-2       216       5/30/89       29       6       Central Florida       Hollywood, FL						-,,					
72       Halapoulivaati Vaitai       T       6-6       320       6/16/93       25       3       TCU       Haltom, TX       D5b-16         73       Isaac Seumalo       0L       6-4       303       10/29/93       24       3       Oregon State       Corvallis, 0R       D3-16         75       Josh Sweat       DE       6-5       251       3/29/97       21       R       Florida State       Chesapeake, VA       D4b-18         77       Michael Bennett       DE       6-4       274       11/13/85       32       10       Texas A&M       Alief, TX       T-Sea-18         80       Jordan Matthews       G       6-5       335       8/19/89       29       7       Miami (OH)       Milwaukee, WI       FA-Hou-16         80       Jordan Matthews       WR       6-3       215       7/16/92       26       5       Vanderbilt       Madison, AL       FA-18         81       Kamar Aiken       WR       6-2       216       5/30/89       29       6       Central Florida       Hollywood, FL       FA-18         83       Joshua Perkins       TE       6-5       250       11/10/90       27       6       Stanford       Danville, CA											
73       Isaac Seumalo       0L       6-4       303       10/29/93       24       3       Oregon State       Corvallis, 0R       D3-16         75       Josh Sweat       DE       6-5       251       3/29/97       21       R       Florida State       Chesapeake, VA       D4b-18         77       Michael Bennett       DE       6-4       274       11/13/85       32       10       Texas A&M       Alief, TX       T-Sea-18         79       Brandon Brooks       G       6-5       335       8/19/89       29       7       Miami (0H)       Milwaukee, WI       FA-Hou-16         80       Jordan Matthews       WR       6-3       215       7/16/92       26       5       Vanderbilt       Madison, AL       FA-Hou-16         81       Kamar Aiken       WR       6-3       215       7/16/92       26       5       Vanderbilt       Madison, AL       FA-Hou-16         83       Joshua Perkins       TE       6-3       223       8/5/93       25       2       Washington       Cerritos, CA       FA-18         86       Zach Ertz       TE       6-5       250       11/10/90       27       6       Stanford       Danville, CA <td< td=""><td></td><td></td><td></td><td></td><td></td><td></td><td></td><td></td><td></td><td></td><td></td></td<>											
75         Josh Sweat         DE         6-5         251         3/29/97         21         R         Florida State         Chesapeake, VA         D4b-18           77         Michael Bennett         DE         6-4         274         11/13/85         32         10         Texas A&M         Alief, TX         T-Sea-18           79         Brandon Brooks         G         6-5         335         8/19/89         29         7         Miami (0H)         Milwaukee, WI         FA-Hou-16           80         Jordan Matthews         WR         6-3         215         7/16/92         26         5         Vanderbilt         Madison, AL         FA-Hou-16           81         Kamar Aiken         WR         6-3         213         8/5/93         25         2         Washington         Cerritos, CA         FA-18           84         Zach Ertz         TE         6-5         250         11/10/90         27         6         Stanford         Danville, CA         D2-13           86         Zach Ertz         TE         6-5         250         11/10/90         27         6         Stanford         Danville, CA         D2-13           86         Dallas Goedert         TE         6-5			-								
77         Michael Bennett         DE         6-4         274         11/13/85         32         10         Texas A&M         Alief, TX         T-Sea-18           79         Brandon Brooks         6         6-5         335         8/19/89         29         7         Miami (OH)         Milwaukee, WI         FA-Hou-16           80         Jordan Matthews         WR         6-3         215         7/16/92         26         5         Vanderbilt         Madison, AL         FA-18           81         Kamar Aiken         WR         6-2         216         5/30/89         29         6         Central Florida         Hollywood, FL         FA-18           83         Joshua Perkins         TE         6-3         223         8/5/93         25         2         Washington         Cerritos, CA         FA-18           86         Zach Ertz         TE         6-5         250         11/10/90         27         6         Stanford         Danville, CA         D2-13           88         Dallas Goedert         TE         6-5         256         1/3/95         23         R         South Dakota State         Britton, SD         D2-18           90         Treyvon Hester         DT         <				• •				-			
79         Brandon Brooks         6         6-5         335         8/19/89         29         7         Miami (OH)         Milwaukee, WI         FA-Hou-16           80         Jordan Matthews         WR         6-3         215         7/16/92         26         5         Vanderbilt         Madison, AL         FA-Hau           81         Kamar Aiken         WR         6-2         216         5/30/89         29         6         Central Florida         Hollywood, FL         FA-Ind           83         Joshua Perkins         TE         6-3         223         8/5/93         25         2         Washington         Cerritos, CA         FA-Ia           86         Zach Ertz         TE         6-5         250         11/10/90         27         6         Stanford         Danville, CA         D2-13           88         Dallas Goedert         TE         6-5         256         1/3/95         23         R         South Dakota State         Britton, SD         D2-13           90         Treyvon Hester         DT         6-2         304         9/21/92         26         2         Toledo         Penn Hills, PA         FA-18           91         Fletcher Cox         DT         6											
80         Jordan Matthews         WR         6-3         215         7/16/92         26         5         Vanderbilt         Madison, AL         FA-18           81         Kamar Aiken         WR         6-2         216         5/30/89         29         6         Central Florida         Hollywood, FL         FA-18           83         Joshua Perkins         TE         6-3         223         8/5/93         25         2         Washington         Cerritos, CA         FA-18           86         Zach Ertz         TE         6-5         250         11/10/90         27         6         Stanford         Danville, CA         D2-13           86         Dallas Goedert         TE         6-5         256         1/3/95         23         R         South Dakota State         Britton, SD         D2-13           80         Treyvon Hester         DT         6-2         304         9/21/92         26         2         Toledo         Penn Hills, PA         FA-18           90         Treyvon Hester         DT         6-4         310         12/13/90         27         7         Mississippi State         Yazoo City, MS         D1-12           94         Haloti Ngata         DT         <											
81         Kamar Aiken         WR         6-2         216         5/30/89         29         6         Central Florida         Hollywood, FL         FA-Ind-18           83         Joshua Perkins         TE         6-3         223         8/5/93         25         2         Washington         Cerritos, CA         FA-18           86         Zach Ertz         TE         6-5         250         11/10/90         27         6         Stanford         Danville, CA         D2-13           88         Dallas Goedert         TE         6-5         256         1/3/95         23         R         South Dakota State         Britton, SD         D2-13           90         Treyvon Hester         DT         6-2         304         9/21/92         26         2         Toledo         Penn Hills, PA         FA-18           91         Fletcher Cox         DT         6-4         310         12/13/90         27         7         Mississippi State         Yazoo City, MS         D1-12           94         Haloti Ngata         DT         6-4         340         1/21/84         34         13         Oregon         Salt Lake City, UT         FA-Det-18           96         Derek Barnett         DE											
83         Joshua Perkins         TE         6-3         223         8/5/93         25         2         Washington         Cerritos, CA         FA-18           86         Zach Ertz         TE         6-5         250         11/10/90         27         6         Stanford         Danville, CA         D2-13           88         Dallas Goedert         TE         6-5         256         1/3/95         23         R         South Dakota State         Britton, SD         D2-18           90         Treyvon Hester         DT         6-2         304         9/21/92         26         2         Toledo         Penn Hills, PA         FA-18           91         Fletcher Cox         DT         6-4         310         12/13/90         27         7         Mississippi State         Yazoo City, MS         D1-12           94         Haloti Ngata         DT         6-4         340         1/21/84         34         13         Oregon         Salt Lake City, UT         FA-Det-18           96         Derek Barnett         DE         6-3         259         6/25/96         22         2         Tennessee         Brentwood, TN         D1-17											
86         Zach Ertz         TE         6-5         250         11/10/90         27         6         Stanford         Danville, CA         D2-13           88         Dallas Goedert         TE         6-5         256         1/3/95         23         R         South Dakota State         Britton, SD         D2-18           90         Treyvon Hester         DT         6-2         304         9/21/92         26         2         Toledo         Penn Hills, PA         FA-18           91         Fletcher Cox         DT         6-4         310         12/13/90         27         7         Mississippi State         Yazoo City, MS         D1-12           94         Haloti Ngata         DT         6-4         340         1/21/84         34         13         Oregon         Salt Lake City, UT         FA-Det-18           96         Derek Barnett         DE         6-3         259         6/25/96         22         2         Tennessee         Brentwood, TN         D1-17											
88         Dallas Goedert         TE         6-5         256         1/3/95         23         R         South Dakota State         Britton, SD         D2-18           90         Treyvon Hester         DT         6-2         304         9/21/92         26         2         Toledo         Penn Hills, PA         FA-18           91         Fletcher Cox         DT         6-4         310         12/13/90         27         7         Mississippi State         Yazoo City, MS         D1-12           94         Haloti Ngata         DT         6-4         340         1/21/84         34         13         Oregon         Salt Lake City, UT         FA-Det-18           96         Derek Barnett         DE         6-3         259         6/25/96         22         2         Tennessee         Brentwood, TN         D1-17											
91         Fletcher Cox         DT         6-4         310         12/13/90         27         7         Mississippi State         Yazoo City, MS         D1-12           94         Haloti Ngata         DT         6-4         340         1/21/84         34         13         Oregon         Salt Lake City, UT         FA-Det-18           96         Derek Barnett         DE         6-3         259         6/25/96         22         2         Tennessee         Brentwood, TN         D1-17		Dallas Goedert									
94         Haloti Ngata         DT         6-4         340         1/21/84         34         13         Oregon         Salt Lake City, UT         FA-Det-18           96         Derek Barnett         DE         6-3         259         6/25/96         22         2         Tennessee         Brentwood, TN         D1-17	90	Treyvon Hester	DT	6-2	304		26	2	Toledo		FA-18
96 Derek Barnett DE 6-3 259 6/25/96 22 2 Tennessee Brentwood, ŤN D1-17	91	Fletcher Cox	DT	6-4	310	12/13/90			Mississippi State	Yazoo City, MS	D1-12
									Oregon	Salt Lake City, UT	
97 Destiny Vaeao DT 6-4 299 1/15/94 24 3 Washington State Pago Pago, AS UDFA-16											
	97	Destiny Vaeao	DT	6-4	299	1/15/94	24	3	Washington State	Pago Pago, AS	UDFA-16

	PRACTICE SQUAD											
37	Tre Sullivan	S	6-0	200	11/1/93	24	1	Shepherd	Brandywine, MD	UDFA-17		
39	Chandon Sullivan	CB	5-11	195	8/7/96	22	R	Georgia State	Winder, GA	UDFA-18		
49	Kyle Wilson	LB	6-0	231	11/2/95	22	R	Arkansas State	Wichita, KS	UDFA-18		
52	Asantay Brown	LB	6-0	215	2/3/95	23	R	Western Michigan	Muskegon, MI	UDFA-18		
63	Josh Andrews	С	6-2	311	6/21/91	27	3	Oregon State	Ontario, CA	FA-18		
84	Dorren Miller	WR	6-0	196	8/3/94	24	R	Carson-Newman	Lilburn, GA	FA-18		
85	Billy Brown	TE	6-4	255	3/20/93	25	1	Shepherd	Gaithersburg, MD	UDFA-17		
89	Braxton Miller	WR	6-2	215	11/30/92	25	3	Ohio State	Huber Heights, OH	FA-18		
95	Joe Ostman	DE	6-3	259	7/12/95	23	R	Central Michigan	St. Ignace, MI	UDFA-18		
98	Bruce Hector	DT	6-2	296	10/7/94	24	R	South Florida	Tampa, FL	UDFA-18		

	RESERVE/NON-FOOTBALL INJURY												
93	Tim Jernigan	DT	6-2	295	9/24/92	26	5	Florida State	Lake City, FL	T-Bal-17			
	RESERVE/PHYSICALLY UNABLE TO PERFORM												
42	Chris Maragos	S	5-10	200	1/6/87	31	9	Wisconsin	Racine, WI	FA-Sea-14			
					INJ	URED RE	SERVE						
10	Mack Hollins	WR	6-4	221	9/16/93	25	2	North Carolina	Rockville, MD	D4a-17			
14	Mike Wallace	WR	6-0	200	8/1/86	32	10	Mississippi	New Orleans, LA	FA-Bal-18			
23	Rodney McLeod	S	5-10	195	6/23/90	28	7	Virginia	Hyattsville, MD	FA-LAR-16			
82	Richard Rodgers	TE	6-4	257	1/22/92	26	5	California	Shrewsbury, MA	FA-GB-18			
-	Elie Bouka	CB	6-1	205	8/15/92	26	2	Calgary	Laval, QC, Canada	FA-18			
-	Paul Worrilow	LB	6-0	230	5/1/90	28	6	Delaware	Wilmington, DE	FA-Det-18			

## **POSITIONAL ROSTER**

	NO	NAME	POS	HT	WT	DOB	AGE	EXP	COLLEGE	HOMETOWN	HOW ACQ
	7	Nate Sudfeld	QB	6-6	227	10/7/93	25	3	Indiana	Modesto, CA	FA-17
8	9	Nick Foles	QB	6-6	243	1/20/89	29	7	Arizona	Austin, TX	FA-KC-17
	11	Carson Wentz	QB	6-5	237	12/30/92	25	3	North Dakota State	Bismarck, ND	D1-16
	26	Jay Ajayi	RB	6-0	223	6/15/93	25	4	Boise State	Frisco, TX	T-Mia-17
	28	Wendell Smallwood	RB	5-10	208	1/20/94	24	3	West Virginia	Elkton, MD	D5a-16
B	30	Corey Clement	RB	5-10	220	11/2/94	23	2	Wisconsin	Glassboro, NJ	UDFA-17
	33	Josh Adams	RB	6-2	225	10/29/96	21	R	Notre Dame	Warrington, PA	UDFA-18
	43	Darren Sproles	RB	5-6	190	6/20/83	35	14	Kansas State	Olathe, KS	T-NO-14
	13	Nelson Agholor	WR	6-0	198	5/24/93	25	4	USC	Tampa, FL	D1-15
	16	DeAndre Carter	WR	5-8	190	4/10/93	25	1	Sacramento State	Fremont, CA	FA-18
۶	17	Alshon Jeffery	WR	6-3	218	2/14/90	28	7	South Carolina	St. Matthews, SC	FA-Chi-17
-	18	Shelton Gibson	WR	5-11	191	3/20/95	23	2	West Virginia	Cleveland, OH	D5a-17
	80	Jordan Matthews	WR	6-3	215	7/16/92	26	5	Vanderbilt	Madison, AL	FA-18
	81	Kamar Aiken	WR	6-2	216	5/30/89	29	6	Central Florida	Hollywood, FL	FA-Ind-18
	83	Joshua Perkins	TE	6-3	223	8/5/93	25	2	Washington	Cerritos, CA	FA-18
H	86	Zach Ertz	TE	6-5	250	11/10/90	27	6	Stanford	Danville, CA	D2-13
	88	Dallas Goedert	TE	6-5	256	1/3/95	23	R	South Dakota State	Britton, SD	D2-18
	61	Stefen Wisniewski	G/C	6-3	305	3/22/89	29	8	Penn State	Pittsburgh, PA	FA-Jax-16
	62	Jason Kelce	С	6-3	295	11/5/87	30	8	Cincinnati	Cleveland, OH	D6a-11
ш	65	Lane Johnson	т	6-6	317	5/8/90	28	6	Oklahoma	Groveton, TX	D1-13
<b>OFFENSIVE LINE</b>	67	Chance Warmack	G	6-2	323	9/14/91	27	6	Alabama	Atlanta, GA	FA-Ten-17
ž	68	Jordan Mailata	т	6-8	346	3/31/97	21	R		Sydney, Australia	D7-18
ES	69	Matt Pryor	G/T	6-7	332	12/16/94	23	R	TCU	Lakewood, CA	D6-18
Ь.	71	Jason Peters	т	6-4	328	1/22/82	36	15	Arkansas	Queen City, TX	T-Buf-09
	72	Halapoulivaati Vaitai	т	6-6	320	6/16/93	25	3	TCU	Haltom, TX	D5b-16
	73	Isaac Seumalo	0L	6-4	303	10/29/93	24	3	Oregon State	Corvallis, OR	D3-16
	79	Brandon Brooks	G	6-5	335	8/19/89	29	7	Miami (OH)	Milwaukee, WI	FA-Hou-16
	55	Brandon Graham	DE	6-2	265	4/3/88	30	9	Michigan	Detroit, MI	D1-10
	56	Chris Long	DE	6-3	270	3/28/85	33	11	Virginia	Charlottesville, VA	FA-NE-17
INE	75	Josh Sweat	DE	6-5	251	3/29/97	21	R	Florida State	Chesapeake, VA	D4b-18
DEFENSIVE LINE	77	Michael Bennett	DE	6-4	274	11/13/85	32	10	Texas A&M	Alief, TX	T-Sea-18
ISN	90	Treyvon Hester	DT	6-2	304	9/21/92	26	2	Toledo	Penn Hills, PA	FA-18
EFE	91	Fletcher Cox	DT	6-4	310	12/13/90	27	7	Mississippi State	Yazoo City, MS	D1-12
	94	Haloti Ngata	DT	6-4	340	1/21/84	34	13	Oregon _	Salt Lake City, UT	FA-Det-18
	96	Derek Barnett	DE	6-3	259	6/25/96	22	2	Tennessee	Brentwood, TN	D1-17
	97	Destiny Vaeao	DT	6-4	299	1/15/94	24	3	Washington State	Pago Pago, AS	UDFA-16
	47	Nathan Gerry	LB	6-2	230	2/23/95	23	2	Nebraska	Sioux Falls, SD	D5b-17
	50 52	LaRoy Reynolds Nigel Bradham	LB	6-1	240	11/3/90	27	6	Virginia Electido State	Norfolk, VA	FA-Atl-18
9	53 54	•	LB	6-2	241 220	9/4/89 5/14/9/	29 24	7	Florida State	Crawfordville, FL	FA-Buf-16
	54 57	Kamu Grugier-Hill D.J. Alexander	LB LB	6-2 6-2	230 233	5/16/94 9/30/91	24 27	3 4	Eastern Illinois Orogon State	Honolulu, HI Palm Desert, CA	W-NE-16 W-Sea-18
	57 58	Jordan Hicks	LB	6-2 6-1	233	6/27/92	27	4	Oregon State Texas	Cincinnati, OH	w-Sea-18 D3-15
	21	Ronald Darby	CB	5-11	236 193	1/2/94	26	4	Florida State	Oxon Hill, MD	T-Buf-17
	21	Sidney Jones	СВ	6-0	173	5/21/96	24	4	Washington	Diamond Bar, CA	D2-17
CKS	24	Corey Graham	S	6-0	196	5/21/98 7/25/85	33	12	New Hampshire	Buffalo, NY	FA-17
DEFENSIVE BACKS	24	Malcolm Jenkins	S	6-0	204	12/20/87	30	10	Ohio State	Piscataway, NJ	FA-N0-14
SIVE	27	Avonte Maddox	CB	5-9	184	3/31/96	22	R	Pittsburgh	Detroit, MI	D4a-18
ENS	31	Jalen Mills	СВ	6-0	191	4/6/94	24	3	LSU	DeSoto, TX	D4a-16
DE	32	Rasul Douglas	СВ	6-2	209	8/29/95	24	2	West Virginia	East Orange, NJ	D7a-10 D3-17
	36	Deiondre' Hall	S	6-2	206	5/31/94	24	3	Northern Iowa	Blue Springs, MO	T-Chi-18
	1	Cameron Johnston	P	5-11	194	2/24/92	26	1	Ohio State	Geelong, Australia	FA-18
ST	4	Jake Elliott	ĸ	5-9	167	1/21/95	23	2	Memphis	La Grange, IL	PS-Cin-17
	45	Rick Lovato	LS	6-2	249	9/9/92	26	2	Old Dominion	Middletown, NJ	FA-16
			-	_						.,	

## **ROSTER BREAKDOWN**

	HOW ACQUIRED	
Year	<u>Player</u>	Acq
2009	Jason Peters	T-Buf
2010	Brandon Graham	D1
2011	Jason Kelce	D6a
2012	Fletcher Cox	D1
2013	Lane Johnson	D1
	Zach Ertz	D2
2014	Malcolm Jenkins	FA-NO
	Chris Maragos (PUP)	FA-Sea
2015	Darren Sproles	T-NO
2015	Nelson Agholor Jordan Hicks	D1 D3
2016	Carson Wentz	D3
2010	Isaac Seumalo	D3
	Wendell Smallwood	D5a
	Halapoulivaati Vaitai	D5b
	Jalen Mills	D7a
	Nigel Bradham	FA-Buf
	Brandon Brooks	FA-Hou
	Rodney McLeod (IR)	FA-LAR
	Stefen Wisniewski	FA-Jax
	Rick Lovato	FA
	Destiny Vaeao	UDFA
	Kamu Grugier-Hill	W-NE
2017	Derek Barnett	D1
	Sidney Jones	D2
	Rasul Douglas	D3
	Mack Hollins (IR) Shelton Gibson	D4a D5a
	Nathan Gerry	D5a D5b
	Nick Foles	FA-KC
	Alshon Jeffery	FA-Chi
	Chris Long	FA-NE
	Chance Warmack	FA-Ten
	Corey Graham	FA
	Nate Sudfeld	FA
	Corey Clement	UDFA
	Jay Ajayi	T-Mia
	Ronald Darby	T-Buf
	Tim Jernigan (NFI)	T-Bal
	Jake Elliott	PS-Cin
2018	Dallas Goedert	D2
	Avonte Maddox	D4a
	Josh Sweat	D4b D6
	Matt Pryor Jordan Mailata	D8 D7
	Kamar Aiken	FA-Ind
	Haloti Ngata	FA-Ind FA-Det
	LaRoy Reynolds	FA-Atl
	Richard Rodgers (IR)	FA-GB
	Mike Wallace (IR)	FA-Bal
	Paul Worrilow (IR)	FA-Det
	Elie Bouka (IR)	FA
	DeAndre Carter	FA
	Treyvon Hester	FA
	Cameron Johnston	FA
	Jordan Matthews	FA
	Joshua Perkins	FA
	Josh Adams	UDFA
	Michael Bennett	T-Sea
	Deiondre' Hall	T-Chi
	D.J. Alexander	W-Sea

	BY DRAFT ROU	ND	
Rd	Player	Team	Year
1st	Haloti Ngata	Bal	2006
150	Chris Long	StL	2008
	Malcolm Jenkins	NO	2009
	Brandon Graham	Phi	2010
	Fletcher Cox	Phi	2010
	Lane Johnson	Phi	2012
	Chance Warmack	Ten	2013
	Nelson Agholor	Phi	2015
	Carson Wentz	Phi	2016
	Derek Barnett	Phi	2017
2nd	Stefen Wisniewski	0ak	2011
	Alshon Jeffery	Chi	2012
	Zach Ertz	Phi	2013
	Tim Jernigan (NFI)	Bal	2014
	Jordan Matthews	Phi	2014
	Ronald Darby	Buf	2015
	Sidney Jones	Phi	2017
	Dallas Goedert	Phi	2018
3rd	Mike Wallace (IR)	Pit	2009
	Brandon Brooks	Hou	2012
	Nick Foles	Phi	2012
	Richard Rodgers (IR)	GB	2014
	Jordan Hicks	Phi	2015
	Isaac Seumalo	Phi	2016
	Rasul Douglas	Phi	2017
4th	Darren Sproles	SD	2005
	Nigel Bradham	Buf	2012
	Deiondre' Hall	Chi	2016
	Mack Hollins (IR)	Phi	2017
	Avonte Maddox	Phi	2018
	Josh Sweat	Phi	2018
5th	Corey Graham	Chi	2007
0111	Jay Ajayi	Mia	2015
	D.J. Alexander	KC	2015
	Wendell Smallwood	Phi	2016
	Halapoulivaati Vaitai	Phi	2016
	Jake Elliott	Cin	2017
	Nathan Gerry	Phi	2017
	Shelton Gibson	Phi	2017
6th		Phi	2017
oth	Jason Kelce	NE	
	Kamu Grugier-Hill		2016
	Nate Sudfeld	Was	2016
	Matt Pryor	Phi	2018
7th	Jalen Mills	Phi	2016
	Treyvon Hester	0ak	2017
	Jordan Mailata	Phi	2018
FA	Jason Peters	Buf	2004
	Michael Bennett	Sea	2009
	Chris Maragos (PUP)	SF	2010
	Kamar Aiken	Buf	2011
	Rodney McLeod (IR)	StL	2012
	LaRoy Reynolds	Jax	2013
	Paul Worrilow (IR)	Atl	2013
	DeAndre Carter	Bal	2015
	Rick Lovato	Chi	2015
	Elie Bouka (IR)	Ari	2016
	Joshua Perkins	Atl	2016
	Destiny Vaeao	Phi	2016
	Corey Clement	Phi	2017
	Cameron Johnston	Phi	2017
	Josh Adams	Phi	2018

BY	EXPERIE	NCE	
<u>Player</u>	Exp	<u>G/S</u>	w/Phi
Jason Peters	15	181/171	116/116
Darren Sproles	14	172/29	50/10
Haloti Ngata	13	171/168	4/3
Corey Graham	12	176/67	19/3
Chris Long	11	151/103	21/1
Michael Bennett	10	130/91	5/1
Malcolm Jenkins	10	140/132	69/69
Mike Wallace (IR) Brandon Graham	10 9	144/124 116/59	2/2
Chris Maragos (PUP	-	99/3	53/3
Jason Kelce	8	99/99	00/0
Stefen Wisniewski	8	112/97	35/21
Nigel Bradham	7	92/73	35/35
Brandon Brooks	7	85/79	35/35
Fletcher Cox	7	98/92	
Nick Foles	7	51/41	37/29
Alshon Jeffery	7	81/74	18/18
Rodney McLeod (IR)		97/81	33/33
Kamar Aiken	6	70/28	4/1
Zach Ertz Lane Johnson	6	80/45 70/70	
LaRoy Reynolds	6	70/70	5/0
Chance Warmack	6	59/51	11/3
Paul Worrilow (IR)	6	72/52	0/0
Tim Jernigan (NFI)	5	58/39	15/15
Jordan Matthews	5	59/44	49/37
<b>Richard Rodgers (IR</b>	1) 5	63/24	0/0
Nelson Agholor	4	49/41	
Jay Ajayi	4	42/23	11/4
D.J. Alexander	4	49/1	5/0
Ronald Darby	4	42/41	13/12
Jordan Hicks	4	36/33	
Kamu Grugier-Hill	3	33/4	( 10
Deiondre' Hall Jalen Mills	3 3	14/0 36/22	4/0
Jalen Mills Isaac Seumalo	3	36/22	
Wendell Smallwood	-	26/7	
Nate Sudfeld	3	1/0	
Carson Wentz	3	32/32	
Destiny Vaeao	3	32/2	
Halapoulivaati Vaita	ni 3	28/16	
Derek Barnett	2	19/4	
Elie Bouka (IR)	2	0/0	
Corey Clement	2	19/0	
Rasul Douglas	2	19/5	
Jake Elliott	2	20/0	
Nathan Gerry	2	15/2	
Shelton Gibson Treyvon Hester	2 2	10/0 15/1	1/0
Mack Hollins (IR)	2	15/1	1/0
Rick Lovato	2	28/0	24/0
Joshua Perkins	2	13/2	5/1
DeAndre Carter	- 1	4/1	
Cameron Johnston	1	5/0	
Sidney Jones	1	6/0	
Josh Adams	R	3/0	
Dallas Goedert	R	5/2	
Avonte Maddox	R	5/1	
Jordan Mailata	R	0/0	
Matt Pryor	R	0/0	
Josh Sweat	R	1/0	

# 2018 GAME-BY-GAME STARTERS

	OFFENSE													
	QВ	RB	WR	WR	WR/TE	TE	TE	u	LG	C	RG	RT		
Ati	Foles	Ajayi	Wallace	Agholor	Carter	Ertz		Peters	Wisniewski	Kelce	Brooks	Johnson		
@TB	Foles	Ajayi	Wallace	Agholor	Aiken	Ertz		Peters	Wisniewski	Kelce	Brooks	Johnson		
Ind	Wentz	Smallwood	Agholor		Perkins	Ertz	Goedert	Peters	Wisniewski	Kelce	Brooks	Johnson		
@Ten	Wentz	Ajayi	Jeffery	Agholor		Ertz	Goedert	Peters	Wisniewski	Kelce	Brooks	Johnson		
Min	Wentz	Ajayi	Jeffery	Agholor	Matthews	Ertz		Peters	Seumalo	Kelce	Brooks	Johnson		
@NYG														
Car														
@Jax														
Dal														
@NO														
NYG														
Was														
@Dal														
@LAR														
Hou														
@Was														

	DEFENSE													
	DE	DT	DT	DE	OLB	MLB	OLB	CB	CB	CB/LB/S	S	S		
Ati	Graham	Cox	Vaeao	Barnett		Hicks	Gerry	Darby	Mills	Graham	Jenkins	McLeod		
@TB	Graham	Cox	Ngata	Barnett	Bradham	Hicks	Grugier-Hill	Darby	Mills		Jenkins	McLeod		
Ind	Graham	Cox	Ngata	Barnett	Bradham	Hicks	Grugier-Hill	Darby	Mills		Jenkins	McLeod		
@Ten	Graham	Cox	Ngata	Barnett	Bradham	Hicks	Grugier-Hill	Darby	Mills		Jenkins	Graham		
Min	Graham	Cox	Vaeao	Bennett	Bradham	Hicks	Grugier-Hill	Darby	Mills		Jenkins	Maddox		
@NYG														
Car														
@Jax														
Dal														
@NO														
NYG														
Was														
@Dal														
@LAR														
Hou														
@Was														

# **2018 PARTICIPATION CHART**

PLAYER	Atl	@TB	Ind	@Ten	Min	@NYG	Car	@Jax	Dal	@NO	NYG	Was	@Dal	@LAR	Hou	@Was	G/S	IA	DNP
Adams, Josh	PS	PS	Р	Р	Р												3/0		
Agholor, Nelson	WR	WR	WR	WR	WR												5/5		
Aiken Kamar	Х	WR	Р	Р	Р												4/1		
Ajayi, Jay	Р	RB	IA	RB	RB												4/3	1	
Alexander, D.J.	Р	Р	Р	Р	Р												5/0		
Barnett, Derek	DE	DE	DE	DE	IA												4/4	1	
Bennett, Michael	Р	Р	Р	Р	DE												5/1		
Bouka, Elie	IR	IR	IR	IR	IR												0/0		
Bradham, Nigel	SUSP	LB	LB	LB	LB												4/4		
Brooks, Brandon	RG	RG	RG	RG	RG												5/5		
Carter, DeAndre	WR	Р	PS	Р	Р												4/1		
Clement, Corey	Р	Р	Р	IA	DNP												3/0	1	1
Cox, Fletcher	DT	DT	DT	DT	DT												5/5		
Darby, Ronald	CB	СВ	CB	CB	СВ												5/5		
Douglas, Rasul	Р	P	P	P	P												5/0		
Elliott, Jake	P	P	P	P	P												5/0		
Ertz, Zach	TE	TE	TE	TE	TE												5/5		
Foles, Nick	QB	QB	DNP	DNP	DNP												2/2		3
Gerry, Nathan	LB	P	P P	P	P												5/1		
Gibson, Shelton	P P	P	TE	P TE	P												5/0 5/2		
Goedert, Dallas	DE	DE	DE	DE	DE												5/2		
Graham, Brandon	S	P	P	S	P												5/5		
Graham, Corey Grugier-Hill, Kamu	P	LB	LB	LB	LB												5/2		
Hall, Deiondre'	SUSP	P	P	P	P												5/4 4/0		
Hector, Bruce	P	P	P	P	X												4/0		
Hester, Treyvon	X	PS	PS	PS	P												1/0		
Hicks, Jordan	LB	LB	LB	LB	LB												5/5		
Hollins, Mack	IR	IR	IR	IR	IR												0/0		
Jeffery, Alshon	IA	IA	IA	WR	WR												2/2	3	
Jenkins, Malcolm	S	S	S	S	S												5/5		
Jernigan, Tim	NFI	NFI	NFI	NFI	NFI												0/0		
Johnson, Lane	RT	RT	RT	RT	RT												5/5		
Johnston, Cameron	Р	Р	Р	Р	Р												5/0		
Jones, Sidney	Р	Р	Р	Р	Р												5/0		
Kelce, Jason	С	С	С	С	С												5/5		
Long, Chris	Р	Р	Р	Р	Р												5/0		
Lovato, Rick	Р	Р	Р	Р	Р												5/0		
Maddox, Avonte	Р	Р	Р	Р	S												5/1		
Mailata, Jordan	IA	IA	IA	IA	IA												0/0	5	
Maragos, Chris	PUP	PUP	PUP	PUP	PUP												0/0		
Matthews, Jordan	Х	Х	P	Р	WR												3/1		
McLeod, Rodney	S	S	S	IR	IR												3/3		
Mills, Jalen	СВ	СВ	СВ	СВ	СВ												5/5		
Ngata, Haloti	Р	DT	DT	DT	IA												4/3	1	
Perkins, Joshua	P	P	TE	P	P												5/1		
Peters, Jason	LT	LT	LT	LT	LT												5/5		
Pryor, Matt	IA	IA	IA	IA	IA												0/0	5	
Reynolds, LaRoy	P	P	P	P	P												5/0		
Rodgers, Richard	IR	IR	IR	IR	IR												0/0		
Seumalo, Isaac	P	P	P	P	LG												5/1		
Sinclair, Gannon Smallwood, Wendell	IR P	X P	X RB	X P	X P												0/0 5/1		
	RB	IA			IA														
Sproles, Darren Sudfeld, Nate	DNP	DNP	IA IA	IA IA	IA IA												1/1 0/0	4	2
Sullivan, Tre	P	PS	PS	PS	PS												1/0		
Sweat, Josh	IA	IA	DNP	IA	PS												1/0	3	1
Vaeao, Destiny	DT	P	P	P	DT												5/2		
Vaitai, Halapoulivaati	P	Р	Р	P	P												5/2		
Wallace, Mike	WR	WR	IR	IR	IR												2/2		
Warmack, Chance	IA	IA	IA	IA	IA												0/0	5	
Weathersby, Toby	IR	IR	IR	IR	X												0/0		
Wentz, Carson	IA	IA	QB	QB	QB												3/3	2	
Wheaton, Markus	P	X	X	X	X												1/0		
Wisniewski, Stefen	LG	LG	LG	LG	P												5/4		
Worrilow, Paul	IR	IR	IR	IR	IR												0/0		
						I	I	1		1	L	L	L			1	3,5	-	

POSITION - start P - played (did not start) IA - inactive IR - Injured Reserve DNP - dressed but did not play PS - practice squad member PUP - Reserve/Physically Unable to Perform NFI - Reserve/Non-Football Injury SUSP - Reserve/Commissioner Exempt X - not with team EX - roster exemption

## **2018 SNAP COUNTS**

	OFFENSE	Ati	@TB	Ind	@Ten	Min	@NYG	Car	@Jax	Dal	@NO	NYG	Was	@Dal	@LAR	Hou	@Was	Snaps	Pct
	TOTAL PLAYS	72	79	82	78	59												370	
	Carson Wentz	IA	IA	82	78	59												219	<b>59%</b>
B,	Nick Foles	72	79	DNP	DNP	DNP												151	41%
	Nate Sudfeld	DNP	DNP	IA	IA	IA												0	0%
	Jay Ajayi	29	22	IA	41	29												121	33%
	Wendell Smallwood	1	24	29	36	29												119	32%
8	Corey Clement	13	33	45	IA	DNP												91	25%
	Darren Sproles	29	IA	IA	IA	IA												29	8%
	Josh Adams	PS	PS	8	1	1												10	3%
	Nelson Agholor	68	72	80	72	52												344	93%
	Alshon Jeffery	IA	IA	IA	65	54												119	32%
	Kamar Aiken	Х	62	45	9	1												117	32%
	Jordan Matthews	Х	Х	33	47	22												102	28%
M	Mike Wallace	66	7	IR	IR	IR												73	20%
	DeAndre Carter	53	19	PS	0	0												72	19%
	Shelton Gibson	4	35	1	3	9												52	14%
	Markus Wheaton	2	Х	Х	X	Х												2	1%
	Mack Hollins	IR	IR	IR	IR	IR												0	0%
	Zach Ertz	70	74	81	76	57												358	<b>97</b> %
	Dallas Goedert	17	17	55	31	35												155	42%
H	Joshua Perkins	4	26	31	8	1												70	19%
	Richard Rodgers	IR	IR	IR	IR	IR												0	0%
	Gannon Sinclair	IR	Х	Х	Х	Х												0	0%
	Lane Johnson	72	79	82	78	59												370	100%
	Brandon Brooks	72	79	82	77	59												369	<b>99%</b>
	Jason Kelce	71	79	82	78	59												369	<b>99%</b>
١	Stefen Wisniewski	72	79	82	78	0												311	84%
	Jason Peters	71	8	82	78	55												294	79%
S	Halapoulivaati Vaitai	1	71	0	0	9												81	22%
<b>OFFENSIVE LINE</b>	Isaac Seumalo	5	4	2	2	59												72	19%
	Jordan Mailata	IA	IA	IA	IA	IA												0	0%
	Matt Pryor	IA	IA	IA	IA	IA												0	0%
	Chance Warmack	IA	IA	IA	IA	IA												0	0%
	Toby Weathersby	IR	IR	IR	IR	Х												0	0%

	DEFENSE	Atl	@TB	Ind	@Ten	Min	@NYG	Car	@Jax	Dal	@NO	NYG	Was	@Dal	@LAR	Hou	@Was	Snaps	Pct
	TOTAL PLAYS	70	58	59	71	62												320	
	Fletcher Cox	65	46	52	60	53												276	86%
	Brandon Graham	46	39	34	41	52												212	66%
	Michael Bennett	45	24	35	36	49												189	<b>59%</b>
NE N	Derek Barnett	40	35	38	54	IA												167	52%
DEFENSIVE LINE	Chris Long	39	25	36	29	29												158	<b>49</b> %
SIV	Destiny Vaeao	27	23	13	21	46												130	41%
EN	Haloti Ngata	17	36	27	37	IA												117	37%
	Bruce Hector	7	3	2	6	Х												18	6%
	Treyvon Hester	X	PS	PS	PS	11												11	3%
	Josh Sweat	IA	IA	DNP	IA	8												8	3%
	Tim Jernigan	NFI	NFI	NFI	NFI	NFI												0	0%
	Jordan Hicks	70	58	59	71	62												320	100%
	Nigel Bradham	SUSP	47	41	57	59												204	64%
	Kamu Grugier-Hill	28	22	9	18	20												97	30%
3	Nathan Gerry	26	4	0	1	0												31	10%
	LaRoy Reynolds	1	0	0	0	1												2	1%
	D.J. Alexander	0	0	0	0	0												0	0%
	Paul Worrilow	IR	IR	IR	IR	IR												0	0%
	Malcolm Jenkins	70	58	59	70	62												319	<b>99%</b>
	Jalen Mills	67	58	55	71	62												313	<b>98%</b>
	Ronald Darby	65	54	59	70	60												308	<b>96%</b>
KS	Sidney Jones	45	31	46	48	40												210	66%
AC	Corey Graham	40	16	47	71	3												177	55%
	Rodney McLeod	70	58	34	IR	IR												162	51%
ISI	Avonte Maddox	0	0	0	20	62												82	26%
DEFENSIVE BACKS	Rasul Douglas	2	1	3	0	3												9	3%
B	Elie Bouka	IR	IR	IR	IR	IR												0	0%
	Deiondre' Hall	SUSP	0	0	0	0												0	0%
	Chris Maragos	PUP	PUP	PUP	PUP	PUP												0	0%
	Tre Sullivan	0	PS	PS	PS	PS												0	0%

## **2018 SNAP COUNTS**

SPECIAL TEAMS	Atl	@TB	Ind	@Ten	Min	@NYG	Car	@Jax	Dal	@NO	NYG	Was	@Dal	@LAR	Hou	@Was	Snaps	Pct
TOTAL PLAYS	27	28	28	31	27												141	
Reynolds, LaRoy	22	20	23	26	24												115	82%
Grugier-Hill, Kamu	22	20	19	26	24												111	79%
Alexander, D.J.	22	19	19	22	24												106	75%
Maddox, Avonte	23	24	23	20	11												101	72%
Gerry, Nathan	22	20	19	22	13												96	68%
Smallwood, Wendell	17	19	18	19	9												82	58%
Perkins, Joshua	2	16	19	24	20												81	57%
Gibson, Shelton	22	9	13	17	11												72	51%
Douglas, Rasul	10	12	11	11	13												57	40%
Goedert, Dallas	6	9	10	11	9												45	32%
Johnston, Cameron	10	9	8	11	7												45	32%
Lovato, Rick	10	9	8	11	7												45	32%
Aiken, Kamar	0	8	5	16	14												43	30%
Elliott, Jake	6	8	10	10	8												42	30%
Jenkins, Malcolm	7	8	8	8	11												42	30%
Graham, Corey	12	9	10	6	4												41	29%
Vaeao, Destiny	5	8	9	9	10												41	<b>29%</b>
Clement, Corey	18	12	6	IA	DNP												36	26%
Hall, Deiondre'	0	6	6	11	11												34	24%
Mills, Jalen	4	4	8	6	9												31	22%
Graham, Brandon	3	4	5	3	7												22	16%
Hicks, Jordan	3	4	4	4	7												22	16%
McLeod, Rodney	9	8	4	IR	IR												21	15%
Jones, Sidney	0	6	6	5	3												20	14%
Brooks, Brandon	2	4	5	5	3												19	13%
Johnson, Lane	2	4	4	6	3												19	13%
Seumalo, Isaac	2	4	5	5	3												19	13%
Vaitai, Halapoulivaati	2	4	5	5	3												19	13%
Wisniewski, Stefen	2	4	5	5	3												19	13%
Barnett, Derek	3	4	4	4	IA												15	11%
Ngata, Haloti	3	4	4	4	IA												15	11%
Carter, DeAndre	0	0	PS	5	8												13	<b>9</b> %
Sullivan, Tre	13	PS	PS	PS	PS												13	<b>9</b> %
Hector, Bruce	0	4	4	4	Х												12	<b>9</b> %
Long, Chris	3	4	0	0	0												7	5%
Sweat, Josh	IA	IA	DNP	IA	7												7	5%
Hester, Treyvon	Х	PS	PS	PS	6												6	4%
Sproles, Darren	6	0	IA	IA	IA												6	4%
Bennett, Michael	3	0	0	0	1												4	3%
Adams, Josh	PS	PS	0	0	3												3	2%
Agholor, Nelson	0	1	0	0	0												1	1%
Bradham, Nigel	SUSP	0	1	0	0												1	1%
Ertz, Zach	0	0	0	0	1												1	1%
Wheaton, Markus	1	Х	X	X	Х												1	1%

# **2018 PERSONNEL MOVES**



- January 3: Signed the following players to reserve/future contracts: CB Elie Bouka, P Cameron Johnston, WR Marquess Wilson and TE Adam Zaruba
- January 9: Signed C Jon Toth to reserve/future contract
- January 15: Signed TE Joshua Perkins to reserve/future contract
- February 7: Signed WR Rashard Davis, G Darrell Greene, CB D.J.
   Killings, S Tre Sullivan, WR Bryce Treggs and WR Greg Ward
- February 9: Signed TE Billy Brown
- February 13: Signed CB De'Vante Bausby
- February 14: Signed T Taylor Hart
- February 20: Signed DT Winston Craig
- March 7: Announced the following coaching staff changes: Promoted Mike Groh to offensive coordinator; promoted Duce Staley to assistant head coach/running backs coach; promoted Jeff Stoutland to offensive line coach/run game coordinator; promoted Press Taylor to quarterbacks coach; hired Gunter Brewer as wide receivers coach; hired Carson Walch as assistant wide receivers coach; promoted Trent Miles to offensive quality control/running backs; promoted Spencer Phillips to offensive quality control/quarterbacks
- March 13: Released TE Brent Celek
- March 14: Agreed to terms with LB Nigel Bradham on 5-year contract ... Acquired DE Michael Bennett and a 2018 7th-round draft choice from Seattle in exchange for WR Marcus Johnson and a 2018 5thround draft choice ... Acquired CB Daryl Worley from Carolina in exchange for WR Torrey Smith ... Agreed to terms with LB Corey Nelson on 1-year contract
- March 15: Signed DT Haloti Ngata to 1-year contract
- March 16: Released DE Vinny Curry
- March 22: Agreed to terms with WR Mike Wallace on 1-year contract
- April 3: Agreed to terms with LB Paul Worrilow on 1-year contract
- April 4: Agreed to terms with TE Richard Rodgers on 1-year contract
- April 15: Released CB Daryl Worley
- April 26: Acquired 2nd-round pick (52nd overall), 4th-round pick (125th overall) and 2019 2nd-round pick from Baltimore in exchange for 1st-round pick (32nd overall) and 4th-round pick (132nd overall)
- April 27: Acquired 2nd-round pick (49th overall) from Indianpaolis in exchange for 2nd-round pick (52nd overall) and 5th-round pick (169th overall) ... Selected TE Dallas Goedert (South Dakota State) in 2nd round (49th overall)
- April 28: Selected CB Avonte Maddox (Pittsburgh) in 4th round (125th overall) ... Selected DE Josh Sweat (Florida State) in 4th round (130th overall) ... Selected T/G Matt Pryor (TCU) in 6th round (206th overall) ... Acquired 7th-round pick (233rd overall) from New England in exchange for 7th-round pick (250th overall) and 2019 7th-round pick ... Selected T Jordan Mailata in 7th round (233rd overall) ... Agreed to terms with RB Darren Sproles on 1-year contract
- April 30: Waived/injured CB Elie Bouka ... Exercised 5th-year option on WR Nelson Agholor
- May 2: Signed WR Markus Wheaton to 1-year contract
- May 7: Signed QB Joe Callahan to 2-year contract
- May 9: Agreed to terms on 4-year contracts with five draft picks: TE Dallas Goedert (D2), CB Avonte Maddox (D4a), DE Josh Sweat (D4b), T/G Matt Pryor (D6), T Jordan Mailata (D7)
- May 11: Signed 15 UDFAs: RB Josh Adams, LB Asantay Brown, OL Aaron Evans, DE Danny Ezechukwu, DT Bruce Hector, WR Anthony Mahoungou, S Ryan Neal, DE Joe Ostman, OL Ian Park, S Jeremy Reaves, S Stephen Roberts, S Dominick Sanders, CB Chandon Sullivan, CB Jordan Thomas, OL Toby Weathersby
- May 14: Signed WR Tim Wilson ... Waived CB Jordan Thomas
- May 15: Signed LB LaRoy Reynolds ... Waived S Dominick Sanders
- May 22: Released LB Mychal Kendricks

- May 24: Signed LB Kyle Wilson
- June 13: Placed LB Paul Worrilow on Injured Reserve
- July 24: Released WR Marquess Wilson and waived CB Randall Goforth
- July 25: Signed by WR Kamar Aiken to 1-year contract
- July 26: Placed DE Brandon Graham, WR Alshon Jeffery and S Chris Maragos on Active/PUP List ... Placed DT Tim Jernigan and WR Bryce Treggs on Active/NFI List
- July 27: Signed DL Adam Reth
- July 28: Signed WR DeAndre Carter
- August 2: Activated WR Bryce Treggs from NFI List
- August 5: Signed S Corey Graham and TE Gannon Sinclair to 1-year contracts ... Waived S Ryan Neal ... Waived/injured TE Adam Zaruba
- August 6: Extended the contracts of Executive Vice President of Football Operations Howie Roseman and Head Coach Doug Pederson through the 2022 season
- August 11: Waived TE Adam Zaruba from Injured Reserve with an injury settlement
- August 12: Signed QB Christian Hackenberg ... Waived/injured OL Ian Park
- August 18: Signed WR Darius Prince ... Waived DL Adam Reth
- August 20: Activated DE Brandon Graham from PUP List
- August 25: Waived S Stephen Roberts
- August 26: Signed LB Jaboree Williams ... Released LB Corey Nelson
- August 27: Signed S Ironhead Gallon ... Waived WR Anthony Mahoungou
- August 28: Signed TE Anthony Denham
- September 1: Placed DT Tim Jernigan on Reserve/Non-Football Injury List ... Placed S Chris Maragos on Reserve/PUP List ... Released the following players: WR Kamar Aiken, DE Steven Means, WR Markus Wheaton ... Waived/injured the following players: CB D.J. Killings, TE Gannon Sinclair, OL Toby Weathersby ... Waived the following players: RB Josh Adams, CB De'Vante Bausby, LB Asantay Brown, TE Billy Brown, QB Joe Callahan, DT Winston Craig, WR Rashard Davis, TE Anthony Denham, OL Aaron Evans, DE Danny Ezechukwu, S Ironhead Gallon, G Darrell Greene, QB Christian Hackenberg, T Taylor Hart, RB Matt Jones, DE Joe Ostman, WR Darius Prince, RB Donnel Pumphrey, DT Elijah Qualls, S Jeremy Reaves, DT Aziz Shittu, CB Chandon Sullivan, C Jon Toth, WR Bryce Treggs, WR Greg Ward, LB Jaboree Williams, LB Kyle Wilson, WR Tim Wilson ... Acquired S Deiondre' Hall from Chicago in exchange for conditional 7th-round draft choice in 2019
- September 2: Claimed LB D.J. Alexander off waivers from Seattle ... Waived LB Joe Walker ... Signed the following players to the practice squad: RB Josh Adams, CB De'Vante Bausby, LB Asantay Brown, TE Billy Brown, DT Winston Craig, WR Rashard Davis, DE Joe Ostman, CB Chandon Sullivan, C Jon Toth, WR Greg Ward
- September 4: Signed WR Markus Wheaton ... Placed TE Richard Rodgers on Injured Reserve (knee) ... Signed LB Joe Walker to practice squad ... Released LB Asantay Brown from practice squad
- September 6: Placed WR Mack Hollins on Injured Reserve (groin)
- September 7: Waived S Tre Sullivan ... Signed DT Treyvon Hester to practice squad ... Released DT Winston Craig, WR Rashard Davis and WR Greg Ward from practice squad
- September 10: Signed WR Reggie Davis, WR Braxton Miller and WR Dorren Miller to practice squad ... Waived TE Billy Brown from practice squad
- September 11: Signed S Tre Sullivan to practice squad ... Released CB De'Vante Bausby from practice squad
- September 12: Signed WR Kamar Aiken ... Released WR Markus Wheaton

# **2018 PERSONNEL MOVES**



- September 19: Signed WR Jordan Matthews ... Placed WR Mike Wallace on Injured Reserve (ankle)
- September 20: Signed TE Billy Brown and WR DeAndre Carter to practice squad ... Released WR Reggie Davis from practice squad
- September 25: Signed C Josh Andrews to practice squad ... Released C Jon Toth from practice squad
- September 29: Promoted WR DeAndre Carter from practice squad to active roster ... Placed S Rodney McLeod on Injured Reserve (knee)
- October 2: Promoted DT Treyvon Hester to the active roster ... Waived DT Bruce Hector ... Signed LB Kyle Wilson to practice squad
- October 4: Signed DT Bruce Hector to practice squad

# **2018 REGULAR SEASON STATS**



<u>Rushing</u>	<u>No.</u>	<u>Yds</u>	<u>Avg.</u>	<u>Lg.</u>	<u>TD</u>
J.Ajayi	45	184	4.1	20	3
W.Smallwood	25	150	6.0	15	1
C.Clement	27	112	4.1	21	1
C.Wentz	10	44	4.4	11	0
J.Adams	7	29	4.1	16	0
N.Agholor	2	18	9.0	16	0
D.Sproles	5	10	2.0	5	0
N.Foles	4	7	1.8	4	0
Team	125	554	4.4	21	5
Opponents	99	332	3.4	33	2

<u>Receiving</u>	<u>No.</u>	<u>Yds</u>	<u>Avg.</u>	<u>Lg.</u>	<u>TD</u>
Z.Ertz	41	437	10.7	34	1
N.Agholor	29	212	7.3	50	1
D.Goedert	12	106	8.8	19	1
A.Jeffery	10	144	14.4	31	1
W.Smallwood	10	96	9.6	34	1
C.Clement	8	74	9.3	19	0
K.Aiken	6	53	8.8	18	0
J.Perkins	5	67	13.4	30	0
J.Ajayi	5	20	4.0	12	0
J.Matthews	4	81	20.3	56t	1
D.Sproles	4	22	5.5	9	0
S.Gibson	1	48	48.0	48	0
N.Foles	1	10	10.0	15	0
D.Carter	1	10	10.0	10	0
Team	113	1069	9.5	56t	4
Opponents	103	1161	11.3	75t	7

Interceptions	<u>No.</u>	<u>Yds</u>	<u>Avg.</u>	<u>Lg.</u>	<u>TD</u>
A.Maddox	1	23	23.0	23	0
R.Darby	1	16	16.0	16	0
R.Douglas	1	0	0.0	0	0
Team	3	39	13.0	23	0
Opponents	2	31	15.5	20	0

Sacks
F.Cox 3.0, D.Barnett 2.5, J.Hicks 1.5, M.Bennett 1.0,
N.Bradham 1.0, B.Graham 1.0, C.Long 1.0, H.Ngata
1.0, Team: 12.0, Opp: 17.0

<u>Fumbles</u>
Lost: C.Wentz 3, J.Ajayi 1, N.Foles 1, W.Smallwood 1, T.Sullivan 1, Total: 7
Opp. Recoveries: N.Bradham 1, J.Hicks 1, Total: 2

<u>Score By Qtr.</u>	<u>Q1</u>	<u>Q2</u>	<u>Q3</u>	<u>Q4</u>	<u>0T</u>	<u>Pts.</u>
Team	7	26	27	40	3	103
Opponents	23	30	23	22	6	104

<u>Scoring</u>	<u>TD</u>	<u>Ru.</u>	<u>Rec.</u>	<u>Ret.</u>	<u>PAT</u>	<u>FG</u>	<u>2pt.</u>	<u>Saf.</u>	<u>Pts.</u>
J.Elliott	0	0	0	0	9/9	8/10	0		33
J.Ajayi	3	3	0	0			1		20
W.Smallwood	2	1	1	0			1		14
C.Clement	1	1	0	0			0		6
D.Goedert	1	0	1	0			0		6
A.Jeffery	1	0	1	0			0		6
Z.Ertz	1	0	1	0			0		6
J.Matthews	1	0	1	0			0		6
N.Agholor	1	0	1	0			0		6
Team	11	5	6	0	9/9	8/10	2		103
Opponents	11	2	8	1	8/10	10/12	0		104
2-Dt Convors	ione	Toor	m 2/2	Opp	anonto	. n/n			

2-Pt. Conversions: Team 2/2, Opponents: 0/0

<u>Field Goals (Game-by-Game)</u>
Elliott: (26G) (42RU) (55WL, 33G, 24G) (27G, 30G, 37G) (30G, 28G)
<b>Opps:</b> (216, 526) () (356, 316, 286) (426, 336) (28LU, 376, 45WR, 226, 526)

Field Goals	<u>1-19</u>	<u>20-29</u>	<u>30-39</u>	<u>40-49</u>	<u>50+</u>
J.Elliott	0/0	4/4	4/4	0/1	0/1
Team	0/0	4/4	4/4	0/1	0/1
Opponents	0/0	3/4	4/4	1/2	2/2

Punting	<u>No.</u>	<u>Yds</u>	<u>Avg.</u>	<u>Net</u>	<u>TB</u>	<u>In20</u>	<u>Lg.</u>	<u>Blk.</u>
C.Johnston	24	1216	50.7	43.5	5	8	68	0
Team	24	1216	50.7	43.5	5	8	68	0
Opponents	24	1100	45.8	41.3	1	7	58	0

Punt Returns	<u>Ret.</u>	<u>FC</u>	<u>Yds</u>	<u>Avg.</u>	<u>Lg.</u>	<u>TD</u>
C.Clement	6	2	17	2.8	10	0
D.Sproles	3	1	29	9.7	12	0
D.Carter	2	0	42	21.0	42	0
N.Agholor	1	0	0	0.0	0	0
T.Sullivan	1	0	0	0.0	0	0
Team	13	3	88	6.8	42	0
Opponents	11	4	72	6.5	13	0

Kick Returns	<u>No.</u>	<u>Yds</u>	<u>Avg.</u>	<u>Lg.</u>	<u>TD</u>
D.Carter	4	86	21.5	24	0
S.Gibson	2	43	21.5	30	0
W.Smallwood	2	33	16.5	17	0
Team	8	162	20.3	30	0
Opponents	3	48	16.0	25	0

Passing	<u>Att.</u>	<u>Cmp.</u>	<u>Yds.</u>	<u>Cmp.%</u>	<u>Yds./Att.</u>	<u>TD</u>	<u>TD%</u>	<u>Int.</u>	<u>Int.%</u>	Lg	<u>Sack</u>	<u>Lost</u>	<u>Rat.</u>
C.Wentz	122	82	914	67.2%	7.5	5	4.1%	1	0.8%	56t	12	89	99.6
N.Foles	82	54	451	65.9%	5.5	1	1.2%	1	1.2%	50	5	26	78.9
N.Agholor	1	1	15	100.0%	15.0	0	0.0%	0	0.0%	15	0	0	118.8
Team	205	137	1380	66.8%	6.7	6	2.9%	2	1.0%	56t	17	115	91.5
Opponents	197	133	1462	67.5%	7.4	8	4.1%	3	1.5%	75t	12	78	96.5

# **2018 DEFENSIVE STATS**

	DEFENSIVE STATISTICS										
<u>Player</u>	<u>Total</u>	<u>Solo</u>	<u>Asst.</u>	<u>TFL</u>	<u>Sacks</u>	QBP&H	<u>INT</u>	<u>PD</u>	<u>FF</u>	<u>FR</u>	
Hicks	32	24	8	1	1.5	0	0	2	0	1	
Darby	30	26	4	1	0.0	0	1	8	0	0	
Jenkins	27	19	8	3	0.0	1	0	3	1	0	
C.Graham	27	14	13	1	0.0	0	0	2	0	0	
Mills	24	20	4	2	0.0	0	0	7	0	0	
B.Graham	16	13	3	4	1.0	5	0	0	0	0	
McLeod	16	9	7	0	0.0	0	0	5	0	0	
Barnett	15	9	6	4	2.5	8	0	0	0	0	
Cox	14	11	3	5	3.0	25	0	0	0	0	
Jones	14	9	5	1	0.0	0	0	2	0	0	
Bradham	14	8	6	1	1.0	0	0	0	0	0	
Long	7	4	3	2	1.0	13	0	0	1	0	
Bennett	6	4	2	2	1.0	13	0	1	0	0	
Ngata	6	3	3	2	1.0	2	0	0	0	0	
Grugier-Hill	6	2	4	1	0.0	0	0	0	0	0	
Maddox	3	2	1	0	0.0	0	1	1	0	0	
Vaeao	3	1	2	0	0.0	0	0	0	0	0	
Gerry	1	1	0	0	0.0	0	0	1	0	0	
Hector	1	0	1	0	0.0	0	0	0	0	0	
Douglas	0	0	0	0	0.0	0	1	1	0	0	
Totals	262	179	83	30	12.0	0	3	33	2	1	
*Tackle totals a	already	/ facto	r in sao	cks an	d TFLs	; QBP&	H = QE	8 Press	sures +	- Hits	

INDIVIDUAL SI	NGLE-GAME BESTS				
TACKLES	16 by <b>C.Graham</b> at Ten. (9/30)				
TACKLES FOR LOSS	6 players tied with 2				
Barnett vs. Ind. [9/23]; Cox vs. Atl. [9/6] & at TB [9/16]; B.Graham vs. Atl. [9/6]; Jenkins at Ten. [9/30]; Long vs. Atl. (9/6); Ngata at Ten. [9/30]					
SACKS	3 players tied with 1.5				
Barnett vs. Ind. (9/23); Co:	<b>x</b> vs. Atl. (9/6); <b>Hicks</b> vs. Atl. (9/6)				
PASSES DEFENSED	5 by <b>Darby</b> vs. Atl. (9/6)				
INTERCEPTIONS	3 players tied with 1				
Darby at TB (9/16); Douglas vs. Atl. (9/6); Maddox at Ten. (9/30)					
FORCED FUMBLES	2 players tied with 1				
Jenkins at TB (9/16); Long	vs. Atl. (9/6)				
FUMBLE RECOVERIES	2 players tied with 1				
Bradham vs. Min. (10/7); H	licks at TB (9/16)				
SPECIAL TEAMS TACKLES	2 by <b>Maddox</b> at TB (9/16)				

TURNOVER LEADERS								
INTERCEPTIONS	FUMBLE RECOVERI	FUMBLE RECOVERIES		FORCED FUMBLES				
Ronald Darby	1	Nigel Bradham	1	Malcolm Jenkins	1			
Rasul Douglas	1	Jordan Hicks	1	Chris Long	1			
Avonte Maddox	1							

DEFENSIVE STATISTIC LEADERS							
SACKS	TACKLES FOR LOS	<b>QB PRESSURES &amp; HIT</b>	<u>'S</u>	PASSES DEFENSED			
Fletcher Cox	3.0	Fletcher Cox	5	Fletcher Cox	25	Ronald Darby	8
Derek Barnett	2.5	Derek Barnett	4	Michael Bennett	13	Jalen Mills	7
Jordan Hicks	1.5	Brandon Graham	4	Chris Long	13	Rodney McLeod	5
5 Players Tied	1.0	Malcolm Jenkins	3	Derek Barnett	8	Malcolm Jenkins	3
				Brandon Graham	5		

SPECIAL TEA TACKLES (2)	
Avonte Maddox	5
Kamu Grugier-Hill	3
D.J. Alexander	2
Rick Lovato	2
LaRoy Reynolds	2
Corey Clement	1
Shelton Gibson	1
Corey Graham	1
Malcolm Jenkins	1
Jalen Mills	1
Wendell Smallwood	1

# **2018 REGULAR SEASON STATS**

RED ZONE											
<u>Team</u>	<u>Total</u>	<u>TD</u>	<u>FG</u>	MFG	<u>Dwn.</u>	<u>Fbl.</u>	<u>INT</u>	<u>Clk.</u>	<u>Pnt.</u>	<u>TD%</u>	<u>Score%</u>
EAGLES	19	10	8	0	0	1	0	0	96	52.6	94.7
Opponents	20	8	7	1	2	0	1	1	75	40.0	75.0
GOAL-TO-GO											
<u>Team</u>	<u>Total</u>	TD	<u>FG</u>	MFG	<u>Dwn.</u>	<u>Fbl.</u>	<u>INT</u>	<u>Clk.</u>	Pnt.	<u>TD%</u>	<u>Score%</u>
EAGLES	9	5	3	0	0	1	0	0	44	55.6	88.9
Opponents	10	6	2	0	1	0	0	1	46	60.0	80.0

EAGLES WEEKLY NFL RANKINGS							
		<b>OFFENSE</b>		DEFENSE			
Week	<u>Rush</u>	Pass	<u>Total</u>	<u>Rush</u>	Pass	<u>Total</u>	
Week 1	18th	31st	t-29th	6th	t-14th	7th	
Week 2	t-18th	23rd	24th	1st	28th	19th	
Week 3	11th	20th	19th	1st	17th	9th	
Week 4	11th	17th	20th	1st	19th	10th	
Week 5*	16th	19th	21st	2nd	22nd	10th	
*Rankings do n	ot includo r	soculte of A	Anday Nia	ht Eaathall			

\*Rankings do not include results of Monday Night Football

MOST FIRST DOWNS EARNED						
<u>Player</u>	<u>Rushing</u>	<u>Receiving</u>	<u>Total</u>			
Zach Ertz		21	21			
Nelson Agholor	1	13	14			
Jay Ajayi	11	1	12			
Wendell Smallwood	8	4	12			
Corey Clement	7	3	10			
Alshon Jeffery		8	8			
Nick Foles	3	1	4			
Dallas Goedert		4	4			
Joshua Perkins		4	4			
Carson Wentz	3		3			
Kamar Aiken		2	2			
Darren Sproles	1	1	2			
Josh Adams	1		1			
DeAndre Carter		1	1			
Shelton Gibson		1	1			
Jordan Matthews		1	1			

		ГС
LU	NGEST DRIV	
	EAGLES	<u>OPPONENTS</u>
MOST PLAYS:	<b>17</b> vs. Ind. (9/23) 17-75-11:18 Touchdown	<b>16</b> at Ten. (9/30) 16-75-6:14 Touchdown
MOST YARDS:	<b>97</b> at Ten. (9/30) 8-97-4:52 Touchdown	<b>91</b> vs. Min. (10/7) 6-91-2:01 Field Goal
MOST TIME:	<b>11:18</b> vs. Ind. (9/23) 17-75-11:18	<b>6:24</b> vs. Min. (10/7) 11-55-6:24

LONGEST TOUCHDOWN DRIVES						
EAGLES OPPONENTS						
MOST PLAYS:	<b>17</b> vs. Ind. (9/23) 17-75-11:18	<b>16</b> at Ten. (9/30) 16-75-6:14				
MOST YARDS:	<b>97</b> at Ten. (9/30) 8-97-4:52	<b>75 (5x) - last</b> at Ten. (9/30) 16-75-6:14				
MOST TIME:	<b>11:18</b> vs. Ind. (9/23) 17-75-11:18	<b>6:14</b> at Ten. (9/30) 16-75-6:14				

PENALTY BREAKDOWN							
<u>Unit (Yards Lost)</u>	<u>Phi.</u>	<u> Opp.</u>					
Total Penalties	43 (395)	38 (309)					
Offensive	22 (170)	12 (97)					
Defensive	11 (126)	19 (143)					
Special Teams	10 (99)	7 (69)					
First Downs Given Up	9	14					

REPLAY CHALLENGES					
	<u>Challenges</u>	No. Overturned			
EAGLES	2	0			
Opponents	1	0			

## **2018 GAME-BY-GAME STATS**

JAME-BX-GAME TEAM STATS           Total Mary Mits         Passion           Total Mary Mit         Passion         Passion         Passion         Passion         Passion         Passion           Total Mary Mit         Passion         Passion         Passion         Passion           Total Mary Mit         Passion         Passion         Passion         Passion           Total Mary Mit Colspan="6"         Passion         Passion         Passion           Total Mary Mit Colspan="6"         Passion         Passion         Passion         Passion           Total Mary Mit Colspan="6"         Passion         Passion <th <<="" colspan="6" th=""><th></th></th>	<th></th>						
Rushing         Passing         Passing         Passing         Passing           Rushing         Passing							
Basing         Passing         Particle Notation         Particle Notation         Passing         Particle Notation           2         2         2         2         3         3         3         3         3         3         3         3         3         3         3         3         3         1         4         4							
Practical         Passing         Pointing							
Practical         Passing         Pointing							
IPA-FICAM STATS           Renting         Passing         Passing         Passing							
IPA-FICAM STATS           Renting         Passing         Passing         Passing							
Passing         Parting           Rushing         Rushing         Passing         Passing         Purting         Purt	-						
Rushing         Rushing         Passing         Passing           5         27         113         42         119         2         13         132         35         75         0         5         50         40         0							
Rushing         Rushing         Passing         Passing         Puntin           7         2         113         4.1         0							
Rushing         Rushing         Passing         Passing         Puntin           7         2         113         4.1         0							
Rushing         Rushing         Passing         Passing         N           6         22         113         42         119         2         13         132         35         20         571         1         6         5	1						
Rushing       Rushing       Passing         6       27       113       42       119       2       13       132       35       20       57       1         7       2       113       42       119       2       13       132       35       20       57       1         7       2       117       81       48       35       26       66       6       60       0       0         7       22       117       53       315       4       33       348       50       33       660       0							
Aft         att         att <th>4</th>	4						
Aft         att         att <th></th>							
ME-BSY-GAME TEAM STA       Net Yds     Rushing     Parssing       Net Yds     Rushing     Passing       Net Yds     Rushing     Net Yds       S32     27     113     42       117     81     48     283     3     3       325     17     81     48     283     3     28       334     52     113     53     348     50       335     44     31     33     3     311     35       344     66     17     81     48     283     3     28     311     35       344     65     17     81     48     283     3     33     348     50       344     66     17     81     48     283     3     348     50       344     65     13     48     283     3     348     50       344     49     333     28 <th></th>							
Net Yds     Rushing     Passin       Net Yds     Rushing     Passin       Net Yds     Rushing     Passin       232     36     27     113     4.2     119     2     13     132       379     4.9     35     152     4.3     321     3     13     34       364     6.6     17     81     4.8     283     3     33     34       364     6.6     17     81     4.8     283     3     31     34       364     6.6     17     81     4.8     283     3     31     34       364     6.6     17     81     4.8     283     3     31       364     6.6     17     81     4.8     283     3     31       364     6.6     17     81     4.8     283     3     31       363     6.1     81     7.4     1,265     17     115     1,380     2       363     6.1     7.8     283     10.9     233     28     31       375     6.1     2.3     1.7     31     2.2     19       375     5.3     5.3     2.3     1.3     301 </th <th></th>							
NEt Vas         Rushing         Rushing         Avg         Arushing         Parts           Net Yas         Avg         Arushing         Avg         Arushing         Avg         Arushing         Parts           1232         5.7         2.7         113         4.2         119         2.8         2.3         133         33           359         4.9         35         152         4.3         321         3         33 <t< th=""><th></th></t<>							
Net Yds         Rushing         Auf         Rushing         Auf         Rushing           Net Yds         Auf         Rushing         Auf         Aug         Aug         Aug           121         5.5         2.7         113         4.2         113         2.7         13         3           379         4.9         35         125         4.4         31         3         3         13           364         6.6         17         81         4.8         233         3         2         14           63.8         117         81         4.8         233         3         13         14           86         5.2         117         81         4.8         233         3         13           86         5.2         117         81         4.8         233         3         14         33           80         80         37         11         110.8         Net Nog         Net Nog         333         2         2         333         2         2         333         1         333         1         333         1         333         1         1         333         1         1         333 </th <th>7</th>	7						
Net Yds         Rushing         Avg         Rushing           Net Yds         Rushing         Avg         Rushing         Avg           12         5.5         2.7         113         4.2         119         2           335         5.7         2.2         113         4.2         119         2           337         4.9         35         152         4.3         321         3           3364         6.6         17         81         4.8         3315         4           181         74         91         38         321         3         321         3           1910         5.2         117         81         4.8         283         3							
Net Yds         Rushing         Net Yds         Rushing           Net Yds         Kushing         113         4.2         113           232         3.6         2.7         113         4.2         113           379         4.9         35         125         2.4         3.2           364         6.6         17         81         4.8         283           364         6.6         17         81         4.8         283           364         6.6         17         81         4.8         283           364         6.6         17         81         4.8         283           364         6.6         17         81         4.8         283           364         6.6         17         81         4.8         283           375         6.1         23         77         3.3         296           397         5.8         23         77         3.3         296           397         5.6         23         77         3.3         296           4.4         13         68         5.2         14         296           397         53         77							
Net Yds     Rushing       Net Yds     Avgg       Net Yds     S.7       States     S.7       States     S.7       States     S.3       States	-						
Net Yds         Rushin           Net Yds         Rushin           Net Yds         Avg           Net Yds         Avg           Net Yds         Avg           2332         335         27         113           364         6.6         17         81           364         6.6         17         81           835         5.7         22         1110.8           844         Avg         Aug         Rushin           Net Yds         A         Att state         110.8           375         6.1         23         73         52         70           375         6.1         23         73         73         70							
AE-BY- attract         Net Vds R         Net Vds R	66.4						
A L-B         A L-B <th< th=""><th></th></th<>							
Sector	1						
34         35         52         34         34         35         52         56         Plays         34         35         56         61         62         62         62         63         64 <th6< th=""><th></th></th6<>							
<b>Time</b> <b>Poss</b> <b>Poss</b> <b>Poss</b> <b>Poss</b> <b>Poss</b> <b>Poss</b> <b>Poss</b> <b>Poss</b> <b>Poss</b> <b>Poss</b> <b>Poss</b> <b>Poss</b> <b>Poss</b> <b>Poss</b> <b>Poss</b> <b>Poss</b> <b>Poss</b> <b>Poss</b> <b>Poss</b> <b>Poss</b> <b>Poss</b> <b>Poss</b> <b>Poss</b> <b>Poss</b> <b>Poss</b> <b>Poss</b> <b>Poss</b> <b>Poss</b> <b>Poss</b> <b>Poss</b> <b>Poss</b> <b>Poss</b> <b>Poss</b> <b>Poss</b> <b>Poss</b> <b>Poss</b> <b>Poss</b> <b>Poss</b> <b>Poss</b> <b>Poss</b> <b>Poss</b> <b>Poss</b> <b>Poss</b> <b>Poss</b> <b>Poss</b> <b>Poss</b> <b>Poss</b> <b>Poss</b> <b>Poss</b> <b>Poss</b> <b>Poss</b> <b>Poss</b> <b>Poss</b> <b>Poss</b> <b>Poss</b> <b>Poss</b> <b>Poss</b> <b>Poss</b> <b>Poss</b> <b>Poss</b> <b>Poss</b> <b>Poss</b> <b>Poss</b> <b>Poss</b> <b>Poss</b> <b>Poss</b> <b>Poss</b> <b>Poss</b> <b>Poss</b> <b>Poss</b> <b>Poss</b> <b>Poss</b> <b>Poss</b> <b>Poss</b> <b>Poss</b> <b>Poss</b> <b>Poss</b> <b>Poss</b> <b>Poss</b> <b>Poss</b> <b>Poss</b> <b>Poss</b> <b>Poss</b> <b>Poss</b> <b>Poss</b> <b>Poss</b> <b>Poss</b> <b>Poss</b> <b>Poss</b> <b>Poss</b> <b>Poss</b> <b>Poss</b> <b>Poss</b> <b>Poss</b> <b>Poss</b> <b>Poss</b> <b>Poss</b> <b>Poss</b> <b>Poss</b> <b>Poss</b> <b>Poss</b> <b>Poss</b> <b>Poss</b> <b>Poss</b> <b>Poss</b> <b>Poss</b> <b>Poss</b> <b>Poss</b> <b>Poss</b> <b>Poss</b> <b>Poss</b> <b>Poss</b> <b>Poss</b> <b>Poss</b> <b>Poss</b> <b>Poss</b> <b>Poss</b> <b>Poss</b> <b>Poss</b> <b>Poss</b> <b>Poss</b> <b>Poss</b> <b>Poss</b> <b>Poss</b> <b>Poss</b> <b>Poss</b> <b>Poss</b> <b>Poss</b> <b>Poss</b> <b>Poss</b> <b>Poss</b> <b>Poss</b> <b>Poss</b> <b>Poss</b> <b>Poss</b> <b>Poss</b> <b>Poss</b> <b>Poss</b> <b>Poss</b> <b>Poss</b> <b>Poss</b> <b>Poss</b> <b>Poss</b> <b>Poss</b> <b>Poss</b> <b>Poss</b> <b>Poss</b> <b>Poss</b> <b>Poss</b> <b>Poss</b> <b>Poss</b> <b>Poss</b> <b>Poss</b> <b>Poss</b> <b>Poss</b> <b>Poss</b> <b>Poss</b> <b>Poss</b> <b>Poss</b> <b>Poss</b> <b>Poss</b> <b>Poss</b> <b>Poss</b> <b>Poss</b> <b>Poss</b> <b>Poss</b> <b>Poss</b> <b>Poss</b> <b>Poss</b> <b>Poss</b> <b>Poss</b> <b>Poss</b> <b>Poss</b> <b>Poss</b> <b>Poss</b> <b>Poss</b> <b>Poss</b> <b>Poss</b> <b>Poss</b> <b>Poss</b> <b>Poss</b> <b>Poss</b> <b>Poss</b> <b>Poss</b> <b>Poss</b> <b>Poss</b> <b>Poss</b> <b>Poss</b> <b>Poss</b> <b>Poss</b> <b>Poss</b> <b>Poss</b> <b>Poss</b> <b>Poss</b> <b>Poss</b> <b>Poss</b> <b>Poss</b> <b>Poss</b> <b>Poss</b> <b>Poss</b> <b>Poss</b> <b>Poss</b> <b>Poss</b> <b>Poss</b> <b>Poss</b> <b>Poss</b> <b>Poss</b> <b>Poss</b> <b>Poss</b> <b>Poss</b> <b>Poss</b> <b>Poss</b> <b>Poss</b> <b>Poss</b> <b>Poss</b> <b>Poss</b> <b>Poss</b> <b>Poss</b> <b>Poss</b> <b>Poss</b> <b>Poss</b> <b>Poss</b> <b>Poss</b> <b>Poss</b> <b>Poss</b> <b>Poss</b> <b>Poss</b> <b>Poss</b> <b>Poss</b> <b>Poss</b> <b>Poss</b> <b>Poss</b> <b>Poss</b> <b>Poss</b> <b>Poss</b> <b>Poss</b> <b>Poss</b> <b>Poss</b> <b>Poss</b> <b>Poss</b> <b>Poss</b> <b>Poss</b> <b>Poss</b> <b>Poss</b> <b>Poss</b> <b>Poss</b> <b>Poss</b> <b>Poss</b> <b>Poss</b> <b>Poss</b> <b>Poss</b> <b>Poss</b> <b>Poss</b> <b>Poss</b> <b>Poss</b>							
	4						
D         D <thd< th=""> <thd< th=""> <thd< th=""> <thd< th=""></thd<></thd<></thd<></thd<>							
	4						
Second         Result         Result <thresult< th=""> <thresult< th=""> <thresult< th="" th<=""><th></th></thresult<></thresult<></thresult<>							
Till     Till     Till       Runsh     A     Bill       State       State       State       State <t< th=""><th></th></t<>							
10     12     12     13     14       10     12     13     14							
	T						
FENSE at TB Ind at TB at TB Min at NYG Car Car Vas at LAR Man at NYG Vas at Vas Totals Totals Totals Totals Totals at Vas at Vas at Vas at Vas at Vas at Vas Totals Ind at Vas at Vas							
0 9/6 9/16 9/16 10/7 10/7 10/11 11/11 11/11 11/125 9/6 9/16 9/16 9/16 9/16 11/12 12/30 11/7 11/11 11/11 11/125 12/30 11/7 11/125 12/30 11/7 12/23 12/30 11/7 12/23 12/30 11/7 12/23 12/30 11/7 12/23 12/30 11/7 12/23 12/30 11/7 12/23 12/							

# 2018 GAME-BY-GAME LEADERS



	EAGLES INDIVIDUAL LEADERS												
Date	<u>Opp</u>	<u>Pass Yds.</u>	<u>Rushing Yds.</u>	<u>Receptions</u>	Receiving Yds.	<u>Touchdowns</u>	<u>Sacks</u>	<u>Tackles</u>					
9/6	vs. Atl	N.Foles - 117	J.Ajayi - 62	N.Agholor - 8	Z.Ertz - 48	J.Ajayi - 2	2 Players - 1.5	McLeod - 10					
9/16	at TB	N.Foles - 334	C.Clement - 30	Z.Ertz - 11	Z.Ertz - 94	3 Players - 1	2 Players - 1.0	Hicks - 10					
9/23	vs. Ind	C.Wentz - 255	2 Players - 56	D.Goedert - 7	2 Players - 73	2 Players - 1	D.Barnett - 1.5	Hicks - 8					
9/30	at Ten	C.Wentz - 348	J.Ajayi - 70	Z.Ertz - 10	Z.Ertz - 112	2 Players - 1	3 Players - 1.0	C.Graham - 16					
10/7	vs. Min	C.Wentz - 311	J.Ajayi - 29	Z.Ertz - 10	Z.Ertz - 110	2 Players - 1	B.Graham - 1.0						

	OPPONENT INDIVIDUAL LEADERS											
<u>Date</u>	<u> Opp</u>	<u>Pass Yds.</u>	<u>Rushing Yds.</u>	Receptions	<u>Receiving Yds.</u>	<u>Touchdowns</u>	<u>Sacks</u>	<u>Tackles</u>				
9/6	vs. Atl	M.Ryan - 251	D.Freeman - 36	J.Jones - 10	J.Jones - 169	T.Coleman - 1	2 Players - 1.0	D.Jones - 9				
9/16	at TB	R.Fitzpatrick - 402	P.Barber - 22	M.Evans - 10	D.Jackson - 129	4 Players - 1	3 Players - 1.0	L.David - 9				
9/23	vs. Ind	A.Luck - 164	A.Luck - 33	3 Players - 5	T.Hilton - 50	R.Grant - 1	D.Leonard - 2.0	D.Leonard - 13				
9/30	at Ten	M.Mariota - 344	M.Mariota - 46	2 Players - 9	C.Davis - 161	3 Players - 1	4 Players - 1.0	K.Byard - 11				
10/7	vs. Min	K.Cousins - 301	L.Murray - 42	S.Diggs - 10	A.Thielen - 116	2 Players - 1	3 Players - 1.0	2 Players - 6				

# 2018 THIRD-DOWN & DRIVE EFFICIENCY

	EAGLES THIRD-AND											
<u>Date</u>	<u>Opponent</u>	<u>1</u>	<u>2</u>	<u>3</u>	<u>4</u>	<u>5</u>	<u>6</u>	<u>7</u>	<u>8</u>	<u>9</u>	<u>10+</u>	<u>Total</u>
9/6	vs. Atl	3-3	1-1	0-1	0-1	1-2	0-1	1-1	2-2	0-1	0-3	8-16
9/16	at TB	1-1	1-2	0-1	1-2	0-0	0-0	2-2	0-2	0-0	0-5	5-15
9/23	vs. Ind	1-1	1-2	0-0	1-2	1-1	1-2	0-0	0-0	1-2	0-4	6-14
9/30	at Ten	0-0	0-0	1-3	2-3	0-0	1-2	0-0	0-0	0-1	1-6	5-15
10/7	vs. Min	1-3	0-0	0-1	0-0	0-0	0-0	1-2	0-0	0-0	0-3	2-9
Totals	5:	6-8	3-5	1-6	4-8	2-3	2-5	4-5	2-4	1-5	1-21	26-69
		75.0	60.0	16.7	50.0	66.7	40.0	80.0	50.0	20.0	4.8	37.7

	OPPONENTS THIRD-AND											
<u>Date</u>	<u>Opponent</u>	<u>1</u>	<u>2</u>	<u>3</u>	<u>4</u>	<u>5</u>	<u>6</u>	<u>7</u>	<u>8</u>	<u>9</u>	<u>10+</u>	<u>Total</u>
9/6	vs. Atl	0-1	0-0	0-3	0-0	1-1	0-1	0-0	1-2	0-0	2-7	4-15
9/16	at TB	0-0	1-1	1-1	0-0	1-2	0-0	1-1	0-0	0-0	0-5	4-10
9/23	vs. Ind	0-0	0-0	0-1	0-1	0-1	0-1	0-2	1-3	1-2	0-1	2-12
9/30	at Ten	2-3	0-0	1-2	0-2	1-1	0-0	0-1	0-1	0-0	1-6	5-16
10/7	vs. Min	3-3	0-1	0-1	0-1	0-0	0-0	0-1	1-1	0-0	0-3	4-11
Totals	i:	5-7	1-2	2-8	0-4	3-5	0-2	1-5	3-7	1-2	3-22	19-64
		71.4	50.0	25.0	0.0	60.0	0.0	20.0	42.9	50.0	13.6	29.7

#### **EAGLES GAME-BY-GAME DRIVES**

					Drives Ended By								Points	Points	Drive
Date	<b>Opponent</b>	<u>Quarterback</u>	<u>Drives</u>	<u>TD</u>	<u>FG</u>	<u>MFG</u>	Punt	<u>Down</u>	<u>INT</u>	<u>FUM</u>	<u>Safety</u>	<u>Clock</u>	Yielded	Per Drive	Efficiency
9/6	vs. Atl	Foles	11	2	1	0	6	0	1	0	0	1	18	1.64	27.3
9/16	at TB	Foles	13	3	0	1	5	2	0	2	0	0	21	1.62	23.1
9/23	vs. Ind	Wentz	11	2	2	1	3	0	1	1	0	1	20	1.82	36.4
9/30	at Ten	Wentz	12	2	3	0	6	0	0	1	0	0	23	1.92	41.7
10/7	vs. Min	Wentz	11	2	2	0	4	0	0	2	0	1	21	1.91	36.4
						9	SEASON	I TOTAL	S						
		Wentz	34	6	7	1	13	0	1	4	0	2	64	1.88	38.2
		Foles	24	5	1	1	11	2	1	2	0	1	39	1.63	25.0
		TEAM	58	11	8	2	24	2	2	6	0	3	103	1.78	32.8

	OPPONENTS GAME-BY-GAME DRIVES														
				Drives Ended By						Points	Points	Drive			
Date	<b>Opponent</b>	<u>Quarterback</u>	<u>Drives</u>	TD	<u>FG</u>	<u>MFG</u>	Punt	<u>Down</u>	<u>INT</u>	<u>FUM</u>	<u>Safety</u>	<u>Clock</u>	Yielded	Per Drive	Efficiency
9/6	vs. Atl	Ryan	12	1	2	0	6	1	1	0	0	1	12	1.00	25.0
9/16	at TB	Fitzpatrick	13	4	0	0	6	0	1	1	0	1	27	2.08	30.8
9/23	vs. Ind	Luck	11	1	3	0	5	1	0	0	0	1	16	1.45	36.4
9/30	at Ten	Mariota	12	3	2	0	5	0	1	0	0	1	26	2.17	41.7
10/7	vs. Min	Cousins	10	1	3	2	2	0	0	1	0	1	16	1.60	40.0
						9	SEASON	I TOTAL	S						
		OPPONENTS	58	10	10	2	24	2	3	2	0	5	97	1.67	34.5

# **2018 TURNOVER BREAKDOWN**



	TAKEAWAYS									
<u>Date</u>	Opponent	Turnover	<u>Starting</u> L.O.S.	<u>Point of</u> <u>Turnover</u>	<u>Resulting</u> <u>L.O.S</u>	<u>Quarter</u>	<u>Result (Points)</u>			
9/6										
9/16	9/16 at TB R.Darby INT (R.Fitzpatrick) TB 47 PHI 37 TB 47 1 Punt (0)									
		J.Hicks FR (M.Jenkins FF of M.Evans)	TB 49	PHI 30	PHI 43	4	Downs (0)			
9/23	vs. Ind	NONE								
9/30	9/30 at Ten A.Maddox INT (M.Mariota) TEN 20 TEN 40 TEN 17 2 Field Goal (3)									
10/7	10/7 vs. Min N.Bradham FR (K.Cousins FUM, aborted) MIN 42 MIN 30 MIN 30 4 Punt (0)									
Totals:	Totals: 5 takeaways resulting in 3 points									

L.O.S. - Line of scrimmage, \* - Red zone play, + - Touchdown return, (ST) - Special teams play, (TB) - Touchback, (OFF) - Offensive Recovery

		GIVEA	WAYS						
<u>Date</u>	<u>Opponent</u>	Turnover	<u>Starting</u> <u>L.O.S.</u>	<u>Point of</u> <u>Turnover</u>	<u>Resulting</u> <u>L.O.S</u>	<u>Quarter</u>	<u>Result (Points)</u>		
9/6	Atl	(ST) - T.Sullivan muffed punt (K.Ishmael FR)		PHI 32	PHI 32	3	Interception (0)		
N.Foles INT (D.Jones) PHI 29 PHI 47 PHI 27 4 Touchdown (6)									
9/16	9/16 at TB N.Foles FUM (K.Alexander FF, C.Davis FR) PHI 46 PHI 47 PHI 47 1 Interception (0)								
		W.Smallwood FUM on lateral (L.David FR)	PHI 21	PHI 19	PHI 16	4	Clock (0)		
9/23	vs. Ind	C.Wentz INT (A.Walker)	PHI 25	PHI 28	PHI 17	3	Field Goal (3)		
		C.Wentz FUM (M.Hunt FF, M.Hunt FR)	PHI 19	PHI 13	PHI 13	3	Field Goal (3)		
9/30	at Ten	C.Wentz FUM (H. Landry FF, D.Morgan FR)	PHI 40	PHI 35	PHI 35	4	Field Goal (3)		
10/7	10/7 vs. Min +C.Wentz FUM (S.Weatherly FF, L.Joseph FR) MIN 31 MIN 36 2 Touchdown (7)								
*J.Ajayi FUM (E.Kendricks FR) MIN 6 MIN 5 MIN 5 3 Field Goal (3)									
Totals	Totals: 9 giveaways resulting in 25 points								
L.0.S.	- Line of scri	immage, * - Red zone play, + - Touchdown return, <b>(S</b>	<b>r)</b> - Special t	eams play, <b>(TI</b>	<b>B)</b> - Touchbac	k, <b>(0FF)</b> - 0	ffensive Recovery		

# 2018 PLAYS OF 20+ YARDS



EAGLES: 0 pass, 1 rush									
Description	<u>Run</u>	Pass							
Corey Clement run	21								
FALCONS: 4 pass, 1 rust	1								
Description	<u>Run</u>	Pass							
Matt Ryan to Julio Jones		36							
Matt Ryan to Julio Jones		33							
Matt Ryan to Tevin Coleman		26							
Matt Ryan to Julio Jones		22							
Devonta Freeman run	20								

### WEEK 2 - EAGLES at BUCCANEERS (9/16)

EAGLES: 3 pass, 1 rush		
Description	<u>Run</u>	Pass
Nick Foles to Nelson Agholor		50
Nick Foles to Zach Ertz		34
Nick Foles to Joshua Perkins		30
Jay Ajayi run	20	
BUCCANEERS: 4 pass, 0 ru	ısh	
Description	<u>Run</u>	Pass
Ryan Fitzpatrick to DeSean Jackson		75T
Ryan Fitzpatrick to O.J. Howard		75T
Ryan Fitzpatrick to DeSean Jackson		28
Ryan Fitzpatrick to 0.J. Howard		20

### WEEK 3 - EAGLES vs. COLTS (9/23)

EAGLES: 3 pass, 0 rush		
Description	<u>Run</u>	Pass
Carson Wentz to Wendell Smallwood		34
Carson Wentz to Zach Ertz		28
Carson Wentz to Dallas Goedert		21
COLTS: 2 pass, 1 rush		
<b>Description</b>	<u>Run</u>	Pass
Andrew Luck run		33
Andrew Luck to T.Y. Hilton		29
Andrew Luck to Ryan Grant		22

### WEEK 4 - EAGLES at TITANS (9/30)

EAGLES: 3 pass, 0 rush										
<u>Run</u>	Pass									
	56T									
	31									
	24									
TITANS: 4 pass, 0 rush										
<u>Run</u>	Pass									
	51									
	28									
	25									
	20									

### WEEK 5 - EAGLES vs. VIKINGS (10/7)

EAGLES: 6 pass, 0 rush		
Description	<u>Run</u>	Pass
Carson Wentz to Shelton Gibson		48
Carson Wentz to Alshon Jeffery		31
Carson Wentz to Wendell Smallwood		23
Carson Wentz to Zach Ertz		23
Carson Wentz to Nelson Agholor		20
Carson Wentz to Zach Ertz		20
VIKINGS: 4 pass, 1 rush		
Description	<u>Run</u>	Pass
Kirk Cousins to Adam Thielen		68
Kirk Cousins to Stefon Diggs		25
Kirk Cousins to Adam Thielen		24
Kirk Cousins to Stefon Diggs		24
Stefon Diggs run	20	

# LAST TIME IT HAPPENED



#### TEAM

Won in Overtime Eagles: 11/8/15 - at Dal., 33-27 Opponent:9/30/18 - at Ten., 23-26

Won by Scoring in Last Two Minutes of Regulation Eagles: 12/25/17 - vs. Oak., 19-10 (winning field goal at 0:22; last score at 0:00) Opponent: 12/11/16- vs. Was., 22-27 (last score at 1:53)

#### Tied Game by Scoring in the Last Two Minutes

**Eagles:** 9/30/18 - at Ten., 23-26 (tied score at 0:16 to force OT) **Opponent:** 11/8/15 - win at Dal., 33-27 OT (tied game at 0:02)

#### Won in Prime Time

**Eagles:** 9/6/18 - vs. Atl., 18-12 **Opponent:** 12/3/17 - at Sea., 10-24

#### Shutout

**Eagles:** 10/12/14 - vs. NYG, 27-0 **Opponent:** 12/31/17 - vs. Dal., 0-6

Won by 20-or-more Points Eagles: 1/21/18 - vs. Min., 38-7 Opponent: 12/20/15 - vs. Ari., 17-40

#### Won After Trailing by 20-or-More Points

**Eagles:** 12/19/10 - at NYG, 38-31 (NYG ahead 31-10 in 4th quarter) **Opponent:** 10/2/11 - vs. SF, 23-24 (PHI ahead 23-3 in 3rd quarter)

#### Held a 28-or-More Point Lead

**Eagles:** 1/21/18 - vs. Min., 38-7 **Opponent:** 12/4/16 - loss at Cin., 14-32

#### Held a 21-or-More Point Lead

**Eagles:** 1/21/18 - vs. Min., 38-7 **Opponent:** 12/4/16 - loss at Cin., 14-32

#### Held a 17-or-More Point Lead

**Eagles:** 1/21/18 - vs. Min., 38-7 **Opponent:** 10/7/18 - loss vs. Min., 21-23

#### Scored 20-or-More Points in a Quarter Eagles: 10/8/17 - win vs. Ari., 34-7 (21, 1st Q) Opponent: 9/24/17 - win vs. NYG, 27-24 (24, 4th Q)

Scored 20-or-More Points in a Half Eagles: 2/4/18 - win at NE, 41-33 (22, 1st half) Opponent: 9/16/18 - loss at TB, 21-27 (20, 1st half)

#### Held Opponent without a Touchdown Eagles: 11/26/17 - win vs. Chi., 31-3

**Opponent:** 12/31/17 - loss vs. Dal., 0-6

#### Touchdowns Scored by Offense and Defense

**Eagles:** 1/21/18 - win vs. Min., 38-7 (4 offense, 1 defense) **Opponent:** 10/7/18 - loss vs. Min., 21-23 (1 offense, 1 defense)

#### Touchdowns by Offense, Defense and Special Teams Eagles: 12/6/15 - win at NE, 35-28 (2 offense, 1 defense, 2 ST) Opponent: 11/16/14 - loss at GB, 53-20 (4 off., 2 def., 1 ST)

#### No Turnovers

**Eagles:** 1/21/18 - win vs. Min., 38-7 **Opponent:** 9/23/18 - win vs. Ind., 20-16

#### Touchdown Scored on First Drive

**Eagles:** 9/23/18 - win vs. Ind., 20-16 **Opponent:** 9/16/18 - loss at TB, 21-27

#### Successful Two-Point Conversion

**Eagles:** 10/7/18 - W.Smallwood run vs. Min. **Opponent:** 12/26/15 - J.Crowder pass from K.Cousins vs. Was.

#### Failed Two-Point Conversion Attempt

**Eagles:** 2/4/18 - N.Foles incomplete to A.Jeffery; N.Foles incomplete to C.Clement at NE **Opponent:** 12/17/17 - E.Manning sacked by F.Cox at NYG

### TOTAL OFFENSE

500-or-More Total Net Yards of Offense Eagles: 2/4/18 - at NE (538; 164 rushing, 374 passing) Opponent: 2/4/18 - at NE (613; 113 rushing, 500 passing)

#### 400-or-More Total Net Yards of Offense

**Eagles:** 9/30/18 - at Ten. (432; 117 rushing, 315 passing) **Opponent:** 9/16/18 - at TB (436; 43 rushing, 393 passing)

#### RUSHING

**300-or More Net Yards Rushing by Team Eagles:** 9/3/00 - at Dal. (306) **Opponent:** 9/25/60 - vs. Cle. (329)

#### 200-or-More Net Yards Rushing by Team

Eagles: 11/19/17 - at Dal. (215) Opponent: 10/16/16 - at Was. (230)

#### Individual 200-Yard Rushing Game

Eagles: 12/8/13- LeSean McCoy (29-217-2TDs) vs. Det. Opponent: 11/22/15 - Doug Martin (27-235-0TDs) vs. TB

#### Individual 150-Yard Rushing Game Eagles: 11/27/14 - LeSean McCoy (25-159-1TD) at Dal. Opponent: 1/3/16 - Rashad Jennings (27-170-1TD) at NYG

#### Individual 100-Yard Rushing Game

**Eagles:** 10/1/17 - LeGarrette Blount (16-136) at LAC **Opponent:** 12/31/17 - Ezekiel Elliott (27-103) vs. Dal.

#### Two 100-Yard Rushers in the Same Game

**Eagles:** 12/22/13 - L.McCoy (18-133-2TDs) & B.Brown (9-115-1TD) vs. Det. **Opponent:** 10/30/05 - M.Anderson (21-126-1TD) and T.Bell (14-107-2TDs) at Den.

#### Consecutive 100-Yard Rushing Games

**Eagles:** 11/23/14-11/27/14 - L.McCoy (21-130-1TD) vs. Ten. & (25-159-1TD) at Dal. **Opponent:** 10/25/15-11/8/15 - J.Stewart (24-125-0TDs) at Car.; D.McFadden (27-117-0TDs) at Dal.

## LAST TIME IT HAPPENED



**Eagles:** 12/22/13 - 248 by L.McCoy (18-133-2TDs) & B.Brown (9-115-1TD) vs. Det. **Opponent:** 11/20/15 - 187 by D.Johnson (29-187-3TDs) & K.Williams (6-34-0TDs) vs. Ari.

#### Individual with 30-or-More Carries

**Eagles:** 9/9/13 - LeSean McCoy (31-184-1TD) at Was. **Opponent:** 12/14/14 - DeMarco Murray (31-81-2TD) vs. Dal.

#### Individual with 25-or-More Carries

**Eagles:** 11/27/14 - LeSean McCoy (25-159-1TD) at Dal. **Opponent:** 12/31/17 - Ezekiel Elliott (27-103) vs. Dal.

#### Rushing Play of 80-or-More Yards Eagles: 10/1/00 - 85t by Brian Mitchell vs. Atl. Opponent: 11/22/15 - 84 by Doug Martin vs. TB

Rushing Play of 60-or-More Yards Eagles: 11/19/17 - 71 by Jay Ajayi at Dal. Opponent: 11/20/16 - 72t by C.J. Prosise at Sea.

#### Rushing Play of 40-or-More Yards

**Eagles:** 11/19/17 - 71 by Jay Ajayi at Dal. **Opponent:** 9/17/17 - 53 by Kareem Hunt at KC

Individual with Three-or-More Rushing Touchdowns Eagles: 12/18/11 - LeSean McCoy (18-102-3TDs) vs. NYJ Opponent: 12/20/15 - David Johnson (29-187-3TDs) vs. Ari.

Individual with Two-or-More Rushing Touchdowns Eagles: 9/6/18 - Jay Ajayi (15-62-2TDs) vs. Atl. Opponent: 12/10/17 - Todd Gurley (13-96-2TDs) at LAR

#### PASSING

**400 Net Yards Passing by Team Eagles:** 10/26/14 - at Ari. (411) **Opponent:** 2/4/18 - at NE (500)

#### **300 Net Yards Passing by Team Eagles:** 9/30/18 - at Ten. (315)

Opponent: 9/30/18 - at Ten. (327) Individual with 50-or-More Pass Attempts Eagles: 9/30/18 - Carson Wentz (50-33-3/8-0-2TDs) at

**Eagles:** 9/30/18 - Carson Wentz (50-33-348-0-2TDs) at Ten. **Opponent:** 12/17/17 - Eli Manning (57-37-434-1-3TDs) at NYG

Individual with 40-or-More Pass Attempts Eagles: 9/30/18 - Carson Wentz (50-33-348-0-2TDs) at Ten. Opponent: 9/30/18 - Marcus Mariota (43-30-344-1-2TDs) at Ten.

Individual with 30-or-More Pass Completions Eagles: 9/30/18 - Carson Wentz (50-33-348-0-2TDs) at Ten. Opponent: 10/7/18 - Kirk Cousins (37-30-301-0-1TD) vs. Min.

#### Individual with 25-or-More Pass Completions

**Eagles:** 9/30/18 - Carson Wentz (50-33-348-0-2TDs) at Ten. **Opponent:** 10/7/18 - Kirk Cousins (37-30-301-0-1TD) vs. Min.

#### Individual 300-Yard Passing Game

**Eagles:** 10/7/18 - Carson Wentz (35-24-311-0-2TDs) vs. Min. **Opponent:** 10/7/18 - Kirk Cousins (37-30-301-0-1TD) vs. Min.

#### Consecutive 300-Yard Passing Games

**Eagles:** 1/21/18 - 2/4/18 - Nick Foles (33-26-352-0-3TDs) vs. Min. & (43-28-373-1-3TDs) at NE **Opponent:** 9/30/18 - 10/7/18 - Marcus Mariota (43-30-344-1-2TDs) at Ten. & Kirk Cousins (37-30-301-0-1TD) vs. Min.

#### Individual with Four-or-More Touchdown Passes

**Eagles:** 12/17/17 - Nick Foles (38-24-237-0-4TDs) at NYG **Opponent:** 9/16/18 - Ryan Fitzpatrick (33-27-402-1-4TDs) at TB

#### Individual with Three-or-More Touchdown Passes

**Eagles:** 2/4/18 - Nick Foles (43-28-373-1-3TDs) at NE **Opponent:** 9/16/18 - Ryan Fitzpatrick (33-27-402-1-4TDs) at TB

#### No Sacks Allowed

**Eagles:** 2/4/18 - at NE (44 attempts - Nick Foles & Trey Burton) **Opponent:** 9/24/17 - vs. NYG (47 attempts - Eli Manning)

#### RECEIVING

Individual with 10-or-more Receptions Eagles: 10/7/18 - Zach Ertz (10-110-1TD) vs. Min. Opponent: 10/7/18 - Stefon Diggs (10-91) vs. Min.

#### Individual with 150-Yard Receiving Game

Eagles: 1/3/16 - Zach Ertz (9-152) at NYG Opponent: 9/30/18 - Corey Davis (9-161-1TD) at Ten.

#### Individual with 100-Yard Receiving Game

**Eagles:** 9/30/18 - Zach Ertz (10-112) and Alshon Jeffery (8-105-1TD) at Ten. **Opponent:** 10/7/18 - Adam Thielen (7-116-1TD) vs. Min.

#### Two-or-More 100-Yard Receivers in the Same Game

**Eagles:** 9/30/18 - Zach Ertz (10-112) & Alshon Jeffery (8-105-1TD) at Ten. **Opponent:** 2/4/18 - D.Amendola (8-152), C.Hogan (6-128-1TD) & R.Gronkowski (9-116-2TDs)

#### Consecutive 100-Yard Receiving Games

**Eagles:** 9/30/18-10/7/18 - Zach Ertz (10-112) at Ten. & (10-110-1TD) vs. Min. **Opponent:** 9/30/18-10/7/18 - Corey Davis (9-161-1TD) at Ten. & Adam Thielen (7-116-1TD) vs. Min.

#### Individual with Three-or-More TD Receptions

**Eagles:** 11/3/13 - Riley Cooper (5-139-3TDs) at Oak. **Opponent:** 11/26/15 - Calvin Johnson (8-93-3TDs) at Det.

#### Individual with Two-or-More TD Receptions

**Eagles:** 1/21/18 - Alshon Jeffery (5-85-2TDs) vs. Min. **Opponent:** 2/4/18 - Rob Gronkowski (9-116-2TDs) at NE

#### Pass Play of 80-or-More Yards

**Eagles:** 12/12/10 - 91t, Michael Vick to DeSean Jackson at Dal. **Opponent:** 12/11/16 - 80t, Kirk Cousins to DeSean Jackson vs. Was.

## LAST TIME IT HAPPENED

#### Pass Play of 60-or-More Yards

**Eagles:** 10/23/17 - 64t, Carson Wentz to Mack Hollins vs. Was. **Opponent:** 10/7/18 - 68, Kirk Cousins to Adam Thielen vs. Min.

#### Pass Play of 40-or-More Yards

**Eagles:** 10/7/18 - 48, Carson Wentz to Shelton Gibson vs. Min. **Opponent:** 10/7/18 - 68, Kirk Cousins to Adam Thielen vs. Min.

#### NOTABLE OFFENSIVE COMBINATIONS

Led Team in Rushing & Receiving Yds. in Same Game Eagles: 12/30/12 - LeSean McCoy (10-45 rush, 5-61 rec.) at NYG Opponent: 1/21/18 - Jerick McKinnon (10-40 rush, 11-86 rec.) vs. Min.

#### 100-Yard Rusher & Receiver in the Same Game

**Eagles:** 11/27/14 - LeSean McCoy (25-159-1TD rush) & Jeremy Maclin (8-108 rec.) at Dal.

**Opponent:** 11/8/15 - Darren McFadden (27-117 rush) & Cole Beasley (9-112-2TDs rec.), Dez Bryant (5-104-1TD rec.) at Dal.

#### 100-Yard Rusher, 100-Yard Receiver & 300-Yard Passer in the Same Game

**Eagles:** 9/23/07 - Brian Westbrook (14-110-2TDs rush & 5-111-1TD rec.), Kevin Curtis (11-221-3TDs rec.) & Donovan McNabb (26-21-381-0-4TDs) vs. Det.

**Opponent:** 12/11/05 - Tiki Barber (32-124 rush), Jeremy Shockey (10-107 rec.) & Eli Manning (44-28-312-3-1TD) vs. NYG

#### Individual with at Least One Rushing and Receiving Touchdown in the Same Game

**Eagles:** 11/5/17 - Corey Clement (12-51-2TDs rush, 1-15-1TD rec.) vs. Den.

**Opponent:** 10/25/15 - Mike Tolbert (3-16-1TD rush, 1-2-1TD rec.) at Car.

#### Individual with at Least One Rushing Touchdown and One Touchdown Pass in the Same Game

**Eagles:** 11/27/14 - Mark Sanchez (29-20-217-0-1TD pass, 7-28-1TD rush) at Dal.

**Opponent:** 9/30/18 - Marcus Mariota (43-30-344-3-2TD passes, 10-46-1TD rush) at Ten.

#### Individual with at Least One Passing Touchdown and One Receiving Touchdown in the Same Game

**Eagles:** 2/4/18 - Nick Foles (43-28-373-1-3TD passes, 1-1-1TD receiving) at NE

**Opponent:** 11/20/16 - Russell Wilson (31-18-272-0-1TD pass, 1-15-1TD receiving) at Sea.

#### DEFENSE

Held Opponent Under 200 Yards Total Offense Eagles: 11/26/17 - vs. Chi. (140; 6 rushing, 134 passing) Opponent: 12/7/14 - vs. Sea. (139; 57 rushing, 82 passing)

#### Held Opponent Under 300 Yards Total Offense

**Eagles:** 9/6/18 - vs. Atl. (299; 74 rushing, 225 passing) **Opponent:** 9/23/18 - vs. Ind. (209; 68 rushing, 141 passing)

#### Held Opponent Under 50 Yards Rushing Eagles: 9/16/18 - at TB (43) Opponent: 12/26/15 - vs. Was. (45)

Held Opponent Under 75 Yards Rushing Eagles: 9/30/18 - at Ten. (70) Opponent: 1/21/18 - vs. Min. (70)

Held Opponent Under 100 Yards Rushing

**Eagles:** 10/7/18 - vs. Min. (77) **Opponent:** 10/7/18 - vs. Min. (81)

Held Opponent Under 100 Net Yards Passing Eagles: 12/13/12 - vs. Cin. (92) Opponent: 12/7/14 - vs. Sea. (82)

Held Opponent Under 150 Net Yards Passing Eagles: 9/23/18 - vs. Ind. (141) Opponent: 9/6/18 - vs. Atl. (119)

Interception Return for a Touchdown Eagles: 1/21/18 - P.Robinson, 50 yards (QB C.Keenum) vs. Min. Opponent: 9/10/17 - R.Kerrigan, 24 yards (QB C.Wentz) at Was.

#### Individual with Three-or-More Interceptions

**Eagles:** 10/16/11 - K.Coleman (3) at Was. (QB R.Grossman) **Opponent:** 12/2/07 - L.Tatupu (3) vs. Sea. (QB A.J. Feeley)

#### Individual with Two-or-More Interceptions

**Eagles:** 1/1/17 - J.Hicks (2) vs. Dal. (QB M.Sanchez) **Opponent:** 12/4/16 - V.Burfict (2) at Cin. (QB C.Wentz)

#### Fumble Recovered for Touchdown

**Eagles:** 12/25/17 - D.Barnett 23-yard return of J.Richard fumble vs. Oak.

**Opponent:** 10/7/18 - L.Joseph 64-yard return of C.Wentz fumble (forced by S.Weatherly) vs. Min.

#### Safety Scored

**Eagles:** 9/11/16 - R.Griffin III aborted snap. Cameron Erving credited with fumble on high snap, ball out of bounds in end zone **Opponent:** 11/23/08 - S.Rocca punt blocked by J.McClain out of bounds in end zone at Bal.

1/11/09 - Intentional grounding penalty enforced on D.McNabb in end zone (NFC-D) at NYG

#### Seven-or-More Sacks by Team

Eagles: 11/10/14 - vs. Car. (9) Opponent: 11/5/12 - at NO (7)

#### Six-or-More Sacks by Team

Eagles: 10/23/16 - vs. Min. (6) Opponent: 9/17/17 - at KC (6)

#### Five-or-More Sacks by Team

**Eagles:** 10/11/15 - vs. NO (5) **Opponent:** 9/23/18 - vs. Ind. (5)

#### Individual with Three-or-More Sacks

**Eagles:** 10/11/15 - F.Cox (3.0 sacks of D.Brees) vs. NO **Opponent:** 9/17/17 - C.Jones (3.0 sacks of C.Wentz) at KC

#### Individual with Two-or-More Sacks

**Eagles:** 11/19/17 - D.Barnett (2.0 sacks of D.Prescott) at Dal. **Opponent:** 9/23/18 - D.Leonard (2.0 sacks of C.Wentz) vs. Ind.

## LAST TIME IT HAPPENED



#### SPECIAL TEAMS

Kickoff Return for a Touchdown Eagles: 10/23/16 - Josh Huff, 98 yards vs. Min. Opponent: 12/8/13 - Jeremy Ross, 98 yards vs. Det.

Kickoff Return for a Touchdown to Start a Game Eagles: 11/23/14 - Josh Huff, 107 yards vs. Ten. Opponent: 10/12/03 - Randal Williams, 37 yards at Dal.

Punt Return for a Touchdown Eagles: 12/6/15 - Darren Sproles, 83 yards at NE Opponent: 9/19/16 - Eddie Royal, 65 yards at Chi.

#### **Blocked Punt Recovered for Touchdown**

**Eagles:** 12/6/15 - N.Goode returned R.Allen's blocked punt (blocked by C.Maragos) 24 yards at NE **Opponent:** 12/10/17 - B.Countess returned D.Jones' blocked punt (blocked by M.Thomas) 16 yards at LAR

#### **Blocked Punt**

**Eagles:** 12/17/17 - K.Grugier-Hill blocked punt by B.Wing at NYG **Opponent:** 12/10/17 - B.Countess returned D.Jones' blocked punt (blocked by M.Thomas) 16 yards at LAR

#### Blocked PAT

**Eagles:** 12/17/17 - D.Barnett, PAT attempt by A.Rosas at NYG **Opponent:** 12/13/09 - F.Robbins, PAT attempt by D.Akers vs. NYG

#### Missed (not blocked) PAT

**Eagles:** 2/4/18 - Jake Elliott at NE **Opponent:** 9/16/18 - Chandler Catanzaro at TB

#### Blocked Field Goal

**Eagles:** 12/17/17 - M.Jenkins, 48-yd attempt by A.Rosas at NYG **Opponent:** 11/6/16 - J.Pierre-Paul, 40-yd attempt by C.Sturgis at NYG

#### **Blocked Field Goal returned for a TD**

**Eagles:** 10/23/05 - Matt Ware, 65-yd. return after Quintin Mikell blocked a 40-yd. att. by Nate Kaeding vs. SD **Opponent:** 12/7/08 - Kevin Dockery, 71-yd. return after Justin Tuck blocked a 32-yd. att. by D.Akers at NYG

#### Individual with Five-or More Field Goals

**Eagles:** 11/23/14 - Cody Parkey (5-6) vs. Ten. **Opponent:** 10/27/13 - Josh Brown (5-5) vs. NYG

#### Individual with Four-or More Field Goals

**Eagles:** 10/1/17 - Jake Elliott (4-4) at LAC **Opponent:** 12/22/16 - Robbie Gould (4-4) vs. NYG

#### Successful Onsides Kick

**Eagles:** 9/17/17 - J.Elliott kick recovered by T.Burton at KC (4th Q) **Opponent:** 12/6/15 - S.Gostkowski kick recovered by R.Melvin at NE (4th Q)

#### Failed Onsides Kick Attempt

**Eagles:** 10/7/18 - J.Elliott kick recovered by A.Thielen vs. Min. (4th Q) **Opponent:** 11/5/17 - B.McManus kick recovered by T.Burton vs. Den. (4th Q)

#### Touchdown off of Fake Field Goal

**Eagles:** 12/24/1989 - C.Carter 22-yard pass from R.Ruzek vs. Pho. **Opponent:** 12/20/1998 - Holder E.Bjornson 7-yard run at Dal.

#### Touchdown off of Fake Punt

**Eagles:** 9/29/02 - B.Dawkins 57 yard pass from B.Mitchell vs. Hou. **Opponent:** N/A

## **ALL-TIME SERVICE**

#### **MOST SEASONS PLAYED**

Name	<u>Seasons</u>
Chuck Bednarik (1949-1962)	14
Brian Dawkins (1996-2008)	13
Harold Carmichael (1971-1983)	13
Frank (Bucko) Kilroy (1943-1955)	13
Vic Sears (1941-1953)	13
David Akers (1999-2010)	12
Jerry Sisemore (1973-1984)	12
Bobby Walston (1951-1962)	12
	Chuck Bednarik (1949-1962) Brian Dawkins (1996-2008) Harold Carmichael (1971-1983) Frank (Bucko) Kilroy (1943-1955) Vic Sears (1941-1953) David Akers (1999-2010) Jerry Sisemore (1973-1984)

#### MOST CONSECUTIVE GAMES PLAYED

	Name	Jailles
1.	Jon Dorenbos (2006-2016)	162
	Harold Carmichael (1972-1983)	162
3.	Randy Logan (1973-1983)	159
4.	Bobby Walston (1951-1962)	148
5.	Jon Runyan (2000-2008)	144
6.	Ken Clarke (1977-1987)	139
7.	Herman Edwards (1977-1985)	135
8.	Frank LeMaster (1974-1982)	129
9.	Sheldon Brown (2002-2009)	128
10.	Jerry Sisemore (1974-1982)	127

#### MOST REGULAR SEASON GAMES PLAYED

	OST RECOLARS	LASON	VANLU		
	<u>Name</u>	Pos	<u>Years</u>	<u>Seasons</u>	<u>GP</u>
1.	David Akers	K	1999-2010	12	188
2.	Brian Dawkins	FS	1996-2008	13	183
3.	Harold Carmichael	WR	1971-1983	13	180
4.	Brent Celek	TE	2007-2017	11	175
5.	Chuck Bednarik	C/LB	1949-1962	14	169
6.	Tra Thomas	Т	1998-2008	11	166
7.	Jon Dorenbos	LS	2006-2016	11	162
8.	Randy Logan	S	1973-1983	11	159
9.	Guy Morriss	С	1973-1983	11	158
10	I. Jerry Sisemore	Т	1973-1984	12	156
11	. Trent Cole	DE/LB	2005-2014	10	155
12	. Donovan McNabb	QB	1999-2009	11	148
	Ken Clarke	DT	1978-1987	10	148
	Bobby Walston	K/WR	1951-1962	12	148
15	i. Jon Runyan	Т	2000-2008	9	144
16	. Ron Jaworski	QB	1977-1986	10	142
17	'. William Thomas	LB	1991-1999	9	140
18	. Andre Waters	SS	1984-1993	10	137
	Wes Hopkins	FS	1983-1993	10	137
20	. Herman Edwards	DB	1977-1985	9	135

#### **MOST GAMES PLAYED BY POSITION**

Qu	<u>arterbacks</u>	Pos	Years	<u>Seasons</u>	<u>GP</u>
1.	Donovan McNabb	QB	1999-2009	11	148
2.	Ron Jaworski	QB	1977-1986	10	142
3.	Randall Cunningham	QB	1985-1995	11	122
4.	Norm Snead	QB	1964-1970	7	85
5.	Sonny Jurgensen	QB	1957-1963	7	83
<u>Off</u>	<u>ensive Linemen</u>	Pos	Years	<u>Seasons</u>	<u>GP</u>
<u>Off</u> 1.	<u>ensive Linemen</u> Chuck Bednarik	<u>Pos</u> C/LB	<u>Years</u> 1949-1962	<u>Seasons</u> 14	<u>GP</u> 169
1.					
1.	Chuck Bednarik	C/LB	1949-1962	14	169
1. 2.	Chuck Bednarik Tra Thomas	C/LB T	1949-1962 1998-2008	14 11	169 166

WRs/TEs	Pos	Years	Seasons	<u>GP</u>
1. Harold Carmichael	<u>103</u> WR	1971-1983	<u>Jeasons</u> 13	180
2. Brent Celek	TE	2007-2017	13	175
3. Bobby Walston	K/WR	1951-1962	12	148
4. Pete Retzlaff	E	1956-1966	12	132
	_	1956-1966		
5. Charles Smith	WR	1974-1981	8	118
<u>Running Backs</u>	Pos	Years	Seasons	<u>GP</u>
1. Tom Woodeshick	<u>в в</u>	1963-1971	9	111
2. Brian Westbrook	RB	2002-2009	8	107
3. Keith Byars	RB	1986-1992	7	105
4. Wilbert Montgomery		1977-1984	8	100
5. Duce Staley	RB	1977-1984	o 7	98
J. Duce Statey	КD	1777-2003	/	70
Defensive Linemen	Pos	Years	Seasons	<u>GP</u>
1. Trent Cole	DE/LB	2005-2014	10	155
2. Ken Clarke	DT	1978-1987	10	148
3. Vic Sears	DT	1941-1953	12	131
4. Hollis Thomas	DT	1996-2005	10	126
5. Clyde Simmons	DE	1986-1993	8	124
5. Ctyde Similions	DL	1700-1775	0	124
<u>Linebackers</u>	Pos	Years	Seasons	GP
1. Chuck Bednarik	C/LB	1949-1962	14	169
2. William Thomas	LB	1991-1999	9	140
3. John Bunting	LB	1972-1982	11	132
4. Frank LeMaster	LB	1974-1982	9	129
5. Seth Joyner	LB	1986-1993	8	120
5. Seth Soyner	LD	1700 1770	0	120
	_		-	00
<u>Secondary</u>	Pos	<u>Years</u>	<u>Seasons</u>	<u>GP</u>
<u>Secondary</u> 1. Brian Dawkins	<u>Pos</u> FS	<u>Years</u> 1996-2008	<u>Seasons</u> 13	<u>69</u> 183
-				
1. Brian Dawkins	FS	1996-2008	13	183
<ol> <li>Brian Dawkins</li> <li>Randy Logan</li> <li>Andre Waters</li> </ol>	FS S	1996-2008 1973-1983	13 11	183 159
<ol> <li>Brian Dawkins</li> <li>Randy Logan</li> <li>Andre Waters Wes Hopkins</li> </ol>	FS S SS FS	1996-2008 1973-1983 1984-1993 1983-1993	13 11 10	183 159 137 137
<ol> <li>Brian Dawkins</li> <li>Randy Logan</li> <li>Andre Waters Wes Hopkins</li> <li>Herman Edwards</li> </ol>	FS S SS FS DB	1996-2008 1973-1983 1984-1993 1983-1993 1977-1985	13 11 10 10 9	183 159 137 137 135
<ol> <li>Brian Dawkins</li> <li>Randy Logan</li> <li>Andre Waters Wes Hopkins</li> <li>Herman Edwards</li> <li>Nate Ramsey</li> </ol>	FS SS FS DB DB	1996-2008 1973-1983 1984-1993 1983-1993 1977-1985 1963-1972	13 11 10 10 9 10	183 159 137 137 135 134
<ol> <li>Brian Dawkins</li> <li>Randy Logan</li> <li>Andre Waters Wes Hopkins</li> <li>Herman Edwards</li> <li>Nate Ramsey</li> <li>Sheldon Brown</li> </ol>	FS SS FS DB DB CB	1996-2008 1973-1983 1984-1993 1983-1993 1977-1985 1963-1972 2002-2009	13 11 10 10 9 10 8	183 159 137 137 135 134 128
<ol> <li>Brian Dawkins</li> <li>Randy Logan</li> <li>Andre Waters Wes Hopkins</li> <li>Herman Edwards</li> <li>Nate Ramsey</li> <li>Sheldon Brown</li> <li>Quintin Mikell</li> </ol>	FS SS FS DB DB CB S	1996-2008 1973-1983 1984-1993 1983-1993 1977-1985 1963-1972 2002-2009 2003-2010	13 11 10 10 9 10 8 8	183 159 137 137 135 134 128 123
<ol> <li>Brian Dawkins</li> <li>Randy Logan</li> <li>Andre Waters Wes Hopkins</li> <li>Herman Edwards</li> <li>Nate Ramsey</li> <li>Sheldon Brown</li> <li>Quintin Mikell</li> <li>Bobby Taylor</li> </ol>	FS SS FS DB CB CB CB	1996-2008 1973-1983 1984-1993 1983-1993 1977-1985 1963-1972 2002-2009 2003-2010 1995-2003	13 11 10 10 9 10 8 8 8 9	183 159 137 137 135 134 128 123 119
<ol> <li>Brian Dawkins</li> <li>Randy Logan</li> <li>Andre Waters Wes Hopkins</li> <li>Herman Edwards</li> <li>Nate Ramsey</li> <li>Sheldon Brown</li> <li>Quintin Mikell</li> <li>Bobby Taylor</li> <li>Troy Vincent</li> </ol>	FS SS FS DB CB CB CB CB	1996-2008 1973-1983 1984-1993 1983-1993 1977-1985 1963-1972 2002-2009 2003-2010 1995-2003 1996-2003	13 11 10 10 9 10 8 8 8 9 8	183 159 137 137 135 134 128 123 119 118
<ol> <li>Brian Dawkins</li> <li>Randy Logan</li> <li>Andre Waters Wes Hopkins</li> <li>Herman Edwards</li> <li>Nate Ramsey</li> <li>Sheldon Brown</li> <li>Quintin Mikell</li> <li>Bobby Taylor</li> </ol>	FS SS FS DB CB CB CB	1996-2008 1973-1983 1984-1993 1983-1993 1977-1985 1963-1972 2002-2009 2003-2010 1995-2003	13 11 10 10 9 10 8 8 8 9	183 159 137 137 135 134 128 123 119
<ol> <li>Brian Dawkins</li> <li>Randy Logan</li> <li>Andre Waters Wes Hopkins</li> <li>Herman Edwards</li> <li>Nate Ramsey</li> <li>Sheldon Brown</li> <li>Quintin Mikell</li> <li>Bobby Taylor</li> <li>Troy Vincent Brenard Wilson</li> </ol> Kickers	FS SS FS DB CB CB CB CB	1996-2008 1973-1983 1983-1993 1977-1985 1963-1972 2002-2009 2003-2010 1995-2003 1996-2003 1979-1986 Years	13 11 10 10 9 10 8 8 8 9 8	183 159 137 137 135 134 128 123 119 118
<ol> <li>Brian Dawkins</li> <li>Randy Logan</li> <li>Andre Waters Wes Hopkins</li> <li>Herman Edwards</li> <li>Nate Ramsey</li> <li>Sheldon Brown</li> <li>Quintin Mikell</li> <li>Bobby Taylor</li> <li>Troy Vincent Brenard Wilson</li> </ol>	FS SS FS DB CB CB CB CB S	1996-2008 1973-1983 1984-1993 1983-1993 1977-1985 1963-1972 2002-2009 2003-2010 1995-2003 1996-2003 1979-1986	13 11 10 10 9 10 8 8 8 9 8 8 8	<ul> <li>183</li> <li>159</li> <li>137</li> <li>135</li> <li>134</li> <li>128</li> <li>123</li> <li>119</li> <li>118</li> <li>118</li> </ul>
<ol> <li>Brian Dawkins</li> <li>Randy Logan</li> <li>Andre Waters Wes Hopkins</li> <li>Herman Edwards</li> <li>Nate Ramsey</li> <li>Sheldon Brown</li> <li>Quintin Mikell</li> <li>Bobby Taylor</li> <li>Troy Vincent Brenard Wilson</li> <li>Kickers</li> <li>David Akers</li> </ol>	FS SS FS DB CB CB CB S S Pos	1996-2008 1973-1983 1983-1993 1977-1985 1963-1972 2002-2009 2003-2010 1995-2003 1996-2003 1979-1986 Years	13 11 10 10 9 10 8 8 8 9 8 8 8 8 9 8 8 8 9 8 8 8 9 9 8 8 8 9 9 8 8 8 9 9 8 8 8 9 9 8 8 8 9 9 8 8 8 9 9 9 9 10 10 10 10 10 10 10 10 10 10 10 10 10	<ul> <li>183</li> <li>159</li> <li>137</li> <li>135</li> <li>134</li> <li>128</li> <li>123</li> <li>119</li> <li>118</li> <li>118</li> <li><b>GP</b></li> </ul>
<ol> <li>Brian Dawkins</li> <li>Randy Logan</li> <li>Andre Waters Wes Hopkins</li> <li>Herman Edwards</li> <li>Nate Ramsey</li> <li>Sheldon Brown</li> <li>Quintin Mikell</li> <li>Bobby Taylor</li> <li>Troy Vincent Brenard Wilson</li> <li>Kickers</li> <li>David Akers</li> </ol>	FS SS FS DB CB CB CB CB S CB S Fos K	1996-2008 1973-1983 1984-1993 1983-1993 1977-1985 1963-1972 2002-2009 2003-2010 1995-2003 1976-2003 1979-1986 <u>Years</u> 1999-2010 1951-1962	13 11 10 10 9 10 8 8 8 9 8 8 8 8 9 8 8 8 8 9 8 8 8 8 9 12	183 159 137 135 134 128 123 119 118 118 118 <b><u>GP</u></b> 188 148
<ol> <li>Brian Dawkins</li> <li>Randy Logan</li> <li>Andre Waters Wes Hopkins</li> <li>Herman Edwards</li> <li>Nate Ramsey</li> <li>Sheldon Brown</li> <li>Quintin Mikell</li> <li>Bobby Taylor</li> <li>Troy Vincent Brenard Wilson</li> <li>Kickers</li> <li>Bobby Walston</li> <li>Sam Baker</li> </ol>	FS SS FS DB CB CB CB CB S CB S FOS K K/WR	1996-2008 1973-1983 1984-1993 1983-1993 1977-1985 1963-1972 2002-2009 2003-2010 1995-2003 1996-2003 1979-1986 <u>Years</u> 1999-2010 1951-1962 1964-1969	13 11 10 10 9 10 8 8 8 9 8 8 8 9 8 8 8 8 9 8 8 8 9 8 8 8 9 9 8 8 8 9 9 8 8 8 9 9 8 8 8 9 12 12 12 12 12 12 12 12 10 10 10 10 10 10 10 10 10 10 10 10 10	183 159 137 135 134 128 123 119 118 118 118 188 148 82
<ol> <li>Brian Dawkins</li> <li>Randy Logan</li> <li>Andre Waters Wes Hopkins</li> <li>Herman Edwards</li> <li>Nate Ramsey</li> <li>Sheldon Brown</li> <li>Quintin Mikell</li> <li>Bobby Taylor</li> <li>Troy Vincent Brenard Wilson</li> </ol> Kickers <ol> <li>David Akers</li> <li>Bobby Walston</li> <li>Sam Baker</li> </ol>	FS SS FS DB CB CB CB CB S CB CB S K K/WR K	1996-2008 1973-1983 1984-1993 1983-1993 1977-1985 1963-1972 2002-2009 2003-2010 1995-2003 1976-2003 1979-1986 <u>Years</u> 1999-2010 1951-1962	13 11 10 9 10 8 8 8 9 8 8 8 9 8 8 8 8 9 8 8 8 9 8 8 8 9 8 8 8 9 8 8 8 9 9 8 8 8 9 9 8 8 8 9 9 8 8 8 9 9 8 8 8 9 9 6 9 10 10 10 10 10 10 10 10 10 10 10 10 10	183 159 137 135 134 128 123 119 118 118 118 <b><u>GP</u></b> 188 148
<ol> <li>Brian Dawkins</li> <li>Randy Logan</li> <li>Andre Waters Wes Hopkins</li> <li>Herman Edwards</li> <li>Nate Ramsey</li> <li>Sheldon Brown</li> <li>Quintin Mikell</li> <li>Bobby Taylor</li> <li>Troy Vincent Brenard Wilson</li> </ol> Kickers <ol> <li>David Akers</li> <li>Bobby Walston</li> <li>Sam Baker</li> <li>Tony Franklin</li> </ol>	FS SS FS DB CB CB CB CB S CB S K K/WR K K/WR K	1996-2008 1973-1983 1984-1993 1983-1993 1977-1985 1963-1972 2002-2009 2003-2010 1995-2003 1996-2003 1979-1986 <u>Years</u> 1999-2010 1951-1962 1964-1969 1979-1983	13 11 10 9 10 8 8 8 9 8 8 8 9 8 8 8 8 9 8 8 8 9 8 8 8 8 9 8 8 8 8 9 8 8 8 8 9 8 8 8 9 8 8 8 9 8 8 8 9 8 8 8 9 8 8 9 8 9 8 9 8 9 8 9 10 10 10 10 10 10 10 10 10 10 10 10 10	183 159 137 135 134 128 123 119 118 118 118 148 148 82 73
<ol> <li>Brian Dawkins</li> <li>Randy Logan</li> <li>Andre Waters Wes Hopkins</li> <li>Herman Edwards</li> <li>Nate Ramsey</li> <li>Sheldon Brown</li> <li>Quintin Mikell</li> <li>Bobby Taylor</li> <li>Troy Vincent Brenard Wilson</li> </ol> Kickers <ol> <li>David Akers</li> <li>Bobby Walston</li> <li>Sam Baker</li> <li>Tony Franklin</li> <li>Paul McFadden</li> </ol>	FS SS FS DB CB CB CB S CB CB S K/WR K/WR K K/WR K K	1996-2008 1973-1983 1983-1993 1977-1985 1963-1972 2002-2009 2003-2010 1995-2003 1976-2003 1979-1986 <u>Years</u> 1999-2010 1951-1962 1964-1969 1979-1983 1984-1987	13 11 10 9 10 8 8 8 8 9 8 8 8 9 8 8 8 8 9 8 8 8 9 9 8 8 8 9 9 8 8 8 8 9 9 8 8 8 8 9 9 8 8 8 8 9 9 8 8 8 9 9 9 10 8 8 8 8 9 9 10 9 10	183 159 137 135 134 128 123 119 118 118 118 <b>GP</b> 188 148 82 73 60 <b>GP</b>
<ol> <li>Brian Dawkins</li> <li>Randy Logan</li> <li>Andre Waters Wes Hopkins</li> <li>Herman Edwards</li> <li>Nate Ramsey</li> <li>Sheldon Brown</li> <li>Quintin Mikell</li> <li>Bobby Taylor</li> <li>Troy Vincent Brenard Wilson</li> </ol> Kickers <ol> <li>David Akers</li> <li>Bobby Walston</li> <li>Sam Baker</li> <li>Tony Franklin</li> <li>Paul McFadden</li> </ol> Punters <ol> <li>Donnie Jones</li> </ol>	FS SS FS DB CB CB CB CB S CB CB S K/WR K/WR K K/WR K K F <b>OS</b>	1996-2008 1973-1983 1984-1993 1983-1993 1977-1985 1963-1972 2002-2009 2003-2010 1995-2003 1996-2003 1979-1986 <u>Years</u> 1999-2010 1951-1962 1964-1969 1979-1983 1984-1987 <u>Years</u> 2013-2017	13 11 10 9 10 8 8 8 9 8 8 8 9 8 8 8 8 9 8 8 8 9 8 8 8 8 9 9 8 8 8 8 9 9 8 8 8 8 9 9 8 8 8 8 9 9 8 8 8 8 9 9 8 8 8 8 9 9 8 8 8 9 9 10 10 9 10 9	183 159 137 135 134 128 123 119 118 118 118 <b>GP</b> 188 148 82 73 60 <b><u>GP</u> 80</b>
<ol> <li>Brian Dawkins</li> <li>Randy Logan</li> <li>Andre Waters Wes Hopkins</li> <li>Herman Edwards</li> <li>Nate Ramsey</li> <li>Sheldon Brown</li> <li>Quintin Mikell</li> <li>Bobby Taylor</li> <li>Troy Vincent Brenard Wilson</li> </ol> Kickers <ol> <li>David Akers</li> <li>Bobby Walston</li> <li>Sam Baker</li> <li>Tony Franklin</li> <li>Paul McFadden</li> </ol> Punters <ol> <li>Donnie Jones</li> <li>Max Runager</li> </ol>	FS SS FS DB CB CB CB S CB CB S K/WR K/WR K K/WR K K Pos P 1	1996-2008 1973-1983 1984-1993 1983-1993 1977-1985 1963-1972 2002-2009 2003-2010 1995-2003 1976-2003 1979-1986 <u>Years</u> 1999-2010 1951-1962 1964-1969 1979-1983 1984-1987 <u>Years</u> 2013-2017 979-83, 1989	13 11 10 10 9 10 8 8 8 8 9 8 8 8 8 9 8 8 8 8 9 8 8 8 8	183 159 137 135 134 128 123 119 118 118 118 148 82 73 60 <b><u>GP</u> 80 72</b>
<ol> <li>Brian Dawkins</li> <li>Randy Logan</li> <li>Andre Waters Wes Hopkins</li> <li>Herman Edwards</li> <li>Nate Ramsey</li> <li>Sheldon Brown</li> <li>Quintin Mikell</li> <li>Bobby Taylor</li> <li>Troy Vincent Brenard Wilson</li> </ol> Kickers <ol> <li>David Akers</li> <li>Bobby Walston</li> <li>Sam Baker</li> <li>Tony Franklin</li> <li>Paul McFadden</li> </ol> Punters <ol> <li>Donnie Jones</li> </ol>	FS SS FS DB CB CB CB CB CB CB CB CB CB CB K K/WR K K/WR K K F <b>OS</b> P 1 P 1	1996-2008 1973-1983 1984-1993 1983-1993 1977-1985 1963-1972 2002-2009 2003-2010 1995-2003 1996-2003 1979-1986 <u>Years</u> 1999-2010 1951-1962 1964-1969 1979-1983 1984-1987 <u>Years</u> 2013-2017	13 11 10 9 10 8 8 8 9 8 8 8 9 8 8 8 8 9 8 8 8 9 8 8 8 8 9 9 8 8 8 8 9 9 8 8 8 8 9 9 8 8 8 8 9 9 8 8 8 8 9 9 8 8 8 8 9 9 8 8 8 9 9 10 10 9 10 9	183 159 137 135 134 128 123 119 118 118 118 148 82 73 60 <b>GP</b> 80 72 65
<ol> <li>Brian Dawkins</li> <li>Randy Logan</li> <li>Andre Waters Wes Hopkins</li> <li>Herman Edwards</li> <li>Nate Ramsey</li> <li>Sheldon Brown</li> <li>Quintin Mikell</li> <li>Bobby Taylor</li> <li>Troy Vincent Brenard Wilson</li> </ol> Kickers <ol> <li>David Akers</li> <li>Bobby Walston</li> <li>Sam Baker</li> <li>Tony Franklin</li> <li>Paul McFadden</li> </ol> Punters <ol> <li>Donnie Jones</li> <li>Max Runager</li> <li>Sean Landeta</li> <li>Sav Rocca</li> </ol>	FS SS FS DB CB CB CB S CB CB S K/WR K/WR K K/WR K K Pos P 1	1996-2008 1973-1983 1984-1993 1983-1993 1977-1985 1963-1972 2002-2009 2003-2010 1995-2003 1976-2003 1979-1986 <u>Years</u> 1999-2010 1951-1962 1964-1969 1979-1983 1984-1987 <u>Years</u> 2013-2017 979-83, 1989	13 11 10 10 9 10 8 8 8 8 9 8 8 8 8 9 8 8 8 8 9 8 8 8 8	183 159 137 135 134 128 123 119 118 118 118 148 82 73 60 <b><u>GP</u> 80 72</b>
<ol> <li>Brian Dawkins</li> <li>Randy Logan</li> <li>Andre Waters Wes Hopkins</li> <li>Herman Edwards</li> <li>Nate Ramsey</li> <li>Sheldon Brown</li> <li>Quintin Mikell</li> <li>Bobby Taylor</li> <li>Troy Vincent Brenard Wilson</li> </ol> Kickers <ol> <li>David Akers</li> <li>Bobby Walston</li> <li>Sam Baker</li> <li>Tony Franklin</li> <li>Paul McFadden</li> </ol> Punters <ol> <li>Donnie Jones</li> <li>Max Runager</li> <li>Sean Landeta</li> </ol>	FS SS FS DB CB CB CB CB CB CB CB CB CB CB K K/WR K K/WR K K F <b>OS</b> P 1 P 1	1996-2008 1973-1983 1984-1993 1983-1993 1977-1985 1963-1972 2002-2009 2003-2010 1995-2003 1979-1986 <u>Years</u> 1999-2010 1951-1962 1964-1969 1979-1983 1984-1987 <u>Years</u> 2013-2017 979-83, 1989 999-02, 2005	13 11 10 9 10 8 8 8 9 8 8 8 9 8 8 8 9 8 8 8 9 8 8 8 9 8 8 8 9 9 8 8 8 9 9 8 8 8 9 9 8 8 8 9 9 8 8 8 9 9 8 8 8 9 9 8 8 8 9 9 8 8 8 9 9 9 10 9 9 10 9 9 10 9 9 10 9 9 10 9 9 10 8 8 8 8 9 9 8 8 8 9 9 8 8 8 9 9 8 8 8 9 9 8 8 8 9 9 8 8 8 9 9 8 8 8 8 9 9 8 8 8 8 9 9 8 8 8 8 9 9 8 8 8 8 9 9 8 8 8 8 9 8 8 8 8 8 9 8	183 159 137 135 134 128 123 119 118 118 118 148 82 73 60 <b>GP</b> 80 72 65
<ol> <li>Brian Dawkins</li> <li>Randy Logan</li> <li>Andre Waters Wes Hopkins</li> <li>Herman Edwards</li> <li>Nate Ramsey</li> <li>Sheldon Brown</li> <li>Quintin Mikell</li> <li>Bobby Taylor</li> <li>Troy Vincent Brenard Wilson</li> </ol> Kickers <ol> <li>David Akers</li> <li>Bobby Walston</li> <li>Sam Baker</li> <li>Tony Franklin</li> <li>Paul McFadden</li> </ol> Punters <ol> <li>Donnie Jones</li> <li>Max Runager</li> <li>Sean Landeta</li> <li>Sav Rocca</li> </ol>	FS SS FS DB CB CB CB CB CB CB CB S CB CB CB K K/WR K K/WR K K FOS P 1 P 1 P 1	1996-2008 1973-1983 1984-1993 1983-1993 1977-1985 1963-1972 2002-2009 2003-2010 1995-2003 1996-2003 1979-1986 <b>Years</b> 1999-2010 1951-1962 1964-1969 1979-1983 1984-1987 <b>Years</b> 2013-2017 979-83, 1989 999-02, 2005 2007-2010	13 11 10 9 10 8 8 8 9 8 8 8 9 8 8 8 9 8 8 8 9 8 8 8 9 8 8 8 9 8 8 8 8 9 9 8 8 8 9 9 8 8 8 8 9 9 8 8 8 9 9 8 8 8 9 9 8 8 8 9 9 8 8 8 9 9 8 8 8 9 9 8 8 8 9 9 8 8 8 9 9 8 8 8 9 9 8 8 8 9 9 8 8 8 9 9 8 8 8 9 9 8 8 8 9 9 8 8 8 9 9 8 8 8 9 9 8 8 8 8 9 9 8 8 8 9 9 8 8 8 8 9 9 8 8 8 8 9 9 8 8 8 8 9 9 8 8 8 8 9 9 8 8 8 8 9 8 8 8 8 8 9 8 8 8 8 8 9 8 8 8 8 8 8 9 8	<ul> <li>183</li> <li>159</li> <li>137</li> <li>135</li> <li>134</li> <li>128</li> <li>123</li> <li>119</li> <li>118</li> <li>118</li> <li>118</li> <li>6P</li> <li>188</li> <li>148</li> <li>82</li> <li>73</li> <li>60</li> <li>6P</li> <li>80</li> <li>72</li> <li>65</li> <li>64</li> </ul>

## **ALL-TIME SCORING**

#### ALL-TIME LEADING SCORERS

	<u>Player</u>	<u>Years</u>	<u>Games</u>	<u>TDs</u>	<u>XPM</u>	<u>XPA</u>	<u>FGM</u>	<b>FGA</b>	<u>2pt</u>	<u>Pts</u>
1.	David Akers	1999-2010 (12)	188	0	441	447	294	357	0	1323
2.	Bobby Walston (WR/K)	1951-1962 (12)	148	46	365	383	80	157	0	881
3.	Sam Baker	1964-1969 (6)	82	0	205	213	90	153	0	475
4.	Harold Carmichael (WR)	1971-1983 (13)	180	79	0	0	0	0	0	474
5.	Steve Van Buren (B)	1944-1951 (8)	83	77	2	2	0	0	0	464
6.	Tony Franklin	1979-1983 (5)	73	0	172	182	80	128	0	412
7.	Brian Westbrook (RB)	2002-2009 (8)	107	68	0	0	0	0	1	410
8.	Tommy McDonald (FL)	1957-1963 (7)	88	67	0	0	0	0	0	402
9.	Paul McFadden	1984-1987 (4)	60	0	117	119	91	124	0	390
10.	Roger Ruzek	1989-1993 (5)	58	0	139	151	81	108	0	382
11.	Pete Pihos (E)	1947-1955 (9)	107	63	0	0	0	0	0	378
12.	Timmy Brown (B)	1960-1967 (8)	96	62	0	0	0	0	0	372
13.	Mike Quick (WR)	1982-1990 (9)	101	61	0	0	0	0	0	366
14.	Wilbert Montgomery (RB)	1977-1984 (8)	100	58	0	0	0	0	0	348
15.	Alex Henery	2011-2013 (3)	48	0	116	117	74	86	0	338
16.	LeSean McCoy (RB)	2009-2014 (6)	90	54	0	0	0	0	1	326
17.	Tom Dempsey	1971-1974 (4)	47	0	84	90	66	108	0	282
	Pete Retzlaff (E)	1956-1966 (11)	132	47	0	0	0	0	0	282
19.	Cliff Patton	1946-1950 (5)	52	0	160	166	28	61	0	244
20.	DeSean Jackson (WR)	2008-2013 (6)	87	39	0	0	0	0	0	234

#### **MOST POINTS, SEASON**

	<u>Player</u>	<u>Year</u>	<u>TDs</u>	<u>XPM</u>	<u>XPA</u>	<b>FGM</b>	<b>FGA</b>	<u>2pt</u>	<u>Pts</u>
1.	Cody Parkey	2014	0	54	54	32	36	0	150
2.	David Akers	2008	0	45	45	33	(40)	0	144
3.	David Akers	2010	0	47	47	32	38	0	143
4.	David Akers	2009	0	43	45	32	37)	0	139
5.	Caleb Sturgis	2016	0	30	31	35	41	0	135
6.	David Akers	2002	0	43	43	30	34	0	133
7.	David Akers	2004	0	41	42	27	32	0	122
8.	David Akers	2000	0	34	36	29	33	0	121
9.	LeSean McCoy (RB)	2011	20	) 0	0	0	0	0	120
10.	Alex Henery	2011	0	46	46	24	27	0	118
	Led NFL Led Conferen	ice							

LG

61

59

57

55

54

54

53

53

53

53

53

53

#### LONGEST FIELD GOALS PLAYER GAME 1. Jake Elliott 9/24/17 vs. Giants 2. Tony Franklin 11/12/79 at Cowboys 3. David Akers 9/14/03 vs. Patriots 10/30/16 at Cowboys 4. Caleb Sturgis 5. Cody Parkey 10/26/14 at Cardinals Tom Dempsey 12/12/71 vs. StL Cardinals 7. Jake Elliott 10/1/17 at LA Chargers Caleb Sturgis 9/19/16 at Bears 11/8/15 at Cowboys Caleb Sturgis David Akers 9/30/07 at Giants David Akers 10/24/99 at Dolphins 12/9/90 at Dolphins Roger Ruzek

ALL-TIME SCORING
TDs by rushing1,028
TDs by reception1,612
TDs by INT return 99
TDs by kickoff return 29
TDs by punt return 32
TDs by fumble return 80
TDs by blocked punt 11
FGs made 1,314

#### MOST TOUCHDOWNS, Career

	PLAYER	<u>TDS</u>
1.	Harold Carmichael (WR)	79
2.	Steve Van Buren (B)	77
3.	Brian Westbrook (RB)	68
4.	Tommy McDonald (FL)	67
5.	Pete Pihos (E)	63
6.	Timmy Brown (B)	62
7.	Mike Quick (WR)	61
8.	Wilbert Montgomery (RB).	
9.	LeSean McCoy (RB)	54
10.	Pete Retzlaff (E)	47

#### MOST FGs MADE, Career

<u>PLAYER</u>	FGM
David Akers	
Paul McFadden	91
Sam Baker	90
Roger Ruzek	81
Tony Franklin	80
Bobby Walston (WR/K)	
Alex Henery	74
Tom Dempsey	66
Caleb Sturgis	56
Gary Anderson	47
	David Akers Paul McFadden Sam Baker Roger Ruzek Tony Franklin Bobby Walston (WR/K) Alex Henery Tom Dempsey Caleb Sturgis

#### MOST FGAs, Career

	PLAYER	FGA
1.	David Akers	. 357
2.	Bobby Walston (WR/K)	. 157
3.	Sam Baker	. 153
4.	Tony Franklin	.128
5.	Paul McFadden	.124
6.	Roger Ruzek	. 108
	Tom Dempsey	. 108
8.	Alex Henery	
9.	Caleb Sturgis	
10.	Cliff Patton	61

#### MOST PATs MADE, Career

	<u>PLAYER</u>	<u>XPM</u>
1.	David Akers	441
2.	Bobby Walston (WR/K)	365
3.	Sam Baker	205
4.	Tony Franklin	172
5.	Cliff Patton	160
6.	Roger Ruzek	139
7.	Paul McFadden	
8.	Alex Henery	116
9.	Roy Zimmerman	89
10.	Tom Dempsey	84

#### MOST PATs ATT., Career

	<u>PLAYER</u>	<u>XPA</u>
1.	David Akers	. 447
2.	Bobby Walston (WR/K)	. 383
3.	Sam Baker	. 213
4.	Tony Franklin	
5.	Cliff Patton	
6.	Roger Ruzek	. 151
7.	Paul McFadden	
8.	Alex Henery	. 117
9	Roy Zimmerman	98
10.	Tom Dempsey	90

## **ALL-TIME SCORING**



XPA

XPM

#### **TOP SINGLE-GAME SCORING PERFORMANCES**

GAME

GAME

#### **MOST POINTS, Game**

#### PLAYER

- 1. Bobby Walston (WR/K) 2. Brian Westbrook (RB)
- Irving Fryar (WR) Wilbert Montgomery (RB) Wilbert Montgomery (RB) 9/10/1978 at Redskins Ben Hawkins (FL) Tommy McDonald (FL) Clarence Peaks (B)

#### 11/27/2008 vs. Cardinals 10/20/1996 vs. Dolphins 10/7/1979 vs. Redskins 9/28/1969 vs. Steelers

10/17/1954 at Redskins

PTS

25

24

24

24

24

24

24

24

TDS

4

4

4

4

4

4

4

#### 10/4/1959 vs. Giants 11/16/1958 vs. Chi. Cardinals

#### **MOST TOUCHDOWNS, Game** PLAYER

1.	Brian Westbrook (RB)	11/27/2008 vs. Cardinals
	Irving Fryar (WR)	10/20/1996 vs. Dolphins
	Wilbert Montgomery (RB)	10/7/1979 vs. Redskins
	Wilbert Montgomery (RB)	9/10/1978 at Redskins
	Ben Hawkins (FL)	9/28/1969 vs. Steelers
	Tommy McDonald (FL)	10/4/1959 vs. Giants
	Clarence Peaks (B)	11/16/1958 vs. Chi. Cardinals

#### MOST FIELD GOALS MADE, Game

	<u>PLAYER</u>	GAME	FGM
1.	Tom Dempsey	11/12/1972 at Houston Oilers	6
2.	Cody Parkey	11/23/2014 vs. Titans	5
	Alex Henery	10/6/2013 at Giants	5
	David Akers	11/18/2001 at Cowboys	5
	Gary Anderson	12/22/1996 vs. Ari. Cardinals	5
	Gary Anderson	10/1/1995 at Saints	5

#### MOST FIELD GOALS ATTEMPTED, Game

	<u>PLAYER</u>	GAME	FGA
1.	Tom Dempsey	11/12/1972 at Houston Oilers	7
	Sam Baker	12/5/1965 vs. Cowboys	7
3.	Cody Parkey	11/23/2014 vs. Titans	6
	David Akers	10/3/2004 at Bears	6
	Tom Dempsey	10/7/1973 at Bills	6

#### MOST CONSECUTIVE FIELD GOALS MADE

	<u>PLAYER (YEARS)</u>	<u>FGs</u>
1.	Alex Henery (2012)	22
2.	Caleb Sturgis (2016)	18
3.	Cody Parkey (2014)	17
	Alex Henery (2011-12) (16 in 2011, 1 in 2012)	17
	David Akers (2009)	17
	David Akers (2001)	17
7.	David Akers (2008)	15
	David Akers (2004)	15
9.	David Akers (2003)	13
	David Akers (1999-2000) (1 in 1999, 12 in 2000)	13

#### **MOST TOUCHDOWNS, Season**

#### PLAYER (YEAR) TDS 1. LeSean McCov (2011) ..... 20 2. Steve Van Buren (1945) ..... 18 3. Brian Westbrook (2008) ..... 14 Terrell Owens (2004) ..... 14 Wilbert Montgomery (1979) ..... 14 Steve Van Buren (1947) ..... 14

#### MOST FGs MADE, Season

	PLAYER (YEAR) FGM
1.	Caleb Sturgis (2016)
2.	David Akers (2008) 33
3.	Cody Parkey (2014)
	David Akers (2010) 32
	David Akers (2009) 32
	1. 2.

#### **MOST FGA, Season**

	PLAYER (YEAR) FGA
1.	Caleb Sturgis (2016) 41
2.	David Akers (2008) 40
	Tom Dempsey (1973) 40
4.	David Akers (2010) 38
5.	David Akers (2009) 37
	Paul McFadden (1984)

#### MOST PATs ATTEMPTED, Season PLAYER (YEAR)

1.	Cody Parkey (2014)	54
	Cliff Patton (1948)	
2		10

#### 

#### MOST PATs MADE, Season

	<u>PLAYER (YEAR)</u>	XPM
1.	Cody Parkey (2014)	. 54
2.	Cliff Patton (1948)	. 50
3.	David Akers (2006)	. 48
	Tony Franklin (1980)	. 48
5.	David Akers (2010)	. 47

#### MOST CONSECUTIVE GAMES WITH A TD PLAYER (YEAR) GAMES

- 1. LeSean McCov (2011) ..... 9
- 2. Steve Van Buren (1947) ..... 8
- 3. (5 times) last by Ricky Watters (1995)..... 6

#### **MOST CONSECUTIVE PATs MADE** PLAYER (YEARS)

- 1. David Akers (2004-2009) ..... 173 2. David Akers (2001-04) ..... 153

#### ALL-TIME LEADING PASSERS

										QB	INT
<u>Player</u>	Years	<u>Gm</u>	<u>Att</u>	<u>Cmp</u>	<u>Pct</u>	<u>Yds</u>	<u>TD</u>	INT	Lg	<u>Rat</u>	Pct
1. Donovan McNabb	1999-2009 (11)	148	4,746	2,801	59.0	32,873	216	100	91t	86.5	2.1
2. Ron Jaworski	1977-86 (10)	142	3,918	2,088	53.3	26,963	175	151	99t	74.0	3.9
3. Randall Cunninghar	m 1985-95 (11)	122	3,362	1,874	55.7	22,877	150	105	95t	78.7	3.1
4. Norm Snead	1964-70 (7)	85	2,236	1,154	51.6	15,672	111	124	87t	67.7	5.5
5. Tommy Thompson	1941-50 (8)	88	1,396	723	51.8	10,240	90	100	75t	67.4	7.2
6. Michael Vick	2009-13 (5)	54	1,300	773	59.5	9,984	57	33	91t	87.7	2.5
7. Sonny Jurgensen	1957-63 (7)	83	1,107	602	54.4	9,639	76	73	84	79.1	6.6
8. Bobby Thomason	1952-57 (6)	68	1,113	556	50.0	8,124	57	80	67t	61.2	7.2
9. Carson Wentz	2016-18 (3)	32	1,169	726	62.1	7,992	54	22	73t	89.9	1.9
10. Nick Foles	2012-14, 17-18 (5)	37	1,076	661	61.4	7,741	52	20	68t	91.6	1.9
11. Norm Van Brocklin	1958-60 (3)	36	998	542	54.3	7,497	55	51	91t	75.7	5.1
12. Roman Gabriel	1973-77 (5)	53	1,185	661	55.8	7,221	47	37	80t	74.2	3.1
13. Adrian Burk	1951-56 (6)	70	960	457	47.6	6,203	55	77	84t	54.4	8.0
14. Rodney Peete	1995-98 (4)	30	756	434	57.4	4,945	17	27	62	69.8	3.6
15. Ty Detmer	1996-97 (2)	21	645	372	57.7	4,478	22	19	57	78.2	2.9
16. King Hill	1961-68 (8)	71	635	325	51.2	4,308	29	51	92t	54.8	8.0
17. Sam Bradford	2015 (1)	14	532	346	65.0	3,725	19	14	78t	86.4	2.6
18. Roy Zimmerman	1943-46 (4)	41	435	190	43.7	3,219	30	43	75t	52.7	9.9
19. Mark Sanchez	2014-15 (2)	13	400	257	64.3	3,034	18	15	72	86.6	3.8
20. Pete Liske	1971-72 (2)	28	407	214	52.6	2,930	14	22	69t	64.8	5.4

#### MOST TD PASSES, Career

	<u>PLAYER</u>	TDs
1.	Donovan McNabb	. 216
2.	Ron Jaworski	. 175
3.	Randall Cunningham	. 150
4.	Norm Snead	. 111
5.	Tommy Thompson	90
6.	Sonny Jurgensen	76
7.	Michael Vick	57
	Bobby Thomason	57
9.	Norm Van Brocklin	55
	Adrian Burk	55

#### MOST ATTEMPTS, Career

	<u>PLAYER</u>	<u>ATTs</u>
1.	Donovan McNabb	4,746
2.	Ron Jaworski	3,918
3.	Randall Cunningham	3,362
4.	Norm Snead	2,236
5.	Tommy Thompson	1,396
6.	Michael Vickí	1,300
7.	Roman Gabriel	I,185
8.	Carson Wentz1	,169
9.	Bobby Thomasoní	1,113
10.	Sonny Jurgensen	I,107

#### MOST COMPLETIONS, Career

345 678

	PLAYER <u>COMPs</u>	
1.	Donovan McNabb 2,801	
2.	Ron Jaworski 2,088	
3.	Randall Cunningham 1,874	
4.	Norm Snead 1,154	
ō.	Michael Vick773	
5.	Carson Wentz726	
7.	Tommy Thompson723	
3t.	Roman Gabriel	
	Nick Foles	
10.	Sonny Jurgensen	

#### **BEST COMP. PCT., Career**

	PLAYER	<u>COMP%</u>
1.	Sam Bradford	65.0
2.	Carson Wentz	62.1
3.	Nick Foles	61.4
4.	Michael Vick	59.5
5.	Donovan McNabb	59.0
6.	Ty Detmer	57.7
7.	Rodney Peete	57.4
8.	Roman Gabriel	55.8
9.	Randall Cunningham	55.7
10.	Sonny Jurgensen	54.4
	(min. 500 attempts	]

#### BEST QB RATING, Career

	<u>PLAYER</u>	<b>QB RATING</b>			
1.	Nick Foles				
2.	Carson Wentz				
3.	Michael Vick				
4.	Donovan McNabb	86.5			
5.	Sam Bradford				
6.	Sonny Jurgensen				
7.	Randall Cunningham				
8.	Ty Detmer	78.2			
9.	Norm Van Brocklin	75.7			
10.	Roman Gabriel	74.2			
	(min. 500 attem	pts)			
140	MOCT INIT. O				

#### MOST INTs, Career

	<u>PLAYER</u>	<u>INTs</u>
1.	Ron Jaworski	. 151
2.	Norm Snead	. 124
3.	Randall Cunningham	. 105
4.	Donovan McNabb	. 100
	Tommy Thompson	. 100
6.	Bobby Thomason	80
7.	Adrian Burk	77
8.	Sonny Jurgensen	73
9.	King Hill	51
	Norm Van Brocklin	

## **ALL-TIME PASSING**

#### **MOST PASSING YARDS, SEASON**

	55, 5EA5	on							QB	INT
<u>Player</u>	Year	Att	<u>Cmp</u>	Pct	Yds	<u>TD</u>	INT	Lg	<u>Rat</u>	Pct
1. Donovan McNabb	2008	571	345	60.4	3,916	23	11	90t	86.4	1.9
2. Donovan McNabb	2004	469	300	64.0	3,875	31	8	80	104.7	1.7
3. Randall Cunningham	1988	560	301	53.8	3,808	24	16	80t	77.6	2.9
4. Carson Wentz (rookie)	2016	607	379	62.4	3,782	16	14	73t	79.3	2.3
5. Sam Bradford	2015	532	346	65.0	3,725	19	14	78t	86.4	2.6
6. Sonny Jurgensen	1961	416	235	56.5	3,723	32	24	69	88.1	5.8
7. Donovan McNabb	2009	443	267	60.3	3,553	22	10	60t	92.9	2.3
8. Ron Jaworski	1980	451	257	57.0	3,529	27	12	56t	91.0	2.7
9. Randall Cunningham	1990	465	271	58.3	3,466	30	13	95t	91.6	2.8
10. Ron Jaworski	1985	484	255	52.7	3,450	17	20	99t	70.2	4.1
Led NFL Led Con	ference									

Μ	OST ATTEMPTS, Season	B	EST QB RATING, Season	
	PLAYER (YEAR) ATT			<b>QB RATING</b>
1.	Carson Wentz (2016)	1.	Nick Foles (2013)	119.2
2.	Donovan McNabb (2008)	2.	Donovan McNabb (2004)	104.7
3.	Donovan McNabb (2000)	3.	Carson Wentz (2017)	
4.	······································	4.	Michael Vick (2010)	100.2
5.	Sam Bradford (2015)	5.		
	Randall Cunningham (1989)532	6.	Donovan McNabb (2009)	
			(min. 250 attempts)	
Μ	OST COMPLETIONS, Season			
	PLAYER (YEAR) <u>COMP</u>	FF	EWEST INTERCEPTIONS, Season	
1.	Carson Wentz (2016)		PLAYER (YEAR)	INTs
2.	Sam Bradford (2015)	1	Nick Foles (2013, 317)	
3.	Donovan McNabb (2008)	2.		
4.	Donovan McNabb (2000)	2.	Bubby Brister (1993, 309)	
5.	Randall Cunningham (1988)	1	Michael Vick (2010, 372)	
		4.	Donovan McNabb (2002, 361)	
Μ	OST TD PASSES, Season		Donovan McNabb (2006, 316)	
	PLAYER (YEAR) TDs		(min. 250 attempts)	0
1.	Carson Wentz (2017)		(mm. 230 attempts)	
2.	Sonny Jurgensen (1961)			
3.	Donovan McNabb (2004)	L(	OWEST INT PERCENTAGE, Season	
4.	······································		PLAYER (YEAR)	<u>PCT</u>
5.	Norm Snead (1967)	1.	Nick Foles (2013, 2-317)	
		2.	Donovan McNabb (2007, 7-473)	
BI	EST COMPLETION PERCENTAGE, Season	3.	Carson Wentz (2017, 7-440)	1.59
	PLAYER (YEAR) COMP%	4.	Michael Vick (2010, 6-372)	1.61
1.	Sam Bradford (2015)	5.	Bubby Brister (1993, 5-309)	1.61
2.	Mark Sanchez (2014) 64.08	6.	Donovan McNabb (2002, 6-361)	1.66
3.	Nick Foles (2013)		(min. 250 attempts)	
4.	Donovan McNabb (2004) 63.97			
5.	Michael Vick (2010)	Μ	OST INTERCEPTIONS, Season	
	(min. 250 attempts)	· ·	PLAYER (YEAR)	INTs

#### <u>INTs</u> 2. Norm Snead (1967).....24 Sonny Jurgenson (1961)......24



MO	ST YARDS, Game		
	PLAYER	GAME	(ARDS
1.	Donovan McNabb	12/5/2004 vs. Packers	464
2.	Donovan McNabb	11/15/2009 at Chargers	450
3.	Randall Cunningham	9/17/1989 vs. at Redskins	447
4.	Bobby Thomason	11/8/1953 vs. Giants	437
5.	Sonny Jurgensen	10/29/1961 at Redskins	436
6.	Nick Foles	12/15/2013 at Vikings	428
	Michael Vick	9/15/2013 vs. Chargers	428
8.	Sonny Jurgensen	12/16/1962 at StL Cardinals	5 419
9.	Michael Vick	10/2/2011 vs. 49ers	416
10.	Nick Foles	10/26/2014 at Cardinals	411
MO	ST TD PASSES, Game		
	PLAYER	GAME	<u>TDs</u>
1.	Nick Foles	11/3/2013 at Raiders	*7

1.	Nick Foles	11/3/2013 at Raiders	*7
	Adrian Burk	10/17/1954 at Redskins	*7
3.	Donovan McNabb	9/18/2005 vs. 49ers	5
	Donovan McNabb	12/5/2004 vs. Packers	5
	Randall Cunningham	9/17/1989 vs. at Redskins	5
	Norm Snead	9/28/1969 vs. Steelers	5
	Sonny Jurgensen	12/16/1962 at StL Cardinals	5
	Sonny Jurgensen	11/26/1961 vs. Cowboys	5
	Adrian Burk	11/28/1954 vs. Redskins	5
* NF	L Record		

#### MOST ATTEMPTS, Game

	<u>PLAYER</u>	GAME	ATT
1.	Nick Foles	10/26/2014 at Cardinals	62
	Randall Cunningham	10/2/1989 at Bears	62
3.	Carson Wentz	12/4/2016 at Bengals	60
	Davey O'Brien	12/1/1940 at Redskins	60
5.	Donovan McNabb	11/16/2008 at Bengals	58
MO	CT COMDI ETIONIC Como		

#### MOST COMPLETIONS, Game

1.

3.

	•	
<u>PLAYER</u>	GAME	<u>COMP</u>
Sam Bradford	12/26/2015 vs Redskins	37
Mark Sanchez	12/20/2014 at Redskins	37
Carson Wentz	12/4/2016 at Bengals	36
Sam Bradford	9/14/2015 at Falcons	36
Nick Foles	10/26/2014 at Cardinals	36

#### **BEST COMPLETION PERCENTAGE, Game**

	<b>PLAYER</b>	GAME	COMP-ATT	PCT
1.	Nick Foles	12/22/2013 vs. Bears	21-25	84.0
2.	Rodney Peete	9/15/1996 vs. Lions	25-30	83.3
3.	Nate Sudfeld	12/31/2017 vs. Cowboys	19-23	82.6
	Jeff Garcia	11/26/2006 at Colts	19-23	82.6
5.	Donovan McNabb	9/23/2007 vs. Lions	21-26	80.8

#### **MOST INTERCEPTIONS, Game**

	<u>PLAYER</u>	<u>GAME</u>	<u>INTs</u>
1.	Pete Liske	9/26/1971 vs. Cowboys	6
	Bobby Thomason	10/21/1956 vs. Chi. Cardinals	6

<b>L0</b>	LONGEST PASSING PLAYS		MOST CONSEC	UTIVE COMPLETION	IS
	PLAYER (GAME) YARDS		<b>PLAYER</b>	GAME(S)	COMP
1.	Ron Jaworski to Mike Quick (11/10/1985 vs. Falcons) 99t*		1. Donovan McNabb	last 10, 11/28/2004 at NYG	24
2.	Randall Cunningham to Fred Barnett (12/2/1990 at Bills)95t			& first 14, 12/5/2004 vs. Pa	ackers
3.	Randall Cunningham to Herschel Walker (9/4/1994 at Giants) 93		2. Donovan McNabb	9/23/2007 vs. Lions	18
4.	King Hill to Ben Hawkins (9/22/1968 vs. Giants)92t		3. Donovan McNabb	9/21/2008 vs. Steelers	**15
5.	Michael Vick to DeSean Jackson (12/12/2010 at Cowboys) 91t		4. Donovan McNabb	10/23/2005 vs. Chargers	14
	Donovan McNabb to Terrell Owens (10/30/2005 at Broncos) 91t		5. Donovan McNabb	11/2/2008 at Seahawks	13
	Norm Van Brocklin to T. McDonald (10/5/1958 vs. Giants)91t			last 12, 11/16/2003 vs. Gia	nts 13
8.	Donovan McNabb to Hank Baskett (9/7/2008 vs. Rams)90t			& first 1, 11/23/2003 vs. Sa	aints
	Ron Jaworski to Mike Quick (10/28/1984 vs. StL Cardinals) 90t		Bobby Hoying	11/16/1997 at Ravens	13
	A.J. Feeley to Hank Baskett (12/31/2006 vs. Falcons)		*Most consecutive pass co	ompletions to start a game	

## **ALL-TIME RUSHING**

#### ALL-TIME LEADING RUSHERS

	PLAYER	YEARS	<u>GM</u>	ATT	<b>YARDS</b>	<u>AVG</u>	LG	<u>TDs</u>
1.	LeSean McCoy	2009-2014 (6)	90	1,461	6,792	4.6	66t	44
2.	Wilbert Montgomery	1977-1984 (8)	100	1,465	6,538	4.5	90t	45
3.	Brian Westbrook	2002-2009 (8)	107	1,308	5,995	4.6	71t	37
4.	Steve Van Buren	1944-1951 (8)	83	1,320	5,860	4.4	70t	69
5.	Duce Staley	1997-2003 (7)	98	1,200	4,807	4.0	64t	22
6.	Randall Cunningham (QB)	1985-1995 (11)	122	677	4,482	6.6	52t	32
7.	Ricky Watters	1995-1997 (3)	48	975	3,794	3.9	57	31
8.	Timmy Brown	1960-1967 (8)	96	850	3,703	4.4	61t	29
9.	Tom Woodeshick	1963-1971 (9)	111	831	3,563	4.3	57t	21
10.	Donovan McNabb (QB)	1999-2009 (11)	148	573	3,249	5.7	54	28
11.	Tom Sullivan	1972-1977 (6)	80	871	3,135	3.6	37	17
12.	Clarence Peaks	1957-1963 (7)	83	786	2,927	3.7	57	19
13.	Keith Byars	1986-1992 (7)	105	750	2,672	3.6	52	17
14.	Billy Barnes	1957-1961 (5)	60	689	2,391	3.5	70t	20
15.	Herschel Walker	1992-1994 (3)	48	554	2,344	4.2	91t	14
16.	Anthony Toney (FB)	1986-1990 (5)	67	639	2,294	3.6	44	14
17.	Charlie Garner	1994-1998 (5)	66	495	2,261	4.6	55t	17
18.	Correll Buckhalter	2001-2008 (8)	74	476	2,155	4.5	64t	18
19.	Heath Sherman	1989-1993 (5)	76	537	2,130	4.0	37	10
20.	Michael Vick	2009-2013 (5)	54	298	1,998	6.7	61	15

#### **MOST RUSHING YARDS, SEASON**

	<u>PLAYER</u>	YEAR	ATT	YARDS	AVG	LG	<u>TDs</u>
1.	LeSean McCoy	2013	(314)	(1,607)	5.1	57t	9
2.	Wilbert Montgomery	1979	338	1,512	4.5	62t	9
3.	Ricky Watters	1996	(353)	1,411	4.0	56t	13
4.	Wilbert Montgomery	1981	286	1,402	4.9	41	8
5.	Brian Westbrook	2007	278	1,333	4.8	36	7
6.	LeSean McCoy	2014	312	1,319	4.2	53	5
7.	LeSean McCoy	2011	273	1,309	4.8	60	(17)
8.	Duce Staley	1999	325	1,273	3.9	29	4
	Ricky Watters	1995	337	1,273	3.8	57	11
10.	Wilbert Montgomery	1978	259	1,220	4.7	47	9
11.	Brian Westbrook	2006	240	1,217	5.1	71t	7
12.	Steve Van Buren	1949	(263)	(1,146)	4.4	41	(11)
13.	Ricky Watters	1997	285	1,110	3.9	28	7
14.	LeSean McCoy	2010	207	1,080	5.2	62	7
15.	Herschel Walker	1992	267	1,070	4.0	38	8
16.	Duce Staley	1998	258	1,065	4.1	64t	5
17.	Duce Staley	2002	269	1,029	3.8	57	5
18.	Earnest Jackson	1985	282	1,028	3.6	59	5
19.	Steve Van Buren	1947	(217)	1,008	4.6	45	13

Led NFL

Led Conference

#### **MOST ATTEMPTS, Career**

	<u>PLAYER</u>	<u>ATT</u>
1.	Wilbert Montgomery	1,465
2.	LeSean McCoy	1,461
3.	Steve Van Buren	1,320
4.	Brian Westbrook	1,308
5.	Duce Staley	1,200
6.	Ricky Watters	. 975
7.	Tom Sullivan	. 871
8.	Timmy Brown	. 850
9.	Tom Woodeshick	. 831
10.	Clarence Peaks	. 786

#### **MOST TOUCHDOWNS, Career**

	PLAYER	TDs
1.	Steve Van Buren	.69
2.	Wilbert Montgomery	.45
3.	LeSean McCoy	.44
4.	Brian Westbrook	.37
5.	Randall Cunningham (QB)	.32
6.	Ricky Watters	.31
7.	Timmy Brown	
8.	Donovan McNabb (QB)	.28
9.	Duce Staley	
10.	Tom Woodeshick	.21

#### **BEST RUSHING AVG, Career**

	PLAYER AVG
1.	Randall Cunningham (QB) 6.62
2.	Donovan McNabb (QB)5.67
3.	LeSean McCoy4.65
4.	Brian Westbrook 4.58
5.	Charlie Garner4.57
6.	Correll Buckhalter4.53
7.	Wilbert Montgomery 4.46
8.	Steve Van Buren4.44
9.	Timmy Brown4.36
10.	Tom Woodeshick 4.29
	(min. 400 attempts)

#### LONGEST RUSHING PLAYS

	PLAYER (GAME)	YARDS
1.	Herschel Walker (11/27/94 at Falcons)	91t
2.	Wilbert Montgomery (12/19/82 vs. Oilers).	90t
3.	Brian Mitchell (10/1/00 vs. Falcons)	85t
4.	Swede Hanson (9/16/34 at Packers)	81t
5.	Leroy Harris (11/25/79 at Packers)	80
6.	Bosh Pritchard (10/23/49 vs. Redskins)	77t
7.	Herman Hunter (11/24/85 at Cowboys)	74t
8.	Wilbert Montgomery (9/14/80 at Vikings) .	72t
9.	Jay Ajayi (11/19/17 at Cowboys)	71
	Brian Westbrook (9/24/06 at 49ers)	71t
	John Brewer (10/4/52 vs. Giants)	71t

VADDO



TDs

#### **TOP SINGLE-GAME RUSHING PERFORMANCES**

#### **MOST YARDS. Game**

	PLAYER	<u>GAME</u>	YARDS
1.	LeSean McCoy	12/8/2013 vs. Lions	217
2.	Steve Van Buren	11/27/1949 vs. Steelers	205
3.	Duce Staley	9/3/2000 at Cowboys	201
4.	Wilbert Montgomery	11/4/1979 vs. Browns	197
5.	Steve Van Buren	12/18/1949 at Rams	196
6.	Wilbert Montgomery	1/11/1981 vs. Cowboys	194
7.	Swede Hanson	11/6/1934 vs. Cin. Reds	190
8.	Timmy Brown	11/7/1965 at Browns	186
9.	LeSean McCoy	10/30/2011 vs. Cowboys	185
10.	LeSean McCoy	9/9/2013 at Redskins	184
MO	ST ATTEMPTS, Game		
	<u>PLAYER</u>	GAME	ATT
1.	Heath Sherman	10/6/1991 at Buccaneers	35

1.	Heath Sherman
	Heath Sherman
	Steve Van Buren

Earnest Jackson 4. Brian Westbrook 5 **Ricky Watters** Steve Van Buren

#### **MOST TOUCHDOWNS, Game** PI AYFR

1.	LeSean McCoy
	LeSean McCoy
	Charlie Garner
	Wilbert Montgomery
	Wilbert Montgomery
	Wilbert Montgomery
	Tom Sullivan
	Clarence Peaks
	Steve Van Buren
	Steve Van Buren
	Steve Van Buren

12/7/2008 at Giants 12/10/1995 vs. Cowboys 10/3/1949 at Lions GAME TDs 12/18/2011 vs. Jets 9/19/2010 at Lions 10/8/1995 vs. Redskins

11/12/1990 vs. Redskins

11/20/1949 vs. NY Bulldogs

11/17/1985 at StL Cardinals

35

35

34

33

33

33

3

3

3

3

3 3

3

3 3

3

3

12/19/1982 vs. Houston Oilers
10/7/1979 vs. Redskins
9/10/1978 at Redskins
10/13/1974 vs. Giants
11/16/1958 vs. Chi. Cardinals
10/17/1948 at Redskins
12/14/1947 vs. Packers
12/9/1945 vs. Boston Yanks

#### **MOST ATTEMPTS, Season**

	PLAYER (YEAR) AT	Т
1.	Ricky Watters (1996)	53
2.	Wilbert Montgomery (1979) 33	88
3.	Ricky Watters (1995)	37
4.	Duce Staley (1999) 32	25
5.	LeSean McCoy (2013) 31	4

#### **MOST TOUCHDOWNS, Season** PLAYER (YEAR)

- 2. Steve Van Buren (1945) ..... 15 Steve Van Buren (1947) ..... 13 5. (three times) last by Ricky Watters (1995) ..... 11
- **CONSECUTIVE GAMES WITH RUSHING TD** PLAYER (YEAR) TDs
- 1. Steve Van Buren (1947) ..... 8 3. Steve Van Buren (1948) ..... 5 5. (many times) last by Michael Vick (2010) ..... 4

#### MOST 100-YARD GAMES, Season PLAYER (YEAR) GAMES 1. Wilbert Montgomery (1981) ..... 8 2. LeSean McCoy (2013) .....7 4. LeSean McCoy (2011) ..... 6 Brian Westbrook (2007) ..... 6 Brian Westbrook (2006) ..... 6 Wilbert Montgomery (1978) ..... 6

(regular season only)

#### **CONSECUTIVE 100-YARD RUSHING GAMES**

	PLAYER (YEAR)	<b>GAMES</b>
1.	Steve Van Buren (1948)	4
2.	Brian Westbrook (2006)	3
	Wilbert Montgomery (1981)	3
	Wilbert Montgomery (1979)	
	Wilbert Montgomery (1978)	3

## **ALL-TIME RECEIVING**

#### ALL-TIME LEADING RECEIVERS

PLAYER	YEARS	<u>GM</u>	<u>REC</u>	YARDS	<u>AVG</u>	LG	<u>TDs</u>
1. Harold Carmichael	1971-1983 (13)	180	589	8,978	15.2	85t	79
2. Pete Retzlaff (TE)	1956-1966 (11)	132	452	7,412	16.4	84	47
3. Brian Westbrook (RB)	2002-2009 (8)	107	426	3,790	8.9	62	29
4. Brent Celek (TE)	2007-2017 (11)	175	398	4,998	12.6	73	31
5. Pete Pihos (E)	1947-1955 (9)	107	373	5,619	15.1	66t	61
6. Keith Byars (RB)	1986-1992 (7)	105	371	3,532	9.5	60	13
7. Mike Quick	1982-1990 (9)	101	363	6,464	17.8	99t	61
8. Zach Ertz (TE)	2013-2018 (6)	80	362	4,101	11.3	60	22
9. DeSean Jackson	2008-2013 (6)	87	356	6,117	17.2	91t	32
10. Jeremy Maclin	2009-2014 (6)	75	343	4,771	13.9	83t	36
11. Bobby Walston (WR/K)	1951-1962 (12)	148	311	5,363	17.2	75t	46
12. Fred Barnett	1990-1995 (6)	81	308	4,634	15.0	95t	28
13. LeSean McCoy (RB)	2009-2014 (6)	90	300	2,282	7.6	70	10
14. Jason Avant	2006-2013 (8)	116	297	3,646	12.3	58	12
15. Calvin Williams	1990-1996 (7)	93	295	3,840	13.0	80t	34
16. Tommy McDonald (FL)	1957-1963 (7)	88	287	5,499	19.2	91t	66
17. Duce Staley (RB)	1997-2003 (7)	98	275	2,498	9.1	52t	10
18. Wilbert Montgomery (R	B) 1977-1984 (8)	100	266	2,447	9.2	53t	12
19. Ben Hawkins (FL)	1966-1973 (8)	102	261	4,764	18.3	92t	32
20. John Spagnola (TE)	1979-1987 (8)	111	256	2,833	11.1	57	14

YARDS

MO	ST RECEIVING YARDS,	Career
	<u>PLAYER</u>	YARDS
1.	Harold Carmichael	8,978
2.	Pete Retzlaff (E)	
3.	Mike Quick	6,464
4.	DeSean Jackson	6,117
5.	Pete Pihos (E)	5,619
6.	Tommy McDonald (FL)	5,499
7.	Bobby Walston (WR/K)	
8.	Brent Celek	
9.	Jeremy Maclin	4,771
10.	Ben Hawkins (FL)	4,764
11.	Fred Barnett	
12.	Zach Ertz	
13.	Calvin Williams	
14.	Brian Westbrook	
15.	Jason Avant	3,646
16.	Keith Byars	3,532
17.	Harold Jackson	
18.	Charlie Smith	3,349
19.	Timmy Brown	
20.	Irving Fryar	

#### MOST TOUCHDOWNS, Career

		FLATEN	103
	1.	Harold Carmichael	79
	2.	Tommy McDonald (FL)	66
	3.	Mike Quick	61
		Pete Pihos (E)	61
	5.	Pete Retzlaff (E)	47
	6.	Bobby Walston (WR/K)	
	7.	Jeremy Maclin	36
	8.	Calvin Williams	34
	9.	DeSean Jackson	32
		Ben Hawkins (FL)	32
1			

#### **MOST RECEPTIONS, SEASON**

	PLAYER	YEAR	<b>REC</b>	YDS	AVG	LG	<u>TDs</u>
1.	Brian Westbrook (RB)	2007	90	771	8.6	57t	5
2.	Irving Fryar	1996	88	1,195	13.6	42	11
3.	Irving Fryar	1997	86	1,316	15.3	72t	6
4.	Jordan Matthews	2015	85	997	11.7	78t	8
	Jeremy Maclin	2014	85	1,318	15.5	72	10
6.	DeSean Jackson	2013	82	1,332	16.2	61t	9
7.	Keith Byars (RB)	1990	81	819	10.1	54	3
	Keith Jackson (TE)	1988	81	869	10.7	41	6
9.	Zach Ertz (TE)	2016	78	816	10.5	30	4
	LeSean McCoy (RB)	2010	78	592	7.6	40	2
	Fred Barnett	1994	78	1,127	14.4	54	5

(Led NFL)

Led Conference

4.	Irving Fryar (1997) 1,316
5.	Ben Hawkins (1967) 1,265
6.	Mike Quick (1985) 1,247
7.	Terrell Owens (2004) 1,200
8.	Irving Fryar (1996) 1,195
9.	Pete Retzlaff (1965) 1,190
10.	DeSean Jackson (2009) 1,156
11.	Tommy McDonald (1962) 1,146
12.	Tommy McDonald (1961) 1,144
13.	Fred Barnett (1994)
14.	Harold Carmichael (1973) 1,116
	Harold Jackson (1969) 1,116
16.	Kevin Curtis (2007) 1,110
17.	Fred Barnett (1992) 1,083
10	

**MOST RECEIVING YARDS, Season** 

PLAYER (YEAR)

18. Harold Carmichael (1978)	1,072
19. DeSean Jackson (2010)	1,056
20. Mike Quick (1984)	1,052
21. Pete Pihos (1953)	1,049
22. Harold Jackson (1972)	1,048
23. Harold Carmichael (1981)	1,028

## **ALL-TIME RECEIVING**



#### **TOP SINGLE-GAME RECEIVING PERFORMANCES**

#### **MOST YARDS, Game** PLA

	<u>PLAYER</u>	GAME	<b>YARDS</b>
1.	Tommy McDonald (FL)	12/10/1961 vs. Giants	237
2.	Kevin Curtis (WR)	9/23/2007 vs. Lions	221
3.	DeSean Jackson (WR)	12/12/2010 at Cowboys	210
4.	Pete Retzlaff (E)	11/14/1965 vs. Redskins	204
5.	Bud Grant (E)	12/7/1952 vs. Dallas Texans	203
6.	Timmy Brown (B)	12/16/1962 at StL Cardinals	199
7.	Ben Hawkins (FL)	10/22/1967 at StL Cardinals	197
8.	DeSean Jackson (WR)	12/15/2013 at Vikings	195
9.	Harold Jackson (WR)	10/11/1970 at Giants	194
10.	DeSean Jackson (WR)	9/15/2013 vs. Chargers	193
	Fred Barnett (WR)	9/13/1992 at Pho. Cardinals	193

#### **MOST RECEPTIONS, Game** PLAYER

1.	Zach Ertz (TE)	12/20/2014 at Redskins	15
2.	Brian Westbrook (RB)	11/4/2007 vs. Cowboys	14
	Don Looney (E)	12/1/1940 at Redskins	14
4.	Zach Ertz (TE)	1/1/17 vs. Cowboys	13
	Zach Ertz (TE)	12/26/2015 vs. Redskins	13
	Jeremy Maclin (WR)	9/18/2011 at Falcons	13
7.	Jeremy Maclin (WR)	10/26/2014 at Cardinals	12
	LeSean McCoy (RB)	10/3/2010 vs. Redskins	12
	Brian Westbrook (RB)	11/19/2006 vs. Titans	12
	Keith Byars (RB)	9/30/1990 vs. Colts	12
	Keith Jackson (TE)	11/19/1989 vs. Vikings	12
	Keith Jackson (TE)	9/17/1989 at Redkins	12
	John Spagnola (TE)	10/6/1985 at Saints	12
	Harold Carmichael (WR)	10/14/1973 at StL Cardinals	12

GAME

#### MOST TOUCHDOWNS, Game

	PLAYER	GAME	<u>TDS</u>
1.	Irving Fryar	10/20/1996 vs. Dolphins	4
	Ben Hawkins (FL)	9/28/1969 vs. Steelers	4
3.	(23 times) last by Riley	Cooper on 11/3/2013 at Raiders	3

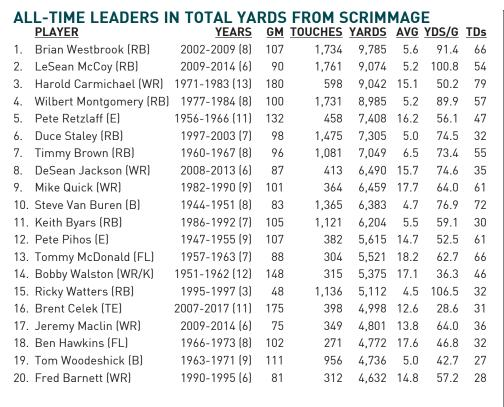
#### MOST TOUCHDOWNS, Season

#### PLAYER (YEAR) TDs 1. Terrell Owens (2004) .....14 Tommy McDonald (1961) ..... 13 Tommy McDonald (1960) ..... 13 5. (seven times) last by Irving Fryar (1996).....11 CONSECUTIVE GAMES WITH REC. TD PLAYER (YEAR) GAMES 3. (five times) last by DeSean Jackson (2009).....5 MOST 100-YD RECEIVING GAMES. Season PLAYER (YEAR) GAMES 1. Terrell Owens (2004) .....7 2. Irving Fryar (1997).....6 Mike Quick (1983) ..... 6 4. (nine times) last by DeSean Jackson (2013)....5 CONSECUTIVE 100-YD RECEIVING GAMES PLAYER (YEAR) GAMES 1. Terrell Owens (2004) .....5 Harold Jackson (last 2 in 1971, first 3 in 1972) ...5

4. (seven times) last by Irving Fryar (1996).....3

REC

## **ALL-TIME SCRIMMAGE YARDS**



#### MOST TOTAL YARDS FROM SCRIMMAGE, SEASON

	PLAYER	<b>YEAR</b>	TOUCHES	YARDS	AVG	YDS/GM	<u>TDs</u>
1.	LeSean McCoy	2013	366	2,146	5.9	134.1	11
2.	Brian Westbrook	2007	368	2,104	5.7	140.3	12
3.	Wilbert Montgomery	1979	379	2,006	5.3	125.4	14
4.	Wilbert Montgomery	1981	335	1,923	5.7	128.2	10
5.	Brian Westbrook	2006	317	1,916	6.0	127.7	11
6.	Ricky Watters	1996	404	1,855	4.6	115.9	13
7.	Ricky Watters	1995	399	1,707	4.3	106.7	12
8.	LeSean McCoy	2010	285	1,672	5.9	111.5	9
9.	LeSean McCoy	2011	321	1,624	5.1	108.3	20
10.	Duce Staley	2002	320	1,570	4.9	98.1	8

#### **MOST TOUCHES, Career**

	PLAYER	<b>TOUCHES</b>
1.	LeSean McCoy	1,761
2.	Brian Westbrook	1,734
3.	Wilbert Montgomery	1,731
4.	Duce Staley	1,475
5.	Steve Van Buren	1,365
6.	Ricky Watters	1,136
7.	Keith Byars	1,121
8.	Timmy Brown	1,081
9.	Tom Sullivan	1,032
10.	Clarence Peaks	961

#### **BEST YARDS/TOUCH, Career**

	PLAYER AVG
1.	Timmy Brown 6.52
2.	Brian Westbrook 5.64
3.	Keith Byars 5.53
4.	Wilbert Montgomery 5.19
5.	LeSean McCoy5.15
6.	Tom Woodeshick 4.95
	Duce Staley 4.95
8.	Clarence Peaks 4.77
9.	Steve Van Buren 4.68
10.	Billy Barnes 4.53
	(min. 750 touches)

#### **MOST TOUCHES, Season**

	UST TUUCHES, Seas	
	PLAYER (YEAR)	<b>TOUCHES</b>
1.	Ricky Watters (1996)	
2.	Ricky Watters (1995)	399
3.	Wilbert Montgomery (1979	
4.	Brian Westbrook (2007)	
5.	LeSean McCoy (2013)	366
	Duce Staley (1999)	366
R		_
	-SI YARUS/IUUUH.S	Season
	EST YARDS/TOUCH, S	
1.	PLAYER (YEAR)	AVG
	PLAYER (YEAR) Timmy Brown (1965)	<u>AVG</u> 7.42
1.	PLAYER (YEAR)	<b>AVG</b> 7.42 7.38
1. 2.	PLAYER (YEAR)           Timmy Brown (1965)           Timmy Brown (1962)	<u>AVG</u> 7.42 7.38 6.31
1. 2. 3.	PLAYER (YEAR) Timmy Brown (1965) Timmy Brown (1962) Herschel Walker (1994)	<b>AVG</b> 7.42 7.38 6.31 6.24
1. 2. 3. 4.	PLAYER (YEAR)Timmy Brown (1965)Timmy Brown (1962)Herschel Walker (1994)Steve Van Buren (1945)	AVG 7.42 6.31 6.24 6.14

#### **TOP SINGLE-GAME SCRIMMAGE YARD TOTALS**

MOST YARDS, Game				мо	ST TOUCHES, Game		
	<u>PLAYER</u>	GAME	<b>YARDS</b>		<u>PLAYER</u>	GAME T	<b>OUCHES</b>
1.	Duce Staley	9/3/2000 at Cowboys	262	1.	Brian Westbrook	12/7/2008 at Giants	39
2.	Timmy Brown	12/16/1962 at Cardinals	249		Ricky Watters	12/10/1995 vs. Cowboys	39
3.	Wilbert Montgomery	11/4/1979 vs. Browns	237		Heath Sherman	11/12/1990 vs. Redskins	39
	Tommy McDonald	12/10/1961 vs. Giants	237	4.	Heath Sherman	10/6/1991 at Buccaneers	37
5.	Duce Staley	11/11/2001 vs. Vikings	231	5.	Ricky Watters	10/8/1995 vs. Redskins (d	ot) 36

## **ALL-TIME INTERCEPTIONS**

#### **ALL-TIME INTERCEPTION LEADERS**

	<u>PLAYER</u>	<u>YEARS</u>	<u>INTs</u>	<b>YARDS</b>	AVG	<u>LG</u>	<u>TDs</u>
1.	Brian Dawkins	1996-2008 (13)	34	515	15.1	67t	2
	Eric Allen	1988-94 (7)	34	482	14.2	94t	5
	Bill Bradley	1969-76 (8)	34	536	15.8	56t	1
4.	Herman Edwards	1977-85 (9)	33	98	3.0	25	1
5.	Wes Hopkins	1983-93 (10)	30	241	8.0	33	1
6.	Don Burroughs	1960-64 (5)	29	351	12.1	46	0
7.	Troy Vincent	1996-2003 (8)	28	341	12.2	90t	1
8.	Joe Scarpati	1964-69 (6)	24	402	16.8	67t	3
	Ernie Steele	1942-48 (6)	24	404	16.8	62	0
10	. Asante Samuel	2008-11 (4)	23	304	13.2	50t	2
	Roynell Young	1980-88 (9)	23	106	4.6	33	0

#### **MOST INTERCEPTIONS, SEASON**

	<u>PLAYER</u>	YEAR	<u>INTs</u>	<b>YARDS</b>	AVG	<u>LG</u>	<u>TDs</u>	
1.	Bill Bradley	1971	11	248	22.5	51	0	
2.	Asante Samuel	2009	9	117	13.0	37	0	
	Bill Bradley	1972	9	73	8.1	21	0	4
	Don Burroughs	1960	9	124	13.8	46	0	
	Ed "Bibbles" Bawel	1955	9	168	18.7	42t	2	
6.	Eric Allen	1989	8	38	4.8	18	0	
	Terry Hoage	1988	8	116	14.5	38	0	
	Joe Scarpati	1966	8	182	22.8	32	0	
	Bob Hudson	1954	8	89	11.1	32	0	
	Tom Brookshier	1953	8	41	5.1	22	0	
	Ed "Bibbles" Bawel	1952	8	121	15.1	35	0	
								1

#### **TOP SINGLE-GAME INT PERFORMANCES**

#### **MOST INTERCEPTIONS, Game**

	<b>PLAYER</b>	GAME	<u>INTS</u>
1.	Russ Craft	9/24/1950 at Chi. Cardinals	*4
2.	Kurt Coleman	10/16/2011 at Redskins	3
	Joe Scarpati	10/23/1966 at Giants	3
	Jim Nettles	12/12/1965 at Steelers	3
	Nate Ramsey	11/28/1965 at StL Cardinals	3
	Don Burroughs	12/3/1961 at Steelers	3
	Chuck Weber	9/30/1960 at Cowboys	3
	Joe Sutton	9/24/1950 at Chi. Cardinals	3
	Gil Steinke	11/10/1946 at Giants	3
	Roy Zimmerman	12/9/1945 vs. Boston Yanks	3
	Roy Zimmerman	12/10/1944 vs. Cleveland Rams	5 3
	* NFL record		
MO	ST INTERCEPTION PLAYER	RETURN YARDS, Game GAME	YDS

#### 1. Frank LeMaster 12/21/1975 at Redskins

2.	Lito Sheppard	10/8/2006 vs. Cowboys
3.	Lito Sheppard	11/15/2004 at Cowboys
4.	Malcolm Jenkins	12/6/2015 at Patriots
4.	Malcolm Jenkins Jerry Norton	<b>12/6/2015 at Patriots</b> 10/5/1957 vs. Giants

#### **MOST INTERCEPTIONS RETURNED FOR TD, Game**

	<u>PLAYER</u>	GAME	<u>TDS</u>
1.	Eric Allen	12/26/1993 vs. Saints	2

#### **MOST INT RETURN YDS, Career** PLAYER **YARDS**

1.	Bill Bradley	536
2.	Brian Dawkins	
3.	Eric Allen	482
4.	Lito Sheppard	
5.	Ernie Steele.	
MU	OST INTs RETURNED FOR TD, Car	
	<u>PLAYER</u>	<u>TDs</u>
1.	Eric Allen	5
2.	Malcolm Jenkins	4
3.	Sheldon Brown	3
	Lito Sheppard	3
	Joe Scarpati	
м	OST INT RETURN YDS, Season	
1/13		ARDS
1		
1.	Bill Bradley (11, 1971)	
2.	Eric Allen (6, 1993)	201

Joe Scarpati (8, 1966)	. 182
Lito Sheppard (5, 2004)	172
Ed "Bibbles" Bawel (9, 1955)	168
	Lito Sheppard (5, 2004)

#### MOST INTs RETURNED FOR TD, Season PLAYER (YEAR) TDs

1.	Eric Allen (1993)
2.	Malcolm Jenkins (2016)
	Lito Sheppard (2004)2
	Seth Joyner (1992)2
	Ed Bawel (1955)2
	* NFL record

#### MOST INTs BY A NON-DB, Season PLAYER (YEAR)

4.	Jordan Hicks, LB (2016)5
	Chuck Bednarik, LB (1953)6
2.	Chuck Weber, LB (1960)6
1.	William Thomas, LB (1995)7

INTs

#### LONGEST INTERCEPTION RETURNS PLAYER (GAME)

	PLAYER (GAME) YARDS
1.	James Willis intercepted pass 4 yds. deep in the end zone and
	returned it 14 yds. before lateralling to Troy Vincent, who ran
	90 yds. (11/3/1996 at Cowboys - QB Troy Aikman) 104t
2.	Lito Sheppard (10/8/2006 vs. Cowboys - QB Drew Bledsoe) 102t
3.	Lito Sheppard (11/15/2004 at Cowboys - QB V. Testaverde) 101t
4.	Malcolm Jenkins (12/6/2015 at Patriots - QB Tom Brady) 99t
	Jerry Norton (10/5/1957 vs. Giants - QB Charlie Conerly,
	deflected off goal post) 99t
6.	Eric Allen (10/3/1993 at Jets - QB Boomer Esiason)
	Irv Cross (10/25/1964 at Steelers - QB Terry Nofsinger)94t
8.	Jack Hinkle (10/9/1943 vs. Giants - QB Tuffy Leemans)91

#### 2018 PHILADELPHIA EAGLES MEDIA GUIDE

114 102

101 99 99

## **ALL-TIME SACKS**



#### ALL-TIME LEADERS IN SACKS

		1 SAUNS	
	<u>PLAYER</u>	YEARS	<u>SACKS</u>
1.	Reggie White (DE)	1985-92	124.0
2.	Trent Cole (DE/LB)		85.5
3.	Clyde Simmons (DE)		76.0
4.	Hugh Douglas (DE)		54.5
5.	Greg Brown (DE)		50.5
6t.	Brandon Graham (DE/LB)	2010-18	
	Andy Harmon (DT)	1991-97	39.5
8t.	Fletcher Cox (DT)	2012-18	
	Seth Joyner (LB)	1986-93	37.0
10.	Wiliam Fuller (DE)	1994-96	35.5
11.	Dennis Harrison (DE)	1978-84	34.0
12.	William Thomas (LB)	1991-99	33.0
13.	Ken Clarke (DT)	1982-87	32.5
14.	Corey Simon (DT)		32.0
15.	Connor Barwin (DE/LB)	2013-16	31.5
	Juqua Parker (DE)		31.5
	Mike Mamula (DE)		31.5
18.	Jerome Brown (DT)		29.5
19.	Darwin Walker (DT)		27.5
20.	Jason Babin (DE)		26.0

**Note:** only includes figures since 1982 when sacks first became an official NFL statistic

#### MOST SACKS, SEASON

	<u>PLAYER</u>	YEAR	<b>SACKS</b>
1.	Reggie White (DE)	.1987	21.0
2.	Clyde Simmons (DE)	.1992	19.0
3.	Jason Babin (DE)	.2011	18.0
	Reggie White (DE)	.1988	18.0
	Reggie White (DE)	.1986	18.0
6.	Greg Brown (DE)	.1984	16.0
7.	Clyde Simmons (DE)	.1989	15.5
8.	Hugh Douglas (DE)	.2000	15.0
	Reggie White (DE)	.1991	15.0
10.	Connor Barwin (LB)	.2014	14.5

#### **MOST SACKS, GAME**

	<u>PLAYER</u>	GAME	<b>SACKS</b>
1.	Hugh Douglas (DE)	. 10/18/1998 at Chargers	54.5
	Clyde Simmons (DE)	.9/15/1991 at Cowboys .	4.5
3.	Reggie White (DE)	.9/25/1988 at Vikings	4.0
	Reggie White (DE)	.11/30/1986 at LA Raide	rs4.0
	Reggie White (DE)	.11/2/1986 at StL Cardin	als .4.0
	Garry Cobb (LB)	. 10/5/1986 at Falcons	4.0
	Greg Brown (DE)	.12/16/1984 at Falcons .	4.0

#### MOST CONSECUTIVE GAMES WITH A SACK

	<u>PLAYER</u>	YEAR	<b>GAMES</b>
1.	Reggie White (last 4	4 games in 1986 and	first 4 in '87) 8
	Reggie White (last 7	<sup>7</sup> games in 1987 and	first in '88)8
3.	William Fuller		7
	Dennis Harrison		7
5.	Clyde Simmons		6

#### LONGEST FUMBLE RETURN FOR A TD PLAYER GAME

1.	Mike Patterson	9/24/2006 at 49ers	98t
2.	Joselio Hanson	12/28/2008 vs. Cowboys	96t
	Joe Lavender	9/23/1974 vs. Cowboys	96t
4.	Joe Carter	9/25/1938 vs. NY Giants	92t
5.	Bob Pylman	9/25/1938 vs. NY Giants	88t
6.	Will Wynn	12/1/1974 vs. Packers	87t
7.	Walter Thurmond	1/3/2016 at Giants	83t
8.	Sheldon Brown	10/9/2005 at Cowboys	80t
9.	Chris Clemons	12/28/2008 vs. Cowboys	73t
10	. Reggie White	9/13/1987 at Redskins	70t
			_

#### MOST FUMBLE RETURNS FOR TD, CAREER

	PLAYER	YEARS	TDs
1.	Seth Joyner	1986-93	3
2.	Fletcher Cox	2012-18	2
	Juqua Parker	2005-11	2
	Sheldon Brown	2002-09	2
	Kevin Curtis	2007-09	2
	William Thomas	1991-97	2
	Reggie White	1985-92	2
	Clyde Simmons	1986-90	2
	Greg Brown	1981-84	2
	Will Wynn	1973-76	2

#### MOST BLOCKED PUNTS RETURNED FOR TD PLAYER

TDs

1. (11 times) last Najee Goode (12/6/15 at Patriots) (24 yards) 1

#### MOST BLOCKED FGs RETURNED FOR TD

#### <u>TDs</u>

1. (2 times) last Matt Ware (10/23/05 vs. Chargers) (65 yards) 1

#### LONGEST RETURN AFTER MISSED FIELD GOAL PLAYER GAME YARDS

1. Al Nelson

2. Al Nelson

3. Timmy Brown

YARDS

 OAME
 TARDS

 9/26/1971 vs. Cowboys
 101t

 12/11/1966 vs. Browns
 100t

 9/16/1962 vs. StL Cardinals
 99

#### ALL-TIME LEADING PUNTERS, GROSS AVERAGE (min. 100 punts) MOST PUNTS, Career

	<u>Player</u>	Years	Punts	<u>Yards</u>	<u>Gross</u>	Net	<u>In20</u>	Lg	<u>Blk</u>	
1.	Donnie Jones	2013-2017 (5)	374	16,971	45.37	40.5	138	72	4	
2.	Joe Muha	1946-1950(5)	179	7,688	42.95	NA	NA	82	2	
3.	Sav Rocca	2007-2010 (4)	299	12,817	42.87	37.6	102	65	1	
4.	Sean Landeta	1999-2002, 2005 (5)	376	16,092	42.80	35.9	96	64	1	
5.	King Hill	1961-1968(8)	254	10,765	42.38	NA	NA	80	0	

#### **BEST GROSS PUNTING AVERAGE, SEASON (min. 40 punts)**

	<u>Name</u>	<u>Year</u>	<b>Punts</b>	<u>Yards</u>	<u>Gross</u>	Net	<u>In20</u>	Lg	<u>Blk</u>	
1.	Joe Muha	1948	57	2,694	(47.26)	NA	NA	82	0	
2.	Donnie Jones	2015	86	4,038	46.95	41.6	29	64	2	
3.	Mat McBriar	2012	55	2,560	46.55	36.5	13	66	1	
4.	Donnie Jones	2016	63	2,888	45.84	40.7	21	72	0	
5.	Donnie Jones	2017	67	3,033	45.27	40.6	21	61	1	

#### ALL-TIME LEADING PUNTERS, NET AVERAGE (min. 100 punts)

	<u>Player</u>	Years	Punts	<u>Yards</u>	<u>Gross</u>	<u>Net</u>	<u>In20</u>	Lg	Blk
1.	Donnie Jones	2013-2017 (5)	374	16,971	45.37	40.5	138	72	4
2.	Sav Rocca	2007-2010 (4)	299	12,817	42.87	37.6	102	65	1
3.	Dirk Johnson	2003-2006(4)	268	11,180	41.72	36.0	79	62	0
4.	Sean Landeta	1999-2002, 2005 (5)	376	16,092	42.80	35.9	96	64	1
5.	Jeff Feagles	1990-1993(3)	324	13,448	41.51	35.4	106	77	3

#### **BEST NET PUNTING AVERAGE, SEASON (min. 40 punts)**

	Name	<u>Year</u>	Punts	<u>Yards</u>	<u>Gross</u>	Net	<u>In20</u>	Lg	<u>Blk</u>
1.	Donnie Jones	2015	86	4,038	47.0	41.6	29	64	2
2.	Donnie Jones	2016	63	2,888	45.8	40.7	21	72	0
3.	Donnie Jones	2017	67	3,033	45.3	40.6	21	61	1
4.	Donnie Jones	2013	82	3,681	44.9	40.5	(33)	70	1
5.	Sav Rocca	2010	73	3,195	43.8	39.0	28	63	0

Note: net average became an official stat in 1976

(Led NFL)

Led Conference

#### **TOP SINGLE-GAME PUNTING PERFORMANCES**

LONGEST PUNT			BE	ST GROSS PUNTING AV	ERAGE, Game (min. 4 punts)	
PLAYER	GAME	<b>YARDS</b>		<u>PLAYER</u>	GAME	AVG.
1. Randall Cunningham	12/3/1989 at Giants	91	1.	Mat McBriar	10/14/2012 vs. Lions	56.6
2. Joe Muha	10/10/1948 vs. Giants	82	2.	Cameron Johnston	9/16/18 at Buccaneers	56.0
3. Randall Cunningham	10/16/1994 at Cowboys	80	3.	Chas Henry	9/9/2012 at Browns	55.0
King Hill	11/11/1962 vs. Packers	80	4.	Donnie Jones	10/19/2015 vs. Giants	54.3
5. Jeff Feagles	9/15/1991 at Cowboys	77	5.	Donnie Jones	9/15/2014 at Colts	53.8
MOST PUNTS, Game			BE	ST NET PUNTING AVER	AGE, Game (min. 4 punts, since	e 1976)
MOST PUNTS, Game <u>PLAYER</u>	GAME	<u>PUNTS</u>	BE	EST NET PUNTING AVER <u>Player</u>	AGE, Game (min. 4 punts, since <u>GAME</u>	e 1976) <u>AVG.</u>
	<u>GAME</u> 12/6/1987 at NY Giants	<b>PUNTS</b> 15	<b>BE</b> 1.		· · · · · · · · · · · · · · · · · · ·	
PLAYER			1.	<u>PLAYER</u>	GAME	AVG.
PLAYER 1. John Teltschik	12/6/1987 at NY Giants	15	1.	<u><b>PLAYER</b></u> Donnie Jones	<b>GAME</b> 11/17/2013 vs. Redskins	<u>AVG.</u> 50.7
PLAYER 1. John Teltschik 2. Adrian Burk		15 12	1.	<u>PLAYER</u> Donnie Jones Donnie Jones	<u>GAME</u> 11/17/2013 vs. Redskins 10/19/2015 vs. Giants	<u>AVG.</u> 50.7 49.0
PLAYER1. John Teltschik2. Adrian BurkAdrian Burk	12/6/1987 at NY Giants 12/12/1954 vs. Giants 11/2/1952 at Packers	15 12 12	1. 2.	<b>PLAYER</b> Donnie Jones Donnie Jones Sean Landeta Jeff Feagles	<b>GAME</b> 11/17/2013 vs. Redskins 10/19/2015 vs. Giants 9/23/2001 at Seahawks	<u>AVG.</u> 50.7 49.0 49.0



	PLAYER	<u>PUNTS</u>
1.	Adrian Burk	393
2.	Sean Landeta	376
3.	Tom Hutton	349
4.	John Teltschik	345
5.	Max Runager	332

#### **MOST PUNTS INSIDE 20, Career** 11120

	<u>PLAYER</u> <u>IN2U</u>
1.	Donnie Jones
2.	Jeff Feagles106
3.	Sav Rocca
4.	Sean Landeta
5.	Dirk Johnson
In	side-the-20 became official stat in 1976

#### **MOST PUNTS, Season**

<u>PLAYER (YEAR)</u>	<b>PUNTS</b>
John Teltschik (1986)	108
Sean Landeta (1999)	107
Tom Hutton (1998)	104
John Teltschik (1988)	98
Sean Landeta (2001)	97
	PLAYER (YEAR)           John Teltschik (1986)           Sean Landeta (1999)           Tom Hutton (1998)           John Teltschik (1988)           Sean Landeta (2001)

#### **MOST PUNTS INSIDE 20, Season** PLAYER (YEAR) IN20

1.	Donnie Jones (2014)
2.	Donnie Jones (2013)
3.	Jeff Feagles (1993)
4.	Donnie Jones (2015)
	Jeff Feagles (1991)
In	side-the-20 became official stat in 1976



	<u>Player</u>	Years	<u>PR</u>	FC	Yds	Avg	Lg	<u>TDs</u>
1.	Ernie Steele	1942-48 (6)	44	NA	737	16.75	80t	1
2.	Steve Van Buren	1944-51 (8)	34	NA	473	13.91	55t	2
3.	Pat McHugh	1947-51 (5)	31	NA	402	12.97	69t	1
4.	Brian Westbrook	2002-09 (8)	39	21	498	12.77	84t	2
5.	Darren Sproles	2014-18 (5)	98	53	1,215	12.40	89t	4
6.	Brian Mitchell	2000-02 (3)	117	66	1,369	11.70	76t	2
7.	Frank Reagan	1949-51 (3)	27	NA	304	11.26	42	1
8.	Bosh Pritchard	1942, 1947-51 (6)	91	NA	975	10.71	55t	1
9.	Vai Sikahema	1992-93 (2)	73	30	778	10.66	87t	1
10.	Larry Marshall	1974-77 (4)	104	16	1,086	10.44	48	0

#### **BEST PUNT RETURN AVERAGE. SEASON (min. 15 returns)**

	<u>Player</u>	Year	_ <u>PR</u>	FC	Yds	Avg	Lg	TDs
1.	Steve Van Buren	1944	15	NA	230	(15.33)	55	$\bigcirc$
2.	Brian Westbook	2003	20	16	306	15.30	84t	2
3.	DeSean Jackson	2009	29	15	441	(15.21)	(85t)	2
4.	Alvin Haymond	1968	15	6	201	13.40	54t	1
5.	Darren Sproles	2016	17	13	224	13.18	66	0
6.	Darren Sproles	2014	39	16	506	12.97	82t	2
7.	Reno Mahe	2005	21	9	269	(12.81)	44	0
8.	Frank Reagan	1949	21	NA	266	12.67	42	1
9.	Kelvin Martin	1995	17	10	214	12.59	38	0
10.	Vai Sikahema	1992	40	10	503	12.58	87t	1
11.	Brian Mitchell	2002	46	11	567	12.32	76t	1
	Led NFL Led Conference							

#### Led Conference

#### **TOP SINGLE-GAME PUNT RETURN PERFORMANCES**

#### **MOST PUNT RETURN YARDS, Game**

	<b>PLAYER</b>	GAME	<b>YARDS</b>				
1.	Alvin Haymond	10/6/1968 at Redskins	140				
2.	Darren Sproles	12/6/2015 at Patriots	115				
3.	Vai Sikahema	11/22/1992 at NY Giants	111				
4.	Kenjon Barner	10/8/2017 vs. Cardinals	110				
5.	Reno Mahe	12/5/2005 vs. Seahawks	108				
МС	MOST PUNT RETURNS, Game						
	<u>PLAYER</u>	GAME	PR				
1.	Larry Marshall	9/18/1977 vs. Buccaneers	9				
2.	DeSean Jackson	9/7/2008 vs. Rams	8				
	Evan Cooper	10/26/1986 vs. Chargers	8				
	Vai Sikahema	12/13/1992 at Seahawks	8				
5.	(7 times) last by Re	eno Mahe 12/5/2005 vs. Seahawk	s 7				

#### BEST PUNT RETURN AVERAGE, Game (min. 3 punt returns)

	<u>PLAYER</u>	GAME	AVG.
1.	Kenjon Barner	10/8/2017 vs. Cardinals	36.7
2.	Brian Mitchell	11/25/2002 at 49ers	33.0
3.	Darren Sproles	9/27/2015 at NY Jets	29.7
4.	Darren Sproles	9/18/2014 at 49ers	28.7
5.	Darren Sproles	11/10/2014 vs. Panthers	28.3
	Clyde Scott	10/30/1949 at Steelers	28.3

5) I TDs	MOST PUNT RETURNS,	
<b><u>1 TDs</u></b> t 1	PLAYER1. Wally Henry	RETURNS
t 2	2. DeSean Jackson	
t 1	3. Brian Mitchell	
t 2	John Sciarra	
t 4.	5. Bill Bradley	
t 2	MOST PUNT RETURN Y	· · · · · · · · · · · · · · · · · · ·
2 1	PLAYER1. Brian Mitchell	YARDS
t 1	<ol> <li>Brian Mitchell</li> <li>DeSean Jackson</li> </ol>	
: 1	3. Wally Henry	
8 0	4. Darren Sproles	
	5. Larry Marshall	1,086
ns)	MOST PUNT RETURN T	
<u>TDs</u>	PLAYER	TDS
5 1	1. Darren Sproles DeSean Jackson	
t (2)	3. Brian Westbrook	
$\tilde{2}$	Brian Mitchell	
t 1	Steve Van Buren	
0	MOST PUNT RETURNS,	Season
t (2)		
• 0	PLAYER (YEAR)           1.         Wally Henry (1981)	
2 1 3 0	<ol> <li>Rod Harris (1991)</li> <li>DeSean Jackson (2008)</li> </ol>	
s 0 t 1	4. Brian Mitchell (2002)	
ti 1	Larry Marshall (1977)	
	MOST PUNT RETURN YA	RDS Season
	ΡΙ ΔΥΕΒ (ΥΕΔΒ)	YARDS
	1. Brian Mitchell (2002)	
	2. Darren Sproles (2014)	
	<ol> <li>Vai Sikahema (1992)</li> <li>Larry Marshall (1977)</li> </ol>	
	5. Brian Mitchell (2001)	
	MOST PUNT RETURN T	De Seacon
	PLAYER (YEAR)	TDS, Season TDS
	1. Darren Sproles (2015)	
	Darren Sproles (2014)	2
	DeSean Jackson (2009)	
	Brian Westbrook (2003)	
	EST PUNT RETURNS ER (GAME)	YARDS
	ris Johnson (12/2/2012 at Cowbo	
2. Darre	en Sproles (9/27/2015 at Jets)	89t
0 11 . C.	kahema (11/22/1992 at Giants)	87t

8. Brian Westbrook (12/21/2003 vs. 49ers) . . . . . . . . . 81t Tommy McDonald (10/4/1959 vs. Giants) ..... 81t

10. Ernie Steele (10/25/1942 at Bears) ...... (lateral) 80t

## **ALL-TIME KICKOFF RETURNS**

#### ALL-TIME LEADING KICKOFF RETURNERS (min. 25 returns)

	<u>Player</u>	<u>Years</u>	<u>KOR</u>	<u>Yds</u>	Avg	Lg	TDs
1.	Josh Huff	2014-16 (3)	42	1,165	27.74	107t	2
2.	Steve Van Buren	1944-51 (8)	76	2,030	26.71	98t	3
3.	Irv Cross	1961-69 (6)	28	745	26.61	74	0
4.	Timmy Brown	1960-67 (8)	169	4,483	26.53	105t	5
5.	Al Nelson	1965-73 (9)	101	2,625	25.99	78	0
6.	Wilbert Montgomery	1977-84 (8)	32	814	25.44	99t	1
7.	Quintin Demps	2008-09 (2)	58	1,469	25.33	100t	1
8.	Brian Mitchell	2000-02 (3)	131	3,311	25.27	94t	2
9.	Allen Rossum	1998-99 (2)	98	2,427	24.77	89t	1
10.	Billy Walik	1970-72 (3)	67	1,640	24.48	82	0
11.	Alvin Haymond	1968 (1)	28	677	24.18	98t	1

#### BEST KICKOFF RETURN AVERAGE, SEASON (min. 1.25 ret/gm)

	<u>Player</u>	Years	KOR	<u>Yds</u>	Avg	Lg	TDs	
1.	Al Nelson	1972	25	728	29.12	78	0	
2.	Steve Van Buren	1945	13	373	(28.69)	(98t)	(1)	
3.	Timmy Brown	1963	33	945	28.64	100t	1	
4.	Timmy Brown	1966	20	562	28.10	93t	(2)	
5.	Timmy Brown	1961	(29)	(811)	27.97	(105t)	1	
6.	Timmy Brown	1962	30	831	27.70	99t	(1)	
7.	Hershel Walker	1994	21	581	27.67	94t	1	
8.	Don Stevens	1952	16	433	27.06	51	0	
9.	Brian Mitchell	2002	43	1,162	27.02	57	0	
10.	Wilbert Montgomery	1977	23	619	26.91	99t	1	

#### **TOP SINGLE-GAME KICKOFF RETURN PERFORMANCES**

#### MOST KICKOFF RETURN YARDS, Game

Led Conference

(Led NFL)

MUST KICKUFF RETURN TARDS, Game							
<b>PLAYER</b>	GAME	YARDS					
1. Derrick Witherspoon	11/24/1996 at Ari. Cardinals	253					
2. Timmy Brown	11/6/1966 vs. Cowboys	247					
3. Allen Rossum	11/14/1999 vs. Redskins	222					
4. Quintin Demps	11/9/2008 vs. Giants	220					
5. Duce Staley	11/30/1997 vs. Bengals	195					
MOST KICKOFF RETURN	S, Game						
<b>PLAYER</b>	GAME	<u>KOR</u>					
1. Quintin Demps	11/9/2008 vs. Giants	8					
Allen Rossum	11/21/1999 vs. Colts	8					
Derrick Witherspoon	11/24/1996 at Ari. Cardinals	8					
4. (5 times) last by Ellis	Hobbs 9/20/2009 vs. Saints	7					
BEST KICKOFF RETURN	AVERAGE, Game (min. 3 kickof	f returns)					
<b>PLAYER</b>	GAME	AVG					
1. Timmy Brown	9/22/1963 vs. Cardinals	59.0					
2. Alvin Haymond	9/22/1968 vs. NY Giants	51.0					
3. Timmy Brown	11/6/1966 vs. Cowboys	49.4					
4. Derrick Witherspoon	9/22/1996 at Falcons	48.0					
5. Allen Rossum	11/14/1999 vs. Redskins	44.4					
MOST KICKOEE DETUDNS FOR A TD. Como							

#### MOST KICKOFF RETURNS FOR A TD, Game <u>PLAYER</u> <u>GAME</u>

1.	Timmy Brown	11/6/1966, 93 & 90 yards vs. Cowboys	2*
	* NFL Record		

1. 2. 3. 4. 5.	OST KICKOFF RETURNS, Career PLAYER <u>RETURNS</u> Timmy Brown
1. 2. 3. 4. 5.	Timmy Brown       4,483         Brian Mitchell       3,311         Al Nelson       2,625         Allen Rossum       2,427         Larry Marshall       2,075
<ol> <li>M</li> <li>1.</li> <li>2.</li> <li>4.</li> </ol>	OST KICKOFF RETURN TDs, CareerPLAYERTDSTimmy Brown.5Derrick Witherspoon.3Steve Van Buren.3Josh Huff.2Brian Mitchell.2
<ol> <li>1.</li> <li>2.</li> <li>3.</li> <li>4.</li> <li>5.</li> </ol>	OST KICKOFF RETURNS, Season           PLAYER (YEAR)         RETURNS           Allen Rossum (1999)         .54           Derrick Witherspoon (1996)         .53           Quintin Demps (2008)         .52           Herman Hunter (1985)         .48           Brian Mitchell (2000)         .47           Duce Staley (1997)         .47
1.	OST KICKOFF RETURN YARDS, Season PLAYER (YEAR) YARDS Allen Rossum (1999)

- 2. Quintin Demps (2008) . . . . . . . . . . . . 1,314
- 3. Derrick Witherspoon (1996)......1,271
- 4. Brian Mitchell (2002) ..... 1,162
- 5. Duce Staley (1997) ..... 1,139 MOST KICKOFF RETURN TDs, Season

### PLAYER (YEAR) TDS 1. Derrick Witherspoon (1996)......2

#### LONGEST KICKOFF RETURNS

PLAYER (GAME) YARDS
1. Josh Huff (11/23/2014 vs. Titans) 107t
2. Timmy Brown (9/17/1961 vs. Browns) 105t
3. Russ Craft (10/7/1950 vs. LA Rams) 103t
4. Chris Polk (9/21/2014 vs. Redskins) 102t
5. Quintin Demps (11/23/2008 at Ravens) 100t
Timmy Brown (9/22/1963 vs. StL. Cardinals) 100t
Dave Smukler (11/13/1938 at Brooklyn Dodgers) 100t

<u>TDs</u>

## STARTING QB RECORDS / NFL RECORDS 🧹

#### STARTING QUARTERBACK RECORDS

Year Quarterbacks (Record as a starter) 1956 Bobby Thomason (3-5-1), Adrian Burk (0-3) 1957 Thomason (2-5), Sonny Jurgensen (2-3) 1958 Norm Van Brocklin (2-9-1) 1959 Van Brocklin (7-5) 1960 Van Brocklin (10-2) 1961 Jurgensen (10-4) 1962 Jurgensen (3-9-1), King Hill (0-1) 1963 Jurgensen (2-6-1), Hill (0-4-1) 1964 Norm Snead (4-6), Hill (1-1), Jack Concannon (1-1) 1965 Snead (4-5), Hill (1-4) 1966 Snead (5-5), Hill (2-0), Concannon (2-0) 1967 Snead (6-7-1) 1968 Snead (2-9), Hill (0-2), John Huarte (0-1) 1969 Snead (4-8-1), George Mira (0-1) 1970 Snead (3-9-1), Rick Arrington (0-1) 1971 Pete Liske (5-5), Arrington (1-2-1) 1972 John Reaves (0-7), Liske (2-4-1) 1973 Roman Gabriel (5-8-1) 1974 Gabriel (4-7), Mike Boryla (3-0) 1975 Gabriel (2-7), Boryla (2-3) 1976 Boryla (3-7), Gabriel (1-3) 1977 Ron Jaworski (5-9) 1978 Jaworski (9-7) 1979 Jaworski (11-5) 1980 Jaworski (12-4) 1981 Jaworski (10-6) 1982 Jaworski (3-6) 1983 Jaworski (5-11) 1984 Jaworski (5-7-1), Joe Pisarcik (1-2) 1985 Jaworski (6-6), Randall Cunningham (1-3) 1986 Jaworski (3-6), Cunningham (1-3-1), Matt Cavanaugh (1-1) 1987 Cunningham (7-5), Scott Tinsley (0-3) 1988 Cunningham (10-6) 1989 Cunningham (11-5) 1990 Cunningham (10-6) 1991 Jim McMahon (8-3), Cunningham (1-0), Jeff Kemp (1-1), Brad Goebel (0-2) 1992 Cunningham (10-5), McMahon (1-0) 1993 Bubby Brister (4-4), Cunningham (4-0), Ken O'Brien (0-4) 1994 Cunningham (7-7), Brister (0-2) 1995 Rodney Peete (9-3), Cunningham (1-3) 1996 Ty Detmer (7-4), Peete (3-2) 1997 T. Detmer (2-5), Bobby Hoying (2-3-1), Peete (2-1) 1998 Hoying (1-6), Koy Detmer (1-4), Peete (1-3) 1999 Doug Pederson (2-7), Donovan McNabb (2-4), K.Detmer (1-0) 2000 McNabb (11-5) 2001 McNabb (11-5) 2002 McNabb (7-3), A.J. Feeley (4-1), K.Detmer (1-0) 2003 McNabb (12-4) 2004 McNabb (13-2), K.Detmer (0-1) 2005 McNabb (4-5), Mike McMahon (2-5) 2006 McNabb (5-5), Jeff Garcia (5-1) 2007 McNabb (8-6), Feeley (0-2) 2008 McNabb (9-6-1) 2009 McNabb (10-4), Kevin Kolb (1-1) 2010 Vick (8-3), Kolb (2-3)

2011 Vick (7-6), Vince Young (1-2)

- 2012 Vick (3-7), Nick Foles (1-5)
- 2013 Vick (2-4), Foles (8-2)
- **2014** Foles (6-2), Mark Sanchez (4-4)
- 2015 Sam Bradford (7-7), Sanchez (0-2)
- 2016 Carson Wentz (7-9)
- 2017 Wentz (11-2), Foles (2-1)
- 2018 Wentz (1-2), Foles (1-1)

#### NFL RECORDS HELD BY AN EAGLE

#### Most Touchdown Passes, Game

7 Nick Foles (11/3/2013 at Raiders) and Adrian Burk (10/17/1954 at Redskins); tied with Sid Luckman, Bears (1943); George Blanda, Hou. Oilers (1961); Y.A. Tittle, Giants (1962); Joe Kapp, Vikings (1969); Peyton Manning, Broncos (2013) and Drew Brees, Saints (2015)

#### Longest Touchdown Pass

99 Ron Jaworski to Mike Quick, (11/10/1985 vs. Falcons) (OT); tied with many others

#### Most Interception Returns for TDs, Season

4 Eric Allen, 1993; tied with Jim Kearney, Chiefs (1972) and Ken Houston, Oilers (1971)

#### Most Interceptions, Game

4 Russ Craft (9/24/1950 at Cardinals); tied with 17 others

#### Most Kickoff Return TDs, Game

2 Timmy Brown (11/6/1966 vs. Cowboys), 93 and 90 yards; tied with Travis Williams, Packers (1967); Ron Brown, LA Rams (1985); Tyrone Hughes, Saints (1994); Chad Morton, Jets (2002); Devin Hester, Bears (2006); Andre Davis, Texans (2007); and Josh Cribbs, Browns (2009)

#### Most 50-Plus-Yard Touchdowns, Season

8 DeSean Jackson (2009); tied with Elroy "Crazy Legs" Hirsch, LA Rams (1951) and Devin Hester, Bears (2007)

## **ALL-TIME ROOKIE RECORDS**

607

265

224

216

201

102

85

81 73

73

#### PASSING

#### **MOST ATTEMPTS, Season** 1. Carson Wentz, 2016 2. Nick Foles, 2012 3. John Reaves, 1972 4. Donovan McNabb, 1999 5. Davey O'Brien, 1939 6. Mike Boryla, 1974

- 7. Foster Watkins, 1940
- 8. Randall Cunningham, 1985 9. Rick Arrington, 1970
- Red Kirkman, 1933

#### MOST COMPLETIONS, Season

1.	Carson Wentz, 2016	379
2.	Nick Foles, 2012	161
3.	John Reaves, 1972	108
4.	Donovan McNabb, 1999	106
5.	Davey O'Brien, 1939	99
6.	Mike Boryla, 1974	60
7.	Rick Arrington, 1970	37
8.	Randall Cunningham, 1985	34
9.	Sonny Jurgensen, 1957	33
10.	Matt Barkley, 2013	30
	Brad Goebel, 1991	30
мо	ST YARDS, Season	
1.	Carson Wentz, 2016	3,782
2.	Nick Foles, 2012	1,699
3.		1,508
4.		, 1,324
5.	Donovan McNabb, 1999	, 948
6.		580
	Foster Watkins, 1940	565
8.	Randall Cunningham, 1985	548
9.	Sonny Jurgensen, 1957	470
10.	Red Kirkman, 1933	354
мо	ST TD PASSES, Season	
1.	Carson Wentz, 2016	16
2.		8
3.	John Reaves, 1972	7
4.		6
	Davey O'Brien, 1939	6
6.	Mike Boryla, 1974	5
	Sonny Jurgensen, 1957	5
BE	ST COMP. PCT., SEASON (mir	n. 75 atts.)
1.	Carson Wentz, 2016	62.4
2.	Nick Foles, 2012	60.8
3.	Mike Boryla, 1974	58.8
4.	Davey O'Brien, 1939	49.3
5.	Donovan McNabb, 1999	49.1
BF	ST QB RATING, SEASON (min	. 75 atts 1
1.	Carson Wentz, 2016	<b>79.3</b>
2.	Nick Foles, 2012	79.1
	Mike Boryla, 1974	78.9
	Donovan McNabb, 1999	60.1
5.	John Reaves, 1972	58.4

#### RUSHING

ļ	RUSHING		8. Calvin Williams, 1990
	MOST ATTEMPTS, Season		9. Reggie Brown, 2005
·	1. Po James (FB), 1972	182	10. Victor Bailey, 1993
	2. Keith Byars (FB), 1986	177	
	3. Lee Bouggess (FB), 1970	159	
	4. LeSean McCoy, 2009	155	RECEIVING (Cont.)
	5. Billy Barnes, 1957	143	MOST TOUCHDOWNS, Sea
		135	1. Calvin Williams, 1990
	6. James Joseph, 1991		2. Jordan Matthews, 201
	7. Correll Buckhalter, 2001	129	Fred Barnett, 1990
	<ol><li>Clarence Peaks, 1957</li></ol>	125	Bobby Walston (E), 195
	9. Mike Hogan, 1976	123	5. Pete Pihos (E), 1947
<sup>·</sup>	10. Leroy Keys, 1969	121	6. Keith Jackson (TE), 19
L	MOST YARDS, Season		Charle Young (TE), 197
	1. LeSean McCoy, 2009	637	8. Hal Giancanelli (B), 19
	-		
	2. Correll Buckhalter, 2001	586	,
1	3. Keith Byars (FB) 1986	577	Jeremy Maclin (WR), 2
	4. Po James (FB), 1972	565	Many others
	5. Bryce Brown, 2012	564	TOTAL OFFENSE
0	6. Mike Hogan (FB), 1976	561	
	7. Billy Barnes, 1957	529	MOST SCRIMMAGE YARD
8	3. Clarence Peaks, 1957	495	1. DeSean Jackson (WR),
0	9. Steve Van Buren, 1944	444	2. LeSean McCoy (RB), 20
	10. James Joseph, 1991	440	3. Charle Young (TE), 197
	·	440	4. Jordan Matthews (WR
	MOST TOUCHDOWNS, Season		5. Keith Jackson (TE), 19
<sup>'</sup>	1. Steve Van Buren, 1944	5	6. Lee Bouggess (RB), 19
	Don Johnson, 1953	5	7. Jeremy Maclin (WR), 2
:	3. Corey Clement	4	8. Billy Barnes (RB), 195
	Bryce Brown, 2012	4	9. Fred Barnett (WR), 199
	LeSean McCoy, 2009	4	10. Po James (FB), 1972
	Ken Keller, 1956	4	10. 1 0 Jailles (1 D), 1772
	Mel Bleeker, 1944	4	MOST TOUCHDOWNS, Sea
	Jim Castiglia (FB), 1941	4	1. Calvin Williams (WR),
	7. Ryan Moats, 2005	3	2. Jordan Matthews (WR
	Charlie Garner, 1994	3	Fred Barnett (WR), 199
		3	Bobby Walston (E), 195
	Vaughn Hebron, 1993		Pete Pihos (E), 1947
	Many others	3	Mel Bleeker (RB), 1944
-	RECEIVING		7. Charle Young (TE), 197
	MOST RECEPTIONS, Season		Don Johnson (RB), 195
·	1. Keith Jackson (TE), 1988	81	Steve Van Buren (RB),
	2. Jordan Matthews, 2014	67	10. Corey Clement (RB), 2
	3. DeSean Jackson, 2008	62	Keith Jackson (TE), 19
	4. Don Looney (E), 1940	58	Hal Giancanelli (B), 19
	5. Jeremy Maclin, 2009	56	
	6. Charle Young (TE), 1973	55	
	7. Lee Bouggess (RB), 1970	50	
	B. Reggie Brown, 2005	43	
	7. Victor Bailey, 1993	41	
	Junior Tautalasati (RB), 1986	41	
.	MOST YARDS, Season		
	1. DeSean Jackson, 2008	912	
	2. Jordan Matthews, 2014	<b>872</b>	
	3. Keith Jackson (TE), 1988	869	
	4. Charle Young (TE), 1973	854	
	5. Jeremy Maclin, 2009	773	
0	6. Fred Barnett, 1990	721	
	7. Don Looney (E), 1940	707	
1			1

	Reggie Brown, 2005	571			
10	Victor Bailey, 1993	545			
RI	RECEIVING (Cont.)				
	ST TOUCHDOWNS, Season				
	Calvin Williams, 1990	9			
2.	Jordan Matthews, 2014	8			
	Fred Barnett, 1990	8			
	Bobby Walston (E), 1951	8			
5.	Pete Pihos (E), 1947	7			
6.	Keith Jackson (TE), 1988	6			
	Charle Young (TE), 1973	6			
8.	Hal Giancanelli (B), 1953	5			
9.	Zach Ertz (TE), 2013	4			
	Jeremy Maclin (WR), 2009	4			
	Many others	4			
т	TAL OFFENSE				
	ST SCRIMMAGE YARDS, Seaso	n			
1.		1,008			
	LeSean McCoy (RB), 2009	945			
3.	Charle Young (TE), 1973	878			
	Jordan Matthews (WR), 2014	872			
	Keith Jackson (TE), 1988	869			
6.	Lee Bouggess (RB), 1970	802			
7.	Lee Bouggess (RB), 1970 Jeremy Maclin (WR), 2009	766			
	Billy Barnes (RB), 1957	741			
		/41			
	Fred Barnett (WR), 1990	734			
9.					
9. 10.	Po James (FB), 1972	734			
9. 10. <b>MC</b>	Po James (FB), 1972 IST TOUCHDOWNS, Season	734 721			
9. 10. <b>MC</b> 1.	Po James (FB), 1972 IST TOUCHDOWNS, Season Calvin Williams (WR), 1990	734 721 9			
9. 10. <b>MC</b>	Po James (FB), 1972 DST TOUCHDOWNS, Season Calvin Williams (WR), 1990 Jordan Matthews (WR), 2014	734 721 9 <b>8</b>			
9. 10. <b>MC</b> 1.	Po James (FB), 1972 ST TOUCHDOWNS, Season Calvin Williams (WR), 1990 Jordan Matthews (WR), 2014 Fred Barnett (WR), 1990	734 721 9 <b>8</b> 8			
9. 10. <b>MC</b> 1.	Po James (FB), 1972 ST TOUCHDOWNS, Season Calvin Williams (WR), 1990 Jordan Matthews (WR), 2014 Fred Barnett (WR), 1990 Bobby Walston (E), 1951	734 721 9 <b>8</b> 8 8			
9. 10. <b>MC</b> 1.	Po James (FB), 1972 <b>ST TOUCHDOWNS, Season</b> Calvin Williams (WR), 1990 <b>Jordan Matthews (WR), 2014</b> Fred Barnett (WR), 1990 Bobby Walston (E), 1951 Pete Pihos (E), 1947	734 721 9 <b>8</b> 8 8 8			
9. 10. <b>MC</b> 1. <b>2.</b>	Po James (FB), 1972 <b>ST TOUCHDOWNS, Season</b> Calvin Williams (WR), 1990 <b>Jordan Matthews (WR), 2014</b> Fred Barnett (WR), 1990 Bobby Walston (E), 1951 Pete Pihos (E), 1947 Mel Bleeker (RB), 1944	734 721 9 <b>8</b> 8 8 8 8 8 8			
9. 10. <b>MC</b> 1.	Po James (FB), 1972 <b>ST TOUCHDOWNS, Season</b> Calvin Williams (WR), 1990 <b>Jordan Matthews (WR), 2014</b> Fred Barnett (WR), 1990 Bobby Walston (E), 1951 Pete Pihos (E), 1947 Mel Bleeker (RB), 1944 Charle Young (TE), 1973	734 721 9 8 8 8 8 8 8 8 8 8 7			
9. 10. <b>MC</b> 1. <b>2.</b>	Po James (FB), 1972 <b>ST TOUCHDOWNS, Season</b> Calvin Williams (WR), 1990 <b>Jordan Matthews (WR), 2014</b> Fred Barnett (WR), 1990 Bobby Walston (E), 1951 Pete Pihos (E), 1947 Mel Bleeker (RB), 1944 Charle Young (TE), 1973 Don Johnson (RB), 1953	734 721 9 8 8 8 8 8 8 8 8 8 7 7			
9. 10. 1. 2. 7.	Po James (FB), 1972 PST TOUCHDOWNS, Season Calvin Williams (WR), 1990 Jordan Matthews (WR), 2014 Fred Barnett (WR), 1990 Bobby Walston (E), 1951 Pete Pihos (E), 1947 Mel Bleeker (RB), 1944 Charle Young (TE), 1973 Don Johnson (RB), 1953 Steve Van Buren (RB), 1944	734 721 9 8 8 8 8 8 8 8 8 7 7 7 7 7			
9. 10. 1. 2. 7.	Po James (FB), 1972 PST TOUCHDOWNS, Season Calvin Williams (WR), 1990 Jordan Matthews (WR), 2014 Fred Barnett (WR), 1990 Bobby Walston (E), 1951 Pete Pihos (E), 1947 Mel Bleeker (RB), 1944 Charle Young (TE), 1973 Don Johnson (RB), 1953 Steve Van Buren (RB), 1944 Corey Clement (RB), 2017	734 721 9 8 8 8 8 8 8 8 8 7 7 7 7 6			
9. 10. 1. 2. 7.	Po James (FB), 1972 PST TOUCHDOWNS, Season Calvin Williams (WR), 1990 Jordan Matthews (WR), 2014 Fred Barnett (WR), 1990 Bobby Walston (E), 1951 Pete Pihos (E), 1947 Mel Bleeker (RB), 1944 Charle Young (TE), 1973 Don Johnson (RB), 1953 Steve Van Buren (RB), 1944	734 721 9 8 8 8 8 8 8 8 8 7 7 7 7 7			

602

## **ALL-TIME ROOKIE RECORDS**

9.5

6.0

5.5

5.5

5.0

5.0

4.0

3.5

3.0

2.0

2.0

8

8

6

5 5

5

5

4

4

3

50

40

34

28

26

26

22

21

20

20

<u>///</u>0

291

261

250

230

194

187

184

181

172

#### SACKS (since 1982)

#### **MOST SACKS, Season**

- 1. Corey Simon (DT), 2000
- Derrick Burgess (DE), 2001 2.
- 3. Fletcher Cox (DT), 2012 Mike Mamula (DE), 1995
- 5. Derek Barnett (DE), 2017 Trent Cole (DE), 2005
- 7. Jerome Brown (DT), 1987
- 8. Mike Patterson (DT), 2005
- 9. Brandon Graham (DE), 2010
- 10. Destiny Vaeao (DT), 2016
  - Five others

#### INTERCEPTIONS (since 1940)

#### MOST INTERCEPTIONS, Season

1.	Tom Brookshier (DB), 1953		
	Bibbles Bawel (B), 1952		

- 3. Herman Edwards (DB), 1977
- 4. Eric Allen (DB), 1988 Randy Logan (S), 1973 Jerry Norton (DB), 1954 Steve Van Buren (B), 1944 8. Roynell Young (CB), 1980
- Brenard Wilson (S), 1979 10. Nate Allen (S), 2010, others with

#### PUNT RETURNS

#### **MOST PUNT RETURNS. Season**

1. DeSean Jackson, 2008 Evan Cooper, 1984 2. Bibbles Bawel, 1952 3. 4. Bill Bradley, 1969 Damaris Johnson, 2012 5. Tommy McDonald, 1957 7. Allen Rossum, 1998 8. Jerry Norton, 1954 9. Bobby Morse, 1987 Billy Walik, 1970

#### **MOST PUNT RETURN YARDS, Season**

- 1. DeSean Jackson, 2008 2. Damaris Johnson, 2012 3. Bibbles Bawel, 1952 4. Evan Cooper, 1984 5. Steve Van Buren, 1944 Dexter Wynn, 2004 6. 7. Allen Rossum, 1998 8. Ernie Steele, 1942 Bill Bradley, 1969 9.
- 10. Don Stevens, 1952

#### **BEST PUNT RETURN AVERAGE, Season**

- 1. Pat McHugh, 1947, 10 returns 15.69
- 2. Steve Van Buren, 1944, 15
- Damaris Johnson, 2012, 22 3.
- Dexter Wynn, 2004, 18 4.
- 5. Don Stevens, 1952, 16
- 6. Jorrick Calvin, 2010, 12 7. Ken Keller, 1956, 15
- Bosh Pritchard, 1942, 11 9.73 9. DeSean Jackson, 2008, 50 8.80
- 10. Allen Rossum, 1998, 22
- 11. Art Powell, 1959, 15
- 8.27 minimum 10 returns, since 1941

#### **KICKOFF RETURNS**

- **MOST KICKOFF RETURNS, Season** 1. Quintin Demps, 2008 52 2. Herman Hunter, 1985 48 Duce Staley, 1997 47 3. 4. Brandon Boykin, 2012 45 5. Allen Rossum, 1998 44 6. J.R. Reed, 2004 33 7. Jorrick Calvin, 2010 32 Billy Walik, 1970 32 9. Dion Lewis, 2011 31 10. Ted Dean, 1960 26 Al Nelson, 1965 26 MOST KICKOFF RETURN YARDS, Season Quintin Demps, 2008 1 1,314 Duce Staley, 1997 2. 1,139 Allen Rossum, 1998 3. 1,080 4. Herman Hunter, 1985 1,047 5. Brandon Boykin, 2012 1,037 Billy Walik, 1970 805 6. 7. J.R. Reed, 2004 761 8. Jorrick Calvin, 2010 692
- 9. Al Nelson, 1965
- 10. Dion Lewis, 2011

#### **BEST KICKOFF RETURN AVG, Season**

- 1. Josh Huff, 2014, 14 returns 29.64 Tommy McDonald, 1957, 11 27.64 2. 27.08 Israel Lang, 1964, 13 3. Art Powell, 1959, 14 27.07 4. 5. Don Stevens, 1952, 16 27.06 Wilbert Montgomery, 1977, 23 26.91 6. 7. Al Nelson, 1965, 26 26.27 Quintin Demps, 2008, 52 8. 25.27 9. Billy Walik, 1970, 32 25.16 10. Allen Rossum, 1998, 44 24.55
- minimum 10 returns, since 1941

#### **KICKING**

15.33

11.19

10.78

10.75

10.42

9.73

8.50

683

669

	MOST FIELD GOALS MADE, Seaso	OST FIELD GOALS MADE, Season		
	1. Cody Parkey, 2014	32		
	2. Paul McFadden, 1984	30		
	3. Jake Elliott, 2017	26		
	4. Alex Henery, 2011	24		
	5. Tony Franklin, 1979	23		
	MOST FIELD GOAL ATTEMPTS, Se	eason		
	1. Paul McFadden, 1984	37		
	2. Cody Parkey, 2014	36		
	3. Jake Elliott, 2017	31		
	Tony Franklin, 1979	31		
	5. Alex Henery, 2011	27		
	BEST FIELD GOAL PERCENTAGE,	Season		
_	1. Cody Parkey, 2014, 32-36	88.9		
	Alex Henery, 2011, 24-27	88.9		
	3. Jake Elliott, 2017, 26-31	83.7		
	4. Paul McFadden, 1984, 30-37	81.1		
	5. Tony Franklin, 1979, 23-31	74.2		
	MOST KICKING POINTS, Season			
	1. Cody Parkey, 2014	150		
	2. Alex Henery, 2011	118		
	3. Paul McFadden, 1984	116		
	4. Jake Elliott, 2017	110		
	5. Tony Franklin, 1979	105		
	PUNTING			
	MOST PUNTS, Season			
	1. John Teltschik, 1986	108		
	2. Tom Hutton, 1995	85		
	3. Merritt Kersey, 1974	82		
	4. Max Runager, 1979	74		
	Bill Bradley, 1969	74		
	MOST PUNTING YARDS, Season			
	1. John Teltschik, 1986	4,493		
	2. Tom Hutton, 1995	, 3,682		
	3. Sav Rocca, 2007	3,066		
	4. Merritt Kersey, 1974	2,959		
	5. Bill Bradley, 1969	2,942		
	-			
	BEST GROSS PUNTING AVERAGE 1. Tom Hutton, 1995, 85	<b>, Season</b> 43.32		
	2. Chas Henry, 2011, 66	42.88		
	3. Sav Rocca, 2007, 73	42.00		
	4. John Teltschik, 1986, 108	42.00		
	5. Bill Bradley, 1969, 74	41.80 39.76		
	5. Ditt Diautey, 1707, 74	57.70		

## **SUPERLATIVE ROOKIE PERFORMANCES**

100-YARD RUSHING PERFORMANCES, ROOKIES					
	PLAYER (GAME)	DATE	<u>YDS (ATT-LG-TD)</u>		
1.	Bryce Brown vs. Panthers (L)	11/26/2012	178 (19-65t-2)		
2.	Bryce Brown at Cowboys (L)	12/2/2012	169 (24-39-2)		
3.	Correll Buckhalter vs. Cardinals (L)	10/7/2001	134 (21-37-0)		
4.	Steve Van Buren at Bk. Tigers (W)	11/5/1944	129 (12-70t-2)		
5.	Keith Byars vs. StL Cardinals (T) OT	12/7/1986	127 (24-32-0)		
6.	Charlie Garner vs. Redskins (W)	10/9/1994	122 (28-12-0)		
7.	Don Johnson at Giants (L)	11/29/1953	121 (13-63t-1)		
8.	Ryan Moats vs. Giants (L) OT	12/11/2005	114 (11-40t-2)		
9.	Charlie Garner at 49ers (W)	10/2/1994	111 (16-28t-2)		
10.	Toy Ledbetter at Bal. Colts (W)	10/15/1950	107 (23-14-1)		
11.	Mike Hogan vs. Seahawks (W)	12/12/1976	104 (19-18-0)		
	Bosh Pritchard at Bk. Dodgers (W)	11/15/1942	104 (14-26-0)		
13.	Wilbert Montgomery vs. Jets (W)	12/18/1977	103 (22-27-2)		
14.	Mike Hogan vs. Redskins (L) OT	9/27/1976	100 (22-32-0)		
	Don Johnson vs. Bal.Colts (W)	11/15/1953	100 (11-66t-2)		

#### 100-YARD RECEIVING PERFORMANCES, ROOKIES

	PLAYER (GAME)	DATE YD:	<u>S (REC, TD)</u>
1.	Don Looney at Redskins (L)	12/1/1940	180 (14, 0)
2.	Hank Baskett vs. Falcons (W)	12/31/2006	177 (7, 1)
3.	Jeremy Maclin at Cowboys (L)	1/9/2010 - NFC-W0	C 146 (7,1)
4.	Jeremy Maclin vs. Buccaneers (W)	10/11/2009	142 (6,2)
	Keith Jackson at Bears (L)	12/31/1988 - NFC-	D 142 (7,0)
6.	Jordan Matthews vs. Panthers (W)	11/10/2014	138 (7, 2)
7.	Don Looney at Cle. Rams (L)	9/22/1940	129 (8, 2)
8.	Clyde Scott at Redskins (W)	11/13/1949	127 (4,1)
9.	Herman Hunter vs. LA Rams (W)	10/13/1985	120 (6,1)
10.	Fred Meyer at Redskins (L)	11/1/1942	119 (4, 0)
11.	Bobby Walston at Giants (L)	10/21/1951	118 (6, 2)
12.	Don Looney at Packers (L)	9/15/1940	115 (8, 1)
13.	Fred Barnett vs. Vikings (W)	10/15/1990	114 (4, 1)
14.	Charle Young (TE) at Cowboys (L)	11/18/1973	113 (4, 1)
15.	Hank Baskett vs. Cowboys (W)	10/8/2006	112 (3, 1)
	Fred Barnett at Bills (L)	12/2/1990	112 (2, 1)
	Charle Young (TE) at 49ers (L)	12/2/1973	112 (6, 1)
18.	DeSean Jackson at Cowboys (L)	9/15/2008	110 (6, 0)
19.	Fred Barnett vs. Packers (W)	12/16/1990	108 (5, 0)
	Charle Young (TE) vs. Patriots (W)	11/4/1973	108 (8, 2)
	Pete Pihos vs. Packers (W)	12/14/1947	108 (4, 1)
22.	Jordan Matthews at Packers (L)	11/16/2014	107 (5, 1)
23.	DeSean Jackson vs. Rams (W)	9/7/2008	106 (6, 0)
24.	Jordan Matthews at Giants (W)	12/28/2014	105 (8, 1)
25.	Charle Young (TE) at Redskins (L)	12/16/1973	104 (5, 1)
	Corey Clement vs. Patriots (W)	2/4/2018 - SB LII	100 (4,1)

#### LONGEST RUSHING TDs, ROOKIES PLAYER (GAME)

# PLAYER (GAME) YARDS 1. Herman Hunter (11/24/1985 at Cowboys). .74t 2. John Brewer (10/4/1952 vs. Giants) .71t 3. Steve Van Buren (11/5/1944 at Brooklyn Tigers) .70t John Kusko (11/22/1936 vs. Bears) .70t 5. LeSean McCoy (11/1/2009 vs. Giants) .66t Don Johnson (11/15/1953 vs. Baltimore Colts) .66t 8. Don Johnson (11/29/1953 at Giants) .65t 9. Ryan Moats (12/18/2005 at Rams) .59t 10. Ken Keller (10/14/1956 at Steelers) .51t

#### LONGEST KICKOFF RETURNS, ROOKIES

	PLAYER	DATE	<b>YARDS</b>
1.	Josh Huff vs. Titans (W)	11/23/2014	107t
2.	Quintin Demps at Ravens (L)	11/23/2008	100t
3.	Wilbert Montgomery vs. Giants (W)	12/11/1977	99t
4.	Steve Van Buren vs. Giants (T)	11/12/1944	97t
	Bosh Pritchard at Redskins (L)	11/1/1942	97t
6.	Art Powell vs. Giants (W)	10/4/1959	95
7.	Andre Waters vs. Redskins (W)	11/18/1984	89t
8.	Wendell Smallwood at Redskins (L)	10/16/2016	86t
9.	Billy Walik at Packers (L)	10/25/1970	82
10.	Jim Castiglia vs. Redskins (L)	10/19/1941	72

#### LONGEST PUNT RETURNS, ROOKIES

	PLAYER	DATE	YARDS
1.	Damaris Johnson at Cowboys (L)	12/2/2012	98t
2.	Clyde Scott at Steelers (W)	10/30/1949	70t
3.	Pat McHugh at Boston Yanks (L)	11/23/1947	69t
4.	DeSean Jackson vs. Redskins (L)	10/5/2008	68t
5.	Bob Shann vs. Lions (L)	12/19/1965	63t
6.	Ernie Steele at NY Giants (L)	10/11/1942	62
7.	DeSean Jackson vs. Rams (W)	9/7/2008	60
8.	Art Powell vs. Steelers (W)	10/11/1959	58t
9.	Don Stevens vs. Redskins (W)	11/9/1952	56t
10.	Steve Van Buren vs. Boston Yanks (V	V)10/22/1944	55t

#### **TOP PASSING PERFORMANCES, ROOKIES**

PLAYER (GAME) YARDS
. Nick Foles (12/9/2012 at Buccaneers)
2. Carson Wentz (11/6/2016 at Giants)
8. Nick Foles (12/23/2012 vs. Redskins)
. Carson Wentz (12/11/2016 vs. Redskins)
5. Carson Wentz (12/4/2016 at Bengals)
5. Carson Wentz (9/25/2016 vs. Steelers)
7. Davey O'Brien (11/12/1939 vs. Packers)
8. Carson Wentz (9/11/2016 vs. Browns) - first start 278
PLAYER (GAME)         COMPLETIONS           I. Carson Wentz (12/4/2016 at Bengals)
Carson Wentz (10/30/2016 at Cowboys)

#### LONGEST RECEIVING TDs, ROOKIES

#### PLAYER (GAME)

1. Fred Barnett (12/2/1990 at Bills)	.95t
2. Hank Baskett (12/31/2006 vs. Falcons)	.89t
3. Hank Baskett (10/8/2006 vs. Cowboys)	.87t
4. Kenny Jackson (10/21/1984 vs. NY Giants)	.83t
5. Charle Young (11/18/1973 at Cowboys)	.80t
6. Mel Bleeker (10/22/1944 vs. Boston Yanks)	.75t
7. Glen Young (11/6/1983 vs. Cowboys)	.71t
8. Clyde Scott (11/13/1949 at Redskins)	.70t

YARDS

ALL-TIME 300-YARD PASSING GAMES

Data	Playor/Oppopert/Pocult	Att-Cmn-Vd-TD-INT	9/10/06	Donovan McNabb at Texans (W)	35-24-314-3-1
<u>Date</u> 10/7/18	<u>Player/Opponent/Result</u> Carson Wentz vs. Vikings (L)	<u>Att-Cmp-Yd-TD-INT</u> 35-24-311-2-0	11/6/05	Donovan McNabb at Texans (W) Donovan McNabb at Redskins (L)	35-22-304-1-1
9/30/18	Carson Wentz at Titans (L)	50-33-348-2-0	10/2/05	Donovan McNabb at Redskins (L) Donovan McNabb at Chiefs (W)	48-33-369-3-1
9/16/18	Nick Foles at Buccaneers (L)	48-35-334-1-0	9/25/05	Donovan McNabb vs. Raiders (W)	52-30-365-2-1
2/4/18	Nick Foles vs. Patriots (W)	43-28-373-3-1	9/18/05	Donovan McNabb vs. Kalders (W) Donovan McNabb vs. 49ers (W)	29-23-342-5-0
1/21/18	Nick Foles vs. Vikings (W)	33-26-352-3-0	2/6/05	Donovan McNabb vs. 47ers (W) Donovan McNabb vs. Patriots (L)	51-30-357-3-3
12/3/17	Carson Wentz at Seahawks (L)	45-29-348-1-1	12/5/04	Donovan McNabb vs. Packers (W)	43-32-464-5-0
10/8/17	Carson Wentz vs. Cardinals (W)	30-21-304-4-1	11/15/04	Donovan McNabb vs. 1 ackers (W) Donovan McNabb at Cowboys (W)	27-15-345-4-0
9/17/17	Carson Wentz at Chiefs (L)	46-25-333-2-1	10/24/04	Donovan McNabb at Cowboys (W) Donovan McNabb at Browns (W) OT	43-28-376-4-1
9/10/17	Carson Wentz at Redskins (W)	39-26-307-2-1	9/26/04	Donovan McNabb at Lions (W)	42-29-356-2-0
	Carson Wentz* vs. Redskins (L)	46-32-314-1-1	9/12/04	Donovan McNabb vs. Giants (W)	36-26-330-4-0
12/4/16	Carson Wentz* at Bengals (L)	60-36-308-1-3	11/16/03	Donovan McNabb vs. Giants (W)	30-24-314-2-0
11/6/16	Carson Wentz* at Giants (L)	47-27-364-0-2	11/2/03	Donovan McNabb at Falcons (W)	33-21-312-1-0
9/25/16	Carson Wentz* vs. Steelers (W)	31-23-301-2-0	9/9/01	Donovan McNabb vs. Rams (L)	48-32-312-2-1
1/3/16	Sam Bradford at Giants (W)	38-30-320-2-1	12/10/00	Donovan McNabb at Browns (W)	36-23-390-4-0
12/26/15	Sam Bradford vs. Redskins (L)	56-37-380-1-0	10/1/00	Donovan McNabb vs. Falcons (W)	44-30-311-2-1
12/20/15	Sam Bradford vs. Cardinals (L)	41-28-361-2-2	11/30/97	Bobby Hoying vs. Bengals (W)	42-26-313-4-1
10/11/15	Sam Bradford vs. Saints (W)	45-32-333-2-2	11/24/96	Ty Detmer at Cardinals (L)	38-21-322-0-1
9/14/15	Sam Bradford at Falcons (L)	52-36-336-1-2	11/10/96	Ty Detmer vs. Bills (L)	44-26-315-2-1
12/20/14	Mark Sanchez at Redskins (L)	50-37-374-2-1	10/27/96	Ty Detmer vs. Panthers (W)	38-23-342-1-1
11/23/14	Mark Sanchez vs. Titans (W)	43-30-307-1-2	12/24/94	Bubby Brister at Bengals (L)	37-26-325-1-0
11/16/14	Mark Sanchez at Packers (L)	44-26-346-2-2	12/4/94	R. Cunningham vs. Cowboys (L)	46-29-327-2-1
11/10/14	Mark Sanchez vs. Panthers (W)	37-20-332-2-0	10/24/94	R. Cunningham vs. Oilers (W)	24-13-310-2-1
	Nick Foles at Cardinals (L)	62-36-411-2-2	9/12/94	R. Cunningham vs. Bears (W)	36-24-311-3-0
9/21/14	Nick Foles vs. Redskins (W)	41-27-325-3-0	9/4/94	R. Cunningham at Giants (L)	39-20-344-2-0
9/15/14	Nick Foles at Colts (W)	37-21-331-1-1	1/3/94	Bubby Brister at 49ers (W) OT	43-26-350-3-1
9/7/14	Nick Foles vs. Jaguars (W)	45-27-322-2-1	9/19/93	R. Cunningham vs. Redskins (W)	39-25-360-3-2
	Nick Foles at Vikings (L)	48-30-428-3-1	12/13/92	R. Cunningham at Seahawks (W) OT	44-27-365-0-1
11/3/13	Nick Foles at Raiders (W)	28-22-406-7-0	11/10/91	Jim McMahon at Browns (W)	43-26-341-3-1
9/15/13	Michael Vick vs. Chargers (L)	36-23-428-2-0	12/18/89	R. Cunningham at Saints (L)	39-19-306-2-2
12/23/12	Nick Foles* vs. Redskins (L)	48-32-345-1-1	10/2/89	R. Cunningham at Bears (L)	62-32-401-1-4
12/9/12	Nick Foles* at Buccaneers (W)	51-32-381-2-0	9/17/89	R. Cunningham at Redskins (W)	46-34-447-5-1
10/14/12	Michael Vick vs. Lions (L)	46-28-311-2-2	12/31/88	<u>R. Cunningham at Bears (L)</u>	54-27-407-0-3
9/16/12	Michael Vick vs. Ravens (W)	32-23-371-1-2	11/6/88	R. Cunningham vs. Rams (W)	39-22-323-3-0
9/9/12	Michael Vick at Browns (W)	56-29-317-2-4	10/10/88	R. Cunningham vs. Giants (W)	41-31-369-3-0
1/1/12	Michael Vick vs. Redskins (W)	39-24-335-3-1	11/29/87	R. Cunningham at Patriots (W) OT	31-18-314-2-1
11/27/11	Vince Young vs. Patriots (L)	48-26-400-1-1	10/11/87	Scott Tinsley at Cowboys (L)	34-24-338-3-0
10/9/11	Michael Vick at Bills (L)	40-26-315-2-4	12/15/85	Ron Jaworski at Chargers (L)	48-29-334-1-3
10/2/11	Michael Vick vs. 49ers (L)	46-30-416-2-1	12/1/85	Ron Jaworski vs. Vikings (L)	42-23-320-2-1
12/2/10	Michael Vick vs. Texans (W)	33-22-302-2-1	11/3/85	Ron Jaworski at 49ers (L)	48-24-394-1-3
11/28/10	Michael Vick at Bears (L)	44-29-333-2-1	10/20/85	Ron Jaworski vs. Cowboys (W)	35-22-380-1-0
11/15/10	Michael Vick at Redskins (W)	28-20-333-4-0	12/16/84	Joe Pisarcik at Falcons (L)	46-24-334-1-0
10/17/10	Kevin Kolb vs. Falcons (W)	29-23-326-3-1	10/28/84	Ron Jaworski vs. Cardinals (L)	38-22-340-2-3
12/27/09	Donovan McNabb vs. Broncos (W)		11/27/83	Ron Jaworski at Redskins (L)	36-19-333-3-1
12/20/09	Donovan McNabb vs. 49ers (W)	36-21-306-1-2	9/11/83	Ron Jaworski vs. Redskins (L)	37-24-326-1-2
11/15/09	Donovan McNabb at Chargers (L)	55-35-450-2-1	9/19/82	Ron Jaworski at Browns (W)	41-25-334-2-1
9/27/09	Kevin Kolb vs. Chiefs (W)	34-24-327-2-0	9/12/82	Ron Jaworski vs. Redskins (L) OT	38-27-371-2-0
9/20/09	Kevin Kolb vs. Saints (L)	51-31-391-2-3	10/18/81	Ron Jaworski at Vikings (L)	44-29-330-2-2
1/18/09	Donovan McNabb at Cardinals (L)		12/21/80	Ron Jaworski at Cowboys (L)	30-18-331-1-0
1/4/09	Donovan McNabb at Vikings (W)	34-23-300-1-1	11/9/80	Ron Jaworski at Saints (W)	32-21-323-3-0
11/16/08	Donovan NcNabb at Bengals (T) 0		12/16/73	Roman Gabriel at Redskins (L)	39-22-302-1-1
11/2/08	Donovan McNabb at Seahawks (W		12/2/73	Roman Gabriel at 49ers (L)	55-28-322-2-1
9/7/08	Donovan McNabb vs. Rams (W)	33-21-361-3-0	10/14/73	Roman Gabriel at Cardinals (W)	45-29-379-3-0
12/30/07	Donovan McNabb vs. Bills (W)	41-29-345-1-1	9/19/71	Pete Liske at Bengals (L)	40-20-301-2-3
11/25/07	A.J. Feeley at Patriots (L)	42-27-345-3-3	9/28/69	Norm Snead vs. Steelers (W)	30-22-335-5-1
10/28/07	Donovan McNabb at Vikings (W)	36-23-333-1-0	11/19/67	Norm Snead vs. Saints (W)	27-19-309-4-2
9/23/07	Donovan McNabb vs. Lions (W)	26-21-381-4-0	10/22/67	Norm Snead at Cardinals (L)	32-16-321-2-2
12/31/06	A.J. Feeley vs. Falcons (W)	33-22-321-3-0	9/17/67	Norm Snead vs. Redskins (W)	27-18-301-2-0
12/4/06	Jeff Garcia vs. Panthers (W)	39-21-312-3-0	12/5/65	Norm Snead vs. Cowboys (L)	43-20-320-0-1
10/22/06	Donovan McNabb at Buccaneers (		11/14/65	Norm Snead vs. Redskins (W)	28-21-311-0-1
10/8/06	Donovan McNabb vs. Cowboys (W		11/7/65	Norm Snead at Browns (L)	36-18-362-3-2
9/17/06	Donovan McNabb vs. Giants (L) 0 <sup>-</sup>	45-27-350-2-0	10/17/65	King Hill at Giants (L)	41-23-321-3-4
			I	* - denotes rookie	

\* - denotes rookie <u>Underline</u> - denotes playoff game

## **ALL-TIME 300-YARD PASSING GAMES**

<u>Date</u>	<u>Player/Opponent/Result</u>	Att-Cmp-Yd-TD-INT
12/13/64	Norm Snead at Cardinals (L)	31-15-301-3-2
10/13/63	Sonny Jurgensen at Redskins (W)	29-17-315-4-2
9/15/63	Sonny Jurgensen vs. Steelers (T)	26-16-322-3-2
12/16/62	Sonny Jurgensen at Cardinals (L)	34-15-419-5-3
11/25/62	Sonny Jurgensen vs. Cowboys (W	) 21-13-342-1-2
12/17/61	Sonny Jurgensen at Lions (W)	42-27-403-3-2
12/10/61	Sonny Jurgensen vs. Giants (L)	31-16-367-3-2
11/26/61	Sonny Jurgensen vs. Cowboys (W	) 23-16-351-5-2
10/29/61	Sonny Jurgensen at Redskins (W)	41-27-436-3-2
10/1/61	Sonny Jurgensen vs. Cardinals (L	) 36-24-399-3-2
9/23/62	Sonny Jurgensen vs. Giants (L)57	-33-396-1-3 11/16/58
Norm Van	Brocklin vs. Cardinals(W)	29-19-318-2-1
10/1/55	Bobby Thomason vs. Redskins (L)	37-25-349-4-0
11/28/54	Adrian Burk vs. Redskins (W)	28-17-345-5-1
12/13/53	Bobby Thomason vs. Browns (W)	35-23-331-3-0
11/15/53	Bobby Thomason vs. Colts (W)	37-18-329-3-5
11/8/53	Bobby Thomason vs. Giants (W)	44-22-437-4-1
12/1/40	Davey O'Brien at Redskins (L)	60-33-316-1-

\* - denotes rookie

<u>Underline</u> - denotes playoff game

#### MOST 300-YARD PASSING GAMES, Career

1.	Donovan McNabb 30
2.	Randall Cunningham 13
3.	Ron Jaworski
4.	Nick Foles 11
5t.	Carson Wentz 10
	Michael Vick
	Sonny Jurgensen 10
	*includes playoff games

#### MOST 300-YARD PASSING GAMES, Season

1t.	Sam Bradford (2015)
	Donovan McNabb (2004)
	Sonny Jurgensen (1961) 5
4t.	Carson Wentz (2017) 4
	Carson Wentz (2016) - rookie
	Mark Sanchez (2014) 4
	Nick Foles (2014)
	Donovan McNabb (2006 and 2005)
	Randall Cunningham (1994)
	Ron Jaworski (1985)
	*regular season only

#### **CONSECUTIVE 300-YARD PASSING GAMES**

t.	Sam Bradford (2015)	3
	Mark Sanchez (2014)	3
	Nick Foles (2014)	3
	Michael Vick (2011-12)	
	Donovan McNabb (2005)	3

#### MOST 400-YARD PASSING GAMES, Career

lt.	Nick Foles 3	
	Michael Vick	
	Randall Cunningham	
	Sonny Jurgensen	
5.	Donovan McNabb 2	
	*includes playoff games	

#### MOST 400-YARD PASSING GAMES. Season

lt.	Nick Foles (2013)	
	Randall Cunningham (1989) 2	
	Sonny Jurgensen (1961)	
	*regular season only	

#### 100-100-300 PERFORMANCES IN SAME GAME

<u>Date</u>	<u>100-yd. Rusher (yards)</u>	<u>100-yd. Receiver (yards)</u>
9/23/07 vs. Det.	Brian Westbrook (110)	Kevin Curtis (221), Brian Westbrook (111)
10/22/06 at TB	Brian Westbrook (101)	Brian Westbrook (113)
10/1/00 vs. Atl.	Brian Mitchell (105)	Torrance Small (122)
12/13/92 at Sea.	Herschel Walker (111)	Fred Barnett (161)
11/29/87 at NE	Anthony Toney (123)	Mike Quick (121)
11/7/65 at Cle.	Timmy Brown (186)	Pete Retzlaff (151)
11/25/62 vs. Dal.	Timmy Brown (107)	Pete Retzlaff (113), Tommy McDonald (108)
11/15/53 vs. Bal.	Don Johnson (100)	Pete Pihos (118), Bobby Walston (110)

#### 300-yd. Passer (yards)

Donovan McNabb (381) Donovan McNabb (302) Donovan McNabb (311) Randall Cunningham (365) Randall Cunningham (314) Norm Snead (362) Sonny Jurgensen (342) Bobby Thomason (329)

## ALL-TIME 100-YARD RUSHING GAMES

Date	<u>Player/Opponent/Result</u>	Att-Yds-LG-TD	10/28/02	Donovan McNabb vs. Giants (W)	8-107-40t-1
10/1/17	LeGarrette Blount at LA Chargers (W)	16-136-68-0	10/20/02	Duce Staley vs. Buccaneers (W)	24-152-57-0
12/18/16	Ryan Mathews at Ravens (L)	20-128-19-1	10/6/02	Donovan McNabb at Jaguars (L)	12-100-26-1
11/13/16	Ryan Mathews vs. Falcons (W)	19-109-21-2	11/18/01	Duce Staley at Cowboys (W)	26-102-18-0
10/19/15	DeMarco Murray vs. Giants (W)	21-112-21-1	11/11/01	Duce Staley vs. Vikings (W)	17-146-44t-1
9/27/15	Ryan Mathews at Jets (W)	24-108-27-0	10/7/01	Correll Buckhalter* vs. Cardinals (L)	21-134-37-0
11/27/14	LeSean McCoy at Cowboys (W)	25-159-38t-1	11/26/00	Donovan McNabb at Redskins (W)	11-125-54-1
11/23/14	LeSean McCoy vs. Titans (W)	21-130-53-1	10/1/00	Brian Mitchell vs. Falcons (W)	2-105-85t-1
11/2/14	LeSean McCoy at Texans (W)	24-117-26-0	9/3/00	Duce Staley at Cowboys (W)	26-201-60-1
10/12/14	LeSean McCoy vs. Giants (W)	22-149-28-0	11/14/99	Duce Staley vs. Redskins (W)	28-122-20t-1
12/29/13	LeSean McCoy at Cowboys (W)	27-131-20-0	11/7/99	Duce Staley at Panthers (L)	17-140-29-1
12/22/13	LeSean McCoy vs. Bears (W)	18-133-19-2	10/17/99	Duce Staley at Bears (W)	23-101-26-0
12/22/13	Bryce Brown vs. Bears (W)	9-115-65t-1	10/10/99	Duce Staley vs. Cowboys (W)	22-110-19-0
12/8/13	LeSean McCoy vs. Lions (W)	29-217-57t-2	9/12/99	Duce Staley vs. Cardinals (L)	21-111-24t-1
11/10/13 10/13/13	LeSean McCoy at Packers (W) LeSean McCoy at Buccaneers (W)	25-155-30-0 25-116-19-0	12/13/98 11/8/98	Duce Staley vs. Cardinals (L) OT Charlie Garner vs. Lions (W)	30-141-30t-1 16-129-40-1
9/19/13	LeSean McCoy vs. Chiefs (L)	20-158-41t-1	12/21/97	Charlie Garner at Redskins (L)	18-115-26-2
9/9/13	LeSean McCoy at Redskins (W)	31-184-34t-1	10/5/97	Ricky Watters vs. Redskins (W)	31-104-13-2
12/2/12	Bryce Brown* at Cowboys (L)	24-169-39-2	9/15/97	Ricky Watters at Cowboys (L)	20-106-20-0
11/26/12	Bryce Brown* vs. Panthers (L) - first start		12/1/96	Ricky Watters vs. Giants (W)	29-104-11-0
11/5/12	LeSean McCoy at Saints (L)	19-119-34-0	11/3/96	Ricky Watters at Cowboys (W)	24-116-17-1
9/30/12	LeSean McCoy vs. Giants (W)	23-123-34-0	10/20/96	Ricky Watters vs. Dolphins (W)	25-173-49t-1
9/9/12	LeSean McCoy at Browns (W)	20-110-22-0	10/13/96	Ricky Watters at Giants (W)	27-110-11-0
12/18/11	LeSean McCoy vs. Jets (W)	18-102-33t-3	9/22/96	Ricky Watters at Falcons (W)	26-121-56t-2
11/20/11	LeSean McCoy at Giants (W)	23-113-60-0	9/15/96	Ricky Watters vs. Lions (W)	27-153-52-1
10/30/11	LeSean McCoy vs. Cowboys (W)	30-185-34-2	12/10/95	Ricky Watters vs. Cowboys (W)	33-112-15-1
10/16/11	LeSean McCoy at Redskins (W)	28-126-21-1	11/26/95	Ricky Watters at Redskins (W)	25-124-25-2
9/25/11	LeSean McCoy vs. Giants (L)	24-128-21-1	10/15/95	Ricky Watters at Giants (W)	30-122-14-1
9/11/11	LeSean McCoy at Rams (W)	15-122-49t-1	10/8/95	Ricky Watters vs. Redskins (W) OT	25-139-24-0
12/19/10	Michael Vick (QB) at Giants (W)	10-130-35-1	10/8/95	Charlie Garner vs. Redskins (W) OT	9-120-55t-3
12/12/10 11/21/10	LeSean McCoy at Cowboys (W) LeSean McCoy vs. Giants (W)	16-149-56-0 14-111-50t-1	10/9/94 10/2/94	Charlie Garner* vs. Redskins (W) Charlie Garner* at 49ers (W)	28-122-12-0 16-111-28t-2
11/15/10	Jerome Harrison at Redskins (W)	11-109-50t-1	1/3/93	Heath Sherman at Saints (W)	21-105-16-1
9/19/10	LeSean McCoy at Lions (W)	16-120-46t-3	12/27/92	Herschel Walker vs. Giants (W)	16-104-38-0
9/12/10	Michael Vick (QB) vs. Packers (L)	11-103-31-0	12/13/92	Herschel Walker at Seahawks (W) OT	23-111-18-1
12/7/08	Brian Westbrook at Giants (W)	33-131-30t-1	12/6/92	Randall Cunningham vs. Vikings (W)	12-121-30-2
11/27/08	Brian Westbrook vs. Cardinals (W)	22-110-17-2	11/22/92	Heath Sherman at Giants (W)	17-109-30t-1
10/26/08	Brian Westbrook vs. Falcons (W)	22-167-39t-2	10/25/92	Herschel Walker vs. Cardinals (W)	20-112-36-0
12/23/07	Brian Westbrook at Saints (W)	17-100-21-0	9/13/92	Herschel Walker at Cardinals (W)	28-115-20-0
12/9/07	Brian Westbrook vs. Giants (L)	20-116-21-0	9/6/92	Herschel Walker vs. Saints (W)	26-112-32-0
11/18/07	Brian Westbrook vs. Dolphins (W)	32-148-36-0	11/12/90	Heath Sherman vs. Redskins (W)	35-124-22-0
11/11/07	Brian Westbrook at Redskins (W)	20-100-13-1	11/4/90	Randall Cunningham vs. Patriots (W)	8-124-52t-1
10/14/07	Brian Westbrook at Jets (W)	20-120-22-0	11/4/90	Heath Sherman vs. Patriots (W)	24-113-17-0
9/30/07	Correll Buckhalter at Giants (L)	17-103-17-0	9/23/90	Anthony Toney at Rams (W)	24-103-20-0
9/23/07	Brian Westbrook vs. Lions (W)	14-110-25t-2	12/27/87	Keith Byars vs. Bills (W)	23-102-22-0
1/13/07 1/7/07	<u>Brian Westbrook at Saints (L)</u> Brian Westbrook vs. Giants (W)	13-116-62t-2 20-141-49-1	11/29/87 12/7/86	Anthony Toney at Patriots (W) OT Keith Byars* vs. Cardinals (T) OT	24-123-36-1 24-127-32-0
12/25/06	Brian Westbrook at Cowboys (W)	26-122-16-0	12/7/88	Randall Cunningham vs. Lions (L)	14-110-20-0
11/26/06	Brian Westbrook at Collis (L)	20-124-21-1	12/22/85	Earnest Jackson at Vikings (W)	25-106-59-2
11/19/06	Brian Westbrook vs. Titans (L)	22-102-27-0	11/17/85	Earnest Jackson at Cardinals (W)	34-162-51t-1
11/12/06	Brian Westbrook vs. Redskins (W)	22-113-21-0	10/13/85	Earnest Jackson vs. Cardinals (W)	27-103-13-0
10/22/06	Brian Westbrook at Buccaneers (L)	13-101-23-0	12/9/84	Wilbert Montgomery vs. Patriots (W)	19-100-14-1
9/24/06	Brian Westbrook at 49ers (W)	8-117-71t-2	12/19/82	Wilbert Montgomery vs. Oilers (W)	17-147-90t-3
12/11/05	Ryan Moats* vs. Giants (L) OT	11-114-40t-2	12/20/81	Wilbert Montgomery vs. Cardinals (W)	13-108-41-1
11/27/05	Brian Westbrook vs. Packers (W)	20-120-27t-1	12/6/81	Wilbert Montgomery at Redskins (L)	27-116-13-0
10/3/04	Brian Westbrook at Bears (W)	22-119-29-0	11/22/81	Wilbert Montgomery vs. Giants (L)	25-102-24-0
9/12/04	Brian Westbrook vs. Giants (W)	17-119-50-0	11/15/81	Wilbert Montgomery vs. Colts (W)	22-115-13-2
1/11/04	Donovan McNabb vs. Packers (W)	11-107-41-0	11/8/81	Wilbert Montgomery at Cardinals (W)	20-118-23-0
12/7/03	Correll Buckhalter vs. Cowboys (W)	13-115-64t-1	10/25/81	Wilbert Montgomery vs. Buccaneers (W)	22-119-12-1
10/26/03	Correll Buckhalter vs. Jets (W)	15-100-21-2	9/17/81	Wilbert Montgomery at Bills (W)	27-125-15-0
12/8/02	Duce Staley at Seahawks (W)	21-100-21t-1	9/13/81	Wilbert Montgomery vs. Patriots (W)	18-137-41-0
11/17/02	Duce Staley vs. Cardinals (W)	31-135-13-0	1/11/81	<u>Wilbert Montgomery vs. Cowboys (W)</u> Wilbert Montgomery at Vikings (W)	26-194-55-1 20-169-72t-2
10/28/02	Duce Staley vs. Giants (W)	24-126-23-0	9/14/80	Wilbert Montgomery at Vikings (W)	20-169-72t-2
				* - denotes rookie <u>; Underline</u> - denotes	s playon game

## ALL-TIME 100-YARD RUSHING GAMES

Date	Player/Opponent/Result	Att-Yds-LG-TD	1/14/48 Steve Van Buren vs. Boston Yanks (W)	16-137-28-0
12/2/79	Wilbert Montgomery vs. Lions (W)	22-108-20-1	1/7/48 Steve Van Buren at Giants (W)	25-143-20-2
11/25/79	Leroy Harris at Packers (W)	9-137-80-0	0/31/48 Steve Van Buren at Steelers (W)	22-109-21-1
11/18/79	Wilbert Montgomery vs. Cardinals (W)	26-118-52-0	1/2/47 Steve Van Buren at Redskins (W)	17-138-37-2
11/12/79	Wilbert Montgomery at Cowboys (W)	25-127-37t-1	0/19/47 Steve Van Buren at Steelers (L)	21-133-45-0
11/4/79	Wilbert Montgomery vs. Browns (L)	30-197-62t-1	0/5/47 Steve Van Buren vs. Giants (W)	16-105-28-0
10/14/79	Wilbert Montgomery at Cardinals (W)	25-117-13-1	1/24/46 Steve Van Buren vs. Redskins (L)	25-130-58-0
10/7/79	Wilbert Montgomery vs. Redskins (W)	22-127-24-3	2/9/45 Steve Van Buren vs. Boston Yanks (W)	22-100-29-3
9/23/79	Wilbert Montgomery at Giants (W)	29-126-12-0	2/2/45 Steve Van Buren at Giants (L)	19-100-32-2
12/17/78	Wilbert Montgomery vs. Giants (W)	25-130-47-2	1/18/45 Steve Van Buren vs. Steelers (W)	19-107-24-2
12/17/78	Mike Hogan vs. Giants (W)	22-100-18-0	1/11/45 Steve Van Buren vs. Giants (W)	19-129-28-2
12/3/78	Wilbert Montgomery at Vikings (L)	24-115-36-1	1/5/44 Steve Van Buren* at Tigers (W)	12-129-70-2
10/15/78	Wilbert Montgomery vs. Redskins (W)	25-125-24-1	1/28/43 Jack Hinkle at Redskins (W)	26-117-14-1
10/1/78	Wilbert Montgomery at Colts (W)	25-144-14-1	1/21/43 Jack Hinkle vs. Lions (W)	13-132-56-1
9/24/78	Wilbert Montgomery vs. Dolphins (W)	25-111-12-0	1/15/42 Bosh Pritchard* at Dodgers (W)	14-104-26-0
9/17/78	Wilbert Montgomery at Saints (W)	18-104-19-0	<ul><li>1/13/36 Swede Hanson vs. Giants (W)</li><li>1/11/34 Swede Hanson vs. Dodgers (L)</li></ul>	15-107-NA-0
12/18/77	Wilbert Montgomery* vs. Jets (W)	22-103-27-2 17-117-70-2		17-118-NA-0
10/9/77	Herb Lusk at Giants (W)		1/6/34 Swede Hanson vs. Reds (W)	18-190-NA-2
12/12/76	Tom Sullivan vs. Seahawks (W) Mike Hogan* vs. Seahawks (W)	23-121-26-2	7/16/34 Swede Hanson at Packers (L)	13-116-NA-1
12/12/76		19-104-18-0	, denetes malie Underline, denetes playoff roma	
9/27/76	Mike Hogan* vs. Redskins (L) OT Tom Sullivan vs. Giants (W)	22-100-32-0	- denotes rookie <u>; Underline</u> - denotes playoff game	2
11/25/73		32-156-27-1 26-155-30-0		
10/7/73	Tom Sullivan at Bills (L)			
10/7/73 9/23/73	Norm Bulaich at Bills (L) Tom Sullivan at Giants (T)	13-104-20-0		
12/21/69	Cyril Pinder at 49ers (L)	18-100-14-1 25-128-29-1		
12/21/89	Tom Woodeshick vs. Redskins (L)	20-102-21-0		
12/7/09	Tom Woodeshick vs. Rams (L)	25-130-21-1		
12/8/68	Tom Woodeshick vs. Saints (E)	18-122-30-1		
9/22/68	Tom Woodeshick vs. Giants (W)	15-129-54-1		
10/29/67	Tom Woodeshick vs. Cowboys (W)	20-101-26-1		
10/2//07	Tom Woodeshick at Falcons (W)	20-129-41-1	MOCT 400 VADD DUCUUNC CAMES	<b>C</b> = m = = m
12/18/66	Tom Woodeshick at Redskins (W)	27-105-21-2	MOST 100-YARD RUSHING GAMES,	Lareer
12/4/66	Jack Concannon vs. Steelers (W)	15-129-29-1	1. Wilbert Montgomery	
10/23/66	Timmy Brown at Giants (W)	21-100-24-0	2. LeSean McCoy	
9/18/66	Izzy Lang vs. Falcons (W)	16-114-39-1	3. Brian Westbrook	
11/28/65	Timmy Brown at Cardinals (W)	18-180-43-1	4. Steve Van Buren	
11/7/65	Timmy Brown at Browns (L)	16-186-54-1	5. Duce Staley	13
11/22/64	Earl Gros vs. Cardinals (L)	21-103-22-0	*includes playoff games	
11/15/64	Earl Gros at Cowboys (W)	16-118-47-0		
10/18/64	Ollie Matson at Giants (W)	19-100-54-2	MOST 200-YARD RUSHING GAMES,	
10/11/64	Timmy Brown at Redskins (L)	14-101-36-2	1t. LeSean McCoy, Duce Staley and Steve Van Bu	iren1
10/4/64	Timmy Brown vs. Steelers (W)	16-116-33-0		
10/4/64	Earl Gros vs. Steelers (W)	19-129-47-0	MOST 100-YARD RUSHING GAMES,	Season
11/25/62	Timmy Brown vs. Cowboys (W)	17-107-22-2	1. Wilbert Montgomery (1981)	
10/23/60	Clarence Peaks at Browns (W)	13-102-57-0	2. LeSean McCoy (2013)	7
11/1/59	Bill Barnes vs. Redskins (W)	13-163-61-1	Wilbert Montgomery (1979)	7
10/25/59	Bill Barnes at Cardinals (W)	23-111-22-2	4. LeSean McCoy (2011)	6
11/29/53	Don Johnson* at Giants (L)	13-121-63-1	Brian Westbrook (2007)	6
11/15/53	Don Johnson* vs. Colts (W)	11-100-66-2	Brian Westbrook (2006)	6
12/2/51	Frank Ziegler at Redskins (W)	20-136-28-0	Ricky Watters (1996)	
11/19/50	Frank Ziegler vs. Cardinals (L)	18-113-52-0	Wilbert Montgomery (1978)	6
11/12/50	Steve Van Buren at Redskins (W)	23-108-23-1	*regular season only	
10/15/50	Toy Ledbetter* at Colts (W)	23-107-14-1		
10/7/50	Frank Ziegler vs. Rams (W)	17-106-38-1		
12/18/49	Steve Van Buren at Rams (W)	31-196-49-0		
11/27/49	Steve Van Buren vs. Steelers (W)	27-205-41-0		
11/20/49	Steve Van Buren vs. NY Bulldogs (W)	35-174-38-2		
10/30/49	Steve Van Buren at Steelers (W)	17-103-31-2		
10/23/49	Bosh Pritchard vs. Redskins (W)	11-128-77-1		
10/3/49	Steve Van Buren at Lions (W)	33-135-12-2		
11/21/48	Steve Van Buren vs. Redskins (W)	29-171-21-1		

## ALL-TIME 100 YARD RECEIVING GAMES

Date	Player/Opponent/Result	Yds (Rec, TD)	<b>1</b> 1/22/09	DeSean Jackson at Bears (W)	107 (8, 1)
10/7/18	Zach Ertz vs. Vikings (L)	110 (10, 1)	11/15/09	Jason Avant at Chargers (L)	156 (8, 0)
9/30/18	Zach Ertz at Titans (L)	112 (10, 0)	10/11/09	Jeremy Maclin* vs. Buccaneers (W)	142 (6, 2)
9/30/18	Alshon Jeffery at Titans (L)	105 (8, 1)	9/27/09	DeSean Jackson vs. Chiefs (W)	149 (6, 1)
2/4/18	<u>Corey Clement* vs. Patriots</u>	100 (4, 1)	9/27/09	Brent Celek (TE) vs. Chiefs (W)	104 (8, 1)
12/10/17	Torrey Smith at LA Rams (W)	100 (6, 0)	9/20/09	Brent Celek (TE) vs. Saints (L)	104 (8, 0)
12/3/17	Nelson Agholor at Seahawks (L)	141 (7, 1)	9/20/09	DeSean Jackson vs. Saints (L)	101 (4, 1)
	Zach Ertz (TE) vs. Bears (W)	103 (10, 1)	1/18/09	<u>Kevin Curtis at Cardinals (L)</u>	122 (4, 0)
1/1/17	Zach Ertz (TE) vs. Cowboys (W)	139 (13, 2)	12/15/08	Jason Avant vs. Browns (W)	101 (5, 0)
12/11/16	Zach Ertz (TE) vs. Redskins (L)	112 (10, 0)	11/2/08	Brent Celek (TE) at Seahawks (W)	131 (6, 0)
9/25/16	Darren Sproles (RB) vs. Steelers (W)	128 (6, 1)	9/15/08	DeSean Jackson* at Cowboys (L)	110 (6, 0)
9/11/16	Jordan Matthews vs. Browns (W)	114 (7, 1)	9/7/08	Hank Baskett vs. Rams (W)	102 (2, 1)
1/3/16	Zach Ertz (TE) at Giants (W)	152 (9, 0)	9/7/08	DeSean Jackson* vs. Rams (W) - first start	106 (6, 0)
	Zach Ertz (TE) vs. Redskins (L)	122 (13, 0)	9/7/08	Greg Lewis vs. Rams (W)	104 (5, 0)
	Jordan Matthews vs. Redskins (L)	104 (6, 1)	12/2/07	Kevin Curtis vs. Seahawks (L)	111 (6, 1)
	Jordan Matthews vs. Cardinals (L)	<b>159 (8, 1)</b>	10/28/07	Reggie Brown at Vikings (W)	105 (8, 0)
	Brent Celek (TE) vs. Dolphins (L)	134 (4, 0)	10/14/07	Kevin Curtis at Jets (W)	121 (5, 1)
11/8/15 9/14/15	Jordan Matthews at Cowboys (W) Jordan Matthews at Falcons (L)	133 (9, 1)	9/23/07 9/23/07	Kevin Curtis vs. Lions (W)	221 (11, 3) 111 (5, 1)
	Jordan Matthews* at Giants (W)	102 (10, 0) 105 (8, 1)	7/23/07	Brian Westbrook (RB) vs. Lions (W) Westbrook also 14-110-2TDs rushing	111(5,1)
	Zach Ertz (TE) at Redskins (L)	115 (15, 0)	1/13/07	Donté Stallworth at Saints (L)	100 (3, 1)
	Jeremy Maclin at Cowboys (W)	108 (8, 0)	12/31/06	Hank Baskett* vs. Falcons (W)	177 (7, 1)
	Jordan Matthews* at Packers (L)	107 (5, 1)	12/4/06	Donté Stallworth vs. Panthers (W)	111 (4, 1)
	Jordan Matthews* vs. Panthers (W)	138 (7, 2)	11/12/06	Donté Stalllworth vs. Redskins (W)	139 (6, 1)
11/10/14		116 (5, 0)	10/22/06	Brian Westbrook (RB) at Bucs (L)	113 (7, 1)
11/2/14	Jeremy Maclin at Texans (W)	158 (6, 2)		Westbrook also 13-101-0TDs rushing	.,
10/26/14	Jeremy Maclin at Cardinals (L)	187 (12, 2)	10/15/06	Reggie Brown at Saints (W)	121 (6, 1)
9/21/14	Jeremy Maclin vs. Redskins (W)	154 (8, 1)	10/8/06	Hank Baskett* vs. Cowboys (W)	112 (3, 1)
9/15/14	Darren Sproles (RB) at Colts (W)	152 (7, 0)	9/24/06	Reggie Brown at 49ers (W)	106 (5, 0)
12/15/13	DeSean Jackson at Vikings (L)	195 (10, 1)	9/17/06	L.J. Smith (TE) vs. Giants (L) OT	111 (7, 0)
11/10/13	Riley Cooper at Packers (W)	102 (3, 2)	9/10/06	Donté Stallworth at Texans (W)	141 (6, 1)
11/3/13	DeSean Jackson at Raiders (W)	150 (5, 1)	10/30/05	Terrell Owens at Broncos (L)	154 (3, 1)
11/3/13	Riley Cooper at Raiders (W)	139 (5, 3)	10/2/05	Terrell Owens at Chiefs (W)	171 (11, 1)
10/13/13	Riley Cooper at Buccaneers (W)	120 (4, 1)	9/25/05	Brian Westbrook (RB) vs. Raiders (W)	140 (6, 1)
10/6/13 9/15/13	DeSean Jackson at Giants (W)	132 (7, 1)	9/18/05	L.J. Smith (TE) vs. 49ers (W) Terrell Owens vs. 49ers (W)	119 (9, 1)
9/15/13	DeSean Jackson vs. Chargers (L) LeSean McCoy (RB) vs. Chargers (L)	193 (9, 1) 114 (5, 0)	9/18/05 9/12/05	Terrell Owens at Falcons (L)	143 (5, 2) 112 (7, 0)
9/9/13	DeSean Jackson at Redskins (W)	104 (7, 1)	2/6/05	Terrell Owens vs. Patriots (L)	122 (9, 0)
12/23/12	Jeremy Maclin vs. Redskins (W)	116 (8, 1)	12/5/04	Terrell Owens vs. Packers (W)	161 (8, 1)
12/9/12	Jason Avant at Buccaneers (W)	133 (7, 0)	12/5/04	Brian Westbrook (RB) vs. Packers (W)	156 (11, 3)
12/9/12	Jeremy Maclin at Buccaneers (W)	104 (9, 1)	11/21/04	Todd Pinkston vs. Redskins (W)	106 (5, 0)
11/5/12	DeSean Jackson at Saints (L)	100 (3, 1)		Terrell Owens at Cowboys (W)	134 (6, 3)
10/14/12	Jeremy Maclin vs. Lions (L)	130 (6, 1)	10/31/04	Terrell Owens vs. Ravens (W)	101 (8, 1)
9/16/12	Brent Celek (TE) vs. Ravens (W)	157 (8, 0)	10/24/04	Terrell Owens at Browns (W) OT	109 (4, 2)
9/16/12	DeSean Jackson vs. Ravens (W)	114 (7, 0)	10/24/04	Todd Pinkston at Browns (W) OT	100 (6, 0)
1/1/12	Jeremy Maclin vs. Redskins (W)	105 (8, 0)	10/17/04	Terrell Owens vs. Panthers (W)	123 (4, 0)
12/18/11	Brent Celek (TE) vs. Jets (W)	156 (5, 1)	10/3/04	Terrell Owens at Bears (W)	110 (8, 1)
11/27/11	Jason Avant vs. Patriots (L)	110 (8, 1)	9/26/04	Terrell Owens at Lions (W)	107 (6, 1)
10/16/11	Jeremy Maclin at Redskins (W)	101 (5, 0) 129 (0, 0)	12/21/03	Todd Pinkston vs. 49ers (L) OT	121 (5, 1)
10/9/11 10/2/11	Jason Avant at Bills (L) DeSean Jackson vs. 49ers (L)	139 (9, 0) 171 (6, 0)	9/22/02 9/16/02	Antonio Freeman vs. Cowboys (W) James Thrash at Redskins (W)	118 (6, 1) 107 (6, 1)
9/18/11	Jeremy Maclin at Falcons (L)	171 (13, 2)	12/30/01	James Thrash vs. Giants (W)	143 (7, 1)
9/11/11	DeSean Jackson at Rams (W)	102 (6, 1)	12/22/01	Duce Staley (RB) at 49ers (L)	103 (9, 0)
12/12/10	DeSean Jackson at Cowboys (W)	210 (4, 1)	9/23/01	James Thrash at Seahawks (W)	165 (10, 2)
11/21/10	Jeremy Maclin vs. Giants (W)	120 (9, 0)	12/10/00	Chad Lewis (TE) at Browns (W)	100 (5, 0)
11/7/10	DeSean Jackson vs. Colts (W)	109 (7, 1)	10/1/00	Torrance Small vs. Falcons (W)	122 (4, 1)
10/17/10	Jeremy Maclin vs. Falcons (W)	159 (7, 2)	10/31/99	Torrance Small vs. Giants (L) OT	119 (4, 1)
10/3/10	LeSean McCoy (RB) vs. Redskins (L)	110 (12, 0)	11/30/97	Irving Fryar vs. Bengals (W)	122 (7, 0)
9/26/10	DeSean Jackson at Jaguars (W)	153 (5, 1)	11/23/97	Irving Fryar vs. Steelers (W)	116 (7, 1)
9/19/10	DeSean Jackson at Lions (W)	135 (4, 1)	11/10/97	Irving Fryar vs. 49ers (L)	138 (9, 0)
1/9/10	Jeremy Maclin* at Cowboys (L)	146 (7, 1)	10/12/97	Irving Fryar at Jaguars (L)	124 (10, 3)
12/27/09	Brent Celek (TE) vs. Broncos (W)	121 (4, 1)	9/28/97	Irving Fryar at Vikings (L)	120 (9, 1)
12/20/09	DeSean Jackson vs. 49ers (W)	140 (6, 1)	9/7/97	Irving Fryar vs. Packers (W)	125 (8, 0)
12/13/09	DeSean Jackson at Giants (W)	178 (6, 1)		* - denotes rookie <u>; Underline</u> - denotes p	layoff game

# ALL-TIME 100-YARD RECEIVING GAMES

11/12/14/16         11/12/14/16         11/12/14/16         11/12/14/16         11/12/14/16           11/12/14/16         11/12/14/16         11/12/14/16         11/12/14/16         11/12/14/16           11/12/14/16         11/12/14/16         11/12/14/16         11/12/14/16         11/12/14/16           11/12/14/16         11/12/14/16         11/12/14/16         11/12/14/16         11/12/14/16           11/12/14/16         11/12/14/16         11/12/14/16         11/12/14/16         11/12/14/16           11/12/14/16         11/12/14/16         11/12/14/16         11/12/14/16         11/12/14/16           11/12/14/16         11/12/14/16         11/12/14/16         11/12/14/16         11/12/14           11/12/14/16         11/12/14         11/14/14         11/14/14	Date	Player/Opponent/Result	<u>Yds (Rec, TD)</u>	11/4/84	Mike Quick at Lions (T) OT	110 (5, 1)
11/24/96       Irving Fryar at Cardinals (L)       131 [7, 0]       9/24/A       Mike Duick at Giants (L)       147 [8, 1]         11/17/86       Irving Fryar at Cowboys (W)       120 [9, 1]       11/27/38       Meivin Hoover at Redskins (L)       128 [5, 0]         11/27/86       Irving Fryar as Cowboys (W)       120 [9, 1]       11/27/38       Mike Duick at Redskins (L)       120 [2, 1]         10/2076       Irving Fryar as Duiphins (W)       116 [8, 4]       11/2/28       Mike Duick as Cowboys [L]       120 [2, 1]         11/27/95       Cardinals (L)       133 [6, 0]       11/2/28       Mike Duick as Cordinals (L)       133 [6, 0]         11/27/95       Fred Barnett vs. Econcinals (W)       152 [6, 1]       122 [6, 0]       11/8/28       Mike Duick as Cordinals (L)       108 [6, 0]         11/27/95       Fred Barnett vs. Cordinals (W)       132 [16, 0]       11/8/81       Hardid Carrincheal as Kedskins [L]       108 [6, 0]         11/28/94       Fred Barnett vs. Cordinals (W)       132 [16, 0]       11/8/81       Hardid Carrincheal as Kedskins [L]       108 [1, 0]         11/29/94       Fred Barnett vs. Cordinals (W)       132 [10, 0]       11/8/81       Hardid Carrincheal as Kedskins [L]       108 [1, 0]         11/29/94       Fred Barnett vs. Cordinals (W)       132 [10, 0]       11/8/81       Hardid Carr						
11/17/9         Chris T. Jones vs. Redskins ILJ         102 (7, 11         12/18/3         Handi Carminsheal at Cardinals ILJ         102 (8, 0)           10/27/9         triving Fryar vs. Diphins (W)         120 (7, 11         11/27/33         Mike Quick at Redskins ILJ         104 (5, 2)           10/27/9         triving Fryar vs. Diphins (W)         121 (9, 11         11/2/33         Mike Quick at Redskins ILJ         103 (4, 0)           12/17/95         Editor T. Jones vs. Lions (W)         121 (9, 11         11/2/38         Mike Quick at Falcons (W)         122 (4, 1)           12/17/95         Editor Williams vs. Cardinals (W)         105 (7, 0)         971183         Mike Quick at Falcons (W)         152 (4, 1)           12/17/95         Editor Williams at Bengals (L)         122 (4, 0)         971183         Mike Quick at Breaksins (L)         108 (4, 0)           12/24         Calvin Williams at Advers (W)         122 (9, 0)         971183         Mike Quick at Breaksins (L)         108 (4, 0)           12/17/94         Fred Barnett vs. Cardinals (W)         102 (2, 0)         11/1/81         Hardi Carrinals (W)         103 (5, 2)           12/17/94         Fred Barnett vs. Breaksins (W)         102 (4, 0)         11/1/81         Hardi Carrinals (W)         103 (5, 2)           12/17/94         Fred Barnett at Schalvins (W)         10						
11/2/20         Inving Fryar at Cowboys (W)         120 (P, 11         11/2/23         Meine Local Carl Redskins (L)         128 (A)           10/20/Pe         Inving Fryar vs. Dothins (W)         116 (A)         11/2/23         Meike Quick vs. Cowboys (L)         120 (P, 11)           12/20/Pe         Inving Fryar vs. Dothins (W)         121 (P, 11)         11/2/23         Mike Quick vs. Cowboys (L)         120 (P, 11)           12/20/PS         Fred Barnett vs. Lons (W)         105 (P, 11)         11/2/23         Mike Quick vs. Cardinals (L)         106 (P, 1)           11/2/24         Fred Barnett vs. Gradinals (W)         105 (P, 1)         11/22 (P, 0)         11/22 (P, 1)         11/22 (P,					Harold Carmichael at Cardinals (L)	
10/2009         inving Frior vs., Dotphins (W)         116 (8, 4)         11/3/83         Mike Quick vs. Corobays (L)         120 (7, 1)           12/3075         Fred Barnett vs., Lions (W)         109 (8, 1)         9/25/83         Mike Quick vs. Cardinals (L)         133 (6, 0)           12/17/95         Fred Barnett vs., Broncos (W)         105 (7, 0)         9/11/83         Mike Quick vs. Redskins (L)         106 (4, 1)           12/24/64         Cation Williams at Apers (W)         132 (1, 0)         9/11/84         Harold Carrnichael at Redskins (L)         109 (6, 1)           10/24/64         Fred Barnett vs. Oradinals (W)         137 (1, 0)         11/1/84         Harold Carrnichael at Browns (M)         100 (1, 0)           10/24/64         Fred Barnett vs. Bears (W)         102 (2, 0)         11/1/84         Harold Carrnichael at Carlnials (W)         103 (1, 0)           11/24/93         Harosh Walter (RB) vs. Bills (L)         109 (6, 0)         10/1/84         Harold Carrnichael at Carlnials (W)         133 (1, 0)           12/1/2493         Haroshe Walter (RB) vs. Bills (L)         109 (1, 0)         11/1/80         Charles Smith at Seahaws (W)         109 (1, 0)           12/1/372         Calvin Williams vs. Redskins (W)         103 (1, 0)         11/1/20         Charles Smith at Seahaws (W)         103 (1, 0)           12/1/373 <td< td=""><td>11/3/96</td><td>Irving Fryar at Cowboys (W)</td><td></td><td>11/27/83</td><td>Melvin Hoover at Redskins (L)</td><td></td></td<>	11/3/96	Irving Fryar at Cowboys (W)		11/27/83	Melvin Hoover at Redskins (L)	
9/15/%         Chris T. Jones vs. Lions (M)         121 (P, 1)         10/2/83         Mike Quick sc Tardinals (L)         133 (6. 0)           12/17/95         Calum Williams vs. Gardinals (M)         105 (7, 1)         9/18/83         Mike Quick sc Tardinals (L)         106 (2, 1)           11/2/47         Free Barnett vs. Chronsos (W)         105 (7, 0)         9/11/83         Harold Carnichael vs. Redskins (L)         108 (9, 0)           11/2/47         Free Barnett vs. Cardinals (W)         173 (11, 2)         11/2/28         Harold Carnichael at Redskins (L)         109 (6, 0)           10/2/44         Free Barnett vs. Cardinals (W)         122 (8, 0)         11/1/18         Harold Carnichael at Cardinals (W)         103 (5, 2)           9/12/94         Free Barnett vs. Central Advers (W)         102 (8, 0)         11/1/18         Harold Carnichael at Cardinals (W)         103 (10, 0)           11/2/94         Harosche Walker (RP) at Redskins (W)         103 (10, 0)         11/18/81         Wilbert Mantgomery (RB) at Wilses (LL)         134 (7, 0)           11/2/39         Harosche Walker (RP) at Redskins (W)         103 (10, 0)         11/18/81         Wilbert Mantgomery (RB) at Wilses (LL)         134 (7, 0)           11/2/39         Herasche Walker (RB) at Redskins (W)         103 (10, 0)         11/18/81         11/18/81         11/18/81           11/	10/27/96	Irving Fryar vs. Panthers (W)	143 (7, 0)	11/27/83	Mike Quick at Redskins (L)	104 (5, 2)
12/20075         Fred Barnett vs_Lions [W]         109 [8, 1]         9/25/83         Mike Quick vs_Cardinals [W]         105 [7, 0]         9/11/83         Mike Quick vs_Checkins [L]         106 [4, 1]           12/24/96         Fred Barnett vs. Brencas [W]         105 [7, 0]         9/11/83         Mike Quick vs. Redskins [L]         108 [6, 0]           12/24/96         Fred Barnett vs. Cardinals [W]         173 [11, 2]         11/28/82         Harold Carmichael at Browns [W]         100 [6, 0]           10/24/94         Fred Barnett vs. Cardinals [W]         122 [19, 0]         11/3/81         Harold Carmichael at Browns [W]         103 [5, 2]           11/21/29         Cativin Williams at 42ers [W]         109 [16, 0]         10/18/81         Harold Carmichael at Scowboys [L]         143 [11, 123 [12, 12]           12/19/93         Cativin Williams at Catis [M]         109 [16, 0]         10/18/81         Harold Carmichael at Williams [L]         109 [11, 0]         12/14/80         Charles Smith at Senaks [W]         132 [10, 0]           12/13/92         Cativin Williams vs. Redskins [W]         109 [11, 0]         12/14/80         Charles Smith at Senaks [W]         138 [10, 0]           12/13/92         Fred Barnett at Senaks [W]         102 [11, 1]         12/13/92         Fred Barnett at Senaks [W]         138 [10, 0]           12/13/92         Fred Barnett a		Irving Fryar vs. Dolphins (W)	116 (8, 4)	11/6/83	Mike Quick vs. Cowboys (L)	120 (7, 1)
12/17/95         Calima Vul. Cardinals (W)         105 (7, 1)         9/18/83         Mike Duick at Bronces (W)         152 (4, 1)           11/24/94         Calvin Williams at Bengals (L)         122 (4, 0)         9/11/83         Harold Carmichael vs. Redskins (L)         108 (4, 1)           10/24/94         Fred Barnett vs. Cardinals (W)         187 (5, 1)         9/19/82         Harold Carmichael at Browns (M)         100 (4, 0)           10/24/94         Fred Barnett vs. Cardinals (W)         122 (8, 0)         11/7/81         Harold Carmichael at Cardinals (M)         103 (5, 2)           9/12/94         Fred Barnett vs. Bears (W)         102 (8, 0)         11/7/81         Harold Carmichael at Cardinals (W)         103 (1, 0)           11/2/93         Calvin Williams at Cotts (W)         105 (6, 1)         10/18/81         Mice Duick vs. Cardinals (W)         134 (7, 0)           11/2/943         Herschel Walker (RB) at Redskins (W)         133 (10, 0)         11/78/80         Charles Smith at Saints (W)         139 (10, 0)         11/78/80         Charles Smith at Saints (W)         139 (10, 0)         11/78/80         Charles Smith at Saints (W)         193 (10, 0)         11/78/80         Charles Smith at Saints (W)         193 (10, 0)         11/78/80         Charles Smith at Saints (W)         193 (10, 0)         11/78/80         Charles Smith at Saints (W)         193 (10, 0)	9/15/96	Chris T. Jones vs. Lions (W)	121 (9, 1)	10/2/83	Mike Quick at Falcons (W)	122 (4, 1)
11/12/95         Fred Barnett vs. Bronces (W)         105 [7, 0)         9/11/83         Mike Quick vs. Redskins (L)         106 [4, 0)           11/8/44         Fred Barnett vs. Cardinals (W)         173 [11, 2)         11/28/82         Haroid Carmichael vs. Redskins (L)         109 [4, 0)           10/24/94         Fred Barnett vs. Cardinals (W)         187 [5]         9/19/24         Haroid Carmichael vs. Cowboys (L)         151 [5]           10/24/94         Cardin Williams at Agers (W)         122 [9, 0)         11/8/81         Haroid Carmichael vs. Cowboys (L)         151 [5]           11/29/94         Cardin Williams at Otts (W)         109 [6]         10/17/84         Haroid Carmichael vs. Cowboys (L)         151 [5]           12/19/97         Catvin Williams vs. Otts (W)         109 [1]         109 [1]         107 [4]         107 [4]         132 [7]         11/260           9/19/93         Catvin Williams vs. Redskins (W)         103 [1]         101 [1]         102 [2]         12/13/92         Fred Barnett at Saints (W)         102 [1]         103 [1]         103 [1]         102 [2]         102 [2]         103 [1]         103 [1]         103 [1]         103 [1]         103 [1]         103 [1]         103 [1]         102 [2]         102 [2]         102 [2]         103 [2]         11/11 [2]         11/11 [2]         11/11 [1]	12/30/95		109 (8, 1)		Mike Quick vs. Cardinals (L)	133 (6, 0)
12/2/49         Cakini Williams at Bengals [L]         12/2 (k)         19/1/8/3         Harold Carmichael at Redskins [L]         109 (k)           10/2/49         Fred Barnett vs. Cardinals (W)         187 [5, 1]         9/1/9/2         Harold Carmichael at Redskins [L]         109 (k)           9/12/4         Fred Barnett vs. Cardinals (W)         187 [5, 1]         9/1/9/2         Harold Carmichael at Cardinals (W)         103 [5, 2]           9/12/4         Fred Barnett vs. Cardinals (W)         102 [8, 0]         11/1/81         Harold Carmichael at Vikings [L]         199 [8, 1]           12/19/39         Herschel Walker (RB) vs. Bills [L]         109 [1, 0]         12/1/498         Herschel Walker (RB) vs. Bills [L]         109 [1, 0]         12/1/498         Herschel Walker (RB) vs. Bills [L]         109 [1, 0]         12/1/499         Herschel Walker (RB) vs. Bills [L]         109 [1, 0]         11/1/490         Charles Smith at Santavkis (W)         107 [5, 1]           12/1392         Fred Barnett at Senhawkis (W)         101 [2, 1]         12/2/379         Harold Carmichael vs. Brances [W]         111 [4, 2]         10/1/7         11/1/1         11/1/1         108 [5, 0]         11/1/1         11/1/1         11/1/1         108 [5, 0]         12/1/3         10/1/1         11/1/1         11/1/1         11/1/1         11/1/1         11/1/1         11/1						
11/3/42         Fred Barnett vs. Cardinals (M)         173 (11, 2)         11/2/8/62         Harold Carmichael at Browns (M)         100 (6, 0)           10/2/44         Catvin Williams at Afers (M)         122 (9, 0)         11/3/81         Harold Carmichael at Browns (M)         103 (5, 2)           11/3/94         James Joseph (RBJ at Afers (M) OT         109 (6, 0)         10/1/8/81         Harold Carmichael vs. Coxbosy (L)         151 (5, 1)           12/1979         Catvin Williams at Cotts (M)         105 (1, 0)         12/1/4/80         Charles Smith vs. Cardinals (M)         136 (7, 0)           11/2/293         Herschel Walker (RB) vs. Bills (L)         109 (1, 1)         11/2/80         Charles Smith vs. Cardinals (M)         137 (7, 0)           11/3/93         Ered Barnett 3 Eshawks (W)         161 (8, 0)         97/10/80         Harold Carmichael vs. Broncos (M)         108 (3, 1)           12/13/92         Fred Barnett 3 Eshawks (W) OT         161 (8, 0)         17/2/4/78         Harold Carmichael vs. Broncos (M)         138 (3, 1)           12/13/92         Fred Barnett 3 Eshawks (W) OT         161 (8, 0)         17/2/4/78         Harold Carmichael vs. Facoons (M)         138 (3, 1)           12/13/92         Fred Barnett 4. Senapals (M)         100 (4, 0)         12/2/4/78         Harold Carmichael vs. Facoons (M)         138 (3, 1)           12						
10/2/49         Fred Barnett vs. Oilers (M)         187 (5, 11         91/19/82         Harold Carmichael at Cardinals (M)         100 (6, 0)           9/12/4         Fred Barnett vs. Bears (M)         102 (6, 0)         11//81         Harold Carmichael vs. Cowbys (L)         151 (5, 1)           12/14/93         Calvin Williams at Otts (M)         102 (6, 0)         10/16/81         Wilcher Vs. Cardinals (L)         109 (8, 1)           12/14/93         Herschel Waker (RB) vs. Bills (L)         109 (1, 1)         12/14/84         Wilcher Vs. Cardinals (L)         103 (10, 0)         11//800         Charles Smith 4: Seahawks (W)         103 (10, 0)         11//800         Charles Smith 4: Seahawks (W)         108 (5, 2)           12/13/92         Fred Barnett 4: Seahawks (W)         102 (4, 2)         9/28/80         Harold Carmichael 4: Seahawks (W)         108 (5, 2)           12/13/92         Fred Barnett 4: Senhawks (W)         108 (5, 2)         12/23/78         Harold Carmichael 4: Seahawk (W)         118 (2, 3)           11/17/91         Fred Barnett 4: Senhawks (W)         108 (5, 2)         12/23/78         Harold Carmichael 4: Seanas (W)         118 (2, 3)           11/17/91         Fred Barnett 4: Senhawks (W)         108 (5, 2)         12/23/78         Harold Carmichael 4: Seanas (W)         118 (2, 1)           11/17/91         Fred Barnett 4: Senhawks (W)<		-				
10/2/4         Calvin Williams at 49ers [W]         122 (9, 0)         11///11         Harold Carmichael vs. Cowboys [L]         151 [5, 1]           1/3/94         James Joseph (RB) at 49ers [W] 0T         109 (6, 0)         10/16/81         Harold Carmichael vs. Cowboys [L]         151 [5, 1]           1/2/973         Calvin Williams at Colts [W]         103 (10, 0)         11/9/81         Wibert Montgomery (RB) at Wings [L]         133 (10, 1)           1/2/973         Calvin Williams vs. Redskins [W]         103 (10, 0)         11/9/80         Charles Smith at Sants [W]         133 (1), 0           1/2/393         Fred Barnett at Senabavks [W]         102 (1, 0)         11/9/80         Charles Smith at Senats [W]         108 (5, 0)           1/2/392         Fred Barnett at Senabavks [W]         102 (1, 0)         17/80         Haroid Carmichael vs. Factons [L]         116 (1, 1)           1/1/392         Fred Barnett vs. Broncos [W]         102 (5, 1)         12/2/37         Haroid Carmichael vs. Factons [L]         108 (5, 0)           1/1/1/791         Fred Barnett vs. Broncos [W]         108 (6, 0)         12/2/47         Charlie Smith at Seatons [L]         106 (1, 1)           1/1/1/791         Fred Barnett vs. Broncos [W]         104 (6, 0)         11/2/791         Haroid Carmichael vs. Factons [L]         108 (5, 0)           1/1/1/791 <t< td=""><td></td><td></td><td></td><td></td><td></td><td></td></t<>						
9/12/94         Fred Barnett vs. Bears [W]         102 [8, 0]         11/1/81         Harold Carmichael at Vikings [L]         105 [8, 1]           12/19/93         Galvin Williams at Colts [W]         105 [6, 1]         10/18/81         Wilbert Montgomery [R] at Vikings [L]         133 [10, 0]           12/12/93         Herschel Walker [RB] at Redskins [W]         103 [10, 0]         11/1/80         Charles Smith at Saints [W]         137 [9, 0]           11/28/93         Herschel Walker [RB] at Redskins [W]         103 [10, 0]         11/1/90         Charles Smith at Saints [W]         103 [10, 0]           11/17/93         Gred Barnett at Saints [W]         102 [11, 1]         12/13/94         Harold Carmichael vs. Benocs [W]         108 [5, 1]           12/13/92         Fred Barnett at Senoxos [W]         108 [5, 1]         12/23/79         Harold Carmichael vs. Benocs [W]         108 [5, 1]           12/13/92         Fred Barnett at Senoxos [W]         108 [1, 1]         11/17/97         Harold Carmichael at Giants [L]         109 [7, 0]           11/17/91         Fred Barnett at Senoxos [W]         108 [1, 0]         11/17/97         Harold Carmichael at Giants [L]         101 [7, 0]           11/17/91         Fred Barnett at Senoxos [W]         101 [1, 1]         10/22/77         Harold Carmichael at Giants [W]         105 [5, 0]           11/17/91						
1/2/4       James Joseph (RB) at 49ers (M) OT       109 (6. 0)       10/18/81       Harold Carmichael at Nikings [L]       109 (8. 1)         1/2/19/32       Herschel Walker (RB) es Bils (L)       109 (11, 0)       12/14/80       Charles Smith vs. Cardinals (M)       134 (7), 0)         11/28/93       Herschel Walker (RB) es Bils (L)       109 (11, 0)       11/9/80       Charles Smith at Seaints (M)       134 (7), 0)         11/28/93       Herschel Walker (RB) es Bils (L)       102 (14), 0)       11/9/80       Charles Smith at Seaints (M)       136 (1), 0)         11/39/32       Fred Barnett 3 Ceahawks (W) 0T       161 (2), 9)       9/28/80       Harold Carmichel vs. Earons (M)       116 (1), 0)       9/27/80         9/20/92       Cardin Williams vs. Broncos (W)       102 (5), 1)       12/23/71       Harold Carmicheal vs. Fatcons (L)       108 (7), 0)         9/13/92       Fred Barnett at Sengals (W)       108 (6), 0)       12/24/78       Charlie Smith at Seains (M)       108 (2), 0)         9/13/92       Fred Barnett at Browns (W)       114 (6), 0)       11/19/78       Harold Carmicheal at Wikings (L)       115 (4, 2)         11/10/91       Fred Barnett at Caveboys (W)       111 (7, 1)       10/22/78       Kartin Karegi (L)       108 (7), 0)         9/12/91       Fred Barnett at Selevers (W)       111 (7, 1)       10/						
12/19/29       Calvin Williams at Cotts (WI       105 (6, 1)       10/18/81       Wilbert Montgomery (RB) at Vikings (LI       143 (10, 0)         11/28/93       Herschet Walker (RB) vs. Bits (LI       109 (11)       12/14/96       Charles Smith vs. Cardinals (WI       33 (7, 0)         9/19/93       Calvin Williams vs. Redskins (WI       103 110, 01       11/26/90       Charles Smith at Senith VM       109 (15, 1)         12/13/92       Fred Barnett at Saints (WI       102 (4, 2)       9/28/90       Haroid Carmichael vs. Beancos (WI       108 (5, 0)         12/13/92       Fred Barnett at Seahawks (WI OT       161 (5, 0)       11/27/370       Haroid Carmichael vs. Beancos (WI       108 (5, 0)         9/20/92       Calvin Williams vs. Broncos (WI       108 (5, 2)       12/24/70       Haroid Carmichael vs. Beancos (WI       108 (5, 0)         11/17/091       Fred Barnett at Somons (WI       104 (6, 0)       11/27/78       Haroid Carmichael vs. Cardinals (LI       126 (7, 1)         11/17/091       Fred Barnett at Coroboys (WI       111 (1, 1)       10/22/78       Haroid Carmichael vs. Cardinals (LI       126 (7, 1)         9/15/91       Fred Barnett at Solins (WI       116 (6, 0)       11/27/78       Haroid Carmichael vs. Cardinals (LI       126 (7, 0)         9/15/91       Fred Barnett at Solins (WI       111 (8, 0)       10/27/						
121/28/3       Herschet Walter (RB) is zeikins (W)       109 (11,0)       12/1/480       Charles Smith at Saints (W)       137 (9,0)         11/28/93       Herschet Walter (RB) at zeikins (W)       181 (8,3)       11/2/80       Charles Smith at Saints (W)       109 (15,1)         12/39/23       Fred Barnett at Seahawks (W)       101 (11,9)       9/7/80       Harold Carmincheal scanabus (L)       108 (5,0)         12/39/24       Fred Barnett at Seahawks (W)       102 (5,1)       12/23/79       Harold Carmincheal vs. Beracos (W)       108 (5,2)       9/7/79       Harold Carmincheal vs. Beracos (W)       116 (2,2)         9/13/92       Fred Barnett at Cardinals (W)       109 (8,0)       12/24/78       Harold Carmincheal vs. Beracos (W)       108 (5,0)       12/24/78       Harold Carmincheal vs. Cardinals (W)       105 (5,0)         9/12/91       Fred Barnett at Cardinals (W)       114 (8,0)       10/22/78       Harold Carmincheal vs. Cardinals (L)       106 (1,0)         9/12/91       Fred Barnett at Cowboys (W)       111 (7,1)       10/22/78       Harold Carmincheal vs. Cardinals (L)       106 (1,0)         9/1/91       Keith Byars (RB) at Packers (W)       111 (7,1)       10/22/78       Harold Carmincheal vs. Cardinals (L)       102 (7,0)         9/1/91       Keith Byars (RB) at Packers (W)       111 (1,0)       10/975       Charles Smi						
11/28/93       Herschel Walker (RB) at Redskins (W)       103 (10, 0)       11/9/80       Charles Smith at Seahawks (W)       109 (5, 1)         1/3/93       Fred Barnett at Saints (W)       101 (2)       9/2/8/80       Harold Carmichael st Saints (W)       109 (5, 1)         1/2/3/92       Fred Barnett at Seahawks (W) OT       161 (9, 0)       9/7/80       Harold Carmichael vs. Broncos (W)       103 (11, 0)         9/20/92       Calvin Williams vs. Broncos (W)       108 (5, 0)       12/3/78       Harold Carmichael vs. Factors (L)       127 (9, 0)         9/13/92       Fred Barnett vs. Bengals (W)       108 (6, 0)       12/3/78       Harold Carmichael at Vikings (L)       115 (4, 2)         11/10/91       Fred Barnett vs. Bengals (W)       108 (6, 0)       12/3/78       Harold Carmichael at Vikings (L)       116 (4, 2)         9/12/91       Fred Barnett vs. Bengals (W)       116 (6, 0)       10/29/78       Harold Carmichael at Redskins (L)       126 (7, 1)         9/19/91       Keith Barcs (R) at Packers (W)       111 (1, 1)       10/22/78       Keith Keith Keith Stass (L)       106 (4, 1)         1/15/91       Fred Barnett vs. Packers (W)       111 (1, 10)       10/30/77       Harold Carmichael at Redskins (L)       106 (4, 1)         1/16/90       Fred Barnett vs. Packers (W)       111 (1, 10)       10/30/97       Ke						
9/19/39         Calvin Williams vs. Redskins [W]         181 [8, 3]         11/2/80         Charles Smith at Seahawks [W]         109 [5, 1]           12/13/92         Fred Barnett at Seahawks [W] 0T         161 [9, 0]         9/7/80         Harold Carmichael at Cardinals [L]         118 [8, 3]           9/20/92         Fred Barnett at Seahawks [W]         102 [5, 1]         12/3/79         Harold Carmichael vs. Baroncos [W]         118 [8, 2]           9/20/92         Catvin Williams vs. Broncos [W]         108 [5, 2]         12/2/79         Harold Carmichael vs. Barons [L]         108 [7, 0]           9/11/79         Fred Barnett at Cardinals [W]         108 [6, 0]         12/2/78         Charlis Smith at Falcons [L]         108 [7, 0]           11/17/91         Fred Barnett at Browns [W]         114 [6, 0]         10/2/78         Harold Carmichael at Giants [W]         105 [5, 0]           9/12/91         Kred Barnett at Cowboys [W]         111 [7, 1]         10/22/78         Keith Marchael at Redskins [L]         110 [4, 1]           9/1/91         Keith Barsen [F] vs. Redskins [L]         116 [5, 0]         12/6/76         Keith Asson [F] vs. Redskins [L]         102 [7, 0]           12/2/90         Fred Barnett * Cardinals [L]         102 [7, 0]         12/16/73         Charle Young [TE] at Redskins [L]         101 [7, 0]           12/2/90 <td< td=""><td></td><td></td><td></td><td></td><td></td><td></td></td<>						
1/3/93       Fred Barnett a Saints [W]       102 [4, 2]       9/28/08       Harold Carmichael at Cardinals [L]       108 [5, 0]         1/21/3/92       Fred Barnett vs. Broncos [W]       102 [5, 1]       12/23/79       Harold Carmichael vs. Broncos [L]       127 [9, 0]         9/20/92       Calvin Williams vs. Broncos [W]       108 [5, 2]       9/10/79       Harold Carmichael vs. Faicons [L]       108 [7, 0]         9/13/92       Fred Barnett vs. Bengals [W]       108 [6, 0]       12/37/8       Harold Carmichael vs. Faicons [L]       108 [7, 0]         11/10/91       Fred Barnett vs. Bengals [W]       108 [6, 0]       12/37/8       Harold Carmichael vs. Cardinals [L]       106 [7, 0]         9/12/91       Roy Green vs. Steelers [W]       111 [7, 1]       10/22/78       Harold Carmichael vs. Cardinals [L]       106 [7, 0]         9/15/91       Fred Barnett Vs. Packers [W]       111 [8, 1]       10/30/77       Harold Carmichael vs. Cardinals [L]       102 [7, 0]         1/21/69       Fred Barnett Vs. Packers [W]       108 [5, 0]       11/97/5       Charles Smith vs. Cardinals [L]       101 [7, 0]         1/21/69       Fred Barnett Vs. Packers [W]       108 [5, 0]       12/87/6       Charle Young [TE] at Redskins [L]       101 [7, 0]         1/21/69       Fred Barnett Vs. Packers [W]       104 [5, 0]       12/9/73       C						
12/13/2       Fred Barnett at Seahawka (W) 0T       161 [9.0]       9/7800       Harold Carmichael vs. Broncos (W)       125 [3,1]         9/20/92       Fred Barnett at Cardinals (W)       108 [5,2]       9/10/79       Harold Carmichael vs. Faicons [L]       127 [9,0]         9/13/92       Fred Barnett at Cardinals (W)       193 [8,2]       12/24/78       Charlie Smith Af Eatons [L]       108 [7,0]         11/17/91       Fred Barnett as Browns (W)       146 [8,1]       11/19/78       Harold Carmichael at Vikings [L]       106 [7,0]         9/12/91       Rog Green vs. Steelers (W)       114 [6,0]       10/22/78       Harold Carmichael at Cardinals [L]       106 [4,1]         9/17/91       Keith Byrs (RB) at Packers (W)       111 [6,1]       10/22/78       Harold Carmichael at Cadskins [L]       106 [4,1]         9/17/91       Keith Byrs (RB) at Packers (W)       111 [6,1]       10/22/78       Harold Carmichael at Redskins [L]       110 [4,1]         9/17/90       Fred Barnett *vs. Packers (W)       111 [6,1]       10/27/71       Harold Carmichael *x       Harold						
9/20/92         Fred Barnett vs. Broncos (M)         102 [5, 1]         12/23/9         Harold Carmichael vs. Bears (M)         111 [6, 2]           9/20/92         Calvin Williams vs. Broncos (M)         108 [5, 2]         9/10/79         Harold Carmichael vs. Falcons (L)         127 [9, 0]           9/13/92         Fred Barnett at Cardinals (M)         193 [8, 2]         12/24/78         Chartie Smith at Falcons (L)         108 [7, 0]           11/10/91         Fred Barnett at Cardinals (M)         108 [6, 0]         12/37/8         Harold Carmichael at Scients (L)         106 [7, 0]           9/12/91         Reg Green vs. Steelers (M)         114 [6, 0]         10/29/78         Harold Carmichael vs. Cardinals (L)         106 [4, 1]           9/15/91         Fred Barnett at Cowboys (M)         111 [7, 1]         10/22/78         Keith Kreptle [TE] at Cowboys [L)         100 [4, 1]           9/16/91         Keith Agars (RB) at Packers (W)         118 [6, 0]         11/9/75         Charle Somith vs. Cardinals (L)         100 [4, 1]           9/17/91         Keith Agars (RB) at Packers (W)         118 [6, 0]         11/9/75         Charle Somith vs. Cardinals (L)         101 [7, 0]           112/16/90         Fred Barnett* vs. Vikings (W)         114 [4, 1]         12/16/73         Harold Carmichael vs. Falcos (L)         111 [6, 1]         10/17/73         Charle Somith						
9/20/92         Cakin Williams vs. Broncos [W]         108 [5, 2]         9/10/79         Harold Carmichael vs. Falcons [L]         127 (9, 0)           9/13/92         Fred Barnett ac Cardinals [W]         108 [6, 0]         12/24/78         Charlie Smith at Falcons [L]         108 [7, 0]           11/11/91         Fred Barnett at Browns [W]         146 [8, 1]         11/17/78         Harold Carmichael at Gints [W]         105 [5, 0]           9/22/91         Ryo Green vs. Stelers [W]         114 [6, 0]         10/29/78         Harold Carmichael at Redskins [L]         100 [4, 1]           9/1/91         Keith Byars [RB] at Packers [W]         111 [8, 1]         10/23/78         Keith Kyars [RB] at Redskins [L]         116 [5, 0]         11/9/75         Charle Soung [TE] at Cambias [L]         100 [4, 1]           12/2/90         Fred Barnett* as Bits [L]         112 [2, 1]         110/30/77         Harold Carmichael at Redskins [L]         102 [7, 0]           11/22/90         Keith Byars [RB] vs. Giants [W]         108 [5, 0]         12/8/74         Charle Young [TE] at Cashins [L]         102 [7, 0]           10/15/90         Fred Barnett* vs. Vikings [W]         114 [4, 1]         12/16/73         Charle Young [TE] at Redskins [L]         101 [4, 6], 1]           12/18/92         Keith Byars [RB] vs. Cotts [L]         133 [1, 0]         12/27/73         Charle Youn						
9/13/92       Fred Barnett at Cardinals [W]       193 [8, 2]       12/2/78       Harold Carmichael at Ginns [L]       108 [7, 0]         11/10/91       Fred Barnett vs. Bengals (W]       108 [6, 0]       12/3/78       Harold Carmichael at Ginns [W]       105 [5, 0]         9/22/91       Roy Green vs. Steelers [W]       114 [6, 0]       10/27/78       Harold Carmichael at Ginns [W]       105 [5, 0]         9/15/91       Fred Barnett at Cowboys [W]       111 [7, 1]       10/22/78       Keith Krepfle [TE] at Cowboys [L]       106 [7, 0]         12/16/90       Fred Barnett* vs. Packers [W]       118 [5, 0]       11/9/75       Charles Smith vs. Cardinals [L]       102 [7, 0]         12/16/90       Fred Barnett* vs. Packers [W]       108 [5, 0]       12/8/74       Charle Somith Vs. Cardinals [L]       101 [7, 0]         11/25/90       Fred Barnett* vs. Packers [W]       108 [5, 0]       12/8/74       Charle Somith Vs. Cardinals [L]       101 [7, 0]         10/15/90       Fred Barnett* vs. Vikings [W]       114 [4, 1]       12/16/73       Harold Carmichael X Reskins [L]       101 [7, 0]         9/30/90       Keith Byars [RB] at Casints [L]       133 [12, 0]       12/9/73       Harold Carmichael X Reskins [L]       104 [5, 1]         11/17/3       Harold Carmichael X Reskins [L]       113 [8, 0]       11/18/73       Harold Car						
11/17/91       Fred Barnett vs. Bengals [W]       108 [6, 0]       12/3/78       Harold Carmichael at Giants [W]       115 [4, 2]         11/10/91       Fred Barnett at Browns (W)       146 [8, 1]       11/19/78       Harold Carmichael at Giants (W)       105 [5, 0]         9/12/91       Roy Green vs. Steelers (W)       111 [4, 0]       10/22/78       Keith Krepfe (TE) at Cowboys (L)       100 [4, 1]         9/1/91       Keith Byars (RB) at Packers (W)       111 [8, 1]       10/30/77       Harold Carmichael at Redskins [L)       116 [4, 1]         12/16/90       Fred Barnett vs. Redskins [L)       116 [5, 0]       12/8/74       Charles Smith vs. Cardinals [L)       102 [7, 0]         12/2/90       Fred Barnett vs. Nikings (W)       108 [5, 0]       12/8/74       Charles Smith vs. Cardinals [L)       101 [7, 0]         111/2/16/90       Fred Barnett vs. Nikings (W)       128 [8, 0]       12/1/37       Harold Carmichael at Redskins [L)       101 [7, 0]         111/2/16/90       Keith Byars (RB) vs. Coits (L)       133 [1, 0]       12/9/73       Harold Carmichael at Pdeskins [L)       101 [4, 6]         111/2/18/9       Keith Byars (RB) at Saints (L)       109 [6, 0]       12/2/73       Charle Young* (TE) at Redskins [L)       113 [4, 6]         10/16/93       Freid Barnett vs. Vikings (W)       130 [6, 1]       11/1/73		Fred Barnett at Cardinals (W)		12/24/78		
11/10/91       Fred Barnett at Browns (W)       146 (8, 1)       11/11/97/8       Harold Carmichael at Giants (W)       105 (5, 0)         9/12/91       Roy Green vs, Stealers (W)       114 (6, 0)       10/22/78       Keith Krepfle (TE) at Cowboys (L)       100 (4, 1)         9/1/91       Keith Byars (RB) at Packers (W)       111 (7, 1)       10/22/78       Keith Krepfle (TE) at Cowboys (L)       100 (4, 1)         9/1/91       Keith Byars (RB) at Packers (W)       111 (7, 1)       10/27/78       Keith Krepfle (TE) at Cowboys (L)       102 (7, 0)         12/1/90       Fred Barnett* vs. Packers (W)       108 (5, 0)       12/16/73       Charle Young (TE) at Giants (W)       103 (9, 1)         12/2/90       Fred Barnett* at Bills (L)       112 (2, 1)       11/17/74       Charle Young (TE) at Giants (W)       103 (8, 0)         10/15/90       Fred Barnett* vs. Vikings (W)       114 (4, 1)       12/16/73       Harold Carmichael vs. Jets (W)       146 (5, 1)         10/2/89       Keith Byars (RB) at Scints (L)       109 (6, 0)       12/2/173       Charle Young* (TE) at Cowboys (L)       113 (8, 1)         11/10/2/89       Keith Byars (RB) at Redskins (W)       130 (8, 0)       11/11/73       Harold Carmichael at Cardinals (W)       128 (8, 2)         9/17/89       Keith Byars (RB) at Redskins (W)       130 (8, 0)       11/11/73	11/17/91	Fred Barnett vs. Bengals (W)		12/3/78	Harold Carmichael at Vikings (L)	
9/15/91       Fred Barnett at Cowboys (W)       111 [7, 1]       10/22/78       Keitk Repfie [TE] at Cowboys (L)       100 [4, 1]         9/1/91       Keith Byars (RB) at Packers (W)       111 [8, 1]       10/30/77       Harold Carmichael at Redskins (L)       112 [4, 1]         12/16/90       Fred Barnett* vs. Packers (W)       108 [5, 0]       12/8/74       Charles Smith vs. Cardinals (L)       102 [7, 0]         12/16/90       Fred Barnett* vs. Packers (W)       108 [5, 0]       12/8/74       Charle Young [TE] at Giants (W)       103 [9, 1]         12/2/90       Fred Barnett* vs. Vikings (W)       114 [4, 1]       12/16/73       Harold Carmichael at Redskins (L)       101 [7, 0]         11/12/5/90       Keith Byars (RB) vs. Giants (W)       128 [8, 0]       12/16/73       Harold Carmichael vs. Jets (W)       104 [5, 1]         11/2/8/9       Keith Byars (RB) at Saints (L)       109 [6, 0]       12/2/73       Charle Young* [TE] at Adeskins (L)       104 [5, 1]         10/17/89       Keith Byars (RB) at Redskins (W)       126 [12, 3]       11/1/173       Harold Carmichael vs. Patriots (W)       108 [8, 2]         9/10/89       Mike Quick vs. Seahawks (W)       126 [12, 3]       11/4/73       Charle Young* [TE] vs. Patriots (W)       108 [8, 2]         9/17/89       Keith Byars (RB] at Bears (L)       103 [1, 7]       10/14/73<	11/10/91	Fred Barnett at Browns (W)	146 (8, 1)	11/19/78	Harold Carmichael at Giants (W)	
9/1/91         Keith Byars (RB) at Packers (M)         111 (B, 1)         10/30/77         Hardlo Carmichael at Redskins (L)         116 (4, 1)           12/16/90         Fred Barnett* vs. Packers (M)         108 (5, 0)         12/8/74         Charles Smith vs. Cardinals (L)         102 (7, 0)           12/216/90         Fred Barnett* at Bills (L)         112 (2, 1)         11/17/76         Charle Young (TE) at Giants (W)         103 (9, 1)           12/25/90         Fred Barnett* at Bills (L)         112 (2, 1)         11/17/76         Charle Young * (TE) at Giants (L)         101 (7, 0)           10/15/90         Fred Barnett* st, Nikings (W)         114 (4, 1)         12/16/73         Harold Carmichael at Redskins (L)         114 (4, 6), 11           9/00/90         Keith Byars (RB) at Saints (L)         109 (6, 0)         12/2/73         Charle Young* (TE) at Aedskins (L)         113 (4, 1)           9/17/89         Keith Byars (RB) at Saints (L)         109 (6, 0)         12/2/73         Charle Young* (TE) at Aedskins (W)         108 (8, 0)           9/17/89         Keith Byars (RB) at Redskins (W)         120 (12, 3)         11/4/73         Charle Young* (TE) at Aedskins (L)         108 (8, 2)           9/17/89         Keith Byars (RB) at Redskins (L)         103 (9, 0)         9/30/73         Norm Bulach vs. Redskins (L)         109 (6, 1)           12/2/		Roy Green vs. Steelers (W)	114 (6, 0)		Harold Carmichael vs. Cardinals (L)	126 (7, 1)
1/5/91         Keith.Jackson [TE] vs. Redskins [L]         116 (5, 0)         11/9/75         Charles Smith vs. Cardinals [L]         102 (7, 0)           12/16/90         Fred Barnett* vs. Packers (W)         108 (5, 0)         12/8/74         Charles Smith vs. Cardinals [L]         103 (9, 1)           12/2/90         Fred Barnett* vs. Wikings (W)         112 (2, 1)         11/17/74         Charle Young (TE] at Redskins [L]         101 (7, 0)           11/25/90         Keith Byars (RB) vs. Giants (W)         128 (8, 0)         12/16/73         Harold Carmichael at Redskins [L]         104 (5, 1)           9/30/90         Keith Byars (RB) at Saints (L)         109 (6, 0)         12/2/73         Charle Young* (TE] at Redskins (L)         114 (4, 1)           10/2/89         Cris Carter at Bears (L)         113 (8, 0)         11/1/173         Harold Carmichael vs. Falcons (L)         105 (6, 1)           9/17/89         Keith Byars (RB] at Redskins (W)         126 (1, 2)         11/1/173         Harold Carmichael at Cardinals (W)         187 (12, 2)           12/31/88         Keith Byars (RB] at Bears (L)         103 (9, 0)         9/30/73         Norm Bulaich vs. Redskins (L)         109 (6, 1)           12/2/178         Keith Byars (RB) at Bears (L)         103 (9, 0)         9/30/73         Norm Bulaich vs. Redskins (L)         109 (6, 1)           12/31/88 <td></td> <td></td> <td></td> <td></td> <td></td> <td></td>						
12/16/90       Fred Barnett* vs. Packers (W)       108 (5, 0)       12/8/74       Charle Young (TE) at Giants (W)       103 (9, 1)         12/2/90       Fred Barnett* at Bills (L)       112 (2, 1)       11/17/74       Charle Young (TE) vs. Cardinals (L)       101 (7, 0)         11/25/90       Keith Byars (RB) vs. Giants (W)       128 (8, 0)       12/16/73       Harold Carmichael at Redskins (L)       104 (5, 1)         9/30/90       Keith Byars (RB) at Saints (L)       109 (6, 0)       12/2/73       Charle Young* (TE) at Advers (L)       112 (6, 1)         12/18/80       Keith Byars (RB) at Saints (L)       109 (6, 0)       12/2/73       Charle Young* (TE) at Advers (L)       113 (4, 1)         9/17/89       Keith Byars (RB) at Redskins (W)       130 (8, 0)       11/11/73       Harold Carmichael vs. Falcons (L)       105 (6, 1)         9/17/89       Keith Jackos (TE) at Redskins (W)       126 (1)       10/14/73       Harold Carmichael at Cardinals (W)       187 (12, 2)         11/3/17/8       Keith Jackos (TE) at Redskins (W)       126 (5, 1)       10/14/73       Harold Carmichael at Cardinals (L)       100 (5, 1)         12/3/188       Keith Jackos (TE) at Redskins (L)       105 (4, 1)       10/2/72       Harold Jackson vs. Broks (L)       100 (5, 1)         12/2/378       Mike Quick at Redskins (L)       105 (4, 1)       11/2						
12/2/90       Fred Barnett* at Bills [L]       112 [2, 1]       11/17/74       Charle Young (TE) vs. Cardinals [L]       101 [7, 0]         11/25/90       Keith Byars (RB) vs. Giants (W)       114 [4, 1]       12/16/73       Charle Young* (TE) at Redskins [L]       104 [5, 1]         9/30/90       Keith Byars (RB) vs. Cotts [L]       133 [12, 0]       12/16/73       Harotd Carmichael at Redskins [L]       104 [5, 1]         10/2/89       Cris Carter at Bears [L]       109 [6, 0]       12/2/73       Charle Young* (TE) at A9ers [L]       113 [4, 1]         9/17/89       Keith Byars (RB) at Redskins (W)       130 [8, 0]       11/11/73       Harotd Carmichael vs. Falcons [L]       105 [6, 1]         9/17/89       Keith Jackson (TE] at Redskins [W)       126 [12, 3]       11/4/73       Harotd Carmichael vs. Falcons [L]       106 [6, 1]         9/10/89       Mike Quick vs. Seahawks (W)       140 [6, 1]       10/14/73       Harotd Carmichael at Cardinals (W)       187 [12, 2]         12/31/88       Keith Jackson* (TE] at Bears [L]       103 [9, 0]       9/30/73       Norm Bulaich vs. Redskins [L]       109 [6, 1]         10/10/88       Cris Carter vs. Giants (W)       162 [5, 1]       12/17/72       Harotd Carmichael at Garinals [L]       100 [5, 1]         9/18/80       Mike Quick at Redskins [L]       105 [6, 1]       12/17/74						
11/25/90       Keith Byars (RB) vs. Giants (W)       128 (8, 0)       12/16/73       Harold Carmichael at Redskins (L)       111 (4, 0)         10/15/90       Fred Barnett" vs. Vikings (W)       113 (1, 0)       12/16/73       Harold Carmichael vs. Jets (W)       104 (5, 1)         9/30/90       Keith Byars (RB) vs. Cotts (L)       133 (12, 0)       12/2/73       Charle Young* (TE) at Redskins (L)       104 (6, 1)         10/2/89       Cris Carter at Bears (L)       109 (6, 0)       12/2/73       Charle Young* (TE) at Aedyskins (L)       113 (4, 1)         9/17/89       Keith Byars (RB) at Redskins (W)       126 (12, 3)       11/1/73       Harold Carmichael vs. Falcons (L)       105 (6, 1)         9/17/89       Keith Jackson (TE) at Redskins (W)       126 (12, 3)       11/4/73       Charle Young* (TE) vs. Patriots (W)       108 (8, 2)         9/10/89       Mike Quick vs. Seahawks (W)       140 (6, 1)       10/14/73       Harold Carmichael at Cardinals (W)       108 (8, 2)         12/31/88       Keith Jackson* (TE) at Bears (L)       103 (7, 0)       9/30/73       Norm Bulaich vs. Redskins (L)       109 (6, 1)         12/20/87       Mike Quick at Redskins (L)       105 (4, 1)       11/2/7/2       Harold Carmichael at Giants (T)       103 (5, 1)         12/20/87       Mike Quick at Patriots (W) OT       121 (5, 2)       9/24/72 </td <td></td> <td></td> <td></td> <td></td> <td></td> <td></td>						
10/15/90       Fred Barnett* vs. Vikings (W)       114 (4, 1)       12/16/73       Charle Young* (TE) at Redskins (L)       104 (5, 1)         19/30/90       Keith Byars (RB) vs. Colts (L)       103 (12, 0)       12/9/73       Charle Young* (TE) at Agers (L)       114 (4, 1)         12/18/89       Keith Byars (RB) at Saints (L)       109 (6, 0)       12/2/73       Charle Young* (TE) at Agers (L)       113 (4, 1)         10/2/89       Cris Carter at Bears (L)       113 (8, 0)       11/11/73       Charle Young* (TE) at Cowboys (L)       113 (4, 1)         9/17/89       Keith Jackson (TE) at Redskins (W)       126 (12, 3)       11/4/73       Harold Carmichael vs. Falcons (L)       108 (8, 2)         9/10/89       Mike Quick vs. Seahawks (W)       140 (6, 1)       10/14/73       Harold Carmichael at Carinals (W)       187 (12, 2)         12/31/88       Keith Byars (RB) at Bears (L)       103 (9, 0)       9/30/73       Norm Bulaich vs. Redskins (L)       109 (6, 1)         10/10/88       Keith Jackson* (TE) at Bears (L)       105 (4, 1)       11/2/772       Harold Carmichael at Gaints (T)       103 (5, 1)         10/10/88       Mike Quick at Redskins (L)       105 (4, 1)       11/2/6/72       Harold Jackson vs. Giants (L)       138 (7, 0)         11/2/9/78       Mike Quick at Patriots (M) OT       121 (5, 2)       9/24/72					-	
9/30/90       Keith Byars (RB) vs. Colts (L)       133 [12, 0]       12/9/73       Harold Carmichael vs. Jets (W)       146 (5, 1)         12/18/89       Keith Byars (RB) at Saints (L)       109 (6, 0)       12/2/73       Charle Young* (TE) at 49ers (L)       112 (6, 1)         10/2/89       Cris Carter at Bears (L)       113 (8, 0)       11/18/73       Charle Young* (TE) at 409bys (L)       105 (6, 1)         9/17/89       Keith Byars (RB) at Redskins (W)       126 (12, 3)       11/4/73       Charle Young* (TE) at vobys (L)       108 (8, 2)         9/10/89       Mike Quick vs. Seahawks (W)       140 (6, 1)       10/14/73       Harold Carmichael at Cardinals (W)       187 (12, 2)         12/31/88       Keith Byars (RB) at Bears (L)       103 (9, 0)       9/30/73       Norm Bulaich vs. Redskins (L)       109 (6, 1)         10/10/88       Cris Carter vs. Giants (W)       162 (5, 1)       12/17/72       Harold Carmichael at Cardinals (L)       100 (5, 1)         11/2/0/87       Mike Quick at Redskins (L)       105 (4, 1)       11/26/72       Harold Jackson vs. Giants (L)       100 (5, 1)         11/2/0/87       Mike Quick at Patriots (W) OT       121 (5, 2)       9/24/72       Harold Jackson at Giants (L)       138 (9, 0)         11/2/9/87       Mike Quick at Ariers (L) OT       135 (7, 0)       9/21/72       Harold Jacks						
12/18/89       Keith Byars (RB) at Saints (L)       109 (6, 0)       12/2/73       Charle Young* (TE) at 49ers (L)       112 (6, 1)         10/2/89       Cris Carter at Bears (L)       113 (8, 0)       11/18/73       Charle Young* (TE) at 49ers (L)       113 (4, 1)         9/17/89       Keith Byars (RB) at Redskins (W)       130 (8, 0)       11/11/73       Harold Carmichael vs. Falcons (L)       105 (6, 1)         9/10/89       Mike Quick vs. Seahawks (W)       140 (6, 1)       10/14/73       Harold Carmichael at Cardinals (W)       187 (12, 2)         12/31/88       Keith Jackson* (TE) at Bears (L)       103 (9, 0)       9/30/73       Norm Bulaich vs. Redskins (L)       109 (6, 1)         11/2/1788       Keith Jackson* (TE) at Bears (L)       103 (9, 0)       9/32/73       Harold Carmichael at Giants (T)       103 (5, 1)         10/10/80       Cris Carter vs. Giants (W)       162 (5, 1)       12/17/72       Harold Carmichael at Giants (L)       100 (5, 1)         11/2/077       Mike Quick at Redskins (L)       105 (4, 1)       11/2/6/72       Harold Jackson vs. Giants (L)       103 (7, 1)         11/2/0787       Mike Quick at Patriots (W) OT       121 (5, 2)       9/24/72       Harold Jackson vs. Giants (L)       131 (7, 1)         10/11/87       Keith Jackers (L) OT       125 (5, 1)       12/17/11       Harold Jackso						
10/2/89       Cris Carter at Bears [L]       113 (8, 0)       11/18/73       Charle Young* (TE) at Cowboys [L)       113 (4, 1)         9/17/89       Keith Byars (RB) at Redskins (W)       130 (8, 0)       11/11/73       Harold Carmichael vs. Falcons (L)       105 (6, 1)         9/10/89       Mike Quick vs. Seahawks (W)       126 (12, 3)       11/14/73       Harold Carmichael at Cardinals (W)       108 (8, 2)         9/10/89       Mike Quick vs. Seahawks (W)       140 (6, 1)       10/14/73       Harold Carmichael at Cardinals (W)       187 (12, 2)         12/31/88       Keith Byars (RB) at Bears (L)       103 (9, 0)       9/30/73       Norm Bulaich vs. Redskins (L)       109 (6, 1)         12/31/88       Keith Jackson* (TE) at Bears (L)       103 (9, 0)       9/30/73       Norm Bulaich vs. Redskins (L)       109 (6, 1)         12/31/88       Keith Jackson (TE) at Bears (L)       102 (5, 1)       12/20/72       Harold Carmichael at Giants (I)       103 (5, 0)         9/10/88       Mike Quick at Redskins (L)       105 (4, 1)       11/26/72       Harold Carmichael at Giants (L)       100 (5, 1)         12/20/87       Mike Quick at Patriots (W) OT       123 (5, 1)       11/2/72       Harold Jackson vs. Giants (L)       131 (7, 1)         10/18/87       Otis Grant at Packers (L) OT       123 (5, 1)       12/1/72       Harol						
9/17/89       Keith Byars (RB) at Redskins (W)       130 (8, 0)       11/11/73       Harold Carmichael vs. Falcons (L)       105 (6, 1)         9/17/89       Keith Jackson (TE) at Redskins (W)       126 (12, 3)       11/1/73       Charle Young* (TE) vs. Patriots (W)       108 (8, 2)         9/10/89       Mike Quick vs. Seahawks (W)       140 (6, 1)       10/14/73       Harold Carmichael at Cardinals (W)       187 (12, 2)         12/31/88       Keith Byars (RB) at Bears (L)       103 (9, 0)       9/30/73       Norm Bulaich vs. Redskins (L)       109 (6, 1)         12/31/88       Keith Jackson* (TE) at Bears (L)       142 (7, 0)       9/23/73       Harold Carmichael at Giants (L)       109 (5, 1)         10/10/88       Cris Carter vs. Giants (W)       142 (5, 1)       12/17/72       Harold Jackson at Giants (L)       100 (5, 1)         11/2/087       Mike Quick at Patriots (W) OT       121 (5, 2)       9/24/72       Harold Jackson vs. Giants (L)       131 (7, 1)         10/11/87       Kevin Bowman at Cowboys (L)       123 (5, 1)       12/17/72       Harold Jackson at Cowboys (L)       161 (9, 0)         10/11/87       Kevin Bowman at Cowboys (L)       123 (5, 1)       12/19/71       Harold Jackson at Cardinals (W)       109 (4, 1)         11/30/86       Mike Quick vs. Cardinals (T) OT       127 (5, 0)       12/12/71 <t< td=""><td></td><td></td><td></td><td></td><td></td><td></td></t<>						
9/17/89Keith Jackson (TE) at Redskins (W)126 [12, 3]11/4/73Charle Young* (TE) vs. Patriots (W)108 [8, 2]9/10/89Mike Quick vs. Seahawks (W)140 [6, 1]10/14/73Harold Carmichael at Cardinals (W)187 [12, 2]12/31/88Keith Byars (RB) at Bears (L)103 [9, 0]9/30/73Norm Bulaich vs. Redskins (L)109 [6, 1]12/31/88Keith Jackson* (TE) at Bears (L)102 [5, 1]12/17/72Harold Carmichael at Giants (T)103 [5, 1]10/10/88Cris Carter vs. Giants (W)162 [5, 1]12/17/72Harold Jackson at Giants (L)105 [5, 1]12/20/87Mike Quick at Redskins (L)105 [4, 1]11/26/72Harold Jackson vs. Giants (L)138 [7, 0]11/29/87Mike Quick at Patriots (W) OT121 [5, 2]9/24/72Harold Jackson vs. Browns (L)131 [7, 1]10/18/87Otis Grant at Packers (L) OT135 [7]09/17/72Harold Jackson vs. Cardinals (W)145 [7, 1]12/7/86Mike Quick vs. Cardinals (T) OT127 [5, 0]12/19/71Harold Jackson vs. Cardinals (W)109 [4, 1]11/30/86Mike Quick vs. Nikings (L)127 [5, 0]11/22/71Harold Jackson vs. Cardinals (W)109 [4, 1]12/17/86Mike Quick vs. Vikings (L)127 [8, 1]9/19/71Ben Hawkins at Bengals (L)118 [7, 2]11/10/85Mike Quick vs. Falcons (W)145 [3, 1]11/17/0Ben Hawkins at Cowboys (L)105 [2, 1]11/385Mike Quick vs. Falcons (W)145 [3, 1]11/17/0Ben Hawkins vs. Redskins (L)194 (7, 2] </td <td></td> <td></td> <td></td> <td></td> <td></td> <td></td>						
9/10/89Mike Quick vs. Seahawks (W)140 (6, 1)10/14/73Harold Carmichael at Cardinals (W)187 (12, 2)12/31/88Keith Byars (RB) at Bears [L)103 (9, 0)9/30/73Norm Bulaich vs. Redskins [L)109 (6, 1)12/31/88Keith Jackson* (TE) at Bears (L)162 (5, 1)12/17/72Harold Carmichael at Giants (T)103 (5, 1)10/10/88Cris Carter vs. Giants (W)162 (5, 1)12/17/72Harold Carmichael at Cardinals (L)100 (5, 1)10/10/88Mike Quick at Redskins (L)105 (4, 1)11/26/72Harold Jackson at Giants (L)152 (5, 1)12/20/87Mike Quick at Patriots (W) 0T121 (5, 2)9/24/72Harold Jackson vs. Giants (L)138 (9, 0)11/29/87Mike Quick at Patriots (W) 0T123 (5, 1)12/19/71Harold Jackson vs. Browns (L)131 (7, 1)10/11/87Kevin Bowman at Cowboys (L)123 (5, 1)12/19/71Harold Jackson at Cowboys (L)161 (9, 0)10/11/87Kevin Bowman at Cowboys (L)127 (5, 0)12/12/71Harold Jackson vs. Cardinals (W)109 (4, 1)11/30/86Mike Quick vs. Cardinals (W) 0T145 (8, 3)11/28/71Ben Hawkins vs. Redskins (L)126 (7, 0)9/21/86Kenny Jackson vs. Broncos (L)127 (5, 1)11/21/71Harold Jackson at Giants (W)117 (8, 1)12/1/85Mike Quick vs. Falcons (W)145 (3, 1)10/11/70Ben Hawkins at Bengals (L)118 (7, 2)11/30/85Mike Quick vs. Bills (W)117 (8, 1)12/16/9Ben Hawkins vs. Redskins (L)119 (4, 1)1						
12/31/88Keith Byars (RB) at Bears (L)103 (9, 0)9/30/73Norm Bulaich vs. Redskins (L)109 (6, 1)12/31/88Keith Jackson* (TE) at Bears (L)142 (7, 0)9/23/73Harold Carmichael at Giants (T)103 (5, 1)10/10/88Cris Carter vs. Giants (W)162 (5, 1)12/17/72Harold Carmichael at Cardinals (L)100 (5, 1)9/18/88Mike Quick at Redskins (L)105 (4, 1)11/26/72Harold Jackson vs. Giants (L)138 (9, 0)12/20/87Mike Quick at Patriots (W) OT121 (5, 2)9/24/72Harold Jackson vs. Giants (L)131 (7, 1)10/18/87Otis Grant at Packers (L) OT135 (7, 0)9/17/72Harold Jackson at Cowboys (L)161 (9, 0)10/11/87Kevin Bowman at Cowboys (L)123 (5, 1)12/12/71Harold Jackson at Giants (W)145 (7, 1)12/7/86Mike Quick vs. Cardinals (T) OT127 (5, 0)12/12/71Harold Jackson vs. Cardinals (W)109 (4, 1)11/30/86Mike Quick vs. Broncos (L)127 (5, 1)11/21/71Harold Jackson at Cardinals (W)109 (4, 1)12/1/85Mike Quick vs. Falcons (W)145 (3, 1)11/21/71Harold Jackson at Cardinals (W)117 (8, 1)12/1/85Mike Quick vs. Falcons (W)145 (3, 1)11/170Ben Hawkins at Bengals (L)118 (7, 2)11/10/85Mike Quick vs. Falcons (W)145 (6, 1)10/11/70Harold Jackson at Giants (L)194 (7, 2)10/27/85Mike Quick vs. Schons (W)134 (6, 1)11/21/69Ben Hawkins vs. Redskins (L)119 (4, 1)10/286						
12/31/88Keith Jackson* (TE) at Bears (L)142 (7, 0)9/23/73Harold Carmichael at Giants (T)103 (5, 1)10/10/88Cris Carter vs. Giants (W)162 (5, 1)12/17/72Harold Carmichael at Cardinals (L)100 (5, 1)9/18/88Mike Quick at Redskins (L)105 (4, 1)11/26/72Harold Jackson vs. Giants (L)152 (5, 1)12/20/87Mike Quick at Patriots (W) 0T121 (5, 2)9/24/72Harold Jackson vs. Giants (L)138 (9, 0)11/29/87Mike Quick at Patriots (W) 0T121 (5, 2)9/24/72Harold Jackson vs. Browns (L)131 (7, 1)10/18/87Otis Grant at Packers (L) 0T135 (7, 0)9/17/72Harold Jackson at Giants (W)145 (7, 1)10/11/87Kevin Bowman at Cowboys (L)123 (5, 1)12/19/71Harold Jackson vs. Cardinals (W)145 (7, 1)11/30/86Mike Quick vs. Cardinals (T) 0T127 (5, 0)12/12/71Harold Jackson vs. Cardinals (W)109 (4, 1)11/30/86Mike Quick vs. Broncos (L)127 (5, 1)11/21/71Harold Jackson vs. Cardinals (W)109 (4, 1)11/30/86Mike Quick vs. Falcons (L)127 (5, 1)11/21/71Harold Jackson vs. Cardinals (W)117 (8, 1)11/10/85Mike Quick vs. Falcons (W)145 (3, 1)11/17/70Ben Hawkins at Cardinals (W)117 (8, 1)11/12/85Mike Quick at 49ers (L)146 (6, 1)10/11/70Harold Jackson at Giants (L)105 (2, 1)11/20/85Kenny Jackson vs. Cowboys (W)134 (6, 1)11/13/369Gary Ballman at Saints (L)112 (4, 0) <td< td=""><td></td><td></td><td></td><td></td><td></td><td></td></td<>						
9/18/88Mike Quick at Redskins [L]105 [4, 1]11/26/72Harold Jackson at Giants [L]152 [5, 1]12/20/87Mike Quick at Jets [W]148 [6, 2]10/2/72Harold Jackson vs. Giants [L]138 [9, 0]11/29/87Mike Quick at Patriots [W] 0T121 [5, 2]9/24/72Harold Jackson vs. Browns [L]131 [7, 1]10/18/87Otis Grant at Packers [L] 0T135 [7, 0]9/17/72Harold Jackson at Cowboys [L]161 [9, 0]10/11/87Kevin Bowman at Cowboys [L]123 [5, 1]12/19/71Harold Jackson at Giants [W]145 [7, 1]12/7/86Mike Quick vs. Cardinals [T] 0T127 [5, 0]12/12/71Harold Jackson vs. Cardinals [W]109 [4, 1]11/30/86Mike Quick vs. Cardinals [T] 0T127 [5, 1]11/28/71Ben Hawkins vs. Redskins [L]126 [7, 0]9/21/86Kenny Jackson vs. Broncos [L]127 [5, 1]11/27/11Harold Jackson at Cardinals [W]117 [8, 1]12/185Mike Quick vs. Vikings [L]127 [5, 1]11/21/71Harold Jackson at Cardinals [W]117 [8, 1]12/185Mike Quick vs. Falcons (W)145 [3, 1]11/1/70Ben Hawkins at Bengals [L]118 [7, 2]11/30/85Mike Quick vs. Bills (W)117 [8, 1]12/769Ben Hawkins vs. Redskins [L]194 [7, 2]10/27/85Mike Quick at 49ers [L]124 [6, 1]11/30/69Gary Ballman at Saints [L]119 [4, 1]10/13/85Herman Hunter* [RB] vs. Cardinals (W)120 [6, 1]11/23/69Harold Jackson at Cardinals [W]127 [8, 0]10/6/85John	12/31/88			9/23/73	Harold Carmichael at Giants (T)	
12/20/87Mike Quick at Jets (W)148 (6, 2)10/2/72Harold Jackson vs. Giants (L)138 (9, 0)11/29/87Mike Quick at Patriots (W) OT121 (5, 2)9/24/72Harold Jackson vs. Browns (L)131 (7, 1)10/18/87Otis Grant at Packers (L) OT135 (7, 0)9/17/72Harold Jackson at Cowboys (L)161 (9, 0)10/11/87Kevin Bowman at Cowboys (L)123 (5, 1)12/19/71Harold Jackson at Giants (W)145 (7, 1)12/7/86Mike Quick vs. Cardinals (T) OT127 (5, 0)12/12/171Harold Jackson vs. Cardinals (W)109 (4, 1)11/30/86Mike Quick at Raiders (W) OT145 (8, 3)11/28/71Ben Hawkins vs. Redskins (L)126 (7, 0)9/21/86Kenny Jackson vs. Broncos (L)127 (5, 1)11/1/171Harold Jackson at Cardinals (W)117 (8, 1)12/185Mike Quick vs. Vikings (L)127 (8, 1)9/19/71Ben Hawkins at Bengals (L)118 (7, 2)11/10/85Mike Quick vs. Falcons (W)145 (3, 1)11/1/70Ben Hawkins vs. Redskins (L)105 (2, 1)11/2/765Mike Quick vs. Bills (W)147 (8, 1)12/7/69Ben Hawkins vs. Redskins (L)112 (4, 0)10/27/85Mike Quick vs. Bills (W)134 (6, 1)11/30/69Gary Ballman at Saints (L)112 (4, 0)10/286Kenny Jackson vs. Cowboys (W)134 (6, 1)11/23/69Harold Jackson at Cardinals (W)127 (8, 0)10/286Kenny Jackson vs. Cowboys (W)134 (6, 1)11/23/69Harold Jackson at Cardinals (W)127 (8, 0)10/6/85John Spagnol	10/10/88	Cris Carter vs. Giants (W)	162 (5, 1)	12/17/72	Harold Carmichael at Cardinals (L)	100 (5, 1)
11/29/87Mike Quick at Patriots (W) OT121 (5, 2)9/24/72Harold Jackson vs. Browns (L)131 (7, 1)10/18/87Otis Grant at Packers (L) OT135 (7, 0)9/17/72Harold Jackson at Cowboys (L)161 (9, 0)10/11/87Kevin Bowman at Cowboys (L)123 (5, 1)12/19/71Harold Jackson at Giants (W)145 (7, 1)12/7/86Mike Quick vs. Cardinals (T) OT127 (5, 0)12/12/71Harold Jackson vs. Cardinals (W)109 (4, 1)11/30/86Mike Quick at Raiders (W) OT145 (8, 3)11/28/71Ben Hawkins vs. Redskins (L)126 (7, 0)9/21/86Kenny Jackson vs. Broncos (L)127 (5, 1)11/21/71Harold Jackson at Cardinals (W)117 (8, 1)12/185Mike Quick vs. Vikings (L)127 (8, 1)9/19/71Ben Hawkins at Bengals (L)118 (7, 2)11/10/85Mike Quick vs. Falcons (W)145 (3, 1)11/170Ben Hawkins at Cowboys (L)105 (2, 1)11/2/785Mike Quick at 49ers (L)146 (6, 1)10/11/70Harold Jackson at Giants (L)194 (7, 2)10/27/85Mike Quick vs. Bills (W)117 (8, 1)12/7/69Ben Hawkins vs. Redskins (L)112 (4, 0)10/20/85Kenny Jackson vs. Cowboys (W)134 (6, 1)11/30/69Gary Ballman at Saints (L)112 (4, 0)10/27/85John Spagnola (TE) at Saints (L)124 (12, 2)11/9/69Harold Jackson at Cardinals (W)127 (8, 0)10/6/85John Spagnola (TE) at Saints (L)135 (7, 1)10/26/69Harold Jackson at Cowboys (L)107 (3, 1)12/16/84Mi						
10/18/87Otis Grant at Packers (L) OT135 (7, 0)9/17/72Harold Jackson at Cowboys (L)161 (9, 0)10/11/87Kevin Bowman at Cowboys (L)123 (5, 1)12/19/71Harold Jackson at Giants (W)145 (7, 1)12/7/86Mike Quick vs. Cardinals (T) OT127 (5, 0)12/12/71Harold Jackson vs. Cardinals (W)109 (4, 1)11/30/86Mike Quick at Raiders (W) OT145 (8, 3)11/28/71Ben Hawkins vs. Redskins (L)126 (7, 0)9/21/86Kenny Jackson vs. Broncos (L)127 (5, 1)11/21/71Harold Jackson at Cardinals (W)117 (8, 1)12/1/85Mike Quick vs. Vikings (L)127 (8, 1)9/19/71Ben Hawkins at Bengals (L)118 (7, 2)11/10/85Mike Quick vs. Falcons (W)145 (3, 1)11/1/70Ben Hawkins at Cowboys (L)105 (2, 1)11/3/85Mike Quick at 49ers (L)146 (6, 1)10/11/70Harold Jackson at Giants (L)194 (7, 2)10/27/85Mike Quick vs. Bills (W)117 (8, 1)12/7/69Ben Hawkins vs. Redskins (L)112 (4, 0)10/20/85Kenny Jackson vs. Cowboys (W)134 (6, 1)11/30/69Gary Ballman at Saints (L)112 (4, 0)10/6/85John Spagnola (TE) at Saints (L)124 (12, 2)11/9/69Harold Jackson at Cardinals (W)127 (8, 0)12/16/84Mike Quick at Falcons (L)135 (7, 1)10/26/69Harold Jackson at Cowboys (L)107 (3, 1)11/25/84John Spagnola (TE) vs. Cowboys (L)134 (11, 0)10/19/69Harold Jackson at Colts (L)136 (6, 0)12/2/84John						
10/11/87Kevin Bowman at Cowboys (L)123 (5, 1)12/19/71Harold Jackson at Giants (W)145 (7, 1)12/7/86Mike Quick vs. Cardinals (T) OT127 (5, 0)12/12/71Harold Jackson vs. Cardinals (W)109 (4, 1)11/30/86Mike Quick at Raiders (W) OT145 (8, 3)11/28/71Ben Hawkins vs. Redskins (L)126 (7, 0)9/21/86Kenny Jackson vs. Broncos (L)127 (5, 1)11/21/71Harold Jackson at Cardinals (W)117 (8, 1)12/1/85Mike Quick vs. Vikings (L)127 (8, 1)9/19/71Ben Hawkins at Bengals (L)118 (7, 2)11/10/85Mike Quick vs. Falcons (W)145 (3, 1)11/1/70Ben Hawkins at Cowboys (L)105 (2, 1)11/3/85Mike Quick at 49ers (L)146 (6, 1)10/11/70Harold Jackson at Giants (L)194 (7, 2)10/27/85Mike Quick vs. Bills (W)117 (8, 1)12/7/69Ben Hawkins vs. Redskins (L)112 (4, 0)10/20/85Kenny Jackson vs. Cowboys (W)134 (6, 1)11/30/69Gary Ballman at Saints (L)112 (4, 0)10/3/85Herman Hunter* (RB) vs. Cardinals (W)120 (6, 1)11/23/69Harold Jackson at Redskins (T)112 (8, 0)12/16/84Mike Quick at Falcons (L)135 (7, 1)10/26/69Harold Jackson vs. Saints (W)105 (6, 0)12/2/84John Spagnola (TE) vs. Cowboys (L)135 (7, 1)10/26/69Harold Jackson at Cowboys (L)107 (3, 1)11/25/84Mike Quick at Cardinals (L)107 (8, 1)10/13/69Harold Jackson at Colts (L)138 (8, 1)						
12/7/86Mike Quick vs. Cardinals (T) OT127 (5, 0)12/12/71Harold Jackson vs. Cardinals (W)109 (4, 1)11/30/86Mike Quick at Raiders (W) OT145 (8, 3)11/28/71Ben Hawkins vs. Redskins (L)126 (7, 0)9/21/86Kenny Jackson vs. Broncos (L)127 (5, 1)11/21/71Harold Jackson at Cardinals (W)117 (8, 1)12/1/85Mike Quick vs. Vikings (L)127 (8, 1)9/19/71Ben Hawkins at Bengals (L)118 (7, 2)11/10/85Mike Quick vs. Falcons (W)145 (3, 1)11/170Ben Hawkins at Cowboys (L)105 (2, 1)11/3/85Mike Quick at 49ers (L)146 (6, 1)10/11/70Harold Jackson at Giants (L)194 (7, 2)10/27/85Mike Quick vs. Bills (W)117 (8, 1)12/7/69Ben Hawkins vs. Redskins (L)112 (4, 0)10/20/85Kenny Jackson vs. Cowboys (W)134 (6, 1)11/23/69Gary Ballman at Saints (L)119 (4, 1)10/13/85Herman Hunter* (RB) vs. Cardinals (W)120 (6, 1)11/23/69Harold Jackson at Cardinals (W)127 (8, 0)12/16/84Mike Quick at Falcons (L)135 (7, 1)10/26/69Harold Jackson at Redskins (T)112 (8, 0)12/2/84John Spagnola (TE) vs. Cowboys (L)114 (11, 0)10/19/69Harold Jackson at Cowboys (L)107 (3, 1)11/25/84Mike Quick at Cardinals (L)107 (8, 1)10/13/69Harold Jackson at Colts (L)138 (8, 1)					-	
11/30/86Mike Quick at Raiders (W) OT145 (8, 3)11/28/71Ben Hawkins vs. Redskins (L)126 (7, 0)9/21/86Kenny Jackson vs. Broncos (L)127 (5, 1)11/21/71Harold Jackson at Cardinals (W)117 (8, 1)12/1/85Mike Quick vs. Vikings (L)127 (8, 1)9/19/71Ben Hawkins at Bengals (L)118 (7, 2)11/10/85Mike Quick vs. Falcons (W)145 (3, 1)11/170Ben Hawkins at Cowboys (L)105 (2, 1)11/3/85Mike Quick at 49ers (L)146 (6, 1)10/11/70Harold Jackson at Giants (L)194 (7, 2)10/27/85Mike Quick vs. Bills (W)117 (8, 1)12/7/69Ben Hawkins vs. Redskins (L)112 (4, 0)10/20/85Kenny Jackson vs. Cowboys (W)134 (6, 1)11/30/69Gary Ballman at Saints (L)119 (4, 1)10/13/85Herman Hunter* (RB) vs. Cardinals (W)120 (6, 1)11/23/69Harold Jackson at Redskins (T)112 (8, 0)12/16/84Mike Quick at Falcons (L)135 (7, 1)10/26/69Harold Jackson at Cowboys (L)105 (6, 0)12/2/84John Spagnola (TE) vs. Cowboys (L)114 (11, 0)10/19/69Harold Jackson at Cowboys (L)107 (3, 1)11/25/84Mike Quick at Cardinals (L)107 (8, 1)10/13/69Harold Jackson at Colts (L)107 (3, 1)11/25/84Mike Quick at Cardinals (L)107 (8, 1)10/13/69Harold Jackson at Colts (L)138 (8, 1)						
9/21/86Kenny Jackson vs. Broncos (L)127 (5, 1)11/21/71Harold Jackson at Cardinals (W)117 (8, 1)12/1/85Mike Quick vs. Vikings (L)127 (8, 1)9/19/71Ben Hawkins at Bengals (L)118 (7, 2)11/10/85Mike Quick vs. Falcons (W)145 (3, 1)11/170Ben Hawkins at Cowboys (L)105 (2, 1)11/3/85Mike Quick at 49ers (L)146 (6, 1)10/11/70Harold Jackson at Giants (L)194 (7, 2)10/27/85Mike Quick vs. Bills (W)117 (8, 1)12/7/69Ben Hawkins vs. Redskins (L)112 (4, 0)10/20/85Kenny Jackson vs. Cowboys (W)134 (6, 1)11/30/69Gary Ballman at Saints (L)119 (4, 1)10/13/85Herman Hunter* (RB) vs. Cardinals (W)120 (6, 1)11/23/69Harold Jackson at Redskins (T)112 (8, 0)10/6/85John Spagnola (TE) at Saints (L)124 (12, 2)11/9/69Harold Jackson at Cowboys (L)105 (6, 0)12/16/84Mike Quick at Falcons (L)135 (7, 1)10/26/69Harold Jackson at Cowboys (L)105 (6, 0)12/2/84John Spagnola (TE) vs. Cowboys (L)114 (11, 0)10/19/69Harold Jackson at Cowboys (L)107 (3, 1)11/25/84Mike Quick at Cardinals (L)107 (8, 1)10/13/69Harold Jackson at Colts (L)138 (8, 1)						
12/1/85Mike Quick vs. Vikings (L)127 (8, 1)9/19/71Ben Hawkins at Bengals (L)118 (7, 2)11/10/85Mike Quick vs. Falcons (W)145 (3, 1)11/1/70Ben Hawkins at Cowboys (L)105 (2, 1)11/3/85Mike Quick at 49ers (L)146 (6, 1)10/11/70Harold Jackson at Giants (L)194 (7, 2)10/27/85Mike Quick vs. Bills (W)117 (8, 1)12/7/69Ben Hawkins vs. Redskins (L)112 (4, 0)10/20/85Kenny Jackson vs. Cowboys (W)134 (6, 1)11/30/69Gary Ballman at Saints (L)119 (4, 1)10/13/85Herman Hunter* (RB) vs. Cardinals (W)120 (6, 1)11/23/69Harold Jackson at Cardinals (W)127 (8, 0)10/6/85John Spagnola (TE) at Saints (L)124 (12, 2)11/9/69Harold Jackson at Redskins (T)112 (8, 0)12/16/84Mike Quick at Falcons (L)135 (7, 1)10/26/69Harold Jackson at Cowboys (L)105 (6, 0)12/2/84John Spagnola (TE) vs. Cowboys (L)114 (11, 0)10/19/69Harold Jackson at Cowboys (L)107 (3, 1)11/25/84Mike Quick at Cardinals (L)107 (8, 1)10/13/69Harold Jackson at Colts (L)138 (8, 1)						
11/10/85Mike Quick vs. Falcons (W)145 (3, 1)11/1/70Ben Hawkins at Cowboys (L)105 (2, 1)11/3/85Mike Quick at 49ers (L)146 (6, 1)10/11/70Harold Jackson at Giants (L)194 (7, 2)10/27/85Mike Quick vs. Bills (W)117 (8, 1)12/7/69Ben Hawkins vs. Redskins (L)112 (4, 0)10/20/85Kenny Jackson vs. Cowboys (W)134 (6, 1)11/30/69Gary Ballman at Saints (L)119 (4, 1)10/13/85Herman Hunter* (RB) vs. Cardinals (W)120 (6, 1)11/23/69Harold Jackson at Cardinals (W)127 (8, 0)10/6/85John Spagnola (TE) at Saints (L)124 (12, 2)11/9/69Harold Jackson at Redskins (T)112 (8, 0)12/16/84Mike Quick at Falcons (L)135 (7, 1)10/26/69Harold Jackson at Cowboys (L)105 (6, 0)12/2/84John Spagnola (TE) vs. Cowboys (L)114 (11, 0)10/19/69Harold Jackson at Cowboys (L)107 (3, 1)11/25/84Mike Quick at Cardinals (L)107 (8, 1)10/13/69Harold Jackson at Colts (L)138 (8, 1)						
11/3/85Mike Quick at 49ers (L)146 (6, 1)10/11/70Harold Jackson at Giants (L)194 (7, 2)10/27/85Mike Quick vs. Bills (W)117 (8, 1)12/7/69Ben Hawkins vs. Redskins (L)112 (4, 0)10/20/85Kenny Jackson vs. Cowboys (W)134 (6, 1)11/30/69Gary Ballman at Saints (L)119 (4, 1)10/13/85Herman Hunter* (RB) vs. Cardinals (W)120 (6, 1)11/23/69Harold Jackson at Cardinals (W)127 (8, 0)10/6/85John Spagnola (TE) at Saints (L)124 (12, 2)11/9/69Harold Jackson at Redskins (T)112 (8, 0)12/16/84Mike Quick at Falcons (L)135 (7, 1)10/26/69Harold Jackson at Cowboys (L)105 (6, 0)12/2/84John Spagnola (TE) vs. Cowboys (L)114 (11, 0)10/19/69Harold Jackson at Cowboys (L)107 (3, 1)11/25/84Mike Quick at Cardinals (L)107 (8, 1)10/13/69Harold Jackson at Colts (L)138 (8, 1)		-				
10/27/85Mike Quick vs. Bills (W)117 (8, 1)12/7/69Ben Hawkins vs. Redskins (L)112 (4, 0)10/20/85Kenny Jackson vs. Cowboys (W)134 (6, 1)11/30/69Gary Ballman at Saints (L)119 (4, 1)10/13/85Herman Hunter* (RB) vs. Cardinals (W)120 (6, 1)11/23/69Harold Jackson at Cardinals (W)127 (8, 0)10/6/85John Spagnola (TE) at Saints (L)124 (12, 2)11/9/69Harold Jackson at Redskins (T)112 (8, 0)12/16/84Mike Quick at Falcons (L)135 (7, 1)10/26/69Harold Jackson vs. Saints (W)105 (6, 0)12/2/84John Spagnola (TE) vs. Cowboys (L)114 (11, 0)10/19/69Harold Jackson at Cowboys (L)107 (3, 1)11/25/84Mike Quick at Cardinals (L)107 (8, 1)10/13/69Harold Jackson at Colts (L)138 (8, 1)						
10/20/85         Kenny Jackson vs. Cowboys (W)         134 (6, 1)         11/30/69         Gary Ballman at Saints (L)         119 (4, 1)           10/13/85         Herman Hunter* (RB) vs. Cardinals (W)         120 (6, 1)         11/23/69         Harold Jackson at Cardinals (W)         127 (8, 0)           10/6/85         John Spagnola (TE) at Saints (L)         124 (12, 2)         11/9/69         Harold Jackson at Redskins (T)         112 (8, 0)           12/16/84         Mike Quick at Falcons (L)         135 (7, 1)         10/26/69         Harold Jackson vs. Saints (W)         105 (6, 0)           12/2/84         John Spagnola (TE) vs. Cowboys (L)         114 (11, 0)         10/19/69         Harold Jackson at Cowboys (L)         107 (3, 1)           11/25/84         Mike Quick at Cardinals (L)         107 (8, 1)         10/13/69         Harold Jackson at Colts (L)         138 (8, 1)						
10/13/85Herman Hunter* (RB) vs. Cardinals (W)120 (6, 1)11/23/69Harold Jackson at Cardinals (W)127 (8, 0)10/6/85John Spagnola (TE) at Saints (L)124 (12, 2)11/9/69Harold Jackson at Redskins (T)112 (8, 0)12/16/84Mike Quick at Falcons (L)135 (7, 1)10/26/69Harold Jackson vs. Saints (W)105 (6, 0)12/2/84John Spagnola (TE) vs. Cowboys (L)114 (11, 0)10/19/69Harold Jackson at Cowboys (L)107 (3, 1)11/25/84Mike Quick at Cardinals (L)107 (8, 1)10/13/69Harold Jackson at Colts (L)138 (8, 1)						
10/6/85         John Spagnola (TE) at Saints (L)         124 (12, 2)         11/9/69         Harold Jackson at Redskins (T)         112 (8, 0)           12/16/84         Mike Quick at Falcons (L)         135 (7, 1)         10/26/69         Harold Jackson vs. Saints (W)         105 (6, 0)           12/2/84         John Spagnola (TE) vs. Cowboys (L)         114 (11, 0)         10/19/69         Harold Jackson at Cowboys (L)         107 (3, 1)           11/25/84         Mike Quick at Cardinals (L)         107 (8, 1)         10/13/69         Harold Jackson at Colts (L)         138 (8, 1)					-	
12/16/84         Mike Quick at Falcons (L)         135 (7, 1)         10/26/69         Harold Jackson vs. Saints (W)         105 (6, 0)           12/2/84         John Spagnola (TE) vs. Cowboys (L)         114 (11, 0)         10/19/69         Harold Jackson at Cowboys (L)         107 (3, 1)           11/25/84         Mike Quick at Cardinals (L)         107 (8, 1)         10/13/69         Harold Jackson at Colts (L)         138 (8, 1)						
12/2/84       John Spagnola (TE) vs. Cowboys (L)       114 (11, 0)       10/19/69       Harold Jackson at Cowboys (L)       107 (3, 1)         11/25/84       Mike Quick at Cardinals (L)       107 (8, 1)       10/13/69       Harold Jackson at Colts (L)       138 (8, 1)						
11/25/84       Mike Quick at Cardinals (L)       107 (8, 1)       10/13/69       Harold Jackson at Colts (L)       138 (8, 1)						
* - denotes rookie <u>; Underline</u> - denotes playoff game	11/25/84			10/13/69		
					* - denotes rookie <u>; Underline</u> - denotes	playoff game

## ALL-TIME 100-YARD RECEIVING GAMES

Data			1 10/10//0		11/(0.0)
Date	Player/Opponent/Result	<u>Yds (Rec, TD)</u>	12/18/60	Tommy McDonald at Redskins (W)	116 (2, 2)
10/5/69	Gary Ballman vs. Cowboys (L)	108 (5, 0)	12/18/60	Timmy Brown (RB) at Redskins (W)	128 (5, 1)
9/28/69	Ben Hawkins vs. Steelers (W)	145 (7, 4)	12/18/60	Pete Retzlaff at Redskins (W)	110 (5, 1)
11/10/68	Fred Hill (TE) vs. Redskins (L)	114 (9, 0)	12/11/60	Timmy Brown (RB) at Steelers (L)	112 (3, 1)
10/27/68	Ben Hawkins at Steelers (L)	108 (7, 0)	12/4/60	Pete Retzlaff at Cardinals (W)	123 (5, 1)
10/6/68	Ben Hawkins at Redskins (L)	105 (6, 1)	11/20/60	Bobby Walston at Giants (W)	119 (6, 0)
9/29/68	Ben Hawkins vs. Cowboys (L)	103 (6, 0)	11/6/60	Tommy McDonald vs. Steelers (W)	141 (8, 3)
12/3/67	Ben Hawkins at Redskins (T)	151 (5, 2)	10/9/60	Pete Retzlaff vs. Cardinals (W)	132 (7, 2)
10/22/67	Ben Hawkins at Cardinals (L)	197 (6, 1)	12/6/59	Tommy McDonald at Redskins (W)	153 (9, 3)
10/15/67	Ben Hawkins vs. 49ers (L)	150 (6, 1)	11/15/59	Pete Retzlaff vs. Cardinals (W)	137 (5, 1)
10/1/67	Ben Hawkins vs. Steelers (W)	187 (8, 2)	10/25/59	Tommy McDonald at Cardinals (W)	122 (3, 2)
9/17/67	Gary Ballman vs. Redskins (W)	105 (4, 2)	10/4/59	Tommy McDonald vs. Giants (W)	133 (6, 3)
9/17/67	Ben Hawkins vs. Redskins (W)	100 (5, 0)	12/14/58	Tommy McDonald at Redskins (L)	148 (4, 0)
9/25/66	Pete Retzlaff (TE) vs. Giants (W)	120 (5, 1)	11/16/58	Bill Barnes (RB) vs. Cardinals (W)	109 (7, 0)
12/5/65	Ray Poage vs. Cowboys (L)	142 (5, 1)	10/26/58	Pete Retzlaff at Packers (L)	121 (6, 0)
12/5/65	Pete Retzlaff (TE) vs. Cowboys (L)	118 (6, 0)	10/14/56	Bobby Walston at Steelers (W)	108 (4, 1)
11/28/65	Pete Retzlaff (TE) at Cardinals (W)	148 (9, 3)	9/30/56	Bobby Walston at Rams (L)	115 (5, 0)
11/14/65	Pete Retzlaff (TE) vs. Redskins (W)	204 (7, 0)	12/11/55	Pete Pihos at Bears (L)	114 (11, 0)
11/7/65	Pete Retzlaff (TE) at Browns (L)	151 (7, 3)	12/4/55	Pete Pihos vs. Cardinals (W)	127 (10, 1)
10/17/65	Pete Retzlaff (TE) at Giants (L)	133 (6, 1)	11/27/55	Pete Pihos vs. Rams (L)	103 (6, 1)
9/26/65	Timmy Brown (RB) vs. Giants (L)	106 (8, 0)	11/13/55	Bill Stribling vs. Browns (W)	123 (6, 2)
9/19/65	Timmy Brown (RB) vs. Cardinals (W)	129 (7, 1)	11/6/55	Pete Pihos at Redskins (L)	119 (8, 1)
12/13/64	Pete Retzlaff (TE) at Cardinals (L)	106 (6, 1)	12/12/54	Pete Pihos vs. Giants (W)	119 (8, 1)
11/29/64	Pete Retzlaff (TE) at Browns (L)	100 (5, 1)	11/28/54	Jerry Williams (RB) vs. Redskins (W)	163 (6, 1)
11/8/64	Pete Retzlaff (TE) at Rams (L)	105 (6, 0)	11/7/54	Dom Moselle (RB) vs. Cardinals (W)	100 (7, 1)
10/25/64	Bill Mack at Steelers (W)	103 (8, 8)	10/23/54	Pete Pihos at Steelers (L)	111 (7, 1)
10/23/84			10/23/34	Pete Pihos at Redskins (W)	132 (9, 3)
10/4/04	Timmy Brown (RB) vs. Steelers (W)	110 (2, 2)	10/1//34		
9/20/64	Brown also 16-116-0TDs rushing	101 (0 1)		Jerry Williams (RB) at Cardinals (W)	166 (5, 1)
	Pete Retzlaff (TE) vs. 49ers (L)	121 (8, 1)	10/3/54	Bobby Walston at Cardinals (W)	110 (5, 3)
9/13/64	Pete Retzlaff (TE) vs. Giants (W)	139 (6, 1)	11/21/53	Pete Pihos vs. Cardinals (W)	113 (7, 0)
10/13/63	Tommy McDonald at Redskins (W)	139 (8, 2)	11/15/53	Pete Pihos vs. Colts (W)	118 (7, 1)
10/6/63	Pete Retzlaff (TE) vs. Cowboys (W)	107 (4, 0)	11/15/53	Bobby Walston vs. Colts (W)	110 (7, 0)
9/15/63	Tommy McDonald vs. Steelers (T)	179 (7, 2)	11/8/53	Bobby Walston vs. Giants (W)	176 (8, 2)
12/16/62	Tommy McDonald at Cardinals (L)	162 (4, 3)	11/8/53	Pete Pihos vs. Giants (W)	145 (7, 2)
12/16/62	Timmy Brown (RB) at Cardinals (L)	199 (5, 2)	10/25/53	Pete Pihos at Cardinals (W)	156 (8, 1)
12/9/62	Pete Retzlaff (TE) vs. Steelers (L)	122 (7, 2)	10/10/53	Bobby Walston at Browns (L)	110 (4, 0)
12/2/62	Pete Retzlaff (TE) at Redskins (W)	135 (8, 1)	12/7/52	Bud Grant vs. Dallas Texans (W)	203 (11, 2)
11/25/62	Tommy McDonald vs. Cowboys (W)	108 (3, 1)	11/30/52	Bud Grant at Cardinals (L)	186 (8, 1)
11/25/62	Pete Retzlaff (TE) vs. Cowboys (W)	113 (4, 0)	11/23/52	Bobby Walston at Browns (W)	121 (4, 1)
10/28/62	Timmy Brown (RB) at Vikings (L)	174 (5, 1)	10/12/52	Bud Grant vs. Steelers (W)	111 (5, 1)
10/21/62	Howard Cassady vs. Redskins (L)	133 (8, 2)	9/28/52	Bud Grant at Steelers (W)	135 (4, 1)
10/14/62	Tommy McDonald at Cowboys (L)	131 (7, 0)	10/21/51	Bobby Walston* at Giants (L)	118 (6, 2)
9/30/62	Tommy McDonald vs. Browns (W)	140 (6, 1)	10/22/50	Jack Ferrante at Steelers (W)	118 (5, 0)
9/23/62	Timmy Brown (RB) vs. Giants (L)	160 (9, 1)	10/15/50	Jack Ferrante at Colts (W)	103 (6, 0)
9/16/62	Pete Retzlaff (TE) vs. Cardinals (L)	126 (4, 0)	10/7/50	Jack Ferrante vs. Rams (W)	101 (4, 2)
12/17/61	Pete Retzlaff at Lions (W)	105 (9, 1)	11/13/49	Clyde Scott* (RB) at Redskins (W)	127 (4, 1)
12/10/61	Tommy McDonald vs. Giants (L)	237 (7, 2)	12/12/48	Jack Ferrante vs. Lions (W)	184 (7, 3)
11/26/61	Tommy McDonald vs. Cowboys (W)	131 (5, 3)	11/28/48	Pete Pihos vs. Steelers (W)	112 (7, 1)
11/5/61	Tommy McDonald vs. Bears (W)	109 (6, 1)	11/7/48	Pete Pihos at Giants (W)	128 (5, 2)
10/29/61	Tommy McDonald at Redskins (W)	141 (7, 1)	12/14/47	Pete Pihos* vs. Packers (W)	108 (4, 1)
10/29/61	Pete Retzlaff at Redskins (W)	125 (7, 2)	11/11/45	Jack Ferrante vs. Giants (W)	135 (5, 2)
10/1/61	Tommy McDonald vs. Cardinals (L)	187 (11, 0)	10/28/45	Jack Ferrante vs. Browns (W)	101 (5,1)
10/1/61	Bobby Walston vs. Cardinals (L)	127 (2, 0)			

## ALL-TIME 100-YARD RECEIVING GAMES

<u>Date</u>	Player/Opponent/Result	<u>Yds (Rec, TD)</u>
12/5/43	Tony Bova vs. Packers (L)	106 (3, 2)
11/1/42	Fred Meyer* at Redskins (L)	119 (4, 0)
12/1/40	Don Looney* at Redskins (L)	180 (14, 0)
10/26/40	Lester McDonald vs. Brook. Dodg. (L)	102 (6, 0)
9/22/40	Don Looney* at Rams (L)	129 (8, 2)
9/15/40	Don Looney* at Packers (L)	115 (8, 1)
11/19/39	Herschel Ramsey at Bears (L)	131 (8, 1)
9/11/38	Joe Carter vs. Redskins (L)	116 (6, 2)
11/14/37	Joe Carter at Packers (L)	139 (6, 1)

\* - denotes rookie<u>; Underline</u> - denotes playoff game

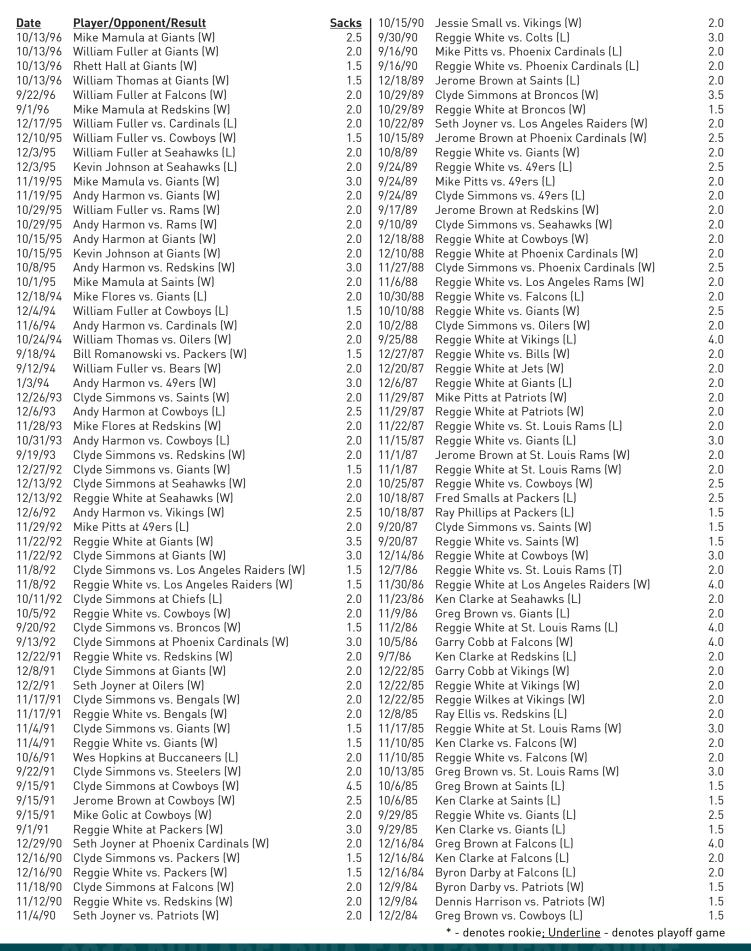
Μ	OST 100-YARD RECEIVING GAMES, Career
1.	Pete Retzlaff
2.	Harold Carmichael
	Mike Quick
4.	DeSean Jackson
5.	Tommy McDonald
6.	Fred Barnett
7.	Jeremy Maclin
9.	Pete Pihos
7.	Harold Jackson
	*includes playoff games
	includes playon games
м	OST 150-YARD RECEIVING GAMES, Career
1.	DeSean Jackson
2.	Jeremy Maclin
	Tommy McDonald
4.	Ben Hawkins
	Fred Barnett
Μ	OST 200-YARD RECEIVING GAMES, Career
1.	DeSean Jackson
	Kevin Curtis 1
	Pete Retzlaff
	Tommy McDonald1
	Bud Grant 1
<b>M</b>	OST 100-YARD RECEIVING GAMES, Season
1	Terrell Owens (2004)
2.	Irving Fryar (1997)
,	Mike Quick (1983)         6           (nine times) last by DeSean Jackson (2013)         5
4.	regular season only
	regular season only
C	ONSECUTIVE 100-YD RECEIVING GAMES
	PLAYER (YEAR) GAMES
1.	FLATER (TEAR)         GAMES           Terrell Owens (2004)         5
1.	Harold Jackson (last 2 in 1971, first 3 in 1972)5
3.	Mike Quick (1983)
3.	(seven times) last by Irving Fryar (1996) 3

5

## **ALL-TIME MULTI-SACK GAMES**

Date	Player/Opponent/Result	Sacks	12/31/06	Matt McCoy vs. Falcons (W)	2.0
9/23/18	Derek Barnett vs. Indianapolis (W)	1.5	12/31/06	Juqua Parker vs. Falcons (W)	2.0
9/6/18	Fletcher Cox vs. Atlanta (W)	1.5	11/19/06	Trent Cole vs. Titans (L)	1.5
9/6/18	Jordan Hicks vs. Atlanta (W)	1.5	10/8/06	Darwin Walker vs. Cowboys (W)	3.0
12/3/17	Brandon Graham at Seahawks (L)	1.5	10/8/06	Darren Howard vs. Cowboys (W)	2.0
	Derek Barnett* at Cowboys (W)	2.0	9/17/06	Jevon Kearse vs. Giants (L)	2.5
	Derek Barnett* vs. Redskins (W)	2.0	9/17/06	Trent Cole vs. Giants (L)	2.0
9/10/17	Brandon Graham at Redskins (W)	2.0	9/17/06	Mike Patterson vs. Giants (L)	1.5
	Fletcher Cox vs. Redskins (L)	1.5	9/10/06	Trent Cole at Texans (W)	2.0
	Fletcher Cox vs. Steelers (W)	2.0		Jevon Kearse at Giants (L)	2.5
12/26/15	Fletcher Cox vs. Redskins (L) Brandon Graham at Patriots (W)	2.0 2.0		Trent Cole* at Giants (L)	2.0
12/6/15	Connor Barwin at Patriots (W)	2.0	9/12/05	Trent Cole* vs. Cowboys (L) Brian Dawkins at Falcons (L)	2.0 1.5
	Vinny Curry at Lions (L)	2.0	9/12/05	Darwin Walker at Falcons (L)	1.5
	Brandon Graham at Cobwoys (W)	2.0	1/23/05	<u>Derrick Burgess vs. Falcons (W)</u>	2.0
	Fletcher Cox vs. Saints (W)	3.0	12/5/04	Corey Simon vs. Packers (W)	2.0
	Connor Barwin vs. Titans (W)	2.0	12/5/04	Darwin Walker vs. Packers (W)	2.0
11/23/14	Trent Cole vs. Titans (W)	2.0	11/28/04	Corey Simon at Giants (W)	2.0
11/10/14	Brandon Graham vs. Panthers (W)	1.5	11/7/04	Sam Rayburn at Steelers (L)	2.0
	Connor Barwin vs. Panthers (W)	3.5		Jevon Kearse vs. Ravens (W)	2.0
	Vinny Curry vs. Giants (W)	2.0	9/26/04	Jevon Kearse at Lions (W)	3.0
	Connor Barwin vs. Giants (W)	3.0	11/16/03		1.5
10/5/14	Connor Barwin vs. Rams (W)	2.0	12/21/02		2.0
	Trent Cole vs. Bears (W)	3.0	12/8/02	Brandon Whiting at Seahawks (W)	2.0
	Mychal Kendricks vs. Bears (W) Brandon Graham vs. Cardinals (W)	2.0 <b>2.0</b>	12/1/02 12/1/02	N.D. Kalu vs. Rams (W) Hugh Douglas vs. Rams (W)	3.0 2.0
12/1/13	Trent Cole vs. Cardinals (W)	2.0	11/3/02	Hugh Douglas at Bears (W)	2.0
	Trent Cole vs. Redskins (W)	2.0	10/20/02		2.0
	Brandon Graham vs. Bengals (L)	2.5	12/9/01	Derrick Burgess at Chargers (W)	2.0
	Fletcher Cox* vs. Bengals (L)	1.5	11/29/01		2.0
12/2/12	•	1.5	11/25/01		2.0
9/23/12	Jason Babin at Cardinals (L)	1.5	11/18/01	Troy Vincent at Cowboys (W)	1.5
12/18/11	Jason Babin vs. Jets (W)	3.0	11/11/01	Hugh Douglas vs. Vikings (W)	2.5
12/11/11	Jason Babin at Dolphins (W)	3.0	11/4/01	Hugh Douglas vs. Cardinals (W)	2.0
	Trent Cole at Dolphins (W)	3.0	9/23/01	Brandon Whiting at Seahawks (W)	2.0
12/1/11 10/30/11	Jason Babin at Seahawks (L)	2.0 2.0	12/31/00		2.0 2.0
10/2/11	Jason Babin vs. Cowboys (W) Jason Babin vs. 49ers (L)	3.0	11/19/00 11/19/00		2.0
9/18/11	Cullen Jenkins at Falcons (L)	2.0	11/19/00		1.5
9/11/11	Jason Babin at Rams (W)	2.0	11/5/00	Brandon Whiting vs. Cowboys (W)	1.5
	Trent Cole at Bears (L)	2.0	10/22/00		1.5
10/17/10	Trent Cole vs. Falcons (W)	2.0	10/8/00	Hugh Douglas vs. Redskins (L)	2.0
9/26/10	Trent Cole at Jaguars (W)	2.0	9/24/00	Corey Simon* at Saints (W)	2.0
9/26/10	Trevor Laws at Jaguars (W)	2.0	9/17/00	Hugh Douglas at Packers (L)	2.5
9/12/10	Juqua Parker vs. Packers (L)	2.0	9/3/00	Hugh Douglas at Cowboys (W)	2.0
12/20/09	Trent Cole vs. 49ers (W)	2.0	1/2/00	Tyrone Williams vs. Rams (W)	2.0
12/13/09	Darren Howard at Giants (W)	2.0	12/19/99	Mike Mamula vs. Patriots (W)	3.0
10/26/09	Trent Cole at Redskins (W)	2.0	10/31/99	Greg Jefferson vs. Giants (L)	1.5
9/13/09 12/28/08	Darren Howard at Panthers (W) Chris Clemons vs. Cowboys (W)	2.0 2.0	11/22/98 11/15/98	Bill Johnson at Giants (L) Hugh Douglas at Redskins (L)	1.5 1.5
11/16/08	Trent Cole at Bengals (T)	2.0	11/8/98	Hugh Douglas vs. Lions (W)	2.5
11/16/08	Darren Howard at Bengals (T)	2.0	10/18/98	Hugh Douglas at Chargers (L)	4.5
11/2/08	Darren Howard at Seahawks (W)	1.5	10/11/98	Hollis Thomas vs. Redskins (W)	2.0
9/21/08	Juqua Parker vs. Steelers (W)	2.5	10/11/98	Hugh Douglas vs. Redskins (W)	1.5
9/21/08	Darren Howard vs. Steelers (W)	2.0	10/11/98	Al Wallace vs. Redskins (W)	1.5
9/21/08	Omar Gaither vs. Steelers (W)	1.5	12/14/97	Greg Jefferson at Falcons (L)	2.0
12/9/07	Trent Cole vs. Giants (L)	2.0	11/2/97	Hollis Thomas at Cardinals (L)	1.5
10/28/07	Trent Cole at Vikings (W)	2.0	10/26/97	Rhett Hall vs. Cowboys (W)	3.5
9/23/07	Trent Cole vs. Lions (W)	3.5	10/26/97	William Thomas vs. Cowboys (W)	2.0
9/23/07	Brodrick Bunkley vs. Lions (W)	2.0	9/15/97	Bobby Taylor at Cowboys (L)	2.0
9/23/07	Juqua Parker vs. Lions (W)	2.0	12/22/96	William Fuller vs. Cardinals (W)	3.0
9/9/07 1/13/07	Trent Cole at Packers (L)	1.5 2.0	12/1/96 11/24/96	William Fuller vs. Giants (W) William Thomas at Cardinals (L)	2.0 2.0
1/13/07	<u>Darwin Walker at Saints (L)</u>	2.0	1 11/24/90	<ul> <li>* - denotes rookie: <u>Underline</u> - denot</li> </ul>	
				- denotes rookie <u>; ondertine</u> - denot	es prayon game

## **ALL-TIME MULTI-SACK GAMES**



## **ALL-TIME MULTI-SACK GAMES**

Date	<u> Player/Opponent/Result</u>	Sacks
11/25/84	Dennis Harrison at St. Louis Rams (L)	1.5
11/4/84	Ken Clarke at Lions (T)	3.0
10/21/84	Dennis Harrison vs. Giants (W)	2.0
10/21/84	Greg Brown vs. Giants (W)	1.5
10/14/84	Ken Clarke vs. Colts (W)	2.0
10/14/84	Dennis Harrison vs. Colts (W)	2.0
9/30/84	Greg Brown at Redskins (L)	2.0
12/18/83	Greg Brown at St. Louis Rams (L)	2.5
11/20/83	Greg Brown vs. Giants (L)	2.0
11/13/83	Dennis Harrison at Bears (L)	3.0
10/9/83	Dennis Harrison at Giants (W)	2.0
10/2/83	Dennis Harrison at Falcons (W)	3.0
9/25/83	Carl Hairston at St. Louis Rams (L)	2.0
9/25/83	Joel Williams at St. Louis Rams (L)	1.5
12/26/82	Greg Brown at Cowboys (W)	2.0
12/26/82	Dennis Harrison at Cowboys (W)	1.5
12/19/82	Carl Hairston vs. Oilers (W)	2.0
12/11/82	Dennis Harrison at Giants (L)	2.0
12/5/82	Dennis Harrison vs. St. Louis Rams (L)	2.0
11/28/82	Dennis Harrison at Redskins (L)	2.0

\* - denotes rookie<u>: Underline</u> - denotes playoff game

#### MOST MULTI-SACK GAMES, Career

1.	Reggie White	38
2.	Clyde Simmons	22
3.	Trent Cole	20
4.	Hugh Douglas	13
5.	Dennis Harrison	11
	*includes playoff games	

#### MOST MULTI-SACK GAMES, Season

	· · · · · · · · · · · · · · · · · · ·
1.	Reggie White (1987) 9
2.	Clyde Simmons (1992) 7
3.	Jason Babin (2011)
	Reggie White (1988)
5.	Hugh Douglas (2000)
	Clyde Simmons (1991) 5
	*regular season only

#### MOST 3-SACK GAMES, Career

1.	Reggie White
2.	Clyde Simmons 4
3.	Trent Cole
	Jason Babin
5.	Connor Barwin, four other players tied with 2
	*includes playoffs

#### **MOST 3-SACK GAMES, Season**

1.	Jason Babin (2011)
	Reggie White (1986)
3.	Connor Barwin (2014)
	Dennis Harrison (1983) 2
	Clyde Simmons (1992) 2
	*regular season only

#### MOST CONSECUTIVE MULTI-SACK GAMES

1.	Reggie White (1987) 4
2.	Jason Babin (2011)
	William Fuller (1995)
	Andy Harmon (1995) 3
	Dennis Harrison (1982)
	Reggie White (1986)

## **MULTI-INTERCEPTION GAMES SINCE 1960**

Data		INITA
<u>Date</u> 1/1/17	Player/Opponent/Result	<u>INTs</u>
	Jordan Hicks (LB) vs. Cowboys (W)	2 2
<b>12/22/16</b> 9/9/12		2
9/9/12	Dominique Rodgers-Cromartie at Browns (W) Kurt Coleman at Browns (W)	2
10/16/11		2
11/21/10	Asante Samuel vs. Giants (W)	3 2
11/15/10	Dimitri Patterson at Redskins (W)	2
11/7/10	Asante Samuel vs. Colts (W)	2
11/29/09	Asante Samuel vs. Redskins (W)	2
10/11/09	Asante Samuel vs. Reuskins (W) Asante Samuel vs. Buccaneers (W)	2
9/13/09	Sheldon Brown at Panthers (W)	2
10/8/06	Lito Sheppard vs. Cowboys (W)	2
10/2/05	Sheldon Brown at Chiefs (W)	2
10/17/04	Lito Sheppard vs. Panthers (W)	2
12/8/02	Bobby Taylor at Seahawks (W)	2
1/12/02	Damon Moore vs. Buccaneers (W)	2
12/16/01	Brian Dawkins at Redskins (W)	2
9/24/00	Troy Vincent at Saints (W)	2
12/19/99	Troy Vincent vs. Patriots (W)	2
12/14/96	Michael Zordich at Jets (W)	2
9/22/96	William Thomas at Falcons (W)	2
12/17/95	William Thomas vs. Cardinals (W)	2
10/15/95	William Thomas at Giants (W)	2
12/26/93	Eric Allen vs. Saints (W)	2
10/17/93	Mark McMillian at Giants (L)	2
1/3/93	<u>Eric Allen at Saints (W)</u>	2
11/8/92	Eric Allen vs. Los Angeles Raiders (W)	2
11/17/91	Wes Hopkins vs. Bengals (W)	2
9/15/91	Rich Miano at Cowboys (W)	2
12/23/90	Eric Allen vs. Cowboys (W)	2
12/18/88	Wes Hopkins at Cowboys (W)	2
11/20/88	Terry Hoage at Giants (W)	2
9/4/88	Terry Hoage at Buccaneers (W)	2
9/20/87	Elbert Foules vs. Saints (W)	2
12/21/86	Roynell Young vs. Redskins (L)	2
9/14/86	Andre Waters at Bears (L)	2
10/20/85	Wes Hopkins vs. Cowboys (W)	2
12/2/84	Wes Hopkins vs. Cowboys (L)	2
12/19/82	Roynell Young vs. Oilers (W)	2
12/20/81	Herman Edwards vs. St. Louis Rams (W)	2
9/17/81	Brenard Wilson at Bills (W)	2 2
1/3/81	Herman Edwards vs. Vikings (W)	
1/3/81 9/22/80	<u>Roynell Young vs. Vikings (W)</u> Herman Edwards vs. Giants (W)	2 2
9/22/80 11/4/79	Herman Edwards vs. Browns (L)	2
10/14/79	Randy Logan at St. Louis Rams (W)	2
12/17/78	Herman Edwards vs. Giants (W)	2
9/17/78	Deac Sanders at Saints (W)	2
12/4/77	Randy Logan at Cowboys (L)	2
11/6/77	Deac Sanders vs. Saints (W)	2
10/9/77	Deac Sanders at Giants (W)	2
12/21/75	Frank LeMaster at Redskins (W)	2
12/21/75	Artimus Parker at Redskins (W)	2
11/30/75	Bill Bergey vs. 49ers (W)	2
10/5/75	Bill Bradley vs. Redskins (W)	2
11/5/72	Bill Bradley vs. St. Louis Rams (T)	2
10/8/72	Bill Bradley at Redskins (L)	2

5	12/12/71	Leroy Keyes vs. St. Louis Rams (W)
2	11/21/71	Bill Bradley at St. Louis Rams (W)
2	11/7/71	Bill Bradley at Redskins (T)
2	10/31/71	Bill Bradley vs. Broncos (W)
2	9/26/71	Bill Bradley vs. Cowboys (L)
3	11/8/70	Adrian Young vs. Dolphins (W)
2	12/21/69	Joe Scarpati at 49ers (L)
2	10/13/69	Nate Ramsey at Baltimore Colts (L)
2	11/17/68	Al Nelson at Giants (L)
2	10/29/67	Ron Medved vs. Cowboys (W)
2	10/23/66	Joe Scarpati at Giants (W)
2	9/18/66	Joe Scarpati vs. Falcons (W)
2	12/12/65	Jim Nettles at Steelers (W)
2	12/12/65	Joe Scarpati at Steelers (W)
2	11/28/65	Nate Ramsey at St. Louis Rams (W)
2	11/28/65	Al Nelson at St. Louis Rams (W)
2	12/13/64	Nate Ramsey at St. Louis Rams (L)
2	12/1/63	Dave Lloyd at Steelers (T)
2	10/13/63	Don Burroughs at Redskins (W)
2	12/9/62	Ben Scotti vs. Steelers (L)
2	10/6/62	Don Burroughs at Steelers (L)
2	12/3/61	Don Burroughs at Steelers (W)
2	12/3/61	Chuck Bednarik at Steelers (W)
2	11/27/60	Don Burroughs vs. Giants (W)
2	10/16/60	Gene Johnson vs. Lions (W)
2	10/9/60	Don Burroughs vs. St. Louis Rams (W)
2	9/30/60	Chuck Weber at Cowboys (W)
2		

222222222223232323222222322223

\* - denotes rookie; <u>Underline</u> - denotes playoff game

#### MOST MULTI-INT GAMES, Career

1.	Bill Bradley
2.	Don Burroughs 5
	Herman Edwards 5
4.	Asante Samuel, Eric Allen 4
	Wes Hopkins, Joe Scarpati
	*includes playoff games

#### **MOST MULTI-INT GAMES, Season**

1.	Bill Bradley (1971) 4
2.	eight times, last by Asante Samuel (2010) 2
	*regular season only

#### MOST 3-INT GAMES, Career

1.	Kurt Coleman	
	Don Burroughs 1	
	Jim Nettles 1	
	Nate Ramsey1	
	Joe Scarpati	
	Chuck Weber1	
	*includes playoffs	

#### **CONSECUTIVE MULTI-INT GAMES**

1.	Bill Bradley	(1971)		
----	--------------	--------	--	--

ALL-TIME INTERCEPTION RETURNS FOR TDS

Date	Player/Opponent/Result	<u>Yards</u>		John Sanders vs. Washington (W)	19
1/21/18	<u>Patrick Robinson vs. Vikings (W</u> )	50		Frank LeMaster at Redskins (W)	89
	Jalen Mills vs. 49ers (W)	37	1 ' '	Joe Lavender at Redskins (W)	36
	Malcolm Jenkins vs. Giants (W)	34	9/29/74	Joe Lavender vs. Baltimore Colts (W)	37
	Leodis McKelvin vs. Redskins (L)	29	12/9/73	John Outlaw vs. Jets (W)	45
	Malcolm Jenkins at Redskins (L)	64		Al Nelson at Giants (W)	19
12/6/15	Malcolm Jenkins at Patriots (W)	99	10/19/69	Bill Bradley* at Cowboys (L)	56
11/8/15	Jordan Hicks* at Cowboys (W)	67	10/13/69	Nate Ramsey at Baltimore Colts (L)	26
10/19/15	Nolan Carroll vs. Giants (W)	17	9/21/69	Joe Scarpati vs. Browns (L)	34
11/10/14	Bradley Fletcher vs. Panthers (W)	34	12/10/67	Joe Scarpati at Cowboys (L)	67
9/28/14	Malcolm Jenkins at 49ers (L)	53	10/8/67	Don Hultz at Falcons (W)	16
12/22/13	Brandon Boykin vs. Bears (W)	54	11/20/66	Jim Nettles at 49ers (W)	34
11/13/11	Asante Samuel vs. Cardinals (L)	20	12/12/65	Jim Nettles* at Steelers (W)	56
11/15/10	Dimitri Patterson at Redskins (W)	40	12/12/65	George Tarasovic at Steelers (W)	40
12/6/09	Sheldon Brown at Falcons (W)	83	12/12/65	Maxie Baughan at Steelers (W)	33
10/26/09	Will Witherspoon at Redskins (W)	9	12/6/64	Joe Scarpati* vs. Cowboys (W)	24
1/4/09	Asante Samuel at Vikings (W)	44	10/25/64	Irv Cross at Steelers (W)	94
12/15/08	Asante Samuel vs. Browns (W)	50	11/10/63	Lee Roy Caffey* at Giants (L)	87
10/12/08	Juqua Parker at 49ers (W)	55		Jimmy Harris* at Browns (L)	65
	Trent Cole at Giants (W)	19	10/5/57	Jerry Norton vs. Giants (L)	99
12/10/06	Michael Lewis at Redskins (W)	84	10/14/56	Eddie Bell at Steelers (W)	28
11/12/06		70		Bibbles Bawel vs. Browns (W)	40
10/8/06	Lito Sheppard vs. Cowboys (W)	102	10/15/55	Bibbles Bawel at Steelers (L)	42
10/2/05	Sheldon Brown at Chiefs (W)	40		Jerry Norton* vs. Giants (W)	69
11/15/04	Lito Sheppard at Cowboys (W)	101		Chuck Bednarik vs. Baltimore Colts (W)	26
10/17/04	Lito Sheppard vs. Panthers (W)	64		Mike Jarmoluk at Redskins (L)	45
10/5/03	ND Kalu vs. Redskins (W)	15	12/7/52	Vic Sears vs. Dallas Texans (W)	9
1/11/03	Bobby Taylor vs. Falcons (W)	39	11/2/52	Russ Craft at Packers (L)	32
12/21/02	Shawn Barber at Cowboys (W)	80	10/29/50	Joe Muha vs. Redskins (W)	19
12/1/02	Bobby Taylor vs Rams (W)	23	10/22/50	Norm Willey* at Steelers (W)	41
1/12/02	<u>Damon Moore vs. Buccaneers (W)</u>	59	9/24/50	Frank Reagan at Chicago Cardinals (W)	46 (lateral)
11/18/01	Jeremiah Trotter at Cowboys (W)	50	12/4/49	Joe Muha at Giants (W)	28
11/18/01	William Hampton at Cowboys (W)	33	11/20/49	Pat McHugh vs. NY Bulldogs (W)	21
11/19/00	Mike Caldwell vs. Cardinals (W)	26	11/10/46	Gil Steinke at Giants (L)	52
9/3/00	Jeremiah Trotter at Cowboys (W)	27	12/3/44	Vic Lindskog* vs. Brooklyn Tigers (W)	65
1/2/00	Mike Mamula vs. Rams (W)	41		Tom Miller vs. Bears (L)	35
1/2/00	Al Harris vs. Rams (W)	17		Jack Hinkle at Redskins (W)	50
11/21/99	Brandon Whiting vs. Colts (L)	22	11/7/43	Larry Cabrelli vs. Redskins (T)	24
10/24/99	Brian Dawkins at Dolphins (L)	67	10/31/43	Ben Kish vs. Chicago Cardinals (W)	86
10/3/99	Bobby Taylor at Giants (L)	18	9/16/38	Jay Arnold at Pittsburgh Pirates (W)	22
12/7/97	Brian Dawkins vs. Giants (L)	64		Maurice Harper* at Redskins (W)	20
11/3/96	Troy Vincent at Cowboys (W)		11/6/34	Swede Hanson vs. Cincinnati Reds (W)	N/A
	<u>William Thomas vs. Lions (W)</u>	30		Lee Woodruff vs. Cincinnati Reds (W)	55
	Barry Wilburn vs. Lions (W)	24	* - denote		00
9/10/95	William Thomas at Cardinals (W)	37		- denotes playoff game	
12/24/94		18			
10/30/94	Greg Jackson at Redskins (W)	55	MOST	「INT-TDs, Career (includes play	offs)
12/26/93	Eric Allen vs. Saints (W)	33		c Allen	
12/26/93	Eric Allen vs. Saints (W)	25		Icolm Jenkins	
10/3/93	Eric Allen at Jets (W)	94		eldon Brown, Asante Samuel, Lito Sheppa	
9/19/93	Eric Allen vs. Redskins (W)	29		ylor, Joe Scarpati	
1/3/93	<u>Eric Allen at Saints (W)</u>	18			0
12/6/92	Seth Joyner vs. Vikings (W)	24	MOGT		
11/22/92	Seth Joyner at Giants (W)	43		「INT-TDs, Season (regular seas	
12/22/91	Otis Smith vs. Washington (W)	74		c Allen (1993)	
12/23/90	Eric Allen vs. Cowboys (W)	35		Icolm Jenkins (2016), Lito Sheppard (200	
11/25/90	Byron Evans vs. Giants (W)	23	Joy	/ner (1992), Bibbles Bawel (1955)	2
11/12/90	William Frizzell vs. Redskins (W)	30			
12/3/89	Clyde Simmons at Giants (W)	60	MOST	「INT-TDs, Game	
9/10/89	Eric Everett vs. Seahawks (W)	30		c Allen (12/26/93 vs. NO)	
	Wes Hopkins vs. Bills (W)	24			
9/29/85	Herman Edwards vs. Giants (L)	3	CONC	CONTINE CAMEC WITH AN INT	
	Richard Blackmore vs. Oilers (W)	20		ECUTIVE GAMES WITH AN INT-1	
	Frank LeMaster vs. Giants (W)	20	1. Eri	c Allen (1993)	2
, .,,,,0					

# ALL-TIME FUMBLE RECOVERIES FOR TDS

<u>Date</u>	<u>Player/Opponent/Result</u>	<u>Yards</u>	11/22/64 Mike Morgan* vs. St. Louis Cardinals (L)
	Derek Barnett* vs. Raiders	23	11/27/60 J.D. Smith vs. Giants (W)
	Brandon Graham at LA Rams (W)	16	11/20/60 Jimmy Carr at Giants (W)
	Nelson Agholor vs. Bears (W)	0	12/13/59 Don Owens vs. Browns (L)
	Nigel Bradham at Cowboys (W)	37	11/22/59 Jerry Huth vs. Los Angeles Rams (W)
<b>9/10/17</b>		<b>20</b>	10/4/59 Chuck Weber vs. Giants (W)
1/3/16	Walter Thurmond at Giants (W)	83	12/12/54 Norm Willey vs. Giants (W) 10/25/53 Tom Scott* at Chicago Cardinals (W)
10/5/14 <b>9/7/14</b>	Cedric Thornton vs. Rams (W) Fletcher Cox vs. Jaguars (W)	0 <b>17</b>	10/25/53Tom Scott* at Chicago Cardinals (W)12/7/52Ebert Van Buren vs. Dallas Texans (W)
10/27/13		2	11/16/52 Pete Pihos vs. Chicago Cardinals (W)
12/18/11		47	11/9/52 Mike Jarmoluk vs. Redskins (W)
11/7/11	Brian Rolle vs. Bears (L)	22	11/4/51 Gerry Cowhig at Steelers (W)
9/11/11	Juqua Parker at Rams (W)	56	10/29/50 John Green vs. Redskins (W)
10/10/10		52	11/6/49 Russ Craft vs. Los Angeles Rams (W)
12/13/09		60	10/31/48 Bosh Pritchard at Steelers (W)
9/13/09	Victor Abiamiri at Panthers (W)	2	10/5/47 Joe Muha vs. Giants (W)
12/28/08	Joselio Hanson vs. Cowboys (W)	96	10/8/44 Jack Banta vs. Redskins (T)
12/28/08		73	10/31/43 Jack Hinkle vs. Chicago Cardinals (W)
9/15/08	Chris Gocong at Cowboys (L)	0	10/24/43 Al Wukits* at Giants (L)
12/30/07	Kevin Curtis vs. Bills (Ŵ)	0	11/1/42 Rupert Pate at Redskins (L)
12/23/07	Kevin Curtis at Saints (W)	0	9/20/42 Vic Sears at Cleveland Rams (L)
9/24/06	Mike Patterson at 49ers (W)	98	9/15/40 Don Looney* at Packers (L)
10/9/05	Sheldon Brown at Cowboys (L)	80	10/15/39 Theodore Schmitt at Giants (L)
1/16/05	Freddie Mitchell vs. Vikings (W)	0	9/25/38 Bob Pylman* vs. Giants (W)
12/15/02	Carlos Emmons vs. Redskins (W)	44	9/25/38 Joe Carter vs. Giants (W)
12/9/01	Brian Dawkins vs. Chargers (W)	49	9/16/38 Jay Arnold at Pittsburgh Pirates (W)
9/30/01	Damon Moore vs. Cowboys (W)	10	10/31/37 Joe Pilconis at Pittsburgh Pirates (L)
9/15/97	William Thomas at Cowboys (L)	37	
12/22/96	Mike Mamula vs. Cardinals (W)	4	* - denotes rookie
10/13/96		23	<u>Underline</u> - denotes playoff game
9/30/96	Rhett Hall vs. Cowboys (L)	32	
12/24/95	Jerome Henderson at Bears (L)	0	
10/29/95	Kevin Johnson vs. St. Louis Rams (W)	37	
10/15/95	Mike Zordich at Giants (W)	58	MOST FR-TDs, Career
9/24/95	Greg Jackson at Raiders (L)	45	1. Seth Joyner         3
1/3/94	Byron Evans at 49ers (W)	30 37	2. 9 players, last by <b>Fletcher Cox</b>
9/13/92	Reggie White at Phoenix Cardinals (W)		*includes playoff games
11/24/91 11/24/91	Seth Joyner at Phoenix Cardinals (W) Clyde Simmons at Phoenix Cardinals (W)	34 0	
10/6/91	Seth Joyner at Buccaneers (L)	0	MOST FR-TDs, Season
	Clyde Simmons vs. Redskins (W)	18	1. Kevin Curtis (2007)
12/3/89	Andre Waters at Giants (W)	3	Seth Joyner (1991)         2           Juqua Parker (2011)         2
11/20/88	Cris Carter at Giants (W)	0	*regular season only
9/20/87	Seth Joyner vs. Saints (W)	18	
9/13/87	Reggie White at Redskins (L)	70	CONSECUTIVE GAMES WITH A FR-TD
12/15/85	Dave Little at Chargers (L)	, e 0	1. Kevin Curtis (2007) 2
12/26/82	Greg Brown at Cowboys (W)	0	
10/11/81	Frank LeMaster at Saints (W)	47	
9/27/81	Greg Brown* vs. Redskins (W)	7	
11/16/80	Jerry Robinson at Redskins (W)	59	
11/19/78	Herman Edwards at Giants (W)	26	
12/1/74	Will Wynn vs. Packers (W)	87	
10/6/74	Bill Dunstan at Chargers (W)	46	
9/23/74	Joe Lavender vs. Cowboys (W)	96	
11/4/73	Will Wynn* vs. Patriots (W)	24	
11/21/71	Steve Smith at St. Louis Cardinals (W)	5	
11/21/71	Ben Hawkins at St. Louis Cardinals (W)	5	
11/15/70	Steve Preece vs. Falcons (T)	21	
12/18/66	Harold Wells at Redskins (W)	60	
10/10/65	George Tarasovic at Cowboys (W)	62	

# ALL-TIME KICK RETURNS FOR TDS

#### PUNT RETURNS FOR TOUCHDOWNS

### | KICKOFF RETURNS FOR TOUCHDOWNS

Date	Player/Opponent/Result	Yards	Date	Player/Opponent/Result	Yards
12/2/12	Damaris Johnson* at Cowboys (L)	98	11/23/14	Josh Huff* vs. Titans (W)	107
9/27/15	Darren Sproles at Jets (W)	89	9/17/61	Timmy Brown vs. Browns (W)	105
11/22/92	Vai Sikahema at Giants (W)	87	10/7/50	Russ Craft vs. Los Angeles Rams (W)	103
9/13/09	DeSean Jackson at Panthers (W)	85	9/21/14	Chris Polk vs. Redskins (W)	102
10/19/03	Brian Westbrook at Giants (W)	84	11/13/38	Dave Smukler at Brooklyn Dodgers (L)	100
12/6/15	Darren Sproles at Patriots (W)	83	11/23/08	Quintin Demps* at Ravens (L)	100
9/28/14	Darren Sproles at 49ers (L)	82	9/22/63	Timmy Brown vs. Cardinals (L)	100
12/21/03	Brian Westbrook vs. 49ers (L)	81	12/2/62	Timmy Brown at Redskins (W)	99
10/4/59	Tommy McDonald vs. Giants (W)	81	12/11/77	Wilbert Montgomery* vs. Giants (W)	99
10/25/42	Ernie Steele* at Bears (L)	80 (lateral)	10/23/16	Josh Huff vs. Vikings (W)	98
12/21/47	<u>Bosh Pritchard at Steelers (W)</u>	79	9/22/68	Alvin Haymond vs. Giants (L)	98
11/25/02	Brian Mitchell at 49ers (W)	76	12/2/45	Steve Van Buren at Giants (L)	98
11/30/86	Greg Garrity at Los Angeles Raiders (W)	76	11/1/42	Bosh Pritchard* at Redskins (L)	97
12/13/09	DeSean Jackson at Giants (W)	72	9/22/96	Derrick Witherspoon at Falcons (W)	97
9/24/00	Brian Mitchell at Saints (W)	72	11/12/44	Steve Van Buren* vs. Giants (T)	97
10/30/49	Clyde Scott* at Steelers (W)	70	9/24/55	Jerry Norton vs. Giants (W)	96
11/23/47	Pat McHugh* at Boston Yanks (L)	69	11/24/96	Derrick Witherspoon at Cardinals (L)	95
10/5/08	DeSean Jackson* vs. Redskins (L)	68	9/28/47	Steve Van Buren vs. Redskins (W)	95
11/6/66	Aaron Martin vs. Cowboys (W)	67	11/4/01	Brian Mitchell at Cardinals (W)	94
12/3/61	Timmy Brown at Steelers (W)	66	12/24/94	Herschel Walker at Bengals (L)	94
11/10/14	Darren Sproles vs. Panthers (W)	65	11/6/66	Timmy Brown vs. Cowboys (W)	93
	DeSean Jackson at Giants (W)	65	12/2/79	Billy Campfield vs. Lions (W)	92
	Bob Shann* vs. Lions (L)	63	11/6/66	Timmy Brown vs. Cowboys (W)	90
10/11/59	Art Powell* vs. Steelers (W)	58	11/14/99	Allen Rossum vs. Redskins (W)	89
9/3/78	Wally Henry vs. Los Angeles Rams (L)	57	11/18/84	Andre Waters* vs. Redskins (W)	89
11/9/52	Don Stevens* vs. Redskins (W)	56	10/1/00	Brian Mitchell vs. Falcons (W)	89
10/31/48	Bosh Pritchard at Steelers (W)	55		Wendell Smallwood* at Redskins (L)	86
	Steve Van Buren* vs. Boston Yanks (W)	55	12/17/95		86
10/6/68	Alvin Haymond at Redskins (L)	54	11/2/97	Willie Clark at Cardinals (L)	39
	Bibbles Bawel* at Giants (W)	52			
12/8/46	Steve Van Buren at Boston Yanks (W)	50	* - denote	es rookie	
12/4/49	Frank Reagan at Giants (W)	41			
11/2/47	Pete Pihos* at Redskins (W)	26			
10/18/36	Stumpy Thomason at Boston Redskins (L)	15			
* - denote			l		
<u>Underline</u>	<u>e</u> - denotes playoff game				

### BLOCKED PUNT RETURNS FOR TOUCHDOWNS

<u>Date</u>	Player/Opponent/Result	<u>Yards</u>
12/6/15	Najee Goode at Patriots (W)	24
12/28/14	Trey Burton* at Giants (W)	27
10/5/14	Chris Maragos vs. Rams (W)	10
9/28/14	Brad Smith at 49ers (L)	0
11/22/92	Ken Rose at Giants (W)	3
9/2/84	Rich Kraynak at Giants (L)	8
10/31/71	Bill Hobbs vs. Broncos (W)	0
12/20/70	Mike Dirks vs. Steelers (W)	0
11/12/67	Jim Nettles at Los Angeles Rams (L)	0
12/18/49	<u>Leo Skladany* at Los Angeles Rams (W)</u>	2
11/3/46	Augie Lio vs. Giants (W)	0

\* - denotes rookie

<u>Underline</u> - denotes playoff game

#### **MISSED FIELD GOAL RETURNS FOR TOUCHDOWNS**

<u>Date</u>	<u>Player/Opponent/Result</u>	<u>Yards</u>
9/26/71	Al Nelson vs. Cowboys (L)	101
12/11/66	Al Nelson vs. Browns (W)	100
9/16/62	Timmy Brown vs. St. Louis Cardinals (L)	99

# **BLOCKED FIELD GOAL RETURNS FOR TOUCHDOWNS**

<u>Date</u>	<u>Player/Opponent/Result</u>	<u>Yards</u>
10/23/05	Matt Ware vs. Chargers (W)	65
11/20/88	Clyde Simmons at Giants (W)	15

# **BEST PERFORMANCES VS. EAGLES**



# SCORING

#### Most Touchdowns Scored

- 5 James Stewart, Jaguars (10/12/97 at Jax.) (all rushing)
- 4 Joseph Addai, Colts (11/26/06 at Ind.); Larry Brown, Redskins (12/16/73 at Was.); Ron Johnson, Giants (10/2/72 at Phi.); MacArthur Lane, Cardinals (10/18/70 at Phi.); John David Crow, Cardinals (12/16/62 at StL); Jim Taylor, Packers (11/11/62 at Phi.); Jim Brown, Browns (11/19/61 at Cle.)

#### **Most Field Goals**

5 (7 times) last by Josh Brown, Giants (10/27/13 at Phi., 5 att) and Al Del Greco, Titans (12/3/00 at Phi., 5 att)

#### Longest Field Goal

- 62 Matt Bryant, Buccaneers (10/22/06 at TB)
- 56 Justin Tucker, Ravens (9/16/12 at Phi.)
- 56 Mason Crosby, Packers (9/12/10 at Phi.)
- 56 Morten Andersen, Saints (12/26/93 at Phi.)
- 55 (2 times) last by Martin Gramatica (12/23/07 at NO)

#### RUSHING

#### **Most Rushing Attempts**

- 43 Butch Woolfolk, Giants (11/20/83 at Phi.)
- Most Yards Rushing
- 237 Emmitt Smith, Cowboys (10/31/93 at Phi.) 30 att.
- 237 Jim Brown, Browns (11/19/61 at Cle.) 34 att.
- 235 Doug Martin, Buccaneers (11/22/15 vs. TB) 27 att.
- 223 Jim Brown, Browns (11/3/63 at Phi.) 28 att.
- 221 Gerald Riggs, Redskins (9/17/89 at Was.) 29 att.

#### Most Touchdowns Rushing

- 5 James Stewart, Jaguars (10/12/97 at Jax.)
  - 4 Joseph Addai, Colts (11/26/06 at Ind.); Jim Taylor, Packers (11/11/62 at Phi.); Jim Brown, Browns (11/19/61 at Cle.)

#### Longest Run From Scrimmage

- 87t John Henry Johnson, Steelers (12/11/60 at Pit.)
- 85t Reggie Brooks, Redskins (9/19/93 at Phi.)
- 84t Herschel Walker, Cowboys (12/14/86 at Dal.)
- 84 Doug Martin, Buccaneers (11/22/15 vs. TB)

#### PASSING

#### Most Passes Attempted

- 63 Eli Manning, Giants (12/22/16 at Phi.)
- 58 Ryan Fitzpatrick, Jets (9/27/15 at NYJ
- 57 Eli Manning, Giants (12/17/17 at NYG))
- 56 Tom Brady, Patriots (12/6/15 at NE)
- 56 Fran Tarkenton, Vikings (12/3/78 at Min.)

#### Most Passes Completed

- 38 Eli Manning, Giants (12/22/16 at Phi.
- 37 Eli Manning, Giants (12/17/17 at NYG))
- 37 Daunte Culpepper, Vikings (9/20/04 at Phi.)
- 36 Philip Rivers, Chargers (9/15/13 at Phi.)
- 35 (2 times) last by Eli Manning, Giants (9/24/17 at Phi.)

#### Most Yards Gained Passing

- 446 Jon Kitna, Lions (9/23/07 at Phi.)
- 434 Eli Manning, Giants (12/17/17 at NYG)
- 429 Eli Manning, Giants (9/28/14 at NYG)
- 428 Joe Montana, 49ers (9/24/89 at Phi.)
- 427 Kirk Cousins, Redskins (9/21/14 at Phi.)

#### Most Touchdown Passes

5 Matthew Stafford, Lions (11/26/15 at Det.); Jameis Winston, Buccaneers (11/22/15 vs. TB); Eli Manning, Giants (12/30/12 at NYG); Joe Montana, 49ers (9/24/89 at Phi.); Craig Morton, Cowboys (10/19/69 at Dal.); Don Meredith, Cowboys (10/9/66 at Dal.); Don Meredith, Cowboys (10/9/66 at Dal.); Don Meredith, Cowboys (9/29/68 at Phi.); Sonny Jurgensen, Redskins (10/11/64 at Was.); Sammy Baugh, Redskins (9/28/47 at Phi.); Frank Filchock, Redskins (10/8/44 at Phi.)

#### Longest Pass Play

- 96 Bill Kilmer to Walter Roberts, Saints (11/19/67 at Phi.)
- 93t Neil Lomax to Ernie Jones, Cardinals (12/10/88 at Pho.)
- 91t Jon Kitna to Roy Williams, Lions (9/23/07 at Phi.)
- 90t Seneca Wallace to Koren Robinson (11/2/08 at Sea.)
- 90t Virgil Carter to Speedy Thomas, Bengals (9/19/71 at Cin.)

#### RECEIVING

#### Most Passes Caught

- 13 Wes Welker, Patriots (11/25/07 at NE)
- 13 Terrell Owens, 49ers (11/25/02 at SF)
- 12 (7 times) last by Antonio Brown (9/25/16 vs. Pit.)

#### Most Yards Gained Receiving

- 225 Kenny Britt, Titans (10/24/10 at Ten.) 7 rec.
- 213 Tony Hill, Cowboys (11/12/79 at Dal.) 7 rec.
- 212 Hugh Taylor, Redskins (9/28/47 at Phi.) 8 rec.
- 204 Roy Williams, Lions (9/23/07 at Phi.) 9 rec.
- 193 Jessie Hester, Raiders (11/30/86 at LA) 4 rec.

#### Most Touchdown Passes Caught

3 (17 times) last by Calvin Johnson, Lions (11/26/15 at Det.)

#### **INTERCEPTIONS**

#### Most Interceptions

- 3 (14 times) last by Lofa Tatupu, Seahawks (12/2/07 at Phi.) Longest Interception Return
- 107t Ed Reed, Ravens (11/23/08 at Bal.)
- 100t Mike Gaechter, Cowboys (10/14/62 at Dal.)
- 99t Patrick Robinson, Saints (11/5/12 at NO)
- 98 Brandon McDonald (12/15/08 vs. Cle.)
- 97t Darren Sharper, Saints (9/20/09 at Phi.)

### MISCELLANEOUS

#### Most Punts

- 14 Sammy Baugh, Redskins (11/5/39 at Was.)
- Longest Punt
  - 85 Sammy Baugh, Redskins (12/1/40 at Was.)
  - 80 Parker Hall, Cleveland Rams (12/3/39 at Phi.)

#### Longest Kickoff Return

- 105t Trindon Holliday, Broncos (9/29/13 at Den.)
- 104t Buddy Young, Colts (11/15/53 at Phi.)
- 103t George Hoey, Cardinals (11/21/71 at StL)
- 102t Larry Jones, Redskins (11/24/74 at Was.)
- 101t Wallace Francis, Bills (10/7/73 at Buf.)
- 101t Amos March, Cowboys (10/14/62 at Dal.)

#### Longest Punt Return

**2018 PHILADELPHIA EAGLES MEDIA GUIDE** 

- 90t Adam Jones, Titans (11/19/06 at Phi.)
- 90t Jacquez Green, Redskins (9/16/02 at Was.)
- 88t Andre Coleman, Chargers (9/17/95 at Phi.)
- 88t George Grosvenor, Cardinals (11/8/36 at Chi.)
- 87t Ted Ginn Jr., Dolphins (11/18/07 at Phi.)
- 86t Johnny Roland, Cardinals (10/2/66 at Phi.)

74t Bull Karcis, Giants (10/16/38 at NYG)

65t Willie Teal, Vikings (12/1/85 at Phi.)

Longest Return With Intercepted Lateral

64t Linval Joseph, Vikings (10/7/18 at Phi.)

64 Ray Edwards, Falcons (9/18/11 at Atl.)

93t Dick Poillon, Redskins (11/21/48 at Phi.)

93t James Sanders, Cardinals (9/23/12 at Arz.)

69t DeMarcus Ware, Cowboys (10/8/06 at Phi.)

#### Longest Fumble Return

# SINGLE-SEASON TEAM RECORDS

SCORING **Most Points Scored** 474 (2014, 16 games) 457 (2017, 16 games( 442 (2013, 16 games) 439 (2010, 16 games) 429 (2009, 16 games) Fewest Scored 51 (1936, 12 games) 60 (1935, 11 games) 77 (1933, 9 games) Most Allowed 444 (2012, 16 games) 430 (2015, 16 games) 409 (1967, 14 games) 400 (2014, 16 games) 393 (1973, 14 games) Fewest Allowed 85 (1934, 11 games) 131 (1944, 10 games) 133 (1945, 10 games) TOUCHDOWNS Most Scored 54 (2014, 16 games) 53 (2017, 16 games) 53 (2013, 16 games) 50 (1948, 12 games) 49 (3x - 2010, 16 games) Fewest Scored 6 (1936, 12 games) Most Allowed 52 (2012, 16 games) 52 (1967, 14 games) 50 (2015, 16 games) 48 (2014, 16 games) Fewest Allowed 10 (1934, 11 games) 17 (1950, 12 games) 17 (1949, 12 games) 18 (1945, 10 games) Most by Rushing 25 (1949, 12 games) 25 (1945, 10 games) 23 (2003, 16 games) Most by Passing 38 (2017, 16 games) 34 (1990, 16 games) 34 (1961, 14 games) 33 (1954, 12 games) 32 (2x - 2013, 16 games) KICKING Most Field Goals Made 35 (2016, 16 games) 33 (2008, 16 games) 32 (2014, 16 games) 32 (2010, 16 games) 32 (2009, 16 games) Most PATs Made 54 (2014, 16 games) 50 (1948, 12 games) 48 (2006, 16 games) 48 (1980, 16 games)

47 (2x - 2010, 16 games)

<u>RUSH</u>		
632 587 581	Attempts (1949, 12 games) (1978, 16 games) (1950, 12 games)	
Most 2,607 2,566 2,556 2,509	<b>(ards Gained</b> (1949, 12 games) (2013, 16 games) (1990, 16 games) (1981, 16 games) (1978, 16 games)	
2,456	(1978, 16 games)	
PASSI Most /	Attempts	
623 621 620 618 609	(2015, 16 games) (2014, 16 games) (2005, 16 games) (2012, 16 games) (2016, 16 games)	
Most ( 405 384 380 367 362 Most (	Completions (2015, 16 games) (2014, 16 games) (2016, 16 games) (2012, 16 games) (2008, 16 games) (ards Gained (Gross)	
4,581 4,406 4,380 4,341 4,309	(2014, 16 games) (2013, 16 games) (2009, 16 games) (2015, 16 games) (2006, 16 games)	
	<u>- NET YARDS</u> Gained	
6,676 6,386 6,348 6,230 6,103	(2013, 16 games) (2011, 16 games) (2014, 16 games) (2010, 16 games) (2006, 16 games)	
FIRST Most I	DOWNS First Downs	
356 356 355 339 338	(2014, 16 games) (2011, 16 games) (2013, 16 games) (2015, 16 games) (2017, 16 games)	
157 143 143 142 138	<b>by Rushing</b> (1981, 16 games) (1978, 16 games) (1949, 12 games) (1950, 12 games) (1992, 16 games) <b>by Passing</b>	
218 204 203 197 197	(2014, 16 games) (2008, 16 games) (1997, 16 games) (2013, 16 games) (2011, 16 games) <b>Dy Penalty</b>	
41 37 36 34	(2003, 16 games) (2017, 16 games) (2015, 16 games) (1988, 16 games) (1998, 16 games)	

#### **FUMBLES** Most Opponents' Fumbles Recovered 27 (1987, 15 games) 26 (1989, 16 games) 25 (1971, 14 games) 22 (1991, 16 games) 22 (2002, 16 games) 22 (1954, 12 games) INTERCEPTIONS Most Thrown 36 (1936, 12 games) 34 (1933, 9 games) 31 (1963, 14 games) 31 (1962, 14 games) 31 (1953, 12 games) Most Intercepted 33 (1944, 10 games) 32 (1988, 16 games) 31 (1950, 12 games) 30 (1960, 12 games) 30 (1989, 16 games) PENALTIES Most Penalties 138 (1994, 16 games) 134 (2005, 16 games) 129 (2010, 16 games) 124 (2004, 16 games) 120 (1990, 16 games) Most Yards Penalized 1,130 (2005, 16 games) 1,107 (1994, 16 games) 1,101 (2010, 16 games) 995 (2014, 16 games) 983 (2006, 16 games) QUARTERBACK SACKS Most Sacks Made 62 (1989, 16 games) 60 (1984, 16 games) 57 (1987, 15 games) 56 (2002, 16 games) 55 (1992, 16 games) 55 (1991, 16 games) Most Sacks Allowed 104 (1986, 16 games) 72 (1987, 15 games) 64 (1997, 16 games) 64 (1992, 16 games) 60 (1984, 16 games) **Fewest Sacks Allowed** 22 (1981, 16 games) 23 (2008, 16 games) 23 (1970, 14 games) 26 (1971, 14 games) 26 (1968, 14 games)

Best Season, win percentage 1949 Won 11, Lost 1 (.917) Best Season, win total 201713 wins, 3 losses 200413 wins, 3 losses Worst Season 1936 Won 1, Lost 11 (.083) Longest Winning Streak 9 (9/24/17 - 11/26/17) 9 (10/19/03 - 12/15/03) 9 (9/30/60 - 12/4/60) Longest Winning Streak at Home 13 (12/14/47 - 12/11/49) Longest Losing Streak at Home 10 (10/14/12 - 10/27/13) Longest Winning Streak on Road 9 (10/19/03 - 10/24/04) 9 (11/12/00 - 12/16/01) Longest Losing Streak on Road 12 (12/14/97 - 10/3/99) 12 (10/15/39 - 12/1/40) Longest Losing Streak 14 (9/20/36 - 9/21/37) Most Consecutive Wins - Start of Season 7 in 2004 Most Consecutive Wins - End of Season 8 in 1949 (Reg. Season) **Most Consecutive Losses - Start** of Season 11 in 1968 **Most Consecutive Losses - End** of Season 11 in 1936 **Total Shutouts by Eagles** 36 last vs. NYG, 10/12/14 Most Shutouts in a Season 4 in 1934 and 1948 Most Consecutive Games Scored Points 120 (11/18/62 - 10/3/71) **Most Consecutive Games Scored** Touchdown 92 (10/2/77 - 10/16/83) Largest Comeback Victory 28-24 vs. Chicago Cardinals at Metropolitan Stadium, October 25, 1959 (came back from 24-0 deficit in 3rd atr.) 28-24 vs. Washington Redskins at Griffith Stadium, October 27, 1946 (came back from 24-0 deficit at halftimel Largest Comeback vs. Eagles 28-23 vs. Minnesota Vikings at Veterans Stadium, December 1, 1985 (came back from 23-0 deficit in 4th

qtr.)

# SINGLE-GAME TEAM RECORDS



SCORING Most Scored in 3rd Quarter 21 vs. Steelers, 9/25/16 Most Scored 21 at Raiders, 11/3/13 64 vs. Cincinnati Reds, 11/6/34 21 at Falcons, 9/18/11 59 at Washington Redskins, 11/15/10 21 vs. Redskins, 11/12/1990 56 vs. Detroit Lions, 9/23/07 21 vs. Patriots, 11/4/1973 56 at Chicago Cardinals, 10/25/53 21 at Redskins, 12/3/1967 56 vs. Los Angeles Rams, 10/7/50 21 vs. Chi. Cardinals (at Minneapolis), 10/25/1959 Most Allowed 21 vs. NY Giants, 10/4/1959 62 at Giants, 11/26/72 21 vs. Redskins, 11/28/1954 56 at Cowboys, 10/9/66 21 vs. NY Bulldogs, 11/20/1949 56 at Giants, 10/15/33 Most Allowed in 3rd Quarter Most, Both Teams 28 vs. Redskins, 10/1/1955 87 Eagles 59, Redskins 28, (at Was.) 11/15/10 23 at Giants, 10/21/1951 87 Eagles 45, Redskins 42, (at Phil.) 9/28/47 Most Scored Both Teams 3rd Quarter 86 Eagles, 44, Bengals 42, (at Phil.) 11/30/97 42 vs. Redskins, 10/1/1955, (E-14, R-28) Fewest. Both Teams 35 at Redskins, 12/3/1967, (E-21, R-14) 0 Eagles 0, Brooklyn Dodgers 0, (at Phil.), 10/1/39 34 at Redskins, 11/1/1942, (E-14, R-20) Most, Both Teams — One Quarter Most Scored in 4th Quarter 47 Eagles 20, Cardinals 27, (at StL), 12/13/64 28 at NY Giants. 12/19/2010 Most Scored in 1st Quarter 28 vs. Lions, 12/8/2013 28 at Redskins, 11/15/2010 26 at Saints, 1/3/1993 27 at Steelers, 12/12/1965 24 vs. Baltimore Colts, 11/15/1953 26 vs. Cincinnati Reds, 11/6/1934 23 at 49ers, 10/12/2008 24 at Falcons, 10/8/1967 Most Allowed in 4th Quarter Most Allowed in 1st Quarter 28 vs. 49ers, 9/24/1989 28 at Broncos, 10/4/1998 28 vs. Vikings, 12/1/1985 28 at Cowboys, 10/19/1969 28 vs. Chicago Cardinals, 12/7/1947 24 at Bills, 12/2/1990 28 vs. Bears, 11/30/1941 21 (eight times) last at Broncos, 9/29/13 Most Scored Both Teams 4th Quarter Most Scored Both Teams in 1st Quarter 42 vs. Chicago Cardinals, 12/7/1947, (E-14, C-28) 35 at Saints, 12/23/2007, (E-21, NO-14) 38 vs. 49ers, 9/24/1989, (E-10, S-28) 35 at Cowboys, 10/19/1969, (E-7, C-28) 37 vs. NY Giants, 9/27/2017, (E-13, G-24) 28 (four times) last at Redskins, 11/15/2010 (E-28, R-0) 37 at Arizona Cardinals, 11/24/1996, (E-17, A-20) Most Scored in 2nd Quarter Most Scored in 2nd Half 31 vs. Lions. 12/30/1995 35 at NY Giants, 12/19/2010 28 vs. Panthers, 9/13/09 35 at St. Louis Cardinals, 11/8/1981 28 vs. Packers, 12/5/2004 34 vs. Jaguars, 9/7/2014 28 at Cowboys, 11/15/2004 34 vs. Lions, 12/8/2013 28 vs. Saints, 11/19/1967 32 (three times) last vs. Falcons, 10/1/2000 Most Allowed in 2nd Quarter Most Allowed in 2nd Half 28 vs. Bears, 10/4/1987 49 vs. Bears, 11/30/1941 28 vs. St. Louis Cardinals, 10/18/1970 42 vs. Chicago Cardinals, 12/7/1947 28 vs. Packers, 11/11/1962 34 at Oakland Raiders, 10/17/1971 28 at Bears, 10/17/1943 31 (seven times) last at Broncos 9/29/13 Most Total Both Teams in 2nd Quarter Most Scored Both Teams 2nd Half 47 at St. Louis Cardinals, 12/13/1964, (E-20, C-27) 56 vs. Chicago Cardinals, 12/7/1947, (E-14, C-42) 42 at Cowboys, 11/15/2004, (E-28, D-14) 52 at Vikings, 12/15/2013, (E-21, V-31) 42 at Redskins, 11/27/1983, (E-21, W-21) 52 vs. Redskins, 10/1/1955, (E-21, R-31) 38 at St.Louis Cardinals, 12/16/1962, (E-21, C-17) 50 vs. Lions, 12/30/1995, (E-20, D-30) Most Scored in 1st Half 49 vs. Bears, 11/30/1941, (E-0, B-49) 45 at Redskins, 11/15/2010 49 vs. Redskins, 9/28/47, (E-21, R-28) 42 vs. Lions, 9/23/2007 **Most Decisive Victory** 38 vs. Lions, 12/30/1995 64 Eagles 64, Cincinnati Reds 0, 11/6/34 35 (three times) last vs. Packers, 12/5/2004 45 (three times) last vs. Boston Yanks (E-45, Y-0), 11/14/48 Most Allowed in 1st Half Most Decisive Loss 42 at Cowboys, 10/19/1969 56 Giants 56, Eagles 0, 10/15/33 38 at Giants, 11/26/1972 52 Giants 62, Eagles 10, 11/26/72 35 (six times) last at Giants, 12/30/2012 Most Scored Both Teams 1st Half TOUCHDOWNS 63 vs. Lions, 9/23/2007, (E-42, D-21) Most Scored 59 at Redskins, 11/15/2010, (E-45, R-14) 10 vs. Cincinnati Reds, 11/6/34 59 at St. Louis Cardinals, 12/16/1962, (E-28, C-31) 8 at Redskins, 11/15/10 57 at St. Louis Cardinals, 12/13/1964, (E-27, C-30) 8 vs. Lions, 9/23/07

54 at Cowboys, 9/15/2008, (E-30, D-24)

# SINGLE-GAME TEAM RECORDS



- 8 at Cardinals, 10/25/53
- 8 vs. Rams, 10/7/50

#### Most Allowed

8 (three times) last at Giants, 11/26/72

#### Most Scored by Rushing

- 5 at Cowboys, 10/22/61
- 5 vs. Redskins, 10/23/49
- 5 at Redskins, 10/17/48
- 5 vs. Boston Yanks, 12/9/45

#### Most Allowed by Rushing

- 6 Packers, 11/11/62
- Most by Passing
  - 7 at Raiders, 11/3/13
- 7 at Redskins, 10/17/54 Most Allowed by Passing
- 5 (12 times) last at Lions, 11/26/15

#### KICKING

#### Most Field Goals Made

6 at Oilers, 11/12/72 5 (five times) last vs. Titans, 11/23/14

# Most Field Goals Allowed

5 (seven times) last vs. Giants, 10/27/13

# **TOTAL YARDS**

#### **Most Yards Gained**

592 at Redskins, 11/15/10 (332 passing, 260 rushing) 583 vs. 49ers, 9/18/05 (443 passing, 140 rushing) 582 at Browns, 11/7/65 (352 passing, 230 rushing) 575 vs. Redskins, 11/21/48 (199 passing, 376 rushing) 574 vs. Colts, 11/15/81 (339 passing, 235 rushing) **Fewest Yards Gained** 23 at Lions, 9/20/35 54 vs. Packers, 11/11/62

#### **Most Yards Allowed**

- 652 at Cowboys, 10/9/66 (440 passing, 212 rushing) Fewest Yards Allowed
  - 29 vs. Brooklyn Dodgers, 12/3/44

# FIRST DOWNS

#### Most. Total

- 34 vs. Saints 10/11/15
- 34 vs. Colts, 11/15/81
- 33 vs. Vikings, 11/11/01
- 32 vs. Cardinals, 11/27/08; at Redskins, 9/17/89; at Chicago Cardinals, 10/25/53; and at Redskins, 12/2/51

#### Most Allowed. Total

37 vs. Packers, 11/11/62

Fewest Allowed, Total

- 1 at NY Bulldogs, 9/22/49; vs. Brooklyn Dodgers, 10/1/39; at Browns, 12/3/50
- 2 vs. Brooklyn Dodgers, 11/11/34

#### Most by Rushing

- 25 at Redskins, 12/2/51
- Most Allowed by Rushing
- 21 vs. Packers, 11/11/62 and vs. Browns, 12/13/59

#### Fewest Allowed by Rushing

0 (7 times) last vs. Cardinals, 11/27/08

# Most by Passing

- 24 at Redskins, 9/17/89
- 22 at Redskins, 12/20/14
- 22 at Chargers, 11/15/09
- 22 at Chiefs, 10/2/05
- Most Allowed by Passing
  - 22 vs. Chargers, 9/15/13

- 22 at Cardinals, 12/13/64 21 (3 times) last vs. Rams, 10/5/14 Fewest Allowed by Passing 0 (8 times) last at Browns, 12/3/50 Most by Penalty 8 at Bears, 11/3/02 8 vs. Lions, 12/2/79
- Most Allowed by Penalty 6 (seven times) last at Cowboys, 11/8/15

### RUSHING

### Most Attempts

- 64 at Redskins, 12/2/51
- 64 at Baltimore Colts, 10/15/50
- 64 vs. Los Angeles Rams, 11/6/49
- 64 at Redskins, 11/28/43

# Most Attempts Allowed

- 67 at Lions, 9/20/35
- **Most Yards Gained**
- 376 vs. Redskins, 11/21/48
- **Fewest Yards Gained**
- -36 at Bears. 11/19/39
- -23 vs. Lions. 11/17/40

# **Most Yards Allowed**

- 370 at Lions, 9/20/35
- **Fewest Yards Allowed**
- -33 vs. Brooklyn Dodgers, 10/2/43
- -26 at Boston Yanks. 12/8/46
- 6 vs. Chicago Bears, 11/26/17
- 10 vs. Boston Yanks, 10/22/44
- 13 vs. Brooklyn Tigers, 12/3/44

#### PASSING Most Attempts

- 62 at Cardinals, 10/26/14
- 62 at Bears, 10/2/89
- 61 vs. Titans, 11/19/06
- 60 at Bengals, 12/4/16
- 60 at Redskins, 12/1/40

#### Fewest Attempts

3 vs. Steelers, 12/1/46

#### Most Attempts Allowed

- 63 vs. Giants, 12/22/16
- 63 at 49ers, 11/25/02
- 58 at Jets, 9/27/15
- 57 at Giants, 12/17/17
- 57 at Patriots, 12/6/15

#### **Fewest Attempts Allowed** 0 at Browns, 12/3/50

- 1 at NY Bulldogs, 9/22/49; at Cardinals, 11/8/36
- **Most Completions** 
  - 37 vs. Redskins, 12/26/15
  - 37 at Redskins, 12/20/14
  - 36 at Bengals, 12/4/16
  - 36 at Falcons, 9/14/15
- 36 at Cardinals, 10/26/14

# Fewest Completions

- 0 at Redskins, 10/18/36 Most Completions Allowed
  - 38 vs. Giants, 12/22/16 37 at Giants, 12/17/17)

37 vs. Vikings, 9/20/04

36 at 49ers, 11/25/02

35 at Jets, 9/27/15

2018 PHILADELPHIA EAGLES MEDIA GUIDE

# SINGLE-GAME TEAM RECORDS



Fewest Completions Allowed	Most Fumbles Lost by Opponent
0 at Browns, 12/3/50	6 Giants (at NY), 11/17/68
0 vs. NY Bulldogs, 9/22/49	6 NY Bulldogs (at Phil.), 11/20,
0 at Chicago Cardinals, 11/8/36	5 (six times) last by Oilers (at I
0 vs. Brooklyn Dodgers, 11/29/36	INTERCEPTIONS
0 vs. Cincinnati Reds, 11/6/34	Most Thrown
Most Yards Gained (gross)	7 vs. Cowboys, 9/26/71
486 vs. Giants, 11/8/53	7 at Boston Redskins, 11/3/35
464 vs. Packers, 12/5/04	6 (six times) last vs. Cardinals
Fewest Yards Gained (gross)	Most Intercepted
0 at Boston Redskins, 10/18/36 Most Yards Allowed (gross)	9 at Steelers, 12/12/65
447 at Cowboys, 10/9/66	8 at Cardinals, 9/24/50
447 at cowboys, 10/7/00 446 vs. Lions, 9/23/07	7 at Redskins, 12/21/75
Fewest Yards Allowed (gross)	TOTAL TURNOVERS
0 at Browns, 12/3/50, at NY Bulldogs, 9/22/49, at Cardinals,	Most Committed
11/8/36, and vs. Cincinnati Reds, 11/6/34	9 at Bears, 10/12/47
PENALTIES	Most Forced by Defense
Most Penalties	12 at Steelers, 12/12/65 (9 INTs
19 vs. Oilers, 10/2/88	12 at Cardinals, 9/24/50 (8 INTs,
16 at Seahawks, 12/13/92	PUNTS
16 at Giants, 12/3/89	Most Punts
Fewest Penalties	15 at Giants, 12/6/87
0 many times; last vs. Cowboys, 12/28/08	12 vs. Giants, 12/12/54. at Pack
Most Penalties by Opponent	10/4/42
22 vs. Bears, 11/26/44	Fewest Punts
Fewest Penalties by Opponent	0 (four times) last vs. Colts, 11
0 many times; last at Jets, 10/14/07	PUNT RETURNS
Most Yards Penalized	Most Punt Returns
191 at Seahawks, 12/13/92	12 at Browns, 12/3/50
171 vs. Saints, 11/23/03	Most Punt Returns by Opponent
Fewest Yards Penalized	9 (five times) last at Cardinals
0 many times; last vs. Cowboys, 12/28/08	Most Yards Punt Returns
Most Yards Opponent Penalized 170 vs. Bears, 11/26/44	148 at Boston Yanks, 12/8/46
Fewest Yards Opponent Penalized	Most Yards Punt Returns Allowed
0 many times; last at Jets, 10/14/07	147 vs. Cardinals, 10/2/66
Most Penalties, Both Teams	KICKOFF RETURNS
31 Eagles 19, Houston Oilers 12 (at Phil.), 10/2/88	Most Kickoff Returns
28 Eagles 13, St. Louis Rams 15 (at StL), 12/18/05	9 at Giants, 11/26/72
Fewest Penalties, Both Teams	9 at Giants, 11/10/46
1 Eagles 1, Brooklyn Dodgers 0 (at Phil.), 10/1/39	Most Kickoff Returns Allowed
1 Eagles 1, Chicago Cardinals 0 (at Chi.), 11/10/35	9 (six times) last vs. Cardinals
1 Eagles 1, Brooklyn Dodgers 0 (at Phil.), 11/11/34	Most Yards Kickoff Returns
Most Yards Penalized, Both Teams	261 vs. Cowboys, 11/6/66
272 Eagles 171, Saints 101 (at Phil.), 11/23/03	253 at Cardinals, 11/24/96
262 Eagles 157, Chicago Cardinals 105 (at Chi.), 11/30/52	235 vs. Cardinals, 9/19/65
Fewest Yards Penalized, Both Teams	Most Yards Kickoff Returns by Opp
5 Eagles 5, Pittsburgh Steelers 0 (at Phil.), 10/24/65	256 at Browns, 11/7/65
5 Eagles 5, Brooklyn Dodgers 0 (at Phil.), 10/1/39 5 Eagles 5, Chiange Cardinals 0 (at Chi.), 11/10/25	SACKS
5 Eagles 5, Chicago Cardinals 0 (at Chi.), 11/10/35	Most Sacks Recorded
5 Eagles 5, Brooklyn Dodgers 0 (at Phil.), 11/11/34	11 at Cowboys, 9/15/91
FUMBLES	10 vs. Lions, 9/23/07
Most Committed	<ul><li>9 vs. Panthers, 11/10/14</li><li>9 at Dolphins, 12/11/11</li></ul>
10 vs. Giants, 10/9/43	9 vs. Steelers, 9/21/08
Most Lost	9 at Falcons, 12/16/84
6 at Redskins, 11/6/55	Most Sacks Allowed
6 at Boston Yanks, 12/8/46	12 at Giants, 9/30/07
6 vs. Steelers, 10/7/34	11 vs. Bears, 10/4/87
March Original has Original and	, ,

#### Most Committed by Opponent

- 8 Packers (at Phil.), 12/1/74
- 7 (six times) last by Giants (at NY), 12/28/02

- 0/49
- Hou.), 12/2/91
- 5
- s, 10/21/56

- s, 3 fumble rec.)
- s, 4 fumble rec.)
- kers, 11/2/52. vs. Redskins,
- 1/15/81
- s, 12/24/05
- d
- s, 11/27/08

# pponent

- 11 vs. Bears, 10/4/87
- 11 at Raiders, 11/30/86
- 11 vs. Lions, 11/16/86
- 11 at Cardinals, 12/18/83

# ALL-TIME TEAM HIGHS AND LOWS

	EAGLES HIGHS		CATEGORY		EAGLES LOWS	
64	vs. Cin.	11/6/34	POINTS	0	last vs. Dal.	12/31/17
10	vs. Cin.	11/6/34	TOUCHDOWNS	0	last vs. Dal.	12/31/17
5	(4x) last at Dal.	10/22/61	RUSHING TDS	0	last vs. Min.	10/7/18
7	(2x) last at Oak.	11/3/13	PASSING TDS	0	last vs. Atl.	9/6/18
7	(2x) last at Hou.	11/12/72	FIELD GOALS ATTEMPTED	0	last vs. Dal.	12/31/17
6	at Hou.	11/12/72	FIELD GOALS ATTEMPTED	0	last at TB	9/16/18
34	(2x ) last vs. NO	10/11/15	TOTAL FIRST DOWNS	2	(5x) last vs. Was.	10/24/37
25	at Was.	12/2/51	RUSHING FIRST DOWNS	2	(7x) last at Dal.	10/24/37
23	at Was.	9/17/89	PASSING FIRST DOWNS	0	(7x) last at Dat. (2x) last vs. NYG	10/9/05
592	at Was.	11/15/10	TOTAL NET YARDS	23	at Det.	9/20/35
64	(3x) last at Was.	12/2/51	RUSHING ATTEMPTS	23	(4x) last at Dal.	10/9/05
376	vs. Was.	11/21/48	NET YARDS RUSHING	-36	at Chi.	11/19/39
460	vs. NYG	11/21/48	NET YARDS PASSING	-30 -13	vs. NYG	12/11/77
460 12	at NYG	9/30/07	QB SACKS ALLOWED	-13	last at Dal	12/11/77
	vs. NYG			0		
486 62	(2x) last at Ari.	11/8/53	GROSS YARDS PASSING PASS ATTEMPTS	3	at Boston Redskins vs. Pit.	10/18/36 12/1/46
62 37	last vs. Was.	10/26/14 12/26/15	PASS ATTEMPTS PASS COMPLETIONS	3 0	at Bos.	
				0		10/18/36 10/7/18
7	(2x) last vs. Dal.	9/26/71	INTERCEPTIONS THROWN	•	last vs. Min.	
9	at Chi.	10/12/47		0	last at NYG	12/12/17
10	vs. NYG	10/9/43 11/6/55	FUMBLES BY	0	last at Dal	11/19/17
6 1 F	(3x) last at Was.	12/6/95	FUMBLES LOST	0	last at NYG	12/12/17
15	at NYG			0	last vs. Bal.	11/15/81
60.0	(2x) last at Min.	10/28/62	PUNTING AVERAGE	0.0	last vs. Bal. (16x) last vs. Dal.	11/15/81
19 191	vs. Hou.	10/2/88	PENALTIES YARDS PENALIZED	0 0		12/28/08
171	at Sea.	12/13/92	TARDS PENALIZED	U	(16x) last vs. Dal.	12/28/08
	<b>OPPONENTS HIGHS</b>		CATEGORY		<b>OPPONENTS LOWS</b>	
62	at NYG	11/26/72	POINTS	0	last vs. NYG	10/12/14
8	at NYG (3x) last at NYG	11/26/72	POINTS TOUCHDOWNS	0	last vs. NYG last vs. Chi.	11/26/17
8 6	at NYG (3x) last at NYG vs. GB	11/26/72 11/11/62	POINTS TOUCHDOWNS RUSHING TDS	0 0	last vs. NYG last vs. Chi. last vs. Min.	11/26/17 10/7/18
8 6 5	at NYG (3x) last at NYG vs. GB (12x) last last at Det.	11/26/72 11/11/62 11/26/15	POINTS TOUCHDOWNS RUSHING TDS PASSING TDS	0 0 0	last vs. NYG last vs. Chi. last vs. Min. last vs. Atl.	11/26/17 10/7/18 9/6/18
8 6 5 7	at NYG (3x) last at NYG vs. GB (12x) last last at Det. at NO	11/26/72 11/11/62 11/26/15 11/30/69	POINTS TOUCHDOWNS RUSHING TDS PASSING TDS FIELD GOALS ATTEMPTED	0 0 0 0	last vs. NYG last vs. Chi. last vs. Min. last vs. Atl. last at TB	11/26/17 10/7/18 9/6/18 9/16/18
8 6 5 7 5	at NYG (3x) last at NYG vs. GB (12x) last last at Det. at NO (7x) last vs. NYG	11/26/72 11/11/62 11/26/15 11/30/69 10/27/13	POINTS TOUCHDOWNS RUSHING TDS PASSING TDS FIELD GOALS ATTEMPTED FIELD GOALS MADE	0 0 0 0 0	last vs. NYG last vs. Chi. last vs. Min. last vs. Atl. last at TB last at TB	11/26/17 10/7/18 9/6/18 9/16/18 9/16/18
8 6 5 7 5 37	at NYG (3x) last at NYG vs. GB (12x) last last at Det. at NO (7x) last vs. NYG vs. GB	11/26/72 11/11/62 11/26/15 11/30/69 10/27/13 11/11/62	POINTS TOUCHDOWNS RUSHING TDS PASSING TDS FIELD GOALS ATTEMPTED FIELD GOALS MADE TOTAL FIRST DOWNS	0 0 0 0 0 1	last vs. NYG last vs. Chi. last vs. Min. last vs. Atl. last at TB last at TB (3x) last at Cle.	11/26/17 10/7/18 9/6/18 9/16/18 9/16/18 12/3/50
8 5 7 5 37 21	at NYG (3x) last at NYG vs. GB (12x) last last at Det. at NO (7x) last vs. NYG vs. GB (2x) last vs. GB	11/26/72 11/11/62 11/26/15 11/30/69 10/27/13 11/11/62 11/11/62	POINTS TOUCHDOWNS RUSHING TDS PASSING TDS FIELD GOALS ATTEMPTED FIELD GOALS MADE TOTAL FIRST DOWNS RUSHING FIRST DOWNS	0 0 0 0 0 1 0	last vs. NYG last vs. Chi. last vs. Min. last vs. Atl. last at TB last at TB (3x) last at Cle. (6x) last vs. Ari.	11/26/17 10/7/18 9/6/18 9/16/18 9/16/18 12/3/50 11/27/08
8 5 7 5 37 21 22	at NYG (3x) last at NYG vs. GB (12x) last last at Det. at NO (7x) last vs. NYG vs. GB (2x) last vs. GB at StL	11/26/72 11/11/62 11/26/15 11/30/69 10/27/13 11/11/62 11/11/62 12/13/64	POINTS TOUCHDOWNS RUSHING TDS PASSING TDS FIELD GOALS ATTEMPTED FIELD GOALS MADE TOTAL FIRST DOWNS RUSHING FIRST DOWNS PASSING FIRST DOWNS	0 0 0 0 0 1 0 0	last vs. NYG last vs. Chi. last vs. Min. last vs. Atl. last at TB last at TB [3x] last at Cle. [6x] last vs. Ari. [8x] last at Cle.	11/26/17 10/7/18 9/6/18 9/16/18 9/16/18 12/3/50 11/27/08 12/3/50
8 5 7 5 37 21 22 652	at NYG (3x) last at NYG vs. GB (12x) last last at Det. at NO (7x) last vs. NYG vs. GB (2x) last vs. GB at StL at Dal.	11/26/72 11/11/62 11/26/15 11/30/69 10/27/13 11/11/62 11/11/62 12/13/64 10/9/66	POINTS TOUCHDOWNS RUSHING TDS PASSING TDS FIELD GOALS ATTEMPTED FIELD GOALS MADE TOTAL FIRST DOWNS RUSHING FIRST DOWNS PASSING FIRST DOWNS TOTAL NET YARDS	0 0 0 0 1 0 0 29	last vs. NYG last vs. Chi. last vs. Min. last vs. Atl. last at TB last at TB [3x] last at Cle. [6x] last vs. Ari. [8x] last at Cle. vs. Brooklyn	11/26/17 10/7/18 9/6/18 9/16/18 9/16/18 12/3/50 11/27/08 12/3/50 12/3/44
8 6 7 5 37 21 22 652 67	at NYG [3x] last at NYG vs. GB [12x] last last at Det. at NO [7x] last vs. NYG vs. GB [2x] last vs. GB at StL at Dal. at Det.	11/26/72 11/11/62 11/26/15 11/30/69 10/27/13 11/11/62 11/11/62 12/13/64 10/9/66 9/20/35	POINTS TOUCHDOWNS RUSHING TDS PASSING TDS FIELD GOALS ATTEMPTED FIELD GOALS MADE TOTAL FIRST DOWNS RUSHING FIRST DOWNS PASSING FIRST DOWNS TOTAL NET YARDS RUSHING ATTEMPTS	0 0 0 1 0 29 10	last vs. NYG last vs. Chi. last vs. Min. last vs. Atl. last at TB last at TB (3x) last at Cle. (6x) last vs. Ari. (8x) last at Cle. vs. Brooklyn (2x) last vs. Ari.	11/26/17 10/7/18 9/6/18 9/16/18 12/3/50 11/27/08 12/3/50 12/3/44 11/27/08
8 5 7 5 37 21 22 652 67 370	at NYG [3x] last at NYG vs. GB [12x] last last at Det. at NO [7x] last vs. NYG vs. GB [2x] last vs. GB at StL at Dal. at Det. at Det.	11/26/72 11/11/62 11/26/15 11/30/69 10/27/13 11/11/62 11/11/62 12/13/64 10/9/66 9/20/35 9/20/35	POINTS TOUCHDOWNS RUSHING TDS PASSING TDS FIELD GOALS ATTEMPTED FIELD GOALS MADE TOTAL FIRST DOWNS RUSHING FIRST DOWNS PASSING FIRST DOWNS TOTAL NET YARDS RUSHING ATTEMPTS NET YARDS RUSHING	0 0 0 0 1 0 0 29	last vs. NYG last vs. Chi. last vs. Min. last vs. Atl. last at TB last at TB (3x) last at Cle. (6x) last vs. Ari. (8x) last at Cle. vs. Brooklyn (2x) last vs. Ari. vs. Brooklyn	11/26/17 10/7/18 9/6/18 9/16/18 9/16/18 12/3/50 11/27/08 12/3/50 12/3/44
8 5 7 5 37 21 22 652 67 370 440	at NYG [3x] last at NYG vs. GB [12x] last last at Det. at NO [7x] last vs. NYG vs. GB [2x] last vs. GB at StL at Dal. at Det. at Det. at Dal.	11/26/72 11/11/62 11/26/15 11/30/69 10/27/13 11/11/62 11/11/62 12/13/64 10/9/66 9/20/35 9/20/35 10/9/66	POINTS TOUCHDOWNS RUSHING TDS PASSING TDS FIELD GOALS ATTEMPTED FIELD GOALS MADE TOTAL FIRST DOWNS RUSHING FIRST DOWNS PASSING FIRST DOWNS TOTAL NET YARDS RUSHING ATTEMPTS NET YARDS RUSHING NET YARDS PASSING	0 0 0 0 1 0 29 10 -33	last vs. NYG last vs. Chi. last vs. Min. last vs. Atl. last at TB last at TB (3x) last at Cle. (6x) last vs. Ari. (8x) last at Cle. vs. Brooklyn (2x) last vs. Ari. vs. Brooklyn MA	11/26/17 10/7/18 9/6/18 9/16/18 12/3/50 11/27/08 12/3/50 12/3/44 11/27/08 10/2/43
8 5 7 5 37 21 22 652 67 370 440 11	at NYG [3x] last at NYG vs. GB [12x] last last at Det. at NO [7x] last vs. NYG vs. GB [2x] last vs. GB at StL at Dal. at Det. at Det. at Dal. at Dal. at Dal.	11/26/72 11/11/62 11/26/15 11/30/69 10/27/13 11/11/62 11/11/62 12/13/64 10/9/66 9/20/35 9/20/35 10/9/66 9/15/91	POINTS TOUCHDOWNS RUSHING TDS PASSING TDS FIELD GOALS ATTEMPTED FIELD GOALS MADE TOTAL FIRST DOWNS RUSHING FIRST DOWNS PASSING FIRST DOWNS TOTAL NET YARDS RUSHING ATTEMPTS NET YARDS RUSHING NET YARDS PASSING QB SACKS ALLOWED	0 0 0 1 0 29 10 -33	last vs. NYG last vs. Chi. last vs. Min. last vs. Atl. last at TB last at TB (3x) last at Cle. (6x) last vs. Ari. (8x) last at Cle. vs. Brooklyn (2x) last vs. Ari. vs. Brooklyn NA last vs. NYG	11/26/17 10/7/18 9/6/18 9/16/18 12/3/50 11/27/08 12/3/50 12/3/44 11/27/08 10/2/43 9/24/17
8 5 7 5 37 21 22 652 652 67 370 440 11 447	at NYG [3x] last at NYG vs. GB [12x] last last at Det. at NO (7x] last vs. NYG vs. GB [2x] last vs. GB at StL at Dal. at Det. at Det. at Dal. at Dal. at Dal. at Dal. at Dal.	11/26/72 11/11/62 11/26/15 11/30/69 10/27/13 11/11/62 11/11/62 12/13/64 10/9/66 9/20/35 9/20/35 10/9/66 9/15/91 10/9/66	POINTS TOUCHDOWNS RUSHING TDS PASSING TDS FIELD GOALS ATTEMPTED FIELD GOALS MADE TOTAL FIRST DOWNS RUSHING FIRST DOWNS PASSING FIRST DOWNS TOTAL NET YARDS RUSHING ATTEMPTS NET YARDS RUSHING NET YARDS RUSHING QB SACKS ALLOWED GROSS YARDS PASSING	0 0 0 1 0 29 10 -33 0 0	last vs. NYG last vs. Chi. last vs. Min. last vs. Atl. last at TB last at TB (3x) last at Cle. (6x) last vs. Ari. (8x) last at Cle. vs. Brooklyn (2x) last vs. Ari. vs. Brooklyn MA last vs. NYG (4x) last at Cle.	11/26/17 10/7/18 9/6/18 9/16/18 12/3/50 11/27/08 12/3/50 12/3/44 11/27/08 10/2/43 9/24/17 12/3/50
8 5 7 5 37 21 22 652 67 370 440 11 447 63	at NYG [3x] last at NYG vs. GB [12x] last last at Det. at NO (7x) last vs. NYG vs. GB [2x] last vs. GB at StL at Dal. at Det. at Det. at Dal. at Dal. at Dal. at Dal. at SF	11/26/72 11/11/62 11/26/15 11/30/69 10/27/13 11/11/62 11/11/62 12/13/64 10/9/66 9/20/35 9/20/35 10/9/66 9/15/91 10/9/66 11/25/02	POINTS TOUCHDOWNS RUSHING TDS PASSING TDS FIELD GOALS ATTEMPTED FIELD GOALS MADE TOTAL FIRST DOWNS RUSHING FIRST DOWNS PASSING FIRST DOWNS TOTAL NET YARDS RUSHING ATTEMPTS NET YARDS RUSHING NET YARDS RUSHING NET YARDS PASSING QB SACKS ALLOWED GROSS YARDS PASSING PASS ATTEMPTS	0 0 0 1 0 29 10 -33 0 0 0	last vs. NYG last vs. Chi. last vs. Min. last vs. Atl. last at TB last at TB (3x) last at Cle. (6x) last vs. Ari. (8x) last at Cle. vs. Brooklyn (2x) last vs. Ari. vs. Brooklyn NA last vs. NYG [4x] last at Cle. at Cle.	11/26/17 10/7/18 9/6/18 9/16/18 12/3/50 11/27/08 12/3/50 12/3/44 11/27/08 10/2/43 9/24/17 12/3/50 12/3/50
8 5 7 5 37 21 22 652 67 370 440 11 447 63 37	at NYG [3x] last at NYG vs. GB [12x] last last at Det. at NO (7x] last vs. NYG vs. GB [2x] last vs. GB at StL at Dal. at Det. at Det. at Dal. at Dal. at Dal. at SF vs. Min.	11/26/72 11/11/62 11/26/15 11/30/69 10/27/13 11/11/62 11/11/62 12/13/64 10/9/66 9/20/35 9/20/35 10/9/66 9/15/91 10/9/66 11/25/02 9/20/04	POINTS TOUCHDOWNS RUSHING TDS PASSING TDS FIELD GOALS ATTEMPTED FIELD GOALS MADE TOTAL FIRST DOWNS RUSHING FIRST DOWNS PASSING FIRST DOWNS TOTAL NET YARDS RUSHING ATTEMPTS NET YARDS RUSHING NET YARDS RUSHING QB SACKS ALLOWED GROSS YARDS PASSING PASS ATTEMPTS PASS COMPLETIONS	0 0 0 1 0 29 10 -33 0 0 0 0	last vs. NYG last vs. Chi. last vs. Min. last vs. Atl. last at TB last at TB (3x) last at Cle. (6x) last vs. Ari. (8x) last at Cle. vs. Brooklyn (2x) last vs. Ari. vs. Brooklyn NA last vs. NYG (4x) last at Cle. at Cle. (5x) last at Cle.	11/26/17 10/7/18 9/6/18 9/16/18 12/3/50 11/27/08 12/3/50 12/3/50 10/2/43 9/24/17 12/3/50 12/3/50 12/3/50
8 5 7 5 37 21 22 652 67 370 440 11 447 63 37 9	at NYG [3x] last at NYG vs. GB [12x] last last at Det. at NO (7x) last vs. NYG vs. GB [2x] last vs. GB at StL at Dal. at Det. at Det. at Dal. at Dal. at Dal. at SF vs. Min. at Pit.	11/26/72 11/11/62 11/26/15 11/30/69 10/27/13 11/11/62 11/11/62 12/13/64 10/9/66 9/20/35 9/20/35 10/9/66 9/15/91 10/9/66 11/25/02 9/20/04 12/12/65	POINTS TOUCHDOWNS RUSHING TDS PASSING TDS FIELD GOALS ATTEMPTED FIELD GOALS MADE TOTAL FIRST DOWNS RUSHING FIRST DOWNS PASSING FIRST DOWNS TOTAL NET YARDS RUSHING ATTEMPTS NET YARDS RUSHING NET YARDS RUSHING QB SACKS ALLOWED GROSS YARDS PASSING PASS ATTEMPTS PASS COMPLETIONS INTERCEPTIONS THROWN	0 0 0 1 0 29 10 -33 0 0 0 0 0	last vs. NYG last vs. Chi. last vs. Min. last vs. Atl. last at TB last at TB (3x) last at Cle. (6x) last vs. Ari. (8x) last at Cle. vs. Brooklyn (2x) last vs. Ari. vs. Brooklyn NA last vs. NYG (4x) last at Cle. at Cle. (5x) last at Cle. last vs. Min.	11/26/17 10/7/18 9/6/18 9/16/18 12/3/50 11/27/08 12/3/50 12/3/50 10/2/43 9/24/17 12/3/50 12/3/50 12/3/50 12/3/50 12/3/50 10/7/18
8 5 37 21 22 652 67 370 440 11 447 63 37 9 12	at NYG [3x] last at NYG vs. GB [12x] last last at Det. at NO (7x) last vs. NYG vs. GB [2x] last vs. GB at StL at Dal. at Det. at Det. at Dal. at Dal. at Dal. at SF vs. Min. at Pit. [2x] last at Pit.	11/26/72 11/11/62 11/26/15 11/30/69 10/27/13 11/11/62 12/13/64 10/9/66 9/20/35 9/20/35 10/9/66 9/15/91 10/9/66 11/25/02 9/20/04 12/12/65 12/12/65	POINTS TOUCHDOWNS RUSHING TDS PASSING TDS FIELD GOALS ATTEMPTED FIELD GOALS MADE TOTAL FIRST DOWNS RUSHING FIRST DOWNS PASSING FIRST DOWNS TOTAL NET YARDS RUSHING ATTEMPTS NET YARDS RUSHING NET YARDS RUSHING NET YARDS PASSING QB SACKS ALLOWED GROSS YARDS PASSING PASS ATTEMPTS PASS COMPLETIONS INTERCEPTIONS THROWN TOTAL TURNOVERS	0 0 0 1 0 29 10 -33 0 0 0 0 0 0 0 0 0	last vs. NYG last vs. Chi. last vs. Atl. last vs. Atl. last at TB last at TB (3x) last at Cle. (6x) last vs. Ari. (8x) last at Cle. vs. Brooklyn (2x) last vs. Ari. vs. Brooklyn NA last vs. NYG (4x) last at Cle. at Cle. (5x) last at Cle. last vs. Min. last vs. Ind.	11/26/17 10/7/18 9/6/18 9/16/18 12/3/50 11/27/08 12/3/50 12/3/44 11/27/08 10/2/43 9/24/17 12/3/50 12/3/50 12/3/50 12/3/50 10/7/18 9/23/18
8 5 7 21 22 652 67 370 440 11 447 63 37 9 12 8	at NYG [3x] last at NYG vs. GB [12x] last last at Det. at NO (7x) last vs. NYG vs. GB [2x] last vs. GB at StL at Dal. at Dal. at Det. at Dal. at Dal. at Dal. at Dal. at SF vs. Min. at Pit. [2x] last at Pit. vs. GB	11/26/72 11/11/62 11/26/15 11/30/69 10/27/13 11/11/62 12/13/64 10/9/66 9/20/35 9/20/35 10/9/66 9/15/91 10/9/66 11/25/02 9/20/04 12/12/65 12/12/65 12/12/65	POINTS TOUCHDOWNS RUSHING TDS PASSING TDS FIELD GOALS ATTEMPTED FIELD GOALS MADE TOTAL FIRST DOWNS RUSHING FIRST DOWNS PASSING FIRST DOWNS TOTAL NET YARDS RUSHING ATTEMPTS NET YARDS RUSHING NET YARDS RUSHING QB SACKS ALLOWED GROSS YARDS PASSING PASS ATTEMPTS PASS COMPLETIONS INTERCEPTIONS THROWN TOTAL TURNOVERS FUMBLES BY	0 0 0 1 0 29 10 -33 0 0 0 0 0 0 0 0 0 0 0 0	last vs. NYG last vs. Chi. last vs. Min. last vs. Atl. last at TB last at TB (3x) last at Cle. (6x) last vs. Ari. (8x) last at Cle. vs. Brooklyn (2x) last vs. Ari. vs. Brooklyn NA last vs. NYG (4x) last at Cle. at Cle. (5x) last at Cle. last vs. Min. last vs. Ind. last at NYG	11/26/17 10/7/18 9/6/18 9/16/18 12/3/50 11/27/08 12/3/50 12/3/50 10/2/43 9/24/17 12/3/50 12/3/50 12/3/50 12/3/50 10/7/18 9/23/18 12/12/17
8 6 5 37 21 22 652 67 370 440 11 447 63 37 9 12 8 6	at NYG [3x] last at NYG vs. GB [12x] last last at Det. at NO [7x] last vs. NYG vs. GB [2x] last vs. GB at StL at Dal. at Det. at Det. at Det. at Dal. at Dal. at Dal. at SF vs. Min. at SF vs. Min. at Pit. [2x] last at Pit. vs. GB [2x] last at NYG	11/26/72 11/11/62 11/26/15 11/30/69 10/27/13 11/11/62 12/13/64 10/9/66 9/20/35 9/20/35 10/9/66 9/15/91 10/9/66 11/25/02 9/20/04 12/12/65 12/12/65 12/12/65 12/1/74 11/17/68	POINTS TOUCHDOWNS RUSHING TDS PASSING TDS FIELD GOALS ATTEMPTED FIELD GOALS MADE TOTAL FIRST DOWNS RUSHING FIRST DOWNS PASSING FIRST DOWNS TOTAL NET YARDS RUSHING ATTEMPTS NET YARDS RUSHING NET YARDS RUSHING QB SACKS ALLOWED GROSS YARDS PASSING QB SACKS ALLOWED GROSS YARDS PASSING PASS ATTEMPTS PASS COMPLETIONS INTERCEPTIONS THROWN TOTAL TURNOVERS FUMBLES BY FUMBLES LOST	0 0 0 1 0 29 10 -33 0 0 0 0 0 0 0 0 0 0 0 0 0 0 0 0 0	last vs. NYG last vs. Chi. last vs. Atl. last vs. Atl. last at TB last at TB (3x) last at Cle. (6x) last vs. Ari. (8x) last at Cle. vs. Brooklyn (2x) last vs. Ari. vs. Brooklyn NA last vs. NYG (4x) last at Cle. at Cle. (5x) last at Cle. last vs. Min. last vs. Ind. last at NYG last at Ten.	11/26/17 10/7/18 9/6/18 9/16/18 12/3/50 11/27/08 12/3/50 12/3/44 11/27/08 10/2/43 9/24/17 12/3/50 12/3/50 12/3/50 12/3/50 10/7/18 9/23/18 12/12/17 9/30/18
8 6 5 37 21 22 652 67 370 440 11 447 63 37 9 12 8 6 15	at NYG [3x] last at NYG vs. GB [12x] last last at Det. at NO [7x] last vs. NYG vs. GB [2x] last vs. GB at StL at Dal. at Det. at Det. at Det. at Dal. at Dal. at Dal. at SF vs. Min. at SF vs. Min. at Pit. [2x] last at Pit. vs. GB [2x] last at NYG at Was.	11/26/72 11/11/62 11/26/15 11/30/69 10/27/13 11/11/62 12/13/64 10/9/66 9/20/35 9/20/35 10/9/66 9/15/91 10/9/66 11/25/02 9/20/04 12/12/65 12/12/65 12/12/65 12/17/4 11/17/68 11/5/39	POINTS TOUCHDOWNS RUSHING TDS PASSING TDS FIELD GOALS ATTEMPTED FIELD GOALS MADE TOTAL FIRST DOWNS RUSHING FIRST DOWNS PASSING FIRST DOWNS TOTAL NET YARDS RUSHING ATTEMPTS NET YARDS RUSHING NET YARDS RUSHING QB SACKS ALLOWED GROSS YARDS PASSING PASS ATTEMPTS PASS COMPLETIONS INTERCEPTIONS THROWN TOTAL TURNOVERS FUMBLES BY FUMBLES LOST PUNTS	0 0 0 1 0 29 10 -33 0 0 0 0 0 0 0 0 0 0 0 0	last vs. NYG last vs. Chi. last vs. Atl. last vs. Atl. last at TB last at TB (3x) last at Cle. (6x) last vs. Ari. (8x) last at Cle. vs. Brooklyn (2x) last vs. Ari. vs. Brooklyn NA last vs. NYG (4x) last at Cle. at Cle. (5x) last at Cle. last vs. Min. last vs. Ind. last at NYG last at Ten. last at Pit.	11/26/17 10/7/18 9/6/18 9/16/18 12/3/50 11/27/08 12/3/50 12/3/50 10/2/43 9/24/17 12/3/50 12/3/50 12/3/50 12/3/50 10/7/18 9/23/18 12/12/17
8 6 5 37 21 22 652 67 370 440 11 447 63 37 9 12 8 6 15 69.0	at NYG [3x] last at NYG vs. GB [12x] last last at Det. at NO [7x] last vs. NYG vs. GB [2x] last vs. GB at StL at Dal. at Det. at Det. at Det. at Dal. at Dal. at Dal. at SF vs. Min. at SF vs. Min. at Pit. [2x] last at Pit. vs. GB [2x] last at NYG at Was. at Was.	11/26/72 11/11/62 11/26/15 11/30/69 10/27/13 11/11/62 12/13/64 10/9/66 9/20/35 9/20/35 10/9/66 9/15/91 10/9/66 11/25/02 9/20/04 12/12/65 12/12/65 12/12/65 12/1/74 11/17/68 11/5/39 12/27/03	POINTS TOUCHDOWNS RUSHING TDS PASSING TDS FIELD GOALS ATTEMPTED FIELD GOALS MADE TOTAL FIRST DOWNS RUSHING FIRST DOWNS PASSING FIRST DOWNS TOTAL NET YARDS RUSHING ATTEMPTS NET YARDS RUSHING NET YARDS RUSHING QB SACKS ALLOWED GROSS YARDS PASSING QB SACKS ALLOWED GROSS YARDS PASSING PASS ATTEMPTS PASS COMPLETIONS INTERCEPTIONS THROWN TOTAL TURNOVERS FUMBLES BY FUMBLES LOST PUNTIS PUNTING AVERAGE	0 0 0 1 0 29 10 -33 0 0 0 0 0 0 0 0 0 0 0 0 0 0 0 0	last vs. NYG last vs. Chi. last vs. Min. last vs. Atl. last at TB last at TB (3x) last at Cle. (6x) last vs. Ari. (8x) last at Cle. vs. Brooklyn (2x) last vs. Ari. vs. Brooklyn (2x) last vs. Ari. vs. Brooklyn NA last vs. NYG (4x) last at Cle. at Cle. (5x) last at Cle. last vs. Min. last vs. Ind. last at NYG last at Ten. last at Pit. NA	11/26/17 10/7/18 9/6/18 9/16/18 12/3/50 11/27/08 12/3/50 12/3/44 11/27/08 10/2/43 9/24/17 12/3/50 12/3/50 12/3/50 12/3/50 10/7/18 9/23/18 12/12/17 9/30/18 11/7/04
8 6 5 37 21 22 652 67 370 440 11 447 63 37 9 12 8 6 15	at NYG [3x] last at NYG vs. GB [12x] last last at Det. at NO [7x] last vs. NYG vs. GB [2x] last vs. GB at StL at Dal. at Det. at Det. at Det. at Dal. at Dal. at Dal. at SF vs. Min. at SF vs. Min. at Pit. [2x] last at Pit. vs. GB [2x] last at NYG at Was.	11/26/72 11/11/62 11/26/15 11/30/69 10/27/13 11/11/62 12/13/64 10/9/66 9/20/35 9/20/35 10/9/66 9/15/91 10/9/66 11/25/02 9/20/04 12/12/65 12/12/65 12/12/65 12/17/4 11/17/68 11/5/39	POINTS TOUCHDOWNS RUSHING TDS PASSING TDS FIELD GOALS ATTEMPTED FIELD GOALS MADE TOTAL FIRST DOWNS RUSHING FIRST DOWNS PASSING FIRST DOWNS TOTAL NET YARDS RUSHING ATTEMPTS NET YARDS RUSHING NET YARDS RUSHING QB SACKS ALLOWED GROSS YARDS PASSING PASS ATTEMPTS PASS COMPLETIONS INTERCEPTIONS THROWN TOTAL TURNOVERS FUMBLES BY FUMBLES LOST PUNTS	0 0 0 1 0 29 10 -33 0 0 0 0 0 0 0 0 0 0 0 0 0 0 0 0 0	last vs. NYG last vs. Chi. last vs. Atl. last vs. Atl. last at TB last at TB (3x) last at Cle. (6x) last vs. Ari. (8x) last at Cle. vs. Brooklyn (2x) last vs. Ari. vs. Brooklyn NA last vs. NYG (4x) last at Cle. at Cle. (5x) last at Cle. last vs. Min. last vs. Ind. last at NYG last at Ten. last at Pit.	11/26/17 10/7/18 9/6/18 9/16/18 12/3/50 11/27/08 12/3/50 12/3/44 11/27/08 10/2/43 9/24/17 12/3/50 12/3/50 12/3/50 12/3/50 10/7/18 9/23/18 12/12/17 9/30/18

# **ALL-TIME PLAYOFF RESULTS**

Date	<u>Playoff</u>	Opponent	Res	ult	Site	Attendance	Head Coach
Sun., Dec. 21, 1947	NFL Divisional	Pittsburgh Steelers	W	21-0	Pittsburgh	35,729	Greasy Neale
Sun., Dec. 28, 1947	NFL Championship	Chicago Cardinals	L	21-28	Chicago	30,759	Greasy Neale
Sun., Dec. 19, 1948	NFL Championship	Chicago Cardinals	W	7-0	Philadelphia	36,309	Greasy Neale
Sun., Dec. 18, 1949	NFL Championship	Los Angeles Rams	W	14-0	Los Angeles	27,980	Greasy Neale
Mon., Dec. 26, 1960	NFL Championship	Green Bay Packers	W	17-13	Philadelphia	67,325	, Buck Shaw
Sun., Dec. 24, 1978	NFC Wild Card	Atlanta Falcons	L	13-14	Atlanta	49,447	Dick Vermeil
Sun., Dec. 23, 1979	NFC Wild Card	Chicago Bears	W	27-17	Philadelphia	69,397	Dick Vermeil
Sat., Dec. 29, 1979	NFC Divisional	Tampa Bay Buccaneers	L	17-24	Tampa Bay	71,402	Dick Vermeil
Sat., Jan. 3, 1981	NFC Divisional	Minnesota Vikings	W	31-16	Philadelphia	68,434	Dick Vermeil
Sun., Jan. 11, 1981	NFC Championship	Dallas Cowboys	W	20-7	Philadelphia	70,696	Dick Vermeil
Sun., Jan. 25, 1981	Super Bowl 15	Oakland Raiders	L	10-27	New Orleans	75,500	Dick Vermeil
Sun., Dec. 27, 1981	NFC Wild Card	New York Giants	L	21-27	Philadelphia	71,611	Dick Vermeil
Sat., Dec. 31, 1988	NFC Divisional	Chicago Bears	L	12-20	Chicago	65,534	Buddy Ryan
Sun., Dec. 31, 1989	NFC Wild Card	Los Angeles Rams	L	7-21	Philadelphia	57,869	Buddy Ryan
Sat., Jan. 5, 1991	NFC Wild Card	Washington Redskins	L	6-20	Philadelphia	65,287	Buddy Ryan
Sun., Jan. 3, 1993	NFC Wild Card	New Orleans Saints	W	36-20	New Orleans	68,893	Rich Kotite
Sun., Jan. 10, 1993	NFC Divisional	Dallas Cowboys	L	10-34	Dallas	63,721	Rich Kotite
Sat., Dec. 30, 1995	NFC Wild Card	Detroit Lions	W	58-37	Philadelphia	66,099	Ray Rhodes
Sun., Jan. 7, 1996	NFC Divisional	Dallas Cowboys	L	11-30	Dallas	64,371	Ray Rhodes
Sun., Dec. 29, 1996	NFC Wild Card	San Francisco 49ers	L	0-14	San Francisc		Ray Rhodes
Sun., Dec. 31, 2000	NFC Wild Card	Tampa Bay Buccaneers	W	21-3	Philadelphia	65,813	Andy Reid
Sun., Jan. 7, 2001	NFC Divisional	New York Giants	L	10-20	New York	78,765	Andy Reid
Sat., Jan. 12, 2002	NFC Wild Card	Tampa Bay Buccaneers	W	31-9	Philadelphia	65,847	Andy Reid
Sat., Jan. 19, 2002	NFC Divisional	Chicago Bears	W	33-19	Chicago	66,944	Andy Reid
Sun., Jan. 27, 2002	NFC Championship	St. Louis Rams	L	24-29	St. Louis	66,502	Andy Reid
Sat., Jan. 11, 2003	NFC Divisional	Atlanta Falcons	W	20-6	Philadelphia	66,452	Andy Reid
Sun., Jan. 19, 2003	NFC Championship	Tampa Bay Buccaneers	L	10-27	Philadelphia	66, 713	Andy Reid
Sun., Jan. 11, 2004	NFC Divisional	Green Bay Packers	W	20-17 ot	Philadelphia	67,707	Andy Reid
Sun., Jan. 18, 2004	NFC Championship	Carolina Panthers	L	3-14	Philadelphia	67,862	Andy Reid
Sun., Jan. 16, 2005	NFC Divisional	Minnesota Vikings	W	27-14	Philadelphia	67,722	Andy Reid
Sun., Jan. 23, 2005	NFC Championship	Atlanta Falcons	W	27-10	Philadelphia	67,717	Andy Reid
Sun., Feb. 6, 2005	Super Bowl 39	New England Patriots	L	21-24	Jacksonville	78,125	Andy Reid
Sun., Jan. 7, 2007	NFC Wild Card	New York Giants	W	23-20	Philadelphia	69,094	Andy Reid
Sat., Jan. 13, 2007	NFC Divisional	New Orleans Saints	L	24-27	New Orleans	70,001	Andy Reid
Sun., Jan. 4, 2009	NFC Wild Card	Minnesota Vikings	W	26-14	Minneapolis	61,746	Andy Reid
Sun., Jan. 11, 2009	NFC Divisional	New York Giants	W	23-11	New York	79,193	Andy Reid
Sun., Jan. 18, 2009	NFC Championship	Arizona Cardinals	L	25-32	Glendale	70,650	Andy Reid
Sat., Jan. 9, 2010	NFC Wild Card	Dallas Cowboys	L	14-34	Dallas	92,951	Andy Reid
Sun., Jan. 9, 2011	NFC Wild Card	Green Bay Packers	L	16-21	Philadelphia	69,144	Andy Reid
Sat., Jan. 4, 2014	NFC Wild Card	New Orleans Saints	L	24-26	Philadelphia	69,144	Chip Kelly
Sat., Jan. 13, 2018	NFC Divisional	Atlanta Falcons	W	15-10	Philadelphia	69,596	Doug Pederson
Sun., Jan. 21, 2018	NFC Championship	Minnesota Vikings	W	38-7	Philadelphia	69,596	Doug Pederson
Sun., Feb. 4, 2018	Super Bowl	New England Patriots	W	41-33	Minneapolis	67,612	Doug Pederson
		-					-

### PLAYOFF GAME BREAKDOWN

Overall Record
Home
Road
Super Bowl1-2
NFL Championship
NFC Championship
NFC Divisional 8-6
NFC Wild Card
Overtime1-0
Points Scored-Allowed 875-796



# SERVICE

#### Most Games Played (Starts), Career

1.	David Akers
2.	Brian Dawkins
3.	Jon Runyan
	Tra Thomas
5.	Donovan McNabb
6.	Koy Detmer
	Sheldon Brown
8.	Quintin Mikell
	Mike Bartrum
	Todd Pinkston
	Corey Simon
	Bobby Taylor
	Darwin Walker
14.	Jeremiah Trotter
	Brian Westbrook11 (8)
	Chad Lewis
	Jermane Mayberry
18.	Correll Buckhalter10 (0)
	Hugh Douglas
	Hank Fraley
	Freddie Mitchell10 (3)

### SCORING

#### Most Points, Career

- 134 David Akers (19 games)
- 36 Brian Westbrook (11 games)
- 36 Harold Carmichael (7 games)
- 36 Tony Franklin (6 games)
- 36 Wilbert Montgomery (7 games)

#### Most Points, Game

- 16 Gary Anderson (12/30/95 vs. Lions) NFC-WC
- 15 David Akers (1/19/02 at Bears) NFC-D
- 14 David Akers (1/4/09 at Vikings) NFC-WC
- 12 (11 times) last by Alshon Jeffery (1/21/18 vs. Vikings) NFC-C

#### Most Touchdowns, Career

- 6 Brian Westbrook (11 games)
- 6 Harold Carmichael (7 games)
- 6 Wilbert Montgomery (7 games)
- 5 Duce Staley (7 games)
- 4 Donovan McNabb (16 games)
- 3 Alshon Jeffery (3 games), Brent Celek (9 games),
   Steve Van Buren (4 games), Fred Barnett (5 games), Chad
   Lewis (11 games)

#### Most Touchdowns, Game

2 (10 times) last by Alshon Jeffery (1/21/18 vs. Vikings) NFC-C

#### Most Points After Touchdown, Career

- 41 David Akers (19 games)
- 15 Tony Franklin (6 games)

#### Most Points After Touchdown, Game

- 7 Gary Anderson (12/30/95 vs. Lions) NFC-WC
- 5 Jake Elliott (1/21/18 vs. Vikings) NFC-C
- 4 (3 times) last by David Akers (1/12/02 vs. Bucs) NFC-WC

#### Most Field Goals, Career

- 31 David Akers (19 games)
- 7 Jake Elliott (3 games)
- 7 Tony Franklin (6 games)
- 5 Roger Ruzek (4 games)

#### Most Field Goals, Game

- 4 David Akers (1/4/09 at Vikings) NFC-WC
- 4 David Akers (1/19/02 at Bears) NFC-D
- 4 Luis Zendejas (12/31/88 at Bears) NFC-D
- 3 Jake Elliott (2/4/18 vs. Patriots) SB52
- 3 Jake Elliott (1/13/18 vs. Falcons) NFC-D
- 3 David Akers (1/11/09 at Giants) NFC-D
- 3 David Akers (1/7/07 vs. Giants) NFC-WC
- 3 Gary Anderson (12/30/95 vs. Lions) NFC-WC

#### Longest Field Goals

- 53 Jake Elliott (1/13/18 vs. Falcons) NFC-D
- 51 David Akers (1/4/09 at Vikings) NFC-WC
- 48 David Akers (1/7/07 vs. Giants) NFC-WC
- 46 Jake Elliott (2/4/18 vs. Patriots) SB52
- 46 David Akers (1/27/02 at Rams) NFC-C
- 46 David Akers (1/19/02 at Bears) NFC-D
- 45 David Akers (1/18/09 at Cardinals) NFC-C
- 45 David Akers (1/4/09 at Vikings) NFC-WC

# PASSING

#### Most Passes Attempted, Career

- 577 Donovan McNabb (16 games)
- 226 Ron Jaworski (7 games)
- 214 Randall Cunningham (7 games)

#### Most Passes Attempted, Game

- 54 Randall Cunningham (12/31/88 at Bears) NFC-D
- 51 Donovan McNabb (2/6/05 vs. Patriots) SB39
- 49 Donovan McNabb (1/19/03 vs. Buccaneers) NFC-C
- 47 Donovan McNabb (1/18/09 at Cardinals) NFC-C

#### Most Passes Completed, Career

- 341 Donovan McNabb (16 games)
- 113 Randall Cunningham (7 games)
- 103 Ron Jaworski (7 games)
- 100 Nick Foles (4 games)

#### Most Passes Completed, Game

- 30 Donovan McNabb (2/6/05 vs. Patriots) SB39
- 28 Nick Foles (2/4/18 vs. Patriots) SB52
- 28 Donovan McNabb (1/18/09 at Cardinals) NFC-CG
- 27 Randall Cunningham (12/31/88 at Bears) NFC-D
- 27 Tommy Thompson (12/28/47 at Chicago Cardinals) NFL-CG

#### Most Yards Gained, Career

- 3,752 Donovan McNabb (16 games)
- 1,390 Randall Cunningham (7 games)
- 1,319 Ron Jaworski (7 games)

#### Most Yards Gained, Game

- 407 Randall Cunningham (12/31/88 at Bears) NFC-D
- 375 Donovan McNabb (1/18/09 at Cardinals) NFC-CG
- 357 Donovan McNabb (2/6/05 vs. Patriots) SB39
- 352 Nick Foles (1/21/18 vs. Vikings) NFC-CG
- 300 Donovan McNabb (1/4/09 at Vikings) NFC-WC

#### Most Touchdown Passes, Career

- 24 Donovan McNabb (16 games)
- 9 Ron Jaworski (7 games)
- 8 Nick Foles (4 games)
- 4 Tommy Thompson (4 games)

# **ALL-TIME INDIVIDUAL PLAYOFF RECORDS**



#### Most Touchdown Passes, Game

- 3 Nick Foles (2/4/18 vs. Patriots) SB52
- 3 Nick Foles (1/21/18 vs. Vikings) NFC-CG
- 3 Donovan McNabb (1/18/09 at Cardinals) NFC-CG
- 3 Donovan McNabb (2/6/05 vs. Patriots) SB39
- 3 Rodney Peete (12/30/95 vs. Lions) NFC-WC
- 3 Ron Jaworski (12/23/79 vs. Bears) NFC-WC

#### Longest Pass Play

- 76t Michael Vick to Jeremy Maclin (1/9/10 at Cowboys) NFC-WC
- 75t Jeff Garcia to Donté Stallworth (1/13/07 at Saints) NFC-D
- 71t Donovan McNabb to Brian Westbrook (1/4/09 at Vikings) NFC-WC
- 66 Randall Cunningham to Keith Jackson (1/5/91 vs. Redskins) NFC-WC
- 65 Randall Cunningham to Keith Jackson (12/31/88 at Bears) NFC-D

### RUSHING

#### Most Attempts, Career

- 141 Wilbert Montgomery (7 games)
- 129 Brian Westbrook (11 games)
- 93 Duce Staley (7 games)
- 93 Steve Van Buren (4 games)
- 72 Donovan McNabb (16 games)

#### Most Attempts, Game

- 31 Steve Van Buren (12/18/49 at LA Rams) NFL-CG
- 26 (4 times) last by Montgomery (1/11/81 vs. Cowboys) NFC-CG
- 22 Chris Warren (12/31/00 vs. Buccaneers) NFC-WC

#### Longest Run From Scrimmage

- 62t Brian Westbrook (1/13/07 at Saints) NFC-D
- 55 Wilbert Montgomery (1/11/81 vs. Cowboys) NFC-CG
- 49t Brian Westbrook (1/7/07 vs. Giants) NFC-WC
- 49 Steve Van Buren (12/18/49 at LA Rams) NFL-CG
- 42 Wilbert Montgomery (1/11/81 vs. Cowboys) NFC-CG

#### Most Yards Gained, Career

- 591 Brian Westbrook (11 games)
- 518 Wilbert Montgomery (7 games)
- 422 Donovan McNabb (16 games)
- 384 Duce Staley (7 games)
- 365 Steve Van Buren (4 games)

#### Most Yards Gained, Game (includes all 100-yard performances)

- 196 Steve Van Buren (12/18/49 at LA Rams) NFL-CG
- 194 Wilbert Montgomery (1/11/81 vs. Cowboys) NFC-CG
- 141 Brian Westbrook (1/7/07 vs. Giants) NFC-WC
- 116 Brian Westbrook (1/13/07 at Saints) NFC-D
- 107 Donovan McNabb (1/11/04 vs. Packers) NFC-D
- 105 Heath Sherman (1/3/93 at Saints) NFC-WC

#### Most Touchdowns Rushing, Career

- 6 Wilbert Montgomery (7 games)
- 4 Donovan McNabb (16 games)
- 3 LeGarrette Blount (3 games)
- 3 Brian Westbrook (11 games)
- 2 Steve Van Buren (4 games)
- 2 Duce Staley (7 games)

#### Most Touchdowns, Game

- 2 Brian Westbrook (1/13/07 at Saints) NFC-D
- 2 Wilbert Montgomery (12/27/81 vs. Giants) NFC WC
- 2 Wilbert Montgomery (1/3/81 vs. Vikings) NFC-D

# RECEIVING

#### Most Receptions, Career

- 38 Chad Lewis (11 games)
- 35 Duce Staley (7 games)
- 33 Brian Westbrook (11 games)
- 32 Todd Pinkston (12 games)

#### Most Receptions, Game

- 10 Brent Celek (1/18/09 at Cardinals) NFC-CG
- 9 Nelson Agholor (2/4/18 vs. Patriots) SB52
- 9 Terrell Owens (2/6/05 vs. Patriots) SB39
- 9 Keith Byars (12/31/89 vs. LA Rams) NFC-WC and (12/31/88 at Bears) NFC-D
- 8 Zach Ertz (1/21/18 vs. Vikings) NFC-CG
- 8 Duce Staley (1/27/02 at Rams) NFC-CG
- 8 Fred Barnett (12/30/95 vs. Lions) NFC-WC
- 8 Jack Ferrante (12/28/47 at Chicago Cardinals) NFL-CG

#### Most Yards Gained, Career

- 465 Harold Carmichael (7 games)
- 433 Todd Pinkston (12 games)
- 409 Chad Lewis (11 games)
- 334 Brian Westbrook (11 games)
- 321 DeSean Jackson (6 games)

#### Most Yards Gained, Game (includes all 100-yard performances)

- 146 Jeremy Maclin (1/9/10 at Cowboys) NFC WC
- 142 Keith Jackson (12/31/88 at Bears) NFC-D
- 122 Kevin Curtis (1/18/09 at Cardinals) NFC-C
- 122 Terrell Owens (2/6/05 vs. Patriots) SB39
- 116 Keith Jackson (1/5/91 vs. Redskins) NFC-WC
- 111 Harold Carmichael (12/23/79 vs. Bears) NFC-WC
- 100 Corey Clement (2/4/18 vs. Patriots) SB52

#### Most Touchdowns, Career

- 6 Harold Carmichael (7 games)
- 3 Alshon Jeffery (3 games)
- 3 Brent Celek (9 games)
- 3 Brian Westbrook (11 games)
- 3 Fred Barnett (5 games)
- 3 Chad Lewis (11 games)
- 3 Duce Staley (7 games)

#### Most Touchdowns, Game

- 2 Alshon Jeffery (1/21/18 vs. Vikings) NFC-CG
- 2 Brent Celek (1/18/09 at Cardinals) NFC-CG
- 2 Chad Lewis (1/23/05 vs. Falcons) NFC-C
- 2 Fred Barnett (1/3/93 at Saints) NFC-WC
- 2 Harold Carmichael (12/23/79 vs. Bears) NFC-WC

# **ALL-TIME INDIVIDUAL PLAYOFF RECORDS**



# **INTERCEPTIONS**

#### Most Interceptions, Career

- 5 Herman Edwards (7 games)
- 4 Brian Dawkins (18 games)
- 3 Damon Moore (5 games), Eric Allen (5 games), Seth Joyner (5 games), Roynell Young (5 games)

### Most Interceptions, Game

- 2 Damon Moore (1/12/02 vs. Buccaneers) NFC-WC
- 2 Eric Allen (1/3/93 at Saints) NFC-WC
- 2 Herman Edwards (1/3/81 vs. Vikings) NFC-D
- 2 Roynell Young (1/3/81 vs. Vikings) NFC-D

#### Longest Interception Return

- 59t Damon Moore (1/12/02 vs. Buccaneers) NFC-WC
- 50t Patrick Robinson (1/21/18 vs. Vikings) NFC-CG
- 44t Asante Samuel (1/4/09 at Vikings) NFC-WC
- 39t Bobby Taylor (1/11/03 vs. Falcons) NFC-D
- 37 Jerry Robinson (12/29/79 at Buccaneers) NFC-D

### Most Interception Return Yards, Career

- 77 Damon Moore (5 games)
- 75 Brian Dawkins (18 games)
- 69 Asante Samuel (5 games)

### Most Interception Return Yards, Game

- 59 Damon Moore (1/12/02 vs. Buccaneers) NFC-WC
- 50 Patrick Robinson (1/21/18 vs. Vikings) NFC-CG
- 44 Asante Samuel (1/4/09 at Vikings) NFC-WC
- 39 Bobby Taylor (1/11/03 vs. Falcons) NFC-D

# <u>SACKS</u>

#### Most Sacks, Career

- 4 Derrick Burgess (6 games)
- 4 Hugh Douglas (10 games)
- 4 Reggie White (5 games)

#### Most Sacks, Game

- 2 Darwin Walker (1/13/07 at Saints) NFC-D
- 2 Derrick Burgess (1/23/05 vs. Falcons) NFC-C
- 2 Hugh Douglas (12/31/00 vs. Buccaneers) NFC-WC

NFC-WC: NFC Wild Card, NFC-D: NFC Divisional Playoff, NFL-D: NFL Divisional Playoff, NFL-CG: NFL Championship, NFC-CG: NFC Championship, SB: Super Bowl, \* denotes NFL playoff record # denotes ties NFL playoff record

# PUNT RETURNS

#### Most Punt Returns, Career

- 16 Brian Mitchell (7 games)
- 13 John Sciarra (7 games)

#### Most Punt Returns, Game

- 6 John Sciarra (1/11/81 vs. Cowboys) NFC-CG
- 5 DeSean Jackson (1/4/09 at Vikings) NFC-WC
- 4 (7 times) last by Reno Mahe (1/11/04 vs. Packers) NFC-D

#### Most Yards on Punt Returns, Career

- 174 DeSean Jackson (6 games)
- 135 Brian Mitchell (7 games)
- 130 John Sciarra (7 games)

#### Most Yards on Punt Returns, Game

- 109 DeSean Jackson (1/4/09 at Vikings) NFC-WC
- 101 Bosh Pritchard (12/21/47 at Steelers) NFL-D
- 69 John Sciarra (1/11/81 vs. Cowboys) NFC-CG

#### Longest Punt Return

- 79t Bosh Pritchard (12/21/47 at Steelers) NFL-D
- 62 DeSean Jackson (1/4/09 at Vikings) NFC-WC
- 34 Wally Henry (12/23/79 vs. Bears) NFC-WC

# KICKOFF RETURNS

#### Most Kickoff Returns, Career

- 22 Brian Mitchell (7 games)
- 11 Billy Campfield (7 games)

#### Most Kickoff Returns, Game

- 6 Brian Mitchell (1/27/02 at StL Rams) NFC-CG
- 5 (seven times) last by Brad Smith (1/4/14 vs. Saints) NFC-WC

#### Most Yards, Career

- 522 Brian Mitchell (7 games)
- 201 Billy Campfield (7 games)

#### Most Yards, Game

- 128 Brian Mitchell (1/27/02 at StL Rams) NFC-CG
- 125 (three times) last by James Thrash (1/11/04 vs. Packers) NFC-D

#### Longest Kickoff Return

- 70 Brian Mitchell (1/19/03 vs. Buccaneers) NFC-CG
- 58 Ted Dean (12/26/60 vs. Packers) NFL-CG

# ALL-TIME TEAM PLAYOFF RECORDS



#### Most Points, Game

- 58 vs. Lions (12/30/95) NFC-WC
- 41 vs. Patriots (2/4/18) SB52
- 38 vs. Vikings (1/21/18) NFC-CG
- 36 at Saints (1/3/93) NFC-WC

#### Most Points, Both Teams, Game

- 95 vs. Lions (12/30/95) NFC-WC; Eagles 58, Lions 37
- 74 vs. Patriots (2/4/18) SB52; Eagles 41, Patriots 33
- 57 at Cardinals (1/18/09) NFC-CG; Eagles 25, Cardinals 32
- 56 at Saints (1/3/93) NFC-WC; Eagles 36, Saints 20

#### Fewest Points, Both Teams, Game

- 7 vs. Chicago Cardinals (12/19/48) NFL-CG; Eagles 7, Cardinals 0
- 14 at 49ers (12/29/96) NFC-WC; 49ers 14, Eagles 0
- 14 at LA Rams (12/18/49) NFL-CG; Eagles 14, Rams 0

#### Largest Margin of Victory, Game

- 31 vs. Vikings (1/21/18) NFC-CG; Eagles 38, Vikings 7
- 22 vs. Buccaneers (1/12/02) NFC-WC; Eagles 31, Buccaneers 9
- 21 (twice) vs. Lions (12/30/95) NFC-WC; Eagles 58, Lions 37 & at Steelers (12/21/47) NFL-D; Eagles 21, Steelers 0

### TOUCHDOWNS

#### Most Touchdowns, Game

- 7 vs. Lions (12/30/95) NFC-WC
- 5 vs. Patriots (2/4/18) SB52
- 5 vs. Vikings (1/21/18) NFC-CG
- 4 (three times) last vs. Bucs (1/12/02) NFC-WC

#### Most Touchdowns, Both Teams, Game

- 12 vs. Lions (12/30/95) NFC-WC; Eagles 7, Lions 5
- 9 vs. Patriots (2/4/18) SB52; Eagles 5, Patriots 4
- 7 (three times) last at Cardinals (1/18/09)

#### NFC-C; Cardinals 4, Eagles 3 Fewest Touchdowns, Both Teams, Game

- 1 vs. Chicago Cardinals (12/19/48) NFL-CG; Eagles 1, Cardinals 0
- 2 (8 times) last vs. Falcons (1/13/18) NFC-D; Eagles 1, Falcons 1

# **FIELD GOALS**

#### Most Field Goals, Game

- 4 at Vikings (1/4/09) NFC-WC
- 4 at Bears (1/19/02) NFC-D
- 4 at Bears (12/31/88) NFC-D

#### Most Field Goals, Both Teams, Game

- 6 at Giants (1/11/09) NFC-D
- 6 at Bears (12/31/88) NFC-D; Eagles 4, Bears 2
- 5 vs. Patriots (2/4/18) SB52; Eagles 3, Patriots 2
- 5 vs. Saints (1/4/14) NFC-WC; Eagles 1, Saints 4
- 5 vs. Giants (1/7/07) NFC-WC; Eagles 3, Giants 2
- 5 at Bears (1/19/02) NFC-D; Eagles 4, Bears 1

#### Most Field Goals Attempted, Game

- 5 at Bears (12/31/88) NFC-D
- 4 at Vikings (1/4/09) NFC-WC
- 4 at Bears (1/19/02) NFC-D
- 4 vs. Lions (12/30/95) NFC-WC

#### Most FGs Attempted, Both Teams, Game

- 9 at Bears (12/31/88) NFC-D; Eagles 5, Bears 4
- 8 at Giants (1/11/09) NFC-D; Eagles 3, Giants 5
- 6 vs. Patriots (2/4/18) SB52; Eagles 3, Patriots 3
- 6 vs. Saints (1/4/14) NFC-WC; Eagles 2, Saints 4
- 6 vs. Falcons (1/11/03) NFC-D; Eagles 3, Falcons 3

# FIRST DOWNS

#### Most First Downs, Game

- 27 vs. Vikings (1/21/18) NFC-CG
- 25 vs. Patriots (2/4/18) SB52
- 24 vs. Patriots (2/6/05) SB39
- 24 vs. Vikings (1/3/81) NFL-D
- 23 vs. Vikings (1/16/05) NFC-D

# Fewest First Downs, Game

- 11 at Giants (1/7/01) NFC-D
- 12 at Cowboys (1/10/93) NFC-D

### Most First Downs, Both Teams, Game

- 54 vs. Patriots (2/4/18) SB52; Patriots 29, Eagles 25
- 49 vs. Vikings (1/21/18) NFC-CG; Eagles 27, Vikings 22
- 48 vs. Lions (12/30/95) NFC-WC; Lions 26, Eagles 22
- 45 vs. Patriots (2/6/05) SB39; Eagles 24, Patriots 21

#### Fewest First Downs, Both Teams, Game

24 (three times) last at LA Rams (12/18/49) NFL-CG; Eagles 17, Rams 7

#### Most First Downs, Rushing, Game

16 vs. Chicago Cardinals (12/19/48) NFL-CG

#### 13 vs. Cowboys (1/11/81) NFC-CG Fewest First Downs, Rushing, Game

- 0 at Cowboys (1/9/10) NFC-WC
- 1 at Bears (12/31/88) NFC-D
- 2 at Vikings (1/4/09) NFC-WC

# Most First Downs, Passing, Game

- 21 at Bears (12/31/88) NFC-D
- 19 vs. Patriots (2/4/18) SB52
- 19 vs. Vikings (1/21/18) NFC-CG
- 18 vs. Patriots (2/6/05) SB39

#### Fewest First Downs, Passing, Game

- 0 vs. Chicgao Cardinals (12/19/48) NFL-CG
- 4 at LA Rams (12/18/49) NFL-CG

#### TOTAL NET YARDS

#### Most Yards Gained, Game

- 538 vs. Patriots (2/4/18) SB52
- 456 vs. Vikings (1/21/18) NFC-CG
- 454 at Cardinals (1/18/09) NFC-CG
- 452 vs. Lions (12/30/95) NFC-WC
- 430 at Bears (12/31/88) NFC-D

#### Fewest Yards Gained, Game

- 178 at Cowboys (1/10/93) NFC-D
- 186 at Giants (1/7/01) NFC-D

# RUSHING

#### Most Attempts, Game

Fewest Attempts, Game

Most Yards Gained, Game

Fewest Yards Gained, Game

Most Touchdowns, Game

2018 PHILADELPHIA EAGLES MEDIA GUIDE

45 vs. Patriots (2/6/05) SB39

46 at Giants (1/7/01) NFC-D

3 vs. Vikings (1/3/81) NFC-D

61 at LA Rams (12/18/49) NFL-CG 57 vs. Chicago Cardinals (12/19/48) NFL-CG

52 at Steelers (12/21/47) NFL-D

13 at Cowboys (1/9/10) NFC-WC

274 at LA Rams (12/18/49) NFL-CG

263 vs. Cowboys (1/11/81) NFC-CG

225 vs. Chicago Cardinals (12/19/48) NFL-CG

2 (six times) last at Saints (1/13/07) NFC-D

14 at Giants (1/7/01) NFC-D

16 at Bears (12/31/88) NFC-D

# ALL-TIME TEAM PLAYOFF RECORDS

# PASSING

# Most Attempts, Game

- 55 at Bears (12/31/88) NFC-D 51 vs. Patriots (2/6/05) SB39
- Fewest Attempts, Game
- 9 at LA Rams (12/18/49) NFL-CG
  - 12 vs. Chicago Cardinals (12/19/48) NFL-CG

#### Most Completions, Game

- 30 vs. Patriots (2/6/05) SB39
- 29 vs. Patriots (2/4/18) SB52
- 28 at Cardinals (1/18/09) NFC-CG
- 27 at Bears (12/31/88) NFC-CG
- 27 at Chicago Cardinals (12/28/47) NFL-CG

#### Fewest Completions, Game

- 2 vs. Chicago Cardinals (12/19/48) NFL-CG
- 5 at LA Rams (12/18/49) NFL-CG

#### Most Yards Gained, Game

- 378 at Bears (12/31/88) NFC-D
- 374 vs. Patriots (2/4/18) SB52
- 357 at Cardinals (1/18/09) NFC-CG

#### Fewest Yards Gained, Game

- 7 vs. Chicago Cardinals (12/19/48) NFL-CG
- 68 at LA Rams (12/18/49) NFL-CG

#### Most Times Sacked, Game

- 8 vs. Packers (1/11/04) NFC-D
- 6 at Giants (1/7/01) NFC-D

#### Most Touchdowns, Game

- 4 vs. Patriots (2/4/18) SB52
- 3 vs. Vikings (1/21/18) NFC-CG
- 3 at Cardinals (1/18/09) NFC-CG
- 3 vs. Patriots (2/6/05) SB39
- 3 vs. Lions (12/30/95) NFC-WC
- 3 vs. Bears (12/23/79) NFC-WC

# **INTERCEPTIONS**

#### Most Interceptions By, Game

- 6 vs. Lions (12/30/95) NFC-WC
- 5 vs. Vikings (1/3/81) NFC-D
- 4 vs. Buccaneers (1/12/02) NFC-WC

#### PUNTING

#### Most Punts, Game

- 9 vs. LA Rams (12/31/89) NFC-WC
- 9 at Falcons (12/24/78) NFC-WC

#### Fewest Punts, Game

- 1 vs. Patriots (2/4/18) SB52
- 1 at Cardinals (1/18/09) NFC-CG
- 3 (three times) last vs. Falcons (1/23/05) NFC-C

#### Highest Average, Punting, Game

- 58.0 at Cardinals (1/18/09) NFC-CG
- 51.2 at Saints (1/3/93) NFC-WC
- 50.6 at Cowboys (1/9/10) NFC-WC
- 48.8 vs. Saints (1/4/14) NFC-WC
- 45.3 vs. Giants (1/7/07) NFC-WC

#### Lowest Average, Punting, Game

32.5 at Bears (12/31/88) NFC-D

# PENALTIES

#### Most Penalties, Game

- 9 at Cowboys (1/9/10) NFC-WC
  - 8 at Giants (1/11/09) NFC-D
  - 8 vs. Lions (12/30/95) NFC-WC
  - 8 at Buccaneers (12/29/79) NFC-D

#### Fewest Penalties, Game

- 0 vs. Packers (12/26/60) NFL-CG
- 2 at StL Rams (1/27/02) NFC-CG
- 2 vs. Buccaneers (12/31/00) NFC-WC

### Most Yards Penalized, Game

- 116 at Cowboys (1/9/10) NFC-WC
- 80 vs. Lions (12/30/95) NFC-WC
- 77 vs. Giants (1/7/07) NFC-WC
- 76 at Cowboys (1/10/93) NFC-D

# Fewest Yards Penalized, Game

- 0 vs. Packers (12/26/60) NFL-CG
- 15 at StL Rams (1/27/02) NFC-CG

# **FUMBLES**

#### Most Fumbles, Game

- 6 vs. LA Rams (12/31/89) NFC-WC
- 5 vs. Giants (12/27/81) NFC-WC

#### Most Fumbles Lost, Game

- 3 at Cowboys (1/9/10) NFC-WC
- 2 (12 times) last vs. Falcons (1/13/18) NFC-D

#### Most Fumbles Committed by Opponent, Game

- 5 vs. Cowboys (1/11/81) NFC-CG
- 4 vs. Packers (1/9/11) NFC-WC
- 3 (five times) last at Giants (1/7/01) NFC-D
- Most Fumbles Lost by Opponent
  - 3 (four times) last at Giants (1/7/01) NFC-D

# TURNOVERS

#### Most Turnovers, Game

- 4 (four times) last at Dallas (1/9/10) NFC-WC
- Fewest Turnovers, Game
  - 0 vs. Saints (1/4/14) NFC-WC
  - 0 at Saints (1/13/07) NFC-D
  - 0 vs. Giants (1/7/07) NFC-WC 0 vs. Falcons (1/23/05) NFC-C
  - 0 vs. Falcons (1/11/03) NFC-D

NFC-WC: NFC Wild Card, NFC-D: NFC Divisional Playoff, NFL-D: NFL Divisional Playoff, NFL-CG: NFL Championship, NFC-CG: NFC Championship, SB: Super Bowl, \* denotes NFL playoff record

	•	1						
OFFENSE	Phil.	NY-G	Т.В.	Atl.	Pitt.	Cin.	LA-C	Clev.
GAMES (Won-Lost)	2-3	1-4	2-2	1-4	2-2-1	4-1	3-2	2-2-1
FIRST DOWNS	114	93	88	110	116	115	110	99
Rushing	35	19	11	23	22	26	29	35
Passing	65	68	68	74	81	75	75	52
Penalty	14	6	9	13	13	14	6	12
YDS GAINED (tot)	1819	1689	1731 432.8	1967	2025	1838	2026	1880 376.0
Avg per Game RUSHING (net)	363.8 554	337.8 378	432.0 278	393.4 446	405.0 420	367.6 477	405.2 578	723
Avg per Game	110.8	75.6	69.5	89.2	84.0	95.4	115.6	144.6
Rushes	125	98	91	115	110	110	126	157
Yards per Rush	4.4	3.9	3.1	3.9	3.8	4.3	4.6	4.6
PASSING (net)	1265	1311	1453	1521	1605	1361	1448	1157
Avg per Game	253.0	262.2	363.3	304.2	321.0	272.2	289.6	231.4
Passes Att.	205	188	149	190	215	187	174	191
Completed	137	135	103	130	138	123	122	104
Pct Completed	66.8	71.8	69.1	68.4	64.2	65.8	70.1	54.5
Yards Gained	1380	1438	1501	1621	1664	1445	1495	1300
Sacked	17	16	9	16	9	9	7	21
Yards Lost	115	127	48	100	59	84	47	143
Had intercepted	2	3	7	2	6	7	2	5
Yards Opp Ret	31	50	93	0	42	70	32	58
Opp TDs on Int	0	1	1	0	0	0	1	1
PUNTS	24	21	15	21	25	17	18	39
Avg Yards	50.7	48.0	42.8	40.0	43.1	39.6	43.4	44.0
PUNT RETURNS	13	11	9	7	8	7	14	12
Avg Return	6.8	3.5	5.6	4.1	10.1	9.1	10.0	5.7
Returned for TD		0	0	0	0	0	0	0
KICKOFF RETURNS	8	12 23.3	9 15.0	11	13 20.0	7 25.7	6 24.2	12
Avg Return Returned for TD	20.3 0	23.3	15.0	23.9 0	20.0	25.7	24.2	19.6 0
Returned for TD PENALTIES	43	26	31	39	49	33	31	38
Yards Penalized		216	293	385	459	324	251	292
FUMBLES BY	13	8	4	5	7	3	7	10
Fumbles Lost		5	2	1	4	1	3	2
Opp Fumbles	5	4	5	4	7	5	5	9
Opp Fum Lost	2	1	4	1	4	3	2	7
POSS. TIME (avg)	32:51	30:21	29:31	28:44	29:23	29:16	32:04	29:22
TOUCHDOWNS	11	10	14	16	19	19	16	13
Rushing	5	3	1	5	6	4	3	8
Passing	6	7	12	11	11	12	13	5
Returns	0	0	1	0	2	3	0	0
EXTRA-PT KICKS	9/9	7/7	13/14	12/13	14/17	18/18	8/12	6/9
2-PT CONVERSIONS		2/3	0/0	2/3	2/2	0/1	3/4	3/4
FIELD GOALS/FGA	8/10	11/11	5/6	7/7	3/6	7/9	9/12	8/12
POINTS SCORED	103	104	112	133	143	153	137	114
DEFENSE	Phil.	NY-G	т.в.	Atl.	Pitt.	Cin.	LA-C	Clev.
POINTS ALLOWED	104	128	1. <b>Б.</b> 139	163	133	130	130	113
OPP FIRST DOWNS	89	100	100	129	120	117	105	109
Rushing	16	31	26	39	26	29	32	32
Passing	64	61	64	76	76	77	61	71
Penalty	9	8	10	14	18	11	12	6
OPP YARDS GAINED		1769	1783	1993	2006	1974	1829	1990
Avg per Game	343.2	353.8	445.8	398.6	401.2	394.8	365.8	398.0
OPP RUSHING(net)	332	622	351	607	525	591	478	583
Avg per Game	66.4	124.4	87.8	121.4	105.0	118.2	95.6	116.6
Rushes	99	135	90	124	128	131	118	142
Yards per Rush	3.4	4.6	3.9	4.9	4.1	4.5	4.1	4.1
OPP PASSING(net)		1147	1432	1386	1481	1383	1351	1407
Avg per Game	276.8	229.4	358.0	277.2	296.2	276.6	270.2	281.4
Passes Att.	197	167	157	199	205	206	166	222
Completed	133	98	121	139	127	135	109	130
Pct Completed	67.5	58.7	77.1	69.8	62.0	65.5	65.7	58.6
Sacked	12	6	8	8	19	13	11	14
Yards Lost	78	38	48	64	121	66	70	75
INTERCEPTED BY	3 39	4 41	1 0	4 71	4 45	5 46	6 111	8 76
Yards Returned Returned for TD		41 0	0	0	45 1	40	0	0
OPP PUNT RETURNS		10	8	10	1 7	6	8	18
Avg return	6.5	6.7	。 5.4	6.7	10.0	14.5	。 14.5	12.5
OPP KICKOFF RET	3	6	5	9	13	14.5	13	5
Avg return	16.0	17.2	23.6	26.4	16.5	27.0	22.4	27.6
OPP TOUCHDOWNS	11	12	18	21	16	15	16	12
Rushing	2	4	4	8	3	4	2	4
Passing	8	6	13	12	13	10	11	7
Returns	1	2	1	1	0	1	3	1
		1						

OFFENSE	Buff.	<b>Hou</b> . 2-3	Chi.	Miami	Ariz.	Minn.	Ind.	NY-J
GAMES (Won-Lost) FIRST DOWNS	2-3 72	2-3 118	3-1 87	3-2 77	1-4 60	2-2-1 108	1-4 109	2-3 81
Rushing	27	28	31	21	21	15	20	28
Passing	33	80	45	47	32	87	79	49
Penalty	12	10	11	9	7	6	10	4
YDS GAINED (tot)	1106	2117	1364	1441	1054	1936	1787	1669
Avg per Game	221.2	423.4	341.0	288.2	210.8	387.2	357.4	333.8
RUSHING (net)	497	581	486	480	323	329	372	675
Avg per Game	99.4	116.2	121.5	96.0	64.6	65.8	74.4	135.0
Rushes	141	145	116	114	99	96	101	137
Yards per Rush PASSING (net)	3.5 609	4.0 1536	4.2 878	4.2 961	3.3 731	3.4 1607	3.7 1415	4.9 994
Avg per Game	121.8	307.2	219.5	192.2	146.2	321.4	283.0	198.8
Passes Att.	141	192	130	135	139	226	246	149
Completed	70	125	91	90	79	161	163	83
Pct Completed	49.6	65.1	70.0	66.7	56.8	71.2	66.3	55.7
Yards Gained	772	1621	945	1059	786	1688	1491	1066
Sacked	22	18 85	10	11	9	14	10	11
Yards Lost Had intercepted	163 7	85 5	67 3	98 5	55 5	81 2	76 5	72 6
Yards Opp Ret	90	16	8	56	19	24	43	70
Opp TDs on Int	0	0	0	1	0	0	0	1
PUNTS	31	21	14	28	30	22	20	25
Avg Yards	45.2	43.6	47.2	46.2	48.0	42.3	45.7	47.9
PUNT RETURNS	7	13	11	10	6	7	5	11
Avg Return	6.4	10.7	12.8	15.7	8.5	6.0	11.8	21.0
Returned for TD	0	0	0	1	0	0	0	1
KICKOFF RETURNS Avg Return	10 27.7	11 24.2	3 20.0	12 32.8	5 20.8	6 26.0	8 19.4	8 17.1
Returned for TD	0	24.2	20.0	1	20.0	20.0	0	0
PENALTIES	35	39	23	37	34	29	38	30
Yards Penalized	265	261	173	309	241	239	314	230
FUMBLES BY	6	6	3	5	6	8	6	8
Fumbles Lost	1	3	2	4	3	5	4	4
Opp Fumbles	16	9	8	5	11	11	8	11
Opp Fum Lost	6	4 30:07	3 33:03	1 26:40	5 23:53	3 29:28	3 27:25	4 29:02
POSS. TIME (avg) TOUCHDOWNS	29:20	11	12	13	23:33	13	13	14
Rushing	4	2	2	1	4	10	1	5
Passing	2	8	8	10	4	11	12	7
Returns	0	1	2	2	1	2	0	2
EXTRA-PT KICKS	6/6	10/10	12/12	12/13	8/8	10/10	11/11	12/13
2-PT CONVERSIONS	0/0	0/1	0/0	0/0	0/1	2/3	1/2	0/1
FIELD GOALS/FGA POINTS SCORED	7/8 63	13/16 115	9/10 111	3/3 99	1/3 65	7/12 113	9/11 118	9/10 123
FOINIS SCORED	05	110	TTT	99	00	113	110	125
DEFENSE	Buff.	Hou.	Chi.	Miami	Ariz.	Minn.	Ind.	NY-J
POINTS ALLOWED	118	124	65	117	112	131	138	105
OPP FIRST DOWNS	105	101	62	108	127	106	121	107
Rushing	32	25	14	25	45	30	32	27
Passing Penalty	66 7	70 6	44 4	72 11	66 16	61 15	80 9	69 11
OPP YARDS GAINED	1654	1821	1178	1913	1955	1890	1947	1858
Avg per Game	330.8	364.2	294.5	382.6	391.0	378.0	389.4	371.6
OPP RUSHING (net)	481	475	256	545	712	497	534	525
Avg per Game	96.2	95.0	64.0	109.0	142.4	99.4	106.8	105.0
Rushes	123	138	76	146	174	124	135	130
Yards per Rush	3.9	3.4	3.4	3.7	4.1	4.0	4.0	4.0
OPP PASSING(net) Avg per Game	1173 234.6	1346 269.2	922 230.5	1368 273.6	1243 248.6	1393 278.6	1413 282.6	1333 266.6
Passes Att.	186	181	137	183	177	166	197	200.0
Completed	125	124	88	115	122	110	142	131
Pct Completed	67.2	68.5	64.2	62.8	68.9	66.3	72.1	65.2
Sacked	12	13	18	8	14	14	17	14
Yards Lost	66	91	109	53	107	121	93	120
INTERCEPTED BY	3	3	8	10	4	3	5	7
Yards Returned	9	17	108	180	30	45	67	209
Returned for TD OPP PUNT RETURNS	0 17	0 7	2 5	0 13	0 17	1 6	0 10	1 13
Avg return	7.6	7.0	8.0	13 9.5	12.4	5.2	4.9	6.2
OPP KICKOFF RET	7	6	4	4	8	8	10	5
Avg return	23.4	16.0	22.3	40.0	21.5	18.4	18.6	20.2
OPP TOUCHDOWNS	13	13	8	13	13	13	15	12
Rushing	5	1	0	4	8	2	5	4
Passing	8 0	12 0	8 0	6 3	5 0	10 1	8 2	7 1
Returns	U	U	U	3	U	T	Z	Ť

OFFENSE	Sea.	Oak.	Car.	Wash.	LA-R	Denv.	Jax	Dal.
GAMES (Won-Lost)	2-3	1-4	3-1	2-1	5-0	2-3	3-2	2-3
FIRST DOWNS	87	107	91	70	135	110	108	90
Rushing	32	24	32	23	41	41	26	36
Passing	45	74	51	36	81	61	77	44
Penalty	10	9	8	11	13	8	5	10
YDS GAINED (tot)	1581	2056	1459	1149	2342	1969	2022	1539
Avg per Game	316.2 612	411.2 476	364.8 616	383.0 413	468.4 656	393.8 685	404.4 555	307.8
RUSHING (net) Avg per Game	122.4	476 95.2	154.0	413 137.7	131.2	137.0	111.0	679 135.8
Rushes	143	124	122	99	144	123	122	130
Yards per Rush	4.3	3.8	5.0	4.2	4.6	5.6	4.5	5.2
PASSING (net)	969	1580	843	736	1686	1284	1467	860
Avg per Game	193.8	316.0	210.8	245.3	337.2	256.8	293.4	172.0
Passes Att.	142	202	130	96	167	192	211	144
Completed	89	144	85	66	120	122	130	89
Pct Completed	62.7	71.3	65.4	68.8	71.9	63.5	61.6	61.8
Yards Gained	1086	1641	883	767	1727	1365	1525	961
Sacked	18	11	7	6	6	13	11	16
Yards Lost	117	61	40	31	41	81	58	101
Had intercepted	3	8	3	1	4	7	7	4
Yards Opp Ret	49	154	69	1	30	216	72	17
Opp TDs on Int	1	1	0	0	0	0	1	0
PUNTS	29	21	17	14	8	28	23	22
Avg Yards	46.5	44.9	46.8	43.1	47.1	43.2	40.7	45.6
PUNT RETURNS	12	11	8	4	12	8	11	9
Avg Return	7.2	11.6	9.0	6.8	14.0	5.5	5.4	6.1
Returned for TD	0	0	0	0	0	0	0	0
KICKOFF RETURNS	12	4	1	5	16	5	10	4
Avg Return	22.1	20.8	26.0	14.6	22.1	21.6	15.7	24.5
Returned for TD	0 37	0	0 23	0	0	0	0 4 0	0
PENALTIES Yards Penalized	256	36 343	23 168	22 219	28 243	35 285	40 399	32 279
FUMBLES BY	10	2	4	5	243	205	9	5
Fumbles Lost	2	1	1	2	1	0	5	2
Opp Fumbles	5	4	6	4	3	6	2	6
Opp Fum Lost	2	2	2	2	3	2	2	3
POSS. TIME (avg)		32:09	32:34	33:31	30:50	29:36	30:28	28:27
TOUCHDOWNS	14	11	12	7	21	11	11	7
Rushing	4	3	4	3	7	6	2	2
Passing								
rassing	10	7	7	4	12	5	8	5
Returns	0	7 1	7 1	4 0	12 2	5 0	8 1	5 0
-								
Returns	0	1	1	0	2	0	1	0
Returns EXTRA-PT KICKS	0 14/14	1 9/10	1 11/11	0 7/7	2 17/18	0 10/10	1 10/10	0 6/6 1/1 11/12
Returns EXTRA-PT KICKS 2-PT CONVERSIONS	0 14/14 0/0	1 9/10 1/1	1 11/11 0/1	0 7/7 0/0	2 17/18 3/3	0 10/10 0/1	1 10/10 0/1	0 6/6 1/1
Returns EXTRA-PT KICKS 2-PT CONVERSIONS FIELD GOALS/FGA POINTS SCORED	0 14/14 0/0 6/9 116	1 9/10 1/1 10/13 107	1 11/11 0/1 7/7 104	0 7/7 0/0 5/6 64	2 17/18 3/3 8/11 173	0 10/10 0/1 8/8 100	1 10/10 0/1 8/8 102	0 6/6 1/1 11/12 83
Returns EXTRA-PT KICKS 2-PT CONVERSIONS FIELD GOALS/FGA POINTS SCORED DEFENSE	0 14/14 0/0 6/9 116 Sea.	1 9/10 1/1 10/13 107 Oak.	1 11/11 0/1 7/7 104 Car.	0 7/7 0/0 5/6 64 Wash.	2 17/18 3/3 8/11 173 <b>LA-R</b>	0 10/10 0/1 8/8 100 Denv.	1 10/10 0/1 8/8 102 <b>Jax</b>	0 6/6 1/1 11/12 83 Dal.
Returns EXTRA-PT KICKS 2-PT CONVERSIONS FIELD GOALS/FGA POINTS SCORED DEFENSE POINTS ALLOWED	0 14/14 0/0 6/9 116 <b>Sea.</b> 114	1 9/10 1/1 10/13 107 <b>Oak.</b> 149	1 11/11 0/1 7/7 104 <b>Car.</b> 91	0 7/7 0/0 5/6 64 <b>Wash.</b> 44	2 17/18 3/3 8/11 173 <b>LA-R</b> 98	0 10/10 0/1 8/8 100 <b>Denv.</b> 131	1 10/10 0/1 8/8 102 <b>Jax</b> 86	0 6/6 1/1 11/12 83 Dal. 96
Returns EXTRA-PT KICKS 2-PT CONVERSIONS FIELD GOALS/FGA POINTS SCORED DEFENSE POINTS ALLOWED OPP FIRST DOWNS	0 14/14 0/0 6/9 116 <b>Sea.</b> 114 110	1 9/10 1/1 10/13 107 <b>Oak.</b> 149 96	1 11/11 0/1 7/7 104 <b>Car.</b> 91 83	0 7/7 0/0 5/6 64 <b>Wash.</b> 44 50	2 17/18 3/3 8/11 173 <b>LA-R</b> 98 86	0 10/10 0/1 8/8 100 <b>Denv.</b> 131 94	1 10/10 0/1 8/8 102 <b>Jax</b> 86 84	0 6/6 1/1 11/12 83 <b>Dal.</b> 96 98
Returns EXTRA-PT KICKS 2-PT CONVERSIONS FIELD GOALS/FGA POINTS SCORED DEFENSE POINTS ALLOWED OPP FIRST DOWNS Rushing	0 14/14 0/0 6/9 116 <b>Sea.</b> 114 110 37	1 9/10 1/1 10/13 107 <b>Oak.</b> 149 96 30	1 11/11 0/1 7/7 104 <b>Car.</b> 91 83 23	0 7/7 0/0 5/6 64 <b>Wash.</b> 44 50 19	2 17/18 3/3 8/11 173 <b>LA-R</b> 98 86 26	0 10/10 0/1 8/8 100 <b>Denv.</b> 131 94 28	1 10/10 0/1 8/8 102 <b>Jax</b> 86 84 23	0 6/6 1/1 11/12 83 <b>Dal.</b> 96 98 29
Returns EXTRA-PT KICKS 2-PT CONVERSIONS FIELD GOALS/FGA POINTS SCORED DEFENSE POINTS ALLOWED OPP FIRST DOWNS Rushing Passing	0 14/14 0/0 6/9 116 <b>Sea.</b> 114 110 37 60	1 9/10 1/1 10/13 107 <b>Oak.</b> 149 96 30 59	1 11/11 0/1 7/7 104 <b>Car.</b> 91 83 23 55	0 7/7 0/0 5/6 64 <b>Wash.</b> 44 50 19 27	2 17/18 3/3 8/11 173 <b>LA-R</b> 98 86 26 55	0 10/10 0/1 8/8 100 <b>Denv.</b> 131 94 28 59	1 10/10 0/1 8/8 102 <b>Jax</b> 86 84 23 49	0 6/6 1/1 11/12 83 <b>Dal.</b> 96 98 29 62
Returns EXTRA-PT KICKS 2-PT CONVERSIONS FIELD GOALS/FGA POINTS SCORED DEFENSE POINTS ALLOWED OPP FIRST DOWNS Rushing Passing Penalty	0 14/14 0/0 6/9 116 <b>Sea.</b> 114 110 37 60 13	1 9/10 1/1 10/13 107 <b>Oak.</b> 149 96 30 59 7	1 11/11 0/1 7/7 104 <b>Car.</b> 91 83 23 55 5 5	0 7/7 0/0 5/6 64 <b>Wash.</b> 44 50 19 27 4	2 17/18 3/3 8/11 173 <b>LA-R</b> 98 86 26 55 5	0 10/10 0/1 8/8 100 <b>Denv.</b> 131 94 28 59 7	1 10/10 0/1 8/8 102 <b>Jax</b> 86 84 23 49 12	0 6/6 1/1 11/12 83 <b>Dal.</b> 96 98 29 62 7
Returns EXTRA-PT KICKS 2-PT CONVERSIONS FIELD GOALS/FGA POINTS SCORED DEFENSE POINTS ALLOWED OPP FIRST DOWNS Rushing Passing Penalty OPP YARDS GAINED	0 14/14 0/0 6/9 116 <b>Sea.</b> 114 110 37 60 13 1775	1 9/10 1/1 10/13 107 <b>Oak.</b> 149 96 30 59 7 2022	1 11/11 0/1 7/7 104 <b>Car.</b> 91 83 23 55 5 5 1502	0 7/7 0/0 5/6 64 <b>Wash.</b> 44 50 19 27 4 834	2 17/18 3/3 8/11 173 <b>LA-R</b> 98 86 26 55 5 1707	0 10/10 0/1 8/8 100 <b>Denv.</b> 131 94 28 59 7 1979	1 10/10 0/1 8/8 102 <b>Jax</b> 86 84 23 49 12 1461	0 6/6 1/1 11/12 83 <b>Dal.</b> 96 98 29 62 7 1687
Returns EXTRA-PT KICKS 2-PT CONVERSIONS FIELD GOALS/FGA POINTS SCORED DEFENSE POINTS ALLOWED OPP FIRST DOWNS Rushing Passing Penalty	0 14/14 0/0 6/9 116 <b>Sea.</b> 114 110 37 60 13	1 9/10 1/1 10/13 107 <b>Oak.</b> 149 96 30 59 7	1 11/11 0/1 7/7 104 <b>Car.</b> 91 83 23 55 5 5	0 7/7 0/0 5/6 64 <b>Wash.</b> 44 50 19 27 4	2 17/18 3/3 8/11 173 <b>LA-R</b> 98 86 26 55 5	0 10/10 0/1 8/8 100 <b>Denv.</b> 131 94 28 59 7	1 10/10 0/1 8/8 102 <b>Jax</b> 86 84 23 49 12	0 6/6 1/1 11/12 83 <b>Dal.</b> 96 98 29 62 7
Returns EXTRA-PT KICKS 2-PT CONVERSIONS FIELD GOALS/FGA POINTS SCORED DEFENSE POINTS ALLOWED OPP FIRST DOWNS Rushing Passing Penalty OPP YARDS GAINED Avg per Game	0 14/14 0/0 6/9 116 <b>Sea.</b> 114 110 37 60 13 1775 355.0	1 9/10 1/1 10/13 107 <b>Oak.</b> 149 96 30 59 7 2022 404.4	1 11/11 0/1 7/7 104 <b>Car.</b> 91 83 23 55 5 5 1502 375.5	0 7/7 0/0 5/6 64 <b>Wash.</b> 44 50 19 27 4 834 278.0	2 17/18 3/3 8/11 173 <b>LA-R</b> 98 86 26 55 5 1707 341.4	0 10/10 0/1 8/8 100 <b>Denv.</b> 131 94 28 59 7 1979 395.8	1 10/10 0/1 8/8 102 <b>Jax</b> 86 84 23 49 12 1461 292.2	0 6/6 1/1 11/12 83 <b>Dal.</b> 96 98 29 62 7 1687 337.4
Returns EXTRA-PT KICKS 2-PT CONVERSIONS FIELD GOALS/FGA POINTS SCORED DEFENSE POINTS ALLOWED OPP FIRST DOWNS Rushing Passing Penalty OPP YARDS GAINED Avg per Game OPP RUSHING(net)	0 14/14 0/0 6/9 116 <b>Sea.</b> 114 110 37 60 13 1775 355.0 645	1 9/10 1/1 10/13 107 <b>Oak.</b> 149 96 30 59 7 2022 404.4 636	1 11/11 0/1 7/7 104 <b>Car.</b> 91 83 23 55 5 5 1502 375.5 380	0 7/7 0/0 5/6 64 <b>Wash.</b> 44 50 19 27 4 834 278.0 272	2 17/18 3/3 8/11 173 <b>LA-R</b> 98 86 26 55 5 1707 341.4 534	0 10/10 0/1 8/8 100 <b>Denv.</b> 131 94 28 59 7 1979 395.8 698	1 10/10 0/1 8/8 102 <b>Jax</b> 86 84 23 49 12 1461 292.2 506	0 6/6 1/1 11/12 83 <b>Dal.</b> 96 98 29 62 7 1687 337.4 479
Returns EXTRA-PT KICKS 2-PT CONVERSIONS FIELD GOALS/FGA POINTS SCORED DEFENSE POINTS ALLOWED OPP FIRST DOWNS Rushing Passing Penalty OPP YARDS GAINED Avg per Game OPP RUSHING(net) Avg per Game	0 14/14 0/0 6/9 116 <b>Sea.</b> 114 110 37 60 13 1775 355.0 645 129.0	1 9/10 1/1 10/13 107 <b>Oak.</b> 149 96 30 59 7 2022 404.4 636 127.2	1 11/11 0/1 7/7 104 <b>Car.</b> 91 83 23 55 55 5 1502 375.5 380 95.0	0 7/7 0/0 5/6 64 <b>Wash.</b> 44 50 19 27 4 834 278.0 272 90.7	2 17/18 3/3 8/11 173 <b>LA-R</b> 98 86 26 55 5 5 1707 341.4 534 106.8	0 10/10 0/1 8/8 100 <b>Denv.</b> 131 94 28 59 7 1979 395.8 698 139.6	1 10/10 0/1 8/8 102 <b>Jax</b> 86 84 23 49 12 1461 292.2 506 101.2	0 6/6 1/1 11/12 83 <b>Dal.</b> 96 98 29 62 7 1687 337.4 479 95.8
Returns EXTRA-PT KICKS 2-PT CONVERSIONS FIELD GOALS/FGA POINTS SCORED DEFENSE POINTS ALLOWED OPP FIRST DOWNS Rushing Passing Penalty OPP YARDS GAINED Avg per Game OPP RUSHING (net) Avg per Game Rushes	0 14/14 0/0 6/9 116 <b>Sea.</b> 114 110 37 60 13 1775 355.0 645 129.0 136	1 9/10 1/1 10/13 107 <b>Oak.</b> 149 96 30 59 7 2022 404.4 636 127.2 130	1 11/11 0/1 7/7 104 <b>Car.</b> 91 83 23 55 5 1502 375.5 380 95.0 83	0 7/7 0/0 5/6 64 <b>Wash.</b> 44 50 19 27 4 834 278.0 272 90.7 60	2 17/18 3/3 8/11 173 <b>LA-R</b> 98 86 26 55 5 1707 341.4 534 106.8 107	0 10/10 0/1 8/8 100 <b>Denv.</b> 131 94 28 59 7 1979 395.8 698 139.6 135	1 10/10 0/1 8/8 102 <b>Jax</b> 86 84 23 49 12 1461 292.2 506 101.2 126	0 6/6 1/1 11/12 83 <b>Dal.</b> 96 98 29 62 7 1687 337.4 479 95.8 139
Returns EXTRA-PT KICKS 2-PT CONVERSIONS FIELD GOALS/FGA POINTS SCORED DEFENSE POINTS ALLOWED OPP FIRST DOWNS Rushing Passing Penalty OPP YARDS GAINED Avg per Game OPP RUSHING (net) Avg per Game Rushes Yards per Rush	0 14/14 0/0 6/9 116 <b>Sea.</b> 114 110 37 60 13 1775 355.0 645 129.0 136 4.7	1 9/10 1/1 10/13 107 <b>Oak.</b> 149 96 30 59 7 2022 404.4 636 127.2 130 4.9	1 11/11 0/1 7/7 104 <b>Car.</b> 91 83 23 55 5 1502 375.5 380 95.0 83 4.6	0 7/7 0/0 5/6 64 <b>Wash.</b> 44 50 19 27 4 834 278.0 272 90.7 60 4.5	2 17/18 3/3 8/11 173 <b>LA-R</b> 98 86 26 55 5 1707 341.4 534 106.8 107 5.0	0 10/10 0/1 8/8 100 <b>Denv.</b> 131 94 28 59 7 1979 395.8 698 139.6 135 5.2	1 10/10 0/1 8/8 102 <b>Jax</b> 86 84 23 49 12 1461 292.2 506 101.2 126 4.0	0 6/6 1/1 11/12 83 <b>Dal.</b> 96 98 29 62 7 1687 337.4 479 95.8 139 3.4
Returns EXTRA-PT KICKS 2-PT CONVERSIONS FIELD GOALS/FGA POINTS SCORED DEFENSE POINTS ALLOWED OPP FIRST DOWNS Rushing Passing Penalty OPP YARDS GAINED Avg per Game OPP RUSHING (net) Avg per Game Rushes Yards per Rush OPP PASSING (net) Avg per Game Passes Att.	0 14/14 0/0 6/9 116 <b>Sea.</b> 114 110 37 60 13 1775 355.0 645 129.0 136 4.7 1130 226.0 166	1 9/10 1/1 10/13 107 <b>Oak.</b> 149 96 30 59 7 2022 404.4 636 127.2 1386 277.2 160	1 11/11 0/1 7/7 104 <b>Car.</b> 91 83 23 55 5 1502 375.5 380 95.0 83 4.6 1122 280.5 140	0 7/7 0/0 5/6 64 <b>Wash.</b> 44 50 19 27 4 834 278.0 272 90.7 60 4.5 562 187.3 110	2 17/18 3/3 8/11 173 <b>LA-R</b> 98 86 26 55 5 1707 341.4 534 106.8 107 5.0 1173 234.6 168	0 10/10 0/1 8/8 100 <b>Denv.</b> 131 94 28 59 7 1979 395.8 698 139.6 135 5.2 1281 256.2 172	1 10/10 0/1 8/8 102 <b>Jax</b> 86 84 23 49 12 1461 292.2 506 101.2 126 4.0 955 191.0 165	0 6/6 1/1 11/12 83 <b>Dal.</b> 96 98 29 62 7 1687 337.4 479 95.8 139 3.4 1208 241.6 170
Returns EXTRA-PT KICKS 2-PT CONVERSIONS FIELD GOALS/FGA POINTS SCORED DEFENSE POINTS ALLOWED OPP FIRST DOWNS Rushing Passing Penalty OPP YARDS GAINED Avg per Game OPP RUSHING(net) Avg per Game Rushes Yards per Rush OPP PASSING(net) Avg per Game Passes Att. Completed	0 14/14 0/0 6/9 116 <b>Sea.</b> 114 110 37 60 13 1775 355.0 645 129.0 136 4.7 1130 226.0 166 107	1 9/10 1/1 10/13 107 <b>Oak.</b> 149 96 30 59 7 2022 404.4 636 127.2 130 4.9 1386 277.2 160 98	1 11/11 0/1 7/7 104 <b>Car.</b> 91 83 23 55 5 1502 375.5 380 95.0 83 4.6 1122 280.5 140 94	0 7/7 0/0 5/6 64 <b>Wash.</b> 44 50 19 27 4 834 278.0 272 90.7 60 4.5 562 187.3 110 68	2 17/18 3/3 8/11 173 <b>LA-R</b> 98 86 26 55 5 1707 341.4 534 106.8 107 5.0 1173 234.6 168 113	0 10/10 0/1 8/8 100 <b>Denv.</b> 131 94 28 59 7 1979 395.8 698 139.6 135 5.2 1281 256.2 172 111	1 10/10 0/1 8/8 102 <b>Jax</b> 86 84 23 49 12 1461 292.2 506 101.2 126 4.0 955 191.0 165 99	0 6/6 1/1 11/12 83 <b>Dal.</b> 96 98 29 62 7 1687 337.4 479 95.8 139 3.4 1208 241.6 170 123
Returns EXTRA-PT KICKS 2-PT CONVERSIONS FIELD GOALS/FGA POINTS SCORED DEFENSE POINTS ALLOWED OPP FIRST DOWNS Rushing Passing Penalty OPP YARDS GAINED Avg per Game OPP RUSHING(net) Avg per Game Rushes Yards per Rush OPP PASSING(net) Avg per Game Passes Att. Completed Pct Completed	0 14/14 0/0 6/9 116 <b>Sea.</b> 114 110 37 60 13 1775 355.0 645 129.0 136 4.7 1130 226.0 166 107 64.5	1 9/10 1/1 10/13 107 <b>Oak.</b> 149 96 30 59 7 2022 404.4 636 127.2 130 4.9 1386 277.2 160 98 61.3	1 11/11 0/1 7/7 104 <b>Car.</b> 91 83 23 55 5 1502 375.5 380 95.0 83 4.6 1122 280.5 140 94 67.1	0 7/7 0/0 5/6 64 <b>Wash.</b> 44 50 19 27 4 834 278.0 272 90.7 60 4.5 562 187.3 110 68 61.8	2 17/18 3/3 8/11 173 <b>LA-R</b> 98 86 26 55 5 1707 341.4 534 106.8 107 5.0 1173 234.6 168 113 67.3	0 10/10 0/1 8/8 100 <b>Denv.</b> 131 94 28 59 7 1979 395.8 698 139.6 135 5.2 1281 256.2 172 111 64.5	1 10/10 0/1 8/8 102 <b>Jax</b> 86 84 23 49 12 1461 292.2 506 101.2 126 4.0 955 99 60.0	0 6/6 1/1 11/12 83 <b>Dal.</b> 96 98 29 62 7 1687 337.4 479 95.8 139 3.4 1208 241.6 170 123 72.4
Returns EXTRA-PT KICKS 2-PT CONVERSIONS FIELD GOALS/FGA POINTS SCORED DEFENSE POINTS ALLOWED OPP FIRST DOWNS Rushing Passing Penalty OPP YARDS GAINED Avg per Game OPP RUSHING (net) Avg per Game Rushes Yards per Rush OPP PASSING (net) Avg per Game Passes Att. Completed Pct Completed Sacked	0 14/14 0/0 6/9 116 <b>Sea.</b> 114 110 37 60 13 1775 355.0 645 129.0 136 4.7 1130 226.0 166 107 64.5 10	1 9/10 1/1 10/13 107 <b>Oak.</b> 149 96 30 59 7 2022 404.4 636 127.2 130 4.9 1386 277.2 130 4.9 1386 277.2 160 98 61.3 6	1 11/11 0/1 7/7 104 <b>Car.</b> 91 83 23 55 5 1502 375.5 380 95.0 83 4.6 1122 280.5 140 94 67.1 9	0 7/7 0/0 5/6 64 <b>Wash.</b> 44 50 19 27 4 834 278.0 272 90.7 60 4.5 562 187.3 110 68 61.8 7	2 17/18 3/3 8/11 173 <b>LA-R</b> 98 86 26 55 5 1707 341.4 534 106.8 107 5.0 1173 234.6 168 113 67.3 10	0 10/10 0/1 8/8 100 <b>Denv.</b> 131 94 28 59 7 1979 395.8 698 139.6 135 5.2 1281 256.2 172 111 64.5 11	1 10/10 0/1 8/8 102 <b>Jax</b> 86 84 23 49 12 1461 292.2 506 101.2 126 4.0 955 191.0 165 99 60.0 11	0 6/6 1/1 11/12 83 <b>Dal.</b> 96 98 29 62 7 1687 337.4 479 95.8 139 3.4 1208 241.6 170 123 72.4 15
Returns EXTRA-PT KICKS 2-PT CONVERSIONS FIELD GOALS/FGA POINTS SCORED DEFENSE POINTS ALLOWED OPP FIRST DOWNS Rushing Passing Penalty OPP YARDS GAINED Avg per Game OPP RUSHING (net) Avg per Game Rushes Yards per Rush OPP FASSING (net) Avg per Game Passes Att. Completed Pct Completed Sacked Yards Lost	0 14/14 0/0 6/9 116 <b>Sea.</b> 114 110 37 60 13 1775 355.0 645 129.0 136 4.7 1130 226.0 166 107 64.5 10 68	1 9/10 1/1 10/13 107 <b>Oak.</b> 149 96 30 59 7 2022 404.4 636 127.2 130 4.9 1386 277.2 160 98 61.3 6 44	1 11/11 0/1 7/7 104 <b>Car.</b> 91 83 23 55 5 1502 375.5 380 95.0 83 4.6 1122 280.5 140 94 67.1 9 55	0 7/7 0/0 5/6 64 <b>Wash.</b> 44 50 19 27 4 834 278.0 272 90.7 60 4.5 562 187.3 110 68 61.8 7 35	2 17/18 3/3 8/11 173 <b>LA-R</b> 98 86 26 55 5 1707 341.4 534 106.8 107 5.0 1173 234.6 168 113 67.3 10 66	0 10/10 0/1 8/8 100 <b>Denv.</b> 131 94 28 59 7 1979 395.8 698 139.6 135 5.2 1281 256.2 172 111 64.5 11 84	1 10/10 0/1 8/8 102 <b>Jax</b> 86 84 23 49 12 1461 292.2 506 101.2 126 4.0 955 191.0 165 99 60.0 11 91	0 6/6 1/1 11/12 83 <b>Dal.</b> 96 98 29 62 7 1687 337.4 479 95.8 139 3.4 1208 241.6 170 123 72.4 15 106
Returns EXTRA-PT KICKS 2-PT CONVERSIONS FIELD GOALS/FGA POINTS SCORED DEFENSE POINTS ALLOWED OPP FIRST DOWNS Rushing Passing Penalty OPP YARDS GAINED Avg per Game OPP RUSHING (net) Avg per Game Rushes Yards per Rush OPP PASSING (net) Avg per Game Passes Att. Completed Pct Completed Sacked Yards Lost INTERCEPTED BY	0 14/14 0/0 6/9 116 <b>Sea.</b> 114 110 37 60 13 1775 355.0 645 129.0 136 4.7 1130 226.0 166 107 64.5 107 64.5 107 64.5	1 9/10 1/1 10/13 107 <b>Oak.</b> 149 96 30 59 7 2022 404.4 636 127.2 130 4.9 1386 277.2 160 98 61.3 6 44 3	1 11/11 0/1 7/7 104 <b>Car.</b> 91 83 23 55 5 1502 375.5 380 95.0 83 4.6 1122 280.5 140 94 67.1 9 55 7	0 7/7 0/0 5/6 64 <b>Wash.</b> 44 50 19 27 4 834 278.0 272 90.7 60 4.5 562 187.3 110 68 61.8 7 35 3	2 17/18 3/3 8/11 173 <b>LA-R</b> 98 86 26 55 5 1707 341.4 534 106.8 107 5.0 1173 234.6 168 113 67.3 0 0 66 4	0 10/10 0/1 8/8 100 <b>Denv.</b> 131 94 28 59 7 1979 395.8 698 139.6 135 5.2 1281 256.2 172 111 64.5 11 84 3	1 10/10 0/1 8/8 102 <b>Jax</b> 86 84 23 49 12 1461 292.2 506 101.2 126 4.0 955 191.0 165 99 60.0 11 91 3	0 6/6 1/1 11/12 83 <b>Dal.</b> 96 98 29 62 7 1687 337.4 479 95.8 139 3.4 1208 241.6 170 123 72.4 15 106 1
Returns EXTRA-PT KICKS 2-PT CONVERSIONS FIELD GOALS/FGA POINTS SCORED DEFENSE POINTS ALLOWED OPP FIRST DOWNS Rushing Passing Penalty OPP YARDS GAINED Avg per Game OPP RUSHING(net) Avg per Game Rushes Yards per Rush OPP PASSING(net) Avg per Game Passes Att. Completed Pct Completed Sacked Yards Lost INTERCEPTED BY Yards Returned	0 14/14 0/0 6/9 116 <b>Sea.</b> 114 110 37 60 13 1775 355.0 645 129.0 136 4.7 1130 226.0 166 107 64.5 107 64.5 00 88 9	1 9/10 1/1 10/13 107 <b>Oak.</b> 149 96 30 59 7 2022 404.4 636 127.2 130 4.9 1386 277.2 160 98 61.3 644 351	1 11/11 0/1 7/7 104 <b>Car.</b> 91 83 23 55 5 1502 375.5 380 95.0 83 4.6 1122 280.5 140 94 67.1 955 7 18	0 7/7 0/0 5/6 64 <b>Wash.</b> 44 50 19 27 4 834 278.0 272 90.7 60 4.5 562 187.3 110 68 61.8 7 35 3 8	2 17/18 3/3 8/11 173 <b>LA-R</b> 98 86 26 55 5 1707 341.4 534 106.8 107 5.0 1173 234.6 168 113 67.3 10 66 4 79	0 10/10 0/1 8/8 100 <b>Denv.</b> 131 94 28 59 7 1979 395.8 698 139.6 135 5.2 1281 256.2 172 111 64.5 11 84 3 2	1 10/10 0/1 8/8 102 <b>Jax</b> 86 84 23 49 12 1461 292.2 506 101.2 126 4.0 955 191.0 165 99 60.0 11 91 3 49	0 6/6 1/1 11/12 83 <b>Dal.</b> 96 98 29 62 7 1687 337.4 479 95.8 139 3.4 1208 241.6 170 123 72.4 15 106 1 5
Returns EXTRA-PT KICKS 2-PT CONVERSIONS FIELD GOALS/FGA POINTS SCORED DEFENSE POINTS ALLOWED OPP FIRST DOWNS Rushing Passing Penalty OPP YARDS GAINED Avg per Game OPP RUSHING(net) Avg per Game Rushes Yards per Rush OPP PASSING(net) Avg per Game Passes Att. Completed Pct Completed Sacked Yards Lost INTERCEPTED BY Yards Returned Returned for TD	0 14/14 0/0 6/9 116 <b>Sea.</b> 114 110 37 60 13 1775 355.0 645 129.0 136 4.7 1130 226.0 166 107 64.5 10 68 9 98 0	1 9/10 1/1 10/13 107 <b>Oak.</b> 149 96 30 59 7 2022 404.4 636 127.2 130 4.9 1386 277.2 160 98 61.3 6 44 3 51 1	1 11/11 0/1 7/7 104 <b>Car.</b> 91 83 23 55 5 1502 375.5 380 95.0 83 4.6 1122 280.5 140 94 67.1 9 55 7 18 0	0 7/7 0/0 5/6 64 <b>Wash.</b> 44 50 19 27 4 834 278.0 272 90.7 60 4.5 562 187.3 110 68 61.8 7 35 3 8 0	2 17/18 3/3 8/11 173 <b>LA-R</b> 98 86 26 55 5 1707 341.4 534 106.8 107 5.0 1173 234.6 168 113 67.3 10 66 4 79 1	0 10/10 0/1 8/8 100 <b>Denv.</b> 131 94 28 59 7 1979 395.8 698 139.6 135 5.2 1281 256.2 172 111 64.5 11 84 3 2 0	1 10/10 0/1 8/8 102 <b>Jax</b> 86 84 23 49 12 1461 292.2 506 101.2 126 4.0 955 191.0 165 99 60.0 11 91 3 49 1	0 6/6 1/1 11/12 83 <b>Dal.</b> 96 98 29 62 7 1687 337.4 479 95.8 139 3.4 1208 241.6 170 123 72.4 15 106 1 15 0
Returns EXTRA-PT KICKS 2-PT CONVERSIONS FIELD GOALS/FGA POINTS SCORED DEFENSE POINTS ALLOWED OPP FIRST DOWNS Rushing Passing Penalty OPP YARDS GAINED Avg per Game OPP RUSHING (net) Avg per Game Rushes Yards per Rush OPP PASSING (net) Avg per Game Passes Att. Completed Pct Completed Sacked Yards Lost INTERCEPTED BY Yards Returned Returned for TD OPP PUNT RETURNS	0 14/14 0/0 6/9 116 <b>Sea.</b> 114 110 37 60 13 1775 355.0 645 129.0 136 4.7 1130 226.0 166 107 64.5 10 68 9 98 0 12	1 9/10 1/1 10/13 107 <b>Oak.</b> 149 96 30 59 7 2022 404.4 636 127.2 1386 277.2 160 98 61.3 6 44 3 51 1 9	1 11/11 0/1 7/7 104 <b>Car.</b> 91 83 23 55 5 1502 375.5 380 95.0 83 4.6 1122 280.5 140 94 67.1 9 55 7 18 0 7	0 7/7 0/0 5/6 64 <b>Wash.</b> 44 50 19 27 4 834 278.0 272 90.7 60 4.5 562 187.3 110 68 61.8 7 35 3 8 0 6	2 17/18 3/3 8/11 173 <b>LA-R</b> 98 86 26 55 5 1707 341.4 534 106.8 107 5.0 1173 234.6 168 113 67.3 10 66 4 79 1 3	0 10/10 0/1 8/8 100 <b>Denv.</b> 131 94 28 59 7 1979 395.8 698 139.6 135 5.2 1281 256.2 172 111 64.5 11 84 3 2 0 12	1 10/10 0/1 8/8 102 <b>Jax</b> 86 84 23 49 12 1461 292.2 506 101.2 126 4.0 955 191.0 165 99 60.0 11 91 3 49 1 9	0 6/6 1/1 11/12 83 <b>Dal.</b> 96 98 29 62 7 1687 337.4 479 95.8 139 3.4 1208 241.6 170 123 72.4 15 106 1 15 0 12
Returns EXTRA-PT KICKS 2-PT CONVERSIONS FIELD GOALS/FGA POINTS SCORED DEFENSE POINTS ALLOWED OPP FIRST DOWNS Rushing Passing Penalty OPP YARDS GAINED Avg per Game Rushes Yards per Rush OPP RUSHING (net) Avg per Game Passes Att. Completed Pct Completed Sacked Yards Lost INTERCEPTED BY Yards Returned Returned for TD OPP PUNT RETURNS Avg return	0 14/14 0/0 6/9 116 <b>Sea.</b> 114 110 37 60 13 1775 355.0 645 129.0 136 4.7 1130 226.0 166 107 64.5 10 68 9 98 0 12 8.2	1 9/10 1/1 10/13 107 <b>Oak.</b> 149 96 30 59 7 2022 404.4 636 127.2 130 4.9 1386 277.2 160 98 61.3 6 44 3 51 1 9 9.6.4	1 11/11 0/1 7/7 104 <b>Car.</b> 91 83 23 55 5 1502 375.5 380 95.0 83 4.6 1122 280.5 140 94 67.1 9 55 7 18 0 7 5,7	0 7/7 0/0 5/6 64 <b>Wash.</b> 44 50 19 27 4 834 278.0 272 90.7 60 4.5 562 187.3 110 68 61.8 7 35 3 8 0 6 12.2	2 17/18 3/3 8/11 173 <b>LA-R</b> 98 86 26 55 5 1707 341.4 534 106.8 107 5.0 1173 234.6 168 113 67.3 10 66 4 79 1 3 6.0	0 10/10 0/1 8/8 100 <b>Denv.</b> 131 94 28 59 7 1979 395.8 698 139.6 135 5.2 1281 256.2 172 111 64.5 11 84 3 2 0 12 11.5	1 10/10 0/1 8/8 102 <b>Jax</b> 86 84 23 49 12 1461 292.2 506 101.2 126 4.0 955 191.0 165 99 60.0 11 91 3 49 1 9 4.3	0 6/6 1/1 11/12 83 <b>Dal.</b> 96 98 29 62 7 1687 337.4 479 95.8 139 3.4 1208 241.6 170 123 72.4 15 106 1 15 0 12 10.8
Returns EXTRA-PT KICKS 2-PT CONVERSIONS FIELD GOALS/FGA POINTS SCORED DEFENSE POINTS ALLOWED OPP FIRST DOWNS Rushing Passing Penalty OPP YARDS GAINED Avg per Game OPP RUSHING (net) Avg per Game Rushes Yards per Rush OPP PASSING (net) Avg per Game Passes Att. Completed Pct Completed Sacked Yards Lost INTERCEPTED BY Yards Returned Returned for TD OPP PUNT RETURNS Avg return OPP KICKOFF RET	0 14/14 0/0 6/9 116 <b>Sea.</b> 114 110 37 60 13 1775 355.0 645 129.0 136 4.7 1130 226.0 166 107 64.5 10 68 9 9 8 0 12 8.2 12	1 9/10 1/1 10/13 107 Oak. 149 96 30 59 7 2022 404.4 636 127.2 130 4.9 1386 277.2 160 98 61.3 6 44 3 51 1 9 9.6.4 14	1 11/11 0/1 7/7 104 <b>Car.</b> 91 83 23 55 5 1502 375.5 380 95.0 83 4.6 1122 280.5 140 94 67.1 9 55 7 18 0 7 5.7 5.7	0 7/7 0/0 5/6 64 <b>Wash.</b> 44 50 19 27 4 834 278.0 272 90.7 60 4.5 562 187.3 110 68 61.8 7 35 3 8 0 6 12.2 2	2 17/18 3/3 8/11 173 <b>LA-R</b> 98 86 26 55 5 1707 341.4 534 106.8 107 5.0 1173 234.6 168 113 67.3 10 66 4 79 1 3 6.0 8	0 10/10 0/1 8/8 100 <b>Denv.</b> 131 94 28 59 7 1979 395.8 698 139.6 135 5.2 1281 256.2 172 111 64.5 11 84 3 2 0 12 11.5 7	1 10/10 0/1 8/8 102 <b>Jax</b> 86 84 23 49 12 1461 292.2 506 101.2 126 4.0 955 191.0 165 99 60.0 11 91 3 49 1 9 4.3 7	0 6/6 1/1 11/12 83 <b>Dal.</b> 96 98 29 62 7 1687 337.4 479 95.8 139 3.4 1208 241.6 170 123 72.4 15 106 1 15 0 12 10.8 6
Returns EXTRA-PT KICKS 2-PT CONVERSIONS FIELD GOALS/FGA POINTS SCORED DEFENSE POINTS ALLOWED OPP FIRST DOWNS Rushing Passing Penalty OPP YARDS GAINED Avg per Game OPP RUSHING (net) Avg per Game Rushes Yards per Rush OPP PASSING (net) Avg per Game Passes Att. Completed Sacked Yards Lost INTERCEPTED BY Yards Returned Returned for TD OPP PUNT RETURNS Avg return	0 14/14 0/0 6/9 116 <b>Sea.</b> 114 110 37 60 13 1775 355.0 645 129.0 136 4.7 1130 226.0 166 107 64.5 10 68 9 98 0 12 8.2	1 9/10 1/1 10/13 107 <b>Oak.</b> 149 96 30 59 7 2022 404.4 636 127.2 130 4.9 1386 277.2 160 98 61.3 6 44 3 51 1 9 9.6.4	1 11/11 0/1 7/7 104 <b>Car.</b> 91 83 23 55 5 1502 375.5 380 95.0 83 4.6 1122 280.5 140 94 67.1 9 55 7 18 0 7 5,7	0 7/7 0/0 5/6 64 <b>Wash.</b> 44 50 19 27 4 834 278.0 272 90.7 60 4.5 562 187.3 110 68 61.8 7 35 3 8 0 6 12.2	2 17/18 3/3 8/11 173 <b>LA-R</b> 98 86 26 55 5 1707 341.4 534 106.8 107 5.0 1173 234.6 168 113 67.3 10 66 4 79 1 3 6.0	0 10/10 0/1 8/8 100 <b>Denv.</b> 131 94 28 59 7 1979 395.8 698 139.6 135 5.2 1281 256.2 172 111 64.5 11 84 3 2 0 12 11.5	1 10/10 0/1 8/8 102 <b>Jax</b> 86 84 23 49 12 1461 292.2 506 101.2 126 4.0 955 191.0 165 99 60.0 11 91 3 49 1 9 4.3	0 6/6 1/1 11/12 83 <b>Dal.</b> 96 98 29 62 7 1687 337.4 479 95.8 139 3.4 1208 241.6 170 123 72.4 15 106 1 15 0 12 10.8
Returns EXTRA-PT KICKS 2-PT CONVERSIONS FIELD GOALS/FGA POINTS SCORED DEFENSE POINTS ALLOWED OPP FIRST DOWNS Rushing Passing Penalty OPP YARDS GAINED Avg per Game OPP RUSHING (net) Avg per Game Rushes Yards per Rush OPP PASSING (net) Avg per Game Passes Att. Completed Pct Completed Sacked Yards Lost INTERCEPTED BY Yards Returned Returned for TD OPP PUNT RETURNS Avg return OPP KICKOFF RET	0 14/14 0/0 6/9 116 <b>Sea.</b> 114 110 37 60 13 1775 355.0 645 129.0 136 4.7 1130 226.0 166 107 64.5 10 68 9 9 8 0 12 8.2 12 23.2	1 9/10 1/1 10/13 107 <b>Oak.</b> 149 96 30 59 7 2022 404.4 636 127.2 130 4.9 1386 277.2 160 98 61.3 6 44 3 51 1 9 96.4 14 22.8	1 11/11 0/1 7/7 104 <b>Car.</b> 91 83 23 55 5 1502 375.5 380 95.0 83 4.6 1122 280.5 140 94 67.1 9 55 7 18 0 7 5.7 5 30.6	0 7/7 0/0 5/6 64 <b>Wash.</b> 44 50 19 27 4 834 278.0 272 90.7 60 4.5 562 187.3 110 68 61.8 7 35 3 8 0 6 12.2 2 22.0	2 17/18 3/3 8/11 173 <b>LA-R</b> 98 86 26 55 5 1707 341.4 534 106.8 107 5.0 1173 234.6 168 113 67.3 10 66 4 79 1 3 6.0 8 22.1	0 10/10 0/1 8/8 100 <b>Denv.</b> 131 94 28 59 7 1979 395.8 698 139.6 135 5.2 1281 256.2 172 111 64.5 11 84 3 2 0 12 11.5 7 21.0	1 10/10 0/1 8/8 102 <b>Jax</b> 86 84 23 49 12 1461 292.2 506 101.2 126 4.0 955 191.0 165 99 60.0 11 91 3 49 1 9 4.3 7 16.1	0 6/6 1/1 11/12 83 <b>Dal.</b> 96 98 29 62 7 1687 337.4 479 95.8 139 3.4 1208 241.6 170 123 72.4 15 106 1 1 5 0 12 10.8 6 24.2
Returns EXTRA-PT KICKS 2-PT CONVERSIONS FIELD GOALS/FGA POINTS SCORED DEFENSE POINTS ALLOWED OPP FIRST DOWNS Rushing Passing Penalty OPP YARDS GAINED Avg per Game OPP RUSHING (net) Avg per Game Rushes Yards per Rush OPP PASSING (net) Avg per Game Passes Att. Completed Pct Completed Sacked Yards Lost INTERCEPTED BY Yards Returned Returned for TD OPP PUNT RETURNS Avg return OPP KICKOFF RET Avg return	0 14/14 0/0 6/9 116 <b>Sea.</b> 114 110 37 60 13 1775 3555.0 645 129.0 136 4.7 1130 226.0 136 4.7 1130 226.0 166 107 64.5 107 64.5 107 68 9 9 8.2 12 8.2 12 23.2 13	1 9/10 1/1 10/13 107 <b>Oak.</b> 149 96 30 59 7 2022 404.4 636 127.2 130 4.9 1386 277.2 160 98 61.3 6 44 3 51 1 9 9 6.4 1 4 22.8 17	1 11/11 0/1 7/7 104 <b>Car.</b> 91 83 23 55 5 1502 375.5 380 95.0 83 4.6 1122 280.5 140 94 67.1 9 55 7 18 0 7 5 30.6 11	0 7/7 0/0 5/6 64 <b>Wash.</b> 44 50 19 27 4 834 278.0 272 90.7 60 4.5 562 187.3 110 68 61.8 7 35 3 8 0 6 12.2 2 22.0 6	2 17/18 3/3 8/11 173 <b>LA-R</b> 98 86 26 55 5 1707 341.4 534 106.8 107 5.0 1173 234.6 168 113 67.3 10 66 4 79 1 3 6.0 8 22.1 11	0 10/10 0/1 8/8 100 <b>Denv.</b> 131 94 28 59 7 1979 395.8 698 139.6 135 5.2 1281 256.2 172 111 64.5 11 84 3 2 0 12 11.5 7 21.0 15	1 10/10 0/1 8/8 102 <b>Jax</b> 86 84 23 49 12 1461 292.2 506 101.2 126 4.0 955 191.0 165 99 60.0 11 91 3 49 1 9 4.3 7 16.1 7	0 6/6 1/1 11/12 83 <b>Dal.</b> 96 98 29 62 7 1687 337.4 479 95.8 139 3.4 1208 241.6 170 123 72.4 15 106 1 15 00 12 10.8 6 24.2 10
Returns EXTRA-PT KICKS 2-PT CONVERSIONS FIELD GOALS/FGA POINTS SCORED DEFENSE POINTS ALLOWED OPP FIRST DOWNS Rushing Passing Penalty OPP YARDS GAINED Avg per Game OPP RUSHING (net) Avg per Game Rushes Yards per Rush OPP PASSING (net) Avg per Game Passes Att. Completed Passes Att. Completed Past Lost INTERCEPTED BY Yards Returned Returned for TD OPP FUNT RETURNS Avg return OPP KICKOFF RET Avg return OPP TOUCHDOWNS Rushing	0 14/14 0/0 6/9 116 <b>Sea.</b> 114 110 37 60 13 1775 355.0 645 129.0 136 4.7 1130 226.0 136 4.7 1130 226.0 166 107 64.5 107 64.5 107 64.5 107 64.5 107 8 2 2 3.2 13 4	1 9/10 1/1 10/13 107 <b>Oak.</b> 149 96 30 59 7 2022 404.4 636 127.2 130 4.9 1386 277.2 160 98 61.3 64 44 3 51 1 9 9 6.4 14 3 51 1 9 6.4	1 11/11 0/1 7/7 104 <b>Car.</b> 91 83 23 55 5 1502 375.5 380 95.0 83 4.6 1122 280.5 140 94 67.1 9 55 7 18 0 7 55 30.6 11 4	0 7/7 0/0 5/6 64 <b>Wash.</b> 44 50 19 27 4 834 278.0 272 90.7 60 4.5 562 187.3 110 68 61.8 7 35 3 8 0 6 12.2 22.0 6 2	2 17/18 3/3 8/11 173 LA-R 98 86 26 55 5 1707 341.4 55 5 1707 341.4 106.8 107 5.0 1173 234.6 168 113 67.3 10 66 4 79 1 3 6.0 8 22.1 11 3	0 10/10 0/1 8/8 100 <b>Denv.</b> 131 94 28 59 7 1979 395.8 698 139.6 135 5.2 1281 256.2 172 111 64.5 111 84 3 2 0 12 11.5 7 21.0 15 6	1 10/10 0/1 8/8 102 <b>Jax</b> 86 84 23 49 12 1461 292.2 506 101.2 126 4.0 955 191.0 165 99 60.0 11 91 3 49 1 9 4.3 7 16.1 7 3	0 6/6 1/1 11/12 83 <b>Dal.</b> 96 98 29 62 7 1687 337.4 479 95.8 139 3.4 1208 241.6 170 123 72.4 15 106 1 15 0 12 10.8 6 24.2 10 4

· · ·								
OFFENSE	Balt.	Tenn.	ĸ.c.	N.E.	S.F.	G.B.	Det.	N.O.
GAMES (Won-Lost)	3-2	3-2	5-0	3-2	1-4	2-2-1	2-3	3-1
FIRST DOWNS Rushing	123 37	86 27	122 34	105 34	124 37	111 33	106 25	101 30
Passing	77	50	72	63	70	33 71	2J 71	61
Penalty	9	9	16	8	17	7	10	10
YDS GAINED (tot)	1997	1470	2065	1787	1890	2005	1826	1673
Avg per Game	399.4	294.0	413.0	357.4	378.0	401.0	365.2	418.3
RUSHING (net)	472	536	578	565	681	506	486	418
Avg per Game	94.4	107.2	115.6	113.0	136.2	101.2	97.2	104.5
Rushes	139	145	136	137	137	111	114	95
Yards per Rush	3.4	3.7	4.3	4.1	5.0	4.6	4.3	4.4
PASSING (net) Avg per Game	1525 305.0	934 186.8	1487 297.4	1222 244.4	1209 241.8	1499 299.8	1340 268.0	1255 313.8
Passes Att.	232	150.0	176	179	180	239.8	197	163
Completed	140	92	112	121	110	135	128	123
Pct Completed	60.3	61.3	63.6	67.6	61.1	62.5	65.0	75.5
Yards Gained	1574	992	1513	1259	1365	1627	1399	1305
Sacked	12	9	6	6	18	18	9	6
Yards Lost	49	58	26	37	156	128	59	50
Had intercepted	3	5	2	6	7	2	6	0
Yards Opp Ret	22 0	102 0	17 0	56 0	165 1	38 1	102 1	0
Opp TDs on Int PUNTS	25	22	15	21	22	18	19	13
Avg Yards	46.6	49.1	48.5	47.3	43.7	47.4	44.8	48.6
PUNT RETURNS	16	11	7	8	10	14	7	8
Avg Return	7.9	10.8	26.7	8.1	3.7	4.9	5.6	3.9
Returned for TD	0	0	1	0	0	0	0	0
KICKOFF RETURNS	8	3	4	9	12	7	7	9
Avg Return	23.9	51.3	17.3	24.8	29.1	18.6	28.1	21.9
Returned for TD	0	1	0	0	0	0	0	0
PENALTIES Yards Penalized	34 272	26 218	45 372	26 206	39 348	43 413	35 319	28 301
FUMBLES BY	10	5	6	200	13	12	2	6
Fumbles Lost	4	2	1	3	4	6	1	4
Opp Fumbles	5	7	7	6	6	3	7	6
Opp Fum Lost	1	2	2	4	2	2	4	2
POSS. TIME (avg)		29:54	30:14	29:01	31:14	31:40	30:38	31:24
TOUCHDOWNS	14	7	22	16	13	12	14	15
Rushing	6	2	6	4	3	1	3	7
Passing Returns	8 0	4 1	14 2	12 0	9 1	10 1	10 1	8 0
EXTRA-PT KICKS	12/12	6/6	22/22	16/16	8/9	8/10	14/14	11/11
2-PT CONVERSIONS	0/2	0/0	0/0	0/0	1/4	1/2	0/0	3/3
FIELD GOALS/FGA	12/14	13/14	7/7	7/8	10/11	11/16	9/12	10/11
POINTS SCORED	132	87	175	133	118	115	125	137
DEPENCE	D-1+	<b></b>	w o		0.5	<b>A D</b>	Det	N.O.
<b>DEFENSE</b> POINTS ALLOWED	<b>Balt.</b> 77	<b>Tenn.</b> 86	к.с. 129	N.E. 108	<b>S.F.</b> 146	G.B. 114	<b>Det.</b> 137	N.O. 121
OPP FIRST DOWNS	86	94	142	110	106	91	109	88
Rushing	24	35	36	29	27	27	36	13
Passing	52	52	90	74	66	50	62	64
Penalty	10	7	16	7	13	14	11	11
OPP YARDS GAINED	1519	1666	2309	1830	1742	1569	1839	1562
Avg per Game	303.8	333.2	461.8	366.0	348.4	313.8	367.8	390.5
OPP RUSHING(net)	442	616	594	570	473	525	729	318
Avg per Game Rushes	88.4 113	123.2 139	118.8 103	114.0 130	94.6 128	105.0 124	145.8 138	79.5 98
Yards per Rush	3.9	4.4	5.8	4.4	3.7	4.2	5.3	3.2
OPP PASSING(net)	1077	1050	1715	1260	1269	1044	1110	1244
Avg per Game	215.4	210.0	343.0	252.0	253.8	208.8	222.0	311.0
Passes Att.	199	164	235	199	191	162	152	134
Completed	109	106	147	126	113	100	97	100
Pct Completed	54.8	64.6	62.6	63.3	59.2	61.7	63.8	74.6
Sacked	15	13	15	7	9	16	17	9
Yards Lost	94 5	75 4	87	54	56	106 4	124 2	48
INTERCEPTED BY Yards Returned	96	4 41	6 69	6 30	1 32	4 52	2 56	1 22
Returned for TD	0	0	1	0	1	0	1	0
OPP PUNT RETURNS	12	11	6	11	13	5	7	6
Avg return	8.3	7.9	1.7	11.8	8.1	13.2	21.9	5.2
OPP KICKOFF RET				1 1	G	0	1 -	
	14	4	11	11	6	8	15	11
Avg return	14 24.4	44.3	17.8	22.5	28.2	24.0	26.4	22.6
OPP TOUCHDOWNS	14 24.4 8	44.3 8	17.8 15	22.5 12	28.2 18	24.0 14	26.4 15	22.6 15
OPP TOUCHDOWNS Rushing	14 24.4 8 2	44.3 8 1	17.8 15 6	22.5 12 1	28.2 18 4	24.0 14 5	26.4 15 3	22.6 15 3
OPP TOUCHDOWNS	14 24.4 8	44.3 8	17.8 15	22.5 12	28.2 18	24.0 14	26.4 15	22.6 15

WEEK 5 / TIKOUGH 2	SONDAI, OCIO
OFFENSE	NFL/Avg
GAMES (Won-Lost)	
FIRST DOWNS	101.0
Rushing	28.2
Passing Penalty	62.9 9.9
YDS GAINED (tot)	9.9 1758.7
Avg per Game	365.4
RUSHING (net)	516.6
Avg per Game	107.3
Rushes	121.9
Yards per Rush	4.2
PASSING (net) Avg per Game	1242.1 258.1
Passes Att.	176.1
Completed	114.4
Pct Completed	65.0
Yards Gained	1320.7
Sacked	11.9
Yards Lost	78.5
Had intercepted Yards Opp Ret	4.4 56.6
Opp TDs on Int	0.4
PUNTS	21.5
Avg Yards	45.3
PUNT RETURNS	9.6
Avg Return	8.9
Returned for TD	0.1
KICKOFF RETURNS	8.0 22.9
Avg Return Returned for TD	0.1
PENALTIES	33.9
Yards Penalized	290.3
FUMBLES BY	6.4
Fumbles Lost	2.8
Opp Fumbles	6.4
Opp Fum Lost POSS. TIME (avg)	2.8 30:00
TOUCHDOWNS	13.0
Rushing	3.7
Passing	8.5
Returns	0.8
EXTRA POINTS(tot) Kicks Made/2Pt	95% 59%
FIELD GOALS/FGA	8/*
POINTS SCORED	114.9
	/-
DEFENSE	NFL/Avg
POINTS ALLOWED OPP FIRST DOWNS	114.9 101.0
Rushing	28.2
Passing	62.9
Penalty	9.9
OPP YARDS GAINED	1758.7
Avg per Game OPP RUSHING(net)	365.4 516.6
Avg per Game	107.3
Rushes	121.9
Yards per Rush	4.2
OPP PASSING(net)	1242.1
Avg per Game	258.1 176.1
Passes Att. Completed	114.4
Pct Completed	65.0
Sacked	11.9
Yards Lost	78.5
INTERCEPTED BY	4.4
Yards Returned	56.6 0.4
Returned for TD OPP PUNT RETURNS	0.4 9.6
Avg return	8.9
OPP KICKOFF RET	8.0
Avg return	22.9
OPP TOUCHDOWNS	13.0
Rushing Passing	3.7 8.5
Passing Returns	8.5 0.8
	0.0

		TEAN	1 RANI	KINGS		
Na	tional	L Foot	tball	League	Э	
	Of	fense		De	fense	
	Total	Rush	Pass	Total	Rush	Pass
Ariz.	32	32	31	24	31	13
Atl.	13	26	9	28	25	23T
Balt.	11	25	8	4	5	5
Buff.	31	20	32	6	12	10T
Car.	20	*1	25	19	8T	26
Chi.	24	10	24	3	*1	9
Cin.	18	23	15	25	23	21
Cleve.	17	2	23	27	22	27
Dallas	28	6	30	8	11	12
Denver	12	4	18	26	30	16
Det.	19	21	16	17	32	6
G.B.	10	19	10	5	15T	3
Hou.	3	11	7	14	8T	18
Ind.	22T	29	14	22	18T	28
Jax	9	15	12	2	14	2
K.C.	5	12T	11	32	24	31
L.AC	7	12T	13	15	10	19
Rams	*1	8	2	9	18T	10T
Miami	30	22	28	21	20	20
Minn.	14	31	3	20	13	25
N.E.	22T	14	21	16	21	14
N.O.	4	18	6	23	3	30
Giants	25	28	17	12	27	8
Jets	26	7	26	18	15T	17
Oak.	6	24	5	30	28	23т
Phil.	21	16	19	10	2	22
Pitt.	8	27	4	29	15T	29
S.F.	16	5	22	11	7	15
Sea.	27	9	27	13	29	7
т.в.	2	30	*1	31	4	32
Tenn.	29	17	29	7	26	4
Wash.	15	3	20	*1	6	*1

T = Tied for position \* = League Leader

#### NFL / TEAM/OFFENSE RANK

,	Γm	(A)	(B)	(C)	(D)	(E)	(F)	(G)	(H)	(I)	(J)	(K)	(L)	(M)	(N)	(0)	(P)	(Q)
1	BAL	11	27	25	30	8	21	9	10	4	9	8t	16	14	13	14	11	16
1	BUF	31	32	20	28	32	32	32	32	31	32	15t	20	5	18	17	32	14t
(	CIN	18	9	23	13	15	11	27	9	9	14	1t	12	8	32	32	4	22
(	CLE	17	28	2	6	23	29	17	29	24	28	26t	23	25	21	28	20	28t
	DEN	12	10	4	1	18	20	25	19	13t	26	19t	26	19	25	27	27	1t
ļ	HOU	3	11	11	21	7	8	16	27	6	22	15t	9	11	23	20	18t	20
	IND	22t	29	29	27	14	28	11	6	17	1	19t	6	26	16	9	15t	19
	JAC	9	12	15	10	12	13	21	11	19t	5	18	27	30	30	24	26	1t
1	KC	5	4	12t	16	11	3	7	2	5	4	1t	1	28	4	1	1	1t
1	LAC	7	3	12t	7	13	4	8	5	13t	16t	5t	11	12	24	29	8	24t
]	AIM	30	22	22	17	28	15	26	22	30	29	8t	3	2	15	18	28	1t
]	NE	22t	21	14	20	21	14	23	1	23	10	19t	15	9	9	15	9t	14t
]	NYJ	26	19	7	5	26	22	30	20	29	25	15t	2	29	7	6	14	12t
(	OAK	6	7	24	24	5	6	29	13	21	19t	30	7	21	19	13	22	23
	PIT	8	8	27	25	4	10	19	7	8	19t	8t	10	23t	26	23	5	31
1	TEN	29	30	17	26	29	26	22	14	28	24	7	8	1	2	4	29	8
ŝ	ARI	32	31	32	31	31	31	24	18	32	31	28t	14	20	6	19	31	32
ŝ	ATL	13	6	26	22	9	7	6	25	13t	2	31	29	13	31	30	9t	1t
(	CAR	20	18	1	3	25	23	13t	12	11	21	8t	13	6t	12	5	12	1t
(	CHI	24	23	10	18	24	19	13t	21	18	11	19t	5	23t	10	7	7	12t
	DAL	28	24	6	2	30	30	18	30	26	30	8t	21	10	17	22	30	9
1	DET	19	16	21	15	16	16	20	8	22	8	32	24	4	20	31	13	24t
(	GB	10	13	19	8	10	18	3	24	12	7	28t	28	27	8	12	18t	27
1	LAR	1	1	8	9	2	1	15	3	1	3	26t	4	17	11	8	2	26
]	MIN	14	14	31	29	3	12	2	16	19t	6	19t	22	6t	29	21	21	30
]	NO	4	5	18	12	6	5	1	4	2	18	1t	30	18	3	2	3	10t
]	NYG	25	20	28	23	17	17	10	26	25	16t	19t	32	15	5	10	24	1t
	PHI	21	25	16	11	19	27	4	23	10	23	8t	18	22	1	3	25	21
į.	SF	16	17	5	4	22	24	28	28	3	15	5t	31	3	22	25	15t	10t
į	SEA	27	26	9	14	27	25	12	31	27	27	19t	17	16	14	11	17	28t
1	ТΒ	2	2	30	32	1	2	31	15	13t	13	1t	25	31	28	16	6	17t
1	WAS	15	15	3	19	20	9	5	17	7	12	8t	19	32	27	26	23	17t

Team/Offense Rank

- (A) Total Yards per Game
- (B) Yards per Play
- (C) Rushing Yards per Game
- (D) Rushing Yards per Attempt(E) Passing Net Yards per Game
- (F) Passing Net Yards per Play
- (G) Passing, Percent Had Intercepted
- (H) Sacks per Pass Play
- (I) First Downs per Game
- (J) Third Down Efficiency
- (K) Fourth Down Efficiency
- (L) Punt Return Average
- (M) Kickoff Return Average
- (N) Gross Punting Average
- (O) Net Punting Average(P) Points per Game
- (Q) Field Goal Percentage

#### NFL / OPPONENT/DEFENSE RANK

Tm	(A)	(B)	(C)	(D)	(E)	(F)	(G)	(H)	(I)	(J)	(K)	(L)	(M)	(N)	(0)	(P)	(0)	(R)	(S)
BAL	4	1	5	10	5	2	12	10	4t	1	• •	20	24	14	19	2	10t	`з́	4
BUF	6	5	12	9	10t	5	26	16	15t	28	1t	15	20	29	29	17	26t	32	31
CIN	25	17	23	22	21	11	15	21	26	31	10	30t	27	16	12t	21t	22t	7	23
CLE	27	8	22	18	27	8	6	22	21t	9	17t	28	28	11	21	12	4	15t	22
DEN	26	27	30	30	16	25	24	18	8t	18	17t	24	10	25	23t	23t	8t	28	15
HOU	14	14	8t	4	18	24	25	11	13	19	27t	14	1t	23	18	18	26t	19	6
IND	22	16	18t	11	28	18	11	6	28	24t	17t	3	8	7	11	27	13	24	25
JAC	2	3	14	13	2	3	22	14	3	5t	1t	2	3	31	31	4t	17t	11	2
KC	32	30	24	32	31	23	10	19	32	2	26	1	6	5	1	20	10t	4	29
LAC	15	25	10	15	19	28	5	15	15t	27	29t	30t	15	27	14	21t	8t	13	8
MIA	21	18	20	7	20	26	2	28	20	24t	1t	21	31	12	5	16	22t	22t	30
NE	16	13	21	20	14	9	8	32	23t	26	16	25	16	2	8	10	21	6	18
NYJ	18	12	15t	14	17	10	7	12	19	13	7	9	9	8	3	9	10t	9	26
OAK	30	31	28	27	23t	30	21	30	10	20	29t	10	18	30	22	29	15t	30	13
PIT	29	20	15t	17	29	19	20	4	27	16	11t	22	4	4	6	25	19t	12	14
TEN	7	9	26	21	4	6	14	8	8t	7t	9	16	32	24	4	4t	25	15t	28
ARI	24	11	31	16	13	14	18	9	30	21	15	27	11	26	15	11	3	31	32
ATL	28	24	25	28	23t	22	19	29	31	32	29t	12t	26	21	28	31	26t	27	17
CAR	19	28	8t	24	26	27	4	17	14	5t	8	7	30	22	17	13	5t	10	19
CHI	3	4	1	3	9	7	1	1	1	7t	11t	17	14	20	9	3	26t	2	7
DAL	8	7	11	5	12	15	31	5	11	23	17t	23	23	17	16	6	22t	21	24
DET	17	23	32	31	6	16	28	2	21t	10	24	32	25	6	12t	26	7	20	16
GB	5	6	15t	19	3	4	13	3	7	15	1t	29	22	13	25	14t	1	15t	5
LAR	9	22	18t	29	10t	17	17	25	4t	30	27t	8	13	9	2	7	26t	1	1
MIN	20	26	13	12	25	29	23	7	17t	3	17t	4t	7	15	27	23t	17t	22t	12
NO	23	29	3	1	30	32	29	13	23t	29	11t	4t	17	3	7	30	2	8	10
NYG	12	21	27	25	8	21	16	31	12	11	29t	12t	5	10	26	19	26t	25	21
PHI	10	15	2	2	22	20	27	23	6	4	17t	11	1t	19	20	8	15t	18	11
SF	11	10	7	6	15	12	32	27	17t	17	11t	18	29	1	10	28	19t	26	9
SEA	13	19	29	26	7	13	3	24	23t	12	25	19	19	18	23t	14t	14	14	27
TΒ	31	32	4	8	32	31	30	26	29	14	17t	6	21	32	32	32	5t	29	20
WAS	1	2	6	23	1	1	9	20	2	22	1t	26	12	28	30	1	26t	5	3

Opponent/Defense Rank

- (A) Total Yards per Game
- (B) Yards per Play
- (C) Rushing Yards per Game
- (D) Rushing Yards per Attempt
- (E) Passing Net Yards per Game(F) Passing Net Yards per Play
- (G) Passing, Percent Had Intercepted
- (H) Sacks per Pass Play
- (I) First Downs per Game
- (J) Third Down Efficiency
- (K) Fourth Down Efficiency
- (L) Punt Return Average
- (M) Kickoff Return Average
- (N) Gross Punting Average
- (O) Net Punting Average
- (P) Points per Game(Q) Field Goal Percentage
- Combined Offense/Defense Rank
- (R) Points per Game Differential
- (S) Net Yards per Game Differential

#### NFL / TOTAL OFFENSE

	Team		Rushing	2		Rushing	2
1)	Los Angeles Rams	2342	656	1686	468.4	131.2	337.2
2)	Tampa Bay	1731	278	1453	432.8	69.5	363.3
3)	Houston	2117	581	1536	423.4	116.2	307.2
4)	New Orleans	1673	418	1255	418.3	104.5	313.8
5)	Kansas City	2065	578	1487	413.0	115.6	297.4
6)	Oakland	2056	476	1580	411.2	95.2	316.0
7)	Los Angeles Chargers		578	1448	405.2	115.6	289.6
8)	Pittsburgh	2025	420	1605	405.0	84.0	321.0
9)	Jacksonville	2022	555	1467	404.4	111.0	293.4
10)	Green Bay	2005	506	1499	401.0	101.2	299.8
11)	Baltimore	1997	472	1525	399.4	94.4	305.0
12)	Denver	1969	685	1284	393.8	137.0	256.8
13)	Atlanta	1967	446	1521	393.4	89.2	304.2
14)	Minnesota	1936	329	1607	387.2	65.8	321.4
15)	Washington	1149	413	736	383.0	137.7	245.3
16)	San Francisco	1890	681	1209	378.0	136.2	241.8
17)	Cleveland	1880	723	1157	376.0	144.6	231.4
18)	Cincinnati	1838	477	1361	367.6	95.4	272.2
19)	Detroit	1826	486	1340	365.2	97.2	268.0
20)	Carolina	1459	616	843	364.8	154.0	210.8
21)	Philadelphia	1819	554	1265	363.8	110.8	253.0
22t)	Indianapolis	1787	372	1415	357.4	74.4	283.0
22t)	New England	1787	565	1222	357.4	113.0	244.4
24)	Chicago	1364	486	878	341.0	121.5	219.5
25)	New York Giants	1689	378	1311	337.8	75.6	262.2
26)	New York Jets	1669	675	994	333.8	135.0	198.8
27)	Seattle	1581	612	969	316.2	122.4	193.8
28)	Dallas	1539	679	860	307.8	135.8	172.0
29)	Tennessee	1470	536	934	294.0	107.2	186.8
30)	Miami	1441	480	961	288.2	96.0	192.2
31)	Buffalo	1106	497	609	221.2	99.4	121.8
32)	Arizona	1054	323	731	210.8	64.6	146.2

#### NFL / TOTAL DEFENSE

Rank	Team	Total	Rushing	Passing	Total	Rushing	Passing
1)	Washington	834	272	562	278.0	90.7	187.3
2)	Jacksonville	1461	506	955	292.2	101.2	191.0
3)	Chicago	1178	256	922	294.5	64.0	230.5
4)	Baltimore	1519	442	1077	303.8	88.4	215.4
5)	Green Bay	1569	525	1044	313.8	105.0	208.8
6)	Buffalo	1654	481	1173	330.8	96.2	234.6
7)	Tennessee	1666	616	1050	333.2	123.2	210.0
8)	Dallas	1687	479	1208	337.4	95.8	241.6
9)	Los Angeles Rams	1707	534	1173	341.4	106.8	234.6
10)	Philadelphia	1716	332	1384	343.2	66.4	276.8
11)	San Francisco	1742	473	1269	348.4	94.6	253.8
12)	New York Giants	1769	622	1147	353.8	124.4	229.4
13)	Seattle	1775	645	1130	355.0	129.0	226.0
14)	Houston	1821	475	1346	364.2	95.0	269.2
15)	Los Angeles Chargers	1829	478	1351	365.8	95.6	270.2
16)	New England	1830	570	1260	366.0	114.0	252.0
17)	Detroit	1839	729	1110	367.8	145.8	222.0
18)	New York Jets	1858	525	1333	371.6	105.0	266.6
19)	Carolina	1502	380	1122	375.5	95.0	280.5
20)	Minnesota	1890	497	1393	378.0	99.4	278.6
21)	Miami	1913	545	1368	382.6	109.0	273.6
22)	Indianapolis	1947	534	1413	389.4	106.8	282.6
23)	New Orleans	1562	318	1244	390.5	79.5	311.0
24)	Arizona	1955	712	1243	391.0	142.4	248.6
25)	Cincinnati	1974	591	1383	394.8	118.2	276.6
26)	Denver	1979	698	1281	395.8	139.6	256.2
27)	Cleveland	1990	583	1407	398.0	116.6	281.4
28)	Atlanta	1993	607	1386	398.6	121.4	277.2
29)	Pittsburgh	2006	525	1481	401.2	105.0	296.2
30)	Oakland	2022	636	1386	404.4	127.2	277.2
31)	Tampa Bay	1783	351	1432	445.8	87.8	358.0
32)	Kansas City	2309	594	1715	461.8	118.8	343.0

#### NFL / TAKEAWAYS, GIVEAWAYS

	-, -	TA	KEAW	AYS	G	IVEAN	NAYS	N	et
Rank	Team 1	Int	Fum !	Total	Int	Fum	Total	D	iff
1)	Cleveland	8	8 7	15	5	2	7	=	+8
2t)	Chicago	8	3 3	11	3	2	5	=	+6
2t)	Seattle	9	2	11	3	2	5	=	+6
4t)	Kansas City	6	5 2	8	2	1	3	=	+5
4t)	Carolina	7	2	9	3	1	4	=	+5
6)	Los Angeles Chargers	s 6	5 2	8	2	3	5	=	+3
7t)	Miami	10	) 1	11	5	4	9	=	+2
7t)	Atlanta	4	1	5	2	1	3	=	+2
7t)	Los Angeles Rams	4	3	7	4	1	5	=	+2
7t)	Washington	Э	3 2	5	1	2	3	=	+2
11t)	Buffalo	Э	6	9	7	1	8	=	+1
11t)	New England	6	5 4	10	6	3	9	=	+1
11t)	New York Jets	7	4	11	6	4	10	=	+1
11t)	Arizona	4	5	9	5	3	8	=	+1
15)	Cincinnati	5	5 3	8	7	1	8	=	0
16t)	Baltimore	5	i 1	6	3	4	7	=	-1
16t)	Houston	Э	3 4	7	5	3	8	=	-1
16t)	Indianapolis	5	5 3	8	5	4	9	=	-1
16t)	Tennessee	4	2	6	5	2	7	=	-1
16t)	Detroit	2	4	6	6	1	7	=	-1
16t)	Minnesota	Э	3 3	6	2	5	7	=	-1
16t)	New Orleans	1	. 2	3	0	4	4	=	-1
23t)	Denver	3	3 2	5	7	0	7	=	-2
23t)	Pittsburgh	4	4	8	6	4	10	=	-2
23t)	Dallas	1	. 3	4	4	2	6	=	-2
23t)	Green Bay	4	2	6	2	6	8	=	-2
27)	New York Giants	4	1	5	3	5	8	=	-3
28t)	Oakland	Э	3 2	5	8	1	9	=	-4
28t)	Philadelphia	3	3 2	5	2	7	9	=	-4
28t)	Tampa Bay	1	. 4	5	7	2	9	=	-4
31)	Jacksonville	3		5	7	5	12	=	-7
32)	San Francisco	1	. 2	3	7	4	11	=	-8
	Totals	140	90	230	140	90	230	=	0

#### NFL / TEAM/OFFENSE INSIDE THE 20

Rank	Team	Poss	Pts	TD	TD%	FG	Score	Score%
1)	Seattle	10	62	8	80.0	2	10	100.0
2)	Pittsburgh	14	79	11	78.6	1	12	85.7
3)	Kansas City	21	127	16	76.2	5	21	100.0
4)	Arizona	7	37	5	71.4	1	6	85.7
5)	Cincinnati	17	92	12	70.6	3	15	88.2
6)	New England	16	89	11	68.8	4	15	93.8
7t)	Atlanta	20	104	13	65.0	4	17	85.0
7t)	Baltimore	20	101	13	65.0	4	17	85.0
9)	Indianapolis	19	96	12	63.2	4	16	84.2
10)	New Orleans	21	114	13	61.9	7	20	95.2
11)	Carolina	13	61	8	61.5	2	10	76.9
12)	Los Angeles Rams	25	125	15	60.0	6	21	84.0
13)	Los Angeles Chargers	s 19	89	11	57.9	5	16	84.2
14t)	Chicago	14	71	8	57.1	5	13	92.9
14t)	Cleveland	14	71	8	57.1	5	13	92.9
16)	Washington	11	54	6	54.5	4	10	90.9
17)	New York Giants	13	68	7	53.8	6	13	100.0
18)	Philadelphia	19	96	10	52.6	8	18	94.7
19t)	Buffalo	10	47	5	50.0	4	9	90.0
19t)	Detroit	16	77	8	50.0	7	15	93.8
19t)	Green Bay	16	72	8	50.0	6	14	87.5
19t)	Miami	10	40	5	50.0	2	7	70.0
19t)	Minnesota	14	60	7	50.0	4	11	78.6
19t)	Tampa Bay	14	64	7	50.0	5	12	85.7
25t)	Oakland	19	81	9	47.4	6	15	78.9
25t)	San Francisco	19	84	9	47.4	8	17	89.5
27)	Denver	15	58	7	46.7	3	10	66.7
28)	Tennessee	11	49	5	45.5	5	10	90.9
29)	Dallas	12	54	5	41.7	6	11	91.7
30)	Jacksonville	13	46	5	38.5	4	9	69.2
31)	Houston	22	88	8	36.4	11	19	86.4
32)	New York Jets	14	49	5	35.7	5	10	71.4

#### NFL / OPPONENTS/DEFENSE INSIDE THE 20

Rank	Team	Poss	Pts	TD	TD%	FG	Score	Score%
1)	Tennessee	13	42	3	23.1	7	10	76.9
2)	Jacksonville	12	51	4	33.3	8	12	100.0
3)	New York Giants	19	78	7	36.8	10	17	89.5
4)	Minnesota	21	87	8	38.1	10	18	85.7
5t)	New York Jets	15	56	6	40.0	5	11	73.3
5t)	Philadelphia	20	75	8	40.0	7	15	75.0
7t)	Dallas	17	69	7	41.2	7	14	82.4
7t)	Miami	17	58	7	41.2	3	10	58.8
9)	Baltimore	12	49	5	41.7	5	10	83.3
10)	Detroit	18	79	8	44.4	8	16	88.9
11t)	Cleveland	20	90	10	50.0	6	16	80.0
11t)	Oakland	18	84	9	50.0	7	16	88.9
13)	Pittsburgh	19	85	10	52.6	5	15	78.9
14)	New England	17	81	9	52.9	6	15	88.2
15)	Los Angeles Chargers	s 16	75	9	56.3	4	13	81.3
16)	Chicago	7	31	4	57.1	1	5	71.4
17)	Los Angeles Rams	12	61	7	58.3	4	11	91.7
18)	Indianapolis	17	88	10	58.8	6	16	94.1
19)	Denver	15	77	9	60.0	5	14	93.3
20t)	Green Bay	16	82	10	62.5	4	14	87.5
20t)	Seattle	16	81	10	62.5	4	14	87.5
22)	San Francisco	19	97	12	63.2	5	17	89.5
23)	Kansas City	17	83	11	64.7	2	13	76.5
24)	Arizona	18	96	12	66.7	4	16	88.9
25t)	Cincinnati	14	78	10	71.4	3	13	92.9
25t)	Washington	7	37	5	71.4	1	6	85.7
27t)	Houston	16	96	12	75.0	4	16	100.0
27t)	New Orleans	12	74	9	75.0	3	12	100.0
29)	Buffalo	15	90	12	80.0	3	15	100.0
30)	Atlanta	21	126	17	81.0	3	20	95.2
31)	Carolina	9	60	8	88.9	1	9	100.0
32)	Tampa Bay	13	89	12	92.3	1	13	100.0

NFL	1	OFFENSE/TEAMS:	FIRST	DOWNS .	THIRD	DOWNS.	FOURTH	DOWNS	
	′	0110100/10110.	1 1101	201110/	111110	201110/	10010111	201110	

		IRD DO	WNS	FOU	RTH D	OWNS					
Rank	Team	Total	Rush	Pass	Pen	Made	Att	Pct	Made	Att	Pct
1)	Los Angeles Rams	135	41	81	13	24	52	46.2	2	5	40.0
2)	New Orleans	101	30	61	10	19	48	39.6	3	3	100.0
3)	San Francisco	124	37	70	17	25	62	40.3	3	4	75.0
4)	Baltimore	123	37	77	9	33	79	41.8	4	6	66.7
5)	Kansas City	122	34	72	16	24	53	45.3	3	3	100.0
6)	Houston	118	28	80	10	25	65	38.5	3	5	60.0
7)	Washington	70	23	36	11	16	39	41.0	2	3	66.7
8)	Pittsburgh	116	22	81	13	24	61	39.3	2	3	66.7
9)	Cincinnati	115	26	75	14	22	54	40.7	2	2	100.0
10)	Philadelphia	114	35	65	14	26	69	37.7	4	6	66.7
11)	Carolina	91	32	51	8	19	49	38.8	2	3	66.7
12)	Green Bay	111	33	71	7	29	69	42.0	2	6	33.3
13t)	Denver	110	41	61	8	24	67	35.8	3	6	50.0
13t)	Los Angeles Chargers		29	75	6	24	60	40.0	3	4	75.0
13t)	Atlanta	110	23	74	13	31	66	47.0	1	5	20.0
13t)	Tampa Bay	88	11	68	9	18	44	40.9	3	3	100.0
17)	Indianapolis	109	20	79	10	39	77	50.6	3	6	50.0
18)	Chicago	87	31	45	11	21	51	41.2	2	4	50.0
19t)	Jacksonville	108	26	77	5	32	72	44.4	4	7	57.1
19t)		108	15	87	6	31	72	43.1	2	4	50.0
21)	Oakland	107	24	74	9	24	61	39.3	1	4	25.0
22)	Detroit	106	25	71	10	28	67	41.8	0	3	0.0
23)	New England	105	34	63	8	25	60	41.7	1	2	50.0
24)	Cleveland	99	35	52	12	27	82	32.9	2	5	40.0
25)	New York Giants	93	19	68	6	24	60	40.0	3	6	50.0
26)	Dallas	90	36	44	10	17	60	28.3	4	6	66.7
27)	Seattle	87	32	45	10	21	63	33.3	1	2	50.0
28)	Tennessee	86	27	50	9	27	72	37.5	5	7	71.4
29)	New York Jets	81	28	49	4	24	65	36.9	3	5	60.0
30)	Miami	77	21	47	9	17	55	30.9	2	3	66.7
31)	Buffalo	72	27	33	12	18	71	25.4	3	5	60.0
32)	Arizona	60	21	32	7	14	54	25.9	1	3	33.3
	Totals	3233	903	2014	316	772	1979	39.0	79	139	56.8

NFL / DEFENSE/OPPONENTS: FIRST DOWNS, THIRD DOWNS, FOURTH DOWNS

		F	IRST I	DOWNS		TH	IRD DO	WNS	FOU	RTH I	OWNS
Rank	Team	Total	Rush	Pass	Pen	Made	Att	Pct	Made	Att	Pct
1)	Chicago	62	14	44	4	16	48	33.3	2	4	50.0
2)	Washington	50	19	27	4	16	38	42.1	0	3	0.0
3)	Jacksonville	84	23	49	12	20	65	30.8	0	3	0.0
4t)	Baltimore	86	24	52	10	21	73	28.8	0	4	0.0
4t)	Los Angeles Rams	86	26	55	5	30	64	46.9	4	5	80.0
6)	Philadelphia	89	16	64	9	19	64	29.7	4	6	66.7
7)	Green Bay	91	27	50	14	27	71	38.0	0	2	0.0
8t)	Denver	94	28	59	7	26	66	39.4	2	3	66.7
8t)	Tennessee	94	35	52	7	21	63	33.3	2	5	40.0
10)	Oakland	96	30	59	7	26	63	41.3	2	2	100.0
11)	Dallas	98	29	62	7	30	71	42.3	2	3	66.7
12)	New York Giants	100	31	61	8	21	61	34.4	5	5	100.0
13)	Houston	101	25	70	6	30	73	41.1	4	5	80.0
14)	Carolina	83	23	55	5	12	39	30.8	1	3	33.3
15t)	Buffalo	105	32	66	7	31	68	45.6	0	2	0.0
15t)	Los Angeles Chargers	105	32	61	12	26	58	44.8	1	1	100.0
17t)	Minnesota	106	30	61	15	16	54	29.6	2	3	66.7
17t)	San Francisco	106	27	66	13	27	70	38.6	2	4	50.0
19)	New York Jets	107	27	69	11	26	73	35.6	1	4	25.0
20)	Miami	108	25	72	11	28	63	44.4	0	3	0.0
21t)	Cleveland	109	32	71	6	25	74	33.8	2	3	66.7
21t)	Detroit	109	36	62	11	19	56	33.9	5	7	71.4
23t)	New England	110	29	74	7	29	65	44.6	3	5	60.0
23t)	New Orleans	88	13	64	11	21	46	45.7	1	2	50.0
23t)	Seattle	110	37	60	13	20	58	34.5	3	4	75.0
26)	Cincinnati	117	29	77	11	39	74	52.7	3	7	42.9
27)	Pittsburgh	120	26	76	18	24	63	38.1	3	6	50.0
28)	Indianapolis	121	32	80	9	28	63	44.4	2	3	66.7
29)	Tampa Bay	100	26	64	10	16	43	37.2	4	6	66.7
30)	Arizona	127	45	66	16	29	69	42.0	5	9	55.6
31)	Atlanta	129	39	76	14	36	65	55.4	4	4	100.0
32)	Kansas City	142	36	90	16	17	58	29.3	10	13	76.9
	Totals	3233	903	2014	316	772	1979	39.0	79	139	56.8

#### NFL / FIRST-DOWN PLAYS BY TEAMS

Rank	Team	Yds/Play	Plays	Yards
1)	Los Angeles Rams	7.94	161	1278
2)	New Orleans	7.77	130	1010
3)	Tampa Bay	7.13	119	849
4)	Denver	7.07	152	1075
5)	Los Angeles Chargers	6.99	145	1014
6)	San Francisco	6.66	164	1092
7)	Miami	6.44	120	773
8)	Minnesota	6.31	151	953
9)	Carolina	6.20	124	769
10)	Kansas City	6.15	153	941
11)	Atlanta	6.09	145	883
12)	Dallas	6.09	134	816
13)	Cincinnati	5.98	147	879
14)	New York Jets	5.78	130	751
15)	Oakland	5.70	154	878
16)	Pittsburgh	5.63	160	901
17)	New England	5.52	148	817
18)	Washington	5.48	94	515
19)	Jacksonville	5.46	154	841
20)	Chicago	5.40	116	626
21)	Baltimore	5.34	172	918
22)	Philadelphia	5.31	159	845
23)	Green Bay	5.30	156	827
24)	Seattle	5.08	132	671
25)	Houston	5.07	165	837
26)	Tennessee	5.02	129	647
27)	Cleveland	5.00	161	805
28)	Detroit	4.80	143	687
29)	New York Giants	4.50	133	599
30)	Indianapolis	4.48	152	681
31)	Arizona	3.97	104	413
32)	Buffalo	2.98	123	366
	TOTAL	5.73	4530	25957

#### NFL / FIRST-DOWN PLAYS BY OPPONENTS

Rank	Team	Yds/Play	Plays	Yards
1)	Chicago	3.79	98	371
2)	Dallas	3.96	140	554
3)	Jacksonville	4.35	131	570
4)	Miami	4.61	154	710
5)	Washington	4.84	77	373
6)	Green Bay	4.88	130	634
7)	Baltimore	4.97	140	696
8)	Cleveland	5.05	177	894
9)	Houston	5.09	146	743
10)	New England	5.12	153	784
11)	Tennessee	5.18	139	720
12)	Arizona	5.36	166	889
13)	Cincinnati	5.51	150	826
14)	New York Jets	5.61	159	892
15)	San Francisco	5.62	147	826
16)	Pittsburgh	5.66	167	946
17)	Buffalo	5.70	149	850
18)	Seattle	5.71	150	857
19)	Indianapolis	5.74	164	941
20)	Carolina	5.95	113	672
21)	Los Angeles Rams	6.26	123	770
22)	Minnesota	6.26	149	933
23)	Los Angeles Chargers	s 6.35	141	895
24)	Philadelphia	6.50	134	871
25)	Detroit	6.55	145	950
26)	Denver	6.58	139	915
27)	Oakland	6.76	135	912
28)	Atlanta	6.81	159	1083
29)	Tampa Bay	6.87	124	852
30)	New York Giants	6.87	143	983
31)	New Orleans	7.03	115	809
32)	Kansas City	7.14	173	1236
	TOTAL	5.73	4530	25957

#### NFL / KICKOFFS (Receiving Team)

Rank	Team	TotKO	AdjKO	тв	TB%	EZ	EZ%	ов	120	Avg.Start
1)	Tennessee	21	21	18	85.7	18	85.7	0	0	29.7
2)	Miami	27	25	13	52.0	23	85.2	0	2	28.2
3)	Buffalo	26	25	15	60.0	20	76.9	1	2	26.6
4)	Cincinnati	28	26	21	80.8	23	82.1	0	0	26.2
5)	Houston	29	28	18	64.3	22	75.9	0	0	26.2
6)	Detroit	30	29	22	75.9	27	90.0	0	0	25.9
7)	Seattle	26	26	14	53.8	16	61.5	0	3	25.5
8)	Carolina	19	19	17	89.5	18	94.7	1	1	25.4
9)	Los Angeles Rams	23	22	7	31.8	16	69.6	0	4	25.4
10)	San Francisco	29	28	17	60.7	26	89.7	0	4	25.3
11)	Baltimore	19	19	11	57.9	17	89.5	0	2	25.3
12)	Atlanta	31	31	20	64.5	30	96.8	0	3	25.1
13)	Los Angeles Char	27	25	19	76.0	22	81.5	1	2	24.9
14)	New England	25	24	15	62.5	20	80.0	0	3	24.9
15)	Arizona	23	22	17	77.3	18	78.3	0	1	24.9
16)	Dallas	23	21	17	81.0	19	82.6	1	1	24.8
17)	Tampa Bay	25	25	16	64.0	17	68.0	0	2	24.7
18)	Oakland	33	33	29	87.9	29	87.9	0	1	24.6
19)	Kansas City	25	24	20	83.3	22	88.0	0	0	24.6
20)	New Orleans	25	25	16	64.0	20	80.0	0	2	24.6
21)	Denver	28	28	23	82.1	26	92.9	0	1	24.6
22)	Green Bay	24	24	17	70.8	19	79.2	0	2	24.5
23)	Minnesota	31	30	24	80.0	29	93.5	0	3	24.4
24)	Indianapolis	31	31	23	74.2	26	83.9	0	2	24.4
25)	Pittsburgh	29	29	16	55.2	22	75.9	0	4	24.3
26)	Philadelphia	26	26	18	69.2	20	76.9	0	3	23.8
27)	Chicago	14	13	10	76.9	12	85.7	0	2	23.5
28)	Jacksonville	26	25	16	64.0	19	73.1	0	4	23.4
29)	New York Giants	31	29	18	62.1	26	83.9	0	4	23.1
30)	New York Jets	24	23	14	60.9	16	66.7	1	5	22.8
31)	Cleveland	27	27	15	55.6	20	74.1	0	5	22.7
32)	Washington	10	10	5	50.0	7	70.0	0	3	20.6
	Totals	815	793	541	68.2	665	83.9	5	71	24.9

Note: Average opponent drive start DOES NOT include onside kicks or kickoffs at the end of a half unless either kickoff is returned for a touchdown. All other kickoffs (returned kickoffs, fair catches, touchback and kickoffs out of bounds) are included. Kickoffs resulting in the kicking team retaining possession are not included.

ADJ KO: Adjusted kickoffs are used to compute the Avg. Team Drive Start. I20: The number of drives that start inside (not including) the 20 yd line.

#### NFL / KICKOFFS (Kicking Team)

Rank	Team	TotKO	AdjKO	тв	TB%	EZ	EZ%	ов	120	Avg.Start
1)	Pittsburgh	28	28	15	53.6	21	75.0	0	5	22.6
2)	Buffalo	17	16	10	62.5	15	88.2	0	3	22.7
3)	Kansas City	35	35	24	68.6	30	85.7	0	6	23.0
4)	Jacksonville	24	23	16	69.6	19	79.2	0	4	23.2
5)	Arizona	15	15	7	46.7	10	66.7	0	1	23.4
6)	Los Angeles Char	29	29	16	55.2	24	82.8	0	4	23.5
7)	Houston	28	27	21	77.8	23	82.1	0	3	23.7
8)	New Orleans	28	28	17	60.7	25	89.3	0	3	24.0
9)	Indianapolis	27	24	16	66.7	17	63.0	0	3	24.1
10)	Detroit	28	27	13	48.1	20	71.4	0	6	24.3
11)	New York Giants	26	23	17	73.9	19	73.1	2	1	24.3
12)	Oakland	25	23	9	39.1	17	68.0	0	3	24.4
13)	Philadelphia	23	22	19	86.4	19	82.6	0	2	24.6
14)	Cincinnati	31	31	21	67.7	30	96.8	0	3	24.6
15)	Tampa Bay	23	23	18	78.3	21	91.3	0	1	24.8
16)	Atlanta	28	28	19	67.9	25	89.3	0	3	24.8
17)	New York Jets	29	29	24	82.8	26	89.7	0	1	24.8
18)	Washington	15	15	13	86.7	14	93.3	0	0	24.9
19)	Dallas	22	22	16	72.7	20	90.9	0	1	25.0
20)	Green Bay	27	26	18	69.2	23	85.2	0	4	25.1
21)	Carolina	23	22	18	81.8	22	95.7	0	1	25.1
22)	Minnesota	25	23	16	69.6	18	72.0	1	0	25.2
23)	Denver	23	22	15	68.2	17	73.9	0	3	25.2
24)	Chicago	24	24	20	83.3	21	87.5	0	0	25.4
25)	San Francisco	27	26	20	76.9	24	88.9	0	0	25.6
26)	Cleveland	26	26	20	76.9	23	88.5	1	1	26.0
27)	New England	28	28	17	60.7	22	78.6	0	3	26.0
28)	Los Angeles Rams	33	33	24	72.7	25	75.8	1	2	26.4
29)	Baltimore	31	30	17	56.7	24	77.4	0	1	26.8
30)	Seattle	22	21	9	42.9	13	59.1	0	2	27.1
31)	Miami	21	21	17	81.0	17		0	1	28.3
32)	Tennessee	24	23	19	82.6		87.5	0	0	28.3
	Totals	815	793	541	68.2	665	83.9	5	71	24.9

Note: Average team drive start DOES NOT include onside kicks or kickoffs at the end of a half unless either kickoff is returned for a touchdown. All other kickoffs (returned kickoffs, fair catches, touchback and kickoffs out of bounds) are included. Kickoffs resulting in the kicking team retaining possession are not included.

ADJ KO: Adjusted kickoffs are used to compute the Avg. Team Drive Start. I20: The number of drives that start inside (not including) the 20 yd line.

#### NFL / SINGLE-GAME HIGHS / PLAYERS

Most Points-- 22, Gurley, LA-R vs. Ariz., 9/16, (3 td, 0 fg, 0 xp, 2 2pt) Passing Yards-- 465, Goff, LA-R vs. Minn., 9/27, (26-33, 465, 5 td, 0 int) Longest Pass-- 82, Beathard, S.F. at LA-C, 9/30, (to Kittle, George, td) Passing Touchdowns-- 6, Mahomes, K.C. at Pitt., 9/16, (23-28, 326, 6 td, 0 int) Passing Touchdowns-- 6, Trubisky, Chi. vs. T.B., 9/30, (19-26, 354, 6 td, 0 int) Rushing Yards-- 219, Crowell, NY-J vs. Denv., 10/7, (15-219, 1 td) Rushing Attempts-- 32, Carson, Sea. vs. Dal., 9/23, (32-102, 1 td) Longest Rush-- 77, Crowell, NY-J vs. Denv., 10/7, td Receptions-- 16, Thomas, N.O. vs. T.B., 9/9, (16-180, 1 td) Receiving Yards-- 180, Thomas, N.O. vs. T.B., 9/9, (16-180, 1 td) Receiving Yards-- 180, Cook, Oak. vs. LA-R, 9/10, (9-180, 0 td) Kickoff Return Yards-- 165, M. Murphy, Buff. at Balt., 9/9, (5-165, 0 td) Kickoff Returns-- 5, (4 times in Non-Overtime Games) Longest Kickoff Return-- 102, Grant, Miami vs. Tenn., 9/9, td Punt Return Yards-- 137, A. Roberts, NY-J at Det., 9/10, (3-137, 0 fc, 1 td) Punt Returns-- 6, Grant, Balt. vs. Buff., 9/9, (6-54, 1 fc, 0 td) Punt Returns-- 6, Natson, LA-R vs. Ariz., 9/16, (6-133, 1 fc, 0 td) Longest Punt Return-- 91, Hill, K.C. at LA-C, 9/9, td Interceptions -- 2, Ward, Clev. vs. Pitt., 9/9 (OT), (2-26, 0 td) Interceptions-- 2, (9 times in Non-Overtime Games) Longest Interception Return-- 104, Maye, NY-J vs. Denv., 10/7 Sacks-- 3.0, Watt, Pitt. at Clev., 9/9 (OT) Sacks-- 3.0, (6 times in Non-Overtime Games) Scrimmage Yards-- 240, Elliott, Dal. vs. Det., 9/30, (Rush 25-152, Rec 4-88) Longest Punt-- 70, Wile, Minn. vs. Buff., 9/23 Punts-- 12, Colquitt, Clev. vs. Pitt., 9/9 (OT), (12-522, 43.5) Punts-- 8, (7 times in Non-Overtime Games) Field Goals Made-- 5, Crosby, G.B. vs. Minn., 9/16 (OT), (5-6, 48 lg) Field Goals Made-- 4, (7 times in Non-Overtime Games) Longest Field Goal-- 63, Gano, Car. vs. NY-G, 10/7

#### 300-Yard Passing Games

465, Goff, LAR vs. MIN 09/27 (26-33, 5 TD) 464, Luck, IND vs. HOU 09/30 (ot) (40-62, 4 TD) 452, Roethlisberger, PIT vs. KC 09/16 (39-60, 3 TD) 442, Rodgers, GB at DET 10/07 (32-52, 3 TD) 439, Brees, NO vs. TB 09/09 (37-45, 3 TD) 437, Carr, OAK vs. CLE 09/30 (ot) (35-58, 4 TD) 430, Bortles, JAX at KC 10/07 (33-61, 1 TD) 425, Cousins, MIN at GB 09/16 (ot) (35-48, 4 TD) 424, Rivers, LAC vs. KC 09/09 (34-51, 3 TD) 422, Cousins, MIN at LAR 09/27 (36-50, 3 TD) 419, Ryan, ATL vs. CIN 09/30 (29-39, 3 TD) 417, Fitzpatrick, TB at NO 09/09 (21-28, 4 TD) 411, Fitzpatrick, TB vs. PIT 09/24 (30-50, 3 TD) 402, Fitzpatrick, TB vs. PHI 09/16 (27-33, 4 TD) 396, Brees, NO at ATL 09/23 (ot) (39-49, 3 TD) 388, Bortles, JAX vs. NYJ 09/30 (29-38, 2 TD) 385, Watson, HOU vs. NYG 09/23 (24-40, 2 TD) 377, Keenum, DEN at NYJ 10/07 (35-51, 2 TD) 376, Flacco, BAL at CIN 09/13 (32-55, 2 TD) 376, Bortles, JAX vs. NE 09/16 (29-45, 4 TD) 375, Watson, HOU vs. DAL 10/07 (ot) (33-44, 1 TD) 375, Watson, HOU at IND 09/30 (ot) (29-42, 2 TD) 374, Ryan, ATL vs. NO 09/23 (ot) (26-35, 5 TD) 365, Luck, IND at NE 10/04 (38-59, 3 TD) 363, Flacco, BAL at PIT 09/30 (28-42, 2 TD) 354, Trubisky, CHI vs. TB 09/30 (19-26, 6 TD) 354, Goff, LAR vs. LAC 09/23 (29-36, 3 TD) 354, Goff, LAR vs. ARI 09/16 (24-32, 1 TD) 353, Roethlisberger, PIT at TB 09/24 (30-38, 3 TD) 352, Dalton, CIN at CAR 09/23 (29-46, 2 TD) 349, Beathard, SF vs. ARI 10/07 (34-54, 2 TD) 348, Wentz, PHI at TEN 09/30 (ot) (33-50, 2 TD) 347, Stafford, DET at SF 09/16 (34-53, 3 TD) 345, Carr, OAK at MIA 09/23 (27-39, 1 TD) 344, Mariota, TEN vs. PHI 09/30 (ot) (30-43, 2 TD) 342, Mayfield, CLE vs. BAL 10/07 (ot) (25-43, 1 TD) 341, Brady, NE vs. IND 10/04 (34-44, 3 TD) 339, Rivers, LAC vs. OAK 10/07 (22-27, 2 TD) 337, Dalton, CIN at ATL 09/30 (29-41, 3 TD) 335, Newton, CAR at ATL 09/16 (32-45, 3 TD) 335, Roethlisberger, PIT at CLE 09/09 (ot) (23-41, 1 TD) 334, Darnold, NYJ vs. MIA 09/16 (25-41, 1 TD) 334, Foles, PHI at TB 09/16 (35-48, 1 TD) 329, Keenum, DEN vs. SEA 09/09 (25-39, 3 TD) 326, Mahomes, KC at PIT 09/16 (23-28, 6 TD) 326, Manning, NYG at CAR 10/07 (22-36, 2 TD) 321, Goff, LAR at SEA 10/07 (23-32, 1 TD) 319, Luck, IND vs. CIN 09/09 (39-53, 2 TD) 314, Mahomes, KC vs. SF 09/23 (24-38, 3 TD) 313, Mahomes, KC vs. JAX 10/07 (22-38, 0 TD) 311, Wentz, PHI vs. MIN 10/07 (24-35, 2 TD) 310, Watson, HOU at TEN 09/16 (22-32, 2 TD) 307, Stafford, DET at DAL 09/30 (24-30, 2 TD) 304, Mahomes, KC at DEN 10/01 (28-45, 1 TD) 303, Carr, OAK vs. LAR 09/10 (29-40, 0 TD) 301, Cousins, MIN at PHI 10/07 (30-37, 1 TD)

#### WEEK 5 / THROUGH SUNDAY, OCTOBER 7, 2018 100-Yard Receiving Games

180, Thomas, NO vs. TB 09/09 (16 rec., 1 TD) 180, Cook, OAK vs. LAR 09/10 (9 rec., 0 TD) 173, J. Nelson, OAK at MIA 09/23 (6 rec., 1 TD) 173, J. Jones, ATL vs. CIN 09/30 (9 rec., 0 TD) 169, Hill, KC at LAC 09/09 (7 rec., 2 TD) 169, J. Jones, ATL at PHI 09/06 (10 rec., 0 TD) 169, Hopkins, HOU at IND 09/30 (ot) (10 rec., 1 TD) 162, Kupp, LAR vs. MIN 09/27 (9 rec., 2 TD) 161, C. Davis, TEN vs. PHI 09/30 (ot) (9 rec., 1 TD) 159, Cooks, LAR vs. ARI 09/16 (7 rec., 0 TD) 151, Hopkins, HOU vs. DAL 10/07 (ot) (9 rec., 0 TD) 147, M. Evans, TB at NO 09/09 (7 rec., 1 TD) 146, Jackson, TB at NO 09/09 (5 rec., 2 TD) 146, Ridley, ATL vs. NO 09/23 (ot) (7 rec., 3 TD) 142, Cobb, GB vs. CHI 09/09 (9 rec., 1 TD) 

 140, D. Adams, GB at DET 10/07 (9 rec., 1 TD)
 109, Beckham, NYG at HOU 09/23 (9 rec., 0 TD)

 138, James, PIT vs. KC 09/16 (5 rec., 1 TD)
 109, Beckham, NYG at HOU 09/23 (9 rec., 0 TD)

 137, M. Evans, TB vs. PIT 09/24 (6 rec., 1 TD)
 109, Moncrief, JAX vs. NYJ 09/30 (5 rec., 1 TD)

 135, Thielen, MIN at LAR 09/27 (8 rec., 1 TD)
 109, Tate, DET at SF 09/16 (7 rec., 0 TD)

 132, Tate, DET at DAL 09/30 (8 rec., 2 TD)
 109, Kelce, KC at PIT 09/16 (7 rec., 2 TD)

 132, Boyd, CIN at CAR 09/23 (6 rec., 1 TD)
 109, Kelce, KC at PIT 09/16 (7 rec., 2 TD)

 131, Thielen, MIN at GB 09/16 (ot) (12 rec., 1 TD)
 106, Landry, CLE vs. PIT 09/09 (ot) (7 rec., 0 TD)

 133, Westbrook, JAX vs. NYJ 09/30 (9 rec., 0 TD)
 105, Thielen, MIN vs. BUF 09/23 (14 rec., 0 TD)

 134, Westbrook, JAX vs. NYJ 09/30 (9 rec., 0 TD)
 105, Ebron, IND at NE 10/04 (9 rec., 2 TD)

 129, Thomas, NO at ATL 09/23 (ot) (10 rec., 0 TD)
 105, De. Thomas, DEN at NYJ 10/07 (5 rec., 1 TD)

 129, Jackson, TB vs. PHI 09/16 (4 rec., 1 TD)
 105, De. Thomas, DEN at NYJ 10/07 (5 rec., 1 TD)

 128, Doggs, MIN at GB 09/16 (ot) (9 rec., 2 TD)
 105, Jeffery, PHI at TEN 09/30 (ot) (8 rec., 1 TD)

 128, Cooper, OAK vs. CLE 09/30 (ot) (8 rec., 1 TD)
 104, Gabriel, CHI vs. TB 09/30 (7 rec., 2 TD)

 125, Kittle, SF at LAC 09/30 (6 rec., 1 TD)
 104, Gabriel, CHI vs. TB 09/30 (7 rec., 2 TD)

 140, D. Adams, GB at DET 10/07 (9 rec., 1 TD) 

 128, Cooper, OAK vs. CLE 09/30 (ot) (8 rec., 1 TD)
 104, Woods, LAR vs. LAC 09/23 (10 rec., 2 TD)

 125, Kittle, SF at LAC 09/30 (6 rec., 1 TD)
 104, Gabriel, CHI vs. TB 09/30 (7 rec., 2 TD)

 124, Kamara, NO at ATL 09/23 (ot) (15 rec., 0 TD)
 103, Landry, CLE vs. NYJ 09/20 (8 rec., 0 TD)

 123, Diggs, MIN at LAR 09/27 (11 rec., 0 TD)
 102, Gordon, LAC vs. KC 09/09 (9 rec., 0 TD)

 123, R. Anderson, NYJ vs. DEN 10/07 (3 rec., 2 TD)
 102, McCaffrey, CAR at ATL 09/16 (14 rec., 0 TD)

 123, Gronkowski, NE vs. HOU 09/09 (7 rec., 1 TD)
 102, Thielen, MIN vs. SF 09/09 (6 rec., 0 TD)

 121, SmitheSchuptor, DIT vs. KC 09/16 (12 roc., 1 TD)
 101, We Fullor, HOU vs. NYC 09/23 (5 roc., 1 TD)

 121, Smith-Schuster, PIT vs. KC 09/16 (13 rec., 1 TD) 121, Cohen, CHI vs. TB 09/30 (7 rec., 1 TD) 119, Smith-Schuster, PIT at CLE 09/09 (ot) (5 rec., 0 TD) 116, Thielen, MIN at PHI 10/07 (7 rec., 1 TD) 

 116, Smith-Schuster, PIT at TB 09/24 (9 rec., 0 TD)
 100, Watkins, Kt at PIT 09/16 (8 rec., 0 TD)

 100, Kelce, KC vs. JAX 10/07 (5 rec., 0 TD)

 116, Cooks, LAR vs. MIN 09/27 (7 rec., 1 TD)

116, J. Brown, BAL at PIT 09/30 (3 rec., 1 TD) 116, Cole, JAX vs. NE 09/16 (7 rec., 1 TD) 116, Cooper, OAK at DEN 09/16 (10 rec., 0 TD) 115, Hilton, IND vs. HOU 09/30 (ot) (4 rec., 0 TD) 114, Golladay, DET vs. NYJ 09/10 (7 rec., 0 TD) 114, Kelce, KC vs. SF 09/23 (8 rec., 0 TD) 113, W. Fuller, HOU at TEN 09/16 (8 rec., 1 TD) 112, McDonald, PIT at TB 09/24 (4 rec., 1 TD) 112, Kamara, NO vs. TB 09/09 (9 rec., 1 TD) 112, Jackson, TB at CHI 09/30 (5 rec., 0 TD) 112, Green, CIN vs. MIA 10/07 (6 rec., 0 TD) **112, Ertz, PHI at TEN 09/30 (ot) (10 rec., 0 TD)** 111, Beckham, NYG vs. JAX 09/09 (11 rec., 0 TD) 111, Sanu, ATL vs. CIN 09/30 (6 rec., 0 TD) 110, Cook, OAK vs. CLE 09/30 (ot) (8 rec., 2 TD)
110, Ertz, PHI vs. MIN 10/07 (10 rec., 1 TD)
110, Hopkins, HOU at TEN 09/16 (6 rec., 1 TD) 109, Beckham, NYG at HOU 09/23 (9 rec., 0 TD) 101, W. Fuller, HOU vs. NYG 09/23 (5 rec., 1 TD) 101, Woods, LAR vs. MIN 09/27 (5 rec., 1 TD) 101, Brown, PIT vs. ATL 10/07 (6 rec., 2 TD) 100, Boyd, CIN at ATL 09/30 (11 rec., 0 TD) 100, Watkins, KC at PIT 09/16 (6 rec., 0 TD)

#### 100-Yard Rushing Games

219, Crowell, NYJ vs. DEN 10/07 (15 att., 1 TD) 184, McCaffrey, CAR vs. CIN 09/23 (28 att., 0 TD) 152, Elliott, DAL vs. DET 09/30 (25 att., 0 TD) 138, Breida, SF vs. DET 09/16 (11 att., 1 TD) 135, Conner, PIT at CLE 09/09 (ot) (31 att., 2 TD) 134, Kamara, NO at NYG 09/30 (19 att., 3 TD) 130, Lynch, OAK vs. CLE 09/30 (ot) (20 att., 0 TD) 127, Elliott, DAL at SEA 09/23 (16 att., 0 TD) 121, Hunt, KC at DEN 10/01 (19 att., 1 TD) 120, Peterson, WAS vs. GB 09/23 (19 att., 2 TD) 116, Carson, SEA vs. LAR 10/07 (19 att., 0 TD) 112, Michel, NE vs. MIA 09/30 (25 att., 1 TD) 110, Conner, PIT vs. ATL 10/07 (21 att., 2 TD) 108, Gurley, LAR at OAK 09/10 (20 att., 0 TD) 107, Lindsay, DEN vs. OAK 09/16 (14 att., 0 TD) 107, Coleman, ATL vs. CAR 09/16 (16 att., 0 TD) 106, Barkley, NYG vs. JAX 09/09 (18 att., 1 TD) 105, Chubb, CLE at OAK 09/30 (ot) (3 att., 2 TD) 105, Gurley, LAR vs. LAC 09/23 (23 att., 1 TD) 104, Gordon, LAC vs. SF 09/30 (15 att., 0 TD) 102, Carson, SEA vs. DAL 09/23 (32 att., 1 TD) 102, Crowell, NYJ at DET 09/10 (10 att., 2 TD) 101, M. Davis, SEA at ARI 09/30 (21 att., 2 TD) 101, Johnson, DET vs. NE 09/23 (16 att., 0 TD)

				-						
NFL / LEADING PASSERS										
			Pct		Avg		Pct		Pct	Rating
Player, Team	Att	Comp	Comp	Yds	Gain	ΤD	TD Long	Int	Int	Points
Goff, LA-R	166	120	72.3	1727	10.40	12	7.2 70t	4	2.4	119.7
Rivers, LA-C	174	122	70.1	1495	8.59	13	7.5 48	2	1.1	116.4
Brees, N.O.	161	122	75.8	1295	8.04	8	5.0 42	0	0.0	115.3
Fitzpatrick, T.B.	129	87	67.4	1356	10.51	11	8.5 75t	5	3.9	114.4
Mahomes, K.C.	176	112	63.6	1513	8.60	14	8.0 58t	2	1.1	112.7
Ryan, Atl.	183	125	68.3	1601	8.75	11	6.0 75t	2	1.1	110.9
Cousins, Min.	226	161	71.2	1688	7.47	11	4.9 75t	2	0.9	105.1
A. Smith, Was.	96	66	68.8	767	7.99	4	4.2 52	1	1.0	102.2
Trubisky, Chi.	130	91	70.0	945	7.27	8	6.2 47	3	2.3	101.6
Wilson, Sea.	142	89	62.7	1086	7.65	10	7.0 66	3	2.1	100.9
Rodgers, G.B.	208	131	63.0	1572	7.56	10	4.8 75t	1	0.5	100.1
Wentz, Phi.	122	82	67.2	914	7.49	5	4.1 56t	1	0.8	99.6
Manning, NY-G	187	134	71.7	1381	7.39	6	3.2 40	3	1.6	96.6
Brady, N.E.	179	121	67.6	1259	7.03	12	6.7 55t	6	3.4	96.1
Dalton, Cin.	187	123	65.8	1445	7.73	12	6.4 49	7	3.7	94.9
Watson, Hou.	192	125	65.1	1621	8.44	8	4.2 49	5	2.6	94.6
Stafford, Det.	191	126	66.0	1385	7.25	10	5.2 67	5	2.6	93.8
Roethlisberger, Pit.	215	138	64.2	1664	7.74	11	5.1 75t	6	2.8	93.2
Newton, Car.	130	85	65.4	883	6.79	7	5.4 51t	3	2.3	93.2
Tannehill, Mia.	129	85	65.9	972	7.53	8	6.2 75t	5	3.9	92.9
Luck, Ind.	245	163	66.5	1491	6.09	12	4.9 42	5	2.0	90.7
Carr, Oak.	202		71.3	1641	8.12	7	3.5 66	8	4.0	90.4
Garoppolo, S.F.	89		59.6	718	8.07	5	5.6 56	3	3.4	90.0
Flacco, Bal.	227	139	61.2	1550	6.83	8	3.5 71	3	1.3	87.8
Bortles, Jac.	211		61.6		7.23	8	3.8 67t	7	3.3	82.4
*Mayfield, Cle.	107	63	58.9	838	7.83	3	2.8 59	3	2.8	81.4
Prescott, Dal.	144	89		961	6.67	5	3.5 64t	4	2.8	81.4
Beathard, S.F.	91	57	62.6	647	7.11	4	4.4 82t	4	4.4	80.2
Foles, Phi.	82		65.9	451	5.50	1	1.2 50	1	1.2	78.9
Keenum, Den.	192				7.11	5	2.6 43t	7	3.6	78.1
*Darnold, NY-J	149		55.7	1066	7.15	7	4.7 76t	6	4.0	77.2
Mariota, Ten.	103		63.1	676	6.56	2	1.9 51	4	3.9	72.3
Taylor, Cle.	84		48.8	462	5.50	2	2.4 47t	2	2.4	63.7
Bradford, Ariz	80		62.5	400	5.00	2	2.5 35t	4	5.0	62.5
*Allen, Buf.	122	65	53.3	748	6.13	2	1.6 57	5	4.1	60.4

#### NFL / LEADING PASSERS, RANKS

NFL / LEADING PASSERS,									
			Pct		Avg	Pct		Pct	Rating
Player, Team	Att	Comp	Comp	Yds	Gain TD	TD Long	g Int	Int	Points
Goff, LA-R	17	17	2	1	2 3t	4	18t	17	1
Rivers, LA-C	16	13t	6	11	52	3	6t	8	2
Brees, N.O.	18	13t	1	18	9 14t	15	1	1	3
Fitzpatrick, T.B.	24t	22	11	17	1 7t	1	23t	28t	4
Mahomes, K.C.	15	18	21	10	4 1	2	6t	7	5
Ryan, Atl.	13	10t	9	6	3 7t	10	6t	6	6
Cousins, Min.	3	2	5	2	18 7t	17	6t	4	7
A. Smith, Was.	30	27	8	28	10 28t	21t	2t	5	8
Trubisky, Chi.	22t	19	7	24	20 14t	9	11t	14t	9
Wilson, Sea.	21	20t	25	20	14 11t	5	11t	13	10
Rodgers, G.B.	6	7	24	7	15 11t	18	2t	2	11
Wentz, Phi.	26t	26	12	25	17 24t	23	2t	3	12
Manning, NY-G	11t	6	3	15	19 23	28	11t	11	13
Brady, N.E.	14	16	10	19	26 3t	6	29t	24	14
Dalton, Cin.	11t	12	17	13	13 3t	7	32t	27	15
Watson, Hou.	8t	10t	19	5	6 14t	21t	23t	18	16
Stafford, Det.	10	9	14	14	21 11t	13	23t	19	17
Roethlisberger, Pit.	4	5	20	3	12 7t	14	29t	21	18
Newton, Car.	22t	23t	18	26	28 20t	12	11t	14t	19
Tannehill, Mia.	24t	23t	15	22	16 14t	8	23t	28t	20
Luck, Ind.	1	1	13	12	32 3t	16	23t	12	21
Carr, Oak.	7	3	4	4	7 20t	27	35	31	22
Garoppolo, S.F.	32	33	31	30	8 24t	11	11t	25	23
Flacco, Bal.	2	4	30	8	27 14t	25	11t	10	24
Bortles, Jac.	5	8	29	9	22 14t	24	32t	23	25
*Mayfield, Cle.	28	30	32	27	11 30	29	11t	22	26
Prescott, Dal.	20	20t	28	23	29 24t	26	18t	20	27
Beathard, S.F.	31	31	26	32	24 28t	20	18t	34	28
Foles, Phi.	34	32	16	34	33t36t	35	2t	9	29
Keenum, Den.	8t	13t	22	16	25 24t	30	32t	26	30
*Darnold, NY-J	19	25	33	21	23 20t	19	29t	32	31
Mariota, Ten.	29	28t	23	31	30 31t	33	18t	30	32
Taylor, Cle.	33	35	35	33	33t31t	32	6t	16	33
Bradford, Ariz	35	34	27	35	35 31t	31	18t	35	34
*Allen, Buf.	26t	28t	34	29	31 31t	34	23t	33	35

#### NFL / FOURTH-QUARTER PASSING LEADERS

Rank 1)			DERS								
1)	Player, Team	Att	Comp	Comp%	Yards	YPA	ΤD	TD%	Int	Int%	Rating
	Brees, N.O.	40	31	77.5	339	8.48	4	10.0	0	0.0	135.3
2)	Fitzpatrick, T.B.	31	22	71.0	276	8.90	3	9.7	0		130.6
	-										
3)	Rodgers, G.B.	63	43	68.3	617	9.79		6.3	0		120.9
4)	Ryan, Atl.	48	34	70.8	522	10.88	3	6.3	1	2.1	118.6
5)	Rivers, LA-C	54	40	74.1	444	8.22	3	5.6	0	0.0	116.6
6)	Mariota, Ten.	20	16	80.0	149	7.45	1	5.0	0		114.4
7)	Stafford, Det.	46	28	60.9	354	7.70	4	8.7	0		113.9
3)	Manning, NY-G	56	41	73.2	493	8.80	4	7.1	2	3.6	108.7
9)	Cousins, Min.	61	43	70.5	446	7.31	4	6.6	1	1.6	106.3
10)	Luck, Ind.	85	63	74.1	563	6.62	5	5.9	1		106.2
	-										
11)	Mahomes, K.C.	32	21	65.6	210	6.56	3	9.4	1	3.1	102.3
12)	Wentz, Phi.	34	22	64.7	184	5.41	2	5.9	0	0.0	98.2
L3)	Wilson, Sea.	36	23	63.9	325	9.03	3	8.3	2	5.6	97.6
	Goff, LA-R	35	22	62.9	256	7.31	1	2.9	0	0.0	
14)											
L5)	Keenum, Den.	67	49	73.1	544	8.12	2	3.0	2	3.0	94.4
6)	Newton, Car.	46	30	65.2	372	8.09	3	6.5	2	4.3	93.8
7)	Watson, Hou.	56	32	57.1	421	7.52	4	7.1	2	3.6	90.0
8)	A. Smith, Was.	25	17	68.0	178	7.12	0	0.0	0	0.0	
9)	Carr, Oak.	57	39	68.4	446	7.82	3	5.3	3	5.3	87.3
20)	Trubisky, Chi.	23	14	60.9	110	4.78	1	4.3	0	0.0	87.2
21)	Brady, N.E.	30	20	66.7	253	8.43	2	6.7	2	6.7	
	- ·										
22)	Flacco, Bal.	50	29	58.0	280	5.60	1	2.0	0	0.0	
23)	Prescott, Dal.	51	31	60.8	344	6.75	1	2.0	1	2.0	79.2
24)	Dalton, Cin.	48	29	60.4	334	6.96	2	4.2	2	4.2	78.0
25)	*Darnold, NY-J	37	21	56.8	263	7.11	2	5.4	2	5.4	
	,										
(6)	Foles, Phi.	20	13	65.0	103	5.15	1	5.0	1	5.0	
27)	Bradford, Ariz	32	24	75.0	155	4.84	0	0.0	1	3.1	71.7
28)	*Rosen, Ariz	23	12	52.2	160	6.96	1	4.3	1	4.3	70.9
(9)	Taylor, Cle.	27	13	48.1	215	7.96	2	7.4	2	7.4	
	-										
0)	Bortles, Jac.	62	38	61.3	458	7.39	1	1.6	3	4.8	
1)	Roethlisberger, Pit.	47	24	51.1	275	5.85	1	2.1	1	2.1	67.2
2)	*Mayfield, Cle.	32	18	56.3	234	7.31	0	0.0	1	3.1	66.4
33)	Tannehill, Mia.	32	17	53.1	286	8.94	2	6.3	3	9.4	
		37	22								
34)	*Allen, Buf.			59.5	229	6.19	1	2.7	2	5.4	
	Cabbert Ten	25	15						1	4.0	62.4
35)	Gabbert, Ten.	25	тJ	60.0	162	6.48	0	0.0	+	4.0	02.1
35) 36)	Beathard, S.F.	30	17	56.7	162 203		1	3.3	2	6.7	
36)	Beathard, S.F.			56.7		6.48 6.77 6.84					60.8
		30	17		203	6.77	1	3.3	2	6.7	60.8
36) 37)	Beathard, S.F. Garoppolo, S.F.	30 19	17 12	56.7	203	6.77	1	3.3	2	6.7	60.8
36) 37) <b>IFL</b>	Beathard, S.F. Garoppolo, S.F. / THIRD-DOWN PASSING L	30 19 <b>EADERS</b>	17 12	56.7 63.2	203 130	6.77 6.84	1 0	3.3 0.0	2 2	6.7 10.5	60.8 43.6
86) 87) <b>1FL</b> Rank	Beathard, S.F. Garoppolo, S.F. / THIRD-DOWN PASSING L Player, Team	30 19 <b>EADERS</b> Att	17 12 Comp	56.7 63.2 Comp%	203 130 Yards	6.77 6.84 YPA	1 0 TD	3.3 0.0 TD%	2 2 Int	6.7 10.5 Int%	60.8 43.6 Rating
86) 87) <b>1FL</b> Rank	Beathard, S.F. Garoppolo, S.F. / THIRD-DOWN PASSING L	30 19 <b>EADERS</b>	17 12	56.7 63.2	203 130	6.77 6.84	1 0	3.3 0.0	2 2	6.7 10.5 Int%	60.8 43.6
6) 7) I <b>FL</b> tank	Beathard, S.F. Garoppolo, S.F. / THIRD-DOWN PASSING L Player, Team Manning, NY-G	30 19 EADERS Att 48	17 12 Comp	56.7 63.2 Comp% 77.1	203 130 Yards 385	6.77 6.84 YPA 8.02	1 0 TD 3	3.3 0.0 TD% 6.3	2 2 Int	6.7 10.5 Int% 0.0	60.8 43.6 Rating 120.6
56) 57) I <b>FL</b> ank	Beathard, S.F. Garoppolo, S.F. / THIRD-DOWN PASSING L Player, Team Manning, NY-G Fitzpatrick, T.B.	30 19 EADERS Att 48 31	17 12 Comp 37 19	56.7 63.2 Comp% 77.1 61.3	203 130 Yards 385 290	6.77 6.84 YPA 8.02 9.35	1 0 TD 3 3	3.3 0.0 TD% 6.3 9.7	2 2 Int 0 1	6.7 10.5 Int% 0.0 3.2	60.8 43.6 Rating 120.6 111.0
6) 57) H <b>FL</b> ank ) () ()	Beathard, S.F. Garoppolo, S.F. / THIRD-DOWN PASSING L Player, Team Manning, NY-G Fitzpatrick, T.B. Rodgers, G.B.	30 19 EADERS Att 48 31 48	17 12 Comp 37 19 31	56.7 63.2 Comp% 77.1 61.3 64.6	203 130 Yards 385 290 467	6.77 6.84 YPA 8.02 9.35 9.73	1 0 TD 3 2	3.3 0.0 TD% 6.3 9.7 4.2	2 2 Int 0 1 0	6.7 10.5 Int% 0.0 3.2 0.0	60.8 43.6 Rating 120.6 111.0 110.3
6) 57) IFL ank ) () () () () () ()	Beathard, S.F. Garoppolo, S.F. / THIRD-DOWN PASSING L Player, Team Manning, NY-G Fitzpatrick, T.B. Rodgers, G.B. *Darnold, NY-J	30 19 <b>EADERS</b> Att 48 31 48 43	17 12 Comp 37 19 31 22	56.7 63.2 Comp% 77.1 61.3 64.6 51.2	203 130 Yards 385 290 467 344	6.77 6.84 YPA 8.02 9.35 9.73 8.00	1 0 TD 3 2 5	3.3 0.0 TD% 6.3 9.7 4.2 11.6	2 2 Int 0 1 0 1	6.7 10.5 Int% 0.0 3.2 0.0 2.3	60.8 43.6 Rating 120.6 111.0 110.3 107.1
6) 7) FL ank ) ) )	Beathard, S.F. Garoppolo, S.F. / THIRD-DOWN PASSING L Player, Team Manning, NY-G Fitzpatrick, T.B. Rodgers, G.B.	30 19 EADERS Att 48 31 48	17 12 Comp 37 19 31	56.7 63.2 Comp% 77.1 61.3 64.6	203 130 Yards 385 290 467	6.77 6.84 YPA 8.02 9.35 9.73	1 0 TD 3 2	3.3 0.0 TD% 6.3 9.7 4.2	2 2 Int 0 1 0	6.7 10.5 Int% 0.0 3.2 0.0 2.3	60.8 43.6 Rating 120.6 111.0 110.3
86) 87) IFL Rank 2) 2) 3) 8) 8)	Beathard, S.F. Garoppolo, S.F. / THIRD-DOWN PASSING L Player, Team Manning, NY-G Fitzpatrick, T.B. Rodgers, G.B. *Darnold, NY-J A. Smith, Was.	30 19 <b>EADERS</b> Att 48 31 48 43	17 12 Comp 37 19 31 22	56.7 63.2 Comp% 77.1 61.3 64.6 51.2	203 130 Yards 385 290 467 344	6.77 6.84 YPA 8.02 9.35 9.73 8.00	1 0 TD 3 2 5	3.3 0.0 TD% 6.3 9.7 4.2 11.6	2 2 Int 0 1 0 1	6.7 10.5 Int% 0.0 3.2 0.0 2.3 0.0	60.8 43.6 Rating 120.6 111.0 110.3 107.1
6) ( <b>FL</b> (ank ) ) ) ) )	Beathard, S.F. Garoppolo, S.F. / THIRD-DOWN PASSING L Player, Team Manning, NY-G Fitzpatrick, T.B. Rodgers, G.B. *Darnold, NY-J A. Smith, Was. Rivers, LA-C	30 19 Att 48 31 48 43 28 46	17 12 Comp 37 19 31 22 18 30	56.7 63.2 Comp% 77.1 61.3 64.6 51.2 64.3 65.2	203 130 Yards 385 290 467 344 236 295	6.77 6.84 8.02 9.35 9.73 8.00 8.43 6.41	1 0 TD 3 2 5 1 5	3.3 0.0 TD% 6.3 9.7 4.2 11.6 3.6 10.9	2 2 Int 0 1 0 1 0 2	6.7 10.5 Int% 0.0 3.2 0.0 2.3 0.0 4.3	60.8 43.6 Rating 120.6 111.0 110.3 107.1 102.7 101.3
(6) (7) (ank () () () () () () () () () () () () ()	Beathard, S.F. Garoppolo, S.F. / THIRD-DOWN PASSING L Player, Team Manning, NY-G Fitzpatrick, T.B. Rodgers, G.B. *Darnold, NY-J A. Smith, Was. Rivers, LA-C Roethlisberger, Pit.	30 19 Att 48 31 48 43 28 46 49	17 12 Comp 37 19 31 22 18 30 30	56.7 63.2 Comp% 77.1 61.3 64.6 51.2 64.3 65.2 61.2	203 130 Yards 385 290 467 344 236 295 344	6.77 6.84 9.35 9.73 8.00 8.43 6.41 7.02	1 0 TD 3 2 5 1 5 4	3.3 0.0 TD% 6.3 9.7 4.2 11.6 3.6 10.9 8.2	2 2 Int 0 1 0 2 1	6.7 10.5 Int% 0.0 3.2 0.0 2.3 0.0 4.3 2.0	60.8 43.6 Rating 120.6 111.0 110.3 107.1 102.7 101.3 101.1
6) 7) <b>FL</b> ank ) ) ) ) )	Beathard, S.F. Garoppolo, S.F. / THIRD-DOWN PASSING L Player, Team Manning, NY-G Fitzpatrick, T.B. Rodgers, G.B. *Darnold, NY-J A. Smith, Was. Rivers, LA-C Roethlisberger, Pit. Watson, Hou.	30 19 Att 48 31 48 43 28 43 28 46 49 51	17 12 Comp 37 19 31 22 18 30 30 29	56.7 63.2 Comp% 77.1 61.3 64.6 51.2 64.3 65.2 61.2 56.9	203 130 Yards 385 290 467 344 236 295 344 391	6.77 6.84 YPA 8.02 9.35 9.73 8.00 8.43 6.41 7.02 7.67	1 0 TD 3 2 5 1 5 4 3	3.3 0.0 TD% 6.3 9.7 4.2 11.6 3.6 10.9 8.2 5.9	2 2 Int 0 1 0 2 1 0	6.7 10.5 Int% 0.0 3.2 0.0 2.3 0.0 4.3 2.0 0.0	60.8 43.6 Rating 120.6 111.0 110.3 107.1 102.7 101.3 101.1 101.0
<pre>36) 37) IFL ank .) 2) 3) 4) 5) 5) 5) 3) 3)</pre>	Beathard, S.F. Garoppolo, S.F. / THIRD-DOWN PASSING L Player, Team Manning, NY-G Fitzpatrick, T.B. Rodgers, G.B. *Darnold, NY-J A. Smith, Was. Rivers, LA-C Roethlisberger, Pit.	30 19 Att 48 31 48 43 28 46 49	17 12 Comp 37 19 31 22 18 30 30	56.7 63.2 Comp% 77.1 61.3 64.6 51.2 64.3 65.2 61.2 56.9 63.8	203 130 Yards 385 290 467 344 236 295 344 391 372	6.77 6.84 YPA 8.02 9.35 9.73 8.00 8.43 6.41 7.02 7.67 6.41	1 0 TD 3 2 5 1 5 4	3.3 0.0 TD% 6.3 9.7 4.2 11.6 3.6 10.9 8.2	2 2 Int 0 1 0 2 1	6.7 10.5 Int% 0.0 3.2 0.0 2.3 0.0 4.3 2.0	60.8 43.6 Rating 120.6 111.0 110.3 107.1 102.7 101.3 101.1 101.0 99.2
6) 7) <b>FL</b> ank ) ) ) ) )	Beathard, S.F. Garoppolo, S.F. / THIRD-DOWN PASSING L Player, Team Manning, NY-G Fitzpatrick, T.B. Rodgers, G.B. *Darnold, NY-J A. Smith, Was. Rivers, LA-C Roethlisberger, Pit. Watson, Hou.	30 19 Att 48 31 48 43 28 43 28 46 49 51	17 12 Comp 37 19 31 22 18 30 30 29	56.7 63.2 Comp% 77.1 61.3 64.6 51.2 64.3 65.2 61.2 56.9	203 130 Yards 385 290 467 344 236 295 344 391	6.77 6.84 YPA 8.02 9.35 9.73 8.00 8.43 6.41 7.02 7.67	1 0 TD 3 2 5 1 5 4 3	3.3 0.0 TD% 6.3 9.7 4.2 11.6 3.6 10.9 8.2 5.9	2 2 Int 0 1 0 2 1 0	6.7 10.5 Int% 0.0 3.2 0.0 2.3 0.0 4.3 2.0 0.0	60.8 43.6 Rating 120.6 111.0 110.3 107.1 102.7 101.3 101.1 101.0
6) 7) <b>FL</b> ank ) ) ) ) ) ) ) ) ) ) ) ) ) )	Beathard, S.F. Garoppolo, S.F. Player, Team Manning, NY-G Fitzpatrick, T.B. Rodgers, G.B. *Darnold, NY-J A. Smith, Was. Rivers, LA-C Roethlisberger, Pit. Watson, Hou. Cousins, Min. Ryan, Atl.	30 19 Att 48 31 48 43 28 46 49 51 58 49	17 12 Comp 37 19 31 22 18 30 30 29 37 34	56.7 63.2 Comp% 77.1 61.3 64.6 51.2 64.3 65.2 61.2 56.9 63.8 69.4	203 130 Yards 385 290 467 344 236 295 344 391 372 392	6.77 6.84 YPA 8.02 9.35 9.73 8.00 8.43 6.41 7.02 7.67 6.41 8.00	1 0 TD 3 2 5 1 5 4 3 2 2	3.3 0.0 TD% 6.3 9.7 4.2 11.6 3.6 10.9 8.2 5.9 5.2 4.1	2 2 Int 0 1 0 2 1 0 0 1	6.7 10.5 Int% 0.0 3.2 0.0 2.3 0.0 4.3 2.0 0.0 0.0 0.0 2.0	60.8 43.6 Rating 120.6 111.0 110.3 107.1 102.7 101.3 101.1 101.0 99.2 98.3
<pre>(56) (77) (77) (77) (77) (77) (77) (77) (7</pre>	Beathard, S.F. Garoppolo, S.F. Player, Team Manning, NY-G Fitzpatrick, T.B. Rodgers, G.B. *Darnold, NY-J A. Smith, Was. Rivers, LA-C Roethlisberger, Pit. Watson, Hou. Cousins, Min. Ryan, Atl. Carr, Oak.	30 19 Att 48 31 48 43 28 43 28 49 51 58 49 43	17 12 Comp 37 19 31 22 18 30 29 37 34 29	56.7 63.2 Comp% 77.1 61.3 64.6 51.2 64.3 65.2 61.2 61.2 61.2 61.2 61.2 61.2 61.2 61	203 130 Yards 385 290 467 344 236 295 344 391 372 392 333	6.77 6.84 YPA 8.02 9.35 9.73 8.00 8.43 6.41 7.02 7.67 6.41 8.00 7.74	1 0 TD 3 2 5 1 5 4 3 2 1	3.3 0.0 TD% 6.3 9.7 4.2 11.6 3.6 10.9 8.2 5.9 5.2 4.1 2.3	2 2 Int 0 1 0 2 1 0 0 1 0 0 1 0	6.7 10.5 Int% 0.0 3.2 0.0 2.3 0.0 4.3 2.0 0.0 0.0 2.0 0.0	60.8 43.6 Rating 120.6 111.0 110.3 107.1 102.7 101.3 101.1 101.0 99.2 98.3 98.3
<pre>66) (7) (FL_ cank ) () () () () () () () () () () () () (</pre>	Beathard, S.F. Garoppolo, S.F. Player, Team Manning, NY-G Fitzpatrick, T.B. Rodgers, G.B. *Darnold, NY-J A. Smith, Was. Rivers, LA-C Roethlisberger, Pit. Watson, Hou. Cousins, Min. Ryan, Atl. Carr, Oak. Brady, N.E.	30 19 Att 48 43 28 46 49 51 58 49 43 41	17 12 Comp 37 19 31 22 18 30 30 29 37 34 29 23	56.7 63.2 77.1 61.3 64.6 51.2 64.3 65.2 61.2 56.9 63.8 69.4 67.4 56.1	203 130 Yards 385 290 467 344 236 295 344 391 372 392 333 291	6.77 6.84 YPA 8.02 9.35 9.73 8.00 8.43 6.41 7.02 7.61 8.00 7.74 7.10	1 0 TD 3 2 5 1 5 4 3 2 2 1 6	3.3 0.0 TD% 6.3 9.7 4.2 11.6 3.6 10.9 8.2 5.9 5.9 5.9 5.2 4.1 2.3 14.6	2 2 Int 0 1 0 2 1 0 0 1 0 2 2	6.7 10.5 Int% 0.0 2.3 0.0 2.3 0.0 4.3 2.0 0.0 0.0 0.0 0.0 4.9	60.8 43.6 Rating 120.6 111.0 110.3 107.1 102.7 101.3 101.1 101.0 99.2 98.3 98.3 97.7
<pre>66) (7) (FL_ cank ) () () () () () () () () () () () () (</pre>	Beathard, S.F. Garoppolo, S.F. Player, Team Manning, NY-G Fitzpatrick, T.B. Rodgers, G.B. *Darnold, NY-J A. Smith, Was. Rivers, LA-C Roethlisberger, Pit. Watson, Hou. Cousins, Min. Ryan, Atl. Carr, Oak.	30 19 Att 48 31 48 43 28 43 28 49 51 58 49 43	17 12 Comp 37 19 31 22 18 30 29 37 34 29	56.7 63.2 Comp% 77.1 61.3 64.6 51.2 64.3 65.2 61.2 61.2 61.2 61.2 61.2 61.2 61.2 61	203 130 Yards 385 290 467 344 236 295 344 391 372 392 333	6.77 6.84 YPA 8.02 9.35 9.73 8.00 8.43 6.41 7.02 7.67 6.41 8.00 7.74	1 0 TD 3 2 5 1 5 4 3 2 1	3.3 0.0 TD% 6.3 9.7 4.2 11.6 3.6 10.9 8.2 5.9 5.2 4.1 2.3 14.6 7.4	2 2 Int 0 1 0 2 1 0 0 1 0 0 1 0	6.7 10.5 Int% 0.0 3.2 0.0 2.3 0.0 4.3 2.0 0.0 0.0 2.0 0.0	60.8 43.6 Rating 120.6 111.0 110.3 107.1 102.7 101.3 101.1 101.0 99.2 98.3 98.3
6) 7) <b>FL</b> (ank ) ) ) ) ) ) ) ) ) ) ) ) ) ) ) ) ) ) )	Beathard, S.F. Garoppolo, S.F. Player, Team Manning, NY-G Fitzpatrick, T.B. Rodgers, G.B. *Darnold, NY-J A. Smith, Was. Rivers, LA-C Roethlisberger, Pit. Watson, Hou. Cousins, Min. Ryan, Atl. Carr, Oak. Brady, N.E. Flacco, Bal.	30 19 Att 48 43 28 46 49 51 58 49 43 41	17 12 Comp 37 19 31 22 18 30 30 29 37 34 29 23	56.7 63.2 77.1 61.3 64.6 51.2 64.3 65.2 61.2 56.9 63.8 69.4 67.4 56.1	203 130 Yards 385 290 467 344 236 295 344 391 372 392 333 291	6.77 6.84 YPA 8.02 9.35 9.73 8.00 8.43 6.41 7.02 7.61 8.00 7.74 7.10	1 0 TD 3 2 5 1 5 4 3 2 2 1 6	3.3 0.0 TD% 6.3 9.7 4.2 11.6 3.6 10.9 8.2 5.9 5.9 5.9 5.2 4.1 2.3 14.6	2 2 Int 0 1 0 2 1 0 0 1 0 2 2	6.7 10.5 Int% 0.0 2.3 0.0 2.3 0.0 4.3 2.0 0.0 0.0 0.0 0.0 4.9	60.8 43.6 Rating 120.6 111.0 110.3 107.1 102.7 101.3 101.1 101.0 99.2 98.3 98.3 97.7
<pre>66) 57) FFL tank 30 50 50 50 50 50 50 50 50 50 50 50 50 50</pre>	Beathard, S.F. Garoppolo, S.F. Player, Team Manning, NY-G Fitzpatrick, T.B. Rodgers, G.B. *Darnold, NY-J A. Smith, Was. Rivers, LA-C Roethlisberger, Pit. Watson, Hou. Cousins, Min. Ryan, Atl. Carr, Oak. Brady, N.E. Flacco, Bal. Brees, N.O.	30 19 Att 48 31 48 43 28 46 49 51 58 49 51 58 49 51 58 49 31	17 12 Comp 37 19 31 22 18 30 29 37 34 29 23 28 19	56.7 63.2 77.1 61.3 64.6 51.2 64.3 65.2 61.2 56.9 63.8 69.4 67.4 56.1 51.9 61.3	203 130 Yards 385 290 467 344 236 295 344 391 372 392 393 323 291 324 147	6.77 6.84 8.02 9.35 9.73 8.00 8.43 6.41 7.02 7.67 6.41 8.00 7.74 7.10 6.00 4.74	1 0 TD 3 3 2 5 1 5 4 3 2 2 1 6 4 2	3.3 0.0 TD% 6.3 9.7 4.2 11.6 3.6 10.9 8.2 5.9 5.2 4.1 2.3 14.6 7.4 6.5	2 2 Int 0 1 0 2 1 0 0 1 0 0 1 0 0 0	6.7 10.5 Int% 0.0 2.3 0.0 4.3 2.0 0.0 4.3 2.0 0.0 0.0 2.0 0.0 0.0 0.0 0.0	60.8 43.6 Rating 120.6 111.0 110.3 107.1 102.7 101.3 101.1 101.0 99.2 98.3 97.7 95.0 94.4
6) 7) <b>FL</b> ank ) ) ) ) ) ) ) ) ) ) ) ) ) ) ) ) ) ) )	Beathard, S.F. Garoppolo, S.F. Player, Team Manning, NY-G Fitzpatrick, T.B. Rodgers, G.B. *Darnold, NY-J A. Smith, Was. Rivers, LA-C Roethlisberger, Pit. Watson, Hou. Cousins, Min. Ryan, Atl. Carr, Oak. Brady, N.E. Flacco, Bal. Brees, N.O. Trubisky, Chi.	30 19 Att 48 31 48 43 28 46 49 51 58 49 51 58 49 41 54 31 30	17 12 Comp 37 19 31 22 18 30 29 37 34 29 37 34 29 23 28 19 21	56.7 63.2 Comp% 77.1 61.3 64.6 51.2 64.3 65.2 61.2 56.9 63.8 69.4 67.4 56.1 51.9 61.3 70.0	203 130 Yards 385 290 467 344 236 295 344 391 372 392 333 291 324 147 152	6.77 6.84 8.02 9.35 9.73 8.00 8.43 6.41 7.02 7.67 6.41 8.00 7.74 7.10 6.00 4.74 5.07	1 0 TD 3 3 2 5 1 5 4 3 2 2 1 6 4 2 1	3.3 0.0 TD% 6.3 9.7 4.2 11.6 3.6 10.9 8.2 5.9 5.2 4.1 2.3 14.6 7.4 6.5 3.3	2 2 Int 0 1 0 2 1 0 2 1 0 0 1 0 2 0 0 0 0	6.7 10.5 Int% 0.0 3.2 0.0 2.3 0.0 4.3 2.0 0.0 0.0 0.0 2.0 0.0 0.0 0.0 0.0 0.0	60.8 43.6 Rating 120.6 111.0 110.3 107.1 102.7 101.3 101.1 101.0 99.2 98.3 97.7 95.0 94.4 92.6
<pre>66) 77) FFL Cank 20 30 30 30 30 30 30 30 30 30 30 40 50 60)</pre>	Beathard, S.F. Garoppolo, S.F. Player, Team Manning, NY-G Fitzpatrick, T.B. Rodgers, G.B. *Darnold, NY-J A. Smith, Was. Rivers, LA-C Roethlisberger, Pit. Watson, Hou. Cousins, Min. Ryan, Atl. Carr, Oak. Brady, N.E. Flacco, Bal. Brees, N.O. Trubisky, Chi. Mahomes, K.C.	30 19 Att 48 31 48 43 28 46 49 51 58 49 51 58 49 51 58 49 31 30 38	17 12 Comp 37 19 31 22 18 30 29 37 34 29 37 34 29 23 28 19 21 22	56.7 63.2 Comp% 77.1 61.3 64.6 51.2 64.3 65.2 61.2 56.9 63.8 69.4 67.4 56.9 63.8 69.4 67.4 51.9 51.9 61.3 70.0 57.9	203 130 Yards 385 290 467 344 236 295 344 391 372 392 333 291 324 147 152 325	6.77 6.84 8.02 9.35 9.73 8.00 8.43 6.41 7.02 7.67 6.41 8.00 7.74 7.10 6.00 4.74 5.07 8.55	1 0 TD 3 2 5 1 5 4 3 2 2 5 1 5 4 3 2 1 6 4 2 1 3	3.3 0.0 TD% 6.3 9.7 4.2 11.6 3.6 10.9 8.2 5.9 5.2 4.1 2.3 14.6 7.4 6.5 3.3 7.9	2 2 Int 0 1 0 2 1 0 0 1 0 2 0 0 0 2 0 0 2	6.7 10.5 Int% 0.0 3.2 0.0 2.3 0.0 4.3 2.0 0.0 4.3 2.0 0.0 0.0 0.0 0.0 0.0 0.0 0.0 0.0 0.0	60.8 43.6 Rating 120.6 111.0 110.3 107.1 102.7 101.3 101.1 101.0 99.2 98.3 97.7 95.0 94.4 92.6 90.4
<pre>6) 7) FL ank ) ) ) ) ) ) ) 0) 1) 2) 3) 4) 5)</pre>	Beathard, S.F. Garoppolo, S.F. Player, Team Manning, NY-G Fitzpatrick, T.B. Rodgers, G.B. *Darnold, NY-J A. Smith, Was. Rivers, LA-C Roethlisberger, Pit. Watson, Hou. Cousins, Min. Ryan, Atl. Carr, Oak. Brady, N.E. Flacco, Bal. Brees, N.O. Trubisky, Chi.	30 19 Att 48 31 48 43 28 46 49 51 58 49 43 41 58 49 43 41 58 49 43 41 58 66	17 12 Comp 37 19 31 22 18 30 29 37 34 29 37 34 29 23 28 19 21	56.7 63.2 Comp% 77.1 61.3 64.6 51.2 64.3 65.2 61.2 56.9 63.8 69.4 67.4 56.1 51.9 61.3 70.0	203 130 Yards 385 290 467 344 236 295 344 391 372 392 333 291 324 147 152	6.77 6.84 9.35 9.35 9.73 8.00 8.43 6.41 7.02 7.67 6.41 8.00 7.74 7.10 6.07 4.74 5.07 8.55 7.59	1 0 TD 3 3 2 5 1 5 4 3 2 2 1 6 4 2 1	3.3 0.0 TD% 6.3 9.7 4.2 11.6 3.6 10.9 8.2 5.9 5.2 4.1 2.3 14.6 7.4 6.5 3.3 7.9 3.0	2 2 Int 0 1 0 2 1 0 0 1 0 2 0 0 0 2 2	6.7 10.5 Int% 0.0 3.2 0.0 2.3 0.0 4.3 2.0 0.0 0.0 0.0 2.0 0.0 0.0 0.0 0.0 0.0	60.8 43.6 Rating 120.6 111.0 110.3 107.1 102.7 101.3 101.1 101.0 99.2 98.3 97.7 95.0 94.4 92.6
6) 7) <b>FL</b> ank ) ) ) ) ) ) ) ) ) ) ) ) ) ) ) ) ) ) )	Beathard, S.F. Garoppolo, S.F. Player, Team Manning, NY-G Fitzpatrick, T.B. Rodgers, G.B. *Darnold, NY-J A. Smith, Was. Rivers, LA-C Roethlisberger, Pit. Watson, Hou. Cousins, Min. Ryan, Atl. Carr, Oak. Brady, N.E. Flacco, Bal. Brees, N.O. Trubisky, Chi. Mahomes, K.C. Luck, Ind.	30 19 Att 48 31 48 43 28 46 49 51 58 49 51 58 49 51 58 49 31 30 38	17 12 Comp 37 19 31 22 18 30 29 37 34 29 37 34 29 23 28 19 21 22	56.7 63.2 Comp% 77.1 61.3 64.6 51.2 64.3 65.2 61.2 56.9 63.8 69.4 67.4 56.1 51.3 70.0 57.9 65.2	203 130 Yards 385 290 467 344 236 295 344 391 372 392 333 291 324 147 152 325 501	6.77 6.84 9.35 9.35 9.73 8.00 8.43 6.41 7.02 7.67 6.41 8.00 7.74 7.10 6.07 4.74 5.07 8.55 7.59	1 0 TD 3 2 5 1 5 4 3 2 2 5 1 5 4 3 2 1 6 4 2 1 3	3.3 0.0 TD% 6.3 9.7 4.2 11.6 3.6 10.9 8.2 5.9 5.2 4.1 2.3 14.6 7.4 6.5 3.3 7.9	2 2 Int 0 1 0 2 1 0 0 1 0 2 0 0 0 2 0 0 2	6.7 10.5 Int% 0.0 3.2 0.0 2.3 0.0 4.3 2.0 0.0 4.3 2.0 0.0 0.0 0.0 0.0 0.0 0.0 0.0 0.0 0.0	60.8 43.6 Rating 120.6 111.0 110.3 107.1 102.7 101.3 101.1 101.0 99.2 98.3 97.7 95.0 94.4 92.6 90.4 85.5
<pre>6) 7) FL ank ) ) ) ) ) ) ) ) ) 0) 1) 2) 3) 4) 5) 6) 7) 8)</pre>	Beathard, S.F. Garoppolo, S.F. Player, Team Manning, NY-G Fitzpatrick, T.B. Rodgers, G.B. *Darnold, NY-J A. Smith, Was. Rivers, LA-C Roethlisberger, Pit. Watson, Hou. Cousins, Min. Ryan, Atl. Carr, Oak. Brady, N.E. Flacco, Bal. Brees, N.O. Trubisky, Chi. Mahomes, K.C. Luck, Ind. Stafford, Det.	30 19 Att 48 31 48 43 28 46 49 51 58 49 43 41 58 49 43 41 54 30 38 66 48	17 12 Comp 37 19 31 22 18 30 29 37 34 29 23 37 34 29 23 28 19 21 22 43 28	56.7 63.2 Comp% 77.1 61.3 64.6 51.2 64.3 65.2 61.2 56.9 63.8 69.4 67.4 56.1 51.9 61.3 70.0 57.9 65.2 58.3	203 130 Yards 385 290 467 344 236 295 344 391 372 392 333 291 324 147 152 325 501 384	6.77 6.84 9.35 9.35 9.73 8.00 8.43 6.41 7.02 7.67 6.41 8.00 7.74 7.10 6.07 4.74 5.07 8.55 7.59 8.00	1 0 TD 3 2 5 1 5 4 3 3 2 1 6 4 2 1 3 2 3	3.3 0.0 TD% 6.3 9.7 4.2 11.6 3.6 10.9 8.2 5.9 5.2 4.1 2.3 14.6 7.4 5.3 3.1 4.6 7.4 5.3 3.0 6.3	2 2 Int 0 1 0 2 1 0 0 1 0 2 1 0 0 1 0 2 2 0 0 0 0	6.7 10.5 Int% 0.0 3.2 0.0 2.3 0.0 4.3 2.0 0.0 4.3 2.0 0.0 0.0 2.0 0.0 4.9 0.0 0.0 5.3 3.0 6.3	60.8 43.6 Rating 120.6 111.0 110.3 107.1 102.7 101.3 101.1 101.0 99.2 98.3 97.7 95.0 94.4 92.6 90.4 85.5 78.8
<pre>6) 7) FL ank ) ) ) ) ) ) ) 0) 1) 2) 3) 4) 5) 6) 7) 8) 9)</pre>	Beathard, S.F. Garoppolo, S.F. Player, Team Manning, NY-G Fitzpatrick, T.B. Rodgers, G.B. *Darnold, NY-J A. Smith, Was. Rivers, LA-C Roethlisberger, Pit. Watson, Hou. Cousins, Min. Ryan, Atl. Carr, Oak. Brady, N.E. Flacco, Bal. Brees, N.O. Trubisky, Chi. Mahomes, K.C. Luck, Ind. Stafford, Det. Wilson, Sea.	30 19 Att 48 31 48 43 28 46 49 51 58 49 51 58 49 43 41 54 31 30 38 66 48 42	17 12 Comp 37 19 31 22 18 30 30 29 37 34 29 23 28 19 21 22 43 28 20	56.7 63.2 77.1 61.3 64.6 51.2 64.3 65.2 61.2 56.9 63.8 69.4 67.4 56.1 51.9 61.3 70.0 57.9 61.3 70.0 55.2 58.3 47.6	203 130 Yards 385 290 467 344 236 295 344 391 372 392 333 291 324 147 152 325 501 384 253	6.77 6.84 8.02 9.35 9.73 8.00 8.43 6.41 7.02 7.67 6.41 8.00 7.74 7.10 6.00 4.74 5.07 8.55 7.59 8.00 6.02	1 0 TD 3 2 5 1 5 4 3 2 5 1 5 4 3 2 2 1 6 4 2 1 3 2 3 4	3.3 0.0 TD% 6.3 9.7 4.2 11.6 3.6 10.9 8.2 5.9 5.2 4.1 2.3 14.6 7.4 6.5 3.3 7.9 3.0 6.3 9.5	2 2 Int 0 1 0 2 1 0 0 2 1 0 0 1 0 2 0 0 0 2 2 3 2	6.7 10.5 Int% 0.0 2.3 0.0 2.3 0.0 4.3 2.0 0.0 4.3 2.0 0.0 0.0 0.0 0.0 0.0 0.0 0.0 0.0 5.3 3.0 6.3 4.8	60.8 43.6 Rating 120.6 111.0 110.3 107.1 102.7 101.3 101.1 101.0 99.2 98.3 98.3 97.7 95.0 94.4 92.6 90.4 85.5 78.8 78.8
<pre>6) 7) FL ank ) ) ) ) ) ) ) ) ) ) ) ) ) 3) 4) 5) 6) 7) 8) 9) 0)</pre>	Beathard, S.F. Garoppolo, S.F. Player, Team Manning, NY-G Fitzpatrick, T.B. Rodgers, G.B. *Darnold, NY-J A. Smith, Was. Rivers, LA-C Roethlisberger, Pit. Watson, Hou. Cousins, Min. Ryan, Atl. Carr, Oak. Brady, N.E. Flacco, Bal. Brees, N.O. Trubisky, Chi. Mahomes, K.C. Luck, Ind. Stafford, Det. Wilson, Sea. Mariota, Ten.	30 19 Att 48 31 48 43 28 46 49 51 58 49 43 41 54 31 30 38 66 48 42 30	17 12 Comp 37 19 31 22 18 30 30 29 37 34 29 23 28 19 21 22 43 28 20 15	56.7 63.2 77.1 61.3 64.6 51.2 64.3 65.2 61.2 56.9 63.8 69.4 67.4 56.1 51.9 61.3 70.0 57.9 61.3 70.0 57.9 65.3 47.6 50.0	203 130 Yards 385 290 467 344 236 295 344 391 372 392 333 291 324 147 152 325 501 384 253 169	6.77 6.84 8.02 9.35 9.73 8.00 8.43 6.41 7.02 7.67 6.41 8.00 7.74 7.10 6.00 4.74 5.07 8.55 7.59 8.00 6.02 5.63	1 0 TD 3 3 2 5 1 5 4 3 3 2 1 6 4 2 1 3 2 3 4 1	3.3 0.0 TD% 6.3 9.7 4.2 11.6 3.6 10.9 8.2 5.9 5.2 4.1 2.3 14.6 7.4 6.5 3.3 7.9 3.0 6.3 9.5 3.3	2 2 Int 0 1 0 2 1 0 0 2 1 0 0 0 1 0 2 0 0 0 2 2 3 2 0	6.7 10.5 Int% 0.0 2.3 0.0 2.3 0.0 4.3 2.0 0.0 4.3 2.0 0.0 0.0 0.0 0.0 0.0 0.0 0.0 5.3 3.0 0 6.3 4.8 0.0	60.8 43.6 Rating 120.6 111.0 110.3 107.1 102.7 101.3 101.1 101.0 99.2 98.3 97.7 95.0 94.4 92.6 90.4 85.5 78.8 78.8 78.8 78.3
<pre>66) 77) FFL ank ) 20 30 10 10 20 30 10 20 33 40 50 60 77 80 90 00</pre>	Beathard, S.F. Garoppolo, S.F. Player, Team Manning, NY-G Fitzpatrick, T.B. Rodgers, G.B. *Darnold, NY-J A. Smith, Was. Rivers, LA-C Roethlisberger, Pit. Watson, Hou. Cousins, Min. Ryan, Atl. Carr, Oak. Brady, N.E. Flacco, Bal. Brees, N.O. Trubisky, Chi. Mahomes, K.C. Luck, Ind. Stafford, Det. Wilson, Sea.	30 19 Att 48 31 48 43 28 46 49 51 58 49 51 58 49 43 41 54 31 30 38 66 48 42	17 12 Comp 37 19 31 22 18 30 30 29 37 34 29 23 28 19 21 22 43 28 20	56.7 63.2 77.1 61.3 64.6 51.2 64.3 65.2 61.2 56.9 63.8 69.4 67.4 56.1 51.9 61.3 70.0 57.9 61.3 70.0 55.2 58.3 47.6	203 130 Yards 385 290 467 344 236 295 344 391 372 392 333 291 324 147 152 325 501 384 253	6.77 6.84 8.02 9.35 9.73 8.00 8.43 6.41 7.02 7.67 6.41 8.00 7.74 7.10 6.00 4.74 5.07 8.55 7.59 8.00 6.02	1 0 TD 3 2 5 1 5 4 3 2 5 1 5 4 3 2 2 1 6 4 2 1 3 2 3 4	3.3 0.0 TD% 6.3 9.7 4.2 11.6 3.6 10.9 8.2 5.9 5.2 4.1 2.3 14.6 7.4 6.5 3.3 7.9 3.0 6.3 9.5	2 2 Int 0 1 0 2 1 0 0 2 1 0 0 1 0 2 0 0 0 2 2 3 2	6.7 10.5 Int% 0.0 2.3 0.0 2.3 0.0 4.3 2.0 0.0 4.3 2.0 0.0 0.0 0.0 0.0 0.0 0.0 0.0 0.0 5.3 3.0 6.3 4.8	60.8 43.6 Rating 120.6 111.0 110.3 107.1 102.7 101.3 101.1 101.0 99.2 98.3 98.3 97.7 95.0 94.4 92.6 90.4 85.5 78.8 78.8
<pre>66) (7) (FL ank ) (1) (1) (1) (1) (1) (2) (1) (2) (3) (1) (2) (3) (4) (5) (6) (7) (8) (9) (1) (1) (1) (1) (1) (1) (1) (1) (1) (1</pre>	Beathard, S.F. Garoppolo, S.F. Player, Team Manning, NY-G Fitzpatrick, T.B. Rodgers, G.B. *Darnold, NY-J A. Smith, Was. Rivers, LA-C Roethlisberger, Pit. Watson, Hou. Cousins, Min. Ryan, Atl. Carr, Oak. Brady, N.E. Flacco, Bal. Brees, N.O. Trubisky, Chi. Mahomes, K.C. Luck, Ind. Stafford, Det. Wilson, Sea. Mariota, Ten. Bortles, Jac.	30 19 Att 48 31 48 43 28 43 28 49 51 58 49 43 41 54 31 30 38 66 48 42 30 55	17 12 Comp 37 19 31 22 18 30 29 37 34 29 23 28 19 21 22 43 28 19 21 22 43 28 19 21 22 34 30 30 30 30 30 30 30 30 30 30 30 30 30	56.7 63.2 77.1 61.3 64.6 51.2 64.3 65.2 61.2 56.9 63.8 69.4 67.4 56.1 51.9 61.3 70.0 57.9 61.3 70.0 57.9 65.3 47.6 50.0	203 130 Yards 385 290 467 344 236 295 344 391 372 392 333 291 324 147 152 325 501 384 253 169 336	6.77 6.84 8.02 9.35 9.73 8.00 8.43 6.41 7.02 7.67 6.41 8.00 7.74 7.10 6.00 4.74 5.07 8.55 7.59 8.00 6.02 5.63 6.11	1 0 TD 3 3 2 5 1 5 4 3 3 2 1 6 4 2 1 3 2 3 4 1	3.3 0.0 TD% 6.3 9.7 4.2 11.6 3.6 10.9 8.2 5.9 5.2 4.1 2.3 14.6 7.4 6.5 3.3 14.6 7.4 6.5 3.3 14.6 7.4 6.5 3.3 14.6 7.9 3.0 8.2 5.3 1.8	2 2 Int 0 1 0 2 1 0 0 2 1 0 0 0 1 0 2 0 0 0 2 2 3 2 0	6.7 10.5 Int% 0.0 2.3 0.0 2.3 0.0 4.3 2.0 0.0 4.3 2.0 0.0 0.0 0.0 0.0 0.0 0.0 0.0 0.0 0.0	60.8 43.6 Rating 120.6 111.0 110.3 107.1 102.7 101.3 101.1 101.0 99.2 98.3 97.7 95.0 94.4 92.6 90.4 85.5 78.8 78.8 78.8 78.3 77.5
<pre>66) (7) (7) (7) (7) (7) (7) (7) (7) (7) (7</pre>	Beathard, S.F. Garoppolo, S.F. Player, Team Manning, NY-G Fitzpatrick, T.B. Rodgers, G.B. *Darnold, NY-J A. Smith, Was. Rivers, LA-C Roethlisberger, Pit. Watson, Hou. Cousins, Min. Ryan, Atl. Carr, Oak. Brady, N.E. Flacco, Bal. Brees, N.O. Trubisky, Chi. Mahomes, K.C. Luck, Ind. Stafford, Det. Wilson, Sea. Mariota, Ten. Bortles, Jac. Keenum, Den.	30 19 Att 48 31 48 43 28 49 51 58 49 51 58 49 51 58 43 41 54 31 30 38 66 48 42 30 55 48	17 12 Comp 37 19 31 22 18 30 29 37 34 29 23 28 19 21 22 43 28 19 21 22 43 28 19 21 22 34 20 15 34 29	56.7 63.2 77.1 61.3 64.6 51.2 64.3 65.2 61.2 56.9 63.8 69.4 67.4 56.1 51.9 61.3 70.0 57.9 65.2 58.3 47.6 50.0 61.8 60.4	203 130 Yards 385 290 467 344 236 295 344 391 372 392 333 291 324 147 152 325 501 384 255 501 385 300	6.77 6.84 8.02 9.35 9.73 8.00 8.43 6.41 7.02 7.67 6.41 8.00 7.74 7.10 6.00 4.74 5.07 8.55 7.59 8.00 6.02 5.63 6.11 6.25	1 0 TD 3 3 2 5 1 5 4 3 3 2 1 6 4 2 1 3 2 3 4 1 1 1	3.3 0.0 TD% 6.3 9.7 4.2 11.6 3.6 10.9 8.2 5.9 5.2 4.1 2.3 14.6 7.4 6.5 3.3 14.6 7.4 6.5 3.3 9.0 6.3 5 3.2 1.8 2.1	2 2 Int 0 1 0 2 1 0 0 1 0 2 1 0 0 1 0 2 2 3 2 0 0 1 1	6.7 10.5 Int% 0.0 2.3 0.0 4.3 2.0 0.0 4.3 2.0 0.0 0.0 0.0 0.0 0.0 0.0 0.0 0.0 0.0	60.8 43.6 Rating 120.6 111.0 110.3 107.1 102.7 101.3 101.1 101.0 99.2 98.3 97.7 95.0 94.4 92.6 90.4 85.5 78.8 78.8 78.8 78.8 78.3 77.5 76.7
<pre>66) (7) (7) (7) (7) (7) (7) (7) (7) (7) (7</pre>	Beathard, S.F. Garoppolo, S.F. Player, Team Manning, NY-G Fitzpatrick, T.B. Rodgers, G.B. *Darnold, NY-J A. Smith, Was. Rivers, LA-C Roethlisberger, Pit. Watson, Hou. Cousins, Min. Ryan, Atl. Carr, Oak. Brady, N.E. Flacco, Bal. Brees, N.O. Trubisky, Chi. Mahomes, K.C. Luck, Ind. Stafford, Det. Wilson, Sea. Mariota, Ten. Bortles, Jac. Keenum, Den. *Mayfield, Cle.	30 19 Att 48 31 48 43 28 46 49 51 58 49 51 58 49 51 58 49 31 30 38 66 48 42 30 55 48 34	17 12 Comp 37 19 31 22 18 30 29 37 34 29 23 28 19 21 22 43 28 19 21 5 34 29 21	56.7 63.2 Comp% 77.1 61.3 64.6 51.2 64.3 65.2 61.2 56.9 63.8 69.4 67.4 56.1 9 63.8 69.4 67.4 56.2 51.9 61.3 70.0 57.9 65.2 58.3 47.6 50.0 61.8 60.4 61.8	203 130 Yards 385 290 467 344 236 295 344 391 372 392 333 291 324 147 152 325 501 384 253 169 336 300 279	6.77 6.84 8.02 9.35 9.73 8.00 8.43 6.41 7.02 7.67 6.41 8.00 7.74 7.10 6.00 4.74 5.07 8.55 7.59 8.00 6.02 5.63 6.11 6.25 8.21	1 0 TD 3 3 2 5 1 5 4 3 3 2 1 6 4 2 1 3 2 3 4 1 1 0	3.3 0.0 TD% 6.3 9.7 4.2 11.6 3.6 10.9 8.2 5.9 5.2 4.1 2.3 14.6 5.3 14.6 5.3 3.0 6.3 9.5 3.0 6.3 9.5 3.1 8 2.1 0.0	2 2 Int 0 1 0 2 1 0 0 1 0 2 1 0 0 1 0 2 2 3 2 0 0 1 1 1 1	6.7 10.5 Int% 0.0 3.2 0.0 2.3 0.0 4.3 2.0 0.0 0.0 0.0 2.0 0.0 0.0 0.0 0.0 0.0	60.8 43.6 Rating 120.6 111.0 110.3 107.1 102.7 101.3 101.1 101.0 99.2 98.3 97.7 95.0 94.4 92.6 90.4 85.5 78.8 78.8 78.8 78.8 78.8 78.8 77.5 76.7 75.5
<pre>6) 7) FL ank ) ) ) ) ) ) ) ) ) ) ) ) ) 0) 1) 2) 3) 4) 5) 6) 7) 8) 9) 0) 1) 2) 3) 4) 5) 6) 7 1 2) 3) 4) 5 6 7 1 2) 3 4</pre>	Beathard, S.F. Garoppolo, S.F. Player, Team Manning, NY-G Fitzpatrick, T.B. Rodgers, G.B. *Darnold, NY-J A. Smith, Was. Rivers, LA-C Roethlisberger, Pit. Watson, Hou. Cousins, Min. Ryan, Atl. Carr, Oak. Brady, N.E. Flacco, Bal. Brees, N.O. Trubisky, Chi. Mahomes, K.C. Luck, Ind. Stafford, Det. Wilson, Sea. Mariota, Ten. Bortles, Jac. Keenum, Den. *Mayfield, Cle. Newton, Car.	30 19 Att 48 31 48 43 28 46 49 51 58 49 51 58 49 51 58 49 51 58 49 51 58 49 51 58 49 51 58 49 51 58 49 51 58 40 51 58 40 51 58 40 51 58 40 51 58 40 51 58 40 51 58 40 51 58 40 51 58 40 51 50 51 50 50 51 50 51 50 51 50 51 50 51 51 50 51 51 50 51 51 51 51 51 51 51 51 51 51 51 51 51	17 12 Comp 37 19 31 22 18 30 29 37 34 29 37 34 29 21 22 43 28 20 5 34 29 21 18	56.7 63.2 Comp% 77.1 61.3 64.6 51.2 64.3 65.2 61.2 56.9 63.8 69.4 67.4 56.9 63.8 69.4 67.4 56.9 61.3 70.0 57.9 65.2 58.3 47.6 50.0 61.8 58.1	203 130 Yards 385 290 467 344 236 295 344 391 372 392 333 291 324 147 152 325 501 384 253 169 336 300 279 123	6.77 6.84 8.02 9.35 9.73 8.00 8.43 6.41 7.02 7.67 6.41 8.00 7.67 6.41 8.00 7.67 6.41 8.00 4.74 5.07 8.55 7.59 8.00 6.02 5.63 6.11 6.25 8.21 3.97	1 0 TD 3 3 2 5 1 5 4 3 2 5 1 5 4 3 2 2 1 6 4 2 1 3 2 3 4 1 1 0 2	3.3 0.0 TD% 6.3 9.7 4.2 11.6 3.6 10.9 8.2 5.9 5.2 4.1 2.3 14.6 5.9 5.2 4.1 2.3 14.6 5.3 3.3 7.9 3.0 6.3 9.5 3.3 1.8 2.1 0.0 6.5	2 2 Int 0 1 0 2 1 0 0 1 0 2 0 0 0 2 2 3 2 0 0 1 1 1 1 1	6.7 10.5 Int% 0.0 3.2 0.0 4.3 2.0 0.0 4.3 2.0 0.0 0.0 0.0 0.0 0.0 0.0 0.0 0.0 0.0	60.8 43.6 Rating 120.6 111.0 110.3 107.1 102.7 101.3 101.1 101.0 99.2 98.3 97.7 95.0 94.4 92.6 90.4 85.5 78.8 78.8 78.8 78.8 78.8 78.3 77.5 76.7 75.5 75.1
<pre>66) (77) (77) (77) (77) (77) (77) (77) (</pre>	Beathard, S.F. Garoppolo, S.F. Player, Team Manning, NY-G Fitzpatrick, T.B. Rodgers, G.B. *Darnold, NY-J A. Smith, Was. Rivers, LA-C Roethlisberger, Pit. Watson, Hou. Cousins, Min. Ryan, Atl. Carr, Oak. Brady, N.E. Flacco, Bal. Brees, N.O. Trubisky, Chi. Mahomes, K.C. Luck, Ind. Stafford, Det. Wilson, Sea. Mariota, Ten. Bortles, Jac. Keenum, Den. *Mayfield, Cle.	30 19 Att 48 31 48 43 28 46 49 51 58 49 51 58 49 51 58 49 31 30 38 66 48 42 30 55 48 34	17 12 Comp 37 19 31 22 18 30 29 37 34 29 23 28 19 21 22 43 28 19 21 5 34 29 21	56.7 63.2 Comp% 77.1 61.3 64.6 51.2 64.3 65.2 61.2 56.9 63.8 69.4 67.4 56.1 9 63.8 69.4 67.4 56.2 51.9 61.3 70.0 57.9 65.2 58.3 47.6 50.0 61.8 60.4 61.8	203 130 Yards 385 290 467 344 236 295 344 391 372 392 333 291 324 147 152 325 501 384 253 169 336 300 279	6.77 6.84 8.02 9.35 9.73 8.00 8.43 6.41 7.02 7.67 6.41 8.00 7.74 7.10 6.00 4.74 5.07 8.55 7.59 8.00 6.02 5.63 6.11 6.25 8.21	1 0 TD 3 3 2 5 1 5 4 3 3 2 1 6 4 2 1 3 2 3 4 1 1 0	3.3 0.0 TD% 6.3 9.7 4.2 11.6 3.6 10.9 8.2 5.9 5.2 4.1 2.3 14.6 5.3 14.6 5.3 3.0 6.3 9.5 3.0 6.3 9.5 3.1 8 2.1 0.0	2 2 Int 0 1 0 2 1 0 0 1 0 2 1 0 0 1 0 2 2 3 2 0 0 1 1 1 1	6.7 10.5 Int% 0.0 3.2 0.0 2.3 0.0 4.3 2.0 0.0 0.0 0.0 2.0 0.0 0.0 0.0 0.0 0.0	60.8 43.6 Rating 120.6 111.0 110.3 107.1 102.7 101.3 101.1 101.0 99.2 98.3 97.7 95.0 94.4 92.6 90.4 85.5 78.8 78.8 78.8 78.8 78.8 78.8 77.5 76.7 75.5
86) 87) <b>FFL</b> (ank () () () () () () () () () ()	Beathard, S.F. Garoppolo, S.F. Player, Team Manning, NY-G Fitzpatrick, T.B. Rodgers, G.B. *Darnold, NY-J A. Smith, Was. Rivers, LA-C Roethlisberger, Pit. Watson, Hou. Cousins, Min. Ryan, Atl. Carr, Oak. Brady, N.E. Flacco, Bal. Brees, N.O. Trubisky, Chi. Mahomes, K.C. Luck, Ind. Stafford, Det. Wilson, Sea. Mariota, Ten. Bortles, Jac. Keenum, Den. *Mayfield, Cle. Newton, Car.	30 19 Att 48 31 48 43 28 46 49 51 58 49 51 58 49 51 58 49 51 58 49 51 58 49 51 58 49 51 58 49 51 58 49 51 58 40 31 8 40 51 58 40 31 27 <b>27</b>	17 12 Comp 37 19 31 22 18 30 29 37 34 29 23 28 19 21 22 43 28 20 5 34 29 21 18 20 15 34 29 21 18 20 15 21 22 43 28 20 15 21 22 18 22 23 24 21 22 23 24 24 24 24 24 25 24 24 24 24 24 24 24 24 24 24 24 24 24	56.7 63.2 Comp% 77.1 61.3 64.6 51.2 64.3 65.2 61.2 56.9 63.8 69.4 67.4 56.9 63.8 69.4 67.4 56.9 61.3 70.0 57.9 65.2 58.3 47.6 50.0 61.8 50.1 8 41.4 44.4	203 130 Yards 385 290 467 344 236 295 344 391 372 392 333 291 372 392 333 291 324 147 152 325 501 384 253 169 336 279 123 <b>148</b>	6.77 6.84 8.02 9.35 9.73 8.00 8.43 6.41 7.02 7.67 6.41 8.00 7.74 7.67 6.41 8.00 7.74 7.67 6.41 8.00 7.74 7.59 8.00 6.00 4.74 5.55 7.59 8.00 6.02 5.63 6.11 6.25 8.21 3.97 <b>5.48</b>	1 0 TD 3 3 2 5 1 5 4 3 2 5 1 5 4 3 2 2 1 6 4 2 1 3 2 3 4 1 1 0 2 <b>1</b> 0 2 5 1 5 4 3 2 2 5 1 5 4 3 2 2 5 1 5 4 3 2 2 5 1 5 4 1 5 1 5 2 1 5 1 5 1 5 1 5 1 5 1 5 1 5 1	3.3 0.0 TD% 6.3 9.7 4.2 11.6 3.6 10.9 8.2 5.9 5.2 4.1 2.3 14.6 5.9 5.2 4.1 2.3 14.6 5.3 3.3 7.9 3.0 6.3 9.5 3.3 1.8 2.1 0.0 6.5 <b>3.7</b>	2 2 Int 0 1 0 2 1 0 0 1 0 2 0 0 0 2 2 3 2 0 0 1 1 1 1 1 1	6.7 10.5 Int% 0.0 3.2 0.0 2.3 0.0 4.3 2.0 0.0 0.0 0.0 2.0 0.0 0.0 0.0 0.0 0.0	60.8 43.6 Rating 120.6 111.0 110.3 107.1 102.7 101.3 101.1 101.0 99.2 98.3 97.7 95.0 94.4 92.6 90.4 85.5 78.8 78.8 78.8 78.8 78.3 77.5 76.7 75.5 75.1 <b>74.3</b>
86) 87) <b>IFL</b> <b>kank</b> ) ) ) ) ) ) ) ) ) ) ) ) )	Beathard, S.F. Garoppolo, S.F. Player, Team Manning, NY-G Fitzpatrick, T.B. Rodgers, G.B. *Darnold, NY-J A. Smith, Was. Rivers, LA-C Roethlisberger, Pit. Watson, Hou. Cousins, Min. Ryan, Atl. Carr, Oak. Brady, N.E. Flacco, Bal. Brees, N.O. Trubisky, Chi. Mahomes, K.C. Luck, Ind. Stafford, Det. Wilson, Sea. Mariota, Ten. Bortles, Jac. Keenum, Den. *Mayfield, Cle. Newton, Car. Wentz, Phi. Goff, LA-R	30 19 Att 48 31 48 43 28 46 49 51 58 49 51 58 49 51 58 49 51 58 49 51 58 49 51 58 49 51 58 49 51 58 49 43 31 30 38 66 48 42 30 55 54 31 31 32 35	17 12 Comp 37 19 31 22 18 30 29 37 34 29 37 34 29 23 28 19 21 22 43 28 20 15 34 29 21 18 22 21 18	56.7 63.2 Comp% 77.1 61.3 64.6 51.2 64.3 65.2 61.2 56.9 63.8 69.4 67.4 56.9 63.8 69.4 67.4 56.9 61.3 70.0 57.9 65.2 58.3 47.6 50.0 61.8 60.0 8 88.1 <b>44.4</b> 60.0	203 130 Yards 385 290 467 344 236 295 344 391 372 392 333 291 324 147 152 325 501 384 253 169 336 300 279 123 <b>148</b>	6.77 6.84 8.02 9.35 9.73 8.00 8.43 6.41 7.02 7.67 6.41 8.00 7.74 7.10 6.41 8.00 7.74 7.10 6.00 4.74 5.07 8.55 7.59 8.00 6.02 5.63 6.11 6.25 8.21 3.97 <b>5.48</b> 8.83	1 0 TD 3 3 2 5 1 5 4 3 2 5 1 5 4 3 2 1 6 4 2 1 3 2 3 4 1 1 0 2 <b>1</b> 1 0 2 1 1 1 1 0 2 1 1 1 1 1 2 1 1 1 1 1	3.3 0.0 TD% 6.3 9.7 4.2 11.6 3.6 10.9 8.2 5.9 5.2 4.1 2.3 14.6 7.4 6.5 3.3 7.9 3.0 6.3 9.5 3.3 1.8 2.0 0 6.5 <b>3.7</b> 2.9	2 2 Int 0 1 0 2 1 0 0 1 0 2 0 0 0 1 0 2 2 3 2 0 0 1 1 1 1 1 1 1 3	6.7 10.5 Int% 0.0 3.2 0.0 4.3 2.0 0.0 4.3 2.0 0.0 0.0 2.0 0.0 0.0 2.0 0.0 0.0 2.0 0.0 0	60.8 43.6 Rating 120.6 111.0 110.3 107.1 102.7 101.3 101.1 101.0 99.2 98.3 97.7 95.0 94.4 92.6 90.4 85.5 78.8 78.8 78.8 78.3 77.5 76.7 75.5 75.1 <b>74.3</b> 62.7
<pre>66) (7) (7) (7) (7) (7) (7) (7) (7) (7) (7</pre>	Beathard, S.F. Garoppolo, S.F. Player, Team Manning, NY-G Fitzpatrick, T.B. Rodgers, G.B. *Darnold, NY-J A. Smith, Was. Rivers, LA-C Roethlisberger, Pit. Watson, Hou. Cousins, Min. Ryan, Atl. Carr, Oak. Brady, N.E. Flacco, Bal. Brees, N.O. Trubisky, Chi. Mahomes, K.C. Luck, Ind. Stafford, Det. Wilson, Sea. Mariota, Ten. Bortles, Jac. Keenum, Den. *Mayfield, Cle. Newton, Car. <b>Wentz, Phi.</b> Goff, LA-R Dalton, Cin.	30 19 Att 48 31 48 43 28 46 49 51 58 49 43 41 54 31 30 38 66 48 42 30 55 48 42 30 55 48 42 30 55 48 42 30 55 53 9	17 12 Comp 37 19 31 22 18 30 30 29 37 34 29 23 28 19 21 22 43 28 20 15 34 29 21 20 18 <b>12</b>	56.7 63.2 77.1 61.3 64.6 51.2 64.3 65.2 61.2 56.9 63.8 69.4 67.4 56.1 51.9 61.3 70.0 57.9 61.3 70.0 57.9 65.2 58.3 47.6 50.0 61.8 60.4 61.8 58.1 44.4 60.0 51.3	203 130 Yards 385 290 467 344 236 295 344 391 372 392 333 291 324 147 152 325 501 384 253 169 336 300 279 289	6.77 6.84 8.02 9.35 9.73 8.00 8.43 6.41 7.02 7.61 8.00 7.74 7.61 8.00 7.74 7.10 6.00 4.74 5.07 8.59 8.00 6.02 5.63 6.11 6.25 8.21 8.21 7.48 8.83 7.41	1 0 TD 3 2 5 1 5 4 3 2 2 5 1 5 4 3 2 2 1 6 4 2 1 3 2 2 3 4 1 1 1 0 2 2 1 2 5 1 5 4 3 2 2 5 1 5 4 3 2 2 5 1 5 4 3 2 2 5 1 5 4 3 2 2 5 1 5 4 3 2 2 5 1 5 4 3 2 2 5 1 5 4 5 1 5 2 1 5 1 5 1 5 2 2 5 1 5 5 1 5 5 1 5 5 1 5 5 1 5 5 1 5 5 1 5 5 1 5 5 1 5 5 1 5 5 1 5 5 1 5 5 1 5 5 1 5 5 1 5 5 1 5 5 1 5 5 5 1 5 5 1 5 5 5 5 1 5 5 5 1 5 5 5 1 5 5 5 1 5 5 5 1 5 5 5 1 5 5 5 1 5 5 5 5 1 5 5 5 1 5 5 5 1 5 5 5 5 1 5 5 5 5 5 1 5 5 5 1 5 5 5 1 5 5 5 5 5 5 1 5 5 5 5 5 5 1 5 5 5 5 5 1 5 5 5 1 5 5 5 5 1 5 5 5 1 5 5 5 1 5 5 5 5 1 5 5 5 5 5 1 5 5 5 1 5 5 5 5 1 5 5 5 1 5 5 1 5 5 5 1 5	3.3 0.0 TD% 6.3 9.7 4.2 11.6 3.6 10.9 8.2 5.9 5.2 4.1 2.3 14.6 7.4 6.5 3.3 7.9 3.0 6.3 9.5 3.3 1.8 2.1 0.0 5.5 9 7.9 3.0 6.5 3.7 7 2.9 5.1	2 2 Int 0 1 0 2 1 0 0 2 1 0 0 0 2 2 3 2 0 0 1 1 1 1 1 1 1 1 3 3	6.7 10.5 Int% 0.0 2.3 0.0 2.3 0.0 4.3 2.0 0.0 4.3 2.0 0.0 0.0 0.0 0.0 0.0 0.0 0.0 0.0 0.0	60.8 43.6 Rating 120.6 111.0 110.3 107.1 102.7 101.3 101.1 101.0 99.2 98.3 97.7 95.0 94.4 92.6 90.4 85.5 78.8 78.8 78.8 78.8 78.8 78.8 78.3 77.5 76.7 75.5 75.1 <b>74.3</b> 62.7 60.7
<pre>66) (7) (7) (7) (7) (7) (7) (7) (7) (7) (7</pre>	Beathard, S.F. Garoppolo, S.F. Player, Team Manning, NY-G Fitzpatrick, T.B. Rodgers, G.B. *Darnold, NY-J A. Smith, Was. Rivers, LA-C Roethlisberger, Pit. Watson, Hou. Cousins, Min. Ryan, Atl. Carr, Oak. Brady, N.E. Flacco, Bal. Brees, N.O. Trubisky, Chi. Mahomes, K.C. Luck, Ind. Stafford, Det. Wilson, Sea. Mariota, Ten. Bortles, Jac. Keenum, Den. *Mayfield, Cle. Newton, Car. Wentz, Phi. Goff, LA-R Dalton, Cin. Taylor, Cle.	30 19 Att 48 31 48 43 28 46 49 51 58 49 51 58 49 51 58 49 51 58 49 51 58 49 51 58 49 51 58 49 51 58 49 43 31 30 38 66 48 42 30 55 54 31 31 32 35	17 12 Comp 37 19 31 22 18 30 29 37 34 29 37 34 29 23 28 19 21 22 43 28 20 15 34 29 21 18 22 21 18	56.7 63.2 Comp% 77.1 61.3 64.6 51.2 64.3 65.2 61.2 56.9 63.8 69.4 67.4 56.9 63.8 69.4 67.4 56.9 61.3 70.0 57.9 65.2 58.3 47.6 50.0 61.8 60.0 8 88.1 <b>44.4</b> 60.0	203 130 Yards 385 290 467 344 236 295 344 391 372 392 333 291 324 147 152 325 501 384 253 169 336 300 279 123 <b>148</b>	6.77 6.84 8.02 9.35 9.73 8.00 8.43 6.41 7.02 7.67 6.41 8.00 7.74 7.10 6.41 8.00 7.74 7.10 6.00 4.74 5.07 8.55 7.59 8.00 6.02 5.63 6.11 6.25 8.21 3.97 <b>5.48</b> 8.83	1 0 TD 3 3 2 5 1 5 4 3 2 5 1 5 4 3 2 1 6 4 2 1 3 2 3 4 1 1 0 2 <b>1</b> 1 0 2 1 1 1 1 0 2 1 1 1 1 1 2 1 1 1 1 1	3.3 0.0 TD% 6.3 9.7 4.2 11.6 3.6 10.9 8.2 5.9 5.2 4.1 2.3 14.6 7.4 6.5 3.3 7.9 3.0 6.3 9.5 3.3 1.8 2.0 0 6.5 <b>3.7</b> 2.9	2 2 Int 0 1 0 2 1 0 0 1 0 2 0 0 0 1 0 2 2 3 2 0 0 1 1 1 1 1 1 1 3	6.7 10.5 Int% 0.0 3.2 0.0 4.3 2.0 0.0 4.3 2.0 0.0 0.0 2.0 0.0 0.0 2.0 0.0 0.0 2.0 0.0 0	60.8 43.6 Rating 120.6 111.0 110.3 107.1 102.7 101.3 101.1 101.0 99.2 98.3 97.7 95.0 94.4 92.6 90.4 85.5 78.8 78.8 78.8 78.3 77.5 76.7 75.5 75.1 <b>74.3</b> 62.7
86) 37) <b>NFL</b> Rank 1) 2) 3) 4) 5) 5) 7) 3) 4) 12) 13) 12) 13) 12) 13) 12) 13) 12) 13) 12) 13) 12) 13) 12) 13) 12) 13) 12) 12) 12) 12) 12) 12) 12) 12	Beathard, S.F. Garoppolo, S.F. Player, Team Manning, NY-G Fitzpatrick, T.B. Rodgers, G.B. *Darnold, NY-J A. Smith, Was. Rivers, LA-C Roethlisberger, Pit. Watson, Hou. Cousins, Min. Ryan, Atl. Carr, Oak. Brady, N.E. Flacco, Bal. Brees, N.O. Trubisky, Chi. Mahomes, K.C. Luck, Ind. Stafford, Det. Wilson, Sea. Mariota, Ten. Bortles, Jac. Keenum, Den. *Mayfield, Cle. Newton, Car. <b>Wentz, Phi.</b> Goff, LA-R Dalton, Cin.	30 19 Att 48 31 48 43 28 46 49 51 58 49 43 41 54 31 30 38 66 48 42 30 55 48 42 30 55 48 42 30 55 48 42 30 55 53 9	17 12 Comp 37 19 31 22 18 30 30 29 37 34 29 23 28 19 21 22 43 28 20 15 34 29 21 20 18 <b>12</b>	56.7 63.2 77.1 61.3 64.6 51.2 64.3 65.2 61.2 56.9 63.8 69.4 67.4 56.1 51.9 61.3 70.0 57.9 61.3 70.0 57.9 65.2 58.3 47.6 50.0 61.8 60.4 61.8 58.1 44.4 60.0 51.3	203 130 Yards 385 290 467 344 236 295 344 391 372 392 333 291 324 147 152 325 501 384 253 169 336 300 279 289	6.77 6.84 8.02 9.35 9.73 8.00 8.43 6.41 7.02 7.61 8.00 7.74 7.61 8.00 7.74 7.10 6.00 4.74 5.07 8.59 8.00 6.02 5.63 6.11 6.25 8.21 8.21 7.48 8.83 7.41	1 0 TD 3 2 5 1 5 4 3 2 2 5 1 5 4 3 2 2 1 6 4 2 1 3 2 2 3 4 1 1 1 0 2 2 1 2 5 1 5 4 3 2 2 5 1 5 4 3 2 2 5 1 5 4 3 2 2 5 1 5 4 3 2 2 5 1 5 4 3 2 2 5 1 5 4 3 2 2 5 1 5 4 5 1 5 2 1 5 1 5 1 5 2 2 5 1 5 5 1 5 5 1 5 5 1 5 5 1 5 5 1 5 5 1 5 5 1 5 5 1 5 5 1 5 5 1 5 5 1 5 5 1 5 5 1 5 5 1 5 5 1 5 5 1 5 5 5 1 5 5 1 5 5 5 5 1 5 5 5 1 5 5 5 1 5 5 5 1 5 5 5 1 5 5 5 1 5 5 5 1 5 5 5 5 1 5 5 5 1 5 5 5 1 5 5 5 5 1 5 5 5 5 5 1 5 5 5 1 5 5 5 1 5 5 5 5 1 5 5 5 5 5 1 5 5 5 5 5 1 5 5 5 1 5 5 5 5 5 1 5 5 5 5 1 5 5 5 1 5 5 5 5 5 1 5	3.3 0.0 TD% 6.3 9.7 4.2 11.6 3.6 10.9 8.2 5.9 5.2 4.1 2.3 14.6 7.4 6.5 3.3 7.9 3.0 6.3 9.5 3.3 1.8 2.1 0.0 5.5 9 7.9 3.0 6.5 3.7 7 2.9 5.1	2 2 Int 0 1 0 2 1 0 0 2 1 0 0 0 2 2 3 2 0 0 1 1 1 1 1 1 1 1 3 3	6.7 10.5 Int% 0.0 2.3 0.0 2.3 0.0 4.3 2.0 0.0 4.3 2.0 0.0 0.0 0.0 0.0 0.0 0.0 0.0 0.0 0.0	60.8 43.6 Rating 120.6 111.0 110.3 107.1 102.7 101.3 101.1 101.0 99.2 98.3 97.7 95.0 94.4 92.6 90.4 85.5 78.8 78.8 78.8 78.8 78.8 78.8 78.8
36) 37) <b>NFL</b>	Beathard, S.F. Garoppolo, S.F. Player, Team Manning, NY-G Fitzpatrick, T.B. Rodgers, G.B. *Darnold, NY-J A. Smith, Was. Rivers, LA-C Roethlisberger, Pit. Watson, Hou. Cousins, Min. Ryan, Atl. Carr, Oak. Brady, N.E. Flacco, Bal. Brees, N.O. Trubisky, Chi. Mahomes, K.C. Luck, Ind. Stafford, Det. Wilson, Sea. Mariota, Ten. Bortles, Jac. Keenum, Den. *Mayfield, Cle. Newton, Car. Wentz, Phi. Goff, LA-R Dalton, Cin. Taylor, Cle.	30 19 Att 48 31 48 43 28 46 49 51 58 49 43 41 54 31 30 38 66 48 42 30 55 48 34 31 30 55 48 34 27 35 39 26	17 12 Comp 37 19 31 22 18 30 30 29 37 34 29 23 28 19 21 22 43 28 19 21 22 43 28 20 15 34 29 21 5 34 29 21 22 18 30 29 21 22 20 15 34 29 21 22 20 21 20 20 20 20 37 20 20 20 20 20 20 20 20 20 20 20 20 20	56.7 63.2 77.1 61.3 64.6 51.2 64.3 65.2 61.2 56.9 63.8 69.4 56.1 51.9 61.3 70.0 57.9 61.3 70.0 70.0 70.0 70.0 70.0 70.0 70.0 70	203 130 Yards 385 290 467 344 236 295 344 391 372 392 333 291 324 147 152 325 501 384 253 169 336 300 279 123 384 253 169 336 300 279 123	6.77 6.84 8.02 9.35 9.73 8.00 8.43 6.41 7.02 7.67 6.41 8.00 7.74 7.10 6.00 4.74 7.10 6.00 4.74 5.07 8.55 7.59 8.00 6.02 5.63 6.11 6.25 8.21 3.97 <b>5.48</b> 8.83 7.41 4.23	1 0 TD 3 2 5 1 5 4 3 2 5 1 5 4 3 2 2 1 5 4 3 2 2 5 1 5 4 3 2 2 5 1 5 4 3 2 2 5 1 5 4 3 2 2 5 1 5 4 3 2 2 5 1 5 4 3 2 2 5 1 5 4 3 2 2 5 1 5 4 3 2 2 5 1 5 4 3 2 2 5 1 5 4 3 2 2 5 1 5 4 3 2 2 5 1 5 4 3 2 2 5 1 5 4 4 3 2 2 5 1 5 4 3 2 2 5 1 5 4 4 3 2 2 5 1 5 5 4 3 2 2 5 5 1 5 5 4 3 2 2 5 5 1 5 5 4 3 2 2 5 5 1 5 5 4 3 2 2 5 5 1 5 5 5 1 5 5 5 1 5 5 1 5 5 1 5 5 1 5 5 1 5 5 1 5 5 1 5 5 1 5 5 1 5 5 1 5 5 1 5 5 1 5 5 1 5 5 1 5 1 5 5 1 1 5 1 5 2 2 1 1 5 2 2 1 1 5 1 5	3.3 0.0 TD% 6.3 9.7 4.2 11.6 3.6 10.9 8.2 5.9 5.2 4.1 2.3 14.6 7.4 6.5 3.3 14.6 7.4 6.5 3.3 14.6 7.4 6.5 3.3 14.6 7.4 6.5 3.3 14.6 7.9 3.0 6.3 9.5 3.3 1.8 2.1 0.0 6.3 9.5 3.3 1.8 2.1 0.0 6.3 9.5 3.3 1.8 2.1 0.0 6.3 9.5 3.3 1.8 2.1 0.0 6.3 9.5 3.3 1.8 2.1 0.0 6.3 9.5 7 9.5 7 9.5 7 9.7 7 9.7 7 9.7 7 9.7 7 9.7 7 9.7 9.7	2 2 Int 0 1 0 2 1 0 0 1 0 2 0 0 0 0 2 2 3 2 0 0 1 1 1 1 1 1 1 0 3 3 0	6.7 10.5 Int% 0.0 2.3 0.0 2.3 0.0 4.3 2.0 0.0 4.3 2.0 0.0 0.0 0.0 0.0 0.0 0.0 0.0 0.0 0.0	60.8 43.6 Rating 120.6 111.0 110.3 107.1 102.7 101.3 101.1 101.0 99.2 98.3 97.7 95.0 94.4 92.6 90.4 85.5 78.8 78.8 78.8 78.8 78.8 78.8 78.8

		- /				
NFL	/ LEADING RUSHERS					
	Player, Team	Att	Yards	Avq	Long	ΤD
1)	Elliott, Dal.	93	480	-	41	2
2)	Gurley, LA-R	101	415	4.1	23	7
3)	Crowell, NY-J	57	390	6.8	77t	5
4)	Hunt, K.C.	93	376	4.0	45	4
5)	Breida, S.F.	49	369		66t	1
6)	Hyde, Cle.	100	348		22	5
7)	Conner, Pit.	84	342		30	5
8)	Gordon, LA-C	73	334		34	3
9)	Lynch, Oak.	77	331			3
10)	McCaffrey, Car.	63	329			0
11)	*Lindsay, Den.	57	328			1
12)	*Barkley, NY-G	71	308		68t	
13)	*Michel, N.E.	67	294			
14)	Carson, Sea.	64	293			1
15)	*Johnson, Det.	50	286		32	1
16)	Kamara, N.O.	56	275			
17)	Mixon, Cin.	60		4.5	31	1
18)	Powell, NY-J	59	264		38	Ó
19)	Yeldon, Jac.	59	258			1
20)	*Freeman, Den.	49	250		24	3
21)	Johnson, Ariz	74	242			4
22)	Peterson, Was.	56	236		41	3
22)	Morris, S.F.	62	228		16	1
	Coleman, Atl.	61	225		36	1
	Miller, Hou.	58	225		31	0
240)	Henry, Ten.	65	219			0
20) 27)		57	219		19	2
	Ekeler, LA-C	34	203			0
	Howard, Chi.	64	203			1
30)	Gore, Mia.	47	203		21	0
31)	Watson, Hou. (QB)	34	202			1
32)	J. Williams, G.B.	53		3.7		0
	Ajayi, Phi.	45	184			3
34)	D. Lewis, Ten.	55	177		26	1
35)	*Wilkins, Ind.	44	175		18	0
36)	M. Davis, Sea.	36	172		37	3
37)	McCoy, Buf.	45	170		27	0
38)	Bortles, Jac. (QB)	22	166		41	1
39)	Newton, Car. (QB)	36	165			3
40)	Blue, Hou.	49	162		17	1
41)	Bernard, Cin.	34	155		23	3
42)	-	39		3.9		1
	Smallwood, Phi.	25	150			1
	Barber, T.B.	50	148			0
44t)		13		11.4		2
46)	A. Jones, G.B.	24		6.1	30	1
47)		27	139		21	0
48)	*Allen, Buf. (QB)	31	135			3
49)	Taylor, Cle. (QB)	16	125			1
50)	Ivory, Buf.	45	123		29	1
50,	TAOTI, Dar.	45	127	2.0	2	-

NFL .	/ THIRD-AND-ONE RUSHING	LEADERS		
Rank	Player, Team	Att	FD	Pct
1t)		5	5	100.0
1t)	*Barkley, NY-G	3	3	100.0
1t)	Blount, Det.	3	3	100.0
	Hyde, Cle.	3	3	100.0
1t)	Mariota, Ten.	3	3	100.0
1t)	Mixon, Cin.	3	3	100.0
1t)	Morris, S.F.	3	3	100.0
1t)	*Allen, Buf.	2	2	100.0
1t)	Bortles, Jac.	2	2	100.0
1t)	Brady, N.E.	2	2	100.0
1t)	Carson, Sea.	2	2	100.0
1t)	Crowell, NY-J	2	2	100.0
1t)	*Darnold, NY-J	2	2	100.0
1t)	*Hines, Ind.	2	2	100.0
1t)	A. Jones, G.B.	2	2	100.0
1t)	Peterson, Was.	2	2	100.0
1t)	Brees, N.O.	1	1	100.0
	T. Burton, Chi.	1	1	100.0
1t)	Fitzpatrick, T.B.	1	1	100.0
1t)	Kelley, Was.	1	1	100.0
1t)	A. Smith, Was.	1	1	100.0
1t)	Trubisky, Chi.	1	1	100.0
23)	Conner, Pit.	6	5	83.3
24)	Gordon, LA-C	5	4	80.0
25)	Kamara, N.O.	4	3	75.0
26t)	Blue, Hou.	3	2	66.7
26t)	Coleman, Atl.	3	2	66.7
26t)	Henry, Ten.	3	2	66.7
26t)	Newton, Car.	3	2	66.7
30t)	*Freeman, Den.	5	3	60.0
30t)	Gurley, LA-R	5	3	60.0
30t)	Howard, Chi.	5	3	60.0
30t)	Lynch, Oak.	5	3	60.0
34)	*Michel, N.E.	7	4	57.1
	Yeldon, Jac.	4	2	50.0
35t)	McCaffrey, Car.	2	1	50.0
37)	Elliott, Dal.	7	3	42.9

## NFL / LEADERS IN RECEPTIONS

Rank	Player, Team	Rec	Yards	Avg	Long	ТD
1)	Thielen, Min.	47		12.5	-	3
2)		42	445	10.6	35	3
3)	Ertz, Phi. (TE)	41	437	10.7	34	1
4t)	Hopkins, Hou.	39	594	15.2	49	2
4t)	Beckham, NY-G	39	462	11.8	33t	1
6t)	Beckham, NY-G D. Adams, G.B.	37	425	11.8 11.5	51	4
6t)	Diggs, Min.	37	402	10.9	75t	3
8t)	Diggs, Min. Smith-Schuster, Pit.	35	450	12.9	67	2
0 + 1	Duration Dit	35		10.7		5
8t)	Kamara, N.O. (RB)	35		9.6		1
11)	Kamara, N.O. (RB) J. Jones, Atl.	34		16.6		0
	Tate, Det.	33	431	13.1	67	3
	Sanders, Den.	33	386	13.1 11.7	43t	1
14t)	Allen, LA-C	32		11.6		1
	White, N.E. (RB)	32		8.4		
	*Barkley, NY-G (RB)	31		8.8		
	Kupp, LA-R	30		14.6		
	Boyd, Cin.	30		13.1		2
	Cook, Oak. (TE)	30		13.0		2
	M. Evans, T.B.	29		14.7		3
	Woods, LA-R	29		14.3		3
	Landry, Cle.	29		13.1		
20t)	Agholor, Phi.		212			
20t)	*Hines, Ind. (RB)	29	164	5.7	21	
	Kelce, K.C. (TE)	28		14.5		3
	S. Shepard, NY-G	28	304	10.9	28	2
	Gordon, LA-C (RB)	28	261	9.3	34	3
	Golladay, Det.	27		15.9		3
	Hill, K.C.	27	425	15.7	58t	
28t)	McCaffrey, Car. (RB)	27		7.1		1
	Cooks, LA-R	26	452	17.4	57	1
31t)	Green, Cin.	26	409	15.7	38t	5
	C. Davis, Ten.	26	361	13.9	51	1
31t)	Ebron, Ind. (TE)	26	255	9.8	28	5
35)	De. Thomas, Den.	25	273	10.9	42t	2
	Westbrook, Jac.	24	349	14.5	61t	1
36t)	Crabtree, Bal.	24		10.4		1
36t)	Grant, Ind.	24	246	10.3	23	1
36t)	Richard, Oak. (RB)	24	205	10.3 8.5	32	0
36t)	Rogers, Ind.	24		8.3		0
41t)	Kittle, S.F. (TE)	23	399	17.3	82t	1
	Gronkowski, N.E. (TE)	23		13.4		1
41t)	Snead, Bal.	23	253	11.0	20	1
41t)	Rudolph, Min. (TE)	23		10.0		2
	Riddick, Det. (RB)	23	138	6.0	20	
	Cooper, Oak.	22	280	12.7	36	1
	Graham, G.B. (TE)	22	245	11.1	34	1
46t)	Conner, Pit. (RB)	22	239	10.9	29	0
	Yeldon, Jac. (RB)	22		8.8		
	Gabriel, Chi.	22		8.8		
46t)	Elliott, Dal. (RB)	22	155	7.0	38t	1

## NFL / RECEIVING YARDAGE LEADERS

L)	Player, Team Hopkins, Hou.	Yards				ΤĽ
'	Hopkins, Hou.					
	-	594		15.2		2
2)	Thielen, Min.			12.5		3
3)	J. Jones, Atl.	564		16.6		С
1)	Beckham, NY-G				33t	
5)	Cooks, LA-R	452		17.4	57	
5)	Smith-Schuster, Pit.	450	35	12.9	67	2
7)	Thomas, N.O.	445	42	10.6	35	3
3)	Kupp, LA-R				70t	
€)	Ertz, Phi. (TE)	437	41	10.7	34	
L0)	Tate, Det.	431	33	13.1	67	3
L1)	Golladay, Det.	428	27	15.9	60	Э
L2)	M. Evans, T.B.	426	29	14.7	51	3
L3t)	D. Adams, G.B.	425		11.5		
L3t)	Hill, K.C.	425	27	15.7	58t	3
	Jackson, T.B.	424	17	24.9	75t	3
L6)	Woods, LA-R	415	29	14.3	36	3
	Green, Cin.	409			38t	5
L8)	Kelce, K.C. (TE)	407	28	14.5	40	1
	Diggs, Min.	402	37	10.9	75t	1
20)	Kittle, S.F. (TE)	399	23	17.3	82t	1
	J. Brown, Bal.			20.8		
22)	Boyd, Cin.	393		13.1		2
23)	Cook, Oak. (TE)	390	30	13.0	45	2
	Sanders, Den.	386			43t	1
	Landry, Cle.			13.1		
	Brown, Pit.	373			47t	
	Allen, LA-C	372		11.6		1
	C. Davis, Ten.	361			51	
	Westbrook, Jac.				61t	
	Lockett, Sea.				52t	
	Kamara, N.O. (RB)	336		9.6		
	J. Nelson, Oak.			15.9		3
	Gronkowski, N.E. (TE)	308		13.4		1
	S. Shepard, NY-G				28	
	*Ridley, Atl.	302		15.9		
	Cole, Jac.	295		14.0		1
	Hilton, Ind.			14.0		2
38)	Allison, G.B.	289			64t	
,	Cooper, Oak.	280		12.7		1
	Enunwa, NY-J	278		13.2		
	W. Fuller, Hou.				39t	
	*Barkley, NY-G (RB)	274			57t	
	De. Thomas, Den.	273			42t	
	White, N.E. (RB)	270			27	
	Gordon, LA-C (RB)	270		9.3		
16)	Sanu, Atl.				34 43t	
	Ebron, Ind. (TE)	255		9.8		2
18)	Watkins, K.C.			9.0 12.7		1
	Snead, Bal.			12.7		1
		Z.J.3	23	±±.0	20	1

# NFL / THIRD-DOWN RECEIVING LEADERS

NFL .	/ THIRD-DOWN RECEIVING I	EADERS				
Rank	Player, Team	Rec	Yards	Avg L	ong 1	"D
1)	Thielen, Min.	14	128		34	0
2t)	Hopkins, Hou.	12	190		34	1
2t)	Tate, Det.	12	175			1
2t)	J. Jones, Atl.	12	173			Ō
5)	Brown, Pit.	11				
				7.4		1
	C. Davis, Ten.	10	125			1
	Beckham, NY-G	10	112			0
	Thomas, N.O.	10	84			1
6t)	Elliott, Dal. (RB)	10	40	4.0	13	0
10t)	Hilton, Ind.	9	154	17.1	42	1
10t)	Cook, Oak. (TE)	9	144	16.0	32	1
	Landry, Cle.	9	130		39	0
	D. Adams, G.B.	9	119		30	0
	Ebron, Ind. (TE)	9	114			1
		9	114			
	Boyd, Cin.				23	0
	*Barkley, NY-G (RB)	9	92			0
	S. Shepard, NY-G	9	82	9.1	19	2
18t)	Westbrook, Jac.	8	105	13.1	23	0
18t)	Allen, LA-C	8	101	12.6	25	1
18t)	*Kirk, Ariz	8	100	12.5	32	0
18t)	Kittle, S.F. (TE)	8	99	12.4	18	0
	*Ridley, Atl.	8	93	11.6		2
	Rogers, Ind.	8	73		22	0
	Kupp, LA-R	7	136			1
		7				
	M. Evans, T.B.					1
,	Gronkowski, N.E. (TE)	7	97	13.9		1
	White, N.E. (RB)	7	70	10.0	16	2
24t)	Allen, Bal. (RB)	7	58	8.3	16	1
24t)	Thompson, Was. (RB)	7	43	6.1	14	0
30t)	Green, Cin.	6	129	21.5	38	2
	Cobb, G.B.	6	122	20.3	75t	1
	Lockett, Sea.	6			52t	1
	De. Thomas, Den.	6	88	14.7	42t	1
	Cooks, LA-R	6	83		24	
						0 0
	Woods, LA-R	6	76	12.7		
30t)	Graham, G.B. (TE)	6	73	12.2	34	1
30t) 30t)	Graham, G.B. (TE) Diggs, Min.	6 6	73 70	12.2 11.7	34 24	1 1
30t) 30t)	Graham, G.B. (TE)	6 6 6	73	12.2	34	1
30t) 30t) 30t)	Graham, G.B. (TE) Diggs, Min.	6 6	73 70	12.2 11.7	34 24	1 1
30t) 30t) 30t) 30t)	Graham, G.B. (TE) Diggs, Min. Gates, LA-C (TE) Conner, Pit. (RB)	6 6 6	73 70 69	12.2 11.7 11.5	34 24 27	1 1 1
30t) 30t) 30t) 30t) 30t)	Graham, G.B. (TE) Diggs, Min. Gates, LA-C (TE) Conner, Pit. (RB) Enunwa, NY-J	6 6 6	73 70 69 67	12.2 11.7 11.5 11.2	34 24 27 28	1 1 1 0
30t) 30t) 30t) 30t) 30t) 30t)	Graham, G.B. (TE) Diggs, Min. Gates, LA-C (TE) Conner, Pit. (RB) Enunwa, NY-J Drake, Mia. (RB)	6 6 6 6 6	73 70 69 67 66	12.2 11.7 11.5 11.2 11.0 10.8	34 24 27 28 16 18	1 1 0 0 0
30t) 30t) 30t) 30t) 30t) 30t) 30t)	Graham, G.B. (TE) Diggs, Min. Gates, LA-C (TE) Conner, Pit. (RB) Enunwa, NY-J Drake, Mia. (RB) Rudolph, Min. (TE)	6 6 6 6 6 6	73 70 69 67 66 65	12.2 11.7 11.5 11.2 11.0 10.8 10.8	34 24 27 28 16 18 23	1 1 0 0 0 0
30t) 30t) 30t) 30t) 30t) 30t) 30t) 30t)	Graham, G.B. (TE) Diggs, Min. Gates, LA-C (TE) Conner, Pit. (RB) Enunwa, NY-J Drake, Mia. (RB) Rudolph, Min. (TE) Beasley, Dal.	6 6 6 6 6 6 6	73 70 69 67 66 65 65 64	12.2 11.7 11.5 11.2 11.0 10.8 10.8 10.7	34 24 27 28 16 18 23 18	1 1 0 0 0 0 0
30t) 30t) 30t) 30t) 30t) 30t) 30t) <b>30t)</b>	Graham, G.B. (TE) Diggs, Min. Gates, LA-C (TE) Conner, Pit. (RB) Enunwa, NY-J Drake, Mia. (RB) Rudolph, Min. (TE) Beasley, Dal. Ertz, Phi. (TE)	6 6 6 6 6 6 <b>6</b>	73 70 69 67 66 65 65 64 <b>57</b>	12.2 11.7 11.5 11.2 11.0 10.8 10.8 10.7 <b>9.5</b>	34 24 27 28 16 18 23 18 <b>18</b>	1 1 0 0 0 0 0 0
30t) 30t) 30t) 30t) 30t) 30t) 30t) <b>30t)</b> 30t)	Graham, G.B. (TE) Diggs, Min. Gates, LA-C (TE) Conner, Pit. (RB) Enunwa, NY-J Drake, Mia. (RB) Rudolph, Min. (TE) Beasley, Dal. <b>Ertz, Phi. (TE)</b> Njoku, Cle. (TE)	6 6 6 6 6 6 6 6	73 70 69 67 66 65 65 64 <b>57</b> 53	12.2 11.7 11.5 11.2 11.0 10.8 10.8 10.7 <b>9.5</b> 8.8	34 24 27 28 16 18 23 18 <b>18</b> 14	1 1 0 0 0 0 0 0 0
30t) 30t) 30t) 30t) 30t) 30t) 30t) <b>30t)</b> 30t) 30t) 30t)	Graham, G.B. (TE) Diggs, Min. Gates, LA-C (TE) Conner, Pit. (RB) Enunwa, NY-J Drake, Mia. (RB) Rudolph, Min. (TE) Beasley, Dal. <b>Ertz, Phi. (TE)</b> Njoku, Cle. (TE) Seferian-Jenkins, Jac.	6 6 6 6 6 6 6 (TE) 6	73 70 69 67 66 65 65 64 <b>53</b> 53	12.2 11.7 11.5 11.2 11.0 10.8 10.8 10.7 <b>9.5</b> 8.8 8.8	34 24 27 28 16 18 23 18 <b>18</b> 14 21	1 1 0 0 0 0 0 0 0 0 1
30t) 30t) 30t) 30t) 30t) 30t) 30t) 30t)	Graham, G.B. (TE) Diggs, Min. Gates, LA-C (TE) Conner, Pit. (RB) Enunwa, NY-J Drake, Mia. (RB) Rudolph, Min. (TE) Beasley, Dal. <b>Ertz, Phi. (TE)</b> Njoku, Cle. (TE) Seferian-Jenkins, Jac. Johnson, Cle. (RB)	6 6 6 6 6 6 6 (TE) 6	73 70 69 67 66 65 65 64 <b>57</b> 53 53 43	12.2 11.7 11.5 11.2 11.0 10.8 10.8 10.7 <b>9.5</b> 8.8 8.8 8.8 7.2	34 24 27 28 16 18 23 18 18 14 21 15	1 1 0 0 0 0 0 0 0 1 0
30t) 30t) 30t) 30t) 30t) 30t) 30t) 30t) 30t) 30t) 30t) 30t) 30t)	Graham, G.B. (TE) Diggs, Min. Gates, LA-C (TE) Conner, Pit. (RB) Enunwa, NY-J Drake, Mia. (RB) Rudolph, Min. (TE) Beasley, Dal. <b>Ertz, Phi. (TE)</b> Seferian-Jenkins, Jac. Johnson, Cle. (RB) <b>Agholor, Phi.</b>	6 6 6 6 6 6 6 (TE) 6	73 70 69 67 66 65 65 64 <b>57</b> 53 53 43 43	12.2 11.7 11.5 11.2 11.0 10.8 10.8 10.7 <b>9.5</b> 8.8 8.8 8.8 7.2 <b>7.0</b>	34 24 27 28 16 18 23 18 <b>18</b> 14 21	1 1 0 0 0 0 0 0 0 0 1
30t) 30t) 30t) 30t) 30t) 30t) 30t) 30t) 30t) 30t) 30t) 30t) 30t)	Graham, G.B. (TE) Diggs, Min. Gates, LA-C (TE) Conner, Pit. (RB) Enunwa, NY-J Drake, Mia. (RB) Rudolph, Min. (TE) Beasley, Dal. <b>Ertz, Phi. (TE)</b> Seferian-Jenkins, Jac. Johnson, Cle. (RB) <b>Agholor, Phi.</b> Yeldon, Jac. (RB)	6 6 6 6 6 6 6 7 6 6 7 6 6 6 6 6 6 6 6 6	73 70 69 67 66 65 65 65 65 53 53 43 43 42 37	12.2 11.7 11.5 11.2 11.0 10.8 10.8 10.7 <b>9.5</b> 8.8 8.8 7.2 <b>7.0</b> 6.2	34 24 27 28 16 18 23 18 18 14 21 15 13 10	1 1 0 0 0 0 0 0 1 0 0 0
30t) 30t) 30t) 30t) 30t) 30t) 30t) 30t) 30t) 30t) 30t) 30t) 30t)	Graham, G.B. (TE) Diggs, Min. Gates, LA-C (TE) Conner, Pit. (RB) Enunwa, NY-J Drake, Mia. (RB) Rudolph, Min. (TE) Beasley, Dal. <b>Ertz, Phi. (TE)</b> Seferian-Jenkins, Jac. Johnson, Cle. (RB) <b>Agholor, Phi.</b> Yeldon, Jac. (RB)	6 6 6 6 6 6 (TE) 6 6 <b>6</b> 8 6 6 6 6 6 6 6 6 6 6 6 6 6 6 6 6 6 6	73 70 69 67 66 65 65 64 <b>57</b> 53 53 43 43	12.2 11.7 11.5 11.2 11.0 10.8 10.8 10.7 <b>9.5</b> 8.8 8.8 8.8 7.2 <b>7.0</b>	34 24 27 28 16 18 23 18 18 14 21 15 13	1 1 0 0 0 0 0 0 1 0 0
30t) 30t) 30t) 30t) 30t) 30t) 30t) 30t)	Graham, G.B. (TE) Diggs, Min. Gates, LA-C (TE) Conner, Pit. (RB) Enunwa, NY-J Drake, Mia. (RB) Rudolph, Min. (TE) Beasley, Dal. <b>Ertz, Phi. (TE)</b> Seferian-Jenkins, Jac. Johnson, Cle. (RB) <b>Agholor, Phi.</b> Yeldon, Jac. (RB) Kelce, K.C. (TE)	6 6 6 6 6 6 6 7 6 6 7 6 6 6 6 6 6 6 6 6	73 70 69 67 66 65 65 65 65 53 53 43 43 42 37	12.2 11.7 11.5 11.2 11.0 10.8 10.8 10.7 <b>9.5</b> 8.8 8.8 7.2 <b>7.0</b> 6.2	34 24 27 28 16 18 23 18 18 14 21 15 13 10	1 1 0 0 0 0 0 0 1 0 0 0
30t) 30t) 30t) 30t) 30t) 30t) 30t) 30t) 30t) 30t) 30t) 30t) 30t) 30t)	Graham, G.B. (TE) Diggs, Min. Gates, LA-C (TE) Conner, Pit. (RB) Enunwa, NY-J Drake, Mia. (RB) Rudolph, Min. (TE) Beasley, Dal. <b>Ertz, Phi. (TE)</b> Njoku, Cle. (TE) Seferian-Jenkins, Jac. Johnson, Cle. (RB) <b>Agholor, Phi.</b> Yeldon, Jac. (RB) Kelce, K.C. (TE) Higgins, Cle.	66666666666666666666666666666666666666	73 70 69 67 66 65 65 65 53 53 43 43 43 42 37 92	12.2 11.7 11.5 11.2 11.0 10.8 10.8 10.7 <b>9.5</b> 8.8 8.8 7.2 <b>7.0</b> 6.2 18.4 17.2	34 24 27 28 16 18 23 18 18 14 21 15 13 10 29	1 1 0 0 0 0 0 0 1 0 0 0 0 0 0
30t) 30t) 30t) 30t) 30t) 30t) 30t) 30t) 30t) 30t) 30t) 30t) 50t) 50t)	Graham, G.B. (TE) Diggs, Min. Gates, LA-C (TE) Conner, Pit. (RB) Enunwa, NY-J Drake, Mia. (RB) Rudolph, Min. (TE) Beasley, Dal. <b>Ertz, Phi. (TE)</b> Njoku, Cle. (TE) Seferian-Jenkins, Jac. Johnson, Cle. (RB) <b>Agholor, Phi.</b> Yeldon, Jac. (RB) Kelce, K.C. (TE) Higgins, Cle. Cooper, Oak.	6 6 6 6 6 6 6 6 6 6 6 6 6 6 6 6 6 6 6	73 70 69 67 66 65 65 64 <b>57</b> 53 53 43 <b>42</b> 37 7 92 86 77	12.2 11.7 11.5 11.2 11.0 10.8 10.7 <b>9.5</b> 8.8 8.8 7.2 <b>7.0</b> <b>6.2</b> 18.4 17.2 15.4	34 24 27 28 16 18 23 18 14 21 15 <b>13</b> 10 29 26 36	1 1 0 0 0 0 0 0 0 0 0 0 0 0 0 0 0 0 0 0
30t) 30t) 30t) 30t) 30t) 30t) 30t) 30t) 30t) 30t) 30t) 30t) 50t) 50t) 50t)	Graham, G.B. (TE) Diggs, Min. Gates, LA-C (TE) Conner, Pit. (RB) Enunwa, NY-J Drake, Mia. (RB) Rudolph, Min. (TE) Beasley, Dal. <b>Ertz, Phi. (TE)</b> Njoku, Cle. (TE) Seferian-Jenkins, Jac. Johnson, Cle. (RB) <b>Agholor, Phi.</b> Yeldon, Jac. (RB) Kelce, K.C. (TE) Higgins, Cle. Cooper, Oak. Sanders, Den.	6 6 6 6 6 6 6 7 6 6 5 5 5 5 5 5	73 70 69 67 66 65 54 <b>57</b> 53 53 43 <b>42</b> 37 7 92 86 77 70	12.2 11.7 11.5 11.2 11.0 10.8 10.7 <b>9.5</b> 8.8 8.8 7.2 <b>7.0</b> 6.2 18.4 17.2 15.4 14.0	34 24 27 28 16 18 23 18 14 21 15 <b>13</b> 10 29 26 36 23	1 1 0 0 0 0 0 0 0 0 0 0 0 0 0 0 0 0 0 0
30t) 30t) 30t) 30t) 30t) 30t) 30t) 30t) 30t) 30t) 30t) 30t) 50t) 50t) 50t) 50t)	Graham, G.B. (TE) Diggs, Min. Gates, LA-C (TE) Conner, Pit. (RB) Enunwa, NY-J Drake, Mia. (RB) Rudolph, Min. (TE) Beasley, Dal. <b>Ertz, Phi. (TE)</b> Njoku, Cle. (TE) Seferian-Jenkins, Jac. Johnson, Cle. (RB) <b>Agholor, Phi.</b> Yeldon, Jac. (RB) Kelce, K.C. (TE) Higgins, Cle. Cooper, Oak. Sanders, Den. Hill, K.C.	6 6 6 6 6 6 6 6 7 5 5 5 5 5 5 5 5 5	73 70 69 67 66 65 64 <b>57</b> 53 53 43 <b>42</b> 37 92 86 77 70 65	12.2 11.7 11.5 11.2 11.0 10.8 10.8 10.7 <b>9.5</b> 8.8 8.8 7.2 <b>7.0</b> 6.2 18.4 17.2 15.4 14.0 13.0	34 24 27 28 16 18 23 18 18 14 21 15 10 29 26 36 23 34	1 1 0 0 0 0 0 0 0 0 0 0 0 0 0 0 0 0 0 0
30t) 30t) 30t) 30t) 30t) 30t) 30t) 30t) 30t) 30t) 30t) 30t) 30t) 50t) 50t) 50t) 50t) 50t)	Graham, G.B. (TE) Diggs, Min. Gates, LA-C (TE) Conner, Pit. (RB) Enunwa, NY-J Drake, Mia. (RB) Rudolph, Min. (TE) Beasley, Dal. <b>Ertz, Phi. (TE)</b> Njoku, Cle. (TE) Seferian-Jenkins, Jac. Johnson, Cle. (RB) <b>Agholor, Phi.</b> Yeldon, Jac. (RB) Kelce, K.C. (TE) Higgins, Cle. Cooper, Oak. Sanders, Den. Hill, K.C. Godwin, T.B.	6 6 6 6 6 6 6 6 6 7 5 5 5 5 5 5 5 5 5 5	73 70 69 67 66 65 64 <b>57</b> 53 53 43 <b>42</b> 37 92 86 77 70 65 60	12.2 11.7 11.5 11.2 11.0 10.8 10.7 <b>9.5</b> 8.8 8.8 7.2 <b>7.0</b> 6.2 18.4 17.2 15.4 14.0 13.0 12.0	34 24 27 28 16 18 23 18 18 14 21 15 <b>13</b> 10 29 26 36 23 34 20	1 1 0 0 0 0 0 0 0 0 0 0 0 0 0 0 0 0 0 0
30t) 30t) 30t) 30t) 30t) 30t) 30t) 30t) 30t) 30t) 30t) 30t) 30t) 50t) 50t) 50t) 50t) 50t) 50t)	Graham, G.B. (TE) Diggs, Min. Gates, LA-C (TE) Conner, Pit. (RB) Enunwa, NY-J Drake, Mia. (RB) Rudolph, Min. (TE) Beasley, Dal. <b>Ertz, Phi. (TE)</b> Njoku, Cle. (TE) Seferian-Jenkins, Jac. Johnson, Cle. (RB) <b>Agholor, Phi.</b> Yeldon, Jac. (RB) Kelce, K.C. (TE) Higgins, Cle. Cooper, Oak. Sanders, Den. Hill, K.C. Godwin, T.B. Sharpe, Ten.	6 6 6 6 6 6 6 6 6 7 5 5 5 5 5 5 5 5 5 5	73 70 69 67 66 65 55 53 53 43 <b>42</b> 37 92 86 67 77 70 65 60 60	12.2 11.7 11.5 11.2 11.0 10.8 10.8 10.7 <b>9.5</b> 8.8 8.8 7.2 <b>7.0</b> 6.2 18.4 17.2 15.4 14.0 13.0 12.0 12.0	34 24 27 28 16 18 23 18 18 14 21 15 <b>13</b> 10 29 26 36 23 34 20 16	1 1 0 0 0 0 0 0 0 0 0 0 0 0 0 0 0 0 0 0
30t) 30t) 30t) 30t) 30t) 30t) 30t) 30t) 30t) 30t) 30t) 30t) 30t) 50t) 50t) 50t) 50t) 50t) 50t) 50t) 50t) 50t)	Graham, G.B. (TE) Diggs, Min. Gates, LA-C (TE) Conner, Pit. (RB) Enunwa, NY-J Drake, Mia. (RB) Rudolph, Min. (TE) Beasley, Dal. <b>Ertz, Phi. (TE)</b> Njoku, Cle. (TE) Seferian-Jenkins, Jac. Johnson, Cle. (RB) <b>Agholor, Phi.</b> Yeldon, Jac. (RB) Kelce, K.C. (TE) Higgins, Cle. Cooper, Oak. Sanders, Den. Hill, K.C. Godwin, T.B. Sharpe, Ten. *Sutton, Den.	6 6 6 6 6 6 6 6 6 7 5 5 5 5 5 5 5 5 5 5	73 70 69 67 66 65 55 53 53 43 <b>42</b> 37 92 86 77 70 65 60 60 60 56	12.2 11.7 11.5 11.2 11.0 10.8 10.8 10.7 <b>9.5</b> 8.8 8.8 7.2 <b>7.0</b> 6.2 18.4 17.2 15.4 14.0 13.0 12.0 12.0 11.2	34 24 27 28 16 18 23 18 18 14 21 15 13 10 29 26 36 23 34 20 16 21	1 1 0 0 0 0 0 0 0 0 0 0 0 0 0 0 0 0 0 0
30t) 30t) 30t) 30t) 30t) 30t) 30t) 30t) 30t) 30t) 30t) 30t) 30t) 50t) 50t) 50t) 50t) 50t) 50t) 50t) 50t) 50t)	Graham, G.B. (TE) Diggs, Min. Gates, LA-C (TE) Conner, Pit. (RB) Enunwa, NY-J Drake, Mia. (RB) Rudolph, Min. (TE) Beasley, Dal. <b>Ertz, Phi. (TE)</b> Njoku, Cle. (TE) Seferian-Jenkins, Jac. Johnson, Cle. (RB) <b>Agholor, Phi.</b> Yeldon, Jac. (RB) Kelce, K.C. (TE) Higgins, Cle. Cooper, Oak. Sanders, Den. Hill, K.C. Godwin, T.B. Sharpe, Ten. *Sutton, Den. Doyle, Ind. (TE)	66666666666666666666666666666666666666	73 70 69 67 66 65 65 65 53 53 43 43 43 43 42 37 92 86 77 70 65 60 60 56 54	12.2 11.7 11.5 11.2 11.0 10.8 10.8 10.7 <b>9.5</b> 8.8 8.8 7.2 <b>7.0</b> 6.2 18.4 17.2 18.4 17.2 15.4 14.0 13.0 12.0 12.0 11.2 10.8	34 24 27 28 16 18 23 18 18 14 21 15 <b>13</b> 10 29 26 36 23 34 20 16 21 13	1 1 0 0 0 0 0 0 0 0 0 0 0 0 0 0 0 0 0 0
30t) 30t) 30t) 30t) 30t) 30t) 30t) 30t) 30t) 30t) 30t) 30t) 30t) 50t) 50t) 50t) 50t) 50t) 50t) 50t) 50t) 50t)	Graham, G.B. (TE) Diggs, Min. Gates, LA-C (TE) Conner, Pit. (RB) Enunwa, NY-J Drake, Mia. (RB) Rudolph, Min. (TE) Beasley, Dal. <b>Ertz, Phi. (TE)</b> Njoku, Cle. (TE) Seferian-Jenkins, Jac. Johnson, Cle. (RB) <b>Agholor, Phi.</b> Yeldon, Jac. (RB) Kelce, K.C. (TE) Higgins, Cle. Cooper, Oak. Sanders, Den. Hill, K.C. Godwin, T.B. Sharpe, Ten. *Sutton, Den. Doyle, Ind. (TE)	66666666666666666666666666666666666666	73 70 69 67 66 55 64 <b>57</b> 53 53 43 <b>42</b> 37 792 86 77 70 65 60 65 60 65 64 54 54	12.2 11.7 11.5 11.2 11.0 10.8 10.8 10.7 <b>9.5</b> 8.8 8.8 7.2 <b>7.0</b> 6.2 18.4 17.2 15.4 14.0 13.0 12.0 12.0 11.2	34 24 27 28 16 18 23 18 18 14 21 15 13 10 29 26 36 23 34 20 16 21	1 1 0 0 0 0 0 0 0 0 0 0 0 0 0 0 0 0 0 0
30t) 30t) 30t) 30t) 30t) 30t) 30t) 30t) 30t) 30t) 30t) 30t) 30t) 50t) 50t) 50t) 50t) 50t) 50t) 50t) 50t) 50t)	Graham, G.B. (TE) Diggs, Min. Gates, LA-C (TE) Conner, Pit. (RB) Enunwa, NY-J Drake, Mia. (RB) Rudolph, Min. (TE) Beasley, Dal. <b>Ertz, Phi. (TE)</b> Njoku, Cle. (TE) Seferian-Jenkins, Jac. Johnson, Cle. (RB) <b>Agholor, Phi.</b> Yeldon, Jac. (RB) Kelce, K.C. (TE) Higgins, Cle. Cooper, Oak. Sanders, Den. Hill, K.C. Godwin, T.B. Sharpe, Ten. *Sutton, Den. Doyle, Ind. (TE) Riddick, Det. (RB)	66666666666666666666666666666666666666	73 70 69 67 66 65 65 65 53 53 43 43 43 43 42 37 92 86 77 70 65 60 60 56 54	12.2 11.7 11.5 11.2 11.0 10.8 10.8 10.7 <b>9.5</b> 8.8 8.8 7.2 <b>7.0</b> 6.2 18.4 17.2 18.4 17.2 15.4 14.0 13.0 12.0 12.0 11.2 10.8	34 24 27 28 16 18 23 18 18 14 21 15 <b>13</b> 10 29 26 36 23 34 20 16 21 13	1 1 0 0 0 0 0 0 0 0 0 0 0 0 0 0 0 0 0 0
30t) 30t) 30t) 30t) 30t) 30t) 30t) 30t) 30t) 30t) 30t) 30t) 30t) 50t)	Graham, G.B. (TE) Diggs, Min. Gates, LA-C (TE) Conner, Pit. (RB) Enunwa, NY-J Drake, Mia. (RB) Rudolph, Min. (TE) Beasley, Dal. <b>Ertz, Phi. (TE)</b> Njoku, Cle. (TE) Seferian-Jenkins, Jac. Johnson, Cle. (RB) <b>Agholor, Phi.</b> Yeldon, Jac. (RB) Kelce, K.C. (TE) Higgins, Cle. Cooper, Oak. Sanders, Den. Hill, K.C. Godwin, T.B. Sharpe, Ten. *Sutton, Den. Doyle, Ind. (TE) Riddick, Det. (RB)	66666666666666666666666666666666666666	73 70 69 67 66 55 64 <b>57</b> 53 53 43 <b>42</b> 37 792 86 77 70 65 60 65 60 65 64 54 54	12.2 11.7 11.5 11.2 11.0 10.8 10.7 <b>9.5</b> 8.8 8.8 7.2 <b>7.0</b> <b>7.0</b> <b>7.0</b> <b>7.0</b> <b>7.0</b> <b>7.0</b> <b>7.0</b> <b>7.0</b> <b>7.0</b> <b>7.0</b> <b>7.0</b> <b>7.0</b> <b>7.0</b> <b>7.0</b> <b>7.0</b> <b>7.1</b> <b>7.1</b> <b>7.1</b> <b>7.1</b> <b>7.1</b> <b>7.1</b> <b>7.1</b> <b>7.1</b> <b>7.1</b> <b>7.1</b> <b>7.1</b> <b>7.1</b> <b>7.1</b> <b>7.1</b> <b>7.1</b> <b>7.1</b> <b>7.1</b> <b>7.1</b> <b>7.1</b> <b>7.1</b> <b>7.1</b> <b>7.1</b> <b>7.1</b> <b>7.1</b> <b>7.1</b> <b>7.1</b> <b>7.1</b> <b>7.1</b> <b>7.1</b> <b>7.1</b> <b>7.1</b> <b>7.1</b> <b>7.1</b> <b>7.1</b> <b>7.1</b> <b>7.1</b> <b>7.1</b> <b>7.1</b> <b>7.1</b> <b>7.1</b> <b>7.1</b> <b>7.1</b> <b>7.1</b> <b>7.1</b> <b>7.1</b> <b>7.1</b> <b>7.1</b> <b>7.1</b> <b>7.1</b> <b>7.1</b> <b>7.1</b> <b>7.1</b> <b>7.1</b> <b>7.1</b> <b>7.1</b> <b>7.1</b> <b>7.1</b> <b>7.1</b> <b>7.1</b> <b>7.1</b> <b>7.1</b> <b>7.1</b> <b>7.1</b> <b>7.1</b> <b>7.1</b> <b>7.1</b> <b>7.1</b> <b>7.1</b> <b>7.1</b> <b>7.1</b> <b>7.1</b> <b>7.1</b> <b>7.1</b> <b>7.1</b> <b>7.1</b> <b>7.1</b> <b>7.1</b> <b>7.1</b> <b>7.1</b> <b>7.1</b> <b>7.1</b> <b>7.1</b> <b>7.1</b> <b>7.1</b> <b>7.1</b> <b>7.1</b> <b>7.1</b> <b>7.1</b> <b>7.1</b> <b>7.1</b> <b>7.1</b> <b>7.1</b> <b>7.1</b> <b>7.1</b> <b>7.1</b> <b>7.1</b> <b>7.1</b> <b>7.1</b> <b>7.1</b> <b>7.1</b> <b>7.1</b> <b>7.1</b> <b>7.1</b> <b>7.1</b> <b>7.1</b> <b>7.1</b> <b>7.1</b> <b>7.1</b> <b>7.1</b> <b>7.1</b> <b>7.1</b> <b>7.1</b> <b>7.1</b> <b>7.1</b> <b>7.1</b> <b>7.1</b> <b>7.1</b> <b>7.1</b> <b>7.1</b> <b>7.1</b> <b>7.1</b> <b>7.1</b> <b>7.1</b> <b>7.1</b> <b>7.1</b> <b>7.1</b> <b>7.1</b> <b>7.1</b> <b>7.1</b> <b>7.1</b> <b>7.1</b> <b>7.1</b> <b>7.1</b> <b>7.1</b> <b>7.1</b> <b>7.1</b> <b>7.1</b> <b>7.1</b> <b>7.1</b> <b>7.1</b> <b>7.1</b> <b>7.1</b> <b>7.1</b> <b>7.1</b> <b>7.1</b> <b>7.1</b> <b>7.1</b> <b>7.1</b> <b>7.1</b> <b>7.1</b> <b>7.1</b> <b>7.1</b> <b>7.1</b> <b>7.1</b> <b>7.1</b> <b>7.1</b> <b>7.1</b> <b>7.1</b> <b>7.1</b> <b>7.1</b> <b>7.1</b> <b>7.1</b> <b>7.1</b> <b>7.1</b> <b>7.1</b> <b>7.1</b> <b>7.1</b> <b>7.1</b> <b>7.1</b> <b>7.1</b> <b>7.1</b> <b>7.1</b> <b>7.1</b> <b>7.1</b> <b>7.1</b> <b>7.1</b> <b>7.1</b> <b>7.1</b> <b>7.1</b> <b>7.1</b> <b>7.1</b> <b>7.1</b> <b>7.1</b> <b>7.1</b> <b>7.1</b> <b>7.1</b> <b>7.1</b> <b>7.1</b> <b>7.1</b> <b>7.1</b> <b>7.1</b> <b>7.1</b> <b>7.1</b> <b>7.1</b> <b>7.1</b> <b>7.1</b> <b>7.1</b> <b>7.1</b> <b>7.1</b> <b>7.1</b> <b>7.1</b> <b>7.1</b> <b>7.1</b> <b>7.1</b> <b>7.1</b> <b>7.1</b> <b>7.1</b> <b>7.1</b> <b>7.1</b> <b>7.1</b> <b>7.1</b> <b>7.1</b> <b>7.1</b> <b>7.1</b> <b>7.1</b> <b>7.1</b> <b>7.1</b> <b>7.1</b> <b>7.1</b> <b>7.1</b> <b>7.1</b> <b>7.1</b> <b>7.1</b> <b>7.1</b> <b>7.1</b> <b>7.1</b> <b>7.1</b> <b>7.1</b> <b>7.1</b> <b>7.1</b> <b>7.1</b> <b>7.17.1</b> <b>7.1</b> <b>7.1</b> <b>7.1</b> <b>7.1</b> <b>7.1</b> <b>7.1</b> <b>7.1</b> <b>7.1</b> <b>7.1</b> <b>7.1</b> <b>7.1</b> <b>7.1</b> <b>7.1</b> <b>7.1</b> <b>7.1</b> <b>7.1</b> <b>7.1</b> <b>7.1</b> <b>7.1</b> <b>7.1</b> <b>7.1</b> <b>7.1</b> <b>7.1</b> <b>7.1</b> <b>7.1</b> <b>7.1</b> <b>7.1</b> <b>7.1</b> <b>7.1</b> <b>7.1</b> <b>7.1</b> <b>7.1</b> <b>7.1</b> <b>7.1</b> <b>7.1</b> <b>7.1</b> <b>7.1</b> <b>7.1</b> <b>7.1</b> <b>7.1</b> <b>7.1</b> <b>7.1</b> <b>7.1</b> <b>7.1</b> <b>7.1</b> <b>7.1</b> <b>7.1</b> <b>7.1</b> <b>7.1</b> <b>7.1</b> <b>7.1</b> <b>7.1</b> <b>7.1</b> <b>7.1</b> <b>7.1</b> <b>7.1</b> <b>7.1</b> <b>7.1</b> <b>7.1</b> <b>7.1</b> <b>7.1</b> <b>7.1</b> <b>7.1</b> <b>7.1</b> <b>7.1</b> <b>7.1</b> <b>7.1</b> <b>7.1</b> <b>7.1</b> <b>7.1</b> <b>7.1</b> <b>7.1</b> <b>7.1</b> <b>7.17.1</b> <b>7.17.17.17.17.17.17.17.1</b>	34 24 27 28 16 18 23 18 14 21 15 <b>13</b> 10 29 26 36 23 34 20 16 21 13 20	1 1 0 0 0 0 0 0 0 0 0 0 0 0 0 0 0 0 0 0
30t) 30t) 30t) 30t) 30t) 30t) 30t) 30t) 30t) 30t) 30t) 30t) 30t) 30t) 50t)	Graham, G.B. (TE) Diggs, Min. Gates, LA-C (TE) Conner, Pit. (RB) Enunwa, NY-J Drake, Mia. (RB) Rudolph, Min. (TE) Beasley, Dal. <b>Ertz, Phi. (TE)</b> Njoku, Cle. (TE) Seferian-Jenkins, Jac. Johnson, Cle. (RB) <b>Agholor, Phi.</b> Yeldon, Jac. (RB) Kelce, K.C. (TE) Higgins, Cle. Cooper, Oak. Sanders, Den. Hill, K.C. Godwin, T.B. Sharpe, Ten. *Sutton, Den. Doyle, Ind. (TE) Riddick, Det. (RB) Fitzgerald, Ariz Treadwell, Min.	6 6 6 6 6 6 6 6 7 5 5 5 5 5 5 5 5 5 5 5	73 70 69 67 66 55 64 <b>57</b> 53 53 43 <b>42</b> 37 79 26 77 70 65 60 60 65 60 60 56 4 54 52 51	$\begin{array}{c} 12.2\\ 11.7\\ 11.5\\ 11.2\\ 11.0\\ 10.8\\ 10.7\\ \textbf{9.5}\\ \textbf{8.8}\\ \textbf{8.8}\\ \textbf{7.2}\\ \textbf{7.0}\\ \textbf{6.2}\\ \textbf{18.4}\\ \textbf{17.2}\\ \textbf{15.4}\\ \textbf{10.2}\\ \textbf{10.8}\\ \textbf{10.4}\\ \textbf{10.2}\\ \end{array}$	34 24 27 28 16 18 23 18 14 21 15 10 29 26 36 23 34 20 16 21 13 20 16 14t	1 1 0 0 0 0 0 0 0 0 0 0 0 0 0 0 0 0 0 0
30t) 30t) 30t) 30t) 30t) 30t) 30t) 30t) 30t) 30t) 30t) 30t) 30t) 30t) 50t)	Graham, G.B. (TE) Diggs, Min. Gates, LA-C (TE) Conner, Pit. (RB) Enunwa, NY-J Drake, Mia. (RB) Rudolph, Min. (TE) Beasley, Dal. <b>Ertz, Phi. (TE)</b> Njoku, Cle. (TE) Seferian-Jenkins, Jac. Johnson, Cle. (RB) <b>Agholor, Phi.</b> Yeldon, Jac. (RB) Kelce, K.C. (TE) Higgins, Cle. Cooper, Oak. Sanders, Den. Hill, K.C. Godwin, T.B. Sharpe, Ten. *Sutton, Den. Doyle, Ind. (TE) Riddick, Det. (RB) Fitzgerald, Ariz Treadwell, Min. Engram, NY-G (TE)	66666666666666666666666666666666666666	73 70 69 67 66 55 64 <b>57</b> 53 53 43 <b>42</b> 37 92 86 77 70 65 60 60 56 54 54 52 51 50	$\begin{array}{c} 12.2\\ 11.7\\ 11.5\\ 11.2\\ 11.0\\ 10.8\\ 10.8\\ 10.7\\ \textbf{9.5}\\ \textbf{8.8}\\ \textbf{8.8}\\ \textbf{7.2}\\ \textbf{7.0}\\ \textbf{6.2}\\ \textbf{18.4}\\ \textbf{17.2}\\ \textbf{15.4}\\ 17.2\\ \textbf{15.4}\\ 14.0\\ 13.0\\ 12.0\\ 12.0\\ 11.2\\ 10.8\\ 10.8\\ 10.4\\ 10.2\\ 10.0\\ \end{array}$	34 24 27 28 16 18 23 18 14 21 15 10 29 26 36 23 34 20 16 21 13 20 16 14t 18t	1 1 1 0 0 0 0 0 0 0 0 0 0 0 0 0
30t) 30t) 30t) 30t) 30t) 30t) 30t) 30t) 30t) 30t) 30t) 30t) 30t) 30t) 30t) 50t)	Graham, G.B. (TE) Diggs, Min. Gates, LA-C (TE) Conner, Pit. (RB) Enunwa, NY-J Drake, Mia. (RB) Rudolph, Min. (TE) Beasley, Dal. <b>Ertz, Phi. (TE)</b> Njoku, Cle. (TE) Seferian-Jenkins, Jac. Johnson, Cle. (RB) <b>Agholor, Phi.</b> Yeldon, Jac. (RB) Kelce, K.C. (TE) Higgins, Cle. Cooper, Oak. Sanders, Den. Hill, K.C. Godwin, T.B. Sharpe, Ten. *Sutton, Den. Doyle, Ind. (TE) Riddick, Det. (RB) Fitzgerald, Ariz Treadwell, Min. Engram, NY-G (TE)	66666666666666666666666666666666666666	73 70 69 67 66 55 64 <b>57</b> 53 53 53 43 <b>42</b> 37 92 86 77 70 65 60 60 56 54 54 52 51 50 50	$\begin{array}{c} 12.2\\ 11.7\\ 11.5\\ 11.2\\ 11.0\\ 10.8\\ 10.7\\ \textbf{9.5}\\ \textbf{8.8}\\ \textbf{8.8}\\ \textbf{7.2}\\ \textbf{7.0}\\ \textbf{6.2}\\ \textbf{18.4}\\ 17.2\\ \textbf{15.4}\\ 14.0\\ 13.0\\ 12.0\\ 12.0\\ 12.0\\ 11.2\\ 10.8\\ 10.8\\ 10.4\\ 10.2\\ 10.0\\ 10.0\\ 10.0\\ \end{array}$	34 24 27 28 16 18 23 18 14 21 15 <b>13</b> 10 29 26 36 23 34 20 16 21 13 20 16 14t 18t 14	1 1 0 0 0 0 0 0 0 0 0 0 0 0 0
30t) 30t) 30t) 30t) 30t) 30t) 30t) 30t) 30t) 30t) 30t) 30t) 30t) 30t) 30t) 30t) 50t)	Graham, G.B. (TE) Diggs, Min. Gates, LA-C (TE) Conner, Pit. (RB) Enunwa, NY-J Drake, Mia. (RB) Rudolph, Min. (TE) Beasley, Dal. <b>Ertz, Phi. (TE)</b> Njoku, Cle. (TE) Seferian-Jenkins, Jac. Johnson, Cle. (RB) <b>Agholor, Phi.</b> Yeldon, Jac. (RB) Kelce, K.C. (TE) Higgins, Cle. Cooper, Oak. Sanders, Den. Hill, K.C. Godwin, T.B. Sharpe, Ten. *Sutton, Den. Doyle, Ind. (TE) Riddick, Det. (RB) Fitzgerald, Ariz Treadwell, Min. Engram, NY-G (TE) Snead, Bal. Smith-Schuster, Pit.	6 6 6 6 6 6 6 6 6 6 6 6 6 6 6 6 6 7 5 5 5 5	73 70 69 67 66 55 64 <b>57</b> 53 53 43 <b>42</b> 37 92 86 67 77 70 65 60 60 60 56 54 54 54 52 51 50 50 45	$\begin{array}{c} 12.2\\ 11.7\\ 11.5\\ 11.2\\ 11.0\\ 10.8\\ 10.7\\ \textbf{9.5}\\ \textbf{8.8}\\ \textbf{8.8}\\ \textbf{7.2}\\ \textbf{7.0}\\ \textbf{6.2}\\ 18.4\\ 17.2\\ 15.4\\ 17.2\\ 15.4\\ 14.0\\ 13.0\\ 12.0\\ 12.0\\ 11.2\\ 10.8\\ 10.8\\ 10.4\\ 10.2\\ 10.0\\ 10.0\\ 9.0\\ \end{array}$	34 24 27 28 16 18 23 18 14 21 15 <b>13</b> 10 29 26 36 23 34 20 16 21 13 20 16 14t 18t 14 27	1 1 0 0 0 0 0 0 0 0 0 0 0 0 0
30t) 30t) 30t) 30t) 30t) 30t) 30t) 30t) 30t) 30t) 30t) 30t) 30t) 30t) 30t) 30t) 50t)	Graham, G.B. (TE) Diggs, Min. Gates, LA-C (TE) Conner, Pit. (RB) Enunwa, NY-J Drake, Mia. (RB) Rudolph, Min. (TE) Beasley, Dal. <b>Ertz, Phi. (TE)</b> Njoku, Cle. (TE) Seferian-Jenkins, Jac. Johnson, Cle. (RB) <b>Agholor, Phi.</b> Yeldon, Jac. (RB) Kelce, K.C. (TE) Higgins, Cle. Cooper, Oak. Sanders, Den. Hill, K.C. Godwin, T.B. Sharpe, Ten. *Sutton, Den. Doyle, Ind. (TE) Riddick, Det. (RB) Fitzgerald, Ariz Treadwell, Min. Engram, NY-G (TE) Snead, Bal. Smith-Schuster, Pit. Taylor, Ten.	66666666666666666666666666666666666666	73 70 69 67 66 65 53 53 53 43 <b>42</b> 37 92 86 67 77 70 65 60 60 60 56 54 54 52 51 50 50 50 45 37	$\begin{array}{c} 12.2\\ 11.7\\ 11.5\\ 11.2\\ 11.0\\ 10.8\\ 10.7\\ \textbf{9.5}\\ \textbf{8.8}\\ \textbf{8.8}\\ \textbf{7.2}\\ \textbf{7.0}\\ \textbf{6.2}\\ \textbf{18.4}\\ \textbf{17.2}\\ \textbf{15.4}\\ 17.2\\ \textbf{15.4}\\ 14.0\\ 13.0\\ 12.0\\ 11.2\\ 10.8\\ 10.8\\ 10.4\\ 10.2\\ 10.0\\ 10.0\\ \textbf{9.0}\\ \textbf{7.4}\\ \end{array}$	34 24 27 28 16 18 23 18 14 21 15 <b>13</b> 10 29 26 36 23 34 20 16 21 13 20 16 14t 18t 14 27 10	1 1 0 0 0 0 0 0 0 0 0 0 0 0 0
30t) 30t) 30t) 30t) 30t) 30t) 30t) 30t) 30t) 30t) 30t) 30t) 30t) 30t) 30t) 50t)	Graham, G.B. (TE) Diggs, Min. Gates, LA-C (TE) Conner, Pit. (RB) Enunwa, NY-J Drake, Mia. (RB) Rudolph, Min. (TE) Beasley, Dal. <b>Ertz, Phi. (TE)</b> Njoku, Cle. (TE) Seferian-Jenkins, Jac. Johnson, Cle. (RB) <b>Agholor, Phi.</b> Yeldon, Jac. (RB) Kelce, K.C. (TE) Higgins, Cle. Cooper, Oak. Sanders, Den. Hill, K.C. Godwin, T.B. Sharpe, Ten. *Sutton, Den. Doyle, Ind. (TE) Riddick, Det. (RB) Fitzgerald, Ariz Treadwell, Min. Engram, NY-G (TE) Snead, Bal. Smith-Schuster, Pit. Taylor, Ten.	66666666666666666666666666666666666666	73 70 69 67 66 65 53 53 43 <b>42</b> 37 92 86 77 70 65 60 60 56 54 54 52 51 50 50 45 37 32	$\begin{array}{c} 12.2\\ 11.7\\ 11.5\\ 11.2\\ 11.0\\ 10.8\\ 10.7\\ \textbf{9.5}\\ \textbf{8.8}\\ \textbf{8.8}\\ \textbf{7.2}\\ \textbf{7.0}\\ \textbf{6.2}\\ \textbf{18.4}\\ 17.2\\ \textbf{15.4}\\ \textbf{17.2}\\ 15.4\\ \textbf{14.0}\\ 13.0\\ 12.0\\ 12.0\\ 11.2\\ 10.8\\ 10.4\\ \textbf{10.2}\\ 10.8\\ 10.4\\ \textbf{10.2}\\ 10.0\\ \textbf{9.0}\\ \textbf{7.4}\\ \textbf{6.4}\\ \end{array}$	34 24 27 28 16 18 23 18 14 21 15 <b>13</b> 10 29 26 36 23 34 20 16 21 13 20 16 14t 14 27 10 9	1 1 1 0 0 0 0 0 0 0 0 0 0 0 0 0
30t) 30t) 30t) 30t) 30t) 30t) 30t) 30t) 30t) 30t) 30t) 30t) 30t) 30t) 30t) 50t)	Graham, G.B. (TE) Diggs, Min. Gates, LA-C (TE) Conner, Pit. (RB) Enunwa, NY-J Drake, Mia. (RB) Rudolph, Min. (TE) Beasley, Dal. <b>Ertz, Phi. (TE)</b> Njoku, Cle. (TE) Seferian-Jenkins, Jac. Johnson, Cle. (RB) <b>Agholor, Phi.</b> Yeldon, Jac. (RB) Kelce, K.C. (TE) Higgins, Cle. Cooper, Oak. Sanders, Den. Hill, K.C. Godwin, T.B. Sharpe, Ten. *Sutton, Den. Doyle, Ind. (TE) Riddick, Det. (RB) Fitzgerald, Ariz Treadwell, Min. Engram, NY-G (TE) Snead, Bal. Smith-Schuster, Pit. Taylor, Ten. Cohen, Chi. (RB) *Callaway, Cle.	66666666666666666666666666666666666666	73 70 69 67 66 55 64 <b>57</b> 53 53 53 43 <b>42</b> 37 70 65 60 65 60 65 60 65 64 54 52 51 50 50 50 50 50 29 29	$\begin{array}{c} 12.2\\ 11.7\\ 11.5\\ 11.2\\ 11.0\\ 10.8\\ 10.7\\ \textbf{9.5}\\ \textbf{8.8}\\ \textbf{8.8}\\ \textbf{7.2}\\ \textbf{7.2}\\ \textbf{7.2}\\ \textbf{7.2}\\ \textbf{7.2}\\ \textbf{14.0}\\ 13.0\\ 12.0\\ 13.0\\ 12.0\\ 11.2\\ 10.8\\ 10.8\\ 10.4\\ 10.2\\ 10.0\\ 10.0\\ 10.0\\ 10.0\\ \textbf{9.0}\\ \textbf{7.4}\\ \textbf{6.4}\\ \textbf{5.8} \end{array}$	34 24 27 28 16 18 23 18 14 21 15 13 10 29 26 36 23 34 20 16 21 13 20 16 14t 18t 14 27 10 9 18	1 1 1 0 0 0 0 0 0 0 0 0 0 0 0 0
30t) 30t) 30t) 30t) 30t) 30t) 30t) 30t) 30t) 30t) 30t) 30t) 30t) 30t) 30t) 30t) 50t)	Graham, G.B. (TE) Diggs, Min. Gates, LA-C (TE) Conner, Pit. (RB) Enunwa, NY-J Drake, Mia. (RB) Rudolph, Min. (TE) Beasley, Dal. <b>Ertz, Phi. (TE)</b> Njoku, Cle. (TE) Seferian-Jenkins, Jac. Johnson, Cle. (RB) <b>Agholor, Phi.</b> Yeldon, Jac. (RB) Kelce, K.C. (TE) Higgins, Cle. Cooper, Oak. Sanders, Den. Hill, K.C. Godwin, T.B. Sharpe, Ten. *Sutton, Den. Doyle, Ind. (TE) Riddick, Det. (RB) Fitzgerald, Ariz Treadwell, Min. Engram, NY-G (TE) Snead, Bal. Smith-Schuster, Pit. Taylor, Ten. Cohen, Chi. (RB) *Callaway, Cle.	66666666666666666666666666666666666666	73 70 69 67 66 55 64 <b>57</b> 53 53 43 <b>42</b> 37 79 286 77 70 65 60 60 65 60 60 65 64 54 52 51 50 50 50 50 50 52 51 22 9 25	$\begin{array}{c} 12.2\\ 11.7\\ 11.5\\ 11.2\\ 11.0\\ 10.8\\ 10.7\\ \textbf{9.5}\\ \textbf{8.8}\\ \textbf{8.8}\\ \textbf{7.2}\\ \textbf{7.0}\\ \textbf{6.2}\\ \textbf{17.2}\\ \textbf{18.4}\\ 17.2\\ \textbf{15.4}\\ 17.2\\ \textbf{15.4}\\ 17.2\\ \textbf{15.4}\\ 17.2\\ \textbf{15.4}\\ 17.2\\ \textbf{15.4}\\ 17.2\\ \textbf{10.0}\\ 12.0\\ \textbf{12.0}\\ 12.0\\ \textbf{12.0}\\ 12.0\\ \textbf{10.2}\\ \textbf{10.8}\\ \textbf{10.4}\\ \textbf{10.2}\\ \textbf{10.8}\\ \textbf{10.4}\\ \textbf{10.2}\\ \textbf{10.0}\\ \textbf{10.0}\\ \textbf{10.0}\\ \textbf{10.0}\\ \textbf{10.4}\\ \textbf{5.8}\\ \textbf{5.0}\\ \end{array}$	34 24 27 28 16 18 23 18 14 21 15 10 29 26 36 23 34 20 16 21 13 20 16 14t 18t 14 27 10 9 18 7	1 1 0 0 0 0 0 0 0 0 0 0 0 0 0 0 0 0 0 0
30t) 30t) 30t) 30t) 30t) 30t) 30t) 30t) 30t) 30t) 30t) 30t) 30t) 30t) 30t) 50t)	Graham, G.B. (TE) Diggs, Min. Gates, LA-C (TE) Conner, Pit. (RB) Enunwa, NY-J Drake, Mia. (RB) Rudolph, Min. (TE) Beasley, Dal. <b>Ertz, Phi. (TE)</b> Njoku, Cle. (TE) Seferian-Jenkins, Jac. Johnson, Cle. (RB) <b>Agholor, Phi.</b> Yeldon, Jac. (RB) Kelce, K.C. (TE) Higgins, Cle. Cooper, Oak. Sanders, Den. Hill, K.C. Godwin, T.B. Sharpe, Ten. *Sutton, Den. Doyle, Ind. (TE) Riddick, Det. (RB) Fitzgerald, Ariz Treadwell, Min. Engram, NY-G (TE) Snead, Bal. Smith-Schuster, Pit. Taylor, Ten. Cohen, Chi. (RB) *Callaway, Cle.	66666666666666666666666666666666666666	73 70 69 67 66 55 64 <b>57</b> 53 53 53 43 <b>42</b> 37 70 65 60 65 60 65 60 65 64 54 52 51 50 50 50 50 50 29 29	$\begin{array}{c} 12.2\\ 11.7\\ 11.5\\ 11.2\\ 11.0\\ 10.8\\ 10.7\\ \textbf{9.5}\\ \textbf{8.8}\\ \textbf{8.8}\\ \textbf{7.2}\\ \textbf{7.2}\\ \textbf{7.2}\\ \textbf{7.2}\\ \textbf{7.2}\\ \textbf{14.0}\\ 13.0\\ 12.0\\ 13.0\\ 12.0\\ 11.2\\ 10.8\\ 10.8\\ 10.4\\ 10.2\\ 10.0\\ 10.0\\ 10.0\\ 10.0\\ \textbf{9.0}\\ \textbf{7.4}\\ \textbf{6.4}\\ \textbf{5.8} \end{array}$	34 24 27 28 16 18 23 18 14 21 15 13 10 29 26 36 23 34 20 16 21 13 20 16 14t 18t 14 27 10 9 18	1 1 1 0 0 0 0 0 0 0 0 0 0 0 0 0

## NFL / LEADING SCORERS, NONKICKERS

NEL /	LEADING SCORERS, NONKICH						
	Player, Team		Rush	Rec	Ret	X2	Pts
1)	Gurley, LA-R (RB)	9	7	2	0	2	58
2t)	Gordon, LA-C (RB)	6	3	3	0	2	40
2t)	Kamara, N.O. (RB)	6	5	1	0	2	40
4)	*Ridley, Atl. (WR)	6	0	6	0	0	36
5)	Conner, Pit. (RB)	5	5	0	0	2	34
6t)	*Barkley, NY-G (RB)	5	3	2	0	0	30
5t)	Brown, Pit. (WR)	5	0	5	0	0	30
6t)	Crowell, NY-J (RB)	5	5	0	0	0	30
St)	Ebron, Ind. (TE)	5	0	5	0	0	30
6t)	Green, Cin. (WR)	5	0	5	0	0	30
	Hunt, K.C. (RB)	5	4	1	0	0	30
	Hyde, Cle. (RB)	5	5	0	0	0	30
St)	Johnson, Ariz (RB)	5	4	1	0	0	30
St)	Kupp, LA-R (WR)	5	0	5	0	0	30
St)	White, N.E. (RB)	5	1	4	0	0	30
6t)	D. Adams, G.B. (WR)	4	0	4	0	0	24
.6t)	Allen, Bal. (RB)	4	3	1	0	0	24
.6t)	Grant, Mia. (WR)	4	0	2	2	0	24
L6t)	Hill, K.C. (WR)	4	0	3	1	0	24
L6t)	Lockett, Sea. (WR)	4	0	4	0	0	24
∟6t)	Yeldon, Jac. (RB)	4	1	3	0	0	24
22t)	Ajayi, Phi. (RB)	3		0	0	1	20
	Diggs, Min. (WR)	3	0	3	0	1	20
	J. Nelson, Oak. (WR)	3	0	3	0	1	20
25t)	*Allen, Buf. (QB)	3	3	0	0	0	18
25t)	R. Anderson, NY-J (WR)	3	0	3	0	0	18
5t)	Bernard, Cin. (RB)	3	3	0	0	0	18
5t)	J. Brown, Bal. (WR)	3	0	3	0	0	18
25t)	Collins, Bal. (RB)	3	2	1	0	0	18
25t)	M. Davis, Sea. (RB)	3	3	0	0	0	18
25t)	Ekeler, LA-C (RB)	3	0	3	0	0	18
25t)	Elliott, Dal. (RB)	3	2	1	0	0	18
25t)	M. Evans, T.B. (WR)	3	0	3	0	0	18
25t)	*Freeman, Den. (RB)	3	3	0	0	0	18
25t)	W. Fuller, Hou. (WR)	3	0	3	0	0	18
	Godwin, T.B. (WR)	3	0	3	0	0	18
25t)	Golladay, Det. (WR)	3	0	3	0	0	18
	*Hines, Ind. (RB)	3	1	2	0	0	18
25t)	Jackson, T.B. (WR)	3	0	3	0	0	18
25t)	M. Jones, Det. (WR)	3	0	3	0	0	18
	Kelce, K.C. (TE)	3	0	3	0	0	18
	Lynch, Oak. (RB)	3	3	0	0	0	18
	Newton, Car. (QB)	3	3	0	0	0	18
	Peterson, Was. (RB)	3	3	0	0	0	18
	Stills, Mia. (WR)	3	0	3	0	0	18
	Tate, Det. (WR)	3	0	3	0	0	18
	Thielen, Min. (WR)	3	Ũ	3	0	Ő	18
	Thomas, N.O. (WR)	3	Ũ	3	0	Ő	18
	M. Williams, LA-C (WR)	3	Õ	3	0	0	18
	Woods, LA-R (WR)	3	0	3	0	0	18
200)	moodo, his is (with)	5	0	5	0	0	τU

# NFL / LEADING SCORERS, KICKERSRank Player, TeamPATFGPct LongPts1)Fairbairn, Hou.10/1013/16.81354492)Tucker, Bal.12/1212/14.85755483)Succop, Ten.6/613/14.92954454)Butker, K.C.22/227/71.00046435t)Crosby, G.B.8/1011/16.68852415t)Lutz, N.O.11/1110/11.90949415t)Prater, Det.14/149/12.75043418)Rosas, NY-G7/711/111.00053409t)Bullock, Cin.18/187/9.77851399t)Maher, Dal.6/611/12.91750399t)Maher, Dal.6/611/12.91750399t)Mayers, NY-J12/139/10.90055399t)Parkey, Chi.12/129/10.900503913t)Gould, S.F.8/910/11.909453815)Gostkowski, N.E.16/67/8.875463716)Sturgis, LA-C8/129/12.750493517t)Lambo, Jac.10/108/81.000543419t)Bryant, Atl.12/137/71.000553319t)Ell NFL / LEADING SCORERS, KICKERS 19ty Blyant, Act. 12/13 17/10 1000 33 33 19t Elliott, Phi. 9/9 8/10 800 37 33 21t) Gano, Car. 11/11 7/7 1.000 63 32 21t) Janikowski, Sea. 14/14 6/9 .667 56 32 23) Catanzaro, T.B. 13/14 5/6 .833 36 28 24) Hauschka, Buf. 6/6 7/8 .875 50 27 25) Boswell, Pit. 14/17 3/6 .500 39 23 26t) Bailey, Min. 4/4 6/8 .750 52 22 26t) Nugent, Oak. 7/7 5/6 .833 49 22 26t) Nugent, Oak. 4/5 6/6 1.000 52 22 29t) \*Joseph, Cle. 3/4 6/7 .857 45 21 29t) \*Sanders, Mia. 12/13 3/3 1.000 42 21 30) Yacken, LA-R 10/10 1/3 .333 34 13 31 McCrane, Oak. 5/5 4/7

#### NFL / TOUCHBACKS ON KICKOFFS

TOUCHDACKS ON KICKUFFS	
Player, Team	TΒ
Butker, K.C.	24
Myers, NY-J	24
Bullock, Cin.	21
Fairbairn, Hou.	21
Parkey, Chi.	20
Pinion, S.F.	20
Bosher, Atl.	19
Elliott, Phi.	19
Succop, Ten.	19
Catanzaro, T.B.	18
Crosby, G.B.	18
Gano, Car.	18
Gostkowski, N.E.	17
Lutz, N.O.	17
Rosas, NY-G	17
*Sanders, Mia.	17
	17
	16
Maher, Dal.	16
Sanchez, Ind.	16
	16
Boswell, Pit.	15
*Joseph, Cle.	15
McManus, Den.	15
1 ,	13
	13
	11
	10
	9
	9
	8
	7
	7
Nugent, Oak.	6
Gonzalez, Cle.	5
	Player, Team Butker, K.C. Myers, NY-J Bullock, Cin. Fairbairn, Hou. Parkey, Chi. Pinion, S.F. Bosher, Atl. Elliott, Phi. Succop, Ten. Catanzaro, T.B. Crosby, G.B. Gano, Car. Gostkowski, N.E. Lutz, N.O. Rosas, NY-G *Sanders, Mia. Tucker, Bal. Lambo, Jac. Maher, Dal. Sanchez, Ind. Sturgis, LA-C Boswell, Pit. *Joseph, Cle. McManus, Den. Hopkins, Was. Martin, Det. Ficken, LA-R Hauschka, Buf. *Carlson, Min. Janikowski, Sea. Zuerlein, LA-R Bailey, Min. Dawson, Ariz Nugent, Oak.

36t)	*McCrane	e, Oak.	3
36t)	Santos,	LA-R	3
38)	Hekker,	LA-R	2

# NFL / MOST YARDS FROM SCRIMMAGE

NEL	/ MOST TARDS FROM SCRIMMAGE		- · · ·		_			-	
			Total	_		shing	·		eiving
	Player, Team		Att+Rec	-					-
1)	Gurley, LA-R (RB)	645	120			101		230	19 12.1
2)	Elliott, Dal. (RB)	635	115	5.5	480		5.2	155	22 7.0
3)	Kamara, N.O. (RB)	611	91	6.7	275			336	35 9.6
4)	Gordon, LA-C (RB)	595	101	5.9	334		4.6	261	28 9.3
5)	Thielen, Min. (WR)	589		12.5	0	0		589	47 12.5
6)	Hopkins, Hou. (WR)	587		14.7	-7		-7.0	594	39 15.2
7)	*Barkley, NY-G (RB)	582	102	5.7	308	71	4.3	274	31 8.8
8)	Conner, Pit. (RB)	581	106	5.5	342	84	4.1	239	22 10.9
9)	J. Jones, Atl. (WR)	575	35	16.4	11	1	11.0	564	34 16.6
10)	McCaffrey, Car. (RB)	521	90	5.8	329	63	5.2	192	27 7.1
11)	Woods, LA-R (WR)	487	35	13.9	72	6	12.0	415	29 14.3
12)	Beckham, NY-G (WR)	471	42	11.2	9	3	3.0	462	39 11.8
13)	Cooks, LA-R (WR)	468	28	16.7	16	2	8.0	452	26 17.4
14)	Hill, K.C. (WR)	462	34	13.6	37	7	5.3	425	27 15.7
15)	Breida, S.F. (RB)	459	60	7.7	369	49	7.5	90	11 8.2
16)	Yeldon, Jac. (RB)	452	81	5.6	258	59	4.4	194	22 8.8
17)	Kupp, LA-R (WR)	451	33	13.7	13	3	4.3	438	30 14.6
18)	Smith-Schuster, Pit. (WR)	450	35	12.9	0	0		450	35 12.9
19)	Thomas, N.O. (WR)	445	42	10.6	0	0		445	42 10.6
20)	Hunt, K.C. (RB)	442	98	4.5	376	93	4.0	66	5 13.2
21)	Tate, Det. (WR)	440	34	12.9	9	1	9.0	431	33 13.1
22)	Sanders, Den. (WR)	439		12.5	53	2	26.5	386	33 11.7
23)	Ertz, Phi. (TE)	437	41	10.7	0	0		437	41 10.7
24)	Diggs, Min. (WR)	436		10.6	34	4	8.5	402	37 10.9
25)	Golladay, Det. (WR)	428		15.9	0	0		428	27 15.9
	Crowell, NY-J (RB)	426	63	6.8	390	57	6.8	36	6 6.0
	M. Evans, T.B. (WR)	426		14.7	0	0		426	29 14.7
28)	D. Adams, G.B. (WR)	425		11.5	0	0		425	37 11.5
29)	Jackson, T.B. (WR)	424		24.9	0	0		424	17 24.9
30)	Ekeler, LA-C (RB)	410	48	8.5	203	34	6.0	207	14 14.8
31)	Green, Cin. (WR)	409		15.7	0	0		409	26 15.7
32)	Kelce, K.C. (TE)	407		14.5	0	0		407	28 14.5
33)	Lynch, Oak. (RB)	401	89	4.5	331	77	4.3	70	12 5.8
34)	J. Brown, Bal. (WR)	400		19.0	4	2	2.0	396	19 20.8
35)	Kittle, S.F. (TE)	399		17.3	0	0		399	23 17.3
36)	Boyd, Cin. (WR)	398		12.8	5	1	5.0	393	30 13.1
37)	*Lindsay, Den. (RB)	393	65	6.0	328	57	5.8	65	8 8.1
38)	Cook, Oak. (TE)	390		13.0	0	0		390	30 13.0
39)	Landry, Cle. (WR)	381		13.1	0	0		381	29 13.1
40)	White, N.E. (RB)	380	55		110	23	4.8	270	32 8.4
	Allen, LA-C (WR)	377		11.4	5	1	5.0	372	32 11.6
	Hyde, Cle. (RB)	377	106			100	3.5	29	6 4.8
43)	Brown, Pit. (WR)	373		10.7	0	0		373	35 10.7
44)	Powell, NY-J (RB)	369	69	5.3	264	59	4.5	105	10 10.5
45)	Johnson, Ariz (RB)	362	89		242	74	3.3	120	15 8.0
46)	C. Davis, Ten. (WR)	361		13.9	0	0		361	26 13.9
47)	Lockett, Sea. (WR)	358		16.3	11	2	5.5	347	20 17.4
	Carson, Sea. (RB)	354	70		293		4.6	61	6 10.2
	*Johnson, Det. (RB)	354	63		286		5.7	68	13 5.2
48t)	Westbrook, Jac. (WR)	354	26	13.6	5	2	2.5	349	24 14.5

NFL	/ LEADERS IN FIRST DOW	NS			
	Player, Team		Rush	Rec	Tot
1t)	Gurley, LA-R (RB)		26	9	35
1t)	Kamara, N.O. (RB)		21	14	35
3)	Thielen, Min. (WR)		0	31	
4)	Gordon, LA-C (RB)		16		
5t)	Elliott, Dal. (RB)		24		29
5t)	Hopkins, Hou. (WR)		0		
7)	J. Jones, Atl. (WR)		1		27
8t)	Conner, Pit. (RB)		16		
8t)	Hunt, K.C. (RB)		21		26
8t) 11)	McCaffrey, Car. (RB) *Barkley, NY-G (RB)		14		
12+)	Barkley, NI-G (RB)		15 1	10 23	
	Beckham, NY-G (WR) Woods, LA-R (WR)		2		
	Golladay, Det. (WR)		0		
	Green, Cin. (WR)		0	23	
	Thomas, N.O. (WR)		0		
	Kupp, LA-R (WR)		2	20	22
	Lynch, Oak. (RB)		18		
	Smith-Schuster, Pit.	(WR)	0		
	Cooks, LA-R (WR)	(111()	1		
	Ertz, Phi. (TE)				21
20t)	M. Evans, T.B. (WR)			21	
20t)	Hill, K.C. (WR)		3	18	21
20t)	Yeldon, Jac. (RB)		11	10	21
	Boyd, Cin. (WR)		0		20
	Breida, S.F. (RB)		15		20
	*Hines, Ind. (RB)		7		20
	Morris, S.F. (RB)		15	5	20
	Sanders, Den. (WR)		2		20
25t)	Tate, Det. (WR)		0	20	
	D. Adams, G.B. (WR)		0	19	
31t)			0	19	
	Cook, Oak. (TE)		0	19	
31t)	C. Davis, Ten. (WR)		0	19	19
31t)			19 14	0	19
	Johnson, Ariz (RB) S. Shepard, NY-G (WR)		14		19 19
			1		
	Diggs, Min. (WR) *Freeman, Den. (RB)		17		18
	*Lindsay, Den. (RB)		17		18
	*Michel, N.E. (RB)		17		18
	White, N.E. (RB)		4	14	18
	Allen, LA-C (WR)		0		
	Crowell, NY-J (RB)		14	3	17
	Ekeler, LA-C (RB)		9	8	17
	Howard, Chi. (RB)		14		17
43t)			0	17	17
43t)	Westbrook, Jac. (WR)		1	16	17
49t)			9	7	16
49t)	Enunwa, NY-J (WR)		0	16	16
49t)	*Johnson, Det. (RB)		13	3	16
49t)	Kelce, K.C. (TE)		0	16	16
49t)					
	Kittle, S.F. (TE)		0	16	16
49t)	Landry, Cle. (WR)		0	16	16

## NFL / LEADING PUNTERS

	/ LEADING PUNTERS									Opp	Ret	In	Net
	Player, Team		Yards	~									Avg
1)	Johnston, Phi.	24			50.7	5	0	3	1	11	72		43.5
2) 3)	Kern, Ten. Morstead, N.O.	22 13			49.1 48.6	2 1	0 0	2 0	5 1	11 6	87 31		43.3 44.7
4)	Koch, Bal.	24			48.5	3	1	2	2				40.2
5)	Colquitt, K.C.	15			48.5	2	0	2	1	6	10		45.1
6)	Kaser, LA-C	13	629	66	48.4	1	1	2	1	7	114		35.4
7)	Dixon, NY-G	21			48.0	3	0	2	1	10	67		42.0
8)	Lee, Ariz	30			48.0	2	0	3	2				39.6
9) 10)	Edwards, NY-J *Scott, G.B.	25 18			47.9 47.4	2 2	0 0	2 2	3 1	13 5	80 66		43.1 41.6
11)	R. Allen, N.E.	21			47.3	1	0	4	2		130		40.1
12)	O'Donnell, Chi.	14			47.2	1	Õ	1	0	5	40		42.9
13)	Palardy, Car.	17	796	59	46.8	1	0	1	0	7	40	10	43.3
14)	*M. Dickson, Sea.	29	1348	69	46.5	2	0	4	7	12	98	10	41.7
15)	Haack, Mia.	28			46.2	3	0	0	5				39.7
16)	Sanchez, Ind.	20			45.7	1	0	2	1	10	49		42.3
17) 18)	C. Jones, Dal.	22 31			45.6 45.2	1 2	0 0	2 4	1 4		130		38.8 39.7
19)	*Bojorquez, Buf. *Townsend, Oak.	21			43.2	2	0	4	4	9	58		40.2
20)	Martin, Det.	19			44.8	1	0	2	1				35.7
21)	Wile, Min.	21			44.3	2	1	5	4	6	31		39.0
22)	Bosher, Atl.	19	839	57	44.2	1	2	3	1	10	67	6	35.8
23)	King, Den.	20	881	66	44.1	1	0	4	5	8	67	7	39.7
24)	Colquitt, Cle.	39			44.0	2	0	4	6				37.2
25)	Pinion, S.F.	22			43.7	1	0	1	2		105		38.0
26)	*Daniel, Hou.	21			43.6	2 2	0	3	1	7			39.4 38.7
27) 28)	Berry, Pit. Way, Was.	25 14			43.1 43.1	2	0 0	5 2	3 1	7 6	70 73		37.9
29)	Anger, T.B.	15			42.8	0	0	3	1	8	43		39.9
30)	Huber, Cin.	16			42.1	0	1	5	0	6	87		34.5
31)	*Cooke, Jac.	23			40.7	1	0	7	4	9	39		38.1
		7,17,17,107											
NFT	/ LEADING PUNTERS, NET	AVER	AGE							Opp	Ret	In	Net
Rank	Player, Team	No	Yards		-			Dwn		Ret	Yds	20	Avg
Rank 1)	Player, Team Colquitt, K.C.	No 15	Yards 727	67	48.5	2	0	2	1	Ret 6	Yds 10	20 6	Avg 45.1
Rank 1) 2)	Player, Team Colquitt, K.C. Morstead, N.O.	No 15 13	Yards 727 632	67 58	48.5 48.6	2 1	0 0	2 0	1 1	Ret 6 6	Yds 10 31	20 6 4	Avg 45.1 44.7
Rank 1) 2) <b>3)</b>	Player, Team Colquitt, K.C. Morstead, N.O. Johnston, Phi.	No 15 13 <b>24</b>	Yards 727 632 <b>1216</b>	67 58 <b>68</b>	48.5 48.6 <b>50.7</b>	2 1 5	0 0 0	2 0 <b>3</b>	1 1 <b>1</b>	Ret 6 6 <b>11</b>	Yds 10 31 <b>72</b>	20 6 4 <b>8</b>	Avg 45.1 44.7 <b>43.5</b>
Rank 1) 2)	Player, Team Colquitt, K.C. Morstead, N.O. Johnston, Phi. Kern, Ten.	No 15 13	Yards 727 632 <b>1216</b> 1080	67 58 <b>68</b> 62	48.5 48.6	2 1	0 0	2 0	1 1	Ret 6 6	Yds 10 31 <b>72</b> 87	20 6 4 <b>8</b> 11	Avg 45.1 44.7
Rank 1) 2) <b>3)</b> 4)	Player, Team Colquitt, K.C. Morstead, N.O. Johnston, Phi.	No 15 13 <b>24</b> 22	Yards 727 632 <b>1216</b> 1080 796	67 58 68 62 59	48.5 48.6 <b>50.7</b> 49.1	2 1 <b>5</b> 2	0 0 0	2 0 <b>3</b> 2	1 1 <b>1</b> 5	Ret 6 6 11 11	Yds 10 31 <b>72</b> 87 40	20 6 4 11 10	Avg 45.1 44.7 <b>43.5</b> 43.3
Rank 1) 2) <b>3)</b> 4) 5)	Player, Team Colquitt, K.C. Morstead, N.O. Johnston, Phi. Kern, Ten. Palardy, Car.	No 15 13 <b>24</b> 22 17	Yards 727 632 <b>1216</b> 1080 796 1198 661	67 58 68 62 59 62 63	48.5 48.6 <b>50.7</b> 49.1 46.8 47.9 47.2	2 1 <b>5</b> 2 1	0 0 0 0 0	2 0 3 2 1 2 1 2	1 1 5 0	Ret 6 6 11 11 7	Yds 10 31 <b>72</b> 87 40	20 6 4 11 10 10	Avg 45.1 44.7 <b>43.5</b> 43.3 43.3
Rank 1) 2) <b>3)</b> 4) 5) 6) 7) 8)	Player, Team Colquitt, K.C. Morstead, N.O. Johnston, Phi. Kern, Ten. Palardy, Car. Edwards, NY-J O'Donnell, Chi. Sanchez, Ind.	No 15 13 <b>24</b> 22 17 25 14 20	Yards 727 632 <b>1216</b> 1080 796 1198 661 914	67 58 62 59 62 63 59	48.5 48.6 <b>50.7</b> 49.1 46.8 47.9 47.2 45.7	2 1 2 1 2 1 2 1 1	0 0 0 0 0 0 0 0	2 0 2 1 2 1 2 1 2	1 1 5 0 3 0 1	Ret 6 6 11 11 7 13 5 10	Yds 10 31 <b>72</b> 87 40 80 40 49	20 6 4 11 10 10 5 6	Avg 45.1 44.7 <b>43.5</b> 43.3 43.3 43.1 42.9 42.3
Rank 1) 2) <b>3)</b> 4) 5) 6) 7) 8) 9)	Player, Team Colquitt, K.C. Morstead, N.O. Johnston, Phi. Kern, Ten. Palardy, Car. Edwards, NY-J O'Donnell, Chi. Sanchez, Ind. Dixon, NY-G	No 15 13 <b>24</b> 22 17 25 14 20 21	Yards 727 632 <b>1216</b> 1080 796 1198 661 914 1008	67 58 62 59 62 63 59 60	48.5 48.6 <b>50.7</b> 49.1 46.8 47.9 47.2 45.7 48.0	2 1 2 1 2 1 2 1 1 3	0 0 0 0 0 0 0 0 0 0	2 0 3 2 1 2 1 2 1 2 2 2	1 1 5 0 3 0 1 1	Ret 6 11 11 7 13 5 10 10	Yds 10 31 <b>72</b> 87 40 80 40 49 67	20 6 4 11 10 10 5 6 4	Avg 45.1 44.7 <b>43.5</b> 43.3 43.3 43.1 42.9 42.3 42.0
Rank 1) 2) <b>3)</b> 4) 5) 6) 7) 8) 9) 10)	Player, Team Colquitt, K.C. Morstead, N.O. Johnston, Phi. Kern, Ten. Palardy, Car. Edwards, NY-J O'Donnell, Chi. Sanchez, Ind. Dixon, NY-G *M. Dickson, Sea.	No 15 13 <b>24</b> 22 17 25 14 20 21 29	Yards 727 632 <b>1216</b> 1080 796 1198 661 914 1008 1348	67 58 62 59 62 63 59 60 69	48.5 48.6 <b>50.7</b> 49.1 46.8 47.9 47.2 45.7 48.0 46.5	2 1 2 1 2 1 1 3 2	0 0 0 0 0 0 0 0 0 0 0 0	2 0 3 2 1 2 1 2 1 2 2 4	1 1 5 0 3 0 1 1 7	Ret 6 6 11 11 7 13 5 10 10 10 12	Yds 10 31 <b>72</b> 87 40 80 40 40 49 67 98	20 6 4 11 10 10 5 6 4 10	Avg 45.1 44.7 <b>43.5</b> 43.3 43.3 43.1 42.9 42.3 42.0 41.7
Rank 1) 2) <b>3)</b> 4) 5) 6) 7) 8) 9) 10) 11)	Player, Team Colquitt, K.C. Morstead, N.O. Johnston, Phi. Kern, Ten. Palardy, Car. Edwards, NY-J O'Donnell, Chi. Sanchez, Ind. Dixon, NY-G *M. Dickson, Sea. *Scott, G.B.	No 15 13 <b>24</b> 22 17 25 14 20 21 29 18	Yards 727 632 <b>1216</b> 1080 796 1198 661 914 1008 1348 854	67 58 62 59 62 63 59 60 69 63	48.5 48.6 <b>50.7</b> 49.1 46.8 47.9 47.2 45.7 48.0 46.5 47.4	2 1 2 1 2 1 1 3 2 2 2	0 0 0 0 0 0 0 0 0 0 0 0 0	2 0 3 2 1 2 1 2 2 4 2 4 2	1 1 5 0 3 0 1 1 7 1	Ret 6 6 11 11 7 13 5 10 10 10 22 5	Yds 10 31 <b>72</b> 87 40 80 40 40 49 67 98 66	20 6 4 11 10 10 5 6 4 10 7	Avg 45.1 44.7 <b>43.5</b> 43.3 43.3 43.1 42.9 42.3 42.0 41.7 41.6
Rank 1) 2) 3) 4) 5) 6) 7) 8) 9) 10) 11) 12)	Player, Team Colquitt, K.C. Morstead, N.O. Johnston, Phi. Kern, Ten. Palardy, Car. Edwards, NY-J O'Donnell, Chi. Sanchez, Ind. Dixon, NY-G *M. Dickson, Sea. *Scott, G.B. *Townsend, Oak.	No 15 13 <b>24</b> 22 17 25 14 20 21 29 18 21	Yards 727 632 <b>1216</b> 1080 796 1198 661 914 1008 1348 854 943	67 58 62 59 62 63 59 60 69 63 56	48.5 48.6 <b>50.7</b> 49.1 46.8 47.9 47.2 45.7 48.0 46.5 47.4 44.9	2 1 2 1 2 1 1 3 2 2 2 2	0 0 0 0 0 0 0 0 0 0 0 0 0 0	2 0 3 2 1 2 1 2 2 4 2 2 4 2 2	1 1 5 0 3 0 1 1 7 1 3	Ret 6 6 11 11 7 13 5 10 10 10 12 5 9	Yds 10 31 <b>72</b> 87 40 80 40 40 49 67 98 66 58	20 6 4 11 10 10 5 6 4 10 7 4	Avg 45.1 44.7 <b>43.5</b> 43.3 43.3 43.1 42.9 42.3 42.0 41.7 41.6 40.2
Rank 1) 2) <b>3)</b> 4) 5) 6) 7) 8) 9) 10) 11)	Player, Team Colquitt, K.C. Morstead, N.O. Johnston, Phi. Kern, Ten. Palardy, Car. Edwards, NY-J O'Donnell, Chi. Sanchez, Ind. Dixon, NY-G *M. Dickson, Sea. *Scott, G.B.	No 15 13 <b>24</b> 22 17 25 14 20 21 29 18	Yards 727 632 <b>1216</b> 1080 796 1198 661 914 1008 1348 854 943 1164	67 58 62 59 62 63 59 60 69 63 56 63	48.5 48.6 <b>50.7</b> 49.1 46.8 47.9 47.2 45.7 48.0 46.5 47.4	2 1 2 1 2 1 1 3 2 2 2	0 0 0 0 0 0 0 0 0 0 0 0	2 0 3 2 1 2 1 2 2 4 2 4 2	1 1 5 0 3 0 1 1 7 1	Ret 6 6 11 11 7 13 5 10 10 10 12 5 9 12	Yds 10 31 <b>72</b> 87 40 80 40 49 67 98 66 58	20 6 4 11 10 10 5 6 4 10 7 4 13	Avg 45.1 44.7 <b>43.5</b> 43.3 43.3 43.1 42.9 42.3 42.0 41.7 41.6
Rank 1) 2) 3) 4) 5) 6) 7) 8) 9) 10) 11) 12) 13)	Player, Team Colquitt, K.C. Morstead, N.O. Johnston, Phi. Kern, Ten. Palardy, Car. Edwards, NY-J O'Donnell, Chi. Sanchez, Ind. Dixon, NY-G *M. Dickson, Sea. *Scott, G.B. *Townsend, Oak. Koch, Bal.	No 15 13 <b>24</b> 22 17 25 14 20 21 29 18 21 24	Yards 727 632 <b>1216</b> 1080 796 1198 661 914 1008 1348 854 943 1164 993	67 58 62 59 62 59 63 59 60 69 63 56 63 55 63 59	48.5 48.6 <b>50.7</b> 49.1 46.8 47.9 47.2 45.7 48.0 46.5 47.4 44.9 48.5	2 1 2 1 2 1 1 3 2 2 2 2 3	0 0 0 0 0 0 0 0 0 0 0 0 0 0 0 1	2 0 3 2 1 2 1 2 2 4 2 2 2 2 2	1 1 5 0 3 0 1 1 7 1 3 2	Ret 6 6 11 11 7 13 5 10 10 10 12 5 9 12	Yds 10 31 <b>72</b> 87 40 80 40 40 49 67 98 66 58 100	20 6 4 11 10 10 5 6 4 10 7 4 13 5	Avg 45.1 44.7 <b>43.5</b> 43.3 43.3 43.1 42.9 42.3 42.0 41.7 41.6 40.2 40.2
Rank 1) 2) <b>3)</b> 4) 5) 6) 7) 8) 9) 10) 11) 12) 13) 14) 15) 16)	Player, Team Colquitt, K.C. Morstead, N.O. Johnston, Phi. Kern, Ten. Palardy, Car. Edwards, NY-J O'Donnell, Chi. Sanchez, Ind. Dixon, NY-G *M. Dickson, Sea. *Scott, G.B. *Townsend, Oak. Koch, Bal. R. Allen, N.E. Anger, T.B. *Bojorquez, Buf.	No 15 13 <b>24</b> 22 17 25 14 20 21 29 18 21 29 18 21 24 21 31	Yards 727 632 <b>1216</b> 1080 796 1198 661 914 1008 1348 854 943 1164 993 642 1402	67 58 62 59 62 63 59 60 69 63 56 63 56 63 59 64 59	48.5 48.6 <b>50.7</b> 49.1 46.8 47.9 47.2 45.7 48.0 46.5 47.4 48.5 47.3 42.8 45.2	2 1 5 2 1 2 1 2 1 1 3 2 2 2 2 3 1 0 2	0 0 0 0 0 0 0 0 0 0 0 0 0 0 0 0 0 0 0	2 0 3 2 1 2 1 2 2 4 2 2 4 2 2 4 3 4	1 1 5 0 3 0 1 1 7 1 3 2 2 1 4	Ret 6 6 11 1 7 13 5 10 10 12 5 9 12 11 8 17	Yds 10 31 72 87 40 80 40 49 67 98 66 58 100 130 43 130	20 6 4 11 10 5 6 4 10 7 4 13 5 4 15	Avg 45.1 44.7 <b>43.5</b> 43.3 43.3 42.9 42.3 42.0 41.7 41.6 40.2 40.2 40.1 39.9 39.7
Rank 1) 2) <b>3)</b> 4) 5) 6) 7) 8) 9) 10) 11) 12) 13) 14) 15) 16) 17)	Player, Team Colquitt, K.C. Morstead, N.O. Johnston, Phi. Kern, Ten. Palardy, Car. Edwards, NY-J O'Donnell, Chi. Sanchez, Ind. Dixon, NY-G *M. Dickson, Sea. *Scott, G.B. *Townsend, Oak. Koch, Bal. R. Allen, N.E. Anger, T.B. *Bojorquez, Buf. King, Den.	No 15 13 24 22 17 25 14 20 21 29 18 21 29 18 21 24 24 21 5 31 20	Yards 727 632 <b>1216</b> 1080 796 1198 661 914 1008 1348 854 943 1164 943 1164 943 642 1402 881	67 58 62 59 62 63 59 63 56 63 56 63 59 63 56 63 59 63 56 65 65 66 59 66 66	48.5 48.6 <b>50.7</b> 49.1 46.8 47.9 47.2 45.7 48.0 46.5 47.4 44.9 44.5 47.3 42.8 45.2 44.1	2 1 5 2 1 2 1 2 1 2 1 1 3 2 2 2 2 3 1 0 2 1	0 0 0 0 0 0 0 0 0 0 0 0 0 0 0 0 0 0 0	2 0 3 2 1 2 1 2 1 2 2 4 2 2 4 2 2 4 3 4 4 4	1 1 5 0 3 0 1 1 1 7 7 1 3 2 2 2 1 4 5	Ret 6 6 11 11 7 13 5 10 10 10 12 5 9 12 11 8 17 8	Yds 10 31 72 87 40 80 40 40 49 67 98 66 58 100 130 43 130 67	20 6 4 11 10 10 5 6 4 10 7 4 13 5 4 15 7	Avg 45.1 44.7 <b>43.5</b> 43.3 43.3 42.9 42.3 42.0 41.7 41.6 40.2 40.2 40.1 39.9 39.7 39.7
Rank 1) 2) 3) 4) 5) 6) 7) 8) 9) 10) 11) 12) 13) 14) 15) 16) 17) 18)	Player, Team Colquitt, K.C. Morstead, N.O. Johnston, Phi. Kern, Ten. Palardy, Car. Edwards, NY-J O'Donnell, Chi. Sanchez, Ind. Dixon, NY-G *M. Dickson, Sea. *Scott, G.B. *Townsend, Oak. Koch, Bal. R. Allen, N.E. Anger, T.B. *Bojorquez, Buf. King, Den. Haack, Mia.	No 15 13 <b>24</b> 22 17 25 14 20 21 29 18 21 29 18 21 24 21 5 31 20 28	Yards 727 632 <b>1216</b> 1080 7966 1198 661 914 1008 1348 854 943 1164 993 642 1402 881 1294	67 58 62 59 62 59 63 59 63 56 63 59 63 59 63 59 63 59 63 59 63 56 63 59 63 56 65 66 59 66 65	$\begin{array}{c} 48.5\\ 48.6\\ \textbf{50.7}\\ 49.1\\ 46.8\\ 47.9\\ 47.9\\ 47.2\\ 45.7\\ 48.0\\ 46.5\\ 47.4\\ 44.9\\ 48.5\\ 47.3\\ 42.8\\ 42.8\\ 42.8\\ 44.1\\ 46.2 \end{array}$	2 1 5 2 1 2 1 2 1 2 1 1 3 2 2 2 2 3 1 0 2 1 3	0 0 0 0 0 0 0 0 0 0 0 0 0 0 0 0 0 0 0	2 0 3 2 1 2 1 2 1 2 2 4 2 2 4 3 4 4 0	1 1 5 0 3 0 1 1 7 1 3 2 2 1 4 5 5	Ret 6 6 6 11 11 7 13 5 10 10 10 12 5 9 9 12 11 8 17 8 13	Yds 10 31 <b>72</b> 877 40 80 80 40 40 49 67 98 66 58 100 130 43 130 67 123	20 6 4 11 10 10 5 6 4 10 7 4 13 5 4 15 7 12	Avg 45.1 44.7 <b>43.5</b> 43.3 43.1 42.9 42.3 42.0 41.7 41.6 40.2 40.2 40.2 40.2 40.2 40.9 39.7 39.7 39.7
Rank 1) 2) 3) 4) 5) 6) 7) 8) 9) 10) 11) 12) 13) 14) 15) 16) 17) 18) 19)	Player, Team Colquitt, K.C. Morstead, N.O. Johnston, Phi. Kern, Ten. Palardy, Car. Edwards, NY-J O'Donnell, Chi. Sanchez, Ind. Dixon, NY-G *M. Dickson, Sea. *Scott, G.B. *Townsend, Oak. Koch, Bal. R. Allen, N.E. Anger, T.B. *Bojorquez, Buf. King, Den. Haack, Mia. Lee, Ariz	No 15 13 24 22 17 25 14 20 21 29 18 21 24 21 15 1 31 20 28 30	Yards 727 632 <b>1216</b> 1080 796 1198 661 914 1008 1348 854 943 1164 993 642 1402 881 1294 1439	67 58 62 59 62 59 63 59 63 56 59 63 56 59 63 56 59 65 65 65	$\begin{array}{c} 48.5\\ 48.6\\ \textbf{50.7}\\ 49.1\\ 46.8\\ 47.9\\ 47.2\\ 45.7\\ 48.0\\ 46.5\\ 47.4\\ 44.9\\ 48.5\\ 47.3\\ 42.8\\ 45.8\\ 45.8\\ 45.8\\ 45.8\\ 44.1\\ 46.2\\ 48.0\end{array}$	2 1 5 2 1 2 1 2 1 2 1 3 2 2 2 2 3 1 0 2 1 3 2 2 1 3 2		2 0 2 1 2 1 2 1 2 2 4 2 2 4 2 2 4 3 4 4 0 3	1 1 5 0 3 0 1 1 7 1 3 2 2 1 4 5 5 2	Rett 6 6 11 11 7 7 13 5 10 10 10 10 12 5 9 9 12 11 8 17 8 13 17	Yds 10 31 72 87 40 80 40 40 40 40 49 67 98 665 8 100 130 43 130 67 123 211	20 6 4 11 10 5 6 4 10 7 4 13 5 4 13 5 7 12 11	Avg 45.1 44.7 <b>43.5</b> 43.3 43.1 42.9 42.3 42.0 41.7 41.6 40.2 40.2 40.2 40.2 40.2 40.9 39.7 39.7 39.7 39.6
Rank 1) 2) 3) 4) 5) 6) 7) 8) 9) 10) 11) 12) 13) 14) 15) 16) 17) 18) 19) 20)	Player, Team Colquitt, K.C. Morstead, N.O. Johnston, Phi. Kern, Ten. Palardy, Car. Edwards, NY-J O'Donnell, Chi. Sanchez, Ind. Dixon, NY-G *M. Dickson, Sea. *Scott, G.B. *Townsend, Oak. Koch, Bal. R. Allen, N.E. Anger, T.B. *Bojorquez, Buf. King, Den. Haack, Mia. Lee, Ariz *Daniel, Hou.	No 15 13 24 22 17 25 14 20 21 29 18 21 24 21 15 31 20 20 8 30 21	Yards 727 632 <b>1216</b> 1080 796 1198 661 914 1008 1348 854 943 1164 993 642 1402 881 1294 1439 916	67 58 62 59 63 50 63 56 56 56 56 56 65 65 61 61	$\begin{array}{r} 48.5\\ 48.6\\ \textbf{50.7}\\ 49.1\\ 46.8\\ 47.9\\ 47.2\\ 45.7\\ 45.7\\ 45.0\\ 46.5\\ 47.4\\ 44.9\\ 48.5\\ 47.3\\ 42.8\\ 45.2\\ 44.1\\ 46.2\\ 48.0\\ 43.6\end{array}$	2 1 5 2 1 2 1 2 1 2 1 3 2 2 2 3 1 0 2 1 3 2 2 2 2 3 1 0 2 1 3 2 2 2	0 0 0 0 0 0 0 0 0 0 0 0 0 0 0 0 0 0 0	2 0 3 2 2 1 2 2 2 1 2 2 2 2 4 4 2 2 2 4 3 3 4 4 4 0 3 3	1 1 5 0 3 0 1 1 7 1 3 2 2 1 4 5 5 2 1	Rett 6 6 11 11 7 13 5 10 10 10 10 12 5 9 9 2 2 11 8 17 8 13 17 7	Yds 10 31 72 87 40 80 40 40 40 40 49 67 98 658 100 130 43 130 67 123 211 49	20 6 4 11 10 10 5 6 4 10 7 4 13 5 4 15 7 12 11 11	Avg 45.1 44.7 <b>43.5</b> 43.3 43.1 42.9 42.3 42.0 41.7 41.6 40.2 40.2 40.2 40.1 39.7 39.7 39.7 39.6 39.4
Rank 1) 2) 3) 4) 5) 6) 7) 8) 9) 10) 11) 12) 13) 14) 15) 16) 17) 18) 19) 20) 21)	Player, Team Colquitt, K.C. Morstead, N.O. Johnston, Phi. Kern, Ten. Palardy, Car. Edwards, NY-J O'Donnell, Chi. Sanchez, Ind. Dixon, NY-G *M. Dickson, Sea. *Scott, G.B. *Townsend, Oak. Koch, Bal. R. Allen, N.E. Anger, T.B. *Bojorquez, Buf. King, Den. Haack, Mia. Lee, Ariz *Daniel, Hou. Wile, Min.	No 15 13 <b>24</b> 22 17 25 14 20 21 29 18 21 24 21 5 31 20 28 30 21 21	Yards 727 632 <b>1216</b> 1080 796 1198 914 1008 1348 854 943 1164 993 642 1402 881 1294 1439 916 930	67 58 62 52 63 50 63 56 59 63 56 59 63 56 59 65 65 61 70	$\begin{array}{r} 48.5\\ 48.6\\ \textbf{50.7}\\ 49.1\\ 46.8\\ 47.9\\ 47.2\\ 45.7\\ 45.7\\ 48.0\\ 46.5\\ 47.4\\ 44.9\\ 48.5\\ 47.3\\ 42.8\\ 45.2\\ 44.1\\ 46.2\\ 44.2\\ 48.0\\ 43.6\\ 44.3\end{array}$	2 1 5 2 1 2 1 2 1 2 1 3 2 2 2 2 3 1 0 2 1 3 2 2 1 3 2		2 0 3 2 1 1 2 2 2 2 4 4 2 2 2 4 4 4 0 3 3 3 5	1 1 5 0 3 0 1 1 7 1 3 2 2 1 4 5 5 2 1 4	Ret 6 6 6 11 11 7 13 5 5 0 10 10 12 5 9 9 12 11 8 8 17 8 17 7 6	Yds 10 31 <b>72</b> 877 400 40 98 66 58 100 130 43 130 67 123 211 49 31	20 6 4 11 10 10 5 6 4 10 7 4 13 5 4 15 7 12 11 11 8	Avg 45.1 44.7 <b>43.5</b> 43.3 43.1 42.9 42.0 41.7 41.6 40.2 40.2 40.2 40.2 40.1 39.9 39.7 39.7 39.7 39.6 39.4 39.0
Rank 1) 2) 3) 4) 5) 6) 7) 8) 9) 10) 11) 12) 13) 14) 15) 16) 17) 18) 19) 20)	Player, Team Colquitt, K.C. Morstead, N.O. Johnston, Phi. Kern, Ten. Palardy, Car. Edwards, NY-J O'Donnell, Chi. Sanchez, Ind. Dixon, NY-G *M. Dickson, Sea. *Scott, G.B. *Townsend, Oak. Koch, Bal. R. Allen, N.E. Anger, T.B. *Bojorquez, Buf. King, Den. Haack, Mia. Lee, Ariz *Daniel, Hou.	No 15 13 24 22 17 25 14 20 21 29 18 21 24 21 15 31 20 20 8 30 21	Yards 727 632 <b>1216</b> 1080 796 1198 661 914 1008 1348 854 943 1164 993 642 1402 881 1294 1439 916 930 1004	67 58 62 52 63 50 63 56 50 63 56 56 56 65 61 56 56 56 56 56 56 56 56 56 56 56 56 56	$\begin{array}{r} 48.5\\ 48.6\\ \textbf{50.7}\\ 49.1\\ 46.8\\ 47.9\\ 47.2\\ 45.7\\ 45.7\\ 45.0\\ 46.5\\ 47.4\\ 44.9\\ 48.5\\ 47.3\\ 42.8\\ 45.2\\ 44.1\\ 46.2\\ 48.0\\ 43.6\end{array}$	2 1 2 2 1 2 1 2 1 2 1 2 2 2 3 1 0 2 2 2 2 2 2 2 2 2	0 0 0 0 0 0 0 0 0 0 0 0 0 0 0 0 0 0 0	2 0 3 2 2 1 2 2 2 1 2 2 2 2 4 4 2 2 2 4 3 3 4 4 4 0 3 3	1 1 5 0 3 0 1 1 7 1 3 2 2 1 4 5 5 2 1	Ret 6 6 6 11 11 7 13 5 5 0 10 10 12 5 9 9 12 11 8 8 17 8 17 7 6	Yds 10 31 72 87 40 80 40 40 40 40 49 67 98 658 100 130 43 130 67 123 211 49	20 6 4 11 10 5 6 4 10 7 4 13 5 4 15 7 12 11 11 8 6	Avg 45.1 44.7 <b>43.5</b> 43.3 43.1 42.9 42.3 42.0 41.7 41.6 40.2 40.2 40.2 40.1 39.7 39.7 39.7 39.6 39.4
Rank 1) 2) <b>3)</b> 4) 5) 6) 7) 8) 9) 10) 11) 12) 13) 14) 15) 16) 17) 18) 19) 20) 21) 22)	Player, Team Colquitt, K.C. Morstead, N.O. Johnston, Phi. Kern, Ten. Palardy, Car. Edwards, NY-J O'Donnell, Chi. Sanchez, Ind. Dixon, NY-G *M. Dickson, Sea. *Scott, G.B. *Townsend, Oak. Koch, Bal. R. Allen, N.E. Anger, T.B. *Bojorquez, Buf. King, Den. Haack, Mia. Lee, Ariz *Daniel, Hou. Wile, Min. C. Jones, Dal.	No 15 13 24 22 17 25 14 20 21 29 18 21 24 21 15 31 20 28 30 21 21 22	Yards 727 632 <b>1216</b> 1080 796 1198 661 914 1008 1348 854 943 1164 993 642 1402 881 1294 1439 930 01004 1078	67 58 62 59 63 50 63 56 59 63 56 59 65 61 70 59	$\begin{array}{r} 48.5\\ 48.6\\ \textbf{50.7}\\ 49.1\\ 46.8\\ 47.9\\ 47.2\\ 45.7\\ 48.0\\ 46.5\\ 47.4\\ 44.9\\ 48.5\\ 47.3\\ 42.8\\ 45.2\\ 44.1\\ 46.2\\ 44.1\\ 46.2\\ 44.3\\ 45.6\end{array}$	2 1 2 2 1 2 1 2 1 2 1 2 2 2 3 1 0 2 2 2 3 1 0 2 2 2 2 2 2 1 2 2 1 2 1 2 2 1 2 2 1 2 2 1 2 2 1 2 2 1 2 2 1 2 2 1 2 2 1 2 2 1 2 2 1 2 2 1 2 2 1 2 2 1 2 2 1 2 2 2 2 2 1 2	0 0 0 0 0 0 0 0 0 0 0 0 0 0 0 0 0 0 0	2 0 3 2 1 1 2 2 2 4 4 2 2 2 4 4 3 3 4 4 4 0 0 3 3 3 5 2	1 1 5 0 3 0 1 1 7 1 3 2 2 1 4 5 5 2 1 4 1 1 4 1	Ret (6 6 6 11 11 7 13 5 5 10 0 0 10 10 12 5 9 9 12 11 8 8 17 8 13 7 7 7 6 12	Yds 10 31 31 877 400 80 80 40 49 67 98 66 65 58 100 130 43 130 67 72 2111 49 931 130 70	20 6 4 11 10 5 6 4 10 7 4 13 5 4 15 7 12 11 11 8 6 9	Avg 45.1 44.7 <b>43.5</b> 43.3 43.3 43.1 42.9 42.3 42.0 41.7 41.6 40.2 40.2 40.2 40.2 40.2 40.2 40.2 39.7 39.7 39.7 39.7 39.6 39.4 39.0 38.8
Rank 1) 2) <b>3)</b> 4) 5) 6) 7) 8) 9) 10) 11) 12) 13) 14) 15) 16) 17) 18) 19) 20) 21) 22) 23) 24) 25)	Player, Team Colquitt, K.C. Morstead, N.O. Johnston, Phi. Kern, Ten. Palardy, Car. Edwards, NY-J O'Donnell, Chi. Sanchez, Ind. Dixon, NY-G *M. Dickson, Sea. *Scott, G.B. *Townsend, Oak. Koch, Bal. R. Allen, N.E. Anger, T.B. *Bojorquez, Buf. King, Den. Haack, Mia. Lee, Ariz *Daniel, Hou. Wile, Min. C. Jones, Dal. Berry, Pit. *Cooke, Jac. Pinion, S.F.	No 15 13 <b>24</b> 22 17 25 14 20 21 29 18 21 29 18 21 29 18 21 20 28 30 21 21 20 28 30 21 21 20 21 25 23 22	Yards 727 632 <b>1216</b> 1080 796 1198 661 914 1008 1348 854 943 1164 993 642 1402 881 1294 1439 916 930 1004 1078 936 961	67 58 62 59 63 50 63 56 59 65 65 65 59 59 59 59 59 59 59 59 59 59 59 59 59	$\begin{array}{r} 48.5\\ 48.6\\ \textbf{50.7}\\ 49.1\\ 46.8\\ 47.9\\ 47.2\\ 45.7\\ 48.0\\ 46.5\\ 47.4\\ 44.9\\ 48.5\\ 47.4\\ 44.9\\ 48.5\\ 47.3\\ 45.2\\ 44.1\\ 46.2\\ 48.0\\ 43.6\\ 44.3\\ 45.6\\ 44.3\\ 45.6\\ 14.3\\ 45.6\\ 14.3\\ 45.6\\ 14.3\\ 7\\ 43.7\end{array}$	2 1 5 2 1 2 1 1 2 1 1 3 2 2 2 3 1 0 2 1 3 2 2 2 2 1 3 2 2 2 1 2 1 2 1 1 1	0 0 0 0 0 0 0 0 0 0 0 0 0 0 0 0 0 0 0	2 0 3 2 2 1 1 2 2 2 4 4 2 2 2 2 4 4 3 3 3 5 5 2 5 5 7 7 1	1 1 5 0 3 0 1 1 7 1 3 2 2 1 4 5 5 2 1 4 1 3 4 2 2 1 4 5 5 2 1 4 5 5 2 2 1 4 5 5 2 2 1 4 5 5 2 2 1 4 5 5 5 2 2 1 5 5 5 2 2 2 1 5 5 5 5 5 5 5 5 5 5 5 5 5	Rett 6 6 6 11 11 13 5 10 10 12 5 9 9 12 11 18 8 17 7 6 12 2 7 7 9 13	Yds 10 31 72 877 400 80 80 80 40 49 67 98 66 58 8 66 58 8 100 130 43 130 67 123 211 49 9 31 130 070 93 11 30 10 93 10 10 10 10 10 10 10 10 10 10 10 10 10	20 6 4 11 10 10 5 6 4 10 7 4 13 5 4 15 7 12 11 11 8 6 9 13 6	Avg 45.1 44.7 43.5 43.3 43.1 42.9 42.3 42.0 41.7 41.6 40.2 40.1 39.9 39.7 39.7 39.7 39.7 39.7 39.7 39.7
Rank 1) 2) <b>3)</b> 4) 5) 6) 7) 8) 9) 10) 11) 12) 13) 14) 15) 16) 17) 18) 19) 20) 21) 20) 21) 22) 23) 24) 25) 26)	Player, Team Colquitt, K.C. Morstead, N.O. Johnston, Phi. Kern, Ten. Palardy, Car. Edwards, NY-J O'Donnell, Chi. Sanchez, Ind. Dixon, NY-G *M. Dickson, Sea. *Scott, G.B. *Townsend, Oak. Koch, Bal. R. Allen, N.E. Anger, T.B. *Bojorquez, Buf. King, Den. Haack, Mia. Lee, Ariz *Daniel, Hou. Wile, Min. C. Jones, Dal. Berry, Pit. *Cooke, Jac. Pinion, S.F. Way, Was.	No 15 13 <b>24</b> 22 17 25 14 20 21 29 18 21 29 18 21 25 31 20 28 30 21 21 22 5 23 22 24 21 21 24 24 24 21 29 18 21 20 21 29 21 29 20 21 29 20 21 29 20 21 20 20 20 21 20 20 21 20 20 21 20 20 20 20 20 20 20 20 20 20 20 20 20	Yards 727 632 <b>1216</b> 1080 796 1198 661 914 1008 1348 854 943 1164 943 1164 943 1164 943 1402 881 1294 1439 916 930 1004 1078 936 961 603	67 58 62 59 63 50 63 56 59 65 65 65 59 59 59 59 59 59 59 59 59	$\begin{array}{r} 48.5\\ 48.6\\ \textbf{50.7}\\ 49.1\\ 46.8\\ 47.9\\ 47.2\\ 45.7\\ 48.0\\ 46.5\\ 47.4\\ 44.9\\ 48.5\\ 47.4\\ 44.9\\ 48.5\\ 47.3\\ 42.8\\ 44.1\\ 46.2\\ 48.0\\ 43.6\\ 44.3\\ 45.6\\ 43.6\\ 43.6\\ 43.7\\ 43.7\\ 43.1\end{array}$	2 1 5 2 1 2 1 2 1 1 3 2 2 2 3 1 1 3 2 2 2 3 1 0 2 1 3 2 2 2 2 1 1 3 2 2 2 2 1 1 2 1 1 0 0	0 0 0 0 0 0 0 0 0 0 0 0 0 0 0 0 0 0 0	2 0 3 2 2 1 1 2 2 2 2 2 4 2 2 2 2 4 4 2 2 2 2	1 1 5 0 3 0 1 1 7 1 3 2 2 1 4 5 5 2 1 4 1 3 4 2 1	Ret 6 6 6 11 11 7 7 13 5 10 10 12 5 9 9 12 11 10 12 5 9 9 12 12 11 13 13 17 7 6 12 17 7 7 9 13 13 6	Yds 10 31 72 877 400 80 40 40 49 67 98 66 58 8 66 58 8 100 67 123 211 49 31 130 67 70 39 105 73	20 6 4 11 10 5 6 4 10 7 4 13 5 4 10 7 4 13 5 4 15 7 12 11 11 8 6 9 13 6 6	Avg 45.1 44.7 43.5 43.3 43.1 42.9 42.3 42.0 41.7 41.6 40.2 40.2 40.2 40.2 40.2 40.2 39.7 39.7 39.7 39.7 39.7 39.7 39.7 39.6 39.4 39.0 38.8 38.7 38.1 38.0 37.9
Rank 1) 2) <b>3)</b> 4) 5) 6) 7) 8) 9) 10) 11) 12) 13) 14) 15) 16) 17) 18) 15) 16) 17) 18) 19) 20) 21) 22) 23) 24) 25) 26) 27)	Player, Team Colquitt, K.C. Morstead, N.O. Johnston, Phi. Kern, Ten. Palardy, Car. Edwards, NY-J O'Donnell, Chi. Sanchez, Ind. Dixon, NY-G *M. Dickson, Sea. *Scott, G.B. *Townsend, Oak. Koch, Bal. R. Allen, N.E. Anger, T.B. *Bojorquez, Buf. King, Den. Haack, Mia. Lee, Ariz *Daniel, Hou. Wile, Min. C. Jones, Dal. Berry, Pit. *Cooke, Jac. Pinion, S.F. Way, Was. Colquitt, Cle.	No 15 13 24 22 17 25 14 20 21 29 18 21 29 18 21 24 21 5 31 20 28 30 21 21 22 25 23 22 24 30 21 21 22 25 23 22 21 7 7 7 5 5 14 20 21 29 20 21 29 20 21 29 20 21 29 20 21 29 20 20 20 20 20 20 20 20 20 20 20 20 20	Yards 727 632 <b>1216</b> 1080 7966 1198 661 914 1008 1348 854 943 1164 943 1164 943 1164 943 1164 943 1294 1439 916 930 1004 1004 1004 1004 1004 1005 1005 100	6788629239093653949651105949965110594996	$\begin{array}{c} 48.5\\ 48.6\\ \textbf{50.7}\\ 49.1\\ 46.8\\ 47.9\\ 47.2\\ 45.7\\ 48.0\\ 46.5\\ 47.4\\ 44.9\\ 48.5\\ 47.4\\ 44.9\\ 48.5\\ 47.3\\ 42.8\\ 44.1\\ 46.2\\ 48.0\\ 43.6\\ 44.3\\ 45.6\\ 44.3\\ 45.6\\ 43.6\\ 10,7\\ 43.7\\ 43.1\\ 44.0\\ \end{array}$	2 1 5 2 1 2 1 1 3 2 2 2 3 1 0 2 1 3 2 2 2 2 3 1 0 2 1 3 2 2 2 1 2 1 1 0 2 1 3 2 2 2 1 2 1 1 0 2	0 0 0 0 0 0 0 0 0 0 0 0 0 0 0 0 0 0 0	2 0 3 2 1 1 2 2 2 2 2 4 4 2 2 2 2 4 4 2 2 2 2	1 1 5 0 3 0 1 1 7 1 3 2 2 1 4 5 2 1 4 1 3 4 2 1 4 1 3 4 2 1 4 5 2 1 4 5 2 1 4 5 2 1 4 5 2 1 4 5 2 1 4 5 2 1 4 5 2 1 4 5 2 2 1 4 5 5 2 1 4 4 5 5 2 1 4 5 5 2 1 4 5 5 2 1 4 5 5 2 1 4 5 2 1 4 1 5 5 2 1 4 1 5 5 2 1 4 1 5 5 2 1 4 1 5 5 2 1 4 1 5 5 2 1 4 1 5 5 2 1 4 1 5 5 2 1 4 1 5 5 2 1 4 1 5 5 5 2 1 4 1 5 5 5 2 1 4 1 5 5 5 5 2 1 4 1 5 5 5 5 5 5 5 5 2 1 5 5 5 5 5 5 5 5 5 5 5 5 5	Ret 6 6 6 11 11 7 7 13 5 10 10 12 5 9 9 12 11 10 12 5 9 9 12 11 12 7 7 6 12 7 7 6 12 7 7 9 9 13 16 12 17 13 13 10 10 10 10 10 10 10 10 10 10 10 10 10	Yds 10 31 72 87 40 80 40 40 49 67 98 66 58 8 66 58 100 0 130 43 130 67 123 211 49 31 1300 67 72 23 212	20 6 4 11 10 5 6 4 10 7 4 13 5 4 10 7 4 13 5 4 15 7 12 11 11 8 6 9 13 6 6 17	Avg 45.1 44.7 <b>43.5</b> 43.3 43.1 42.9 42.3 42.0 41.7 41.6 40.2 40.2 40.2 40.2 40.2 40.2 40.2 40.2
Rank 1) 2) <b>3)</b> 4) 5) 6) 7) 8) 9) 10) 11) 12) 13) 14) 15) 16) 17) 18) 19) 20) 21) 22) 23) 24) 22) 23) 24) 25) 26) 27) 28)	Player, Team Colquitt, K.C. Morstead, N.O. Johnston, Phi. Kern, Ten. Palardy, Car. Edwards, NY-J O'Donnell, Chi. Sanchez, Ind. Dixon, NY-G *M. Dickson, Sea. *Scott, G.B. *Townsend, Oak. Koch, Bal. R. Allen, N.E. Anger, T.B. *Bojorquez, Buf. King, Den. Haack, Mia. Lee, Ariz *Daniel, Hou. Wile, Min. C. Jones, Dal. Berry, Pit. *Cooke, Jac. Pinion, S.F. Way, Was. Colquitt, Cle. Bosher, Atl.	No 15 13 24 22 17 25 14 20 21 29 18 21 29 18 21 24 21 15 31 20 28 30 21 21 22 5 23 22 25 23 22 214 39 19	Yards 727 632 <b>1216</b> 1080 796 1198 661 914 1008 1348 854 943 1164 993 642 1402 881 1294 1439 916 930 1004 1078 936 960 961 603 1715 839	67 58 62 92 56 93 66 56 56 56 56 56 56 56 56 56 56 56 56	$\begin{array}{c} 48.5\\ 48.6\\ \textbf{50.7}\\ 49.1\\ 46.8\\ 47.9\\ 47.2\\ 48.0\\ 45.7\\ 48.0\\ 46.5\\ 47.4\\ 44.9\\ 48.5\\ 47.3\\ 42.8\\ 45.6\\ 43.6\\ 44.3\\ 45.6\\ 43.6\\ 43.6\\ 43.6\\ 43.1\\ 40.7\\ 43.1\\ 43.7\\ 43.1\\ 44.0\\ 44.2\end{array}$	2 1 5 2 1 2 1 2 1 2 1 2 2 2 2 3 1 0 2 1 3 2 2 2 2 1 2 1 2 1 2 1 2 1 2 1 2 1	0 0 0 0 0 0 0 0 0 0 0 0 0 0 0 0 0 0 0	2 0 3 2 2 1 1 2 2 2 2 2 2 2 2 2 2 2 2	1 1 5 0 3 0 1 1 7 1 3 2 2 1 4 5 2 1 4 1 3 4 2 1 4 1 3 4 2 1 4 1 3 4 1 3 4 1 3 4 1 4 1 3 4 1 1 1 1 1 1 1 1 1 1 1 1 1	Ret 6 6 6 11 11 7 7 5 5 0 10 10 12 5 9 9 12 10 10 12 5 9 9 12 11 8 8 7 7 7 6 12 7 7 9 9 12 13 8 13 17 7 7 8 8 13 17 13 5 5 10 10 10 10 10 10 10 10 10 10 10 10 10	Yds 10 31 72 87 40 40 40 40 40 49 67 98 66 58 100 130 67 123 211 49 31 130 70 9 91 5 73 225 67	20 6 4 <b>8</b> 11 10 5 6 4 10 7 4 13 5 4 15 7 12 11 11 8 6 9 3 6 6 17 6	Avg 45.1 44.7 <b>43.5</b> 43.3 43.1 42.9 42.3 42.0 41.7 41.6 40.2 40.2 40.2 40.2 40.2 40.2 40.2 40.2
Rank 1) 2) <b>3)</b> 4) 5) 6) 7) 8) 9) 10) 11) 12) 13) 14) 15) 16) 17) 18) 16) 17) 18) 20) 21) 22) 23) 24) 25) 26) 27) 28) 29)	<pre>Player, Team Colquitt, K.C. Morstead, N.O. Johnston, Phi. Kern, Ten. Palardy, Car. Edwards, NY-J O'Donnell, Chi. Sanchez, Ind. Dixon, NY-G *M. Dickson, Sea. *Scott, G.B. *Townsend, Oak. Koch, Bal. R. Allen, N.E. Anger, T.B. *Bojorquez, Buf. King, Den. Haack, Mia. Lee, Ariz *Daniel, Hou. Wile, Min. C. Jones, Dal. Berry, Pit. *Cooke, Jac. Pinion, S.F. Way, Was. Colquitt, Cle. Bosher, Atl. Martin, Det.</pre>	No 15 13 24 22 17 25 14 20 21 29 18 21 29 18 21 24 21 15 31 20 28 30 21 21 22 25 23 22 24 14 9 9 19	Yards 727 632 <b>1216</b> 1080 796 1198 661 914 1008 1348 854 1402 881 1294 1402 881 1294 1439 916 930 1004 1078 936 930 1004 1078 936 936 930 1075 839 852	67886292390936556565110694994755	$\begin{array}{r} 48.5\\ 48.6\\ \textbf{50.7}\\ 49.1\\ 46.8\\ 47.9\\ 47.2\\ 45.7\\ 45.7\\ 45.7\\ 47.4\\ 44.9\\ 48.5\\ 47.3\\ 42.8\\ 45.6\\ 44.3\\ 45.6\\ 44.3\\ 45.6\\ 43.1\\ 40.7\\ 43.1\\ 40.7\\ 43.7\\ 43.7\\ 43.7\\ 43.7\\ 43.8\\ 44.8\\ \end{array}$	2 1 5 2 1 2 1 2 1 2 2 2 2 3 1 0 2 1 3 2 2 2 2 1 2 1 2 1 2 1 2 1 2 2 2 2	0 0 0 0 0 0 0 0 0 0 0 0 0 0 0 0 0 0 0	2 0 3 2 2 1 1 2 2 2 2 2 2 4 4 2 2 2 2 2 4 4 3 3 5 5 2 5 5 7 7 1 2 4 3 2 4 3 2 2 2 2 2 2 2 2 2 2 2 2 2 2 2	1 1 5 0 3 0 1 1 7 1 3 2 2 1 4 5 5 2 1 4 1 3 4 2 1 6 1 1	Ret 6 6 6 11 11 7 13 5 5 0 10 10 10 12 5 9 9 12 11 10 10 12 5 9 9 12 11 8 8 13 17 7 6 6 12 2 7 9 12 2 11 10 12 5 9 9 12 11 10 10 10 10 10 10 10 10 10 10 10 10	Yds 10 31 72 87 40 80 40 40 40 49 67 98 66 58 100 130 67 123 211 49 31 130 70 39 5 73 225 67 153	20 6 4 <b>8</b> 11 10 5 6 4 10 7 4 13 5 4 15 7 7 12 11 11 8 6 9 3 6 6 17 6 10	Avg 45.1 44.7 <b>43.5</b> 43.3 43.1 42.9 42.3 42.0 41.7 41.6 40.2 40.2 40.2 40.2 40.2 40.2 40.1 39.7 39.7 39.7 39.7 39.7 39.7 39.7 39.7
Rank 1) 2) <b>3)</b> 4) 5) 6) 7) 8) 9) 10) 11) 12) 13) 14) 15) 16) 17) 18) 19) 20) 21) 22) 23) 24) 22) 23) 24) 25) 26) 27) 28)	Player, Team Colquitt, K.C. Morstead, N.O. Johnston, Phi. Kern, Ten. Palardy, Car. Edwards, NY-J O'Donnell, Chi. Sanchez, Ind. Dixon, NY-G *M. Dickson, Sea. *Scott, G.B. *Townsend, Oak. Koch, Bal. R. Allen, N.E. Anger, T.B. *Bojorquez, Buf. King, Den. Haack, Mia. Lee, Ariz *Daniel, Hou. Wile, Min. C. Jones, Dal. Berry, Pit. *Cooke, Jac. Pinion, S.F. Way, Was. Colquitt, Cle. Bosher, Atl.	No 15 13 24 22 17 25 14 20 21 29 18 21 29 18 21 24 21 15 31 20 28 30 21 21 22 5 23 22 25 23 22 214 39 19	Yards 727 632 <b>1216</b> 1080 796 1198 661 914 1008 1348 854 943 1402 881 1294 1402 881 1294 1402 881 1294 1402 881 1294 1402 881 1294 1402 881 1294 1402 881 1294 1402 881 1294 1402 881 1294 1402 881 1294 164 108 108 108 108 108 108 108 108 108 108	6788629239093653949651106949947556	$\begin{array}{c} 48.5\\ 48.6\\ \textbf{50.7}\\ 49.1\\ 46.8\\ 47.9\\ 47.2\\ 48.0\\ 45.7\\ 48.0\\ 46.5\\ 47.4\\ 44.9\\ 48.5\\ 47.3\\ 42.8\\ 45.6\\ 43.6\\ 44.3\\ 45.6\\ 43.6\\ 43.6\\ 43.6\\ 43.1\\ 40.7\\ 43.1\\ 43.7\\ 43.1\\ 44.0\\ 44.2\end{array}$	2 1 5 2 1 2 1 2 1 2 1 2 2 2 2 3 1 0 2 1 3 2 2 2 2 1 2 1 2 1 2 1 2 1 2 1 2 1	0 0 0 0 0 0 0 0 0 0 0 0 0 0 0 0 0 0 0	2 0 3 2 2 1 1 2 2 2 2 2 2 2 2 2 2 2 2	1 1 5 0 3 0 1 1 7 1 3 2 2 1 4 5 2 1 4 1 3 4 2 1 4 1 3 4 2 1 4 1 3 4 1 3 4 1 3 4 1 4 1 3 4 1 1 1 1 1 1 1 1 1 1 1 1 1	Ret 6 6 6 11 11 7 13 5 5 0 10 10 10 12 5 9 9 12 11 10 10 12 5 9 9 12 11 8 8 13 17 7 6 6 12 2 7 9 12 2 11 10 12 5 9 9 12 11 10 10 10 10 10 10 10 10 10 10 10 10	Yds 10 31 72 87 40 40 40 40 40 49 67 98 66 58 100 130 67 123 211 49 31 130 70 9 91 5 73 225 67	20 6 4 <b>8</b> 11 10 5 6 4 10 7 4 13 5 4 15 7 12 11 11 8 6 9 13 6 6 17 6 10 5	Avg 45.1 44.7 <b>43.5</b> 43.3 43.1 42.9 42.3 42.0 41.7 41.6 40.2 40.2 40.2 40.2 40.2 40.2 40.2 40.2

# NFL / PUNT RETURN LEADERS

Rank	Player, Team	Ret	FC	Yards	Avg	Long	ΤD
1)	A. Roberts, NY-J	10	7	231	23.1	78t	1
2)	Grant, Mia.	8	2	143	17.9	71t	1
3)	Natson, LA-R	8	1	141	17.6	60	0
4)	D. Harris, Oak.	8	5	121	15.1	49	0
5)	King, LA-C	8	1	117	14.6	56	0
6)	Cohen, Chi.	11	4	141	12.8	42	0
7)	Ervin, Hou.	13	4	139	10.7	27	0
8)	Switzer, Pit.	8	5	81	10.1	22	0
9)	White, Bal.	9	6	75	8.3	14	0
10)	*Grant, Bal.	7	4	52	7.4	51	0
11)	Lockett, Sea.	12	5	86	7.2	19	0
12)	Humphries, T.B.	5	2	35	7.0	16	0
13)	Cobb, G.B.	7	5	46	6.6	17	0
14)	Austin, Dal.	9	6	55	6.1	22	0
15)	Agnew, Det.	7	3	39	5.6	16	0
16)	Peppers, Cle.	9	11	49	5.4	15	0
17)	Mickens, Jac.	11	2	59	5.4	16	0
18)	Hardy, Atl.	7	4	29	4.1	6	0
NFL /	/ KICKOFF RETURN LEADERS						
Rank	Player, Team	Ret	Yaı	ds Av	vg Loi	ng TD	
1)	Grant, Mia.	11	3	378 34	.4 102	2t 1	
<b>.</b>		_					

1)	Giant, Mia.	1 I	310	54.4	IUZL	1	
2)	M. Murphy, Buf.	7	213	30.4	49	0	
3)	*Reed, S.F.	10	302	30.2	90	0	
4)	Hall, Atl.	8	213	26.6	53	0	
5)	T. Hill, N.O.	5	127	25.4	47	0	
6)	Ervin, Hou.	10	253	25.3	36	0	
7)	Countess, LA-R	8	202	25.3	40	0	
8)	Lockett, Sea.	8	182	22.8	42	0	
9)	Peppers, Cle.	8	170	21.3	28	0	
10)	Switzer, Pit.	12	248	20.7	35	0	
11)	Pascal, Ind.	8	155	19.4	28	0	
12)	A. Roberts, NY-J	8	137	17.1	23	0	
13)	*S. Wilson, T.B.	6	97	16.2	29	0	

## NFL / LEADERS IN INTERCEPTIONS

Rank	Player, Team	Int	Yards	Avg	Long	TD
1t)	Howard, Mia.	3	39	13.0	39	0
1t)	*Ward, Cle.	3	26	8.7	26	0
1t)	Clinton-Dix, G.B.	3	25	8.3	24	0
1t)	E. Thomas, Sea.	3	25	8.3	25	0
1t)	*Jackson, Car.	3	0	0.0	0	0
6t)	Jones, Mia.	2	80	40.0	54	0
6t)	Lee, NY-J	2	57	28.5	36t	1
6t)	Randall, Cle.	2	50	25.0	50	0
6t)	McDougald, Sea.	2	39	19.5	39	0
6t)	Ja. Jenkins, NY-G	2	29	14.5	29	0
6t)	Kazee, Atl.	2	23	11.5	23	0
6t)	*Bates, Cin.	2	21	10.5	21	0
6t)	Adams, Car.	2	18	9.0	18	0
6t)	Alonso, Mia.	2	16	8.0	15	0
6t)	Swearinger, Was.	2	11	5.5	7	0
6t)	Boston, Ariz	2	9	4.5	9	0
6t)	Shaqui. Griffin, Sea.	2	8	4.0	8	0
6t)	Jackson, Ten.	2	7	3.5	7	0
6t)	Jackson, Chi.	2	0	0.0	0	0

NEL	/ LEADERS IN SACKS	
Rank	Player, Team	Sacks
1t)	Atkins, Cin. (DT)	6.0
1t)	Watt, Hou. (DE)	6.0
1t)	Watt, Pit. (LB)	6.0
4)	Lawrence, Dal. (DE)	5.5
5t)	Garrett, Cle. (DE)	5.0
5t)	Hunter, Min. (DE)	5.0
5t)	Kennard, Det. (LB)	5.0
5t)	Kennard, Det. (LB) Mack, Chi. (LB)	5.0
5t)	McKinley, Atl. (DE)	5.0
10t)	Bailey, K.C. (DE)	4.0
10t)	Dunlap, Cin. (DE)	4.0
10t)	Ford, K.C. (LB)	4.0
10t)	Hunt, Ind. (DE)	4.0
10t)	Cha. Jones, Ariz (DE)	4.0
	Jordan, N.O. (DE)	4.0
10t)	*Leonard, Ind. (LB)	4.0
10t)	Miller, Den. (LB)	4.0
10t)	Pierre-Paul, T.B. (DE)	4.0
19t)	Buckner, S.F. (DT)	3.5
	Suggs, Bal. (LB)	3.5
	Campbell, Jac. (DE)	3.0
21t)	Casey, Ten. (DT)	3.0
	Clark, Sea. (DE)	3.0
	Cox, Phi. (DT)	3.0
21t)	Donald, LA-R (DT)	3.0
	Dupree, Pit. (LB)	3.0
21t)	Fackrell, G.B. (LB)	3.0
21t)	Harold, Det. (LB)	3.0
21t)	Hicks, Chi. (DE)	3.0
	Houston, K.C. (LB)	3.0
21t)	Hughes, Buf. (DE)	3.0
21t)	Ioannidis, Was. (DT) Irvin, Oak. (DE)	3.0
21t)	Irvin, Oak. (DE)	
21t)		3.0
	*James, LA-C (DB)	3.0 3.0
21t)	*James, LA-C (DB) Martinez, G.B. (LB)	
21t)	*James, LA-C (DB) Martinez, G.B. (LB)	3.0
21t)	*James, LA-C (DB) Martinez, G.B. (LB) Ogunjobi, Cle. (DT) Okwara, Det. (DE)	3.0 3.0
21t) 21t)	*James, LA-C (DB) Martinez, G.B. (LB) Ogunjobi, Cle. (DT) Okwara, Det. (DE)	3.0 3.0 3.0
21t) 21t) 21t)	*James, LA-C (DB) Martinez, G.B. (LB) Ogunjobi, Cle. (DT) Okwara, Det. (DE)	3.0 3.0 3.0 3.0
21t) 21t) 21t) 21t)	*James, LA-C (DB) Martinez, G.B. (LB) Ogunjobi, Cle. (DT) Okwara, Det. (DE) J. Reed, Sea. (DT) J. Smith, Dal. (LB) Suh, LA-R (DT)	3.0 3.0 3.0 3.0 3.0
21t) 21t) 21t) 21t) 21t) 21t) 21t) 21t)	*James, LA-C (DB) Martinez, G.B. (LB) Ogunjobi, Cle. (DT) Okwara, Det. (DE) J. Reed, Sea. (DT) J. Smith, Dal. (LB) Suh, LA-R (DT) Williams, NY-J (DE)	3.0 3.0 3.0 3.0 3.0 3.0 3.0 3.0
21t) 21t) 21t) 21t) 21t) 21t) 21t) 21t)	*James, LA-C (DB) Martinez, G.B. (LB) Ogunjobi, Cle. (DT) Okwara, Det. (DE) J. Reed, Sea. (DT) J. Smith, Dal. (LB)	3.0 3.0 3.0 3.0 3.0 3.0 3.0
21t) 21t) 21t) 21t) 21t) 21t) 21t) 21t)	*James, LA-C (DB) Martinez, G.B. (LB) Ogunjobi, Cle. (DT) Okwara, Det. (DE) J. Reed, Sea. (DT) J. Smith, Dal. (LB) Suh, LA-R (DT) Williams, NY-J (DE) Addison, Car. (DE) H. Anderson, NY-J (DE)	3.0 3.0 3.0 3.0 3.0 3.0 3.0 3.0
21t) 21t) 21t) 21t) 21t) 21t) 21t) 21t)	*James, LA-C (DB) Martinez, G.B. (LB) Ogunjobi, Cle. (DT) Okwara, Det. (DE) J. Reed, Sea. (DT) J. Smith, Dal. (LB) Suh, LA-R (DT) Williams, NY-J (DE) Addison, Car. (DE)	3.0 3.0 3.0 3.0 3.0 3.0 3.0 3.0 2.5 2.5 2.5
21t) 21t) 21t) 21t) 21t) 21t) 21t) 21t)	*James, LA-C (DB) Martinez, G.B. (LB) Ogunjobi, Cle. (DT) Okwara, Det. (DE) J. Reed, Sea. (DT) J. Smith, Dal. (LB) Suh, LA-R (DT) Williams, NY-J (DE) Addison, Car. (DE) H. Anderson, NY-J (DE) Barnett, Phi. (DE) Bostic, Pit. (LB)	3.0 3.0 3.0 3.0 3.0 3.0 3.0 2.5 2.5 <b>2.5</b> 2.5
21t) 21t) 21t) 21t) 21t) 21t) 21t) 21t)	*James, LA-C (DB) Martinez, G.B. (LB) Ogunjobi, Cle. (DT) Okwara, Det. (DE) J. Reed, Sea. (DT) J. Smith, Dal. (LB) Suh, LA-R (DT) Williams, NY-J (DE) Addison, Car. (DE) H. Anderson, NY-J (DE) Barnett, Phi. (DE) Bostic, Pit. (LB) Clowney, Hou. (LB)	3.0 3.0 3.0 3.0 3.0 3.0 3.0 2.5 2.5 2.5 2.5 2.5
21t) 21t) 21t) 21t) 21t) 21t) 21t) 42t) 42t) 42t) 42t) 42t) 42t)	*James, LA-C (DB) Martinez, G.B. (LB) Ogunjobi, Cle. (DT) Okwara, Det. (DE) J. Reed, Sea. (DT) J. Smith, Dal. (LB) Suh, LA-R (DT) Williams, NY-J (DE) Addison, Car. (DE) H. Anderson, NY-J (DE) <b>Barnett, Phi. (DE)</b> Bostic, Pit. (LB) Clowney, Hou. (LB) Heyward, Pit. (DT)	3.0 3.0 3.0 3.0 3.0 3.0 3.0 2.5 2.5 2.5 2.5 2.5 2.5 2.5 2.5
21t) 21t) 21t) 21t) 21t) 21t) 21t) 42t) 42t) 42t) 42t) 42t) 42t)	*James, LA-C (DB) Martinez, G.B. (LB) Ogunjobi, Cle. (DT) Okwara, Det. (DE) J. Reed, Sea. (DT) J. Smith, Dal. (LB) Suh, LA-R (DT) Williams, NY-J (DE) Addison, Car. (DE) H. Anderson, NY-J (DE) <b>Barnett, Phi. (DE)</b> Bostic, Pit. (LB) Clowney, Hou. (LB) Heyward, Pit. (DT)	3.0 3.0 3.0 3.0 3.0 3.0 2.5 2.5 2.5 2.5 2.5 2.5 2.5 2.5 2.5 2.5
21t) 21t) 21t) 21t) 21t) 21t) 21t) 42t) 42t) 42t) 42t) 42t) 42t) 42t) 42	*James, LA-C (DB) Martinez, G.B. (LB) Ogunjobi, Cle. (DT) Okwara, Det. (DE) J. Reed, Sea. (DT) J. Smith, Dal. (LB) Suh, LA-R (DT) Williams, NY-J (DE) Addison, Car. (DE) H. Anderson, NY-J (DE) <b>Barnett, Phi. (DE)</b> Bostic, Pit. (LB) Clowney, Hou. (LB) Heyward, Pit. (DT) Ingram, LA-C (DE) Jenkins, NY-J (LB)	3.0 3.0 3.0 3.0 3.0 3.0 2.5 2.5 2.5 2.5 2.5 2.5 2.5 2.5 2.5 2.5
21t) 21t) 21t) 21t) 21t) 21t) 21t) 42t) 42t) 42t) 42t) 42t) 42t) 42t) 42t) 42t)	<pre>*James, LA-C (DB) Martinez, G.B. (LB) Ogunjobi, Cle. (DT) Okwara, Det. (DE) J. Reed, Sea. (DT) J. Smith, Dal. (LB) Suh, LA-R (DT) Williams, NY-J (DE) Addison, Car. (DE) H. Anderson, NY-J (DE) Barnett, Phi. (DE) Bostic, Pit. (LB) Clowney, Hou. (LB) Heyward, Pit. (DT) Ingram, LA-C (DE) Jenkins, NY-J (LB) T. Murphy, Buf. (DE)</pre>	3.0 3.0 3.0 3.0 3.0 3.0 2.5 2.5 2.5 2.5 2.5 2.5 2.5 2.5 2.5 2.5
21t) 21t) 21t) 21t) 21t) 21t) 21t) 42t) 42t) 42t) 42t) 42t) 42t) 42t) 42t) 42t) 42t) 42t)	*James, LA-C (DB) Martinez, G.B. (LB) Ogunjobi, Cle. (DT) Okwara, Det. (DE) J. Reed, Sea. (DT) J. Smith, Dal. (LB) Suh, LA-R (DT) Williams, NY-J (DE) Addison, Car. (DE) H. Anderson, NY-J (DE) <b>Barnett, Phi. (DE)</b> Bostic, Pit. (LB) Clowney, Hou. (LB) Heyward, Pit. (DT) Ingram, LA-C (DE) Jenkins, NY-J (LB) T. Murphy, Buf. (DE) Z. Smith, Bal. (LB)	3.0 3.0 3.0 3.0 3.0 3.0 3.0 2.5 2.5 2.5 2.5 2.5 2.5 2.5 2.5
21t) 21t) 21t) 21t) 21t) 21t) 21t) 42t) 42t) 42t) 42t) 42t) 42t) 42t) 42t) 42t) 42t) 42t)	<pre>*James, LA-C (DB) Martinez, G.B. (LB) Ogunjobi, Cle. (DT) Okwara, Det. (DE) J. Reed, Sea. (DT) J. Smith, Dal. (LB) Suh, LA-R (DT) Williams, NY-J (DE) Addison, Car. (DE) H. Anderson, NY-J (DE) Barnett, Phi. (DE) Bostic, Pit. (LB) Clowney, Hou. (LB) Heyward, Pit. (DT) Ingram, LA-C (DE) Jenkins, NY-J (LB) T. Murphy, Buf. (DE)</pre>	3.0 3.0 3.0 3.0 3.0 3.0 2.5 2.5 2.5 2.5 2.5 2.5 2.5 2.5 2.5 2.5

# NFL / FUMBLE RECOVERIES

Rank	Player, Team	TotRec	OffRec	DefRec
1t)	Mahomes, K.C.	3	3	0
1t)	Milano, Buf.	3	0	3
3t)	*Allen, Buf.	2	2	0
3t)	Bitonio, Cle.	2	2	0
3t)	Clark, G.B.	2	0	2
3t)	Clement, Phi.	2	2	0
3t)	Cousins, Min.	2	2	0
3t)	Hankins, Oak.	2	0	2
3t)	Luck, Ind.	2	2	0
3t)	*Penny, Sea.	2	2	0
3t)	Prescott, Dal.	2	2	0
3t)	*Rosen, Ariz	2	2	0
3t)	Schobert, Cle.	2	0	2
3t)	A. Smith, Was.	2	2	0
3t)	Suh, LA-R	2	0	2
3t)	Sullivan, LA-R	2	2	0
3t)	Watson, Hou.	2	2	0

# NFL / OFFENSIVE FUMBLE RECOVERIES

Rank	Player, Team	Ret	Yards	Avg	Long	ΤD
1)	Mahomes, K.C.	3	0	0.0	0	0
2t)	*Allen, Buf.	2	0	0.0	0	0
2t)	Bitonio, Cle.	2	0	0.0	0	0
2t)	Clement, Phi.	2	0	0.0	0	0
2t)	Cousins, Min.	2	0	0.0	0	0
2t)	Luck, Ind.	2	0	0.0	0	0
2t)	*Penny, Sea.	2	0	0.0	0	0
2t)	Prescott, Dal.	2	0	0.0	0	0
2t)	*Rosen, Ariz	2	0	0.0	0	0
2t)	A. Smith, Was.	2	0	0.0	0	0
2t)	Sullivan, LA-R	2	0	0.0	0	0
2t)	Watson, Hou.	2	0	0.0	0	0
NET	/ DEFENSIVE FUNDLE DECOM	PDTRC				

#### NFL / DEFENSIVE FUMBLE RECOVERIES

Rank	Player, Team	Ret	Yards	Avg	Long	ΤD	
1)	Milano, Buf.	3	0	0.0	0	0	
2t)	Schobert, Cle.	2	26	13.0	26	0	
2t)	Clark, G.B.	2	0	0.0	0	0	
2t)	Hankins, Oak.	2	0	0.0	0	0	
2t)	Suh, LA-R	2	0	0.0	0	0	

Team/Offense Rank (Within League)

WAAS 1115 1111 1111 1111 1111 1111 1111 1	<b>WAS</b> 2 2 2 2 2 2 2 2 2 2 2 2 2 2 2 2 2 2 2
<b>13</b> 22 22 23 23 23 11 15 11 15 11 15 11 11 11 11 11 11 11	<b>H</b> 332 322 55 55 55 55 55 55 55 55 55 55 55 55 5
<b>SSE</b> 2011-1022302524 8211-1022302524 81 10	<b>S S</b> 1 1 2 2 2 2 2 2 2 2 2 2 2 2 2 2 2 2 2 2
<b>N S S</b> 1116 1105 1103 1103 1103 1103 1103 1103 1103	<b>N</b> 10 10 10 10 10 10 10 10 10 10 10 10 10
22 21 21 22 22 22 22 22 22 22 22 22 22 2	<b>PH1</b> 115 125 115 115 111 111 111 111 111 111
NNXG NYC 1200 1200 1200 1200 1200 1200 1200 120	NKC 22222 2222 2222 222 222 222 222 222 2
10 % 1 % 0 % 1 % 0 % 1 % 0 % 1 % 0 % 1 % 0 % 0	20 30 30 30 40 40 40 40 40 40 40 40 40 4
MHW N 1 1 2 3 3 1 4 4 3 2 1 1 1 2 3 3 1 4 3 2 1 1 1 2 3 3 1 4 3 2 1 1 1 2 3 3 1 4 3 2 1 1 1 1 2 3 3 1 4 3 3 1 1 4 4 1 4 4 4 1 7 5 4 4 1 7 5 4 4 1 7 5 6 4 1 7 5 7 6 7 6 7 6 7 6 7 6 7 6 7 6 7 6 7 6	<b>MM</b> <b>M</b> <b>M</b> <b>M</b> <b>M</b> <b>M</b> <b>M</b> <b>M</b> <b>M</b> <b>M</b>
2628811446 262881351255	<b>LPR</b> 200 200 200 200 200 200 200 200 200 20
<b>6</b> 11110 1212 1222 1223 1223 1223 1233 123	<b>GB</b> 1 1 1 1 1 1 1 1 1 1 1 1 1 1 1 1 1 1 1
оппппп В ппппппппппппппппппппппппппппппп	ления л
<b>DDAL</b> <b>DDAL</b> <b>DDAL</b> <b>DDAL</b> <b>DDAL</b> <b>DDAL</b> <b>DDAL</b> <b>DDAL</b> <b>DDAL</b> <b>DDAL</b> <b>DDAL</b> <b>DDAL</b> <b>DDAL</b> <b>DDAL</b> <b>DDAL</b> <b>DDAL</b> <b>DDAL</b> <b>DDAL</b> <b>DDAL</b> <b>DDAL</b> <b>DDAL</b> <b>DDAL</b> <b>DDAL</b> <b>DDAL</b> <b>DDAL</b> <b>DDAL</b> <b>DDAL</b> <b>DDAL</b> <b>DDAL</b> <b>DDAL</b> <b>DDAL</b> <b>DDAL</b> <b>DDAL</b> <b>DDAL</b> <b>DDAL</b> <b>DDAL</b> <b>DDAL</b> <b>DDAL</b> <b>DDAL</b> <b>DDAL</b> <b>DDAL</b> <b>DDAL</b> <b>DDAL</b> <b>DDAL</b> <b>DDAL</b> <b>DDAL</b> <b>DDAL</b> <b>DDAL</b> <b>DDAL</b> <b>DDAL</b> <b>DDAL</b> <b>DDAL</b> <b>DDAL</b> <b>DDAL</b> <b>DDAL</b> <b>DDAL</b> <b>DDAL</b> <b>DDAL</b> <b>DDAL</b> <b>DDAL</b> <b>DDAL</b> <b>DDAL</b> <b>DDAL</b> <b>DDAL</b> <b>DDAL</b> <b>DDAL</b> <b>DDAL</b> <b>DDAL</b> <b>DDAL</b> <b>DDAL</b> <b>DDAL</b> <b>DDAL</b> <b>DDAL</b> <b>DDAL</b> <b>DDAL</b> <b>DDAL</b> <b>DDAL</b> <b>DDAL</b> <b>DDAL</b> <b>DDAL</b> <b>DDAL</b> <b>DDAL</b> <b>DDAL</b> <b>DDAL</b> <b>DDAL</b> <b>DDAL</b> <b>DDAL</b> <b>DDAL</b> <b>DDAL</b> <b>DDAL</b> <b>DDAL</b> <b>DDAL</b> <b>DDAL</b> <b>DDAL</b> <b>DDAL</b> <b>DDAL</b> <b>DDAL</b> <b>DDAL</b> <b>DDAL</b> <b>DDAL</b> <b>DDAL</b> <b>DDAL</b> <b>DDAL</b> <b>DDAL</b> <b>DDAL</b> <b>DDAL</b> <b>DDAL</b> <b>DDAL</b> <b>DDAL</b> <b>DDAL</b> <b>DDAL</b> <b>DDAL</b> <b>DDAL</b> <b>DDAL</b> <b>DDAL</b> <b>DDAL</b> <b>DDAL</b> <b>DDAL</b> <b>DDAL</b> <b>DDAL</b> <b>DDAL</b> <b>DDAL</b> <b>DDAL</b> <b>DDAL</b> <b>DDAL</b> <b>DDAL</b> <b>DDAL</b> <b>DDAL</b> <b>DDAL</b> <b>DDAL</b> <b>DDAL</b> <b>DDAL</b> <b>DDAL</b> <b>DDAL</b> <b>DDAL</b> <b>DDAL</b> <b>DDAL</b> <b>DDAL</b> <b>DDAL</b> <b>DDAL</b> <b>DDAL</b> <b>DDAL</b> <b>DDAL</b> <b>DDAL</b> <b>DDAL</b> <b>DDAL</b> <b>DDAL</b> <b>DDAL</b> <b>DDAL</b> <b>DDAL</b> <b>DDAL</b> <b>DDAL</b> <b>DDAL</b> <b>DDAL</b> <b>DDAL</b> <b>DDAL</b> <b>DDAL</b> <b>DDAL</b> <b>DDAL</b> <b>DDAL</b> <b>DDAL</b> <b>DDAL</b> <b>DDAL</b> <b>DDAL</b> <b>DDAL</b> <b>DDAL</b> <b>DDAL</b> <b>DDAL</b> <b>DDAL</b> <b>DDAL</b> <b>DDAL</b> <b>DDAL</b> <b>DDAL</b> <b>DDAL</b> <b>DDAL</b> <b>DDAL</b> <b>DDAL</b> <b>DDAL</b> <b>DDAL</b> <b>DDAL</b> <b>DDAL</b> <b>DDAL</b> <b>DDAL</b> <b>DDAL</b> <b>DDAL</b> <b>DDAL</b> <b>DDAL</b> <b>DDAL</b> <b>DDAL</b> <b>DDAL</b> <b>DDAL</b> <b>DDAL</b> <b>DDAL</b> <b>DDAL</b> <b>DDAL</b> <b>DDAL</b> <b>DDAL</b> <b>DDAL</b> <b>DDAL</b> <b>DDAL</b> <b>DDAL</b> <b>DDAL</b> <b>DDAL</b> <b>DDAL</b> <b>DDAL</b> <b>DDAL</b> <b>DDAL</b> <b>DDAL</b> <b>DDAL</b> <b>DDAL</b> <b>DDAL</b> <b>DDAL</b> <b>DDAL</b> <b>DDAL</b> <b>DDAL</b> <b>DDAL</b> <b>DDAL</b> <b>DDAL</b> <b>DDAL</b> <b>DDAL</b> <b>DDAL</b> <b>DDAL</b> <b>DDAL</b> <b>DDAL</b> <b>DDAL</b> <b>DDAL</b> <b>DDAL</b> <b>DDAL</b> <b>DDAL</b> <b>DDAL</b> <b>DDAL</b> <b>DDAL</b> <b>DDAL</b> <b>DDAL</b> <b>DDAL</b> <b>DDAL</b> <b>DDAL</b> <b>DDAL</b> <b>DDAL</b> <b>DDAL</b> <b>DDAL</b> <b>DDAL</b> <b>DDAL</b> <b>DDAL</b> <b>DDAL</b> <b>DDAL</b> <b>DDAL</b> <b>DDAL</b> <b>DDAL</b> <b>DDAL</b> <b>DDAL</b> <b>DDAL</b> <b>DDAL</b> <b>DDAL</b> <b>DDAL</b> <b>DDAL</b>	<b>DAL</b> 1 1 2 8 1 1 2 8 1 1 2 8 3 2 1 2 3 3 2 1 2 3 2 1 2 3 3 2 2 3 3 2 2 3 1 1 6 1 6 1 6 1 6 1 7 2 6 2 6 1 7 2 8 1 7 7 8 1 7 8 1 br>8 1 7 8 1 br>7 8 1 8 1 7 8 1 8 1 7 8 1 8 1 8 1 8 1 8 1 8 1 8 1 8 1 8 1 8 1
CCHI CCHI	Сни 2011 1 2010 4 Ли 1 1 Ли 1 1 1 200 2010 4 Ли 1 1 1 200 2010 4 1 200 2010 4 2010 2010 4 200 2010 4 200 2000 2010 4 200 2000 2000 2000 2000 2000 2000 20
<b>CAR</b> 18 18 18 19 10 10 10 10 10 10 10 10 10 10 10 10 10	111 226 111 228 111
<b>ATTL</b> 13 13 13 12 12 12 12 12 12 12 12 12 12 12 12 12	<b>A</b> <b>A</b> <b>1</b> <b>2</b> <b>2</b> <b>2</b> <b>2</b> <b>2</b> <b>2</b> <b>2</b> <b>2</b> <b>2</b> <b>2</b>
ARI ARI 332 332 332 332 332 332 332 332 332 33	<b>AR</b> <b>AR</b> <b>AR</b> <b>AR</b> <b>AR</b> <b>AR</b> <b>AR</b> <b>AR</b> <b>AR</b> <b>AR</b> <b>AR</b> <b>AR</b> <b>AR</b> <b>AR</b> <b>AR</b> <b>AR</b> <b>AR</b> <b>AR</b> <b>AR</b> <b>AR</b> <b>AR</b> <b>AR</b> <b>AR</b> <b>AR</b> <b>AR</b> <b>AR</b> <b>AR</b> <b>AR</b> <b>AR</b> <b>AR</b> <b>AR</b> <b>AR</b> <b>AR</b> <b>AR</b> <b>AR</b> <b>AR</b> <b>AR</b> <b>AR</b> <b>AR</b> <b>AR</b> <b>AR</b> <b>AR</b> <b>AR</b> <b>AR</b> <b>AR</b> <b>AR</b> <b>AR</b> <b>AR</b> <b>AR</b> <b>AR</b> <b>AR</b> <b>AR</b> <b>AR</b> <b>AR</b> <b>AR</b> <b>AR</b> <b>AR</b> <b>AR</b> <b>AR</b> <b>AR</b> <b>AR</b> <b>AR</b> <b>AR</b> <b>AR</b> <b>AR</b> <b>AR</b> <b>AR</b> <b>AR</b> <b>AR</b> <b>AR</b> <b>AR</b> <b>AR</b> <b>AR</b> <b>AR</b> <b>AR</b> <b>AR</b> <b>AR</b> <b>AR</b> <b>AR</b> <b>AR</b> <b>AR</b> <b>AR</b> <b>AR</b> <b>AR</b> <b>AR</b> <b>AR</b> <b>AR</b> <b>AR</b> <b>AR</b> <b>AR</b> <b>AR</b> <b>AR</b> <b>AR</b> <b>AR</b> <b>AR</b> <b>AR</b> <b>AR</b> <b>AR</b> <b>AR</b> <b>AR</b> <b>AR</b> <b>AR</b> <b>AR</b> <b>AR</b> <b>AR</b> <b>AR</b> <b>AR</b> <b>AR</b> <b>AR</b> <b>AR</b> <b>AR</b> <b>AR</b> <b>AR</b> <b>AR</b> <b>AR</b> <b>AR</b> <b>AR</b> <b>AR</b> <b>AR</b> <b>AR</b> <b>AR</b> <b>AR</b> <b>AR</b> <b>AR</b> <b>AR</b> <b>AR</b> <b>AR</b> <b>AR</b> <b>AR</b> <b>AR</b> <b>AR</b> <b>AR</b> <b>AR</b> <b>AR</b> <b>AR</b> <b>AR</b> <b>AR</b> <b>AR</b> <b>AR</b> <b>AR</b> <b>AR</b> <b>AR</b> <b>AR</b> <b>AR</b> <b>AR</b> <b>AR</b> <b>AR</b> <b>AR</b> <b>AR</b> <b>AR</b> <b>AR</b> <b>AR</b> <b>AR</b> <b>AR</b> <b>AR</b> <b>AR</b> <b>AR</b> <b>AR</b> <b>AR</b> <b>AR</b> <b>AR</b> <b>AR</b> <b>AR</b> <b>AR</b> <b>AR</b> <b>AR</b> <b>AR</b> <b>AR</b> <b>AR</b> <b>AR</b> <b>AR</b> <b>AR</b> <b>AR</b> <b>AR</b> <b>AR</b> <b>AR</b> <b>AR</b> <b>AR</b> <b>AR</b> <b>AR</b> <b>AR</b> <b>AR</b> <b>AR</b> <b>AR</b> <b>AR</b> <b>AR</b> <b>AR</b> <b>AR</b> <b>AR</b> <b>AR</b> <b>AR</b> <b>AR</b> <b>AR</b> <b>AR</b> <b>AR</b> <b>AR</b> <b>AR</b> <b>AR</b> <b>AR</b> <b>AR</b> <b>AR</b> <b>AR</b> <b>AR</b> <b>AR</b> <b>AR</b> <b>AR</b> <b>AR</b> <b>AR</b> <b>AR</b> <b>AR</b> <b>AR</b> <b>AR</b> <b>AR</b> <b>AR</b> <b>AR</b> <b>AR</b> <b>AR</b> <b>AR</b> <b>AR</b> <b>AR</b> <b>AR</b> <b>AR</b> <b>AR</b> <b>AR</b> <b>AR</b> <b>AR</b> <b>AR</b> <b>AR</b> <b>AR</b> <b>AR</b> <b>AR</b> <b>AR</b> <b>AR</b> <b>AR</b> <b>AR</b> <b>AR</b> <b>AR</b> <b>AR</b> <b>AR</b> <b>AR</b> <b>AR</b> <b>AR</b> <b>AR</b> <b>AR</b> <b>AR</b> <b>AR</b> <b>AR</b> <b>AR</b> <b>AR</b> <b>AR</b> <b>AR</b> <b>AR</b> <b>AR</b> <b>AR</b> <b>AR</b> <b>AR</b> <b>AR</b> <b>AR</b> <b>AR</b> <b>AR</b> <b>AR</b> <b>AR</b> <b>AR</b> <b>AR</b> <b>AR</b> <b>AR</b> <b>AR</b> <b>AR</b> <b>AR</b> <b>AR</b> <b>AR</b> <b>AR</b> <b>AR</b> <b>AR</b> <b>AR</b> <b>AR</b> <b>AR</b> <b>AR</b> <b>AR</b> <b>AR</b> <b>AR</b> <b>AR</b> <b>AR</b> <b>AR</b> <b>AR</b> <b>AR</b> <b>AR</b> <b>AR</b> <b>AR</b> <b>AR</b> <b>AR</b> <b>AR</b> <b>AR</b> <b>AR</b> <b>AR</b> <b>AR</b> <b>AR</b> <b>AR</b> <b>AR</b> <b>AR</b> <b>AR</b> <b>AR</b> <b>AR</b> <b>AR</b> <b>AR</b> <b>AR</b> <b>AR</b> <b>AR</b> <b>AR</b> <b>AR</b> <b>AR</b> <b>AR</b> <b>AR</b> <b>AR</b> <b>AR</b> <b>AR</b> <b>AR</b> <b>AR</b> <b>AR</b> <b>AR</b> <b>AR</b> <b>AR</b> <b>AR</b> <b>AR</b> <b>AR</b> <b>AR</b> <b>AR</b> <b>AR</b> <b>AR</b> <b>AR</b> <b>AR</b> <b>AR</b> <b>AR</b> <b>AR</b> <b>AR</b> <b>AR</b> <b>AR</b> <b>AR</b> <b>AR</b> <b>AR</b> <b>AR</b>
TYds/G TYds/G Rshåvg Psyd/G Psyd/G Pasàvg Psyd/G Basàvg Ba	TYds/G TYds/G Ryds/G Rshàvg PsYd/G PasAvg %Hdint 3D Eff 1D/Gm 1D/Gm 1D/Gm 1D/Gm TR Avg GPntAv NPntAv NPntAv FG%
HHXXXXXXXXIM4CZ0Z7 X	<pre>E E E E E E E E E E E E E E E E E E E</pre>
2 2 2 2 2 2 2 2 2 2 2 2 2 2 2 2 2 2 2	<b>TR</b> <b>TR</b> <b>TR</b> <b>TR</b> <b>TR</b> <b>TR</b> <b>TR</b> <b>TR</b> <b>TR</b> <b>TR</b> <b>TR</b> <b>TR</b> <b>TR</b> <b>TR</b> <b>TR</b> <b>TR</b> <b>TR</b> <b>TR</b> <b>TR</b> <b>TR</b> <b>TR</b> <b>TR</b> <b>TR</b> <b>TR</b> <b>TR</b> <b>TR</b> <b>TR</b> <b>TR</b> <b>TR</b> <b>TR</b> <b>TR</b> <b>TR</b> <b>TR</b> <b>TR</b> <b>TR</b> <b>TR</b> <b>TR</b> <b>TR</b> <b>TR</b> <b>TR</b> <b>TR</b> <b>TR</b> <b>TR</b> <b>TR</b> <b>TR</b> <b>TR</b> <b>TR</b> <b>TR</b> <b>TR</b> <b>TR</b> <b>TR</b> <b>TR</b> <b>TR</b> <b>TR</b> <b>TR</b> <b>TR</b> <b>TR</b> <b>TR</b> <b>TR</b> <b>TR</b> <b>TR</b> <b>TR</b> <b>TR</b> <b>TR</b> <b>TR</b> <b>TR</b> <b>TR</b> <b>TR</b> <b>TR</b> <b>TR</b> <b>TR</b> <b>TR</b> <b>TR</b> <b>TR</b> <b>TR</b> <b>TR</b> <b>TR</b> <b>TR</b> <b>TR</b> <b>TR</b> <b>TR</b> <b>TR</b> <b>TR</b> <b>TR</b> <b>TR</b> <b>TR</b> <b>TR</b> <b>TR</b> <b>TR</b> <b>TR</b> <b>TR</b> <b>TR</b> <b>TR</b> <b>TR</b> <b>TR</b> <b>TR</b> <b>TR</b> <b>TR</b> <b>TR</b> <b>TR</b> <b>TR</b> <b>TR</b> <b>TR</b> <b>TR</b> <b>TR</b> <b>TR</b> <b>TR</b> <b>TR</b> <b>TR</b> <b>TR</b> <b>TR</b> <b>TR</b> <b>TR</b> <b>TR</b> <b>TR</b> <b>TR</b> <b>TR</b> <b>TR</b> <b>TR</b> <b>TR</b> <b>TR</b> <b>TR</b> <b>TR</b> <b>TR</b> <b>TR</b> <b>TR</b> <b>TR</b> <b>TR</b> <b>TR</b> <b>TR</b> <b>TR</b> <b>TR</b> <b>TR</b> <b>TR</b> <b>TR</b> <b>TR</b> <b>TR</b> <b>TR</b> <b>TR</b> <b>TR</b> <b>TR</b> <b>TR</b> <b>TR</b> <b>TR</b> <b>TR</b> <b>TR</b> <b>TR</b> <b>TR</b> <b>TR</b> <b>TR</b> <b>TR</b> <b>TR</b> <b>TR</b> <b>TR</b> <b>TR</b> <b>TR</b> <b>TR</b> <b>TR</b> <b>TR</b> <b>TR</b> <b>TR</b> <b>TR</b> <b>TR</b> <b>TR</b> <b>TR</b> <b>TR</b> <b>TR</b> <b>TR</b> <b>TR</b> <b>TR</b> <b>TR</b> <b>TR</b> <b>TR</b> <b>TR</b> <b>TR</b> <b>TR</b> <b>TR</b> <b>TR</b> <b>TR</b> <b>TR</b> <b>TR</b> <b>TR</b> <b>TR</b> <b>TR</b> <b>TR</b> <b>TR</b> <b>TR</b> <b>TR</b> <b>TR</b> <b>TR</b> <b>TR</b> <b>TR</b> <b>TR</b> <b>TR</b> <b>TR</b> <b>TR</b> <b>TR</b> <b>TR</b> <b>TR</b> <b>TR</b> <b>TR</b> <b>TR</b> <b>TR</b> <b>TR</b> <b>TR</b> <b>TR</b> <b>TR</b> <b>TR</b> <b>TR</b> <b>TR</b> <b>TR</b> <b>TR</b> <b>TR</b> <b>TR</b> <b>TR</b> <b>TR</b> <b>TR</b> <b>TR</b> <b>TR</b> <b>TR</b> <b>TR</b> <b>TR</b> <b>TR</b> <b>TR</b> <b>TR</b> <b>TR</b> <b>TR</b> <b>TR</b> <b>TR</b> <b>TR</b> <b>TR</b> <b>TR</b> <b>TR</b> <b>TR</b> <b>TR</b> <b>TR</b> <b>TR</b> <b>TR</b> <b>TR</b> <b>TR</b> <b>TR</b> <b>TR</b> <b>TR</b> <b>TR</b> <b>TR</b> <b>TR</b> <b>TR</b> <b>TR</b> <b>TR</b> <b>TR</b> <b>TR</b> <b>TR</b> <b>TR</b> <b>TR</b> <b>TR</b> <b>TR</b> <b>TR</b> <b>TR</b> <b>TR</b> <b>TR</b> <b>TR</b> <b>TR</b> <b>TR</b> <b>TR</b> <b>TR</b> <b>TR</b> <b>TR</b> <b>TR</b> <b>TR</b> <b>TR</b> <b>TR</b> <b>TR</b> <b>TR</b> <b>TR</b> <b>TR</b> <b>TR</b> <b>TR</b> <b>TR</b> <b>TR</b> <b>TR</b> <b>TR</b> <b>TR</b> <b>TR</b> <b>TR</b> <b>TR</b> <b>TR</b> <b>TR</b> <b>TR</b> <b>TR</b> <b>TR</b> <b>TR</b> <b>TR</b> <b>TR</b> <b>TR</b> <b>TR</b> <b>TR</b> <b>TR</b> <b>TR</b> <b>TR</b> <b>TR</b> <b>TR</b> <b>TR</b> <b>TR</b> <b>TR</b> <b>TR</b> <b>TR</b> <b>TR</b> <b>TR</b> <b>TR</b> <b>TR</b> <b>TR</b> <b>TR</b> <b>TR</b> <b>TR</b> <b>TR</b> <b>TR</b> <b>TR</b> <b>TR</b> <b>TR</b> <b>TR</b> <b>TR</b> <b>TR</b> <b>TR</b> <b>TR</b> <b>TR</b> <b>TR</b> <b>TR</b> <b>TR</b> <b>TR</b> <b>TR</b> <b>TR</b> <b>TR</b> <b>TR</b> <b>TR</b> <b>TR</b> <b>TR</b> <b>TR</b> <b>TR</b> <b>TR</b> <b>TR</b> <b>TR</b>
<b>PIT TEN</b> 8 29 8 29 8 20 27 17 25 26 4 28 19 26 19 26 19 26 19 26 19 26 19 26 19 26 19 26 19 22 31 8 8 23 1 8 23 1 8 23 1 8 23 8 31 8 8 7 26 8 10 26 10 26 26 10 26 10 26 20 10 26 20 10 26 20 10 26 20 20 10 26 20 20 20 20 20 20 20 20 20 20 20 20 20	
н с с с с с с с с с с с с с с с с с с с	H 4 4 4 4 4 4 4 4 4 4 4 4 4 4 4 4 4 4 4
NYJ     OAK     PIT     TEN       26     6     8     29       19     7     8     30       7     24     27     17       5     24     27     17       26     5     4     25       26     5     4     26       30     29     19     26       30     29     19     28       25     194     194     24       154     30     84     7       25     194     194     24       154     30     84     7       26     13     23     4       14     22     5     29       154     23     31     8       29     13     23     4       124     23     31     8	PTT     TEN       29     7       20     9       15t     26       17     21       29     4       10     26       11     9       20     14       21     21       22     8t       116     7t       116     7t       116     7t       22     4       22     4t       22     4t       23     4t       25     4t       25     4t       25     4t
<pre>OAK PIT TEN 6 8 29 6 8 29 7 8 30 24 27 17 24 25 4 29 6 10 26 6 10 26 29 19 22 13 7 14 21 8 28 21 9 28 21 234 1 19 26 2 13 23 31 8 anent/Defense</pre>	OAK         PIT         TEN           30         29         7           31         20         9           28         154         26           27         17         21           234         29         4           30         19         6           21         20         19           231         29         4           30         19         6           21         20         14           30         27         114           294         114         9           10         22         16           11         22         36           120         22         6           18         4         32           30         4         24           22         6         4           22         6         4           25         25         4t
NYJ     OAK     PIT     TEN       26     6     8     29       19     7     8     30       7     24     27     17       5     24     27     17       26     5     4     25       26     5     4     26       30     29     19     26       30     29     19     28       25     194     194     24       154     30     84     7       25     194     194     24       154     30     84     7       26     13     23     4       14     22     5     29       154     23     31     8       29     13     23     4       124     23     31     8	NYJ OAK PIT TEN 18 30 29 7 12 31 20 9 15t 28 15t 26 14 27 17 21 17 23t 29 4 10 30 19 6 7 21 20 14 12 30 4 8 12 30 4 8 12 30 4 8 13 29t 11t 9 9 10 22 16 7 16 9 18 4 32 8 30 4 24 8 30 4 24 10 22 115 19t 25 10 15t 19t 25
LAC         MIA         NE         NYJ         OAK         PIT         TEN           7         30 $22t$ $26$ 6         8         29           31         22         21         19         7         8         30           12t         22         14         7         24         27         17           13         28         21         26         5         4         25         14           13         28         21         20         13         7         14           134         26         23         30         29         19         25           134         20         13         7         14         27         14           155         22         1         20         13         7         14           134         29         10         25         194         197         24           11         2         9         27         194         24         24           121         2         9         29         194         24         24           121         2         9         29         29	NB         NYJ         OAK         PIT         TEN           16         18         30         29         7           13         12         31         20         9           21         154         28         154         26           20         14         27         17         21           14         17         234         29         4           9         10         30         19         6           8         7         21         20         14           32         12         30         19         6           32         12         30         19         6           32         12         30         19         6           234         19         10         27         8           234         19         20         16         7           16         9         18         4         32           26         18         30         24         4           8         3         22         6         4           8         3         29         26         4           8
MIA         NE         NYJ         OAK         PIT         TEN           30         22t         26         6         8         29           22         21         19         7         8         30           22         14         7         24         27         17           17         20         5         4         25         14           28         21         26         5         4         25           26         23         30         29         19         26           27         12         20         13         7         14           28         19         25         194         194         26           28         19         155         194         194         27         1           29         10         25         194         194         27         1           29         29         21         197         23         1         1           21         14         22         5         29         1         2           21         14         122         23         31         8	MIA         NE         NYJ         OAK         PIT         TEN           21         16         18         30         29         7           18         13         12         31         20         9         7           20         21         154         28         157         26         9         10         30         29         4           20         14         17         234         29         4         21         21         21         21           20         14         17         234         29         4         8         2         21
LAC         MIA         NE         NYJ         OAK         PIT         TEN           7         30 $22t$ $26$ 6         8         29           31         22         21         19         7         8         30           12t         22         14         7         24         27         17           13         28         21         26         5         4         25         14           13         28         21         20         13         7         14           134         26         23         30         29         19         25           134         20         13         7         14         27         14           155         22         1         20         13         7         14           134         29         10         25         194         197         24           11         2         9         27         194         24         24           121         2         9         29         194         24         24           121         2         9         29         29	
KCLACMIANEXNYJOAKPITTEN5730 $22t$ $26$ 68 $29$ 14132214782717167172214724271716717265422141113282126542913714226102678262330291922252212013714252212013714252212013714111315154191926111315154191926129181561323412918156132341291815613234129181514225291291815142252912918151422529129181514125252912918151412552912414 </th <th>KCLACMIANENYJOAKPITTEN<math>32</math>1521161830297<math>30</math>2518131231209<math>24</math>1020211542815426<math>31</math>102014271721<math>31</math>19201417234294<math>10</math>52872130196<math>10</math>5287212014<math>10</math>5287212014<math>10</math>5287212014<math>10</math>528720147<math>22</math>2341910271677<math>22</math>2941116720167<math>11</math>3041116720167<math>26</math>2941116720167<math>26</math>2941116918424<math>11</math>145830424<math>11</math>1458302944<math>201</math>16109192044<math>11</math>145830424<math>11</math>145830424<math>11</math>16109</th>	KCLACMIANENYJOAKPITTEN $32$ 1521161830297 $30$ 2518131231209 $24$ 1020211542815426 $31$ 102014271721 $31$ 19201417234294 $10$ 52872130196 $10$ 5287212014 $10$ 5287212014 $10$ 5287212014 $10$ 528720147 $22$ 2341910271677 $22$ 2941116720167 $11$ 3041116720167 $26$ 2941116720167 $26$ 2941116918424 $11$ 145830424 $11$ 1458302944 $201$ 16109192044 $11$ 145830424 $11$ 145830424 $11$ 16109
JAX         KC         LAC         MIA         NE         NYJ         OAK         PIT         TEN           9         5         7         30         224         26         6         8         29           12         4         3         222         21         19         7         8         20           12         14         12         22         14         7         8         26           13         3         4         15         14         26         5         4         29           13         3         4         15         14         22         6         10         26           21         2         22         1         26         3         30         29         19         27           11         2         5         22         1         20         13         7         14           19         5         14         22         19         28         28         27           27         1         1         1         1         20         13         7         14           19         5         10         25	JAX         KC         IAC         MI         NY         OAK         PIT         TEN           2         3         15         1         16         18         30         29         7           3         30         25         18         13         12         31         20         9         7           13         32         15         7         20         14         27         17         21           2         31         19         20         14         27         17         21           2         31         19         20         14         17         234         29         4           3         23         155         20         14         17         234         29         4           3         23         155         20         14         17         234         20         14           14         19         155         20         23         12         20         14           3         32         155         20         23         12         20         14           11         27         21         21         21
IND         JAX         KC         IAC         MIA         NE         NYJ         OAK         PIT         TEN           224         9         5         7         30         224         26         6         8         29           29         12         124         3         22         21         19         7         8         30           29         12         124         12         22         14         7         8         27         17           29         12         17         17         26         5         4         27         17           28         13         3         4         15         14         26         5         4         26           11         21         7         14         27         19         26         19         27         14           17         194         26         13         30         29         19         19         27         14           194         14         27         10         26         19         26         2         4           194         14         11         3         20	
HOU         IND         JAX         KC         LAC         MIA         NE         NYJ         OAK         PIT         TEN           3         22t         9         5         7         30         22t         26         6         8         29           11         29         12         14         32         21         19         7         8         29           11         29         12         12t         12t         12t         12t         27         14         27         24         25         17           21         21         27         14         22         6         10         26         10         26           16         11         21         7         14         22         14         22         6         10         26           27         6         11         21         7         14         22         6         10         26           15         11         25         12         120         13         7         14           28         21         25         21         120         13         7         14           15	
DEN         HOU         IND         JAX         KC         I.A         MIA         NYJ         OAK         PIT         TEN           12         3         22t         9         5         7         30         22t         26         6         8         29           10         11         29         15         12t         12t         11         19         7         8         20           1         11         29         12         12t         12t         12t         21         19         7         8         20           18         7         14         12         11         13         28         21         26         5         4         29         17           18         7         14         12         11         13         28         21         26         5         4         29         22           19         27         6         11         21         13         28         21         26         28         28         28           13t         6         17         19t         15         16         11         20         18         28         28	
CLE         DEN         HOU         IND         JAX         KC         LAC         MIA         NF         NYJ         OAK         FIT         TEN           17         12         3         224         9         5         7         30         224         27         17         18         20           28         10         11         29         12         124         124         17         8         20           29         13         14         12         11         13         28         21         26         5         4         27         17           29         12         11         13         28         21         26         5         4         25         24         25         26           29         19         17         191         21         7         14         20         12         14         27         26         4         27         14           29         13         6         11         21         7         14         20         14           29         134         15         11         13         28         11         20         13 <th>CLE         DM         INU         JAX         LA         IN         NV1         OAK         PT         TE           27         26         14         22         32         15         11         18         30         29         7           8         27         14         16         3         30         25         18         13         12         20         9         7           18         30         4         11         13         32         15         7         20         14         27         17         21           27         16         18         23         23         19         20         14         27         17         21         21           27         16         18         23         23         19         20         14         27         17         21         21           21         18         11         6         14         19         26         9         10         20         14           22         11         23         23         28         26         9         10         20         14           21         17</th>	CLE         DM         INU         JAX         LA         IN         NV1         OAK         PT         TE           27         26         14         22         32         15         11         18         30         29         7           8         27         14         16         3         30         25         18         13         12         20         9         7           18         30         4         11         13         32         15         7         20         14         27         17         21           27         16         18         23         23         19         20         14         27         17         21         21           27         16         18         23         23         19         20         14         27         17         21         21           21         18         11         6         14         19         26         9         10         20         14           22         11         23         23         28         26         9         10         20         14           21         17
CIN     CLE     DEN     HOU     IND     JAX     KC     LAC     MIA     NE     NYJ     OAK     PIT     TEN       18     17     12     3     224     9     5     7     30     224     27     17       23     2     1     129     12     12     12     12     12     17     10       13     6     1     29     15     124     122     14     12     17       13     6     1     29     15     124     12     11     26     7     29       11     29     20     8     28     13     3     4     15     14     22     6     10     26       27     17     25     16     11     21     7     14     22     6     10     26       27     17     25     16     11     21     7     30     29     19     27       12     19     27     6     11     21     26     13     26     19       14     28     26     27     19     27     10     26     19     27       14     28     26 <th>CIT         DEN         HOU         IND         JAX         KC         IAC         MIA         NF         NYA         AK         FIT         TEN           25         27         26         14         22         3         25         15         16         18         30         29         7           17         8         27         14         16         3         30         25         18         13         12         31         20         99         7           23         20         84         184         14         24         10         20         21         154         28         157         26         9         17         21         <td< th=""></td<></th>	CIT         DEN         HOU         IND         JAX         KC         IAC         MIA         NF         NYA         AK         FIT         TEN           25         27         26         14         22         3         25         15         16         18         30         29         7           17         8         27         14         16         3         30         25         18         13         12         31         20         99         7           23         20         84         184         14         24         10         20         21         154         28         157         26         9         17         21 <td< th=""></td<>

# EAGLES AUTISM CHALLENGE



# Saturday, May 18, 2019 www.EaglesAutismChallenge.org

Within the past year, autism prevalence has increased from one in 68 children to one in 59. It is one of the fastest-growing developmental disorders in the country, yet autism has been historically underfunded, misunderstood and under-researched.

The Eagles Autism Challenge is the team's signature cycling and 5K run/walk fundraising event dedicated to supporting innovative autism research and programs.

The charity event was spearheaded by Eagles Chairman and CEO Jeffrey Lurie in an effort to bring thought leaders in the field of autism together. By providing critical resources to forward-thinking institutions, driving scientific discoveries and helping to establish Philadelphia as a hub for autism research and care, the Eagles Autism Challenge is creating a major shift from *awareness* to *action*.

On May 19, 2018, the inaugural event kicked off at the corner of 1 Lincoln Financial Field Way and Pattison Avenue. Led by Jeffrey Lurie, head coach Doug Pederson, players, coaches, alumni, cheerleaders and SWOOP, the Eagles Autism Challenge, in its first year, raised more than \$2.5 million for autism research.

A total of 3,319 participants came out to bike, run and walk for the cause, while a remarkable 24,700 donors across 20 countries supported their fundraising efforts.

In partnership with the founding beneficiaries - Children's Hospital of Philadelphia, Drexel University, and Thomas Jefferson University and Jefferson Health - along with Philadelphia institutions that specialize in autism research, we are bringing fresh ways of thinking to the field. One hundred percent of the participant-raised funds directly support autism research.

What we learn will be shared both nationally and globally so that we can continue to transform lives and advance autism research.







# EAGLES CHARITABLE FOUNDATION







Founded in 1995, Eagles Charitable Foundation (ECF) is a 501(c) (3) public charity committed to improving the health outcomes for youth in the Greater Philadelphia area.

ECF leverages the star power of the Philadelphia Eagles and uses its unique platform to focus on two specific areas of need in the community: **providing vital eye care for underserved youth** and **investing key resources into autism research and services**.

In order to have this monumental impact on the community, public and individual donors are called upon to lend a helping hand. The Eagles, corporations, foundations and kindhearted individuals have all played an integral role in supporting the more than one million children in the tri-state region that ECF has assisted since its inception.





**Give Kids Sight Day** 



Give Kids Sight Day provides free vision screenings and eyeglasses to uninsured and underinsured children from the surrounding area. ECF and partnering organizations typically treat more than 1,000 children on this single day of free vision care.





In partnership with SportsRadio 94WIP, the Eagles Radiothon offers fans the opportunity to bid on exclusive sports and entertainment experiences involving their favorite Eagles players and 94WIP personalities. All proceeds support ECF.

# **EAGLES EYE MOBILE**



The Eagles Glasses Lab travels in tandem with the Eagles Eye Mobile and makes students' glasses on-site. It only takes a few minutes to make a pair of glasses. Students walk away with their world transformed right before their eyes.



Co-founder & Pro Bowl

guard

Travels to a different school each day to make free comprehensive vision care accessible for local youth. Each child receives an eye exam and if needed, prescription glasses are made on the spot by an optician in the accompanying Eagles Glasses Lab. 82,100+ Number of children provided with vision care (since 1995)



# EAGLES IN THE COMMUNITY

As proud Philadelphians who take their responsibility to the community seriously, the Eagles believe there is no offseason to good citizenship.

Since Jeffrey Lurie became owner in 1994, the Eagles have generously contributed more than \$25 million in charitable giving to organizations and neighborhoods throughout the Greater Philadelphia region. Under Lurie's direct leadership and guidance, the Eagles continue to strengthen and support these organizations through joint effort partnerships, all based on the belief that strong non-profits build strong communities.

The Eagles host a variety of events and campaigns that aim to inspire, motivate and educate. As a professional football team, the Eagles have a unique platform to reach the community and have long-lasting effects.

The team takes great pride in serving the fans, local non-profits and the region at large, because to the Eagles, making the Delaware Valley proud is just as important off the field as it is on it.



SOARING TO NEW HEIGHTS IN THE DELAWARE VALLEY Eagles Care



# Community Mondays

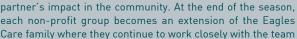


Eagles players use their day off during the season to positively impact the region by visiting local children's hospitals, elementary schools, retirement and environmental centers, food pantries and more.

## **Eagles Care Summit**



Strong non-profits build strong communities. The annual Eagles Care Summit brings together representatives from nearly 100 charitable organizations across the Greater Philadelphia region for a day of networking and capacity building.



The Eagles Care initiative connects the team with local

charitable organizations and works to strengthen each

# Huddle Up for Autism

on community outreach events, while utilizing their newfound

strengths to assist future Eagles Care partners.



This family-fun day at Lincoln Financial Field sets out to educate, raise awareness and fundraise for CHOP's Center for Autism Research. The signature event is designed specifically for individuals on the autism spectrum and their families.

Playground Build



The entire Eagles organization teams up with a local elementary school and helps revitalize its playground. What was once a barren school yard transforms into a beautiful new space for play and recreation through this initiative.



# Youth Football



The Eagles work with community groups to ensure that the game of football is being taught properly and that it continues to grow at the youth level. These partnerships outfit football programs with new equipment, create experiences and inspire young athletes.



With obesity rates in children nearly tripling, the Eagles have implemented the NFL PLAY 60 program into their community efforts as a way to encourage healthy eating and 60 minutes of daily exercise.

# **FAN EXPERIENCES**

# "You are a huge part of our Eagles family!"

-- Chairman and CEO Jeffrey Lurie to the millions of Eagles fans at the Parade of Champions on February 8, 2018.

The connection between the team and Eagles fans around the world has always been a special bond. As a result of the relentless passion and fan support that is on full display throughout the year, the Eagles make it a priority to offer unique experiences that engage the fanbase and create lifelong memories.

Annual events like Junior Pro Day, Junior Cheer Clinic, Football Festival for Women, Training Camp open practices and the Fantasy Draft Party, among others, have allowed fans to connect with their favorite team, players and franchise legends. Many of these programs have even developed into family traditions for some, bringing together loved ones from all over the country.

There is an Eagles experience for everyone, from the most veteran fan to the youngest.









# **GO GREEN PROGRAM**



The Eagles believe the path to sustainability is a journey, not a destination. With the opening of Lincoln Financial Field in 2003, the team's road to becoming an eco-friendly operation began.

What started with a blue recycling bin under each employee's desk has grown into a company-wide sustainability program that is reducing the organization's overall impact on the environment in a financially-responsible manner.

With the help of partners and fans, the Eagles have been able to develop a multi-year curriculum and action plan that incorporates green energy production, recycling, composting, energy efficiency and reforestation, among other ventures.


The Eagles, who wear the color "green" with pride, are committed to serving as environmental stewards for a community that gives so much to them throughout the year.

SOLAR & W	IND ENERGY		GO GREEN PARTNERS
In March 2012, the Eagles and NRG announced a sustainable energy partnership, which made the organization's vision of clean power at Lincoln Financial Field a reality. When	• 14 total	X X X X X X	aramark
the project became fully operational in February 2013, it allowed the Eagles' home in Philadelphia to be among the greenest major sports facilities in the world.	<ul><li>Height: 15 feet</li><li>Width: 9.8 feet</li></ul>		Braskem
SOLAR & WIND STATISTICS	• Weight: 1,016 pounds		Flík
<ul><li>One of the largest solar power systems in the NFL</li><li>Produces around four megawatts of energy annually</li></ul>	SOLAR PANEL FACTS  • 11.108 total	ALL T	HOSPITALITY GROUP
• Four megawatts equates to roughly 33% of the team's annual energy usage and is about six times the amount	• 274,848 total square feet	The state	nra
of power needed for all of the team's 10 home games each season	<ul><li>North Parking Lot: 8,096 panels</li><li>Roof: 1,452 panels</li></ul>		
• Through the nurshage of renowable energy gradite 1000/	Solar Wing, 1,380 papels		

 Through the purchase of renewable energy credits, 100%
 Solar Wing: 1,380 panels of the team's operations are powered by the sun and wind
 11th Street Pavilion: 180 panels

# SUSTAINABILITY & ENVIRONMENTAL BIRDSEED

- Through the team's energy-from-waste program, the Eagles divert more than 99% of their waste from landfills
- Became the first pro sports team to achieve ISO 20121 certification, an international standard for sustainability procedures
- The installation of water filtration fountains at the team's facilities have saved more than 131,000 water bottles since 2015
- With the help of The Conservation Fund, the Eagles offset 100% of all team travel through the "Go Zero" program
- The team supports reforestation projects by planting trees in various cities, including the "Eagles Forest" in Bensalem, PA
- Cups and flatware are created from bio-plastics which biodegrade in just 45 days
- To conserve energy, lower-wattage light bulbs and automatic sensors/timers have been installed in team facilities
- Two onsite bio-digesters help decompose pre-consumer food waste to eliminate the need for landfill disposal
- The carpets at Lincoln Financial Field are made from recycled fibers and the walls have been coated with eco-friendly paint



Home to the Super Bowl LII Champion Philadelphia Eagles, Lincoln Financial Field is a prime destination for world-class entertainment that continues to offer a high-quality experience to fans in a safe, clean and friendly environment.

In addition to 10 Eagles home games each season, Lincoln Financial Field has become famous for showcasing high-profile sporting events and unique experiences throughout the year.

Since opening in August 2003, Lincoln Financial Field has hosted 32 star-studded concerts, in addition to welcoming some of the world's most distinguished soccer clubs and serving as the home to Temple University football and the historic Army-Navy game. The stadium has also hosted multiple NCAA Lacrosse Championships and many other marquee events.

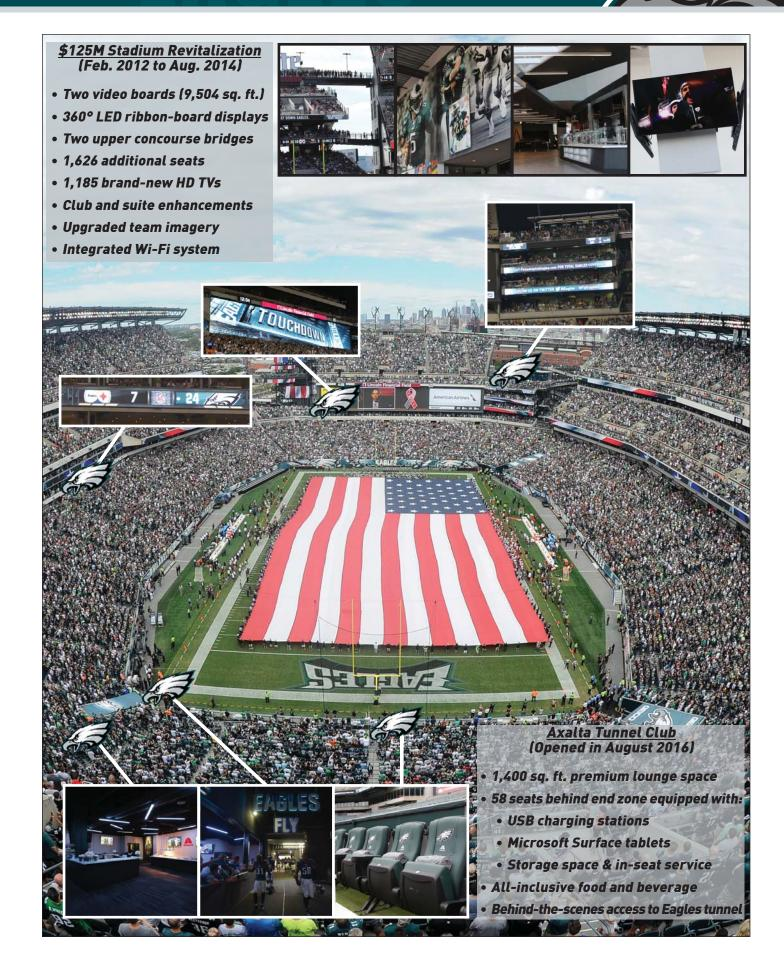
A state-of-the-art facility located in the heart of Philadelphia, Lincoln Financial Field has become one of the world's most admired stadiums for sports and entertainment due to its commitment to the fan experience.

BY THE NUMBERS					
Broke Ground	May 7, 2001				
Opened	August 3, 2003				
Revitalized	Feb. '12 - Aug. '14				
Capacity	69,696				
Executive Suites	172				
Concessions	62				
HD Televisions	1,185				
Wi-Fi Connections	45,000				
North End Zone HD Video Board	5,184 square feet				
South End Zone HD Video Board	4,320 square feet				
Concerts	32				
Soccer Matches	23				
Home Record (Regular Season + Playoffs)	77-52 (.597)				
Twitter	<b>@LFFStadium</b>				









# HOME TO THE SUPER BOWL LII CHAMPION PHILADELPHIA EAGLES





# South Jersey Native Mike Trout

# **WORLD TOURS & CONCERTS**



Jay-Z & Beyoncé **Taylor Swift Taylor Swift** Kenny Chesney U2 Metallica Beyoncé Coldplay Guns N' Roses Kenny Chesney Beyoncé One Direction **Kevin Hart** Kenny Chesney Taylor Swift **Taylor Swift** Luke Bryan **One Direction One Direction Taylor Swift Taylor Swift** Kenny Chesney Kenny Chesney **Taylor Swift** U2 Kenny Chesney **Kenny Chesney** Kenny Chesney Kenny Chesney Bruce Springsteen Bruce Springsteen Bruce Springsteen








-17 -7 -13 -17 -3 -0 -14

-23

-13 -6



# THE ARMY-NAVY GAME

# ARMY-NAVY HISTORY (LFF) • December 9, 2017: Army, 14-13

- December 7, 2017.	~ · · · · y , · · +
• December 12, 2015:	Navy, 21-
• December 14, 2013:	Navy, 34-
• December 8, 2012:	Navy, 17-
• December 11, 2010:	Navy, 31-
• December 12, 2009:	Navy, 17-
• December 6, 2008:	Navy, 34-
• December 2, 2006:	Navy, 26-
• December 3, 2005:	Navy, 42-
• December 4, 2004:	Navy, 42-
• December 6, 2003:	Navy, 34-



# NATIONAL & INTERNATIONAL SOCCER MATCHES





• July 19, 2017:

• July 25, 2018:

- June 14, 2016:
- June 11, 2016:
- June 9, 2016:
- July 26, 2015:
- August 2, 2014:
- August 11, 2012:
- August 10, 2011:
- July 23, 2011:
- May 29, 2010:
- May 15, 2010:
- April 10, 2010:
- July 18, 2009:
- September 13, 2008:
- November 6, 2004:
- August 2, 2004:
- July 28, 2004:
- September 25, 2003:
- September 20, 2003:
- August 3, 2003:

Bayern Munich vs. Juventus USA vs. El Salvador (Gold Cup) Costa Rica vs. Panama (Gold Cup) Chile vs. Panama (Copa America) USA vs. Paraguay (Copa America) Uruguay vs. Venezuela (Copa America) **CONCACAF Gold Cup Final** Mexico vs. Jamaica A.S. Roma vs. Inter Milan Real Madrid vs. Celtic USA vs. Mexico (men) Philadelphia Union vs. Real Madrid USA vs. Turkey (men) Philadelphia Union vs. FC Dallas Philadelphia Union vs. DC United USA vs. Panama (Gold Cup) Canada vs. Honduras (Gold Cup) USA vs. Ireland (women) USA vs. Denmark (women) A.C. Milan vs. Chelsea Manchester United vs. Glasgow Celtic Women's World Cup Women's World Cup Manchester United vs. FC Barcelona





# **STADIUM ENTERTAINMENT & FAN ENGAGEMENT**









# **PAVING THE ROAD TO VICTORY!**

In May 2016, the "Eagles FanWalk" was constructed outside of the Northeast entrance gate at Lincoln Financial Field. This honorary walkway, which showcases the passion that fans have for the Eagles and their families, features more than 3,800 personally engraved pavers that line the way for guests entering the stadium. The "Eagles FanWalk" ensures that each member engraved across the pathway will have a special place in Eagles history.

