

### RELEASE

ONE COWBOYS WAY 🖈 FRISCO, TEXAS 75034 🖈 P:972.497.4959 🖈 WWW.DALLASCOWBOYS.COM

Regular Season Game #13 - Sunday, December 10, 2023 Dallas Cowboys vs. Philadelphia Eagles AT&T STADIUM - ARLINGTON, TX - 7:20 P.M. (CST)



### **NBC SPORTS/NBC 5 DFW**

PxP: Mike Tirico Analyst: Cris Collinsworth Sideline: Melissa Stark



### KRLD-FM 105.3 THE FAN

Brad Sham | PxP: PxP: Babe Laufenberg | Analyst: Analyst: Kristi Scales | Sideline: Sideline:



Victor Villalba Luis Perez Carlos Nava



### **COMPASS MEDIA**

PxPKevin Ray Danny White Analyst:



Ryan Radtke PxP. Analyst: Mike Golic

### COWBOYS PR ON TWITTER

The official Twitter account of the Dallas Cowboys Public Relations team (@DallasCowboysPR) will provide pertinent stats, information, transactions, game updates and more throughout the week and on gameday. Follow us for the most up-to-date info related to the Cowboys organization.



### QUICK FACTS:

Dallas Cowboys (9-3)

VS Philadelphia Eagles (10-2)



### Regular Season Series Record:

Dallas leads the series 70-55

### Last Meeting:

@ Philadelphia 28, Dallas 23, Nov. 5, 2023

### Last Meeting in Dallas:

Dallas 40, Philadelphia 34, Dec. 24, 2022

### **Last Cowboys Win:**

@ Dallas 40, Philadelphia 34, Dec. 24, 2022

### Series Streak:

Dallas has won four of the last six meetings.

### PUBLIC RELATIONS CONTACTS

Tad Carper97	2-497-4953	tcarper@dallascowboys.net
Scott Agulnek97	2-497-4956	sagulnek@dallascowboys.net
Joe Trahan97	2-497-4552	jtrahan@dallascowboys.net
Dave Abbruzese97	2-497-4355	dabbruzese@dallascowboys.net
Bronte Hermesmeyer . 97	2-497-4252	bhermesmeyer@dallascowboys.net
Sara Littlejohn97	2-497-4803	slittlejohn@dallascowboys.net
Emily Robbins97	2-497-4359	erobbins@dallascowboys.net
Whitney Faulkner97	2-497-4955	wfaulkner@dallascowboys.net
Allie Christmann97	2-497-4259	achristmann@dallascowbovs.net

### BY THE NUMBERS

Dak Prescott has a 30-8 career record against the NFC East. Since 2016, Prescott's 30 wins against the NFC East are the second-most wins against his division, trailing only Tom Brady (31).

The Dallas Cowboys have scored at least 40 points in five games in 2023, tied for the most 40-point games in a season in team history. Since Head Coach Mike McCarthy arrived in 2020, Dallas has the most 40-point outings (16 games) in the NFL. Buffalo and Kansas City are tied for second with eight games.

CeeDee Lamb has eight career games with double-digit catches, the first player in Cowboys history - fifth in NFL history - with eight games of 10-plus catches in his first four seasons.

### THIS WEEK'S SCHEDULE

### Wednesday, Dec. 6

Coach McCarthy press conference 11:30 a.m. 12:00 p.m. Practice (first portion open)

1:20 p.m. Locker room open

### Thursday, Dec. 7

Coach McCarthy press conference 11:05 a.m.

12:00 p.m. Practice (first portion open) 1:40 p.m. Locker room open

### Friday, Dec. 8

Coach McCarthy conference call 12:30 p.m.

1:15 p.m. Player conference call

### Saturday, Dec. 9

No availability

Sunday, Dec. 10

Kickoff against the Philadelphia Eagles 7:20 p.m.

### DALLAS COWBOYS OMG \*

The Dallas Cowboys website can be found at www.NFLOMG.com. Please follow the link and click on the Cowboys logo to access the team's page.

The Cowboys site contains the complete 2023 Media Guide, all weekly game notes and packets, player bios and rosters, Cowboys staff information and bios, weekly flip cards, a game tracker, all team and individual records and statistics, historical information, daily press releases and much more.

username: cowboysguest password: cowboys 2023

### TABLE OF CONTENTS ★ Radio and TV broadcast info ...... 1 Dallas Cowboys media schedule ...... 1 Dallas Cowboys OMG info......1 Cowboys PR contact info......1 This Week's Uniform Matchup .......2 Mike McCarthy Facts and Figures .......5 2023 Coaching Staff ...... 5 Mike McCarthy coaching record .......6 Head coach bios .......6 AT&T Stadium stats and figures ...... 8 A Championship Tradition .......9 Pro Bowl Numbers .......9 Jake Ferguson......17 Micah Parsons 22-23 Pronunciation Guide ......27 Transactions by Player ......34 Non-Media Guide Bios......45-48 Updated Player Bios .......49-59

# UNIFORM MATCHUP ★ Below is this week's uniform matchup for the Dallas Cowboys vs. Philadelphia Eagles:

### 2023 TEAM CAPTAINS \*

The Dallas Cowboys select three team captains weekly throughout the season, as chosen by the team prior to that week's game. Below are the captains from each week of the 2023 season:

2023 Dallas Cowboys Captains							
Week 1 - at N.Y. Giants Offense	Week 2 - vs. N.Y. Jets Offense CeeDee Lamb Defense Osa Odighizuwa Special Teams Juanyeh Thomas						
Week 3 - at Arizona Offense	Week 4 - vs. New England Offense Brandin Cooks Defense Malik Hooker Special Teams Markquese Bell						
Week 5 - at San Francisco Offense	Week 6 - at LA Chargers Offense Zack Martin Defense Micah Parsons Special Teams Malik Jefferson						
Week 8 - vs. LA Rams Offense Jake Ferguson Defense Jayron Kearse Special Teams Trent Sieg	Week 9 - at Philadelphia Offense Tyler Biadasz Defense Donovan Wilson Special Teams Sam Williams						
Week 10 vs. N.Y. Giants Offense	Week 11 at Carolina Offense Rico Dowdle Defense Stephon Gilmore Special Teams Nahshon Wright						
Week 12 vs. Washington Offense	Week 13 vs. Seattle Offense Terence Steele Defense Johnathan Hankins Special Teams Chauncey Golston						

### 2023 DALLAS COWBOYS SCHEDULE

DATE	REGULAR SEASON (TV)	KICKOFF (CT)
Sun., Sept. 10	@ N.Y. Giants (NBC)	W, 40-0
Sun., Sept. 17	N.Y. JETS (CBS)	W, 30-10
Sun., Sept. 24	@ Arizona (FOX)	L, 16-28
Sun., Oct. 1	NEW ENGLAND (FOX)	W, 38-3
Sun., Oct. 8	@ San Francisco (NBC)	L, 10-42
Mon., Oct. 16	@ LA Chargers (ESPN)	W, 20-17
Sun., Oct. 22	BYE	
Sun., Oct. 29	LA RAMS (FOX)	W, 43-20
Sun., Nov. 5	@ Philadelphia (FOX)	L, 23-28
Sun., Nov. 12	N.Y. GIANTS (FOX)	W, 49-17
Sun., Nov. 19	@ Carolina (FOX)	W, 33-10
Thurs., Nov. 23	WASHINGTON (CBS)	W, 45-10
Thurs., Nov. 30	SEATTLE (Prime Video)	W, 41-35
Sun., Dec. 10	PHILADELPHIA (FOX)	7:20 p.m.
Sun., Dec. 17	@ Buffalo (FOX)	3:25 p.m.
Sun., Dec. 24	@ Miami (FOX)	3:25 p.m.
Sat., Dec. 30	DETROIT (ESPN/ABC)	7:15 p.m.
Sat/Sun., Jan. 6/7	@ Washington (TBD)	TBD

### ★ DALLASCOWBOYS.COM ★

The Dallas Cowboys official website offers the best collection of timely articles, press conferences and videos, combined with the best spot to purchase tickets and order merchandise from the Cowboys Pro Shop. From the latest news to the latest apparel, there is no better place to visit than DallasCowboys.com.

To view the latest press conferences featuring coaches, player interviews from daily locker room sessions, radio interviews with Cowboys front office executives and Dallas Cowboys game highlights, visit https://www.dallascowboys.com/all-media/



# Round Up A look at this week's top storylines







Dallas Cowboys (9-3) vs Philadelphia Eagles (10-2) Sunday, Dec. 10, 2023, 7:20 p.m. CDT

### **Team Spotlight:**

# **DEMARCUS** LAWRENCE

2024 Dallas Cowboys NFL Walter Payton Man of the Year Award Nominee

- The Walter Payton NFL Man of the Year Award presented by Nationwide is the league's most prestigious honor and acknowledges NFL players who excel on the field and demonstrate a passion for creating a lasting positive impact beyond the game. The Dallas Cowboys have nominated DeMarcus Lawrence for the honor.
- DeMarcus Lawrence embodies positive character and a lifestyle of giving back since he first broke into the league in 2014. He consistently demonstrates empathy, compassion, and a commitment to the well-being of others. In the past year, Lawrence has exhibited a strong commitment to community efforts in many ways - from donating his time and funds to support location non-profits, to being present for youth and serving as a positive role model.

# BIRD WATCH **©**

- The Dallas Cowboys are tied for second in the league in pressures with 205, per PFF. this season, the Philadelphia Eagles have allowed the fifth most pressures in the NFLwith 196.
- The Cowboys have been exceptional on third down in 2023, as they rank second in the NFL with a 48.5% third down conversion rate. Dak Prescott also leads all NFL quarterbacks in completion percentage (72.8%) and passer rating (117.2) on third down plays this season. Conversely, Philadelphia ranks last in the NFL in third down defense (47.3%).
- Dallas currently ranks 3rd in the NFL for passing yards-per-game (263.4), meanwhile Philadelphia ranks 29th in passing yards allowed-per-game (260.3).



### igstar What to watch for in week 14 igstar

### **DAK PRESCOTT**

4

- In five home games this season, Dak Prescott has recorded a 126.8 passer rating, the second-highest home passer rating in the NFL in 2023. Prescott has thrown for 18 touchdowns at home in 2023 and needs five more in the final two home games to tie his own single-season record of 23 home passing touchdowns in 2021.
- \* Dating back to Dallas' last home game in 2022 (Phi, 12/24), Prescott has recorded at least 250 passing yards and a passer rating of 100.0-or-higher in seven consecutive home games, joining Brett Favre as the only two players in NFL history to reach those marks in seven consecutive games. With 250 passing yards and a 100.0 passer rating on Sunday night, Prescott would become the first player in NFL history to record those stats in eight straight games.
- \* Prescott has thrown for multiple touchdown passes in six straight games, the longest active streak in the NFL. With two-or-more passing touchdowns on Sunday he will tie Tony Romo for the longest multi-passing touchdown streak in franchise history (seven games).

### **MICAH PARSONS**

11

- Micah Parsons has 11 career games with 2.0 sacks. With 2.0 sacks on Sunday night, Parsons would tie Richard Dent, Shawne Merriman and Aldon Smith for the second-most games with at least 2.0 sacks in a player's first three NFL seasons. Only Reggie White (16 games) would have more.
- \* Parsons, who has 11.5 sacks in 2023, needs 1.5 sacks against Philadelphia to become the second NFL player since 1982 with at least 13.0 sacks in each of his first three NFL seasons, joining Reggie White.
- \* With 2.0 sacks, Parsons will become the fifth player since 1982 with at least 40.0 career sacks in his first three NFL seasons, joining Reggie White (52.0), Derrick Thomas (43.5), Aldon Smith (42.0) and Dwight Freeney (40.0).

# **17**

### **BRANDON AUBREY**

- Brandon Aubrey has made five field goals from 50-plus yards in 2023, and he needs one more make from 50-plus yards to tie Brett Maher for the most 50-yard field goals by a Cowboys rookie.
- \* Aubrey's 26 field goals are tied with Nick Folk for the fourth-most field goals made by a Cowboys kicker in his rookie season. Richie Cunningham has the rookie single-season record with 34 field goals made in 1997.

### **DARON BLAND**

26

- DaRon Bland leads the NFL with eight interceptions in 2023, and his 13 career interceptions are the third-most by a Cowboys player in his first two seasons. Bland needs one interception to tie Trevon Diggs (14) for the second-most interceptions in a Cowboys player's first two seasons.
- \* Bland needs two more interceptions this season to tie Mel Renfro (10) for the third-most interceptions in a season in Cowboys history.

# 88

### **CEEDEE LAMB**

- Lamb, who has 350 career receptions, needs 10 catches to tie Justin Jefferson for the third-most receptions by an NFL player in his first four seasons.
- Lamb has a receiving touchdown in four straight games, a career-long streak. With a touchdown catch against the Eagles, Lamb would be the first Cowboy with a receiving touchdown in five straight games since Dez Bryant in 2013.

### **DALLAS COWBOYS**



- With a win on Sunday, Dallas will reach 10 wins for the third consecutive season. Head Coach Mike McCarthy would become the fourth coach in franchise history to record double-digit wins in three straight seasons, joining Tom Landry, Jimmy Johnson and Barry Switzer.
- \* The Cowboys have scored at least 30 points in each of their six home games in 2023. With 30-or-more points on Sunday, Dallas would be the first team in NFL history to score at least 30 points in each of its first seven home games.
- \* Dallas has scored 40-plus points in four consecutive games at AT&T Stadium, one-of-five teams in NFL history to reach those marks. With 40 points on Sunday, Dallas would be the first team in NFL history with at least 40 points in five straight home games.

### **★** COWBOYS & BANK OF AMERICA ★



Bank of America alongside the Dallas Cowboys will be hosting a "Play It Forward Clinic" in support of their commitments to growing the game of football by inspiring the next generation. On Saturday, December 9th, Bank of America has invited local youth from the Boys & Girls Club of Collin County to the Ford Center at The Star in Frisco for a football & life skills clinic. In addition to learning both football and life skills first-hand from former Walter Payton Man of the Year Honorees, Demarcus Ware & Bradie James, they will also go on a private tour, and have lunch! Special enhancements to the event include appearances by Rowdy, DCR&B Drumline, Kristi Scales, and the Youth Football Academy coaches.

# MIKE McCARTHY Head Coach Baker University Head Coach: 17th Year • NFL: 30th Year • Cowboys: 4th Year

### **★** WINNING HEAD COACH ★

The Dallas Cowboys named Mike McCarthy the ninth head coach in franchise history on Jan. 5, 2020. Along with 13 years of head coaching experience and 13 additional years as an assistant coach in the NFL, McCarthy came to Dallas with a 125-77-2 regular season coaching record - all with the Green Bay Packers (2006-18).

After a 39-23 record in his fourth season with Dallas, he owns the fifth-most wins (18th all-time) and seventh-highest winning percentage (.620) among qualifying active NFL coaches. His teams have qualified for the postseason 11 times, won six NFC North Division titles and one NFC East title, made four NFC Championship Game appearances and took home a Super Bowl XLV championship.

Most Regular Season Wins by Active Head Coach

Coach	Years	Won	Loss	Tied	Pct
Bill Belichick	. 1991-2023	300	162	0	.649
Andy Reid	. 1999-2023	255	142	1	.642
Mike Tomlin	. 2007-2023	170	98	2	.633
Pete Carroll	. 1994-2023	167	118	1	.586
Mike McCarthy	. 2006-2023	164	100	2	.620
Sean Payton	. 2006-2023	158	95	0	.625
John Harbaugh	. 2008-2023	156	98	0	.614

### **★** 2023 ASSISTANT COACHES **★**

### (S) Sideline; (B) Booth OFFENSE

Brian Schottenheimer (S)	Offensive Coordinator
Jeff Blasko (B)	Run Game Coord./Running Backs
Ramon Chinyoung Sr. (B)	. Quality Control/Asst. Offensive Line
Ryan Feder (B)	. Offensive Asst./Game Management
	Quality Control/Offensive Asst.
Evan Harrington (S)	Offensive Assistant
Chase Haslett (B)	Assistant Tight Ends
Robert Prince (S)	Wide Receivers
	Offensive Line
Scott Tolzien (B)	Quarterbacks
	Tight Ends
( )	ŭ

## 

### SPECIAL TEAMS

John Fassel (S	)Spec	ial Tea	ms Coor	dinator
Rayna Stewart	(B)	Asst	. Special	Teams

### STRENGTH AND CONDITIONING

Harold Nash Jr. (\$	S)Strength and Conditioning Coordinator
Cedric Smith (S).	Asst. Strength and Conditioning
Kendall Smith (S)	Asst. Strength and Conditioning

### **★** TOP OF THE LINE ★

In 2023, Mike McCarthy has the Cowboys ranked at the top of the league in several key categories:

 1st
 10-Play Drives (35)

 1st
 Points-Per-Game (32.3)

 5th
 Yards-Per-Game (380.4)

+8

Turnover Differential - 4th in the NFL

### $\star$ McCarthy's record when... $\star$

Below is a look at Mike McCarthy's head coaching record under several different circumstances:

Regular season Postseason Overall	11-10		
September October November December January February	44-20 33-37-1 46-19 5-4	Post 10-10 1-0	
Playing at home	96-35-2 67-65 24-8	5-4 6-6 2-1 4-1	
ThursdaySaturdaySundayMondayTuesday	3-1 135-80-2 11-10	3-2 7-8 1-0	
Playing against the NFC East	113-67-2	5-2 5-8 1-0	
Playing on grass surfacePlaying on artificial surface		8-7 3-3	
Post Bye Post Bye Home Post Bye Road	5-1		
When scoring 30-plus points When team scores first When team leads at halftime	115-37-2	7-2 5-2 10-2	

### ★ McCARTHY'S HEAD COACHING RECORD AND COACHING EXPERIENCE ★

	Regular Season							Postseason			
Year	Team W	Ĺ	Т	Pct.	Result	W	L	Pct.	Result		
2006	Green Bay 8	8	0	.500	2nd NFC North						
2007	Green Bay 13	3	0	.813	1st NFC North	1	1	.500	NFC Championship Game		
2008	Green Bay 6	10	0	.375	3rd NFC North						
2009	Green Bay11	5	0	.688	2nd NFC North	0	1	.000	Wild Card Game		
2010	Green Bay 10	6	0	.625	2nd NFC North	4	0	1.000	Super Bowl XLV		
2011	Green Bay 15	1	0	.938	1st NFC North	0	1	.000	Divisional Game		
2012	Green Bay11	5	0	.688	1st NFC North	1	1	.500	Divisional Game		
2013	Green Bay 8	7	1	.531	1st NFC North	0	1	.000	Wild Card Game		
2014	Green Bay 12	4	0	.750	1st NFC North	1	1	.500	NFC Championship Game		
2015	Green Bay 10	6	0	.625	2nd NFC North	1	1	.500	Divisional Game		
2016	Green Bay 10	6	0	.625	1st NFC North	2	1	.667	NFC Championship Game		
2017	Green Bay 7	9	0	.438	3rd NFC North						
2018	Green Bay 4	7	1	.375							
2020	Dallas6	10	0	.375	3rd NFC East						
2021	Dallas12	5	0	.714	1st NFC East	0	1	.000	Wild Card Game		
2022	Dallas12	5	0	.714	2nd NFC East	1	1	.500	Divisional Game		
2023	Dallas9	3	0	.750							
Totals 164 100 2 .620 11 10 .524											

./ 30				
	44.40. 504	Las Vegas	3	
620	11 10 .524	Miami	3	
		Minnesota	18	. !
Year	Position, Team	New England	3	
1987-88	. Graduate Assistant, Fort Hays State	New Orleans	3	
1989-91		N.Y. Giants	11	
	. Wide Receivers, Pittsburgh	N.Y. Jets	3	
	, 0	Philadelphia	8	
	Offensive Quality Control, Kansas City Chiefs	Pittsburgh	0	
1995-98		San Francisco	6	
1999		Seattle	6	
	. Offensive Coordinator, New Orleans Saints	Tampa Bay	3	
2005	. Offensive Coordinator, San Francisco 49ers	Tennessee	2	
2006-18	. Head Coach, Green Bay Packers	Washington	6	
2020-23	. Head Coach, Dallas Cowboys	Totals	164	10

### HEAD COACHES ★

### MIKE McCARTHY (164-100-2, 17th Year, 39-23 with Dallas)

The Dallas Cowboys named Mike McCarthy the ninth head coach in franchise history on Jan. 8, 2020, and he has led the franchise to back-to-back playoff appearances for the first time since 2006-07. He also won 12 games in each of the last two seasons, the first time Dallas posted consecutive seasons with 12-plus wins since 1994-95.

McCarthy is in his 17th year as a head coach - 13 with Green Bay and four with Dallas - along with 13 years as an assistant coach in the NFL, including six as an offensive coordinator.

As a head coach, McCarthy has racked up a 164-100-2 regular season coaching record, and he owns the fifth-most wins (18th allseason coaching record, and ne owns the firth-most wins (18th all-time) among active NFL coaches. His teams have qualified for the postseason 11 times, won six NFC North Division titles, one NFC East title, made four NFC Championship Game appearances and took home a Super Bowl XLV championship held at AT&T Stadium in Arlington, Texas, following the 2010 NFL season.

In 2022 McCarthy led the charges of a team that finished 12-5 for the second straight season to mark the first time in his career and the first time for Dallas since 1994-95 to record consecutive 12-blus win

first time for Dallas since 1994-95 to record consecutive 12-plus win seasons. En route to the team's second straight playoff berth (first time since 2006-07), the Dallas offense finished third in the league in points (467, fourth in points-per-game) while the defense led the league in takeaways for the second consecutive season.

During his time in Green Bay, McCarthy was known as a prolific offensive mind and the primary play-caller for the Packers. McCarthy's offense finished fourth in the NFL in total offense and third in points-per-game through his 14-year stint with the club.

McCarthy is only the fourth head coach in NFL history to lead a single franchise to eight-or-more consecutive playoff appearances, joining Tom Landry, Chuck Noll and Bill Belichick. Those eight appearances from 2009-16 were more than the rest of the NFC North Division combined over that span (Minnesota, three; Detroit, three; Chicago, one)

McCarthy's nine playoff appearances overall are the most by a Packers coach since the NFL postseason began in 1933, and he guided the Packers to a franchise-record fourth consecutive division title in 2014. With the victory over Dallas in the 2016 playoffs, Mc-Carthy surpassed Vince Lombardi and Mike Holmgren for the most playoff victories in team history (10).

### NICK SIRIANNI (33-13, 3rd Year)

McCarthy vs. NFL (Reg. Season) W

3

5

19

3 2 0

3

2

19

3

2 2 0

5

L 5

2 0

2 0

3 0

0

0

0

0

0

0

0

0

0

0

0

0

0

0

2 0

2

0 0

3 0

9 2

3

3 0

5

3 0

5 0

2 0

Team

Arizona

Atlanta

Buffalo

Carolina

Chicago

Cincinnati

Cleveland

Green Bay

Indianapolis

Jacksonville

Kansas City

LA Chargers

LA Rams

Houston

Dallas

Denver Detroit

Baltimore

PCT.

0.375

0.556

0.500

0.500

0.625

0.731

0.600

0.750

0.625 0.500

0.731

0.000

0.750 0.500

0.500

0.500

1.000

0.700

0.750

0.750

0.667

0.500

0.429

0.786

0.750

0.615

0.000

0.667

0.545

0.429

0.500

0.500

0.620

Nick Sirianni was named the 24th head coach of the Philadelphia Eagles on Jan. 24, 2021. Sirianni totaled 23 regular season wins in his first two years with the Eagles, the most wins by any head coach in their first two years with the franchise.

Sirianni is in the midst of his third season with Philadelphia after navigating the Eagles to its fourth all-time trip to the Super Bowl in 2022, establishing himself as the youngest head coach in Eagles history to reach the Super Bowl. During the 2022 season, he led Philadelphia to the most regular-season victories (14) in franchise history becoming the fourth NFL head coach to produce a 14-win campaign within their first two years at the helm.

Under Sirianni, the Eagles cemented a number of single-season team records, including points (477), total touchdowns (59), scrimmage touchdowns (57), rushing touchdowns (32, tied for fourth in NFL history), total first downs (385), third-down conversion rate (45.9%) red zone touchdown efficiency (67.8%) and sacks (70.0, tied for third in NFL history). The Eagles also finished among the top three teams in total offense (third, 389.1 ypg) and defense (second, 301.5 ypg) for the first time since the 1970 merger.

Before becoming a head coach, Sirianni spent three seasons as the Indianapolis Colts offensive coordinator. Under Sirianni, the Colts ranked sixth in third-down conversion rate (43.4%), seventh in red zone touchdown efficiency (63.9%) and eighth in points-per-game (25.9). Indianapolis also surrendered the second-fewest sacks (71) in the league.

Prior to his three-year stint with the Colts, Sirianni spent five seasons with the San Diego Chargers (2013-17), starting as an offensive quality control coach before going on to coach quarterbacks and then receivers. He began his NFL coaching career with the Kansas City Chiefs (2009-12) as a quality control coach where he eventually took over the wide receivers position in 2012.

Before entering the NFL coaching ranks, Sirianni spent five years

at the collegiate level as the wide receivers coach at Indiana University of Pennsylvania (2006-08) and defensive backs coach at Mount Union (2004-05), his alma mater.

A native of Jamestown, NY, Sirianni was a three-year starter at wide receiver at Mount Union, winning three NCAA Division III National Championships (2000-02).

### ★ PLAYER HIGHLIGHTS VS. PHI ★

Jake Ferguson - TE

Recorded 12 receptions for 155 yards (12.9 avg) and two touchdowns in three games against the Eagle's. Posted seven receptions for 91 yards and a touchdown in Week 9.

### CeeDee Lamb - WR

Notched 38 recepions for 582 yards (15.3 avg) and three touchdowns in seven games against the Eagles. In Week 9, Lamb secured 11 receptions for 191 yards.

DeMarcus Lawrence - DE

Posted 59 tackles, 3.0 sacks, 10 quarterback pressures, 10 tackles for loss, two forced fumbles and four passes defended in 17 games against Philadelphia.

Dak Prescott - QB

Turnover Margin

Penalties Penalty Yards

Completed 67.3% of his passes for 3,131 yards, 22 touchdowns and eight interceptions in 12 career games against Philadelphia. In his last three games against the Eagles, has thrown for 1,016 yards, 11 touchdowns and just one interception.

### 2023 STAT COMPARISON ★ (league ranking) Cowboys **Eagles** 9-3 Record 10-2Scoring Avg. (NFL rank) Opp. Scoring Avg. (NFL rank) Total Off. (NFL rank) 32.3 (1) 18.3 (4) 27.4 (4) 24.0 (24) 380.4 (5) 361.7 (9) Rushing Off. (NFL rank) 117.0 (11) 126.0 (8) Passing Off. (NFL rank) 263.4 (3) 235.7 (13) 287.1 (3) Total Def. (NFL rank) 350.6 (22) 106.0 (12) 90.3 (4) Rushing Def. (NFL rank) Passing Def. (NFL rank) 181.1 (5) 260.3 (29) Kickoff Return Avg. 22.3 (16) 21.1 (23) Punt Return Avg. 5.8 (32) 14.0 (3)

### ★ DATING GAME ★

+8 (4)

90

764

-2 (18t)

65

526

This week's game against the Philadelphia Eagles is being played on December 10. In the 63 years of Cowboys football there have been nine games on Dec. 10 - four against Philadelphia. The Cowboys have a 4-5 record when playing on Dec. 10:

	Opp/	Dal			Opp/	Dal	
Date	Loc.	W/L	Score	ı Date	Loc.	W/L	Score
12/10/61	@StL	L	13-31	12/10/95	@Phi	L	17-20
12/10/67	Phi	w	38-17	12/10/00	Was	w	32-13
12/10/78	@Phi	W	31-13	12/10/06	NO	i.	17-42
12/10/89	@Phi	ï	10-20	12/10/17	@NYG	w	30-10
12/10/94	Cle	i i	14-19	12/10/17	@IT I C	**	30-10
12/10/34	CIE		14-19	1			

### $\star$ PRIMETIME COWBOYS $\star$

The Dallas Cowboys appear in six primetime games in 2023. Sunday night against Philadelphia will mark the Cowboys fifth primetime appearance of the season. Dallas is 3-1 in primetime bouts in 2023, with wins against the N.Y. Giants (9/10), LA Chargers (10/16) and Seattle (11/30) and a loss to San Francisco (10/8).

Sunday night will mark the Cowboys NFL-high 79th appearance on SNF, well ahead of the second place Pittsburgh Steelers

who have appeared in 58 NBC SNF games.
Forty-one of the Cowboys prior 57 NBC SNF appearances have averaged at least 20 million viewers - also an NFL-high - and the Cowboys own a 30-27 record in those 56 games.

Overall, Dallas has a 103-83 record in primetime games:

### **Cowboys All-Time Record in Primetime Games**

Ďay	W	L
Day Sunday	39	39
Monday	50	35
Tuesday	0	1
Wednesday	1	0
		3
Saturday Total	5	<u>5</u>
Total	103	83

### ALL IN THE FAMILY ★

The Dallas Cowboys are 3-1 against the NFC East in 2023 and are 13-3 against divisional foes since the 2021 season. Dallas holds an all-time record of 225-151-4 against NFC East rivals. Below is a look at Dallas' record against the East:

				Long		Cur.
W	L	Т	Pct.	Win Str.	Loss S	tr. Str.
Washington 77	48	2	.611	10	4	W1
NY Giants 75			.613	12	6	W6
Philadelphia 73	56	0	.566	11	8	L1
Totals 225	151	4	.597	-	-	W2

### FAMILY MATTERS ★

The Cowboys have posted a record of 33-13 against their division foes since the start of the 2016 season, a win total that is the second-most divisional wins by any team over that span:

### **Most Wins Against Own Division Since 2016**

Team	W	L	т	Win%	Current Streak
Kansas City	40	6	0	.870	W1
Dallas	33	13	0	.717	W2
Pittsburgh	32	13	1	.707	W1
New England	31	15	0	.674	L1

Dallas is 13-3 against the NFC East from 2021-23, the second-most divisional wins during that span behind the Chiefs (14).

### ★ SERIES HISTORY ★

Dallas and Philadelphia have squared off 129 times, including postseason, with the Cowboys holding a 73-56 edge in one of the NFL's largest rivalries. Dallas lost the first three games of the series before logging win streaks of 11 games and nine games over the course of the next 18 years. There have been four playoff games - one Wild Card Game (2009), two Divisional Playoff Games (1992 and 1995) and an NFC Championship Game (1980). Dallas holds a 3-1 postseason record against the Eagles. Below is a brief look at the last 20 games of the series:

		Dal				Dal	
Date	Loc.	W/L	Score	Date	Loc.	W/L	Score
12/29/13	Dal	i i	22-24	12/9/18	Dal	W(OT)	29-23
11/27/14	Dai	ī	10-33	10/20/19	Dai		37-10
12/14/14	Phi	w	38-27	12/22/19	Phi	Ĭ.	9-17
9/20/15	Phi	Ŵ	20-10	11/1/20	Phi	ī	9-23
11/8/15	Dal	L(OT)	27-33	12/27/20	Dal	w	37-17
10/30/16	Dai	W'	29-23	9/27/21	Dai	W	41-21
1/1/17	Phi	ĭ	13-27	1/8/22	Phi	w	51-26
11/19/17	Dal	F	9-37	10/16/22	Phi	VV.	17-26
12/31/17	Phi	w		12/24/22		w	
			6-0		Dal	٧V	40-34
11/11/18	Phi	W	27-20	11/5/23	Phi	L	23-28

### $\star$ Inside the series history $\star$

The rivalry between the Dallas Cowboys and Philadelphia Eagles has been around since 1960. The two teams have faced each other twice per season as part of the NFC East since 1970.

### In the 129 games of the series there have been:

- 57 games decided by two-or-more touchdowns
- 50 games decided by a touchdown-or-less
- An 11-game winning streak by Dallas (1967-72)
- A 49-point win by Dallas biggest Cowboys win (10/9/66)
- A 38-point loss by Dallas biggest Cowboys loss (12/28/06) Four playoff games one Wild Card (2009), two Divisional (1992, 1995) and one NFC Championship Game (1980)
- Three playoff wins by Dallas the Wild Card game and both **Divisional Games**
- Four overtime games series split at 2-2
- 12 Monday night games and 15 Sunday night games
- A 42-24 Cowboys record when playing in Dallas 9-6 at AT&T Stadium

### $\star$ Home is where the TDS are $\star$

Dak Prescott has proven to be one of the top quarterbacks in the league when playing at home. Since he entered the league in 2016, Prescott's 132 total touchdowns (114 passing, 18 rushing) at AT&T Stadium are the most combined passing and rushing touchdowns at home during that span:

### Most Passing and Rushing Touchdowns at Home - NFL Since 2016

	0	IIICC ZUIU		
Player	Gms	<b>PassTD</b>	RushTD	TotTD
Dak Prescott	56	114	18	132
Russell Wilson	59	122	7	129
Tom Brady	54	118	6	124
Kirk Cousins	60	115	7	122
Aaron Rodgers	53	114	7	121

Overall, Dallas has scored 224 touchdowns in 63 games at home versus 157 touchdowns in 63 games on the road since 2016. Dallas' 224 home touchdowns lead the NFL over that span:

Most Overall Touc	hdowns at Ho	me Sin	ce 2016	- NFL
Team				Pts/G
Dallas	63	224	3.56	30.3
New Orleans	62	198	3.19	27.4
Buffalo	64	194	3.03	25.7
Kansas City	63	189	3.00	26.4
Seattle	63	189	3.00	26.0
Green Bay	63	189	3.00	25.2

The Cowboys are averaging a league high 41.0 points-pergame at home in 2023.

### **★** HOME COOKING ★

Since AT&T Stadium opened in 2009, Dallas has posted a 72-47 regular season record at home. However, since 2016, the Cowboys have utilized their home field advantage, going 45-18 at AT&T Stadium, the third-most home wins in the NFL since 2016:

NFL Team Home Wins Since 2016						
Team	Games	W	L	Т	Win %	
Kansas City	63	48	15	0	.762	
Green Bay	63	46	16	1	.738	
Dallas		45	18	0	.714	
Baltimore	63	43	20	0	.683	
Buffalo	64	43	21	0	.672	
Pittsburgh	64	43	20	1	.680	

### **★** DOMINATING POSSESSION ★

The Dallas Cowboys are 6-0 at AT&T Stadium in 2023. All five wins have come in dominating fashion, as Dallas has outscored its opponents 246-95 at home. The Cowboys have jumped on their opponents from the opening kickoff, as they did not trail for a single second at AT&T Stadium until Week 13 against Seattle:

### Cowboys at AT&T Stadium - 2023

	Time
Leading	234:25
Tied	51:32
Trailing	28:07

### **★** HISTORIC AT HOME ★

In addition to an undefeated record at AT&T Stadium in 2023, Dallas is putting up historic numbers at home. Dallas has scored at least 30 points in each of its six home games this season, becoming the third team in NFL history to score 30-plus points in each of its first six home games:

### Teams with 30 Points in Each of First Six Home Games NFL History

Team, Season	Gms	PtDiff
Dallas Cowboys, 2023	6	+151
Tampa Bay Buccaneers, 2021	6	+114
New England Patriots, 2007		+141

The Cowboys have scored at least 40 points in each of their past four home games, becoming the third team in the Super Bowl era with a four-game streak of 40-plus points, joining the 2014 Cincinnati Bengals and 2000 St. Louis Rams.

### ★ AT&T STADIUM RECORD...

The Dallas Cowboys are currently in their 15th season calling AT&T Stadium home. The Cowboys went 8-1 at home in 2022, the most home wins since the venue opened in 2009. Dallas' first game at the venue was on Sept. 20, 2009 - a 31-33 loss to the N.Y. Giants. The club's first win came a week later with a 21-7 decision over Carolina.

Dallas is 6-0 at AT&T Stadium in 2023, and they are currently on an 14-game win streak at home, the longest home win streak in the NFL. The last time Dallas won at least 14 straight home games was when they won 18 consecutive from 1979-81. The Cowboys also beat their first five home opponents by 20-plus points in 2023, the first team in NFL history to win their first five games by 20-or-more points. Below is a breakdown of the club's record at AT&T Stadium:

Regular season Postseason Overall	3-2	Post
September October November December January		3-2
Playing at noon Playing at 3:30 Playing in prime time	24-10 28-23 20-14	1-2 2-0
Thursday Saturday Sunday Monday	1-2 58-32	2-0 1-2
Fully closed stadium Fully open stadium Roof open, doors closed Roof closed, doors open	12-11 2-5	3-2
Playing against the NFC East Playing against the NFC (non- Playing against the AFC		1-0 2-2
Team-b	oy-team Team W	. 5.4
Team         W         L         Pct           Arizona         0         3         .000           Atlanta         3         1         750           Baltimore         1         0         1.000           Buffalo         1         1         500           Carolina         2         1         .667           Chicago         2         2         .500           Cincinnati         2         0         1.000           Cleveland         1         1         .500           Denver         0         2         .000           Detroit         4         1         .800           Green Bay         0         3         .000           Houston         2         0         1.000           Indianapolis         2         0         1.000	Minnesota 1 New England 1 New Orleans 2 N.Y. Giants 10 N.Y. Jets 1 Philadelphia 8 Pittsburgh 1 San Francisco 1 Seattle 3 Tampa Bay 3 Tennessee 0 Washington 11	L Pct 1 .500 1 .500 2 .500 5 .667 1 .500 6 .571 1 .500 1 .500 2 .600 1 .750 2 .000 4 .733
Jacksonville1 1 .500	Postseason	

Most Single Season Wins at AT&T Stadium – Dallas Cowboys

1.000

.000

.800

667

1.000

Season	Wins	Wins	Record	
2022	8	8	8-1	
2016	7	7	7-1	
2018	7	4	7-1	
2023	6	6	6-0	
2009	6	5	6-2	

151

Kansas City.....1

LA Chargers.....0 LA Rams.....4

Las Vegas.....2

Miami .....2

In five home wins in 2023, Dallas has outscored its opponents 246-95. The only other time the Cowboys had a point differential of +151 through the first six home games was in 1966 (+162).

Detroit .....1

Green Bay.....0

Philadelphia .....1

Seattle.....1

San Francisco...0

1.000

1.000

0 1.000

0

.000

.000

**246** 

Dallas has scored 246 points in six home games in 2023 (41.0 avg.), the most points scored in the first six home games in Cowboys history.

### THE DALLAS COWBOYS - A CHAMPIONSHIP TRADITION $\star$

### SUPER BOWL CHAMPIONSHIPS

New England Patriots	
Pittsburgh Steelers	6
DALLAS COWBOYS	5
San Francisco 49ers	5
Green Bay Packers	4
New York Giants	
Denver Broncos	3
Kansas City Chiefs	3
Oakland Raiders	
Washington Commanders.	3

### POST<u>SEASON</u> **GAMES**

DALLAS COWBOYS.	66
Pittsburgh Steelers	63
Green Bay Packers	61
New England Patriots	59
San Francisco 49ers	
StL/LA Rams	53
Minnesota Vikings	52

### **SUPER BOWL APPEARANCES**

New England Patriots	.11
DALLAS COWBOYS	. 8
Pittsburgh Steelers	8
Denver Broncos	8
San Francisco 49ers	7
Green Bay Packers	5
Kansas City Chiefs	5
Miami Dolphins	
New York Giants	
Oakland Raiders	5
Washington Commanders	5
•	

### **CONSEC. POSTSEASON APPEARANCES**

New England Patriots (2009-19)11	
DALLAS COWBOYS (1975-83)9	
Indianapolis Colts (2002-10) 9	)
DALLAS COWBOYS (1966-73)8	3
Pittsburgh Steelers (1972-79) 8	3
Los Angeles Rams (1973-80) 8	3
San Francisco 49ers (1983-90)8	3

### POSTSEASON **VICTORIES**

New England Patriots	37
DALLAS COWBOYS	. 36
Pittsburgh Steelers	36
Green Bay Packers	36
San Francisco 49ers	36
StL/LA Rams	26
Oak/LV Raiders	25
New York Giants	25
Philadelphia Eagles	

### CONSECUTIVE WINNING SEASONS

DALLAS COWBOYS (1966-85)	
New England Patriots (2001-19)	
Oakland Raiders (1965-80)	. 16
San Francisco 49ers (1983-98).	
Chicago Bears (1930-44)	. 15
Green Bay Packers (1934-47).	.14

### POSTSEASON **APPEARANCES**

DALLAS COWBOYS	35
Green Bay Packers	35
Pittsburgh Steelers	33
New York Giants	33
Minnesota Vikings	33
Cle./StL/LA Rams	31
Philadelphia Eagles	30
Indianapolis Colts	29
San Francisco 49ers	
New England Patriots	28
Chicago Bears	27

### ALL-TIME REGULAR SEASON WINNING %

DALLAS COWBOYS	0.576
Green Bay Packers	0.571
Baltimore Ravens	0.566
Chicago Bears	0.556
New England Patriots.	0.556
Miami Dolphins	0.555
Minnesota Vikings	0.548

	45 SONS OR-BE	OF ETTER	POSTS	35 SEASON RANCES	DIVIS TITI	SION	NI CHAM GAME		SHIP	NF CHAMPIC	C	5 SUPER CHAMPIO	BOWL
1965 1966 1967 1968 1969 1970 1971 1972 1973 1974 1976 1977 1978 1979 1980 1981	1982 1983 1984 1985 1991 1992 1993 1994 1995 1996 1998 2003 2005 2006 2007 2008	2009 2011 2012 2013 2014 2016 2017 2018 2019 2021 2022	1966 1967 1968 1969 1970 1971 1972 1973 1975 1976 1977 1978 1979 1980 1981 1982 1983	1991 1992 1993 1994 1995 1996 1998 2003 2006 2007 2009 2014 2016 2018 2021 2022	1966 1967 1968 1969 1970 1971 1973 1976 1977 1978 1979 1981 1985	1992 1993 1994 1995 1996 1998 2007 2009 2014 2016 2018 2021	1966 1967 1970 1971 1972 1973	1975 1977 1978 1980 1981 1982	1992 1993 1994 1995	1970 1971 1975 1977 1978	1993 1995	1971 1977	1992 1993 1995
			1 1303	'			'			1992		I	



### PRO BOWL COWBOYS

Since 2010 Dallas has selected 18 players in the NFL Draft that have gone on to make at least one Pro Bowl - the most in the NFL over that span (Kansas City, 16; Minnesota, 15). Since 1989 Dallas has sent 57 different players to the Pro Bowl, and of those, Dallas drafted 40. Additionally, 30 Cowboys draft picks have been selected to 91 Pro Bowls since 2002, which is 11 more than any other team over that span (Kansas City, 79 Pro Bowl selections):

COWBOYS PRO BOWL DRAFT PICKS SINCE 2002 (BY YEAR DRAFTED)

2002: Roy Williams (5)

2002: Andre Gurode (5)

2003: Terence Newman (2)

2003: Jason Witten (11)

2005: DeMarcus Ware (9 - 7 with Dallas)

2005: Marion Barber (1)

2005: Jay Ratliff (4)

2006: Jason Hatcher (1)

2007: Anthony Spencer (1)

2007: Nick Folk (1)

2008: Mike Jenkins (1)

2008: Martellus Bennett (1 - with Chicago)

2010: Sean Lee (2)

2010: Dez Bryant (3)

2011: Tyron Smith (8)



2011: DeMarco Murray (3 - 2 with Dallas)

2011: Dwayne Harris (1 - with N.Y. Giants)

2013: Travis Frederick (5)

2014: Zack Martin (8)

2014: DeMarcus Lawrence (3)

2015: Byron Jones (1)

2016: Dak Prescott (2) 2016: Ezekiel Elliott (3)

2016: Jaylon Smith (1)

2018: Leighton Vander Esch (1)

2019: Tony Pollard (1)

2020: CeeDee Lamb (2)

2020: Trevon Diggs (2)

2020: Tyler Biadasz (1) 2021: Micah Parsons (2)



### **All-Time Ranks - Cowboys QBs**

**1st** 

- Completion Pct. (66.9%)

2nd

- Passing Touchdowns (192)

3rd

 Passing Yards (28,177) - Attempts (3,694)

- Completions (2,473)

- Total Wins (70)

67.3%

### **DAK AGAINST THE BLITZ**

Teams have blitzed the Cowboys on 30.9% of their dropbacks in 2023, 12th-highest in the league. When opponents bring fiveor-more pass rushers, Dak Prescott has completed 87-of-123 passes, a 70.7% completion rate against the blitz that is second in the NFL behind Patrick Mahomes, per Pro Football Focus:

### Completion Percentage Against the Blitz - NFL 2023 QB, Team Comp Att Comp% 71.2% Patrick Mahomes, KC......84 118 Dak Prescott, Dal.....87 123 70.7% Tua Tagovailoa, Mia.....79 69.9% 113 Josh Allen, Buf......96 Brock Purdy, SF......99 67.6% 142

### **OUT OF POCKET**

Dak Prescott has thrown for a score outside of the pocket three times this season. Overall in 2023, Prescott has the highest completion percentage (69.4%) in the NFL when throwing outside of the pocket and ranks second in passer rating (115.2) outside the pocket:

Passer Rating Out of the Pocket - NFL 2023							
QB, Team	Comp	Att	Comp%	TD	PsrRtng		
Lamar Jackson, Bal	28	47	59.6%	5	125.1		
Dak Prescott, Dal	43	62	69.4%	3	115.2		
Brock Purdy, SF	37	59	62.7%	6	113.3		
Joe Burrow, Cin		32	59.4%	6	112.0		
Will Levis, Ten	10	17	58.8%	1	105.8		

### igstar LEADING THE CHARGE $\, igstar$

Dak Prescott has led the Cowboys offense to the top of the league year-after-year. In the last three seasons, the Cowboys are scoring 28.3 offensive points-per-game when Prescott is under center, most in the NFL:

### Offensive Points-Per-Game With Starting Quarterback NFL - 2021-23

QB, Team	GS	PPG
Dak Prescott, Dal	40	28.3
Josh Allen, Buf	45	27.3
Jalen Hurts, Phi	42	26.1
Patrick Mahomes, KC	46	26.1
Joe Burrow, Cin	42	24.7
Justin Herbert, LAC	46	24.1

### igstar DAK TO THE FUTURE igstar

Now in his eighth pro season, Dak Prescott ranks first in completion percentage (66.9%), second in passing touchowns (192), third in completions (2,473), attempts (3,694), passing yards (28,177) and fourth in wins (70) in regular season team history:

### Dallas Cowhovs All-Time OR Chart

Dalias Cowboys All-Time QB Chart					
WINS AS STARTER	PASSING YARDS				
Troy Aikman 94	Tony Romo 34,183				
Roger Staubach 85	Troy Aikman32,942				
Tony Romo 78	Dak Prescott28,177				
Dak Prescott 70	Roger Staubach22,700				
Danny White62	Danny White21,959				
ATTEMPTS	PASSING TOUCHDOWNS				
Troy Aikman4,715	Tony Romo247				
Tony Romo 4,335	Dak Prescott192				
Dak Prescott 3,694	Troy Aikman 165				
Roger Staubach 2,958	Danny White 155				
Danny White2,950	Roger Staubach 153				
COMPLETIONS	COMPLETION PCT				
Troy Aikman2,898	Dak Prescott 66.9%				
Tony Right 2,096 Tony Romo 2,829  **Dak Prescott 2,473  Danny White 1,761  Roger Staubach 1,685	Tony Romo				

### ★ AIR IT OUT ★

The Dallas Cowboys started off the 2023 season with an emphasis on getting rid of the ball quickly to their playmakers in space. According to TruMedia, Dak Prescott averaged 6.5 air yards-per-

attempt in Weeks 1-5, fifth-fewest in the NFL during that span.

In their last seven games, Dallas is averaging 9.0 air yards-perattempt, sixth in the NFL during that span. Below are Prescott's passing stats and its NFL ranks split between Weeks 1-5 and Weeks 6-13:

Dak Prescott Passing Stats - 2023						
Weeks 1-5 (Rank)		Weeks 6-13 (Rank)				
212.2 (20)	Passing Yds/Game	310.4 (1)				
6.6 (25)	Yds/Attempt	8.7 (3)				
6.5 (28)	Air Yds/Attempt	9.0 (6)				
15 (13)	Big Plays (20+)	32 (3)				
69.4% (8)	Completion %	70.5% (3)				
87.5 (19)	<b>Passer Rating</b>	121.5 (1)				
5 (T-17)	Passing TD	21 (1)				

### **★** DAK'S RECORD WHEN...



Since taking over as Dallas' starting quarterback in 2016, Dak Prescott has compiled a 70-39 regular season record in 109 career starts, and he is 2-4 in the postseason. Below is a look at Prescott's record under several different circumstances:

i rescott s record under	Several		umstance	,3.			
Playing at home: Playing on the road:			<b>Regular</b> . 41-15 . 29-24	<b>Post</b> 1-2 1-2			
Playing indoors: Playing outdoors:			. 38-15 . 32-24	1-2 1-2			
Playing against the NI Playing against the NI Playing against the AF	FC East: FC (non- FC:	NFC East): .	30-8 . 24-18 . 16-13	2-4			
Playing on Thursday: Playing on Saturday Playing on Sunday: Playing on Sunday nig	ght		2-0 . 50-31 11-8	1-1 0-3			
Playing on Monday ni	- rf:		. 55-25	1-0 1-2			
Playing on natural gra				1-2			
Offense totals over 40 Throws for over 300 y Throws for 200-299 ya Attempts 30 passes-o	ards: ards:		16-9 . 41-17	1-1 1-1 1-3 2-4			
Throws only one toucl Throws more than one Completes 65.0%-or-r Averages more than 7 Has more than one Big	e touchdomore of h .0 yards-	own: nis passes: per-attempt	. 43-16 . 52-14 54-12	1-3 1-1 2-0 1-2 2-1			
Throws no interception Throws one interception Throws more than one Records at least 100.0	. 15-15 6-13	1-1 1-2 0-1 1-1					
Commits no turnovers	41-8	1-1					
Against teams with .50	Against teams with winning record:						
Has between one-five Has five-or-more rush	rush atte	emptss	. 61-30 25-9	0-4 2-0			
Sacked one time-or-le Sacked more than one	ess: ce:		39-11 . 31-28	2-2 0-2			
September: October: November: December: January:			17-8 . 19-12	2-4			
		y_team					
Buffalo       0       1         Carolina       2       1         Chicago       2       1         Cincinnati       1       0         Cleveland       1       1         Denver       0       2	Pct .333 .750 1.000 .000 .667 .667 1.000 .500 .000 1.000 .250 .500	Minnesota New Engla New Orlea N.Y. Giants N.Y. Jets Philadelphi Pittsburgh San Franci Seattle Tampa Bay Tennessee Washingto	nd 2 ns 2 s 12 1 ia 8 1 sco. 2 1 / 2	L Pct 1 .667 1 .667 1 .667 1 .500 4 .667 0 1.000 1 .667 3 .250 2 .500 1 .500 2 .833			
Jacksonville 1 1 Kansas City 1 1 LA Chargers 2 1 LA Rams 2 2 Las Vegas 1 1	.500 .500 .667 .500 .500	Postseaso Green Bay L.A. Rams San Franc Seattle Tampa Bay	0 0 isco . 0 1	1 .000 1 .000 2 .000 0 1.000 0 1.000			

Miami ..... 1

0 1.000

Tampa Bay ..... 1

### QB WINS ★

In his eighth season as the Dallas Cowboys quarterback, Dak Prescott has proven to be a winner, as his 70 victories rank fourth in team history. His 13 wins in 2016 were the most by a rookie quarterback in NFL history, and his 70 career wins are third among quarterbacks since 2016:

Wins by Starting NFL QB - 2016-23					
Player	W	L	Т	Win%	
Tom Brady, NE/TB	79	31	0	.718	
Patrick Mahomes, KC	72	20	0	.783	
Dak Prescott, Dal		39	0	.642	
Aaron Rodgers, GB/NYJ	68	36	1	.652	
Russell Wilson, Sea/Den		52	1	.566	
Kirk Cousins, Was/Min	65	53	2	.550	

Since 2016, Prescott has the second-most wins against his division, going 30-8 in games he has started against the NFC East:

Player Wins	Player Wins
Tom Brady, NE/TB 31	Patrick Mahomes, KC 29
Dak Prescott, Dal 30	Aaron Rodgers, GB/NYJ 26

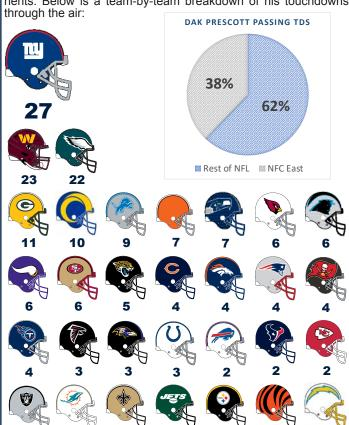
### MOVING UP THE CHARTS

Dak Prescott has 25 career games with at least 300 yards through the air - second in Cowboys history:

Player	Games
Tony Romo	46
Player Tony Romo Dak Prescott	25
Troy Aikman Danny White Don Meredith	13
Dańny White	10
Don Meredith	7

### PRESCOTT TDs BY TEAM

With a passing touchdown at the LA Chargers (10/16), Dak Prescott has thrown a touchdown pass against all 31 NFL feams in the regular season. He is the 30th quarterback in NFL history to throw at least one touchdown pass against 31-or-more opponents. Below is a team-by-team breakdown of his touchdowns



2

2

1

1

0 1.000

2

2

2

### DAK PRESCOTT NOTES, CONT.

### **★** PASSER RATING LEADERS ★

Dak Prescott has showcased efficiency and accuracy to start 2023, as his 70.1 completion percentage ranks third in the NFL and his career-high 108.3 passer rating is second in the league:

NFI	Passer	Rating	- 2023
NL	rassei	Naumu	- 2023

QB, Team	Comp	Att	Comp%	TD	PsrRtng
Brock Purdy, SF	233 -	332	70.2%	23	116.1
Dak Prescott, Dal	288	411	70.1%	26	108.3
Tua Tagovailoa, Mia	281	401	70.1%	24	106.0
Kirk Cousins, Min	216	311	69.5%	18	103.8
C.J. Stroud, Hou	265	418	63.4%	20	101.2

Prescott has completed over 80.0% of his passes in three games (vs. NYJ, 81.6%; vs. NE; 82.4%; vs. LAR, 80.6%), most in the NFL in 2023. All three of those games have occurred at AT&T Stadium. Prescott's three straight home games with an 80.0% completion percentage-or-better was the longest home streak in

### MAN-TO-MAN ★

Heading into the 2023 season, Dak Prescott had a career passer rating of 101.6 against man coverage, 13th in the NFL since 2016. To this point in 2023, Prescott has been lights out

against man coverage.

According to Next Gen Stats, Prescott's 130.0 passer rating

against man coverage leads the NFL:

Passer Rating Against Man Coverage - NFL 2023						
QB, Team	Comp	Att	Comp%	TD	INT	Rtng
Dak Prescott, Dal						130.Ŏ
Brock Purdy, SF	74	120	61.7%	15	1	127.7
Tua Tagovailoa, Mia	66	105	62.9%	14	1	125.8
Josh Allen, Buf		124	60.5%	15	1	118.9
Russell Wilson, Den.	49	77	63.6%	8	1	116.7

Dak Prescott Stats Against Man Coverage - NFL Rank 2023				
Stats	Total	Rank		
Passing Yards	1,163	1st		
Passing Touchdowns	16	1st		
Passer Rating		1st		
Completion Percentage		1st		
Yards-Per-Attempt	8.6	3rd		

### DOWN FIELD DAK 🛨

Dak Prescott has pushed the ball down the field in recent weeks. In his last six games, Prescott has completed 32 passes of 20-plus yards, third in the NFL during Weeks 6-13. Overall in 2023, Prescott is fourth in the league with 47 big play (20+ yards) passes:

Big Play Passes - NFL 2023				
Player	20+ Comp	Player	20+ Comp	
C.J. Stroud	59 ·	Player Matthew Stafford	45	
Jared Goff	53	Tua Tagovailoa	45	
Brock Purdy	53	Justin Herbert	42	
Dak Prescott	47			

The only other season where Prescott completed more passes of 20-or-more yards in the first 12 games of a season was in 2019 (52). Prescott has also completed 30 of his 56 pass attempts over 20 yards, a 53.6% completion rate on big play passes that is fourth in the NFL per *PFF*.

Additionally, Prescott completed eight passes of 25-plus yards in the win against the N.Y. Giants (11/12), tied for the most 25-yard completions by any NFL quarterback since 1994, when the

stat became available:

### Most 25+ Yard Completions in a Game - NFL Since 1994

Player, Team Dak Prescott, Dal	Opp, Date NYG, 11/12/23	25+ 8
Patrick Mahomes, KC	. Oak, 9/15/19	8
Jameis Winston, TB	. Det, 12/15/19	8
Tony Romo, Dal	. Den, 10/6/13	8
Ben Roethlisberger, Pit	. GB, 12/20/09	8
Drew Brees, NO	. Bal, 10/29/06	8
Brad Johnson Was		Q

### ★ QB RATINGS AT 100.0 ★

Dak Prescott established the most games with a 100.0 passer rating by a quarterback in a season in team history with 11 in 2016 Prescott has eight games with a 100.0 rating in 2023, and his 58 games with at least a 100.0 rating are second in team history:

Career 100.0 QB Rating Games - Cowboys History					
Player	Games	Player	Games		
Tony Romo	67	Roger Staubach	37		
Dak Prescott	58	Danny White	33		
Troy Aikman	44	Craig Morton	24		

Prescott's 58 games with at least a 100.0 rating from 2016-23 are the second-most 100.0 rating games by a quarterback through eight seasons in NFL history:

100.0 QB Rating Games -	<ul> <li>First Eigh</li> </ul>	t Seasons
Player	Games	Seasons
Russell Wilson	65	2012-18
Dak Prescott		2016-23
Patrick Mahomes	52	2018-23
Matt Ryan	49	2008-15
Aaron Rodgers		2007-12

### $\star$ FOURTH QUARTER WINS $\star$

Since taking over as the Dallas Cowboys starting quarterback in 2016, Dak Prescott has engineered his share of fourth quarter wins for the club. Included in his 70 regular season wins as a starter are 21 occasions in which he led the team to victory when the club was tied or trailing in the fourth quarter or overtime. Prescott's 21 wins are the second-most by a Dallas signal caller:

4th Quarter/OT Wins - Cowboys					
Quarterback	Wins	Quarterback	Wins		
Tony Romo	24	Roger Staubach	13		
Dak Prescott	21	Danny White	11		
Trov Aikman	15	1			

Below is a look at each of Prescott's 21 games in which the game was tied or the team trailed in the fourth quarter to pull out the win and his fourth quarter/overtime stats:

Date 9/18/16 10/30/16 11/13/16 12/11/16 12/11/8/16 9/25/17 12/10/17 12/1717 12/31/17 9/30/18 11/11/18 11/18/18 12/30/18 9/20/20 9/19/21 10/17/21	Opp @Was PHI* @Pit @Min TB @Ari @OQA @Phi DET @Phi @Phi @Atl @Atl @Atl @ACA	Score 20-23 13-23 29-30 7-9 17-20 14-14 10-10 17-17 0-0 23-24 20-20 19-19 23-23 28-32 24-36 17-17 29-29	Time Left 4:45 7:48 0:42 14:11 9:35 14:45 9:29 6:30 12:19 2:17 7:27 1:52 1:39 3:21 15:00 3:54	Att 7 20 11 4 6 3 6 6 9 11 8 6 12 1 2 1 8 5	Com 6 11 10 26 34 55 67 74 41 11 51 37 55	Yds 666 135 83 26 41 158 82 75 99 88 45 94 78 182 47	TD 0 2 0 1 0 1 2 0 1 1 0 1 1 1 0 1	Int 0 0 0 0 0 0 0 0 0 0 0 0 0 0 0 0 0 0 0	Final Score 27-23 29-23 35-30 17-15 26-20 28-17 6-0 26-24 27-20 29-23 36-35 40-39 40-39 35-29 35-29
9/20/20 9/19/21	Atl	24-36 17-17	15:00 3:54	21	13 7	182 47	Ó	0	40-39 20-17

\*italics indicate overtime and are reflected in the stats totals

Amongst all NFL quarterbacks, Prescott has the fifth-most game-winning drives from 2016-23:

Game-Winning Drives - NFL (2016-23)					
Player	Drives	Player `	Drives		
Derek Carr	29	Dak Prescott	21		
Russell Wilson	25	Ryan Tannehill	20		
Kirk Cousins	24	Ben Roethlisberger	20		
Matthew Stafford		Tom Brady			

\*Game Winning Drive = Fourth quarter drive that puts team ahead for the final time \*4th Quarter Comeback = Offense overcomes a deficit to win the game

Additionally, Prescott is 23-of-28 on pass attempts in overtime in his career, which at 82.1% is the second-highest completion percentage in overtime of any quarterback in Cowboys history, trailing only Troy Aikman (84.8%).

### **★** THIRD DOWN DARLING ★

Dak Prescott's ability to make the play that extends the drive on third down should not be overlooked, especially in passing situations. On 103 third down passing attempts in 2023, Prescott leads all NFL quarterbacks in completion percentage (72.8%) and passer rating (117.2) on third down plays this season:

### Third Down Passer Rating - 2023 NFL QBs

111111. 0	,, ,,,,,,	a aomi	attempts	,		
Player	Att.	Comp	Pct%	TD	INT	Rtng
Dak Prescott, Dal	103	<b>75</b>	72.8%	7	2	117.2
Patrick Mahomes, KC		70	63.6%	12	3	113.5
Kirk Cousins, Min	84	55	45.7%	6	1	111.5
Matthew Stafford, LAR	96	61	63.5%	9	1	111.3
C.J. Stroud, Hou	132	80	60.6%	8	1	105.7

Prescott is also second among all starting quarterbacks in 2023 with a 47.3% third down conversion rate, which includes passing attempts, quarterback rushing attempts and sacks:

### Third Down Conversion Rate - 2023 NFL QBs min. 50 third down chances

Player	Att.	Conv.	1stD Pct
Jalen Hurts, Phi	139	68	48.9%
Dak Prescott, Dal	129	61	47.3%
Brock Purdy, SF	95	44	46.3%
Josh Allen, Buf	126	58	46.0%
Tua Tagovailoa, Mia	120	52	43.3%

Third down chances include passing attempts, quarterback rushing attempts and sacks on third down plays this season.

### ★ ZERO TO 400, REAL QUICK ★

With 404 passing yards against the N.Y. Giants (11/12), Dak Prescott has 10 career 400-yard games, a franchise record and tied with Patrick Mahomes for the most by any passer since 2016:

	400-1 a
Player	Games
Patrick Mahomes	10
Dak Prescott	10
Kirk Cousins	7
Tom Brady	

Prescott's 10 400-yard games are tied for the most by any passer in the first eight seasons of a career:

Player	Seasons	400-Yd Games
Dan Marino	1983-90	10
Patrick Mahomes	2018-23	10
Dak Prescott	2016-23	10
Matthew Stafford	2009-15	7

Dak Prescot	tt Career	400-Yard	d Games	
Opp, Date			Yards	W/L
vs. Cle, 10/4/20	58	41	502	L
at Sea, 9/27/20	57	37	472	L
vs. GB, 10/6/19	44	27	463	L
vs. Phi, 12/9/18	54	42	455	W
vs. Atl, 9/20/20	47	34	450	W
at NE, 10/17/21	51	31	445	W
at Det, 11/17/19	46	29	444	W
vs. NYG, 9/8/19	32	25	405	W
vs. NYG, 11/12/23	35	26	404	W
at TB, 9/9/21	58	42	403	L

Prescott is the only quarterback in Cowboys history to pass for 400 yards in consecutive games (vs. Atl, 9/20/20 - vs. Cle, 10/4/20), and his three-game streak is tied with Ryan Fitzpatrick (2018) for the longest streak in NFL history.

Prescott set an NFL record by passing for at least 450 yards in three straight games (vs. Atl, 9/20/20 - vs. Cle, 10/4/20), surpassing Jameis Winston (two game streak in 2019):

Prescott's 1,424 yards over the three-game stretch in 2020 are the most by any NFL quarterback over a three-game stretch in league history.

### **★** TOUCHDOWNS GALORE ★

Dak Prescott has seven multi-passing touchdown games in 2023. His 59 total games with two-or-more touchdown passes rank second in team history behind Tony Romo (79). Prescott has also recorded three-or-more touchdown passes in 35 career games, also second in franchise history:

Three Passing Touchdown Games - Dallas Cowboys					
Player	Games	Player	Games		
Tony Romo	40	Roger Staubach	17		
Dak Prescott	35	Don Meredith	14		
Danny White		Troy Aikman			

Among NFL quarterbacks, Prescott's 35 career three-touchdown games are the fourth-most such games in an NFL player's first eight seasons:

### Three Passing Touchdown Games - First Eight Seasons NFL History

Player Dan Marino, Mia	<b>Games</b> 42	Player   Dak Prescott, Dal	Games35
Patrick Mahomes, Ko Peyton Manning, Ind		Brett Favre, GB Aaron Rodgers, GB	

Prescott has passed for four touchdowns in three games in 2023. His 10 career games with four scores through the air are tied with Tony Romo for the most in franchise history:

Four Passing Touchdown Games - Dallas Cowboys					
Player	Games		<b>Games</b>		
Tony Romo	10	Don Meredith	6		
Dak Prescott	10	Troy Aikman	3		
Danny White	8	Craig Morton	2		

Prescott's 26 passing touchdowns in 2023 lead the NFL and are the second-most by a Cowboys quarterback in the first 12 games of a season:

### Most Passing Touchdowns In First 12 Games of a Season Cowbovs History

Player, Season	TDs	Player, Season	TDs
Tony Romo, 2007	33	Tony Romo, 2013	24
Dak Prescott, 2023	26	Danny White, 1983.	24
Don Meredith, 1966	24		

### ★ BALL SECURITY ★

Dak Prescott has found a way to avoid the negative play throughout his NFL tenure. Prescott's 1.9% career interception rate is fifth among active quarterbacks who have at least 1,750 career pass attempts:

### Interception Percentage Among Active NFL QBs Min. 1,750 Attempts

Player	Att	· INT	INT%
Aaron Rodgers	7,661	105	1.4%
Justin Herbert		41	1.7%
Patrick Mahomes	3,437	59	1.7%
Russell Wilson	5,563	105	1.9%
Dak Prescott	3,694	71	1.9%
Joe Burrow	1,895	37	2.0%
Derek Carr	5,352	105	2.0%
Jared Goff	3,932	78	2.0%

### ▼ NFC OFFENSIVE POTM ★



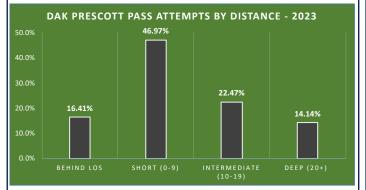
Dak Prescott was named NFC Offensive Player of the Month for November, his first career Player of the Month award.

Prescott went on a torrid stretch in his five games in November, completing 68.9% of his passes for 1,597 yards, 16 touchdowns and one interception. Prescott's 1,597 passing yards were the fifth-most in NFL history in the month of November. The most passing yards ever in November was also Prescott's 1,665 yards in 2019.

### DAK PRESCOTT NOTES, CONT.

### **★ PASSING DEPTH CHART ★**

Below is a chart that details Dak Prescott's attempts by distance for the 2023 season, per *Pro Football Focus*:



Outside Left	Between Numbers	Outside Right
6/11	14/24	10/21
158	365	274
1 TD, 0 INT	4 TD, 1 INT	4 TD, 0 INT
129.9 NFL	125 NFL	133.4 NFL
15/23	16/31	24/35
271	332	364
3 TD, 0 INT	2 TD, 1 INT	3 TD, 0 INT
145.1 NFL	97.8 NFL	131.1 NFL
39/44	69/96	35/46
271	650	274
5 TD, 0 INT	1 TD, 3 INT	0 TD, 1 INT
130.2 NFL	80.6 NFL	81.3 NFL
15/16	28/31	17/18
49	163	63
1 TD, 0 INT	2 TD, 0 INT	0 TD, 0 INT
100.3 NFL	110.1 NFL	81.3 NFL
Statistics: COM/ATT YDS (YAC)		

### **★** FOUR STAR RATING ★

Dak Prescott reached 1,500 pass attempts in the first week of 2019, qualifying him for the all-time NFL passing record books. Prescott ranks fifth in NFL annals in QB Rating, edging out Tony Romo (97.1) as the highest-rated passer in Cowboys history:

### All-Time NFL Quarterback Rating

						TD/IN1	Γ
Player Att	Cmp	Pct	Yds	TD	Int	Ratio	Rate
Patrick Mahomes. 3,437	2,286	66.5	27,368	214	59	3.63	104.3
Aaron Rodgers 7,661	5,001	65.3	59,005	475	105	4.52	103.6
Deshaun Watson 2,089	1,390	66.5	16,756	118	45	2.62	100.8
Russell Wilson 5,563	3,604	64.8	42,968	329	105	3.13	100.1
Dak Prescott 3,694	2,473	66.9	28,177	192	71	2.70	99.0
Drew Brees 10,551	7,142	67.7	80,358	571	243	2.35	98.7
Joe Burrow 1,895	1,288	68.0	14,083	97	37	2.62	98.6
Kirk Cousins 5,177	3,465	66.9	39,471	270	110	2.45	98.2
Jimmy Garoppolo . 1,894	1,277	67.4	15,494	94	51	1.84	97.7
Tom Brady 12,050	7,753	64.3	89,214	649	212	3.06	97.2



Prescott was awarded the Walter Payton Man of the Year Award for the 2022 season. Prescott was the fourth player in franchise history to win the award, joining Roger Staubach (1978), Troy Aikman (1997) and Jason Witten (2012). As the winner, Prescott received a \$250,000 donation to his Faith Fight Finish (FFF) Foundation, and he will wear a patch depicting the trophy on his uniform for the rest of his playing career.

### ★ KEEPING IT 100 ★

Dak Prescott has proven to be a threat with both his legs and his arm during his career. After throwing for 143 yards in the season-opening win at the New York Giants (9/10), Prescott eclipsed 25,000 career passing yards and joined Aaron Rodgers and Patrick Mahomes as the only three players in NFL history with 25,000 passing yards and 1,500 rushing yards in their first 100 career games.

Prescott is one-of-two quarterbacks in NFL history - Josh Allen - with 150 passing touchdowns and 25 rushing touchdowns in his first 100 career games.

Below are several stats from Prescott's career and where Prescott ranks among NFL quarterbacks through 109 career starts:

Dak Prescott QB Stats - NFL Rank Through 109 Starts					
Stats	Total	Rank			
Completion Percentage	66.9%	4th			
Passer Rating	99.0	5th			
Completions	.2,473	5th			
Passing Yards		9th			
Passing Touchdowns		10th			
Rush TDs by a QB		T-13th			

### ★ GUN OR CENTER? ★

With Mike McCarthy assuming play calling duties in 2023, Dak Prescott has lined up in the shotgun on 81.2% of his dropbacks. Below are his career stats when lining up under center and in shotgun:

### Dak Prescott Gun vs. Under Center - 2023

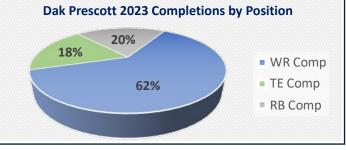
Shotgun
Attempts: 336
Completions: 237
Completion Pct: 70.5%
Passing Yards: 2,761
TD: 23
INT: 5
Passer Rating: 111.7

Under Center
Attempts: 75
Completions: 51
Completion Pct: 68.0%
Passing Yards: 473
TD: 3
INT: 1
Passer Rating: 92.8

### **★** PRESCOTT TARGETS ★

In 2023 Dak Prescott has completed 288-of-411 passes for 3,234 yards, 26 touchdowns and six interceptions. Below is a breakdown of Prescott's targets by position and player in 2023:

Comp. WR178 TE53	Posi Yds 2,328 557	ition B TD 17 7	Comp. Yds   RB57 349	<b>TD</b> 2
Player Cmp C. Lamb 88 J. Ferguson 46 T. Pollard 42 B. Cooks 37 M. Gallup 26 J. Tolbert 14 K. Turpin 10	1,173 498	7 5 0 5 1 1 3	n by Completions Player Cmp Yds R. Dowdle 10 71 L. Schoonmaker 6 56 D. Vaughn 4 18 J. Brooks 3 42 H. Luepke 1 12 P. Hendershot 1 3	<b>TD</b> 2 2 0 0 0 0





### ★ NO SILENCING THIS LAMB ★

CeeDee Lamb started his Cowboys career loudly, passing Bob Hayes (46) and establishing a franchise record for the most receptions by a Cowboys rookie (74). He finished with the third-most receptions in a season in team history in 2022 (107), and Lamb is off to a blazing start this season. Lamb's 90 receptions in 2023 are the most by any Cowboys player in the first 12 games of a season:

### Most Receptions in First 12 Games of a Season

COMBOYO I HOLOLY						
Player	Season	Rec				
CeéDee Lamb	2023	90				
Jason Witten		88				
Michael Irvin	1995	88				
Amari Cooper	2020	76				

Lamb also surpassed 1,000 receiving yards in 10 games in 2023, becoming one-of-three Cowboys receivers to reach 1,000 yards in the first 10 games of a season:

. .

Fastest to 1,000 Receiving	yards -	Cowboys History
Player, Season	Games	Rec Yds
Michael Irvin, 1995	9	1,023
CeeDee Lamb, 2023	10	1,013
Terrell Owens, 2007	10	1,028
Michael Irvin, 1992	10	1,039

Lamb, who has 350 career receptions since he entered the league in 2020, has the fourth-most receptions by a player in his first four seasons in NFL history:

Most Receptions in First Four Seasons - NFL History						
Player, Team	Rec	Player, Team	Rec			
Michael Thomas, NO	470	CeeDee Lamb. Dal	350			
Jarvis Landry, Mia	400	Anguan Boldin, Ari	342			
Justin Jefferson, Min	360	Diontae Johnson, Pit	340			

### **★** FEEDING LAMB ★

In addition to putting up big numbers in 2023, Lamb has helped out others around him on the Cowboys offense, including Dak Prescott. When targeting Lamb, Prescott has a 126.1 passer rating, third-highest passer rating when being targeted in the NFL this season (min. 70 targets):

### NFL WR/TE Passer Rating When Targeted - 2023

iiiii. 70 targets						
Player	Targets	Rec.	Yds	TD	Rting	
Tyreek Hill, Mia	123	93	1,480	12	137.6	
Nico Collins, Hou	85	59	991	6	127.1	
CeeDee Lamb, Dal	119	90	1,182	7	126.1	
Courtland Sutton, Den	73	50	642	9	124.0	
D.J. Moore, Chi	92	70	1,006	6	123.7	

### ★ ON THE LAMB ★

CeeDee Lamb quickly rose to the No. 1 receiver spot for the Dallas Cowboys. Lamb has six 100-yard performances in 2023, a single-season career-high, and the most by a Cowboys player since Terrell Owens in 2007:

### Most 100-Yard Receiving Games in a Season Cowboys History

Player	100-Yd Gms	Player	100-Yd Gms
Michael Irvin,	1995 11	Terrell Owens,	20076
Michael Irvin,	19917	Michael Irvin,	19926
CeeDee Lam	b, 2023 6	Bob Hayes, 19	967 6

Lamb has raised his career total to 16 games with at least 100 receiving yards, the most 100-yard games by a Cowboys player in his first four seasons:

### Most 100-Yard Receiving Games Through First Four Seasons Cowhovs History

COMBOJO I NOTOLY						
Player	100-Yd Gms	Player	100-Yd Gms			
CeeDee Lam	b16	Dez Bryant	9			
Bob Hayes	15	Drew Pearso	n9			
Michael Irvin.		Miles Austin.	8			

Below are all 16 of Lamb's 100-yard performances:

### CeeDee Lamb Career 100-Yard Rec Games

Opp, Date	Rec Yds	Opp, Date vs. Phi, 12/24/22	Rec Yds
vs. LAR, 10/29/23	151	at LAC, 10/16/23	
vs. NYG, 11/12/23		vs. Sea, 11/30/23	
at GB, 11/13/22	150	at Min, 10/31/21	112
at NE, 10/17/21	149	vs. Atl, 9/20/20	106
vs. NYJ, 9/17/23		vs. NYG, 11/24/22	106
at Jax, 12/18/22	126	at TB, 9/9/21	104
vs. NÝG, 10/11/20		at Ten, 12/29/22	

### **★** TD LAMB ★

CeeDee Lamb has reeled in six touchdown catches in 2023. Overall, Lamb has 27 career touchdown receptions, the third-most touchdown receptions in a Cowboys player's first four seasons:

### Most Receiving Touchdowns In First Four Seasons

Cowdoys history					
Player	Rec TD	Player	Rec TD		
Bob Hayes	45	Tony Hill	24		
Dez Bryant		Michael Irvin	20		
CeeDee Lamb		Terrance Willian	ns 20		

Lamb has tallied at least five receiving touchdowns in each of his four NFL seasons, one-of-three Cowboys with five touchdown catches in each of his first four seasons, joining Dez Bryant and Bob Hayes.

### CEEDEE LAMB NOTES, CONT.

### ★ CEEDEE'S BIG PLAYS ★

CeeDee Lamb is no stranger when it comes to big plays. After tying for third in the NFL with 24 big play receptions in 2022, Lamb has reeled in 23 receptions of 20-plus yards in 2023, second in the NFL:

### 20-Plus Yard Reception Leaders - NFL 2023

Player	Rec	Player	Rec
Tyreek Hill, Mia	.24	Brandon Aiyuk, SF	19
CeeDee Lamb, Dal	.23	A.J. Brown	
Nico Collins, Hou	.20	Puka Nacua, LAR	19

### ★ SLOT MACHINE ★

CeeDee Lamb proved to be elusive when lining up as a slot receiver in 2022. Lamb's 867 yards out of the slot were first in the NFL in 2022. Lamb once again sits atop the NFL with 619 receiving yards out of the slot in 2023:

### NFL Reception Leaders When Lining Up in The Slot - 2023

Player	Targets	Rec.	Rec. Yds
CeeDee Lamb, Dal	63	45	619
Christian Kirk, Jax	65	43	593
Amon-Ra St. Brown, Det	68	49	558
Keenan Allen, LAC	67	48	497
Adam Thielen, Car	69	52	471

### **★** NOT JUST A SLOT BOY ★

CeeDee Lamb has been a versatile weapon in his four NFL seasons. Head Coach Mike McCarthy has moved Lamb all over the field, seeing time in the slot and on the outside.

Below are Lamb's stats in 2023 when lining up in the slot position compared to lining up on the outside:

### CeeDee Lamb - 2023

<u>Slot</u>	<u>Outside</u>
Routes: 368	Snaps: 276
Targets: 63	Targets: 58
Receptions: 45	Receptions: 45
Receiving Yards: 619	Receiving Yards: 563
TD: 5	TD: 2

### **★** THIRD DOWN PLAYMAKER ★

Dallas is not shy about targeting its No. 1 wideout in crucial third down situations. Dak Prescott has targeted CeeDee Lamb 30 times on third down, and Lamb has come up with a reception on 24 of those 30 targets, an 80.0% third down reception percentage that ranks third in the NFL (min. 20 targets):

### Reception Percentage on 3rd Down - NFL 2023 min. 20 3rd Down targets

Player, Team	3rd Dwn Tgt	Rec	3rdDwn%
Michael Pittman Jr.,		20	83.3%
A.J. Brown, Phi	29	24	82.8%
CeeDee Lamb, Dal	30	24	80.0%
T.J. Hockenson, Min		24	77.4%
Amon-Ra St. Brown	, Det 31	24	77.4%

Lamb has been efficient on third and short (two yards-or-less). Lamb has reeled in all five targets for a first down on third and short, and his five first down catches on third and short are tied for second in the NFL:

### First Down Receptions on 3rd & Short (2 Yds-or-less) - 2023

Player, Team	Tgt	•	Conv%
Davante Adams, LV	8	5	100.0%
CeeDee Lamb, Dal	5	5	100.0%
Stefon Diggs, Buf	5	5	100.0%
Tyler Lockett, Sea	5	5	100.0%

### ★ 10-PIECE ★

CeeDee Lamb reeled in 12 receptions against the Seattle Seahawks (11/30), giving him five games with at least 10 receptions in 2023, a single-season franchise record. Lamb has eight career games with double-digit catches, the first player in Cowboys history - fifth in NFL history - with eight games of 10-plus catches in his first four seasons:

### Most Games with Double-Digit Catches in First Four Seasons

	NFLF	istory	
Player	Games	Player	Games
Michael Thomas, NO	18	Justin Jefferso	n, Min 8
Christian McCaffrey, S	SF10	Brandon Marsh	náll, Den8
CeeDee I amb. Dál	8		,

Lamb is the only player in the NFL in 2023 with double-digit receptions in five games. Lamb's eight career games with 10-ormore receptions are the most 10-catch games in the NFL since 2022:

# Most Games with 10 Receptions - NFL 2022-23 Player Games CeeDee Lamb, Dal....... 8 Justin Jefferson, Min ..... 7 Tyreek Hill, Mia...... 7 Stefon Diggs, Buf....... 5

Lamb's five 10-catch games in 2023 are a single-season franchise record and the most in the NFL in 2023. Lamb's eight career games with at least 10 receptions rank second in franchise history:

wost Games with 10 Receptions - Cowboys History			
Player	Games	Player	Games
Jason Witten	11	Amari Cooper	6
CeeDee Lamb	8	Miles Austin	5
Michael Irvin	7	Dez Bryant	4

Since 2022, Lamb has recorded at least 10 receptions, 100 receiving yards and two touchdowns in three career games, the most such games in franchise history. Since the start of 2022, Lamb is also the only receiver in the NFL with 10 receptions, 100 receiving yards and two touchdowns in three contests.

Below are Lamb's seven career games with 10-plus receptions:

CeeDee Lamb Games	with 10-PI	us Receptions
Opp/Date	Rec.	
LÄR, 10/29/23	12	158
Sea, 11/30/23	12	116
@Phi. 11/5/23	11	191
NYG, 11/12/23	11	151
NYJ, 9/17/23	11	143
@GB, 11/13/22	11	150
@Ten, 12/29/22		100
Phi, 12/24/22		120

### ★ LET'S GO STREAKING ★

CeeDee Lamb's historic three-game run (vs. LAR, 10/29 - vs. NYG, 11/12) elevated him to the top of the NFL in 2023. Below are Lamb's streaks that he held from Weeks 8-10. Lamb's three straight games with double-digit receptions are a franchise record and tied for second in NFL history behind only Calvin Johnson:

Consecutive Games with 10-Plus Receptions - NFL History			
Player, Season Games	Player, Season Games		
Calvin Johnson, 2012 4	Keenan Allen, 20173		
CeeDee Lamb, 2023 3	Brandon Marshall, 20123		
Justin Jefferson, 2022 3	Andre Johnson, 20083		
Stefon Diggs, 2020 3	Reggie Wayne, 20073		
Michael Thomas, 2019 3	Brett Perriman, 19953		

Lamb's also rode a four-game streak with 100 receiving yards (at LAC, 10/16 - vs. NYG, 11/12), one-of-three players in Cowboys history to tally four straight 100-yard games:

Michael Thomas, 2018...... 3

Consecutive Games	with 100	Rec Yds - Cowboys I	History
Player, Season	Games	Player, Season	Games
Michael Irvin, 1995	7	Terrell Owens, 2007.	3
Cooper Lamb 2023	1	· ·	

### CEEDEE LAMB/JAKE FERGUSON NOTES

### igstar CLIMBING THE CHARTS igstar

CeeDee Lamb has established himself as one of the best receivers in the league, as he ranks among the top pass catchers in every main receiving statistic:

### NFL Leaders - 2023

E	Receptions .
1.	Keenan Allen (102)
2.	Tyreek Hill (93)

- 3. CeeDee Lamb (90) 4. Michael Pittman Jr. (87)
- 5. Ja'Marr Chase (86)

### 20+ Rec 1. Tyreek Hill (24) 2. CeeDee Lamb (23) 3. Nico Collins (20)

4. A.J. Brown (19) Brandon Aiyuk (19) Puka Nacuá (19)

### Receiving Yards 1. Tyreek Hill (1,481)

- 2. CeeDee Lamb (1,182) 3. Keenan Allen (1,175) 4. A.J. Brown (1,164)
- 5. Ja'Marr Chase (1,063)

# Yards After Catch 1. Tyreek Hill (611) 2. D.J. Moore (458)

- Rachaad White (456)
- 4. Rashee Rice (436) 5. Nico Collins (431)
- 6. CeeDee Lamb (417)

### CeeDee's BREAKDOWN ★

Below is a chart detailing CeeDee Lamb's receptions in 2023, Pro Football Focus:

6/9 (0) 97.5	0/0 (0)
135 (11) 1 TD, 0 INT 146.8 NFL	0/0 (0) 92.4 0 (0) 0 (0) 0 TD, 0 INT 0 20+
7/11 (1) 94.4 156 (74) 1 TD, 0 INT 137.5 NFL	10/15 (0)
20/23 (0) 94.8 221 (89) 0 TD, 0 INT 106.7 NFL	9/13 (1) 72.2 59 (29) 0 TD, 0 INT 78.7 NFL
5/5 (0) 62.4 19 (36) 0 TD, 0 INT 82.5 NFL	4/4 (0)
	1 TD, 0 INT 146.8 NFL  7/11 (1) 156 (74) 1 TD, 0 INT 137.5 NFL  20/23 (0) 221 (89) 0 TD, 0 INT 106.7 NFL  5/5 (0) 19 (36) 0 TD, 0 INT

### **★ YOUNG LAMB ★**

CeeDee Lamb established himself as a top-tier wide receiver in 2022. He was the third Cowboys player with 100 receptions in a season and by far the youngest player in franchise history (23 years old) to surpass 100 receptions in a season:

Lamb has continued to etch himself in the Cowboys record books, despite playing just his fourth NFL season while donning the iconic No. 88 Cowboys jersey.

Against the LA Rams (10/29), Lamb became the fastest player in franchise history to surpass 300 career receptions:

### Fastest to 300 Career Receptions - Cowboys History

Player	Games	Rec
CeeDee Lamb	56	306
Dez Bryant	61	307
Michael Irvin	72	301
Jason Witten		307

Lamb also became the second-fastest Cowboys player to reach 4,000 career receiving yards, trailing only Bob Háyes:


# Fastest to 4,000 Career Rec. Yards - Cowboys History

Player	Games	Rec ras
Bob Hayes	52	4,038
CeeDee Lamb	56	4,029
Dez Bryant	58	4,005
Michael Irvin	59	4,025

### ★ 88 MAKING HISTORY

CeeDee Lamb is no stranger to etching himself in Cowboys record books. Against the N.Y. Giants (11/12), Lamb took it a step further. The fourthyear receiver became the first player in NFL history to have three consecutive games of 10-plus catches and 150-plus receiving yards. Below is a game-by-game breakdown of Lamb's record-setting streak:

Streak of 10 Rec. a	nd 150	Rec. Yds
Opp, Date	Rec	RecYds
vs. LAR, 10/29/23	12	158
at PHI, 11/5/23	11	191
vs. NYG. 11/12/23		151



### NFC OFFENSIVE POTW ★

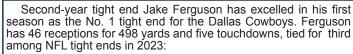


CeeDee Lamb was named NFC Offensive Player of the Week for the Week 10 win against the N.Y. Giants (11/12)

Lamb had 11 catches for 151 vards with a touchdown reception and a rushing score in the Cowboys' 48-17 win over the Giants. He became the first player in NFL history to have three straight games of at least 10 catches for 150+ yards.

This was the first weekly honor for Lamb, who is the first Cowboys receiver to win this award since Amari Cooper won it twice in a three-week span in 2018.

### FERGALICIOUS ★



### Receiving TDs - NFL Tight Ends 2023

Player	Rec TD	Player	Rec TD
Mark Andrews, Bal	6	George Kittle, SF	5
Sam LaPorta, Det		Cole Kmet, Chi	
Jake Ferguson, Dal	5	Dalton Schultz, Ho	u5
T.J. Hockenson, Min	5	Donald Parham, LA	AС 4
Travis Kelce. KĆ	5	,	

Ferguson has reeled in a touchdown reception in three straight games, becoming the first Cowboys tight end with a three-game touchdown streak since Jason Witten in 2011. Ferguson has seven career touchdown catches, tied with Jason Witten for the second-most by a Cowboys tight end in the first two seasons of a career:

Most Receiving TDs in First	Two Seasons - Cowboys TEs
Player Rec TD	Player Rec TD
Billy Joe Dupree, 1973-749	Gavin Escobar, 2013-14.6
Jake Ferguson, 2022-237	Lee Folkins, 1962 6
Jason Wiften, 2003-047	

Ferguson's 65 career receptions are also has the second-most catches by a Cowboys tight end in the first two seasons of a career:

Most Receptions in	First Tw	o Seasons - Cowbo	ys TEs
Player ·	Rec	Player	Rec
Jason Witten	122	Eric Bjornson	55
Jake Ferguson	65	Lee Folkins	39
Billy Joe Dupree	58		

Lastly, Ferguson has the third-most receiving yards by a Cowboys tight end in the first two seasons of a career:

Most Receiving Yds in First	
Player Yds	
Jason Witten 1,327	Lee Folkins536
Billy Joe Dupree858	Martellus Bennett 442
Jake Ferguson 672	

### **TONY POLLARD NOTES**



### 2023 Stats (NFL RB Rank)

20-Yard Rushes (T-4th)

Touches-Per-Game (T-5th)

Receptions (T-5th)

Carries (5th)

### ★ CALL IT, HAUL IT

Tony Pollard led the Cowboys with 1,007 rushing yards on 193 carries (5.2 avg.) while adding 39 receptions for 371 yards in 2022. Pollard's 5.9 yards-per-touch led all NFL running backs in 2022 - min. 150 touches. In 2023, Head Coach Mike McCarthy has relied on Pollard to

be the Cowboys workhorse out of the backfield. Pollard is averaging 18.5 touches-per-game, tied for fifth among qualifying running backs:

Offensive Touches-Per-Game - 2023

Player Touch/Gm   Player Touch/Gn   Christian McCaffrey, SF .21.8   Rachaad White, TB 18.5   Derrick Henry, Ten 18.3	ļ	Player	Touch/Gm	Player	
Saquon Barkley, NYG21.4   Derrick Henry, Ten 18.3	ļ	Christian McCaffrey	, SF .21.8		
	ı	Saquon Barkley, NY	′G21.4		
Josh Jacobs, LV					
Travis Etienne Jr, Jax20.4   Isiah Pacheco, KC 17.4					
Tony Pollard, Dal18.5 D'Andre Swift, Phi16.9	l	Tony Pollard, Dal .	18.5	I D'Andre Swift,	Phi16.9

Pollard is averaging 82.1 scrimmage yards-per-game. Pollard has totaled 100 scrimmage yards in four games in 2023 (NYJ, 9/17; at Ari, 9/24; at LAC, 10/16; WAS, 11/23), giving him 16 career games with 100-plus scrimmage yards.

### YARDS AFTER CONTACT

Tony Pollard has punished opposing defenses after initial contact in 2023, totaling 518 yards after contact on rushes, tied for fifth in the NFL this season per *PFF*:

Rushing Yards After Contact - NFL 2023

Player, Team		Player, Team	YAC
Christian McCaffrey, SF	699	Tony Pollard, Dal	518
Derrick Henry, Ten	634	Josh Jacobs, LV	518
Travis Etienne Jr, Jax	573	Saguon Barkley, NYG	507
Raheem Mostert, Mia	569	Isiah Pacheco, KC	505

Overall, Dallas ball carriers have rushed for 939 yards after initial contact, good for 12th in the league.

Team Rushing Yards After Contact - NFL 2023

Team	YAC	Team	YAC
Baltimore	1,213	Detroit	1,012
Miami	1,189	Chicago	992
Cleveland	1.169	Tennessee	
San Francisco	1.111	Pittsburgh	951
Atlanta	1,054	Washington	951
Arizona	1,045	Dallas	939

In his last four games, Tony Pollard has forced 18 missed tackles on run plays, the third-most in the NFL since Week 10 per *Pro Football Focus*.

### BIG PLAY WAITING TO HAPPEN \*

Tony Pollard is no stranger to explosive plays, even before he became the Cowboys No. 1 back in 2023. Since 2020 Pollard has tallied five touchdown runs of 40-plus yards, tied for the most in the NFL in that span:

Most 40-Plus Yard Rushing TDs - 2020-23 Player 40-Yd TD Player 40-Yd Tony Pollard, Dal 5 Derrick Henry, Ten 5 Nick Chubb, Cle 40-Yd Nick Chubb, Cle 40-Yd Tony Pollard, Dal 5 Nick Chubb, Cle 40-Yd Tony Pollard, Dal 7 Nick Chubb, Cle 40-Yd 40-Yd TD

Pollard has six carries for 20-or-more yards in 2023, tied for third in the league. Since the start of 2022, Pollard has 15 rushes of 20-plus yards, tied for first in the NFL during that span:

Most 20-Yard Rushes - NFL 2022-23

Player 20-Yd Rsh	Player 20-Yd Rs
	Raheem Mostert, Mia13
Kenneth Walker III, Sea 15	Christian McCaffrey, SF .13
Saquon Barkley, NYG 15	Travis Etienne Jr., Jax 13
Nick Chubb, Cle14	Justin Fields, Chi12
Derrick Henry, Ten 14	

### COMPLETE BACK ★

Tony Pollard is asked to play a pivotal role in pass protection, picking up blitzers and helping combat opposing rushers. Pollard has improved each season as his workload as a pass protector increases. In 2023 Pollard's 69 pass block attempts are second among NFL running backs, and his 97.1% pass block efficiency is tied for fourth among running backs who have at least 40 pass block attempts:

Year Pass 20237	Blk Snps	Eff% 97.1%	<b>Year</b> 2020	Pass Blk Snps 39 (t-40th) 9 (t-99th)	<b>Eff%</b> 94.7%
20226	2 (22nd) 9 (47th)	94.2% 87.5%	2019	9 (t-99th)	87.5%

### KEEP IT / PART 2 ★

Tony Pollard has 100-yard rushing game in 2023 at Arizona (9/24). Pollard has seven career games with 100-plus rushing yards, 10th all-time among Cowboys running backs:

Iony Pollard Career 100-Yard Rushing Games				
Opp, Date	Att.	Rush Yds		
vs. LAR, 12/15/19		131		
vs. Chi, 10/30/22	14	131		
at Ari, 9/24/23	23	122		
at GB, 11/13/22	22	115		
at LAC, 9/19/21	13	109		
at NYG, 9/26/22	13	105		
vs Mia 9/22/19	13	103		

### **★** THIRD DOWN SUCCESS ★

Dallas has been exceptional on third down in 2023. The Cowboys are second in the NFL with a 48.5% third down conversion rate:

Third Down	Conversion	Percentage -	<b>NFL 2023</b>
Team	3DAtt	3DConv.	3DPct
Buffalo	155	77	
Dallas	165	80	48.5%
Philadelphia .	163	78	47.9%
Kansas City San Francisc	151	71	47.0%
San Franciśc	o128	60	46.9%

Below is a breakdown of the Cowboys third down conversions by distance in 2023:

3rd & Short	3rd & Med	3rd & Long	3rd & 10+
(<4 Yds)	(4-6 Yds)	(>6 Yds)	
30-50 (60.0%)	27-45 (60.0%)	23-70 (32.9%)	9-39 (23.1%)
Rank: 17th	Rank: 2nd	Rank: t-2nd	Rank: 5th

### **★** POINT BARRAGE ★

Dallas has scored 388 points in 2023 (32.3 ppg) - first in the NFL in 2023 and the third-highest point total through 12 games in team history:

Dallas Cowboys Most Points Through 12 Games				
Season	Pts	Season	Pts	
1966	397	1983	382	
2007	395	1968	375	
2023	388	2021	353	

### ★ SHOTS...EXPLOSIVES... ★

The Cowboys offensive production has correlated in large part to their ability to produce big plays (10-plus yards) in 2023. Dallas has racked up 179 explosive plays in 2023 - good for second in the NFL this season:

### Big Plays (10-Plus Yards) - 2023 NFL

Team	10+ Rush	10+ Pass	Tot 10+
Miami	46	142	188
Dallas	37	142	179
Houston	38	140	178
San Francisco	49	127	176
Washington	37	138	175

Dallas' 142 big play passes are tied with Miami for most in the NFL in 2023.

### ★ FAST AND FURIOUS STARTS ★

Dallas is at its best when starting off fast, as the Cowboys are 8-1 in 2023 when leading at halftime and 1-2 when trailing at the break. Dating back to 2022, Dallas is 16-2 (.882) when leading at halftime and 5-5 when trailing at the break.

The Cowboys are also averaging 19.5 points in the first half in 2023, the highest first half scoring average in the NFL this season:

T:4 11-16	0!	A	NIEL	0000
First Half	Scoring	Average	- NFL	<b>ZUZ</b> 3

I not han occining Avoiage in E 2020			
Team	Pts/1H	Team	Pts/1H
Dallas	19.5	San Francisco	15.6
Miami	17.8	Baltimore	15.3
Kansas City	16.0	Detroit	15.3

The Cowboys have scored 98 points in the first quarter in 2023, tops in the NFL:

### First Quarter Points Scored - NFL 2023

i ii St Quarter i Ollits Ocorea - Ni E 2020			
Team	1Q Pts	Team	1Q Pts
Dallas	98	Philadelphia	76
Detroit		Miami	
Baltimore	86	San Francisco	72

### ★ 40-BURGER ★

Dallas is no stranger when it came to lighting up the scoreboard in 2023, as it leads the NFL in points-per-game (32.3). The Cowboys also lead the league with five 40-point games in 2023, tied for the most 40-point games in a season in team history:

Most 40-Point Games in a Season - Cowboys History				
Team	40+ Gms	Player	40+ Gms	
2023	5	2022	4	
1971	5	1966	4	
2021	5			

Dallas Cowboys 40-Point Games - 202				
Opp, Date at NYG, 9/10/23	40-0			
vs. LAR, 10/29/23	43-20			
vs. NYG. 11/12/23	49-17			
vs. Was, 11/23/23	45-10			
vs. Sea. 11/30/23	41-35			

Since Head Coach Mike McCarthy arrived in 2020, the Cowboys have the most 40-point outings (16 games) among NFL teams.

### Most 40-Point Games - NFL 2020-23

Team	40+ Gms		40+ Gms
Dallas	16	Tampa Bay	7
Kansas City	8	Green Bay	6
Buffalo	8	l í	

### ★ DALLAS' DECISIVE WINS ★

Along with starting 8-3 for back-to-back seasons for the first time since 1994-95, Dallas' wins have come in convincing fashion in 2023. The Cowboys have won seven games by 20-plus points, tied with the 1968 Cowboys team for the most such games in franchise history:

### Most 20-Point Wins in a Season - Cowboys History

Team	20Pt Wins	Team	20Pt Wins
2023	7	1978	6
1968	7	1993	5
1973		0004	5

# 

Dallas is the fourth NFL team since 2000 - first since the 2007 Patriots - with seven wins of 20-or-more points in a season:

### Most 20-Point Wins in a Season - NFL 2000-23

Team	20PtWins	Team	20PtWins
2007 New England	10	2014 New Engla	and7
2023 Dallas Čowbo		2012 New Engla	

### **★** TAKE CARE (FT. COWBOYS) ★

One portion of Dallas' complementary football formula is its ability to take care of the ball on offense. The Cowboys are tied for the fifth-fewest turnovers in the NFL with eight giveaways in 2023.

Dallas' 10 giveaways in 2023 are tied for fewest in the NFL in 2023 and are the second-fewest turnovers through 12 games in franchise history:

Fewest Turnovers Through 12 Games - Cowboys History					
Season	TO	Season	TŎ		
2016	9	2022	12		
2023	10	2018	12		
1998	11	1997	12		

### OFFENSIVE NOTES, CONT.

### **★** OFFENSIVE LINE SHUFFLE ★

The chart below shows the average age and experience of the Cowboys expected offensive line going into Week 1 versus the starting combination in each week of the season:

Offensive Line in Week 1 at N.Y. Giants							
	LT	LG	С	RG	RT		
	Tyron Smith	C. Edoga	T. Biadasz	Z. Martin	T. Steele		
Age	32	26	25	32	26		
Exp.		5	4	10	4		
Avg.	Age - 28.2	years					

Avg. Age - 28.2 years Avg. Exp.- 7.2 years

	Offensive Line in Week 2 vs. N.Y. Jets							
	LT	LG	С	RG	RT			
	Tyron Smith	C. Edoga	T. Biadasz	Z. Martin	T. Steele			
Age	32	26	25	32	26			
Age Exp	. 13	5	4	10	4			
•								

Avg. Age - 28.2 years Avg. Exp. - 7.2 years

Offensive Line in Week 3 at Arizona LT LG C RG RT C. Edoga Tyler Smith B. Hoffman T.J. Bass T. Steele Age 26 22 24 24 26 Exp. 5 2 1 R 4

Avg. Age - 24.4 years Avg. Exp.- 2.6 years

Avg. Age - 26.2 years Avg. Exp. - 5.0 years

Offensive Line in Week 5 at San Francisco LT LG C RG RT

Tyron Smith Tyler Smith T. Biadasz Z. Martin T. Steele
Age 32 22 25 32 26
Exp. 13 2 4 10 4

Avg. Age - 27.4 years Avg. Exp. - 6.6 years

Offensive Line in Week 6 at LA Chargers
LT LG C RG RT
Tyron Smith Tyler Smith T. Biadasz Z. Martin T. Steele
Age 32 22 25 32 26
Exp. 13 2 4 10 4

Avg. Age - 27.4 years Avg. Exp.- 6.6 years

Avg. Age - 26.2 years Avg. Exp. - 5.0 years

Offensive Line in Week 9 at Philadelphia LT LG C RG RT

Tyron Smith Tyler Smith T. Biadasz Z. Martin T. Steele

Age 32 22 25 32 26

Exp. 13 2 4 10 4

Avg. Age - 27.4 years Avg. Exp.- 6.6 years

Offensive Line in Week 10 vs. N.Y. Giants LT RG **RT** LG C Tyron Smith Tyler Smith T. Biadasz Z. Martin T. Steele 22 Age 32 25 32 26 Exp. 13 4 10 4

Avg. Age - 27.4 years Avg. Exp. - 6.6 years

### **★ OFFENSIVE LINE SHUFFLE**, CONT. ★

LT	Offensive Line i LG ith Tyler Smith 22 2	C	RG	RT T. Steele 26 4
Avg. Age - 2 Avg. Exp 6				
Off	ensive Line in	Week 12 vs.	Washingto	on
LT	LG ith Tyler Smith 22 2	С	RG	RT T. Steele 26 4
Avg. Age - 2 Avg. Exp 6				
	Offensive Line	in Week 13 v	vs. Seattle	
LT Tyron Sm Age 32 Exp. 13	LG ith Tyler Smith 22 2	T. Biadasz 26 4	RG Z. Martin 33 10	RT T. Steele 26 4
Avg. Age - 2 Avg. Exp 6				

### **★** SUSTAINING SUCCESS ★

Partly due to a high third down conversion rate, the Cowboys have sustained long drives in 2023. After finishing with the 17th-most 10-play drives (31) in 2022, Dallas ranks first with 35 10-play drives in 2023 and cashed in for points on all but six of those 10-play drives:

	Most 10-Play	Drive	s - NFL	2023	
Team	10-Play Dr	TDs	FGs	Tot Scores	Efficy
Dallas	35	13	16	29	82.9%
Philadelphia	30	13	13	26	86.7%
Kansas City	28	11	10	21	75.0%
LA Chargers	28	11	12	23	82.1%

### $\star$ MOVE THE CHAINS $\star$

The Cowboys offense has racked up first downs in 2023, as their 280 first downs are lead the NFL:

 Most First Downs - NFL 2023

 Team
 1stD
 Team
 1stD

 Dallas
 280
 San Francisco
 271

 Philadelphia
 271
 Miami
 266

 Buffalo
 271
 Detroit/Washington
 265

Dallas picked up 33 first downs in the win against Seattle (11/30), tied for second in Cowboys history and the most in a game by any NFL team this season. Dallas also has the second-most first downs in a game this season, when they totaled 32 first downs against the N.Y. Giants (11/12):

Total First Downs M	lade in Single Game	- NFL 2023
Team	Opp, Date	1st Dwns
Dallas	vs. Sea, 11/30	33
Dallas	vs. NYĠ, 11/12	32
Kansas City		31

### **★** TIME OF POSSESION ★

Part of Mike McCarthy's complementary football formula is dominating the time of possession. In 2023, Dallas is averaging 32:03 in time of possession, good for second in the NFL this season:

Time of Possesion Leaders - NFL 2023					
Team	TOP	Team	TOP		
Cleveland	33:23	Chicago	31:43		
		Detroit			
Philadelphia	31.58	Jacksonville	31:33		



### 2023 PASS DEFENSE STATS

13
Interceptions (T-3rd)

79.8

181.1

Passer Rating Against (6th)

Net Passing Yards/Game (5th)

### **★** NOT SO BLAND ★

The Dallas Cowboys selected cornerback DaRon Bland in the fifth round (167th overall) of the 2022 NFL Draft. As a rookie, Bland filled in as a starter at both nickel corner and outside corner due to injuries. Bland stepped up for the Dallas secondary, tying for second among NFL rookies with five interceptions, and his five picks were the most by a Cowboys rookie since 2002 (Roy Williams and Derek Ross).

Bland is up to the task once again in 2023, as he leads the NFL with eight interceptions in 2023. He also has more interceptions (13) than any other player since entering the league in 2022:

Interceptions	- NFL 2022-23	
Player INT	Player	INT
DaŘon Bland, Dal13	Jessie Bates III, A	.tl9
Justin Simmons, Den9	Riq Woolen, Sea	8

Bland's 13 career interceptions are also the third-most by a Cowboys player in their first two seasons:

Interceptions in First Two Seasons - Cowboys History					
Player	INT		ÍNT		
Everson Walls	. 18	DaŔon Bland	13		
Trevon Diggs	. 14	Mel Renfro	9		

### **★** TO THE HOUSE ★

DaRon Bland leads the NFL with eight interceptions in 2023. Bland has returned five of his interceptions for touchdowns, a single-season NFL record:

Most Pick-Sixes in a Season - NFL History					
Player, Season DaRon Bland, 2023	INT TD	Player, Season	INT TD		
DaRon Bland, 2023	5	Ken Houston, 1971.	4		
Eric Allen, 1993	4	Jim Kearney, 1972	4		

Bland's five pick-sixes are also the most all-time in Cowboys history:

Most Career F	Pick-Sixes	- Cowboys History	
Player, Season	INT TD	Player, Season	INT TD
DaRon Bland	5	Dennis Thurman	4
Dexter Coakley	4	Five others tied	3

### ★ DO-IT-ALL DARON ★

In addition to leading the NFL in interceptions, DaRon Bland has also become a proven tackler in the Cowboys secondary. Bland is one-of-four cornerbacks in the NFL this season with double-digit tackles and an interception in the same game:

Cornerbacks with 10 Tackles, 1 INT in a Game - NFL 2023				
Player, Team	Opp, Date	Tkls	INT	
DaŘon Bland, Dal	vs. Was, 11/23/23	10	1	
D.J. Reed, NYJ	vs. Mia, 11/24/23	10	1	
Carlton Davis, TB	at Ind, 11/26/23	10	1	
Deammodore Lenoir, S	SFat LAR. 9/17/23	10	1	

### **★** LOOK AWAY ★

Dallas is tied for third in the NFL with 13 interceptions and tied for eighth with 57 pass breakups. Opposing quarterbacks have struggled against the Cowboys secondary, as Dallas' 79.8 opponent passer rating ranks sixth in the NFL.

nent passer rating ranks sixth in the NFL.
When targeted, second-year corner DaRon Bland has allowed a passer rating of 52.4, third among NFL cornerbacks who have

been targeted with at least 40 pass attempts:

Passer Rating When Targeted				
Rnk Player, Team	Tgt	Rec	INT	PsRtingAg
1. Jaylon Johnson, Chi	.40	20	3	37.7
<ol><li>Martin Emerson Jr, Cle</li></ol>	.47	21	2	50.8
3. DaRon Bland, Dal			8	52. <i>4</i>
4. Paulson Adebo, NO	.53	31	4	52.6
5. L'Jarius Sneed, KC	.60	34	2	59.5

### PASS BREAKUP UNIT 🛨

Along with the league lead in interceptions (eight), DaRon Bland is tied for fifth in pass breakups (14):

Pass Breakups - NFL 2023				
Player PE	BU   Player	PBU		
Charvarius Ward, SF 19	9 Devon With	nerspoon, Sea. 15		
Darious Williams, Jax 1		and, Dal 14		
Benjamin St-Juste, Was 1	5 Paulson Ad	debo, NO 14		

### $\star$ NFC DEFENSIVE POTM $\star$



DaRon Bland was named NFC Defensive Player of the Month for November, his first career player of the month award.

Combined with Dak Prescott's NFC Offensive Player of the Month honor for November, it marked the second time since at least 1994 that an NFL team had two monthly award winners at the same time (LA Rams in 2018).

In the Thanksgiving Day win against Washington (11/23), Bland recorded his fifth pick-six of the season, making him the only player in NFL history with five pick-sixes in

a season. Overall in November, Bland finished with four interceptions, two of which he returned for a touchdown, along with five pass breakups and 26 tackles.

It also marked Dallas' second Defensive POTM award in 2023, as Micah Parsons won the award for September. It's the first time in team history that two defensive players were named POTM in the same season.



### **★** THE LIONBACKER ★

Micah Parsons proved to be explosive off the edge in his first two seasons with Dallas. Parsons led the NFL with 90 quarter-back pressures and a league high 19.3% pressure percentage in 2022.

Parsons has not slowed down in 2023. His 78 pressures once again lead the NFL. He has also pressured quarterbacks on 20.3% of his pass rushes, first among all NFL defenders who have at least 250 pass rush snaps in 2023:

Quarterback Pressures, PFF 2023				
Player	Pressures	Ps Rush	Prsr%	
Micah Parsons, Dal	78	385	20.3%	
Nick Bosa, SF	74	429	17.2%	
Aidan Hutchison, Det	70	432	16.2%	
Josh Allen, Jax	65	369	17.6%	
Maxx Crosby, LV	64	457	14.0%	

NFL Next Gen Stats clocked Parsons at an average pass rush get-off of 0.57 seconds against the N.Y. Jets (9/17) – the fastest of any player in a game over the last two years.

Parsons generated nine pressures on 30 pass rush snaps at Carolina (11/19), a 30.0% pressure rate that led all NFL defenders in Week 11.

### **★** THE PARSONS GAMBIT ★

Micah Parsons is one of the most versatile players in the NFL. The Cowboys have continued to move Parsons around the defense in 2023. Below are his snap counts by position, per *PFF*:

	DLine	LB	СВ	S	Total
Week 1 at NYG	33	7	0	0	40
Week 2 vs. NYJ	37	4	0	0	41
Week 3 at ARI	49	6	0	0	55
Week 4 vs. NE	41	3	0	0	44
Week 5 at SF	56	3	0	0	59
Week 6 at LAC	59	8	0	0	67
Week 8 vs. LAR	33	15	0	0	48
Week 9 at PHI	48	3	0	0	51
Week 10 vs. NYG	28	10	1	0	39
Week 11 at CAR	33	10	0	0	43
Week 12 vs. WAS	57	7	0	0	64
Week 13 vs. SEA	58	5	0	0	63
Totals	532	81	1	0	615

Micah Parsons has 11.5 sacks in 2023 and is the first player in Cowboys history with double-digit sacks in each of his first three seasons. Parsons is also the third NFL player since 1982 with 11.0 sacks in each of his first three seasons, joining Reggie White and Dwight Freeney.

### ★ THE LION IS ALWAYS HUNGRY ★

Micah Parsons was on the prowl for opposing quarterbacks in his first two seasons with the Dallas Cowboys, finishing with 13.0 sacks as a rookie and 13.5 sacks in 2022, good for seventh in the NFL. In 2023 Parsons is tied for sixth in the NFL with 11.5 sacks.

Parsons' career sack total is up to 38.0, the sixth-most sacks in a NFL player's first three seasons since sacks became official in 1982:

<b>Most Sacks Through First Three Seasons - Since 1982</b>				
Player/Team	Seasons	Sacks		
Reggie White, Phi	1985-87	52.0		
Derrick Thomas, KC	1989-91	43.5		
Aldon Smith, SF	2011-13	42.0		
Dwight Freeney, Ind	2002-04	40.0		
Shawne Merriman, SD	2005-07	39.5		
Micah Parsons, Dal		38.0		
Richard Dent, Chi	1983-85	37.5		
J.J. Watt, Hou	2011-13	36.5		

With 1.5 sacks against Washington (11/23), Parsons recorded his 13th career multi-sack game, the fourth-most multi-sack games in an NFL player's first three seasons since 1982:

### Most Multi-Sack Games Through First Three Seasons Since 1982

	OHICE 1302	
Player/Team		Seasons
Reggie White, Phi	17	1985-87
Aldon Smith, SF	16	2011-13
Richard Dent, Chi	14	1983-85
Micah Parsons, Dal	13	2021-23
Shawne Merriman, SE	D12	2005-07

### **★** BEWARE OF THE LION ★

Micah Parsons is one of the game's top pass rushers, and he led the league in pass rush win rate (30%) in 2022. In 2023, Parsons again leads the NFL in pass rush win rate (35.6%), which occurs when a defender beats his block in less than 2.5 seconds:

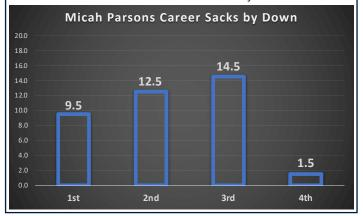
Pass I	Rush	Win	Rate -	· NFL	2023
--------	------	-----	--------	-------	------

Rk Player, Team  1. Micah Parsons, Dal	Wins 58	Plays 163	PRWR 35.6%
2. Myles Garrett, Cle	43	156	27.6%
3. Brian Burns, Car	30	113	26.5%
4. Bradley Chubb, Mia	45	172	26.2%
5. Will Anderson Jr., Hou		170	24.7%
6. Haason Reddick, Phi		222	24.3%
7. Chase Young, Was/SF	47	197	23.9%
8. Jadeveon Clowney, Bal.,	43	184	23.4%

<u>11</u>

### ★ PARSONS SACKS BY DOWN ★

Micah Parsons has recorded 38.0 career sacks in the regular season. Below is a breakdown of his sacks by down:



### $\star$ NFC DEFENSIVE POTM $\star$



Micah Parsons was named NFC Defensive Player of the Month for September, becoming just the fourth Cowboys defender to win the award for Dallas.

Parsons exploded out of the gates in 2023, registering 10 tackles, two for loss, 4.0 sacks and 15 pressures. He registered at least 1.0 sack in each of the September games. He was the fifth Cowboys player to start the season with a three-game sack streak and the first since DeMarcus Lawrence in 2017.

NFL Next Gen Stats had Parsons as the NFL's leader in pass rush win rate in September (40%), which occurs when a defender beats his block in less than 2.5 seconds.

### Dallas Cowboys to Win NFC Defensive POM

Player	Position	Season	Month
Micah Parsons	LB	2023	September
Trevon Diggs	CB	2021	September
DeMarcus Lawrence	DE	2017	September
Sean Lee	LB	2013	October
Sean Lee	LB	2011	September

### **★** GILLY LOCK ★

The Dallas Cowboys added a lockdown corner when they traded a 2023 fifth round pick to the Colts for the former 2019 NFL Defensive Player of the Year, Stephon Gilmore, who has added a veteran presence to the Dallas secondary.

Gilmore has two interceptions in 2023 and has 31 picks in his

Gilmore has two interceptions in 2023 and has 31 picks in his career, the fifth-most among active players.

### NFL Pass Defense Leaders - Active Players

Interceptions	Pass Breakups
1. Patrick Peterson (35)	1. Darius Slay (145)
2. Harrison Smith (34)	2. Stephon Gilmore (138)
3. Tashaun Gipson Sr. (33)	3. Patrick Peterson (121)
4. Tyrann Mathieu (32)` ´	4. Kareem Jackson (110)
5. Stephon Gilmore (31)	<ol><li>James Bradberry (110)</li></ol>

According to *Pro Football Focus*, Gilmore has allowed 30 receptions on 60 targets, a 50.0% reception percentage allowed that is tied for fourth in the NFL among corners who have been targeted at least 40 times:

### Reception Percentage Allowed (min. 40 targets) - NFL 2023

Player, Team	gt K	ec	Rec%
Martin Emerson Jr., Cle4	7	21	44.7%
Ahkello Witherspoon, LAR .6	6 3	30	45.5%
Zyon McCollum, TB5	51 :	25	49.0%
Stephon Gilmore, Dal6	io .	30	50.0%
Jaylon Johnson, Chi4		20	50.0%

### ★ EYES OUT FOR OSA ★

Osa Odighizuwa is having a career year, disrupting fronts in both the run and pass game. Odighizuwa has 3.0 sacks in 2023, and his 12.7% pressure rate is tied for sixth in the NFL among interior defensive lineman:

### PFF 2023 Pressure Percentage - NFL Defensive Tackles

IIIII. 200 pass rusii siiaps				
Player	Pressures	Ps Rush	Prsr%	
Dexter Lawrence, NYG.	53	333	15.9%	
Aaron Donald, LAR	62	403	15.4%	
Ed Oliver, Buf	46	332	13.9%	
Chris Jones, KC	44	328	13.4%	
Devonte Wyatt, GB	30	225	13.3%	
Jalen Carter, Phi	39	307	12.7%	
Osa Odighizuwa, Dal	32	252	12.7%	
Justin Madubuike, Bal		358	12.6%	

### $\star$ Under Pressure $\star$

The Cowboys front six have established themselves as one of the premier pass rushing units in the league. After leading the NFL with 271 pressures in 2022, Dallas is tied for second in the NFL with 205 pressures in 2023, per *Pro Football Focus:* 

### Most QB Pressures per PFF - NFL 2023

Team	Pressures
San Francisco	226
Dallas	205
Baltimore	205
Philadelphia	195
Detroit	189

### **★** SACK ATTACK ★

Dallas was effective in rushing opposing passers in 2022, as Dallas' 54 sacks tied for third in the NFL. In 2023 Dallas is seventh in the NFL with 38 sacks:

### NFL Sack Leaders By Team - 2023

Team	Sacks	Player	Sacks
Baltimore	47		
Indianapolis	42	Kansas City	39
Buffalo	41	Dallas	
LA Chargers	41	Seattle/SF	36

Below are all of Dallas' 2023 sacks broken down by player:

### Dallas Cowbovs Sack Leaders - 2023

Player	Sacks		Sacks
Micah Parsons	11.5	Johnathan Hankins	3.0
Dorance Armstrong	5.0	Dante Fowler	2.5
DeMarcus Lawrence	4.0	Chauncey Golston	1.5
Sam Williams		Jayron Kearse	1.5
Osa Odighizuwa	3.0	Neville Gallimore	1.0

### ★ BLITZ-CAST ★

In 2022 Dallas blitzed opponents on 26.5% of its dropbacks, 14th in the league. At this point in 2023, the Cowboys have notched up the pressure, and Dallas' 35.0% blitz rate is sixth in the NFL:

### Blitz Per Dropack - NFL 2023

Team	Blz/Db		Blz/Db
Minnesota	47.1%	Kansas City	38.5%
N.Y. Giants	44.3%	Carolina	37.0%
Tampa Bay	40.5%	Dallas	35.0%

When sending five-or-more pass rushers, Dallas has forced opposing quarterbacks to throw six interceptions, the most interceptions in the NFL when blitzing:

Interceptions Wh	en Blitzing (	Opposing QBs - NF	L 2023
Team	INT	Team	INT
Dallas	6	N.Y. Giants	5
Minnesota	5	Others tied	4
Baltimore	5		

### **★** DEFENSIVE SCORES ★

In 2023 Dallas leads the league with six defensive touchdowns, tying the single-season franchise record of six defensive touchdowns set in 2021. The last NFL team with six defensive touchdowns in the first 12 games of a season was Chicago in 2018.

### **Cowboys Most Defensive TDs in a Single Season**

Season	INT Ret	Fum Ret	Tot TD
2021	5	1	6
2023	5	1	6
2013	2	3	5
1999	4	1	5
1983	2	3	5
1968	3	2	5

Since Dan Quinn's arrival in 2021, Dallas' 15 defensive touchdowns lead the NFL:

### Most Defensive Touchdowns - NFL 2021-23

Team Dallas		Fum Ret 5	Tot TD 15
New England	8	2	10
Miami	6	4	10
Arizona	4	4	8
Philadelphia	5	3	8

### ★ STAY SCHEMIN' ★

Under Defensive Coordinator Dan Quinn, the Dallas secondary has become one of the most versatile units in the league. The Cowboys led the NFL in takeaways in both 2021 and 2022.

Since Quinn arrived in Dallas, the Cowboys have played man coverage 34.0% of the time, the third-highest man coverage rate during that span. In 2023 Dallas has played man coverage 37.5% of the time, third in the league behind Cleveland (44.8%) and the N.Y. Giants (38.3%).

Below is a year-by-year breakdown of Dallas' coverage schemes dating back to 2019, per TruMedia:

### Dallas Cowboys Year-by-Year Man vs. Zone Coverage - Per PFF

Def. Coord.	Man %	Zone%
Dan Quinn Dan Quinn	<b>37.5% (3rd)</b> 27.2% (12th)	<b>58.9% (30th)</b> 69.0% (14th)
Dan Quinn	38.4% (3rd)	57.0% (29th)
Mike Nolan	26.2% (19th)	66.3% (14th)
Rod Marinelli	26.1% (27th)	67.8% (6th)

### ★ STOPS IN CRUNCH TIME ★

The Dallas defense has stepped up late in games this season. Despite several teams scoring points late due to seven 20-point blowout victories, Dallas has allowed just six touchdowns in the fourth quarter this season, and its 4.0 points allowed-per-game in the fourth quarter ranks fourth in the NFL:

### Fourth Quarter Points Allowed-Per-Game - 2023

Team	Pts/4Q	Team	Pts/4Q
San Francisco	3.3	Las Vegas	4.3
Pittsburgh	3.7	N.Y. Giants	4.5
Atlanta		N.Y. Jets	4.7
Dallas	4.0	Kansas City	4.8

### **★** NEGATIVE PLAYS ★

After ranking 24th in opponent negative plays in 2020, Dallas has taken down opponents behind the line of scrimmage at a high rate since Dan Quinn's arrival in 2021.

In 2023 Dallas has forced its opponents to zero or negative yards on 37.2% of its snaps this season, including incompletions, good for second in the league per TruMedia:

### Opponent Zero or Negative Yard Play Percentage - 2023

Team	Snaps	Neg0Plys	Neg0Ply%
Cleveland	663	276	41.6%
Dallas	717	267	37.2%
Baltimore	779	289	37.1%
Pittsburgh	787	285	36.2%
Atlanta		271	35.9%

### **★** THIRD-AND-I GOT THIS ★

The Cowboys have held opponents to 49-of-143 on third downs in 2023, a 34.3% opponent third down conversion rate that is tied for 10th in the NFL. When limiting opposing offenses on first and second down, the Cowboys defense has given opponents fits on third and long (more than six yards). Dallas has allowed just 13 first downs on 72 third and long attempts, an 18.1% third and long opponent conversion rate that is fifth in the NFL in 2023.

Below is a breakdown of the Cowboys opponent third down conversions by distance in 2023:

### Cowboys Third Down Defense in 2023

3rd & Short (<4 Yds)	3rd & Med (4-6 Yds)	3rd & Long (>6 Yds)	3rd & 10+
33-53 (62.3%)	12-32 (37.5%)	13-72 (18.1%)	4-46 (8.7%)
Rank: 20th	Rank: 7th	Rank: 5th	Rank: 4th

In the win against the N.Y. Giants (11/12), Dallas did not allow a first down on 12 third down attempts (0-12). Below are the games where Dallas did not allow one third down conversion since 1990:

### Zero Third Down Conversions Allowed - Cowboys Since 1990

Opp, Date NYG, 11/12/23		3rdConv 0	3rdConv%	
NYG, 1/3/21		ŏ	0.0%	
Ari, 9/6/98	10	Ō	0.0%	
Det, 11/8/92	7	0	0.0%	
LA Raiders, 10/25/9	92 8	0	0.0%	

### ★ THREE & YOU'RE OUT ★

Dallas has played the second-fewest defensive snaps in 2023. Partly due to the Cowboys low number of defensive snaps is their ability to force opponents off the field in three plays.

The Cowboys have forced 30 three-and-outs on 130 defensive series, a 23.1% three-and-out percentage that is seventh in the NFL:

### 2023 Opponent Three-and-Out Drive Percentage - NFL 2023

Team	Def. Series	3 & Outs	3 & Out%	
Cleveland	154	51	33.1%	
N.Y. Jets	147	39	26.5%	
N.Y. Giants	142	37	26.1%	
San Francisco	122	30	24.6%	
New Orleans		34	24.3%	
Baltimore		32	23.4%	
Dallas		30	23.1%	
Tennessee		29	23.0%	

### ★ FUMBLEROOSKI ★

Dallas has put an emphasis on takeaways since Dan Quinn arrived as defensive coordinator in 2021. In 2022 Dallas made an effort to jar the ball loose from opposing ball carriers, as the Cowboys led the league with 20 forced fumbles, which was also the most by a Cowboys team since the stat became official in 1994:

The Cowboys have forced nine fumbles in 2023, and spanning back to last season, Dallas leads the league in forced fumbles (29):

### Team Leaders in Forced Fumbles - 2022-23

Team	FF	Team	FF
Dallas	. 29	Minnesota	27
		N.Y. Giants	
Denver	.27	Philadelphia	26

Along with forcing fumbles, Dallas is quick to recover fumbles on the defensive side of the ball. In 2023 Dallas has pounced on five fumble recoveries. Since the start of 2022, Dallas leads the league in defensive fumble recoveries (22).

100

Dallas is one-of-seven NFL teams that have not allowed a 100-yard rusher in 2023. The other six teams are Chicago, Houston, New Orleans, Philadelphia, San Francisco and Washington.

### **SPECIAL TEAMS NOTES**



### **★** BUTTER AUBREY ★

Brandon Aubrey, who spent his collegiate athletic career as a soccer player at Notre Dame, is second in the NFL in field goals made (26) and tied for the league lead in field goal percentage (100%). After Aubrey made a game-winning field goal at the LA Chargers (10/16), Dak Prescott called Aubrey "Butter Aubrey" in reference to his historic start.

Aubrey has made all 26 of his field goal attempts in 2023, setting an NFL record for the most field goals made without a miss to start a career:

### Most Field Goals Made Without Missing To Start Career NFL History

Player, Season	FGM	<u>FGA</u>
Brandon Aubrey, 2023	26	26
Travis Coons, 2015		18
Chandler Catanzaro, 2014	17	17
Kai Forbath, 2012	17	17

Aubrey made all five of his field goal attempts in the win over the N.Y. Jets (9/17). He became the fourth Cowboys rookie kicker to make at least five field goals in a game and the first since Dan Bailey made six against Washington in 2011 (9/26).

### **★** LONG BALL BRANDON ★

Along with his efficient start to the season, Aubrey has shown that he has the ability to knock down kicks from long range. Aubrey nailed a 58-yard field goal against the LA Rams (10/29), the third-longest field goal by a Cowboys rookie kicker:

Longest Field Goals by Cowboys Rookle Kickers			
Player	FG Length	Opp, Date	
Brett Maher	62	Phi, 12/9/18	
Brett Maher	59	TB, 12/23/18	
Brandon Aubrey	58	LAR, 10/29/23	
Brandon Aubrey	55	NYJ, 9/17/23	

Aubrey has made five field goals from 50-plus yards in 2023, the second-most 50-yard field goals by a Cowboys rookie. Brett Maher had the most by a Cowboys rookie kicker with six 50-yard makes in 2018.

### **★** TOUCHBACK CENTRAL ★

Brandon Aubrey has not allowed opponents to return kickoffs in 2023. Aubrey leads the NFL with 76 touchbacks on 81 kickoffs (93.8% touchback percentage, third in the NFL):

### 2023 NFL Kickoff Touchback Leaders

		OGOTINGON EGGGOTO	
Player	TB	Player   Wil Lutz, Den	TB
Brandon Aubrey, Dal	76	Wil Lutz, Den	55
Justin Tucker, Bal	59	Harrison Butker, KC	54
Joey Slye Was	55		

### **★** POINT PERSON ★

Brandon Aubrey signed with the Cowboys prior to training camp after kicking two seasons for the Birmingham Stallions in the USFL. Aubrey has been rock solid as a rookie, converting all 26 of his field goal attempts and 36-of-39 PATs.

Along with precision, Aubrey has racked up points thanks to touchdowns from all three phases. Aubrey's 114 kicking points lead the league in 2023 and are the fourth-most kicking points through 12 career games in NFL history:

### Most Kicking Points in First 12 Career Games NFL History

Player	<b>FGM</b>	<b>FGA</b>	FG%	PAT	Pts
Harrison Butker, 2017	36	40	90.0%	25	133
Cody Parkey, 2014	27	29	93.1%	42	123
Dan Bailey, 2011	29	32	90.6%	28	115
Brandon Aubrey, 2023	26	26	100.0%	36	114
Chris Boswell, 2015	29	32	90.6%	26	113
Richie Cunningham, 1997	31	33	93.9%	17	110
Kevin Butler, 1985	22	27	81.5%	41	100

### $^{\star}$ NFC SPECIAL TEAMS POTM $\; igstar$



Rookie kicker Brandon Aubrey was named NFC Special Teams Player of the Month for October, becoming the first Cowboys kicker to win Player of the Month since Richie Cunningham in September 1997.

In the month of October, Aubrey went eight-of-eight on field goals, including two makes from 50-plus yards. Aubrey added 23 touchbacks on 23 kickoffs and was 11-of-11 on PATs

Dallas Cowboys to Win NFC Special Teams POM			
Player	Position	Season	Month
Brandon Aubrey	K	2023	October
Jason Tucker		1999	December
Richie Cunningham	K	1997	September
Chris Boniol		1996	November

45.5

Bryan Anger led the NFL and set a franchise record in net punting average (44.6) in 2021. Thus far in 2023, Anger is second in the NFL in net average (45.5).

9

Dallas is one-of-five teams in the NFL this season with multiple blocked kicks. Since John "Bones" Fassel arrived as Dallas' special teams coordinator in 2020, the Cowboys nine blocked kicks lead the NFL.



### 2023 DALLAS COWBOYS UNOFFICIAL DEPTH CHART

### OFFENSE

WR	88 CeeDee Lamb	<u>83  Jalen Brooks</u>	
LT	77 Tyron Smith	71 Chuma Edoga	
LG	73 Tyler Smith	71 Chuma Edoga	76 Asim Richards
С	63 Tyler Biadasz	67 Brock Hoffman	
RG	70 Zack Martin	<u>66 T.J. Bass</u>	
RT	78 Terence Steele	71 Chuma Edoga	
TE	87 Jake Ferguson	86 Luke Schoonmaker	84 Sean McKeon
WR	3 Brandin Cooks	9 KaVontae Turpin	
WR	13 Michael Gallup	18 Jalen Tolbert	
QB	4 Dak Prescott	10 Cooper Rush	15 Trey Lance
RR	20 Tony Pollard	23 Rico Dowdle	12 Dauca Vaughn

RB 20 Tony Pollard 23 Rico Dowdle <u>42 Deuce Vaughn</u> <u>40 Hunter Luepke</u>

### **DEFENSE**

DE	90	DeMarcus Lawrence	54	Sam Williams
DT	95	Johnathan Hankins	<u>58</u>	Mazi Smith
DT	97	Osa Odighizuwa	96	Neville Gallimore
DE	92	Dorance Armstrong	56	Dante Fowler
LB	11	Micah Parsons	32	Rashaan Evans
LB	33	Damone Clark	14	Markquese Bell
CB	21	Stephon Gilmore	<u>37</u>	Eric Scott
NCB	2	Jourdan Lewis	19	Noah Igbinoghene
CB	26	DaRon Bland	25	Nahshon Wright
S	1	Jayron Kearse	24	Israel Mukuamu
S	6	Donovan Wilson		
S	28	Malik Hooker	30	Juanyeh Thomas

### **SPECIALISTS**

K	17 Brandon Aubrey
P	5 Bryan Anger
LS	44 Trent Sieg
Н	5 Bryan Anger
KR	9 KaVontae Turpin
PR	9 KaVontae Turpin

9 KaVontae Turpin 23 Rico Dowdle 9 KaVontae Turpin 42 Deuce Vaughn

42 Deuce Vaughn

99 Chauncey Golston

91 Tyrus Wheat

### **PRONUNCIATION GUIDE**

Dorance Armstrong	DOOR-intz
Markquese Bell	mar-KEESE
Tyler Biadasz	bee-AH-dish
DaRon Bland	duh-RON
Damone Clark	duh-MONE
Rico Dowdle	DOWD-ill
Chuma Edoga	chu-MA ee-doe-GAH
Stephon Gilmore	steph-AHN
Noah Igbinoghene	IGG-bin-AWG-quh-nee
Jayron Kearse	
Hunter Luepke	LIP-key
'	-,

Sean McKeon	muh-CUE-in
Israel Mukuamu	MOO-kwah-moo
Osa Odighizuwa	oh-DIGGY-zoowa
Asim Richards	AH-sum
Luke Schoonmaker	SKOON-maker
Trent Sieg	
Mazi Smith	
Tyron Smith	TIE-rin
Juanyeh Thomas	ONE-yay
KaVontae Turpin	kuh-VON-tay
Nahshon Wright	nuh-SHAWŃ

### **COACHING STAFF**

### **HEAD COACH: Mike McCarthy**

ASSISTANTS: Jeff Blasko (Running Game Coordinator/Running Backs), Ramon Chinyoung (Quality Control/Asst. Offensive Line), Aden Durde (Defensive Line), John Fassel (Special Teams Coordinator), Ryan Feder (Game Management/Off. Assistant), Sharrif Floyd (Quality Control/Asst. Defensive Line), Will Harriger (Offensive Assistant/Quality Control), Evan Harrington (Offensive Assistant), Al Harris (Defensive Backs), Chase Haslett (Assistant Tight Ends), Cannon Matthews (Assistant Defensive Backs), Scott McCurley (Linebackers), Harold Nash (Strength & Conditioning Coordinator), Pete Ohnegian (Quality Control/Defensive Assistant), Robert Prince (Wide Receivers), Dan Quinn (Defensive Coordinator), Justin Rudd (Coaching Operations Manager/Football Analytics), Brian Schottenheimer (Offensive Coordinator), Eric Simonelli (Quality Control Analytics), Cedric Smith (Assistant Strength & Conditioning), Kendall Smith (Assistant Strength & Conditioning), Mike Solari (Offensive Line), Rayna Stewart (Assistant Special Teams), Darian Thompson (Qulaity Control/Asst. Linebackers), Scott Tolzien (Quarterbacks), Lunda Wells (Tight Ends), Joe Whitt (Secondary/Defensive Pass Game Coordinator).

# 2023 DALLAS COWBOYS ALPHABETICAL ROSTER

NO.	NAME	POS	НТ	WT	DOB	EXP	COLLEGE	HOMETOWN	GP	GS	DNP	IA
5	Anger, Bryan	Р	6-3	214	10/6/1988	12	California	Camarillo, Calif.	12	0	0	0
92 17	Armstrong, Dorance Aubrey, Brandon	DE K	6-3 6-3	270 208	6/10/1997 3/14/1995	6 R	Kansas Notre Dame	Houston, Texas St. Louis, Mo.	12 12	0	0 0	0 0
66	Bass, T.J.	G	6-4	315	3/14/1995	R R	Oregon	Deming, Wash.	12	0 1	0	0
14	Bell, Markquese	LB	6-2	218	12/31/1999	2	Florida A&M	Bridgeton, N.J.	12	6	0	0
63	Biadasz, Tyler Bland. DaRon	C CB	6-4 6-2	316	11/20/1997 7/12/1999	4	Wisconsin	Amherst, Wisc.	11 12	11 10	0 0	1 0
26 83	Brooks, Jalen	WR	6-1	202 203	5/7/2000	2 R	Fresno State South Carolina	Modesto, Calif. Harrisburg, N.C.	5	0	0	7
33	Clark, Damone	LB	6-2	245	6/28/2000	2	Louisiana State	Baton Rouge, La.	12	12	Ö	0
3	Cooks, Brandin		5-10		9/25/1993	10	Oregon State	Stockton, Čalif.	11	10	0	1
23 71	Dowdle, Rico Edoga, Chuma	RB OL	5-11 6-4	218 315	6/14/1998 5/25/1997	4 5	South Carolina Southern California	Asheville, N.C. Atlanta, Ga.	12 12	0 5	0	0
32	Evans, Rashaan	LB	6-2	228	11/8/1995	6	Alabama	Auburn, Ala.	6	Ĭ	Ö	0
87	Ferguson, Jake	TE	6-5	252	1/18/1999	2	Wisconsin	Madison, Wisc.	12	11	0 0	0
<u>56</u> 96	Fowler, Dante Gallimore, Neville	DE DT	6-3 6-2	250 315	8/3/1994 1/17/1997	<u>8</u> 4	Florida Oklahoma	St. Petersburg, Fla. Ottawa, Ontario	12 12	0	0	0
13	Gallup, Michael	WR	6-1	205	3/4/1996	6	Colorado State	Monroe, Ga.	12	10	Ö	0
21	Gilmore, Stephon	CB	6-0	190	9/19/1990	12	South Carolina	Rock Hill, SC	12	12	0	0
99 95	Golston, Chauncey Hankins, Johnathan	DE DT	6-5 6-3	285 325	2/10/1998 3/30/1992	3 11	Iowa Ohio State	Detroit, Mich. Dearborn Heights, Mich.	12 12	3 12	0 0	0 0
67	Hoffman, Brock	C	6-4	315	7/2/1999	1	Virginia Tech	Statesville, N.C.	12	1	0	0
28	Hooker, Malik	S	6-1	215	4/2/1996	7	Ohio State	New Castle, Pa.	12	12	0	0
19 1	Igbinoghene, Noah Kearse, Jayron	CB S	5-11 6-4	194 227	11/27/1999 2/11/1994	4 8	Auburn Clemson	Trussville, Ala. Fort Myers, Fla.	4 11	0 9	0 0	8 1
88	Lamb, CeeDee	WR		197	4/8/1999	4	Oklahoma	Richmond, Texas	12	12	0	Ó
15	Lance, Trey	QB	6-4	226	5/9/2000	3	North Dakota State	Marshall, Minn.	0	0	0	12
90	Lawrence, DeMarcus	DE CB	6-3 5-10	254 100	4/28/1992 8/21/1005	10 7	Boise State	Aiken, S.C.	12 11	12 3	0 0	0
2 40	Lewis, Jourdan Luepke. Hunter	RB	5-10 6-1	190 245	8/31/1995 2/28/2000	/ R	Michigan North Dakota State	Detroit Mich. Spencer, Wisc.	11 12	3 0	0	1 0
70	Martin, Zack	G	6-4	315	11/20/1990	10	Notre Dame	Indianapolis, Ind.	11	11	0	1
84	McKeon, Sean	TE	6-5	255	12/28/1997	4	Michigan	Dudley, Mass.	9	0	0	0
24 97	Mukuamu, Israel Odighizuwa, Osa	S DT	6-4 6-2	215 294	11/28/1999 8/13/1998	3 3	South Carolina UCLA	Charlotte, N.C. Dayton, Ohio	9 12	0 12	0 0	3 0
11	Parsons, Micah	LB	6-3	250	5/26/1999	3	Penn State	Harrisburg, Pa.	12	12	Ö	ő
20	Pollard, Tony	RB	6-0	215	4/30/1997	5	Memphis	Memphis, Tenn.	12	12	0	0_
4 76	Prescott, Dak Richards, Asim	QB T	6-2 6-4	228 315	7/29/1993 10/2/2000	8 R	Mississippi State North Carolina	Haughton, La. Philadelphia, Pa.	12 6	12 0	0 0	0 6
10	Rush, Cooper	QB	6-3	224	11/21/1993	6	Central Michigan	Charlotte, Mich.	6	0	6	0
86	Schoonmaker, Luke	TE	6-5	255	9/28/1998	R	Michigan	Hamden, Conn,	12	0	Ō	0
37 44	Scott, Eric	DB LS	6-1 6-3	205 240	8/7/1998 5/19/1995	R	Southern Mississippi	Basehor, Kan.	0 12	0	0	<u>12</u>
58	Sieg, Trent Smith, Mazi	DT	6-3	328	6/16/2001	6 R	Colorado State Michigan	Eaton, Colo. Grand Rapids, Mich.	12	0	0	0
73	Smith, Tyler	G/T	6-5	320	4/3/2001	2	Tulsa	Fort Worth, Texas	10	10	Ō	2
77 78	Smith, Tyron	T T	6-5 6-6	307 320	12/12/1990 6/4/1997	13 4	Southern California Texas Tech	Moreno Valley, Calif. Cibolo, Texas	9 12	9 12	1 0	2 0
30	Steele, Terence Thomas, Juanyeh	S	6-1	215	6/24/2000	1	Georgia Tech	Niceville, Fla.	11	1	0	1
18	Tolbert, Jalen	WR	6-1	200	2/27/1999	2	South Alabama	Mobile, Ála.	12	5	Ö	0
9	Turpin, KaVontae	WR		155	8/2/1996	2	TCU Kanana Stata	Monroe, La.	11	0	0 0	1
42 91	Vaughn, Deuce Wheat, Tyrus	RB LB	5-5 6-2	180 263	11/2/2001 12/8/1999	R R	Kansas State Mississippi State	Round Rock, Texas Amite, La.	6 7	0	0	6 0
54	Williams, Sam	DE	6-4	262	3/31/1999	2	Mississippi	Montgomery, Ala.	12	0	0	0
6	Wilson, Donovan	S	6-0	205	2/21/1995	5	Texas A&M	Shreveport, La.	10	8	0	2
25	Wright, Nahshon	CB	6-4	200	9/23/1998	3	Oregon State	East Palo Alto, Calif.	7	0	0	0
PRACI 80	TICE SQUAD Billy-Johnson, Tyron	WR	6-1	195	1/8/1996	4	Oklahoma State	New Orleans, La.	0	0	0	0
64	Bostick, Earl	T		315	12/31/1998	R	Kansas	Barnwell, S.C.	0	0	0	Ö
17	Bryant, Martavis		6-4	210	12/20/1991	5	Clemson	Calhoun Falls, S.C.	0	0	0	0
31 16	Butler, Josh Cropper, Jalen	CB WR	6-0 5-11	186 180	11/25/1996 5/3/2001	R R	Michigan State Fresno State	Mesquite, Texas Parlier, Calif.	0 0	0 0	0 0	0 0
98	Davis Jr., Carl	NT	6-5	335	3/2/1992	9	lowa	Detroit, Mich.	0	0	0	0
34	Davis, Malik	RB	5-10	205	11/26/1998	2	Florida	Tamp, Fla.	1	Ö	Ö	0
48 46	Fant, Princeton	TE LB	6-2 6-2	250	3/11/1999	R	Tennessee	Nashville, Tenn.	1	0 0	0 0	0 0
57	Jefferson, Malik Johnson, Buddy	LB	6-2 6-2	245 240	11/15/1996 2/27/1999	4 2	Texas Texas A&M	Mesquite, TX Dallas, TX	3 0	0	0	0
51	Johnson, Durrell	DE	6-3	260	6/26/1998	R	Liberty	Baltimore, Md.	0	0	0	0
68	Pankey, Adam	G	6-5	307	2/2/1994	4	West Virginia	Hamilton, OH	0	0	0	0
94 27	Previlon, Willington Redwine, Sheldrick	DL DB	6-5 6-0	285 195	5/19/1997 11/6/1996	1 4	Rutgers Miami	Orange, NJ Miami, FL	0 1	0 0	0 0	0 0
65	Shepley, Dakoda	G	6-4	290	12/27/1994	3	British Columbia	Windsor, Ontario	Ö	Ö	0	Ö
RESER	VE/DESIGNATED FOR RETURN											
89	Hendershot, Peyton	TE	6-4	250	4/23/1999	2	Indiana	North Salem, Ind.	3	0	0	2
	VE/INJURED											
<b>75</b>	Ball, Josh	T	6-8	320	5/15/1998	3	Marshall	Fredericksburg, Va.	0	0	0	0
7 85	Diggs, Trevon Durden, David	CB WR	6-1 6-1	204 208	9/20/1998 12/26/1998	4 R	Alabama West Florida	Gaithersburg, Md. Midville, Ga.	2 0	2 0	0 0	0 0
93	Fehoko, Viliami	DE	6-4	283	12/20/1990	R	San Jose State	East Paolo Alto, Calif.	0	0	0	9
29	Goodwin, C.J.	CB	6-3	195	2/4/1990	8	California (PA)	Wheeling, W.V.	5	0	0	
35 81	Overshown, DeMarvion Stephens, John	LB TE	6-3 6-6	230 245	8/13/2000 9/23/1999	R R	Texas Louisiana-Lafayette	Arp, Texas Logansport, LA.	0 0	0 0	0 0	0 0
55	Vander Esch, Leighton	LB	6-4	255	2/8/1996	6	Boise State	Riggins, Idaho	5	5	0	0
79	Waletzko, Matt	T	6-8	320	12/15/1999	2	North Dakota	Cold Spring, Minn.	Ö	Ŏ	Ö	Ŏ
	ICE SQUAD/INJURED RESERVE									_		_
53	Price, Billy	0L	6-4	312	10/11/1994	6	Ohio State	Austintown, Ohio	0	0	0	0

# 2023 DALLAS COWBOYS NUMERICAL ROSTER

NO	NAME	DOO	шт	WT	405	EVD	0011505	HOW AGO	OD	00	DND	1.0
NO.	NAME	POS	HT	WT	AGE	EXP	COLLEGE	HOW ACQ	GP	GS	DNP	IA
2	Jayron Kearse Jourdan Lewis	S CB	6-4 5-10	227 190	29 28	8 7	Clemson Michigan	FA-'21 D3-'17	11 11	9 3	0 0	1 1
3	Brandin Cooks	WR	5-10	193	30	10	Oregon State	T(Hou)-'23	11	10	Ö	i
4	Dak Prescott	QB	6-2	228	30	8	Mississippi State	DÀb-'16	12	12	0	0
<u>5</u>	Bryan Anger Donovan Wilson	<u>Р</u> Ѕ	6-3 6-0	214 205	35 28	12 5	California Texas A&M	FA-'21 D6-'19	12 10	<u> </u>	0	
9	KaVontae Turpin	WR	5-7	155	27 27	2	TCU	UDFA-'22	11	0	0	1
10	Cooper Rush '	QB	6-3	224	30	6	Central Michigan	FA-'20	6	0	6	0
11	Micah Parsons	LB WR	6-3 6-1	250 205	24 27	3 6	Penn State	D1-'21 D3-'18	12 12	12 10	0 0	0 0
13 14	Michael Gallup Markguese Bell	LB	6-2	218	23	2	Colorado State Florida A&M	UDFA-'22	12	6	0	0
15	Trey Lance	QB	6-4	226	23	3	North Dakota State	T(SF)-'23	0	Ö	Ŏ	12
17	Brandon Aubrey	K	6-3	208	28	R	Notre Dame	FÀ-'23	12	0	0	0
18 19	Jalen Tolbert Noah Igbinoghene	WR CB	6-1 5-11	200 194	24 24	2 4	South Alabama Auburn	D3-'22 T(Mia)-'23	12 4	5 0	0 0	0 8
20	Tony Pollard	RB	6-0	215	26	5	Memphis	D4a-'19	12	12	0	0
21	Stephon Gilmore	CB	6-0	190	33	12	South Carolina	T(Ind)-'23	12	12	0	0
23 24	Rico Dowdle Israel Mukuamu	RB S	5-11 6-4	218 215	25 24	4 3	South Carolina South Carolina	UDFA-'20 D6b-'21	12 9	0 0	0 0	0 3
25	Nahshon Wright	CB	6-4	200	25	3	Oregon State	D3c-'21	7	0	0	0
26	DaRon Bland	CB	6-2	202	24	2	Fresno State	D5b-'22	12	10	0	0
28	Malik Hooker	S	6-1	215	27	7	Ohio State	FA-'21	12	12	0	0
30 32	Juanyeh Thomas Rashaan Evans	S LB	6-1 6-2	215 228	23 28	1 6	Georgia Tech Alabama	UDFA-'22 FA -'23	11 6	1 1	0 0	1 0
33	Damone Clark	LB	6-2	245	23	2	Louisiana State	D5c-'22	12	12	Ö	Ö
37	Eric Scott	DB	6-1	205	25	R	Southern Mississippi	D6a-'23	0	0	0	12
40	Hunter Luepke	RB	6-1	245	23	R	North Dakota State	UDFA-'23	12	0	0	0
42 44	Deuce Vaughn Trent Sieg	RB LS	5-5 6-3	180 240	22 28	R 6	Kansas State Colorado State	D6b-'23 FA-'23	6 12	0	0 0	6 0
54	Sam Williams	DE	6-4	262	24	2	Mississippi	D2-'22	12	0	0	0
56	Dante Fowler	DE	6-3	250	29	8	Florida	UFA '23	12	0	0	0
58	Mazi Smith	DT	6-3	328	22	R	Michigan	D1-'23	12	0	0	0
63 66	Tyler Biadasz T.J. Bass	C G	6-4 6-4	316 315	26 24	4 R	Wisconsin Oregon	D4b-'20 UDFA-'23	11 12	11 1	0 0	1 0
67	Brock Hoffman	Č	6-4	315	24	1	Virginia Tech	FA-'22	12	i	Ö	Ö
70	Zack Martin	G	6-4	315	33	10	Notre Dame	D1-'14	11	11	0	1
71	Chuma Edoga	OL C/T	6-4	315	26	5	Southern California	UFA-'23	12	5	0	0
73 76	Tyler Smith Asim Richards	G/T T	6-5 6-4	320 315	22 23	2 R	Tulsa North Carolina	D1-'22 D5-'23	10 6	10 0	0	2 6
77	Tyron Smith	Τ̈́	6-5	307	32	13	Southern California	D1-'11	ğ	9	ĭ	2
78	Terence Steele		6-6	320	26	4	Texas Tech	UDFA-'20	12	12	0	0
83 84	Jalen Brooks Sean McKeon	WR TE	6-1 6-5	203 255	23 25	R 4	South Carolina Michigan	D7-'23 UDFA-'20	5 9	0 0	0	7 0
86	Luke Schoonmaker	ΤÉ	6-5	255	25 25	R	Michigan	D2-'23	12	0	0	0
87	Jake Ferguson	ŤĒ	6-5	252	24	2	Wisconsin	D4-'22	12	11	Ŏ	Ŏ
88	CeeDee Lamb	WR	6-2	197	24	4	Oklahoma	D1-20	12	12	0	0
90 91	DeMarcus Lawrence Tyrus Wheat	DE LB	6-3 6-2	254 263	31 23	10 R	Boise State Mississippi State	D2-'14 UDFA-'23	12 7	12 0	0 0	0 0
92	Dorance Armstrong	DE	6-3	270	26	6	Kansas	D4a-'18	, 12	0	0	Ö
95	Johnathan Hankins	DT	6-3	325	31	11	Ohio State	T(LV)-'22	12	12	0	0
96	Neville Gallimore	DT	6-2	315	26	4	Oklahoma	D3-'20	12	0	0	0
97 99	Osa Odighizuwa Chauncey Golston	DT DE	6-2 6-5	294 285	25 25	3 3	UCLA Iowa	D3a-'21 D3b-'21	12 12	12 3	0 0	0 0
	CE SQUAD	DL	0 0	200	20	3	lowa	D30 Z1	12	3	U	U
16	Jalen Cropper	WR	5-11	180	22	R	Fresno State	UDFA-'23	0	0	0	0
17	Martavis Bryant	WR	6-4	210	31	5	Clemson	FA-'23	ŏ	Ö	Ŏ	Ŏ
27	Sheldrick Redwine	DB	6-0	195	27	4	Miami	FA-22	1	0	0	0
31 34	Josh Butler Malik Davis	CB RB	6-0 5-10	186 205	27 25	R 2	Michigan State Florida	FA-'23 UDFA-'22	0	0 0	0 0	0 0
46	Malik Jefferson	LB	6-2	245	27	4	Texas	FA-22	3	0	0	0
48	Princeton Fant	TE	6-2	250	24	R	Tennessee	UDFA-'23	1	Ō	Ö	0
51	Durrell Johnson	DE	6-3	260	25	R	Liberty	UDFA-'23	0	0	0	0
57 64	Buddy Johnson Earl Bostick	LB T	6-2 6-6	240 315	24 24	2 R	Texas A&M Kansas	FA '23 UDFA-'23	0 0	0 0	0 0	0 0
65	Dakoda Shepley	G	6-4	290	28	3	British Columbia	FA-'23	0	0	0	0
68	Adam Pankey	G	6-5	307	29	4	West Virginia	FA-23	Ö	Ō	Ö	0
80	Tyron Billy-Johnson	WR	6-1	195	27	4	Oklahoma State	FA-'23	0	0	0	0
94 98	Willington Previlon Carl Davis Jr.	DL NT	6-5 6-5	285 335	26 31	1 9	Rutgers Iowa	FA-'23 FA-'23	0 0	0 0	0 0	0
	E/DESIGNATED FOR RETURN	141	0 0	500	01	,	.5114	17. 20	U	J	U	J
89	Peyton Hendershot	TE	6-4	250	24	2	Indiana	UDFA-'22	3	0	0	2
	E/INJURED					_		<b></b>	ŭ	-	•	-
7	Trevon Diggs	СВ	6-1	204	25	4	Alabama	D2-'20	2	2	0	0
29	C.J. Goodwin	CB	6-3	195	33	8	California (PA)	PS(Cin)-'18	5	0	0	0
35	DeMarvion Overshown	LB	6-3	230	23	R	Texas	D3-123	0	0	0	0
55 75	Leighton Vander Esch Josh Ball	LB T	6-4 6-8	255 320	27 25	6 3	Boise State Marshall	D1-'18 D4b-'21	5 0	5 0	0 0	0 0
<del>73</del> 79	Matt Waletzko	<del>'</del>	6-8	320	23	2	North Dakota	D5a-'22	0	0	0	0
81	John Stephens	TE	6-6	245	24	R	Louisiana-Lafayette	UDFA-'23	Ö	Ō	Ö	0
85	David Durden	WR	6-1	208	24	R	West Florida	UDFA-'23	0	0	0	0
93	Viliami Fehoko	DE	6-4	283	23	R	San Jose State	D4-'23	0	0	0	9
PRACTIO 53	CE SQUAD/INJURED RESERVE Billy Price	0L	6-4	312	29	6	Ohio State	FA-'23	0	0	0	0
00	Diny i fice	UL	U- <del>4</del>	012	23	J	Onto State	17. 20	U	U	U	U

# 2023 DALLAS COWBOYS POSITIONAL ROSTER

NO.	NAME	POS.	HT.	WT.	AGE	EXP.	COLLEGE	HOW ACQ.
				QUARTERB	ACKS (3)			
4	Dak Prescott	QB	6-2	228	30	8	Mississippi State	D4b-'16
10	Cooper Rush	QB	6-3	224	30	6	Central Michigan	FA-'20
15	Trey Lance	QB	6-4	226	23	3	North Dakota State	T(SF)-'23
	,			RUNNING E	ACKS (4)			
20	Tony Pollard	RB	6-0	215	26	5	Memphis	D4a-'19
23	Rico Dowdle	RB	5-11	218	25	4	South Carolina	UDFA-'20
40	Hunter Luepke	RB	6-1	245	23	R	North Dakota State	UDFA-'23
42	Deuce Vaughn	RB	5-5	180	22	R	Kansas State	D6b-'23
				WIDE RECE				
3	Brandin Cooks	WR	5-10	193	30	10	Oregon State	T(Hou)-'23
9	KaVontae Turpin	WR	5-7	155	27	2	TCU	UDFA-'22
13	Michael Gallup	WR	6-1	205	27	6	Colorado State	D3-'18
18	Jalen Tolbert	WR	6-1	200	24	2	South Alabama	D3-'22
83	Jalen Brooks	WR	6-1	203	23	R	South Carolina	D7-'23
88	CeeDee Lamb	WR	6-2	197	24	4	Oklahoma	D1-20
				TIGHT EI				
84	Sean McKeon	TE	6-5	255	25	4	Michigan	UDFA-'20
86	Luke Schoonmaker	TE	6-5	255	25	R	Michigan	D2-'23
87	Jake Ferguson	TE	6-5	252	24	2	Wisconsin	D4-'22
				OFFENSIVE	ELINE (9)			
63	Tyler Biadasz	С	6-4	316	26	4	Wisconsin	D4b-'20
66	T.J. Bass	G	6-4	315	24	R	Oregon	UDFA-'23
67	Brock Hoffman	С	6-4	315	24	1	Virginia Tech	FA-'22
70	Zack Martin	G	6-4	315	33	10	Notre Dame	D1-'14
71	Chuma Edoga	OL	6-4	315	26	5	Southern California	UFA-'23
73	Tyler Smith	G/T	6-5	320	22	2	Tulsa	D1-'22
76	Asim Richards	Ţ	6-4	315	23	R	North Carolina	D5-'23
77 70	Tyron Smith	T T	6-5 6-6	307 320	32 26	13 4	Southern California	D1-'11
78	Terence Steele	•	0-0			4	Texas Tech	UDFA-'20
- 1	0 14818	DE.	6.4	DEFENSIVE		0		Do loo
54	Sam Williams	DE DE	6-4 6-3	262 250	24 29	2	Mississippi	D2-'22
56	Dante Fowler	DT	6-3 6-3	328	29	8 R	Florida	UFA '23
58 90	Mazi Smith DeMarcus Lawrence	DE	6-3	254	31	10	Michigan Boise State	D1-'23 D2-'14
92	Dorance Armstrong	DE	6-3	270	26	6	Kansas	D4a-'18
95	Johnathan Hankins	DT	6-3	325	31	11	Ohio State	T(LV)-'22
96	Neville Gallimore	DT	6-2	315	26	4	Oklahoma	D3-'20
97	Osa Odighizuwa	DT	6-2	294	25	3	UCLA	D3a-'21
99	Chauncey Golston	DE	6-5	285	25	3	lowa	D3b-'21
				LINEBAC	(ERS (5)			
11	Micah Parsons	LB	6-3	250	24	3	Penn State	D1-'21
14	Markquese Bell	LB	6-2	218	23	2	Florida A&M	UDFA-'22
32	Rashaan Evans	LB	6-2	228	28	6	Alabama	FA -'23
33	Damone Clark	LB	6-2	245	23	2	Louisiana State	D5c-'22
91	Tyrus Wheat	LB	6-2	263	23	R	Mississippi State	UDFA-'23
				DEFENSIVE E	BACKS (11)			
1	Jayron Kearse	S	6-4	227	29	8	Clemson	FA-'21
2	Jourdan Lewis	СВ	5-10	190	28	7	Michigan	D3-'17
6	Donovan Wilson	S	6-0	205	28	5	Texas A&M	D6-'19
19	Noah Igbinoghene	СВ	5-11	194	24	4	Auburn	T(Mia)-'23
21	Stephon Gilmore	СВ	6-0	190	33	12	South Carolina	T(Ind)-'23
24	Israel Mukuamu	S	6-4	215	24	3	South Carolina	D6b-'21
25	Nahshon Wright	СВ	6-4	200	25	3	Oregon State	D3c-'21
26	DaRon Bland	СВ	6-2	202	24	2	Fresno State	D5b-'22
28	Malik Hooker	S	6-1	215	27	7	Ohio State	FA-'21
30	Juanyeh Thomas	S	6-1 6-1	215	23	1	Georgia Tech	UDFA-'22
37	Eric Scott	DB	6-1	205	25	R	Southern Mississippi	D6a-'23
				SPECIALI				
5	Bryan Anger	P	6-3	214	35	12	California	FA-'21
	Brandon Aubrey	K	6-3	208	28	R	Notre Dame	FA-'23
17 44	Trent Sieg	LS	6-3	240	28	6	Colorado State	FA-'23

# HOW THE COWBOYS WERE BUILT/CONTRACT STATUS

YEAR	DRAFT PICKS (35)	FREE AGENTS (19)	COLLEGE FREE AGENTS (17)	TRADES/WAIVERS (5)	PRACTICE SQUAD (1)
2011	T. Smith (1st)				
2014	Z. Martin (1st) D. Lawrence (2nd)				
2016	D. Prescott (4th)				
2017	J. Lewis (3rd)				
2018	L. Vander Esch (1st) * M. Gallup (3rd) D. Armstrong (4th)				C. Goodwin (PS Cin -'18) *
2019	T. Pollard (4th) D. Wilson (6th)				
2020	C. Lamb (1st) T. Diggs (2nd) * N. Gallimore (3rd) T. Biadasz (4th-b)	C. Rush (FA-'20)	R. Dowdle (UDFA-'20) S. McKeon (UDFA-'20) T. Steele (UDFA-'20)		
2021	M. Parsons (1st) O. Odighizuwa (3rd-a) C. Golston (3rd-b) N. Wright (3rd-c) J. Ball (4th-b) * I. Mukuamu (6th-b)	B. Anger (FA-'21) M. Hooker (FA-'21) J. Kearse (FA-'21)			
2022	T. Smith (1st) S. Williams (2nd) J. Tolbert (3rd) J. Ferguson (4th) D. Bland (5th) D. Clark (5th) M. Waletzko (5th) *	D. Fowler (UFA '23) B. Hoffman (FA-'22) M. Jefferson (FA-22) ^ S. Redwine (FA-22) ^	M. Bell (UDFA-'22) M. Davis (UDFA-'22) ^ J. Thomas (UDFA-'22) K. Turpin (UDFA-'22)	J. Hankins (T LV -'22)	
2023	M. Smith (1st) L. Schoonmaker (2nd) D. Overshown (3rd) * V. Fehoko (4th) * A. Richards (5th) E. Scott (6th) D. Vaughn (6th) J. Brooks (7th)	B. Aubrey (FA-'23) T. Billy-Johnson (FA-'23) ^ M. Bryant (FA-'23) ^ J. Butler (FA-'23) ^ C. Davis Jr. (FA-'23) ^ C. Edoga (UFA-'23) R. Evans (FA-'23) B. Johnson (FA '23) ^ A. Pankey (FA-23) ^ D. Shepley (FA-'23) ^ T. Sieg (FA-'23)	T. Bass (UDFA-'23) E. Bostick (UDFA-'23) ^ J. Cropper (UDFA-'23) ^ D. Durden (UDFA-'23) * P. Fant (UDFA-'23) ^ D. Johnson (UDFA-'23) ^ H. Luepke (UDFA-'23) W. Previlon (FA-'23) ^ J. Stephens (UDFA-'23) * T. Wheat (UDFA-'23)	B. Cooks (T Hou -'23) S. Gilmore (T Ind -'23) N. Igbinoghene (T Mia -'23) T. Lance (T SF -'23)	

**Key:** \* Reserve/Injured, ^ Practice Squad

	CONTRACT STATUS									
PLAYER	SIGNED THROUGH	PLAYER	SIGNED THROUGH	PLAYER	SIGNED THROUGH					
Bryan Anger	2024	Dante Fowler	2023	Micah Parsons	2024					
	2023	Neville Gallimore	2023	Tony Pollard	2023					
	2025	Michael Gallup	2026	Dak Prescott	2024					
Josh Ball *	2024	Stephon Gilmore		Willington Previlon *	2023					
T.J. Bass	2025	Chauncey Golston		Sheldrick Redwine *	2023					
Markquese Bell	2024	C.J. Goodwin *		Asim Richards	2026					
Tyler Biadasz	2023	Johnathan Hankins	2023	Cooper Rush	2024					
	2023	Peyton Hendershot	2024	Luke Schoonmaker						
	2025	Brock Hoffman		Eric Scott	2026					
Earl Bostick *	2023	Malik Hooker	2026	Dakoda Shepley *	2023					
Jalen Brooks	2026	Noah Igbinoghene	2023	Trent Sieg	2023					
Martavis Bryant *	2023	Malik Jefferson *		Mazi Smith	2026					
Josh Butler ^	2023	Buddy Johnson *	2023	Tyler Smith	2025					
Damone Clark	2025	Durrell Johnson *	2023	Tyron Smith						
Brandin Cooks	2024	Jayron Kearse	2023	Terence Steele	2028					
Jalen Cropper *	2023	CeeDee Lamb		John Stephens *						
Carl Davis Jr. ^		Trey Lance	2024	Juanyeh Thomas						
Malik Davis *	2023	DeMarcus Lawrence		Jalen Tolbert	2025					
Trevon Diggs *	2028	Jourdan Lewis	2023	KaVontae Turpin	2024					
	2023	Hunter Luepke	2025	Leighton Vander Esch *	2024					
David Durden *	2025	Zack Martin	2024	Deuce Vaughn	2026					
Chuma Edoga	2023	Sean McKeon	2023	Matt Waletzko *	2025					
	2023	Israel Mukuamu	2024	Tyrus Wheat	2024					
Princeton Fant *	2023	Osa Odighizuwa	2024	Sam Williams						
Viliami Fehoko *	2026	DeMarvion Overshown *	2026	Donovan Wilson	2025					
Jake Ferguson	2025	Adam Pankey *	2023	Nahshon Wright	2024					

### 2023 DALLAS COWBOYS CONTRACT ANALYSIS

	OFFENSE	2023	2024	2025	2026	2027	2028	2029
	Lance, Trey			OPTION	UFA			
OB B	Prescott, Dak			UFA				
	Rush, Cooper			UFA				
	Dowdle, Rico		UFA					
RB	Luepke, Hunter				RFA	UFA		
~	Pollard, Tony		UFA					
	Vaughn Deuce					UFA		
	Brooks, Jalen					UFA		
	Cooks, Brandin			UFA				
~	Durden, David (IR)*				RFA	UFA		
WR	Gallup, Michael					UFA		
	Lamb, CeeDee		OPTION	UFA				
	Tolbert, Jalen				UFA			
	Turpin, KaVontae			RFA	UFA			
	Ferguson, Jake				UFA			
ш	Hendershot, Peyton (IR)*			RFA	UFA			
<b>=</b>	McKeon, Sean		UFA					
_	Schoonmaker, Luke					UFA		
	Stephens, John (IR)*				RFA	UFA		
	Ball, Josh (IR)*			UFA				
	Bass, T.J.				RFA	UFA		
	Biadasz, Tyler		UFA					
	Edoga, Chuma		UFA					
	Hoffman, Brock			ERFA	RFA	UFA		
ō	Martin, Zack			UFA				
-	Richards, Asim					UFA		
	Smith, Tyler				OPTION	UFA		
	Smith, Tyron		UFA					
	Steele, Terence							UFA
	Waletzko, Matt (IR)*				UFA			

	DEFENSE	2023	2024	2025	2026	2027	2028	2029
	Armstrong, Dorance		UFA					
	Fehoko, Viliami (IR)*		UFA			UFA		
	Fowler, Dante		UFA			UFA		
	Gallimore, Neville		UFA					
	Golston, Chauncey		01 A	UFA				
ᆸ	Hankins, Johnathan		UFA	01 A				
	Lawrence, DeMarcus		<u> </u>	UFA				
	Odighizuwa, Osa			UFA				
	Smith, Mazi					OPTION	UFA	
	Williams, Sam				UFA	<u> </u>		
	Bell, Markquese			RFA	UFA			
	Clark, Damone				UFA			
	Evans, Rashaan		UFA					
ı m	Overshown, DeMarvion (IR)*					UFA		
-	Parsons, Micah			OPTION	UFA			
	Vander Esch, Leighton (IR)*			UFA				
	Wheat, Tyrus			ERFA	RFA	UFA		
	Bland, DaRon				UFA			
	Diggs, Trevon (IR)*							UFA
	Gilmore, Stephon		UFA					
	Goodwin, C.J. (IR)*		UFA					
	Hooker, Malik					UFA		
۱	Igbinoghene, Noah		UFA					
DB	Kearse, Jayron		UFA					
_	Lewis, Jourdan		UFA					
	Mukuamu, Israel			UFA				
	Scott, Eric					UFA		
	Thomas, Juanyeh			RFA	UFA			
	Wilson, Donovan				UFA			
	Wright, Nahshon			UFA				

	SPECIAL TEAMS	2023	2024	2025	2026	2027	2028	2029
	Anger, Bryan			UFA				
	Aubrey, Brandon				RFA	UFA		
	Sieg. Trent		UFA					

Player is under contract for season
Player will be an exclusive rights free agent
Player will be an unrestricted free agent
Player will be a restricted free agent
Player has a club option available

### WHEN BUILT AND WHEN THEY GOT TO THE COWBOYS

1st Round (14)

[9] Tyron Smith (2011)
[10] Stephon Gilmore (2012-BUF)
[16] Zack Martin (2014)
[20] Brandin Cooks (2014-NO)
[3] Dante Fowler (2015-JAX)
[15] Malik Hooker (2017-IND)
[19] Leighton Vander Esch (2018)\*
[22] Rashaan Evans (2018-TEN)
[17] CeeDee Lamb (2020)
[30] Noah Igbinoghene (2020-MIA)
[31] Trey Lance (2021-SF)
[12] Micah Parsons (2021)
[24] Tyler Smith (2022)

[24] Tyler Smith (2022) [26] Mazi Smith (2023)

2nd Round (5)

[49] Johnathan Hankins (2013-NYG)

[34] DeMarcus Lawrence (2014) [51] Trevon Diggs (2020)\* [56] Sam Williams (2022)

[58] Luke Schoonmaker (2023)

3rd Round (12)

[70] Bryan Anger (2012-JAX) [90] Carl Davis Jr. (2015-BAL)^ [92] Jourdan Lewis (2017)

[92] Jourdan Lewis (2017)
[78] Malik Jefferson (2018-CIN)^
[81] Michael Gallup (2018)
[92] Chuma Edoga (2019-NYJ)
[82] Neville Gallimore (2020)
[75] Osa Odighizuwa (2021)
[84] Chauncey Golston (2021)
[99] Nahshon Wright (2021)
[88] Jalen Tolbert (2022)
[90] DeMarvion Overshown (2023)\*

4th Round (10)

4th Round (10)
[118] Martavis Bryant (2014-PIT)^
[135] Dak Prescott (2016)
[116] Dorance Armstrong (2018)
[119] Sheldrick Redwine (2019-CLE)^
[128] Tony Pollard (2019)
[146] Tyler Biadasz (2020)

[138] Josh Ball (2021)\* [140] Buddy Johnson (2021-PIT)^ [129] Jake Ferguson (2022) [129] Viliami Fehoko (2023)\*

**5th Round (4)** [155] Matt Waletzko (2022)\*

[167] DaRon Bland (2022) [176] Damone Clark (2022)

[169] Asim Richards (2023)

6th Round (4)

[213] Donovan Wilson (2019) [227] Israel Mukuamu (2021)

[178] Eric Scott (2023)

[212] Deuce Vaughn (2023)

**7th Round (2)** [244] Jayron Kearse (2016-MIN) [244] Jalen Brooks (2023)

Undrafted (24) C.J. Goodwin (2014-PIT)\* Cooper Rush (2017)

Trent Sieg (2018)
Tyron Billy-Johnson (2019)^
Rico Dowdle (2020)

Sean McKeon (2020) Willington Previlon (2020)^

Terence Steele (2020) Markquese Bell (2022) Malik Davis (2022)

Malik Davis (2022)<sup>A</sup>
Brock Hoffman (2022)
Juanyeh Thomas (2022)
KaVontae Turpin (2022)
Brandon Aubrey (2023)
T.J. Bass (2023)
Earl Bostick (2023)<sup>A</sup>
Josh Butler (2023)<sup>A</sup>

Jalen Cropper (2023)<sup>^</sup> David Durden (2023)\* Princeton Fant (2023)<sup>^</sup>

Durrell Johnson (2023)\* Hunter Luepke (2023) John Stephens (2023)\* Tyrus Wheat (2023)

Key: \* Reserve/Injured, ^ Practice Squad

2011 (1) Tyron Smith, Round 1

2014 (2) Zack Martin, Round 1 DeMarcus Lawrence, Round 2

Dak Prescott, Round 4

Jourdan Lewis, Round 3

Leighton Vander Esch, Round 1\* Michael Gallup, Round 3 Dorance Armstrong, Round 4 C.J. Goodwin, Practice Squad (CIN)\*

Tony Pollard, Round 4 Donovan Wilson, Round 6

CeeDee Lamb, Round 1 Trevon Diggs, Round 2\* Neville Gallimore, Round 3 Tyler Biadasz, Round 4 Rico Dowdle, UDFA Sean McKeon, UDFA Cooper Rush, FA Terence Steele, UDFA

### WHEN THEY GOT TO THE COWBOYS

**2021 (9)** Micah Parsons, Round 1 Chauncey Golston, Round 3 Osa Odighizuwa, Round 3 Nahshon Wright, Round 3 Josh Ball, Round 4\* Israel Mukuamu, Round 6 Bryan Anger, FA Málik Hooker, FA Jayron Kearse, FA

**2022 (16)** Tyler Smith, Round 1 Sam Williams, Round 2 Jalen Tolbert, Round 3 Jake Ferguson, Round 4 DaRon Bland, Round 5 Damone Clark, Round 5 Matt Waletzko, Round 5\* Markquese Bell, UDFA Malik Davis, UDFA^ Dante Fowler, UFA Johnathan Hankins, Trades (LV) Brock Hoffman, FA Malik Jefferson, FA<sup>^</sup> Sheldrick Redwine, FA<sup>^</sup> Juanyeh Thomas, UDFA KaVontae Turpin, UDFA

2023 (31)

Mazi Smith, Round 1 Luke Schoonmaker, Round 2 DeMarvion Overshown, Round 3\* Viliami Fehoko, Round 4\* Asim Richards, Round 5 Eric Scott, Round 6 Deuce Vaughn, Round 6 Jalen Brooks, Round 7
Brandon Aubrey, FA
T.J. Bass, UDFA
Tyron Billy-Johnson, FA^
Earl Bostick, UDFA^ Martavis Bryant, FA<sup>^</sup> Josh Butler, FA Brandin Cooks, Trades (HOU) Jalen Cropper, UDFA<sup>^</sup> Carl Davis Jr., FA

David Durden, UDFA\* Chuma Edoga, UFA (ATL) Rashaan Evans, FA Princeton Fant, UDFA<sup>^</sup> Stephon Gilmore, Trades (IND)

Stepnon Gilmore, Trades (IND)
Noah Igbinoghene, Trades (MIA)
Buddy Johnson, FA^
Durrell Johnson, UDFA^
Trey Lance, Trades (SF)
Hunter Luepke, UDFA
Willington Previlon, UDFA^
Trent Sieg, FA

John Stephens, UDFA\* Tyrus Wheat, UDFA



### 2023 TRANSACTIONS BY DATE

- Jan. 23..... Signed Dontario Drummond, Brock Hoffman, Alec Lindstrom, Sheldrick Redwine and Juanyeh Thomas to the Reserve/ Futures list.
- Jan. 24 ..... Signed Tyler Coyle to the Reserve/Futures list.
- Jan. 25..... Signed Antonio Callaway, Dennis Houston and Alex Taylor to the Reserve/Futures list.
- Jan. 26..... Signed Isaac Alarcon and Seth Green to the Reserve/Futures list.
- Feb. 8...... Signed Malik Jefferson to the Reserve/Futures list.
- Feb. 22..... Signed Tristan Vizcaino.
- Feb. 24..... Named Jeff Blasko as Run Game Coordinator/RB coach, Ramon Chinyoung as Quality Control/Asst. OL coach, Ryan Feder as Game Management/Off. Assistant, Sharrif Floyd as Quality Control/Asst. DL coach, Will Harriger as Quality Control/ Off. Assistant, Chase Haslett as Asst. Tight Ends coach, Cannon Matthews as Asst. Defensive Backs coach, Pete Ohnegian as Quality Control/Def. Assistant coach, Brian Schottenheimer as Offensive Coordinator, Mike Solari as Offensive Line coach, Darian Thompson as Quality Control/Asst. LB coach and Scott Tolzien as Quarterbacks coach.
- March 6.... Placed the franchise tag on **Tony Pollard**.

  March 14.. Re-signed **Leighton Vander Esch** and **Donovan Wilson** and acquired **Stephon Gilmore** in a trade with Indianapolis.
- March 15.. Released Ezekiel Elliott.
- March 17.. Re-signed C.J. Goodwin and Cooper Rush.
- March 18.. Acquired **Brandin Cooks** in a trade with Houston.
- March 21. Signed Rico Dowdle, Chuma Edoga and Ronald Jones.
- March 22.. Signed Dante Fowler, Takk McKinley and Trent Sieg.
- March 23.. Signed **Tony Pollard** to the franchise tag.
- April 4...... Signed **Johnathan Hankins**. April 27 ..... Drafted **Mazi Smith**.
- April 28 ..... Drafted Luke Schoonmaker and DeMarvion Overshown.
- April 29 ..... Drafted Viliami Fehoko, Asim Richards, Eric Scott, Deuce Vaughn and Jalen Brooks.
- May 12......Signed Jose Barbon, T.J. Bass, Earl Bostick, Jalen Brooks, Myles Brooks, Jalen Cropper, David Durden, Princeton Fant, Viliami Fehoko, Durrell Johnson, Isaiah Land, Hunter Luepke, D'Angelo Mandell, DeMarvion Overshown, Asim Richards, Luke Schoonmaker, Eric Scott, Mazi Smith, John Stephens, Deuce Vaughn and Tyrus Wheat.
- June 5...... Waived Antonio Callway and signed Tyron Johnson.
- June 7......Signed Ben Banogu.
  June 9......Waived Takk McKinley.
- July 6 ...... Signed Brandon Aubrey.
- July 25 ...... Placed Jourdan Lewis on Active/PUP and Luke Schoonmaker on Active/NFI, signed Josh Butler. Signed Trevon Diggs to a fiveyear extension.
- August 5 ... Signed Malik Hooker to a three-year extension.
- August 7 ... Released Tristan Vizcaino and activated Luke Schoonmaker from Active/NFI.
- August 26 . Acquired **Trey Lance** in a trade with San Francisco.
- August 29 .Released Isaac Alarcon, Ben Banogu, Jose Barbon, Tyron Billy-Johson, Quinton Bohanna, Earl Bostick, Myles Brooks, Josh Butler, Jabril Cox, Tyler Coyle, Jalen Cropper, Malik Davis, Dontario Drummond, Chuma Edoga, Princeton Fant, Matt Farniok, Simi Fehoko, C.J. Goodwin, Seth Green, Will Grier, Brock Hoffman, Dennis Houston, Malik Jefferson, Durrell Johnson, Isaiah Land, Alec Lindstrom, D'Angelo Mandell, Sean McKeon, Sheldrick Redwine, Trent Sieg, Alex Taylor-Prioleau and Tyrus Wheat. Placed Josh Ball, David Durden, DeMarvion Overshown and John Stephens on Reserve/Injured. Traded Kelvin Joseph to Miami and acquired Noah Igbinoghene.
- August 30 Signed Tyron Billy-Johnson, Earl Bostick, Josh Butler, Jalen Cropper, Malik Davis, Princeton Fant, C.J. Goodwin, Brock Hoffman, Malik Jefferson, Durrell Johnson, Sean McKeon, Sheldrick Redwine, Alex Taylor-Prioleau and Tyrus Wheat to the practice squad. Placed Matt Waletzko and Nahshon Wright on Reserve/Injured and signed Chuma Edoga and Trent Sieg to the active roster.
- August 31 . Signed Sean Harlow and Willington Previlon to the practice squad.
- Sept. 4 ..... Signed **Terence Steele** to a five-year extension.
- Sept. 18 .... Released Ronald Jones.
- Sept. 23 .... Placed Trevon Diggs on Reserve/Injured and signed C.J. Goodwin to the active roster.
- Sept. 27 .... Signed **Billy Price** to the practice squad. Sept. 28 .... Released **Devin Harper**.
- Sept. 30 .... Signed **Brock Hoffman** to the active roster.
- Oct. 3 ...... Signed Mikel Jones to the practice squad.
- Oct. 12 ...... Placed Peyton Hendershot on Reserve/Injured, signed Sean Mckeon to the active roster and signed Rashaan Evans to the practice squad. Designated Nahshon Wright for return to practice.
- Oct. 16 ...... Placed C.J. Goodwin and Leighton Vander Esch on Reserve/Injured, activated Nahshon Wright from Reserve/Injured and signed Tyrus Wheat to the active roster from the practice squad.
- Oct. 22 ..... Released Mikel Jones and Alex Taylor-Prioleau.
- Oct. 23 ..... Signed Chris Glaser, Buddy Johnson, Adam Pankey and Eric Saubert to the practice squad.
- Oct. 31 ..... Signed **Dakoda Shepley** to the practice squad.
- Nov. 8...... Signed Martavis Bryant to the practice squad.
- Nov. 15......Placed Billy Price on Practice Squad Reserve/Injured.
- Nov. 16..... Signed Carl Davis to the practice squad.
- Nov. 18..... Signed Rashaan Evans from the practice squad to the active roster and placed Viliami Fehoko on Reserve/Injured.



### **2023 TRANSACTIONS BY PLAYER** ALARCON, Isaac - T ELLIOTT. Ezekiel - RB JONES. Mikel - LB 1/26.....Signed as a Reserve/Future 3/15.....Released 10/3......Signed to practice squad 8/29.....Released EVANS, Rashaan - LB 10/22.....Released AUBREY, Brandon - K 10/12..... Signed to practice squad JONES, Ronald - RB 11/18.....Signed to active roster 3/21.....Signed 7/6.....Signed BALL, Josh - G/T FANT, Princeton - TE 8/29......Placed on Reserve/Suspended 8/29......Placed on Reserve/Injured 5/12.....Signed 9/18.....Released 8/29.....Released BANOGU. Ben - DE LANCE, Trey - QB 8/30...... Signed to practice squad 8/26.....Acquired via trade 6/7.....Signed 8/29.....Released FARNIOK, Matt - G LAND, Isaiah - LB 8/29......Released **FEDER**, **Ryan** BARBON, Jose - WR 5/12.....Signed 8/29.....Released 5/12.....Signed LEWIS, Jourdan - CB 8/29.....Released 2/24......Named Game Management/Off. Assistant FEHOKO, Simi - WR BASS, T.J. - G 7/25......Placed on Active/PUP 5/12.....Signed 8/29.....Released LINDSTROM, Alec - C **BILLY-JOHNSON, Tyron - WR** FEHOKO, Viliami - DE 1/23......Signed as a Reserve/Future 4/29...... Drafted in the fourth round 8/29.....Released 6/5.....Signed 8/29.....Released 11/18.....Placed on Reserve/Injured LUEPKE, Hunter - FB 8/30......Signed to practice squad FLOYD, Sharrif 5/12.....Signed 2/24......Named Quality Control/Asst. DL Coach MANDELL, D'Angelo - CB BLASKO, Jeff 2/24......Named Run Game Coordinator/RB Coach FOWLER, Dante - DE 5/12.....Signed BOSTICK, Earl - T 8/29.....Released 3/22.....Signed 5/12.....Signed GILMORE, Stephon - CB **MATTHEWS. Cannon** 8/29.....Released 3/14......Acquired in trade with Indianapolis 2/24......Named Asst. Defensive Backs Coach 8/30......Signed to practice squad GLASER, Chris - G McKEON, Sean - TE BROOKS, Jalen - WR 10/23..... Signed to practice squad 8/29.....Released 4/29...... Drafted in the seventh round GOODWIN, C.J. - CB 8/30......Signed to practice squad 10/12.....Signed to active roster **BROOKS**, Myles - CB 3/17.....Signed 8/29.....Released McKINLEY, Takk - DE 5/12.....Signed 8/30...... Signed to practice squad 8/29.....Released 3/22.....Signed **BRYANT, Martavis - WR** 9/23......Signed 6/9.....Released 10/16..... Placed on Reserve/Injured **OHNEGIAN, Pete** 11/8......Signed to practice squad BUTLER, Josh - CB GREEN, Seth - TE 2/24......Named Quality Control/Def. Assistant OVERSHOWN, DeMarvion - LB 7/25.....Signed 1/26......Signed as a Reserve/Future 8/29.....Released 8/29.....Released 4/28......Drafted in the third round 8/30......Signed to practice squad GRIER, Will - QB 8/29......Placed on Reserve/Injured CALLWAY, Antonio - WR PANKEY, Adam - G 8/29.....Released 1/25.....Signed as a Reserve/Future HANKINS, Johnathan - DT 10/23..... Signed to practice squad 6/5.....Released POLLARD, Tony - RB 4/4.....Signed CHINYOUNG, Ramon HARLOW, Sean - G 3/6.....Designated franchise tag player 2/24......Named Quality Control/Asst. OL Coach 8/31......Signed to practice squad 3/23......Signed franchise tag HARPER, Devin - LB PREVILON, Willington - DT COOKS, Brandin - WR 8/31......Signed to practice squad PRICE, Billy - C 3/18......Acquired in trade with Houston 9/28.....Released HARRIGER, WIII COX, Jabril - LB 2/24......Named Quality Control/Off. Assistant 8/29.....Released 9/27.....Signed to practice squad 11/15.....Placed on Practice Squad Reserve/Injured COYLE, Tyler - S **HASLETT**, Chase 2/24......Named Assistant Tight Ends Coach 1/24......Signed as a Reserve/Future **REDWINE, Sheldrick - DB** 8/29.....Released **HENDERSHOT, Peyton - TE** 1/23......Signed as a Reserve/Future CROPPER, Jalen - WR 10/12.....Placed on Reserve/Injured 8/29.....Released 5/12.....Signed HOFFMAN, Brock - C 8/30......Signed to practice squad 8/29.....Released 1/23......Signed as a Reserve/Future RICHARDS, Asim - T 4/29......Drafted in the fifth round RUSH, Cooper- QB 8/30......Signed to practice squad' 8/29.....Released DAVIS, Carl - DT 8/30...... Signed to practice squad 9/30..... Signed to active roster 11/16..... Signed to practice squad 3/17.....Signed SAUBERT, Eric - TE DAVIS, Malik - RB HOOKER, Malik - S 8/29.....Released 8/5...... Signed a contract extension through 2025 10/23.....Signed to practice squad 8/30......Signed to practice squad HOUSTON, Dennis - WR SCHOONMAKER, Luke - TE 1/25.....Signed as a Reserve/Future DIGGS, Trevon - CB 4/28......Drafted in the second round 8/29.....Released 7/25......Placed on Active/NFI 7/25...... Signed a contract extension though 2027 **IGBINOGHENE**, Noah - CB 9/23......Placed on Reserve/Injured 8/7.....Passed physcial SCHOTTENHEIMER, Brian DOWDLE, Rico - RB 8/29.....Acquired via trade 2/24......Named Offensive Coordinator JEFFERSON, Malik - LB 3/21.....Signed DRUMMOND. Dontario - WR 2/8.....Signed as a Reserve/Future SCOTT. Eric - CB 1/23......Signed as a Reserve/Future 8/29.....Released 4/29......Drafted in the sixth round SIEG, Trent - LS 8/29.....Released 8/30......Signed to practice squad **DURDEN, David - WR** JOHNSON, Durrell - DE 3/22.....Signed 5/12.....Signed 5/12.....Signed 8/29.....Released 8/29......Placed on Reserve/Injured 8/29.....Released 8/30.....Signed EDOGA, Chuma - T 8/30...... Signed to practice squad SHEPLEY, Dakoda - G 3/21.....Signed JONES, Buddy - LB 10/31.....Signed to practice squad

10/23..... Signed to practice squad

SMITH, Mazi - DT

4/27......Drafted in the first round



8/29.....Released

8/30.....Signed



### 2022 TRANSACTIONS BY PLAYER, cont.

SOLARI, Mike

2/24......Named Offensive Line Coach

STEELE, Terence - T

9/4.....Signed a five-year extension

STEPHENS, John - TE

5/12.....Signed

8/29......Placed on Reserve/Injured

TAYLOR-PRIOLEAU, Alex - T

1/25.....Signed as a Reserve/Future

8/29.....Released

8/30...... Signed to practice squad 10/22..... Released

THOMAS, Juanyeh - S

1/23......Signed as a Reserve/Future

THOMPSON, Darian

2/24...... Named Quality Control/Asst. LB Coach

**TOLZIEN, Scott** 

2/24......Named Quarterbacks Coach

VANDER ESCH, Leighton - LB

3/14.....Signed

10/16.....Placed on Reserve/Injured

VAUGHN, Deuce - RB

4/29...... Drafted in the sixth round

VIZCAINO, Tristan - K

2/22.....Signed

8/7.....Released

WALETZKO, Matt - T

8/30......Placed on Reserve/Injured

WHEAT, Tyrus - LB

5/12.....Signed

8/29.....Released

8/30......Signed to practice squad 10/16..... Signed to active roster

WILSON, Donovan - S

3/14.....Signed

WRIGHT, Nahshon - CB

8/30......Placed on Reserve/Injured

10/12..... Designated for Return

10/16..... Activated from Reserve/Injured





# **2023 DALLAS COWBOYS STATISTICS**

WON 9, LOST 3				
9/10	W	40-0	at N.Y. Giants	80,809
9/17	W	30-10	N.Y. Jets	93,689
9/24	L	16-28	at Arizona	62,915
10/1	W	38-3	New England	93,719
10/8	L	10-42	at San Francisco	71,617
10/16	W	20-17	at L.A. Chargers	70,240
10/29	W	43-20	L.A. Rams	93,448
11/5	L	23-28	at Philadelphia	69,879
11/12	W	49-17	N.Y. Giants	93,338
11/19	W	33-10	at Carolina	73,543
11/23	W	45-10	Washington	93,711
11/30	W	41-35	Seattle	93,367

2023 TEAM STATISTICS	DAL	OPP.
FIRST DOWNS	280	211
Rushing	82	68
Passing	166	112
Penalty	32	31
Third Down-Made/Att	80/165	58/157
Third Down Efficiency	48.5%	36.9%
Fourth Down-Made/Att	8/17	13/27
Fourth Down Efficiency	47.1%	48.1%
TOTAL NET YARDS	4,565	3,445
Avg. Per Game	380.4	287.1
Total Plays	799	717
Avg. Per Play	5.7	4.8
NET YARDS RUSHING	1,404	1,272
Avg. Per Game	117.0	106.0
Total Rushes	341	313
Avg. Per Rush	4.1	4.1
NET YARDS PASSING	3,161	2,173
Avg. Per Game	263.4	181.1
Sacked/Yards Lost	27/187	38/237
Gross Yards	3,348	2,410
Attempts/Completions	431/303	366/218
Pct. of Completion	70.3%	59.6%
Had Intercepted	7	13
PUNTS/AVERAGE	31/51.0	48/47.1
Net Punting Average	45.5	43.5
PUNT RETURN/AVG.	16/5.8	16/8.1
KICKOFF RETURN/AVG.	13/22.3	3/31.0
INTERCEPTION RETURN/AVG.	13/19.2	7/14.1
PENALTIES/YARDS	90/764	78/717
FUMBLES/BALL LOST	9/3	13/5
TOUCHDOWNS	44	27
Rushing	11	10
Passing	26	17
Returns	7	(
EXTRA POINTS/ATTEMPTS	36/39	23/23
TWO POINT CONVERSION/ATT.	4/5	1/4
FIELD GOALS/ATTEMPTS	26/26	11/15
AVG. TIME OF POSSESSION	32:03	27:57

SCORE BY PERIODS		Q1	Q2		Q3	Q4		OT	PTS
TEAM OPPONENTS		98 43	136 76		46 53	108 48		0	388 220
SCORING	TD	RU	PA	RT	PAT	FG	2PT	S	PTS
B. Aubrey	0	0	0	0	36/39	26/26	0	0	114
C. Lamb	8	1	7	0	0/0	0/0	1	0	50
B. Cooks	5	0	5	0	0/0	0/0	1	0	32
T. Pollard	5	5	0	0	0/0	0/0	1	0	32
D. Bland	5	0	0	5	0/0	0/0	0	0	30
J. Ferguson	5	0	5	0	0/0	0/0	0	0	30
K. Turpin	4	1	3	0	0/0	0/0	0	0	24
R. Dowdle	3	1	2	0	0/0	0/0	0	0	18
D. Prescott	2	2	0	0	0/0	0/0	0	0	12
L. Schoonmaker	2	0	2	0	0/0	0/0	0	0	12
M. Gallup	1	0	1	0	0/0	0/0	0	0	6
N. Igbinoghene	1	0	0	1	0/0	0/0	0	0	6
H. Luepke	1	1	0	0	0/0	0/0	0	0	6
J. Tolbert	1	0	1	0	0/0	0/0	0	0	6
L. Vander Esch	1	0	0	1	0/0	0/0	0	0	6
C. Golston	0	0	0	0	0/0	0/0	1	0	2
S. Williams	0	0	0	0	0/0	0/0	0	1	2
TEAM	44	11	26	7	36/39	26/26	4	1	388
OPPONENTS	27	10	17	0	23/23	11/15	1	0	220

**2-Pt Conv:** C. Golston 1, C. Lamb 1, B. Cooks 1, T. Pollard 1, D. Prescott 0, **TM** 4-5, **OPP** 1-4

**SACKS**: M. Parsons 11.5, D. Armstrong 5.0, S. Williams 4.0, D. Lawrence 4.0, O. Odighizuwa 3.0, J. Hankins 3.0, D. Fowler 2.5, C. Golston 1.5, J. Kearse 1.5, N. Gallimore 1.0, **TM** 37.0, **OPP** 27.0

 $\begin{tabular}{ll} FUM/LOST: T. Pollard 3/1, C. Lamb 2/1, J. Tolbert 1/1, K. Turpin 1/0, D. Prescott 1/0, B. Cooks 1/0, TM 9/3, OPP 13/5 \end{tabular}$ 

RUSHING	NO.	YDS	AVG	LONG	TD
T. Pollard	180	737	4.1	31	5
R. Dowdle	63	261	4.1	21	1
D. Prescott	41	174	4.2	18t	2
C. Lamb	9	84	9.3	24	1
K. Turpin	8	79	9.9	46	1
D. Vaughn	21	38	1.8	13	0
B. Cooks	3	23	7.7	14	0
H. Luepke	3	13	4.3	9	1
P. Hendershot	1	0	0.0	0	0
C. Rush	12	-5	-0.4	6	0
TEAM	341	1,404	4.1	46	11
OPPONENTS	313	1,272	4.1	45t	10

RECEIVING	NO.	YDS	AVG	LONG	TD
C. Lamb	90	1,182	13.1	49	7
J. Ferguson	46	498	10.8	40	5
B. Cooks	37	497	13.4	37	5
T. Pollard	42	248	5.9	60	0
M. Gallup	28	357	12.8	41t	1
J. Tolbert	17	200	11.8	32	1
K. Turpin	11	123	11.2	34t	3
L. Schoonmaker	7	61	8.7	18t	2
R. Dowdle	11	76	6.9	17	2
D. Vaughn	6	30	5.0	11	0
J. Brooks	5	63	12.6	24	0
H. Luepke	2	10	5.0	12	0
P. Hendershot	1	3	3.0	3	0
S. McKeon	0	0	0.0	0	0
TEAM	303	3,348	11.0	60	26
OPPONENTS	218	2,410	11.1	73t	17

INTERCEPTIONS	NO.	YDS	AVG	LONG	TD
D. Bland	8	209	26.1	63t	5
S. Gilmore	2	0	0.0	0	0
J. Kearse	1	32	32.0	32	0
T. Diggs	1	8	8.0	8	0
M. Hooker	1	0	0.0	0	0
TEAM	13	249	19.2	63t	5
OPPONENTS	7	99	14.1	26	0

1 Olt I III O	110.	100	710	IVE	10			
B. Anger	31	1,580	51.0	45.5	2	13	63	
TEAM	31	1,580	51.0	45.5	2	13	63	0
OPPONENTS	48	2,263	47.1	43.5	2	14	62	1
PUNT RETURNS	RE	T	FC	YDS	AVG	LO	NG	TD
K. Turpin	1	11	17	73	6.6		15	0
D. Marrieller			-	10	4.0			•

D. Vaughn	4	1	19	4.8	11	0
J. Tolbert	1	0	0	0.0	0	0
TEAM	16	18	92	5.8	15	0
OPPONENTS	16	10	130	8.1	26	0
OT I ONLINTO	10	10	100	0.1		•
						TD
KICKOFF RETURNS K. Turpin	NO.	YDS 190	AV(	3	LONG 63	TD

H. Luepke	2	15	7.5	15	0
TEAM	13	290	22.3	63	0
OPPONENTS	3	93	31.0	36	0
FIELD GOALS	1-19	20-29	30-39	40-49	50+
B. Aubrey	0/0	9/9	11/11	1/1	5/5
TEAM	0/0	9/9	11/11	1/1	5/5
OPPONENTS	0/0	2/2	3/4	5/7	1/2

**B.** Aubrey: (21, 38) (35, 21, 55, 26, 30) (49, 27, 26) (23, 23, 33) (50) (32, 39) (58, 27) (51) () (30, 27) (52) (30, 31, 38, 32)

**OPP:** (45B, 36WL) (34) (39, 43, 62) (29, 52WR) () (24) (33, 47) () (40) (42) (43) (42WR)

PASSING	ATT	CMP	YDS	CMP%	YDS/ATT	TD	TD%	INT	INT%	LONG	SACK/LOST	RATING
D. Prescott	411	288	3,234	70.1	7.9	26	6.3	6	1.5	60	26/179	108.3
C. Rush	20	15	114	75.0	5.7	0	0.0	1	5.0	29	1/8	67.5
B. Anger	1	1	0	100.0	0.0	0	0.0	0	0.0	00	0/0	79.2
TEAM	432	304	3,348	70.4	7.8	26	6.0	7	1.6	60	27.0/187	106.3
OPPONENTS	366	218	2,410	59.6	6.6	17	4.6	13	3.6	73t	38.0/237	79.8

# 2023 DALLAS COWBOYS DEFENSIVE STATISTICS

RNK	PLAYER	TKL	AST	TOTAL	SACKS/YDS	TFL/YDS	QBPR	FR	FF	INT/YDS	PD
1.	Clark, Damone	50	31	81		4/-13	6				1
2.	Bell, Markquese	42	28	70		1/-5	1		1		2
3.	Bland, DaRon	41	16	57		1/-3	2			8/209	14
4.	Wilson, Donovan	30	23	53		2/-9	3	1			1
5.	Kearse, Jayron	33	16	49	1.5/-6	3/-8	4			1/32	3
6.	Hooker, Malik	26	22	48		1/-1	1		1	1/0	2
7.	Odighizuwa, Osa	22	22	44	3.0/-18	5/-17	28				
8.	Gilmore, Stephon	33	9	42						2/0	11
9.	Lawrence, DeMarcus	17	19	36	4.0/-25	3/-7	34				3
10.	Vander Esch, Leighton	18	17	35		1/-2	2	1			
11.	Parsons, Micah	16	19	35	11.5/-95	4/-9	69	1	1		2
12.	Lewis, Jourdan	22	11	33		1/-1		1	2		3
13.	Hankins, Johnathan	12	17	29	3.0/-18		2				2
14.	Armstrong, Dorance	9	15	24	5.0/-22	1/-2	21				1
15.	Golston, Chauncey	5	11	16	1.5/-12		7		1		
16.	Thomas, Juanyeh	10	3	13			1				3
17.	Smith, Mazi	7	6	13		2/-5	5				
18.	Williams, Sam	5	8	13	4.0/-24		12		1		
19.	Gallimore, Neville	5	5	10	1.0/-6	1/-2	6				1
20.	Diggs, Trevon	4	2	6					1	1/8	3
21.	Evans, Rashaan	3	3	6							
22.	Fowler, Dante	4	0	4	2.5/-11	2/-7	26		1		3
23.	Mukuamu, Israel	3	0	3				1			1
24.	Wheat, Tyrus	2	0	2							
25.	Jefferson, Malik	1	1	2		1/-4					
26.	Goodwin, C.J.	0	2	2							
	Harper, Devin	0	2	2							
28.	Wright, Nahshon st, TFL=Tackle for a Loss, QBPR=Pressures	1	0	1	ble DD Dave Defense						1

RNK	PLAYER	S	Α	TOT	FF	FR	BL
1.	Luepke, Hunter	3	1	4			
2.	Goodwin, C.J.	3	0	3			
3.	Clark, Damone	2	0	2			
	Tolbert, Jalen	2	0	2			
	Williams, Sam	2	0	2			1
6.	Sieg, Trent	1	1	2			
7.	Anger, Bryan	1	0	1			
	Harper, Devin	1	0	1			
	Jefferson, Malik	1	0	1			
10.	Dowdle, Rico	0	1	1			
	Golston, Chauncey	0	1	1			
	McKeon, Sean	0	1	1			
	Mukuamu, Israel	0	1	1			
	Wright, Nahshon	0	1	1			
15.	Thomas, Juanyeh	0	0	0			1

unible Recovery, FF=Forced Fullible, PD=Pass Detense											
DEFENSIVE STATS BY RANK											
	SACKS		TACKLES FOR LO	oss	INTERCEPTION	ONS					
NO	PLAYER	NO	PLAYER	NO	PLAYER	NO					
69	1. M. Parsons	11.5	1. O. Odighizuwa	5	1. D. Bland	8					
34	2. D. Armstrong	5.0	2. D. Clark	4	2. S. Gilmore	2					
28	3. D. Lawrence	4.0	M. Parsons	4	3. T. Diggs	1					
26	S. Williams	4.0	4. J. Kearse	3	M. Hooker	1					
21	5. J. Hankins	3.0	D. Lawrence	3	J. Kearse	1					
	69 34 28 26	NO PLAYER  69 1. M. Parsons 34 2. D. Armstrong 38 3. D. Lawrence	SACKS   NO   PLAYER   NO	SACKS   TACKLES FOR LOT	NO         PLAYER         NO         PLAYER         NO           69         1. M. Parsons         11.5         1. O. Odighizuwa         5           34         2. D. Armstrong         5.0         2. D. Clark         4           28         3. D. Lawrence         4.0         M. Parsons         4           26         S. Williams         4.0         4.0         Kearse         3	NO					

FORCED FUMBLES		FUMBLE RECOVERIES		PASSES DEFENSED		
PLAYER	NO	PLAYER	NO	PLAYER	NO	
1. J. Lewis	2	1. J. Lewis	1	1. D. Bland	14	
2. M. Bell	1	I. Mukuamu	1	2. S. Gilmore	11	
T. Diggs	1	M. Parsons	1	3. T. Diggs	3	
D. Fowler	1	L. Vander Esch	1	D. Fowler	3	
C. Golston	1	D. Wilson	1	J. Kearse	3	

# **2023 TEAM STATS**

$\sim$	MID	oys
L.U	ᇄ	いてつ

		COMBOTO																																			
		FI	RST	DOW	/NS		TOT	AL OFF		R	USHING	3		PAS	SING			INT	T BY D	AL.	PUNTS	PUN	IT RET	URNS	KO	RETURN	s	PEN.	FUM.				sco	RING			
		Т	R	Pa	Pe	YDS	P	LYS	AVG	YDS	ATT	AVG	YDS	SK/YD	ATT	COM	- 1	NO	YDS	TD	NO-AVG	NO	YDS F	FC TD	NO	YDS 1	D.	NO-YDS	NO/L1	TD	TDr	TDp	TDrt	PAT	2-PT	FG	T.O.P.
9/10	@ N.Y. Giants	18	7	8	3	265		55	4.8	122	30	4.1	143	0 / 0	25	13	0	2	22	1	3 - 48.7	2	17	0 0	0	0	0	5 - 35	1/0	5	3	0	2	4/5	0/0	2/2	26:32
9/17	N.Y. JETS	26	8	16	2	382		83	4.6	134	44	3.0	248	1 / 7	38	31	0	3	40	0	3 - 51.7	0	0	4 0	1	0	0	6 - 38	1/0	2	0	2	0	1/1	1/1	5/5	42:15
9/24	@ Arizona	26	12	11	3	416		75	5.5	185	33	5.6	231	2 / 18	40	25	1	0	0	0	2 - 51.0	1	0	1 0	0	0	0	13 - 107	0/0	1	0	1	0	1/1	0/0	3/3	34:33
10/1	NEW ENGLAND	22	6	15	1	377		69	5.5	124	30	4.1	253	3 / 28	36	30	0	2	64	1	2 - 56.0	2	13	3 0	0	0	0	5 - 32	2/0	4	1	1	2	3/3	1/1	3/3	35:09
10/8	@ San Francisco	8	3	5	0	197		49	4.0	57	19	3.0	140	4 / 21	26	16	3	0	0	0	5 - 50.8	1	10	1 0	4	68	0	6 - 60	1/1	1	0	1	0	1/1	0/0	1/1	22:55
10/16	@ LA Chargers	20	5	12	3	342		61	5.6	96	26	3.7	246	5 / 26	30	21	0	1	0	0	4 - 52.3	2	15	2 0	1	31	0	11 - 85	1/1	2	1	1	0	2/2	0/0	2/2	29:52
10/29	LA RAMS	24	6	16	2	387		63	6.1	102	26	3.9	285	3 / 22	34	27	1	1	30	1	2 - 46.5	2	0	0 0	3	96	0	4 - 21	0/0	5	0	4	1	5/5	0/0	2/2	35:28
11/5	@ Philadelphia	27	3	19	5	406		70	5.8	73	21	3.5	333	5 / 41	44	29	0	0	0	0	2 - 41.0	2	23	0 0	2	79	0	10 - 83	2/1	3	0	3	0	2/2	0/1	1/1	29:42
11/12	N.Y. GIANTS	32	12	19	1	640		77	8.3	168	33	5.1	472	0 / 0	44	33	2	1	0	0	2 - 46.5	3	9	1 0	1	11	0	9 - 83	0/0	7	3	4	0	7/7	0/0	0/0	37:21
11/19	@ Carolina	23	7	11	5	311		68	4.6	107	27	4.0	204	0/0	41	27	0	1	30	1	3 - 58.7	0	0	4 0	0	0	0	5 - 45	0/0	4	1	2	1	3/4	0/0	2/2	31:21
11/23	WASHINGTON	21	5	15	1	431		50	8.6	100	18	5.6	331	0/0	32	22	0	1	63	1	3 - 52.7	1	5	2 0	0	0	0	7 - 48	1/0	6	1	4	1	4/5	1/1	1/1	23:06
11/30	SEATTLE	33	8	19	6	411		79	5.2	136	34	4.0	275	4 / 24	41	29	0	1	0	0	0.0	0	0	0 0	1	15	0	9 - 127	0/0	4	1	3	0	3/3	1/1	4/4	36:27
12/10	PHILADELPHIA																												l	1							
12/17	@ Buffalo																																				
12/24	@ Miami																																				
12/30	DETROIT																																				
1/7/23	@ Washington																																				
	2023 Totals	280	82	166	32	4565	5 7	799	5.7	1404	341	4.1	3161	27 / 187	431	303	7	13	249	5	31 - 51.0	16	92	18 0	13	300	0	90 - 764	9/3	44	11	26	7	36/39	4/5	26/26	32:05

3rd DOWN EFFICIENCY

9/10 @ N.Y. Giants	6/13 46.2%
9/17 N.Y. JETS	9/18 50.0%
9/24 @ Arizona	9/16 50.0%
10/1 NEW ENGLAND	8/15 53.3%
10/8 @ San Francisco	4/11 36.4%

10/16 @ LA Chargers	5/13 38.5%
10/29 LA RAMS	6/12 50.0%
11/5 @ Philadelphia	6/15 40.0%
11/12 N.Y. GIANTS	6/12 50.0%

11/19 (	@ Carolina	7/16	43.8%
11/23 \	WASHINGTON	6/10	60.0%
11/30 \$	SEATTLE	8/14	57.1%
12/10 F	PHILADELPHIA		

12/17 @ Buffalo
12/24 @ Miami
12/30 DETROIT
1/7/23 @ Washington

**SEASON TOTAL** 80 / 165 48.5%

$\cap$	POI	NEN	TC
UF	יטח	ИEIИ	13

		OTTONENTO																																		
		F	IRST	DOM	NS		TOTAL	DFF.	R	USHING	3		PAS	SING			INT	BY O	PP	PUNTS	PUN	NT RET	URNS	KO	RETURNS	;	PEN.	FUM.				SCO	RING			
		Т	R	Pa	Pe	YDS	PLYS	AVG	YDS	ATT	AVG	YDS	SK/YD	ATT	COM	- 1	NO	YDS	TD	NO-AVG	NO	YDS	FC TD	NO	YDS TE	)	NO-YDS	NO/LT	TD	TDr	TDp	TDrt	PAT	2-PT	FG	T.O.P.
9/10	@ N.Y. Giants	14	6	5	3	171	65	2.6	108	28	3.9	63	7 / 47	30	17	2	0	0	0	3 - 53.3	1	7	0 0	0	0 0	6	- 72	5/1	0	0	0	0	0/0	0/0	0/0	33:28
9/17	N.Y. JETS	12	4	6	2	215	46	4.7	64	16	4.0	151	3 / 19	27	12	3	0	0	0	5 - 48.2	1	7	2 0	0	0 0	5	- 29	1/1	1	0	1	0	1/1	0/0	1/1	17:45
9/24	@ Arizona	20	8	8	4	400	53	7.5	222	30	7.4	178	2 / 11	21	17	0	1	0	0	2 - 47	2	19	0 0	1	28 0	8	- 69	0/0	3	2	1	0	1/1	0/2	3/3	25:27
10/1	NEW ENGLAND	10	2	8	0	253	55	4.6	53	23	2.3	200	2 / 7	30	16	2	0	0	0	5 - 45.0	1	-2	1 0	0	0 0	6	- 50	1/1	0	0	0	0	0/0	0/0	1/2	24:51
10/8	@ San Francisco	25	10	12	3	421	67	6.3	170	41	4.1	251	1 / 2	25	18	0	3	49	0	4 - 46.8	4	39	1 0	0	0 0	6	- 45	1/1	6	2	4	0	6/6	0/0	0/0	37:05
10/16	@ LA Chargers	18	2	12	4	272	61	4.5	53	23	2.3	219	1 / 8	37	22	1	0	0	0	5 - 40.6	2	38	1 0	0	0 0	9	- 79	0/0	2	0	2	0	2/2	0/0	1/1	30:08
10/29	LA RAMS	15	5	8	2	280	58	4.8	92	24	3.8	188	2 / 16	32	18	1	1	18	0	5 - 36.6	1	-5	1 0	0	0 0	4	- 25	0/0	2	1	1	0	0/0	1/2	2/2	24:32
11/5	@ Philadelphia	20	7	10	3	292	59	4.9	109	33	3.3	183	3 / 24	23	17	0	0	0	0	5 - 51.8	1	4	1 0	0	0 0	10	- 98	3/0	4	2	2	0	4/4	0/0	0/0	30:18
11/12	N.Y. GIANTS	16	7	5	4	172	55	3.1	111	23	4.8	61	5 / 25	27	14	1	2	32	0	7 - 50.0	0	0	1 0	1	36 0	2	- 5	0/0	2	0	2	0	2/2	0/0	1/1	22:39
11/19	@ Carolina	13	6	7	0	187	59	3.2	110	23	4.8	77	7 / 46	29	16	1	0	0	0	5 - 48.4	1	14	1 0	1	29 0	8	- 90	2/1	1	0	1	0	1/1	0/0	1/1	28:39
11/23	WASHINGTON	23	7	15	1	376	75	5.0	108	27	4.0	268	4 / 32	44	28	1	0	0	0	3 - 39.7	2	9	1 0	0	0 0	4	- 25	0/0	1	1	0	0	1/1	0/0	1/1	36:54
11/30	SEATTLE	25	4	16	5	406	64	6.3	72	22	3.3	334	1 / 0	41	23	1	0	0	0	0.0 - 0.0	0	0	0 0	0	0 0	10	- 130	0/0	5	2	3	0	5/5	0/0	0/1	23:33
12/10	PHILADELPHIA																																			
12/17	@ Buffalo																																			
12/24	@ Miami																																			
12/30	DETROIT																																			
1/7/23	@ Washington																											1								
	2023 Totals	211	68	112	31	3445	717	4.8	1272	313	4.1	2173	38 / 237	366	218	13	7	99	0	49 - 46.2	16	130	10 0	3	93 0	78	3 - 717	13/5	27	10	17	0	23/23	1/4	11/13	27:57

3rd DOWN EFFICIENCY

9/10 @ N.Y. Giants	5/16	31.3%
9/17 N.Y. JETS	1/10	10.0%
9/24 @ Arizona	5/10	50.0%
10/1 NEW ENGLAND	4/13	30.8%
10/8 @ San Francisco	6/11	54.5%

10/16 @ LA Chargers	5/14 35.7%
10/29 LA RAMS	4/13 30.8%
11/5 @ Philadelphia	7/14 50.0%
11/12 N Y GIANTS	0/12 0.0%

11/19 @ Carolina	5/15	33.3%
11/23 WASHINGTON	7/15	46.7%
11/30 SEATTLE	9/14	64.3%
12/10 PHII ADEI PHIA		

12/17 @ Buffalo	
12/24 @ Miami	
12/30 DETROIT	
1/7/23 @ Washington	

SEASON	TOTAL
58 / 157	36.9%

# TEAM GAME-BY-GAME SCORING

					COW	BOYS					OPP0	NENTS			POINT	OVERALL
DATE	OPPONENT	W/L/T	1ST	2ND	3RD	4TH	ОТ	TOTAL	1ST	2ND	3RD	4TH	ОТ	TOTAL	DIFF	RECORD
9/10	at N.Y. Giants	W	16	10	7	7		40	0	0	0	0		0	+40	1-0
9/17	N.Y. Jets	W	7	11	6	6		30	0	10	0	0		10	+20	2-0
9/24	at Arizona	L	3	7	3	3		16	9	12	0	7		28	-12	2-1
10/1	New England	W	10	18	3	7		38	3	0	0	0		3	+35	3-1
10/8	at San Francisco	L	0	7	3	0		10	7	14	7	14		42	-32	3-2
10/16	at L.A. Chargers	W	7	3	0	10		20	7	0	3	7		17	+3	4-2
10/29	L.A. Rams	W	17	16	3	7		43	3	6	8	3		20	+23	5-2
11/5	at Philadelphia	L	7	10	0	6		23	7	7	14	0		28	-5	5-3
11/12	N.Y. Giants	W	7	21	14	7		49	0	0	7	10		17	+32	6-3
11/19	at Carolina	W	7	10	0	16		33	0	3	7	0		10	+23	7-3
11/23	Washington	W	7	13	0	25		45	0	10	0	0		10	+35	8-3
11/30	Seattle	W	10	10	7	14		41	7	14	7	7		35	+6	9-3
12/10	Philadelphia															
12/17	at Buffalo															
12/24	at Miami															
12/30	Detroit															
1/7	at Washington															
	2023 TOTALS	9-3	98	136	46	108		388	43	76	53	48		220	168	9-3
	AVG/GAME		8.2	11.3	3.8	9.0		32.3	3.6	6.3	4.4	4.0		18.3	14.0	

# 2023 SNAP COUNT

	OFFENSE	9/10 @ NYG	9/17 NYJ	9/24 @ ARI	10/1 NE	10/8 @ SF	10/16 @ LAC	10/29 LAR	11/5 @ PHI	11/12 NYG	11/19 @ CAR	11/23 WAS	11/30 SEA	12/10 PHI	12/17 @ BUF	12/24 @ MIA	12/30 DET	1/7 @ Was	Total Snaps	Pct. Snaps
	Total Plays-Off-Pct 4 Dak Prescott	<b>58 - PCT</b> 51 - 87.9%	87 - PCT 87 - 100.0%	<b>81 - PCT</b> 81 - 100.0%	<b>70 - PCT</b> 63 - 90.0%	<b>49 - PCT</b> 39 - 79.6%	<b>64 - PCT</b> 64 - 100.0%	65 - PCT 56 - 86.2%			<b>72 - PCT</b> 61 - 84.7%	<b>54 - PCT</b> 54 - 100.0%	89 - PCT 89 - 100.0%						<b>842 -</b> 780 -	PCT 92.6%
QB	10 Cooper Rush		0 - 0.0%	0 - 0.0%		10 - 20.4%		9 - 13.8%		18 - 23.1%		0 - 0.0%	0 - 0.0%						62 -	7.4%
	15 Trey Lance 20 Tony Pollard		56 - 64.4%		37 - 52.9%	34 - 69.4%		42 - 64.6%				41 - 75.9%							594 -	0.0% 70.5%
RB	23 Rico Dowdle 40 Hunter Luepke	9 - 15.5% 4 - 6.9%	18 - 20.7% 18 - 20.7%	11 - 13.6% 8 - 9.9%	6 - 8.6% 14 - 20.0%	10 - 20.4% 6 - 12.2%	10 - 15.6% 8 - 12.5%	23 - 35.4% 6 - 9.2%	14 - 18.7% 5 - 6.7%	22 - 28.2% 5 - 6.4%	21 - 29.2% 8 - 11.1%	12 - 22.2% 4 - 7.4%	16 - 18.0% 11 - 12.4%						172 - 97 -	20.4% 11.5%
	42 Deuce Vaughn 3 Brandin Cooks	8 - 13.8% 34 - 58.6%	13 - 14.9%	0 - 0.0% 65 - 80.2%	22 - 31.4% 49 - 70.0%	5 - 10.2% 32 - 65.3%				5 - 6.4% 41 - 52.6%		43 - 79.6%							53 - 544 -	6.3%
œ	9 KaVontae Turpin	11 - 19.0%	16 - 18.4%	2 - 2.5%	21 - 30.0%	2 - 4.1%	2 - 3.1%	11 - 16.9%	13 - 17.3%		12 - 16.7%	5 - 9.3%	13 - 14.6%						108 -	12.8%
×	13 Michael Gallup 18 Jalen Tolbert	39 - 67.2% 16 - 27.6%	59 - 67.8%	56 - 69.1% 14 - 17.3%	37 - 52.9% 24 - 34.3%	40 - 81.6% 22 - 44.9%	45 - 70.3% 15 - 23.4%	33 - 50.8% 29 - 44.6%		48 - 61.5%		18 - 33.3% 20 - 37.0%	41 - 46.1% 32 - 36.0%						340 -	55.8% 40.4%
	83 Jalen Brooks 88 CeeDee Lamb	46 - 79.3%	15 - 17.2% 63 - 72.4%	67 - 82.7%	44 - 62.9%	34 - 69.4%	5 - 7.8% 54 - 84.4%	53 - 81.5%	70 - 93.3%	24 - 30.8% 60 - 76.9%	16 - 22.2% 57 - 79.2%	6 - 11.1% 50 - 92.6%	82 - 92.1%							7.8% 80.8%
	47 Eric Saubert 84 Sean McKeon				18 - 25.7%	6 - 12.2%	8 - 12.5%	0 - 0.0% 11 - 16.9%	9 - 12.0%	0 0.0% 13 - 16.7%	17 - 23.6%	10 - 18.5%	8 - 9.0%						0 -	0.0% 11.9%
ш	86 Luke Schoonmaker			19 - 23.5%	39 - 55.7%	20 - 40.8%	17 - 26.6%	25 - 38.5%	12 - 16.0%	28 - 35.9%	25 - 34.7%	22 - 40.7%	25 - 28.1%						279 -	33.1%
	87 Jake Ferguson 89 Peyton Hendershot	28 - 48.3%	31 - 35.6%	56 - 69.1% 37 - 45.7%			55 - 85.9%												96 -	72.0% 11.4%
	63 Tyler Biadasz 66 T.J. Bass		87 - 100.0% 42 - 48.3%	81 - 100.0%	63 - 90.0% 16 - 22.9%	10 - 20.4%	0 - 0.0%	59 - 90.8% 9 - 13.8%	0 - 0.0%	60 - 76.9% 18 - 23.1%	11 - 15.3%	54 - 100.0% 0 - 0.0%	89 - 100.0% 0 - 0.0%						693 - 196 -	82.3% 23.3%
	67 Brock Hoffman 70 Zack Martin	7 - 12.1% 51 - 87.9%	82 - 94.3%	81 - 100.0%	7 - 10.0% 54 - 77.1%	19 - 38.8% 39 - 79.6%	0 - 0.0%	6 - 9.2% 56 - 86.2%	0 - 0.0% 75 - 100.0%	18 - 23.1% 60 - 76.9%	11 - 15.3% 61 - 84.7%	0 - 0.0% 54 - 100.0%	0 - 0.0% 89 - 100.0%						149 - 685	17.7% 81.4%
7	71 Chuma Edoga			81 - 100.0% 81 - 100.0%	63 - 90.0%	10 - 20.4%	0 - 0.0%	54 - 83.1%	2 - 2.7%	19 - 24.4%	11 - 15.3%	0 - 0.0%	2 - 2.2%						343 -	40.7%
	73 Tyler Smith 76 Asim Richards	9 - 15.5%	5 - 5.7%	0 - 0.0%	7 - 100.0%			11 - 16.9%	0 - 0.0%										32 -	82.8% 3.8%
	77 Tyron Smtih 78 Terence Steele	49 - 84.5% 58 - 100.0%	87 - 100.0% 87 - 100.0%	0 - 0.0% 81 - 100.0%	70 - 100.0%	39 - 79.6% 49 - 100.0%	64 - 100.0% 64 - 100.0%	65 - 100.0%	75 - 100.0% 75 - 100.0%	60 - 76.9% 78 - 100.0%	61 - 84.7% 72 - 100.0%	54 - 100.0% 54 - 100.0%	89 - 100.0% 89 - 100.0%							68.6% 100.0%
	Defense	9/10 @ NYG	9/17 NYJ	9/24 @ ARI	10/1 NE	10/8 @ SF	10/16 @ LAC	10/29 LAR	11/5 @ PHI	11/12 NYG	11/19 @ CAR	11/23 WAS	11/30 SEA	12/10 PHI	12/17 @ BUF	12/24 @ MIA	12/30 DET	1/7 @ Was	Total Snaps	Pct. Snaps
	Total Plays-Def-Pct	70 - PCT	47 - PCT	61 - PCT	55 - PCT	71 - PCT	<b>73 - PCT</b> 12 - 16.4%			57 - PCT	59 - PCT	78 - PCT	69 - PCT		<u>@ 50.</u>	W IIIIA	DEI	@ Was	764 -	PCT
	54 Sam Williams 56 Dante Fowler	34 - 48.6% 33 - 47.1%	19 - 40.4% 14 - 29.8%	10 - 16.4% 15 - 24.6%	16 - 29.1% 17 - 30.9%	20 - 28.2% 13 - 18.3%	11 - 15.1%	19 - 30.6%	9 - 14.5%		16 - 27.1% 15 - 25.4%	34 - 43.6% 25 - 32.1%	19 - 27.5% 15 - 21.7%						240 - 207 -	_,,,,,
	58 Mazi Smith 90 DeMarcus Lawrence	17 - 24.3% 30 - 42.9%	11 - 23.4% 24 - 51.1%	12 - 19.7% 41 - 67.2%	17 - 30.9% 25 - 45.5%		18 - 24.7% 48 - 65.8%	18 - 29.0% 31 - 50.0%	12 - 19.4% 38 - 61.3%	25 - 43.9% 23 - 40.4%		20 - 25.6% 35 - 44.9%	11 - 15.9% 47 - 68.1%						202 - 405 -	26.4% 53.0%
Ы	92 Dorance Armstrong 93 Viliami Fehoko	18 - 25.7%	22 - 46.8%	22 - 36.1%	20 - 36.4%	23 - 32.4%	33 - 45.2%	31 - 50.0%	26 - 41.9%	23 - 40.4%	35 - 59.3%	30 - 38.5%	35 - 50.7%						318 - 0 -	41.6% 0.0%
	95 Johnathan Hankins 96 Neville Gallimore	18 - 25.7%		35 - 57.4% 16 - 26.2%	21 - 38.2% 18 - 32.7%		31 - 42.5%	24 - 38.7% 9 - 14.5%		18 - 31.6% 16 - 28.1%		31 - 39.7%	27 - 39.1% 11 - 15.9%						322 -	42.1% 26.4%
	97 Osa Odighizuwa		24 - 51.1%	33 - 54.1%	30 - 54.5%	38 - 53.5%	45 - 61.6%	39 - 62.9%	40 - 64.5%	30 - 52.6%	29 - 49.2%	46 - 59.0%	43 - 62.3%						424 -	55.5%
	99 Chauncey Golston 11 Micah Parsons	30 - 42.9% 40 - 57.1%		18 - 29.5% 55 - 90.2%	15 - 27.3% 44 - 80.0%	19 - 26.8% 59 - 83.1%	20 - 27.4% 68 - 93.2%		51 - 82.3%	39 - 68.4%	12 - 20.3% 43 - 72.9%	19 - 24.4% 64 - 82.1%	63 - 91.3%							27.7% 80.5%
	32 Rashaan Evans 33 Damone Clark	46 - 65 7%	17 - 36.2%	42 - 68.9%	25 - 45.5%	46 - 64.8%	72 - 98.6%	7 - 11.3% 50 - 80.6%	0 - 0.0% 57 - 91.9%	28 - 49.1% 30 - 52.6%	7 - 11.9% 44 - 74.6%	15 - 19.2% 65 - 83.3%	3 - 4.3% 49 - 71.0%							7.9% 71.1%
9	46 Malik Jefferson 50 Devin Harper	3 - 4.3%	0 - 0.0%	0 - 0.0%	0 - 0.0%	6 - 8.5%	0 - 0.0%	00.070	01.070	00 02.070	11 71.070	00.070	10 71.070						6 -	0.8%
	55 Leighton Vander Esch	48 - 68.6%		61 - 100.0%	55 - 100.0%	58 - 81.7%													269 -	35.2%
	91 Tyrus Wheat 1 Jayron Kearse	53 - 75.7%		61 - 100.0%				3 - 4.8% 40 - 64.5%	45 - 72.6%		36 - 61.0%	3 - 3.8%	0 - 0.0% 49 - 71.0%							70.4%
	2 Jourdan Lewis 6 Donovan Wilson		10 - 21.3%	34 - 55.7% 32 - 52.5%				62 - 100.0% 44 - 71.0%					51 - 73.9% 61 - 88.4%							63.0% 64.0%
	7 Trevon Diggs 14 Markquese Bell		47 - 100.0% 21 - 44.7%	9 - 14.8%			39 - 53.4%					60 - 76.9%							101 -	13.2% 57.3%
~	19 Noah Igbinoghene	16 - 22.9%		0 - 0.0%	0 - 0.0%	9 - 12.7%	0 0.0%												25 -	3.3%
DB	21 Stephon Gilmore 24 Israel Mukuamu		3 - 6.4%	60 - 98.4%	55 - 100.0%	10 - 98.6%	0 - 0.0%	59 - 95.2% 3 - 4.8%	0 - 0.0%	15 - 26.3%	3 - 5.1%	7 - 9.0%	69 - 100.0% 0 - 0.0%							7.1%
	25 Nahshon Wright 26 DaRon Bland	55 - 78.6%	26 - 55.3%	59 - 96.7%	43 - 78.2%			4 - 6.5% 58 - 93.5%	62 - 100.0%										30 - 668 -	3.9% 87.4%
	28 Malik Hooker 29 C.J. Goodwin	49 - 70.0% 16 - 22.9%	44 - 93.6% 0 - 0.0%	56 - 91.8% 0 - 0.0%	52 - 94.5% 0 - 0.0%	63 - 88.7% 0 - 0.0%	57 - 78.1%	48 - 77.4%	48 - 77.4%	46 - 80.7%	50 - 84.7%	71 - 91.0%	68 - 98.6%							85.3% 2.1%
	30 Juanyeh Thomas 37 Eric Scott		16 - 34.0%	0 - 0.0%	13 - 23.6%	9 - 12.7%		3 - 4.8%	0 - 0.0%	16 - 28.1%	7 - 11.9%	27 - 34.6%	3 - 4.3%							17.7%
	37 EIIC SCOIL		l	<u>I</u>	L		L	1	1		1	1	<u>ı                                      </u>		<u>I</u>	<u>I</u>	l		_	3.0 /0
	Specialists	9/10 @ NYG	9/17 NYJ	9/24 @ ARI	10/1 NE	10/8 @ SF	10/16 @ LAC	10/29 LAR	11/5 @ PHI	11/12 NYG	11/19 @ CAR	11/23 WAS	11/30 SEA	12/10 PHI	12/17 @ BUF	12/24 @ MIA	12/30 DET	1/7 @ Was	Total Snaps	
F	5 Bryan Anger 17 Brandon Aubrey	10 15	9	6 9	9 15	7 5	9	9	5 8	9 15	9	9	7 16		<u> </u>	<u> </u>			98 147	$\neg \uparrow$
လ	44 Trent Sieg	10	9	6	9	7	9	9	o 5	9	9	9	7						98	

# GAME-BY-GAME PLAYER PARTICIPATION

DLAVEDO	AT NYG	NYJ	AT ARI	NE	AT SF	AT LAC	LAR	AT PHI	NYG	AT CAR	WAS	SEA	10/10	10/47	10/04	10/20	1/7	CD	00	DND	<b>.</b>
PLAYERS	9/10	9/17	9/24	10/1	10/8	10/16	10/29	11/5	11/12	11/19	11/23	11/30	12/10	12/17	12/24	12/30	1/7	GP	GS	DNP	Ļ
Bryan Anger	P P	P P	P P	P	P P	P P	P P	P P	P P	P P	P P	P P	-	-	-	-	-	12	0	0	0
Dorance Armstrong Brandon Aubrey	P	P	P	P	P	P	P	P	P	P	P	P	-	[	_	_	-	12 12	0	0	0
Josh Ball	İR	İR	İR	İR	İR	İR	İR	İR	İR	İR	İR	İR	-	-	_	_		0	0	0	0
T.J. Bass	//\	P	RG	P	P	P	P	P	P	P	P	P	_	_	_	_		12	1	0	0
Markguese Bell	P	P	P	P	P	LB	LB	LB	P	LB	LB	LB	-	-	-	-	-	12	6	0	0
Tyler Biadasz	C	C .	i	C.	c .	C	C	C	c .	C	C	C	-	-	_	-	-	11	11	0	1
Tyron Billy-Johnson	PS	PS	PS	PS	PS	PS	PS	PS	PS	PS	PS	PS	-	-	-	-	-	0	0	Ö	Ö
DaRon Bland	P	P	CB	CB	CB	CB	CB	CB	CB	CB	CB	CB	-	-	-	-	-	12	10	Ŏ	ő
Earl Bostick	PS	PS	PS	PS	PS	PS	PS	PS	PS	PS	PS	PS	-	-	-	-	-	0	0	0	0
Jalen Brooks	D	Р	D	D	D	Р	D	D	Р	Р	Р	D	-		-	-	-	5	0	0	7
Martavis Bryant	^	^	^	^	^	٨	^	^	PS	PS	PS	PS	-	-	-	-	-	0	0	0	0
Josh Butler	PS	PS	PS	PS	PS	PS	PS	PS	PS	PS	PS	PS	-	-	-	-	-	0	0	0	0
Damone Clark	LB	LB	LB	LB	LB	LB	LB	LB	LB	LB	LB	LB	-	-	-	-	-	12	12	0	0
Brandin Cooks	WR	1	WR	WR	WR	WR	WR	P	WR	WR	WR	WR	-	-	-	-	-	11	10	0	1
Jabril Cox	^	^	^	۸ .	^	٨	۸	^	^	۸	P	۸	-	-	-	-	-	1	0	0	0
Jalen Cropper	PS	PS	PS	PS	PS	PS	PS	PS	PS	PS	PS	PS	-	-	-	-	-	0	0	0	0
Malik Davis	PS	PS	PS	PS	PS	P	PS	PS	PS	PS	PS	PS	-	-	-	-	-	1	0	0	0
Trevon Diggs	CB	CB	IR	IR	IR	IR	IR	IR	IR	IR	IR	IR	-	-	-	-	-	2	2	0	0
Rico Dowdle	P	P	P	P	P	P	P	P	P	P	P	P	-	-	-	-	-	12	0	0	0
David Durden	IR	IR	IR	IR	IR	IR	IR	IR	IR	IR	IR	IR	-	-	-	-	-	0	0	0	0
Chuma Edoga	LG ^	LG ^	LT_	LT ^	P	P	LT	P	P	P	P	P	-	-	-	-	-	12	5	0	0
Rashaan Evans						PS	P	P	LB	P	P	P	-	-	-	-	-	6	1	0	0
Princeton Fant	PS	PS	PS	PS	PS	PS	PS	PS	PS	PS	PS	P	-	-	-	-	-	1	0	0	0
Viliami Fehoko	D	D	D	D	D	D	D	D	D	IR TE	IR	IR	-			-		12	0	0	
Jake Ferguson	TE	TE	TE P	TE	P	TE P	TE	TE	TE	TE P	TE	TE P	-	-	-	-	-	12	11	0	0
Dante Fowler Neville Gallimore	P P	P P	P	P P	P	P	P	P P	P P	P	P	P	-	-	-	-	-	12 12	0	0	0
Michael Gallup	WR	WR	WR	WR	WR	WR	WR	WR	P	WR	WR	P	-	_	_	_	[	12	10	0	0
Stephon Gilmore	CB	CB	CB	CB	CB	CB	CB	CB	CB	CB	CB	CB	-	_	_	_	-	12	12	0	0
	P	DE	Р	DE	Р	P	Р	P	DE	P	P	P	-	-	-	-	+-			0	0
Chauncey Golston C.J. Goodwin	P	P	P	P	P	IR	IR	İR	IR	İR	İR	IR	-	-	-	_	-	12 5	3	0	0
Johnathan Hankins	DT	DT	DT	DT	DT	DT	DT	DT	DT	DT	DT	DT	-	_	_	_	-	12	12	0	0
Sean Harlow	PS	PS	P	PS	PS	PS	۱ ا	۱ ۱	الم	۱ ۱	\ \ \	۱ ا	-	[	_		-	1	0	0	0
Devin Harper	P	P	P	F3	۲3	۸ ۸		Α		Α			-	_	1 -			3	0	0	0
Peyton Hendershot	P	P	P	1	1	IR	IR	IR	IR	DFR	DFR	DFR	-	-	-	-	1	3	0	0	2
Brock Hoffman	P	P	C	P	P	P	P	P	P	P	P	P	-	_	_	_	-	12	1	0	0
Malik Hooker	S	S	S	S	S	S	S	S	S	S	S	S	_	_	_	_	-	12	12	0	0
Noah Igbinoghene	P	D	P	P	P	D	D	D	Ď	D	Ď	D	_	_	_	_	-	4	0	0	8
Malik Jefferson	PS	PS	PS	P	P	P	PS	PS	PS	PS	PS	PS	_	_	_	_	-	3	0	0	0
Buddy Johnson	10	10	۸	۸ .	۸ .	٨	۸	۸ .	, O	۸ .	۸ .	PS	-	-	-	-	١.	0	0	0	0
Durrell Johnson	PS	PS	PS	PS	PS	PS	PS	PS	PS	PS	PS	PS	-	-	-	-	-	Ö	Ö	Ö	Ö
Mikel Jones	٨	۸	۸	٨	PS	PS	۸	۸	۸	٨	۸	٨	-	-	-	-	-	Ö	Ö	Ö	ő
Ronald Jones	R/SUS	R/SUS	۸.	٨	۸	٨	٨	٨	Α	٨	۸.	٨	-	-	-	-	-	0	0	0	Ō
Jayron Kearse	S	S	S	S	S	S	S	P	P	S	1	S	-	-	-	-	-	11	9	0	1
CeeDee Lamb	WR	WR	WR	WR	WR	WR	WR	WR	WR	WR	WR	WR	-	-	-	-	-	12	12	0	0
Trey Lance	I-QB3	I-QB3	I-QB3	I-QB3	I-QB3	I-QB3	I-QB3	I-QB3	I-QB3	I-QB3	I-QB3	I-QB3	-	-	-	-	-	0	0	0	12
DeMarcus Lawrence	DE	DE	DE	DE	DE	DE	DE	DE	DE	DE	DE	DE	-	-	-	-	-	12	12	0	0
Jourdan Lewis	1	P	P	P	P	P	NCB	NCB	P	P	NCB	P	-	-	-	-	-	11	3	0	1
Hunter Luepke	P	P	P	P	P	P	P	P	P	P	P	P	-	-	-	-	-	12	0	0	0
Zack Martin	RG	RG	1	RG	RG	RG	RG	RG	RG	RG	RG	RG	-	-	-	-	-	11	11	0	1
Sean McKeon	PS	PS	PS	P	P	P	P	P	P	P	P	P	-	-	-	-	-	9	0	0	0
Israel Mukuamu	P	P	D	D	D	P	P	P	P	P	P	P	-	-	-	-	-	9	0	0	3
Osa Odighizuwa	DT	DT	DT	DT	DT	DT	DT	DT	DT	DT	DT	DT	-	-	-	-	-	12	12	0	0
DeMarvion Overshown	IR	IR	IR	IR	IR	IR	IR	IR	IR	IR	IR	IR	-	-	-	-	-	0	0	0	0
Adam Pankey	^	^	^	^	^	٨	^	PS	PS	PS	PS	PS	-	-	-	-	-	0	0	0	0
Micah Parsons	DE	LB	DE	LB	DE	DE	DE	DE	LB	DE	DE	DE	-	-	-	-	-	12	12	0	0
Tony Pollard	RB	RB	RB	RB	RB	RB	RB	RB	RB	RB	RB	RB	-	-	-	-	-	12	12	0	0
Dak Prescott	QB	QB	QB	QB	QB	QB	QB	QB	QB	QB	QB	QB	-	-	-	-	-	12	12	0	0
Willington Previlon	PS	PS	PS	PS	PS	PS	PS	PS	PS	PS	PS	PS	-	-	-	-	_	0	0	0	0
Billy Price Sheldrick Redwine	PS	PS	PS	PS PS	PS PS	PS PS	PS PS	PS PS	PS PS	PSIR	PSIR P	PSIR PS	-	-	-	-	-	0	0	0	0
	PS P	PS	PS	PS		D PS	PS	PS P		PS		D PS	_	-	-	_	-		0		
Asim Richards	P	DNP	DNP	P	D P	DNP	P	DNP	D P	D P	D DNP	DNP	-	-	_	_	-	6	0	0	6
Cooper Rush Eric Saubert	F	DINP	DINP	\ \ \	۸ .	DINP	P	DIVE	, ,	, P	DINP	DINP	_	-	_		-	6	0	6	0
Luke Schoonmaker	P	P	P	P	Р	P	P	P	P	P	P	P	-	-	-	-	-	12	0	0	0
Eric Scott	D	D	D	D	D	D	D	D	D	D	D	D	-	-	_		1	0	0	0	12
Dakoda Shepley	A	A	^	\ \ \	٨	٨	٨	PS	PS	PS	PS	PS			_	_	l -	0	0	0	0
Trent Sieg	P	P	P	P	Р	P	Р	P	P	P	P	P		_	_	_	-	12	0	0	0
Mazi Smith	P	P	P	P	P	P	P	P	P	P	P	P	-	_	_	_	-	12	0	0	0
Tyler Smith	1	1	LG	LG	LG	LG	LG	LG	LG	LG	LG	LG	-	-	-	-	-	10	10	0	2
Tyron Smith	LT	LT	DNP	l i	LT	LT	i	LT	LT	LT	LT	LT	-	-	_	_	_	9	9	1	2
Terence Steele	RT	ŔŤ	RT	RT	RT	RT	RT	RT	RT	RT	RT	RT	-	-	-	-	-	12	12	Ö	0
John Stephens	IR	IR	IR	IR	IR	IR	IR	İR	İR	IR	IR	IR	-	-	-	-	-	0	0	0	ő
Alex Taylor-Prioleau	PS	PS	PS	PS	PS	PS		^	^	, A	, A	, A	-	-	-	-	-	Ö	Ö	Ö	Ö
Juanyeh Thomas	S	P	P	P	P	Ī	Р	Р	Р	Р	Р	Р	-	-	-	-	-	11	1	0	1
Jalen Tolbert	P	WR	P	P	WR	P	P	WR	WR	P	P	WR	-	-	-	-	-	12	5	0	0
KaVontae Turpin	P	P	P	P	Р	P	P	P	Ī	P	P	P	-	-	-	-	-	11	0	0	1
Leighton Vander Esch	LB	LB	LB	LB	LB	İR	İR	İR	İR	İR	İR	İR	-	-	-	-	-	5	5	0	0
Deuce Vaughn	P	P	P	P	Р	D	D	D	P	D	D	D	-	-	-	-	-	6	0	0	6
Matt Waletzko	IR	IR	IR	IR	IR	IR	IR	IR	IR	IR	IR	IR	-	-	-	-	-	0	0	0	0
	PS	PS	PS	PS	PS	P	P	P	P	P	P	P	-	-	-	-	-	7	0	0	0
Tyrus Wheat Sam Williams	P	P	P	P	P	P	P	P	P	P	P	P	-	-	-	-	-	12	0	0	0
			P S IR	P P IR	P S IR	P S P	P P P	P S P	P S P	P S P	P S P	P S P	-	-	-	-	-	12 10 7	0 8 0	0 0	0 2 0

Position abbreviation indicated start, P=Played, D=Inactive, I=Inactive/Injured, I-QB3=Inactive - QB3, DNP=Did Not Play, PS=Practice Squad, IR=Reserve/Injured, R/SUS=Reserve/Suspended, DFR=Reserve/Designated for Return, A=Not on Roster, PSIR=Practice Squad/Injured Reserve, ^=With Other Team

# 2023/2022 STATISTICAL COMPARISON

2023

2022

19

11

76

645

45.4

40.1

7.3

23.7

DIFFERENCE

-6 -6 **2 72** 

0.8

1.7

0.8

7.3

COWBOYS OFFENSE

Penalties

**Fumbles Caused** 

Fumbles Recovered

Penalty Yards
Gross Punting Average
Net Punting Average

Punt Return Average Kickoff Return Average

Wins	9	9	0
Losses	3	3	0
Points Scored	388	333	55
Touchdowns	44	40	4
Field Goals Made	26	19	7
Field Goals Attempted	26	22	4
Field Goal Percentage	100.0%	86.4%	13.6%
Third Down Efficiency	48.5%	44.2%	4.3%
Net Yards per Game	380.4	355.9	24.5
NFL Rank Net Yds. per Game	5	11	-6
			3.5
Average Plays per Game	66.6	63.1	
Average Yards per Play	5.7	5.6	0.1
Rushing Yards per Game	117.0	145.9	-28.9
NFL Rank Rush Yds. per Game	11	7	4
Average Yards per Rush	4.1	4.7	-0.6
Rushing Attempts per Game	28.4	30.8	-2.3
Rushing Touchdowns	11	19	-8
	263.4	210.0	53.4
Net Passing Yards per Game			
NFL Rank Net Pass Yds. per Game	3	21	-18
Yards per Pass Attempt	7.8	7.0	0.8
Passing Attempts	431	373	58
Passing Completions	303	238	65
Completion Percentage	70.3%	63.8%	6.5%
Passing Touchdowns	26	18	8
Interceptions Thrown	7	10	-3
Sacks Allowed	27	15	12
Fumbles	9	8	1
Fumbles Lost	3	2	1
Penalties	90	86	4
Penalty Yards	764	669	95
Gross Punting Average	51.0	48.8	2.2
Net Punting Average	46.7	41.2	5.5
Punt Return Average	5.8	12.4	-6.7
Kickoff Return Average	22.3	23.1	-0.8
COWBOYS DEFENSE (OPPONENT)	2023	2022	DIFFERENCE
Points Allowed	220	206	14
Total Touchdowns Allowed	27	20	7
Field Goals Made	11	23	-12
Field Goals Attempted	15	27	-12
Field Goal Percentage	73.3%	85.2%	-11.9%
Third Down Efficiency	36.9%	33.8%	3.2%
Net Yards per Game	287.1	309.6	-22.5
NFL Rank Net Yds. per Game	3	6	-3
Average Plays per Game	59.8	64.2	-4.4
Average Yards per Play	4.8	4.8	0.0
Rushing Yards per Game	106.0	129.8	-23.8
NFL Rank Rush Yds. per Game	10	24	-14
Average Yards per Rush	4.1	4.6	-0.5
Rushing Attempts per Game	26.1	28.3	-2.2
Rushing Touchdowns Allowed	10	6	4
Net Passing Yards per Game	181.1	179.8	1.3
NFL Rank Net Pass Yds. per Game	5	2	3
Yards per Pass Attempt	6.6	6.5	0.1
Passing Attempts	366	383	-17
Passing Completions	218	243	-25
Completion Percentage	59.6%	63.4%	-3.9%
Passing Touchdowns Allowed	17	14	3
Interceptions	13	10	3
Sacks	38	48	-10
Fumbles Caused	13	10	-6

13 5 78

717

46.2

41.9

8.1

# GAME-BY-GAME STARTERS AND INACTIVES

					202	23 REGULAR	SEASON						
						OFFENS	E						
DATE	OPPONENT	WR	LT	LG	С	RG	RT	TE	WR	WR	WR	QB	RB
9/10	at N.Y. Giants	B. Cooks	T. Smith	C. Edoga	T. Biadasz	Z. Martin	T. Steele	J. Ferguson		M. Gallup	C. Lamb	D. Prescott	T. Pollard
9/17	N.Y. Jets	M. Gallup	T. Smith	C. Edoga	T. Biadasz	Z. Martin	T. Steele	J. Ferguson		J. Tolbert	C. Lamb	D. Prescott	T. Pollard
9/24	at Arizona	B. Cooks	C. Edoga	T. Smith	B. Hoffman	T. Bass	T. Steele	J. Ferguson		M. Gallup	C. Lamb	D. Prescott	T. Pollard
10/1	New England	B. Cooks	C. Edoga	T. Smith	T. Biadasz	Z. Martin	T. Steele	J. Ferguson		M. Gallup	C. Lamb	D. Prescott	T. Pollard
10/8	at San Francisco	B. Cooks	T. Smith	T. Smith	T. Biadasz	Z. Martin	T. Steele		J. Tolbert	M. Gallup	C. Lamb	D. Prescott	T. Pollard
10/16	at L.A. Chargers	B. Cooks	T. Smith	T. Smith	T. Biadasz	Z. Martin	T. Steele	J. Ferguson		M. Gallup	C. Lamb	D. Prescott	T. Pollard
10/29	L.A. Rams	B. Cooks	C. Edoga	T. Smith	T. Biadasz	Z. Martin	T. Steele	J. Ferguson		M. Gallup	C. Lamb	D. Prescott	T. Pollard
11/5	at Philadelphia	M. Gallup	T. Smith	T. Smith	T. Biadasz	Z. Martin	T. Steele	J. Ferguson		J. Tolbert	C. Lamb	D. Prescott	T. Pollard
11/12	N.Y. Giants	B. Cooks	T. Smith	T. Smith	T. Biadasz	Z. Martin	T. Steele	J. Ferguson		J. Tolbert	C. Lamb	D. Prescott	T. Pollard
11/19	at Carolina	B. Cooks	T. Smith	T. Smith	T. Biadasz	Z. Martin	T. Steele	J. Ferguson		M. Gallup	C. Lamb	D. Prescott	T. Pollard
11/23	Washington	B. Cooks	T. Smith	T. Smith	T. Biadasz	Z. Martin	T. Steele	J. Ferguson		M. Gallup	C. Lamb	D. Prescott	T. Pollard
11/30	Seattle	B. Cooks	T. Smith	T. Smith	T. Biadasz	Z. Martin	T. Steele	J. Ferguson		J. Tolbert	C. Lamb	D. Prescott	T. Pollard
12/10	Philadelphia												
12/17	at Buffalo												
12/24	at Miami												
12/30	Detroit												
1/7	at Washington												

					2023	REGULAR SEAS	ON							
						DEFENSE								
DATE	OPPONENT	DE	DT	DT	DE	LB	LB	LB	СВ	NCB	СВ	s	s	S
9/10	at N.Y. Giants	D. Lawrence	J. Hankins	O. Odighizuwa	M. Parsons	L. Vander Esch	D. Clark		S. Gilmore		T. Diggs	J. Kearse	M. Hooker	J. Thomas
9/17	N.Y. Jets	D. Lawrence	J. Hankins	O. Odighizuwa	C. Golston	L. Vander Esch	D. Clark	M. Parsons	S. Gilmore		T. Diggs	J. Kearse	M. Hooker	
9/24	at Arizona	D. Lawrence	J. Hankins	O. Odighizuwa	M. Parsons	L. Vander Esch	D. Clark		S. Gilmore		D. Bland	J. Kearse	M. Hooker	D. Wilson
10/1	New England	D. Lawrence	J. Hankins	O. Odighizuwa	C. Golston	L. Vander Esch	D. Clark	M. Parsons	S. Gilmore		D. Bland	J. Kearse	M. Hooker	
10/8	at San Francisco	D. Lawrence	J. Hankins	O. Odighizuwa	M. Parsons	L. Vander Esch	D. Clark		S. Gilmore		D. Bland	J. Kearse	M. Hooker	D. Wilson
10/16	at L.A. Chargers	D. Lawrence	J. Hankins	O. Odighizuwa	M. Parsons	M. Bell	D. Clark		S. Gilmore		D. Bland	J. Kearse	M. Hooker	D. Wilson
10/29	L.A. Rams	D. Lawrence	J. Hankins	O. Odighizuwa	M. Parsons	M. Bell	D. Clark		S. Gilmore	J. Lewis	D. Bland	J. Kearse	M. Hooker	
11/5	at Philadelphia	D. Lawrence	J. Hankins	O. Odighizuwa	M. Parsons	M. Bell	D. Clark		S. Gilmore	J. Lewis	D. Bland	D. Wilson	M. Hooker	
11/12	N.Y. Giants	D. Lawrence	J. Hankins	O. Odighizuwa	C. Golston	R. Evans	D. Clark	M. Parsons	S. Gilmore		D. Bland	D. Wilson	M. Hooker	
11/19	at Carolina	D. Lawrence	J. Hankins	O. Odighizuwa	M. Parsons	M. Bell	D. Clark		S. Gilmore		D. Bland	D. Wilson	M. Hooker	J. Kearse
11/23	Washington	D. Lawrence	J. Hankins	O. Odighizuwa	M. Parsons	M. Bell	D. Clark		S. Gilmore	J. Lewis	D. Bland	D. Wilson	M. Hooker	
11/30	Seattle	D. Lawrence	J. Hankins	O. Odighizuwa	M. Parsons	M. Bell	D. Clark		S. Gilmore		D. Bland	D. Wilson	M. Hooker	J. Kearse
12/10	Philadelphia													
12/17	at Buffalo													
12/24	at Miami													
12/30	Detroit													
1/7	at Washington													

Rookies <u>underlined</u>.

				2023 REGULAR SEAS	SON INACTIVES			
DATE	OPPONENT	1	2	3	4	5	6	7
9/10	at N.Y. Giants	J. Brooks	V. Fehoko	T. Lance-*	J. Lewis-I	E. Scott	Tyler Smith-I	D. Wilson-I
9/17	N.Y. Jets	B. Cooks-I	V. Fehoko	N. Igbinoghene	T. Lance-*	E. Scott	Tyler Smith-I	D. Wilson-I
9/24	at Arizona	T. Biadasz-I	J. Brooks	V. Fehoko	T. Lance-*	Z. Martin-l	I. Mukuamu	E. Scott
10/1	New England	J. Brooks	V. Fehoko	P. Hendershot-I	T. Lance-*	I. Mukuamu	E. Scott	Tyron Smith-I
10/8	at San Francisco	J. Brooks	V. Fehoko	P. Hendershot-I	T. Lance-*	I. Mukuamu	A. Richards	E. Scott
10/16	at L.A. Chargers	V. Fehoko	N. Igbinoghene	T. Lance-*	A. Richards	E. Scott	J. Thomas-I	D. Vaughn
10/29	L.A. Rams	J. Brooks	V. Fehoko	N. Igbinoghene	T. Lance-*	E. Scott	Tyron Smith-I	D. Vaughn
11/5	at Philadelphia	J. Brooks	V. Fehoko	N. Igbinoghene	T. Lance-*	E. Scott	D. Vaughn	
11/12	N.Y. Giants	V. Fehoko	N. Igbinoghene	T. Lance-*	A. Richards	E. Scott	K. Turpin-I	
11/19	at Carolina	N. Igbinoghene	T. Lance-*	A. Richards	E. Scott	D. Vaughn		
11/23	Washington	N. Igbinoghene	J. Kearse-I	T. Lance-*	A. Richards	E. Scott	D. Vaughn	
11/30	Seattle	J. Brooks	N. Igbinoghene	T. Lance-*	A. Richards	E. Scott	D. Vaughn	
12/10	Philadelphia							
12/17	at Buffalo							
12/24	at Miami							
12/30	Detroit							
1/7	at Washington							

# **GAME-BY-GAME ELEVATIONS**

Date	Opponent	STANDARD	ELEVATION
9/10	@ N.Y. Giants	CB, C.J. Goodwin	C, Brock Hoffman
9/17	N.Y. Jets	CB, C.J. Goodwin	C, Brock Hoffman
9/24	@ Arizona	C, Sean Harlow	C, Brock Hoffman
10/1	New England	LB, Malik Jefferson	TE, Sean McKeon
10/8	@ San Francisco	LB, Malik Jefferson	TE, Sean McKeon
10/16	@ LA Chargers	RB, Malik Davis	LB, Malik Jefferson
10/29	LA Rams	LB, Rashaan Evans	TE, Eric Saubert
11/5	@ Philadelphia	LB, Rashaan Evans	
11/12	N.Y. GIANTS	LB, Rashaan Evans	
11/19	@ Carolina	NO	DNE
11/23	Washington	S, Sheldrick Redwine	
11/30	Seattle	TE, Princeton Fant	
12/10	Philadelphia		
12/17	@ Buffalo		
12/24	@ Miami		
12/30	Detroit		
1/7/23	@ Washington		







# 2023 NON-MEDIA GUIDE BIOS



TRANSACTION SUMMARY:

7/6/23: Signed with Dallas as a free agent.

2023 (USFL):

Returned to the Birmingham Stallions for the 2023 season and converted 14-of-15 field goals and all 35 PATs.

Led the league in kickoffs, notching 57 kicks and six touchbacks (10.5%).
Helped lead the Stallions to their second consecutive USFL title.

2022 (USFL):

Drafted as a placekicker by the Birmingham Stallions in the 32nd round of the 2022 USFL Draft. Led the league in kicking, making 18-of-22 field goals and 22-of-24 PATs on the season. Reponsible for Stallion kickoffs, leading the league with 55 total kicks and tallied seven touchbacks (12.7%).

Helped the Stallions to programs first championship title.

Earned All-USFL honors.

#### **COLLEGE:**

Played four seasons of soccer at Notre Dame (2013-16).

Scored 15 goals and totalled four assists in 76 appearances as a defender for the Fighting Irish.

In his senior season at Notre Dame, was named NSCAA third-team All-American, NSCAA first-team All-South Region, and first-team All-ACC.

Drafted in the first round of the 2017 MLS Draft (21st overall) by Toronto FC, playing for their minor league affiliate and then signed with the Philadelphia Union in 2018 to play with its minor league affiliate.

PERSONAL:

Attended Plano, Texas, High School where he played soccer his freshman and sophomore years.

Rated as the 24th best recruit in the class of 2013 by College Soccer News and ranked as the 43rd best player nationally in the class of 2013 according to Top Drawer Soccer.

Graduated with a computer science degree from Notre Dame.





**PRO:** The Cowboys added a playmaker to the defense when they signed Rashaan Evans to the active roster in Week 11 of the 2023 season. Evans was drafted in the first round by Tennessee (22nd overall) of the 2018 NFL Draft. Over his four seasons with the Titans, Evans amassed 355 tackles, 3.0 sacks, three interceptions, 24 quarterback pressures, 17 tackles for loss, one forced fumble, three fumble recoveries, and 11 passes defensed. After his stint with Tennessee, Evans signed with Atlanta as a free agent in 2022 where he tallied a career-best 159 tackles, 2.0 sacks, three guarterback pressures, six tackles for loss, one forced fumble, two fumble recoveries and four passes defended. Evans spent one month on Dallas' practice squad, playing in three games as an elevation before signing to the active roster.

TRANSACTION SUMMARY:

11/18/23: Signed to Dallas' active ros 10/12/23: Signed to Dallas' practice s 9/12/23: Signed to Philadelphia's pra 4/6/22: Signed with Atlanta as a free agent. 5/15/18: Drafted in the first round (2)

Signed to Dallas' active roster.
Signed to Dallas' practice squad.
Signed to Philadelphia's practice squad and waived (9/15).

the Cowboys active roster.

Drafted in the first round (22nd overall) by Tennessee.

2023 (Philadelphia/Dallas):

Signed to Philadelphia's practice squad, released and signed to Dallas' practice squad, where he was elevated three times before signing to





2022 (Atlanta):

• Started all 17 games with the Falcons notching 159 tackles, 2.0 sacks, four passes defended, three quarterback pressures, six tackles for Started all 17 games with the raicons hoteling loss, one forced fumble and a fumble recovery.

Recorded a season-high 15 tackles against Pittsburgh (12/4).

2021 (Tennessee):

Saw action in 12 games in his final season with the Titans, posting 57 tackles, two interceptions, three tackles for loss, one forced fumble, one fumble recovery and two passes defensed throughout the season.

Recorded a season-high eight tackles against Indianapolis (9/26)

2020 (Tennessee): Started all 16 games at linebacker and finished third on the team with 96 tackles, while also registering a half sack, a stop for loss, six quarterback pressures, five passes defensed and a fumble recovery.

Started the postseason contest against Baltimore (1/10/22) and notched nine tackles, including a stop for loss. Led the team in tackles twice in 2020 with eight against Buffalo (10/13) and nine at Baltimore (11/22).

Led or tied for the team lead in quarterback pressures three times in 2020 at Baltimore (11/22), against Cleveland (12/6), at Green Bay

Tied for the team lead in passes defensed twice in 2020 at Jacksonville (12/13) and at Houtson (1/3/21).

2019 (Tennessee):

Started all 16 games at linebacker and led the team with a 139 tackles and 11 stops for loss.

Also posted 2.5 sacks, 11 quarterback pressures, a pass defensed and a fumble recovery he returned for a touchdown. Started all three postseason contests and recorded 22 tackles, two quarterback pressures and three stops for loss.

Led the team in tackles seven times.

Tied for the team lead in sacks twice against Kansas City (11/10) and against Jacksonville (11/24).

2018 (Tennessee):

 Played in 15 games with seven starts at linebacker as a rookie, where he collected 63 tackles, six quarterback pressures, two tackles for loss and three passes defensed.

Was inactive for one contest at Miami (9/9) because of a hamstring injury. Led the team in tackles twice, with seven tackles against Baltimore (10/14) and eight against New York Jets (12/2).

Saw action in his first career NFL game against Houston (9/16). Made his first career start at Jacksonville (9/23), posting one tackle.

**COLLEGE:** 

• Played four seasons at the University of Alabama (2014-17), appearing in 53 games and tallying 14 starts with the Crimson Tide.

Notched 152 total tackles, 15.0 sacks, 23.5 tackles for loss, five passes defensed, 19 quarterback pressured, two forced fumbles and two fumble recoveries over his collegiate career.

Started 14 games over his final two seasons and appeared in three CFP National Championship contests with two victories

- As a senior (2017), started all 12 games he played and tied for the team lead in tackles with 74. He led the Crimson Tide with 13 tackles for loss despite missing a pair of games due to injury. Also posted seven quarterback pressures, 6.0 sacks, three passes defensed, one forced fumble and one fumble
- Named First Team All-American by the AFCA, Associated Press first-team All-SEC and second-team All-SEC by conference coaches. Chosen as one of 15 semifinalists for the Butkus Award. Tabbed to the Nagurski Trophy Preseason Watch Lists and earned Second Team Preseason All-American recognition
- As a junior (2016), saw action in 14 games with two starts in his first season at inside linebacker, entering the starting lineup after an injury to Shaun Dion Hamilton. Totaled 53 tackles, 4.0 sacks, 4.5 tackles for loss, two passes defensed, six quarterback pressures, one forced fumble and one fumble recovery.
- As a sophomore (2015), saw action in 14 games at outside linebacker and on special teams. Totaled 10 tackles, 4.0 sacks, four tackles for loss and three quarterback pressures.
- Appeared in 13 games as a true freshman in 2014 and totaled 15 tackles, 1.0 sack, two tackles for loss and three quarterback pressures. **PERSONAL:**

- Attended Auburn, Ala., High School where he became a five-star prospect, ranked as the No. 2 outside linebacker in the nation and No. 52 overall player
- Récorded 77 tackles, 17.5 sacks, five passes defensed, three forced fumbles, one fumble recovery and one blocked punt in his senior year.

Graduated from Alabama in December 2017 with a degree in psychology.

						EV	ANS	' NFL	. TO	TALS	5								
					DEFEN						INT	ERCEP	TIONS	;		FU	MBLES	REC	
Year Team	GP-GS	ST	AT 24	TT 63	Sks- Yds	Tkl/ Ls	QB Prs	<b>PBU</b> 3	FF	No	Yds	Avg	Lg	TD	No	Yds	Avg	Lg	TD
2018 Tennessee 2019 Tennessee	15-7 16-16	42 84	21 – 55 – 37 –	139	0.0(0) 2.5(13.5)	2() 11()	6 11	Ĭ	0	0	0	0.0	0	0	1	53 25	0.0 53.0	0 53t	1
2020 Tennessee 2021 Tennessee 2022 Atlanta	16-16 12-11 17-17	59 35 86	22 –	57	0.5(0.5)	3()	1	5 2	1	0 2	1	0.0 0.5 0.0	0	0	1	0	25.0 0.0 0.0	25 0	0
Totals	47-32	306	73 – <b>208 –</b>	-44	2.0(17.0) <b>5.0(31)</b>	23()	<b>27</b>	15	2	2	1	0.0	1	0	5	78	15.6	53t	1
D	00.00				Sks-	Tkl/	QB												
Playoffs 2019 Tennessee	<b>GP-GS</b> 3-3	<b>ST</b> 16	<b>AT</b> 6 –	<b>TT</b> 22	<b>Yds</b> 0.0(0)	<b>Ls</b> 3()	<b>Prs</b> 2	<b>PBU</b> 0	<b>FF</b> 0	<b>No</b> 0	<b>Yds</b> 0	<b>Avg</b> 0.0	<b>Lg</b> 0	<b>TD</b> 0	<b>No</b>	<b>Yds</b> 0	<b>Avg</b> 0.0	<b>Lg</b> 0	<b>TD</b> 0
2020 Tennessee 2021 Tennessee	1-1 0-0	5 0	4 – 0 –	9	0.0(0) 0.0(0)	1() 0(0)	1	0	0	0	0	0.0 0.0	0	0	0	0	0.0 0.0	0	0
Totals	4-4	21	10 -	31	0.0(0)	4()	3	0	0	0	0	0.0	0	0	0	0	0.0	0	0







**PRO:** The Dallas Cowboys added depth to the secondary when they traded for former first round pick, Noah Igbinoghene, right before the 2023 roster cut deadline. Igbinoghene, originally drafted by Miami, 30th overall, in the 2020 NFL Draft, gets a clean slate in Dallas. Over three seasons with the Dolphins, Igbinoghene saw action in 32 games and tallied 24 tackles, one interception and five pass breakups with two fumble recoveries.

#### TRANSACTION SUMMARY:

8/29/23: Traded to Dallas from Miami for Kelvin Joseph. 4/23/20: Drafted in the first round (30th overall) by Miami.

2023 (Miami/Dallas):

• Went to training camp with Miami and was traded to Dallas at the roster cut deadline.

2022 (Miami):

 Played in nine games and accumulated two starts during his third season with the Dolphins recording 10 tackles, one interception and three pass breakups.

Notched his first career interception to clinch a Miami victory over Pittsburgh (10/23) when he picked off Kenny Pickett in the endzone with 30 seconds remaining in the game.

2021 (Miami):

- Saw action in seven games and recorded one start while tallying four tackles and two special teams tackles.
  Recorded a season-high four tackles at Jacksonville in London (10/17).

2020 (Miami):

 Played 16 games and accumulated two starts in his rookie season and notched 10 tackles, two pass breakups, three special teams tackles and two fumble recoveries.

- Amassed four kickoff returns for 68 yards (17.0 avg).
  Made his NFL debut at New England (9/13), recording two tackles and becoming the youngest player in Dolphins history to appear in a game at 20 years, 291 days old.
- Made his first start at safety at Jacksonville (9/24), notching three tackles and his first career pass breakup.

**COLLEGE:** 

- Was a three-year letterman (2017-19) and two-year starter at Auburn, switching from wide receiver to cornerback before his sophomore season.
  Saw action in 40 games and accumulated 22 starts as a Tiger, finishing with 92 tackles, one interception, 19 pass breakups, one forced fumble, six receptions for 24 yards (4.0 avg), one carry for 11 yards, 44 kickoff returns for 1,199 yards (27.3 avg) and two touchdowns.

  In 2019, started all 13 games at cornerback, amassing 42 tackles, seven passes defensed, nine kickoff returns for 1,199 yards (27.3 avg) and one
- kickoff resturn touchdown.
- Played in 13 games with nine starts at corner during the 2018 season. Accrued 50 tackles, one interception, 12 passes defensed, one forced fumble and 11 kickoff returns for 311 yards (28.3 avg).
   Saw action in all 14 games as a freshman in 2017, tallying six receptions for 24 yards (4.0 avg), one carry for 11 yards, 24 kickoff returns for 571
- yards (28.3 avg) and one kickoff return touchdown.

#### PERSONAL:

- Attended Hewitt-Trussville High School in Trussville, Ala, where he played wide receiver.
- Competed in track and field at Auburn his freshman year, where he finished seventh in the triple jump (15.24m) at the 2018 SEC Indoor Championships.
- His parents, Festus and Faith Igbinoghene, were both Olympic track athletes for Nigeria.
- Majored in business management at Auburn.

					IG	BINO	GHE	NE'S	NFL	. TO	TALS									
			DEFENSE Sks- Tkl/ QB						INTERCEPTIONS FUMBLES REC											
Year Team	GP-GS	ST	ΑT	TT	Yds	Ls	Prs	PBU	FF	No	Yds	Avg	Lg	TD	No	Yds	Avg	Lg	TD	
2020 Miami	16-2	9	1 –	10	0.0(0)	0(0)	0	2	0	0	0	0.0	Õ	0	2	0	0.0	0	0	
2021 Miami	7-1	4	0 –	4	0.0(0)	0(0)	0	0	0	0	0	0.0	0	0	0	0	0.0	0	0	
2022 Miami	9-2	8	2 -	10	0.0(0)	0(0)	0	3	0	1	0	0.0	0	0	0	0	0.0	0	0	
Totals	32-5	21	3 –	24	0.0(0)	0(0)	0	5	0	1	0	0.0	0	0	2	0	0.0	0	0	
				K	ICKOFF RE	TURNS														
Year Team 2020 Miami 2021 Miami 2022 Miami			<b>No</b> 4 0 0	<b>Yds</b> 68 0	<b>Avg</b> 17.0 0.0 0.0	22 - -		<b>TD</b> 0 0 0												







**PRO:** Prior to their final 2023 preseason game, the Dallas Cowboys added a young, talented signal caller to the quarterback room when sending a 2024 fourth round pick to the San Francisco 49ers for Trey Lance, the former third overall pick from the 2021 NFL Draft. While learning under veteran quarterbacks Dak Prescott and Cooper Rush in Dallas, Lance will continue to develop his dual-threat abilities that made him such a sought after prospect in the Draft. Along with 797 career passing yards, Lance has rushed for 235 yards on 54 carries (4.4 avg.) in eight career games. Lance began the 2022 season as San Francisco's starting quarterback before suffering a season-ending ankle injury in Week 2.

TRANSACTION SUMMARY:

8/26/23: 9/21/22: 4/29/21: Traded to Dallas from San Francisco for a 2024 fourth round pick.

Placed on Reserve/Injured with an ankle injury.
Drafted in the first round (third overall) by San Francisco.

2023 (San Francisco/Dallas): Started training camp on the 49ers roster before being traded to Dallas prior to the last preseason game.

2022 (San Francisco):

 Started two games and completed 15-of-31 passes for 194 yards, while adding 67 rushing yards on 16 carries (4.2 avg.), before suffering a season-ending ankle injury in the Week 2 contest against Seattle (9/18).

2021 (San Francisco):

Appeared in six games as a rookie, with two starts, and completed 41 of his 71 pass attempts (57.7%) for 603 yards, five touchdowns and a quarterback rating of 97.3. Also added 38 rushes for 168 yards and a score.

Threw for a touchdown on his first two pass attempts - a five-yard touchdown pass at Detroit (9/12) and 76-yard score against Seattle (10/3) - to become the first player in the last 40 years to throw a touchdown on each of his first two pass completions.

Stepped in for an injured Jimmy Garoppolo (calf) in the second half against Seattle (10/3), completing nine-of-19 passes for 157 yards, two

touchdowns and a quarterback rating of 117.1.

Made his first career start at Arizona (10/10), completing 15-of-29 attempts for 192 yards and rushing for 89 yards on 16 carries (5.6 avg.). Started his second game of the season in Week 17 against Houston (1/2/22), setting career-highs in passing yards (249), completion percent-

age (69.6%) and tied a career-high with two touchdown passes. **COLLEGE:** 

Appeared in 19 games, with 17 starts, in three seasons at North Dakota State (2018-20) as a dual-threat quarterback, completing 208-of-318 attempts (65.4%) for 2,947 passing yards, 30 touchdowns and one interception to go along with 1,325 rushing yards and 18 touchdowns on 192 carries (6.9

Started one game in 2020 before the season was canceled due to the COVID-19 pandemic. In his lone appearance, threw for 149 yards and two touch-

downs while adding 143 rushing yards and two scores on the ground. In 2019 as a redshirt freshman, started all 16 games and completed 192-of-287 passes (66.9%) for 2,786 yards and 28 touchdowns while rushing for 1,100 yards and 14 touchdowns. Became the first freshman to be awarded the STATS FCS Walter Payton Award as the top offensive player in the FCS. Also awarded the Jerry Rice Award as the top freshman player, becoming the first player to win both major FCS legacy awards in the same season.

Redshirted as a true freshman in 2018, playing in two contests and attempting just one pass.

#### PERSONAL:

- Attended Marshall, Minn., High School where he was a three-year starter at both quarterback and safety. In his senior season, threw for 1,386 yards and 14 touchdowns with 641 rushing yards and 10 touchdowns on the ground. Also recorded 54 tackles and three interceptions.
   Team captain and all-conference performer in both football and basketball at Marshall High School.
- Majored in strategic communication with a minor in business administration at North Dakota State.

LANCE'S NFL TOTALS													
PASSING													
Year Team GP-GS	Att	Cmp	Pct	Y	ds	Yds/Att	TD	TD%	Int	Int%	Long	Sacks	Rating
2021 San Francisco6-2	71	41	57.7	6	03	8.5	5	7.0	2	2.8	76t	4/15	97.3
2022 San Francisco2-2	31	15	48.4	1	94	6.3	0	0.0	1	3.2	44	2/9	55.0
Totals8-4	102	56	54.9	7	97	7.8	5	4.9	3	2.9	76t	6/24	84.5
		R	USHING										
Year Team	No	Yds	Avg	Long	TD								
2021 San Francisco	38	168	4.4	15	1								
2022 San Francisco	16	67	4.2	13	0								
Totals	54	235	4.4	15	1	_							







ONE COWBOYS WAY 🖈 FRISCO, TEXAS 75034 🖈 P:972.497.4959 🖈 WWW.DALLASCOWBOYS.COM

# **2023 PLAYER BIO UPDATES** Week 14 vs. Philadelphia Eagles

#### 5 Bryan Anger, P

Games/Starts: 2023-12/0 Career-188/0

	riay	JIIS. 2U	22-	2/0	Ca	ireer-	3/0		
No Last Game	Yds	Avg		unting In20	Lg	Blk	Ret	RetYds	Net
<b>2023</b> 31 <b>Career</b> 815	1,580 38,107			13 296	63 83	0 5	16 371	130 2,995	45.5 41.3
		Asst –		ial Tea t l	ms FF	FR	ВР	BFG	ВХР
Last Week 2023 Career	1	0 -	14	1 4					

Served as the special teams captain in Week 5.
 at N.Y. Giants (9/10) Had three punts for a gross average of 48.7 and a net average of 39.7, with one punt downed inside the opponent's 20-yard line and one touchback.

nent's 20-yard line and one touchback.

vs. N.Y. Jets (9/17) Punted three times for a gross average of 51.7 and a net average of 49.3, with one punt downed inside the opponent's 20-yard line and a long punt of 55 yards.

at Arizona (9/24) Had two punts, with a long of 52 yards, and posted a gross average of 51.0 and a net average of 41.5.

vs. New England (10/1) Had two punts for a gross average of 56.0 and a net average of 57.0, with both downed inside the 20-yard line and a long of 57 yards. Also successfully completed a two-point conversion when he threw a scoring pass to defensive lineman Chauncey Golston on a fake extra point attempt in the second quarter.

at San Francisco (10/8) Tallied five punts that recorded a gross average of 50.8 and a net average of 43.0, along with one punt downed inside the 20-yard line and a long punt of 54 yards.

at LA Chargers (10/16) Had four punts that averaged a gross of 52.3 and a net of 42.8, with one downed inside the opponent's 20-yard line and a long punt of 56 yards. Also recorded his first special teams tackle since 2020 while with Houston.

vs. LA Rams (10/29) Limited to only two punts that went for 51.0 (gross) and 45.1 (net), with one landing inside the opponent's 20-yard line along with a long punt of 52 yards.

yard line along with a long punt of 52 yards. **at Philadelphia (11/5)** His two punts averaged 41.0 (gross) and 39.0 (net), with one punt landing inside the 20-yard line and a long

punt of 52.

vs. N.Y. Giants (11/12) Launched two punts that had a gross and net average of 46.5, with both downed inside the 20-yard line and a

long punt of 48 yards.

at Carolina (11/19) Punted three times for 176 yards, which amounted to a season-high 58.7 gross punting average (fourth-highest of his career), a net average of 47.3, a season-long punt of 63 yards, one punt downed inside the 20 yard-line and one touchback.

vs. Washington (11/23) On three punts recorded a 52.7 gross average, a 49.7 net average, two punts downed inside the 20-yard line and a long punt of 59 yards.

vs. Seattle (11/30) Was active and held for placekicker Brandon Aubrey on four field goals and three extra points, but did not have a

brey on four field goals and three extra points, but did not have a punting opportunity, as neither team punted in the game. It was the first time in Cowboys history - fifth occurrence in NFL history - that no punts were recorded in a single game.

#### 92 Dorance Armstrong, DE

Games/Starts: 2023-12/0 Playoffs: 2022-2/0 Career-88/13 Career-3/0

Sc	olo	Tackle Asst		Tot	Sks/ Yds	Tkl/ Loss	QB Prs	PBU	FF-FR
<b>2023</b> 8	.9	15	_		5.0(-22) 21.0(-135)		3 21 91	1 1 4	2-5

Career	No.	Yds.	Avg.	Lg	TD	<b>No.</b> 3	<b>Avg.</b> 12.3		
			C.,	ooiol'	Toomo				

**Fumble Recoveries** 

Solo Asst -Tot RP RFG **RXP** 

Interceptions

• Served as the defensive captain in Week 12. at N.Y. Giants (9/10) Had two tackles, 2.0 sacks - third career game with 2.0-or-more sacks - a tackle for loss and four quarterback hurries. His two sacks contributed to a team seven sacks, second-most in a season opener in team history. Part of a defense whose 40-0 victory marked the largest shutout in Cowboys history and the largest shutout in a NFL sea-

largest shutout in Cowboys history and the largest shutout in a NFL season opener since 1999 when Pittsburgh defeated Cleveland 43-0.

vs. N.Y. Jets (9/17) Contributed two stops and a hurry.

at Arizona (9/24) Made two stops.

vs. New England (10/1) Logged two tackles and two hurries.

at San Francisco (10/8) Assisted on two tackles and added a hurry.

at LA Chargers (10/16) Had two stops and a quarterback pressure.

vs. LA Rams (10/29) Tallied two tackles, a sack and a hurry.

at Philadelphia (11/5) Added a tackle, a half sack and two hurries.

vs. N.Y. Giants (11/12) Made two tackles, a sack and a quarterback hurry. Surpassed 20.0 career sacks (20.5).

at Carolina (11/19) Notched two tackles, a half sack and three hurries.

vs. Washington (11/23) Logged two tackles and two hurries.

vs. Seattle (11/30) Totaled three stops, three hurries and a pass breakup.

# 17 Brandon Aubrey, K

Games/Starts: 2023-12/0 Career-12/0

	Scoring	9	Kickoffs Opp Ave					
Last Game 2023	<b>FG</b> 4-4 26-26	<b>Lng</b> 38 58	<b>Pts</b> 15 114	<b>No</b> 9 81	<b>TB</b> 9 76	<b>TB%</b> 100.0 93.8	<b>Ret</b> 0 3	Ret 0.0 31.0
Field Goals Last Game 2023	<b>20-29</b> 0-0 9-9		<b>0-39</b> 4-4 1-11	<b>40-49</b> 0-0 1-1	0-	<b>)+</b> -0 -5 :	<b>Total</b> 4-4 26-26	Pct 100.0 100.0

Named NFC Special Teams Player of the Month (October) after he was eight-of-eight on field goals during that time, including two makes from 50-plus yards, to go 18-for-18 on the season, tying Travis Coons for the most field goals made without a miss to start an NFL career, Also made serves the property of the player of the made a career-long 58-yard field goal against the LA Rams (10/29), third-longest field goal by a Cowboys rookie kicker and tied the third-longest field goal by any kicker in October. Added 23 touchbacks on 23 kickoffs and was 11-of-11 on PATs. Became the fourth Cowboy - third kicker - to be named NFC Special Teams POTM, joining kickers Chris Boniol (November 1996) and Richie Cunningham (September 1904) and kick styrings (September 1904). 1997) and kick returner Jason Tucker (December 1999).

Brandon Aubrey, cont.

• Named NFC Special Teams Player of The Week (Week 8) after he went two-for-two on field goals against the LA Rams (10/29) includwent two-for-two on field goals against the LA Rams (10/29) including a career-long 58-yard field goal in the contest, the third-longest field goal by a Cowboys rookie kicker and the second-longest field goal by any kicker in Week 8. Added eight touchbacks on eight kick-offs and was five-of-five on PATs in the game. Became the first Cowboy to earn NFC Special Teams POTW since Brett Maher in 2019 (against Philadelphia, 10/20).

at N.Y. Giants (9/10) Made his NFL debut as Dallas' placekicker and connected on both of his first career field goals (21, 38) and was four-of-five on the first extra points of his career. Also handled kickoff

four-of-five on the first extra points of his career. Also handled kickoff

duties, landing touchbacks on all eight.

vs. N.Y. Jets (9/17) Successful on all five of his field goal attempts (35, 21, 55, 26, 30) and his lone PAT. Also had touchbacks on all eight kickoffs for the second straight week. Became the fourth Cowback of the second straight week and the second straight week. boys rookie kicker to make at least five field goals in a game (Dan Bailey, Roger Ruzek, Richie Cunningham) and the first since Bailey made six against Washington in 2011 (9/26). His seven field goals made in 2023 are the second-most through a Cowboys kicker's first two career games, trailing only Cunningham (eight in 1997), and he is also the first kicker in franchise history to make all of his first seven field goal attempts. His 55-yard field goal was the third-longest field goal by a Cowboys rockie kicker trailing only Brett Mahor's 62

field goal by a Cowboys rookie kicker, trailing only Brett Maher's 62 and 59-yard field goals as a rookie in 2018. **at Arizona (9/24)** Connected on all three field goals (49, 27, 26) and his lone PAT. Also had four touchbacks on five kickoffs. Became the first rookie kicker in franchise history to make his first 10 career field goal attempts. Also became the fifth kicker in NEI history to make goal attempts. Also became the fifth kicker in NFL history to make

ys. New England (10/1) Was once again perfect on all three field goals (23, 23, 33) and all three PATs. Became the eighth kicker in NFL history to start his career 13-for-13 or better.

at San Francisco (10/8) Made his only field goal from 50 yards along with an extra point. Became the seventh kicker in NFL history to start his career 14-for-14-or-better. His 52 points thus far on the season are the third-most kicking points by a Cowboy in his first five season are the third-most kicking points by a Cowboy in his first five career games behind Cunningham (62, 1997) and Bailey (55, 2011).

at LA Chargers (10/16) Stayed perfect on the season on field goals by adding two more (32, 39) along with two extra points. Also had

touchbacks on all four kickoffs.

vs. LA Rams (10/29) Nailed both of his field goals (58 - career long, 27) and a season-high five extra points. Tied Travis Coons for the most field goals made without a miss to start an NFL career (18-for-18). Made a career-long 58-yard field goal in the first quarter, the third-longest field goal by a Cowboys rookie kicker. Now has two of the four longest kicks - also making a 55-yarder against the N.Y. Jets 9/17) - by a Dallas rookie.

at Philadelphia (11/5) Made his only field goal from 51 yards along with both of his extra points. Set an NFL record for the most field goals made (19) without a miss to start an NFL career. His 51-yard field goal was his third field goal from 50-plus yards this season, tying Ken Willis for the second-most 50-yard field goals by a Cowboys regular Maher had the most by a Cowboys regular with six 50 yards. rookie. Maher had the most by a Cowboys rookie with six 50-yard

makes in 2018

vs. N.Y. Giants (11/12) Was perfect on a season-high seven-of-seven extra points - most by a Cowboys rookie in a single game and tied for the fifth-most in a single game in team history by any Cowboys kicker. Did not attempt a field goal, but had seven touchbacks on eight kickoffs

at Carolina (11/19) Knocked down both of his field goals (30, 27) to extend his NFL record for most field goals made without a miss to start a career (21). Was also three-of-four on PATs and had six touchbacks on self-care (22). Was true on his only field goal from E3.

vs. Washington (11/23) Was true on his only field goal from 52 yards, was four-of-five on extra points and had touchbacks on all eight kickoffs.

**Seattle (11/30)** Hit all four field goals (30, 31, 38, 32) and all three PATs, while also recording touchbacks on all nine kickoffs.

# 66 T.J. Bass, G

Games/Starts: 2023-12/1 Career-12/1

at N.Y. Giants (9/10) Made his NFL debut on special teams, then entered the game in the third quarter on offense at left guard in place of an injured Chuma Edoga.

vs. N.Y. Jets (9/17) Entered the game on offense in the second half for

an injured Edoga (elbow) at left guard. Also played on special teams.

at Arizona (9/24) Made his first career start in place of an injured Zack Martin (ankle). Blocked for an offense that accumulated a season-high 416 total net yards and 185 rushing yards. The offense also notched 26 first downs, including a season-best 12 rushing first downs that tied the most rushing first downs in a game since Head Coach Mike McCarthy arrived in 2020 - against Carolina (10/3/21) and at Minnesta (11/20/23) and at Minnesota (11/2

vs. New England (10/1) and at San Francisco (10/8) Played on

offense and special teams

at LA Chargers (10/16) Saw time on special teams.

vs. LA Rams (10/29) Saw action on offense and special teams.

at Philadelphia (11/5) Played on special teams.

vs. N.Y. Giants (11/12) and at Carolina (11/19) Played on offense and special teams

vs. Washington (11/23) and vs. Seattle (11/30) Saw time on special teams.

14 Markquese Bell, LB Games/Starts: 2023-12/6 Career-17, Playoffs: 2022-2/0 Career-2/0 Career-17/6

		Tackle	es		Sks/	Tkl/	QB		
	Solo	Asst	_	Tot	Yds	Loss	Prs	PBU	FF-FR
Last Game	4	4	_	8					
2023	42	28	_	70		1(-5)	1	2	1-0
Career	43	28	-	71		1(-5)	1	2	1-0

 Served as the special teams captain in Week 4.
 at N.Y. Giants (9/10) Played on special teams and defense at line-backer, where he registered a team leading eight tackles along with a tackle for loss and a forced fumble - both the first of his career. Part of a defense whose 40-0 victory marked the largest shutout in Cowboys history and the largest shutout in a NFL season opener since 1999 when Pittsburgh defeated Cleveland 43-0.

vs. N.Y. Jets (9/17) Posted four tackles and his first career quarter-

back pressure

back pressure.

at Arizona (9/24) Assisted on two tackles.

vs. New England (10/1) Made three stops.

at San Francisco (10/8) Contributed four tackles.

at LA Chargers (10/16) Made his first career start, tied for second on the defense with seven tackles and added his first career pass breakup.

vs. LA Rams (10/29) In his second career start, posted six stops.

at Philadelphia (11/5) Second on the team with a career-high 10 tackles.

vs. N.Y. Giants (11/12) Logged four stops.

at Carolina (11/19) Led the defense with a career-high tying 10 tackles.

vs. Washington (11/23) Provided four stops and a pass breakup.

vs. Seattle (11/30) Led the defense with eight tackles.

vs. Seattle (11/30) Led the defense with eight tackles.

## 63 Tyler Biadasz, C

Games/Starts: 2023-11/11 Playoffs: 2022-2/2 Career-56/48 Career-3/3

Served as the offensive captain in Week 9.
 at N.Y. Giants (9/10) Started the season opener at center and blocked for an offense that generated 265 total net yards, including 122 yards on the ground highlighted by 70 rushing yards and two rushing scores by Tony Pollard. The line also did not allow a sack of Dak Prescott during 24 dropbacks as he passed for 143 yards.
 vs. N.Y. Jets (9/17) Part of an offense that commanded the time of possession with a mark of 42:15, the second-highest amount for a non-overtime, regular season game in franchise history. Collectively, the offense compiled 382 total net yards and 26 first downs.
 at Arizona (9/24) Inactive/Injured-Hamstring.
 vs. New England (10/1) Returned to the starting lineup after missing the previous game due to injury (hamstring). Assisted the offense in compiling four drives of 10-plus plays, giving the Dallas offense a league-lead-

ing four drives of 10-plus plays, giving the Dallas offense a league-leading 16 on the season. On the day, the offense racked up 377 total net yards and 22 first downs, while holding the ball for 35:09.

at San Francisco (10/8) The offense, behind the offensive line, was

limited to 197 total net yards, eight first downs and a 22:55 time of

possession mark

at LA Chargers (10/16) Played in his 50th career game and helped an offense that posted 342 total net yards, 272 passing yards and

vs. LA Rams (10/29) The team exploded for 43 points and 285 passing yards as part of 387 total net yards and 24 first downs. Behind the line's protection, Prescott threw for 304 yards and a sea-

son-best four touchdowns.

at Philadelphia (11/5) Helped block for an offense that accumulated 333 net passing yards and 406 total net yards. Prescott amassed 374 yards along with three touchdowns in the air.

Tyler Biadasz, cont.

vs. N.Y. Giants (11/12) In a historic performance, the offense produced 640 total net yards behind the guidance of the offensive line, the second-most yards gained in a single game in franchise history behind a 652-yard performance in 1966 against Philadelphia (10/9). The unit also tallied a season-best 472 net passing yards - second-most in a single game in franchise history - and 32 first downs that the third passing in franchise history - and 32 first downs - tied for the third-most in a single game in team history. For the first time in franchise history, the offense had two rushers over 50 rush ing yards (Tony Pollard - 55; Rico Dowdle - 79) and multiple receivers over 150 receiving yards (Brandin Cooks - 173; and CeeDee Lamb - 151). The line did not allow a sack of a Cowboys quarterback for the second time this season as Prescott passed for a season-best 404 yards on 35 attempts and backup Cooper Rush threw for 68

yards on nine attempts.

at Carolina (11/19) Provided blocking for an offense that totaled 311 net yards, 23 first downs and 107 rushing yards, including a season-high tying four runs of 10-plus yards. The line did not allow a sack for the second straight game, the first time they haven't allowed sacks in back-to-back games since last season (at Minnesota,

11/20 - against N.Y. Giants, 11/24). vs. Washington (11/23) The offense logged 431 total net yards (second-most of the season) and 21 first downs. Held a clean pocket for Prescott to pass for 331 yards and four touchdowns while not allowing a sack on 33 dropbacks - the fourth game this season the line did not allow a sack.

vs. Seattle (11/30) Part of an offense that rolled up 41 points, 411 total net yards and 33 first downs - tied for the second-most in a

game in franchise history.

Last Game.....5

#### 26 DaRon Bland, CB Games/Starts: 2023-12/10 Playoffs: 2022-2/2 **Career-29/18**

Career-2/2 **Tackles** Sks/ TkI/ 0B **PBU** Solo Asst -Tot Yds Loss Prs

<b>2023</b> 41 <b>Career</b> 81	16 - 32 -	- 57 - 113			1(-3) 2(-5)	2 4	14 21	
No.	Inte Yds.	rceptior Avg.	ns Lg	TD	No.	umble R Yds.	Recoveries Avg. Lg	TD
Last Game1	0	0.0	Ō	0				
<b>2023</b>	209	26.1	63t	5				
Career13	228	17.5	63t	5				

Special Teams RXP Solo Asst -Tot RFG 0 -

Named NFC Defensive Player of the Month (November) after tallying 20 tackles, four pass breakups and three interceptions - including two returned for touchdowns. Earned his first career NFC DPOTM award, and is the fifth Cowboys defender to be named for the award, second cornerback (Trevon Diggs). Also during that time became the first player in NFL history with five interception returns for touchdowns in a single season.

Named NFC Defensive Player of the Week (Week 11) after he logged five tackles, a pass breakup and an interception he returned 30 yards

five tackles, a pass breakup and an interception he returned 30 yards for a touchdown in the fourth quarter - his fourth pick six of the season to tie the NFL single season record. Became the third Cowboys defensive back to earn NFC DPOTW in the past seasons, joining Trevon Diggs (Week 4, 2021) and Xavier Woods (Week 9, 2019).

• Served as the defensive captain in Week 5.

at N.Y. Giants (9/10) Had three stops, one for loss, a hurry, a pass breakup and an interception returned 22 yards for his first career score. His six career picks are tied for the most in the NFL since 2022 and tied with Derek Ross for fifth-most in team history through a player's first 18 games. Part of a defense whose 40-0 victory was the largest shutout in team history and largest shutout in a NFL seathe largest shutout in team history and largest shutout in a NFL season opener since 1999 when Pittsburgh defeated Cleveland 43-0.

vs. N.Y. Jets (9/17) Logged two tackles and a hurry.

at Arizona (9/24) Made his first start of the season to the tune of

six tackles

vs. New England (10/1) Collected a career-high tying two interceptions - one returned 54 yards for a touchdown - a career-best three pass breakups and four tackles. Became the third cornerback in Cowboys history with multiple interception return touchdowns in the same season, joining Trevon Diggs (two) in 2021 and Larry Brown (two) in 1995. It was his second career multi-interception game - first since against Indianapolis (12/4/22) - and his eight interceptions since the start of the 2022 season lead the NFL.

at San Francisco (10/8) Posted five tackles and a pass breakup. at LA Chargers (10/16) Logged four stops and two pass breakups. vs. LA Rams (10/29) Compiled a season-best seven tackles (tied for the team lead), two pass breakups and an interception that he returned 30 yards for a touchdown in the first quarter - his third picksix of the season. His three interceptions returned for touchdowns in 2023 are the most in a season in franchise history and the most by an NFL player in a season since Marcus Peters had three in 2019. Is now second in the league with four interceptions, and overall, his nine career interceptions lead the NFL since he was drafted in 2022. His nine picks are also the third-most in a Cowboys player's first 24

career games, trailing Everson Walls (17) and Diggs (12). **at Philadelphia (11/5)** Played in his 25th career game and had a tackle and a pass breakup. **vs. N.Y. Giants (11/12)** Collected his his fifth interception of the season, tying his single-season career-high from 2022. Also had four tackles and a pass breakup. tackles and a pass breakup. Became the second player in franchise history to record five interceptions in each of his first two seasons, joining Walls (11 in 1981 and seven in 1982). His 10 interceptions are the third-most by a Cowboys player in their first two seasons, trailing only Walls (18) and Diggs (14), and are also the most in the NFL since 2022.

at Carolina (11/19) Produced five tackles, a pass breakup and an interception he returned 30 yards for a touchdown in the fourth quarter. It was his sixth interception of the season, fourth pick-six of the year. His six interceptions in 2023 are a single-season career-high and tied for the league lead with Baltimore's Geno Stone, while his 11 interceptions since the start of 2022 lead the NFL. His four interception returns for touchdowns are tied for the most pick-sixes in a season in NFL history, joining Eric Allen (1993), Ken Houston (1971) and Jim Kearney (1972). They are also the most by any player in his first two seasons in NFL history.

vs. Washington (11/23) Led the team with a career-best 10 tackles

along with an interception he returned 63 yards for a touchdown and a pass breakup. Set a single-season NFL record with his fifth interception return for a touchdown. His five pick-sixes are also the most in a career by a Cowboys player. His seven interceptions in 2023 lead the NFL, and his 12 interceptions since the start of 2022 also lead the league. His 12 interceptions are the third-most by a Cowboys player in his first two seasons, trailing Walls (18) and Diggs (14). Became the

first non-offensive player to score five touchdowns in a season since J.J. Watt in 2014. Topped 100 career tackles (107).

vs. Seattle (11/30) Posted six stops, an interception and a pass breakup. His second half interception was his eighth pick of the season to lead the NFL in 2023, and his 13 career interceptions are the third next by a Cowbox player in his first thus expects. third-most by a Cowboys player in his first two seasons, trailing Walls

(18) and Diggs (14).

FF-FR

# 83 Jalen Brooks, WR

Games/Starts: 2023-5/0 Career-5/0

R				
Rec.	Yds.	Avg.	Lg	TD
Last Game	IN	IACTIVE	_	
<b>2023</b> 5	63	12.6	24	0

at N.Y. Giants (9/10) Inactive.
vs. N.Y. Jets (9/17) Made the first appearance of his NFL career on offense and special teams but did not record any stats.
at Arizona (9/24), vs. New England (10/1) and at San Francisco

(**10/8)** Inactive

at LA Chargers (10/16) Appeared in his second game of the season on offense and special teams. vs. LA Rams (10/29) and at Philadelphia (11/5) lnactive.

vs. LA Rains (10/29) and at Philadelphia (11/5) Inactive.
vs. N.Y. Giants (11/12) Registered his first career receiving statistics - four receptions for 39 yards.
at Carolina (11/19) Saw action on offense and special teams.
vs. Washington (11/23) Hauled in a season-long catch of 24 yards.
vs. Seattle (11/30) Inactive.

#### 33 Damone Clark, LB

Games/Starts: 2023-12/12 Playoffs: 2022-2/0 Career-22/17 Career-2/0

	Tackles		Sks/	Tkl/	QB		
Solo	Asst -	Tot	Yds	Loss	Prs	PBU	FF-FR
Last Game3	2 -	5			1		
<b>2023</b> 50	31 –	81		4(-13)	6	1	
<b>Career</b> 82	49 –	131		5(-16)	7	1	2-0

Special Teams											
	Solo	Asst	_	Tot	FF	FR	BP	BFG	BXP		
Last Game											
2023	2	0	_	2							
Career	4	1	_	5							

Served as the defensive captain in Week 10.

at N.Y. Giants (9/10) Started in the season opener and contributed five tackles. Part of a defense whose 40-0 victory marked the largest shutout in Cowboys history and the largest shutout in a NFL season opener since 1999 when Pittsburgh defeated Cleveland 43-0.

vs. N.Y. Jets (9/17) Added a tackle. at Arizona (9/24) Led the defense with nine tackles and added a tackle on special teams

vs. New England (10/1) Made six stops and a tackle for loss. at San Francisco (10/8) Logged eight tackles on defense and a tackle on special teams

at LA Chargers (10/16) Tallied a team-best nine tackles and a career-high two quarterback pressures.

vs. LA Rams (10/29) Tied for the team lead with seven tackles while

also adding a quarterback pressure.

at Philadelphia (11/5) Led the defense with a career-high 11 tackles along with a tackle for loss. Surpassed 100 career tackles.

vs. N.Y. Giants (11/12) Added four stops.

at Carolina (11/19) Totaled seven tackles, a tackle for loss and his

first career pass breakup.

vs. Washington (11/23) Second on the team with nine tackles along with a tackle for loss and a career-high tying two hurries.

vs. Seattle (11/30) Had five stops and a quarterback pressure.

#### 3 Brandin Cooks, WR

Games/Starts: 2023-11/10 Career-143/130 Playoffs: 2022-2/0 Career-6/0

	Receiving							Rushing					
Rec	. Yds.	Avg.	Lg	TD	Att.	Yds.	Avg.	Lg	TD				
Last Game4	45	11.3	19	1									
<b>2023</b> 37	497	13.4	37	5	3	23	7.7	14	0				
<b>Career</b> 667	9,113	13.7	98t	54	53	332	6.3	28	2				

		Pu	nt Retu	rns			Kickoff Returns				
N	lo.	Yds.	Avg.	FC	Lg	TD	No.	Yds.	Avg.	Lg	TD
Career1	13	49	3.8	15	15	0	1	12	12.0	12	0

Served as the offensive captain in Week 4.

at N.Y. Giants (9/10) Started at wide receiver in his first appearance

at N.Y. Glants (3/10) Started at wide receiver in his first appearance as a Cowboy and caught two passes for 22 yards.

vs. N.Y. Jets (9/17) Inactive/Injured-Knee.

at Arizona (9/24) Returned to action after a one-game hiatus (knee) and caught two balls for 17 yards.

vs. New England (10/1) Made four receptions for 27 yards.

at San Francisco (10/8) Recorded his first rush of the season for six

yards and also caught one pass for seven yards. **at LA Chargers (10/16)** Made his 125th career start, caught four passes for 36 yards and his first touchdown of the season - 50th of his career. Also had a 14-yard run. Became the 18th player in NFL history - first since Damiere Byrd in 2022 - with a receiving touchdown with five different teams.

vs. LA Rams (10/29) Reeled in three catches for a season-high 49

yards, highlighted by a 25-yard touchdown reception in the fourth

yards, highlighted by a 25-yard touchdown reception in the fourth quarter. Has recorded a receiving touchdown in back-to-back games for the first time since 2021 while playing for the Houston Texans (at Jacksonville, 12/19 - at San Francisco, 1/2/22).

at Philadelphia (11/5) Caught one pass for seven yards.

vs. N.Y. Giants (11/12) Produced nine receptions for 173 yards both season-highs - and a touchdown. His 173 receiving yards tied the second-most in his career. His career-high was 186 yards at Arizona (12/18) while with New Orleans in 2016, which was also the last time Cooks totaled over 170 receiving yards. The last time reeled in nine catches in a game was in 2021 at Indianapolis (10/17). Totaled 104 receiving yards in the first half today, the sixth (10/17). Totaled 104 receiving yards in the first half today, the sixth time of his career eclipsing 100 yards in the first half of a game. at Carolina (11/19) Made three receptions for 42 yards.

vs. Washington (11/23) Led the team with 72 yards on four receptions and a touchdown. Surpassed 9,000 career receiving yards (9,068). vs. Seattle (11/30) Caught four passes for 45 yards and a touch-

down, his fifth touchdown reception this season. Also successfully converted a two-point conversion on a catch in the fourth quarter.

#### 34 Malik Davis, RB

Games/Starts: 2023-1/0										
Last Game		R Yds.	ushing Avg.	Lg	TD	Rec.	Rec Yds.	eiving Avg.	Lg	TD
2023 Career		161	4.2	23t	1	6	63	10.5	18	0
Last Game	Sol	o As	cial Tear st –		FF	FR	ВР	BFG	В	ХР
2023 Career			1 – 1 –	1 3						

at LA Chargers (10/16) Elevated from the practice squad to make his first appearance of the season on special teams and had a tackle.

#### 7 Trevon Diggs, CB

Games/Starts: 2023-2/2 Career-47/46 Playoffs: 2022-2/2 Career-3/3

TI-1/

Solo	Asst – Tot		oss Prs	PBU	FF-FR
<b>2023</b> 4 <b>Career</b> 150	2 - 6	'E/INJURED-Ki 1.0(0) 1		3 52	1-0 2-1

	Interceptions				Fumble Recoveries				
No.	Yds.	Avg.	Lg	TD	No.	Yds.	Avg.	Lg	TD
Last Game		RESER	VE/ĬNJ	<b>URED-</b>	Knee		•	-	
<b>2023</b> 1	8	8.0	8	0					
Career18	203	11.5	59t	2	1	17	17.0	17	0

 Placed on Reserve/Injured on Sept. 23 with a knee injury.
 at N.Y. Giants (9/10) Started at cornerback in the season opener and posted three tackles, a pass breakup and a forced fumble. Part of a defense whose 40-0 victory marked the largest shutout in Cowheren between the past of the largest shutout in Cowheren between the past of the largest shutout in Cowheren the largest shutout in boys history and the largest shutout in a NFL season opener since

1999 when Pittsburgh defeated Cleveland 43-0.

vs. N.Y. Jets (9/17) Tallied three stops, two pass breakups and his first interception of the season. His 18 interceptions were tied with J.C. Jackson for the most interceptions in the NFL since 2020 and

are tied for 11th in a NFL player's first 47 career games.

#### 23 Rico Dowdle, RB

Games/Starts: 2023-12/0 Career-32/0 Playoffs: 2022-0/0 Career-0/0

Rushing					Receiving				
Att.	Yds.	Avg.	Lg	TD	Rec.	Yds.	Avg.	Lg	TD
<b>Last Game</b> 5	15	3.0	8	0	1	7	7.0	7	0
<b>2023</b> 63	261	4.1	21	1	11	76	6.9	17	2
<b>Career</b> 70	285	4.1	21	1	11	76	6.9	17	2

**Kickoff Returns** TD Yds. Avg. Lg **Last Week** ......5 85 17.0 237 **Career** ......9 26.3

Special Teams										
	Solo	Asst	-	Tot	FF	FR	BP	BFG	BXP	
Last Game										
2023	0	1	_	1						
Career	4	1	_	5						

Served as the offensive captain in Week 11.

at N.Y. Giants (9/10) In a reserve role, rushed six times for 24 yards. vs. N.Y. Jets (9/17) Carried the ball seven times for 26 yards and

caught his first career pass for 17 yards.

at Arizona (9/24) Rushed four times for 21 yards, caught three passes for 25 yards and scored his first career touchdown on a 15-yard reception in the second quarter. Part of a rushing attack that accumulated a season-high 185 rushing yards and 12 rushing first downstied for the most rushing first downs in a game since Head Coach Mike McCarthy arrived in 2020 - against Carolina (10/3/21) and at Minnesota (11/20/22).

Rico Dowdle, cont.

vs. New England (10/1) Had nine yards on three carries and eight yards on one reception before leaving the game in the second quar-

ter with a hip injury and did not return.

at San Francisco (10/8) Played in his 25th career game and recorded five rushes for 15 yards and his first two kickoff returns of the season for 35 yards after returner KaVontae Turpin was forced out

season for 35 yards after returner kayontae Turpin was forced out of the game due to injury (ankle).

at LA Chargers (10/16) Rushed three times for 12 yards.

vs. LA Rams (10/29) Contributed 18 yards on five rushes, seven yards on two receptions and returned a kickoff eight yards.

at Philadelphia (11/5) Toted the ball twice for eight yards and returned one kickoff 31 yards.

vs. N.Y. Giants (11/12) Compiled career-highs in carries (12), rushing yards (79) and long rush (21) along with his first career rushing

ing yards (79) and long rush (21) along with his first career rushing touchdown. Also returned one kickoff 11 yards and made an assisted tackle on special teams. Part of an offense that produced two rushers over 50 rushing yards (Dowdle - 79; Tony Pollard - 55) and multiple receivers over 150 receiving yards (Brandin Cooks - 173; CeeDee Lamb - 151) for the first time in franchise history.

at Carolina (11/19) Rushed eight times for 23 yards and lost three

vs. Washington (11/23) Had 11 yards on three rushes and caught a 15-yard touchdown pass - his second receiving score of the season. vs. Seattle (11/30) Rushed five times for 15 yards and caught one

pass for seven yards.

## 71 Chuma Edoga, OL

Games/Starts: 2023-12/5 Playoffs: 2022-0/0 Career-37/18 Career-0/0

at N.Y. Giants (9/10) In his Cowboys debut, started at left guard in place of an injured Tyler Smith (hamstring). Blocked for an offense that generated 265 total net yards, including 122 yards on the ground. The offensive line also did not allow a sack of Dak Prescott during 24 dropbacks as he passed for 143 yards. Briefly left the

game in the third quarter but returned.

vs. N.Y. Jets (9/17) Started his second straight game at left guard for Tyler Smith (hamstring) but left in the second half due to an elbow injury. Part of an offense that commanded the time of possession with a mark of 42:15, the second-highest amount for a non-overtime, regular season game in franchise history. Collectively, the of-

fense compiled 382 total net yards and 26 first downs.

at Arizona (9/24) Started at left tackle in place of an injured Tyron Smith (knee). Blocked for an offense that accumulated a season-high 416 total net yards and 185 rushing yards. The offense also notched 26 first downs, including a season-best 12 rushing first downs that tied the most rushing first downs in a game since Head Coach Mike McCarthy arrived in 2020 - against Carolina (10/3/21) and at Minnesota (11/20/22) nesota (11/20/

vs. New England (10/1) Once again got the start at left tackle in place of Tyron Smith (knee). Assisted the offense in compiling four drives of 10-plus plays, giving the Dallas offense a league-leading 16

on the season. On the day, the offense racked up 377 total net yards and 22 first downs, while holding the ball for 35:09. **at San Francisco (10/8)** Played on offense and special teams. **at LA Chargers (10/16)** Saw time on special teams. **vs. LA Rams (10/29)** Made his fifth start of the season - third at left tackle for an injured Tyron Smith (neck). The team exploded for a season-high 43 points and 285 passing yards as part of 387 total net yards and 24 first downs. Behind the line's protection, Prescott threw for 304 yards and a season-hest four touchdowns. Left the threw for 304 yards and a season-best four touchdowns. Left the game in the fourth quarter with an ankle injury and did not return. at Philadelphia (11/5) Played limited snaps on offense.

vs. N.Y. Giants (11/12) and at Carolina (11/19) Saw action on offense and special teams.
vs. Washington (11/23) Played on special teams.
vs. Seattle (11/30) Saw time on offense and special teams.

#### 32 Rashaan Evans, LB

Games/Starts: 2023-6/1 Playoffs: 2022-0/0 Career-82/68 Career-4/4

-		Tackle Asst	 Tot	Sks/ Yds	Tkl/ Loss	QB Prs	PBU	FF-FR
Last Game 202323 Career23	3			5.0(-31)	21(-60)	16	12	2-5

		Interceptions				Fumble Recoveries				
_	No.	Yds.	Avg.	Lg	TD	No.		Avg.		
Career	2	1	1.0	1	0	5	86	17.2	53t	1

Signed with Dallas' practice squad on Oct. 12 and signed to the active roster on Nov. 18.

vs. LA Rams (10/29) Made his Cowboys debut after being elevated from the practice squad and recorded a tackle. **at Philadelphia** (11/5) Elevated from the practice squad for the sec-

ond straight game and played on special teams.

vs. N.Y. Giants (11/12) Made his first start as a Cowboy in his third elevation from the practice squad to the tune of two tackles.

at Carolina (11/19) Saw time on defense and special teams. vs. Washington (11/23) Posted three tackles on defense. vs. Seattle (11/30) Played on defense and special teams.

#### 93 Viliami Fehoko, DL

**Games/Starts: 2023-0/0** Career-0/0

	Tackles	Sks/	Tkl/	QB		
Solo	Asst – Tot	Yds	Loss	Prs	PBU	FF-FR
Last Game	RESERV	E/INJURE	D-Knee			
2023						

Placed on Reserve/Injured on Nov. 18 with a knee injury.
at N.Y. Giants (9/10), vs. N.Y. Jets (9/17), at Arizona (9/24), vs. New England (10/1), at San Francisco (10/8), at LA Chargers (10/16), vs. LA Rams (10/29), at Philadelphia (11/5) and vs. N.Y. Giants (11/12) Inactive.

# 48 Princeton Fant, TE

Games/Starts: 2023-1/0 Career-1/0

vs. Seattle (11/30) Elevated from the practice squad on Nov. 30 to make his NFL debut on special teams.

### 87 Jake Ferguson, TE

Games/Starts: 2023-12/11 Career-28/19 Playoffs: 2022-2/2 Career-2/2

	Receiving								
	Rec.	Yds.	Avg.	Lg	TD				
Last Game	6	77	12.8	17	1				
2023	46	498	10.8	40	5				
Career	65	672	10.3	40	7				

**Special Teams BFG BXP** FR BP Solo Asst -Tot 0

Served as the offensive captain in Week 8.

at N.Y. Giants (9/10) Opened the season as the team's starting tight

end, catching two passes for 11 yards.

vs. N.Y. Jets (9/17) Hauled in three passes for 11 yards and his first touchdown of the season on a four-yard reception in the first quarter. at Arizona (9/24) Had five receptions for 48 yards.

Jake Ferguson, cont.

vs. New England (10/1) Led all receivers in the game with seven receptions and 77 receiving yards. Converted five of the Cowboys 22 first downs. The last Cowboys tight end with five first down receptions was Dalton Schultz against Houston (12/11) in 2022.

at San Francisco (10/8) Made three grabs for 28 yards. Passed Martellus Bennett (323) for the third-most receiving yards by a Cowboys tight end in the first 21 games of his career.

boys tight end in the first 21 games of his career.

at LA Chargers (10/16) Had one catch for 15 yards.

vs. LA Rams (10/29) Reeled in four receptions for 47 yards andcaught an 18-yard touchdown pass on Dallas' opening drive, the
longest touchdown reception of his career.

at Philadelphia (11/5) Tied a career-high in receptions (seven) while gaining a career-best 91 receiving yards and securing a touchdown through the air, his third score of the season. Became the fifth tight end in franchise history with five receiving touchdowns in his first two seasons - first since Gavin Escobar (2013-14). His career-long 40-yard reception in the second quarter was the longest catch by a Cowboys tight end since Blake Jarwin had a 42-yard touchdown reception in 2019 at the N.Y. Giants (11/4).

vs. N.Y. Giants (11/12) Played in his 25th career game and caught four passes for 26 yards and a touchdown, his third consecutive game

with a score. Became the first Cowboys tight end with a touchdown catch in three consecutive games since Jason Witten (three) in 2011.

at Carolina (11/19) Collected three passes for 32 yards, including a

Interceptions

Yds. Avg. Lg

long catch of 24 yards.

vs. Washington (11/23) Hauled in a 35-yard pass.

vs. Seattle (11/30) Tallied six receptions for 77 yards and the game-winning touchdown, his fifth score of the season. His seven career touchdown receptions are tied with Witten for the second-most touchdown catches by a Cowboys tight end in the first two seasons of a career.

56 Dante Fowler, DE											
Game	es/Starts:	202	3-12/0	Care	er-120,	/40					
Playoffs: 2022-2/0 Career-8/3											
Solo	Tackles Asst –	Tot	Sks/ Yds	Tkl/ Loss	QB Prs	PBU	FF-FR				
<b>2023</b> 4 <b>Career</b> 158	0 – 66 –	4 224	2.5(-11) 42.5(-308)	2(-7) 49(-168)	3 26 114	3 19	1-0 13-5				

**Fumble Recoveries** 

Yds. Avg. Lg

Career ..... at N.Y. Giants (9/10) Tallied four quarterback pressures and a career-high tying two pass breakups. Part of a defense whose 40-0 victory marked the largest shutout in Cowboys history and the large-

est shutout in a NFL season opener since 1999 when Pittsburgh defeated Cleveland 43-0.

defeated Cleveland 43-0.

vs. N.Y. Jets (9/17) Added a tackle.
at Arizona (9/24) Contributed two hurries.
vs. New England (10/1) Recorded a strip sack - his first sack of the season - that resulted in Leighton Vander Esch scooping up the forced fumble and returning it 11 yards for a touchdown in the second quarter. Also had two quarterback pressures.
at San Francisco (10/8) Recorded a tackle and a tackle for loss. at LA Chargers (10/16) Notched three hurries and a pass deflection.
vs. LA Rams (10/29) Compiled a tackle, a tackle for loss and a quarterback pressure - the 100th of his career.
at Philadelphia (11/5) Had a quarterback hurry.
vs. N.Y. Giants (11/12) Registered a career-best five quarterback pressures along with a sack and a tackle.

pressures along with a sack and a tackle.

at Carolina (11/19) Logged three quarterback pressures.

vs. Washington (11/23) Posted a half sack and two hurries.

vs. Seattle (11/30) Added three quarterback pressures.

# 96 Neville Gallimore, DT

Games/Starts: 2023-12/0 Career-47/14 Playoffs: 2022-1/0 Career-2/1

Solo	Tackles Asst -	Tot	Sks/ Yds	Tkl/ Loss	QB Prs	PBU	FF-FR
Last Game							
<b>2023</b> 5	5 -	10	1.0(-6)	1(-2)	6	1	
Career43	36 -	79	4.0(-27)	7(-21)	30	3	0-0

at N.Y. Giants (9/10) Added two quarterback hurries. Part of a defense whose 40-0 victory marked the largest shutout in Cowboys history and the largest shutout in a NFL season opener since 1999 when Pittsburgh defeated Cleveland 43-0.

vs. N.Y. Jets (9/17) Assisted on a tackle.

at Arizona (9/24) Played along the defensive line. vs. New England (10/1) Made two tackles, a tackle for loss and

added a quarterback pressure.

at San Francisco (10/8) Notched a tackle.

at LA Chargers (10/16) Saw action on defense.

vs. LA Rams (10/29) Added a hurry, a pass breakup and a tackle.

at Philadelphia (11/5) Played on defense.

vs. N.Y. Giants (11/12) Logged a season-best three tackles, tied his

season-best with two hurries and collared his first sack of the season. at Carolina (11/19) and vs. Washington (11/23) Assisted on a tackle. vs. Seattle (11/30) Saw time on the defensive line rotation.

#### 13 Michael Gallup, WR

Games/Starts: 2023-12/10 Career-81/64 Playoffs: 2022-2/2 Career-4/3

	Receiving								
	Rec.	Yds.	Avg.	Lq	TD				
Last Game			•	•					
2023	28	357	12.8	41t	1				
Career	.260	3,683	14.2	62	20				

Served as the offensive captain in Week 12.

Served as the offensive captain in Week 12.
 at N.Y. Giants (9/10) Made one reception for 10 yards.
 vs. N.Y. Jets (9/17) Had one grab for three yards.
 at Arizona (9/24) Led all receivers with six receptions for a season-high 92 yards. His six receptions were the most in a game since he had six against Philadelphia (12/27/20), and the last time he had 90-plus receiving yards in a game was 106 against Las Vegas (11/25/21).

vs. New England (10/1) Finished second amongst all receivers in the game with five catches for 60 yards.
at San Francisco (10/8) Caught two passes for 15 yards.
at LA Chargers (10/16) Played in his 75th career game and made three receptions for 24 yards.
vs. LA Rams (10/29) Made two receptions for 20 yards.
at Philadelphia (11/5) Registered two catches for 19 yards.
vs. N.Y. Giants (11/12) Hauled in two passes for 70 yards, including his first touchdown of the season - 20th of his career - on a 41-yard reception.
at Carolina (11/19) Notched three receptions for 31 yards.
vs. Washington (11/23) Grabbed one pass for 13 yards.
vs. Seattle (11/30) Played on offense but did not make a reception the fourth time that has happened in his career.

# 21 Stephon Gilmore, CB

Games/Starts: 2023-12/12 Playoffs: 2022-0/0 Career-160/153 Career-7/7

Solo	lackies Asst –	Tot	SKS/ Yds	I KI/ Loss	UB Prs	PBU	FF-FR
Last Game0	1 -	1				1	
<b>2023</b> 33	9 -	42				11	
<b>Career</b> 460	75 –	535	1.0(-7)	8(-17)	1	138	7-3

	Inte	rception	ıs		<b>Fumble Recoveries</b>				
No.	Yds.	Avg.	Lg	TD	No.	Yds.	Avg.	Lg	TD
Last Game		-	•				•	-	
<b>2023</b> 2	0	0.0	0	0					
Career31	496	16.0	64t	2	3	0	0.0	0	0

Served as the defensive captain in Week 11.

at N.Y. Giants (9/10) Started his Cowboys debut to the tune of five tackles, three pass breakups and an interception. His interception was the 30th of his career - fourth among active NFL defenders. Part of a defense whose 40-0 victory marked the largest shutout

Part of a defense whose 40-0 victory marked the largest shutout in Cowboys history and the largest shutout in a NFL season opener since 1999 when Pittsburgh defeated Cleveland 43-0.

vs. N.Y. Jets (9/17) Played in his 150th career game, and his five tackles allowed him to surpass 500 for his career.

at Arizona (9/24) Posted three stops and a pass breakup.

vs. New England (10/1) Added two stops.

at San Francisco (10/8) Had a season-high six tackles and a breakup.

at LA Chargers (10/16) Tallied three tackles, a pass breakup and the game-clinching interception on the Chargers final offensive possession. It was also his ninth career interception in the fourth quarter - tied for the sixth-most fourth quarter interceptions among active NFL players. the sixth-most fourth quarter interceptions among active NFL players.

vs. LA Rams (10/29) Made four tackles and a pass breakup. at Philadelphia (11/5) Had four stops. vs. N.Y. Giants (11/12) Made his 150th career start and posted a tackle and two pass breakups. at Carolina (11/19) Added two tackles.

vs. Washington (11/23) Logged a season-high tying six tackles and a pass breakup

vs. Seattle (11/30) Added a tackle and a pass breakup.

#### 99 Chauncey Golston, DE Career-42/3

Games/Starts: 2023-12/3 Playoffs: 2022-2/0 Career-3/0

Solo	Tackles Asst –	Tot	Sks/ Yds	Tkl/ Loss	QB Prs	PBU	FF-FR
<b>2023</b> 5 <b>Career</b> 39	11 – 32 –			1(-2)	8 23	2	1-0 1-1

	Solo	Asst		pecial Tot	FR	ВР	BFG	ВХР
Last Game								
2023	0	1	-	1				
Career	0	1	-	1				1

 Served as the special teams captain in Week 13.
 at N.Y. Giants (9/10) Tallied a tackle, a sack, two quarterback pressures and his first career forced fumble. His sack contributed to a team seven sacks, second-most in a season opener in team history, trailing only the nine against Pittsburgh (9/4/94). Part of a defense whose 40-0 victory marked the largest shutout in Cowboys history and the largest shutout in a NFL season opener since 1999 when Pittsburgh defeated Cleveland 43-0.

vs. N.Y. Jets (9/17) Logged his first career start and had a tackle

and a quarterback pressure.

at Arizona (9/24) Assisted on two tackles.

vs. New England (10/1) In his second start of the season, tallied two tackles and a quarterback pressure. Also caught a pass from punter Bryan Anger on a fake PAT attempt for a successful two-point try.

Bryan Anger on a fake PAT attempt for a successful two-point try.
at San Francisco (10/8) Added two tackles.
at LA Chargers (10/16) Played on defense and special teams.
vs. LA Rams (10/29) Notched a tackle.
at Philadelphia (11/5) Had two tackles and two hurries.
vs. N.Y. Giants (11/12) In his third start of the season logged, a tackle and a quarterback pressure.
at Carolina (11/19) Notched a half sack.
vs. Washington (11/23) Posted a season-high four tackles and a hurry on defense, while adding his first career special teams tackle.
vs. Seattle (11/30) Saw time on defense and special teams.

## <u>29 C.J. Goodwin, CB</u>

Games/Starts: 2023-5/0 Playoffs: 2022-2/0 Career-102/1 Career-8/0

Solo	Tackles Asst – Tot	Sks/ Tkl/ Yds Loss	QB Prs	PBU	FF-FR
Last Game	RESER\	/E/INJURED-Pectoral			
<b>2023</b> 0	2 – 2				
<b>Career</b> 13	4 – 15		2	2	

Special Teams											
Solo	Asst	-	Tot	FF	FR	BP	BFG	BXP			
Last Game	RI	ESE	RVE/IN	JURED-	Pectoral						
<b>2023</b> 3	0	_	3								
Career43	14	_	57	1							

#### **Punt Returns**

**Lg TD** 73 0 Yds. Avg. FC 0

Placed on Reserve/Injured on Oct. 16 with a pectoral injury.

Signed to the active roster on Sept. 23.
Served as the special teams captain in Week 1.

at N.Y. Giants (9/10) Promoted from the practice squad and saw time on special teams and defense, where he assisted on two tackles. vs. N.Y. Jets (9/17) Called up from the practice squad for the second

straight week and played on special teams. at Arizona (9/24) Played in his 100th career game and led the team

with two special teams tackles.

vs. New England (10/1) Saw time on special teams. at San Francisco (10/8) Posted a tackle on special teams before leaving the game with a shoulder/pec injury and did not return.

## 95 Johnathan Hankins, DT

Games/Starts: 2023-12/12 Playoffs: 2022-2/0 Career-150/132 Career-4/2

Solo	Tackles Asst -	Tot	Sks/ Yds	Tkl/ Loss	QB Prs	PBU	FF-FR
Last Game2	2 -	4	1.0(0)				
<b>2023</b> 11	18 -	29	3.0(-18)		2	2	
<b>Career</b> 228	179 –	407	17.5(-107)	37(-87)	51	12	3-3

	Interceptions No. Yds. Ava. La TD					F	umble F	Recover	ries	
	No.	Yds.	Avg.	Lg	TD	No.	Yds.	Avg.	Lg	TD
Career			-	_		3	0	0.0	Ŏ	0

• Served as the defensive captain in Week 13. **at N.Y. Giants (9/10)** Started at defensive tackle and made two tackles. Part of a defense whose 40-0 victory marked the largest shutout in Cowboys history and the largest shutout in a NFL season opener since 1999 when Pittsburgh defeated Cleveland 43-0.

vs. N.Y. Jets (9/17) Assisted on a tackle.

at Arizona (9/24) Assisted on a season-high six tackles.

vs. New England (10/1) Had a tackle and quarterback pressure.

at San Francisco (10/8) In his 125th career start, logged a careor best two pass breaking while also adding four tackles.

reer-best two pass bréakups while also adding four tackles.

reer-best two pass breakups while also adding four tackles.

at LA Chargers (10/16) Added a tackle.

vs. LA Rams (10/29) Assisted on a tackle.

at Philadelphia (11/5) Had two assisted tackles.

vs. N.Y. Giants (11/12) Tallied four tackles to reach 400 for his career.

at Carolina (11/19) Assisted on a tackle.

vs. Washington (11/23) Registered 2.0 sacks, two tackles and a quarterback pressure. His 2.0 sacks were the second-most in a single game of his career, his second career game with 2 Optimore gle game of his career, his second career game with 2.0-or-more sacks and his first sack since 2020 when he had one sack against Miami (12/26) while playing for the Raiders.

vs. Seattle (11/30) Logged four tackles and a sack - his second straight game with a quarterback takedown - while playing in his

150th career game.

2022.....

#### 89 Peyton Hendershot, TE

Games/Starts: 2023-3/0 Career-20/2 Playoffs: 2022-1/0 Career-1/0

	Re	ceiving				Rus	hing		
Rec.	Yds.				Att.	Yds.	Avg.	Lg	TD
Last Game		RESE	RVĔ/II	NJURED	)-Ankle		•	-	
20231	3	3.0	3	0	1	0	0.0	0	0
<b>2022</b> 12	106	8.8	29	2	2	2	1.0	2t	1
		Sp	ecial 1	<b>Teams</b>					
Sol	o Ass	st –  .	Tot	FF	FR	BP	BFG	E	3XP

 Placed on Reserve/Injured on Oct. 12 with an ankle injury and returned to practice Nov. 15.

• Served as the special teams captain in Week 3.

at N.Y. Giants (9/10) Played on offense and special teams.

vs. N.Y. Jets (9/17) Rushed once for no gain.

at Arizona (9/24) Had his first reception of the season for three yards.

vs. New England (10/1) and at San Francisco (10/8) Inactive/ Injured-Ankle.

## 67 Brock Hoffman, C

Games/Starts: 2023-12/1 Playoffs: 2022-1/0 Career-15/1 Career-1/0

• Signed to the active roster on Sept. 30. at N.Y. Giants (9/10) Promoted from the practice squad and played on offense and special teams.

vs. N.Y. Jets (9/17) Called up from the practice squad for the second straight week to play on special teams.

at Arizona (9/24) Made his first career start at center for an injured

Tyler Biadasz (hamstring). Blocked for an offense that accumulated a season-high 416 total net yards and 185 rushing yards. The offense also notched 26 first downs, including a season-best 12 rushing first downs that tied the most rushing first downs in a game since Head Coach Mike McCarthy arrived in 2020 - against Carolina (10.23.21) and at Minnesta (11.20.22). (10/3/21) and at Minnesota (11/20/22).

Brock Hoffman, cont.

vs. New England (10/1) and at San Francisco (10/8) Played on

offense and special teams.

at LA Chargers (10/16) Saw time on special teams.

vs. LA Rams (10/29) Saw action on offense and special teams.

at Philadelphia (11/5) Played on special teams.

vs. N.Y. Giants (11/12) and at Carolina (11/19) Played on offense

vs. Washington (11/23) and vs. Seattle (11/30) Saw time on special teams.

28 Malik Hooker, S Games/Starts: 2023-12/12 Career-79/56 Playoffs: 2022-2/2 Career-4/3												
Tackles Sks/ Tkl/ QB Solo Asst – Tot Yds Loss Prs PBU FF-FR												
<b>Last Game</b> 0 <b>2023</b> 26 <b>Career</b> 188					1(-1) 6(-12)	1	2 18		1-0 1-3			
Interceptions Fumble Recoveries No. Yds. Avg. Lg TD No. Yds. Avg. Lg TD												
<b>2023</b> 1 <b>Career</b> 12		0.0 14.6	0 32	0	3	41	13.6	38t	1			
Special Teams   Solo   Asst   Tot   Career   1   0   -   1												

Served as the defensive captain in Week 4.

at N.Y. Giants (9/10) Posted five tackles in a start at safety. Part of a defense whose 40-0 victory marked the largest shutout in Cowboys history and the largest shutout in a NFL season opener since 1999 when Pittsburgh defeated Cleveland 43-0.

vs. N.Y. Jets (9/17) Pulled in his first interception of the season along

with two pass breakups and two tackles.

at Arizona (9/24) Tallied six stops.

vs. New England (10/1) Registered three tackles to reach 250 for his career.

at San Francisco (10/8) Tied for second on the defense with nine stops. at LA Chargers (10/16) Made his 50th career start to the tune of two tackles

vs. LA Rams (10/29) Added a tackle.
at Philadelphia (11/5) Played in his 75th career game and totaled six tackles, a tackle for loss and his first career forced fumble.

vs. N.Y. Giants (11/12) Notched three stops. at Carolina (11/19) Posted five tackles. vs. Washington (11/23) Registered six tackles and his first career quarterback pressure.

vs. Seattle (11/30) Assisted on a tackle.

#### 19 Noah Igbinoghene, CB Games/Starts: 2023-4/0 Career-36/5 Playoffs: 2022-0/0 Career-0/0 **Tackles** TkI/ QB Sks/ Solo Tot Yds Prs PBU FF-FR Asst -Loss Last Game..... **INACTIVE 2023**.....21 3 -24 5 0-2Interceptions **Fumble Recoveries** No. Yds. Avg. Lg TD No. Yds. Avg. La TD 0.0 0 0.0 0 Career .....1 3 **Special Teams** Solo Asst -Tot FR BP **BFG BXP**

5

**Kickoff Returns** No. Yds. Avg. **Lg** 22 TD **Career** ..... 4 68 17.Ŏ

Career .....

at N.Y. Giants (9/10) Made his Cowboys debut and played on defense and special teams. Returned a blocked field goal 58 yards for his first career touchdown. It marked the first time Dallas returned a blocked field goal for a touchdown since against Minnesota (10/21/07) when Chris Canty made the block, and Patrick Watkins recovered the ball and returned it 68 yards for the score.

vs. N.Y. Jets (9/17) Inactive.
at Arizona (9/24) and vs. New England (10/1) Played on special teams.
at San Francisco (10/8) Saw action on defense and special teams.
at LA Chargers (10/16), vs. LA Rams (10/29), at Philadelphia (11/5), vs. N.Y. Giants (11/12), at Carolina (11/19), vs. Washington (11/23) and vs. Seattle (11/30) Inactive.

46 Malik Jefferson, LB  Games/Starts: 2023-3/0 Career-38/0  Playoffs: 2022-0/0 Career-0/0											
S Last Game	olo	ackle Asst	-	Tot		ks/ ds	Tkl/ Loss	QB Prs	PBU	FF-FR	
2023 Career		1 3	_ _	2 5			1(-4) 1(-4)				
	Solo	) A		l Tear –	ns Tot	FF	FR	ВР	BFG	ВХР	
Last Game 2023 Career	1		0	- -	1 14						

Served as the special teams captain in Week 6.
 vs. New England (10/1) Was elevated from the practice squad to make his season debut on special teams.

at San Francisco (10/8) Elevated for the second straight week and posted two tackles and his first career tackle for loss on defense.

at LA Chargers (10/16) Elevated from the practice squad for the

third straight game and notched a tackle on special teams.

G	1 Jayron Kearse, S Games/Starts: 2023-11/9 Career-114/50 Playoffs: 2022-2/2 Career-6/3													
	Solo	Tackle Asst	_ 1	<b>Tot</b>	Sks/ Yds	Tki/ Loss	QB Prs	PBU	FF	-FR				
Last Game 2023 Career	.33	1 16 101	-			3(-8) 17(-38)	4 24	3 28		2-4				
	No.	In Yds.	tercep Avg	tions . Lg	TD	No.	Fumble Yds.	Recover Avg.	ies Lg	TD				
Last Game 2023 Career	1	32 68	32.0 13.6		0	4	7	1.7	6	0				
Special Teams   Solo   Asst   Tot   FF   FR   BP   BFG   BXP														

Served as the defensive captain in Week 8.

at N.Y. Giants (9/10) Started at safety and finished second on the defense with seven tackles and a hurry. Part of a defense whose 40-0 victory marked the largest shutout in Cowboys history and the largest shutout in a NFL season opener since 1999 when Pittsburgh defeated Cleveland 43-0.

vs. N.Y. Jets (9/17) Gathered an interception he returned 32 yards along with two tackles and a pass breakup.

at Arizona (9/24) Logged six stops.

vs. New England (10/1) Recorded two tackles to reach 300 for his career while also adding two pass breakups.

at San Francisco (10/8) Tallied three tackles, a tackle for loss and a sack - both the first of the season.

at LA Chargers (10/16) Tied for second on the defense with seven tackles while also adding two quarterback pressures.

vs. LA Rams (10/29) Made five tackles and one tackle for loss. at Philadelphia (11/5) Added five stops.

vs. N.Y. Giants (11/12) Logged three tackles and a hurry. at Carolina (11/19) Compiled six tackles, a tackle for loss and a

half sack.

vs. Washington (11/23) Inactive/Injured-Back. vs. Seattle (11/30) Made his 50th career start and had three stops.

## 88 CeeDee Lamb, WR

Games/Starts: 2023-12/12 Playoffs: 2022-2/2 **Career-61/56** Career-3/3

		Rushing							
Rec.	Yds.	Avg.	Lg	TD	Att.	Yds.	Avg.	Lg	TD
<b>Last Game</b> 12	116	9.7	23	1	2	30	15.0	24	0
<b>2023</b> 90	1,182	13.1	49	7	9	84	9.3	24	1
<b>Career</b> 350	4,578	13.1	52t	27	38	289	7.6	33	2

	P	unt Retu	ırns				Kickof	f Returr	ıs	
No	. Yds.	Avg.	FC	Lg	TD	No.	Yds.	Avg.	Lg	TD
Career38	311	8.2	18	27	0	1	47	47.0	47t	1

Served as the offensive captain in Week 2. Earned his first NFC Offensive Player of The Week award for Week 10 against the N.Y. Giants (11/12) after he produced 11 receptions for 151 yards and a touchdown - his third consecutive game with 10-plus catches and 150 receiving yards to establish an NFL record - and also added a rushing score. It marked his first career NFC OPOTW award, and he became the eighth Cowboys wide receiver to earn the honor

at N.Y. Giants (9/10) Played in his 50th career game and paced all receivers with a game-high four receptions for 77 yards, including a long catch of 49 yards. Now has 3,473 career receiving yards to pass Dez Bryant (3,440) for the most receiving yards by a Cowboys player in their first 50 career games.

vs. N.Y. Jets (9/17) Led all receivers with 11 catches for 143 yards. Tied with Dez Bryant (four) for the fifth-most 10-catch games in Cowboys bits of the part of the most in a Cowboys player in the most in a Cowboys player in the most in a Cowboys player.

boys history and are the most in a Cowboys player's first four seasons. Notched his fourth career game with at least 10 receptions and 100 yards, tied with Miles Austin for fourth in franchise history. **at Arizona (9/24)** Made four receptions for 53 yards and rushed

twice for nine yards

vs. New England (10/1) Had four receptions for 36 yards and his first receiving touchdown of the season. His touchdown was also the 21st touchdown catch of his career to serve as the fourth-most

touchdown receptions in a Cowboys player's first four seasons. **at San Francisco (10/8)** Collected four passes for 49 yards. **at LA Chargers (10/16)** Made his 50th career start to the tune of seven catches for 117 yards. It was his 12th career 100-yard receiving game, second of the season. Caught five passes for 84 yards in the first half, the fourth-most first half receiving yards in his career. **vs. LA Rams (10/29)** Tallied a career-high 12 receptions for 158 yards (158) and tied a career-hest with two touchdowns. Notched

yards (158) and tied a career-best with two touchdowns. Notched his third career game with at least 10 receptions, 100 yards and two touchdowns, the most such games in franchise history. Recorded his sixth career multi-touchdown game, third-most multi-touchdown games in a Cowboys player's first four seasons. Reached 300 (308) career receptions and 4,000 (4,029) career receiving yards. Became the fastest receiver in franchise history to reach 300 career catches and the 17th NFL receiver to surpass 300 receptions in his first 56 career games. His 12 receptions were the most by a nis first 56 career games. His 12 receptions were the most by a Cowboys player since Amari Cooper collected 13 receptions in the 2021 season opener at Tampa Bay (9/9). Became the second-fastest Cowboy to reach 4,000 yards (56 games) and the third player in team history with 4,000 yards in his first four seasons, joining Bob Hayes (4,142) and Dez Bryant (4,104). Caught nine passes for 122 yards and two touchdowns in the first half. His 122 yards are the most in the first half in the first passes and the third fare the most in the first half in a game in his career, and the third time in his career he has surpassed 100 receiving yards in a first half. His 170 scrimmage yards (158 receiving and 12 rushing) were a career-best and the most by any Cowboys player since Tony Pollard had 189 scrimmage yards in 2022 at Minnesota (11/20).

at Philadelphia (11/5) Notched 11 receptions for a career-high 191 yards the fifth most receiving yards by any NEL receiver in a game

yards, the fifth-most receiving yards by any NFL receiver in a game this season. His 191 receiving yards were the most by any Cowboy this season. His 191 receiving yards were the most by any Cowboy since Amari Cooper had 226 against Green Bay (10/6/19). Now has three games in 2023 with 10 receptions and 150 receiving yards, tied with Michael Irvin for the most 10-catch, 150-yard games in a season in franchise history. His six career contests with 10-plus catches are the most by any Cowboys player in the first four seasons of a career, and also tied Cooper for the third-most games in team history with 10-plus receptions, trailing Irvin (seven) and Jason

Witten (11). Also has six career games with 10-plus receptions and 100 receiving yards, tied with Witten for the second-most 10-catch, 100-yard games in franchise history. Became the first Cowboy with 150 receiving yards in back-to-back games since Miles Austin in 2009 (at Kansas City, 10/11 - against Atlanta, 10/25) and is one-of-three Cowboys with 10 receptions in back-to-back games overall. or-three Cowboys with 10 receptions in back-to-back games overall. Recorded his third consecutive 100-yard receiving game, the second such streak of his career (at Jacksonville, 12/18/22 - at Tennessee, 12/29/22). Joined Irvin as the only two players in franchise history with multiple three-game streaks of 100 receiving yards. Has recorded a reception in 50 straight games dating back to his rookie season (at Washington, 10/25/20) to become the eighth Cowboy - 10th instance - to accomplish that feat, and the first since Cole Beasley (51, 2015-18). Was his third game with 10-or-more receptions, tying his own mark from 2022 (three), Witten (2010) and Irvin (1995) for the most 10-catch games in a season in team history.

the most 10-catch games in a season in team history. vs. N.Y. Giants (11/12) Recorded 11 receptions for 151 yards and a touchdown, and rushed once for a season-long 14 yard score. It was his his third consecutive game with 10-plus catches and 150 receiving yards to establish an NFL record. Was also his fourth consecutive 100-yard receiving game to become the first Cowboys receiver with four straight 100-yard games since Terrell Owens in 2007. Now has four games in 2023 with 10 receptions, the most such games in 2023 with 10 receptions, the most such games in 2023 with 10 receptions, the most such games in 2023 with 10 receptions. in a season in franchise history and the most such games in the NFL this season. His seven career contests with 10-plus catches are the most by any Cowboys player in the first four seasons of a career. His seven games also tied Irvin for the second-most games in team history with 10-plus receptions. Was his 15th career 100-yard receiv ing game, tied with Bob Hayes for the most 100-yard games by a Cowboys player in his first four seasons. All-time, Lamb's 15 career 100-yard games rank seventh in franchise history. Became the first

100-yard games rank seventh in franchise history. Became the first Cowboy with 150 receiving yards in three consecutive games, and the first NFL player to do so since Josh Gordon in 2013. Became the first player in franchise history - 11th in NFL history - with three consecutive games of 10-plus receptions.

at Carolina (11/19) Made six grabs for 38 yards and a touchdown - 25th of his career. His 25 career touchdown receptions are the third-most in a Cowboys player's first four seasons, behind Bob Hayes (45) and Dez Bryant (40). Surpassed 1,000 receiving yards (1,013) in 2023. Iis the third NFL player to reach 1,000 yards this season (Tyreek Hill and A.J. Brown). His 10 games to reach 1,000 receiving yards made him the second-fastest Cowboy to reach 1,000 yards in a season, trailing only Irvin (nine games in 1995). Became the first player in Cowboys history to record three 1,000-yard receiving seaplayer in Cowboys history to record three 1,000-yard receiving seasons in his first four years with the club. All-time, Lamb is tied with Dez Bryant, Terrell Owens and Tony Hill for the third-most 1,000-yard

seasons in franchise history.

vs. Washington (11/23) Notched four receptions for 53 yards and a touchdown, his sixth touchdown reception this season and the 26th of his career. Became one of four players in NFL history with 70 receptions in each of his first four seasons, joining Alvin Kamara,

Michael Thomas and Jarvis Landry. vs. Seattle (11/30) Tied a career-high with 12 receptions for 116 yards and a touchdown. Also rushed twice for 30 yards (second-most of his career). Notched his sixth 100-yard receiving game this season, a single-season career-high and tied the second-most in the NFL in 2023. Became the first Cowboys receiver with six 100-yard games in a season since Owens in 2007. Has 16 career 100-yard receiving games to pass Hayes (15) for the most 100-yard games by a Cowboys playor in his first four seasons. It also maybod his fifth by a Cowboys player in his first four seasons. It also marked his fifth game in 2023 with 10 receptions and 100 receiving yards, most in the NFL and the most 10-catch, 100-yard games in a season in franchise history. His eight career games with 10 receptions and 100 receiving yards are a franchise record. Has five games with 10-plus receptions in 2023, the most 10-catch games in a season in team history. His eight career games with 10-or-more receptions are second in franchise history behind Witten (11). Has recorded a touchdown reception in four consecutive games, a career-long streak. The last Cowboys player with a receiving touchdown in four straight games was Dez Bryant in 2014 (vs. Was, 10/27 - at NYG, 11/23). Reached 350 career receptions to top Anguan Boldin for the fourth-most receptions by a player in his first four seasons in NFL history. His 90 receptions in 2023 are the most in franchise history through the first 12 games of a season.

#### 15 Trey Lance, QB

Games/Starts: 2023-0/0 Playoffs: 2022-0/0 Career-8/4 Career-0/0

Att Last Game	Com		Pct	<b>yds/Att</b> /E/3RD G		Int	Lng	Sk/Yds	Rtng
<b>2023</b> 102		797	54.9	7.8	5	3	76t	6/24	84.5

	Rushing						eiving		
Att.	Yds.	Avg.	Lg	TD	Rec.	Yds.	Avg.	Lg	TD
Last Game		INAC	TIVE/	3RD QB					
Career54	235	4.4	15	1					

at N.Y. Giants (9/10), vs. N.Y. Jets (9/17), at Arizona (9/24), vs. New England (10/1), at San Francisco (10/8), at LA Chargers (10/16), vs. LA Rams (10/29), at Philadelphia (11/5), vs. N.Y. Giants (11/12), at Carolina (11/19), vs. Washington (11/23) and vs. Seattle (11/30) Inactive/Third Quarterback.

## 90 DeMarcus Lawrence, DE

Games/Starts: 2023-12/12 Career-132/114 Playoffs: 2022-2/2 Career-8/5

Solo	Tackles Asst	-	Sks/ Yds	Tkl/ Loss	QB Prs	PBU	FF-FR
Last Game3	4	- 7			3	1	
<b>2023</b> 17	19	- 36	4.0(-25)	3(-7)	34	3	
<b>Career</b> 224	148	- 372	58.5(-463)	58(-134)	309	19	19-8

		Inte	rception	าร		Fumble Recoveries				
N	lo.	Yds.	Avg.	Lg	TD	No.	Yds.	Avg.	Lg	TD
Career	.2	53	26.5	40t	1	8	24	3.0	19tt	1

Served as the defensive captain in Week 1.

at N.Y. Giants (9/10) Started the season opener and provided a tackle, a sack and three hurries. The defense totaled seven sacks, second-most in a season opener in team history, trailing only the nine against Pittsburgh (9/4/94). Part of a defense whose 40-0 victory marked the largest shutout in Cowboys history and the largest shutout in a NFL season opener since 1999 when Pittsburgh defeated Cleveland 43-0.

vs. N.Y. Jets (9/17) Contributed three tackles, a tackle for loss, six

quarterback pressures and a pass breakup. at Arizona (9/24) Tallied four tackles, one for loss, a sack and two quarterback pressures

vs. New England (10/1) Added four hurries and a tackle.

at San Francisco (10/8) Played in his 125th career game and totaled four stops and a hurry.

at LA Chargers (10/16) Logged five tackles, three hurries and a pass breakup

vs. LA Rams (10/29) Made three tackles, a tackle for loss and a hurry. at Philadelphia (11/5) Contributed two stops and four hurries. vs. N.Y. Giants (11/12) Compiled two tackles, a sack and three quarters and the surpose 300 (302) for his carrors.

terback pressures to surpass 300 (302) for his career.

at Carolina (11/19) Totaled three stops and a sack.

vs. Washington (11/23) Provided a tackle and four hurries.

vs. Seattle (11/30) Tallied a season-high and career-high tying seven

tackles (second on the defense) along with three quarterback hurries and a pass breakup.

#### 2 Jourdan Lewis, CB

Career-94/46

	i layono.	LULL	. 0/0	oui coi	0,0		
Solo	Tackles Asst –	Tot	Sks/ Yds	Tkl/ Loss	QB Prs	PBU	FF-FR
<b>Last Game</b> 2	1 –	3				2	
<b>2023</b> 22	11 –	33		1(-1)		3	2-1
<b>Career</b> 237	56 -	293	8.5(-46)	9(-17)	3	35	3-7

	In	Interceptions				Fumble Recoveries				
No.	Yds.	Avg.	Lg	TD	No.	Yds.	Avg.	Lg	TD	
Last Game		•	_				_	•		
2023					7	87	12.4	63t	1	
<b>Career</b> 8	140	17.5	66	0	7	87	12.4	63t	1	

	Sp	ecial Tea	ms		Rushing				
	Solo	Asst -	Tot	Att.	Yds.	Avg.	Lg	TD	
Career	3	0 -	- 3	2	12	6.0	7ť	0	

#### **Kickoff Returns**

Games/Starts: 2023-11/3

No Yds. **Avg.** 19.0 38 19t

vs. Seattle (11/30) Contributed three stops and a season-high two pass breakups.

#### 40 Hunter Luepke, RB Games/Starts: 2023-12/0 Career-12/0

Guin	00/ 010			_, •	Ourc	0. 11,			
Att.	Yds.	Rushing Avg.	Lg	TD	Rec.	Rec Yds.	eiving Avg.	Lg	TD
<b>2023</b> 3	13	4.3	9	1	2	10	5.0	12	0
No. Last Game 1 2023 2	<b>Yds.</b> 15			<b>TD</b> 0 0					
		Sı	pecial	Teams					

**BXP** Solo Asst Tot BP BFG Last Game..... **2023**......3 1 -4

at N.Y. Giants (9/10) Made his NFL debut on offense and special teams. vs. N.Y. Jets (9/17) Recorded his first career stats when he recovered a kickoff on a squib kick in the second quarter. at Arizona (9/24) Notched his first career stats on offense with one

rush for nine yards and one reception for 12 yards.

Hunter Luepke, cont.

vs. New England (10/1) Rushed two times for four yards including a three-yard score for his first career NFL touchdown. The last Cowboys rookie to rush for his first career touchdown within the first four games of the season was Tony Pollard in 2019 (vs. Mia, 9/22). at San Francisco (10/8) Saw action on offense and special teams

where he notched his first career special teams tackle.

at LA Chargers (10/16) Played on offense and special teams.

vs. LA Rams (10/29) Caught one pass for a loss of two yards on offense and also saw time on special teams.

at Philadelphia (11/5) Assisted on a tackle on special teams. vs. N.Y. Giants (11/12) Saw time on offense and special teams. at Carolina (11/19) Made a season-high two special teams tackles

and also played on offense.

vs. Washington (11/23) Played on offense and special teams.
vs. Seattle (11/30) Saw time on offense and special teams where he returned a kickoff a season-long 15 yards.

#### 70 Zack Martin, G

Games/Starts: 2023-11/11 Career-148/148 Playoffs: 2022-2/2 Career-8/8

Served as the offensive captain in Week 6.

at N.Y. Giants (9/10) Started the season opener at right guard and blocked for an offense that generated 265 total net yards, including 122 yards on the ground highlighted by 70 yards and two rushing scores by Tony Pollard. The offensive line also did not allow a sack of Dak Prescott during 24 dropbacks as he passed for 143 yards.

vs. N.Y. Jets (9/17) Part of an offense that commanded the time of possession with a mark of 42:15, the second-highest amount for a non-overtime regular season game in franchise history. Collectively

non-overtime, regular season game in franchise history. Collectively, the offense compiled 382 total net yards and 26 first downs. Left the game in the fourth quarter with an ankle injury but returned for the final offensive series.

at Arizona (9/24) Inactive/Injured-Ankle.

vs. New England (10/1) Returned from a one-game absence (ankle) to start at right guard. Assisted the offense in compiling four drives of 10-plus plays, giving the Dallas offense a league-leading 16 on the season. On the day, the offense racked up 377 total net yards and 22 first downs, while holding the ball for 35:09.

at San Francisco (10/8) The offense, behind the offensive line, was limited to 197 total net yards, eight first downs and a 22:55 time of

possession mark

at LA Chargers (10/16) Helped an offense that posted 342 total net yards, a season-high 272 passing yards and 20 first downs.

vs. LA Rams (10/29) The team exploded for a season-high 43 points and 285 passing yards as part of 387 total net yards and 24 first downs. Behind the line's protection, Prescott threw for 304 yards and a season host four touchdowns.

and a season-best four touchdowns. **at Philadelphia (11/5)** Helped block for an offense that accumulated a season-high 333 net passing yards and 406 total net yards (second-most this season). Prescott amassed a season-high 374 yards along with these touchdowns in the six behind the line?

along with three touchdowns in the air behind the line's blocking. vs. N.Y. Giants (11/12) In a historic performance, the offense produced 640 total net yards behind the guidance of the offensive line, the second-most yards gained in a single game in franchise history behind a 652-yard performance in 1966 against Philadelphia (10/9). The unit also tallied a season-best 472 net passing yards - second-most in a single game in franchise history - and 32 first downs - tied for the third-most in a single game in team history. For the first time in franchise history, the offense had two rushers over 50 rushing yards (Tony Pollard - 55; Rico Dowdle - 79) and multiple receivers over 150 receiving yards (Brandin Cooks - 173; and CeeDee Lamb - 151). The line did not allow a sack of a Cowboys quarterback for the second time this season as Prescott passed for a season-best 404 yards on 35 attempts and backup Cooper Rush threw for 68

yards on nine attempts. **at Carolina (11/19)** Provided blocking for an offense that totaled 311 net yards, 23 first downs and 107 rushing yards, including a season-high tyng four runs of 10-plus yards. The line did not allow that the first time that however the first time that how the first time that how the first time that how the first time that how the first time that how the first time that how the first time that how the first time that how the first time that how the first time that how the first time that how the first time that how the first time that how the first time that how the first time that how the how the first time that how the how the how the how the how the how the how the how the how the how the how the how the how the how the how the how the how the how a sack for the second straight game, the first time they haven't allowed sacks in back-to-back games since last season (at Minnesota, 11/20 - against N.Y. Giants, 11/24).

vs. Washington (11/23) The offense logged 431 total net yards (second-most of the season) and 21 first downs. Held a clean pocket for Prescott to pass for 331 yards and four touchdowns while not allowing a sack on 33 dropbacks - the fourth game this season the line did not allow a sack.

vs. Seattle (11/30) Part of an offense that rolled up 41 points, 411 total net yards and 33 first downs - tied for the second-most in a

game in franchise history.

84 Sean McKeon, TE Games/Starts: 2023-9/0 Career-45 Playoffs: 2022-2/0 Career-3/0 Career-45/3 Career-3/0

		Re	ceiving				
	Rec.	Yds.	Avg.	Lq	TD		
Last Game 2023			Ū	Ū			
Career		38	6.3	12	1		
	Sol	o Ao		ecial	Teams	ED	DD

**BFG BXP** Last Game..... **2023**......0 Career ..... 1 3

Signed to the active roster on Oct. 12.

• Served as the special teams captain in Week 12. vs. New England (10/1) Elevated from the practice squad to make his first appearance of the season on offense and special teams, recovering an fumble on offense.

at San Francisco (10/8) Elevated from the practice squad for the

second straight week to play on offense and special teams.

at LA Chargers (10/16), vs. LA Rams (10/29) and at Philadelphia (11/5) Saw time on offense and special teams.

vs. N.Y. Giants (11/12) Assisted on a special teams tackle.
at Carolina (11/19), vs. Washington (11/23) and vs. Seattle
(11/30) Played on offense and special teams.

### 24 Israel Mukuamu, S Games/Starts: 2023-9/0 Career-28/3

		Playoffs:				Career-		Ĭ	
Last Game	Solo	Tackles Asst –	Tot		ks/ ds	Tkl/ Loss	QB Prs	PBU	FF-FR
2023 Career	3	0 – 3 –	3 19				1	1 2	0-1 0-1
Career	<b>No.</b> 1	Interd Yds. O	eption Avg. 0.0		<b>TD</b> 0	No.		Recoveri Avg.	
Last Game		olo Assi		ecial <sup>*</sup> Tot	Teams FF	FR	ВР	BFG	ВХР
2023		.0 1	_	1					

• Served as the special teams captain in Week 10. at N.Y. Giants (9/10) Played on special teams and defense where he

recovered his first career fumble.

vs. N.Y. Jets (9/17) Saw time on defense and special teams.

at Arizona (9/24), vs. New England (10/1) and at San Francisco (10/8) Inactive

at LA Chargers (10/16) Played on special teams.
vs. LA Rams (10/29) Saw time on defense and special teams.
at Philadelphia (11/5) Assisted on a special teams tackle.
vs. N.Y. Giants (11/12) Tallied two tackles and a pass breakup - his
first defensive statistics of the season - in his 25th career game.

at Carolina (11/19) Played on defense and special teams. vs. Washington (11/23) Added a tackle on defense. vs. Seattle (11/30) Saw action on special teams.

## 97 Osa Odighizuwa, DT

Games/Starts: 2023-12/12 Playoffs: 2022-2/2 Career-45/41 Career-3/2

Solo	Tackles Asst	-	Tot	Sks/ Yds	Tkl/ Loss	QB Prs	PBU	FF-FR
Last Game3	3	_	6		1(-5)	1		
<b>2023</b> 22	22	_	44	3.0(-18)	5(-17)	28		
Career66	52	_	118	9.0(-65)	14(-40)	56		1-0

• Served as the defensive captain in Week 2.

at N.Y. Giants (9/10) Started the season opener and tallied a career-high 2.0 sacks - his first career game with 2.0-or-more sacks - along with four tackles and three quarterback pressures. His sacks contributed to a team seven sacks, second-most in a season opener in team history, trailing only the nine against Pittsburgh (9/4/94). Part of a defense whose 40-0 victory marked the largest shutout in Cowboxs history and the largest shutout in a NEL season opener. in Cowboys history and the largest shutout in a NFL season opener since 1999 when Pittsburgh defeated Cleveland 43-0. vs. N.Y. Jets (9/17) Tallied two tackles, a sack and a hurry.

Osa Odighizuwa, cont.

at Arizona (9/24) Contributed four tackles and a tackle for loss.

vs. New England (10/1) Added four stops.

at San Francisco (10/8) Logged four tackles and three hurries.

at LA Chargers (10/16) Set a career-high with seven tackles along with five quarterback pressures and a tackle for loss.

vs. LA Rams (10/29) Made three tackles to reach 100 for his career along with three quarterback pressures

along with three quarterback pressures.

at Philadelphia (11/5) Totaled four stops and two hurries.

vs. N.Y. Giants (11/12) Notched a tackle, a tackle for loss and a hurry.

at Carolina (11/19) Added three pressures.

vs. Washington (11/23) Posted five tackles, a tackle for loss and a career-best six quarterback pressures.

vs. Seattle (11/30) Collected six tackles, a tackle for loss and a hurry.

11 Micah Parsons, LB  Games/Starts: 2023-12/12 Career-45/45  Playoffs: 2022-2/2 Career-3/3											
So Last Game	lo A		- <b>To</b> t - 2 - 35	t 1 2 5 11.5		<b>Tkl/ Loss</b> 4(-9) 21(-54)	<b>QB Prs</b> 6 69 180	<b>PBU</b> 2 8		<b>:-FR</b> 1-1 7-4	
Last Game		Yds.	rceptio Avg.		TD	<b>No.</b> 1 3	Fumble I Yds.	0.0 12.0		<b>TD</b> 0 1	

Served as the defensive captain in Week 6. Earned NFC Defensive Player of the Month (September) for the first time of his career, and joined Sean Lee as the only Cowboys linebackers to win the award. Finished the month of September with 10 tackles, 4.0 sacks, 15 quarterback hurries, a pass breakup, a

forced fumble and a fumble recovery.

Named NFC Defensive Player of the Week (Week 2) for the third time of his career after tallying 2.0 sacks, three tackles - two for loss - six quarterback hurries, a pass breakup, a forced fumble and a fumble recovery against the Jets.

at N.Y. Giants (9/10) Started at defensive end and posted two tack-

les, a sack and six quarterback pressures. His sack gave him 27.5 for his career - tied with Joey Bosa for the 10th-most in NFL history through a player's first 34 career games. His sack contributed to a team seven sacks, second-most in a season opener in team history, trailing only the nine against Pittsburgh (9/4/94). Part of a defense whose 40-0 victory marked the largest shutout in Cowboys history and the largest shutout in a NFL season opener since 1999 when Pittsburgh defeated Cleveland 43-0.

vs. N.Y. Jets (9/17) Compiled three tackles, two tackles for loss, 2.0

sacks, six quarterback hurries, a pass breakup, a forced fumble and a fumble recovery. His 10 career games with 2.0-or-more sacks tied

a fumble recovery. His 10 career games with 2.0-or-more sacks tied Aldon Smith and Shawne Merriman for the most 2.0-sack games in a NFL player's first 35 career games. In total, his 29.5 career sacks are the eighth-most through a NFL player's first 35 career games, and he is the first player with 29.5 sacks through his first 35 games since Myles Garrett (30.5).

at Arizona (9/24) Posted five stops, a sack and three hurries. It was his third straight game with a sack, and he became the fifth Cowboy - sixth instance - to start the season with a three-game sack streak, joining DeMarcus Ware (2008 and 2011), Anthony Spencer (2011), DeMarcus Lawrence (2017) and Jason Hatcher (2013). Became the eighth NFL player - first Cowboy - since 1982 to surpass 30.0 sacks in his first 36 career games.

vs. New England (10/1) Notched a career-high nine quarterback pressures, two tackles and a tackle for loss.

at San Francisco (10/8) Logged six stops and two hurries.

at LA Chargers (10/16) Added a sack, eight hurries and a tackle.

vs. LA Rams (10/29) Tallied a tackle, a tackle for loss, a sack, seven hurries and a pass breakup.

at Philadelphia (11/5) Totaled a season-high seven tackles, 1.5 sacks and four hurries. It was his 11th career multi-sack gamemost by any Cowboy in their first three seasons. It was his third straight game with a sack - his second such streak this season.

vs. N.Y. Giants (11/12) Contributed five quarterback pressures.

at Carolina (11/19) Posted four tackles, a career-high tying 2.5 sacks and eight quarterback pressures. The last Cowboy with more sacks in a game was DeMarcus Lawrence's 3.0 sacks in 2022 at the N.Y. Giants (9/26). Now has 10.0 sacks in 2023 and is the first player in franchise history with 10.0 sacks in each of his first three seasons. franchise history with 10.0 sacks in each of his first three seasons. He is also the ninth NFL player since 1982 with 10-or-more sacks in each of his first three seasons - first since Shawne Merriman (2005-07). It marked his 12th career multi-sack game, tied with Merriman for the fourth-most multi-sack games through the first three seasons of an NFL career, since 1982. With 2.0 sacks in the first quarter, became the sixth Cowboy since 1982 with 2.0 sacks in the opening 15 minutes of a game. The last Cowboys player with 2.0 sacks in the opening quarter was Aldon Smith in 2020 against Seattle (9/27). His 36.5 career sacks are the seventh-most sacks in an NFL player's first 43 care games since sacks became official in 1082

43 career games since sacks became official in 1982.
vs. Washington (11/23) Collected two tackles, 1.5 sacks and seven quarterback pressures. Recorded his 13th career multi-sack game, passing Merriman for the fourth-most multi-sack games through the first three seasons of an NFL career since 1982. Has 11.5 sacks in 2023 and is the third player since 1982 with 11.0 sacks in each of his first three seasons, joining Reggie White and Dwight Freeney. vs. Seattle (11/30) Provided two tackles and six hurries.

Game	20 Tes/Star Playoff	ts: 202	3-12	/12	rd, F Care Career	er 74	⁄18		
Att. Last Game	Yds. 68 737 3,353	<b>Aushing Avg.</b> 3.4 4.1 4.9	<b>Lg</b> 16 31 58t	<b>TD</b> 1 5 22	<b>Rec.</b> 3 42 163		<b>Avg.</b> 5.0 5.9 7.7	<b>Lg</b> 12 60 68t	<b>TD</b> 0 0 5
No. Gareer	<b>Yds.</b> 1,500	off Retu Avg. 23.8 Sp	rns Lg 100t Decial 1	TD 1 eams	s FR	ВР	BFG	R	ΧP

Served as the offensive captain in Week 1.

0

at N.Y. Giants (9/10) Opened the season as the starting running back and rushed for 70 yards on 14 carries (5.0 avg.) and totaled two touchdowns on the ground, his fourth career game with multiple rushing touchdowns. Also became the 10th player in team history to rush for multiple touchdowns in a season opener, and the first since

rush for multiple touchdowns in a season opener, and the first since Marion Barber in 2008 (at Cleveland, 9/7).

vs. N.Y. Jets (9/17) Tallied a career-high 25 carries for 72 yards and caught seven passes for 37 yards for a career-high 32 total touches. Became the first Cowboys running back to carry the ball 25 times in a game since Ezekiel Elliott had 28 rushes at the N.Y. Jets (10/13/19). Totaled 109 scrimmage yards, his 13th career game

with 100 scrimmage yards.

at Arizona (9/24) Carried the ball 23 times for 122 yards (5.3 avg.) - third-most rushing yards in a game of his career. It also marked his seventh career 100-yard rushing game and his first since he had 115 yards at Green Bay (11/13/22). Part of a rushing attack that accumulated a season-high 185 rushing yards and 12 rushing first downs - tied for the most rushing first downs in a game since Head Coach Mike McCarthy arrived in 2020 - against Carolina (10/3/21) and at Minnesota (11/20/22). Also had three receptions for -1 yard to tally 121 scrimmage yards, his 14th career game with 100 scrimmage yards

vs. New England (10/1) Added 47 yards on 11 rushes and 13 yards

on three catches

Career ......7

at San Francisco (10/8) Rushed eight times for 29 yards and caught four passes for 35 yards, inluding a season-long catch of 26 yards. at LA Chargers (10/16) Finished with 110 scrimmage yards (30)

rushing; 80 receiving), his third game this season - 15th of his career - with 100-plus scrimmage yards. Had a 60-yard reception - second-longest catch of his career - as part of his six receptions (tied

the second-most in his career - as part of fils six receptions (filed the second-most in his career) for 80 receiving yards (second).

vs. LA Rams (10/29) Tallied 53 yards on 12 rushes and two yards on one reception. Became the 12th player in franchise history to reach 3,000 career rushing yards (3,039).

at Philadelphia (11/5) Ran 12 times for 51 yards and caught three passes for 12 yards.

passes for 12 yards.

vs. N.Y. Giants (11/12) Totaled 55 yards on 15 carries. Part of an offense that produced two rushers over 50 rushing yards (Pollard - 55; Rico Dowdle - 79) and multiple receivers over 150 receiving yards (Brandin Cooks - 173; CeeDee Lamb - 151) for the first time in franchise history

at Carolina (11/19) Had 12 carries for 61 yards (5.1 avg.) with a touchdown, his third touchdown in 2023 and 20th career rushing

score. Averaged 5.1 yards-per-carry, his second-highest rushing average this season, trailing 5.3 yards-per-carry at Arizona (9/24).

vs. Washington (11/23) Recorded 13 carries for 79 yards (6.1 avg.) and a touchdown while catching six passes for 24 yards, his fourth game with 100 scrimmage yards in 2023 and 16 for his career. His 6.1 yards-per-carry were a season-high and his most since a 7.6 rushing average against Indianapolis (12/4) in 2022.

Tony Pollard, cont. vs. Seattle (11/30) Had 20 carries for 68 yards and a touchdown. Has now rushed for a touchdown in three consecutive games, a career-long touchdown streak.

## 4 Dak Prescott, QB

Games/Starts: 2023-12/12 Playoffs: 2022-2/2 Career-109/109 Career-6/6

Passing Yds Pct Yds/Att TD Sk/Yds Att Com Int Lng Rtna 70.7 Last Game......41 4/24 299 7.2 115.8 70.1 7.8 60 **2023**......411 288 3,234 26 6 26/179 108.3 **Career** .......3,694 2,473 28,177 66.9 7.6 192 71 90t 222/1,341 99.0

	R	ushing			Receiving						
Att.	Yds.	Avg.	Lg	TD	Rec.	Yds.	Avg.	Lg	TD		
<b>Last Game</b> 7	23	3.3	8	0			_	-			
<b>2023</b> 41	174	4.2	18t	2							
Career 393	1,816	4.6	42	28	1	11	11.0	11t	1		

Named NFC Offensive Player of the Month (November) after throwing for 1,298 yards (most in the NFC), 13 touchdowns (most in the NFL), a 121.7 quarterback rating and a 3-1 record during that time. Earned his first career NFC POTM award, and became the third Cowboys quarterback (Troy Aikman, Tony Romo four times) to do so.

Served as the offensive captain in Week 5.

at N.Y. Giants (9/10) Opened the season 13-of-24 (54.2) for 143 yards with no touchdowns and no interceptions. Also added one rush for six yards. Won his 11th consecutive start against the New York Giants, tying Roger Staubach with the longest win streak against the Giants since 1950. Also improved his career record against the NFC East to 28-7, and in total, his 62 career wins tied Danny White for the fourth-most wins among Cowboys quarterbacks. Eclipsed 25,000 career passing yards (25,086), joining Aaron Rodgers as the only two players in NFL history to amass 25,000 passing yards and 1,500 rushing yards in their first 100 career games.

vs. N.Y. Jets (9/17) Completed 31-of-38 passes (81.6%) for 255

yards, two touchdowns and no interceptions. Has now thrown a touchdown pass against 30 of the 31 opposing NFL teams. Also totaled a 112.2 passer rating, his 51st career game with a passer rating of 100.0-or-better. His 81.6 completion percentage was the sixth-highest of his career and his highest completion rate since last season at Minnesota (11/20 88.0%). Was his 63rd career win as the starting quarterback to break a tie with Danny White (62) for the fourth-most all-time wins among Cowboys quarterbacks.

fourth-most all-time wins among Cowboys quarterbacks. **at Arizona (9/24)** Played and started in his 100th career game as he passed for 249 yards with one touchdown and an interception on 25-of-40 passes (62.5%). With 25 completions, he (2,254) surpassed Jared Goff and Matt Ryan for the third-most completions in a player's first 100 career games, and his 25,590 career passing yards are the eighth-most passing yards by a player in his first 100 career

games in NFL history

vs. New England (10/1) Connected on 28-of-34 passes for 261 yards with one touchdown and no interceptions. His 82.4 completion percentage was a season-high and the sixth-highest of his career. Also finished with a 108.5 passer rating, his second game this season with a 100.0 rating and the 52nd of his career, which is the second-most 100.0 rating games in a NFL quarterback's first eight seasons (Russell Wilson, 65).

at San Francisco (10/8) Held to 153 yards on 14-of-24 passes with one touchdown and three interceptions. Also rushed once for two yards.

at LA Chargers (10/16) Threw for 272 yards - including a season-long pass of 60 yards - on 21-of-30 passes with one touchdown. Also led the team with a season-high 40 yards on seven carries

and a touchdown. His rushing touchdown was an 18-yard rush that marked the longest rushing score of his career and the longest by a Cowboys quarterback since Jon Kitna had a 29-yard touchdown run in 2010 against Detroit (11/21). It also marked his 27th career rushing score and his first since 2022 against Chicago (10/30). His 40 rushing yards were the sixth-most in a game of his career, and his seven rushing attempts were the most since 2021 at Washington (12/12). After throwing a touchdown, he has now thrown a touchdown against all 31 NFL opponents. Improved his career record to 5-1 on Monday Night Football. Orchestrated a 14-play, 54-yard drive that resulted in a field goal to take a 20-17 lead in the fourth quarter. Dallas held on to win, giving him his 20th game-winning drive, tied with Ben Roethlisberger and Ryan Tannehill for the fifth-most game-winning drives since 2016, and his 20 game-winning drives are second in team history behind Romo (24). His 9.07 yards-perattempt was his highest mark of the season and the most since averaging 9.91 yards-per-attempt in 2022 against Philadelphia (12/24).

vs. LA Rams (10/29) Completed 25-of-31 passes for 304 four touchdowns and one interception. His four passing touchdowns marked his eighth career game with four scores through the air, tying White for second in Cowboys history, and it was the first time he accomplished this feat since throwing four toucdowns in the season finale at Philadelphia (1/8/22). His 80.6% completion rate was his third game of the season with a completion page. was his third game of the season with a completion percentage of was his third game of the season with a completion percentage of 80.0%-or-higher, most in the NFL. Now has six career games with 300 yards and four passing touchdowns, tied with Romo for the most such games in team history. It was his first 300-yard passing performance of the season and the 22nd of his career, second in team history behind Romo (46). His 133.7 passer rating was his highest rating of the season and the highest since a 139.3 passer rating at Minnesota (11/20/22). His 9.81 yards-per-attempt was his highest mark of the season. highest mark of the season.

at Philadelphia (11/5) Connected on 29-of-44 passes for a season-high 374 yards and three touchdowns. His 374 passing yards were his most in a non-overtime game since throwing for 403 yards at Tampa Bay (9/9/21). Has seven touchdown passes in the last two games, the most touchdowns in a two-game span since he threw eight scores in the last two games of the 2021 season (against Arizona, 1/2/22 and at Philadelphia, 1/8/22). It was his 32nd career game with three-or-more touchdowns, and he has recorded three-ormore touchdown passes in four straight games against Philadelphia. With a 115.2 passer rating, he has recorded a 100.0 passer rating-or-better in three consecutive games, the first time since in 2021 (against Washington, 12/26 - at Philadelphia, 1/8/22). Recorded his 55th career game with a 100.0 passer rating-or-better, second in Cowboys history behind Romo (67).

vs. N.Y. Giants (11/12) Threw for a season-high 404 yards on 26-of-35 passes (74.3%) with four touchdowns to one interception. Also rushed twice for 17 yards and a score. Notched his 10th career 400-yard game, tied with Dan Marino and Patrick Mahomes for the most 400-yard passing games in a player's first eight seasons. His most 400-yard passing garries in a player's irist eight seasons. Its 10 400-yard games are also the most in franchise history. Was his first 400-yard passing game since a 445-yard performance in 2021 at New England (10/17). In his last three games, he has completed 72.7% of his passes for 1,082 yards and 11 touchdowns to become the 11th player since the NFL merger to pass for at least 1,000 yards, 10-plus touchdowns, complete at least 70% of his passes and three forms into the passes and the passes and the passes and the passes and the passes and the passes are the passes and the passes and the passes are the passes and the passes and the passes are the passes and the passes are the passes and the passes are the passes and the passes are the passes and the passes are the passes and the passes are the pass yards, 10-plus touchdowns, complete at least 70% of his passes and throw two-or-fewer interceptions in a three-game span. Has thrown for 300 yards and three touchdowns in three consecutive games to establish a franchise record. His 138.3 passer rating was a season-high, and he has recorded a 100.0 rating-or-better in four consecutive games. The last time he had a 100.0 rating in four straight games was in 2021. Was his 33rd career game with three-or-more touchdown passes, tying Brett Favre for the fourth-most such games by a player in his first eight seasons in NFL history. Has now won his last 12 starts against the Giants, passing Staubach for the longest win streak by any NFL quarterback against the Giants since 1950. Was his third career game with 400 passing yards and four touchdowns, a franchise record and tied for the eighth-most such games in NFL history.

t Carolina (11/19) On 25-of-38 passes, threw for 189 yards and

at Carolina (11/19) On 25-of-38 passes, threw for 189 yards and two touchdowns. Also rushed twice for six yards. Was his 57th career multi-passing touchdown game, and has thrown for two-or-more

touchdowns in four consecutive games.

vs. Washington (11/23) Connected on 22-of-32 passes for 331 yards and four touchdowns, his eighth career game with 300 passing yards and four touchdowns, the most by a Cowboys quarterback all-time. It was his 10th career game with four-plus passing touchdowns, tying Romo for the most in franchise history. Now has 1,985 career passing yards on Thanksgiving Day - fourth in NFL history on the holiday. It was his 34th career game with three-or-more touchdown passes, passing Brett Favre for the fourth-most such games by a player in his first eight seasons in NFL history. Notched his fourth 300-yard passing game in 2023 and the 25th of his career, second in franchise history behind Romo (46). His 142.1 passer sating was a case high and the highest cline is 151. 8 rating in rating was a season-high and the highest since his 151.8 rating in the 2021 season finale at Philadelphia (1/8/22). Improved to 30-8 in his career against NFC East foes, the second-most wins against his division since 2016. Only Tom Brady, with 31 victories against his division has been also been also been seasonable and the public season since 2016. division, has more. Upped his career record as the Dallas Cowboys starting quarterback to 69-39, as his 69 wins passed Aaron Rodgers for the third-most by any quarterback since 2016, trailing Brady (79) and Mahomes (71). Had five completions of 25-plus yards, the second-most this season behind his eight 25-plus yard completions against the N.Y. Giants (11/12).

vs. Seattle (11/30) Completed 29-of-41 passes for 299 yards and three touchdowns. Engineered a seven-play, 54-yard touchdown drive to give the Cowboys a 38-35 lead with 4:37 left in the game. It was his 21st career game-winning drive, second in franchise history

Dak Prescott, cont.
and the fifth-most by any quarterback since he was drafted in 2016. Dating back to Dallas' last home game in 2022 (against Philadelphia, 12/24), has recorded at least 250 passing yards and a passer rating of 100-or-higher in seven consecutive home games. Is only the second player in NFL history to reach those marks in seven consecutive home games, joining Favre (1995-96). Now has 35 career games with three-or-more passing touchdowns, second in franchise games with three-or-more passing touchdowns, second in franchise history. Has thrown multiple touchdowns in six consecutive games, tied for the second-longest streak in Cowboys history and tied his career-long streak that he set in 2021 (against Philadelphia, 9/27 against Atlanta, 11/14). Recorded a 115.8 passer rating, his eighth game with a 100.0 rating-or-better in 2023, most in the NFL.

#### 27 Sheldrick Redwine, DB Games/Starts: 2023-1/0 Playoffs: 2022-0/0 Career-31/8 Career-0/0 Tackles Sks/ TkI/ QB Solo Asst -Tot Yds Loss Prs **PBU** FF-FR Last Game..... 2023..... **Career** ......42 19 -61 3 0.5(-6)1 **Special Teams** BP Solo Asst -FR **BFG BXP** Tot Last Game..... 2023..... 6 -16 Career .....10

vs. Washington (11/23) Elevated from the practice squad to make his Cowboys debut on defense and special teams.

#### 76 Asim Richards, T

Games/Starts: 2023-6/0 Career-6/0

at N.Y. Giants (9/10) Made his NFL debut late in the second half on offense. vs. N.Y. Jets (9/17) Played on offense and special teams. at Arizona (9/24) Saw time on special teams. vs. New England (10/1) Played on offense and special teams. at San Francisco (10/8) and at LA Chargers (10/16) Inactive. vs. LA Rams (10/29) Played on offense and special teams. Was called into action at left tackle early in the fourth quarter after Chuma Edoga left the game due to injury (ankle). at Philadelphia (11/5) Played on special teams. vs. N.Y. Giants (11/12), at Carolina (11/19), vs. Washington (11/23) and vs. Seattle (11/30) Inactive.

#### 10 Cooper Rush, QB

Games/Starts: 2023-6/0 Career-25/6 Playoffs: 2022-0/0 Career-0/0

Att	Com	Yds		issing Yds/Att	TD	Int	Lng	Sk/Yds	Rtng
Last Game			D	ID NOT	PLAY				
<b>2023</b> 20	15	114	75.0	5.7	0	1	29	1/8	67.5
<b>Career</b> 232	140	1,589	60.3	6.8	8	5	73t	11/76	83.4

	R	ushing				Rece	eiving			
Att.	Yds.	Avg.	Lg	TD	Rec.	Yds.	Avg.	Lg	TD	
Last Game										
<b>2023</b> 12	-5	-0.4	6	0						
Career32	6	0.2	15	0						

at N.Y. Giants (9/10) Entered the game in the fourth quarter with the score well in hand and attempted one pass that was incomplete. vs. N.Y. Jets (9/17) and at Arizona (9/24) Did not play. vs. New England (10/1) Saw action at quarterback late in the fourth quarter and completed both of his passes for 20 yards and lost two variety on these actrices.

yards on three carries. at San Francisco (10/8) Played in the fourth guarter and completed

both passes for eight yards and rushed once for a loss of two yards.

at LA Chargers (10/16) Did not play.

vs. LA Rams (10/29) Entered the game in the fourth quarter and connected on two-of-three passes for three yards. Also lost three yards on three kneeldowns.

at Philadelphia (11/5) Did not play.

vs. N.Y. Giants (11/12) Played in the fourth quarter and threw for 68 yards on seven-of-nine passes and an interception. Also rushed twice for five yards

at Carolina (11/19) Appeared in his 25th career game late in the fourth quarter and was two-of-three on his throws for 15 yards. Also lost three yards on three kneeldowns to end the game.

vs. Washington (11/23) and vs. Seattle (11/30) Did not play.

#### 86 Luke Schoonmaker, TE

Games/Starts: 2023-12/0 Career-12/0

	Receiving									
Rec.	Yds.	Avg.	Lg	TD						
Last Game1	12	12.Ŏ	12	0						
<b>2023</b> 7	61	8.7	18t	2						

at N.Y. Giants (9/10) Made his NFL debut on offense and special teams. vs. N.Y. Jets (9/17) Scored his first career touchdown on his first career reception - a one-yard catch in the second quarter. Became the fifth Cowboy since 1990 to score on his first career catch, joining Tony Curtis (2007), Ventell Bryant (2019), Dak Prescott (2020) and

Terence Steele (2021).

at Arizona (9/24), vs. New England (10/1), at San Francisco (10/8) and at LA Chargers (10/16) Saw time on offense and special teams.

vs. LA Rams (10/29) Caught one pass for 13 yards.
at Philadelphia (11/5) Made one reception for zero yards.
vs. N.Y. Giants (11/12) Played on offense and special teams.
at Carolina (11/19) Reeled in two receptions for 23 yards, including an 18-yard touchdown pass in the first quarter, his second touchdown reception in 2023. Became the eighth rookie tight end in franchisch biotect with the second touchdown pass. chise history with two receiving touchdowns in a season. vs. Washington (11/23) and vs. Seattle (11/30) Hauled in a 12-

yard pass.

#### 37 Eric Scott, CB

Games/Starts: 2023-0/0 Career-0/0

Sol	Tackles o Asst –	Tot	Sks/ Yds	Tkl/ Loss	QB Prs	PBU	FF-FR
Last Game			INACTIVE				

at N.Y. Giants (9/10), vs. N.Y. Jets (9/17), at Arizona (9/24), vs. New England (10/1), at San Francisco (10/8), at LA Chargers (10/16), vs. LA Rams (10/29), at Philadelphia (11/5) and vs. N.Y. Giants (11/12), at Carolina (11/19), vs. Washington (11/23) and vs. Seattle (11/30) Inactive.

# 44 Trent Sieg, LS

Games/Starts: 2023-12/0 Career-92/0 Playoffs: 2022-0/0 Career-1/0

				Specia	l Tean	าร				
	Solo	Asst	_	Tot	F	F	FR	BP	BFG	BXP
Last Game										
2023	1	1	_	2						
Career	3	3	_	6						
								_		

• Served as the special teams captain in Week 8. at N.Y. Giants (9/10) Made his Cowboys debut while contributing

clean snaps on five extra points, three punts and two field goals.

vs. N.Y. Jets (9/17) Snapped cleanly on five field goals, three punts

and an extra point.

at Arizona (9/24) Provided clean snaps for three field goals, two punts and an extra point.

vs. New England (10/1) Cleanly snapped on three field goals, three extra points, two punts and a successful two-point conversion on a

at San Francisco (10/8) Made his first special teams tackle of the season along with clean snaps on five punts, a field goal and an extra point. at LA Chargers (10/16) Snapped cleanly on four punts, two field

goals and two extra points.

vs. LA Rams (10/29) Provided clean snaps on five PATs, two field goals and two punts

at Philadelphia (11/5) Added clean snaps on two punts, two extra points and a field goal.

vs. N.Y. Giants (11/12) Cleanly snapped on a season-high seven

extra points and two punts.

at Carolina (11/12) Successfully snapped cleanly on four extra points, three punts and two field goals.

vs. Washington (11/23) Had clean snaps on five extra points, three punts and a field goal while also adding a special teams tackle.

vs. Seattle (11/30) Made clean snaps on four field goals and three

extra points.

#### 58 Mazi Smith, DT

Games/Starts: 2023-12/0 Career-12/0

Solo	Tackles Asst –	Tot	Sks/ Yds	Tkl/ Loss	QB Prs	PBU	FF-FR
<b>Last Game</b> 7	6 -	13		2(-5)	5		

at N.Y. Giants (9/10) In his NFL debut, posted two tackles, a tackle for loss and a quarterback pressure - the first stats of his career. Part of a defense whose 40-0 victory marked the largest shutout Part of a defense whose 40-0 victory marked the largest shutout in Cowboys history and the largest shutout in a NFL season opener since 1999 when Pittsburgh defeated Cleveland 43-0.

vs. N.Y. Jets (9/17) Played on the defensive line.
at Arizona (9/24) and vs. New England (10/1) Assisted on a tackle.
at San Francisco (10/8) Added a tackle.
at LA Chargers (10/16) Assisted on a tackle.
vs. LA Rams (10/29) Made one stop.
at Philadelphia (11/5) Saw time on defense.
vs. N.Y. Giants (11/12) Logged a season-best three tackles, a tackle for loss and a quarterback pressure.
at Carolina (11/19) Notched a tackle and a season-high two hurries.
vs. Washington (11/23) Posted two tackles and a hurry.
vs. Seattle (11/30) Part of the defensive line rotation.

# 73 Tyler Smith, G/T

Games/Starts: 2023-10/10 Playoffs: 2022-2/2 **Career-27/27** Career-2/2

Served as the offensive captain in Week 10

Served as the offensive captain in Week 10.
at N.Y. Giants (9/10) and vs. N.Y. Jets (9/17) Inactive/Injured-Hamstring.
at Arizona (9/24) Made his season debut at left guard and blocked for an offense that accumulated a season-high 416 total net yards and 185 rushing yards. The offense also notched 26 first downs, including a season-best 12 rushing first downs that tied the most rushing first downs in a game since Head Coach Mike McCarthy arrived in 2020 - against Carolina (10/3/21) and at Minnesota (11/20/22).
vs. New England (10/1) Assisted the offense in compiling four drives of 10-plus plays, giving the Dallas offense a league-leading 16 on the season. On the day, the offense racked up 377 total net yards and 22 first downs, while holding the ball for 35:09.
at San Francisco (10/8) The offense was limited to 197 total net yards, eight first downs and a 22:55 time of possession mark.
at LA Chargers (10/16) Helped an offense that posted 342 total net yards, a season-high 272 passing yards and 20 first downs.
vs. LA Rams (10/29) The team exploded for a season-high 43 points and 285 passing yards as part of 387 total net yards and 24 first downs. Behind the line's protection, Prescott threw for 304 yards and a season-high 333 net passing yards and 406 total net yards (secondmost this season). Prescott amassed a season-high 374 yards

as eason-high 333 net passing yards and 406 total net yards (second-most this season). Prescott amassed a season-high 374 yards along with three touchdowns in the air behind the line's blocking.

vs. N.Y. Giants (11/12) In a historic performance, the offensive line, the case of most yards behind the guidance of the offensive line, the case of most yards gained in a single game in franchise history.

duced 640 total net yards behind the guidance of the offensive line, the second-most yards gained in a single game in franchise history behind a 652-yard performance in 1966 against Philadelphia (10/9). The unit also tallied a season-best 472 net passing yards - second-most in a single game in franchise history - and 32 first downs - tied for the third-most in a single game in team history. For the first time in franchise history, the offense had two rushers over 50 rushing yards (Tony Pollard - 55; Rico Dowdle - 79) and multiple receivers over 150 receiving yards (Brandin Cooks - 173; and CeeDee Lamb - 151). The line did not allow a sack of a Cowboys quarterback for the second time this season as Prescott passed for a season-best the second time this season as Prescott passed for a season-best 404 yards on 35 attempts and backup Cooper Rush threw for 68

yards on nine attempts.

at Carolina (11/19) Played and started in his 25th career game and provided blocking for an offense that totaled 311 net yards, 23 first downs and 107 rushing yards, including a season-high tying four runs of 10-plus yards. The line did not allow a sack for the second straight game, the first time they haven't allowed sacks in back-to-back games since last season (at Minnesota, 11/20 - against N.Y.

Giants, 11/24). vs. Washington (11/23) The offense logged 431 total net yards (second-most of the season) and 21 first downs. Held a clean pocket for Prescott to pass for 331 yards and four touchdowns while not allowing a sack on 33 dropbacks - the fourth game this season the line did not allow a sack.

vs. Seattle (11/30) Part of an offense that rolled up 41 points, 411 total net yards and 33 first downs - tied for the second-most in a game in franchise history.

#### 77 Tyron Smith, T

Games/Starts: 2023-9/9 Career-157/157 Playoffs: 2022-2/2 Career-8/8

Served as the offensive captain in Week 3.

at N.Y. Giants (9/10) Started the season opener at left tackle and blocked for an offense that generated 265 total net yards, including 122 yards on the ground highlighted by 70 yards and two rushing

scores by Tony Pollard. The offensive line also did not allow a sack of Dak Prescott during 24 dropbacks as he passed for 143 yards.

vs. N.Y. Jets (9/17) Played and started in his 150th career game. Part of an offense that commanded the time of possession with a mark of 42:15, the second-highest amount for a non-overtime,

a mark of 42:15, the second-highest amount for a non-overtime, regular season game in franchise history. Collectively, the offense compiled 382 total net yards and 26 first downs.

at Arizona (9/24) Active but did not play (knee).

vs. New England (10/1) Inactive/Injured-Knee.

at San Francisco (10/8) Returned to start at left tackle as the offense, behind the offensive line, was limited to 197 total net yards, eight first downs and a 22:55 time of possession mark.

at LA Chargers (10/16) Helped an offense that posted 342 total net yards, a season-high 272 passing yards and 20 first downs.

vs. LA Rams (10/29) Inactive/Injured-Neck.

at Philadelphia (11/5) Returned to the starting lineup and helped block for an offense that accumulated a season-high 333 net passing vards and 406 total net yards (second-most this season). Prescott yards and 406 total net yards (second-most this season). Prescott amassed a season-high 374 yards along with three touchdowns in the air behind the line's blocking.

- vs. N.Y. Giants (11/12) In a historic performance, the offense produced 640 total net yards behind the guidance of the offensive line, duced 640 total net yards behind the guidance of the offensive line, the second-most yards gained in a single game in franchise history behind a 652-yard performance in 1966 against Philadelphia (10/9). The unit also tallied a season-best 472 net passing yards - second-most in a single game in franchise history - and 32 first downs - tied for the third-most in a single game in team history. For the first time in franchise history, the offense had two rushers over 50 rushing yards (Tony Pollard - 55; Rico Dowdle - 79) and multiple receivers over 150 receiving yards (Brandin Cooks - 173; and CeeDee Lamb - 151). The line did not allow a sack of a Cowboys quarterback for the second time this season as Prescott passed for a season-best 404 yards on 35 attempts and backup Cooper Rush threw for 68 yards on nine attempts. yards on nine attempts.
- at Carolina (11/19) Provided blocking for an offense that totaled 311 net yards, 23 first downs and 107 rushing yards, including a season-high tying four runs of 10-plus yards. The line did not allow a sack for the second straight game, the first time they haven't al-

lowed sacks in back-to-back games since last season (at Minnesota, 11/20 - against N.Y. Giants, 11/24).

vs. Washington (11/23) The offense logged 431 total net yards (second-most of the season) and 21 first downs. Held a clean pocket for Prescott to pass for 331 yards and four touchdowns while not allowing a sack on 33 dropbacks, the fourth game this season the allowing a sack on 33 dropbacks - the fourth game this season the line did not allow a sack.

vs. Seattle (11/30) Part of an offense that rolled up 41 points, 411 total net yards and 33 first downs - tied for the second-most in a

game in franchise history.

#### 78 Terence Steele, T

Games/Starts: 2023-12/12 Playoffs: 2022-0/0 **Career-57/52** Career-1/0

• Served as the offensive captain in Week 13. at N.Y. Giants (9/10) Started the season opener at right tackle and blocked for an offense that generated 265 total net yards, including 122 yards on the ground highlighted by 70 yards and two rushing scores by Tony Pollard. The offensive line also did not allow a sack of Dak Prescott during 24 dropbacks as he passed for 143 yards.

vs. N.Y. Jets (9/17) Part of an offense that commanded the time of possession with a mark of 42:15, the second-highest amount for a non-post importance of the procession with a mark of 42:15.

non-overtime, regular season game in franchise history. Collectively, the offense compiled 382 total net yards and 26 first downs. at Arizona (9/24) Blocked for an offense that accumulated a sea-

son-high 416 total net yards and 185 rushing yards. The offense also notched 26 first downs, including a season-best 12 rushing first downs that tied the most rushing first downs in a game since Head Coach Mike McCarthy arrived in 2020 - against Carolina (10/3/21) and at Minnesota (11/20/22).

Terence Steele, cont.

vs. New England (10/1) Assisted the offense in compiling four drives of 10-plus plays, giving the Dallas offense a league-leading 16 on the season. On the day, the offense racked up 377 total net yards and 22 first downs, while holding the ball for 35:09.

at San Francisco (10/8) Played in his 50th career game as the offense habited the offense was limited to 197 total net yards.

fense, behind the offensive line, was limited to 197 total net yards, eight first downs and a 22:55 time of possession mark.

at LA Chargers (10/16) Helped an offense that posted 342 total net yards, a season-high 272 passing yards and 20 first downs.

vs. LA Rams (10/29) The team exploded for a season-high 43 points and 285 passing yards as part of 387 total net yards and 24 first downs. Behind the line's protection, Prescott threw for 304 yards and a season-hest four touchdowns.

and a season-best four touchdowns. **at Philadelphia (11/5)** Helped block for an offense that accumulated a season-high 333 net passing yards and 406 total net yards (second-most this season). Prescott amassed a season-high 374 yards also the property of

along with three touchdowns in the air behind the line's blocking.

vs. N.Y. Giants (11/12) In a historic performance, the offense produced 640 total net yards behind the guidance of the offensive line, the second-most yards gained in a single game in franchise history behind a 652-yard performance in 1966 against Philadelphia (10/9). The unit also tallied a season-best 472 net passing yards - second-most in a single game in franchise history - and 32 first downs - tied for the third-most in a single game in team history. For the first time in franchise history, the offense had two rushers over 50 rushing yards (Tony Pollard - 55; Rico Dowdle - 79) and multiple receivers over 150 receiving yards (Brandin Cooks - 173; and CeeDee Lamb - 151). The line did

second time this season as Prescott passed for a season-best 404 yards on 35 attempts and backup Cooper Rush threw for 68 yards

on nine attempts

at Carolina (11/19) Started his 50th career game and provided blocking for an offense that totaled 311 net yards, 23 first downs and 107 rushing yards, including a season-high tying four runs of 10-plus yards. The line did not allow a sack for the second straight game, the first time they haven't allowed sacks in back-to-back games since last season (at Minnesota, 11/20 - against N.Y. Giants, 11/24).

vs. Washington (11/23) The offense logged 431 total net yards (sec-

ond-most of the season) and 21 first downs. Held a clean pocket for Prescott to pass for 331 yards and four touchdowns while not allowing a sack on 33 dropbacks - the fourth game this season the

line did not allow a sack.

vs. Seattle (11/30) Part of an offense that rolled up 41 points, 411 total net yards and 33 first downs - tied for the second-most in a game in franchise history.

30 Juanyeh Thomas, S Games/Starts: 2023-11/1 Career-11/1 Playoffs: 2022-0/0 Career-0/0										
Sol	o A	kles sst –	Tot	Sks/ Yds	Tkl/ Loss	QB Prs	PBU	FF-FR		
<b>2023</b>		3 – 3 –	13 13			1	3 3			
Last Game			al Teams : – Te		FR	ВР	<b>BFG</b> 1 1	ВХР		

Served as the special teams captain in Week 2.

at N.Y. Giants (9/10) Started his first career game when the team started in a three-safety set and logged two tackles, a quarterback pressure and a pass breakup - all the first stats of his career. Also pressure and a pass breakup - all the first stats of his career. Also blocked his first career field goal that was returned 58 yards for a touchdown by Noah Igbinoghene on New York's first offensive drive. Part of a defense whose 40-0 victory marked the largest shutout in Cowboys history and the largest shutout in a NFL season opener since 1999 when Pittsburgh defeated Cleveland 43-0.

vs. N.Y. Jets (9/17) Added a tackle on defense.

at Arizona (9/24) Played on special teams.
vs. New England (10/1) Posted two stops on defense.
at San Francisco (10/8) Played on defense and special teams.

at San Francisco (10/8) Played on defense and special tearns. at LA Chargers (10/16) Inactive/Injured-Hamstring.
vs. LA Rams (10/29) Saw time on defense and special teams. at Philadelphia (11/5) Played on special teams.
vs. N.Y. Giants (11/12) Logged a tackle and a pass breakup on defense. at Carolina (11/19) Tallied a season-best four tackles.
vs. Washington (11/23) Notched three tackles and a pass breakup.
vs. Seattle (11/30) Saw time on defense and special teams.

18 Jalen Tolbert, WR

Games/Starts: 2023-12/5 Playoffs: 2022-0/0 Career-20/6 Career-0/0

	Receiving										
	Rec.	Yds.	Avg.	Lg	TD						
ast Game	1	17	17.Ŏ	17	0						
023	17	200	11.8	32	1						
areer	19	212	11.2	32	1						

Special Teams												
	Solo	Asst -	Tot	FF	FR	BP	BFG	BXP				
Last Game												
2023	2	0 -	2									
Career	2	0 -	2									

at N.Y. Giants (9/10) Played on offense and special teams in the season opener, and made his first career tackle on special teams. vs. N.Y. Jets (9/17) Made his second career start and caught three

passes for 18 yards.

at Arizona (9/24) Saw time on offense and special teams.

vs. New England (10/1) Recorded career-highs in receptions (four), receiving yards (53) and long catch (18). Also made a tackle on careful teams. special teáms.

at San Francisco (10/8) Made his second start of the season - third of his career - when the offense began the game in a four wide receiver set. Also saw action on special teams

at LA Chargers (10/16) and vs. LA Rams (10/29) Played on of-

at LA Chargers (10/16) and vs. LA Rams (10/29) Played on offense and special teams.
at Philadelphia (11/5) In his third start of the season, caught three passes for 49 yards - including a career-long catch of 32 yards - and his first career receiving touchdown in the fourth quarter.
vs. N.Y. Giants (11/12) Caught two passes for two yards.
at Carolina (11/19) Made two receptions for 12 yards.
vs. Washington (11/23) Collected two passes for 49 yards including a long reception of 31 yards.
vs. Seattle (11/30) Had one reception for 17 yards.

## 9 KaVontae Turpin, WR

Games/Starts: 2023-11/0 Career-28/0

	Playoff	s: 202	2-2/	0	Career	<sup>-</sup> -2/0			
Rec.	<b>R</b> <b>Yds.</b> 10	eceiving Avg.			Att.		shing Avg.	Lg	TD
<b>2023</b> 12 <b>Career</b> 12	132 132	11.0	34	t 3	8 11	79 96	9.8 8.7	46 46	1 1
No.	Pur Yds.	nt Retur Avg.		Lg TC	) No.	Kickoff Yds.	Return Avg.		TD
<b>2023</b> 11 <b>Career</b> 40	73 376	6.6 9.4	17 43	15 ( 52 (		190 698	31.7 25.9	63 63	0
So Career		S Sst – O –	pecia Tot	l Teams FF	s FR	ВР	BFG	ı	ВХР

at N.Y. Giants (9/10) In the season opener on offense had two receptions for 11 yards and rushed three times for 14 yards and his first career touchdown. Also returned two punts for 17 yards.

vs. N.Y. Jets (9/17) Caught one pass for nine yards and rushed twice for six yards on offense. Also fair caught four punts on special teams. at Arizona (9/24) Had one punt return for no yards and one fair catch. vs. New England (10/1) Tallied one run for 46 yards, one catch for five yards and returned two punts 13 yards. His 46-yard run in the fourth quarter was the longest of his career and the longest run from fourth quarter was the longest of his career and the longest run from scrimmage for the Cowboys in 2023

at San Francisco (10/8) Hauled in his first career receiving touch-down on a 26-yard reception in the second quarter. Also returned his first two kickoffs of the season for 33 yards and fair caught a punt before leaving the game with an ankle injury.

at LA Chargers (10/16) Had one punt return for 15 yards with two fair catches and one kickoff returned 21 yards.

vs. LA Rams (10/29) Collected one reception for 13 yards on offense, then returned two kickoffs a season-high 88 yards, including a career-high tying 63-yard return.

at Philadelphia (11/5) Played in his 25th career game, and caught

a five-yard touchdown pass and rushed once for no gain on offense. On special teams, returned two punts 23 yards and returned a kickoff 48 yards, his second-longest kickoff return this season. Briefly left the game (ribs) in the first quarter, but returned.

vs. N.Y. Giants (11/12) Inactive/Injured-Shoulder.

KaVontae Turpin, cont.

at Carolina (11/19) On offense, caught two passes for 10 yards and rushed once for 13 yards. Also fair caught four punts on special teams.

vs. Washington (11/23) Haute and one catch for a career-long 34-yard touchdown on force and the control of the career and the c touchdown on offense and returned on punt five yards on special teams. **vs. Seattle (11/30)** Made one reception for 10 yards.

# 55 Leighton Vander Esch, LB

Games/Starts: 2023-5/5 Playoffs: 2022-2/2 Career-71/65 Career-5/5

Solo	Tackle Asst	_	Tot	Sks/ Yds	Tkl/ Loss	QB Prs	PBU	FF-FR
Last Game		F	ESER'	VE/INJURE	D-Neck			
<b>2022</b> 18	17	_	35		1(-2)	2		0-1
<b>Career</b> 372	185	-	557	3.5(-23)	13(-27)	18	13	3-1

		Inte	rception	าร	Fumble Recoveries					
	lo.	Yds.	Avg.	Lg	TD	No.	Yds.	Avg.	Lg	TD
Last Week 2023 Career		63	21.0	28t	0			11.0 11.0		

Special Teams													
	Solo	Asst -	Tot	FF	FR	BP	BFG	BXP					
Career	1	2 -	3										

- Placed on Reserve/Injured on Oct. 16 with a neck injury.
- Placed on Reserve/Injured on Oct. 16 with a neck injury.
  Served as the defensive captain in Week 3.
  at N.Y. Giants (9/10) Logged six tackles and two hurries. Part of a defense whose 40-0 victory marked the largest shutout in Cowboys history and the largest shutout in a NFL season opener since 1999 when Pittsburgh defeated Cleveland 43-0.
  vs. N.Y. Jets (9/17) Posted four stops.
  at Arizona (9/24) Made six tackles.
  vs. New England (10/1) Led the defense with seven tackles and returned his first career turble 11 yards in the second quarter for his first career touchdown

his first career touchdown.

at San Francisco (10/8) Led the defense with a season-high 12 tackles while also making a tackle for loss - his first of the season. Left the game in the fourth quarter with a neck injury and did not return.

## 42 Deuce Vaughn, RB

Games/Starts: 2023-6/0 Career-6/0

		ushing		Receiving					
Att.	Yds.		Lg IACTI\		Rec.	Yds.	Avg.	Lg	TD
Last Game	4.0				_				
<b>2023</b> 20	40	2.0	13	0	5	19	3.8	11	U
Ma		t Return		TD	Na		Return		TD
No. Last Game	Yds.	Avg. I	IACTI\		No.	tas.	Avg.	Lg	TD

at N.Y. Giants (9/10) Made his NFL debut on special teams and on offense, where he carried the ball six times for eight yards - his first

1 11 0

career stats - in the fourth quarter.

vs. N.Y. Jets (9/17) Recorded his first career receptions - three for 16 yards - while also adding three runs for 16 yards.

at Arizona (9/24) Played on special teams.

vs. New England (10/1) Rushed eight times for nine yards and

19

4.8

caught one pass for two yards.

at San Francisco (10/8) Had three carries for seven yards and caught one pass for a yard. Also recorded his first career punt return for 10 yards

at LA Chargers (10/16), vs. LA Rams (10/29) and at Philadelphia (11/5) Inactive.
vs. N.Y. Giants (11/12) Lost two yards on one carry and caught one

pass for 11 yards on offense. Returned a season-high three punts nine yards including a season-long return of 11 yards.

at Carolina (11/19), vs. Washington (11/23) and vs. Seattle

(11/30) Inactive.

## 91 Tyrus Wheat, LB

Career-7/0 Games/Starts: 2023-7/0

	Solo	Tackle Asst		Tot	Sks/ Yds	Tkl/ Loss	QB Prs	PBU	FF-FR
Last Game 2023		0	-	2					

Signed to the active roster from the practice squad on Oct. 16.

at LA Chargers (10/16) Made his NFL debut and notched his first career tackle on defense.

vs. LA Rams (10/29) Played on defense and special teams.
at Philadelphia (11/5) Saw time on special teams.
vs. N.Y. Giants (11/12) Played on defense and special teams.
at Carolina (11/19) Saw time on special teams.
vs. Washington (11/23) Notched a tackle on defense.
vs. Seattle (11/30) Saw action on special teams.

	nes/S	Starts	: 20	Willia 23-12/0 2-2/0	ams, Caree	eer-27	/0	
Solo Last Game	1	des st – – –	<b>Tot</b> 1 13 32	Sks/ Yds 4.0(-24) 8.0(-50)		<b>QB Prs</b> 1 12 32	PBU	<b>FF-FR</b> 1-0 2-3
Career	<b>olo</b> 	Asst	Sp	ecial Tear	, ( - /	<b>BP</b> 1	BFG	ВХР

Served as the special teams captain in Week 9.

Served as the special teams captain in Week 9.
at N.Y. Giants (9/10) Had two stops and three hurries. Part of a defense whose 40-0 victory marked the largest shutout in Cowboys history and the largest shutout in a NFL season opener since 1999 when Pittsburgh defeated Cleveland 43-0.
vs. N.Y. Jets (9/17) Added two quarterback hurries.
at Arizona (9/24) Assisted on a tackle.
vs. New England (10/1) Collected his first sack of the season.
at San Francisco (10/8) Assisted on a tackle.
at LA Chargers (10/16) Played on defense and special teams.
vs. LA Rams (10/29) Added a tackle and two hurries on defense.
On special teams, he recorded his first career special teams tackle

On special teams, he recorded his first career special teams tackle and his first career blocked punt in the second quarter that resulted in a safety when the ball went through the end zone. It was the first blocked punt by a Cowboy since Dorance Armstrong blocked a punt at the LA Rams (10/9/22).

at Philadelphia (11/5) Contributed two tackles, a sack, a hurry and a forced fumble

vs. N.Y. Giants (11/12) Tallied two tackles, a sack - second straight game - and a quarterback pressure.
at Carolina (11/19) Played in his 25th career game and had a sack

and a quarterback pressure.

vs. Washington (11/23) Posted three tackles and a quarterback hurry on defense and a tackle on special teams.

vs. Seattle (11/30) Added a tackle and a quarterback pressure.

6 Donovan Wilson, S Games/Starts: 2023-10/8 Career-61/38 Playoffs: 2022-2/2 Career-3/3												
Solo Last Game	<b>Tackles Asst –</b> 3 – 23 – 78 –	6 53	Sks/ Yds 8.5(-60)	<b>Tkl/ Loss</b> 2(-9) 8(-20)	<b>QB Prs</b> 1 3 15	<b>PBU</b> 1 8	<b>FF-FR</b> 0-1 5-4					
No. Career3	Interd Yds. O	eptior Avg. 0.0	Lg TD	No. 2	Fumble F Yds.							
Special Teams   Solo   Asst - Tot   FF   FR   BP   BFG   BXP   Career												

Served as the defensive captain in Week 9.
 at N.Y. Giants (9/10) and vs. N.Y. Jets (9/17) Inactive/Injured-Calf.
 at Arizona (9/24) Made his season debut to the tune of four tackles, a tackle for loss and a quarterback pressure.
 vs. New England (10/1) Tied for second on the defense with six stops.
 at San Francisco (10/8) Tied for second on the defense with a season tackles.

at San Francisco (10/6) fied for second on the defense with a season-high nine tackles.

at LA Chargers (10/16) Logged four stops and a hurry.

vs. LA Rams (10/29) Posted six tackles.

at Philadelphia (11/5) Added three tackles.

vs. N.Y. Giants (11/12) Made four stops.

at Carolina (11/19) Tallied three tackles, a tackle for loss and a

fumble recovery.

vs. Washington (11/23) Notched eight tackles and a pass breakup.
vs. Seattle (11/30) Provided six stops and a hurry.

#### 25 Nahshon Wright, CB

Games/Starts: 2023-7/0 Playoffs: 2022-0/0 Career-27/3 Career-0/0

	Solo	Tacki Ass		Tot		ks/ ds	Tkl/ Loss	QB Prs	PBU	FF-FR
Last Game 2023 Career	1 22	0	_	1 30	)		1(-1)		1 5	
	Sol	0	Asst		pecial Tot	Teams FF	FR	ВР	BFG	ВХР
Last Game 2023	C		1	_	1					
Career	3	3	1	-	4					

• Activated from Reserve/Injured (ankle) on Oct. 16.

 Served as the special teams captain in Week 11.
 at LA Chargers (10/16) Made his season debut on special teams.
 vs. LA Rams (10/29) Assisted on a special teams tackle while also seeing time on defense.

at Philadelphia (11/5) Played on special teams.

vs. N.Y. Giants (11/12) Recorded his first defensive statistics of the season - one tackle and a pass breakup.

at Carolina (11/19) Played in his 25th career game on defense and

special teams.

vs. Washington (11/23) Saw time on defense and special teams. vs. Seattle (11/30) Played on special teams.