

Regular Season Game #1 Sunday, September 9, 2018 Dallas Cowboys at Carolina Panthers Bank of America Stadium – 3:25 p.m.

FOR MORE INFORMATION, PLEASE VISIT DALLASCOWBOYS.COM

2018 COWBOYS MEDIA GUIDE

Visit the Dallas Cowboys media portal for updated schedules, game notes, game books, flip cards, etc: http://media.dallascowboys.com. To download the Dallas Cowboys 2018 Media Guide in PDF form, go to the following link:

http://media.dallascowboys.com/media-guide/current-year-2018/



QUICK FACTS: DALLAS COWBOYS (0-0)

AT CAROLINA PANTHERS (0-0)



Series Record: Dallas leads the series 9-4

Last Meeting: Carolina 33, @ Dallas 14, Nov. 26, 2015 Last Meeting in Carolina:

Dallas 19, Carolina 14, Oct. 21, 2012

Last Cowboys Win: Dallas 19, @ Carolina 14, Oct. 21, 2012

Series Streak: Dallas has won five of the last six games.

RADIO & TELEVISION

RADIO

 KRLD-FM - 105.3 The Fan

 Analyst: Babe Laufenberg

 Analyst: Babe Laufenberg

 Sideline Reporter: Kristi Scales

 Tune into 105.3 The Fan for pregame and postgame coverage before and after every Dallas Cowboys game.

 KMVK-FM 107.5 Mega (Spanish)

 Play-by-Play: Victor Villalba
 Analyst: Luis Perez

 Compass Media Network (National)

 Play-by-Play: Kevin Ray
 Analyst: Danny White

 TELEVISION

 FOX Sports - KDFW FOX 4 in Dallas/Fort Worth

 Play-by-Play: Joe Buck

 Analyst: Troy Aikman

 Sideline Reporter: Erin Andrews

Cowboys Special Edition KTVT CBS11 in Dallas/Ft. Worth 11:00 p.m. Saturday night The Jason Garrett Show KTVT CBS11 in Dallas/Ft. Worth Saturdays at 11:30 p.m. Dallas Cowboys Postgame Show KTVT CBS11 in Dallas/Ft. Worth 11:00 p.m. following every Cowboys game Cowboys OT TXA 21 in Dallas/Ft. Worth 7:00 p.m. Game days Somos Cowboys Telemundo 39 in Dallas/Ft. Worth Saturday 10:30 p.m.

COWBOYS & PANTHERS

Series Notables:

- * The first series meeting was an NFC Divisional Playoff Game in Carolina on Jan. 5, 1997.
- * Dallas scored 14 points in the final 3:55 to defeat the Panthers 14-13 in 2002.
- Nine of the 13 games have been decided by 10 points-or-less.
 Dallas and Carolina met in a 1996 Divisional Playoff Game and a 2003 Wild Card Game, with the Panthers claiming victories.
- a 2003 Wild Card Game, with the Panthers claiming victories in both. This game marks the first time these two teams have met on
- opening day, and the first time since 2012 that Dallas will start a season on the road.

A Cowboys Win Would:

- * Improve the Cowboys season-opening record to 39-19-1 and road season-opening record to 21-10.
- * Win back-to-back season openers for the first time since the 2012-13 seasons.
- * Up the Cowboys current regular season win streak against the Panthers in Carolina to six games.

THIS WEEK'S SCHEDULE

Tuesday, Sept. 4	4
4:15 p.m.	Locker room open
Wednesday, Se	pt. 5
10:35 a.m.	Coach Garrett press conference
10:45 a.m.	Coach Rivera conference call
11:15 a.m.	Practice - first portion open to local media
1:45 p.m.	Locker room open
Thursday, Sept.	6
10:35 a.m.	Coach Garrett press conference
11:15 a.m.	Practice - first portion open to local media
1:15 p.m.	Coordinators available
1:30 p.m.	Locker room open
Friday, Sept. 7	
10:35 a.m.	Coach Garrett press conference
11:15 a.m.	Practice - first portion open to local media
12:45 p.m.	Locker room open
Saturday, Sept.	8
1:30 p.m.	Team travel to Carolina
Sunday, Sept. 9	
3:25 p.m.	Kickoff at Carolina

I 2017 Season In Review

DALLAS COWBOYS 2017 HIGHLIGHTS • (9-7) • (5-1 vs. NFC EAST)

Player Spotlight 90 DEMARCUS LAWRENCE DeMarcus Lawrence led the Cowboys in 14.5

★ DeMarcus Lawrence led the Cowboys in sacks (14.5), pressures (52), forced fumbles (four) and finished third on the team with six tackles for loss. His career season fueled a resurgent Dallas defense that finished 2017 eighth in total defense.

SACKS - TIED FOR SECOND IN THE NFL IN 2017

Named to his first career Pro Bowl and second-team All-Pro.

★ Recorded 52 pressures, the most by a Cowboys defender since Charles Haley also had 52 pressures in the 1994 season.

★ Tallied at least one sack in the first seven games of 2017, the secondlongest Cowboys streak and seventh-longest in NFL history.

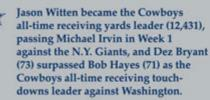
★ Dallas forced 119 negative plays on defense in 2017, tied for second in the NFL. Lawrence's 14.5 sacks and six tackles for loss combined for a team-best 20.5 forced negative plays.

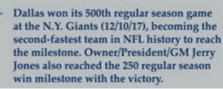
Lawrence led the NFL with 52 pressures and a pressure rate of 11.45% on 454 pass rush snaps:

Pass Rush	Pressures	Pressure%	Sacks	Sack %
454	52	11.45%	14.5	3.19%
440	45	10.23%	5.5	1.25%
447	41	9.17%	10	2.24%
483	44	9.11%	11	2.28%
414	37	8.94%	9.5	2.29%
	454 440 447 483	454 52 440 45 447 41 483 44	454 52 11.45% 440 45 10.23% 447 41 9.17% 483 44 9.11%	454 52 11.45% 14.5 440 45 10.23% 5.5 447 41 9.17% 10 483 44 9.11% 11



The Dallas Cowboys finished 2017 with a 9-7 record after going 13-3 in 2016, giving Dallas its first back-to-back winning seasons since 2008-09.





2017 MILESTONES

 Jerry Jones became the 14th NFL owner to be inducted into the Pro Football Hall of Fame on August 5, 2017. He is the 16th Cowboy to earn a bust in Canton, Ohio.

Dak Prescott pushed his career win total to 22, tying for second among quarterbacks in the Super Bowl era through a player's first two seasons. Prescott also became one-of-four players to post 50 combined touchdowns in the first 25 games of a career (Dan Marino, Daunte Culpepper, Kurt Warner).

The Cowboys accumulated 2,170 yards on the ground in 2017, marking back-to-back 2,000-yard rushing seasons for the first time since 1998-99, and tying the second longest streak in team history behind 14 consecutive seasons from 1968-81.



2017 REGULAR SEASON MILESTONES, RECORDS & RANKINGS - TEAM

The 2017 regular season saw many records fall and new ones set for the Dallas Cowboys. Below is a look at the team records broken and milestones reached in 2017:

2017 DALLAS COWBOYS RECORDS & RANKINGS - TEAM

- * The Dallas Cowboys finished with a 9-7 record to mark the first back-to-back winning seasons since 2008-09, and the 36th overall winning season in franchise history (BACK-TO-BACK WINNING SEASONS- page 6).
- * Dallas reached its 500th regular season win after a victory at the N.Y. Giants (12/10). The Cowboys arrived at that number in 879 games, second-fastest all-time in NFL history only to Chicago's league-best 863 games (GETTING TO FIVE HUNDRED page 7).
- * The Cowboys earned their 200th victory (regular season and postseason) against their NFC East foes at Philadelphia (12/31) after finishing the season 5-1 in their division, and 200-72 overall (ALL IN THE FAMILY page 7).
- * Dallas swept two NFC East opponents the New York Giants and Washington marking the first time since 2013 that it swept two NFC East opponents in the same season (ALL IN THE FAMILY page 7).
- * The Cowboys also reached 100 wins against the NFC West following a victory at Arizona (9/25). Overall, Dallas is 101-73 against that division following a 2-2 record against it in 2017.
- * The Cowboys saw their home win streak stop at eight games following a loss against the L.A. Rams (10/1), the longest in AT&T Stadium history dating back to last season (9/25/16-10/1/17), and tied for the fifth-longest in franchise history (AT&T STADIUM RECORD WHEN... - page 9).
- * Dallas had a streak of four straight games scoring at least 30 points (10/1-10/29). It was only the third time in franchise history a club boasted a streak of four games with 30-or-more points, joining the 1986 and 2014 teams. Additionally, the unit totaled at least 28 points in six straight games this season (9/25-11/5) - the second time a Cowboys unit boasted a streak of six games to tie the 2007 team.
- * The offense scored at least one touchdown in the first half to mark 24 consecutive games with at least one touchdown in a first half to establish a team record. The streak was snapped against Philadelphia (11/19). The previous record of 23 games was set during the 1962-64 seasons.
- * The offense topped 2,000 team rushing yards (2,170) in 2017 to mark the second consecutive season the unit has reached that milestone, and the first such streak since the 1998-99 seasons. The Cowboys are one of two teams (Buffalo) in the NFL to reach 2,000 rushing yards in each of the last two seasons (DALLAS RUN 2K - page 15).
- * Dallas averaged 135.6 rushing yards-per-game to rank second in the NFL for the third time in the last four seasons (2014, 2016, 2017) (RUSHING TO THE TOP page 15).
- * The Cowboys tied for second in the league with 18 rushing touchdowns (RUSHING TO THE TOP page 15).
- * The Dallas offense led the NFL in rushing first downs (127) for the first time since 1999 (**RUSHING TO THE TOP page 15**). Overall, the unit finished 13th with 314 total first downs (127 rushing; 162 passing).
- * The Cowboys had 59 big-play runs of 10-or-more yards to tie for fourth in the NFL. Dallas also had 12 rushes of 20+ yards to tie for eighth (RUSHING TO THE TOP page 15).
- * The Cowboys offense had 30 drives of five-or-more minutes tied for the most in the NFL in 2017. The unit also posted the most touchdowns (14) and points (116) during drives of five-or-more minutes (DRIVE FOR FIVE page 15).
- * The Cowboys recorded 32 drives of 10-or-more plays to tie for fourth in the NFL. Additionally, the unit's 14 touchdowns on those drives ranked second, while their 119 total points were sixth (TEN PLAYS-OR-MORE page 15).
- * Dallas' offense boasted the fifth-highest touchdown efficiency rate (23.4%) and tied for the sixth-most touchdown drives (40) (FINISH-ING DRIVES WITH SCORES - page 15).
- * The Cowboys registered the sixth-highest red zone touchdown effeciency rate in the NFL (59.6), while their 31 touchdowns in the red zone were eighth and 250 total points ninth (**RED ALERT page 15**).
- * Dallas' offense was fifth in the league with a 42.9% third down conversion rate (87-of-203) (THIRD-AND-NO PROBLEM page 15).
- * The Cowboys defense finished eighth in the NFL in total defense (318.1 yards-per-game) to notch the unit's first top-10 finish since 2009. It was also the highest ranking since 2008 (eighth).
- * The Dallas defense also boasted a ranking of eighth against the run, holding opposing offenses to 104.0 rushing yards-per-game. The defense also only allowed seven rushing touchdowns all season to tie for the third-fewest.
- * The Cowboys defense recorded 25.0 sacks through the first seven games of the season. It was the fifth time since 1982, when sacks became an official stat, that a Cowboys defense recorded at least 25.0 sacks through the first seven games of the season, joining the 1982 (27.0), 1985 (29.0), 1986 (28.0) and 1987 (34.0) teams. The unit finished tied for 15th in the NFL with 38.0 sacks (SACK ATTACK page 21).
- * In the return game, the Cowboys placed third in the NFL in kick return average (24.8). It was the unit's highest ranking since a second place finish in 1996 (25.3).
- * In kick coverage, Dallas limited its opponents on punt returns to a league-low 4.2 average, the first time the unit has led the NFL since the 1984 season (4.2). In total, the Cowboys allowed only 75 punt return yards on the season. It was the fewest allowed in the league since the Atlanta Falcons gave up 49 in 2008. It is also the second-fewest in franchise history, behind the 1972 squad's 41 yards allowed.
- * On kickoffs, the unit was fourth in the NFL with an average opponent team drive start of 23.6.

2017 REGULAR SEASON MILESTONES, RECORDS & RANKINGS - INDIVIDUAL

The 2017 regular season saw many records fall and new ones set for the Dallas Cowboys. Below is a look at the individual records broken and milestones reached in 2017:

2017 DALLAS COWBOYS RECORDS & RANKINGS - INDIVIDUAL

<u>Jerry Jones - Owner, President & General Manager</u> * The Cowboys win at the N.Y. Giants (12/10) served as his 250th regular season win as the Dallas Cowboys Owner, President and General Manager since purchasing the team in 1989. The Cowboys are now 252-212 in the regular season under Jones' ownership (JERRY JONES LONG FAME page 6) JOINS HALL OF FAME - page 6).

Jason Garrett - Head Coach * For the first time as head coach, and first time a Cowboys team has done it since the 2008-09 seasons, led his team to back-to-back winning seasons (13-3, 2016; 9-7, 2017) (WINNING HEAD COACH - page 6).

- Dan Bailey K Played in his 100th career game against the L.A. Rams (10/1), and his 177 field goals made at that point tied for third by an NFL kicker at 100 games played.
- Topped 800 career points at San Francisco (10/22) to become the third Cowboy, second kicker, to reach that milestone. He currently ranks third all-time in team history (834) (MAKING THE POINT - page 22).

- <u>Dez Bryant WR</u> * Established a franchise record when he topped Bob Hayes (71) with his 72nd career receiving touchdown against Washington (11/30) (BY DEZIGN - page 19).
- Moved into third all-time in receptions (531) in franchise history (BY DEZIGN page 19).
- Reached 7,000 career receiving yards and moved into fifth all-time on the team's all-time receiving yards list (7,459) (BY DEZIGN page 19). Became the fourth Cowboy to post 10-or-more career receiving touchdowns over 50 yards (10), joining Bob Hayes (19), Frank Clarke (13) and Michael Irvin (10) (BRYANT GOES THE DISTANCE page 20).
- * Became the fastest player in team history to 500 career receptions (105 games) against Kansas City (11/5) (FASTEST TO 500 page 20).

- * Finished 10th in the NFL in 2017 in rushing with 983 yards and seven touchdowns on 242 carries. His 2,614 career rushing yards are the most by a Cowboy during a player's first two seasons, and the second-highest by a league
- * Recorded five 100-yard rushing games this season to tie for third in the league. His 12 games with at least 100 rushing yards are tied for the most by any rusher in the last two seasons (2016-17) and are the eighth-most by an NFL rusher in his first two seasons in league history (KEEP IT '100' page 13).
 * Reached 2,000 rushing yards against Green Bay (10/8) in his 20th career game and tied Earl Campbell as the second-fastest rusher in the 200 career yards.
- to 2,000 career yards.
- * Hit 20 career rushing scores at Washington (10/29) in his 22nd career game to tie as the third-fastest to do so since the NFL merger.
- <u>Jeff Heath S</u> * Stepped in as the emergency place kicker at San Francisco (10/22) after an injury to Bailey (groin) and hit two-of-three PATs and had two touchbacks on five kickoffs. Became the first Dallas Cowboy non-kicker to score kicking points in a game since Dick Bielski in 1961, and the first NFL positional player to do it since Wes Welker in 2010.

Chris Jones - P Landed 34 punts inside the opponents' 20-yard line to establish a career-best and serve as the second-best tally in Cowboys sin-gle-season history. Also moved up to third all-time with 147 for his career (THE PUNT-ISHER - page 23).

Tied for second in the NFL with a career-best 14.5 sacks - fourth-highest tally in franchise history, since 1982 (TANK ON A ROLL - page 21). Became the third NFL defender (Mark Gastineau and Kevin Greene) to post three straight multi-sack games to open a season.

- * Became the seventh NFL player, second Cowboy, with a sack in each of the first seven games of a season (TANK ON A ROLL page 21). **Dak Prescott - QB**
- Pushed his career wins as a starter to 22 to tie for second by a quarterback in his first two seasons in the Super Bowl era. Completed 308-of-490 passes (62.9%) for 3,324 yards with 22 touchdowns and 13 interceptions to become the first quarterback in team history to pass for at least 3,000 yards and 20 touchdowns in each of his first two pro seasons.
- Joined Tony Romo (three times) and Don Meredith (two times) as the third Cowboys quarterback to post a streak of three consecutive games with at least three touchdowns (vs. LAR, vs. GB, @ SF) to tie the longest streak in team history (QB'S MULTIPLE TDs page 10). Became the first quarterback in NFL history to have five-or-less interceptions in his first 500 attempts (QB RECORD SETTER page 11).
- Reached 25 career passing touchdowns with the fewest interceptions (four) in NFL history (QB RECORD SETTER page 11). Added a career-high 357 rushing yards most by a Cowboys quarterback in single-season history and six rushing scores tied for the the most by an NFL quarterback in 2017 and tied for the most in team history on 57 carries, tied for second by a Cowboy signal caller
- (RAYNE MAN page 11). Became the sixth quarterback in NFL history to record at least five games with a 70.0-or-better completion percentage and two touchdown
- His eight career games with at least three touchdown passes and one-or-fewer interceptions are the second-most by an NFL guarterback in his first two seasons behind Dan Marino's nine.
- Became the second NFL passer (Cam Newton) with at least 40 passing touchdowns and 10 rushing touchdowns in a player's first two seasons (RAYNE MAN - page 11). Joined Marino, Daunte Culpepper and Kurt Warner as the only four quarterbacks in NFL history with 50 combined (passing and rushing)
- touchdowns in the first 25 games of a career.

Rod Smith - RB

Became the only player in NFL history with an 80-plus receiving touchdown (81) and a rushing score in the fourth quarter of a single game when he accomplished that feat at the N.Y. Giants (12/10).

Jason Witten - TE

- <u>Jason Witten TE</u> * Became the franchise's all-time receiving yards leader, passing Michael Irvin (11,904) against the N.Y. Giants (9/10) and now has 12,448 yards (WITTEN IN HISTORY page 16). * Surpassed Tim Brown (1,094), Cris Carter (1,101) and Marvin Harrison (1,102) for fourth on the league's all-time receptions list (1,152), and moved up to 21st all-time with 12,448 receiving yards (LEADING MAN page 16). * Tied Ed Jones, Bill Bates and Mark Tuinei for the most seasons played as a Cowboy in team history (15) (I AM IRON MAN page 18). * Topped Ed Jones (224) with his club record 225th career game played at Denver (9/17) (I AM IRON MAN page 18). * Earned his 11th trip to the Pro Bowl to tie Bob Lilly for the most appearances in franchise history (PRO BOWL COWBOYS page 7). * Became the second NFL tight end 26th player to reach 12,000 career receiving yards (WITTEN AT 1,100 AND 12,000 page 19). * Reached third all-time in receiving touchdowns in team history, topping Irvin (65), and now has 68 for his career (TE's TD's page 16).



DALLAS COWBOYS AT CAROLINA PANTHERS I SUNDAY, SEPT. 9, 2018 3:25 P.M. CST

Player Spotlight 4 DAK PRESCOTT

Dak Prescott is among elite company in the pantheon of quarterbacks who have a career completion percentage of at least 65% and average at least 7.3 yards per pass attempt, joining six other quarterbacks in NFL history to hit both marks:

RK	Player	Season	G	Att	Cmp	Pct	Yds	Y/A	TD	TD%	Int	Int%	Rate
1	Drew Brees	2001-2017(17)	249	9294	6222	66.9	70,445	7.58	488	5.3	228	2.5	96.7
2	Kurt Warner	1998-2009(12)	124	4070	2666	65.5	32,344	7.95	208	5.1	128	3.1	93.7
3	Kirk Cousins	2012-2017(6)	62	2096	1372	65.5	16,206	7.73	99	4.7	55	2.6	93.7
4	Peyton Manning	1998-2015(17)	266	9380	6125	65.3	71,940	7.67	539	5.7	251	2.7	96.5
5	Tony Romo	2004-2016(13)	156	4335	2829	65.3	34,183	7.89	248	5.7	117	2.7	97.1
6	Dak Prescott	2016-2017(2)	32	949	619	65.2	6,991	7.37	45	4.7	17	1.8	95.5
7	Aaron Rodgers	2005-2017(13)	149	4895	3188	65.1	38,502	7.87	313	6.4	78	1.6	103.8

Min 750 career pass attempts

Through Prescott's first two seasons, his touchdown and interception percentages have been impressive, putting him on a list with only three other quarterbacks to start a career with a TD% over four and INT% under two:

Rk	Player	Seasons	Tm	G	Att	TD	Int	TD%	Int%
1	Nick Foles	2012-13	PHI	20	582	33	7	5.7	1.2
2	Dak Prescott	2016-17	DAL	32	949	45	17	4.7	1.8
3	Robert Griffin	2012-13	WAS	28	849	36	17	4.2	2.0
4	Mark Brunell	1994-95	GB/JAX	15	373	15	7	4.0	1.9
****	250	100							

BY THE NUMBERS

Dallas is the only NFL team entering the 2018 season to boast three wide receivers who have averaged at least 5.0 yards after the catch since the start of 2014, with Tavon Austin (5.7), Cole Beasley (5.2) and Allen Hurns (5.0) all excelling in picking up yards after the catch.

As a rookie cornerback in 2017, Chidobe Awuzie battled injuries in the first half of the season before flashing shutdown corner potential once healthy down the stretch. Awuzie allowed only 7.0 yards-per-reception in 2017, the lowest receiving average allowed by any corner in the NFL.

After dropping a career-best 34 punts inside the 20-yard line in 2017, Jones is tops all-time amongst NFL punters in percentage of punts downed inside the 20-yard line (min. 100 punts) at 42.12%.

52

5.0

7.0

42.1

DeMarcus Lawrence was a tank in 2017, tallying career-bests with 52 pressues and 14.5 sacks. His 52 pressues were the most by a Cowboys defender since Charles Haley (52) in 1994, and his pressure rate of 11.45% led all NFL defenders in 2017.

★ DALLAS COWBOYS DIGITAL ★

DallasCowboys.com



The Dallas Cowboys official website is your one-stop shop for all breaking news, analysis and opinion, along with unique X's and O's breakdown featured in written content, videos and radio podcasts. DallasCowboys.com offers the best collection of timely articles, press conferences and videos, combined with the best spot to purchase tickets and order merchandise from the Cowboys Pro Shop. From the latest news to the latest apparel, there is no better place to visit than DallasCowboys.com

Daily Podcasts

Talkin' Cowboys – True to its name, the "Talkin' Cowboys" podcast delivers knowledgeable, entertaining coverage of America's Team. Taylor Stern, Bryan Broaddus, Mickey Spagnola and Rob Phillips supply spirited debate, team updates and exclusive interviews weekdays during football season.

Cowboys Break – This daily show is serious about the Cowboys, without taking themselves too serious in the process. Also known as "The Lunch Break," this one-hour podcast enters Season 13 with Derek Eagleton and Nick Eatman, who are now joined by beat writer David Helman along with other featured guests. The crew discusses the current state of the team, including fan opinion from calls and social media, giving analysis on the day-to-day events with a mix of historical perspective.

Hangin' with the Boys – What do a former Dallas Cowboys Pro Bowler, a current Dallas Cowboys editor and a Dallas Cowboys programming guy have in common? Absolutely nothing. If you're looking for a show that's hard core football all the time, you might want to try another dallas-cowboys.com podcast. If you're looking for some guys that enjoy talking about Cowboys football but also enjoy giving each other a hard time and having fun, then this is the show for you. Join six-time Pro Bowler Nate Newton, along with Kurt Daniels and Shannon Gross.





/dallascowboys

Dallas Cowboys on Social Media



@dallascowboys



@dallascowboys

/dallascowboys







JASON GARRETT Head Coach



AWARDS & HONORS



2011-2018

2016

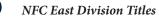
2007

NFL Coach of the Year

Pro Football Weekly's NFL Assistant Coach of the Year










Different players selected to the Pro Bowl since 2010 for a total of 44 appearances.

TOP FINISHES

Since 2014, Jason Garrett has led the offense to the top of the rankings in several key categories:



HEAD COACHES \star

JASON GARRETT (67-53, 8th Year)

Jason Garrett was named the eighth head coach in Dallas Cowboys history on January 5, 2011. Garrett became the first former Dallas Cowboys player to become the team's head coach. As a backup quarterback during his playing career in Dallas, he started nine-of-23 games played and was a member of teams that won six division titles and three Super Bowl championships.

Garrett was elevated to the Cowboys top job after taking over as the team's interim head coach midway through 2010. He guided the club to a 5-3 mark to finish the season after the team started 1-7. He led Dallas to an 8-8 record, narrowly missing the playoffs and an NFC East Division title in each his first three full seasons as head coach (2011-13). Garrett guided the 2014 squad to an NFL-best tying 12-4 record, the club's 22nd Division title - 18th NFC East title - 31st postseason appearance and 34th playoff win. His team fought through adversity in 2015, especially on the injury front where they endured injuries to Tony Romo, Dez Bryant and Orlando Scandrick amongst others, while slipping to 4-12 on the season. The team bounced back under Garrett in 2016, completing the club's largest one-season turnaround in franchise history with a nine-game difference, finishing with a 13-3 record in 2016. The record included beginning the season 0-1 and going on to win 11 straight games - the longest single-season win streak in team history. Garrett's Cowboys won their second division championship with him at the helm, while earning the NFC's top overall seed and hosting an NFC Divisional Playoff Game for the first time since 2007. He was named AP Coach of the Year for his team's 2016 accomplishments. The 2017 Cowboys finished 9-7, just missing the playoffs, but their record gave them back-to-back winning seasons for the first time since 2008-09.

From 2007-13, when Garrett was brought on board as the Cowboys offensive coordinator, the unit finished among the NFL's top-10 in total offense in five of his seven years at the helm: 2013 (10th), 2012 (6th), 2010 (10th), 2009 (2nd) and 2007 (2nd). The team has set single-season records in a handful of categories, including topping 6,000 net yards for the first four times in franchise history (2009- 6,390; 2011 - 6,008; 2014 -6,138 and 2016 - 6,027). Since his arrival in 2007, not only has the team set single-season records in numerous offensive categories, but the club's cumulative numbers for gross passing yards (39,993) and total points (3,919) represent the best totals over a 10-year span in the history of the organization while the club's 58,567 total net yards are second.

RON RIVERA (67-51-1, 8th Year)

Ron Rivera became the fourth head coach in Carolina Panthers history on January 11, 2011. In seven seasons, Rivera has guided the team to a Super Bowl appearance, an NFC Championship and three NFC South titles. He is a two-time (2013 and 2015) Associated Press NFL Coach of the Year award winner. Rivera inherited a 2-14 Carolina team as a rookie head coach in 2011 and guided it back to relevance with four playoff appearances in a five-year span between 2013 and 2017, tying Green Bay and Seattle for the most NFC playoff appearances since 2013. In that five-year span, the Panthers recorded 51 wins, the most in any five-year period in franchise history, and tied for fifth-most in the NFL. In 2015, Rivera led the Panthers to the second Super Bowl appearance in team history following a franchise-best 15-1 record and their third consecutive NFC South championship. In the process, Carolina became the fourth team in the Super Bowl era to start a season 14-0, joining the 1972 Miami Dolphins, 2007 New England Patriots and 2009 Indianapolis Colts. Carolina's 18-game regular season winning streak was the longest in NFC history. In 2014, the Panthers became the first team since 1970 to overcome a six-game losing streak and win their division. In 2013, Rivera directed Carolina to 12 wins, the NFC South title and its first playoff appearance since 2008. Before joining the Panthers, Rivera coached the San Diego Chargers (2007-2010), Chicago Bears (2004-06, 1997-98) and Philadelphia Eagles (1999-2003). In 2006, the Bears defense led the NFL with 44 takeaways, helping propel Chicago to an appearance in Su-per Bowl XLI. He is just the third Latino head coach in NFL history, joining Tom Flores with the Oakland Raiders (1979-1987) and Seattle Seahawks (1992-94) and Tom Fears with the New Orlean's Saints (1967-1970). A second-round draft choice in 1984 by Chicago, Rivera played nine seasons with the Bears. Primarily an outside linebacker, he was a member of the 1985 Super Bowl XX winning team.

www.dallascowboys.com

For breaking news, press releases, historical information, statistics and rosters, visit the official website of the Dallas Cowboys, www. dallascowboys.com. Updated daily, www.dallascowboys.com has the most extensive information on upcoming games, including video of weekly press conferences and audio of weekly conference calls. The Cowboys website is also a great place to find information on the players and coaches, order tickets for upcoming games and order merchandise from the Cowboys Pro Shop.

SEASON OPENERS

Dallas enters 2018 tied with Denver for the league's best alltime opening-day win percentage (.667). Dallas' 38 opening-day wins are tied with Denver for ninth all-time in league history.

Top-Five Winning	Dallas seaso from		
Team	Record	%	streak
Dallas	38-19-1	.667	histor
Denver	38-19-1	.661	
Green Bay	55-39-3	.585	longe
Chicago		.581	(11, 1
Minnesota	32-24-1	.571	1930-
N.Y. Giants	50-38-5	.568	(10, 2 1984-

ballas won 17 consecutive eason-opening games om 1965-1981. That treak is the longest openig day win streak in the istory of the NFL. The next ongest streaks are Miami 11, 1992-02), Detroit (10, 930-39), New England 10, 2004-13), Chicago (9, 984-92), Baltimore Colts 0)

(8, 1955-62) and Pittsburgh (8, 2003-10).

Dallas lost its first-ever season opener 28-35 against the Pittsburgh Steelers on Sept. 24, 1960. Dallas came back the next season to beat Pittsburgh 27-24 on Sept. 17, 1961 to claim its first-ever season-opening win. Last season, Dallas defeated the New York Giants 19-3 at home to open the 2017 season.

This season is the first in which Dallas will play the Carolina Panthers on opening day.

OPENING ON THE ROAD

As one of the NFL's best teams on opening day, the Cowboys have enjoyed success opening their season on the road.

In 30 all-time season openers on the road, Dallas owns a 20-10 record. This is the first season Dallas will open on the road since 2012. The franchise won its first 11 road season openers (1967-84) before losing three straight from 1987-89. Following that short losing streak, Dallas won five of its next seven

Road Opponents							
Team	Games	Record					
Washington	6	4-2					
Cleveland	3	3-0					
Pittsburgh	3	2-1					
N.Y. Giants	3	3-0					
Chicago		1-1					
St. Louis Cardinal	s2	1-1					

season openers on the road. Dallas has opened at Washington (six times) more often than any other place, followed by Cleveland, the New York Giants and Pittsburgh (three each) and Chicago and the St. Louis Cardinals (two each). The Cowboys won their last season-opening road game at the N.Y. Giants in 2012.

DALLAS COACHES ON OPENING DAY

This week's opener at the Carolina Panthers is the Cowboys 59th season opener. Dallas holds a 38-19-1 opening-day record. This is Jason Garrett's eighth full season as the club's head coach. Below is a coach-by-coach look at how the leader of the Cowboys fared on opening day:

				_	Win	_1st	Lng Win	Loss
Coach	Years	W	L	Т	Pct	Game	Strk	Strk
Tom Landry	1960-88	22	6	1	.776	L	17	2
Jimmy Johnso	on 1989-93	3	2	0	.600	L	3	1
Barry Switzer	1994-97	3	1	0	.750	W	2	1
Chan Gailey .	1998-99	2	0	0	1.000	W	2	0
Dave Campo	2000-02	0	3	0	.000	L	0	3
Bill Parcells	2003-06	1	3	0	.250	L	1	2
Wade Phillips	s 2007-10	3	1	0	.750	W	3	1
Jason Garre	tt 2011-17	4	3	0	.571	L	2	1
Totals	1960-17	38	19	1	.667		17	3

TOP OPENING DAY PERFORMANCES

As the Dallas Cowboys prepare to open their 59th season, it would seem fitting to take a look back at Dallas' top team and individual performances on opening day:

	TEAM Total Yards								
Date 9/4/78	Opponent vs. Baltimore	Score 38-0	W/L W	Total Yards 583					
9/15/68 9/12/99	vs. Detroit at Washington	59-13 41-35 (O	T) W	542 541					
9/18/66 9/7/08	vs. N.Y. Giants at Cleveland	52-7 ` 28-10	W W	518 487					
		Rushing Ya							
Date 9/4/78	Opponent vs. Baltimore	Score 38-0	W/L W	Rush Yards 278					
9/4/95 9/6/81	at N.Y. Giants at Washington	35-0 26-10	WW	232 206					
9/15/74 9/20/70	at Atlanta at Philadelphia	24-0 17-7	WW	205 198					
	Total	Passing Ya	rds						
Date 9/15/68	Opponent vs. Detroit	Score 59-13	W/L W	Pass Yards 381					
9/18/66 9/12/99	vs. N.Y. Giants at Washington	52-7 41-35 (C	W W (TO	374 355					
9/12/04 9/13/09	at Minnesota at Tampa Bay	17-35 34-21	L	352 344					
	1 5	oints Score							
Date 9/15/68	Opponent vs. Detroit	PF 59	PA 13	W/L W					
9/18/66 9/19/71	vs. N.Y. Giants at Buffalo	52 52	7 37	W W					
9/9/07 9/9/85	vs. N.Y. Giants vs. Washingtor	s 45	35 14	L					
0.0.00		DIVIDUAL							
Date		Rushing Ya core W/L		Rush Yards					
9/4/94 9/4/95		6-9 W 5-0 W	E. Šmith E. Smith	171 163					
9/5/83 9/4/78	at Washington 3	1-30 W 8-0 W	T. Dorsett T. Dorsett	-					
9/7/92	vs. Washington 2		E. Smith	140					
Date		assing Yaı core W/L		Pass Yards					
9/12/99		1-35 (OT) W		n 362					
9/12/04	at Minnesota 1	7-35 L 4-21 W	V. Testave T. Romo	erde 355					
9/13/09 9/13/82		8-36 L	D. White	353 347					
Date		eceiving Ya core W/L		Rec. Yards					
9/16/62	vs. Washington 3 vs. N.Y. Giants 5	5-35 T	F. Clarke	241					
9/24/60	vs. Pittsburgh 2	28-35 L	J. Doran	154					
		1-35 (OT) W '-13 L	R. Ismail M. Austin						

ALL-TIME WINNING TRADITION

The Dallas Cowboys currently own the league's highest alltime regular season winning percentage by current NFL teams:

Highest Win Percentage - NFL Regular Season

Team	W	Ľ	T	Pct.
Dallas	502	374	6	.573
Green Bay	737	562	37	.567
Chicago	749	579	42	.564
Miami		351	4	.559
New England	489	386	9	.559

Dallas' combined winning percentage of .572 in both the regular and postseasons is also tops in the league:

Highest Win Percentage - NFL Regular Season & Postseason

w	L	Т	Pct.
536	401	6	.572
771	584	37	.569
521	405	9	.563
766	597	42	.562
465	372	4	.555
	771 521 766	771 584 521 405 766 597	77158437521405976659742

* Since 1972, ties have been calculated as half-win and half loss. Prior to 1972 tie games were ignored in calculating a team's winning percentage. Ties since 1972: Dallas (0), Miami (1) Chicago (1), Minnesota (3), Green Bay (7).

GETTING TO FIVE HUNDRED

The Dallas Cowboys notched the franchise's 500th regular season win after a victory at the N.Y. Giants (12/10/17). Dallas reached that mark in 879 games, second-fastest all-time in NFL history only to Chicago's league-best 863 games. The win also served as Jerry Jones' 250th regular season win as the Dallas Cowboys Owner, President and General Manager:

Fastest to 500 Wins (Regular Season) - NFL History

				All-Lime
Team	Founded	500th Win	Gms	Win Total
Chicago	1920	11/17/85	863	749-579-42
Dallas		9/28/14	879	502-374-6
San Francisco	o1950	10/20/13	929	528-460-14
N.Y. Giants	1925	12/11/94	935	687-585-33
Indianapolis	1953	12/5/16	946	506-453-7
Green Bay	1921	11/13/94	962	737-562-37
LA Rams	1937	11/18/07	969	555-559-21
Washington.	1932	9/12/04	979	593-581-28
Pittsburgh	1933	9/16/07	998	614-538-20
Philadelphia	1933	11/15/10	1,059	563-590-25
Detroit	1930	10/2/11	1,125	553-648-32
Arizona	1920	9/30/12	1,228	550-730-40

500 COMBINED WINS

With the win against New Orleans (9/28/14), the Dallas Cowboys earned their 500th team win (including postseason), becoming the 11th team in NFL history (now at 13 teams) to reach that mark. They did it in 880 games, the second-fastest team to reach that total:

Fastest	to 500 Wins	(Reg. & Post	tseason) -	NFL History All-Time
Team	Founded	500th Win	Gms	Win Total
Chicago	1920	11/17/85	870	766-597-42
Dallas	1960	9/28/14	880	536-401-6
New England	d1960	12/4/16	911	521-405-9
San Francisco	o1950	10/9/11	937	557-480-14
N.Y. Giants	1925	10/17/93	941	711-610-33
Indianapolis	1953	9/28/14	951	528-476-7
Green Bay	1921	10/10/93	960	771-584-37
Washington.	1932	11/20/00	962	616-600-28
LA Rams	1937	12/5/04	964	574-584-21
Pittsburgh	1933	12/18/04	1,002	650-562-20
Philadelphia	1933	12/28/04	1,068	582-611-25
Detroit	1930	12/12/10	1,135	559-661-32
Arizona	1920	12/11/11	1,234	557-739-40

A WINNING TREND

The Dallas Cowboys enter the 2018 season as one-of-12 teams in the league with at least 500 regular season wins. At the N.Y. Giants (12/10), Dallas became just the 12th team with 500 regular season wins with a victory over the Giants. The Cowboys are currently 12th on the NFL's all-time regular season wins list:

Washington 593 Indianapolis 506 Philadelphia 563 Dallas 502	Chicago Green Bay N.Y. Giants Pittsburgh Washington Philadelphia	749 737 687 614 593 563	LA Rams Detroit Arizona San Francisco Indianapolis Dallas	555 553 550 528 506 502	
---	---	--	---	---	--

WINNING HEAD COACH

Following the team's 9-7 finish in 2017, Dallas Cowboys Head Coach Jason Garrett's current regular season record as the head coach of the Dallas Cowboys stands at 67-53, with the second-most wins all-time in team history:

Most Regular Se	ason Wins	by a Co	wboys H	lead C	oach
Coach	Years	Ŵon	Loss	Tied	Pct
Tom Landry	1960-88	250	162	6	.605
Jason Garrett*	2010-17	67	53	0	.558
Jimmy Johnson	1989-93	44	36	0	.550
Barry Switzer	1994-97	40	24	0	.625
Bill Parcells	2003-06	34	30	0	.531
Wade Phillips	2007-10	34	22	0	.607
Chan Gailey	1998-99	18	14	0	.563
Dave Campo		15	33	0	.313

*Record under Coach Garrett includes games as interim head coach in 2010 (5-3).

Among current NFL head coaches, Garrett ranks 10th in regular season wins:

Most Regular Season Wins - Current NFL Head Coaches Tied Pct Won Coach Yrs Loss Bill Belichick.....23 250 118 0 .679 183 1 .604 Andy Reid.....19 120 70 121 Mike McCarthy12 1 .633 Marvin Lewis15 125 3 .527 112

Jason Garrett*8	67	53	0	.558	
Jon Gruden11	95	81	0	.540	
John Harbaugh10	94	66	0	.588	
Sean Payton11	105	71	0	.597	
Pete Carroll12	112	79	1	.586	
Mike Iomiin	116	60	0	.659	

2017 STATISTICAL COMPARISON

(league ranki	ng)	
	Ž017	2016
Record	. 9-7	13-3
Scoring Avg. (NFL rank)	. 22.1 (14)	26.3 (5)
Opp. Scoring Avg. (NFL rank)		19.1 (5)
Total Off. (NFL rank)	. 331.9 (14)	376.7 (5)
Rushing Off. (NFL rank)		149.8 (2)
Passing Off. (NFL rank)	. 196.3 (26)	226.9 (23)
Total Def. (NFL rank)	. 318.1 (8)	343.9 (14)
Rushing Def. (NFL rank)	. 104.0 (8)	83.5 (1)
Passing Def. (NFL rank)	. 214.1 (11)	260.4 (26)
Kickoff Return Avg	. 24.8 (3)	20.5 (23)
Punt Return Avg.	. 8.9 (13)	7.1 (23)
Turnover Margin	1 (16t)	+5 (9t)
Penalties	. 97	105
Penalty Yards	. 939	879
Opp. Penalties	. 107	90
Opp. Penalty Yards	. 880	784

PLAYER HIGHLIGHTS VS. PANTHERS

Tavon Austin - WR

Caught six passes for 56 yards (9.3 avg.) in two games while with the Rams. Also returned three kickoffs for 73 yards (24.3) and seven punts for 66 yards (9.4).

Cole Beasley - WR

Made six receptions for 44 yards and one touchdown in one game against Carolina (11/26/15).

Tyrone Crawford - DT

Totaled six tackles, a sack and a quarterback pressure in two games. Jeff Heath - S

Tallied seven tackles in one game against Carolina (11/26/15). Allen Hurns - WR

In one game against Carolina (9/13/15) while with Jacksonville, caught five balls for 60 yards (12.0).

Byron Jones - CB

Posted four stops and two pass breakups in one game against Carolina (11/25/15).

DeMarcus Lawrence - DE

In one game against Carolina (11/26/15) had two tackles and two quarterback pressures.

Sean Lee - LB

Has logged 23 tackles, a tackle for loss and two pass breakups in two games.

Terrance Williams - WR

Produced four receptions for 39 yards (9.8) in one game against Carolina (11/26/15).



DOWN SOUTH

The Dallas Cowboys will face all teams from the NFC Souththis season. This week's game at the Carolina Panthers is the first of four games against NFC South foes as they will also see Atlanta (11/18), New Orleans (11/29) and Tampa Bay (12/23).

Overall, Dallas is 55-31 against the NFC South, and is 9-4 against the Panthers:

Dallas vs. NFC South

				Current
Team W	L	Т	Win%	Streak
Tampa Bay14	4	0	.777	W1
Carolina9	4	0	.692	L1
Atlanta16	11	0	.593	L3
New Orleans 16	12	0	.571	L1
Div. Totals55	31	0	.640	L1

2018 STATISTICAL COMPARISON

(league ranking)

	Cowboys	Panthers
Record	9-7	11-5
Scoring Avg. (NFL rank)	22.1 (14)	22.6 (12)
Opp. Scoring Avg. (NFL rank)		20.4 (11)
Total Off. (NFL rank)	331.9 (14)	323.7 (19)
Rushing Off. (NFL rank)	135.6 (2)	131.4 (À)
Passing Off. (NFL rank)	196.3 (26)	192.3 (28)
Total Def. (NFL rank)		317.1 (7)
Rushing Def. (NFL rank)		88.1 (3)
Passing Def. (NFL rank)		229.1 (18)
Kickoff Return Avg.		22.4 (10)
Punt Return Avg.		8.0 (Ì9)
Turnover Margin		-1 (Ì6t)
Penalties		83` ´
Penalty Yards		682
Opp. Penalties	107	101
Opp. Penalty Yards	880	867

SERIES HISTORY

Dallas and Carolina have squared off 13 times, with Dallas holding a 9-4 series advantage. Dallas lost the first two games of the series before winning the next four games. More recently, the Cowboys had a five-game win streak against the Panthers before losing in the previous matchup. There have been two playoff games between the two teams - a Divisional Playoff Game (1996) and a Wild Card Playoff Game (2003) - both Dallas losses. Below is a brief look at the 13 games of the series:

	Date 1/5/97* 12/8/97 10/11/98 10/1/00 10/13/02 11/23/03 1/3/04**	Loc. Car Dal Dal Car Dal Dal Car	Dal W/L L W W(OT) W W	Score 17-26 23-23 27-20 16-13 14-13 24-20 10-29	Date 12/24/05 10/29/06 12/22/07 9/28/09 10/21/12 11/26/15	Loc. Car Car Car Dal Car Dal	Dal W/L W W W W L	Score 24-20 35-14 20-13 21-7 19-14 14-33
L	1/0/04	Oai	L	10-23				

*NFC Divisional Playoffs **NFC Wild Card Playoffs

INSIDE THE SERIES HIST

The Dallas Cowboys and Carolina Panthers have faced each other 13 times with Dallas holding a 9-4 series advantage.

In the 13 games of the series there has been:

- Nine games decided by 10 points-or-less *
- Five games decided by less than a touchdown
- Five games decided by double digits
- A five-game winning streak by Dallas
- * A two-game losing streak by Dallas
- A 21-point win by Dallas biggest Cowboys win Two 19-point losses by Dallas biggest Cowboys losses Two playoff games - one Divisional game and one Wild Card game - both Dallas losses
- Ŏne overtime game a 16-13 Dallas win
- Two Monday night games, one Saturday night game and one Sunday night game
- A Thanksgiving Day game
- A Christmas Eve game
- 254 points scored by Dallas, 245 allowed
- A 4-2 Cowboys record when playing in Dallas
- A 5-2 Cowboys record when playing in Carolina
- A current four-game win streak in Carolina

ALL-TIME STAT COMPARISON

This week's game is the 12th regular season game between Dallas and Carolina. Below is a look into some of the stats of the brief series:

Wins Points Total Net Yards Net Rushing Yards Net Passing Yards	<u>Cc</u> 3, 1,	227 749 450	Pa 19 3,08 1,02 2,05	33 26	
SING	LE-GA	ME TEAM-H	IIGHS		
		owboys		nthers	
Points	35	10/29/06	33	11/26/15	
Total Net Yards	449	9/28/09	324	12/8/97	
Net Rushing Yards					
Net Passing Yards	277	10/11/98	267	10/11/98	
SINGLE-	GAME	INDIVIDUA	I HIGI	an a	
Cowboys				Panthers	
<u></u>	Pass	ing Yards			
287 - J. Garrett 10/11			- S. Be	euerlein 10/11/98	
	Rushing Yards				
194 - J. Jones 12/24/			- F. La	ne 12/8/97	
140 M India 10/11/0		ving Yards	0.0	aith 10/00/07	
146 - M. Irvin 10/11/9	Ø	137	- 5. 51	mith 12/22/07	

FIRST TIME...LAST TIME

The first time these two clubs met, the Cowboys headed to Carolina for a 1996 Divisional Playoff Game (1/5/97). Dallas was handed a 26-17 loss in front of 72,808 fans.

The last time these two clubs met the 2015 Thanksgiving Day game in Dallas. The Panthers downed the Cowboys 33-14 on Nov. 26, 2015 in front of 90,909 fans.

DATING GAME

This week's season-opening game against the Carolina Panthers is being played on Sept. 9. In the 58 years of Cowboys football, there have been five Sept. 9 games. The Cowboys hold a 3-2 record when playing on Sept. 9. They have faced the N.Y. Giants, Washington, Tampa Bay, San Diego and Philadelphia. Dallas' first-ever Sept. 9 game came in 1985, a 44-14 win versus Washington. Its last Sept. 9 game was in 2007, a 45-35 win against the New York Giants.

This season is the fourth time Dallas will open a season on Sept. 9. The first was in 1985 against Washington. This will also be the first time Dallas has played a game on the road on Sept. 9.

Date 9/9/85	Opp/ Loc. WAS	Dal W/L W	Score 44-14 17-14 31-33	Date 9/9/01	Opp/ Loc. TB	Dal W/L L W	Score 6-10	
9/9/90	SD	W	17-14	9/9/07	NYG	w	45-35	
9/9/91	PHI	1	31-33					

SOLD OUT STADIUMS

The Cowboys have played in front of sold out stadiums in 455 of their last 457 games (including playoffs) and in 257 consecutive games. They played in front of sold out crowds in 153 consecutive games at Texas Stadium (including playoffs) - dating back to Dec. 16, 1990 against Phoenix, their last home non-sellout. Dallas opened what is now named AT&T Stadium with the largest crowd to witness a regular season NFL game with 105,121 tickets distributed and have 75 straight sellouts (including playoffs). The Cowboys have sold out each of their last 226 home games.

On the road, Dallas has played in front of sold out crowds in 128 straight games (including playoffs), dating back to its last road non-sellout - at Arizona (10/20/02).

AT&T STADIUM RECORD WHEN...

In 2018 the Dallas Cowboys will reach a milestone with their 10th season in what is now AT&T Stadium. In 2017 the Cowboys had a 3-5 record in theith home building.

Dallas' first game at the venue was on Sept. 20, 2009 - a 31-33 loss to the N.Y. Giants. The club's first win came a week later with a 21-7 decision over Carolina. Overall, Dallas owns a 39-36 record - 2-1 postseason - and a 39-36 overall mark at home in AT&T Stadium. Below is a breakdown of the club's record on their home turf:

Regular season Postseason Overall	2-1	
September October November December January	7-11 13-9 6-9	Post
Playing at noon Playing at 3:30 Playing in prime time		1-1 1-0
Thursday Saturday Sunday Monday	0-2 29-25	1-0 1-1
Fully closed stadium Fully open stadium Roof open, doors closed Roof closed, doors open	7-7 2-4	2-1
Playing against the NFC East Playing against the NFC (non- Playing against the AFC	11-7	1-0 1-1
Team W L Pct Arizona 0 1 .000 Atlanta 1 1 500 Baltimore 1 0 1.000 Buffalo 1 0 1.000 Carolina 1 1 500 Cincinnati 1 1 500 Cleveland 1 0 1.000 Denver 0 1 000 Detroit 2 1 667 Green Bay 0 2 .000 Houston 1 0 1.000 Jacksonville 1 0 1.000	by-teamWTeamWMinnesota1New England0New Orleans1N.Y. Giants4N.Y. Jets0Oakland2Philadelphia3Pittsburgh1San Francisco0Seattle2Tampa Bay2Tennessee0Washington6	L Pct 1.000 2.333 5.444 1.000 0.1.000 0.333 0.1.000 1.000 2.500 0.1.000 1.000 1.000 3.667
Kansas City1 0 1.000 LA/SD Chargers.0 2 .000 LA/StL Rams2 1 .667 Miami1 0 1.000	Postseason Detroit1 Green Bay0 Philadelphia1	0 1.000 1 .000 0 1.000

The Cowboys posted a 7-1 home mark in 2016 - including a stadium-record seven-game win streak - to establish the best home record by a Cowboys team since the stadium opened in 2009:

Most Single Season Wins at AT&T Stadium – Dallas Cowboys

Season	Wins	Consec. Wins	Home Record
2016	7	7	7-1
2009	6	5	6-2
2011	5	4	5-3
2013	5	3	5-3

Dallas extended its home win streak to eight games from Sept. 25, 2016 through Sept. 10, 2017 to tie the fifth-longest home win streak in franchise history, longest at AT&T Stadium:

	e Wins - Dallas Cowboys
Consec. Wins	
18	
11	
10	
9	
0	40/00/00 40/40/00

8......12/20/98 - 12/12/99 8.....**9/25/16 - 9/10/17**



DAK TO THE FUTURE

In his third pro season, Dak Prescott ranks seventh in wins (22), passing yards (6,991), completions (619) and attempts (949) and is tied for seventh in passing touchdowns (45):

Dallas Cowboys All-Time QB Chart

WINS AS STARTER

Troy Aikman	. 94
Roger Staubach	. 85
Tony Romo	78
Danny White	62
Don Meredith	
Craig Morton	32
Dak Prescott	22

ATTEMPTS

Troy Aikman	4,715
Tony Romo	4,335
Roger Staubach	2,958
Danny White	2,950
Don Meredith	2,308
Craig Morton	1,308
Dak Prescott	949

COMPLETIONS

Troy Aikman	2,898
Tony Romo	2,829
Danny White	1,761
Roger Staubach	1,685
Don Meredith	1,170
Craig Morton	685
Dak Prescott	619

PASSING YARDS

Tony Romo 3	
Troy Aikman	32,942
Roger Staubach2	22,700
Danny White	21,959
Don Meredith	17,199
Craig Morton	
Dak Prescott	.6,991

PASSING TOUCHDOWNS

Tony Romo	247
Troy Aikman	165
Danny White	155
Roger Staubach	
Don Meredith	135
Craig Morton	. 80
Eddie LeBaron	
Dak Prescott	

DAK'S RECORD WHEN...

Since taking over as Dallas' starting quarterback in 2016, Dak Prescott has compiled a 22-10 regular season record in 32 career starts, and is 0-1 in the postseason. Below is a look at Prescott's record under several different

circumstances:

circumstances.			
Playing at home: Playing on the roa	ad:	Regula 10-6 12-4	n r Post 0-1
		11-6 11-4	0-1
Playing against th Playing against th Playing against th	e NFC East e NFC (non- e AFC:	-NFC East): 8-4 -NFC East): 8-4 	0-1
Playing on artificia Playing on natura	al turf: I grass:		0-1
Offense totals ove Throws for over 3 Throws for 200-29	er 300 yards: 00 yards: 99 yards:	:	0-1 0-1
Throws more than	n one touchd		0-1 0-1
Throws one interce Throws more than	eption: one interce		0-1
Sacked one time-	or-less:	rating: 15-1 13-3 9-7	0-1 0-1
October: November: December:		4-2 6-2 6-3 6-2 0-1	0-1
	Team-	by-team	
TeamWArizona1Atlanta0Baltimore1Chicago1Cincinnati1Cleveland1Denver0Detroit1Green Bay1Kansas City1	L Pct 0 1.000 1 .000 0 1.000 0 1.000 0 1.000 1 .000 1 .000 0 1.000 1 .000 0 1.000 0 1.000 0 1.000 0 1.000	TeamWMinnesota1N.Y. Giants2Oakland1Philadelphia2Pittsburgh1San Francisco2Seattle0Tampa Bay1Washington4	L Pct 0 1.000 2 .500 0 1.000 2 .500 0 1.000 0 1.000 1 .000 0 1.000 0 1.000 0 1.000
LA Chargers0 LA Rams0	1 .000 1 .000	Postseason Green Bay0	1 .000

DAKOTA THE DUDE

In 2017 Dakota "Dak" Prescott tied for 12th in passing touch-downs (22), was 13th in completion percentage (62.9), 15th in completions (308), 16th passing yards (3,146) and attempts (490) and 17th in quarterback rating (86.6):

2017 NF	L Passing	Leade	rs - TD	s	
Player A	Att Cmp	Pct	Yds	TD	Int Rate
Russell Wilson, Sea5	53 339	61.3	3,983	34	11 95.4
Carson Wentz, Phi4	40 265	60.2	3,296	33	7 101.9
Tom Brady, NE5	81 385	66.3	4,577	32	8 102.8
Matt Stafford, Det5	65 371	65.7	4,446	29	10 99.3
Jared Goff, LAR4	77 296	62.1	3,804	28	7 100.5
Philip Rivers, LAC5	75 360	62.6	4,515	28	10 96.0
Ben Roethlisberger5	61 360	64.2	4,251	28	14 93.4
Kirk Cousins, Was5	40 347	64.3	4,093	27	13 93.9
Alex Smith, KC5	05 341	67.5	4,042	26	5 104.7
Andy Dalton, Cin4	96 297	59.9	3,320	25	12 86.6
Drew Brees, NO5	36 386	72.0	4,334	23	8 103.9
Dak Prescott, Dal4	90 308	62.9	3,324	22	13 86.6
Three players				22	

PRESCOTT TARGETS

In the midst of his young career, Dak Prescott has completed 619-of-949 passes for 6,991 yards with 45 touchdowns in 32 regular season games played behind center. Below is a breakdown of Dak's targets by position and player:

		Posi	tion B	reakdown		
Ι.	Comp.	Yds			Yds	TD
1	VR	4,525	32	RB101 FB9	996	4
1	E145	1,420	9	•	50	0
I.				h by Completions	Vda	TD
	Player Com J. Witten 131	Yds 1,223	TD 7	Flayer Com	Yds 46	TD
	D. Bryant 119	1,223	14	G. Swaim7	86	0 0
	C. Béaslev., 109	1.102		R. Switzer 5	39	ŏ
1	T. Williams 95	1,144	3	J. Hanna4	88	0 1 <i>0</i> 1
	E. Elliott 58	632	3	N. Brown4	33	0
	B. Butler30 R. Smith20	533 206	93361 1	G. Escobar3 L. Whitehead2	23 40	1
	. Dunbar13	103	Ó	D. McFadden2	40	ŏ
	A. Morris9	53	ŏ	D. Mor dddorr2	Ũ	Ū
	Prescott has throu	wn 45 to	uchdov	wn passes - tied for	covent	h all
ť	ime in team histo	ry. Below	is his	individual touchdow	n totals	:: all-
	Player		TDs	Player		TDs
	Dez Bryant		.14	Terrance Williams		
	Cole Beasley		<u>9</u>	Gavin Escobar		1
	Jason Witten Brice Butler	•••••	/	James Hanna Rod Smith		1
	Ezekiel Elliott					1
1						

*italics indicate current Cowboy

QB 1'S TOUCHDOWN BREAKDOWN

Dak Prescott has thrown 45 touchdown passes. Below is a look at Dak's touchdown totals by quarter, down and distance:

Quarter	Down	Distance
1st Quarter 7	1st Down 16	0-9 Yards16
2nd Quarter 17	2nd Down 17	10-19 Yards12
3rd Quarter 5	3rd Down 12	20-29 Yards10
4th Quarter 15	4th Down 0	30-39 Yards2
OT 1		40-49 Yards0
		50+ Yards5

QB'S MULTIPLE TDs

In seven games in 2016, Dak Prescott tossed at least two touchdown scores to tie for fourth by a rookie in NFL history. After eight multi-touchdown games in 2017, he currently ranks seventh in franchise history for the most career games with at least two touchdown passes:

Multiple-touchdown games - Cowboys Career				
Gameš	Player	Games		
79	Craig Morton	21		
	Dak Prescott	15		
44	Eddie LeBaron	14		
43	Drew Bledsoe	8		
41	Steve Pelluer	8		
	Gameš 79 48 44 43	Gameš Player 79 Cráig Morton 48 Dak Prescott 44 Eddie LeBaron 43 Drew Bledsoe		

Prescott also notched four games with three-plus touchdown passes in 2016 that tied the most by a rookie quarterback in NFL history. It also tied the eighth-most in the NFL in 2016 by any league quarterback.

After four more in 2017, his total currently places him sixth on the team's all-time three-touchdown games list:

Three-touchdown games - Cowboys Career			
Player	Gamēs	Player	Games
Tony Romo	40	Don Meredith	14
Danny White	20	Troy Aikman	
Roger Staubach	17	Dak Prescott	8

This season Prescott had a streak of three consecutive games with at least three touchdowns to tie the longest in team history:

Consecutive Games		isses - Dallas Cowboys
Player	Consec. Games	Dates
Don Meredith		10/27/63-11/10/63
Don Meredith	3	12/11/65-9/18/66
Tony Romo	3	11/4/07-11/18/07
Tony Romo		9/28/08-10/12/08
Tony Romo		12/4/14-12/21/14
Dak Prescott		10/1/17-10/22/17

QB RATINGS AT 100.0

Dak Prescott established the most games with a 100.0 rating by any Cowboys quarterback in a single season in team history with 11 as a rookie in 2016:

Most Games with 100.0 QB Rating - Dallas Cowboys Season Player Games Season

Flayer	Games	Jeas
Dak Prescott*	11	2016
Tony Romo	10	2007
Tony Romo	10	2014
*denotes r	ookie	
coatt posted five games in	2017 and	bio 16 +

Prescott posted five games in 2017, and his 16 total games with at least a 100.0 rating are seventh all-time in team history:

Games with 100.0 QB Rating - Cowboys Career				
Player	Games	Player	Games	
Tony Romo Troy Aikman Roger Staubach Danny White	44 37	Craig Morton Don Meredith Dak Prescott	23	

QB RECORD SETTER

Dak Prescott established numerous records in 2016, and he continued as a record-setter during his second season under center, setting the following records in 2017:

Dak Prescott QB Records Set - 2017	7
Team Record Set	Total
Fewest INTs First 17 games Five-or-Fewer INTs in 1st 500 Atts	4*
Five-or-Fewer IN Is in 1st 500 Atts	
QB To Reach 25 TDs w/Fewest INTs	
Consec. Games w/3-Plus Pass TDs & Rush TE	
3,000 Pass Yds in First Two Career Seasons	2^
20 Passing TDs in First Two Career Seasons Most Wins by a QB in his first two seasons	
Most Wins by a QB in his first two seasons	
Most Rush Yds by a QB in a Single Season Most Rush TDs by a QB in a Single Season	357^
Most Rush TDs by a QB in a Single Season	6^

*indicates NFL record ^indicates team record

DAK-TO-DAK 3K

Against Seattle (12/24), Dak Prescott reached 3,000 passing yards on the season. By doing so, he became the fifth Dallas quarterback to pass for 3,000 yards in at least two seasons. He also became the fifth quarterback - seventh time - to reach that mark in at least two consecutive seasons in team history:

Most Seasons w/at least 3,000 Passing Yds - Dallas Cowboys

Player	Total	Consec.	
Tony Romo	7	4 (2011-14), 3 (0 3 (1995-97), 2 (9)7-09)
Troy Aikman	5)2-93)
Danny White	4	2 (1980-81)	,
Roger Staubach	3	2 (1978-79)	
Dak Prescott	2	2 (2016-17)	

Prescott also became the first quarterback in franchise history to pass for at least 3,000 yards in each of his first two pro seasons, and the 11th signal caller in NFL history to do so.

IN HIS EARLY TWENTIES

At the N.Y. Giants (12/10/17), Dak Prescott topped 20 passing touchdowns on the season. By doing so, he became the fifth quarterback in team history to post at least two 20-touchdown seasons, and also the fifth - sixth time - to reach that mark in consecutive seasons:

Most Seasons with at least 20	Passing	TDs - Dallas	Cowboys
Diavar	Total	Canaaa	

(07-09)

Player	Iotai	Consec.
Tony Romo	7	4 (2011-14), 3
Danny White	4	4 (2011-14), 3 2 (1980-81)
Don Meredith	3	2 (1965-66)
Roger Staubach		2 (1978-79) 2 (2016-17)
Dak Prescott		2 (2016-17)
Troy Aikman	1	, ,
Drew Bledsoe	1	
Craig Morton		
D		A CONTRACTOR OF A CONTRACTOR O

Prescott also became the eighth player in NFL history - first Cowboy - to throw for at least 20 touchdowns in each of his first two seasons.



ZEKE IN 1ST 2 SEASONS

Dallas Cowboys running back Ezekiel Elliott led the league in 2016 with a franchise rookie record 1,631 rushing yards. He followed that up with 983 yards in his second season. Combined, his 2,614 rushing yards are the most by any Cow-

boys rusher in franchise history in a player's first two seasons:

Most Rush Yards by a RB - Dallas Cowboys, 1st Two Seasons					
Player	1st Season	2nd Season	Total		
Ezekiel Elliott	. 1,631 (2016)	983 (2017)	2,614		
Emmitt Smith		1,563 (1991)	2,500		
Tony Dorsett	1,007 (1977)		2,332		

It is also the second-most rushing yards by an NFL rusher in his first 25 games played:

Most Rush Yards by a RB - NFL, First 25 Games			
Player	Rush Yds		
Eric Dickerson, 1983-8			
Ezekiel Elliott. 2016-1	72.614		

'EZE' 2K17

Against Green Bay (10/8/17), Ezekiel Elliott's rushing total allowed him to reach 2,000 career rushing yards. By doing so in his 20th career game, he tied Earl Campbell as the second-fastest rusher in NFL history to arrive at that mark:

Fastest to 2,000 Career Rushing Yards - NFL RB

Player	Games
Eric Dickerson	18
Earl Campbell	
Ezekiel Elliott	20

THE BOOK OF EZEKIEL

For only the second time in franchise history, the Dallas Cowboys used a top-five pick on a running back when they chose Ezekiel Elliott out of Ohio State with the fourth overall selection in the 2016 NFL Draft. Dallas selected Tony Dorsett with the second pick in the 1977 NFL Draft.

After earning the NFL's rushing title as a rookie in 2016 with 1,631 yards, Elliott finished 10th in 2017 with 983 yards on 242 carries and seven touchdowns.

In his first season, Elliott produced seven 100-yard rushing games - most by a Cowboys rookie, tied for seventh by a league rookie all-time and tied for the most in the NFL in 2016. He added five more 100-yard outings in 2017 to give him 12 for his career to rank fifth all-time in team history.

Dallas is 10-2 when Elliott tops 100 yards on the ground:

(12 total)						
159 TB	W	12/18/16	134	CIN	W	10/9/16
157 @GB	W	10/16/16	116	GB	L	10/8/17
150 @Was	W	10/29/17		@Pit	W	11/13/16
147 @SF	W	10/22/17	107	@NYG	ιL	12/11/16
140 ČHI	W	9/25/16	104	ŇYG	W	9/10/17
138 @SF	W	10/2/16	103	@Phi	W	12/31/17
		Date				
Most Career 100-Yard Rushing Games - Dallas Cowboys						
Player 100-Yard Games						

Emmitt Smith	76
Tony Dorsett	43
DeMarco Murray	19
Calvin Hill	
Ezekiel Elliott	

Elliott set a franchise rookie record with 12 games of 20-plus carries, which was also the most by any NFL rusher in 2016. He added nine more games in 2017 and now owns 21 career games with 20-plus carries - with the Dallas 16-5 during those contests:

Ezekiel Elliott 20-plus Carry Games							
(21 total)							
Opp Date	Att	Yds	W/L	Opp Date	Att	Yds	W/L
@Was.10/19/17	33	150	W	@SF10/2/16	23	138	W
CHI9/25/16	30	140	W	TB12/18/16	3 23	159	W
GB10/8/17	29	116	L	PHI10/30/10	3 22	96	W
@GB10/16/16	28	157	W	@Ari9/25/17	22	80	W
@SF 10/22/17	26	147	W	@Was.9/18/16	21	83	W
KC 11/5/17	27	93	W	@Pit 11/13/10	3 21	114	W
@Phi12/31/17	27	103	W	LAR 10/1/17	21	85	L
BAL11/20/16	25	97	W	NYG9/11/16	20	51	L
@NYG12/11/16	24	107	L	WAS 11/20/10	5 20	97	W
ŇYG9/10/17	24	104	W	@Min 12/1/16	20	86	W
SEA 12/24/17	24	97	L	0			

KEEP IT '100'

Ezekiel Elliott topped the 100-yard rushing mark five times in 2017 to tie the third-most by an NFL rusher:

2017

Most 100-Yard Rushing Gam	es - NFL
Player	Games
Todd Gurley, LAR	6
Kareem Hunt, KC	6
Ezekiel Elliott, Dal	
Leonard Fournette, Jac	
Jordan Howard, Chi	5

Elliott had seven 100-yard rushing games in 2016, and collectively, his 12 over the past two seasons are tied for the most in the NFL:

Most 100-Yard Rushing Games - NFL, 2016-17 Player Games

Ezekiel Elliott,	Dal	12
Jordan Howard		

Historically, Elliott's 12 games with 100 rushing yards are tied for the eighth-most by an NFL rusher in his first two pro seasons.

KING EZEKIEL

After leading the league in rushing as a rookie in 2016, Ezekiel Elliott finished 10th in the NFL in 2017 despite missing six games. He led the league by averaging 98.3 yards-per-game:

2017 NFL R	ushing	Yards Le	aders	5		
Player	Att	Yards	Avg	Lng	YPG	TD
Kareem Hunt, KC	272	1,327	4.9	69	82.9	8
Todd Gurley, LAR	279	1,305	4.7	57t	87.0	13
Le'Veon Bell, Pit		1,291	4.0	27	86.1	9
LeSean McCoy, Buf		1,138	4.0	48t	71.1	6
Mark Ingram, NO	230	1,124	4.9	72	70.3	12
Jordan Howard, Chi	276	1,122	4.1	53	70.1	9
Melvin Gordon, LAC	284	1,105	3.9	87t	69.1	8
Leonard Fournette, Jax	268	1,040	3.9	90t	80.0	9
C.J. Anderson, Den	245	1,007	4.1	40	62.9	3
Ezekiel Elliott, Dal	242	983	4.1	30	98.3	7

In his third season, Elliott ranks 12th in rushing yards and touchdowns and is 13th in carries among all-time Dallas rushers:

Dallas Cowboys All-Time Rushing Leaders - Yards					
Player	Years	Att	Yards	Avg	TD
Emmitt Smith,	1990-02	4,052	17,162	4.Ž	153
Tony Dorsett,	1977-87	2,755	12,036	4.3	72
Don Perkins,	1961-68	1,500	6,217	4.1	42
Calvin Hill,	1969-74	1,166	5,009	4.3	39
Robert Newhouse	1972-83	1,160	4,784	4.1	31
DeMarco Murray,	2011-14	934	4,526	4.8	28
Marion Barber III	2005-10	1,042	4,358	4.1	47
Walt Garrison	1966-74	899	3,886	4.3	30
Herschel Walker	1986-97	818	3,491	4.2	27
Julius Jones	2004-07	885	3,484	3.9	18
Felix Jones	2008-12	569	2,728	4.7	11
Ezekiel Elliott	2016-18	564	2,614	4.6	22

ZEKE & DESTROY

Ezekiel Elliott is a focal point of the Dallas Cowboys offense. His 1,252 total scrimmage yards (983 rush; 269 rec.) and 61 total first downs were tops on the team in 2017.

Elliott established a career-high with 219 total scrimmage yards (147 rush; 72 receiving) at San Francisco (10/22/17). It was the most yards from scrimmage since DeMarco Murray logged 228 at Chicago (12/4/14). It was Elliott's second game with at least 200 yards from scrimmage to tie the fourth-most by a player in team history:

Most Games With 200-Plus Scrimmage Yards - Dallas Cowboys Player Games

Player	Game
Emmitt Smith	4
DeMarco Murray	4
Herschel Walker	3
Tony Dorsett	2
Juliús Jones	2
Ezekiel Elliott	

On the league level, Elliott is tied for the second-most games with 200-plus scrimmage yards over the last two seasons:

Most Games With 200-Plus Scrimmage Yards - NFL, 2016-17 Player Games

Player	Game
Jay Ajayi, Mia/Phi	3
Ezekiel Elliott, Dal	2
Todd Gurley, LAR	2
Le'Veon Bell, Pit	2
Kareem Hunt, KC	
Julio Jones, Atl	

Elliott compiled 11 games with 100-plus yards from scrimmage in 2016 - tied for third by a rookie in NFL history - and his 18 total games over the last two seasons are tied for the second-most in the NFL during that span:

Most 100-Yard Games from Scrimmage - NFL, 2016-17 Player Games

riayei	Games
Le'Veon Bell, Pit	20
Ezekiel Elliott, Dal	18
LeSean McCoy, Buf	18
Jordan Howard, Chi	15
David Johnson, Ari	

EAT, ZEKE, EAT

In 2016 Ezekiel Elliott posted five multi-touchdown games for the Cowboys, the most by a rookie in team history, and tied for second overall by an NFL rookie rusher.

After posting three multi-touchdown games in 2017, his eight games are tied for the most multi-score games - most multi-rushing touchdown games (seven) - in the NFL the last two seasons:

Most Multi-Touchdov	wn Games - NFL, 2016-17
Player	Games
Ezekiel Elliott,	Dal8
David Johnson,	Ari8

Elliott logged two multi-rushing touchdown games in 2017 to give him seven total for his career for fifth all-time in team history:

Most Career Multi-Rushing TD Games - Dallas Cowboys

Player	Games
Emmitt Smith	35
Tony Dorsett	14
Marion Barber III	10
Don Perkins	8
Ezekiel Elliott	7


At San Francisco (10/22) he recorded his second career game with at least three touchdowns (two rushing; one receiving) to become the 12th player in team history to record at least two career games with at least three touchdowns:

Most Games With 3-Plus TDs - Dallas Cowboys

Player	Games
Emmitt Smith	10
Bob Hayes	3
Calvin Hill	
Dez Bryant	2
Frank Ćlarke	2
Michael Irvin	2
Terrell Owens	2
Drew Pearson	2
Dan Reeves	2
Ron Springs	2
Duane Thomas	
Ezekiel Elliott	2

His two games with at least three scores are tied for the most in the league over the last two seasons (2016-17):

Most Games With 3-Plus TI Player	Games
Ezékiel Elliott, Dal	2
Le'Veon Bell, Pit	2
Antonio Brown, Pit	2
Michael Crabtree, Oak	
Todd Gurley, LAR	2
David Johnson, Ari	2



RUSHING TO THE TOP

Over the last few seasons, the Dallas Cowboys have established an identity on offense with their rushing attack, finishing each of the previous three seasons (2014-2nd; 2015-9th; 2016-2nd) in the top-10 in the NFL in rushing.

Dallas turned to its offensive strength again in 2017, as for the third time in the last four years the unit placed second in the league in rushing yards-per-game (135.6):

2017 NFL Team Rushing Leaders - Yards-Per-Game

Yards	Avg	טו	1St	Yds/Gm	
2,262	4.2	18	101	141.4	
2,170	4.5	18	127	135.6	
2,115	4.4	9	108	132.2	
2,102	4.2	15	121	131.4	
2,070	4.6	23	111	129.4	
	2,262 2,170 2,115 2,102	2,262 4.2 2,170 4.5 2,115 4.4 2,102 4.2	2,262 4.2 18 2,170 4.5 18 2,115 4.4 9 2,102 4.2 15	2,262 4.2 18 101 2,170 4.5 18 127 2,115 4.4 9 108 2,102 4.2 15 121	2,262 4.2 18 101 141.4 2,170 4.5 18 127 135.6 2,115 4.4 9 108 132.2 2,102 4.2 15 121 131.4

Dallas led the league in rushing first downs (127) for the first time since the 1999 season:

2017 NFL_Team Rushing Leaders - 1st Downs

leam	1 S t
Dallas	127
Carolina	121
Baltimore	. 111
New Orleans	. 111
Philadelphia	108

The Cowboys also tied for the second-most rushing touch-downs (18) in the NFL:

2017 NFL Team Rushing Leaders - Touchdowns

Team	TDs
New Orleans	23
Dallas	18
Jacksonville	18
Tennessee	18

The Cowboys 59 runs of 10-plus yards tied for fourth in the NFL, and their 12 runs of 20-plus yards tied for eighth:

2017 Big Rush Plays, 10+ Yards - NFL Team 10+ Yd Runs

Team	10+ Yd Ru
Philadelphia	64
	60
Seattle	60
Dallas	59
LA Rams	

2017 Big Rush Plays, 20+ Yards - NFL

sig itaoii i iayo,	
Team	
Philadelphia	19
Buffalo	
New Orleans	17
Kansas City	15
Minnesota	
N.Y. Jets	14
Jacksonville	
Dallas	
L.A. Rams	
Seattle	
Tennessee	

DALLAS RUN 2K

Dallas topped 2,000 team rushing yards (2,170) in 2017 to mark the second consecutive season the unit has reached that milestone, and the first such streak since the 1998-99 seasons. The Cowboys are one of only two teams (Buffalo) in the NFL to reach 2,000 rushing yards in each of the last two seasons.

reach 2,000 rushing yards in each of the last two seasons. Overall, it is tied for the second-longest streak in team history (1992, 93; 1998-99), behind the franchise record of 14 straight seasons from 1968-81:

Most Consec. Seasons w/2,000 Rush Streak	Yards - Dallas Cowboys Seasons
14	1968-81
2	1992-93

2.....1998-99 2*.....2016-17 *indicates current streak

DRIVE FOR FIVE

Dallas tied the most total drives of five-or-more minutes (30) in the NFL. The Cowboys also posted the most touchdowns (14) and points (116) during drives of five-or-more minutes:

Team	Off Poss.	5 Min Drives	5 Min Scores	5 Min TDs	5 Min Points
Dallas	171	30	21	14	116
Carolina	178	30	23	10	108

TEN PLAYS-OR-MORE

Along with the timing of their drives, the Dallas Cowboys offense also consistently put together drives of 10-or-more plays. Dallas' 14 touchdowns on 10-play drives was second in the league, while their 119 total points were sixth and their 32 total drives tied for fourth in the NFL in 2017:

Off Team Poss		10-Play Scores		10-Play Points
Tampa Bay175	36	28	13	134
Denver 192		26	15	138
San Francisco 184	34	30	11	134
Dallas 171		22	14	119
Carolina 178	32	26	12	125

FINISHING DRIVES WITH SCORES

The Dallas offense had the fifth-highest touchdown efficiency rate in the NFL, finishing drives with a touchdown 23.4% (40-of-171) of the time, and also tied for sixth with 40 touchdown drives:

Highest TD Efficiency Rate - NFL 2017 Team Poss TD TD%

Poss.	ID	1D%
173	48	27.7
175	46	26.3
191	48	25.1
188	45	23.9
171	40	23.4
	173 175 191 188	173 48 175 46 191 48 188 45

RED ALERT

The Cowboys made the most of their opportunities in the redzone in 2017, scoring a touchdown on 31-of-52 trips (59.6%) to place sixth in the league. Additionally, Dallas' 31 touchdowns in the red zone were eighth and 250 points ninth in the NFL:

Red Zone TD Effeciency Rate - NFL Offense 2017							
Team	Poss.	Pts	TD	TD%	FG	Score	
Philadelphia	55	286	36	65.5	12	48	87.3
Jacksonville	50	268	32		15	47	94.0
Green Bay	42	211	26	61.9	10	36	85.7
Chicago	33	158	20	60.6	7	27	81.8
New England	70	365	42	60.0	24	66	94.3
Dallas	52	250	31	59.6	12	43	82.7

3RD-AND-NO PROBLEM

The Cowboys offense was successful on 87-of-203 third downs (42.9%), good for fifth in the NFL in 2017:

Third Down Conversions - NFL Offense 2017

	3rd Down	3rd Do	wn 3rd Down
Team	Att	Conv.	Pct.
Atlanta	197	88	44.7
Pittsburgh	209	92	44.0
Minnesota		94	43.5
Tampa Bay	196	85	43.4
Dallas		87	42.9



YAC ATTACK

Dallas is the only NFL team entering the 2018 season to boast three wide receivers who have averaged at least 5.0 yards after the catch since the start of 2014, with Tavon Austin (5.7), Cole Beasley (5.2) and Allen Hurns (5.0) all excelling in picking up yards after the catch:

Dallas Cowboys YAC Receiving Leaders - 2014-17							
Player	Rec	Yards	Avg	YAC	YAC/Rec		
Tavon Austin	154	1,271	8.3	881	5.7		
Cole Beasley	200	2,103	10.5	1,049	5.3		
Allen Hurns		2,669	14.1	945	5.0		

Hurns is also one-of-five players to average 5.0 yards after the catch while simultaneoulsy averaging at least 9.0 yards (9.1) at the point of the reception, joining Martavis Bryant (9.5), Travis Benjamin (10.0), Julio Jones (10.1) and DeSean Jackson (11.8):

Highest Yards At Reception - Min. 5.0 Yards After Catch - 17-18							
Player Red	Yards	Avg	YAC/Rec	Y@C/Rec			
Allen Hurns 189		14.1	5.0	9.1			
Martavis Bryant 126	1,917	15.2	5.7	9.5			
Travis Benjamin 167		15.1	5.1	10.0			
Julio Jones 411	6,317	15.4	5.3	10.1			
DeSean Jackson 192	3,370	17.6	5.8	11.8			

FIRST DOWN COWBOYS

Dallas is one-of-three NFL teams in 2018 to have multiple receivers excel at moving the chains in recent years. Terrance Williams and Allen Hurns are in a select group of wide receivers who have recorded a first down on at least 65% of their receptions since 2014, minimum 100 receptions. Only the Eagles (Alshon Jeffrey, Markus Wheaton, Mike Wallace) and the Jaguars (Marquise Lee, Donte Moncrief) have multiple receivers that have done the same.

Dallas WR First Down P	ercent	age sin	ce 2014	l, min [.]	100 rec.
Player	Rec	Yards	Avg	1st	1st%
Terrance Williams	186	2,623	14.1	131	70.4
Allen Hurns	189	2,669	14.1	125	66.1

YOUTH INFUSION

Dallas enters its first season since 2002 without stalwart tight end Jason Witten to headline their corps. With an average age of 23.4, this Cowboys group will look to several intriguing young option to have a breakout 2018 season. Geoff Swaim is the only player at the position to record receving stats in the regular season:

Dallas Cowboys Tight End Receiving Leaders

Ballao oolilooj	•			044010		
Player Geoff Swaim	Rec	Yards	Avg	Long	TD	
Geoff Swaim	9	94	10.4	28	0	
Blake Jarwin	0	0	0.0	0	0	
Rico Gathers	0	0	0.0	0	0	
Dalton Schultz	0	0	0.0	0	0	

SET THE EDGE

Geoff Swaim was graded by Pro Football Focus as one of the best run blocking tight ends in the league in 2017, ranking 12th and just behind former teammate Jason Witten, who ranked 11th. In 2017 the Cowboys offense average 4.06 yards-per-rush with three tight ends on the field, fifth in the NFL, and had the second-most runs of 10-plus yards in that personnel grouping with

Cowboys Rush Attack with Three-Plus Tight Ends

00110093				103 1	igint Ei	143
Team	Att	Yds	Avg	TD	10+	10+%
Tennessee	66	394	5.97	12	8	12.1
Carolina	93	506	5.44	6	10	10.8
Minnesota	66	279	4.23	7	5	7.6
L.A. Rams	13	53	4.08	0	2	15.4
Dallas	85	345	4.06	5	9	10.6



nine.



TANK ON A ROLL

Defensive end DeMarcus "Tank" Lawrence opened the 2017 season on an absolute tear and finish tied for second in the NFL with a career-best 14.5 sacks by season's end:

2017 NFL Sack Leaders

Player	Sacks
Chandler Jones, Ari	17.0
DeMarcus Lawrence, Dal	14.5
Calais Campbell, Jac	
Everson Griffen. Min	
Cameron Jordan. NO	
Ryan Kerrigan, Was	13.0

Lawrence's career-high 14.5 sacks are the fourth-most by a Dallas defender during a single season:

Most Sacks in Single Season,	Since 1982	- Dallas (Cowboys
Player	Season	Sacks	-
DeMarcus Ware	2008	20.0	
DeMarcus Ware	2011	19.5	
DeMarcus Ware	2010	15.5	
DeMarcus Lawrence		14.5	

. ...

With at least one sack in the first seven games of the Cowboys 2017 season to establish a career-long streak, Lawrence became the seventh player, second Dallas Cowboy (DeMarcus Ware – 2008), to post a sack in his team's first seven games of a season since sacks became official in 1982. It was also the seventh-longest streak in league history:

Most Consecutive Games Wi		
	Seasons	
Simon Fletcher, Den	1992-93	10
DeMarcus Ware, Dal		10
Bruce Smith, Buf	1986-87	9
Kevin Greene, SF/Car	1997-98	9
Dwight Freeney, Ind	2008-09	9
Everson Griffen, Min		8
DeMarcus Lawrence	2017	7

FOLLOW THE LEE-DER

Dallas Cowboys linebacker Sean Lee was drafted in the sec-ond round of the 2010 NFL Draft. Since entering the league, he has posted 100-or-more tackles in five-of-eight seasons, and has led the defense in four of those seasons, including the last three. Lee led the squad with a 156 tackles along with his first ca-

reer sacks (2.5), a team-high 11 tackles for loss, six pressures, an interception and five pass breakups in 2015. He was named to his first Pro Bowl as an injury replacement for Justin Houston (Kansas City).

Lee led the 2016 team with a career-high 174 tackles and 12 tackles for loss along with four quarterback pressures, two pass breakups and a fumble recovery.

In 2017 he finished with a team-best 118 tackles along with a team-high and career-best 13 tackles for loss, four quarterback Pressures an interception and a pass breakup. For his career, he has posted five seasons - three consecutive

with 100-plus tackles:

Sean Lee 100-plus Tackle Seasons - Dallas Cowboys

Year	ST /		
2011		40 —	131
2013		28 –	123
2015	109 - 4	47 —	156
2016	120 - 5	54 –	174
2017		26 –	105

*Lee missed the 2014 season with a knee injury

He owns five career games with at least 20 tackles, including 20 stops at the N.Y. Giants (12/10) this season:

ean Lee 20-plus Tackle (Games -	Cowb	oys (coaches	film)
Game	ST	AT	TT		
@ Sea, 9/16/12.	15 -	6 –	21		
@ SD 9/29/13					

vs Was, 11/24/16 12 -	8	—	20	
@ NYG, 12/11/16 17 -	S	_	22	
@ NYG, 12/10/1715 -	5	-	20	

NO FLY ZONE

As a rookie cornerback in 2017, Chidobe Awuzie battled inju-ries in the first half of the season before flashing shutdown corner potential once healthy down the stretch. Awuzie allowed only 7.0 yards-per-reception in 2017, the lowest receiving average allowed by any cornerback in the NFL:

Fewest Reception	s Allov	ved - 2017	NFL CE	3
Player Chidobe Awuzie	Rec	Yds	Avg	Catch%
Chidobe Awuzie	19	133	7.00	65.5
Aaron Colvin	45	317	7.04	72.6
D. Rodgers-Cromartie	33	264	8.0	76.7
E.J. Gaines	38	307	8.1	63.3
K'Waun Williams	45	382	8.5	75.0
*minimum 25% o		sive snaps	played	

Overall, the Cowboys defense limited opposing quarterbacks through the air by only allowing 10.1 yards per completion, the fewest in the league:

Fewest Yards-Per-Completion - 2017 NFL Defense						
Team	Opp Ätt	Opp Com	Yards	Yds/Cmp		
Dallas	559	371	3.746	10.1		
Minnesota		324	3,329			
Atlanta	553	362	3,725	10.3		
L.A. Chargers	524	329	3,417	10.4		
Buffalo	573	370	3,844	10.4		

NO YAC FOR YOU

The Cowboys secondary rallied to opposing receivers in 2017, allowing the 10th-fewest yards after the catch in the league:

	Few	est YA	C Allowed	Per Rece	eption	in 2017	
Team	Rec	YAC	YAC/Rec	Team	Rec	YAC Y	AC/Rec
Sea	325	1,443	4.4	NYJ	329	1,605	4.9
Min	324	1,495	4.6	Buf	370	1,807	4.9
Jax	289	1,338	4.6	Ari	343	1,676	4.9
Bal SF	333	1,608		TB	371	1,817	4.9
SF	344	1,664	4.8	Dal	371	1,862	5.0

S



THE PUNT-ISHER

Dallas Cowboys punter Chris Jones serves as a weapon in the kicking game, and for his career he boasts a 45.0 gross aver-age and a net average of 40.6, with 147 punts downed inside the 20-yard line - good for third all-time in team history. In 2017 Jones finished second in the league with a career-best 24 punts downed inside the comparent 20 yard line:

34 punts downed inside the opponent's 20-yard line:

2017	NFL	Punting	Leaders	- In 20
			Derest	TD

Punt	тв	In20
84	3	40
66	5	34
94	4	33
83	6	33
		32
	Punt 84 66 94 83	Punt TB

Jones is tops all-time amongst NFL punters in percentage of punts downed inside the 20-yard line (min. 100 punts) at 42.12%:

Punts Downed Inside	e the Opp 2	20-Yard L	ine - NF	L History
Player	Years	Punts		In20% ⁻
Chris Jones^, Dal	2011-17	349	147	42.12
Jordan Berry [^] , Pit	2015-17	191	79	41.36
Dustin Colquitt [^] , KC	2005-17	1,031	420	40.74
Matt Bosher^. Atl	2011-17	420	166	39.52
Johnny Hekker^, LAR	2012-17	499	196	39.28
^ in	dicates acti	ive plaver		

% Min. 100 punts

Jones also has one of the best punt coverage units at his dis-posal, holding opposing returners to a paltry 4.2 yards-per-return in 2017, tied for the lowest average in the NFL and the first time Dallas led or tied for the lead since 1984:

2017 NFL Puntin	q Leaders -	In 20		
Player Dallas	Punt	TB	In20	
Dallas		18	4.2	
San Francisco	75	33	4.2	
Indianpolis		19	4.2	
New England		23	4.6	

2018 DRAFT CLASS

The Dallas Cowboys drafted nine players - six offensive, three defensive - in the 2018 NFL Draft. It was the first time in five seasons that the team leaned more towards offense, as defense dominated the last four drafts (2014-17). The club's first round choice with the 19th overall pick was linebacker Leighton Vander Esch from Boise State.

Of the nine players chosen by Dallas, seven made the final roster entering Week One while one (Bo Scarbrough) was signed to the club's practice squad and one placed on the Reserve/Injured list (Cedrick Wilson).

Below is a look at each of Dallas' picks in the 2018 Draft:

Round	#	Player	Position	College
First	19	Leighton Vander Esc	h LB	Boise State
Second	50	Connor Williams	G	Texas
Third	81	Michael Gallup	WR	Colorado State
Fourth	116	Dorance Armstrong	DE	Kansas
Fourth	137	Dalton Schultz	TE	Stanford
Fifth	171	Mike White	QB	W. Kentucky
Sixth	193	Chris Covington	LB	Indiana
Sixth	208	Cedrick Wilson	WR	Boise State
Seventh	236	Bo Scarbrough	RB	Alabama
		*Bold indicates made fi	inal roster	

WELCOME TO DALLAS

Beginning with the start of free agency, Dallas added their share of new faces to compete for a chance to become a Cowboy in 2018. The following players mark the new additions to the Cowboys roster and subtractions via free agency during the 2018 season:

Player Ibraheim Campbell Cameron Fleming Parker Ehinger Marcus Martin Adam Redmond Deonte Thompson	PLAYE Position S T G G C WR	RS SIGNED Ex-Team Houston New England Kansas City Cleveland Indianapolis Buffalo	2017 GP/GS 9/2+* 12/6 1/1+& 0/0@ 4/0+^ 16/10 %
Player Bene Benwikere Brice Butler Jonathan Cooper Anthony Hitchens Keith Smith Kyle Wilber	PLAYE Position CB WR G LB FB LB	RS LOST New Team Arizona Arizona Arizona Kansas City Oakland Oakland	2017 GP/GS 12/0 13/0 13/13 12/12 16/3 16/0

+ Indicates players acquired after final cuts. @ Marcus Martin spent the entire 2017 season with Cleveland but did not appear in any games. He suffered a toe injury in the preseason and was placed on the Reserve/Injured list for 2018. % Deonte Thompson began 2017 with Chicago and played in five games with three starts before being released. He signed with Buffalo and played in 11 games with seven starts.

Ibraheim Campbell played in eight games with two starts for Cleveland in 2017 until his release. He was signed by Houston and played in one game.

& Parker Ehinger was acquired in a 2018 trade with Kansas City for Charvarius Ward before final cuts. He played and started in one game with the Chiefs in 2017

^ Adam Redmond was added via waivers in 2018 following final cuts. He played in four games with Indianapolis in 2017.

\star dallas cowboys 2018 preseason statistics \star

Results and Attend	ance (0-4)								Opps 27 1,177 43.6 2 11 67 0 40.7
	Francisco 21-	24 67,600	RUSHING	ATT	YDS	AVG	LG	TD	PUNT RETURNS NO YDS AVG FC LG TD
L 8/18/18 Cincin	nati 13-	21 88,883	R. Smith	28	98	3.5	16	0	L. Lenoir 12 39 3.3 5 22 0
L 8/26/18 Arizon		,	D. Jackson	21	72	3.4	18	0	Tr. Williams 0 0 0 1 0 0
L 8/30/18 at Hou		,	B. Scarbrou		69	2.9	28	1	Cowboys 12 39 3.3 6 22 0
	01	- 71,-00	J. Chunn	14	47	3.4	11	0	Opponents 15 107 7.1 7 24 0
Team Statistics	Dalla	as Opp	D Dreesett	1	12	12.0	12	0	- FF
First Downs			D. Anderson	· 1	1	1.0	1	Ō	KICKOFF RETURNS NO YDS AVG LG TD
Rushing			T. Williams	1	0	0.0	0	Ō	D. Thomas 2 64 32.0 36 0
Passing			C. Rush	1	-1	-1.0	-1	Ō	Tr. Williams 2 58 29.0 31 0
Penalty			Cowboys	91	298	3.3	28	1	J. Lewis 2 51 25.5 26 0
Third Down-Made/A			Opponents	112	442	3.9	59t	6	D. Jackson 1 28 28.0 28 0
Third Down Efficien			opponente	=		0.0		•	Cowboys 7 201 28.7 36 0
Fourth Down-Made			RECEIVING	REC	YDS	AVG	LG	TD	Opponents 7 189 27.0 44 0
Total Net Yards			L. Lenoir	12	91	7.6	30	1	
Avg. Per Game			R. Gathers	10	83	8.3	25	Ó	FIELD GOALS 11-19 20-29 30-39 40-49 50+
			D. Jackson	10	70	7.0	14	õ	B. Maher 0-0 0-0 0-0 3-3 1-2
Total Plays			M. Gallup	7	75	10.7	30t	1	D. Bailey 0-0 0-0 1-1 0-0 0-0
Avg. Per Play			D. Schultz	7	41	5.9	9	0	D. Daney 0-0 0-0 1-1 0-0 0-0 Cowboys 0-0 0-0 1-1 3-3 1-2
Net Yards Rushing			D. Anderson		65	10.8	16	Ő	Opponents 0-0 1-1 1-1 1-1 2-3
Avg. Per Game			B. Jarwin	6	38	6.3	18	Ő	Opponents 0-0 1-1 1-1 1-1 2-3
Total Rushes			R. Smith	5	49	9.8	19	0	Maher: (52M;45;45;57,41)
Avg. Per Rush			Tr. Williams	5	47	9.4	19	0	
Net Yards Passing			Te. Williams		28	5.6	10	1	Bailey: (35)
Avg. Per Game			M. McKay	4	20 59	14.8	17	0	Opp: (55,34,26;54,55WL,42)
Sacked/Yards Lost.			B. Scarbrou	-	33	8.3	11	0	
Gross Yards			G. Swaim	3	35	11.7	19	0	SCORING R P RT 2 FG PAT S TP
Attempts/Completion			C. Beasley	3	31	10.3	14	0	B. Maher 0 0 0 0 4/5 3/3 0 15
Pct. of Completions			A. Hurns	3	26	8.7	13	0	Gallup 0 1 0 0/0 0/0 0 6
Had Intercepted			J. Chunn	3		6.7 5.3	8	0	L. Lenoir 0 1 0 0 0/0 0/0 0 6
Punts/Average					16 36				B. Scarbrough 1 0 0 0 0/0 0/0 0 6
Net Punting Averag			M. Murdock T. Austin	2		18.0 12.5	31 13	0 0	Te. Williams 0 1 0 0 0/0 0/0 0 6
Punt Return/Avg			J. Olawale		25		8	0	D. Bailey 0 0 0 0 1/1 1/1 0 4
Kickoff Return/Avg			D. Wells	2	15	7.5	6	0	Dal. Tot 1 3 0 0 5/6 4/4 0 43
Interception Return/A				2	11	5.5	11	0	Opp. Tot 6 2 2 2 5/6 7/7 0 86
Penalties/Yards			R. Jeune	0	11 0	11.0 0	0		
Fumbles/Ball Lost			K. Cannon	-	-	8.7	31	<u>0</u> 3	2-pt Conversions: Dallas 0/0, Opponents 2/3
Touchdowns			Cowboys	103	897 798				
Rushing			Opponents	70	798	11.4	53	2	Sacks: D. Armstrong, 1.0; T. Charlton, 1.0; R. Greg-
Passing					VDC	AVC	10	TD	ory, 1.0; D. Ross, 1.0; J. Ward, 1.0. Total: 5.0.
Returns			INTERCEPT J. Thomas	IONS NO	YDS	AVG			
Extra Points/Attempt				1	18	18.0	18	0	Fumbles: Jarwin, 1; Lenoir, 2; Rush, 1; R. Smith,
Two Point Conversio			D. Thomas		10	10.0	10	0	1; Mi. White, 2. Total: 7.
Field Goals/Atts	5/6	§ 5/6	C. Awuzie	1	0	0.0	0	0	.,,,
Avg. Time of Posses	sion30:49)	Cowboys	3	28	9.3	18	0	Fumbles Lost: Jarwin, 1; Lenoir, 2; R. Smith, 1;
•			Opponents	5	95	19.0	30t	1	Mi. White, 1; . Total: 5.
Score by Quarters	1 2 3	4 OT T	DUNTING			D 00 .			
Cowboys	13 14 7	9 43	PUNTING	NO YDS					Opp. Fum. Recoveries: B. Jones, 1; Tapper, 1.
Opponents	21 10 21	34 86	B. Maher	17 761				38.7	Total: 2.
			C. Jones	9 405					10(d). 2.
			Cowboys	26 1,166	44.8	1 10	54 0	40.0	
				A\		PCT		PCT	
	PASSING			PCT AT		TD	INT	INT	
	M. White		44 414	62.9 5.		0.0	1	1.4	30 7/50 73.2
	C. Rush		46 358	62.2 4.		1.4	4	5.4	31 3/18 56.0
	D. Prescott		13 125	72.2 6.		11.1	0	0.0	30t 2/5 128.2
	Cowboys		03 897	63.6 5.		1.9	5	3.1	31 12/73 71.4
	Opponents	120	70 798	58.3 6.	72	1.7	3	2.5	53 5/29 73.6

\star dallas cowboys 2018 preseason defensive statistics \star

	Player Solo	Tackles - Ast	Total	Sacks/ Yards	Tkl/ Loss	QB Pres	Int	Pass Def	Fumbles ForRec.
1. 2. 3.	March-Lillard, Justin 11 Johnson, Jeron7 Robinson, Tyree8	- 5 - 3			2(-3) 1(-1) 1(-2)	2		1	1-0
4. 5.	Lewis, Jourdan7 Thomas, Joe4	- 2	. 9 . 9		1(-2)		1	1	1-0
6. 8.	Johnson, Tre'von5 Price, Brian5 Brown, Anthony6	- 3 - 3	- 8 - 8 - 7		2(-10)	1		1	
9.	Armstrong, Dorance5 Olumba, Donovan5	- 2	· <u>7</u>	1.0(-5)	1(-1)	1		1 3	
11. 12.	Reid, Cáraun4 Thomas, Duke5 Ward, Charvarius5	- 3 - 1					1	2	
14. 15.	Kelly, Kam4 Covington, Chris3	- 2	- 6 - 6		0/0)			-	
18.	Ross, Daniel3 Smith, Jaylon3 Awuzie, Chidobe2	- 3 - 3 - 4	· 6	1.0(-4)	2(-6) 1(-1)	1	1	3	
19. 20.	White, Marquez5 Charlton, Taco4 Tapper, Charles4	- 0 - 1	<u> </u>	1.0(-9)		3		1	1-0
22. 23.	Ward, Jihad3 Neal, Lewis4	- 2	- 5 - 4	1.0(-6)	2(-4)	2		3	1-1
25.	Vander Esch, Leighton4 Frazier, Kavon3 Queiro, Kyle3	- 0 - <u>1</u> - <u>1</u>	- 4 - 4 - 4		1(-4)			2	
27. 28.	Heath, Jeff2 Lawrence, DeMarcus1	- 2	4 - 4		1(-4) 1(-3)	3			
	Showers, Jameill3 Wilson, Damien3 Gregory, Randy2	- 0 - 0 - 1	· <u>3</u> · 3	1.0(-5)	1(-2) 2(-3)	1			
	Jones, Byron2 Larkin, Austin2 Crawford, Tyrone2	- 1 - 1 - 0	- 3 - 3		1(-2)			2	0-1
	Huff, Marqueston2 Lanning, Joel2	- 0	· 2 · 2					1	
37. 38. 39.	Ealy, Kony1 Woods, Antwaun0 Jones, Datone1	- 1	· 2		1(-1) 1(-6)			1	
<u>40.</u>	Lee, Sean0 Saint Fleur, Joby0	<u>- 1</u> - 1			.(-)				
43.	Sanders, Dominick0 Ash, Richard Pinkins, Eric	-	• 1			1		1	
	Woods, Xavier							1	

SACKS

1. Charlton, Taco 1.0 (-9)
Ward, Jihad 1.0 (-6)
Armstrong, Dorance 1.0 (-5)
Gregory, Randy 1.0 (-5)
Ross, Daniel 1.0 (-4)

PASSES DEFENSED

1.	Awuzie, Chidobe	3
	Olumba, Donovan	3
	Ward, Jihad	3

INTERCEPTIONS

1. Awuzie, Chidobe1
Thomas, Duke 1
Thomas, Joe1

FORCED FUMBLES

1.	Tapper, Charles	1
	Charlton, Taco	1
	Johnson, Jeron	1

FUMBLE RECOVERIES

TACKL	.ES/LOSS

1. Price, Brian	(-10)
Ross, Daniel2	(-6)
Ward, Jihad2	(-4)
March-Lillard, Justin2	(-3)
Ward, Jihad2 March-Lillard, Justin2 Wilson, Damien2	(-3)

QB PRESSURES

- SPECIAL TEAMS

			Tack			Fumbles	Block
	Player	Solo			 Total	ForRec.	Kick
1.	Jackson, Darius		-	0	 2		
	Lenoir. Lance		-	Ō	 2		
	Scarbrough, Bo.	2	-	0	 2		
	Showers, Jameil	l2	-	0	 2		
<u>5.</u> 6.	Covington, Chris	1	-	1	 2		
6.	Brown, Anthony.		-	0	 1		
	Frazier, Kavon	1	-	0	 1		
	Huff, Marquestor		-	0	 1		
	Jarwin, Blake		-	0	 1		
	Johnson, Tre'vor	<u>11</u>	-	0	 1		
	Lewis, Jourdan		-	0	 1		
	Maher, Brett		-	0	 1		
	McKay, Mekale .		-	0	 1		
	Robinson, Tyree		-	0	 1		
I	<u>Thomas, Duke</u>		-	0	 1		
	Thomas, Joe		-	0	 1		
	Ward, Charvarius		-	Q	 1		
18.	Johnson, Jeron.		-	1	 1		
	Olawale, Jamize		-	1	 1		
	Wilson, Damien.	0	-	1	 1		

FINAL DALLAS COWBOYS 2017 STATISTICS 6

Game '	1
--------	---

DECULTO AND ATTENDANCE (0.7)	
RESULTS AND ATTENDANCE (9-7) W 9/10 N.Y. GIANTS 19-3 93,183	SCORE BY QUARTERS 1 2 3 4 OT T FIELD GOALS 11-19 20-29 30-39 40-49 50+ Cowboys 60 128 46 120 354 Bailey 1-1 3-4 4-5 4-5 3-5
	Cowboys 60 128 46 120 354 Bailey 1-1 3-4 4-5 4-5 3-5 Opponents 46 80 97 109 332 Nugent 0-0 2-2 2-3 3-4 0-0
	Cowboys 1-1 5-6 6-8 7-9 3-5
	RUSHING ATT YDS AVG LG TD Opponents 0-0 5-5 7-12 6-7 1-1 Elliott 242 983 4.1 30 7
L 10/8 GREEN BAY 31-35 93,329	
Sun. 10/15 Bye	
W 10/22 at San Francisco 40-10 70,133	
W 10/29 at Washington 33-19 78,428	
W 11/5 KANSAS CITY 28-17 93,273	T Mugent: (+0WE,00,+0,27,57),(),(00110),(+0,27,47)
L 11/12 at Atlanta 7-27 73,761	
L 11/19 PHILADELPHIA 9-37 93,247	
L 11/23 L.A. CHARGERS 6-28 93,012	
W 11/30 WASHINGTON 38-14 91,712	
W 12/10 at N.Y. Giants 30-10 78,125	Contract All All All All Contract All All All All All All All All All Al
W 12/17 at Oakland 20-17 55,372	Opponente 402 1 664 4 1 71 7 Dalley 0 0 0 0 15/20 20/20 0 71
L 12/24 SEATTLE 12-21 92,150	Opponents 403 1,664 4.1 71 7 Elliott 7 2 0 0 0/0 0/0 54
W 12/31 @ Philadelphia 6-0 69,596	Bryant 0 6 0 0/0 0/0 0 36
	RECEIVING REC YDS AVG LG TD Prescott 6 0 0 0/0 0/0 36
TEAM STATISTICS DALLAS OPP	Bryant 69 838 12.1 50t 6 R. Smith 4 1 0 0 0/0 0/0 30
First Downs	Witten 63 560 8.9 28t 5 Witten 0 5 0 0/0 0/0 0 30
Rushing	I. Williams 53 568 10.7 56 0 Nugent 0 0 0 7/9 8/8 0 29
Passing	Beasley 36 314 8.7 54 4 Beasley 0 4 0 0 0/0 0 24
Penalty	Elliott 26 269 10.3 /2t 2 Butler 0 3 0 0 0/0 0 18
Third Down-Made/Att87/203 90/210	R. Smith 19 202 10.6 81t 1 Happa 0 1 0 0 0/0 0/0 6
Third Down Efficiency42.9%	Butter 15 317 21.1 53 3 B longs 0 0 1 2 0 0/0 0/0 6
Fourth Down-Made/Att 10/19 4/13	Morris 1 0 0 0/0 0/0 0 6
Total Net Yards	Switzer 6 41 6.8 12 0 Switzer 0 0 1 b 0 0/0 0/0 0 6
Avg. Per Game	K. Sililli 5 20 5.2 12 0 Heath 0 0 0 0/0 2/3 0 2
Total Plays	N. DIOWII 4 33 8.3 14 0 $\frac{18}{100}$ $\frac{18}{100}$ $\frac{22}{100}$ $\frac{26}{20}$ $\frac{26}{20}$ $\frac{26}{20}$ $\frac{26}{20}$ $\frac{26}{20}$ $\frac{26}{20}$
Avg. Per Play	
Net Yards Rushing2,170	
Avg. Per Game	Prescott 0 0 0.0 3 0 Cowboys 309 3 326 10 8 81t 22 2-pt Conversions: Dallas 0/3, Opponents 3/5
Total Rushes	
	Opponents 371 3,746 10.1 56t 28
Avg. Per Rush	a- B. Jones 21 INT return (at WAS 10/29)
Net Yards Passing	INTERCEPTIONS NO YDS AVG LG TD b-R. Switzer 83 punt return (vs. WAS 11/30)
Avg. Per Game	J. Heath 3 20 6.7 14 0 *A. Talib 103 INT return (at Den 9/17)
Sacked/Yards Lost	A. Brown 2 16 8.0 16 0 *D. Randall 21 INT return (vs. GB 10/8)
Gross Yards	J. Lewis 1 25 25.0 25 0 *N. Bradham 37 fum return (vs. PHI 11/19)
Attempts/Completions 493/309 559/371	B. Jones 1 21 21.0 21t 1 *D. King 90 INT return (vs. LAC 11/23)
Pct. of Completions	S Lee 1 9 9.0 9 0 *J. Coleman 30 INT return (vs. SEA 12/24)
Had Intercepted1310	X. Woods 1 7 7.0 7 0
Punts/Average	<u>C. Awuzie 1 0 0.0 0 0</u> Sacks: Lawrence 14.5; Irving 7.0; T. Crawford
Net Punting Average41.4	Cowboys 10 98 9.8 25 1 4.0; T. Charlton 3.0; M. Collins 2.5; A. Brown 1.0;
Punt Return/Avg	Opponents 13 298 22.9 103t 4 D. Jones 1.0; Mayowa 1.0; D. Ross 1.0; J. Smith
Kickoff Return/Avg25/24.8 35/21.7	1.0; Tapper 1.0; Wilson 1.0. Total: 38.0
Interception Return/Avg 10/9.8 13/22.9	PUNTING NO YDS AVG TB 20 LG BLNET
Penalties/Yards	<u>C. Jones 66 2,908 44.1 5 34 62 0 41.4</u> Fumbles: Prescott 4; Frederick 2; Bryant 1;
Fumbles/Ball Lost 11/9	Cowboys 66 2,908 44.1 5 34 62 0 41.4 Elliott 1; Ross 1; Switzer 1; Witten 1. Total: 11
Touchdowns	Opps 70 3,149 45.0 5 22 62 0 39.6
Rushing7	Fumbles Lost: Prescott 3; Bryant 1; Elliott 1;
Passing	PUNT RETURNS NO YDS AVG FC LG TD Frederick 1; Ross 1; Switzer 1; Witten 1. Total:9
Returns5	Switzer 29 256 8.8 10 83t 1
Extra Points/Attempts	Beasley 2 19 9.5 5 15 0 Opp. Fum. Recoveries: Lawrence 2; M. Collins 2;
Two Point Conversion/Att	Cowboys 31 275 8.9 15 83t 1 Benwikere 1; T. Crawford 1; Frederick 1;
Field Goals/Atts	Opponents 18 75 4.2 20 20 0 Ladouceur 1; Ross 1; Woods 1. Total: 11
Avg. Time of Possession30:12	
0	KICKOFF RETURNS NO YDS AVG LG TD
	Switzer 24 600 25.0 61 0
	<u>R. Smith 1 20 20.0 20 0</u>
	Cowboys 25 620 24.8 61 0
	Opponents 35 759 21.7 66 0
	AVG PCT PCT
PASSING ATT CO	MP YDS PCT ATT TD TD INT INT LG SKS/YDS RATING
Rush 3	<u>1 2 33.3 0.7 0 0.0 0 0.0 2 0/0 42.4</u> 09 3.326 62.7 6.7 22 4.5 13 2.6 81t 32/185 86.3
,	
Opponents 559 3	71 3,746 66.4 6.7 28 5.0 10 1.8 56t 38/321 94.5

\star FINAL DALLAS COWBOYS 2017 DEFENSIVE STATISTICS \star

	(from coaching film)											
			Т	ackle	es			Tkl/	QB		Pass	Fumbles
	Player S	olo		Ast.		Total	Sacks	Loss	Pres	Int	Def	ForRec.
1.	Lee, Sean	91	-	27		118		13(-37)	4	1	1	
2.	Smith, Jaylon	75	-	24		99	1.0(-13)	4(-9)	4		2	2-0
3.	Hitchens, Anthony		-	22		92		9(-15)	5		2	1-0
4.	Heath, Jeff	52	-	19		81		1(-3)	1	3	5	1-0
_5.	Jones, Byron	56	-	18		74		4(-9)	3	1	6	1-0
6.	Brown, Anthony		-	12		56	1.0(-14)	2(-3)	1	2	11	1-0
7.	Lewis, Jourdan	12	-	8		50		2(-5)		1	11	
8.	Lawrence, DeMarcus		-	19		43	14.5(-160)	6(-11)	52		1	4-2
9.	Woods, Xavier	28	-	13		41		1(-2)	4	1	6	0-1
10.	Scandrick, Orlando		-	7		39		3(-7)			7	
11.	Wilson, Damien	25	-	14		39	1.0(-1)		5		1	
12.	Crawford, Tyrone		-	18		38	4.0(-30)	2(-4)	26		2	1-1
13.	Frazier, Kavon		-	4		32		2(-7)				
14.	Awuzie, Chidobe	21	-	6		27				1	7	1-0
15.	Mayowa, Benson	10	-	12		22	1.0(-7)	3(-11)	15			
16.	Charlton, Taco		-	6		19	3.0(-14)	1(-1)	11		1	1-0
17.	Collins, Maliek	12	-	6		18	2.5(-15)	3(-6)	25			0-2
18.	Ash, Richard		-	7		15		2(-5)	4		1	
19.	Durant, Justin	10	-	4		14		3(-9)	1			
<u>20.</u>	Irving, David	.6	-	6		12	7.0(-51)	3(-7)	19		6	1-0
21.	Neal, Lewis	.2	-	9		11		1(-2)	4			
22.	Jones, Datone	.4	-	5		9	1.0(-9)	2(-7)	2		1	
23.	Price, Brian	.2	-	6		8			3			
24.	Carroll, Nolan		-	3		7						
	Moore, Damontre'	.4	-	3		7			4			
26.	Paea, Stephen	.1	-	6		7		2(-4)	1			
27.	Wilber, Kyle		-	2		4			1			
28.	Tapper, Charles	.1	-	2		3	1.0(-9)					
29.	Benwikere, Bené		-	0		2	. ,					0-1
30.	Ross, Daniel	.1	-	1		2	1.0(-1)	1(-1)	2			0-1

SACKS

1. Lawrence, DeMarcus	14.5(-160)
2. Irving, David,	7.0 (-51)
3. Crawford, Tyrone	4.0 (-30)
4. Charlton, Taco	3.0 (-14)
5. Collins, Maliek	2.5 (-15)

INTERCEPTIONS

PASSES DEFENSED

1. Brown, Anthony	11
Lewis, Jourdan	11
3. Awuzie, Chidobe	7
Scandrick, Orlando	7
5. Irving, David	6
Jones, Byron	6
Woods, Xavier	6

FORCED FUMBLES

- 1. Lawrence, DeMarcus......4 2. Smith, Jaylon2
- 3. Eight tied.....1

FUMBLE RECOVERIES

1. Collins, Maliek2	
Lawrence, DeMarcus2	
3. Benwikere, Bené1	
Crawford, Tyrone1	
Ross, Daniel1	
Woods, Xavier1	

TACKLES/LOSS

1. Lee, Sean13 (-37)
2. Hitchens, Anthony
3. Lawrence, DeMarcus
1. Lee, Sean 13 (-37) 2. Hitchens, Anthony 9 (-15) 3. Lawrence, DeMarcus 6 (-11) 4. Smith, Jaylon 4 (-10)

Jones, Byron......4 (-9)

SPECIAL TEAMS

	(1	from		nina	film)			
(from coaching film) Tackles Fumbles Block								
		ack						
Player	Solo	-	Ast.		Total	ForRec.	Kick	
1. Jones, Byron	9	-	2		11			
2. Frazier, Kavon	8	-	3		11	1-0		
3. Smith, Keith	7	-	3		10	2-0		
4. Wilber, Kyle	6	-	4		10	1-0		
5. Heath, Jeff	5	-	3		8	1-0		
6. Wilson, Damien	6	-	1		7			
7. Smith, Rod	5	-	0		5			
8. March-Lillard, Jus	tin 2	-	3		5			
9. Brown, Anthony	3	-	0		3	1-0		
10. Hanna, James	2	-	0		2			
Woods, Xavier	2	-	0		2	0-1		
12. Lenoir, Lance	1	-	0		1			
Lewis, Jourdan	1	-	0		1			
14. Ladouceur, L.P	0	-	1		1	0-1		
Swaim, Geoff	0	-	1		1			
16. Benwikere, Bené.						0-1		

2018 UNOFFICIAL DALLAS COWBOYS DEPTH CHART

OFFENSE										
WR – LT – LG – RG – RT – TE – WR – WR – QB – RB – FB –	17Allen Hurns13Michael Gallup77Tyron Smith75Cameron Fleming52Connor Williams73Joe Looney72Travis Frederick73Joe Looney70Zack Martin79Parker Ehinger71La'el Collins75Cameron Fleming87Geoff Swaim89Blake Jarwin8080Rico Gathers86Dalton Schultz11Cole Beasley10Tavon Austin83Terrance Williams15Deonte Thompson4Dak Prescott7Cooper Rush34Jamize Olawale45Rod Smith									
DEFENSE										
DE – DT – DE – SLB – MLB – WLB – CB – CB – CB – CB – SS – FS –	90DeMarcus Lawrence94Randy Gregory92Dorance Armstrong56Datone Jones96Maliek Collins93Daniel Ross99Antwaun Woods93Daniel Ross53Daniel Ross98Tyrone Crawford97Taco Charlton59Chris Covington57Damien Wilson53Justin March-Lillard59Chris Covington54Jaylon Smith55Leighton Vander Esch59Chris Covington50Sean Lee48Joe Thomas54Chris Covington24Chidobe Awuzie57Jourdan Lewis53Jourdan Lewis31Byron Jones27Jourdan Lewis20Ibraheim Campbell25Xavier Woods23Tyree Robinson20Ibraheim Campbell									
SPECIAL TEAMS										
P – K – LS – H – KOR – PR –	6 Chris Jones 2 Brett Maher 2 Brett Maher 91 Louis Philippe Ladouceur 6 Chris Jones 15 Deonte Thompson 27 15 Deonte Thompson 27 Jourdan Lewis 10 Tavon Austin 11 Cole Beasley									

PRONUNCIATION GUIDE

DORANCE Armstrong	DOOR-intz	Louis-Philippe LADOUCEUR	LAH-doo-sahr
CHIDOBE AWUZIE	CHID-oh-bay ah-WOOZ-yay	Brett MAHER	MAH-her
IBRAHEIM Campbell	EE-bruh-heem	Justin March-LILLARD	LIL-erd
Parker Ehinger	EN-grr	JAMIZE OLAWALE	juh-MAZE oh-la-WALLY
LA'EL Collins	luhEL	TYREE Robinson	tie-REE
KAVON Frazier	KAY-von	MARQUEZ White	MAR-kwez
DATONE Jones	DAY-tone	XAVIER Woods	ECK-zay-vee-er

COACHING STAFF

Head Coach: Jason Garrett

Assistants: Paul Alexander (offensive line), Ken Amato (defensive asst.) Brett Bech (strength and conditioning), Ben Bloom linebackers), Gary Brown (running backs), Stephen Brown (offensive asst.), Doug Colman (asst. special teams), Marc Colombo (asst. offensive line), Judd Garrett (dir. advance scouting), Greg Jackson (safeties), Sanjay Lal (wide receivers), Leon Lett (defensive tackles), Scott Linehan (offensive coordinator), Rod Marinelli (defensive coordinator/defensive line), Kellen Moore (quarterbacks), Doug Nussmeier (tight ends), Keith O'Quinn (special teams coordinator), Markus Paul (strength and conditioning), Kris Richard (passing game coordinator/defensive backs), Kendall Smith (asst. strength and conditioning), Kyle Valero (asst. wide receivers), Mike Woicik (director of strength and conditioning).

DALLAS COWBOYS 2018 ALPHABETICAL ROSTER (As of Sept. 4)

					(As of Sept. 4	+)		
NO	NAME	POS	HGT	WGT	BIRTH- DATE	NFL EXP	COLLEGE	HIGH SCHOOL HOMETOWN
92	Armstrong, Dorance	DE	6-4	255	6/10/97	R	Kansas	Houston, Texas
10	Austin, Tavon	WR	5-8	180	3/15/90	6	West Virginia	Baltimore, Md.
24	Awuzie, Chidobe	CB	6-0	202	5/24/95	2	Colorado	San Jose, Calif.
11	Beasley, Cole	WR	5-8	180	4/26/89	7	Southern Methodist	Little Elm, Texas
30	Brown, Anthony	CB	5-11	196	12/15/93	3	Purdue	Tampa, Fla.
20	Campbell, Ibraheim	S	5-11	208	5/13/92	4	Northwestern	Philadelphia, Pa.
97	Charlton, Taco	ΡE	6-6	275	11/7/94	2	Michigan	Pickerington, Ohio
71 96	Collins, La'el	T DT	6-4 6-2	323 308	7/26/93 4/8/95	4 3	Louisiana State Nebraska	Baton Rouge, La.
90 59	Collins, Maliek Covington, Chris	LB	6-2	245	4/8/95 1/3/96	R	Indiana	Kansas City, Mo. Chicago, III.
98	Crawford, Tyrone	DL	6-4	285	11/22/89	7	Boise State	Windsor, Ontario
79	Ehinger, Parker	G	6-6	310	12/30/92	3	Cincinnati	Rockford, Mich.
21	Elliott, Ezekiel	ŘВ	6-0	228	7/22/95	3	Ohio State	St. Louis, Mo.
75	Fleming, Cameron	T	6-5	320	9/3/92	5	Stanford	Fort Hood, Texas
35	Frazier, Kavon	S	6-0	223	8/11/94	3	Central Michigan	Grand Rapids, Mich.
72	Frederick, Travis	C	6-4	320	3/18/91	6	Wisconsin	Sharon, Wis.
13	Gallup, Michael	WR	6-1	205	3/4/96	R	Colorado State	Monroe, Ga.
80	Gathers, Rico	TE	6-6	282	1/7/94	2	Baylor	Reserve, La.
94	Gregory, Randy	DE	6-5	242	11/23/92	2	Nebraska	Jacksonville, Fla.
38	Heath, Jeff	S	6-1	212	5/14/91	6	Saginaw Valley State	Lake Orion, Mich.
17 89	Hurns, Allen	WR TE	6-1 6-5	208 260	11/12/91 7/16/94	5 2	Miami Oklahoma State	Miami, Fla.
69 31	Jarwin, Blake Jones, Byron	CB	6-5 6-1	200	9/26/92	2 4	Connecticut	Tuttle, Okla. New Britain, Conn.
6	Jones, Chris	P	6-0	200	7/21/89	7	Carson Newman	Rome, Ga.
56	Jones, Datone	DE	6-4	285	7/24/90	6	UCLA	Los Angeles, Calif.
91	Ladouceur, Louis-Philippe		6-5	256	3/13/81	14	California	Pointe-Claire, Quebec
90	Lawrence, DeMarcus	DE	6-3	265	4/28/92	5	Boise State	Aiken, S.C.
50	Lee, Sean	LB	6-2	245	7/22/86	9	Penn State	Pittsburgh, Pa.
27	Lewis, Jourdan	CB	5-10	195	8/31/95	2	Michigan	Detroit, Mich.
73	Looney, Joe	С	6-3	315	8/31/90	6	Wake Forest	Lake Worth, Fla.
2	Maher, Brett	K	6-0	180	11/21/89	1	Nebraska	Kearney, Neb.
53	March-Lillard, Justin	LB	5-11	228	7/5/93	4	Akron	Danville, III.
70	Martin, Zack	G	6-4	315	11/20/90	5	Notre Dame	Indianapolis, Ind.
49	Olawale, Jamize	FB	6-1 6-2	242	4/17/89	7	North Texas	Long Beach, Calif.
<u>4</u> 61	Prescott, Dak Redmond, Adam	QB C	6-6	<u>235</u> 300	7/29/93 5/19/93	<u>3</u> 1	Mississippi State Harvard	Haughton, La. Strongsville, Ohio
23	Robinson, Tyree	s	6-2	215	4/14/94	R	Oregon	San Diego, Calif.
93	Ross, Daniel	DT	6-4	300	3/5/93	2	N.E. Mississippi C.C.	Louisville, Ky.
7	Rush, Cooper	QB	6-3	225	11/21/93	2	Central Michigan	Charlotte, Mich.
86	Schultz, Dalton	TE	6-5	260	7/11/96	R	Stanford	South Jordan, Utah
54	Smith, Jaylon	LB	6-2	245	6/14/95	2	Notre Dame	Fort Wayne, Ind.
45	Smith, Rod	RB	6-3	235	1/10/92	4	Ohio State	Joplin, Mo.
77	Smith, Tyron	<u>T</u>	6-5	320	12/12/90	8	Southern California	Moreno Valley, Calif.
87	Swaim, Geoff	TE	6-4	260	9/16/93	4	Texas	Chico, Calif.
48	Thomas, Joe	LB	6-1	232	5/6/91	4	South Carolina State	Blackville, S.C.
15	Thompson, Deonte	WR	6-0	209	2/14/89	7	Florida Reise State	Belle Glade, Fla.
55 3	Vander Esch, Leighton White, Mike	LB QB	6-4 6-5	255 220	2/8/96 3/25/95	R R	Boise State Western Kentucky	Riggins, Idaho Pembroke Pines, Fla.
52	Williams, Connor	G	6-5	310	5/12/97	R	Texas	Coppell, Texas
83	Williams, Terrance	ŴR	6-2	210	9/18/89	6	Baylor	Dallas, Texas
57	Wilson, Damien	LB	6-0	245	5/28/93	4	Minnesota	Gloster, Miss.
99	Woods, Antwaun	DT	6-1	312	1/3/93	1	Southern California	Los Angeles, Calif.
25	Woods, Xavier	S	5-11	205	7/26/95	2	Louisiana Tech	Monroe, La.
	TICE SQUAD							
18	Anderson, Dres	WR	6-2	190	7/20/92	1	Utah	Riverside, Calif.
63	Campos, Jake	T	6-7	310	10/18/94	R	Iowa State	West Des Moines, Iowa
46	Chunn, Jordan	RB	6-0	230	1/2/95	R	Troy Orogon State	Gurley, Ala.
34 14	Decoud, Treston Lenoir Jr., Lance	CB WR	6-3 6-0	210 210	8/1/93 2/9/95	2 1	Oregon State Western Illinois	Covington, La. Chicago, III.
32	Olumba, Donovan	CB	6-0 6-2	205	2/9/95 9/26/95	R	Portland State	Tucson, Ariz.
41	Queiro, Kyle	LB	6-2	205	12/18/94	R	Northwestern	Verona, N.J.
36	Scarbrough, Bo	RB	6-1	235	9/29/94	R	Alabama	Northport, Ala.
48	Wichmann, Cody	G	6-5	325	3/2/92	3	Fresno State	Mariposa, Calif.
	•							
	RVE/SUSPENDED							
95	Irving, David	DL	6-7	290	8/18/93	4	Iowa State	San Jacinto, Calif.
RESE	RVE/INJURED							
85	Brown, Noah	WR	6-2	225	1/6/96	2	Ohio State	Flanders, N.J.
60	Martin, Marcus	G	6-3	330	11/29/93	5	Southern California	Los Angeles, Calif.
28	Showers, Jameill	S	6-2	223	9/6/91	1	Texas-El Paso	Killeen, Texas
16	Wilson, Cedrick	ŴR	6-2	195	11/20/95	R	Boise State	Memphis, Tenn.

DALLAS COWBOYS 2018 NUMERICAL ROSTER (As of Sept. 4)

					(As of S	Sept. 4)			
NO	NAME	POS	HGT	WGT	AGE	NFL EXP	COLLEGE	HOW ACQ	2018 GP-GS-DNP-IA
2	Brett Maher	<u>K</u>	6-0	180	28	1	Nebraska	FA-'18	
3	Mike White	QB	6-5	220	23	R	Western Kentucky	D5-'18	
4	Dak Prescott	QB	6-2	235	25	3	Mississippi State	D4b-'16	
<u>6</u>	Chris Jones	P	6-0	205	29	7	Carson Newman	FA-'11	
7	Cooper Rush		6-3	225	24	2	Central Michigan	FA-'17	
10	Tavon Austin	WR	5-8 5-8	180	28	6	West Virginia	T(LAR)-'18	
11 13	Cole Beasley Michael Gallup	WR WR	о-о 6-1	180 205	29 22	7 R	Southern Methodist Colorado State	FÀ-'12 D3-'18	
15	Deonte Thompson	WR	6-0	205	29	7	Florida	FA-'18	
17	Allen Hurns	WR	6-1	203	26	5	Miami	FA-'18	
20	Ibraheim Campbell	S	5-11	210	26	4	Northwestern	W(Hou)-'18	
21	Ezekiel Elliott	ŘВ	6-0	228	23	3	Ohio State	D1-'16	
23	Tyree Robinson	S	6-2	215	24	R	Oregon	FA-'18	
24	Chidobe Awuzie	CB	6-0	202	23	2	Colorado	D2-'17	
25	Xavier Woods	S	5-11	205	23	2	Louisiana Tech	D6a-'17	
27	Jourdan Lewis	CB	5-10	195	23	2	Michigan	D3-'17	
30 31	Anthony Brown Byron Jones	CB CB	5-11 6-1	196 200	24 25	3 4	Purdue Connecticut	D6a-'16 D1-'15	
35	Kavon Frazier	S	6-0	200	23	3	Central Michigan	D6b-'16	
38	Jeff Heath	S	6-1	212	27	6	Saginaw Valley State		
45	Rod Smith	RB	6-3	235	26	4	Ohio State	FA-'15	
48	Joe Thomas	LB	6-1	232	27	4	South Carolina State		
49	Jamize Olawale	FB	6-1	242	29	7	North Texas	T(Oak)-'18	
50	Sean Lee	LB	6-2	245	32	9	Penn State	D2-'10	
52	Connor Williams	G	6-5	310	21	R	Texas	D2-'18	
53	Justin March-Lillard	LB	5-11	228	25	4	Akron	FA-'17	
54	Jaylon Smith	LB	6-2	245	23	2	Notre Dame	D2-'16	
55 56	Leighton Vander Esch Datone Jones	LB DE	6-4 6-4	255 285	22 28	R 6	Boise State UCLA	D1-'18 FA-'17	
57	Damien Wilson	LB	6-0	265	20 25	4	Minnesota	D4-'15	
59	Chris Covington	LB	6-2	245	22	R	Indiana	D6a-'18	
61	Adam Redmond	Ĉ	6-6	300	25	1	Harvard	W(Buf)-'18	
70	Zack Martin	G	6-4	315	27	5	Notre Dame	D1-'14	
71	La'el Collins	Т	6-4	323	25	4	Louisiana State	FA-'15	
72	Travis Frederick	C	6-4	320	27	6	Wisconsin	D1-'13	
73	Joe Looney	Ç	6-3	315	28	6	Wake Forest	UFA(Ten)-'16	
75 77	Cameron Fleming	T T	6-5 6-5	320 320	26 27	5 8	Stanford Southern California	UFA(NE)-'18 D1-'11	
79	Tyron Smith Parker Ehinger	G	6-6	320	25	3	Cincinnati	T(KC)-'18	
80	Rico Gathers	TE	6-6	282	24	2	Baylor	D6d-'16	
83	Terrance Williams	WR	6-2	210	28	6	Baylor	D3a-'13	
86	Dalton Schultz	TE	6-5	260	22	R	Stanford	D4b-'18	
87	Geoff Swaim	TE	6-4	260	24	4	Texas	D7c-'15	
89	Blake Jarwin	TE	6-5	260	24	2	Oklahoma State	FA-'17	
90	DeMarcus Lawrence	DE	6-3	265	26	5	Boise State	D2-'14	
91	Louis-Philippe Ladouce		6-5	256	37	14	California	FA-'05	
92 93	Dorance Armstrong Daniel Ross	DE DT	6-4 6-4	255 300	21 25	R 2	Kansas N.E. Mississippi C.C.	D4a-'18	
93 94	Randy Gregory	DE	6-5	242	25	2	Nebraska	D2-'16	
96	Maliek Collins	DT	6-2	308	23	3	Nebraska	D3-'16	
97	Taco Charlton	DE	6-6	275	23	2	Michigan	D1-'17	
98	Tyrone Crawford	DL	6-4	285	28	7	Boise State	D3-'12	
99	Antwaun Woods	DT	6-1	312	25	1	Southern California	FA-'18	
14	TICE SQUAD Lance Lenoir Jr.	WR	6-0	210	23	1	Western Illinois	FA-'17	
14	Dres Anderson	WR	6-0 6-2	190	23 26	1	Utah	FA-17 FA-'18	
32	Donovan Olumba	CB	6-2	205	20	Ŕ	Portland State	FA-'18	
34	Treston Decoud	CB	6-3	210	25	2	Oregon State	FA-'18	
36	Bo Scarbrough	RB	6-1	235	23	R	Alabama	FA-'18	
41	Kyle Queiro	LB	6-2	230	23	R	Northwestern	FA-'18	
46	Jordan Chunn	RB	6-0	230	23	R	Troy	FA-'18	
48	Cody Wichmann	G	6-5	325	26	3	Fresno State	FA-'18	
63	Jake Campos	Т	6-7	310	23	R	Iowa State	FA-'18	
	RVE/SUSPENDED	DI	0.7	000	05	4			
95	David Irving	DL	6-7	290	25	4	Iowa State	PS(KC)-'15	
RESE	RVE/INJURED								
16	Cedrick Wilson	WR	6-2	195	22	R	Boise State	D6b-'18	
28	Jameill Showers	S	6-2	223	26	1	Texas-El Paso	FA-'15	
60	Marcus Martin	G	6-3	330	24	5	Southern California	UFA(Cle)-'18	
85	Noah Brown	WR	6-2	225	22	2	Ohio State	D7b-'17	

DALLAS COWBOYS 2018 POSITIONAL ROSTER (as of Sept.4, 2018)

	(as of Sept.4, 2016)						
NO NAME	POS	HGT	WGT	AGE	NFL EXP	COLLEGE	HOW ACQ
Quarterback (3) 3 Mike White 4 Dak Prescott 7 Cooper Rush	QB QB QB	6-5 6-2 6-3	220 235 225	23 25 24	R 3 2	Western Kentucky Mississippi State Central Michigan	D5-'18 D4b-'16 FA-'17
Running Back (3) 21 Ezekiel Elliott 45 Rod Smith 49 Jamize Olawale	RB RB FB	6-0 6-3 6-1	228 235 242	23 26 29	3 4 7	Ohio State Ohio State North Texas	D1-'16 FA-'15 T(Oak)-'18
Wide Receiver (6)10 Tavon Austin11 Cole Beasley13 Michael Gallup15 Deonte Thompson17 Allen Hurns83 Terrance Williams	WR WR WR WR WR	5-8 5-8 6-1 6-0 6-1 6-2	180 180 205 209 208 210	28 29 22 29 26 28	6 7 R 7 5 6	West Virginia Southern Methodist Colorado State Florida Miami Baylor	T(LAR)-'18 FA-'12 D3-'18 FA-'18 FA-'18 D3a-'13
Tight End (4)80Rico Gathers86Dalton Schultz87Geoff Swaim89Blake Jarwin	TE TE TE TE	6-6 6-5 6-4 6-5	282 260 260 260	24 22 24 24	2 R 4 2	Baylor Stanford Texas Oklahoma State	D6d-'16 D4b-'18 D7c-'15 FA-'17
Offensive Line (9) 52 Connor Williams 61 Adam Redmond 70 Zack Martin 71 La'el Collins 72 Travis Frederick 73 Joe Looney 75 Cameron Fleming 77 Tyron Smith 79 Parker Ehinger	G C G T C C T T G	6-5 6-6 6-4 6-4 6-3 6-5 6-5 6-5 6-6	310 300 315 323 320 315 320 320 320 310	21 25 27 25 27 28 26 27 25	R 1 5 4 6 6 5 8 3	Texas Harvard Notre Dame Louisiana State Wisconsin Wake Forest Stanford Southern California Cincinnati	D2-'18 W(Buf)-'18 D1-'14 FA-'15 D1-'13 UFA(Ten)-'16 UFA(NE)-'18 D1-'11 T(KC)-'18
Defensive Line (9) 56 Datone Jones 90 DeMarcus Lawrence 92 Dorance Armstrong 93 Daniel Ross 94 Randy Gregory 96 Maliek Collins 97 Taco Charlton 98 Tyrone Crawford 99 Antwaun Woods	DT DE DT DE DT DE DL DL DT	6-4 6-3 6-4 6-5 6-2 6-6 6-4 6-1	285 265 255 300 242 308 275 285 312	28 26 21 25 25 23 23 28 28 25	65 R 2 2 3 2 7 1	UCLA Boise State Kansas N.E. Mississippi C.C. Nebraska Nebraska Michigan Boise State Southern California	FA-'17 D2-'14 D4a-'18 PS(KC)-'17 D2-'16 D3-'16 D1-'17 D3-'12 FA-'18
Linebackers (7) 48 Joe Thomas 50 Sean Lee 53 Justin March-Lillard 54 Jaylon Smith 55 Leighton Vander Esch 57 Damien Wilson 59 Chris Covington	LB LB LB LB LB LB LB	6-1 6-2 6-0 6-2 6-4 6-0 6-2	232 245 228 245 255 245 245	27 32 25 23 22 25 24	4 9 4 2 R 4 R	South Carolina State Penn State Akron Notre Dame Boise State Minnesota Indiana	FA-'18 D2-'10 FA-'17 D2-'16 D1-'18 D4-'15 D6a-'18
Defensive Backs (9)20Ibraheim Campbell23Tyree Robinson24Chidobe Awuzie25Xavier Woods27Jourdan Lewis30Anthony Brown31Byron Jones35Kavon Frazier38Jeff Heath	S S C B S C B C B C B S S	5-11 6-2 6-0 5-11 5-10 5-11 6-1 6-0 6-1	210 215 202 205 195 196 200 223 212	26 24 23 23 23 24 25 24 27	4 R 2 2 2 3 4 3 6	Northwestern Oregon Colorado Louisiana Tech Michigan Purdue Connecticut Central Michigan Saginaw Valley State	W(Hou)-'18 FA-'18 D2-'17 D6a-'17 D3-'17 D6a-'16 D1-'15 D6b-'16 FA-'13
Specialists (3) 2 Brett Maher 6 Chris Jones 91 Louis-Philippe Ladouceur	K P LS	6-0 6-0 6-5	180 205 256	28 29 37	1 7 14	Nebraska Carson Newman California	FA-'18 FA-'11 FA-'05

2018 TRANSACTIONS BY DATE

- Jan. 1 Signed Brian Brown, K.D. Cannon, Jarron Jones, Jameill Showers, Joe Vellano, Marquez White and Trey Williams to the Reserve/Future list. Signed Marqueston Huff to the Reserve/Future list. Jan. 10. Feb. 8.... March 5. March 7. .Signed Jason Thompson. .Designated DeMarcus Lawrence franchise player. Waived Benson Mayowa and Joe Vellano March 8... March 12. ..Signed DeMarcus Lawrence. ..Re-signed Brian Price. March 14 Tendered David Irving March 17 March 19 .Waived Orlando Scandrick. Re-signed L.P. Ladouceur. March 20 Traded for Jamize Olawale March 22 March 24 Signed Joe Thomas and Deonte Thompson. Signed Allen Hurns. March 26 .Re-signed Joe Looney. Signed Cameron Fleming and Marcus Martin. April 4 April 9 Signed Brett Maher and waived Brian Brown. Signed Kony Ealy. April 13 .Released Dez Bryant. April 16 April 20 Signed Scott Daly. Placed James Hanna on Reserve/Retired and executed fifth-year option on Byron Jones. Drafted Leighton Vander Esch. Drafted Connor Williams and Michael Gallup. Drafted Dorance Armstrong, Dalton Schultz, Mike White, Chris Covington, Cedrick Wilson and Bo Scarbrough. Acquired Tavon Austin in a trade with the April 26 April 27 April 28 L.A. Rams for a 2018 sixth round selection. Acquired Jihad Ward in a trade with Oakland for Ryan Swizter. April 30 Signed Dustin Stanton May 4 .Placed Jason Witten on Reserve/Retired. ... Waived Jason Willen on Reserve/Retired. ...Waived Jason Thompson. Signed Jake Campos, Jordan Chunn, Malik Earl, James Hearns, Bryce Johnson, Kam Kelly, Joel Lanning, Austin Larkin, Mar-chie Murdock, Donovan Olumba, DeQuinton Osborne, Kyle Queiro, Jay Robertson, Tyree Robinson, Ed Shockley, Dalton Sturm, Charvarius Ward and David Wells. Signed the following draft picks Dorance Armstrong, Chris Covington, Bo Scarbrough, Dalton Schultz, Leighton Vander Esch, Mike White, Connor Williams and Cedrick Wilson. ...Waived Jarron Jones. Signed Damien Mama. Signed draft pick Michael Gallup. ...Waived Maliek Earl and Ed Shockley. Signed Eric Pinkins May 11. May 21 May 25 May 29 May 30 Signed Eric Pinkins Waived DeQuinton Osborne and Jay Robertson. Signed Zack Martin to a six-year contract extension through 2024 June 14 Placed David Irving on Reserve/DNR. Placed Maliek Collins on Active/PUP. Placed Kavon Frazier and Randy Gregory on Active/NFI. Randy Gregory passed physical. Placed Cedrick Wilson. Signed Ricky Jeune. Kavon Frazier passed physical. Waived James Hearns and Trey Williams. Signed Korren Kirven and Joby Saint Fleur. July 25. Aug. 1. Aug. 3 Bryce Johnson waived/left squad. Re-signed Trey Williams. Maliek Collins passed physical. Placed Marcus Martin on Reserve/Injured and waived/injured Marchie Murdock. Signed Jacob Alsadek and Darren Car-Aug. 4... Aug. 5... Aug. 14 rington
- Aug. 15.
- Aug. 21. Aug. 22.
- Aug. 28.
- rington. .Waived Joby Saint Fleur. Signed Dres Anderson. .Placed Jameill Showers on Reserve/Injured and Waived/Injured Richard Ash. Signed Caraun Reid and Dominick Sanders. .Waived Jacob Alsadek and Dalton Sturm. Signed Jeron Johnson and Jacob Ohnesorge. .Waived Ricky Jeune and waived/injured Dustin Stanton. Signed Kyle Bosch, Matt Diaz and Korren Kirven. .Acquired Parker Ehinger in a trade with Kansas City for Charvarius Ward. .Waived Dres Anderson, Dan Bailey, Kyle Bosch, Jake Campos, K.D. Cannon, Darren Carrington, Jordan Chunn, Scott Daly, Matt Diaz, Kony Ealy, Chaz Green, Darius Jackson, Jeron Johnson, Tre'von Johnson, Kameron Kelly, Joel Lanning, Austin Larkin, Lance Lenoir, Damien Mama, Mekale McKay, Lewis Neal, Jacob Ohnesorge, Donovan Olumba, Eric Pinkins, Kyle Queiro, Caraun Reid, Dominick Sanders, Bo Scarbrough, Charles Tapper, Duke Thomas, Deonte Thompson, Jihad Ward, David Wells and Marquez White. Waived/Injured Marqueton Huff and Trey Williams. Waived Kadegen Edwards and Brian Price. Claimed Ibraheim Campbell and Adam Redmond off waivers. Signed Dres Anderson, Jake Campos, Jordan Aug. 31.... Sept. 1.
- Sept. 3......Placed Noah Brown on Reserve/Injured. Signed Deonte Thompson. Signed Treston Decoud and Cody Wichmann to the practice squad. Sept. 4......Released Charles Tapper from the practice squad.

2018 TRANSACTIONS BY PLAYER

ALSADEK, Jacob - G 8/14.....Signed 8/22 8/22.....Waived ANDERSON, Dres - WR 8/15.....Signed 9/1.....Waived ARMSTRONG, Dorance - DE 4/28......Drafted in the fourth round 5/11.....Signed_ ASH, Richard - DT 8/21......Waived/Injured AUSTIN, Tavon - RB 4/28.....Acquired in a trade with L.A. Rams BAILEY, Dan - K Vd. Woired 9/1......Waived BOSCH, Kyle - G 8/28.....Signed 9/1.....Waived BROWN, Brian - WR 1/1.....Signed to Reserve/Future 4/4.....Waived BROWN, Noah - WR 9/3.....Placed on Reserve/Injured BRYANT, Dez - WR CAMPBELL, Ibraheim - S 9/2.....Claimed off Waivers (Houston) CAMPOS, Jake - T Signed 5/11.....Signed 9/1.....Waived Valved 9/2......Signed to practice squad CANNON, K.D. - WR 1/1.....Signed to Reserve/Future 9/1.....Waived CARRINGTON, Darren- WR 8/14....Signed 9/1.....Waived CHUNN, Jordan - RB CHUNN, Jordan - RB 5/11......Signed 9/1.....Waived 9/2....Signed to practice squad COLLINS, Maliek - DT 7/25......Placed on Active/PUP 8/13.....Passed physical COVINGTON, Chris - LB 4/28......Drafted in the sixth round 5/11.....Signed 5/11....Signed DALY, Scott - LS 4/16.....Signed 9/1.....Waived DECOUD, Treston - DB 9/4.....Signed to the practice squad DIAZ, Matthew - T 8/28....Signed 9/1.....Waived EALY, Kony - DE 4/9....Signed 9/1....Waived EARL, Malik - WR 5/11.....Signed 5/25.....Waived FLEMING, Cameron - T 3/26.....Signed FRAZIER, Kavon - DB 7/25.....Placed on Active/NFI GALLUP, Michael - WR 4/27......Drafted in the third round 5/21.....Signed GREEN, Chaz - G/T GREEORY, Chaz - G/1 9/1......Waived GREGORY, Randy - DE 7/25......Placed on Active/NFI 8/1.....Passed physical HANNA, James - TE 4/20......Placed on Reserve/Retired HEARNS, James - DE 5/11 Singled 5/11....Signed 8/3.....Waived HUFF, Marqueston - S 1/10.....Signed to Reserve/Future 9/1.....Waived/Injured 9/1.....Waived/Ir HURNS, Allen - WR 3/24.....Signed IRVING, David - DL 3/14.......Tendered (second round) 7/25......Placed on Reserve/DNR

JACKSON, Darius - RB 5/30.....Śigned 9/1.....Waived 9/1......Signed to practice squad 9/2.....Signed with Green Bay JEUNE, Ricky - WR 8/28.....Waived JOHNSON, Bryce - T 5/11.....Signed 8/3.....Waived/Left Squad 8/3.....Valved, Ec. JOHNSON, Jeron - S 8/22.....Signed 9/1.....Waived JOHNSON, Tre'von - LB 9/1......Waived JONES, Byron - CB 4/20......Exercised fifth-year option JONES, Jarron - T 1/1......Signed to Reserve/Future 5/21......Waived 5/21......Waived KELLY, Kam - DB 5/11.....Signed 9/1....Waived KIRVEN, KORREN - T AIRVEN, KORKEN - 1 8/3.....Passed physical LADOUCEUR, L.P. - LS 3/19......Re-signed LANNING, Joel - LB 5/11.....Signed 9/1.....Waived 9/1.....Waived LARKIN, Austin - DE 5/11....Signed 9/1.....Waived LAWRENCE, DeMarcus - DE 3/5.....Designated franchise player 3/8.....Signed LENOIR, Lance - WR 4/4.....Signed MAMA, Damien - G 5/21.....Signed 9/1.....Waived MARTIN, Marcus - C 3/26.....Signed 8/14.....Placed on Reserve/Injured MARTIN, Zack - G 6/14......Signed a six-year contract extension MAYOWA, Benson - DE 3/7......Waived McKAY, Mekale - WR 5/30.....Signed 9/1.....Waived MURDOCK, Marchie - WR 5/11.....Signed 8/14.....Waived/Injured NEAL, Lewis - DL 9/1.....Waived OHNESORGE, Jacob - C 8/22.....Signed 9/1.....Waived OLAWALE, Jamize - FB 3/20......Acquired in a trade with Oakland OLUMBA, Donovan - DB 5/11.....Signed 9/1.....Waived 9/2.....Signed to practice squad OSBORNE, DeQuinton - DT 5/11.....Signed 5/30.....Waived PINKINS, Eric - DB 5/29.....Signed 9/1.....Waived PRICE, Brian - DT 3/12.....Re-signed 9/2.....Waived QUEIRO, Kyle - LB 5/11....Signed 9/1....Waived 9/2.....Signed to practice squad REDMOND, Adam - C 9/2.....Claimed off waivers (Buffalo) REID, Caraun - DT 8/21.....Signed 9/1.....Waived ROBERTSON, Jay - G 5/11.....Signed 5/25.....Waived

ROBINSON, Tyree - DB 5/11.....Signed SAINT FLEUR, Joby - DE 8/3.....Signed 8/15.....Waived 8/15......Waived SANDERS, Dominick - S 8/20......Signed 9/1......Waived SCANDRICK, Orlando - CB 3/17.....Waived SCARBROUGH, Bo - RB 4/28......Drafted in the seventh round 5/11......Signed 9/1.....Waived 9/1.....Waived 9/3.....Signed to practice squad SCHULTZ, Dalton - TE 4/28.....Drafted in the fourth round 5/11.....Signed SHOCKLEY, Ed - LB 5/11.....Signed 5/25.....Waived SHOWERS, Jameill - S 1/1.....Signed to Reserve/Future 8/20......Placed on Reserve/Injured 8/20......Placed on Reserve/ STANTON, Dustin, G 4/30.....Signed 8/28....Waived/Injured STURM, Dalton - QB 5/11.....Signed 8/22....Waived SWITZER, Ryan - WR 4/28.....Traded to Oakland TAPPER, Charles - DE 9/1.....Waived 9/2.....Signed to practice s 9/2..... .Signed to practice squad .Released 9/4THOMAS, Duke - CB 9/1......Waived THOMAS, Joe - LB 3/22.....Signed THOMPSON, Deonte - WR 3/22......Signed 9/1......Waived 9/3.....Signed THOMPSON, Jason - S 2/8.....Signed 5/11.....Waived VANDER ESCH, Leighton - LB 4/26......Drafted in the first round VELLANO, Joe - DT 1/1......Signed to Reserve/Future 3/7......Waived 3//......Waived WARD, Charvarius - DB 5/11.....Signed 8/31......Traded to Kansas City WARD, Jihad - DT 4/28.....Acquired in a trade with Oakland 9/1.....Waived WELLS, David - TE 5/11.....Signed 9/1.....Waived WHITE, Marquez - CB 1/1.....Signed to Reserve/Future 9/1.....Waived WHITE, Mike - QB 4/28.....Drafted in the fifth round 4/27......Drafted in the second roun 5/11......Signed WILLIAMS, Trey - RB 1/1.....Signed to Reserve/Future 8/3.....Waived 8/5.....Re-signed 9/1.....Waived/Injured WILSON, Cedrick - WR 4/28....Drafted in the sixth round 5/11.....Signed WITTEN, Jason - TE 5/4.....Placed on Reserve/Retired 5/4.....Placed on Reserve/Retired WOODS, Antuan - NT 5/30.....Signed