

RELEASE

ONE COWBOYS WAY 🛧 FRISCO, TEXAS 75034 🛧 P:972.497.4959 ★ WWW.DALLASCOWBOYS.COM

Regular Season Game #5 - Sunday, October 6, 2024 DALLAS COWBOYS AT PITTSBURGH STEELERS ACRISURE STADIUM - PITTSBURGH, Pa. - 7:20 P.M. (CDT)



NBC SPORTS/NBC 5 DFW

PxP: Mike Tirico Analyst: Cris Collinsworth Sideline: Melissa Stark



KRLD-FM 105.3 THE FAN

PxP: **Brad Sham** Babe Laufenberg Analyst: Sideline: Kristi Scales



KMVK-FM 107.5

PxP: Victor Villalba Analyst: Luis Perez



COMPASS MEDIA

PxP: Kevin Ray Analyst: Steve Beuerlein



PxP: Ryan Radtke Analyst: Mike Golic

COWBOYS PR ON TWITTER

The official Twitter account of the Dallas Cowboys Public Relations team (@DallasCowboysPR) will provide pertinent stats, information, transactions, game updates and more throughout the week and on gamedays. Follow us for the most up-to-date info related to the Cowboys organization.



QUICK FACTS:

Dallas Cowboys (2-2)

PITTSBURGH STEELERS (3-1)



Regular Season Series Record: Dallas leads the series 16-14

Last Meeting:

Pittsburgh 24, @ Dallas 19, Nov. 8, 2020

Last Meeting in Pittsburgh:

Dallas 35, Pittsburgh 30, Nov. 13, 2016

Last Cowboys Win:

Dallas 35, @ Pittsburgh 30, Nov. 13, 2016

Series Streak:

Dallas has won two of the last three meetings.

		tcarper@dallascowboys.net sagulnek@dallascowboys.net
		saguinek@dallascowboys.net
		bhermesmeyer@dallascowboys.net
		slittlejohn@dallascowboys.net
		kjsmith@dallascowboys.net
		erobbins@dallascowboys.net
Whitney Faulkner9	972-497-4955	wfaulkner@dallascowboys.net
Allie Christmann9	972-497-4259	achristmann@dallascowboys.net

PUBLIC RELATIONS CONTACTS

BY THE NUMBERS

Against the N.Y. Giants last week, the Cowboys allowed 26 rushing yards. It was the fewest allowed by Dallas allowed that few rushing yards in a game since Week 2, 2015 (seven against Philadelphia).

CeeDee Lamb has recorded at least four receptions in 37 consecutive games, the third-longest such streak in NFL history and behind only Michael Thomas (43 games) and Julio Jones (38 games).

In Week Four at the N.Y. Giants, Dak Prescott completed 81.5% of his passes, the eighth game since 2021 where he completed at least 80.0% of his pass attempts, the most in the NFL during that span.

THIS WEEK'S SCHEDULE

Wednesday, Oct. 2

11:30 a.m. Coach McCarthy press conference 12:20 p.m. First portion of practice open to media 1:50 p.m. Locker room open

Thursday, Oct. 3

11:10 a.m. Coach McCarthy press conference 12:05 p.m. First portion of practice open to media 2:05 p.m. Locker room open

Friday, Oct. 4

12:30 p.m. Coach McCarthy conference call

Saturday, Oct. 5

No availability - Team travel to Pittsburgh

Sunday, Oct. 6

7:20 p.m. Kickoff at the Pittsburgh Steelers

DALLAS COWBOYS OMG

The Dallas Cowboys website can be found at www.NFLOMG.com Please follow the link and click on the Cowboys logo to access the team's page.

The Cowboys site contains the complete 2024 Media Guide, all weekly game notes and packets, player bios and rosters, Cowboys staff information and bios, weekly flip cards, a game tracker, all team and individual records and statistics, historical information, daily press releases and much more.

username: cowboysguest password: cowboys2024

TABLE OF CONTENTS Radio and TV broadcast info 1 Dallas Cowboys media schedule...... 1 Dallas Cowboys OMG info......1 Cowboys PR contact info......1 Mike McCarthy Facts and Figures 4 Mike McCarthy coaching record 5 Head coach bios5 A Championship Tradition8 Pro Bowl Numbers 8 Dak Prescott 9-12 Jake Ferguson......15 Trevon Diggs/DaRon Bland......16 GxG Elevations40 Non-Media Guide Bios......41-58 2024 Bio Updates 59-70

\star 2024 TEAM CAPTAINS \star

The Dallas Cowboys select three team captains weekly throughout the season, as chosen by the team prior to that week's game. Below are the captains from each week of the 2024 season:

2024 Dallas Cowboys Captains

Week 1 - at Cleveland	-
OffenseDak Prescott	-
DefenseDeMarcus Lawrence	ڊ
Special TeamsC.J. Goodwin	١

Week 3 - v	s. Baltimore
Offense	Tyler Smith
Defense	Micah Parsons
Special Teams	Israel Mukuamu

ooyo ouptumo				
Week 2 - vs.	New Orleans			
Offense	. CeeDee Lamb			
Defense	Jourdan Lewis			
Special Teams	. Markquese Bell			

Week 4 - at I	N.Y. Giants
Offense	Zack Martin
Defense	Donovan Wilson
Special Teams	Trent Sieg

★ NFC EAST STANDINGS ★							
Team W L	T	Home	Road	Div.	Con.	PF	PA
Washington3 1	0	1-0	2-1	1-0	2-1	121	102
Dallas2 2	0	0-2	2-0	1-0	1-1	97	104
Philadelphia2 2	0	1-1	1-1	0-0	2-2	86	96
New York1 3	0	0-2	1-1	0-2	0-3	60	84

2024 DALLAS COWBOYS SCHEDULE

DATE	REGULAR SEASON (TV)	KICKOFF
Sun., Sept. 8	@ Cleveland Browns (FOX)	W, 33-17
Sun., Sept. 15	NEW ORLEANS SAINTS (FOX)	L, 19-44
Sun., Sept. 22	BALTIMORE RAVENS (FOX)	L, 25-28
Thurs., Sept. 26	@ New York Giants (Prime Video)	W, 20-15
Sun., Oct. 5	@ Pittsburgh Steelers (NBC)*	7:20 p.m.
Sun., Oct. 13	DETROIT LIONS (FOX)	3:25 p.m.
Sun., Oct. 20	BYE	
Sun., Oct. 27	@ San Francisco 49ers (NBC)*	7:20 p.m.
Sun., Nov. 3	@ Atlanta Falcons (FOX)	Noon
Sun., Nov. 10	PHILADELPHIA EAGLES (CBS)	3:25 p.m.
Mon., Nov. 18	HOUSTON TEXANS (ESPN)	7:15 p.m.
Sun., Nov. 24	@ Washington Commanders (FOX)	Noon
Thurs., Nov. 28	NEW YORK GIANTS (FOX)	3:30 p.m.
Mon., Dec. 9	CINCINNATI BENGALS (ESPN)*	7:15 p.m.
Sun., Dec. 15	@ Carolina Panthers (FOX)	Noon
Sun., Dec. 22	TAMPA BAY BUCCANEERS (NBC)*	7:20 p.m.
Sun., Dec. 29	@ Philadelphia Eagles (FOX)	3:25 p.m.
Jan. 4/5	WASHINGTON COMMANDERS	TBD

Home Games in BOLD

Game times and television broadcasts are subject to change * Select Prime Time games subject to change, Week 18 TBD

★ UNIFORM MATCHUP ★

Below is this week's uniform matchup between the Dallas Cowboys at Pittsburgh Steelers:













@dallascowboys /dallascowboys

@dallascowboys





\star What to watch for in week 4 \star

4

DAK PRESCOTT

- * Against the N.Y. Giants (9/26) last week, Dak Prescott finished with an 81.5 completion percentage and a 125.5 passer rating, marking his sixth career game with at least an 80.0% completion rate and a 120.0 passer rating, matching Tony Romo for the most games reaching those marks in franchise history.
- * In Week Four at the N.Y. Giants, Prescott completed 81.5% of his pass attempts, the eighth game since 2021 where he completed at least 80.0% of his attempts, the most in the NFL during that span.

EZEKIEL ELLIOTT

Ezekiel Elliott needs 15 yards on the ground to reach 9,000 rushing yards in his career.

- * In Dallas' most recent trip to Pittsburgh (2016), Elliott recorded his first career game with 200-plus scrimmage yards, which included a game-winning 32-yard touchdown run and a career-long 83-yard touchdown reception in the 35-30 win. Pittsburgh has allowed just one player to reach 200-plus scrimmage yards since that game, (Dalvin Cook, 2021).
- * Elliott needs three touchdown rushes to tie Tony Dorsett (72) for the second-most rushing touchdowns in franchise history.

17

BRANDON AUBREY

- Brandon Aubrey has made three field goals from 60-plus yards in his career, one-of-four kickers in NFL history with at least three 60-yard makes. With a 60-yard field goal against the Steelers, Aubrey would join former Cowboy Brett Maher as the only kickers in NFL history to make at least four 60-yard field goals.
- Aubrey's career 94.1 field goal percentage is the second-highest field goal percentage in NFL history through 21 career games, trailing only Cameron Dicker (94.9%).

CEEDEE LAMB

88

- CeeDee Lamb has recorded at least four receptions in 37 consecutive games. With four receptions on Sunday, Lamb would tie Julio Jones (38 games) for the second-longest streak in NFL history with four-plus catches. Michael Thomas (43 games) has the longest such streak.
- * Both of Lamb's touchdown receptions in 2024 have come from 50-plus yards. Since 2023, Lamb has three touchdown catches from over 50 yards, third in the NFL over that span behind Tyreek Hill (five) and Ja'Marr Chase (four).
- Lamb has recorded 11 straight games with four-plus receptions and 50-plus receiving yards dating back to last season, the longest active stretch among wide receivers. With four catches and 50 receiving yards on Sunday, he would be the first player in Cowboys history to produce an 12-game streak four-plus receptions and 50-plus receiving yards.

DALLAS COWBOYS



- The Steelers and Cowboys have played only six games since they met in Super Bowl XXX (three wins each), with the last five matchups being decided by seven-or-fewer points. Pittsburgh has generated at least one double-digit win against every team except Dallas since 2000.
- * Sunday will mark the Dallas Cowboys NFL-high 80th appearance on NBC's *Sunday Night Football*, well ahead of the second place New England Patriots who have appeared in 57 NBC SNF games. The Pittsburgh Steelers have appeared in 56 Sunday Night games, third-most in the NFL.
- * With a win on Sunday night, Head Coach Mike McCarthy would record his 170th career win, which would tie Pete Carroll, Tom Coughlin and Mike Shanahan for 15th all-time.

MIKE McCARTHY

Head Coach

Baker University
Head Coach: 18th Year • NFL: 31st Year • Cowboys: 5th Year



★ WINNING HEAD COACH ★

The Dallas Cowboys named Mike McCarthy the ninth head coach in franchise history on Jan. 5, 2020. Along with 13 years of head coaching experience and 13 additional years as an assistant coach in the NFL, McCarthy came to Dallas with a 125-77-2 regular season coaching record - all with the Green Bay Packers (2006-18).

After a 44-27 record in four seasons with Dallas, he owns the third-most wins (18th all-time) and sixth-highest winning percentage (.618) among qualifying active NFL coaches. His teams have qualified for the postseason 12 times, won six NFC North Division titles and two NFC East titles, made four NFC Championship Game appearances and took home a Super Bowl XLV championship.

Most Regular Season Wins by Active Head Coach Coach **Years** Won Loss Tied Pct Andy Reid...... 1999-2024 262 144 .645 101 Mike Tomlin 2007-2024 176 2 .634 Mike McCarthy 2006-2024 169 104 .618 Sean Payton...... 2006-2024 162 100 0 .618 John Harbaugh...... 2008-2024 0 101 .616

\star 2024 ASSISTANT COACHES \star

Booth (B); Sideline (S) OFFENSE

Jeff Blasko (B) Ramon Chinyoung Sr. (S)	Offensive CoordinatorRun Game Coord./Running BacksAsst. Offensive Line/Quality Control
	Asst. Quarterbacks/Game Management
Evan Harrington (S)	Offensive Asst./Minority Fellowship
Chase Haslett (B)	Pass Game Specialist
Robert Prince (S)	Pass Game Coordinator/Wide Receivers
	Offensive Asst./Quality Control
Eric Simonelli (S)	Head Coach Asst./Quality Control
	Offensive Line
	Quarterbacks
	Tight Ends

	DEFENSE
Mike Zimmer (S)	Defensive Coordinator
Greg Ellis (B)	Asst. Defensive Line/Quality Control
Cristian Garcia (B)	. Asst. Defensive Backs/Quality Control
Paul Guenther (S)	Defensive Run Game Coordinator
Al Harris (S)	Asst. Head Coach/Defensive Backs
	Safeties
Scott McCurley (S)	Linebackers
Darian Thompson (B)	Asst. Linebackers/Quality Control
Jeff Zgonina (S)	Defensive Line

DEFENCE

SPECIAL TEAMS

John Fassel (S)		. Special Team	s Coordinator
	(S)		

STRENGTH AND CONDITIONING/OPERATIONS

Harold Nash Jr. (S)	Strength and Conditioning Coordinator
Cedric Smith (S)	Asst. Strength and Conditioning
Kendall Smith (S)	Asst. Strength and Conditioning
Braylon Tatum (S)	Markus Paul Strength and Conditioning Intern
Justin Rudd (S)(Coaching Operations Manager/Football Analytics

\star TOP OF THE LINE \star

In 2024 Mike McCarthy's Cowboys rank at the top of the league in several key categories:

4th

Passing Yards-Per-Game (255.5)

T-4th

Giveaways (three)

10th

Turnover Differential (+1)

\star McCarthy's record when... \star

Below is a look at Mike McCarthy's head coaching record under several different circumstances:

Regular season 169-104-2 Postseason 11-11 Overall 180-115-2 Regular	Post
September 38-22-1 October 44-20 November 33-37-1 December 48-21 January 6-4 February	10-11 1-0
Playing at home	5-5 6-6 2-2 4-1
Thursday 16-8 Saturday 4-1 Sunday 138-84-2 Monday 11-10 Tuesday 0-1	3-2 7-9 1-0
Playing against the NFC East	5-2 5-9 1-0
Playing on grass surface	8-7 3-4
Post Bye 12-5 Post Bye Home 5-1 Post Bye Road 7-4	
When scoring 30-plus points	7-3 5-2 10-2

\star McCarthy's head coaching record and coaching experience \star

	Regular Season						Postseason		
Year	Team W	Ľ	Т	Pct.	Result	W	L	Pct.	Result
2006	Green Bay 8	8	0	.500	2nd NFC North				
2007	Green Bay 13	3	0	.813	1st NFC North	1	1	.500	NFC Championship Game
2008	Green Bay6	10	0	.375	3rd NFC North				
2009	Green Bay11	5	0	.688	2nd NFC North	0	1	.000	Wild Card Game
2010	Green Bay 10	6	0	.625	2nd NFC North	4	0	1.000	Super Bowl XLV
2011	Green Bay 15	1	0	.938	1st NFC North	0	1	.000	Divisional Game
2012	Green Bay11	5	0	.688	1st NFC North	1	1	.500	Divisional Game
2013	Green Bay 8	7	1	.531	1st NFC North	0	1	.000	Wild Card Game
2014	Green Bay 12	4	0	.750	1st NFC North	1	1	.500	NFC Championship Game
2015	Green Bay 10	6	0	.625	2nd NFC North	1	1	.500	Divisional Game
2016	Green Bay 10	6	0	.625	1st NFC North	2	1	.667	NFC Championship Game
2017	Green Bay 7	9	0	.438	3rd NFC North				
2018	Green Bay 4	7	1	.375					
2020	Dallas6	10	0	.375	3rd NFC East				
2021	Dallas12	5	0	.714	1st NFC East	0	1	.000	Wild Card Game
2022	Dallas12	5	0	.714	2nd NFC East	1	1	.500	Divisional Game
2023	Dallas12	5	0	.714	1st NFC East	0	1	.000	Wild Card Game
2024	Dallas2	2	0	.500		0	0	.000	
Total	s 169	104	2	.618		11	11	.500	

Year	Position, Team
1987-88	Graduate Assistant, Fort Hays State
1989-91	Graduate Assistant, Pittsburgh
1992	Wide Receivers, Pittsburgh
1993-94	Offensive Quality Control, Kansas City Chiefs
1995-98	Quarterbacks, Kansas City Chiefs
1999	Quarterbacks, Green Bay Packers
2000-04	Offensive Coordinator, New Orleans Saints
2005	Offensive Coordinator, San Francisco 49ers
2006-18	Head Coach, Green Bay Packers
2020-24	Head Coach, Dallas Cowboys

Jacksonville	2	2	0	0.500
Kansas City	2	2	0	0.500
LA Chargers	5	0	0	1.000
LA Rams	7	3	0	0.700
Las Vegas	3	1	0	0.750
Miami	3	2	0	0.600
Minnesota	18	9	2	0.667
New England	3	3	0	0.500
New Orleans	3	5	0	0.375
N.Y. Giants	12	3	0	0.800
N.Y. Jets	3	1	0	0.750
Philadelphia	9	5	0	0.643
Pittsburgh	0	4	0	0.000
San Francisco	6	3	0	0.667
Seattle	6	5	0	0.545
Tampa Bay	3	4	0	0.429
Tennessee	2	2	0	0.500
Washington	7	6	0	0.538
Totals	169	104	2	0.618

McCarthy vs. NFL (Reg. Season)

3 0

2 0

1 0

0

0

2 0

0

0

PCT

0.375

0.556

0.400

0.400

0.625

0.731

0.600

0.800

0.625

0.500

0.741

0.000

0.750

0.500

WLT

3 5 0

5 4 0

2 3

5 3 0

19

3

5 3 0

2 2 0

20

0 1 0

Team

Arizona

Atlanta

Buffalo

Carolina

Chicago

Cincinnati

Cleveland

Dallas

Denver

Detroit

Green Bay

Indianapolis

Houston

Baltimore

★ HEAD COACHES ★

MIKE McCARTHY (169-104-2, 18th Year, 44-27 with Dallas)

The Dallas Cowboys named Mike McCarthy the ninth head coach in franchise history on Jan. 8, 2020, and he has led the franchise to three consecutive playoff appearances for the first time since 1991-96. He also won 12 games in each of the last three seasons, the first time Dallas posted three consecutive 12-win seasons since 1993-95. The Cowboys 38 regular season wins since 2021 are tied for the second-most in the NFL during the last three-plus years, trailing only Kansas City (41).

McCarthy is in his 18th year as a head coach - 13 with Green Bay and four with Dallas - along with 13 years as an assistant coach in the NFL, including six as an offensive coordinator.

As a head coach, McCarthy has racked up a 169-104-2 regular season coaching record, and he owns the third-most wins (18th all-time) among active NFL coaches. His teams have qualified for the postseason 12 times, won six NFC North Division titles, two NFC East titles, made four NFC Championship Game appearances and took home a Super Bowl XLV championship held at AT&T Stadium in Arlington, Texas, following the 2010 NFL season.

In 2023 McCarthy led the charges of a team that finished 12-5 for the third straight season. En route to the team's third straight playoff berth, the Dallas offense led the league in points-per-game (29.9) while the Cowboys finished with a +10 turnover differential for the third consecutive season. During his time in Green Bay, McCarthy was known as a prolific offensive mind and the primary play-caller for the Packers. McCarthy's offense finished fourth in the NFL in total offense and third in points-per-game through his 14-year stint with the club.

McCarthy is only the fourth head coach in NFL history to lead a single franchise to eight-or-more consecutive playoff appearances, joining Tom Landry, Chuck Noll and Bill Belichick. Those eight appearances from 2009-16 were more than the rest of the NFC North Division combined over that span (Minnesota, three; Detroit, three; Chicago, one).

McCarthy's nine playoff appearances overall are the most by a Packers coach since the NFL postseason began in 1933, and he guided the Packers to a franchise-record fourth consecutive division title in 2014. With the victory over Dallas in the 2016 playoffs, McCarthy surpassed Vince Lombardi and Mike Holmgren for the most playoff victories in team history (10).

MIKE TOMLIN (176-101-2, 18th Year)

The Pittsburgh Steelers hired Mike Tomlin as the 16th head coach in franchise history on Jan. 22, 2007, passing the torch of a storied franchise to a leader that prides his squad on toughness and grit

In his 18th season with the Steelers, Tomlin has seven AFC North titles, 11 postseason appearances, two AFC championships and one Super Bowl title. With his 27-23 defeat of Arizona in Super Bowl XLIII, Tomlin was the second-youngest coach to win a Super Bowl at 36 years old - Sean McVay was the youngest. With the championship coming in his second year at the helm, Tomlin became the fastest to win a Super Bowl in franchise history and the ninth in NFL history to win a title in his first two years.

In Tomlin's other Super Bowl appearance, Super Bowl XLV, the Steelers fell to Mike McCarthy's Green Bay Packers 25-31 at AT&T Stadium in Arlington, Texas.

The Hampton, Va. native has yet to endure a losing season as a head coach. Tomlin's 176-101-2 regular season record is the third-best record in the NFL since he took over the Steelers in 2007. His 176 regular season victories are the second-most among active NFL head coaches and tied for 11th in league history. Tomlin is the only head coach in NFL history to begin a head coaching tenure with at least 17 consecutive non-losing seasons.

Tomlin led the Steelers to a 10-7 campaign in 2023, marking Pittsburgh's 10th 10-win season under his tenure. The Steelers faced eight 2023 playoff teams over the course of the regular season, claiming five victories.

Under Tomlin, Pittsburgh has posted a top-10 defense 11 times in 17 seasons and ranks near the top of the league in 2024. This season, the Steelers are second in points per game (13.3) and third in rushing defense (86.8).

Before his arrival in Pittsburgh, Tomlin was the Minnesota Vikings defensive coordinator for the 2006 season. Under Tomlin's leadership, Minnesota ranked eighth in total defense and first against the run. Tomlin also spent time as a defensive backs coach at Tampa Bay, where he helped the Buccaneers capture their first Super Bowl

PLAYER HIGHLIGHTS VS. PIT

Trevon Diggs – Made seven tackles in his last game against the Steelers as a rookie in 2020.

Ezekiel Elliott – In three career games - two with Dallas and one with New England - tallied 233 rushing yards on 61 carries and four total touchdowns (two rushing, two receiving). As a rookie in 2016 at Pittsburgh, had 114 rushing yards and 95 receiving yards with two touchdowns, including a career-long 83-yard touchdown catch and a game-winning 32-yard touchdown run.

Eric Kendricks - Registered 20 tackles, a sack, one quarterback pressure and two tackles for loss across two games against Pittsburgh with Minnesota in 2017 and 2021.

CeeDee Lamb - Caught four passes for 71 yards and one touchdown during his rookie campaign against the Steelers.

Dak Prescott - Completed 22-of-32 passes (68.8%) for 319 yards and two touchdowns with no interceptions in his only meeting with the Steelers as a rookie in 2016. Did not play against Pittsburgh in 2020 due to an ankle injury.

2024 STAT COMPARISON \star

(league ranking)					
	Cowboys	<u>Steelers</u>			
Record	2-2	3-1			
Scoring Avg. (NFL rank)	24.3 (11t)	18.8 (22t)			
Opp. Scoring Avg. (NFL rank)		13.3 (2)			
Total Off. (NFL rank)	330.8 (13)	317.8 (17)			
Rushing Off. (NFL rank)	75.3 (32)	128.5 (10)			
Passing Off. (NFL rank)		189.3 (22)			
Total Def. (NFL rank)		261.3 (4)			
Rushing Def. (NFL rank)		86.8 (4) ´			
Passing Def. (NFL rank)	209.5 (20)	174.5 (7t)			
Kickoff Return Avg	26.6 (13)	13.0 (32) [°]			
Punt Return Avg	19.2 (2)	10.3 (11t)			
Turnover Margin		+2 (6t)			
Penalties		28 (11t)			
Penalty Yards		206 (17)			

DALLAS VS. AFC \star

The Dallas Cowboys record against opponents in the AFC is 114-91 since the NFL merger in 1970, tied for the second-most wins and second-best win percentage (.556) by an NFC club. This is Dallas' second game against the AFC in 2024:

-C - Sir	<u>nce NFL Merge</u>	r
Т	Win%	
0	.547	
3	.566	
0	.556	
0	.510	
0	.510	
	T 0	0 .547 3 .566 0 .556 0 .510

Seattle has 194 wins against AFC since 1970, but the team was a member of the AFC from 1977-2001.

THE NORTH FACE \star

By virtue of the NFL schedule, the Dallas Cowboys face the AFC North this season. All time, Dallas holds a 43-44 record against teams from the AFC North - the only division in which Dallas does not having a winning record against. The Cowboys are 1-1 against the AFC North in 2024 and have won three of the last four against the division.

Below is a look at Dallas' all-time record and current streaks against the AFC North:

Dallas vs. AFC North - Reg + Postseason Curront

Team	W	L	Т	Win%	Streak	
Cincinnati	10	4	0	.714	W5	
Pittsburgh	17	16	0	.515	L1	
Cleveland	15	18	0	.438	W1	
Baltimore	1	6	0	.143	L2	
Div. Totals	43	44	0	.494	L1	_

SERIES HISTORY

Dallas and Pittsburgh have squared off 33 times, including postseason, with the Cowboys leading the series 17-16. Dallas also faced Pittsburgh in three Super Bowls, holding a 1-2 record in those games:

		Dal				Dal	
Date	Loc.	W/L	Score	Date	Loc.	W/L	Score
9/24/60	Dal	L	28-35	1/8/76*	Mia	L	17-21
9/17/61	Dal	W	27-24	11/20/77	Pit	L	13-28
11/12/61	Pit	L	7-37	1/21/79**	Mia	L	31-3
9/23/62	Dal	L	28-30	10/28/79	Pit	L	3-14
10/21/62	Pit	W	42-27	9/13/82	Dal	L	28-36
10/27/63	Pit	L	21-27	10/13/85	Dal	W	27-13
12/8/63	Dal	L	19-24	9/4/88	Pit	L	21-24
9/27/64	Pit	L	17-23	11/28/91	Dal	W	20-10
12/13/64	Dal	W	17-14	9/4/94	Pit	W	26-9
10/31/65	Pit	L	13-22	1/28/96\$	Ari	W	27-17
11/14/65	Dal	W	24-17	8/31/97	Pit	W	37-7
10/30/66	Dal	W	52-21	10/17/04	Dal	L	20-24
11/20/66	Pit	W	20-7	12/7/08	Pit	L	13-20
10/22/67	Pit	W	24-21	12/16/12	Dal	W	27-24
12/8/68	Dal	W	28-7	11/13/16	Pit	W	35-30
12/7/69	Pit	W	10-7	11/8/20	Dal	L	19-24
10/8/72	Dal	W	17-13			_	
1		_		-			

*Super Bowl X **Super Bowl XIII \$SuperBowl XXX

INSIDE THE SERIES HISTORY

The series between the Dallas Cowboys and Pittsburgh Steelers has been around since Week 1 of Dallas' first season in 1960.

In the 33 games of the series there have been:

- Sixteen games decided by less than a touchdown
- Twelve games decided by double digits
 Four games decided by three-or-more touchdowns
- A seven-game winning streak by Dallas
- A five-game winning streak by Pittsburgh A 31-point win by Dallas (10/30/66) largest series victory
- A 30-point loss by Dallas (11/12/61) biggest series loss
- 52 points scored by Dallas (10/30/66) most points of the
- Three Super Bowl matchups (Super Bowls X, XIII, and XXX)
- Six season-opening games, including each of the first two seasons of the Cowboys existence.
- A 9-6 record in Dallas and 7-8 record in Pittsburgh.

PRIMETIME COWBOYS *

Dallas was 5-1 in primetime bouts in 2023, the most primetime wins among all NFL teams. After last week's Thursday night win at the N.Y. Giants, Dallas is 1-0 in primetime games in 2024

Since 2021, the Cowboys are 14-4 in primetime games, the most primetime wins and tied for the highest primetime winning percentage (.778) during that span:

Winning Percentage in Primetime Games - NFL 2021-24

leam	W	L	Win%
Dallas	14	4	.778
Detroit	7	2	.778
Baltimore	11	4	.733
Kansas City	13	5	.722
Buffalo		6	.684

Sunday will mark the Cowboys NFL-high 80th appearance on NBC's Sunday Night Football, well ahead of the second place New England Patriots, who have appeared in 57 NBC SNF

Forty-two of the Cowboys prior 58 NBC SNF appearances have averaged at least 20 million viewers - also an NFL-high and the Cowboys own a 31-27 record in those 58 games.

\star Home is where the TDS are \star

Dak Prescott has proven to be one of the top quarterbacks in the league when playing at home. Since he entered the league in 2016, Prescott's 140 total touchdowns (121 passing, 19 rushing) at AT&T Stadium are the most combined passing and rushing touchdowns at home during that span:

Passing and Rushing Touchdowns at Home - NFL Since 2016

Player	Gms	PassTD	RushTD	TotTD
Dak Prescott	60	121	19	140
Russell Wilson	60	124	7	131
Tom Brady	54	118	6	124
Kirk Cousins		117	7	124
Aaron Rodgers	55	116	7	123
Josh Allen	50	91	27	118

Overall, Dallas has scored 135 touchdowns in 35 games at home versus 92 touchdowns in 36 games on the road since 2020. Dallas' 135 home touchdowns lead the NFL over that span:

Overall Touchdowns at Home Since 2020 - NFL

Team	Games	TD	TD/G	Pts/G
Dallas	35	135	3.86	32.6
Buffalo	36	130	3.61	30.1
Detroit	36	121	3.36	27.7
Philadelphia	35	110	3.14	26.5
Green Bay		110	3.14	26.1

★ HOME COOKING ★

Since AT&T Stadium opened in 2009, Dallas has posted a 74-49 regular season record at home. Since Head Coach Mike McCarthy arrived in 2020, the Cowboys have utilized their home field advantage, going 25-10 at AT&T Stadium, tied for the fourth-most home wins in the NFL since 2020:

NFL Team Home Wins Since 2020

Team	Games	W	L	Т	Win %
Buffalo	36	29	7	0	.806
Kansas City	36	27	9	0	.750
Green Bay	35	26	9	0	.743
Dallas		25	10	0	.735
Miami	37	25	12	0	.676

\star POINT MEN AT HOME \star

Dallas lit up the 175-foot scoreboard at AT&T Stadium in 2023, as it led the NFL with 37.4 points-per-game at home. The Cowboys scored 299 total points at home, a single-season franchise record and the fifth-most home points in a single NFL regular season.

Since Head Coach Mike McCarthy arrived in 2020, Dallas is averaging 32.6 points-per-game at home, most in the NFL during that span:

Points-Per-Game at Home - NFL 2020-24

Team	PPG	Team Baltimore	PPG
Dallas	32.6	Baltimore	26.7
Buffalo	30.1	Philadelphia	26.5
Detroit	27.7	Green Bay	26.1



★ AT&T STADIUM RECORD...

The Dallas Cowboys are in their 16th regular season calling AT&T Stadium home. Dallas' first game at the venue was on Sept. 20, 2009 - a 31-33 loss to the N.Y. Giants. The club's first win came a week later with a 21-7 decision over Carolina.

came a week later with a 21-7 decision over Carolina.

Dallas was 8-0 at AT&T Stadium in 2023, and before losing to New Orleans in Week 2 of 2024, they held a 16-game win streak at home, the second-longest home win streak in franchise history (18 from 1979-81). Dallas joined the New England Patriots as the only teams since 2000 to win at least 16 straight regular season home games. Below is a breakdown of the club's record at AT&T Stadium:

Regular seasonPostseason Overall	3-3		
September October	Regular	Po	st
November December January	20-16 18-9	3-	-3
Playing at noon Playing at 3:30 Playing in prime time	24-11 28-24 22-14	1- 2-	
Thursday Saturday Sunday Monday	2-2 59-34 4-5	2- 1-	-0 -3
Fully closed stadium Fully open stadium Roof open, doors closed Roof closed, doors open	50-30 12-11 2-5 10-3	3-	-3
Playing against the NFC EastPlaying against the NFC (non-NFC East Playing against the AFC	30-15 st)26-19 18-14	1- 2-	
Atlanta	sota1 ingland1 orleans2 iants10 ets1	L 1 1 3 5 1 6 1 1	Pct .500 .500 .400 .667 .500 .600

Dallas finished 2023 with an 8-0 record at AT&T Stadium in 2023. It marked just the fourth time in franchise history that Dallas went undefeated at home, joining the 1980, 1981 and 1969 teams.

.500

.833

.000

1.000

1.000

1.000

.500

.000

.800

.667

1.000

Ŏ

San Francisco...1

Seattle.....3

Tampa Bay......3

Tennessee0

Washington.....11

Detroit1

Green Bay.....0

Philadelphia1

Seattle.....1

San Francisco...0

Postseason

Undefeated Seasons at Home – Dallas Cowboys Consec. Home

Season	Wins	Wins	Record	
2023	8	8	8-0	
1981	8	8	8-0	
1980	8	8	8-0	
1969	6	4	6-0-1	

400.6

Cleveland.....1

Denver0

Detroit5

Green Bay.....0

Houston2

Indianapolis.....2

Jacksonville1

Kansas City......1

LA Chargers.....0

LA Rams4 Las Vegas2 Miami2

Dallas' offense has averaged 400.6 yardsper-game at AT&T Stadium since 2020, most in the NFL. The Cowboys ha

The Cowboys have intercercepted 39 passes at home since 2020, most in the NFL.

281.1

.500

.600

.750

.000

.733

1.000

1.000

.000

.000

2

ō

Ŏ

ing 281.1 passing yards-per-game at home since 2020, first in the NFL.

igstar the dallas cowboys - a championship tradition igstar

SUPER BOWL CHAMPIONSHIPS

New England Patriots	6
Pittsburgh Steelers	6
DALLAS COWBOYS	
San Francisco 49ers	5
Green Bay Packers	4
New York Giants	4
Denver Broncos	3
Kansas City Chiefs	3
Oakland Raiders	
Washington Commanders .	3

POSTSEASON GAMES

DALLAS COWBOYS.	67
Pittsburgh Steelers	64
Green Bay Packers	63
San Francisco 49ers	62
New England Patriots	59
StL/LA Rams	
Minnesota Vikings	52

SUPER BOWL APPEARANCES

New England Patriots	
DALLAS COWBOYS	8
Pittsburgh Steelers	8
Denver Broncos	8
San Francisco 49ers	8
Kansas City Chiefs	6
Green Bay Packers	5
Miami Dolphins	5
New York Giants	
Oakland Raiders	5
Washington Commanders	5

CONSEC. POSTSEASON APPEARANCES

New England Patriots (2009-19)1
DALLAS COWBOYS (1975-83)
Indianapolis Colts (2002-10) 9
DALLAS COWBOYS (1966-73)
Pittsburgh Steelers (1972-79)8
Los Angeles Rams (1973-80) 8
San Francisco 49ers (1983-90)8

POSTSEASON VICTORIES

38
37
37
. 36
36
26
25
25
25

CONSECUTIVE WINNING SEASONS

DALLAS COWBOYS (1966-85)	
New England Patriots (2001-19)	19
Oakland Raiders (1965-80)	16
San Francisco 49ers (1983-98).	16
Chicago Bears (1930-44)	15
Green Bay Packers (1934-47)	14

POSTSEASON APPEARANCES

DALLAS COWBOYS 3	36
Green Bay Packers	
Pittsburgh Steelers	34
New York Giants	33
Cle./StL/LA Rams	32
Minnesota Vikings	31
Philadelphia Eagles	
Indianapolis Colts	29
San Francisco 49ers	
New England Patriots	28
Chicago Bears	27

ALL-TIME REGULAR SEASON WINNING %

DALLAS COWBOYS	0.576
Green Bay Packers	0.571
Baltimore Ravens	0.568
Chicago Bears	0.556
New England Patriots.	0.554
Miami Dolphins	0.553
Kansas City Chiefs	0.550

	46 SONS OR-BE	OF ETTER	POSTS	36 SEASON RANCES	DIVIS TITI	SION	NI CHAM GAME		SHIP	NF CHAMPIC	C	SUPER CHAMPIO	BOWL
1965 1966 1967 1968 1969 1970 1971 1972 1973 1974 1975 1976 1977 1978 1979 1980	1982 1983 1984 1985 1991 1992 1993 1994 1995 1998 1999 2003 2005 2006 2007 2008	2009 2011 2012 2013 2014 2016 2017 2018 2019 2021 2022 2023	1966 1967 1968 1969 1970 1971 1972 1973 1975 1976 1977 1978 1979 1980 1981 1982 1983	1991 1992 1993 1994 1995 1996 1998 1999 2003 2006 2007 2009 2014 2016 2018 2021 2022 2023	1966 1967 1968 1969 1970 1971 1973 1976 1977 1978 1979 1981 1985	1992 1993 1994 1995 1996 1998 2007 2009 2014 2016 2018 2021 2023	1966 1967 1970 1971 1972 1973	1975 1977 1978 1980 1981 1982	1992 1993 1994 1995	1970 1971 1975 1977 1978	1992 1993 1995	1971 1977	1992 1993 1995



★ PRO BOWL COWBOYS ★

Over the last decade, Dallas has selected 15 players in the NFL Draft that have gone on to make at least one Pro Bowl - the most in the NFL over that span. Baltimore has selected the second-most with 12 Pro Bowl draft picks since 2014. Since 1989 Dallas has sent 61 different players to the Pro Bowl, and of those, Dallas drafted 43.

COWBOYS PRO BOWL DRAFT PICKS SINCE 2014 (BY YEAR DRAFTED)

2014: Zack Martin (9)*

2014: DeMarcus Lawrence (4)

2015: Byron Jones (1)*

2016: Dak Prescott (3)

2016: Ezekiel Elliott (3)*

2016: Jaylon Smith (1)

2018: Leighton Vander Esch (1)*

2019: Tony Pollard (1)

*First round picks



2020: Tyler Biadasz (1)

2020: Trevon Diggs (2) 2020: CeeDee Lamb (3)*

2020: GeeDee Lamb (3)* 2021: Micah Parsons (3)*

2021: Mican Parsons (3 2022: DaRon Bland (1)

2022: Jake Ferguson (1)

2022: Tyler Smith (1)*

DAK PRESCOTT NOTES



All-Time Ranks - Cowboys QBs

1st 2nd 3rd

- Completion Pct. (66.9%)

- Passing Touchdowns (208)

- Passing Yards (30,531)

- Attempts (4,022) - Completions (2,691)

- Total Wins (75)

★ 30K CLUB ★

In Week Three against Baltimore (9/22), Dak Prescott surpassed 30,000 career passing yards. Prescott has the eighthmost passing yards in an NFL player's first 118 career games:

Most Passing Yards in First 118 Career Games NFL History

Player, Team	PassYds
Matthew Stafford, Det	32,764
Dan Marino, Mia	31,224
Kurt Warner, StL	31,106
Kirk Cousins, Was/Min	30,806
Peyton Manning, Ind	30,756
Jared Goff, LAR/Det	
Matt Ryan, Atl	30,565
Dak Prescott, Dal	

★ COMPLETE CONTROL ★

Dak Prescott led the league with a 69.5 completion percentage in 2023. In Week Four at the New York Giants (9/26), Prescott completed 81.5% of his pass attempts, the eighth game since 2021 where he completed at least 80.0% of his attempts, the most in the NFL since the 2021 season:

Games with 80.0% Completion Percentage - NFL 2021-24			
	Player, Team Games		
Dak Prescott, Dal 8	Lamar Jackson, Bal5		
Tua Tagovailoa, Mia 6	Joe Burrow, Cin5		
Kyler Murray, Ari5			

★ PRESSURE IS PRIVELEGE ★

When opponents bring five-or-more pass rushers in 2024, Dak Prescott has completed 58.1% of his passes for 209 yards and two touchdowns, a 103.6 passer rating against the blitz that ranks third in the NFL, per *Pro Football Focus*:

Passer Rating Against the Blitz - NFL 2024

			Comp%	TD	INT	Rtng
Jayden Daniels, Was	11	17	64.7%	2	0	122.4
C.J. Stroud, Hou		34	64.7%	1	0	107.5
Dak Prescott, Dal	18	31	58.1%	2	0	103.6
Brock Purdy, SF	22	39	56.4%	3	0	101.7

Prescott's 58.1 completion percentage against the blitz in 2024 is also sixth in the NFL. He led the league in completion percentage against the blitz in 2023 (60.1%).

★ DAK TO THE FUTURE ★

Now in his ninth pro season, Dak Prescott ranks first in completion percentage (66.9%), second in passing touchowns (208), third in completions (2,691), attempts (4,022), passing yards (30,531) and fourth in wins (75) in team history:

Dallas Cowboys All-Time QB Chart

WINS AS STARTER	PASSING YARDS
Troy Aikman 94	Tony Romo 34,183
Dogger Ctoubach 05	
Roger Staubach 85	Troy Aikman32,942
Tony Romo 78	Dak Prescott30,531
Dak Prescott 75	Roger Staubach22,700
Danny White62	Danny White21,959
Daring Wille02	Daility Willie21,939
ATTEMPTS	PASSING TOUCHDOWNS
_	
Troy Aikman4,715	Tony Romo 247
Tony Romo 4,335	Dak Prescott 208
Dak Prescott 4,022	Troy Aikman165
Roger Staubach 2,958	Danny White 155
	Darry Ctaubach 150
Danny White2,950	Roger Staubach 153
COMPLETIONS	COMPLETION PCT
Troy Aikman2,898	Dak Prescott 66.9%
Tony Romo 2,829	Tony Romo65.3%
Dak Prescott 2,691	Troy Aikman61.5%
Danny White	Danny White59.7%
Roger Staubach 1,685	Roger Staubach57.0%

\star LEADING THE CHARGE \star

Over the last four seasons, the Cowboys are scoring 27.4 offensive points-per-game when Dak Prescott is under center, second-most in the NFL by any quarterback with 25-or-more starts since 2021:

Offensive Points-Per-Game With Starting Quarterback NFL - 2021-24

QB, Team	GS	PPG
Brock Purdy, SF	25	29.0
Dak Prescott, Dal	49	27.4
Josh Allen, Buf		26.9
Lamar Jackson, Bal	44	25.4
Patrick Mahomes, KC	54	25.4



According to NFL's Next Gen Stats, Dak Prescott led all players in Week 4 in completion percentage above expectation (+14.7%). Jayden Daniels had the second-highest at +11.8%.

DAK PRESCOTT NOTES, CONT.

DAK'S RECORD WHEN... *

Since taking over as Dallas' starting quarterback in 2016, Dak Prescott has compiled a 75-43 regular season record in 118 career starts, and he is 2-5 in the postseason. Below is a look at Prescott's record under several different circumstances:

Playing at home:Playing on the road:	Regular 43-17	Post 1-3 1-2
Playing on the road:		1-2
Playing outdoors:	35-26	1-2
Playing against the NFC East:Playing against the NFC (non-NFC East) Playing against the AFC:	33-8): 25-19 17-16	2-5
Playing on Thursday: Playing on Saturday. Playing on Sunday: Playing on Sunday night	3-0	1-1 0-4
Playing on Monday night:	5-1	1-0
Playing on artificial turf:Playing on natural grass:	58-28 17-15	1-3 1-2
Offense totals over 400 yards: Throws for over 300 yards: Throws for 200-299 yards: Attempts 30 passes-or-more	17-10 44-19	1-2 1-2 1-3 2-5
Throws only one touchdown:	47-18 : 55-15 ot 57-15	1-3 1-2 2-1 1-2 2-2
Throws no interceptions:	17-16 6-14	1-1 1-2 0-2 1-1
Commits no turnovers	43-10	1-1
Against teams with winning record:	23-22	1-5
Against teams with .500 record:	37-11	1-0
Has between one-five rush attempts Has five-or-more rush attempts	48-34 26-9	0-4 2-1
Sacked one time-or-less: Sacked more than once:	41-11 34-32	2-2 0-3
September: October: November: December: January:	17-8 19-12	2-5
Team-by-team Team W L Pct Team	w	I Dot
Arizona 1 2 333 Minneso Atlanta 3 1 .750 New Eng Baltimore 1 1 .500 New Orle Buffalo 0 2 .000 N.Y. Giar Carolina 2 1 .667 N.Y. Jets Chicago 2 1 .667 Philadelp Cincinnati 1 0 1.000 Pittsburg Cleveland 2 1 .667 San Frar Denver 0 2 .000 Seattle Detroit 5 0 1.000 Tampa B Green Bay 1 3 .250 Tenness Houston 1 1 .500 Washing Indianapolis 1 1 .500 Postsea	ta2 yland2 eans2 nts13 bhia9 yh1 ncisco.2 eay1 say2 eee1 ton1	L Pct 1 .667 1 .667 2 .500 2 .867 1 .500 4 .692 0 1.000 1 .667 3 .250 2 .500 1 .500 2 .846 2 .000
LA Chargers 2 1 .667 L.A. Ran	ns 0 ncisco . 0 1	1 .000 2 .000 0 1.000

.500

.500

Las Vegas 1

Seattle..... 1

Tampa Bay 1

★ QB WINS ★

In his ninth season as the Dallas Cowboys quarterback, Dak Prescott has proven to be a winner, as his 75 regular season victories are fourth in team history and rank third among NFL quarterbacks since 2016:

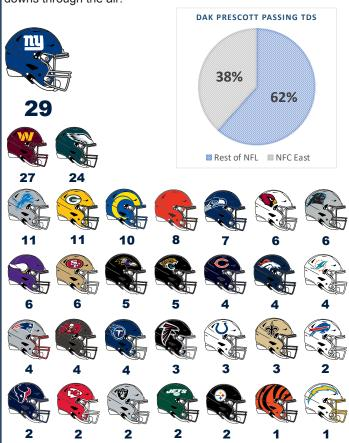
Wins by Starting NFL QB - 2016-23				
Player	W	L	Т	Win%
Tom Brady, NE/TB	79	31	0	.718
Patrick Mahomes, KC	78	22	0	.780
Dak Prescott, Dal	75	43	0	.636
Aaron Rodgers, GB/NYJ	70	38	1	.647
Jared Goff, LAR/Det	69	51	1	.574
Russell Wilson, Sea/Den		54	1	.560

Since 2016, Prescott has the most wins against his division than any other NFL quarterback, going 33-8 in games he has started against the NFC East:

Player	Wins	Player	Wins
Dak Prescott, Dal	33	Patrick Mahomes, KC	31
Tom Brady, NE/TB	31	Aaron Rodgers, GB/NY	′J 27

★ PRESCOTT TDs BY TEAM ¬

Dak Prescott has thrown a touchdown pass against all 31 NFL teams in the regular season. He is the 30th quarterback in NFL history to throw at least one touchdown pass against 31-or-more opponents. Below is a team-by-team breakdown of his touchdowns through the air:



Prescott has added 14 passing touchdowns in his postseason career. Below is a team-by-team breakdown of his postseason touchdowns through the air:



0 1.000

0 1.000

DAK PRESCOTT NOTES, CONT.

\star LEADING THE WAY \star

Dak Prescott has aired it out early in 2024, as his 149 pass attempts lead the NFL. Prescott has also racked up a plethora of yards, ranking third in the NFL with 1,072 passing yards in 2024:

NFL Passing Yards - 2024

QB, Team	Comp	Att	Comp%	PsYds
Geno Smith, Sea		159	72.3%	1,182
Brock Purdy, SF	84	122	68.9%	1,130
Dak Prescott, Dal	96	149	64.4%	1,072
C.J. Stroud, Hou	94	139	67.6%	1,054
Jared Goff, Det	88	124	71.0%	1,015

QB RATINGS AT 100.0 \star

In 2023 Prescott had 11 games with a 100.0 rating, most in the NFL. Thus far in 2024, Prescott has recorded at least a 100.0 passer rating in one contest. Overall, he has 62 career games with a 100.0 passer rating, second in team history:

100.0 QB Rating Games - Cowboys History				
Player		Player ້	Games	
Tony Romo	67	Roger Staubach	37	
Dak Prescott		Danny White	33	
Troy Aikman	44	1		

Prescott's 11 games in 2023 also tied his franchise record that he set in 2016 for the most 100.0 rating games in a season.

Prescott's 62 career games with at least a 100.0 rating from 2016-24 are the second-most 100.0 rating games by a quarterback in his first nine seasons in NFL history:

100.0 QB Rating Games - First Nine Seasons			
Player	Games	Seasons	
Russell Wilson	74	2012-20	
Dak Prescott	62	2016-24	
Matt Ryan	61	2008-16	
Patrick Mahomes	54	2018-24	

\star DOWN FIELD DAK \star

Dak Prescott pushed the ball down the field in 2023, tying for fourth in the league with 62 big play (20+ yards) passes. Through four games in 2024, Prescott has continued to seek out big plays in the passing game, as his 11 completions of 20-plus yards are tied for ninth in the NFL:

Big Play Passes - NFL 2024

Player Brock Purdy, SF	20+ Comp	Player	20+ Comp
Brock Purdy, SF	18	Trevor Lawrence,	Jax 12 ·
Aaron Rodgers, NY.	J 13	Gardner Minshew	, LV 12
Matthew Stafford, LA	AR 13	Dak Prescott, Da	T11
C.J. Stroud, Hou	13	Justin Fields, Pit	11
Josh Allen, Buf	12	Jalen Hurts, Phi	11
Sam Darnold, Min	12	Jordan Love, GB.	11

\star Quick draw dak \star

Per PFF, Dak Prescott recorded an average time to throw of 2.34 seconds-per-dropack in the Week 1 win at Cleveland (9/8), the fastest among starting quarterbacks in Week 1.

Overall in 2024, Prescott is averaging 2.59 seconds-per-drop-

back, fifth in the league:

Average Time To Throw - Per Dropback 2024

Player	Avg Release	Player	Avg l	Release
Andy Dalton, Ca	ar2.26	Dak Prescott	, Dal	2.59
Tua Tagovailoa,	Mia 2.31	Geno Smith, S	Sea	2.60
Aaron Řodgers,	NYJ 2.56	Baker Mayfiel	d, TB	2.60
Derek Carr, NO.	2.57	l ´		

TOUCHDOWNS GALORE

Dak Prescott led the NFL with 36 touchdown passes in 2023, becoming the first quarterback in Cowboys history to lead the NFL in passing touchdowns outright. Roger Staubach tied the league lead (23) in 1973.

Through four games in 2024, Prescott's six touchdown passes are tied for fifth in the NFL:

Passing Touchdowns - NFL 2024						
Player, Team Pass TD	Player, Team Pass TD					
Sam Darnold, Min11	C.J. Stroud, Hou6					
Baker Mayfield, TB8	Kyler Murray, Ari6					
Josh Allen, Buf7	Patrick Mahomes, KC 6					
Joe Burrow, Cin7	Jordan Love, GB6					
Dak Prescott, Dal6	Derek Carr, NO6					

QBS MULTIPLE TOUCHDOWNS

Dak Prescott had 11 multi-passing touchdown games in 2023, tied with Jordan Love for most in the NFL and tied for second in single-season franchise history:

Multi-Passing Touchdown Games in a Season Cowhovs History

Player, Season Tony Romo, 2007 Dak Prescott, 2023. Dak Prescott, 2021	12 . 11	Player, Season Tony Romo, 2014 Tony Romo, 2011	
Dak Prescott, 2021	11		

Prescott has two multi-touchdown game in 2024, and his 65 career games with two-or-more touchdown passes rank second in team history behind Tony Romo (79).

Prescott also recorded three-or-more touchdown passes in six games in 2023, most in the NFL. Prescott's 36 career three-touch-down games rank second in franchise history:

Three Passing Touchdown Games - Dallas Cowboys Player Games **Player Games** Tony Romo 40 Roger Staubach 17 Dak Prescott..... 36 Don Meredith..... 14 Danny White 20 Troy Aikman 20

Prescott threw four touchdowns in four games in 2023, most in the NFL. His 11 career games with four scores through the air are the most in franchise history:

Four Passing Touchdown Games - Dallas Cowboys							
Player	Games	Player	Games				
Dak Prescott		Don Meredith					
Tony Romo	10	Troy Aikman	3				
Danny White	8	Craig Morton	2				

\star Four Star Rating \star

Dak Prescott ranks sixth in NFL history in passer rating, edging out Tony Romo (97.1) as the highest-rated passer in Cowboys history (min. 1,500 pass attempts):

All-Time NFL Quarterback Rating

						TD/INT	
Player Att	Cmp	Pct	Yds	TD	Int	Ratio	Rate
Aaron Rodgers 7,789	5,083	65.3	59,904	480	106	4.53	103.4
Patrick Mahomes. 3,711	2,469	66.5	29,328	225	68	3.31	103.0
Russell Wilson 5,665	3,668	64.7	43,653	334	106	3.15	100.0
Joe Burrow 2,029	1,383	68.2	15,061	104	38	2.74	99.1
Deshaun Watson 2,237	1,481	66.2	17,483	122	48	2.54	99.1
Dak Prescott 4,022	2,691	66.9	30,531	208	76	2.74	98.8
Drew Brees 10,551	7,142	67.7	80,358	571	243	2.35	98.7
Lamar Jackson 2,220	1,434	64.6	16,745	130	46	2.83	98.2
Kirk Cousins 5,296							97.8
Jimmy Garoppolo . 1,894	1,277	67.4	15,494	94	51	1.84	97.7

DAK PRESCOTT NOTES, CONT.

★ RUSH + PASS TDs ★

Dak Prescott threw two touchdowns and rushed for a score in Week Three against Baltimore (9/22). It was his 21st game with a rushing touchdown and passing touchdown in the same game, most in franchise history:

Games with Rushing TD + Passing TD - Cowboys History					
Player Ga	Player	Games			
Dak Prescott	21	Don Meredith	10		
Roger Staubach	14	Danny White	8		

Prescott's 21 career games with a rushing touchdown and passing touchdown are also the second-most since he was drafted in 2016:

Games with Rushing TD + Passing TD - NFL Since 2016						
Player	Games		Games			
Josh Allen, Buf	37	Kyler Murray, Ari	18			
Dak Prescott, Dal	21	Lamar Jackson, Bal	16			
Jalen Hurts, Phi	19	Russell Wilson, Sea/D	en15			

\star MOVING UP THE CHARTS \star

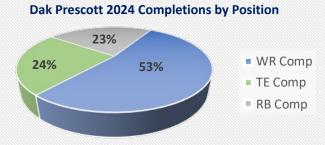
Dak Prescott threw for 379 yards in Week Three against Baltimore (9/22), his 27th career 300-yard game. Prescott's 27 career games with at least 300 yards through the air are second in Cowboys history:

Player Tony Romo	Games
Tony Romo	46
Dak Prescott	
Troy Aikman	13
Danny White	10

★ PASS DISTRIBUTION ★

In 2024 Dak Prescott has completed 96-of-149 passes for 1,072 yards, six touchdowns and two interceptions. Below is a breakdown of Prescott's targets by position and player in 2024:

Position Breakdown						
Comp.	Yds	ΤD	Comp.	Yds	TD	
WR39 TE16	536 158	4 0	RB 18	157	0	
Playe	er Brea	kdow	n by Completions			
Player Cmp	Yds	TD	Player	Yds	TD	
C. Lamb20	316	2	H. Luepke6	73	0	
J. Ferguson16	159	0	E. Elliott6	36	Q	
J. Ferguson13 B. Cooks9	160 91	1	K. Turpin5 J. Brooks3	36 55 52	1	
R. Dowdle9	74	1	D. Vaughn1	8	Ó	
L. Schoonmaker7	48	Ó	T. Smith1	ŏ	Ŏ	
			•			



★ AIR IT OUT ★

Dak Prescott has been aggressive in his decision making in 2024, pushing the ball downfield in an effort to pick up chunk plays for the offense. Prescott is averaging 8.4 air yards-per-attempt in 2024, the sixth-highest mark in the NFL and the second-highest in his career:

Air Yards-Per-Attempt - NFL 2024						
	Att Player	AY/Att				
Anthony Richardson, Ind., 12.	7 Jordan Love, GB	10.1				
Brock Purdy, SF10.		8.8				
Trevor Lawrence, Jax 10.		8.4				

Below is a year-by-year breakdown of Prescott's air yards-perattempt:

Dak Prescott Air Yards-Per-Attempt, Career Breakdown							
Year	Att	Air Yds	AY/Att				
2016	459	3,743	8.2				
2017	490	3,950	8.1				
2018	526	3.973	7.6				
2019	596	5.587	9.4				
2020 (five games).	222	1.762	7.9				
2021	596	4.629	7.8				
2022		3,223	8.2				
2023	590	4.579	7.8				
2024	4.40	1.251	8.4				

★ FOURTH QUARTER WINS ★

Since taking over as the Dallas Cowboys starting quarterback in 2016, Dak Prescott has engineered his share of fourth quarter wins for the club. Included in his 74 regular season wins as a starter are 22 occasions in which he led the team to victory when the club was tied or trailing in the fourth quarter or overtime. Prescott's 22 wins are the second-most by a Dallas signal caller:

4th Quarter/OT Wins - Cowboys							
Quarterback	Wins		Wins				
Tony Romo	24	Roger Staubach	13				
Dak Prescott	22	Danny White	11				
Troy Aikman	15	1					

Below is a look at each of Prescott's 22 games in which the game was tied or the team trailed in the fourth quarter to pull out the win and his fourth quarter/overtime stats:

Date 9/18/16 10/30/16 11/13/16 12/1/16 12/18/16 9/25/17 12/10/17 12/17/17 12/31/17 9/30/18 11/11/18/18 12/9/18 12/30/18 9/20/20 9/19/21 10/17/21 12/11/22 12/24/22 10/16/23	Opp @Was PHI* @Min TB @NYG @Oak @Phi DET @Phil PHI* @LAC* HOU Phi @LAC*	Score 20-23 23-23 29-30 7-9 20-20 14-14 10-10 17-17 0-0 23-24 20-20 19-19 23-23 24-36 17-17 29-29 20-23 34-34	Time Left 10:35 10:00 0:42 14:11 9:35 14:45 9:29 6:30 15:00 2:17 7:27 1:52 10:00 3:21 1:49 3:49 7:53 3:20 4:19 7:11	Att 6 5 4 4 2 2 3 6 6 1 1 4 6 5 9 2 5 5 7 5 6 5	Com 5532222353734541556334	Yds 56 628 26 10 41 77 82 54 58 75 24 57 31 34 58 75 31 34 58 75 31 34 58 75 31 34 58 34 5	TD 0 1 0 1 0 1 0 0 0 1 1 0 0 0 0 1	Int 0 0 0 0 0 0 0 0 0 0 0 0 0 0 0 0 0 0 0	Final Score 27-23 29-23 35-30 17-15 26-20 28-17 30-10 6-0 26-24 27-20 22-29 23 36-35 40-39 20-17 35-29 24-17 44-17
				5 6 5 5	3 4 5				

*italics indicate overtime and are reflected in the stats totals

Amongst all NFL quarterbacks, Prescott has the fifth-most game-winning drives from 2016-24:

Game-Winning Drives - NFL (2016-24)			
Player	Drives	Player Matthew Stafford	Drives
Derek Carr	29	Matthew Stafford	25
Kirk Cousins	26	Dak Prescott	22
Russell Wilson	25	Tannehill/Roethlisbe	rger 20

*Game Winning Drive = Fourth quarter drive that puts team ahead for the final time *4th Quarter Comeback = Offense overcomes a deficit to win the game



★ NO SILENCING THIS LAMB

CeeDee Lamb was named first-team All-Pro in 2023 after a breakout season. His 135 receptions and 1,749 receiving yards both set single-season franchise records, and he is the first player in Cowboys history with multiple seasons of 100-plus catches:

Receptions in a Season - Cowboys History				
Player	Season	Rec		
CeeDee Lamb	2023	135		
Michael Irvin	1995	111		
Jason Witten	2012	110		
CeeDee Lamb	2022	107		

In addition to setting the franchise record, Lamb's 135 receptions ranked sixth in single-season NFL history:

Receptions in a Season - NFL History

Player, Team	Season	Rec
Michael Thomas, NO	2019	149
Cooper Kupp, LAR	2021	145
Marvin Harrison, Ind	2002	143
Antonio Brown, Pit		136
Julio Jones, Atl	2015	136
CeeDee Lamb, Dal	2023	135

Since the start of the 2022 season, Lamb's first as the Cowboys No. 1 receiver, he leads the NFL in receptions (262) and ranks second in receiving yards (3,424) over that span.

Receptions Leaders - NFL 2022-24			
Player, Team · Rec			
CeeDee Lamb, Dal 262	Stefon Diggs, Buf/Hou 240		
Tyreek Hill, Mia255	Michael Pittman Jr, Ind 225		
Amon-Ra St. Brown, Det 252	Davante Adams, LV 221		

★ CEEDEE'S TDS ★

CeeDee Lamb is no stranger when it comes to big plays. Lamb reeled in a career-high 29 receptions of 20-plus yards in 2023, tied with Tyreek Hill for the most in the NFL.

In 2024, both of Lamb's touchdown receptions have come from 50-plus yards. Since 2023, Lamb has three touchdowns from 50-plus yards, third in the NFL over that span:

50-Yard Touchdown Receptions - NFL 2023-24

Player	50-Yd TD	Player	50-Yd TD
Tyreek Hill, Mia	5	D.K. Metcalf,	Sea3
Ja'Marr Chase, Cin	4	George Picke	
CeeDee Lamb, Dal.	3	Rashid Shah	eed, NO3

★ ON THE LAMB ★

CeeDee Lamb quickly rose to the No. 1 receiver spot for the Dallas Cowboys. Lamb had eight 100-yard performances in 2023, a single-season career-high and the second-most by a Cowboys player in a single season.

Lamb has 18 games with at least 100 receiving yards, the third-most 100-yard performances by a Cowboys player in his first 70 career games:

100-Yard Receiving Games Through First 70 Career Contests
Cowboys History

Player	100-Yd Gms	, Player	100-Yd Gms
Bob Hayes	20	Dez Bryant	13
Michael Irvin	19	Miles Austin	11
CeeDee Lamb	18	Drew Pearsor	า10

Below are all 18 of Lamb's 100-yard performances:

CeeDee Lamb Career 100-Yard Rec Games

Opp, Date	Rec Yds	Opp, Date	Rec Yds
vs. Det, 12/30/23	227	vs. Phi, 12/24/22	120
at Phi, 11/5/23	191	at Mia, 12/24/23	118
vs. LAR, 10/29/23	158	at LAC, 10/16/23	117
vs. NYG, 11/12/23	151	vs. Sea, 11/30/23	116
at GB, 11/13/22	150	at Min, 10/31/21	112
at NE, 10/17/21	149	vs. Atl, 9/20/20	106
vs. NÝJ, 9/17/23	143	vs. NÝG, 11/24/22	106
at Jax, 12/18/22	126	at TB, 9/9/21	104
vs. NÝG, 10/11/20		at Ten, 12/29/22	100

CEEDEE'S STREAKING

CeeDee Lamb has recorded at least four receptions and 50 receiving yards in 11 consecutive games, joining Michael Irvin as the only Cowboys players to produce an 11-game streak of four receptions and 50-plus yards (1991-92). Lamb's 11-game streak is also the longest active streak in the NFL:

Consecutive Games with 4 Rec. + 50 Rec. Yds NFL Active Streaks

Player, Team	Games	Player, Season	Games
CeeDee Lamb, Dal	11	Nico Collins, Hou	6
Justin Jefferson, Min	8	Chris Godwin, TB	5

Lamb has also recorded at least four receptions in 37 consecutive games, the third-longest such streak in NFL history:

Consecutive Games with Four Receptions - NFL History			
Player, Team		Player, Season	Games
Michael Thomas, NO	43	Antonio Brown, Pit	36
Julio Jones, Atl	38	Davante Adams, GB.	35
CeeDee Lamb, Dal	37	Sterling Sharpe, GB.	34

CEEDEE LAMB NOTES, CONT.

★ LAMB CHOP ★

CeeDee Lamb has also racked up yards in his career. Lamb's 5,463 career scrimmage yards are the fourth-most by a wide receiver in NFL history in a player's first four seasons, trailing only Randy Moss (5,486), Michael Thomas (5,503) and Justin Jefferson (5,927).

Lamb led all wide receivers in 2023 with 1,862 scrimmage yards, tied for the fifth-most in a season by any NFL wide receiver:

Scrimmage Yards by Wide Receiver in a Season NFL History

Player, Seasons	Scrm Yds
Cooper Kupp, 2021	1,965
Calvin Johnson, 2012	1,964
Jerry Rice, 1995	1,884
Julió Jones, 2015	1,871
CeeDee Lamb, 2023	1,862
Antonio Brown, 2015	

Lamb has 5,461 career receiving yards, the 12th-most receiving yards by an NFL player in his first 70 career games:

Most Receiving Yards in First 70 Career Games

	NET HISTORY				
Player		Player			
Julio Jones	6,718	A.J. Green	5,722		
Justin Jefferson	6,257	Torry Holt	5,692		
Odell Beckham Jr	6,252	Anquan Boldin	5,680		
Michael Thomas	5,950	A.J. Brown	5,504		
Jerry Rice		Larry Fitzgerald	5,483		
Randy Moss	5,800	CeeDee Lamb	5,461		

★ CEEDEE FOR 400 ★

CeeDee Lamb reeled in his 400th career reception Week 1 at Cleveland (9/8), becoming just the 10th player in NFL history - first in Cowboys history - with 400 receptions in his first 67 career games. Lamb has the ninth-most receptions (415) through a player's first 70 games in NFL history:

Most Receptions in First 70 Career Games- NFL History Player, Team Rec Michael Thomas, NO......510 Odell Beckham Jr., NYG ..444 Julio Jones, Atl438 Jarvis Landry, Mia/Cle431 Career Games- NFL History Player, Team Rec Cooper Kupp, LAR........426 Christian McCaffrey, Car ...423 Keenan Allen, LAC420 CeeDee Lamb, Dal.......415

Justin Jefferson, Min......412

★ YAC ATTACK ★

Anguan Boldin, Ari.....427

CeeDee Lamb has a dynamic ability to make defenders miss after the catch. Lamb led the NFL with 680 yards after the catch in 2023, per TruMedia, and he currently ranks 14th in 2024 with 154 yards after the catch:

Yards After Catch - NFL 2024

Player, Team	YAC	Player, Team	YAC
De'Von Achane, Mia	203	Justice Hill, Bal	166
Chris Godwin, TB	188	Aaron Jones, Min	162
Rashee Rice, KC	186	Alvin Kamara, NO	158
Rachaad White, TB	182	Jameson Williams, De	t 156
Bijan Robinson, Atl	173	Jayden Reed, GB	156
Nico Collins, Hou	171	Malik Nabers, NYG	156
Dallas Goedert, Phi	167	CeeDee Lamb, Dal	154

\star SLOT VS. OUT WIDE \star

CeeDee Lamb has been a versatile weapon as he enters his fifth NFL season. Head Coach Mike McCarthy moves Lamb all over the field, seeing time in the slot and on the outside.

CeeDee	Lamb	- Slot vs	Outside 2024
Slot			Outsido

Slot	<u>Outside</u>
Targets: 15	Targets: 16
Receptions: 8	Receptions: 12
Receiving Yards: 61	Receiving Yards: 255
TD: 0	TD: 2

★ 10-PIECE ★

CeeDee Lamb reeled in at least 10 receptions, giving him seven games with at least 10 receptions in 2023, most in the NFL, a single-season franchise record and tied for the second-most such games in a season in NFL history:

Games with 10 F	Receptions Games	in a Season - NFL Hi	istory Games
Michael Thomas, 201 CeeDee Lamb, 2023	199	Wes Welker, 2009 Andre Johnson, 200	7)8 7

Lamb has 10 career games with double-digit catches, tied for the fourth-most 10-catch games in an NFL player's first 70 career contests:

Games with Double-Digit Catches in First 69 Career Games NFL History

П		141 - 1	iiotoi y	
	Player	Games	Player	Games
	Michael Thomas, NO	18	CeeDee Lan	nb, Dal10
	Christian McCaffrey,			rshall, Den10
	Julio Jones, Atl	11		,

Lamb's 10 career games with at least 10 receptions rank second in franchise history:

Games with 10 Receptions - Cowboys History						
Player	Games	Player	Games			
Jason Witten	11	Amari Cooper	6			
CeeDee Lamb	10	Miles Austin	5			
Michael Irvin	7	Dez Bryant	4			

Below are Lamb's 10 career games with 10-plus receptions:

CeeDee Lamb Games with 10-Plus Receptions Opp/Date Rec. Yds Opp/Date 227 98 Det, 12/30/2313 @Was, 1/7/2413 ĽÁR, 10/29/23.....12 158 Sea, 11/30/23.....12 116 @Phi, 11/5/2311 NYG, 11/12/2311 NYJ, 9/17/2311 191 151 143 @GB, 11/13/2211 @Ten, 12/29/2211 Phi, 12/24/2210 150 100 120

CEEDEE'S BREAKDOWN

Below is a chart detailing CeeDee Lamb's receptions in 2024, Pro Football Focus:

Outside L	eft	Between No	umbers	Outside F	Right
0/0 (0) 0 (0) 0 TD, 0 INT 0 NFL	60.0	0/1 (0) 0 (0) 0 TD, 0 INT 39.6 NFL	<u> </u>	0/0 (0) 0 (0) 0 TD, 0 INT	■ 93.6 20
2/3 (0) 66 (36) 1 TD, 0 INT 149.3 NFL	93.7	0/1 (0) 0 (0) 0 TD, 1 INT 0 NFL	<u>= 59.3</u>	1/2 (0) 65 (50) 1 TD, 0 INT 135.4 NFL	92.4
1/2 (0) 4 (2) 0 TD, 0 INT 56.3 NFL	<u>59.5</u>	12/17 (2) 105 (36) 0 TD, 0 INT 86.6 NFL	68.5	0/0 (0) 0 (0) 0 TD, 0 INT 0 NFL	59.4
0/0 (0) 0 (0) 0 TD, 0 INT 0 NFL		2/2 (0) 11 (19) 0 TD, 0 INT 89.6 NFL	■ 77.2	0/0 (0) 0 (0) 0 TD, 0 INT 0 NFL	



In addition to his playmaking ability on the perimeter, CeeDee Lamb has shown his versatility as a runner in 2024. Lamb's six rush attempts are tied for second among NFL wide receivers behind only Deebo Samuel (12), and Lamb's 33 rushing yards rank fourth among NFL wideouts.

OFFENSIVE NOTES

★ 400-YARD GAMES ★

Dallas recorded 412 total yards against Baltimore (9/22), its first 400-yard output in 2024. Since 2021 Dallas has totaled 400-plus yards in 23 games, most in the NFL over that span:

Games with 400 Total Yards - NFL 2021-24

Team	Games	_l Team	Games
Dallas	23	Philadelphia	21
Buffalo	22	Kansas City	
San Francisco	22	Baltimore	

★ TAKE CARE (FT. COWBOYS)

One portion of Dallas' complementary football formula is its ability to take care of the ball on offense. Dallas' three giveaways in 2024 are tied for fourth in the NFL.

Since the start of the 2023 season, Dallas' 19 giveaways are tied for the second-fewest giveaways in the NFL:

Fewest Turnovers - NFL 2023-24						
Team	TO	ı Team	TO			
Houston	18	Cincinnati	20			
Dallas	19	Tampa Bay	21			
Pittsburgh	19	' '				

★ HALFTIME LEADS = WINS ★

In 2024 Dallas is 2-0 when they lead at the break and 0-2 when trailing at the half. Since 2021, the Cowboys are 30-2 when they lead at halftime, the most wins when leading at half in the last three-plus seasons:

Most Wins When Leading at Halftime - NFL 2021-24

Team W	L	Win%	Team W	L	Win%
Dallas30	2	.938	Kansas City 26	5	.840
Buffalo28	6	.824	Baltimore26	10	.722
San Francisco 28	7	.800			

★ SUSTAINING SUCCESS ★

Partly due to a successful third down conversion rate, the Cowboys sustained long drives in 2023. Dallas led the league with 47 10-play drives in 2023, eight more than any other team in the league.

Dallas' 47 10-play drives were the most by any NFL team since the stat was tracked in 1995:

10-Play Drives in a Season - Since 1995					
Team, Year	10-PlyDr	Team, Year LA Chargers, 2021	10-PlyDr		
Dallas, 2023	47	LA Chargers, 2021	44		
Pittsburgh, 2022	45	Kansas Čity, 2021	43		

The Cowboys have seven 10-play drives in 2024, 12th in the NFL, and they have cashed in for three touchdowns and four field goals.

★ 40-BURGER ★

The Cowboys also led the league with five 40-point games in 2023, tied for the most 40-point games in a season in team history. Since Head Coach Mike McCarthy arrived in 2020, the Cowboys have the most 40-point outings among NFL teams:

40-Point Games - NFL 2020-24						
Team Dallas	40+ Gms	Team	40+ Gms			
Dallas	16	Tampa Bay	7			
l Buffalo	9	Detroit	7			
Kansas City	8	Green Bay	6			

★ FERGALICIOUS ★

Third-year tight end Jake Ferguson excelled in his first season as the No. 1 tight end for the Dallas Cowboys in 2023. He has continued to be one of Dak Prescott's primary targets in 2024, catching 16 passes for 159 yards. Ferguson's 16 receptions are fifth among NFL tight ends in 2024, and his 159 receiving yards are sixth:

Receptions Among Tight Ends - NFL 2024						
Player ·	Rec	Player	Rec			
Dallas Goedert, Phi	24	Zach Ertz, Was	15			
Brock Bowers, LV	20	Mike Gesicki, Cin	15			
Cole Kmet, Chi	18	Travis Kelce, KC	15			
Pat Freiermuth, Pit	17	George Kittle, SF	15			
Jake Ferguson, Dal		l				

Ferguson's 106 career receptions are also the second-most catches by a Cowboys tight end through the first 36 games of a career:

Receptions in First 36 Career Games - Cowboys TEs					
Player ·	Rec	Player	Rec		
Jason Witten	145	I Billy Joe Dupree	66		
Jake Ferguson	106	Blake Jarwin	65		
Eric Bjornson	81	I			

Lastly, Ferguson has the second-most receiving yards by a Cowboys tight end through the first 35 games of a career:

Receiving Yds in First 35 Career Games - Cowboys TEs				
Player	Yds	Player	Yds	
Jason Witten	1,588	Blake Jarwin	741	
Jake Ferguson	1,094	Eric Bjornson		
Billy Joe Dupree	979	1		

★ BEEBE'S BLOCKING ★

Rookie center Cooper Beebe has held his ground in not only his first pro season, but his first time playing center in his football career. Beebe has allowed just three pressures on 151 pass blocking snaps in 2024, tied for fifth in the NFL (min. 100 pass blocking snaps) per PFF:

Least Pressures Allowed - NFL Centers 2024 min. 100 pass blocking snaps

Player ·	Snaps	Prsrs
Austin Corbett, Car	116	1
Creed Humphrey, KC		1
Tyler Linderbaum, Bal	114	1
Jóe Tippmann, NÝJ	109	2
Cooper Beebe, Dal	151	3
Aaron Brewer, Mia	135	3
Zach Frazier, Pit		3

★ RACKING UP YARDS ★

Despite ranking 23rd in the NFL in touches (182), the Dallas Cowboys have still found a way to move the ball effectively, as their 7.6 yards-per-touch are tied for ninth in the NFL:

Yards-Per-Touch - NFL 2024				
Team		ScrimYds	Yds/Touch	
Indianapolis	160	1,349	8.4	
Baltimore	211	1,740	8.2	
Green Bay San Francisco	204	1,671	8.2	
San Francisco	213	1,697	8.0	
Jacksonville		1,256	7.9	
Minnesota		1,427	7.7	
Houston		1,573	7.7	
Seattle		1,607	7.7	
Dallas		1,379	7.6	
Atlanta	167	1,275	7.6	

TREVON DIGGS/Daron BLAND NOTES



★ CAN YOU DIGG(S) IT? ★

Trevon Diggs tallied an interception in the season opener at Cleveland (9/8), bringing his career total to 19. Diggs' 19 interceptions are the second-most by a Cowboys player through the first 49 career games, trailing Everson Walls (25).

Diggs is also one-of-14 players - first since J.C. Jackson - in NFL history with 19 interceptions in his first 51 career games:

Most Interceptions in First 51 Career Games - NFL History			
Player INT	Player INT		
Everson Walls, 1981-84 25	Lemar Parrish, 1970-7319		
Dwight Hicks, 1979-82 21	Jake Scott, 1970-7319		
Ed Reed, 2002-04 21	Bill Bradley, 1970-7219		
Kenny Easley, 1981-84 21	Mike Haynes, 1976-79 19		
Mark Kelso, 1986-90 20	Erik McMillan, 1988-9119		
Richard Sherman, 2011-13 20	J.C. Jackson, 2018-2119		
Marcus Peters, 2015-18 20	Trevon Diggs, 2020-24 19		

★ NOT SO BLAND ★

The Dallas Cowboys selected cornerback DaRon Bland in the fifth round (167th overall) of the 2022 NFL Draft. As a rookie, Bland filled in as a starter at both nickel corner and outside corner due to injuries. Bland stepped up for the Dallas secondary, tying for second among NFL rookies with five interceptions, and his five picks were the most by a Cowboys rookie since 2002 (Roy Williams and Derek Ross).

Bland was up to the task once again in 2023, as he led the NFL with nine interceptions. He also has more interceptions (14) than any other player since entering the league in 2022:

Interceptions - NFL 2022-24				
Player INT	Player INT			
DaŘon Bland, Dal14	Kerby Joseph, Det11			
Jessie Bates III, Cin/Atl 11	Justin Simmons, Den/Atl10			

\star TO THE HOUSE \star

DaRon Bland led the NFL with nine interceptions in 2023. Bland returned five of his interceptions for touchdowns, a single-season NFL record and the most all-time in Cowboys history:

Pick-Sixes in a Season - NFL History				
Player, Season DaRon Bland, 2023 Eric Allen, 1993	INT TD 5	Player, Season Ken Houston, 1971.	INT TD 4 4	
		•		

Bland also became one-of-five defensive players since the NFL merger to record five touchdowns in a season:

Non-Offensive TDs in a Season - NFL History					
Player, Season	Def TD	Player, Season	Def TD		
Devin Hester, 2007	8	Devin Hester, 2006	5		
DaRon Bland, 2023	5	Roy Green, 1981	5		
J.J. Watt, 2014	5	Ken Houston, 1971	5		

\star LOOK AWAY \star

Dallas is currently tied for fifth in the NFL with four interceptions in 2024:

interceptions - NFL 2024				
Team		Team	INT	
Green Bay	8	Pittsburgh	4	
Minnesotá	8	Buffalo	4	
New Orleans		Detroit		
Chicago	5	LA Chargers	3	
Dallas				

Since 2021, the Cowboys lead the league in interceptions (62), while Dallas' secondary has allowed an 80.9 passer rating, the third-lowest mark in the NFL during that span:

Passer Rating Allowed - NFL 2021-24			
Team	INT	PsRtingAg	
Buffalo Bills	58	76.8	
New Orleans Saints		80.6	
Dallas Cowboys	63	80.9	
New England Patriots	53	82.9	
Cleveland Browns		83.4	

★ DYNAMIC DUO

Spurred by his franchise record 11 interceptions in 2021, Diggs leads the league in interceptions (16) since 2021. Standing on the opposite side of Diggs is third-year corner DaRon Bland, who is tied for the third-most interceptions since 2021:

Interceptions - NFL 2021-2	4
Player, Team	INTs
Trevon Diggs, Dal	16
Justin Simmons, Den/Atl	15
DaRon Bland, Dal	
Rasul Douglas, GB/Buf	14
Jessie Bates III, Cin/Atl	12
Tyrann Mathieu, NO	12

\star NEXT MAN UP \star

Due to injuries in the secondary, the Dallas Cowboys have played seven different players at cornerback in 2024. Despite the amount of turnover at corner, Dallas still ranks 12th int he NFL in passer rating allowed (85.4). Below are the Cowboys who have lined up at corner and their snap counts:

Dallas Cowboys Cornerback Snap Counts - 2024					
Player		Snaps	INT	PD	
Trevon Diggs	5	257	1	3	
Jourdan Lewis	9	184	0	2	
Caelen Carson	R	153	0	2	
Amani Oruwariye	5	33	1	2	
Andrew Booth	3	27	0	0	
Israel Mukuamu	4	21	0	0	
C.J. Goodwin	9	4	0	0	

MICAH PARSONS NOTES



★ THE LIONBACKER ★

Micah Parsons showed his explosiveness off the edge in 2023. Parsons tallied a career-best 103 pressures, per *Pro Football Focus*, which led the league. Parsons tied Aidan Hutchison for the most pressures in the NFL in Week One (11), and through four games, Parsons is tied for fourth in the NFL in pressures per PFF:

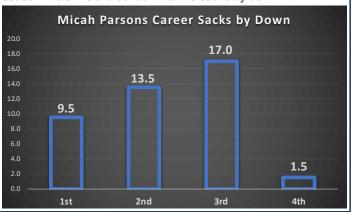
Quarterback Pressures, PFF 2024			
Player	Pressures	Ps Rush	Prsr%
Aidan Hutchison, Det	40	174	23.0%
Carl Granderson, NO	22	139	15.8%
Jonathan Greenard, Min	22	148	14.9%
Micah Parsons, Dal	21	120	17.5%
Yaya Diaby, TB	21	101	20.8%

In 2023 Parsons became one-of-four players since 2006 with at least 100 pressures in a season, per $\it PFF$:

Pressures in a Season, PFF - NFL Since 2006				
Player, Team		Pressures		
J.J. Watt, Hou	2014	119		
Aaron Donald, LAR	2015	106		
Micah Parsons, Dal		103		
Maxx Crosby, LV		100		

* PARSONS SACKS BY DOWN *

Micah Parsons has recorded 41.5 career sacks in the regular season. Below is a breakdown of his sacks by down:



★ THE LION IS ALWAYS HUNGRY ★

Micah Parsons has been a game wrecker for opposing defenses since he was drafted in 2021, and is coming off a career-high 14.0 sacks in 2023.

Parsons' career sack total is up to 41.5, tied for the 11th-most sacks in a NFL player's first 53 career games since sacks became official in 1982:

Most Sacks Through First 5	3 Career Gam	es - Since 1982
Player/Team	Seasons	Sacks
Reggie White, Phi	1985-88	65.0
Reggie White, Phi Derrick Thomas, KC	1989-92	49.0
Von Miller, Den	2011-14	48.0
Dwight Freeney, Ind		
Aldon Smith, SF	2011-15	44.0
Myles Garrett, Cle		43.5
Shawne Merriman, SD	2005-09	43.5
Nick Bosa, SF	2019-22	43.0
John Abraham, NYJ	2000-04	42.0
Joey Bosa, LAC		42.0
Micah Parsons, Dal	2021-24	41.5
Leslie O'Neal, SD		41.5
Richard Dent, Chi		41.5

Parsons has 13 career multi-sack games, tied for the sixthmost multi-sack games in an NFL player's first 53 career games:

Most Multi-Sack Games Through First 53 Career Games

Player/Team	Multi-Sack Gms	Seasons
Reggie White, Phi	21	1985-88
Aldon Smith, SF	17	2011-14
Richard Dent, Chi	15	1983-86
Andre Tippett, NE	14	1983-85
Shawne Merriman, St	D14	2005-09
Micah Parsons, Dal	13	2021-23
Von Miller, Den	13	2011-14

\star SACK KING \star

Micah Parsons had 14.0 sacks in 2023 and is the first player in Cowboys history with double-digit sacks in each of his first three seasons. Parsons became the second NFL player since 1982 with at least 12.0 sacks in each of his first three seasons, joining Hall of Famer Reggie White:

Parsons Sacks by	Season
Season	Sacks
2021	13.0
2022	13.5
2023	14.0
2024	1.0

DEFENSIVE NOTES

★ SACK ATTACK ★

Dallas was effective in rushing opposing passers in 2023, as Dallas' 46 sacks tied for 13th in the NFL. In 2024 the Cowboys have eight sacks.

Below are all of Dallas' 2024 sacks broken down by player:

Dallas Cowboys Sack Leaders - 2024				
Player	Sacks	Player	Sacks	
DeMarcus Lawrence	3.0	DeMarvion Overs	shown 1.0	
Eric Kendricks	2.0	Micah Parsons	1.0	
Chauncey Golston	1.0			

In Week One at Cleveland (9/8), Dallas recorded five sacks, its 12th game with five-plus sacks since the 2021 season - most in the NFL over that span:

Most Games with 5.0-Plus Sacks - NFL 2021-24			
Team	Games	Team	Games
Dallas	12	N.Y. Jets	10
Philadelphia	11	Minnesota	10
Kansas City	11	Buffalo	9

★ STOP RIGHT THERE ★

In Week Four at the N.Y. Giants (9/26), the Dallas defense held the Giants rush attack to 1.08 yards-per-carry, the sixth-lowest opponent rushing average in franchise history:

Lowest Opponent Rushing Average in a Game Cowboys History - min. 10 carries

Opp, Date	Att	Yds	OppRushAvg.
Ind, 12/21/14	10	1	0.10
at Phi, 9/20/15	17	7	0.41
Pit, 10/30/66	12	7	0.58
at Cle, 9/17/67		11	0.65
at Was, 10/8/67	19	16	0.84
at NYG, 9/26/24	24	26	1.08

The last time the Cowboys allowed less than 1.08 yards-percarry was in Week Two of the 2015 season against Philadelphia (0.58; 9/20).

★ DEFENSIVE SCORES ★

In 2023 Dallas led the league with six defensive touchdowns, tying the single-season franchise record set in 2021:

Cowboys Defensive TDs in a Single Season

Season	INT Ret	Fum Ret	Tot TD
2021	5	1	6
2023	5	1	6
2013	2	3	5
1999	4	1	5
1983	2	3	5
1968	3	2	5

Since 2021. Dallas' 15 defensive touchdowns lead the NFL:

Defensive Touchdowns - NFL 2021-24

Team Dallas		Fum Ret 5	Tot TD 15
Miami	7	4	11
New England	8	2	10
New England Philadelphia	6	4	10



In Week Four at the N.Y. Giants (9/26), the Cowboys did not allow a touchdown, their seventh game since 2021 without allowing an opponent to reach the end zone, tied for second in the NFL during that span. Only New Orleans (eight games) has more games without allowing a touchdown.

★ LAYING DOWN THE LAW

DeMarcus Lawrence is tied for 13th in the NFL with 3.0 sacks in 2024. In his career, Lawrence has 61.5 sacks, good for 10th in franchise history:

Dallas Cowboys Sacks Leaders - All-Time				
Player		_I Player	Sacks	
DeMarcus Ware		Jim Jeffcoat	94.5	
Lee Roy Jordan	114.0	Bob Lilly	94.0	
Randy White	111.0	Greg Ellis		
Ed "Too Tall" Jones106.0 DeMarcus Lawrence6				
George Andrie		Larry Cole		
Jethro Pugh		Toný Tolhert		

★ KENDRICKS MOTOR SPEEDWAY ★

Eric Kendricks signed a one-year contract with Dallas in 2024 free agency, reuniting with Defensive Coordinator Mike Zimmer, who was his head coach in Minnesota from 2015-21.

Kendricks had quite the debut in his first game wearing the star, tallying 2.0 sacks and an interception at Cleveland (9/8). He became the third player in Cowboys history to have 2.0 sacks and an interception in the same game:

Cowboys with Multiple Sacks + Interception in a Game				
Player	Game, Date	Sacks	INT	
Jim Jeffcoat	@NYĠ, 12/15/85	2.0	1	
Tommy Haynes.	@NYJ, 10/04/87	2.0	1	
Eric Kendricks.	@CLE, 09/08/24	2.0	1	

Kendricks was also the third NFL player in the last 30 years to have multiple sacks and an interception in his debut for a team:

Players with Multiple Sacks + Interception in a Debut NFL 1994-2024

Player	Game, Date	Sacks	INT
T.J. Watt	IND, 9/11/22	2.0	1
Jerry Hughes	@CLE, 9/10/17	2.0	1
Eric Kendricks.	@CLE, 09/08/24	2.0	1

★ TAKEAWAYS IN BUNCHES ★

The Cowboys led the NFL in takeaways in both 2021 (34) and 2022 (33), becoming the first team to lead the NFL in takeaways in back-to-back seasons since the Pittsburgh Steelers from 1972-74 (three straight seasons).

Since 2021, the Cowboys lead the NFL in both takeaways (96) and interceptions (62):

Takeaways in the NFL - 2021-24

Team	INT	FR	Takeaways
Dallas	63	34	97
Buffalo	58	36	94
San Francisco	54	31	85
Indianapolis	46	38	84
New England	53	29	82

\star THIRD-AND-I GOT THIS \star

In 2024 under Defensive Coordinator Mike Zimmer, the Cowboys are allowing their opponents to convert 33.3% of third downs, 13th in the NFL. When Dallas limits its opponents on first and second down, the Cowboys have only allowed three first downs on 27 third down and long attempts (six-or-more yards).

Below is a breakdown of the Cowboys opponent third down conversions by distance in 2024:

Cowboys Third Down Defense in 2024				
3rd & Short (<4 Yds)	3rd & Med (4-6 Yds)	3rd & Long (>6 Yds)	3rd & 10+	
8-10 (80.0%)	5-11 (45.5%)	3-27 (11.1%)	1-16 (6.3%)	
Rank: 31st	Rank: t-28th	Rank: 3rd	Rank: 4th	

SPECIAL TEAMS NOTES



BUTTER AUBREY ★

Brandon Aubrey, who spent his collegiate athletic career as a - franchise record) in his first NFL season. After Aubrey made a game-winning field goal at the LA Chargers in 2023, Dak Prescott called Aubrey "Butter Aubrey" in reference to his historic start and how he played "as smooth as butter."

Aubrey made his first 35 field goal attempts in 2023, an NFL record for field goals made without a miss to start a career.

Aubrey has made 12-of-13 field goal attempts in 2024 - most made field goals in the NFL:

Most Field Goals Made - I	NFL 202	4
Player, Team	FGM	
Brandon Aubrey, Dal	12	13
Chris Boswell, Pit	11	12
Jake Moody, SF		12
Wil Lutz, Den		11
Austin Seibert, Was	10	10

LONG BALL BRANDON

Aubrey has made six field goals from 50-plus yards in 2024, most in the NFL. Before missing his first 50-plus yarder of his career at the N.Y. Giants (9/26), Aubrey made the most field goals from 50-or-more yards (16) to start a career in NFL history.

Aubrey's 16 makes from 50-plus yards are the third-most 50-

yard makes in Cowboys history:

Most 50-Yard Field Goals Made in a Career - Cowboys History 50+ Yd FG

	JU 1	uiG
Player, Season	FGM	FGA
Dan Bailey, 2011-17	27	40
Brett Maher, 2018-22	19	26
Brandon Aubrey, 2023-24		17

Against Baltimore (9/22), Aubrey nailed a 65-yard field goal, the longest made field goal in franchise history and the second-longest in NFL history:

Longest Field Goals - NFL History					
Player, Team	Opp, Date	FG Length			
Justin Tucker, Bal	@Det, 9/26/21	66			
Brandon Aubrey, Dal	Bal, 9/22/24	65			
Matt Prater, Den		64			

Aubrey now has three field goals from 60-plus yards in his career, becoming the fourth kicker in NFL history with three-or-more field goals from 60-plus yards:

Kickers with Multiple 60-Yard Field Goals - NFL History				
Player	60YdFGs	Player	60YdFGs	
Brett Maher	4	Harrison Butker	2	
Matt Prater	3	Jake Elliott	2	
Greg Zuerlein	3	Sebastian Janikows	ski2	
Brandon Aubrey	3	Justin Tucker		

POINT PERSON ★

Along with precision, Brandon Aubrey racked up points thanks to touchdowns from all three phases. Aubrey's 157 kicking points led the league in 2023, set a franchise record and were the most points scored in a player's first season in NFL history. Through four games in 2024, Aubrey is tied for the league lead with 43 points scored:

Kicking Points - NFL 2024

Player, Team Pts	Player, Team Pts
Brandon Aubrey, Dal43	Austin Seibert, Was39
	Blake Grupe, NO37
Chris Boswell, Pit39	1

Aubrey has 200 career kicking points, the second-most through a player's first 21 career games in NFL history:

Points Scored in First 21 Career Games - NFL History					
Player	FGM	FGA	FG%	PAT	Pts
Harrison Butker, 2017-18.	51	56	91.1%	63	216
Brandon Aubrey, 2023-24	48	51	94.1%	56	200
Tyler Bass, 2020-21	39	46	84.8%	76	193

ACCURATE AUBREY

Along with setting the franchise record for field goals made in a season (36), Brandon Aubrey's precision was on display in 2023. Aubrey's 94.7 field goal percentage ranked second in single-season franchise history:

Single-Season Field Goal Percentage - Cowboys History **FGA** FG% Chris Boniol, 1995.27 96.4% 28 Brandon Aubrey, 2023......36 94.7% 38 Dan Bailey, 2015......30 Dan Bailey, 2012.....29 32 93.8% 93.5%

Aubrey's career 94.1 field goal percentage is the second-highest field goal percentage in NFL history through 21 career games (min. 20 attempts):

Field Goal Percentage in First 21 Career Games - NFL History				
Player	FGM	FGA	FG%	
Cameron Dicker, 2022-23		39	94.9%	
Brandon Aubrey, 2023-24	48	51	94.1%	
Blair Walsh, 2012-13	44	48	91.7%	
Harrison Butker, 2017-18	51	56	91.1%	

Brandon Aubrey has made two field goals from 60-plus yards in 2024, the second player in NFL history to make multiple field goals from 60 yards out in the same season. Former Cowboy Brett Maher was the only other kicker to accomplish this feat in 2019.

SPECIAL TEAMS NOTES, CONT.

★ AUBREY ACCOLADES ★

Brandon Aubrey has made 48-of-51 career field goal attempts in just 21 career games. His 48 made field goals are the thirdmost by an NFL player in their first 21 career contests:

Most Field Goals Made In First 21 Caree	r Game	s - NFL	History
Player, Seasons	FGM	FGA	•
Harrison Butker, 2017-18		56	
Younghoe Koo, 2017-20	50	57	
Brandon Aubrey, 2023-24		51	
Blair Walsh, 2012-13	44	48	
Robbie Gould, 2005-06	43	49	

THE PUNT-ISHER

Bryan Anger had a career season in 2023, recording a net average of 44.9, second in the NFL and a single-season franchise record. Anger also led the NFL and set the single-season franchise record in gross punting average (51.4)

Thus far in 2024, Anger is sixth in the NFL in gross punting

average (51.5):

2024 Punting Average Leaders - NFL					
Player	Punts	Yds	NetAvg		
A.J. Cole, LV	17	886	52.1		
Corey Bojorquez, Cle	23	1,197	52.0		
Braden Mann, Phi	10	519	51.9		
Logan Cooke, Jax	16	829	51.8		
Bryce Baringer, NE	20	1,033	51.7		
Bryan Anger, Dal	14	721	51.5		
Matt Araiza, KC	12	601	50.1		
Ethan Evans, LAR	11	550	50.0		

\star onside Kick incoming \star

The Dallas Cowboys were looking to spark a fourth quarter comeback against Baltimore (9/22). With over eight minutes remaining in the game, Dallas tried its first onside kick since the new kickoff rule was implemented, which notifies the opponent that an

onside kick will be incoming.

Brandon Aubrey's onside kick was recovered by special teams ace C.J. Goodwin, the only onside kick recovery by any NFL team in 2024. Since the start of 2023, Dallas is one-of-three teams to recover an onside kick, joining Arizona and Houston.

TURPIN TIME ★

Dallas Cowboys return man KaVontae Turpin returned a punt 60 yards for a touchdown in Week One at Cleveland (9/8), the only punt return for a touchdown in the NFL in Week One. The score marked Dallas' first punt return for a touchdown since Ryan Switzer had an 83-yard return in 2017.

With the touchdown, Turpin also became the fourth player in Cowboys history to record a punt return TD, a rushing TD and a receiving TD over the course of a career. Only Bob Hayes, Kevin Williams and Wane McGarity have accomplished all three.

BLOCK PARTY

The Cowboys were one-of-three teams in the NFL in 2023 with three blocked kicks, joining Cleveland and Pittsburgh. In 2024 Dallas has blocked one extra point and is one-of-nine teams to block at least one kick in 2024.

Since John "Bones" Fassel arrived as Dallas' special teams coordinator in 2020, the Cowboys 11 blocked kicks lead the NFL (punts, field goals and PATs):

E	Blocked Kicks - NFL 2020-24						
Team	BIKPAT	BIkFG	BlkPunt	BlkKck			
Dallas	3	2	6	11			
Cleveland	2	6	0	8			
Pittsburgh	2	2	4	8			
Indianapolis	1	1	6	8			
Minnesota		3	3	8			



2024 DALLAS COWBOYS UNOFFICIAL DEPTH CHART

OFFENSE

WR	88 CeeDee Lamb	83 Jalen Brooks
LT	60 Tyler Guyton	76 Asim Richards
LG	73 Tyler Smith	66 T.J. Bass
C	56 Cooper Beebe	67 Brock Hoffman
RG	70 Zack Martin	66 T.J. Bass
RT	78 Terence Steele	79 Matt Waletzko
TE	87 Jake Ferguson	86 Luke Schoonmak

1 Jalen Tolbert WR 9 KaVontae Turpin

WR 3 Brandin Cooks 80 Ryan Flournoy

QB 4 Dak Prescott 10 Cooper Rush

19 Trey Lance 23 Rico Dowdle 40 Hunter Luepke RB 15 Ezekiel Elliott

89 Brevyn Spann-Ford 81 John Stephens

42 Deuce Vaughn

DEFENSE

DE	99 Chauncey Golston	91 Tyrus Wheat	52 KJ Henry
NT	58 Mazi Smith	93 Linval Joseph	
DT	97 Osa Odighizuwa	92 Carlos Watkins	
DE	11 Micah Parsons	94 Marshawn Kneeland	
LB	35 Marist Liufau	18 Damone Clark	
LB	50 Eric Kendricks		
LB	13 DeMarvion Overshown	57 Buddy Johnson	
СВ	7 Trevon Diggs	29 C.J. Goodwin	
NCB	2 Jourdan Lewis	24 Israel Mukuamu	
СВ	21 Caelen Carson	25 Andrew Booth	
S	6 Donovan Wilson	14 Markquese Bell	
S	28 Malik Hooker	30 Juanyeh Thomas	

SPECIALISTS

K	17	Brandon Aubrey
Р	5	Bryan Anger
LS	44	Trent Sieg
Н	5	Bryan Anger
I/D	^	Vallantas Turnin

9 KaVontae Turpin

PR

30 Juanyeh Thomas 9 KaVontae Turpin KK

42 Deuce Vaughn

23 Rico Dowdle

PRONUNCIATION GUIDE

Markquese Bell	mar-KEESE
Damone Clark	duh-MONE
Trevon Diggs	TRAY-von
Rico Dowdle	
Ryan Flournoy	fla-NOY
Linval Joseph	LIN-vahl
Marist Liufau	MARE-ist LEE-oo-FOW
Hunter Luepke	LIP-key
Israel Mukuamu	MOO-kwah-moo

Osa Odighizuwa	oh-DIGGY-zoowa
DeMarvion Overshown	
Asim Richards	AH-sum
Luke Schoonmaker	SKOON-maker
Trent Sieg	SIG
Mazi Smith	MAH-zee
Juanyeh Thomas	ONE-vav
KaVontae Turpin	kuh-VON-tay

COACHING STAFF

HEAD COACH: Mike McCarthy

ASSISTANTS: Jeff Blasko (Running Game Coordinator/Running Backs), Ramon Chinyoung (Asst. Offensive Line/Quality Control), Greg Ellis (Asst. Defensive Line/Quality Control), John Fassel (Special Teams Coordinator), Ryan Feder (Asst. Quarterbacks/Game Management), Cristian Garcia (Asst. Defensive Backs/Quality Control), Paul Guenther (Def. Run Game Coordinator), Evan Harrington (Offensive Assistant/Minority Fellowship), Al Harris (Asst. Head Coach/Defensive Backs), Chase Haslett (Pass Game Specialist), Cannon Matthews (Safeties), Scott McCurley (Linebackers), Harold Nash (Strength & Conditioning Coordinator), Robert Prince (Pass Game Specialist), Cannon Matthews (Safeties), Scott McCurley (Linebackers), Harold Nash (Strength & Conditioning Coordinator), Robert Prince (Pass Game Specialist), Cannon Matthews (Safeties), Scott McCurley (Linebackers), Harold Nash (Strength & Conditioning Coordinator), Robert Prince (Pass Game Specialist), Cannon Matthews (Safeties), Scott McCurley (Linebackers), Harold Nash (Strength & Conditioning Coordinator), Robert Prince (Pass Game Specialist), Cannon Matthews (Safeties), Scott McCurley (Linebackers), Harold Nash (Strength & Conditioning Coordinator), Robert Prince (Pass Game Specialist), Cannon Matthews (Safeties), Scott McCurley (Linebackers), Harold Nash (Strength & Conditioning Coordinator), Robert Prince (Pass Game Specialist), Robert Princ Coordinator/Wide Receivers), Justin Rudd (Coaching Operations Manager/Football Analytics), Brian Schottenheimer (Offensive Coordinator), Steve Shimko (Offensive Assistant/Quality Control), Eric Simonelli (Head Coach Assistant/Quality Control), Cedric Smith (Assistant Strength & Conditioning), Mike Solari (Offensive Line), Rayna Stewart (Assistant Special Teams), Darian Thompson (Asst. Linebackers/Quality Control), Scott Tolzien (Quarterbacks), Lunda Wells (Tight Ends), Jeff Zgonina (Defensive Line), Mike Zimmer (Defensive Coordinator).

2024 DALLAS COWBOYS ALPHABETICAL ROSTER

NO.	NAME	POS	НТ	WT	DOB	EXP	COLLEGE	HOMETOWN
5	Anger, Bryan	Р	6-3	214	10/6/1988	13	California	Camarillo, Calif.
17	Aubrey, Brandon	K	6-3	208	3/14/1995	2	Notre Dame	St. Louis, Mo.
66	Bass, T.J.	G	6-4	315	3/31/1999	2	Oregon	Deming, Wash.
56	Beebe, Cooper	G/C	6-3	322	5/19/2001	R	Kansas State	Kansas City, Kansas
14	Bell, Markquese	S	6-2	218	12/31/1999	3	Florida A&M	Bridgeton, N.J.
25	Booth, Andrew	CB	6-0	200	9/28/2000	3	Clemson	Lawrenceville, Ga.
83	Brooks, Jalen	WR	6-1	203	5/7/2000	2	South Carolina	Harrisburg, N.C.
21	Carson, Caelen	CB	6-0	193	3/3/2002	R	Wake Forest	Waldorf, Maryland
18	Clark, Damone	LB	6-2	245	6/28/2000	3	Louisiana State	Baton Rouge, La.
3	Cooks, Brandin	WR	5-10	193	9/25/1993	11	Oregon State	Stockton, Calif.
7	Diggs, Trevon	CB	6-1	204	9/20/1998	5	Alabama	Gaithersburg, Md.
23	Dowdle, Rico	RB	5-11	218	6/14/1998	5	South Carolina	Asheville, N.C.
15	Elliott, Ezekiel	RB	6-0	226	7/22/1995	9	Ohio State	St. Louis, Mo.
87	Ferguson, Jake	TE	6-5	252	1/18/1999	3	Wisconsin	Madison, Wisc.
80	Flournoy, Ryan	WR	6-1	202	10/27/1999	R	Southeast Missouri State	Hazelcrest, III.
99	Golston, Chauncey	DE	6-5	285	2/10/1998	4	lowa	Detroit, Mich.
29	Goodwin, C.J.	CB	6-3	195	2/4/1990	9	California (PA)	Wheeling, W.V.
60	Guyton, Tyler	T	6-7	322	6/11/2002	R	Oklahoma	Austin, TX
52	Henry, KJ	DE	6-4	255	1/27/1999	2	Clemson	Winston-Salem, N.C.
67	Hoffman, Brock	С	6-4	315	7/2/1999	2	Virginia Tech	Statesville, N.C.
28	Hooker, Malik	S	6-1	215	4/2/1996	8	Ohio State	New Castle, Pa.
57	Johnson, Buddy	LB	6-2	240	2/27/1999	2	Texas A&M	Dallas, TX
93	Joseph, Linval	NT	6-4	329	10/10/1988	15	East Carolina	Christiansted, U.S. Virgin Islands
50	Kendricks. Eric	LB	6-0	232	2/29/1992	10	UCLA	Fresno, Calif.
94	Kneeland, Marshawn	DE	6-3	267	7/8/2001	R	Western Michigan	Grand Rapids, Mich.
88	Lamb, CeeDee	WR	6-2	197	4/8/1999	5	Oklahoma	Richmond, Texas
19	Lance, Trey	QB	6-4	226	5/9/2000	4	North Dakota State	Marshall, Minn.
2	Lewis, Jourdan	CB	5-10	190	8/31/1995	8	Michigan	Detroit Mich.
35	Liufau, Marist	LB	6-2	234	2/9/2001	R	Notre Dame	Kalihi, Hawaii
40	Luepke, Hunter	FB	6-1	245	2/28/2000	2	North Dakota State	Spencer, Wisc.
70	Martin, Zack	G	6-4	315	11/20/1990	11	Notre Dame	Indianapolis, Ind.
24	Mukuamu, Israel	S	6-4	215	11/28/1999	4	South Carolina	Charlotte, N.C.
						4		
97	Odighizuwa, Osa	DT	6-2	294	8/13/1998		UCLA	Dayton, Ohio
13	Overshown, DeMarvion	LB	6-3	230	8/13/2000	2 4	Texas	Arp, Texas
11	Parsons, Micah	DE	6-3	250	5/26/1999		Penn State	Harrisburg, Pa.
4	Prescott, Dak	QB	6-2	228	7/29/1993	9	Mississippi State	Haughton, La.
76	Richards, Asim	T	6-4	315	10/2/2000	2	North Carolina	Philadelphia, Pa.
10	Rush, Cooper	QB	6-3	224	11/21/1993	7	Central Michigan	Charlotte, Mich.
86	Schoonmaker, Luke	TE	6-5	255	9/28/1998	2	Michigan	Hamden, Conn,
44	Sieg, Trent	LS	6-3	240	5/19/1995	7	Colorado State	Eaton, Colo.
58	Smith, Mazi	DT	6-3	328	6/16/2001	2	Michigan	Grand Rapids, Mich.
73	Smith, Tyler	G/T	6-5	320	4/3/2001	3	Tulsa	Fort Worth, Texas
89	Spann-Ford, Brevyn	TE	6-6	260	12/27/1999	R	Minnesota	St. Cloud, Minn.
78	Steele, Terence	T	6-6	320	6/4/1997	5	Texas Tech	Cibolo, Texas
81	Stephens, John	TE	6-6	245	9/23/1999	2	Louisiana-Lafayette	Logansport, LA.
30	Thomas, Juanyeh	S	6-1	215	6/24/2000	2	Georgia Tech	Niceville, Fla.
1	Tolbert, Jalen	WR	6-1	200	2/27/1999	3	South Alabama	Mobile, Ala.
9	Turpin, KaVontae	WR	5-7	155	8/2/1996	3	TCU	Monroe, La.
42	Vaughn, Deuce	RB	5-5	180	11/2/2001	2	Kansas State	Round Rock, Texas
79	Waletzko, Matt	T	6-8	320	12/15/1999	3	North Dakota	Cold Spring, Minn.
92	Watkins, Carlos	DT	6-3	305	12/5/1993	8	Clemson	Mooresboro, N.C.
91	Wheat, Tyrus	DE	6-2	263	12/8/1999	2	Mississippi State	Amite, La.
6	Wilson, Donovan	S	6-0	205	2/21/1995	6	Texas A&M	Shreveport, La.
PRACTI	CE SOUAD							
75	Ball. Josh	Т	6-8	320	5/15/1998	4	Marshall	Fredericksburg, Va.
31	Butler. Josh	CB	6-0	320 186	11/25/1996	1	Michigan State	Mesquite, Texas
20	Cook, Dalvin	RB	5-10	210	8/10/1995	8	Florida State	Opa-locka, FL
16	Cropper, Jalen	WR	5-10 5-11	180	5/3/2001	o 1	Fresno State	Parlier, Calif.
34	Davis, Malik		5-11 5-10	205	11/26/1998	2	Florida	· · · · · · · · · · · · · · · · · · ·
		RB						Tamp, Fla.
95	Daxon, Denzel	DT	6-2	304	3/27/1999	R	Illinois	Nassau, Bahamas
85	Fant, Princeton	TE	6-2	250	3/11/1999	1	Tennessee	Nashville, Tenn.
43	Hall, Kemon	CB	5-11	190	6/2/1997	2	North Texas	Calhoun City, Miss.
84	Harmon, Kelvin	WR	6-2	215	12/15/1996	3	North Carolina State	Palmyra, N.J.
47	Harris, Darius	LB	6-2	238	1/17/1996	5	Middle Tennessee	Horn Lake, Miss.
96	Hoskins, Phil	DT	6-5	315	1/2/1997	4	Kentucky	Toledo, OH
33	Johnson, Emany	S	6-2	218	11/17/2000	R	Nevada	Richmond, Calif.
55	Lawson, Carl	DE	6-2	265	6/29/1995	8	Auburn	Alpharetta, GA
59	Mogensen, Brock	LB	6-2	234	2/9/2001	R	South Dakota	Farmington, Minn.
27	Oruwariye, Amani	CB	6-2	202	2/9/1996	5	Penn State	Tampa, Fla.
65	Shepley, Dakoda	G	6-4	290	12/27/1994	3	British Columbia	Windsor, Ontario
41	Vigil, Nick	LB	6-2	230	8/20/1993	9	Utah State	Plain City, Utah
RESERV	E/INJURED							
26	Bland, DaRon	СВ	6-2	202	7/12/1999	3	Fresno State	Modesto, Calif.
64	Bostick, Earl	T	6-6	315	12/31/1998	3 1	Kansas	Barnwell, S.C.
71	Edoga, Chuma	0L	6-4	315	5/25/1997	6	Southern California	Atlanta, Ga.
51	Johnson, Durrell	DE	6-3	260	6/26/1998	1	Liberty	Baltimore, Md.
90	Lawrence, DeMarcus	DE	6-3	254	4/28/1992	11	Boise State	Aiken, S.C.
					9/21/1992			
98	Phillips, Jordan	DT	6-6	341		10	Oklahoma	Towanda, Kan.
62	Thomas, Nate	G/T	6-5	332	8/22/2001	R	Louisiana	New Orleans, La.

202/ DALI	AS COMBOYS	ALPHABETICAL	RUSTER
ZUZ4 DALI	LAS GUWDUIS	ALFIIADETIGAL	. NUƏLEN

54 Williams, Sam DE 6-4 262 3/31/1999 3 Mississippi Montgomery, Ala.

2024 DALLAS COWBOYS NUMERICAL ROSTER

2	NO.	NAME	POS	HT	WT	AGE	EXP	COLLEGE	HOW ACQ	
Series	1	Jalen Tolbert	WR	6-1	200	25	3	South Alabama	D3-'22	
A Date Prescott	2		CB							
5	3									
Depart Wilson S										
Tervon Diggs										
Safvortace Furpin										
10 Cooper Rush										
11 Micah Parsons	-									
13 DeMarvion Oversthown LB 6-3 230 24 2 Texas D3-23										
14 Markquese Bell										
17	14					24		Florida A&M	UDFA-'22	
18	15		RB							
19										
22 Caelen Carson CB 6-0 193 22 R Walse Forest D5-74										
22			QB						T(SF)-'23	
24 Strate Muksuamu S 64 215 24 South Carolina D6b-21										
25 Andrew Booth										
Mails Hooker S 6-1 215 28 8 Ohio State FA-21										
29 C. J. Goodwin										
Second S										
Mariet Luriau LB 6-2 234 23 R Notré Dame D3h-24	30									
Hunter Luepke	35						R			
A	40	Hunter Luepke				24	2	North Dakota State		
Eric Kendriicks	42									
Second Repairs DE 6-4 255 25 2 Clemson PS(Clm)-24	44								FA-'23	
56										
Section										
Maxi Smith	50									
Tyler Cuyton										
Fig. 2										
			-							
Zack Martin G	67									
76 Ásim Richards Ť 64 315 23 2 North Carolina D5-23 78 Tercence Steele T 6-8 320 24 3 North Dakota D5-22 99 Matt Waletzko T 6-8 320 24 3 North Dakota D5-22 90 Ryan Flournoy WR 6-1 202 24 R Southeast Missouri State 06-24 81 John Stephens TE 6-6 245 25 2 Loutisian-Lafeyette UDFA-23 33 Jalen Brooks WR 6-1 203 24 2 South Garolina D7-23 86 Luke Schoonmaker TE 6-5 255 25 2 2 Michigan D2-23 87 Jake Ferguson TE 6-5 255 25 2 3 Wisconsin D1-20 90 Bryun Spann-Ford TE 6-6 260 24 Minham Minham	70	Zack Martin		6-4	315				D1-'14	
Terence Steele	73	Tyler Smith	G/T	6-5	320	23		Tulsa	D1-'22	
Mart Waletzko	76									
Ryan Flournoy										
Second Description										
Base Procks WR 6-1 203 24 2 2 2 2 3 2 4 2 2 3 2 4 2 3 3 4 2 3 3 4 2 3 3 4 3 3 3 3 3 3 3										
Be										
87 Jake Ferguson TE 6-5 252 25 3 Wisconsin D4-22 88 Cebee Lamb WR 6-2 197 25 5 Oklahoma D1-20 89 Brewyn Spann-Ford TE 6-6 260 24 R Minnesota UDFA-23 91 Tyrus Wheat DE 6-2 263 24 2 Mississippi State UDFA-23 92 Carlos Watkins DT 6-3 305 30 8 Clemson (PS)WAS-24 94 Marshawn Kneeland DE 6-3 267 23 R Western Michigan D2-24 99 Cosa Odighizuwa DT 6-2 294 26 4 UCLA D3a-21 999 Chauchecy Golston DE 6-3 25 26 4 UCLA D3a-21 999 Chauchecy Golston DE 6-1 18 23 1 Fresno State UCLA D3a-21										
Base CeeDee Lamb WR 6-2 197 25 5 Oklahoma D1-20									D2 23 D4-'22	
Brevyn Spann-Ford TE 6-6 260 24 R Minnesota UDFA-24										
Carlos Watkins	89				260			Minnesota	UDFA-'24	
11 12 13 15 15 15 15 15 15 15	91									
Marshawn Kneeland DE 6-3 267 23 R Western Michigan D2-'24										
Description										
PRACTICE SQUAD										
PRACTICE SQUAD 16										
		•	DΕ	0-0	∠85	20	4	IUWa	υου- Z I	
Dalvin Coòk			,				_	5 0	11054 100	
Amani Oruwariye										
31										
S 6-2 218 23 R Nevada Nev										
Malik Davis RB 5-10 205 25 2 Florida UDFA-'22										
Nick Vigil	34									
43 Kemon Hall CB 5-11 190 27 2 North Texas W(SF)-'24 47 Darius Harris LB 6-2 238 28 5 Middle Tennessee FA-'24 55 Carl Lawson DE 6-2 265 29 8 Auburn FA-'24 59 Brock Mogensen LB 6-2 234 23 R South Dakota UDFA-'24 65 Dakoda Shepley G 6-4 290 29 3 British Columbia FA-'23 75 Josh Ball T 6-8 320 26 4 Marshall D4b-'21 84 Kelvin Harmon WR 6-2 215 27 3 North Carolina State FA-'24 85 Princeton Fant TE 6-2 250 25 1 Tennessee UDFA-'23 95 Denzel Daxon DT 6-2 304 25 R Illinois UDFA-'24 <t< td=""><td>41</td><td></td><td></td><td></td><td></td><td></td><td></td><td>Utah State</td><td></td></t<>	41							Utah State		
47 Darius Harris LB 6-2 238 28 5 Middle Tennessee FA-24 55 Carl Lawson DE 6-2 265 29 8 Auburn FA-24 59 Brock Mogensen LB 6-2 234 23 R South Dakota UDFA-'24 65 Dakoda Shepley G 6-4 290 29 3 British Columbia FA-'23 75 Josh Ball T 6-8 320 26 4 Marshall D4b-'21 84 Kelvin Harmon WR 6-2 215 27 3 North Carolina State FA-'24 85 Princeton Fant TE 6-2 250 25 1 Tennessee UDFA-'23 95 Denzel Daxon DT 6-2 304 25 R Illinois UDFA-'24 96 Phil Hoskins DT 6-5 315 27 4 Kentucky FA-'24 <td rowsp<="" td=""><td>43</td><td></td><td>CB</td><td></td><td></td><td></td><td>2</td><td></td><td></td></td>	<td>43</td> <td></td> <td>CB</td> <td></td> <td></td> <td></td> <td>2</td> <td></td> <td></td>	43		CB				2		
59 Brock Mogensen LB 6-2 234 23 R South Dakota UDFA-'24 65 Dakoda Shepley G 6-4 290 29 3 British Columbia FA-'23 75 Josh Ball T 6-8 320 26 4 Marshall D4b-'21 84 Kelvin Harmon WR 6-2 215 27 3 North Carolina State FA-'24 85 Princeton Fant TE 6-2 250 25 1 Tennessee UDFA-'23 95 Denzel Daxon DT 6-2 304 25 R Illinois UDFA-'23 96 Phil Hoskins DT 6-5 315 27 4 Kentucky FA-'24 RESERVE/INJURED V 26 DaRon Bland CB 6-2 202 25 3 Fresno State D5b-'22 54 Sam Williams DE 6-3 260 26 1	47		LB	6-2		28	5		FA-'24	
Dakoda Shepley G G G G G G G G G	55									
T G-8 320 26 4 Marshall D4b-'21										
84 Kelvin Harmon WR 6-2 215 27 3 North Carolina State FA-'24 85 Princeton Fant TE 6-2 250 25 1 Tennessee UDFA-'23 95 Denzel Daxon DT 6-2 304 25 R Illinois UDFA-'24 96 Phil Hoskins DT 6-5 315 27 4 Kentucky FA-'24 96 Phil Hoskins DT 6-5 315 27 4 Kentucky FA-'24 96 Phil Hoskins DE 6-3 315 27 4 Kentucky FA-'24 90 DaRon Bland CB 6-2 202 25 3 Fresno State D5b-'22 51 Durrell Johnson DE 6-3 260 26 1 Liberty UDFA-'23 54 Sam Williams DE 6-4 262 25 3 Mississippi D2-'22 62										
85 Princeton Fant TE 6-2 250 25 1 Tennessee UDFA-'23 95 Denzel Daxon DT 6-2 304 25 R Illinois UDFA-'24 96 Phil Hoskins DT 6-5 315 27 4 Kentucky FA-'24 8ESERVE/INJURED 26 DaRon Bland CB 6-2 202 25 3 Fresno State D5b-'22 51 Durrell Johnson DE 6-3 260 26 1 Liberty UDFA-'23 54 Sam Williams DE 6-4 262 25 3 Mississippi D2-'22 62 Nate Thomas G/T 6-5 332 23 R Louisiana D7a-'24 64 Earl Bostick T 6-6 315 25 1 Kansas UDFA-'23 71 Chuma Edoga OL 6-4 315 27 6 Southern California										
95 Denzel Daxon DT 6-2 304 25 R Illinois UDFA-'24 96 Phil Hoskins DT 6-5 315 27 4 Kentucky FA-'24 RESERVE/INJURED 26 DaRon Bland CB 6-2 202 25 3 Fresno State D5b-'22 51 Durrell Johnson DE 6-3 260 26 1 Liberty UDFA-'23 54 Sam Williams DE 6-4 262 25 3 Mississippi D2-'22 62 Nate Thomas G/T 6-5 332 23 R Louisiana D7a-'24 64 Earl Bostick T 6-6 315 25 1 Kansas UDFA-'23 71 Chuma Edoga OL 6-4 315 27 6 Southern California UFA(ktl)-'23 90 DeMarcus Lawrence DE 6-3 254 32 11 Boise State<										
Phil Hoskins DT 6-5 315 27 4 Kentucky FA-'24										
RESERVE/INJURED 26 DaRon Bland CB 6-2 202 25 3 Fresno State D5b-'22 51 Durrell Johnson DE 6-3 260 26 1 Liberty UDFA-'23 54 Sam Williams DE 6-4 262 25 3 Mississippi D2-'22 62 Nate Thomas G/T 6-5 332 23 R Louisiana D7a-'24 64 Earl Bostick T 6-6 315 25 1 Kansas UDFA-'23 71 Chuma Edoga OL 6-4 315 27 6 Southern California UFA(tt)-'23 90 DeMarcus Lawrence DE 6-3 254 32 11 Boise State D2-'14	95 96									
26 DaRon Bland CB 6-2 202 25 3 Fresno State D5b-'22 51 Durrell Johnson DE 6-3 260 26 1 Liberty UDFA-'23 54 Sam Williams DE 6-4 262 25 3 Mississippi D2-'22 62 Nate Thomas G/T 6-5 332 23 R Louisiana D7a-'24 64 Earl Bostick T 6-6 315 25 1 Kansas UDFA-'23 71 Chuma Edoga OL 6-4 315 27 6 Southern California UFA(ktl)-'23 90 DeMarcus Lawrence DE 6-3 254 32 11 Boise State D2-'14					0.0	_,	•			
51 Durrell Johnson DE 6-3 260 26 1 Liberty UDFA-'23 54 Sam Williams DE 6-4 262 25 3 Mississippi D2-'22 62 Nate Thomas G/T 6-5 332 23 R Louisiana D7a-'24 64 Earl Bostick T 6-6 315 25 1 Kansas UDFA-'23 71 Chuma Edoga OL 6-4 315 27 6 Southern California UFA(tt)-'23 90 DeMarcus Lawrence DE 6-3 254 32 11 Boise State D2-'14			CB	6-2	202	25	2	Fraeno Stata	D5h-'22	
54 Sam Williams DE 6-4 262 25 3 Mississippi D2-'22 62 Nate Thomas G/T 6-5 332 23 R Louisiana D7a-'24 64 Earl Bostick T 6-6 315 25 1 Kansas UDFA-'23 71 Chuma Edoga OL 6-4 315 27 6 Southern California UFA(att)-'23 90 DeMarcus Lawrence DE 6-3 254 32 11 Boise State D2-'14										
62 Nate Thomas G/T 6-5 332 23 R Louisiana D7a-'24 64 Earl Bostick T 6-6 315 25 1 Kansas UDFA-'23 71 Chuma Edoga OL 6-4 315 27 6 Southern California UFA(Atl)-'23 90 DeMarcus Lawrence DE 6-3 254 32 11 Boise State D2-'14										
64 Earl Bostick T 6-6 315 25 1 Kansas UDFA-'23 71 Chuma Edoga OL 6-4 315 27 6 Southern California UFA(Atl)-'23 90 DeMarcus Lawrence DE 6-3 254 32 11 Boise State D2-'14	62									
71 Chuma Edoga OL 6-4 315 27 6 Southern California UFA(At1)-'23 90 DeMarcus Lawrence DE 6-3 254 32 11 Boise State D2-'14	64									
90 DeMarcus Lawrence DE 6-3 254 32 11 Boise State D2-'14	71								UFA(Atl)-'23	
98 Jordan Phillips DT 6-6 341 32 10 Oklahoma T(NYG)-'24	90	DeMarcus Lawrence	DE	6-3	254	32		Boise State	D2-'14 ´	
	98	Jordan Phillips	DT	6-6	341	32	10	Oklahoma	T(NYG)-'24	

2024 DALLAS COWBOYS POSITIONAL ROSTER

NO.	NAME	POS.	HT.	WT.	AGE	EXP.	COLLEGE	HOW ACQ.
				OUARTI	ERBACKS (3)			
4	Dak Prescott	QB	6-2	228	31	9	Mississippi State	D4b-'16
10	Cooper Rush	QB	6-3	224	30	7	Central Michigan	FA-'20
19	Trey Lance	QB	6-4	226	24	4	North Dakota State	T(SF)-'23
	,			RUNNIN	G BACKS (4)			· /
15	Ezekiel Elliott	RB	6-0	226	29	9	Ohio State	FA-'24
23	Rico Dowdle	RB	5-11	218	26	5	South Carolina	UDFA-'20
10	Hunter Luepke	FB	6-1	245	24	2	North Dakota State	UDFA-'23
12	Deuce Vaughn	RB	5-5	180	22	2	Kansas State	D6b-'23
					CEIVERS (6)			
	Jalen Tolbert	WR	6-1	200	25	3	South Alabama	D3-'22
	Brandin Cooks	WR	5-10	193	31	11	Oregon State	T(Hou)-'23
	KaVontae Turpin	WR	5-7	155	28	3	TCU	UDFA-'22
0	Ryan Flournoy	WR	6-1	202	24	R	Southeast Missouri State	D6-'24
3	Jalen Brooks	WR	6-1	203	24	2	South Carolina	D7-'23
8	CeeDee Lamb	WR	6-2	197	25	5	Oklahoma	D1-20
					FENDS (4)			
1	John Stephens	TE	6-6	245	25	2	Louisiana-Lafayette	UDFA-'23
6	Luke Schoonmaker	TE	6-5	255	26	2	Michigan	D2-'23
37	Jake Ferguson	TE TE	6-5 6-6	252 260	25 24	3 R	Wisconsin	D4-'22
9	Brevyn Spann-Ford	IE	0-0			К	Minnesota	UDFA-'24
		0.40			IVE LINE (9)			
6	Cooper Beebe	G/C	6-3	322	23	R	Kansas State	D3a-'24
0	Tyler Guyton	T G	6-7 6-4	322 315	22	R	Oklahoma	D1-'24
6 7	T.J. Bass Brock Hoffman	C	6-4	315	25 25	2 2	Oregon	UDFA-'23 FA-'22
	Zack Martin	G	6-4	315	33	11	Virginia Tech Notre Dame	D1-'14
0 3	Tyler Smith	G/T	6-5	320	23	3	Tulsa	D1-14 D1-'22
5 6	Asim Richards	T	6-4	315	23	2	North Carolina	D5-'23
8	Terence Steele	Ť	6-6	320	27	5	Texas Tech	UDFA-'20
9	Matt Waletzko	T	6-8	320	24	3	North Dakota	D5a-'22
				DEFENS	SIVE LINE (9)			
1	Micah Parsons	DE	6-3	250	25	4	Penn State	D1-'21
2	KJ Henry	DE	6-4	255	25	2	Clemson	PS(Cin)-'24
8	Mazi Smith	DT	6-3	328	23	2	Michigan	D1-'23
1	Tyrus Wheat	DE	6-2	263	24	2	Mississippi State	UDFA-'23
2	Carlos Watkins	DT	6-3	305	30	8	Clemson	(PS)WAS-'24
3	Linval Joseph	NT	6-4	329	35	15	East Carolina	FA- ['] 24
4	Marshawn Kneeland	DE	6-3	267	23	R	Western Michigan	D2-'24
7	Osa Odighizuwa	DT	6-2	294	26	4	UCLA	D3a-'21
9	Chauncey Golston	DE	6-5	285	26	4	Iowa	D3b-'21
				LINEB	ACKERS (5)			
3	DeMarvion Overshown	LB	6-3	230	24	2	Texas	D3-'23
8	Damone Clark	LB	6-2	245	24	3	Louisiana State	D5c-'22
5	Marist Liufau	LB	6-2	234	23	R	Notre Dame	D3b-'24
0	Eric Kendricks	LB	6-0	232	32	10	UCLA	FA-'24
7	Buddy Johnson	LB	6-2	240	25	2	Texas A&M	FA '23
			- 46		/E BACKS (10)			
	Jourdan Lewis	СВ	5-10	190	29	8	Michigan	D3-'17
	Donovan Wilson	S	6-0	205	29	6	Texas A&M	D6-'19
4	Trevon Diggs	СВ	6-1 6-2	204	26	5	Alabama	D2-'20
4 1	Markquese Bell	S CB	6-2 6-0	218 193	24 22	3 R	Florida A&M Wake Forest	UDFA-'22 D5-'24
1 4	Caelen Carson Israel Mukuamu	S	6-4	215	24	4	South Carolina	D5- 24 D6b-'21
4 5	Andrew Booth	CB	6-0	200	24	3	Clemson	T(MIN)-'24
ა 8	Malik Hooker	S	6-1	215	28	8	Ohio State	FA-'21
9	C.J. Goodwin	CB	6-3	195	34	9	California (PA)	PS(Cin)-'18
0	Juanyeh Thomas	S	6-1	215	24	2	Georgia Tech	UDFA-'22
	Juanyon momuo				ALISTS (3)		Jeorgia reon	QD171 ZZ
	Bryan Anger	Р	6-3	214	35	13	California	FA-'21
7	Brandon Aubrey	K	6-3	208	29	2	Notre Dame	FA-'23
4	Trent Sieg	LS	6-3	240	29	7	Colorado State	FA-23 FA-'23
	. Tonk olog			,		,	Join and Olute	171 20

HOW THE COWBOYS WERE BUILT/CONTRACT STATUS

YEAR	DRAFT PICKS (32)	FREE AGENTS (10)	COLLEGE FREE AGENTS (12)	TRADES/WAIVERS (4)	PRACTICE SQUAD (3)
2014	Z. Martin (1st) D. Lawrence (2nd) *				(0)
2016	E. Elliott (1st) D. Prescott (4th)				
2017	J. Lewis (3rd)				
2018					C. Goodwin (PS Cin -'18)
2019	D. Wilson (6th)				
2020	C. Lamb (1st) T. Diggs (2nd)	C. Rush (FA-'20)	R. Dowdle (UDFA-'20) T. Steele (UDFA-'20)		
2021	M. Parsons (1st) O. Odighizuwa (3rd-a) C. Golston (3rd-b) I. Mukuamu (6th-b)	B. Anger (FA-'21) M. Hooker (FA-'21)			
2022	T. Smith (1st) S. Williams (2nd) * J. Tolbert (3rd) J. Ferguson (4th) D. Bland (5th) * D. Clark (5th) M. Waletzko (5th)	B. Hoffman (FA-'22)	M. Bell (UDFA-'22) J. Thomas (UDFA-'22) K. Turpin (UDFA-'22)		
2023	M. Smith (1st) L. Schoonmaker (2nd) D. Overshown (3rd) A. Richards (5th) D. Vaughn (6th) J. Brooks (7th)	B. Aubrey (FA-'23) C. Edoga (UFA Atl -'23) * B. Johnson (FA '23) T. Sieg (FA-'23)	T. Bass (UDFA-'23) E. Bostick (UDFA-'23) * D. Johnson (UDFA-'23) * H. Luepke (UDFA-'23) J. Stephens (UDFA-'23) T. Wheat (UDFA-'23)	B. Cooks (T Hou -'23) T. Lance (T SF -'23)	
2024	T. Guyton (1st) M. Kneeland (2nd) C. Beebe (3rd-a) M. Liufau (3rd-b) C. Carson (5th) R. Flournoy (6th) N. Thomas (7th-a) *	L. Joseph (FA-'24) E. Kendricks (FA-'24)	B. Spann-Ford (UDFA-'24)	A. Booth (T MIN -'24) J. Phillips (T NYG -'24) *	K. Henry (PS Cin -'24) C. Watkins (PS WAS-'24)

Key: * Reserve/Injured

CONTRACT STATUS							
PLAYER	SIGNED THROUGH	PLAYER	SIGNED THROUGH	PLAYER	SIGNED THROUGH		
Bryan Anger	2024	KJ Henry	2025	Asim Richards	2026		
	2025	Brock Hoffman		Cooper Rush	2024		
	2025	Malik Hooker			2026		
Cooper Beebe		Buddy Johnson			2024		
	2024	Durrell Johnson *			2026		
	2025	Linval Joseph			2025		
Andrew Booth	2025	Eric Kendricks			2024		
Earl Bostick *	2025	Marshawn Kneeland	2027		2028		
Jalen Brooks	2026	CeeDee Lamb			2025		
Caelen Carson	2027	Trey Lance	2024		2025		
Damone Clark	2025	DeMarcus Lawrence *	2024	Nate Thomas *			
Brandin Cooks		Jourdan Lewis	2024	Jalen Tolbert	2025		
Trevon Diggs	2028	Marist Liufau	2027	KaVontae Turpin	2024		
	2024	Hunter Luepke	2025		2026		
	2024	Zack Martin			2025		
Ezekiel Elliott		Israel Mukuamu	2024	Carlos Watkins	2024		
Jake Ferguson	2025	Osa Odighizuwa	2024	Tyrus Wheat	2024		
Ryan Flournoy	2027	DeMarvion Overshown			2025		
Chauncey Golston	2024	Micah Parsons	2024		2025		
	2024	Jordan Phillips *	2024				
Tyler Guyton	2027	Dak Prescott					

2024 DALLAS COWBOYS CONTRACT ANALYSIS

	OFFENSE	2024	2025	2026	2027	2028	2029	2030
	Lance, Trey		UFA					
QB	Prescott, Dak		UFA				UFA	
g	Rush, Cooper		UFA				UFA	
	Dowdle, Rico		UFA					
m	Elliott, Ezekiel		UFA					
RB	Luepke, Hunter		OI A	RFA	UFA			
	Vaughn Deuce				UFA			
	Brooks, Jalen				UFA			
	Cooks, Brandin		UFA					
2	Flournoy, Ryan					UFA		
W R	Lamb, CeeDee						UFA	
_	Tolbert, Jalen			UFA				
	Turpin, KaVontae		RFA	UFA				
	Ferguson, Jake			UFA				
Ш	Schoonmaker, Luke				UFA			
-	Spann-Ford, Brevyn				RFA	UFA		
	Stephens, John			RFA	UFA			
	Bass, T.J.			RFA	UFA			
	Beebe, Cooper					UFA		
	Bostick, Earl (IR)*			ERFA	RFA	UFA		
	Edoga, Chuma (IR)*		UFA					
	Guyton, Tyler					OPTION	UFA	
OL	Hoffman, Brock		ERFA	RFA	UFA			
O	Martin, Zack		UFA					
	Richards, Asim				UFA			
	Smith, Tyler			OPTION	UFA			
	Steele, Terence						UFA	
	Thomas, Nate (IR)*					UFA		
	Waletzko, Matt			UFA				

	DEFENSE	2024	2025	2026	2027	2028	2029	2030
	Golston, Chauncey		UFA					
	Henry, KJ			RFA	UFA			
	Johnson, Durrell (IR)*			ERFA	RFA	UFA		
	Joseph, Linval		UFA					
	Kneeland, Marshawn					UFA		
	Lawrence, DeMarcus (IR-R)*		UFA					
ᆸ	Odighizuwa, Osa		UFA					
	Parsons, Micah		OPTION	UFA				
	Philips, Jordan (IR)*		UFA					
	Smith, Mazi				OPTION	UFA		
	Watkins, Carlos		UFA					
	Wheat, Tyrus		ERFA	RFA	UFA			
	Williams, Sam (IR)*			UFA				
	Clark, Damone			UFA				
_	Johnson, Buddy			UFA				
P	Kendricks, Eric		UFA					
	Liufau, Marist					UFA		
	Overshown, DeMarvion				UFA			
	Bell, Markquese		RFA	UFA				
	Bland, DaRon (IR-R)*			UFA				
	Booth, Andrew			UFA				
	Carson, Caelen					UFA		
m	Diggs, Trevon						UFA	
DB	Goodwin, C.J.		UFA					
	Hooker, Malik				UFA			
	Lewis, Jourdan		UFA					
	Mukuamu, Israel		UFA					
	Thomas, Juanyeh		RFA	UFA				
	Wilson, Donovan			UFA				

	SPECIAL TEAMS	2024	2025	2026	2027	2028	2029	2030
	Anger, Bryan		UFA					
S	Aubrey, Brandon			RFA	UFA			
0,	Sieg, Trent		UFA					

Player is under contract for season
Player will be an exclusive rights free agent
Player will be an unrestricted free agent
Player will be a restricted free agent
Player has a club option available

WHEN BUILT AND WHEN THEY GOT TO THE COWBOYS

1st Round (10)

[16] Zack Martin (2014)

[20] Brandin Cooks (2014-NO)

[4] Ezekiel Elliott (2016)

[15] Malik Hooker (2017-IND)

[17] CeeDee Lamb (2020)

[3] Trey Lance (2021-SF)

[12] Micah Parsons (2021)

[24] Tyler Smith (2022)

[26] Mazi Smith (2023)

[29] Tyler Guyton (2024)

2nd Round (6)

[46] Linval Joseph (2010-NYG)

[45] Eric Kendricks (2015-MIN)

[51] Trevon Diggs (2020)

[42] Andrew Booth (2022-MIN)

[58] Luke Schoonmaker (2023)

[56] Marshawn Kneeland (2024)

3rd Round (8)

[70] Bryan Anger (2012-JAX)

[92] Jourdan Lewis (2017)

[75] Osa Odighizuwa (2021)

[84] Chauncey Golston (2021)

[88] Jalen Tolbert (2022)

[90] DeMarvion Overshown (2023)

[73] Cooper Beebe (2024)

[87] Marist Liufau (2024)

4th Round (4)

[135] Dak Prescott (2016)

[142] Carlos Watkins (2017-HOU)

[140] Buddy Johnson (2021-PIT)

[129] Jake Ferguson (2022)

5th Round (5)

[155] Matt Waletzko (2022)

[176] Damone Clark (2022)

[137] KJ Henry (2023-WAS)

[169] Asim Richards (2023)

[174] Caelen Carson (2024)

6th Round (4)

[213] Donovan Wilson (2019)

[227] Israel Mukuamu (2021)

[212] Deuce Vaughn (2023)

[216] Ryan Flournoy (2024)

7th Round (1)

[244] Jalen Brooks (2023)

Undrafted (15)

C.J. Goodwin (2014-PIT)

Cooper Rush (2017)

Trent Sieg (2018)

Rico Dowdle (2020)

Terence Steele (2020)

Markquese Bell (2022)

Brock Hoffman (2022)

Juanyeh Thomas (2022)

KaVontae Turpin (2022)

Brandon Aubrey (2023)

T.J. Bass (2023)

Hunter Luepke (2023)

John Stephens (2023)

Tyrus Wheat (2023)

Brevyn Spann-Ford (2024)

WHEN THEY GOT TO THE COWBOYS

WHEN BUILT AND WHEN THEY GOT TO THE COWBOYS

2014 (1)

Zack Martin, Round 1

2016 (2)

Ezekiel Elliott, Round 1 Dak Prescott, Round 4

2017 (1)

Jourdan Lewis, Round 3

2018 (1)

C.J. Goodwin, Practice Squad (CIN)

2019 (1)

Donovan Wilson, Round 6

2020 (5)

CeeDee Lamb, Round 1 Trevon Diggs, Round 2 Rico Dowdle, UDFA Cooper Rush, FA Terence Steele, UDFA

2021 (6)

Micah Parsons, Round 1 Chauncey Golston, Round 3 Osa Odighizuwa, Round 3 Israel Mukuamu, Round 6 Bryan Anger, FA Malik Hooker, FA

2022 (9)

Tyler Smith, Round 1
Jalen Tolbert, Round 3
Jake Ferguson, Round 4
Damone Clark, Round 5
Matt Waletzko, Round 5
Markquese Bell, UDFA
Brock Hoffman, FA
Juanyeh Thomas, UDFA
KaVontae Turpin, UDFA

2023 (15)

Mazi Smith, Round 1
Luke Schoonmaker, Round 2
DeMarvion Overshown, Round 3
Asim Richards, Round 5
Deuce Vaughn, Round 6
Jalen Brooks, Round 7
Brandon Aubrey, FA
T.J. Bass, UDFA
Brandin Cooks, Trades (HOU)
Buddy Johnson, FA
Trey Lance, Trades (SF)
Hunter Luepke, UDFA
Trent Sieg, FA
John Stephens, UDFA
Tyrus Wheat, UDFA

2024 (12)

Tyler Guyton, Round 1
Marshawn Kneeland, Round 2
Cooper Beebe, Round 3
Marist Liufau, Round 3
Caelen Carson, Round 5
Ryan Flournoy, Round 6
Andrew Booth, Trades (MIN)
KJ Henry, Practice Squad (CIN)
Linval Joseph, FA
Eric Kendricks, FA
Brevyn Spann-Ford, UDFA
Carlos Watkins, Practice Squad (WAS)

2024 TRANSACTIONS BY DATE

- Jan. 15......Signed Earl Bostick, Josh Butler, Jalen Cropper, Princeton Fant, Buddy Johnson, Durrell Johnson, Racey McMath and Sheldrick Redwine as Reserve/Future.
- Jan. 16..... Signed **Dakoda Shepley** as Reserve/Future.
- Jan. 17..... Signed Martavis Bryant, Snoop Conner and Malik Davis as Reserve/Future.
- March 6..... Signed Carl Davis.
- March 14... Signed Jourdan Lewis and Trent Sieg.
- March 15... Signed C.J. Goodwin and Eric Kendricks.
- March 19... Signed Rico Dowdle.
- April 11..... Signed Chuma Edoga.
- April 16 Signed Royce Freeman.
- April 29 Signed Damien Wilson.
- April 30 Signed Tyron Billy-Johnson.
- May 8...... Released Martavis Bryant.
- May 10......Signed Cooper Beebee, Caelen Carson, Corey Crooms, Denzel Daxon, Josh DeBerry, Ryan Flournoy, Tyler Guyton, Alec Holler, Cam Johnson, Emany Johnson, Jason Johnson, Marist Liufau, Brock Mogensen, Nathaniel Peat, Justin Rogers, Brevyn Spann-Ford, Nate Thomas, Byron Vaughns and Julius Wood.
- June 11 Signed Marshawn Kneeland.
- June 18..... Signed Gareon Conley and Willie Harvey.
- July 25 Placed Trevon Diggs on Active/PUP.
- July 27 Signed Deontay Burnett and Kelvin Harmon and released Gareon Conley.
- July 28 Acquired Kemon Hall off waivers from San Francisco.
- July 30 Trevon Diggs passed his physical and was removed from Active/PUP.
- Aug. 1 Signed Al-Quadin Muhammad and Shaka Toney and waived/injured Corey Crooms.
- Aug. 6 Waived Byron Vaughns, placed CeeDee Lamb on Reserve/Did Not Report, placed Sam Williams on Reserve/Injured and signed Darius Harris, Albert Huggins and Nick Vigil.
- Aug. 9 Traded Nahshon Wright to Minnesota for Andrew Booth.
- Aug. 14 Waived/Injured Shaka Toney and signed Cohl Cabral.
- Aug. 15 Released Carl Davis and acquired Jordan Phillips via trade from the N.Y. Giants.
- Aug. 18 Placed Earl Bostick on Reserve/Injured and signed Carl Lawson.
- Aug. 20 Released **Sheldrick Redwine**.
- Aug. 26 Waived Deontay Burnett, Cohl Cabral, Josh DeBerry, Willie Harvey, Alec Holler, Cam Johnson, Jason Johnson, Nathaniel Peat and Eric Scott. Waived/Injured David Durden, Viliami Fehoko and Durrell Johnson. Released Tyron Billy-Johnson, Albert Huggins and Damien Wilson. Signed CeeDee Lamb to a four-year contract extension.
- Aug. 27 Waived Josh Ball, Josh Butler, Snoop Conner, Jalen Cropper, Malik Davis, Denzel Daxon, Princeton Fant, Kemon Hall, Kelvin Harmon, Emany Johnson, Racey McMath, Brock Mogensen, Justin Rogers, Julius Wood. Released Royce Freeman, Darius Harris, Carl Lawson, Dakoda Shepley and Nick Vigil. Placed DaRon Bland on Reserve/Injured Designated for Return and Nate Thomas on Reserve/Injured. Signed Linval Joseph. Signed CeeDee Lamb to a four-year contract extension and placed him on Reserve/Exempt.
- Aug. 28Signed Josh Ball, Josh Butler, Jalen Cropper, Malik Davis, Denzel Daxon, Princeton Fant, Kemon Hall, Darius Harris, Kelvin Harmon, Emany Johnson, Carl Lawson, Brock Mogensen, Dakoda Shepley and Nick Vigil to the practice squad. Released Al-Quadin Muhammad.
- Aug. 29 Signed Dalvin Cook, Amani Oruwariye and Phil Hoskins to the practice squad and placed Chuma Edoga on Reserve/Injured.
- Sept. 7 Activated CeeDee Lamb from Reserve/Exempt.
- Sept. 9 Signed **Dak Prescott** to a four-year contract extension.
- Sept. 18 Placed Jordan Phillips on Reserve/Injured and signed Carlos Watkins.
- Oct. 1 Placed **DeMarcus Lawrence** on Reserve/Injured and signed **KJ Henry**.

2024 TRANSACTIONS BY PLAYER

BEEBEE, Cooper - G/C	FEHOKO, Viliami - DE	McMATH, Racey - WR
5/10Signed	8/26Waived/Injured	1/15Signed as a Reserve/Future
BILLY-JOHNSON, Tyron - WR	FLOURNOY, Ryan -WR	8/27Waived
4/30Signed 8/26Released	5/10Signed	MOGENSEN, Brock - LB 5/10Signed
BOOTH, Andrew - CB	FREEMAN, Royce - RB 4/16Signed	8/27Waived
8/9Acquired via trade from Minnesota	8/27Released	8/28Signed to practice squad
BOSTICK, Earl - T	GOODWIN, C.J CB	MUHAMMAD, Al-Quadin - DE
1/15Śigned as a Reserve/Future	3/15Signed	8/1Signed
8/18Placed on Reserve/Injured	GUYTON, Tyler - T	8/28Released
BRYANT, Martavis - WR	5/10Signed	ORUWARIYE, Amani - CB
1/17Signed as a Reserve/Future	HALL, Kemon - CB	8/29 Signed top practice squad
5/8Released	7/28Acquired off waivers 8/27Waived	PEAT, Nathaniel - RB
BURNETT, Deontay - WR 7/27Signed	8/28Signed to practice squad	5/10Signed 8/26Waived
8/26Waived	HARRIS, Darius - LB	PHILLIPS, Jordan - DT
BALL, Josh - T	8/6Signed	8/15Acquired via trade from the N.Y. Giants
8/27Waived	8/27Released	9/18 Placed on Reserve/Injured
8/28Signed to practice squad	8/28Signed to practice squad	PRESCOTT, Dak - QB
BLAND, DaRon - CB	HARMON, Kelvin - WR	9/9Signed a four-year extension
8/27Placed on Reserve/Injured-DFR	7/27Signed	REDWINE, Sheldrick - S
BUTLER, Josh - CB	8/27Waived	1/15Signed as a Reserve/Future
1/15Signed as a Reserve/Future 8/27Waived	8/28Signed to practice squad HARVEY, Willie - LB	8/20Released ROGERS, Justin - DT
8/28 Signed to practice squad	6/18Signed	5/10Signed
CABRAL, Cohl - C	8/26Waived	8/27Waived
8/14Signed	HENRY, KJ - DE	SCOTT, Eric - CB
8/26Waived	10/1Signed	8/26Waived
CARSON, Caelen - CB	HOLLER, Alec - TE	SHEPLEY, Dakoda - G
5/10Signed	5/10Signed	1/16Signed as a Reserve/Future
CONNER, Snoop - RB	8/26Waived	8/27Released
1/17Signed as a Reserve/Future	HOSKINS, Phil - DT	8/28Signed to practice squad
8/27Waived CONLEY, Gareon - CB	8/29Signed top practice squad HUGGINS, Albert - DT	SIEG, Trent - LS 3/14Signed
6/18Signed	8/6Signed	SPANN-FORD, Brevyn - TE
7/27Released	8/26Released	5/10 Signed
COOK, Dalvin - RB	JOHNSON, Buddy - LB	THOMAS, Nate - T
8/29 Signed top practice squad	1/15Signed as a Reserve/Future	5/10Signed
CROOMS, Corey - WR	JOHNSON, Cam - WR	8/27Placed on Reserve/Injured
5/10Signed	5/10Signed	TONEY, Shaka - DE
8/1Waived/injured CROPPER, Jalen - WR	8/26Waived JOHNSON, Durrell - DE	8/1Signed 8/14Waived/Injured
1/15Signed as a Reserve/Future	1/15Signed as a Reserve/Future	VAUGHNS, Byron - LB
8/27Waived	8/26Waived/Injured	5/10Signed
8/28Signed to practice squad	JOHNSON, Emany - S	8/6Waived
DAVIS, Carl - DT	5/10Signed	VIGIL, Nick - LB
3/6Signed	8/27Waived	8/6Signed
8/15Released	8/28Signed to practice squad	8/27Released
DAVIS, Malik - RB 1/17Signed as a Reserve/Future	JOHNSON, Jason - LB 5/10Signed	8/28Signed to practice squad WATKINS, Carlos - DT
8/27Waived	8/26Waived	9/18Signed
8/28Signed to practice squad	JOSEPH, Linval - NT	WILLIAMS, Sam - DE
DAXON, Denzel - DT	8/27Signed	8/6Placed on Reserve/Injured
5/10Signed	KENDRICKS, Eric- LB	WILSON, Damien - LB
8/27Waived	3/15Signed	4/29Signed
8/28Signed to practice squad	KNEELAND, Marshawn - DE	8/26Released
DEBERRY, Josh- CB	6/11Signed	WOOD, Julius - S
5/10Signed 8/26Waived	LAMB, CeeDee - WR 8/6Placed on Reserve/DNR	5/10Signed 8/27Waived
DIGGS, Trevon - CB	8/27Placed on Reserve/Exempt	WRIGHT, Nahshon - CB
7/25Placed on Active/PUP	9/7Activated	8/9Traded to Minnesota
7/30Passed physical	8/26Signed a four-year extension	
DOWDLE, Rico - RB	LAWRENCE, DeMarcus - DE	
3/19Signed	10/1Placed on Reserve/Injured	
DURDEN, David - WR	LAWSON, Carl - DE	
8/26Waived/Injured	8/18Signed 8/27Released	
EDOGA, Chuma - T 4/11Signed	8/28Signed to practice squad	
8/29Placed on Reserve/Injured	LEWIS, Jourdan - CB	
FANT, Princeton- TE	3/14Signed	
1/15Signed as a Reserve/Future	LIUFAU, Marist - LB	
8/27Waived	5/10Signed	

1/15......Signed as a Reserve/Future 8/27......Waived 8/28......Signed to practice squad



2024 DALLAS COWBOYS STATISTICS

WON 2, LOST	2			
9/8	W	33-17	at Cleveland	67,431
9/15	L	19-44	New Orleans	93,691
9/22	L	25-28	Baltimore	93,566
9/26	W	20-15	at N.Y. Giants	80,425

		•
2024 TEAM STATISTICS	DAL	OPP.
FIRST DOWNS	75	79
Rushina	19	40
Passing	48	36
Penalty	8	3
Third Down-Made/Att	20/50	16/48
Third Down Efficiency	40.0%	33.3%
Fourth Down-Made/Att	2/5	6/9
Fourth Down Efficiency	40.0%	66.7%
TOTAL NET YARDS	1,323	1,421
Avg. Per Game	330.8	355.3
Total Plays	247	251
Avg. Per Play	5.4	5.7
NET YARDS RUSHING	301	583
Avg. Per Game	75.3	145.8
Total Rushes	85	127
Avg. Per Rush	3.5	4.6
NET YARDS PASSING	1,022	838
Avg. Per Game	255.5	209.5
Sacked/Yards Lost	10/56	8/37
Gross Yards	1,078	875
Attempts/Completions	152/97	116/76
Pct. of Completion	63.8%	65.5%
Had Intercepted	2	4
PUNTS/AVERAGE	14/51.5	13/47.8
Net Punting Average	41.3	40.4
PUNT RETURN/AVG.	5/19.2	8/15.4
KICKOFF RETURN/AVG.	8/26.6	10/23.5
INTERCEPTION RETURN/AVG.	4/2.3	2/23.5
PENALTIES/YARDS	32/244	33/244
FUMBLES/BALL LOST	5/1	2/0
TOUCHDOWNS	9	12
Rushing	2	8
Passing	6	4
Returns	1	0
EXTRA POINTS/ATTEMPTS	7/7	11/12
TWO POINT CONVERSION/ATT.	0/2	0/0
FIELD GOALS/ATTEMPTS	12/13	7/8
AVG. TIME OF POSSESSION	27:03	32:57

SCORE BY PERIODS	Q1	Q2	Q3	Q4	OT	PTS
TEAM	20	36	16	25	0	97
OPPONENTS	34	34	23	13	0	104

SCORING	TD	RU	PA	RT	PAT	FG	2PT	S	PTS
B. Aubrey	0	0	0	0	7/7	12/13	0	0	43
C. Lamb	2	0	2	0	0/0	0/0	0	0	12
K. Turpin	2	0	1	1	0/0	0/0	0	0	12
B. Cooks	1	0	1	0	0/0	0/0	0	0	6
R. Dowdle	1	0	1	0	0/0	0/0	0	0	6
E. Elliott	1	1	0	0	0/0	0/0	0	0	6
D. Prescott	1	1	0	0	0/0	0/0	0	0	6
J. Tolbert	1	0	1	0	0/0	0/0	0	0	6
TEAM	9	2	6	1	7/7	12/13	0	0	97
OPPONENTS	12	8	4	0	11/12	7/8	0	0	104

2-Pt Conv: TM 0-2, OPP 0-0

SACKS: D. Lawrence 3.0, E. Kendricks 2.0, M. Parsons 1.0, C. Golston 1.0, D. Overshown 1.0, $\bf TM$ 8.0, $\bf OPP$ 9.0

FUM/LOST: D. Prescott 3/0, C. Lamb 1/1, J. Ferguson 1/0, TM 5/1, OPP 2/0

RUSHING	NO.	YDS	AVG	LONG	TD
R. Dowdle	34	134	3.9	10	0
E. Elliott	24	81	3.4	9	1
C. Lamb	6	33	5.5	12	0
D. Prescott	7	21	3.0	8	1
D. Vaughn	7	20	2.9	4	0
H. Luepke	2	8	4.0	6	0
K. Turpin	2	3	1.5	2	0
B. Cooks	2	2	1.0	5	0
C. Rush	1	-1	-1.0	-1	0
TEAM	85	301	3.5	12	2
OPPONENTS	127	583	4.6	29	8

RECEIVING	NO.	YDS	AVG	LONG	TD
C. Lamb	20	316	15.8	65t	2
J. Ferguson	16	159	9.9	26	0
J. Tolbert	13	160	12.3	39	1
B. Cooks	9	91	10.1	21t	1
R. Dowdle	9	74	8.2	18	1
K. Turpin	5	55	11.0	23	1
L. Schoonmaker	7	48	6.9	15	0
E. Elliott	6	36	6.0	15	0
H. Luepke	6	73	12.2	24	0
J. Brooks	3	52	17.3	24	0
D. Vaughn	2	14	7.0	8	0
T. Smith	1	0	0.0	0	0
B. Spann-Ford	0	0	0.0	0	0
TEAM	97	1,078	11.1	65t	6
OPPONENTS	76	875	11.5	70t	4

NO.	YDS	AVG	LONG	TD
1	8	8.0	8	0
1	1	1.0	1	0
1	0	0.0	0	0
1	0	0.0	0	0
4	9	2.3	8	0
2	47	23.5	47	0
	NO. 1 1 1 1 4 2	1 8 1 1 1 0 1 0	1 8 8.0 1 1 1.0 1 0 0.0 1 0 0.0 4 9 2.3	1 8 8.0 8 1 1 1.0 1 1 0 0.0 0 1 0 0.0 0 4 9 2.3 8

PUNTING	NO.	YDS	AVG	NET	ТВ	IN	LG	В
B. Anger	14	721	51.5	41.3	1	4	62	0
TEAM	14	721	51.5	41.3	1	4	62	0
OPPONENTS	13	621	47.8	40.4	0	6	62	0

PUNT RETURNS	RET	FC	YDS	AVG	LONG	TD
K. Turpin	5	3	96	19.2	60t	1
TEAM	5	3	96	19.2	60t	1
OPPONENTS	8	4	123	15.4	28	0

KICKOFF RETURNS	NO.	YDS	AVG	LONG	TD
J. Thomas	6	144	24.0	33	0
K. Turpin	2	69	34.5	35	0
TEAM	8	213	26.6	35	0
OPPONENTS	10	235	23.5	31	0

FIELD GOALS	1-19	20-29	30-39	40-49	50+
B. Aubrey	0/0	0/0	1/1	5/5	6/7
TEAM	0/0	0/0	1/1	5/5	6/7
OPPONENTS	0/0	2/2	1/1	2/3	2/2

B. Aubrey: (57, 40, 50, 46) (52, 38, 48, 40) (65, 51) (60, 40, 51WR)

OPP: (51) (26) (46WL) (52, 41, 38, 22, 42)

PASSING	ATT	CMP	YDS	CMP%	YDS/ATT	TD	TD%	INT	INT%	LONG	SACK/LOST	RATING
D. Prescott	149	96	1,072	64.4	7.2	6	4.0	2	1.3	65t	10/56	93.6
C. Rush	3	1	6	33.3	2.0	0	0.0	0	0.0	6	0/0	42.4
TEAM	152	97	1,078	63.8	7.1	6	3.9	2	1.3	65t	10.0/56	92.5
OPPONENTS	116	76	875	65.5	7.5	4	3.4	4	3.4	70t	8.0/37	85.2

2024 DALLAS COWBOYS DEFENSIVE STATISTICS

RNK	PLAYER	TKL	AST	TOTAL	SACKS/YDS	TFL/YDS	QBPR	FR	FF	INT/YDS	PD
1.	Kendricks, Eric	20	22	42	2.0/-8		1			1/8	1
2.	Overshown, DeMarvion	19	10	29	1.0/-3		1				1
3.	Wilson, Donovan	7	16	23			1			1/0	2
4.	Diggs, Trevon	14	5	19						1/1	3
5.	Parsons, Micah	10	8	18	1.0/-5	1/-4	21				1
6.	Hooker, Malik	13	4	17							1
7.	Lewis, Jourdan	10	6	16							2
8.	Carson, Caelen	14	1	15							2
9.	Clark, Damone	9	6	15							
10.	Lawrence, DeMarcus	4	9	13	3.0/-20	1/-2	8		1		
11.	Odighizuwa, Osa	6	6	12		1/-2	7				1
12.	Liufau, Marist	7	3	10		1/-3	1				
13.	Kneeland, Marshawn	4	5	9		1/-5	6				1
14.	Smith, Mazi	5	3	8		1/-3	1				
15.	Golston, Chauncey	1	7	8	1.0/-1		4				
16.	Booth, Andrew	4	0	4							
17.	Joseph, Linval	1	3	4							
18.	Oruwariye, Amani	3	0	3		1/-1				1/0	2
19.	Wheat, Tyrus	1	1	2							
20.	Thomas, Juanyeh	1	0	1					1		
21.	Phillips, Jordan	0	1	1			2				
	Vigil, Nick	0	1	1							
23.	Lawson, Carl						3				

Ast=Assist, TFL=Tackle for a Loss, QBPR=Pressures, Int=Interception, FR=Fumble Recovery, FF=Forced Fumble, PD=Pass Defense

	2024 COWBOYS S	PEC	IAL	TEAMS	;		
RNK	PLAYER	S	Α	TOT	FF	FR	BL
1.	Luepke, Hunter	2	3	5			
2.	Thomas, Juanyeh	3	0	3	1		
3.	Brooks, Jalen	2	1	3			
4.	Overshown, DeMarvion	1	2	3			
5.	Bell, Markquese	2	0	2			
	Sieg, Trent	2	0	2			
	Vigil, Nick	2	0	2			
8.	Liufau, Marist	1	1	2			
9.	Goodwin, C.J.	1	0	1			
	Kneeland, Marshawn	1	0	1			
	Mukuamu, Israel	1	0	1			
12.	Wheat, Tyrus	0	1	1			
13.	Golston, Chauncey	0	0	0			1

		DEFE	NSIVE ST	TATS BY RANK			
PRESSURES		SACKS		TACKLES FOR LOS	S	INTERCEPTIO	NS
PLAYER	NO	PLAYER	NO	PLAYER	NO	PLAYER	NO
1. M. Parsons	21	1. D. Lawrence	3.0	1. M. Kneeland	1	1. T. Diggs	1
2. D. Lawrence	8	2. E. Kendricks	2.0	D. Lawrence	1	E. Kendricks	1
3. O. Odighizuwa	7	3. C. Golston	1.0	M. Liufau	1	A. Oruwariye	1
4. M. Kneeland	6	D. Overshown	1.0	O. Odighizuwa	1	D. Wilson	1
5. C. Golston	4	M. Parsons	1.0	A. Oruwariye	1		

FORCED FUMBLES		FUMBLE RECOVERIES	S	PASSES DEFE	NSED
PLAYER	NO	PLAYER	NO	PLAYER	NO
1. D. Lawrence	1			1. T. Diggs	3
				2. C. Carson	2
				J. Lewis	2
				A. Oruwariye	2
				D. Wilson	2

2024 TEAM STATS

																cc	WBOYS																
		FIRST D	OWNS		TOTAL O	FF.	R	RUSHING	G		P/	ASSING-			INT	BY DAL.	PUNTS	PL	INT RE	TURNS	KC	RETUR	RNS	PEN	l.	FUM.			S	SCORIN	IG		
		TRF	a Pe	YDS	PLYS	AVG	YDS	ATT	AVG	YDS	SK/YD	ATT	COM	-1	NO Y	DS TD	NO-AVG	NO	YDS	FC TD	NO	YDS	TD	NO-Y	DS	NO/LT	TD	TDr '	TDp TD	Ort P/	AT 2-P	T FG	T.O.P.
9/8	@ Cleveland	15 7	3 0	265	60	4.4	102	25	4.1	163	3 / 16	32	19	0		9 0	6 - 49.0	5	96	0 1	1	34	0	11 -	85	1/0	3	1	1 1	1 3	/3 0/0		
9/15	NEW ORLEANS	20 5 1		353	66	5.3	68	21	3.2	285	3 / 14	42	28	2		0 0	1 - 53.0		0	0 0	5	121	0		26	1/0	1		1 0				
9/22	BALTIMORE	26 2 1		412	70	5.9	51	16	3.2	361	3 / 18	51	28	0		0 0	4 - 52.3			2 0		58	0		44	2/1	3		2 0				
9/26	@ N.Y. Giants	14 5 9	0	293	51	5.7	80	23	3.5	213	1 / 8	27	22	0	1	0 0	3 - 55.0	0	0	1 0	0	0	0	11 -	89	1/0	2	0	2 0) 2	/2 0/0) 2/3	24:23
10/6	@ Pittsburgh																																
10/13	DETROIT																																
10/27 11/3	@ San Francisco @ Atlanta																																
11/10	@ Alianta PHILADELPHIA																1	-															
11/18	HOUSTON																																
11/24	@ Washington																																
11/28	N.Y. GIANTS																																
12/9	CINCINNATI																																
12/15	@ Carolina																																
12/22	TAMPA BAY																				1												
12/29	@ Philadelphia																				1												
TBD	WASHINGTON																																
	2024 Totals	75 19 4	8 8	1323	247	5.4	301	85	3.5	1022	10 / 56	152	97	2	4	9 0	14 - 51.5	5 5	96	3 1	8	213	0	32 -	244	5/1	9	2	6 1	1 7	/7 0/2	2 12/1	3 27:03
	3rd DOWN	9/8 at Clevela	nd		4/14	28.6%			10/12 [DETROI	т					11/1	8 HOUSTO	NI.					12/15	@ Card	dino							SEASON	TOTAL
	EFFICIENCY	9/15 NEW OF				3 46.2%					rancisco				-		4 @ Washi					-		TAMPA								20 / 50	40.0%
	LITICILIVOT	9/22 BALTIM		'		3 53.8%				Atlanta					=		8 N.Y. GIAI					-		@ Phila		ia						20 / 30	40.076
		9/26 @ N.Y. 0				30/0%				PHILADE					-		CINCINNA					_		NASHIN									
		10/6 @ Pittsb					_								=							_								_			
		FIRST D	OWNS	11	TOTAL O	FF.	l R	RUSHING	G	I	P/	ASSING-			INT		PONENTS		INT RE	TURNS	l KO	RETU	RNS	PEN	1.	FUM	 		S		IG		
		FIRST D		YDS	TOTAL O			RUSHING	-	YDS	P <i>/</i> SK/YD	ASSING-				BY OPP	PUNTS	PL		TURNS FC TE		RETUI		PEN NO-Y		FUM.	 TD	TDr		SCORIN		T FG	T.O.P.
9/8	@ Cleveland	TRP		YDS 230	TOTAL O PLYS 70	FF. AVG	YDS 93		G AVG 4.9	YDS 137				1 2	NO Y		PUNTS	PL	YDS	TURNS FC TE 0 0	NO	RETUR YDS 97			DS	FUM. NO/LT	 TD 2	TDr 1	TDp TD	Ort P/			
9/8 9/15	@ Cleveland NEW ORLEANS	TRP	a Pe 3 2		PLYS	AVG	YDS	ATT	AVG		SK/YD	ATT	COM	1 2 1	NO Y	BY OPP 'DS TD	PUNTS NO-AVG	PL NO	YDS 72	FC TE	NO 4	YDS	TD	NO-Y	DS 64	NO/LT		1	TDp TD	Ort P/	AT 2-P) 1/1	30:54
		T R F	a Pe 3 2 3 1	230	PLYS 70	AVG 3.3	YDS 93	ATT 19	AVG 4.9	137	SK/YD 6 / 32	ATT 45	COM 24		0 2	SY OPP 'DS TD 0 0	PUNTS NO-AVG 7 - 51.0	PL NO 5 0	72 0	FC TD	NO 4 0	YDS 97	TD 0	NO-Y 11 - 5 -	DS 64	NO/LT 1/0	2	1 4	TDp TD	Ort P/ O 2	AT 2-P /2 0/0 /6 0/0) 1/1) 1/1	30:54 30:31
9/15 9/22 9/26	NEW ORLEANS	T R F	a Pe 3 2 3 1 3 0	230 432	PLYS 70 56	3.3 7.7	93 190	ATT 19 39	AVG 4.9 4.9	137 242	SK/YD 6 / 32 1 / 1	ATT 45 16	24 11	1	NO Y 0 2 0	BY OPP 'DS TD 0 0 47 0	PUNTS NO-AVG 7 - 51.0 1 - 49	PL NO 5 0 2	72 0 29	FC TE 0 0 1 0	NO 4 0 2	97 0	TD 0 0	NO-Y 11 - 5 - 13 -	64 40	NO/LT 1/0 0/0	2 6	1 4 3	1 0 2 0	Ort P/ O 2 O 5 O 4	AT 2-P /2 0/0 /6 0/0) 1/1) 1/1) 0/1	30:54 30:31 34:45
9/15 9/22 9/26 10/6	NEW ORLEANS BALTIMORE @ N.Y. Giants @ Pittsburgh	T R F 15 5 8 24 15 8 24 16 8	a Pe 3 2 3 1 3 0	230 432 456	70 56 60	3.3 7.7 7.6	93 190 274	19 39 45	4.9 4.9 6.1	137 242 182	SK/YD 6 / 32 1 / 1 0 / 0	45 16 15	24 11 12	1 0	NO Y 0 2 0	OPP (DS TD 0 0 0 0 0 0 0 0 0 0 0 0 0 0 0 0 0 0	PUNTS NO-AVG 7 - 51.0 1 - 49 4 - 42.8	PL NO 5 0 2	72 0 29	FC TD 0 0 1 0 2 0	NO 4 0 2	97 0 51	TD 0 0 0	NO-Y 11 - 5 - 13 -	64 40 105	1/0 0/0 0/0	2 6 4	1 4 3	TDp TD 1 0 2 0 1 0	Ort P/ O 2 O 5 O 4	AT 2-P /2 0/0 /6 0/0 /4 0/0) 1/1) 1/1) 0/1	30:54 30:31 34:45
9/15 9/22 9/26 10/6 10/13	NEW ORLEANS BALTIMORE @ N.Y. Giants @ Pittsburgh DETROIT	T R F 15 5 8 24 15 8 24 16 8	a Pe 3 2 3 1 3 0	230 432 456	70 56 60	3.3 7.7 7.6	93 190 274	19 39 45	4.9 4.9 6.1	137 242 182	SK/YD 6 / 32 1 / 1 0 / 0	45 16 15	24 11 12	1 0	NO Y 0 2 0	OPP (DS TD 0 0 0 0 0 0 0 0 0 0 0 0 0 0 0 0 0 0	PUNTS NO-AVG 7 - 51.0 1 - 49 4 - 42.8	PL NO 5 0 2	72 0 29	FC TD 0 0 1 0 2 0	NO 4 0 2	97 0 51	TD 0 0 0	NO-Y 11 - 5 - 13 -	64 40 105	1/0 0/0 0/0	2 6 4	1 4 3	TDp TD 1 0 2 0 1 0	Ort P/ O 2 O 5 O 4	AT 2-P /2 0/0 /6 0/0 /4 0/0) 1/1) 1/1) 0/1	30:54 30:31 34:45
9/15 9/22 9/26 10/6 10/13 10/27	NEW ORLEANS BALTIMORE @ N.Y. Giants @ Pittsburgh DETROIT @ San Francisco	T R F 15 5 8 24 15 8 24 16 8	a Pe 3 2 3 1 3 0	230 432 456	70 56 60	3.3 7.7 7.6	93 190 274	19 39 45	4.9 4.9 6.1	137 242 182	SK/YD 6 / 32 1 / 1 0 / 0	45 16 15	24 11 12	1 0	NO Y 0 2 0	OPP (DS TD 0 0 0 0 0 0 0 0 0 0 0 0 0 0 0 0 0 0	PUNTS NO-AVG 7 - 51.0 1 - 49 4 - 42.8	PL NO 5 0 2	72 0 29	FC TD 0 0 1 0 2 0	NO 4 0 2	97 0 51	TD 0 0 0	NO-Y 11 - 5 - 13 -	64 40 105	1/0 0/0 0/0	2 6 4	1 4 3	TDp TD 1 0 2 0 1 0	Ort P/ O 2 O 5 O 4	AT 2-P /2 0/0 /6 0/0 /4 0/0) 1/1) 1/1) 0/1	30:54 30:31 34:45
9/15 9/22 9/26 10/6 10/13 10/27 11/3	NEW ORLEANS BALTIMORE @ N.Y. Giants @ Pittsburgh DETROIT @ San Francisco @ Atlanta	T R F 15 5 8 24 15 8 24 16 8	a Pe 3 2 3 1 3 0	230 432 456	70 56 60	3.3 7.7 7.6	93 190 274	19 39 45	4.9 4.9 6.1	137 242 182	SK/YD 6 / 32 1 / 1 0 / 0	45 16 15	24 11 12	1 0	NO Y 0 2 0	OPP (DS TD 0 0 0 0 0 0 0 0 0 0 0 0 0 0 0 0 0 0	PUNTS NO-AVG 7 - 51.0 1 - 49 4 - 42.8	PL NO 5 0 2	72 0 29	FC TD 0 0 1 0 2 0	NO 4 0 2	97 0 51	TD 0 0 0	NO-Y 11 - 5 - 13 -	64 40 105	1/0 0/0 0/0	2 6 4	1 4 3	TDp TD 1 0 2 0 1 0	Ort P/ O 2 O 5 O 4	AT 2-P /2 0/0 /6 0/0 /4 0/0) 1/1) 1/1) 0/1	30:54 30:31 34:45
9/15 9/22 9/26 10/6 10/13 10/27 11/3 11/10	NEW ORLEANS BALTIMORE @ N.Y. Giants @ Pittsburgh DETROIT @ San Francisco @ Atlanta PHILADELPHIA	T R F 15 5 8 24 15 8 24 16 8	a Pe 3 2 3 1 3 0	230 432 456	70 56 60	3.3 7.7 7.6	93 190 274	19 39 45	4.9 4.9 6.1	137 242 182	SK/YD 6 / 32 1 / 1 0 / 0	45 16 15	24 11 12	1 0	NO Y 0 2 0	OPP (DS TD 0 0 0 0 0 0 0 0 0 0 0 0 0 0 0 0 0 0	PUNTS NO-AVG 7 - 51.0 1 - 49 4 - 42.8	PL NO 5 0 2	72 0 29	FC TD 0 0 1 0 2 0	NO 4 0 2	97 0 51	TD 0 0 0	NO-Y 11 - 5 - 13 -	64 40 105	1/0 0/0 0/0	2 6 4	1 4 3	TDp TD 1 0 2 0 1 0	Ort P/ O 2 O 5 O 4	AT 2-P /2 0/0 /6 0/0 /4 0/0) 1/1) 1/1) 0/1	30:54 30:31 34:45
9/15 9/22 9/26 10/6 10/13 10/27 11/3 11/10	NEW ORLEANS BALTIMORE (@ N.Y. Giants (@ Pittsburgh DETROIT (@ San Francisco (@ Atlanta PHILADELPHIA HOUSTON	T R F 15 5 8 24 15 8 24 16 8	a Pe 3 2 3 1 3 0	230 432 456	70 56 60	3.3 7.7 7.6	93 190 274	19 39 45	4.9 4.9 6.1	137 242 182	SK/YD 6 / 32 1 / 1 0 / 0	45 16 15	24 11 12	1 0	NO Y 0 2 0	OPP (DS TD 0 0 0 0 0 0 0 0 0 0 0 0 0 0 0 0 0 0	PUNTS NO-AVG 7 - 51.0 1 - 49 4 - 42.8	PL NO 5 0 2	72 0 29	FC TD 0 0 1 0 2 0	NO 4 0 2	97 0 51	TD 0 0 0	NO-Y 11 - 5 - 13 -	64 40 105	1/0 0/0 0/0	2 6 4	1 4 3	TDp TD 1 0 2 0 1 0	Ort P/ O 2 O 5 O 4	AT 2-P /2 0/0 /6 0/0 /4 0/0) 1/1) 1/1) 0/1	30:54 30:31 34:45
9/15 9/22 9/26 10/6 10/13 10/27 11/3 11/10 11/18 11/24	NEW ORLEANS BALTIMORE (@ N.Y. Giants (@ Pittsburgh DETROIT (@ San Francisco (@ Atlanta PHILADELPHIA HOUSTON (@ Washington	T R F 15 5 8 24 15 8 24 16 8	a Pe 3 2 3 1 3 0	230 432 456	70 56 60	3.3 7.7 7.6	93 190 274	19 39 45	4.9 4.9 6.1	137 242 182	SK/YD 6 / 32 1 / 1 0 / 0	45 16 15	24 11 12	1 0	NO Y 0 2 0	OPP (DS TD 0 0 0 0 0 0 0 0 0 0 0 0 0 0 0 0 0 0	PUNTS NO-AVG 7 - 51.0 1 - 49 4 - 42.8	PL NO 5 0 2	72 0 29	FC TD 0 0 1 0 2 0	NO 4 0 2	97 0 51	TD 0 0 0	NO-Y 11 - 5 - 13 -	64 40 105	1/0 0/0 0/0	2 6 4	1 4 3	TDp TD 1 0 2 0 1 0	Ort P/ O 2 O 5 O 4	AT 2-P /2 0/0 /6 0/0 /4 0/0) 1/1) 1/1) 0/1	30:54 30:31 34:45
9/15 9/22 9/26 10/6 10/13 10/27 11/3 11/10 11/18 11/24 11/28	NEW ORLEANS BALTIMORE (® N.Y. Giants (® Pittsburgh DETROIT (® San Francisco (® Atlanta PHILADELPHIA HOUSTON (® Washington N.Y. GIANTS	T R F 15 5 8 24 15 8 24 16 8	a Pe 3 2 3 1 3 0	230 432 456	70 56 60	3.3 7.7 7.6	93 190 274	19 39 45	4.9 4.9 6.1	137 242 182	SK/YD 6 / 32 1 / 1 0 / 0	45 16 15	24 11 12	1 0	NO Y 0 2 0	OPP (DS TD 0 0 0 0 0 0 0 0 0 0 0 0 0 0 0 0 0 0	PUNTS NO-AVG 7 - 51.0 1 - 49 4 - 42.8	PL NO 5 0 2	72 0 29	FC TD 0 0 1 0 2 0	NO 4 0 2	97 0 51	TD 0 0 0	NO-Y 11 - 5 - 13 -	64 40 105	1/0 0/0 0/0	2 6 4	1 4 3	TDp TD 1 0 2 0 1 0	Ort P/ O 2 O 5 O 4	AT 2-P /2 0/0 /6 0/0 /4 0/0) 1/1) 1/1) 0/1	30:54 30:31 34:45
9/15 9/22 9/26 10/6 10/13 10/27 11/3 11/10 11/18 11/24	NEW ORLEANS BALTIMORE (@ N.Y. Giants (@ Pittsburgh DETROIT (@ San Francisco (@ Atlanta PHILADELPHIA HOUSTON (@ Washington	T R F 15 5 8 24 15 8 24 16 8	a Pe 3 2 3 1 3 0	230 432 456	70 56 60	3.3 7.7 7.6	93 190 274	19 39 45	4.9 4.9 6.1	137 242 182	SK/YD 6 / 32 1 / 1 0 / 0	45 16 15	24 11 12	1 0	NO Y 0 2 0	OPP (DS TD 0 0 0 0 0 0 0 0 0 0 0 0 0 0 0 0 0 0	PUNTS NO-AVG 7 - 51.0 1 - 49 4 - 42.8	PL NO 5 0 2	72 0 29	FC TD 0 0 1 0 2 0	NO 4 0 2	97 0 51	TD 0 0 0	NO-Y 11 - 5 - 13 -	64 40 105	1/0 0/0 0/0	2 6 4	1 4 3	TDp TD 1 0 2 0 1 0	Ort P/ O 2 O 5 O 4	AT 2-P /2 0/0 /6 0/0 /4 0/0) 1/1) 1/1) 0/1	30:54 30:31 34:45
9/15 9/22 9/26 10/6 10/13 10/27 11/3 11/10 11/18 11/24 11/28	NEW ORLEANS BALTIMORE (R) N.Y. Giants (P) Pittsburgh DETROIT (R) San Francisco (E) Atlanta PHILADELPHIA HOUSTON (E) Washington N.Y. GIANTS CINCINNATI	T R F 15 5 8 24 15 8 24 16 8	a Pe 3 2 3 1 3 0	230 432 456	70 56 60	3.3 7.7 7.6	93 190 274	19 39 45	4.9 4.9 6.1	137 242 182	SK/YD 6 / 32 1 / 1 0 / 0	45 16 15	24 11 12	1 0	NO Y 0 2 0	OPP (DS TD 0 0 0 0 0 0 0 0 0 0 0 0 0 0 0 0 0 0	PUNTS NO-AVG 7 - 51.0 1 - 49 4 - 42.8	PL NO 5 0 2	72 0 29	FC TD 0 0 1 0 2 0	NO 4 0 2	97 0 51	TD 0 0 0	NO-Y 11 - 5 - 13 -	64 40 105	1/0 0/0 0/0	2 6 4	1 4 3	TDp TD 1 0 2 0 1 0	Ort P/ O 2 O 5 O 4	AT 2-P /2 0/0 /6 0/0 /4 0/0) 1/1) 1/1) 0/1	30:54 30:31 34:45
9/15 9/22 9/26 10/6 10/13 10/27 11/3 11/10 11/18 11/24 11/28 12/9 12/15	NEW ORLEANS BALTIMORE (@ N.Y. Giants (@ Pittsburgh DETROIT (@ San Francisco (@ Atlanta PHILADELPHIA HOUSTON (@ Washington N.Y. GIANTS CINCINNATI (@ Carolina	T R F 15 5 8 24 15 8 24 16 8	a Pe 3 2 3 1 3 0	230 432 456	70 56 60	3.3 7.7 7.6	93 190 274	19 39 45	4.9 4.9 6.1	137 242 182	SK/YD 6 / 32 1 / 1 0 / 0	45 16 15	24 11 12	1 0	NO Y 0 2 0	OPP (DS TD 0 0 0 0 0 0 0 0 0 0 0 0 0 0 0 0 0 0	PUNTS NO-AVG 7 - 51.0 1 - 49 4 - 42.8	PL NO 5 0 2	72 0 29	FC TD 0 0 1 0 2 0	NO 4 0 2	97 0 51	TD 0 0 0	NO-Y 11 - 5 - 13 -	64 40 105	1/0 0/0 0/0	2 6 4	1 4 3	TDp TD 1 0 2 0 1 0	Ort P/ O 2 O 5 O 4	AT 2-P /2 0/0 /6 0/0 /4 0/0) 1/1) 1/1) 0/1	30:54 30:31 34:45
9/15 9/22 9/26 10/6 10/13 10/27 11/3 11/10 11/18 11/24 11/28 12/9 12/15 12/22	NEW ORLEANS BALTIMORE ② N.Y. Giants ② Pittsburgh DETROIT ② San Francisco ② Atlanta PHILADELPHIA HOUSTON ② Washington N.Y. GIANTS CINCINNATI ③ Carolina TAMPA BAY ② Philadelphia WASHINGTON	T R F 15 5 4 24 15 4 24 16 4 16 4 1	a Pe 3 2 3 1 3 0 2 0	230 432 456 303	PLYS 70 56 60 65	AVG 3.3 7.7 7.6 4.7	93 190 274 26	ATT 19 39 45 24	4.9 4.9 6.1 1.1	137 242 182 277	SK/YD 6 / 32 1 / 1 0 / 0 1 / 4	ATT 45 16 15 40	COM 24 11 12 29	1 0 1	NO 10 2 0 0 0	BY OPP 'DS TD 0 0 0 47 0 0 0 0 0 0	PUNTS NO-AVG 7 - 51.0 1 - 49 4 - 42.8 1 - 44.0	PL NO 5 0 2 1	YDS 72 0 29 22	FC TE 0 0 1 0 2 0 1 0 0 1	NO 4 0 2 4	97 0 51 87	TD 0 0 0 0 0 0 0 0 0 0 0 0 0 0 0 0 0 0 0	NO-Y 11 - 5 - 13 - 4 -	DS 64 40 105 35	NO/LT 1/0 0/0 0/0 1/0	2 6 4 0	1 4 3 0	TDp TE 1 0 0 0 0 0 0	Ort P/O 220 5.00 5.00 4.00 0.00 0.00	AT 2-P/2 0/N/6 0/N/6 0/N/0 0/N	0 1/1 0 1/1 0 0/1 0 5/5	30:54 30:31 34:45 35:37
9/15 9/22 9/26 10/6 10/13 10/27 11/3 11/10 11/18 11/24 11/28 12/9 12/15 12/22 12/29	NEW ORLEANS BALTIMORE (® N.Y. Giants (® Pittsburgh DETROIT (® San Francisco (® Atlanta PHILADELPHIA HOUSTON (® Washington N.Y. GIANTS CINCINNATI (® Carolina TAMPA BAY (® Philadelphia	T R F 15 5 8 24 15 8 24 16 8	a Pe 3 2 3 1 3 0 2 0	230 432 456 303	70 56 60	3.3 7.7 7.6	93 190 274	ATT 19 39 45 24	4.9 4.9 6.1 1.1	137 242 182 277	SK/YD 6 / 32 1 / 1 0 / 0	ATT 45 16 15 40	COM 24 11 12 29	1 0	NO 10 2 0 0 0	BY OPP 'DS TD 0 0 0 47 0 0 0 0 0 0	PUNTS NO-AVG 7 - 51.0 1 - 49 4 - 42.8	PL NO 5 0 2 1	YDS 72 0 29 22	FC TE 0 0 1 0 2 0 1 0 0 1	NO 4 0 2 4	97 0 51 87	TD 0 0 0 0 0 0 0 0 0 0 0 0 0 0 0 0 0 0 0	NO-Y 11 - 5 - 13 -	DS 64 40 105 35	NO/LT 1/0 0/0 0/0 1/0	2 6 4	1 4 3 0	TDp TD 1 0 2 0 1 0	Ort P/O 220 5.00 5.00 4.00 0.00 0.00	AT 2-P/2 0/N/6 0/N/6 0/N/0 0/N	0 1/1 0 1/1 0 0/1 0 5/5	30:54 30:31 34:45 35:37
9/15 9/22 9/26 10/6 10/13 10/27 11/3 11/10 11/18 11/24 11/28 12/9 12/15 12/22 12/29	NEW ORLEANS BALTIMORE ② N.Y. Giants ② Pittsburgh DETROIT ② San Francisco ② Atlanta PHILADELPHIA HOUSTON ② Washington N.Y. GIANTS CINCINNATI ③ Carolina TAMPA BAY ② Philadelphia WASHINGTON	T R F 15 5 4 24 15 4 24 16 4 16 4 1	a Pe 3 2 3 1 3 0 2 0	230 432 456 303	PLYS 70 56 60 65	AVG 3.3 7.7 7.6 4.7	93 190 274 26	ATT 19 39 45 24	4.9 4.9 6.1 1.1	137 242 182 277	SK/YD 6 / 32 1 / 1 0 / 0 1 / 4	ATT 45 16 15 40	COM 24 11 12 29	1 0 1	NO 10 2 0 0 0	BY OPP 'DS TD 0 0 0 47 0 0 0 0 0 0	PUNTS NO-AVG 7 - 51.0 1 - 49 4 - 42.8 1 - 44.0	PL NO 5 0 2 1	YDS 72 0 29 22	FC TE 0 0 1 0 2 0 1 0 0 1	NO 4 0 2 4	97 0 51 87	TD 0 0 0 0 0 0 0 0 0 0 0 0 0 0 0 0 0 0 0	NO-Y 11 - 5 - 13 - 4 -	DS 64 40 105 35	NO/LT 1/0 0/0 0/0 1/0	2 6 4 0	1 4 3 0	TDp TE 1 0 0 0 0 0 0	Ort P/O 220 5.00 5.00 4.00 0.00 0.00	AT 2-P/2 0/N/6 0/N/6 0/N/0 0/N	0 1/1 0 1/1 0 0/1 0 5/5	30:54 30:31 34:45 35:37
9/15 9/22 9/26 10/6 10/13 10/27 11/3 11/10 11/18 11/24 11/28 12/9 12/15 12/22 12/29	NEW ORLEANS BALTIMORE ② N.Y. Giants ② Pittsburgh DETROIT ② San Francisco ② Atlanta PHILADELPHIA HOUSTON ② Washington N.Y. GIANTS CINCINNATI ③ Carolina TAMPA BAY ② Philadelphia WASHINGTON	T R F 15 5 4 24 15 4 24 16 4 16 4 1	a Pe 3 2 3 1 3 0 2 0	230 432 456 303	PLYS 70 56 60 65	AVG 3.3 7.7 7.6 4.7	YDS 93 190 274 26	ATT 19 39 45 24	4.9 4.9 6.1 1.1	137 242 182 277	SK/YD 6 / 32 1 / 1 0 / 0 1 / 4	ATT 45 16 15 40	COM 24 11 12 29	1 0 1	NO 10 2 0 0 0	BY OPP (DS TD 0 0 0 47 0 0 0 0 0 0 0 0 0 0 0 0 0 0 0	PUNTS NO-AVG 7 - 51.0 1 - 49 4 - 42.8 1 - 44.0	PL NO 5 0 2 1 1	YDS 72 0 29 22	FC TE 0 0 1 0 2 0 1 0 0 1	NO 4 0 2 4	97 0 51 87	TD 0 0 0 0 0 0 0 0 0 0 0 0 0 0 0 0 0 0 0	NO-Y 11 - 5 - 13 - 4 -	DS 64 40 105 35	NO/LT 1/0 0/0 0/0 1/0	2 6 4 0	1 4 3 0	TDp TE 1 0 0 0 0 0 0	Ort P/O 220 5.00 5.00 4.00 0.00 0.00	AT 2-P/2 0/N/6 0/N/6 0/N/0 0/N/	0 1/1 0 1/1 0 0/1 0 5/5	30:54 30:31 34:45 35:37
9/15 9/22 9/26 10/6 10/13 10/27 11/3 11/10 11/18 11/24 11/28 12/9 12/15 12/22 12/29	NEW ORLEANS BALTIMORE ② N.Y. Giants ② Pittsburgh DETROIT ③ San Francisco ② Atlanta PHILADELPHIA HOUSTON ③ Washington N.Y. GIANTS CINCINNATI ② Carolina TAMPA BAY ② Philadelphia WASHINGTON 2024 Totals	T R F 15 5 24 15 4 24 16 4 16 4 1	a Pe 3 2 3 1 3 0 2 0	230 432 456 303	PLYS 70 56 60 65	AVG 3.3 7.7 7.6 4.7	93 190 274 26	ATT 19 39 45 24	4.9 4.9 6.1 1.1	137 242 182 277	SK/YD 6 / 32 1 / 1 0 / 0 1 / 4	ATT 45 16 15 40	COM 24 11 12 29	1 0 1	NO 10 2 0 0 0	BY OPP (DS TD 0 0 0 47 0 0 0 0 0 11/11	PUNTS NO-AVG 7 - 51.0 1 - 49 4 - 42.8 1 - 44.0	PU NO 5 0 2 1 1 1 1 1 1 1 1 1 1 1 1 1 1 1 1 1 1	YDS 72 0 29 22	FC TE 0 0 1 0 2 0 1 0 0 1	NO 4 0 2 4	97 0 51 87	TD 0 0 0 0 0 0 0 0 0 0 0 0 0 0 0 0 0 0 0	NO-Y 11 - 5 - 13 - 4 -	DS 64 40 105 35 35 244 Delina	NO/LT 1/0 0/0 0/0 1/0	2 6 4 0	1 4 3 0	TDp TE 1 0 0 0 0 0 0	Ort P/O 220 5.00 5.00 4.00 0.00 0.00	AT 2-P/2 0/M/6 0/M/6 0/M/0 0/M/12 0/M	0 1/1 0 1/1 0 0/1 0 5/5	30:54 30:31 34:45 35:37
9/15 9/22 9/26 10/6 10/13 10/27 11/3 11/10 11/18 11/24 11/28 12/9 12/15 12/22 12/29	NEW ORLEANS BALTIMORE (@ N.Y. Giants (@ Pittsburgh DETROIT (@ San Francisco (@ Atlanta PHILADELPHIA HOUSTON (@ Washington N.Y. GIANTS CINCINNATI (@ Carolina TAMPA BAY (@ Philadelphia WASHINGTON 2024 Totals 3rd DOWN	T R F 15 5 2 24 15 3 16 4 1 16 4 1 179 40 3 9/8 at Clevela 9/15 NEW OF 9/22 BALTIM	a Pe 3 2 3 1 3 0 0 0 0 0 0 0 0 0 0 0 0 0 0 0 0 0	230 432 456 303	PLYS 70 56 60 65 251 4/14 5/8 4/5/8	AVG 3.3 7.7 7.6 4.7 5.7 8 28.6% 8 62.5% 9 44.4%	93 190 274 26	127	4.9 4.9 6.1 1.1 10/13 I 10/27 7	137 242 182 277 277 838 B38 DETROI @ San F	SK/YD 6 / 32 1 / 1 0 / 0 1 / 4 8 / 37 T rancisco	ATT 45 16 15 40	COM 24 11 12 29	1 0 1	NO 10 2 0 0 0	9Y OPP 'DS TD 0 0 0 47 0 0 0 0	PUNTS NO-AVG 7 - 51.0 1 - 49 4 - 42.8 1 - 44.0 13 - 47.8 8 HOUSTC 4 @ WaSch 8 N.Y. GIAI	PL NO 5 0 2 2 1 1 1 1 1 1 1	YDS 72 0 29 22	FC TE 0 0 1 0 2 0 1 0 0 1	NO 4 0 2 4	97 0 51 87	0 0 0 0 0 0 0 0 0 0 0 0 0 0 0 0 0 0 0	NO-Y 11 - 5 - 13 - 4 - @ Carc TAMPA	244 Dblina BAY Badelph	NO/LT 1/0 0/0 0/0 1/0 1/0 1/0 1/0 1/0 1/0 1/0	2 6 4 0	1 4 3 0	TDp TE 1 0 0 0 0 0 0	Ort P/O 220 5.00 5.00 4.00 0.00 0.00	AT 2-P/2 0/M/6 0/M/6 0/M/0 0/M/12 0/M	0 1/1 0 1/1 0 0/1 0 5/5 0 7/8	30:54 30:31 34:45 35:37 32:57
9/15 9/22 9/26 10/6 10/13 10/27 11/3 11/10 11/18 11/24 11/28 12/9 12/15 12/22 12/29	NEW ORLEANS BALTIMORE (@ N.Y. Giants (@ Pittsburgh DETROIT (@ San Francisco (@ Atlanta PHILADELPHIA HOUSTON (@ Washington N.Y. GIANTS CINCINNATI (@ Carolina TAMPA BAY (@ Philadelphia WASHINGTON 2024 Totals 3rd DOWN	T R F 15 5 1 24 15 1 16 4 1 16 4 1 179 40 3 9/8 at Clevels 9/15 NEW OF	a Pe 3 2 3 1 3 1 0 2 0 0 0 0 0 0 0 0 0 0 0 0 0 0 0 0 0	230 432 456 303	PLYS 70 56 60 65 251 4/14 5/8 4/5/8	AVG 3.3 7.7 7.6 4.7 5.7 4.28.6% 8 62.5%	93 190 274 26	127	4.9 4.9 6.1 1.1 10/13 I 10/27 7	137 242 182 277 838 838 DETROI	SK/YD 6 / 32 1 / 1 0 / 0 1 / 4 8 / 37 T rancisco	ATT 45 16 15 40	COM 24 11 12 29	1 0 1	NO 10 2 0 0 0	9Y OPP 'DS TD 0 0 0 47 0 0 0 0	PUNTS NO-AVG 7 - 51.0 1 - 49 4 - 42.8 1 - 44.0 13 - 47.8 8 HOUSTC 4 @ Washi	PL NO 5 0 2 2 1 1 1 1 1 1 1	YDS 72 0 29 22	FC TE 0 0 1 0 2 0 1 0 0 1	NO 4 0 2 4	97 0 51 87	0 0 0 0 0 0 0 0 0 0 0 0 0 0 0 0 0 0 0	NO-Y 11 - 5 - 13 - 4 - @ Carr TAMPA	244 Dblina BAY Badelph	NO/LT 1/0 0/0 0/0 1/0 1/0 1/0 1/0 1/0 1/0 1/0	2 6 4 0	1 4 3 0	TDp TE 1 0 0 0 0 0 0	Ort P/O 220 5.00 5.00 4.00 0.00 0.00	AT 2-P/2 0/M/6 0/M/6 0/M/0 0/M/12 0/M	0 1/1 0 1/1 0 0/1 0 5/5 0 7/8	30:54 30:31 34:45 35:37 32:57

TEAM GAME-BY-GAME SCORING

					COW	BOYS			OPPONENTS					POINT	OVERALL	
DATE	OPPONENT	W/L/T	1ST	2ND	3RD	4TH	ОТ	TOTAL	1ST	2ND	3RD	4TH	ОТ	TOTAL	DIFF	RECORD
9/8	at Cleveland	W	7	13	10	3		33	3	0	7	7		17	+16	1-0
9/15	New Orleans	L	3	13	3	0		19	14	21	6	3		44	-25	1-1
9/22	Baltimore	L	3	3	0	19		25	14	7	7	0		28	-3	1-2
9/26	at N.Y. Giants	W	7	7	3	3		20	3	6	3	3		15	+5	2-2
10/6	at Pittsburgh															
10/13	Detroit															
10/27	at San Francisco															
11/3	at Atlanta															
11/10	Philadelphia															
11/18	Houston															
11/24	at Washington															
11/28	N.Y. Giants															
12/9	Cincinnati															
12/15	at Carolina															
12/22	Tampa Bay															
12/29	at Philadelphia															
1/5	Washington															
	2024 TOTALS	2-2	20	36	16	25		97	34	34	23	13		104	-7	2-2
	AVG/GAME		5.0	9.0	4.0	6.3		24.3	8.5	8.5	5.8	3.3		26.0	-1.8	

2024 SNAP COUNT

OFFENSE	9/8 @ CLE	9/15 NO	9/22 BAL	9/26 @ NYG	10/6 @ PIT	10/13 DET	10/27 @ SF	11/3 @ ATL	11/10 PHI	11/18 HOU	11/24 @ WAS	11/28 NYG	12/9 CIN	12/15 @ CAR	12/22 TB	12/29 @ PHI	TBD WAS	Total Pct. Snaps Snaps
Total Plays-Off-Pct 4 Dak Prescott 10 Cooper Rush 15 Trey Lance	62 - 98.4% 1 - 1.6%	67 - 95.7% 3 - 4.3%	80 - PCT 80 - 100.0% 0 - 0.0%	56 - PCT 56 - 100.0% 0 - 0.0%														269 - PCT 265 - 98.5% 4 - 1.5% 0 - 0.0%
15 Ezekiel Elliott 23 Rico Dowdle 40 Hunter Luepke 42 Deuce Vaughn	20 - 31.7% 2 - 3.2%	30 - 42.9% 10 - 14.3% 10 - 14.3%	37 - 46.3% 30 - 37.5% 5 - 6.3%	10 - 17.9% 25 - 44.6% 29 - 51.8% 4 - 7.1%														85 - 31.6% 120 - 44.6% 89 - 33.1% 21 -
1 Jalen Tolbert 3 Brandin Cooks 9 KaVontae Turpin 80 Ryan Flournoy 83 Jalen Brooks	6 - 9.5% 13 - 20.6%	57 - 81.4% 19 - 27.1% 28 - 40.0%	64 - 80.0% 18 - 22.5% 13 - 16.3%	39 - 69.6% 46 - 82.1% 7 - 12.5% 8 - 14.3%														201 - 74.7% 217 - 80.7% 50 - 18.6% 0 - 0.0% 62 - 23.0%
88 CeeDee Lamb 81 John Stephens 85 Princeton Fant 86 Luke Schoonmaker 87 Jake Ferguson 89 Brevyn Spann-Ford 56 Cooper Beebe	19 - 30.2% 39 - 61.9% 19 - 30.2%	0 - 0.0% 28 - 40.0% 22 31.4%	71 - 88.8% 25 - 31.3% 53 - 66.3% 9 - 11.3% 80 - 100.0%	19 - 33.9% 41 - 73.2% 5 - 8.9% 56 - 100.0%														221 - 82.2% 0 - 0.0% 0 - 0.0% 91 - 33.8% 133 - 49.4% 55 - 20.4% 268 - 99.6%
60 Tyler Guyton 66 T.J. Bass 67 Brock Hoffman 70 Zack Martin 71 Chuma Edoga 73 Tyler Smith	63 - 100.0% 1 - 1.6% 1 - 1.6% 62 - 98.4% IR	70 - 100.0% 8 - 11.4% 0 - 0.0% 62 - 88.6% IR	80 - 100.0% 0 - 0.0% 0 - 0.0% 80 - 100.0% IR	56 - 100.0% 3 - 5.4% 0 - 0.0%														268 - 99.6% 269 - 100.0% 12 - 4.5% 1 0.4% 257 - 95.5% 268 - 99.6%
76 Asim Richards 78 Terence Steele 79 Matt Waletzko	1 - 1.6%	0 - 0.0%	0 - 0.0% 80 - 100.0%	0 - 0.0%														1 - 0.4% 269 - 100.0% 0 - 0.0%
Defense	9/8 @ CLE	9/15 NO	9/22 BAL	9/26 @ NYG	10/6 @ PIT	10/13 DET	10/27 @ SF	11/3 @ ATL	11/10 PHI	11/18 HOU	11/24 @ WAS	11/28 NYG	12/9 CIN	12/15 @ CAR	12/22 TB	12/29 @ PHI	TBD WAS	Total Pct. Snaps Snaps
Total Plays-Def-Pct 11 Micah Parsons 55 Carl Lawson 58 Mazi Smith 90 DeMarcus Lawrence 91 Tyrus Wheat 92 Carlos Watkins	69 - 90.8% 23 - 30.3% 52 - 68.4%	44 - 74.6% 33 - 55.9%	63 - PCT 57 - 90.5% 8 - 12.7% 46 - 73.0% 51 - 81.0%	69 - PCT 57 - 82.6% 22 - 31.9% 26 - 37.7% 30 - 43.5%														267 - PCT 227 - 85.0% 30 - 11.2% 128 - 47.9% 167 - 62.5% 13 - 4.9% 19 - 7.1%
93 Linval Joseph 94 Marshawn Kneeland 97 Osa Odighizuwa 98 Jordan Phillips	Not on Roster 13 - 17.1% 44 - 57.9% 61 - 80.3% 15 - 19.7%	Not on Roster 24 - 40.7% 18 - 30.5% 40 - 67.8% 19 - 32.2%	53 - 84.1% IR	IR														72 - 27.0% 108 - 40.4% 207 - 77.5% 34 - 12.7% 93 - 34.8%
93 Linval Joseph 94 Marshawn Kneeland 97 Osa Odighizuwa 98 Jordan Phillips 99 Chauncey Golston 13 DeMarvion Overshow 18 Damone Clark 13 Marist Liufau 14 Nick Vigil 50 Eric Kendricks 57 Buddy Johnson	Not on Roster 13 - 17.1% 44 - 57.9% 61 - 80.3% 15 - 19.7% 29 - 38.2% 14 - 57.9% 26 - 34.2% 9 - 11.8% 25 - 32.9% 51 - 67.1%	Not on Roster 24 - 40.7% 18 - 30.5% 40 - 67.8% 19 - 32.2% 28 - 47.5% 18 - 30.5% 41 - 69.5% 39 - 66.1% 3 - 5.1% 56 - 94.9%	13 - 20.6% 10 - 15.9% 53 - 84.1% IR 11 - 17.5% 49 - 77.8% 12 - 19.0% 29 - 46.0% 0 - 0.0% 63 - 100.0%	22 - 31.9% 36 - 52.2% 53 - 76.8% IR 25 - 36.2% 59 - 85.5% 5 - 7.2% 27 - 39.1% 68 - 98.6% 0 - 0.0%														108 - 40.4% 207 - 77.5% 34 - 12.7% 93 - 34.8% 170 - 63.7% 84 - 31.5% 104 - 39.0% 28 - 10.5% 238 - 89.1% 0 - 0.0%
93 Linval Joseph 94 Marshawn Kneeland 97 Osa Odighizuwa 98 Jordan Phillips 99 Chauncey Golston 13 DeMarvion Overshow 18 Damone Clark 35 Marist Liufau 41 Nick Vigil 50 Eric Kendricks 57 Buddy Johnson 2 Jourdan Lewis 6 Donovan Wilson 7 Trevon Diggs 14 Markquese Bell 21 Caelen Carson 24 Israel Mukuamu 25 Andrew Booth	Not on Roster 13 - 17.1% 44 - 57.9% 61 - 80.3% 15 - 19.7% 29 - 38.2% n 44 - 57.9% 26 - 34.2% 9 - 11.8% 25 - 32.9% 51 - 67.1% 68 - 89.5% 72 - 94.7% 72 - 94.7%	Not on Roster 24 - 40.7% 40.7% 40 - 67.8% 40 - 67.8% 41 - 69.5% 439 - 66.1% 3 - 51.9% 56 - 94.9% 55 - 93.2% 4 1 - 68.9% 41 - 6.8% 41 - 6.8% 41 - 6.8% 41 - 52.5%	13 - 20.6% 10 - 15.9% 53 - 84.1% IR 11 - 17.5% 49 - 77.8% 12 - 19.0% 29 - 46.0% 0 - 0.0% 63 - 100.0%	22 - 31.9% 36 - 52.2% 53 - 76.8% IR 25 - 36.2% 59 - 85.5% 5 - 7.2% 27 - 39.1% 68 - 98.6%														108 - 40.4% 207 - 77.5% 34 - 12.7% 93 - 34.8% 170 - 63.7% 84 - 31.5% 104 - 39.0% 28 - 10.5% 238 - 89.1%
93 Linval Joseph 94 Marshawn Kneeland 97 Osa Odighizuwa 98 Jordan Phillips 99 Chauncey Golston 13 DeMarvion Overshow 18 Damone Clark 18 Damone Clark 10 35 Marist Liufau 41 Nick Vigil 50 Eric Kendricks 57 Buddy Johnson 2 Jourdan Lewis 6 Donovan Wilson 7 Trevon Diggs 14 Markquese Bell 21 Caelen Carson 10 24 Israel Mukuamu	Not on Roster 13 - 117.1% 44 - 57.9% 61 - 80.3% 15 - 19.7% 29 - 38.2% 9 - 11.8% 25 - 32.9% 51 - 67.1% 68 - 89.5% 72 - 94.7% 4 - 5.3% 60 - 78.9% 16 - 21.1% IR 72 - 94.7%	Not on Roster 24 - 40.7% 40.7% 40.7% 40 - 67.8% 40 - 67.8% 28 - 47.5% 18 - 30.5% 41 - 69.5% 39 - 66.1% 56 - 94.9% 34 - 57.6% 56 - 94.9% 31 - 52.5% 3 - 5.1% IR	13 - 20.6% 10 - 15.9% 53 - 84.1% IR 11 - 17.5% 49 - 77.8% 12 - 19.0% 0 - 0.0% 63 - 100.0% 63 - 100.0% 64 - 98.4% 0 - 0.0%	22 - 31.9% 36 - 52.2% 53 - 76.8% IR 25 - 36.2% 59 - 85.5% 5 - 7.2% 0 - 0.0% 68 - 98.6% 0 - 0.0% 68 - 98.6% 2 - 2.9% 27 - 39.1%														108 - 40.4% 207 - 77.5% 34 - 12.7% 93 - 34.8% 170 - 63.7% 84 - 31.5% 104 - 39.0% 28 - 10.5% 238 - 89.1% 0 - 0.0% 184 - 68.9% 260 - 97.4% 257 - 96.3% 9 - 3.4% 153 - 57.3% 21 - 7.9%
93 Linval Joseph 94 Marshawn Kneeland 97 Osa Odighizuwa 98 Jordan Phillips 99 Chauncey Golston 13 DeMarvion Overshow 18 Damone Clark 18 Damone Clark 19 35 Marist Liufau 41 Nick Vigil 50 Eric Kendricks 57 Buddy Johnson 2 Jourdan Lewis 6 Donovan Wilson 7 Trevon Diggs 14 Markquese Bell 21 Caelen Carson 19 24 Israel Mukuamu 10 25 Andrew Booth 26 DaRon Bland 27 Amani Oruwariye 28 Malik Hooker 29 C.J. Goodwin	Not on Roster 13 - 17.1% 44 - 57.9% 61 - 80.3% 15 - 19.7% 29 - 38.2% n 44 - 57.9% 61 - 67.1% 68 - 89.5% 72 - 94.7% 4 - 5.3% 60 - 78.9% 16 - 21.1% IR IR 72 - 94.7% 4 - 5.3%	Not on Roster 24 - 40.7% 40.7% 40.7% 40 - 67.8% 40 - 67.8% 28 - 47.5% 18 - 30.5% 41 - 69.5% 39 - 66.1% 56 - 94.9% 34 - 57.6% 55 - 93.2% 4 - 6.8% 31 - 52.5% 3 - 5.1% IR 54 - 91.5% 0 - 0.0%	13 - 20.6% 10 - 15.9% 53 - 84.1% IR 11 - 17.5% 49 - 77.8% 0 - 0.0% 03 - 100.0% 11 - 49.2% 63 - 100.0% 62 - 98.4% 0 - 0.0% IR 63 - 100.0% 63 - 100.0% 64 - 98.4% 65 - 0.0%	22 - 31.9% 36 - 552.2% 53 - 76.8% IR 25 - 36.2% 59 - 85.5% 5 - 7.2% 27 - 39.1% 68 - 98.6% 0 - 0.0% 51 - 73.9% 69 - 100.0% 68 - 98.6% 2 - 2.9% 27 - 39.1% IR 33 - 47.8% 66 - 95.7% 0 - 0.0%	10/6 @ PIT	10/13 DET	10/27 @ SF	11/3 @ ATL	11/10 PHI	11/18 HOU	11/24 @ WAS	11/28 NYG	12/9 CIN	12/15 @ CAR	12/22 TB	12/29 @ PHI	TBD	108 - 40.4% 207 - 77.5% 34 - 12.7% 93 - 34.8% 170 - 63.7% 84 - 31.5% 104 - 39.0% 28 - 10.5% 238 - 89.1% 0 - 0.0% 184 - 68.9% 260 - 97.4% 257 - 96.3% 9 - 3.4% 153 - 57.3% 21 - 7.9% 27 - 10.1% 33 - 12.4% 255 - 95.5% 4 - 1.5%

GAME-BY-GAME PLAYER PARTICIPATION

PLAYERS	AT CLE 9/8	NO 9/15	9/22	AT NYG 9/26	10/6	10/13	10/27	11/3	11/10	11/18	11/24	11/28	12/9	12/15	12/22	12/29	1/5	GP	GS	DNP
Bryan Anger	P	P	P	P	- 10/0	-	-	- 11/3	- 11/10	- 11/10		-	12/9	12/13	-	-	-	4	00	0
Brandon Aubrey	P	P	P	P		l .	_	_	_	_	_	_	_	_	_	_		4	0	0
Josh Ball	PS	PS	PS	PS		_		_	_	_	_	_	_	_	_	_	_	0	0	0
T.J. Bass	P	P	P	P	-			-	_	_	-	_		-	_	_	-	4	0	0
Cooper Beebe	C	C	C	C	-	-	_	[_	-	_	_	-	_	_	_	-	4	4	0
	P	P	P		-	-	-	-	-		-	-	-	<u> </u>	-	-	_	_	_	-
Markquese Bell				1	-	-	-			-							-	3	0	0
DaRon Bland	IR	IR	IR	IR	-	-	-	-	-	-	-	-	-	-	-	-	-	0	0	0
Andrew Booth	D	D	D	CB	-	-	-	-	-	-	-	-	-	-	-	-	-	1	1	0
Earl Bostick	IR	IR	IR	IR	-	-	-	-	-	-	-	-	-	-	-	-	-	0	0	0
Jalen Brooks	P	P	P	P	-	-	-	-	-	-	-	-	-	-	-	-	-	4	0	0
Josh Butler	PS	PS	PS	PS	-	-	-	-	-	-	-	-	-	-	-	-	-	0	0	0
Caelen Carson	CB	CB	CB	1	-	-	-	-	-	-	-	-	-	-	-	-	-	3	3	0
Damone Clark	P	LB	P	P	-	-	-	-	-	-	-	-	-	-	-	-	-	4	1	0
Dalvin Cook	PS	PS	PS	PS	-	-	-	-	-	-	-	-	-	-	-	-	-	0	0	0
Brandin Cooks	WR	WR	WR	WR	-	-	-	-	-	-	-	-	-	-	-	-	-	4	4	0
Jalen Cropper	PS	PS	PS	PS	-		-	-	-	-	-	-	-	-	-	-	-	0	0	0
Malik Davis	PS	PS	PS	PS	-	-	-	-	-	-	-	-	-	-	-	-	-	0	0	0
Denzel Daxon	PS	PS	PS	PS	-	-	-	-	-	-	-	-	-	-	-	-	-	0	0	0
Trevon Diggs	СВ	СВ	СВ	СВ	-	-	-	-	-	-	-	-	-	-	-	-	-	4	4	0
Rico Dowdle	P	RB	RB	RB	-	-	-	_	-	-		_	_		_	_		4	3	0
Chuma Edoga	İR	IR	IR	IR		-	-	-	-	-	-	-	-	-	-	-	-	0	0	0
Ezekiel Elliott	RB	P	P	P	-	_	_	_	_	_	_	_	_	_	_	_		4	1	0
Princeton Fant	PS	P	PS	PS		_	_		-			_			_	_		1	0	0
Jake Ferguson	TE	'i	TE	TE	-	_	_	-	_	_	-	_		-	_	_	-	3	3	0
Ryan Flournoy	D	D	D	D		_	l _	_	_	_	_	_	_	_	_	_	_	0	0	0
Chauncey Golston	P	P	P	P	-	-	-		-	-	-	-	-	-	-	-	-	4	0	0
C.J. Goodwin	P	P	P	P	-	1 .	1	-	_	-	_	_	-	_	_	[-	4	0	0
			1	1		-	-	-			-	-	-		-					
Tyler Guyton Kemon Hall	LT PS	LT PS	LT PS	LT PS	-	[-	-	-	-	_	_	_	-	_	-	-	4	4	0
																		0	0	
Kelvin Harmon	PS	PS	PS	PS	-	-	-	-	-	-	-	-	-	-	-	-	-	0	0	0
Darius Harris	PS	PS	PS	PS	-	-	-	-	-	-	-	-	-	-	-	-	-	0	0	0
Brock Hoffman	P	P	P	P	-	-	-	-	-	-	-	-	-	-	-	-	-	4	0	0
Malik Hooker	S	S	S	S	-	-	-	-	-	-	-	-	-	-	-	-	-	4	4	0
Phil Hoskins	PS	PS	PS	PS	-	-	-	-	-	-	-	-	-	-	-	-	-	0	0	0
Buddy Johnson	D	D	D	P	-	-	-	-	-	-	-	-	-	-	-	-	-	1	0	0
Durrell Johnson	IR	IR	IR	IR	-	-	-	-	-	-	-	-	-	-	-	-	-	0	0	0
Emany Johnson	PS	PS	PS	PS	-	-	-	-	-	-	-	-	-	-	-	-	-	0	0	0
Linval Joseph	P	P	P	P	-	-	-	-	-	-	-	-	-	-	-	-	-	4	0	0
Eric Kendricks	LB	LB	LB	LB	-	-	-	-	-	-	-	-	-	-	-	-	-	4	4	0
Marshawn Kneeland	P	P	P	P	-	-	-	-	-	-	-	-	-	-	-	-	-	4	0	0
CeeDee Lamb	WR	WR	WR	WR	-	-	-	-	-	-	-	-	-	-	-	-	-	4	4	0
Trey Lance	I-QB3	I-QB3	I-QB3	I-QB3	-	-	-	-	-	-	-	-	-	-	-	-	-	0	0	0
DeMarcus Lawrence	DE	DE	DE	DE	-	-	-	-	-	-	-	-	-	-	-	-	-	4	4	0
Carl Lawson	PS	PS	P	P	-	-	-	-	-	-	-	-	-	-	-	-	-	2	0	0
Jourdan Lewis	NCB	P	NCB	P	-	-	-	-	-	-	-	-	-	-	-	-	-	4	2	0
Marist Liufau	P	LB	P	LB	-	-	-	-	-	-	-	-	-	-	-	-	-	4	2	0
Hunter Luepke	P	P	P	P	-	-	-	-	-	-		_	_		-	_		4	0	0
Zack Martin	RG	RG	RG	RG	-	_	_	_	_	_		_	_		_	_		4	4	0
Brock Mogensen	PS	PS	PS	PS	_	_	_	_	_	_		_	_		_	_		0	0	0
Israel Mukuamu	P	, O	, O	D		l .	l _	_	_			_	_		_	_		4	0	0
Osa Odighizuwa	DT	DT	DT	DT	١.	+ -	-	١.	! -	! -	l .	l .		1 -	-	-		4	4	0
Amani Oruwariye	PS	PS	PS	וע P	-	1 -	-	-	_	-	-	_	-	_	_	[-	1	0	0
Amani Oruwariye DeMarvion Overshown	LB	PS P	LB	LB			-	-	-	-	1 -		_	1 -	_	1	-	4	3	0
Micah Parsons	DE	DE	DE	DE	-	1	-	-	1 -	-	-	_	-	_	_	[-	4	4	0
Mican Parsons Jordan Phillips	P	P	IR	IR	-	1 .	-	-	_	-	_	1 -	_	1 .	_	1 .	-	2	0	0
		-				+-	-		-		-	<u> </u>		-		-	_	_	4	
Dak Prescott	QB	QB	QB	QB	-	-	-	-	-	-	-	-	-	-	-	-	-	4		0
Asim Richards	P	P	Р	P	-	-	-	-	-	-	-	-	-	-	-	-	-	4	0	0
Cooper Rush	P	P	DNP	DNP	-	-	-	-	-	-	-	-	-	-	-	-	-	2	0	2
Luke Schoonmaker	P	TE	P	P	-	-	-	-	-	-	-	-	-	-	-	-	-	4	1	0
Dakoda Shepley	PS	PS	PS	PS	-	-	-	-	-	-	-	-	-	-	-	-	-	0	0	0
Trent Sieg	Р	Р	Р	Р	-	-	-	-	-	-	-	-	-	-	-	-	-	4	0	0
Mazi Smith	NT	NT	NT	NT	-	-	-	-	-	-	-	-	-	-	-	-	-	4	4	0
Tyler Smith	LG	LG	LG	LG	-	-	-	-	-	-	-	-	-	-	-	-	-	4	4	0
Brevyn Spann-Ford	P	P	P	P	-	-	-	-	-	-	-	-	-	-	-	-	-	4	0	0
Terence Steele	RT	RT	RT	RT	-	-	-	-	-	-	-	-	-	-	-	-	-	4	4	0
John Stephens	1	1	1	D	-	-	-	-	-	-	-	-	-	-	-	-	-	0	0	0
Juanyeh Thomas	P	P	P	P	-	-	-	-	-	-	-	-	-	-	-	-	-	4	0	0
Nate Thomas	IR	IR	IR	IR	-	-	-	-	-	-	-	-	-	-	-	-	-	0	0	0
Jalen Tolbert	WR	WR	WR	WR	-	-	-	-	-	-	-	_	-	-	-	-	-	4	4	0
KaVontae Turpin	P	P	P	P	-	-	_		-	-	-	-	-	-	-	-	-	4	0	0
Deuce Vaughn	P	P	P	P	-	-	-	-	-	-	-	-	-	-	-	-	-	4	0	0
Nick Vigil	P	P	P	PS		_	_	-	_	_	_	_		_	_	_	-	3	0	0
Matt Waletzko	D	D	D	D PS	-	1	-	-	_	-	-	-	-	-	_	[-	0	0	0
watt waietzko Carlos Watkins	, D	\ \ \	P	P P	-	1 -	-	-	_	-	1.	1.	-	1.	_	1	-	2	0	0
	P	P		1 -		1 -	_	-	_	_	_	_	-	_	-	1	-			0
Tyrus Wheat		<u> </u>	D	D		-	-	-		-	-			-		-		2	0	-
Sam Williams	IR	IR	IR	IR	-	-	-	-	-	-	-	-	-	-	-	-	-	0	0	0
Oonovan Wilson	S	S	S	S	1 -	1 -	I -	-	-	1 -	1 -	1 -	-	1 -	-		1 -	4	4	0

2024/2023 STATISTICAL COMPARISON

COWBOYS OFFENSE	2024	2023	DIFFERENCE
Wins	2	3	-1
Losses	2	1	1
Points Scored	97	124	-27
Touchdowns	9	12	-3
Field Goals Made	12	13	-1
Field Goals Attempted	13	13	0
Field Goal Percentage	92.3%	100.0%	-7.7%
Third Down Efficiency	40.0%	51.6%	-11.6%
Net Yards per Game	330.8	360.0	-29.3
NFL Rank Net Yds. per Game	13	11	2
Average Plays per Game	61.8	70.5	-8.8
Average Yards per Play	5.4	5.1	0.2
Rushing Yards per Game	75.3	141.3	-66.0
NFL Rank Rush Yds. per Game	31	7	24
Average Yards per Rush	3.5	4.1	-0.6
Rushing Attempts per Game	21.3	34.3	-13.0
Rushing Touchdowns	2	4	-2
Net Passing Yards per Game	255.5	218.8	36.8
NFL Rank Net Pass Yds. per Game	4	13	-9
Yards per Pass Attempt	7.1	6.7	0.4
Passing Attempts	152	139	13
Passing Completions	97	99	-2
Completion Percentage	63.8%	71.2%	-7.4%
Passing Touchdowns	6	4	2
Interceptions Thrown	2	1	1
Sacks Allowed	10	6	4
Fumbles	5	4	1
Fumbles Lost	1	0	1
Penalties	32	29	3
Penalty Yards	244	212	32
Gross Punting Average	51.5	51.5	0.0
Net Punting Average	43.2	46.5	-3.3
Punt Return Average	19.2	6.0	13.2
Kickoff Return Average	26.6	0.0	26.6
COWBOYS DEFENSE (OPPONENT)	2024	2023	DIFFERENCE
			<u></u>

COWBOYS DEFENSE (OPPONENT)	2024	2023	DIFFERENCE
Points Allowed	104	41	63
Total Touchdowns Allowed	12	4	8
Field Goals Made	7	5	2
Field Goals Attempted	8	8	0
Field Goal Percentage	87.5%	62.5%	25.0%
Third Down Efficiency	33.3%	30.6%	2.7%
Net Yards per Game	355.3	259.8	95.5
NFL Rank Net Yds. per Game	24	2	22
Average Plays per Game	62.8	54.8	8.0
Average Yards per Play	5.7	4.7	0.9
Rushing Yards per Game	145.8	111.8	34.0
NFL Rank Rush Yds. per Game	26	15	11
verage Yards per Rush	4.6	4.6	0.0
ushing Attempts per Game	31.8	24.3	7.5
ushing Touchdowns Allowed	8	2	6
let Passing Yards per Game	209.5	148.0	61.5
NFL Rank Net Pass Yds. per Game	19	2	17
ards per Pass Attempt	7.5	6.3	1.3
assing Attempts	116	108	8
assing Completions	76	62	14
ompletion Percentage	65.5%	57.4%	8.1%
assing Touchdowns Allowed	4	2	2
nterceptions	4	7	-3
acks	8	14	-6
umbles Caused	2	7	-5
umbles Recovered	0	3	-3
enalties	33	25	8
enalty Yards	244	220	24
Gross Punting Average	47.8	48.0	-0.2
let Punting Average	38.3	45.9	-7.6
Punt Return Average	15.4	6.2	9.2
Cickoff Return Average	23.5	28.0	-4.5

GAME-BY-GAME STARTERS AND INACTIVES

	2024 REGULAR SEASON											
	OFFENSE											
DATE	OPPONENT	WR	LT	LG	С	RG	RT	TE	QB	RB	WR	WR
9/8	at Cleveland	B. Cooks	T. Guyton	T. Smith	C. Beebe	Z. Martin	T. Steele	J. Ferguson	D. Prescott	E. Elliott	J. Tolbert	C. Lamb
9/15	New Orleans	B. Cooks	T. Guyton	T. Smith	C. Beebe	Z. Martin	T. Steele	L. Schoonmaker	D. Prescott	R. Dowdle	J. Tolbert	C. Lamb
9/22	Baltimore	B. Cooks	T. Guyton	T. Smith	C. Beebe	Z. Martin	T. Steele	J. Ferguson	D. Prescott	R. Dowdle	J. Tolbert	C. Lamb
9/26	at N.Y. Giants	B. Cooks	T. Guyton	T. Smith	C. Beebe	Z. Martin	T. Steele	J. Ferguson	D. Prescott	R. Dowdle	J. Tolbert	C. Lamb
10/6												
10/13												
10/27												
11/3												
11/10												
11/18												
11/24												
11/28												
12/9												
12/15												
12/22												
12/29												
1/5												

	2024 REGULAR SEASON												
						DEFENSE							
DATE	OPPONENT	DE	DT	DT	DE	LB	LB	LB	СВ	NCB	СВ	S	S
9/8	at Cleveland	M. Parsons	M. Smith	O. Odighizuwa	D. Lawrence	E. Kendricks		D. Overshown	T. Diggs	J. Lewis	C. Carson	D. Wilson	M. Hooker
9/15	New Orleans	M. Parsons	M. Smith	O. Odighizuwa	D. Lawrence	D. Clark	E. Kendricks	M. Liufau	T. Diggs		C. Carson	D. Wilson	M. Hooker
9/22	Baltimore	M. Parsons	M. Smith	O. Odighizuwa	D. Lawrence	E. Kendricks		D. Overshown	T. Diggs	J. Lewis	C. Carson	D. Wilson	M. Hooker
9/26	at N.Y. Giants	M. Parsons	M. Smith	O. Odighizuwa	D. Lawrence	M. Liufau	E. Kendricks	D. Overshown	T. Diggs		A. Booth	D. Wilson	M. Hooker
10/6													
10/13													
10/27													
11/3													
11/10													
11/18													
11/24													
11/28													
12/9													
12/15													
12/22													
12/29													
1/5													
Rookies	underlined.										•	•	

	2024 REGULAR SEASON INACTIVES										
DATE	OPPONENT	1	2	3	4	5	6	7			
9/8	at Cleveland	A. Booth	R. Flournoy	B. Johnson	T. Lance-*	J. Stephens-I	M. Waletzko				
9/15	New Orleans	A. Booth	J. Ferguson-l	R. Flournoy	B. Johnson	T. Lance-*	J. Stephens-I	M. Waletzko			
9/22	Baltimore	A. Booth	R. Flournoy	B. Johnson	T. Lance-*	J. Stephens-I	M. Waletzko	T. Wheat			
9/26	at N.Y. Giants	M. Bell-l	C. Carson-I	R. Flournoy	T. Lance-*	J. Stephens	M. Waletzko	T. Wheat			
10/6	at Pittsburgh										
10/13	Detroit										
10/27	at San Francisco										
11/3	at Atlanta										
11/10	Philadelphia										
11/18	Houston										
11/24	at Washington										
11/28	N.Y. Giants										
12/9	Cincinnati										
12/15	at Carolina										
12/22	Tampa Bay										
12/29	at Philadelphia										
1/5	Washington										

<u>Underline</u> denotes rookie, "I" denotes injury, "*" denotes QB3

GAME-BY-GAME ELEVATIONS

Date	Opponent	ELEVAT	TIONS
9/8	@ Cleveland	LB, Nick Vigil	
9/15	New Orleans	LB, Nick Vigil	TE, Princeton Fant
9/22	Baltimore	LB, Nick Vigil	DE, Carl Lawson
9/26	@ N.Y. Giants	CB, Amari Oruwariye	DE, Carl Lawson
10/6	@ Pittsburgh		
10/13	Detroit		
10/27	@ San Francisco		
11/3	@ Atlanta		
11/10	Philadelphia		
11/18	Houston		
11/24	@ Washington		
11/28	N.Y. Giants		
12/9	Cincinnati		
12/15	@ Carolina		
12/22	Tampa Bay		
12/29	Philadelphia		
1/4-5/25	Washington		





ONE COWBOYS WAY 🖈 FRISCO, TEXAS 75034 🖈 P:972.497.4959 🖈 WWW.DALLASCOWBOYS.COM

2024 NON-MEDIA GUIDE BIOS



PRO: The Dallas Cowboys added a talented piece to their secondary when they traded for former second round pick, Andrew Booth, midway through training camp. Booth, originally drafted 42nd overall by Minnesota in the 2022 NFL Draft, was an ascending player for the Vikings as a rookie in 2022, but a season-ending knee injury sidelined him for most of the year. Booth returned to action in 2023 and played in all 17 games for the Vikings, mainly on special teams. With a clean slate in Dallas, Booth looks to contend for a roster spot in a talented Cowboys secondary.

TRANSACTION SUMMARY:

8/9/24: 11/30/22: Traded to Dallas from Minnesota for Nahshon Wright.

Placed on Reserve/Injured with a knee injury.

Drafted in the second round (42nd overall) by Minnesota.

2023 (Minnesota): 4/29/22:

- Played in all 17 games, mostly on special teams, totaling eight tackles and a pass breakup.
- Made his second career start at Detroit (1/7/24) in Week 18 and had one tackle.

 2022 (Minnesota):

- Appeared in six games, with one start, and finished his rookie season with 11 tackles and one special teams stop. Made his NFL debut against Green Bay (9/11) and was inactive Weeks 2-4 due to a quad injury.
- Played his first career defensive snaps at Buffalo (11/13), recording three tackles.
- Started his first career game against Dallas (11/20) and collected a game-high nine tackles. Suffered a meniscus tear during the Dallas game and was placed on Reserve/Injured the rest of the season

COLLEGE:

- Played 35 games with 15 starts over three seasons at Clemson (2019-21), recording 75 tackles, 5.5 for loss, 10 pass breakups, five interceptions, a sack and a fumble recovery that he returned 21 yards for a touchdown.
- As a junior in 2021, earned first-team All-ACC honors after tallying 39 tackles, five pass breakups and a team-high three interceptions in 11 starts.
- Credited with 30 tackles, four pass breakups, two interceptions, a sack and a 21-yard fumble returned for a touchdown over 11 games (four starts) in 2020.
- As a true freshman, recorded six tackles and a pass breakup while playing mostly on special teams in all 13 games.

PERSONAL:

- Rated a five-star prospect out of Archer High School in Lawrenceville, Ga. and the eighth overall prospect in the country by Rivals.com, the highest-ranked Clemson signee in his class.
- Was a three-year starter at Archer High School, notching 162 tackles, 44 pass breakups, 13 interceptions and four forced fumbles. Also played receiver on offense and reeled in 22 receptions for 557 yards.
- Selected to play in the 2018 Under Armour All-America game.
- Majored in communications at Clemson.

BOOTH'S NFL TOTALS																			
DEFENSE INTERCEPTIONS FUMBLES REC																			
VT	00.00	ОТ.	A.T.		Sks-	Tkl/	QB	DDII		NI.	V-I-	A	1	TD	N.	V-I-	A	1	TD
Year Team	GP-GS	ST	ΑT	- 11	Yds	Ls	Prs	PBU	FF	No	Yds	Avg	Lg	TD	No	Yds	Avg	Lg	TD
2022 Minnesota	6-1	11	0 –	11	0.0(0)	0(0)	0	0	0	0	0	0.0	Ō	0	0	0	$0.\bar{0}$	Ō	0
2023 Minnesota	17-1	7	1 –	8	0.0(0)	0(0)	0	1	0	0	0	0.0	0	0	0	0	0.0	0	0
Totals23-2 18 1 - 19 0.0(0) 0(0) 0 1 0 0 0 0.0 0 0 0 0.0 0 0																			

ADDITIONAL STATISTICS

Special Teams Tackles - 2022 (1-0-1). Totals: 1-0-1.



PRO: The Dallas Cowboys added a four-time Pro Bowl running back in Dalvin Cook prior to the regular season. Cook spent six seasons in Minnesota (five with Mike Žimmer) and rushed for 5,993 yards and 47 touchdowns on 1,282 carries (4.7 avg.) while adding 221 receptions for 1,794 yards. With Ezekiel Elliott's three Pro Bowls and Cook's four career nods, the Cowboys position group can now claim the



most Pro Bowl honors of any running back room in the NFL (seven). Cook started the season on the practice squad in Dallas while ramping up his conditioning and knowledge of the offense due to missing training camp and preseason.

TRANSACTION SUMMARY:

Signed to Dallas' practice squad. Released by the N.Y. Jets and signed to Baltimore's practice squad (1/5/24).

Released by Minnesota and signed with a one-year contract with the N.Y. Jets (8/16).

8/29/24: 1/3/24: 6/9/23: 9/12/20: 10/5/17: Signed a five-year extension with Minnesota through 2025.

Placed on Reserve/Injured with a knee injury

Drafted in the second round (41st overall) by Minnesota.

2023 (N.Y. Jets/Baltimore): 4/28/17:

Signed with the N.Y. Jets as a free agent during training camp and finished with 214 rushing yards on 67 carries in 16 games played. Released ahead of the playoffs and signed to Baltimore's practice squad where he played in one game.

In his lone game with the Ravens, rushed for 23 yards on eight carries in the Divisional Round win over Houston (1/20/24).

2022 (Minnesota):

Started all 17 games and was named to his fourth consecutive Pro Bowl, recording 1,173 rushing yards and eight touchdowns on 264 carries. Added 39 receptions for 295 yards and two touchdowns.

Went over 100 rushing yards twice - against Arizona (111 yards; 10/30) and at Buffalo (119 yards; 11/13). Carried the ball at least 20 times in five games and had over 100 scrimmage yards in five contests.

Tallied 17 carries for 96 yards (5.6 avg.) with a touchdown in the win against Detroit (9/25).

Recorded a season-high 119 rushing yards on 14 carries (8.5) at Buffalo, including a career-long 81-yard touchdown run. **2021 (Minnesota):**

Started all 13 games he played and led the NFC in rushing with 1,159 yards, his third consecutive season reaching the 1,000-yard mark, while garnering his third straight Pro Bowl nod.

Recorded his first 100-yard rushing day of the season at Arizona (9/19), gaining 131 rushing yards on 22 carries (6.0) with a pair of catches for 17 yards.

In the overtime win at Carolina (10/17), rushed for 140 yards and a touchdown on 29 carries.

Tallied a season-best 64 receiving yards on six catches with 39 rushing yards - 103 scrimmage yards - at San Francisco (11/28).

Had his second career 200-yard rushing game with 205 yards against Pittsburgh (12/9), the most rushing yards in a game in the NFL during 2021. Also scored two touchdowns, his first multi-touchdown game of the season.

2020 (Minnesota):

Was named to his second Pro Bowl while starting 14 games, leading the team in rushing (1,557 yards), rushing touchdowns (16) and scrimmage yards (1,918).

His 1,557 rushing yards and 16 rushing touchdowns both ranked second in the NFL, while his 111.2 rushing yards-per-game were second in Vikings history behind only Adrian Peterson's 2012 season (131.1).

Had eight games with 100-plus rushing yards, second in the NFL in 2020 behind Derrick Henry (10).

Had two rushing touchdowns in the season opener against Green Bay (9/13), along with 50 rushing yards on 12 carries. Against Tennessee (9/27), finished with 181 rushing yards on 22 carries (8.2). Combined with Justin Jefferson for 374 scrimmage yards, third among Vikings duos for a single game.

Totaled 130 rushing yards and two touchdowns on 27 carries the next week at Houston (10/4).

In the win at Green Bay (11/1), ran for 163 yards and three touchdowns on 30 carries and added two receptions for 63 yards, including a career-long 50-yard touchdown reception. With the performance, became only the fifth player in the Super Bowl era with 200-plus scrimmage yards (226), three-plus rushing touchdowns (three) and a receiving touchdown in a single game.

Rushed for 206 yards and two touchdowns on 22 carries (9.4) against Detroit (11/8), his first career 200-yard rushing game.

Set a career-high in carries (32) and rushed for 120 yards against Jacksonville (12/6). **2019 (Minnesota):**

 Named to his first Pro Bowl as a starter, finishing the season with 1,135 rushing yards (10th in the NFL), 13 rushing touchdowns (fourth) and 1,654 scrimmage yards (seventh)

Earned FedEx Ground Player of the Week honors after rushing for 154 yards on 20 carries at Green Bay (9/15), including a career-long 75-yard touchdown.

Became the first Vikings player to open a season with three straight 100-yard rushing games after he tallied 110 yards on 16 carries with a touchdown against Oakland (9/22).

Recorded 218 scrimmage yards (132 rushing, 86 receiving) at the N.Y. Giants (10/6).

- Finished with 142 rushing yards and two rushing touchdowns on 25 carries at Detroit (10/20) to earn FedEx Ground Player of the Week.
- Named NFC Offensive Player of the Week after totaling 183 scrimmage yards (97 rushing, 86 receiving) and one rushing touchdown at Dallas (11/10).

Rushed 28 times for 94 yards and two touchdowns in the Wild Card win at New Orleans (1/5/20).

2018 (Minnesota):

Finished with 615 rushing yards and two touchdowns on 133 carries while adding 40 catches for 305 yards and a pair of scores in his second season with the Vikings.

Totaled 95 scrimmage yards in his first regular season game back from a torn ACL suffered in 2017, rushing 16 times for 40 yards while grabbing six receptions for 55 yards against San Francisco (9/9).

Scored his first touchdown of the season and his first receiving touchdown of his career against Green Bay (11/25).

Named NFC Offensive Player of the Week after totaling a season-high 136 rushing yards on 19 carries (7.2) with two touchdowns against Miami (12/16).

2017 (Minnesota):

- Played in only four games, missing the final 12 due to a torn ACL suffered against Detroit (10/1). Carried the ball 74 times for 354 yards and two touchdowns with 11 catches for 90 yards before the injury.

 Notched 127 rushing yards on 22 carries (5.8) in his first career game against New Orleans (9/11), the most rushing yards by any Vi-
- kings player in their rookie debut.
- Had 288 rushing yards through the first three games, the most by a Vikings rookie running back through three games. Totaled 169 scrimmage yards (97 rushing, 72 receiving) and his first career touchdown against Tampa Bay (9/24).

COLLEGE:

- Played three seasons (2014-16) at Florida State and left as the program's leader in rushing yards (4,464) and rushing touchdowns (46) and ranked second in school history with 5,399 all-purpose yards. Posted 100-plus rushing yards in 21 career games.
- Earned first-team All-ACC and first-team All-America as a junior in 2016, recording a career-high and school record 1,765 rushing yards with 19 touchdowns.
- Totaled 1,691 rushing yards with 19 touchdowns on the ground as a sophomore and was the recipient of the Jim Brown Award given to the nation's top running back. Added 24 receptions for 244 yards and one touchdown while leading the nation with 168.2 scrimmage yards-per-game. Also named a team captain during his second season at FSU.
- Eclipsed 1,000 rushing yards in just seven games in 2015, becoming the fastest player in Florida State history to eclipse 1,000 rushing vards in a season.
- Set a Florida State freshman record with 1,008 yards and eight rushing scores on just 170 carries (5.9) as a true freshman for the Seminoles. Became the first freshman in program history to reach the 1,000-yard plateau.

PERSONAL:

- Attended Miami, Fla., Central High School, where he rushed for 4,267 yards and 64 touchdowns during his prep career while leading Central High School to a 52-5 overall record.
- In the Class 6A state championship game, rushed for 223 yards and four touchdowns to lead Miami Central to a state title.
- Rushed for 1,940 yards and 24 touchdowns on just 177 carries (11.0 avg.) as a senior. Also recorded three interceptions on defense.
- Two-time first-team Class 6A all-state selection and named Mr. Florida in 2013.
- Also ran track at Central High School.
- Majored in social science at Florida State.

COOK'S NFL TOTALS										
			RUSHING	}			RI	ECEIVING		
Year Team GP-GS	No	Yds	Avg	Long	TD	No	Yds	Avg	Long	TD
2017 Minnesota 4-4	74	354	4.8	33	2	11	90	8.2	36	0
2018 Minnesota11-10	133	615	4.6	70	2	40	305	7.6	27	2
2019 Minnesota 14-14	250	1,135	4.5	75t	13	53	519	9.8	31	0
2020 Minnesota 14-14	312	1,557	5.0	70t	16	44	361	8.2	50t	1
2021 Minnesota 13-13	249	1,159	4.7	66t	6	34	224	6.6	24t	0
2022 Minnesota 17-17	264	1,173	4.4	81t	8	39	295	7.6	64t	2
2023 N.Y. Jets15-0	67	214	3.2	14t	0	15	78	5.2	15t	0
Baltimore0-0	0	0	0.0	0	0	0	0	0.0	0	0
Totals88-73	1,349	6,207	4.6	81t	47	236	1,872	7.9	64t	5
Playoffs										
2017 Minnesota 0-0		DE	SERVE/INJU	IDED Knoo			DEC	ERVE/INJURI	ED Knoo	
2019 Minnesota2-2	37	112	3.0	22	2	a	44	4.9	19	Λ
2022 Minnesota 1-1	15	60	4.0	11	0	6	10	17	6	0
2023 Baltimore1-0	8	23	2.9	19	0	0	0	0.0	0	0
	60	195	3.3	22	2	15	0	3.6	19	0
Totals4-3	60	193	3.3	22	2	15	34	3.0	19	U

SINGLE-GAME HIGHS

Carries - 32 vs. Jacksonville, 12/6/20 Playoffs – 28 at New Orleans, 1/5/20 Rushing Yards – 206 vs. Detroit, 11/8/20 Playoffs – 94 at New Orleans, 1/5/20

Rushing Average – 9.4 vs. Detroit, 11/8/20 Playoffs – 4.0 vs. N.Y. Giants, 1/15/23 Long Rush – 81t at Buffalo, 11/13/22

Playoffs – 22 at New Orleans, 1/5/20

Rushing Touchdowns – 3 at Green Bay, 11/1/20 Playoffs – 2 at New Orleans, 1/5/20

Receptions – 8 at New England, 12/2/18 Playoffs – 6 at San Francisco, 1/11/20

Receiving Yards - 95 vs. Indianapolis, 12/17/22 Playoffs – 36 at New Orleans, 1/5/20

Long Reception – 64t vs. Indianapolis, 12/17/22 Playoffs - 19 at New Orleans, 1/5/20

COOK'S	100-YARD	RUSHING	GAMES
	/04 4	- 4 - IV	

		(21 total)	
206	vs. Detroit, 11/18/20 (34 att.)	` 130	at Houston, 10/4/20 (31 att.)
205	vs. Pittsburgh, 11/8/20 (36 att.)	127	vs. New Orleans, 9/11/17 (29 att.)
181	vs. Tennessee, 9/27/20 (30 att.)	120	vs. Jacksonville, 12/6/20 (27 att.)
163	at Green Bay, 11/1/20 (28 att.)	119	at Buffalo, 11/13/22 (33 att.)
154	at Green Bay, 9/15/19 (16 att.)	115	vs. Dallas, 11/22/20 (28 att.)
	at Detroit, 10/20/19 (42 att.)	111	vs. Atlanta, 9/8/19 (28 att.)
140	at Carolina, 10/17/21(34 att).	111	vs. Arizona, 9/22/19 (34 att.)
136	vs. Miami, 12/16/18 (41 att.)	110	vs. Oakland, 11/7/21 (34 att.)
132	at N.Y. Giants, 10/6/19 (28 att.)	110	at Baltimore, 12/13/20 (31 att.)
132	vs. Chicago, 12/20/20 (27 att.)	102	at Tampa Bay, 10/24/19 (14 att.)
131	at Arizona, 9/19/21 (33 att.)		

COOK'S CAREER GAME-BY-GAME RECEIVING

			IVING	/			
•	2017 (Minnesota)				nesota), co		TD
Game	No Yds Avg	Long TD	Game		Yds Âvg		ΤĎ
W-NO 9/11	22 127 5.8	33 0		18	61 3.4	14 12	0
L-@ PIT 9/17 W-TB 9/24	. 12 64 5.3 . 27 97 3.6	25 0 26 1	W-Jac 12/6 L-@ TB 12/13		120 3.8 102 4.6	12 14	0 1
L-Det 10/1	. 13 66 5.1	10 1		24	132 5.5	20	1
W-@ Chi 10/9	RESERVE/INJUF		L-@ NO 12/25		73 4.9	15t	1
W-GB 10/15		RED-Knee	W-@ Det 1/3/21				'
W-Bal 10/22			Totals	312 1.	557 5.0	70t	16
W-@ Cle 10/29		RED-Knee		,		. ••	
W-@ Was 11/12	. RESERVE/INJUF			2021 (Minnesota)		
W-LAR 11/19					Yds Avg		TD
W-@ Det 11/23			L-@ Cin 9/12	20	61 3.1	17	1
W-@ Atl 12/3	. RESERVE/INJUF		L-@ Ari 9/19		131 6.0	16	0
L-@ Car 12/10	. RESERVE/INJUF	RED-Knee	W-Sea 9/26		CTIVE/INJU		
W-Cin 12/17		KED-Knee	L-Cle 10/3 W-Det 10/10	9	34 3.8 CTIVE/INJU	13 DED Ankle	0
W-@ GB 12/23 W-Chi 12/31			W-@ Car 10/17		140 4.8	23	1
Totals	. 74 354 4.8	33 2	L-Dal 10/31	18	78 4.3	19	Ó
10000	17 007 40	00 2	L-@ Bal 11/7		110 6.5	66	Ŏ
Playoffs				24	94 3.96	12	ĭ
W-NO 1/14/18	. RESERVE/INJUF	RED-Knee	W-GB 11/21	22	86 3.9	13	1
L-@ Phi 1/21/18	RESERVE/INJUF	RED-Knee	L-@ SF 11/28	10	39 3.9	30	0
Totals	ı				IVE/INJURE		
					205 7.6	30	2
0	2018 (Minnesota)	Laure TD	W-@ Chi 12/20		89 3.2	10	. 0
Game	No Yds Avg	Long TD	L-LĀR 12/26		CTIVE/INJU		
W-SF 9/9 T-@ GB 9/16		15 0 9 0	L-@ GB 1/2/22		13 1.4 79 5.6	6 29	0 0
L-Buf 9/23	. 10 38 3.8 . INACTIVE/INJUF		W-Chi 1/9/22 Totals	2/1 1	159 5.6 159 4.7	66	6
L-@ LAR 9/27	. 10 20 2.0	9 0	10(013	4 → 1,	100 4.1	00	U
W-@ Phi 10/7		RED-Hamstring		2022 (Minnesota)		
W-Ari 10/14	. INACTIVE/INJUF	RED-Hamstring	Game	No	Yds Avg	Long	TD
W-@ NYJ 10/21	. INACTIVE/INJUF	RED-Hamstring	W-GB 9/11		90 4.5	16	0
L-NO 10/28	. INACTIVE/INJUF	RED-Hamstring	L-@ Phi 9/19	6	17 2.8	6	0
W-Det 11/4	. 10 89 8.9	70 0	W-Det 9/25		96 5.6	13	1
L-@ Chi 11/18		7 0	W-@ NO 10/2		76 3.8	14	0
W-GB 11/25		9 0	W-Chi 10/9	18	94 5.2	15	2
L-@ NE 12/2		32 0	W-@ Mia 10/16	13	77 5.9	53t	1
L-@ Sea12/10	. 13 55 4.2	13 0	W-Āri 10/30	20	111 5.6	30	1
W-Mia 12/16		26 2	W-@ Was 11/6		47 2.8	9	0 1
W-@ Det 12/23 L-Chi 12/30	. 16 73 4.6 . 11 39 3.5	18 0 10 0	W-@ Buf 11/13 L-Dal 11/20	14 11	119 8.5 72 6.5	81t 17	0
Totals	133 615 4.6	70 2	W-NE 11/24	22	42 1.9	6	Ö
10tais	100 010 4.0	10 2		20	86 4.3	21	1
	2019 (Minnesota)			15	23 1.5		
Game	No Yds Avg			10		5	1
W-Atl 9/8		Long TD				5 40	1 0
V V / \(\(\tau \) / \(\tau \)	. 21 111 5.3	Long TD 22 2	W-Ind 12/17	17			1 0 0
L-@ GB 9/15	. 21 111 5.3 . 20 154 7.7		W-Ind 12/17 W-NYG 12/24 L-@ GB 1/1/23	17 14 9	95 5.6 64 4.6 27 3.0	40 18 9	0 0 0
L-@ GB 9/15 W-Oak 9/22	. 21 111 5. 3 . 20 154 7.7 . 16 110 6.9	22 2 75t 1 25 1	W-Ind 12/17 W-NYG 12/24 L-@ GB 1/1/23 W-@ Chi 1/8/23	17 14 9 11	95 5.6 64 4.6 27 3.0 37 3.4	40 18 9 15	0 0 0
L-@ GB 9/15 W-Oak 9/22 L-@ Chi 9/29	21 111 5.3 20 154 7.7 16 110 6.9 14 35 2.5	22 2 75t 1 25 1 9 1	W-Ind 12/17 W-NYG 12/24 L-@ GB 1/1/23	17 14 9 11	95 5.6 64 4.6 27 3.0	40 18 9	0 0 0
L-@ GB 9/15 W-Oak 9/22 L-@ Chi 9/29 W-@ NYG 10/6	21 111 5.3 20 154 7.7 16 110 6.9 14 35 2.5 21 132 6.3	22 2 75t 1 25 1 9 1 41 0	W-Ind 12/17 W-NYG 12/24 L-@ GB 1/1/23 W-@ Chi 1/8/23 Totals	17 14 9 11	95 5.6 64 4.6 27 3.0 37 3.4	40 18 9 15	0 0 0
L-@ GB 9/15 W-Oak 9/22 L-@ Chi 9/29 W-@ NYG 10/6 W-Phi 10/13	21 111 5.3 20 154 7.7 16 110 6.9 14 35 2.5 21 132 6.3 16 41 2.6	22 2 75t 1 25 1 9 1 41 0 14 1	W-Ind 12/17	17 14 9 11 264 1,	95 5.6 64 4.6 27 3.0 37 3.4 173 4.4	40 18 9 15 81t	0 0 0 0 8
L-@ GB 9/15 W-Oak 9/22 L-@ Chi 9/29 W-@ NYG 10/6 W-Phi 10/13 W-@ Det 10/20	21 111 5.3 20 154 7.7 16 110 6.9 14 35 2.5 21 132 6.3 16 41 2.6 25 142 5.7	22 2 75t 1 25 1 9 1 41 0 14 1 23 2	W-Ind 12/17 W-NYG 12/24 L-@ GB 1/1/23 W-@ Chi 1/8/23 Totals	17 14 9 11 264 1,	95 5.6 64 4.6 27 3.0 37 3.4	40 18 9 15	0 0 0
L-@ GB 9/15 W-Oak 9/22 L-@ Chi 9/29 W-@ NYG 10/6 W-Phi 10/13 W-@ Det 10/20 W-Was 10/24	21 111 5.3 20 154 7.7 16 110 6.9 14 35 2.5 21 132 6.3 16 41 2.6 125 142 5.7 23 98 4.3	22 2 75t 1 25 1 9 1 41 0 14 1 23 2 11 1	W-Ind 12/17	17 14 9 11 264 1,	95 5.6 64 4.6 27 3.0 37 3.4 173 4.4	40 18 9 15 81t	0 0 0 0 8
L-@ GB 9/15 W-Oak 9/22 L-@ Chi 9/29 W-@ NYG 10/6 W-Phi 10/13 W-@ Det 10/20 W-Was 10/24 L-@ KC 11/3	21 111 5.3 20 154 7.7 16 110 6.9 14 35 2.5 21 132 6.3 16 41 2.6 25 142 5.7 23 98 4.3 21 71 3.4	22 2 75t 1 25 1 9 1 41 0 14 1 23 2 11 1 12 0	W-Ind 12/17 W-NYG 12/24 L-@ GB 1/1/23 W-@ Chi 1/8/23 Totals	17 14 9 11 264 1,	95 5.6 64 4.6 27 3.0 37 3.4 173 4.4 60 4.0 (N.Y. Jets)	40 18 9 15 81t	0 0 0 0 8
L-@ GB 9/15 W-Oak 9/22 L-@ Chi 9/29 W-@ NYG 10/6 W-Phi 10/13 W-@ Det 10/20 W-Was 10/24 L-@ KC 11/3 W-@ Dal 11/10	21 111 5.3 20 154 7.7 16 110 6.9 14 35 2.5 21 132 6.3 16 41 2.6 25 142 5.7 23 98 4.3 21 71 3.4 26 97 3.7	22 2 75t 1 25 1 9 1 41 0 14 1 23 2 11 1 12 0 23 1	W-Ind 12/17	17 14 9 11 264 1,	95 5.6 64 4.6 27 3.0 37 3.4 173 4.4 60 4.0 (N.Y. Jets)	40 18 9 15 81t	0 0 0 0 8
L-@ GB 9/15 W-Oak 9/22 L-@ Chi 9/29 W-@ NYG 10/6 W-Phi 10/13 W-@ Det 10/20 W-Was 10/24 L-@ KC 11/3 W-@ Dal 11/10 W-Den 11/17	21 111 5.3 20 154 7.7 16 110 6.9 14 35 2.5 21 132 6.3 16 41 2.6 25 142 5.7 23 98 4.3 21 71 3.4 26 97 3.7 11 26 2.4	22 2 75t 1 25 1 9 1 41 0 14 1 23 2 11 1 12 0	W-Ind 12/17 W-NYG 12/24 L-@ GB 1/1/23 W-@ Chi 1/8/23 Totals	17 14 9 11 264 1,	95 5.6 64 4.6 27 3.0 37 3.4 173 4.4 60 4.0 (N.Y. Jets) Yds Avg 33 2.5 7 1.8	40 18 9 15 81t	0 0 0 0 8
L-@ GB 9/15 W-Oak 9/22 L-@ Chi 9/29 W-@ NYG 10/6 W-Phi 10/13 W-@ Det 10/20 W-Was 10/24 L-@ KC 11/3 W-@ Dal 11/10 W-Den 11/17 L-@ Sea 12/2 W-Det 12/8	21 111 5.3 20 154 7.7 16 110 6.9 14 35 2.5 21 132 6.3 21 132 5.7 23 98 4.3 21 71 3.4 26 97 3.7 11 26 2.4 9 29 3.2 18 62 3.4	22 2 75t 1 25 1 9 1 41 0 14 1 23 2 11 1 12 0 23 1 5 1 9 1	W-Ind 12/17	17 14 9 11 264 1, 15 2023 No 13 4 8	95 5.6 64 4.6 27 3.0 37 3.4 173 4.4 60 4.0 (N.Y. Jets) Yds Avg 33 2.5 7 1.8 18 2.3	40 18 9 15 81t 11 Long 10 6 5	0 0 0 0 8 0 TD 0 0
L-@ GB 9/15 W-Oak 9/22 L-@ Chi 9/29 W-@ NYG 10/6 W-Phi 10/13 W-@ Det 10/20 W-Was 10/24 L-@ KC 11/3 W-@ Dal 11/10 W-Den 11/17 L-@ Sea 12/2 W-Det 12/8 W-@ LAC 12/15	21 111 5.3 20 154 7.7 16 110 6.9 14 35 2.5 21 132 6.3 25 142 5.7 23 98 4.3 21 71 3.4 26 97 3.7 11 26 2.4 9 29 3.2 18 62 3.4 9 27 3.0	22 2 75t 1 25 1 9 1 41 0 14 1 23 2 11 1 12 0 23 1 5 1 9 1	W-Ind 12/17	17 14 9 11 264 1, 15 2023 No 13 4 8 5	95 5.6 64 4.6 27 3.0 37 3.4 173 4.4 60 4.0 (N.Y. Jets) Yds Avg 33 2.5 7 1.8 18 2.3 16 3.2	40 18 9 15 81t 11 Long 10 6 5	0 0 0 0 8 0 TD 0 0 0
L-@ GB 9/15 W-Oak 9/22 L-@ Chi 9/29 W-@ NYG 10/6 W-Phi 10/13 W-@ Det 10/20 W-Was 10/24 L-@ KC 11/3 W-@ Dal 11/10 W-Den 11/17 L-@ Sea 12/2 W-@ LAC 12/15. L-GB 12/23	21 111 5.3 20 154 7.7 16 110 6.9 14 35 2.5 21 132 6.3 16 41 2.6 25 142 5.7 23 98 4.3 21 71 3.4 26 97 3.7 11 26 2.4 9 29 3.2 18 62 3.4 9 27 3.0 INACTIVE/INJUR	22 2 75t 1 25 1 9 1 41 0 144 1 23 2 11 1 1 12 0 23 1 5 1 9 1 9 1 8 0 ED-Chest	W-Ind 12/17	17 14 9 11 264 1, 15 2023 No 13 4 8 5 6	95 5.6 64 4.6 27 3.0 37 3.4 173 4.4 60 4.0 (N.Y. Jets) Yds Avg 33 2.5 7 1.8 18 2.3 16 3.2 23 3.8	40 18 9 15 81t 11 Long 10 6 5 9	0 0 0 0 8 0 TD 0 0 0
L-@ GB 9/15 W-Oak 9/22 L-@ Chi 9/29 W-@ NYG 10/6 W-Phi 10/13 W-@ Det 10/20 W-Was 10/24 L-@ KC 11/3 W-@ Dal 11/10 W-Den 11/17 L-@ Sea 12/2 W-Det 12/8 W-@ LAC 12/15 L-GB 12/23	21 111 5.3 20 154 7.7 16 110 6.9 14 35 2.5 21 132 6.3 16 41 2.6 125 142 5.7 23 98 4.3 21 71 3.4 26 97 3.7 11 26 2.4 9 29 3.2 18 62 3.4 9 27 3.0 INACTIVE/INJUR	22 2 75t 1 25 1 9 1 41 0 14 1 23 2 11 1 12 0 23 1 5 1 9 1 9 1 8 0 ED-Chest	W-Ind 12/17	17 14 9 11 264 1, 15 2023 No 13 4 8 5 6 3	95 5.6 64 4.6 27 3.0 37 3.4 173 4.4 60 4.0 (N.Y. Jets) Yds Avg 33 2.5 7 1.8 18 2.3 16 3.2 23 3.8 12 4.0	40 18 9 15 81t 11 Long 10 6 5 9 8	0 0 0 0 8 0 TD 0 0 0
L-@ GB 9/15 W-Oak 9/22 L-@ Chi 9/29 W-@ NYG 10/6 W-Phi 10/13 W-@ Det 10/20 W-Was 10/24 L-@ KC 11/3 W-@ Dal 11/10 W-Den 11/17 L-@ Sea 12/2 W-@ LAC 12/15. L-GB 12/23	21 111 5.3 20 154 7.7 16 110 6.9 14 35 2.5 21 132 6.3 16 41 2.6 125 142 5.7 23 98 4.3 21 71 3.4 26 97 3.7 11 26 2.4 9 29 3.2 18 62 3.4 9 27 3.0 INACTIVE/INJUR	22 2 75t 1 25 1 9 1 41 0 144 1 23 2 11 1 1 12 0 23 1 5 1 9 1 9 1 8 0 ED-Chest	W-Ind 12/17	17 14 9 11 264 1, 15 2023 No 13 4 8 5 6 3 2	95 5.6 64 4.6 27 3.0 37 3.4 173 4.4 60 4.0 (N.Y. Jets) Yds Avg 33 2.5 7 1.8 18 2.3 16 3.2 23 3.8 21 4.0 5 2.5	40 18 9 15 81t 11 Long 10 6 5 5 9 8 4	0 0 0 0 8 0 TD 0 0 0 0
L-@ GB 9/15 W-Oak 9/22 L-@ Chi 9/29 W-@ NYG 10/6 W-Phi 10/13 W-@ Det 10/20 W-Was 10/24 L-@ KC 11/3 W-@ Dal 11/10 W-Den 11/17. L-@ Sea 12/2 W-Det 12/8 W-@ LAC 12/15 L-GB 12/23 L-Chi 12/29	21 111 5.3 20 154 7.7 16 110 6.9 14 35 2.5 21 132 6.3 16 41 2.6 125 142 5.7 23 98 4.3 21 71 3.4 26 97 3.7 11 26 2.4 9 29 3.2 18 62 3.4 9 27 3.0 INACTIVE/INJUR	22 2 75t 1 25 1 9 1 41 0 14 1 23 2 11 1 12 0 23 1 5 1 9 1 9 1 8 0 ED-Chest	W-Ind 12/17	17 14 9 11 264 1, 15 2023 No 13 4 8 5 6 3 2 2	95 5.6 64 4.6 27 3.0 37 3.4 173 4.4 60 4.0 (N.Y. Jets) Yds Avg 33 2.5 7 1.8 18 2.3 16 3.2 23 3.8 12 4.0 5 2.5 7 3.5	40 18 9 15 81t 11 Long 10 6 5 5 9 8 4	0 0 0 0 8 0 7D 0 0 0 0
L-@ GB 9/15 W-Oak 9/22 L-@ Chi 9/29 W-@ NYG 10/6 W-Phi 10/13 W-@ Det 10/24 L-@ KC 11/3 W-@ Dal 11/10 W-Den 11/17 L-@ Sea 12/2 W-Det 12/8 W-@ LAC 12/15 L-GB 12/23 L-Chi 12/29 Totals	21 111 5.3 20 154 7.7 16 110 6.9 14 35 2.5 21 132 6.3 16 41 2.6 25 142 5.7 23 98 4.3 21 71 3.4 26 97 3.7 11 26 2.4 9 29 3.2 18 62 3.4 9 27 3.0 INACTIVE/INJUR INACTIVE/INJUR 250 1,135 4.5	22 2 75t 1 25 1 9 1 41 0 14 1 23 2 11 1 12 0 23 1 5 1 9 1 8 0 ED-Chest ED-Chest 75t 13	W-Ind 12/17	17 14 9 11 264 1, 15 2023 No 13 4 8 5 6 3 2 2 4	95 5.6 64 4.6 27 3.0 37 3.4 173 4.4 60 4.0 (N.Y. Jets) Yds Avg 33 2.5 7 1.8 18 2.3 16 3.2 23 3.8 12 4.0 5 2.5 7 3.5 26 6.5	40 18 9 15 81t 11 Long 10 6 5 5 9 8 4 4 10	0 0 0 0 8 0 TD 0 0 0 0 0
L-@ GB 9/15 W-Oak 9/22 L-@ Chi 9/29 W-@ NYG 10/6 W-Phi 10/13 W-@ Det 10/24 L-@ KC 11/3 W-@ Dal 11/10 W-Den 11/17 L-@ Sea 12/2 W-@ LAC 12/15 L-GB 12/23 L-Chi 12/29 Totals	21 111 5.3 20 154 7.7 16 110 6.9 14 35 2.5 21 132 6.3 16 41 2.6 25 142 5.7 23 98 4.3 21 71 3.4 26 97 3.7 11 26 2.4 9 29 3.2 18 62 3.4 9 27 3.0 INACTIVE/INJUR INACTIVE/INJUR 28 94 3.4	22 2 75t 1 25 1 9 1 41 0 14 1 23 2 11 1 12 0 23 1 5 1 9 1 9 1 8 0 ED-Chest ED-Chest 75t 13	W-Ind 12/17	17 14 9 11 264 1, 15 2023 No 13 4 8 5 6 3 2 2 4 2	95 5.6 64 4.6 27 3.0 37 3.4 173 4.4 60 4.0 (N.Y. Jets) Yds Avg 33 2.5 7 1.8 18 2.3 16 3.2 23 3.8 12 4.0 5 2.5 7 3.5 26 6.5 13 6.5	40 18 9 15 81t 11 Long 10 6 5 5 9 8 4 4 10 10	0 0 0 0 0 8 0 0 0 0 0 0 0 0
L-@ GB 9/15 W-Oak 9/22 L-@ Chi 9/29 W-@ NYG 10/6 W-Phi 10/13 W-@ Det 10/24 L-@ KC 11/3 W-@ Dal 11/10 W-Den 11/17 L-@ Sea 12/2 W-Det 12/8 W-@ LAC 12/15 L-GB 12/23 L-Chi 12/29 Totals Playoffs W-@ NO 1/5/20 L-@ SF 1/11/20	21 111 5.3 20 154 7.7 16 110 6.9 14 35 2.5 21 132 6.3 16 41 2.6 25 142 5.7 23 98 4.3 21 71 3.4 26 97 3.7 11 26 2.4 9 29 3.2 18 62 3.4 9 27 3.0 INACTIVE/INJUR INACTIVE/INJUR 10 135 4.5	22 2 75t 1 25 1 9 1 41 0 144 1 23 2 11 1 12 0 23 1 5 1 9 1 8 0 ED-Chest ED-Chest ED-Chest 22 2 6 0	W-Ind 12/17	17 14 9 11 1264 1, 15 2023 No 13 4 8 5 6 3 2 2 4 2 1	95 5.6 64 4.6 27 3.0 37 3.4 173 4.4 60 4.0 (N.Y. Jets) Yds Avg 33 2.5 7 1.8 18 2.3 16 3.2 23 3.8 12 4.0 5 2.5 7 3.5 26 6.5 2 2.0	40 18 9 15 81t 11 Long 10 6 5 5 9 8 4 4 10 10 2	0 0 0 0 8 0 TD 0 0 0 0 0 0
L-@ GB 9/15 W-Oak 9/22 L-@ Chi 9/29 W-@ NYG 10/6 W-Phi 10/13 W-@ Det 10/24 L-@ KC 11/3 W-@ Dal 11/10 W-Den 11/17 L-@ Sea 12/2 W-@ LAC 12/15 L-GB 12/23 L-Chi 12/29 Totals	21 111 5.3 20 154 7.7 16 110 6.9 14 35 2.5 21 132 6.3 16 41 2.6 25 142 5.7 23 98 4.3 21 71 3.4 26 97 3.7 11 26 2.4 9 29 3.2 18 62 3.4 9 27 3.0 INACTIVE/INJUR INACTIVE/INJUR 10 135 4.5	22 2 75t 1 25 1 9 1 41 0 14 1 23 2 11 1 12 0 23 1 5 1 9 1 9 1 8 0 ED-Chest ED-Chest 75t 13	W-Ind 12/17	17 14 9 11 264 1, 15 2023 No 13 4 8 5 6 3 2 2 4 2	95 5.6 64 4.6 27 3.0 37 3.4 173 4.4 60 4.0 (N.Y. Jets) Yds Avg 33 2.5 7 1.8 18 2.3 16 3.2 23 3.8 12 4.0 5 7 3.5 26 6.5 13 6.5 13 2.0 3.9	40 18 9 15 81t 11 Long 10 6 5 5 9 8 4 4 10 10	0 0 0 0 0 8 0 0 0 0 0 0 0 0
L-@ GB 9/15 W-Oak 9/22 L-@ Chi 9/29 W-@ NYG 10/6 W-Phi 10/13 W-@ Det 10/24 L-@ KC 11/3 W-@ Dal 11/10 W-Den 11/17 L-@ Sea 12/2 W-Det 12/8 W-@ LAC 12/15 L-GB 12/23 L-Chi 12/29 Totals Playoffs W-@ NO 1/5/20 L-@ SF 1/11/20	21 111 5.3 20 154 7.7 16 110 6.9 14 35 2.5 21 132 6.3 16 41 2.6 25 142 5.7 23 98 4.3 21 71 3.4 26 97 3.7 11 26 2.4 9 29 3.2 18 62 3.4 9 27 3.0 INACTIVE/INJUR INACTIVE/INJUR 250 1,135 4.5 28 94 3.4 9 18 2.0 28 94 3.4 9 18 2.0 2020 (Minnesota)	22 2 75t 1 25 1 9 1 41 0 144 1 23 2 11 1 12 0 23 1 5 1 9 1 8 0 ED-Chest ED-Chest ED-Chest 22 2 6 0	W-Ind 12/17	17 14 9 11 264 1, 15 2023 No 13 4 8 5 6 3 2 2 4 2 1 9	95 5.6 64 4.6 27 3.0 37 3.4 173 4.4 60 4.0 (N.Y. Jets) Yds Avg 33 2.5 7 1.8 18 2.3 16 3.2 23 3.8 12 4.0 5 2.5 7 3.5 26 6.5 2 2.0	40 18 9 15 81t 11 Long 10 6 5 5 9 8 4 4 10 10 10 10	0 0 0 0 0 0 0 0 0 0 0 0 0 0 0 0
L-@ GB 9/15 W-Oak 9/22 L-@ Chi 9/29 W-@ NYG 10/6 W-Phi 10/13 W-@ Det 10/24 L-@ KC 11/3 W-@ Dal 11/10 W-Den 11/17 L-@ Sea 12/2 W-Det 12/8 W-@ LAC 12/15 L-GB 12/23 L-Chi 12/29 Totals Playoffs W-@ NO 1/5/20 L-@ SF 1/11/20 Totals	21 111 5.3 20 154 7.7 16 110 6.9 14 35 2.5 21 132 6.3 16 41 2.6 25 142 5.7 23 98 4.3 21 71 3.4 26 97 3.7 11 26 2.4 9 29 3.2 18 62 3.4 9 27 3.0 INACTIVE/INJUR INACTIVE/INJUR 250 1,135 4.5 28 94 3.4 9 18 2.0 28 94 3.4 9 18 2.0 2020 (Minnesota)	22 2 75t 1 25 1 9 1 41 0 14 1 23 2 11 1 12 0 23 1 5 1 9 1 8 0 ED-Chest ED-Chest 75t 13 22 2 6 0 22 2 Long TD	W-Ind 12/17	17 14 9 11 264 1, 15 2023 No 13 4 8 5 6 3 2 2 4 2 1 9 7 1 0	95 5.6 64 4.6 27 3.0 37 3.4 173 4.4 60 4.0 (N.Y. Jets) Yds Avg 33 2.5 7 1.8 18 2.3 16 3.2 23 3.8 12 4.0 5 2.5 7 3.5 26 6.5 13 6.5 2 2.0 35 3.9 13 4.0 0 0.0	40 18 9 15 81t 11 Long 10 6 5 5 9 8 4 4 10 10 2 14 5 4 0	0 0 0 0 0 8 0 0 0 0 0 0 0 0 0 0 0 0 0 0
L-@ GB 9/15 W-Oak 9/22 L-@ Chi 9/29 W-@ NYG 10/6 W-Phi 10/13 W-@ Det 10/24 L-@ KC 11/3 W-@ Dal 11/10 W-Den 11/17 L-@ Sea 12/2 W-Det 12/8 W-@ LAC 12/15 L-GB 12/23 L-Chi 12/29 Totals Playoffs W-@ NO 1/5/20 L-@ SF 1/11/20 Totals	21 111 5.3 20 154 7.7 16 110 6.9 14 35 2.5 21 132 6.3 16 41 2.6 25 142 5.7 23 98 4.3 21 71 3.4 26 97 3.7 11 26 2.4 9 29 3.2 18 62 3.4 9 27 3.0 INACTIVE/INJUR INACTIVE/INJUR 28 94 3.4 9 18 2.0 37 112 3.0 2020 (Minnesota) No Yds Avg 12 50 4.2	22 2 75t 1 25 1 9 1 41 0 14 1 23 2 11 1 12 0 23 1 5 1 9 1 8 0 ED-Chest ED-Chest 75t 13 22 2 6 0 22 2 Long TD 12 2	W-Ind 12/17	17 14 9 11 264 1, 15 2023 No 13 4 8 5 6 3 2 2 4 2 1 9 7	95 5.6 64 4.6 27 3.0 37 3.4 173 4.4 60 4.0 (N.Y. Jets) Yds Avg 33 2.5 7 1.8 18 2.3 16 3.2 23 3.8 12 4.0 5 7 3.5 26 6.5 13 6.5 2 2.0 35 3.9 13 1.9 0 0.0 DID NOT PL	40 18 9 15 81t 11 Long 10 6 5 5 9 8 4 4 10 10 2 14 5 4 0 0 AY	0 0 0 0 0 8 0 0 0 0 0 0 0 0 0 0 0 0 0 0
L-@ GB 9/15 W-Oak 9/22 L-@ Chi 9/29 W-@ NYG 10/6 W-Phi 10/13 W-@ Det 10/20 W-Was 10/24 L-@ KC 11/3 W-@ Dal 11/10 W-Den 11/17 L-@ Sea 12/2 W-Det 12/8 W-@ LAC 12/15 L-GB 12/23 L-Chi 12/29 Totals Playoffs W-@ NO 1/5/20 L-@ SF 1/11/20 Totals	21 111 5.3 20 154 7.7 16 110 6.9 14 35 2.5 21 132 6.3 16 41 2.6 25 142 5.7 23 98 4.3 21 71 3.4 26 97 3.7 11 26 2.4 9 29 3.2 18 62 3.4 9 27 3.0 INACTIVE/INJUR INACTIVE/INJUR 250 1,135 4.5 28 94 3.4 9 18 2.0 2020 (Minnesota) No Yds Avg 12 50 4.2 14 63 4.5	22 2 75t 1 25 1 9 1 41 0 14 1 23 2 11 1 12 0 23 1 5 1 9 1 9 1 8 0 ED-Chest ED-Chest ED-Chest ED-Chest 22 2 6 0 22 2 Long TD 12 2 16 1	W-Ind 12/17 W-NYG 12/24 L-@ GB 1/1/23 W-@ Chi 1/8/23 Totals	17 14 9 11 1264 1, 15 2023 No 13 4 8 5 6 3 2 2 4 2 1 9 7 1 0	95 5.6 64 4.6 27 3.0 37 3.4 173 4.4 60 4.0 (N.Y. Jets) Yds Avg 33 2.5 7 1.8 18 2.3 16 3.2 23 3.8 12 4.0 5 2.5 7 3.5 26 6.5 2 2.0 35 3.9 13 1.9 4 4.0 0 0.0 DID NOT PL	40 18 9 15 81t 11 Long 10 6 5 5 9 8 4 4 10 10 2 14 5 4 0 0 AY	0 0 0 0 0 0 0 0 0 0 0 0 0 0 0 0 0 0 0
L-@ GB 9/15 W-Oak 9/22 L-@ Chi 9/29 W-@ NYG 10/6 W-Phi 10/13 W-@ Det 10/20 W-Was 10/24 L-@ KC 11/3 W-@ Dal 11/10 W-Den 11/17 L-@ Sea 12/2 W-Det 12/8 W-@ LAC 12/15 L-GB 12/23 L-Chi 12/29 Totals Playoffs W-@ NO 1/5/20 L-@ SF 1/11/20 Totals Game L-GB 9/13 L-@ Ind 9/20 L-@ Ind 9/20 L-Ten 9/27	21 111 5.3 20 154 7.7 16 110 6.9 14 35 2.5 21 132 6.3 16 41 2.6 25 142 5.7 23 98 4.3 21 71 3.4 26 97 3.7 11 26 2.4 9 29 3.2 18 62 3.4 9 27 3.0 INACTIVE/INJUR INACTIVE/INJUR 250 1,135 4.5 28 94 3.4 9 18 2.0 2020 (Minnesota) No Yds Avg 	22 2 75t 1 25 1 9 1 41 0 14 1 23 2 11 1 12 0 23 1 5 1 9 1 8 0 ED-Chest ED-Chest 75t 13 22 2 2 Long TD 12 2 16 1 39t 1	W-Ind 12/17	17 14 9 11 1264 1, 15 2023 No 13 4 8 5 6 3 2 2 4 2 1 9 7 1 0	95 5.6 64 4.6 27 3.0 37 3.4 173 4.4 60 4.0 (N.Y. Jets) Yds Avg 33 2.5 7 1.8 18 2.3 16 3.2 23 3.8 12 4.0 5 7 3.5 26 6.5 13 6.5 2 2.0 35 3.9 13 1.9 0 0.0 DID NOT PL	40 18 9 15 81t 11 Long 10 6 5 5 9 8 4 4 10 10 2 14 5 4 0 0 AY	0 0 0 0 0 8 0 0 0 0 0 0 0 0 0 0 0 0 0 0
L-@ GB 9/15 W-Oak 9/22 L-@ Chi 9/29 W-@ NYG 10/6 W-Phi 10/13 W-@ Det 10/20 W-Was 10/24 L-@ KC 11/3 W-@ Dal 11/10 W-Den 11/17. L-@ Sea 12/2 W-Det 12/8 W-@ LAC 12/15 L-GB 12/23 L-Chi 12/29 Totals Playoffs W-@ NO 1/5/20 L-@ SF 1/11/20 Totals Game L-GB 9/13 L-@ Ind 9/20 L-Ten 9/27 W-@ Hou 10/4	21 111 5.3 20 154 7.7 16 110 6.9 14 35 2.5 21 132 6.3 16 41 2.6 25 142 5.7 23 98 4.3 21 71 3.4 26 97 3.7 11 26 2.4 9 29 3.2 18 62 3.4 9 27 3.0 INACTIVE/INJUR 250 1,135 4.5 28 94 3.4 9 18 2.0 28 94 3.4 9 18 2.0 29 3.2 10 10 10 10 10 10 10 10 10 10 10 10 10 1	22 2 75t 1 25 1 9 1 41 0 14 1 23 2 11 1 12 0 23 1 5 1 9 1 8 0 ED-Chest ED-Chest FD-Chest 22 2 6 0 22 2 Long TD 12 2 16 1 39t 1 15 2	W-Ind 12/17 W-NYG 12/24 L-@ GB 1/1/23 W-@ Chi 1/8/23 Totals	17 14 9 11 264 1, 15 2023 No 13 4 8 5 6 3 2 2 4 2 1 9 7 1 0	95 5.6 64 4.6 27 3.0 37 3.4 173 4.4 60 4.0 (N.Y. Jets) Yds Avg 33 2.5 7 1.8 18 2.3 16 3.2 23 3.8 12 4.0 5 2.5 7 3.5 26 6.5 13 6.5 2 2.0 35 3.9 13 1.9 4 4.0 0 0.0 DID NOT PL RELEASED 214 3.2	40 18 9 15 81t 11 Long 10 6 5 5 9 8 4 4 10 10 2 14 5 4 0 0 AY	0 0 0 0 0 0 0 0 0 0 0 0 0 0 0 0 0 0 0
L-@ GB 9/15 W-Oak 9/22 L-@ Chi 9/29 W-@ NYG 10/6 W-Phi 10/13 W-@ Det 10/24 L-@ KC 11/3 W-@ Dal 11/10 W-Den 11/17 W-Den 11/17 W-Den 11/17 W-Det 12/8 W-@ LAC 12/15 L-GB 12/23 L-Chi 12/29 Totals Playoffs W-@ NO 1/5/20 L-@ SF 1/11/20 Totals Game L-GB 9/13 L-@ Ind 9/20 L-Ten 9/27 W-@ Hou 10/4 L-@ Sea 10/11	21 111 5.3 20 154 7.7 16 110 6.9 14 35 2.5 21 132 6.3 16 41 2.6 25 142 5.7 23 98 4.3 21 71 3.4 26 97 3.7 11 26 2.4 9 29 3.2 18 62 3.4 9 27 3.0 INACTIVE/INJUR INACTIVE/INJUR 250 1,135 4.5 28 94 3.4 9 18 2.0 28 94 3.4 9 18 2.0 29 3.2 10 1,135 4.5 20 1,135 4.5 21 12 3.0 21 14 63 4.5 22 181 8.2 27 130 4.8 17 65 3.8	22 2 75t 1 25 1 9 1 41 0 14 1 23 2 11 1 12 0 23 1 5 1 9 1 8 0 ED-Chest ED-Chest T5t 13 22 2 6 0 22 2 Long TD 12 2 16 1 39t 1 15 2 10 1	W-Ind 12/17	17 14 9 11 264 1, 15 2023 No 13 4 8 5 6 3 2 2 4 2 1 9 7 1 0	95 5.6 64 4.6 27 3.0 37 3.4 173 4.4 60 4.0 (N.Y. Jets) Yds Avg 33 2.5 7 1.8 18 2.3 16 3.2 23 3.8 12 4.0 5 2.5 7 3.5 26 6.5 13 6.5 2 2.0 35 3.9 13 1.9 4 4.0 0 0.0 DID NOT PI RELEASED 214 3.2 Baltimore)	40 18 9 15 81t 11 Long 10 6 5 5 9 8 4 4 10 10 2 14 5 4 0 AY 1/3/24	0 0 0 0 0 0 0 0 0 0 0 0 0 0 0 0 0 0 0
L-@ GB 9/15 W-Oak 9/22 L-@ Chi 9/29 W-@ NYG 10/6 W-Phi 10/13 W-@ Det 10/24 L-@ KC 11/3 W-@ Dal 11/10 W-Den 11/17 L-@ Sea 12/2 W-Det 12/8 W-@ LAC 12/15 L-GB 12/23 L-Chi 12/29 Totals Playoffs W-@ NO 1/5/20 L-@ SF 1/11/20 Totals Game L-GB 9/13 L-@ Ind 9/20 L-Ten 9/27 W-@ Hou 10/4 L-Atl 10/11	21 111 5.3 20 154 7.7 16 110 6.9 14 35 2.5 21 132 6.3 16 41 2.6 25 142 5.7 23 98 4.3 21 71 3.4 26 97 3.7 11 26 2.4 9 29 3.2 18 62 3.4 9 27 3.0 INACTIVE/INJUR INACTIVE/INJUR 250 1,135 4.5 28 94 3.4 9 18 2.0 27 3.0 28 94 3.4 9 18 2.0 28 94 3.4 9 18 2.0 29 3.2 2020 (Minnesota) No Yds Avg 12 50 4.2 14 63 4.5 22 181 8.2 27 130 4.8 INACTIVE/INJUR	22 2 75t 1 25 1 9 1 41 0 144 1 23 2 11 1 12 0 23 1 5 1 9 1 8 0 ED-Chest ED-Chest 75t 13 22 2 6 0 22 2 Long TD 12 2 16 1 39t 1 15 2 10 1 RED-Groin	W-Ind 12/17 W-NYG 12/24 L-@ GB 1/1/23 W-@ Chi 1/8/23 Totals	17 14 9 11 264 1, 15 2023 No 13 4 8 5 6 3 2 2 4 2 1 9 7 1 0	95 5.6 64 4.6 27 3.0 37 3.4 173 4.4 60 4.0 (N.Y. Jets) Yds Avg 33 2.5 7 1.8 18 2.3 16 3.2 23 3.8 12 4.0 5 2.5 7 3.5 26 6.5 13 6.5 2 2.0 35 3.9 13 1.9 4 4.0 0 0.0 DID NOT PL RELEASED 214 3.2	40 18 9 15 81t 11 Long 10 6 5 5 9 8 4 4 10 10 2 14 5 4 0 AY 1/3/24	0 0 0 0 0 0 0 0 0 0 0 0 0 0 0 0 0 0 0
L-@ GB 9/15 W-Oak 9/22 L-@ Chi 9/29 W-@ NYG 10/6 W-Phi 10/13 W-@ Det 10/24 L-@ KC 11/3 W-@ Dal 11/10 W-Den 11/17 L-@ Sea 12/2 W-Det 12/8 W-@ LAC 12/15 L-GB 12/23 L-Chi 12/29 Totals Playoffs W-@ NO 1/5/20 L-@ SF 1/11/20 Totals Game L-GB 9/13 L-@ Ind 9/20 L-Ten 9/27 W-@ Hou 10/4 L-Atl 10/18 W-@ GB 11/1	21 111 5.3 20 154 7.7 16 110 6.9 14 35 2.5 21 132 6.3 16 41 2.6 25 142 5.7 23 98 4.3 21 71 3.4 26 97 3.7 11 26 2.4 9 29 3.2 18 62 3.4 9 27 3.0 INACTIVE/INJUR INACTIVE/INJUR 28 94 3.4 9 18 2.0 37 112 3.0 2020 (Minnesota) No Yds Avg 12 50 4.2 14 63 4.5 22 181 8.2 27 130 4.8 INACTIVE/INJUR 30 163 5.4	22 2 75t 1 25 1 9 1 41 0 14 1 23 2 11 1 12 0 23 1 5 1 9 1 8 0 ED-Chest ED-Chest ED-Chest ED-Chest 22 2 6 0 22 2 Long TD 12 2 16 1 39t 1 15 2 10 1 RED-Groin 37 3	W-Ind 12/17 W-NYG 12/24 L-@ GB 1/1/23	17 14 9 11 264 1, 15 2023 No 13 4 8 5 6 3 2 2 4 2 1 9 7 1 0	95 5.6 64 4.6 27 3.0 37 3.4 173 4.4 60 4.0 (N.Y. Jets) Yds Avg 33 2.5 7 1.8 18 2.3 16 3.2 23 3.8 12 4.0 5 2.5 7 3.5 26 6.5 2 2.0 35 3.9 13 1.9 4 4.0 0 0.0 DID NOT PL RELEASED 214 3.2 Baltimore) Yds Avg	40 18 9 15 81t 11 Long 10 6 5 5 9 8 4 4 10 10 2 14 5 4 0 AY 1/3/24 Long	0 0 0 0 0 0 0 0 0 0 0 0 0 0 0 0 0 0 0
L-@ GB 9/15 W-Oak 9/22 L-@ Chi 9/29 W-@ NYG 10/6 W-Phi 10/13 W-@ Det 10/20 W-Was 10/24 L-@ KC 11/3 W-@ Dal 11/10 W-Den 11/17 L-@ Sea 12/2 W-Det 12/8 W-@ LAC 12/15 L-GB 12/23 L-Chi 12/29 Totals Playoffs W-@ NO 1/5/20 L-@ SF 1/11/20 Totals Game L-GB 9/13 L-@ Ind 9/20 L-Ten 9/27 W-@ Hou 10/4 L-@ Sea 10/11 L-Atl 10/18 W-@ GB 11/1 W-Det 11/8	21 111 5.3 20 154 7.7 16 110 6.9 14 35 2.5 21 132 6.3 16 41 2.6 25 142 5.7 23 98 4.3 21 71 3.4 26 97 3.7 11 26 2.4 9 29 3.2 18 62 3.4 9 27 3.0 INACTIVE/INJUR INACTIVE/INJUR 250 1,135 4.5 28 94 3.4 9 18 2.0 2020 (Minnesota) No Yds Avg 22 181 8.2 21 4 63 4.5 22 181 8.2 27 130 4.8 17 65 3.8 INACTIVE/INJUR 22 181 8.2 27 130 4.8 17 65 3.8 INACTIVE/INJUR 30 163 5.4 22 206 9.4	22 2 75t 1 25 1 9 1 41 0 14 1 23 2 11 1 12 0 23 1 5 1 9 1 8 0 ED-Chest ED-Chest ED-Chest ED-Chest 22 2 2 Long TD 12 2 16 1 39t 1 15 2 16 1 39t 2	W-Ind 12/17	17 14 9 11 1264 1, 15 2023 No 13 4 8 5 6 3 2 2 4 2 1 9 7 1 0 67 2023 (No 8	95 5.6 64 4.6 27 3.0 37 3.4 173 4.4 60 4.0 (N.Y. Jets) Yds Avg 33 2.5 7 1.8 18 2.3 16 3.2 23 3.8 12 4.0 5 2.5 7 3.5 26 6.5 7 3.5 26 6.5 13 6.5 2 2.0 35 3.9 13 1.9 4 4.0 0 0.0 DID NOT PI RELEASED 214 3.2 Baltimore) Yds Avg 23 2.9	40 18 9 15 81t 11 Long 10 6 5 5 9 8 4 4 10 10 2 14 5 4 0 AY 1/3/24 14 Long 19	0 0 0 0 0 0 0 0 0 0 0 0 0 0 0 0 0 0 0
L-@ GB 9/15 W-Oak 9/22 L-@ Chi 9/29 W-@ NYG 10/6 W-Phi 10/13 W-@ Det 10/24 L-@ KC 11/3 W-@ Dal 11/10 W-Den 11/17 L-@ Sea 12/2 W-Det 12/8 W-@ LAC 12/15 L-GB 12/23 L-Chi 12/29 Totals Playoffs W-@ NO 1/5/20 L-@ SF 1/11/20 Totals Game L-GB 9/13 L-@ Ind 9/20 L-Ten 9/27 W-@ Hou 10/4 L-Atl 10/18 W-@ GB 11/1	21 111 5.3 20 154 7.7 16 110 6.9 14 35 2.5 21 132 6.3 16 41 2.6 25 142 5.7 23 98 4.3 21 71 3.4 26 97 3.7 11 26 2.4 9 29 3.2 18 62 3.4 9 27 3.0 INACTIVE/INJUR 250 1,135 4.5 28 94 3.4 9 18 2.0 37 112 3.0 2020 (Minnesota) No Yds Avg 	22 2 75t 1 25 1 9 1 41 0 14 1 23 2 11 1 12 0 23 1 5 1 9 1 8 0 ED-Chest ED-Chest ED-Chest ED-Chest 22 2 6 0 22 2 Long TD 12 2 16 1 39t 1 15 2 10 1 RED-Groin 37 3	W-Ind 12/17 W-NYG 12/24 L-@ GB 1/1/23	17 14 9 11 1264 1, 15 2023 No 13 4 8 5 6 3 2 2 4 2 1 9 7 1 0 67 2023 (No 8	95 5.6 64 4.6 27 3.0 37 3.4 173 4.4 60 4.0 (N.Y. Jets) Yds Avg 33 2.5 7 1.8 18 2.3 16 3.2 23 3.8 12 4.0 5 2.5 7 3.5 26 6.5 2 2.0 35 3.9 13 1.9 4 4.0 0 0.0 DID NOT PL RELEASED 214 3.2 Baltimore) Yds Avg	40 18 9 15 81t 11 Long 10 6 5 5 9 8 4 4 10 10 2 14 5 4 0 AY 1/3/24 14 Long 19	0 0 0 0 0 0 0 0 0 0 0 0 0 0 0 0 0 0 0



PRO: Midway through training camp in 2024, the Dallas Cowboys claimed cornerback Kemon Hall off waivers from San Francisco. Hall has played for five NFL teams since he entered the league in 2019. Playing primarily on special teams, Hall has recorded seven special teams stops, a fumble recovery and one defensive tackle. The most productive year of his career came in 2022 with the LA Chargers, when he played in 16 games and finished with six special teams tackles. Hall provides depth to a talented cornerback group in 2024 and looks to make an impact on special teams while competing for a roster spot throughout the remainder of camp.

TRANSACTION SUMMARY:

7/27/24: 2/13/24: 11/28/23: 3/22/23 Waived and claimed off waivers by Dallas (7/28). Signed a Futures contract with San Francisco.

Signed to San Francisco's practice squad.

Signed a one-year contract with the LA Chargers and released (8/23).

8/30/22: 9/3/21: 1/4/21: Released and signed to the LA Chargers practice squad (8/31).

Waived and signed to the LA Chargers active roster (9/7).

Signed a Futures contract with Dallas, waived (5/5) and claimed off waivers by the LA Chargers (5/6). 9/6/20: 1/12/20: 9/1/19: Signed to New Orleans' practice squad, waived (9/19) and signed to Dallas' practice squad (12/23). Signed a Futures contract with Minnesota, waived (8/3), signed with New Orleans (8/25) and waived (9/5). Signed to the LA Chargers practice squad (4/20) and signed to Minnesota's practice squad (12/31).

5/10/19: Signed with the LA Chargers as an undrafted free agent and waived (8/31).

2023 (LA Chargers/San Francisco):

 Went to training camp with the LA Chargers before being released in the middle of camp. Signed to San Francisco's practice squad midway through the season but saw no game action.

2022 (LA Chargers):

- Started the season on the Chargers practice squad before signing to the active roster in Week 14.
- Appeared in two games, posting one special teams tackle, before going on Reserve/Injured (hamstring).

 2021 (LA Chargers):

- Played in 16 games, mainly on special teams, and finished with one tackle on defense along with six special teams tackles and a fumble
- Recorded a career-best two special teams stops against Las Vegas (10/4) and Cleveland (10/10).
- Against Denver (1/2/22), recovered a muffed punt that led to a Chargers touchdown on the ensuing offensive drive.

 2020 (Minnesota/New Orleans/Dallas):

Started training camp with the Minnesota Vikings before his release at the start of camp. Spent the rest of the season on the practice squads in New Orleans and Dallas.

2019 (LA Chargers/Minnesota):

- · Signed with the LA Chargers as an undrafted free agent and spent the season on the practice squads for the Chargers and Vikings. COLLEGE:
- After starting his career at Itawamba Community College in Fulton, Miss., played two seasons at North Texas (2017-18) where he finished with 120 tackles, two tackles for loss, six interceptions, 28 pass breakups and a forced fumble.
- As a senior, earned first-team All-Conference USA and tallied 48 tackles, five interceptions, two of which he brought back for touchdowns, and 14 pass breakups in 11 starts for the Mean Green.
- In 2017 as a junior, finished with 72 tackles, one for loss, an interception, a team-high eight pass breakups and a forced fumble while starting all 14 games.
- As a sophomore at Itawamba Community College, played nine games with two interceptions and 45 tackles. **PERSONAL:**

- · Four-year letterman at Calhoun City, Miss. High School, where he played cornerback, wide receiver and punter.
- Earned a degree in integrated studies from North Texas.

						НА	LL'S	NFL	_ TO	TAL	S								
					DEFENS Sks-	SE Tkl/	QB				INT	ERCEP	TIONS	3		FU	MBLES	REC	
Year Team	GP-GS	ST	AT	TT	Yds	Ls		PBU	FF	No	Yds	Avg	Lg	TD	No	Yds	Avg	Lg	TD
2021 LA Chargers	16-0	1	0 -	1	0.0(0)	0(0)	0	0	0	0	0	0.0	Õ	0	0	0	0.0	0	0
2022 LA Chargers	2-0	0	0 -	0	0.0(0)	0(0)	0	0	0	0	0	0.0	0	0	0	0	0.0	0	0
Totals	18-0	1	0 -	1	0.0(0)	0(0)	0	0	0	0	0	0.0	0	0	0	0	0.0	0	0

ADDITIONAL STATISTICS

Special Teams Tackles – 2021 (1-0-1), 2022 (6-0-6). **Totals: 7-0-7**.



PRO: The Dallas Cowboys added versatile linebacker Darius Harris to their defensive core midway through training camp in 2024, bringing in a player with multiplicity and a Super Bowl pedigree. Harris signed with Kansas City as an undrafted free agent in 2019 and played in 33 career games with six starts for the Chiefs since entering the league. He has compiled 55 tackles, two tackles for loss, 1.5 sacks, two pass breakups and two fumble recoveries in his career, adding three special teams tackles.



TRANSACTION SUMMARY:

Signed with Dallas.

8/6/24: 10/31/23: 8/1/23: 2/2/22: Signed to Kansas City's active roster, released (12/16) and signed to Kansas City's practice squad (12/19).

Signed with Las Vegas, released (8/16) and signed to Las Vegas' practice squad (10/24).

Re-signed with Kansas City.

10/9/21: 9/30/20: Released and signed to Kansas City's practice squad (10/12).

Signed to Kansas City's active roster.

Reinstated, released (9/5) and signed to Kansas City's practice squad (9/6). 3/20:

Signed with Kansas City as an undrafted free agent and placed on Reserve/Did Not Report (8/31). 2023 (Las Vegas/Kansas City): ′4/19:

Signed with Las Vegas during training camp, released and then signed to Las Vegas' practice squad. Signed to Kansas City's active roster midway through the season and played in five games for the Chiefs, but did not record any stats.

2022 (Kansas City):

- Played in all 17 games with four starts, recording career-bests across the board with 41 tackles, two tackles for loss, 1.5 sacks, a fumble recovery and two special teams tackles.
- Started at Indianapolis (9/25) his first of four-consecutive starts and set a career high with 13 tackles and a tackle for loss.
- Started again against Las Vegas (10/10), registering 10 tackles and his first career sack.
- Had six tackles, a tackle for loss, a fumble recovery and a pass breakup against Buffalo (10/16).
- Tallied three special teams tackles in the postseason, including a special teams stop at Philadelphia (12/12/23) in Super Bowl LVII.

 2021 (Kansas City):
- Saw action in seven games while fluctuating between the Chiefs practice squad and active roster, recording a special teams tackle.
 2020 (Kansas City):
- Played in four games, starting two, and finished with 14 tackles, a fumble recovery and a pass breakup. Made his NFL debut at Miami (12/13), but did not record any stats.
- Started his first career game against Átlanta (12/27), finishing with four tackles and a fumble recovery, then recorded his first double-digit tackle game in the regular season finale against the LA Chargers (1/3/1), tallying 10 takedowns.
- Played in all three postseason games but did not record any stats.

2019 (Kansas City):

Signed with Kansas City as an undrafted free agent and was placed on the Reserve/Did Not Report list following training camp, causing him to miss the entire season.

COLLEGE:

- Appeared in 53 games with 31 starts at Middle Tennessee State, recording 278 tackles, 11.5 sacks, 13 passes defensed, four forced fumbles, three fumble recoveries and one interception.
- Earned first-team All-C-USA honors as a senior in 2018, ranking second on the team with a career-best 96 tackles, including 11 tackles for loss, 5.0 sacks, five quarterback pressures and four pass breakups
- Played in all 13 games and had 10 starts to finish with 64 tackles fifth on the team and added 7.5 tackles for loss, 4.5 sacks, six breakups, a hurry and fumble return for a touchdown in 2017 as a junior.
- Appeared in all 13 games in 2016 and had seven starts, registering 74 tackles, eight tackles for loss and two fumble recoveries. Named to Conference USA All-Freshman team in 2015, tallying 44 tackles and an interception after redshirting in 2014.

PERSONAL:

Played quarterback and defensive back for Horn Lake, Miss., High School.

					HAF	RRIS	'NF	L TC	TAL	S								
				DEFENS Sks-	SE Tkl/	QB				INT	ERCEP	TIONS	1		FUI	MBLES I	REC	
Year Team GP-GS	ST	ΑT	TT	Yds	Ls	Prs	PBU	FF	No	Yds	Avg	Lg	TD	No	Yds	Avg	Lg	TD
2019 Kansas City0-0				RESERVE/	DNR					RESE	RVE/DN	IR T			RE	SERVE/	DNR	
2020 Kansas City 4-2	11	3 –	14	0.0(0)	0(0)	0	1	0	0	0	0.0	0	0	1	0	0.0	0	0
2021 Kansas City7-0	0	0 –	0	0.0(0)	0(0)	0	0	0	0	0	0.0	0	0	0	0	0.0	0	0
2022 Kansas City 17-4	23	18 –	41	1.5(-18)	2(-4)	2	1	0	0	0	0.0	0	0	1	0	0.0	0	0
2023 Kansas City 5-0	0	0 –	0	0.0(0)	0(0)	0	0	0	0	0	0.0	0	0	0	0	0.0	0	0
Totals33-6	34	21 –	55	1.5(-18)	2(-4)	2	2	0	0	0	0.0	0	0	2	0	0.0	0	0
Playoffs																		
2020 Kansas City3-0	0	0 -	0	0.0(0)	0(0)	0	0	0	0	0	0.0	0	0	0	0	0.0	0	0
2022 Kansas City3-0	1	1 –	2	0.0(0)	0(0) 0(0)	0	0	0	0	0	0.0	0	0	0	0	0.0	0	0
2023 Kansas City 1-0	0	0 -	0	0.0(0)	0(0)	0	0	0	0	0	0.0	0	0	0	0	0.0	0	0
Totals7-0	1	1 -	2	0.0(0)	0(0)	0	0	0	0	0	0.0	0	0	0	0	0.0	0	0

ADDITIONAL STATISTICS

Special Teams Tackles - 2021 (1-0-1); 2022 (0-2-2). Totals: 1-2-3.

Playoffs - 2023 (3-0-3)



PRO: The Dallas Cowboys signed wide receiver Kelvin Harmon at the beginning of 2024 training camp. Harmon was originally drafted in the sixth round (206th overall) by Washington in the 2019 NFL Draft. After a productive rookie season where he appeared in 16 games and played valuable snaps on both offense and special teams, Harmon suffered an ACL tear prior to the 2020 season and was placed on the Reserve/Non-Football Injury list for the rest of the year. His last NFL action was in 2022 training camp with Washington, and he joins Dallas in 2024 with a chance to compete for a roster spot in a talented wide receivers room.

TRANSACTION SUMMARY:

Signed with Dallas as a free agent.

/28/24: /10/22: Signed a Futures contract with Washington and waived (8/23).

9/29/21: 2/10/21: Signed to Washington's practice squad, waived (10/19) and re-signed to Washington's practice squad (10/20).

Reinstated from Reserve/NFI and waived (8/15).

9/5/20: Placed on Reserve/NFI (knee)

4/27/19: Drafted in the sixth round (206th overall) by Washington.

2022 (Washington):

Signed a Futures contract with Washington and was waived during the second cutdown date at training camp.

2021 (Washington):

Began training camp with Washington before being released at the first cutdown date. Spent the rest of the season on Washington's practice squad.

2020 (Washington):

Suffered a torn ACL injury while training in June and was placed on Reserve/Non-Football Injury at the start of training camp, where he remained for the season.

2019 (Washington):

- As a rookie, appeared in 16 games and tallied 30 receptions for 365 yards while also contributing on special teams.
- Made his NFL debut at Philadelphia (9/8), catching two passes for 31 yards.
- Had a career day against the N.Y. Jets (11/17), posting 53 receiving yards on a career-best five catches.
- Tallied a career-high 86 receiving yards on seven catches against the N.Y. Giants (12/22).

COLLEGE:

- Played three seasons at NC State (2016-18), where he appeared in 38 games and totaled 177 receptions for 2,665 yards and 16 touchdowns
- Posted back-to-back seasons (2017-18) with 1,000 receiving yards.
- As a junior in 2018, recorded 81 receptions for 1,186 yards and seven touchdowns, earning first-team All-ACC honors and was named a Biletnikoff Award candidate.
- In 2017 as a sophomore, once again named a Biletnikoff Award candidate after amassing 1,017 receiving yards on 69 receptions with four touchdowns in 13 games played. Became the first NC State receiver to eclipse 1,000 receiving yards since 2003.
- As a true freshman, led the team in touchdown receptions (five) and was named to the Athlon Sports All-ACC Freshman squad.

PERSONAL:

- Attended Palmyra, N.J., High School, where he played both wide receiver and safety. In his career, collected 2,764 receiving yards on 165 receptions with 36 touchdowns.
- During his senior year, led the state of New Jersey with 1,111 receiving yards on 66 receptions and 14 touchdowns. Also tallied 38 tackles, 2.0 sacks and an interception at safety.
- Majored in parks, recreation and tourism management at NC State.
- Originally born in Liberia, came to the United States when he was four years old.

HARMON'S NFL TOTALS **RECEIVING RUSHING** Year Team **GP-GS** No Yds TD No Yds TD Avg Long Avg Long 2019 Washington... ... 16-8 30 12.2 0 365 0 0.0 0 RESERVE/NFI-Knee RESERVE/NFI-Knee 2020 Washington..... 2021 Washington..... 0-0 PRACTICE SQUAD PRACTICE SQUAD 30 365 30 0 0 Totals.....16-8 12.2 0.0



PRO: After a slew of injuries to the defensive front, the Dallas Cowboys signed KJ Henry off the Cincinnati Bengals practice squad prior to Week 5 of the 2024 season. Henry, originally a fifth round draft pick (137th overall) by Washington in 2023, comes to Dallas to help provide pass rush depth in the short term absence of key defensive line contributors, but also is a young and intriguing talent to build around for future years. Henry has played in 12 NFL games and started three in just over one year as a professional, tallying 19 tackles, 1.5 sacks, two pressures, two pass deflections and four tackles for loss

TRANSACTION SUMMARY:

Signed with Dallas.

Released by Cincinnati and signed to Cincinnati's practice squad (9/20).

10/1/24: 9/17/24: 8/27/24: 4/29/23: Released by Ciricinnati and signed to Ciricinnati 3 practice square (8.25).

Released and claimed off waivers by Cincinnati (8/28).

Drafted in the fifth round (137th overall) by Washington.

2024 (Washington/Cincinnati):

- · Went to training camp with Washington but was released at the end and claimed off waivers by Cincinnati. Appeared in two games with the Bengals before being released and signing with Cincinnati's practice squad.
- Made his Bengals debut in the season opener against New England (9/8), but did not record any stats.

Played in the game at Kansas City (9/15), seeing snaps on defense and specials teams.

2023 (Washington):

- Played in 10 games with three starts, recording 19 tackles, 1.5 sacks, two pressures, two pass deflections and four tackles for loss.
- Made his NFL debut in the season opener against Arizona (9/10), seeing time on defense and special teams, but did not record any stats.
- Was a healthy inactive from Weeks two through eight, then saw time at New England (11/5) in Week nine.
- Recorded his first career stats and became the third rookie in NFL history to record at least 1.5 sacks, two quarterback hits, one tackle for loss and two passes defended in a single game against the N.Y. Giants (11/19). Started his first NFL game against Miami (12/3), recording two tackles and a tackle for loss.
- Made a career-best five tackles and a tackle for loss in his second career start at the LA Rams (12/17).
- Started his third game of the year in the regular season finale against Dallas (1/7/24), registering a tackle. **COLLEGE:**

- Played five seasons at Clemson, appearing in 58 games most all-time for a Clemson defensive lineman with 24 starts and recorded 147 tackles, 28 tackles for loss, 13.5 sacks, 11 pass deflections and four fumble recoveries from 2018-22. Won a national championship with the team in his first collegiate season.
- Voted a team captain by his teammates as a senior in 2022 and earned first-team All-ACC honors from the Associated Press after
- starting all 14 games and collecting 59 tackles, nine tackles for loss, 3.5 sacks, six passes defended and a team-best 24 pressures. Credited with 28 tackles, 4.5 sacks, a forced fumble and a fumble recovery over 13 games with four starts in 2021, also earning an All-ACC Academic Team selection.
- Started six-of-12 games played in 2020, tallying 29 tackles, six tackles for loss, 3.5 sacks, two pass breakups and a fumble recovery. Played in 15 games in 2019 and made 22 tackles to go along with five tackles for loss, 2.0 sacks and a three pass deflections.
- Redshirted his freshman season in 2018 after appearing in four games and was credited with nine tackles, two tackles for loss and a fumble recovery in those four contests.

PERSONAL:

- · Attended West Forsyth High School in Winston-Salem, N.C., where he starred in football and basketball.
- Named as co-recipient of the 2022 Tim Bourret Award, given annually to the player who best represents himself, his teammates and Clemson University in the media.
- Earned his degree in sports communication in only three years and added a master's degree in athletic leadership from Clemson.

						HEN	RY'	S NF	L TO	DTAL	.S								
					DEFEN Sks-	SE Tkl/	QB				INT	ERCEP	TIONS	3		FU	MBLES	REC	
	GP-GS	ST	AT	TT	Yds	Ls	Prs	PBU	FF	No	Yds	Avg	Lg	TD	No	Yds	Avg	Lg	TD
2023 Washington	. 10-3	14	5 –	19	1.5(-5)	4(-16)	2	2	0	0	0	0.0	Õ	0	0	0	0.0	0	0
2024 Cincinnati		0	0 -	0	0.0(0)	(0)0	0	0	0	0	0	0.0	0	0	0	0	0.0	0	0
Totals	. 12-3	14	5 –	19	1.5(-5)	4(-16)	2	2	0	0	0	0.0	0	0	0	0	0.0	0	0



PRO: The Dallas Cowboys were looking to add depth to the defensive line when they signed Phil Hoskins to the practice squad prior to the 2024 season. Hoskins, originally drafted in the seventh round (232nd overall) by Carolina in the 2021 NFL Draft, has played in 13 career games. He comes to the Cowboys in 2024 looking to contribute as a depth piece at defensive tackle while contributing on special teams. TRANSACTION SUMMARY:

/29/24: /27/24: /29/23: /24/23: Signed to Dallas' practice squad.

Released by Arizona.

Released by Kansas City and signed to Arizona's practice squad (10/3).

Signed with Kansas City.

Signed to Kansas City's practice squad.

1/12/23: 10/22/22: Released by Carolina and signed to Carolina's practice squad (10/25).

Drafted in the seventh round (232nd overall) by Carolina.

2023 (Kansas City/Arizona): /13/21:

- Signed to Kansas City's practice squad in the postseason, later signing with Kansas City as a free agent in the spring.
- Signed to Arizona's practice squad on midway through the season, where he remained for the rest of the season.

Saw action in five games and tallied eight tackles for the Cardinals.

2022 (Carolina):

- Signed to Carolina's practice squad midway through the year and he saw action in five games, accumulating two tackles on the season. 2021 (Carolina):
- As a rookie, appeared in three games and tallied four tackles and 1.0 sack.
- Made his NFL debut at Miami (11/28), totaling two tackles and 1.0 sack.

COLLEGE:

- Played three seasons at Kentucky (2017-20), where he appeared in 31 games and totaled 52 tackles, 25 solo tackles, 7.5 tackles for loss, 4.0 sacks, one forced fumble and one interception with the Wildcats.
- Started all 11 games as a redshirt senior, tallying 30 tackles, four tackles for loss, 1.0 sack and his first career interception.

Missed the 2019 season due to injury.

- Played all 13 games as junior, totaling 20 tackles, 3.5 tackles for loss, one forced fumble and 3.0 sacks.
- Signed with Kentucky in 2017, playing in seven games and tallying two tackles in his first season for the Wildcats.
- Started his collegiate career at Highland Community College in Highland, Kan., accumulating 25 tackles, eight tackles for loss and 4.0 sacks as a freshman in 2016.

PERSONAL:

- Played at Whitmer High School in Toledo, Ohio, tallying 63 tackles, 8.0 sacks and two forced fumbles in 2014. Named Three Rivers Athletic Conference (TRAC) All-Conference honorable mention as a senior in 2014.
- Majored in community, leadership and development at Kentucky.

				Н	IOSK	INS	' NFI	_ TC	IATC	_S								
				DEFENSE Sks-	Tkl/				INT	ERCEP	TIONS	3		FU	MBLES	REC		
Year Team GP-GS	ST	ΑT	TT	Yds	Ls	QB Prs	PBU	FF	No	Yds	Avg	Lq	TD	No	Yds	Avg	Lq	TD
2021 Carolina3-0	3	1 –	4	1.0(-8)	0(0)	1	0	0	0	0	0.0	Ŏ	0	0	0	0.0	0	0
2022 Carolina5-0	1	1 –	2	0.0(0)	0(0)	0	0	0	0	0	0.0	0	0	0	0	0.0	0	0
2023 Arizona5-1	2	6 –	8	0.0(0)	0(0)	0	0	0	0	0	0.0	0	0	0	0	0.0	0	0
Totals13-1	6	8 –	14	1.0(-8)	0(0)	1	0	0	0	0	0.0	0	0	0	0	0.0	0	0



PRO: The Dallas Cowboys were looking to strengthen the defensive line when they signed 15-year NFL veteran Linval Joseph at the conclusion of training camp. Joseph, a former 2010 NFL Draft second round pick (46th overall), joins the Cowboys after spending the 2023 season with Buffalo where he appeared in seven games, notching seven tackles, 1.0 sacks, one quarterback pressure and one tackle for loss. Throughout his time in the NFL, Joseph has played for five different teams where he collected a Super Bowl title (XLVI) as well as two Pro Bowl selections. He has played in 186 games with 170 starts to accumulate 816 tackles, 26.5 sacks, six passes defended, 181 quarterback pressures, 57 tackles for loss, eight forced fumbles and six fumble recoveries.

TRANSACTION SUMMARY:

Signed with Dallas.

11/2/23: 11/16/22: Signed a one-year contract with Buffalo. Signed a one-year deal with Philadelphia.

3/13/20: Released by Minnesota and signed a two year contract with the LA Chargers (3/18).

8/5/17: 3/12/14: Signed a four-year extension with Minnesota. Signed a five-year contract with Minnesota.

Drafted by the New York Giants in the second round (46th overall).

2024 (Dallas): /31/10:

 Signed with the Cowboys at the conclusion of training camp 2023 (Buffalo):

Signed a one year deal with Buffalo in Week 9 of the regular season where he appeared in seven games, notching 12 tackles, 1.0 sacks, one quarterback pressure and a tackle for loss.

Appeared in his first game a Bill at Cincinnati (11/5), three days after signing to the roster, and registered two tackles.

Posted three tackles and a quarterback pressure at LA Chargers (12/23). **2022 (Philadelphia):**

Signed a one year deal with Philadelphia in Week 11 of the regular season.

Started in all eight of the final games as an Eagle where he tallied 20 tackles, 0.5 sacks and one quarterback pressure.

Appeared in his first game four days after joining Philadelphia, where he registered four tackles, 0.5 sack and a quarterback pressure at Indiana (11/20).

Posted five tackles, a season high, at Dallas (12/24).

2021 (LA Chargers):

Accumulated 12 starts in 14 games in his final season in Los Angeles where he tallied 57 tackles, 1.0 sacks, two quarterback pressures and three tackles for loss.

Registered eight tackles, his second-highest of the season, at Kansas City (9/26).

Tallied four tackles, 1.0 sacks for ten yards, a quarterback pressure and one tackle for loss at Baltimore (10/17).

Recorded a season-high nine tackles at Philadelphia (11/7

- 2020 (LA Chargers):
 Quickly became a defensive leader and force in the interior of the Bolts' defensive front where he started all 16 games to total 62 tackles (his most since 2017), two quarterback pressures and three tackles for loss.
- Led all Chargers defensive linemen with his 62 tackles to help bolster the Bolts' defense to finish top-10 in total defense.

Recorded five tackles while knocking down Tom Brady for his first QB hit of the season at Tampa Bay (10/4).

Played in his 150th career game where he recorded four tackles at Miami (11/15).
Tallied a season-high seven tackles against New England (12/6) and matching that mark three weeks later against Denver (12/27).

2019 (Minnesota):

Registered 44 tackles, 3.0 sacks, six tackles for loss and a forced fumble in the 13 games he played in his final season as a Viking. Posted four tackles, two tackles for loss, and an eight yard sack against Atlanta (9/8).

Recorded his second sack in as many weeks while finishing with six tackles and two tackles for loss at Green Bay (9/15). Tallied three tackles and his third sack of the season against Washington (10/24).

2018 (Minnesota):

Started all 15 games that he appeared in to finish the season with 77 tackles, five tackles for loss, 1.0 sacks, one forced fumble, one fumble recovery and a touchdown.

Recorded seven tackles and a crucial forced fumble on a goal-line stand against San Francisco (9/9).

Scored his first career touchdown when he recovered a Carson Wentz fumble and returned it for 64 yards to score against Philadelphia (10/7) while also registering five tackles, his first sack of the season and a quarterback pressure. Joseph's touchdown was the third-longest fumble recovery touchdown by a defensive line in Vikings history

In his 125th career game, led the team with 10 tackles at Seattle (12/10) which topped a season high set the week before.

2017 (Minnesota):

Set a career high with 58 solo tackles while starting all 16 games for the number one ranked scoring and yardage defense in the NFL while also earning his second Pro Bowl nod.

Posted three tackles and two quarterback pressures against Tampa (9/24) in his 100th career game.

Led the team with 11 tackles and notched his first sack of the season along with a quarterback pressure against Detroit (10/1).

Started his 100th career NFL game while posting four tackles against the LA Rams (11/19)

- Tallied a team high 10 tackles and 1.0 sacks, a tackle for loss and two quarterback pressures at Carolina (12/10).
- Led the defensive line with nine tackles, four quarterback pressures and one tackle for loss against New Orleans in the Divisional Round Playoff win (1/14/18).

2016 (Minnesota):

- Earned his first career Pro Bowl bid and became the first Vikings defensive tackle to record 100 tackles in a season since Henry Thomas (100) in 1991.
- Accumulated 100 tackles, seven tackles for loss, 4.0 sacks, 36 quarterback pressures and three forced fumbles for the NFL's thirdranked defense (314.9 yards-per-game).
- Notched eight tackles, 1.0 sack, a career-high tying three tackles for loss and five quarterback pressures against Green Bay (9/18).

Linval Joseph, cont.

- Registered five tackles, one quarterback pressure and a blocked field goal at Jacksonville (12/11).
- Totaled a career-high 15 tackles against Indianapolis (12/18).
- Recorded seven tackles, one tackle for loss, 1.0 sacks, two quarterback pressures and one forced fumble that was returned 20 yards for a touchdown by teammate, Everson Griffen against Chicago (1/1/17). **2015 (Minnesota):**

- Played a big role a Minnesota defense ranked fifth amongst NFL scoring defenses that allowed 18.9 points per-game and ranked 13th in total defense.
- Notched 12 starts in 12 games to tally 71 tackles, 0.5 sack, two passes defended, eight tackles for loss, 26 quarterback pressures and one forced fumble.
- Named NFC Defensive Player of the Week for his performance against St. Louis (11/8) for the first time in his career.
- Collected a pair of nine tackle games at Oakland (11/15) and against Green Bay (11/22). **2014 (Minnesota):**

- Started all 16 games in his first season as a Viking where he finished second along the defensive line with 73 tackles while also tallying 3.0 sacks, one pass breakup, seven tackles for loss and 27 quarterback pressures. In his Vikings debut against St. Louis (9/7), he posted sic tackles, 1.0 sacks and four quarterback pressures.
- Helped Minnesota's defense become the most improved in 2014, allowing 7.1 fewer offensive points per game than in 2013.

2013 (NY Giants):

- Started 15 games in his final season as a Giant where he tallied 75 tackles, 3.0 sacks, one forced fumble and a fumble recovery.
- Notched a career-high 10 tackles at Carolina (9/22).
- Posted seven tackles and 1.0 sacks against Seattle (12/15

2012 (NY Giants):

- Started all 16 games to finish fifth on the team with 72 tackles as well as gaining 4.0 sacks, one forced fumble and two fumble recover-
- Posted a career best 2.0 sacks at Dallas (10/28).

2011 (NY Giants):

- Transitioned into a starting role in season two, clocking 15 starts across 16 games to accumulate 49 tackles, 2.0 sacks and thre pass breakups.
- Claimed first career seack against Miami (10/30).
- Notched a career high nine tackles against Green Bay (12/4).
- Opened all four playoff games in route to the Super Bowl XLVI title where he tallied three tackles in each of the first three contests.

2010 (NY Giants):

- Saw action in six games as a rookie, making his NFL debut against Chicago (10/3).
- Had a season-best five stops at Green Bay (12/26).

COLLEGE:

- Started 27 of his 41 career games at ECU, opening nine at nose tackles and 18 at defensive end.
- Earned First-Team All-Conference USA as a senior and Honorable Mention All-Conference USA as a junior.

PERSONAL:

- Twice named Class AAA All-State and lettered four times in football.
- Earned state title in weightlifting as a junior.
- Competed in shot put and discus as a team advanced to state meet.
- Holds the school record in the shot put and discus.
- Born in the U.S. Virgin Islands and moved with his family to Florida when he was 10 years old.
- He has two daughters, Elani and Lilah.

JOSEPH'S NFL TOTALS

	DEFENSI Sks-	E Tkl/ QB		INTERCE	PTIONS	FU	IMBLES REC
Year Team GP-GS	ST AT TT Yds	Ls Prs PBU FF	No	Yds Avg	Lg TD	No Yds	Avg Lg TD
2010 NY Giants 6-0	8 3 - 11 0.0(0)	1() 0 0 0	0	0 0.0	0 0	0 0	0.0 0 0
2011 NY Giants 16-15	34 15 - 49 2.0(15.0)	4() 5 4 0	Ŏ	0 0.0	Ŏ Ŏ	0 0	0.0 0 0
2012 NY Giants 16-16	39 33 - 72 4.0(17.0)	5() 7 0 1	Ŏ	0 0.0	Ŏ Ŏ	2 16	8.0 16 0
2013 NY Giants 15-15	51 24 - 75 3.0(26.0)	8() 8 0 1	Ŏ	0.0	Ŏ Ŏ	1 0	0.0 0 0
2014 Minnesota 16-16	44 29 - 73 3.0(23.0)	5() 27 1 0	Ŏ	0 0.0	Ŏ Ŏ	0 0	0.0 0 0
2015 Minnesota 12-12	43 28 - 71 0.5(4.0)	7() 26 1 1	Ŏ	0 0.0	0 0	0 0	0.0 0 0
2016 Minnesota 16-16	48 52 – 100 4.0(21.5)	5() 36 0 3	Ŏ	0 0.0	0 0	0 0	0.0 0 0
2017 Minnesota 16-16	58 35 - 93 3.5(23.5)	5() 38 0 0	Ŏ	0 0.0	0 0	1 0	0.0 0 0
2018 Minnesota 15-15	47 30 - 77 1.0(15.0)	4() 22 0 1	Ŏ	0 0.0	0 0	1 64	64.0 64 0
2019 Minnesota 13-13	26 18 – 44 3.0(23.0)	6() 6 0 1	0	0.0	0 0	0 0	0.0 0 0
2020 LA Chargers 16-16	33 29 - 62 0.0(0)	3() 2 0 0	0	0.0	0 0	0 0	0.0 0 0
2021 LA Chargers 14-12	30 27 - 57 1.0(10.0)	3() 2 0 0	0	0.0	0 0	0 0	0.0 0 0
2022 Philadelphia 8-8	8 12 – 20 0. 5 (3.0)	0(0) 1 0 0	0	0.0	0 0	0 0	0.0 0 0
2023 Buffalo 7-0	7 5 – 12 1.0(3.0)	1() 1 0 0	0	0.0	0 0	0 0	0.0 0 0
Totals 186-170	476 340 - 816 26.5(-184.0)	57() 181 6 8	0	0 0.0	0 0	5 80	16.0 64 0
	,						
Playoffs							
2011 NY Giants 4-4	5 5 – 10 0.0(0)	0(0) 2 1 0	0	0.0	0 0	0 0	0.0 0 0
2015 Minnesota 1-1	2 1 - 3 0.0(0)	0(0) 0 0 0 2(3) 1 0 0	0	0.0	0 0	0 0	0.0 0 0
2017 Minnesota2-2	6 3 – 9 0.0(0)	2(3) 1 0 0	0	0.0	0 0	0 0	0.0 0 0
2019 Minnesota2-2	5 5 – 10 0.0(0)	0(0) 0 0 0	0	0.0	0 0	0 0	0.0 0 0
2022 Philadelphia3-3	0 1 - 1 0.0(0)	0(0) 0 0 0	0	0.0	0 0	1 0	0.0 0 0
2023 Buffalo 2-0	0 3 - 3 0.0(0)	0(0) 0 0 0	0	0.0	0 0	0 0	0.0 0 0
Totals14-12	18 18 – 36 0.0(0)	2(3) 3 1 0	0	0.0	0 0	1 0	0.0 0 0



PRO: The Dallas Cowboys signed Carl Lawson toward the end of training camp, adding a veteran pass rusher who has 119 tackles and 27.0 career sacks. Lawson burst onto the scene as a rookie after the Cincinnati Bengals selected him in the fourth round (116th overall) of the 2017 NFL Draft. While playing under then Bengals Defensive Coordinator Paul Guenther, Lawson led all NFL rookies with 8.5 sacks. After four total years at Cincinnati, Lawson signed a three-year contract with the N.Y. Jets as an unrestricted free agent, where injuries limited playing time in two of the three seasons he resided in New York. In every season in which Lawson has played at least eight games, he has recorded 5.0-or-more sacks, and he will add talent and experience to a young Cowboys edge group in 2024.

TRANSACTION SUMMARY:

Signed with Dallas.

8/19/21: 3/17/21: Placed on Reserve/Injured with an Achilles' tendon injury. Signed a three-year contract with the N.Y. Jets through 2023.

11/5/18:

Placed on Reserve/Injured with a knee injury.

Drafted in the fourth round (116th overall) by Cincinnati.

2023 (N.Y. Jets): 5/7/17:

- After missing most of the preseason and training camp due to a back injury, played in six games and was inactive for the other 11 con-
- Tallied five tackles in his final season with the N.Y. Jets.

2022 (N.Y. Jets):

- Started all 17 games as part of a defense that finished fourth in total defense (311.1 yards-per-game) and part of a pass rush that produced a 30.6% pressure rate, seventh in the NFL.
- Finished second on the team with 51 quarterback pressures, along with 33 tackles, 7.0 sacks, a single-season career-high nine tackles for loss, one forced fumble and a fumble recovery.
- Recorded a sack in back-to-back games at Pittsburgh (10/2) and against Miami (10/9).
- Had a career-high seven quarterback hits against Miami (10/9).
- Notched a season-high four tackles, a sack and two tackles for loss at Seattle (1/1/23). **2021 (N.Y. Jets):**

Missed the season after being placed on Reserve/Injured during training camp with an Achilles' injury.
 2020 (Cincinnati):

- Appeared in all 16 games, with 11 starts, and registered a career-best 36 tackles and two forced fumbles to go with 5.5 sacks and 32 quarterback hits, the second-most in the league.
- In the season-opener against the LA Chargers (9/13), finished with four tackles and a sack.
- Recorded his only multi-sack game of the season with 2.0 sacks, eight tackles and a forced fumble at Philadelphia (9/27). Against Pittsburgh (12/21), tallied two tackles, a sack and tied a season-high six quarterback hits.

2019 (Cincinnati):

- Played in 12 games with two starts and registered 23 tackles, 5.0 sacks and 22 quarterback hits. Appeared in the first two games of the season but missed Weeks 3-4 due to a hamstring injury.
- Made his first start of the season at Baltimore (10/13) where he accumulated three tackles and a sack.
- Tallied a season-high five tackles, a sack and two quarterback hits at Cleveland (12/8).
- Had 2.0 sacks with four quarterback hits against Cleveland (12/29) **2018 (Cincinnati):**

Limited to seven games before being placed on Reserve/Injured due to a torn ACL in Week 8. In those seven games, had six tackles, a sack and eight quarterback hits.

2017 (Cincinnati):

- Played in all 16 games and led all NFL rookies with 8.5 sacks (single-season career-high) and 21 quarterback hits.
- Became the first player drafted in the fourth round-or-later to lead all rookies in sacks since 2006 (Mark Anderson, Chicago).
- In his third career game, recorded a career-high 2.5 sacks, a season-high four tackles, three quarterback hits and two tackles for loss at Green Bay (9/24).
- Made his first career start in Week 4 at Cleveland (10/1).
- Notched his second career multi-sack game with 1.5 sacks against Cleveland (11/26).

COLLEGE:

- Played in 33 career games, with 20 starts, in four years at Auburn (2013-16), totaling 67 tackles, 24 tackles for loss and 14.0 sacks. Was a two-time team captain (2015 and 2016).
 As a junior in 2016, started all 13 games and notched 30 tackles, 13 tackles for loss and 9.0 sacks en route to first-team All-SEC honors.
- In 2015 had a sack, two tackles for loss and four tackles in the season opener against Louisville, but a hip injury caused him to miss the next six games and limited him the rest of the season.
- Redshirted in 2014 after missing the season with a torn ACL.
- As a true freshman, played in all 14 games for an Auburn team that won the SEC and played in the National Championship against Florida State. Finished his freshman campaign with 20 tackles, 4.0 sacks, seven tackles for loss and two forced fumbles.

PERSONAL:

- Attended Milton High School in Alpharetta, Ga., where he was considered one of the top high school prospects in the country.
- Recorded 78 tackles as a senior, including 44 tackles for loss and 27.0 sacks.
- Played in the 2013 Under Armour All-America Game.
- Also participated in wrestling and track at Milton High School.
- Majored in communications at Auburn.

L/	<u>AWS</u>	ON'S	S NF	L T	OTA	LS					
NSE						INT	TERCEP	TIONS	;		
1	Tkl/	QB Prs	PRU	FF	No	Yds	Ava	Ιa	TD	No	١

				DEFENS						INT	ERCEP	TIONS	;		FU	MBLES	REC		
				Sks-	Tkl/	QB													
Year Team GP-GS	ST	ΑT	TT	Yds	Ls	Prs	PBU	FF	No	Yds	Avg	Lg	TD	No	Yds	Avg	Lg	TD	
2017 Cincinnati16-1	10	6 –	16	8.5(-57)	8(-43)	21	0	0	0	0	0.0	Õ	0	0	0	0.0	0	0	
2018 Cincinnati7-0	4	2 -	6	1.Ò(-7)	(0)0	8	0	0	0	0	0.0	0	0	0	0	0.0	0	0	
2019 Cincinnati12-2	17	6 –	23	5.0(-36)	6(-40)	22	0	0	0	0	0.0	0	0	0	0	0.0	0	0	
2020 Cincinnati16-11	18	18 –	36	5.5(-31)	4(-19)	32	0	2	0	0	0.0	0	0	0	0	0.0	0	0	
2021 N.Y. Jets0-0		F	RESE	RVE/INJUŔE	D-Achillé	S				RESE	RVE/IN	JURE)		RESE	RVE/INJ	URED		
2022 N.Y. Jets17-17	18	15 –	33	7.0(-43)	9(-48)	24	0	1	0	0	0.0	0	0	1	0	0.0	0	0	
2023 N.Y. Jets6-0	2	3 –	5	0.0(0)	0(0)	0	0	0	0	0	0.0	0	0	0	0	0.0	0	0	
Totals74-31	69	50 -	119	27.0(-174)	27(-150)	107	0	3	0	0	0.0	0	0	1	0	0.0	0	0	



PRO: The Dallas Cowboys added cornerback Amani Oruwariye to fill out their practice squad with a veteran defender who can help at multiple positions in the secondary. Oruwariye was originally a fifth round (146th overall) draft pick by Detroit in the 2019 NFL Draft and played in 53 games with 36 starts across four seasons with the Lions, accumulating 171 tackles, nine interceptions, 24 pass breakups and four tackles for loss. He spent 2023 on the practice squad of the N.Y. Giants and Jacksonville, but did not appear in any games.

TRANSACTION SUMMARY:

8/27/24: 1/9/24: 10/10/23: 8/29/23: 3/23/23: Released by Jacksonville and signed to Dallas' practice squad (8/29).

Signed a Futures contract with Jacksonville.

Released by New York and signed with Jacksonville's practice squad (10/16).

Released and signed to the N.Y. Giants practice squad (8/30).

Signed a one-year deal with the N.Y. Giants.

Drafted in the fifth round (146th overall) by Detroit.

2023 (N.Y. Giants/Jacksonville): 4/27/19:

- Signed with the N.Y. Giants as an unrestricted free agent but was released after training camp and signed to the Giants practice squad. Released by the Giants midway through the year and signed to Jacksonville's practice squad. Did not see any game action for either the N.Y. Giants or Jacksonville.

2022 (Detroit):

- Appeared in 14 games with five starts, tallying 43 tackles, three breakups a tackle for loss and a fumble recovery.
- Started the season opener against Philadelphia (9/11), making four tackles and a pass breakup.

 Made nine tackles and a tackle for loss at Minnesota (9/25), then had five tackles in back-to-back weeks against Seattle (10/2) and at Dallas (10/23), adding a fumble recovery against the Cowboy
 - 2021 (Detroit):
- Started all 14 games played and produced a career-high six interceptions the third-most in the NFL and finished as one-of-three players to log at least 50 tackles, 10 pass defenses and six interceptions on the season.
 Totaled 57 tackles, two tackles for loss, six picks, 11 pass breakups and a fumble recovery.
 Recorded his first interception of the year against Baltimore (9/26), then added another the next week at Chicago (10/3).

- Made a season-best nine tackles with a tackle for loss at Minnesota (10/10).
- Picked off a pass against Cincinnati (10/17).
 Finished the year with interceptions in three of his last five games at Cleveland (11/21), against Chicago (11/25) and against Arizona (12/19) - before a thumb injury landed him on Reserve/Injured and ended his season prematurely.
 - 2020 (Detroit): Started 15-of-16 games played and posted 53 tackles, seven pass breakups and one interception.
- Added pass breakups in three-consecutive games, logging two at Arizona (9/27), one against New Orleans (10/4) and two at Jacksonville (10/18).

- Made his lone interception of the season at Carolina (11/22) to go along with a season-high five tackles.
 2019 (Detroit):
 Finished his rookie year starting two-of-nine games played with 18 tackles, two interceptions, and three pass defenses as part of a defense that had the third-most passes defensed (42) by cornerbacks in the NFL.
- Made his NFL debut against Kansas City (9/29) but did not record any stats.

 Registered his first career interception at Washington (11/24) to go along with his first two pass breakups.
- Started his first career game against Chicago (11/28) and added six tackles and a takedown on special teams. Finished the year with four tackles and an interception against Green Bay (12/29).

 COLLEGE:

- Played 48 games with 13 starts at Penn State, totaling 106 tackles, two tackles for loss, 30 pass breakups and eight interceptions in his
- Started all 13 games as a senior in 2018 and earned first-team All-Big Ten honors, finishing with 51 tackles, two tackles for loss a forced fumble, 15 pass breakups and three interceptions.
 Played in 11 games in 2016 and tallied 28 tackles, 12 breakups and a career-best four interceptions.
 Saw time in 11 games in 2016 and tallied 22 tackles with two passes defensed and a pick-six interception.
 Played in all 13 games as a freshman in 2015, adding five tackles and a pass breakup.

PERSONAL:

- A three-year letterman at Gaither High School in Tampa, Fla., recorded 47 tackles, two tackles for loss, four interceptions and nine pass breakups as a senior to earn first-team all-district honors. Also blocked four kicks as a senior.
- As a junior, totaled 43 tackles, three interceptions and three blocked kicks to help Gaither win the 2012 Class 7-A District Championship.
- Earned his degree in telecommunications from Penn State.

				0	RUW	ARIY	Έ'S	NFL	TO	TALS								
				DEFEN						INT	ERCEP	TIONS	1		FU	MBLES	REC	
Year Team GP-GS	ST	AT	тт	Sks- Yds	Tkl/ Ls	QB Prs	PBU	FF	No	Yds	Δνα	La	TD	No	Yds	Δνα	La	TD
2019 Detroit 9-2	17	1-	18	0.0(0)	0(0)	0	3	0	2	0	Avg 0.0	Lg 0	0	0	0	Avg 0.0	Lg 0	0
2020 Detroit 16-15	45	8 –	53	0.0(0)	1(-6)	0	7	0	1	0	0.0	0	0	0	0	0.0	0	0
2021 Detroit 14-14	44	13 –	57	0.0(0)	2(-4)	0	11	0	6	73	12.2	50	0	1	0	0.0	0	0
2022 Detroit14-5	35	8 –	43	0.0(0)	1(-1)	0	3	0	0	0	0.0	0	0	1	0	0.0	0	0
2023 N.Y. Giants				PRAČŤIC	CE SQÚA	۸D				PR.	ACTICE	SQUA	D		PRA	CTICE S	SQUAD	
Jacksonville				PRACTIC	E SQUA	۸D				PR	ACTICE	SQUA	D		PRA	CTICE S	SQUAD	
Totals53-36	141	30 –	171	0.0(0)	4(-11)	0	24	0	9	73	8.1	50	0	2	0	0.0	0	0

ADDITIONAL STATISTICS Special Teams Tackles - 2019 (1-0-1); 2022 (1-0-1). Totals: 2-0-2.



PRO: Toward the end of training camp, the Dallas Cowboys facilitated a trade with division rival New York Giants to land a veteran defensive tackle in Jordan Phillips. Phillips, a seasoned NFL vet, comes to Dallas having accumulated 120 games played with 62 starts. He has racked up 120 tackles, 24.0 sacks, one interception, 24 pass breakups, 51 quarterback pressures, 36 tackles for loss, three forced fumbles and two fumble recoveries. Phillips, a known run-stopper around the league, will add experience and depth to a relatively young group on the defensive interior.

TRANSACTION SUMMARY:

Traded to Dallas from the N.Y. Giants for draft pick compensation.

Signed a one-year contract with the New York Giants.

8/15/24 4/11/24: 12/21/23: Placed on Reserve/Injured with a wrist injury. 4/6/23: 3/16/22: 9/2/21: Signed a one-year contract with Buffalo.

Released by Arizona and signed with Buffalo (3/17)

Placed on Reserve/Injured with a back injury and activated (10/16).

Placed on Reserve/Injured with a hamstring injury.

Placed on Reserve/Injured with a hamstring injury and activated (12/12).

12/19/20: 11/19/20: 3/18/20: Signed a three-year contract with Arizona. 3/5/19: 10/2/18: 5/7/15: Signed a one-year contract with Buffalo.

Waived by Miami and claimed off waivers by Buffalo (10/3). Drafted in the second round (52nd overall) by Miami.

2023 (Buffalo):

- Played in 14 games with nine starts before he suffered a wrist injury in Week 15 against Dallas (12/17) and was placed on Reserve/ Injured for the remainder of the season.
- Finished his campaign with 15 tackles, 2.5 sacks, two tackles for loss and a career-best five pass breakups.
- Had a season-high three tackles and a sack at the N.Y. Jets (9/11) in the season opener on Monday Night Football.
- Tallied a sack and a tackle against Dallas (12/17).

2022 (Buffalo):

- Appeared in 12 games with one start for the Bills, tallying 20 tackles and 1.5 sacks.
- Inactive for Weeks 3-4 with a hamstring injury. Notched 1.5 sacks as part of a career-high tying four tackles at the LA Rams (9/8).
- Had a solo tackle in the postseason game against Cincinnati (1/22/23).

2021 (Arizona):

- Started off his final season with the Cardinals on Reserve/Injured with a back injury and missed the first five games.
- Played in nine games with eight starts and contributed 22 tackles, 3.0 sacks, three tackles for loss and two pass breakups.
- Posted a career-high five tackles, including a sack, against the LA Rams (12/12).
- Placed on Reserve/Injured with a hamstring injury and missed the final two regular season games and the playoffs. **2020 (Arizona):**

- Started all nine games he played, collecting 11 tackles, one tackle for loss, 2.0 sacks, two forced fumbles and a fumble recovery. Inactive with a hamstring injury at Buffalo (11/15) and placed on Reserve/Injured (hamstring) the next week. Played one game at the N.Y. Giants (12/13) before returning to Reserve/Injured on Dec. 19.
- Against Washington (9/20) strip-sacked Dwayne Haskins Jr. and added a tackle.
- Sacked Matthew Stafford for a 10-yard loss while adding two tackles against Detroit (9/27)
- Recorded two tackles, two quarterback hits, forced and recovered a fumble at Dalla's (10/19) just two days after his father's funeral. Marked the first time in his career that he had a forced fumble and recovery in the same game.

Jordan Phillips, cont.

2019 (Buffalo):

- Played in all 16 games with nine starts, posting career-high totals of 31 tackles, 9.5 sacks, 16 quarterback hits and 13 tackles for loss.
- Phillips' 9.5 sacks ranked second among defensive tackles, trailing only Aaron Donald (12.5).
- Notched a career-high 3.0 sacks at Tennessee (10/16) and recorded 2.0 sacks at Pittsburgh (12/15).
- Started the Bills playoff game at Houston (1/4/20), posting one quarterback pressure.

2018 (Miami/Buffalo):

- Appeared in four games where he logged three tackles, one sack, one pass defended and three quarterback pressures for Miami before being waived (10/2) then picked up by Buffalo (10/3)
- Saw action in 12 games for the Bills where he tallied 12 tackles, three passes defended and one fumble recovery.

 2017 (Miami):

- Appeared in 13 games, making 11 starts to accumulate 16 tackles, 2.0 sacks and three passes defended.
- Recorded two tackles, a sack and one pass defended against Denver (12/3).
- Notched one tackle and a sack against New England (12/11)

2016 (Miami):

- Played in all 16 games, making 11 starts, and tallied 23 tackles, a half sack, one interception, three pass breakups and one blocked PAŤ.
- Logged four tackles, a half sack, and forced a fumble at Seattle (9/11).
- Made one tackle, one pass defended, tallied his first career interception and returned it for 17 yards against the N.Y. Jets (11/6).
- Recorded one pass defended and blocked a PAT that was returned for a defensive two-point conversion against Arizona (12/11).

2015 (Miami):

- · Appeared in 15 games as a rookie, clocking four starts, and logged 19 tackles, 2.0 sacks and four passes defensed.
- Made his NFL debut at Washington (9/13), where he made one tackle and notched his first career sack.
- Tallied two tackles and two tipped passes against Dallas (11/22).
- Accumulated four tackles and tipped a pass that resulted in an interception by teammate Reshad Jones against Baltimore (12/6).

COLLEGE:

- Three-year letterman at Oklahoma, where he played in 28 games with 17 starts and totaled 57 tackles, 2.0 sacks, two passes defensed, and one fumble recovery.
- As a junior in his final season in 2014, started all 13 games and earned second-team All-Big 12 honors after totaling 38 tackles, 2.0 sacks, and one fumble recovery in 13 games.
- In his sophomore season, started four games and collected seven tackles, 1.5 sacks, and one pass defensed before a back injury ended his season.
- Redshirted as a true freshman in 2011.

PERSONAL:

- Earned All-American honors in football and all-state recognition in basketball and baseball at Circle High School in Towanda, Kansas.
- As a senior in 2010, earned all-state honors with 68 tackles, 8.5 sacks, one interception, and two fumble recoveries while also adding 17 receptions for 40 yards and four touchdowns, blocked two kicks, and had a 36.9-yard gross punting average.
- Picked up photography after his son, Malik, was born.
- Majored in criminology at Oklahoma.

	PHILLIPS' NFL TOTALS																
			DEFEN						INT	TERCEP	TIONS			FU	MBLES	REC	
V T 00.00			Sks-		QB	DD		١	V I			TD		V.I			TD
Year Team GP-GS		AT TT	Yds			PBU	FF	No	Yds	Avg	Lg	TD	No	Yds	Avg	Lg	TD
2015 Miami15-4	14	5 – 19	2.0(-14)	2(-14)	5	1	0	0	0	0.0	0	0	0	0	0.0	0	0
2016 Miami16-11	13	10 – 23	0.5(0)	5(-11)	3	5	0	1	17	17.0	17	0	0	0	0.0	0	0
2017 Miami13-11	10	6 – 16	2.0(-22)	4-(27)	6	3	0	0	0	0.0	0	0	0	0	0.0	0	0
2018 Miami4-0	3	2 – 5	1.0(-5)	1(-5)	3	5	0	0	0	0.0	0	0	0	0	0.0	0	0
Buffalo12-0	12	7 – 19	0.0(0)	2(-5)	0	5	0	0	0	0.0	0	0	1	0	0.0	0	0
2019 Buffalo16-9	25	6 - 31	9.5(-71)	13(-72)	16	Ž	Ĭ.	Ō	Õ	0.0	Ô	Ô	0	Ō	0.0	Ö	0
2020 Arizona9-9	10	1 - 11	2.0(-13)	1(-10)	3	1	2	Õ	Õ	0.0	Õ	Õ	l ĭ	Õ	0.0	Õ	Õ
2021 Arizona9-8	14	8 - 22	3.0(-20)	3(-20)	ž	i	0	Ŏ	Õ	0.0	Õ	ñ	ń	Õ	0.0	Ŏ	Õ
2022 Buffalo12-1	9	11 - 20	1.5(-15)	3(-13)	6	i	ñ	l ő	ñ	0.0	ñ	ñ	ľň	ñ	0.0	Ô	Ô
2023 Buffalo14-9	10	5 - 15	2.5(-24)	2(-21)	5	١	0	0	0	0.0	0	0	١	0	0.0	0	0
				. ,			0	0				0	0	- 0			0
Totals120-62	120	61 – 181	24.0(-183)	36(-198)	51	17	3	1	17	17.0	17	0	2	0	0.0	0	0
Playoffs																	
2016 Miami1-1	2	1 _ 3	0.0(0)	2(-4)	Λ	0	0	0	Λ	0.0	Λ	0	n	Ο	0.0	0	0
2019 Buffalo1-1	l n	0 _ 0	0.0(0)	0(0)	1	ñ	Ô	l õ	ñ	0.0	ñ	ñ	ľň	ñ	0.0	ñ	Õ
2021 Arizona0-0	"	DEGI	ERVE/INJUR	ED Hame	trina	U	U	0	DECE	RVE/INJI	IDEU	U	"	0	SERVE/		-n
	1				ullig	0	0	_	NESE!			0	_	\ \ \ \ \		IINJUKE	_D
2022 Buffalo1-0	'	0 - 1	0.0(0)	0(0)	- U	U	U	0	DECE	0.0	IDED	U	U	U	0.0	IN II IDE	-D 0
2023 Buffalo0-0		KE	SERVE/INJU	JKFD-WI	St				KESE	RVE/INJI	JKED			KE	SERVE/	INJUKE	ט
Totals3-2	3	1 – 4	0.0(0)	2(-4)	1	0	0	0	0	0.0	0	0	0	0	0.0	0	0



PRO: Midway through training camp in 2024, the Dallas Cowboys signed seasoned NFL veteran Nick Vigil to a one-year deal. Vigil, a former 2016 third round pick by Cincinnati, hails to Dallas from Minnesota. He boasts 253 career tackles, 5.0 sacks, three interceptions, 17 pass breakups, 10 pressures, two forced fumbles and five fumble recoveries across 97 games, clocking 53 starts. Last season with Minnesota, Vigil spent time on both the Vikings practice squad and active roster where he appeared in eight games. Vigil provides seasoned experience to a young linebacker room.

TRANSACTION SUMMARY:

8/7/24: Signed with Dallas.
12/29/23: Signed to Minnesota's practice squad (12/29).
8/31/23: Signed to Minnesota's practice squad and wait Signed a one-year deal with the N.Y. Jets and Signed to Minnesota's practice squad and waived (12/23) Signed a one-year deal with the N.Y. Jets and released (8/28).

Placed on Reserve/Injured with a hamstring injury.

10/8/22: 3/22/22: Signed a one-year contract with Arizona. 4/6/21: Signed a one-year contract with Minnesota. 3/24/20: Signed a one-year contract with the LA Chargo.
12/22/17: Placed on Reserve/Injured with a back injury.
5/10/16: Drafted in the third round (87th overall) by Cincinnati.
2023 (N.Y. Jets/Minnesota):

Signed with the N.Y. Jets midway through training camp, but was released at the roster cutdown date (8/28).

Signed with Minnesota's practice squad and played in eight games, contributing two special teams tackles. Made his season debut at Green Bay (10/29) after being elevated from the practice squad and recorded his first stat of the year with an

assisted tackle on special teams.

2022 (Arizona):

· Appeared in four games with two starts, posting 13 tackles, one pass breakup and one tackle for loss before going on Reserved/Injured with a hamstring injury.

2021 (Minnesota):

· Appeared in 16 games with 12 starts to accumulate 83 tackles, a sack, three quarterback pressures and one pick-six.

Intercepted Kyler Murray for his first career touchdown at Arizona (9/19).

Played every defensive snap and recorded 15 tackles, the second-most of his career, at Detroit (12/5).
 2020 (LA Chargers):

- Appeared in 15 games, including two starts, to record 42 tackles, 2.0 sacks, one pass breakup, one forced fumble and two fumble
- Had a career-high 2.0 sacks at Las Vegas (12/17) and again against Denver (12/27)

Notched a season-best nine tackles in a pair of games against New England (12/6) and at Las Vegas (12/17).

 Recorded a fumble recovery at Miami (11/15) and returned it for 44 yards, his second fumble recovery of the season and fourth over the past two seasons.

2019 (Cincinnati):

- · Started all 16 games, finishing with 111 tackles, a half-sack, three tackles for loss, one interception, five pass breakups, one forced fumble and two fumble recoveries.
- Kicked off a three-game stretch with 10-plus tackles, totaling 11 stops at Pittsburgh (9/30), and finished with 13 tackles each against Arizona (10/6) and at Baltimore (10/13).
- Returned an interception for 34 yards a posted four tackles and two passes defended at Cleveland (12/8).

2018 (Cincinnati):

- Played in 11 games with 10 starts at linebacker where he finished third on the team with 84 tackles while also logging three pass breakups and a fumble recovery.
- Recorded three games with 11-or-more tackles, at Indianapolis (11; 9/9), at Carolina (12; 9/23) and at Pittsburgh (17; 12/30).

His 17 tackles at Pittsburgh were the most by a Bengal since Vontaze Burfict's 18 in 2013.

2017 (Cincinnati)):

Started 11 games and recorded 77 tackles, a sack, five passes breakups and one interception.

Notched first career interception against Baltimore (9/10).

Had a season-high 11 tackles at Cleveland, including a sack (10/1).

Placed on Reserve/Injured (12/22) due to a back injury.

2016 (Cincinnati):

Appeared in 16 games as a rookie where he logged 14 tackles on defense and seven on special teams.

Finished third on the team in special teams snaps with 306

- Tallied his first two tackles on defense against Buffalo (11/20).
- Clocked a season-high 37 defensive snaps and six tackles against Baltimore (1/1/17). **COLLEGE:**

- Started 30 of his 40 career games at Utah State where he totaled 324 tackles and 15.5 sacks.
- Used as a situational running back in his final two seasons where he accumulated 169 yards on 47 carries (3.6) and four touchdowns.
- Helped the Aggies to the Mountain West Conference title in 2013 while also taking victories in the Poinsettia Bowl (2013) and New Mexico Bowl (2014).
- Earned First-Team All-MWC honors his sophomore and junior seasons

PERSONAL:

Earned three letters in football at Fremont High School in Plain City, Utah, and was a standout at running back and strong safety during his varsity tenure.

	VIG	IL'S	NFL	<u>. TO</u>	TAL	<u>S</u>							
NSE	: Tkl/	QB				INT	ERCEP	TIONS	3		FU	MBLES	REC
•	Ls	~-	PBU	FF	No	Yds	Avg	Lg	TD	No	Yds	Avg	Lg
)	0(0)	0	1	0	0	0	0.0	0	0	0	0	0.0	0

				DEFEN						IN	LEKCEP	TIONS			FU	MRLF2	REC		
				Sks-	Tkl/	QB													
Year Team GP-GS	ST	ΑT	TT	Yds	Ls	Prs	PBU	FF	No	Yds	Avg	Lg	TD	No	Yds	Avg	Lg	TD	
2016 Cincinnati16-0	11	3 –	14	0.0(0)	0(0)	0	1	0	0	0	0.0	0	0	0	0	0.0	0	0	
2017 Cincinnati11-11	43	34 –	77	1.0(-7)	3(-12)	2	5	0	1	0	0.0	0	0	0	0	0.0	0	0	
2018 Cincinnati11-10	62	22 –	84	0.0(0)	5(-6)	1	3	0	0	0	0.0	0	0	1	0	0.0	0	0	
2019 Cincinnati16-16	60	51 –	111	1.0(0)	2(-6)	4	5	1	1	34	34.0	34	0	2	13	13.0	13	0	
2020 LA Chargers15-2	26	16 –	42	2.0(-3)	2(-7)	0	1	1	0	0	0.0	0	0	2	0	0.0	0	0	
2021 Minnesota16-12	44	39 –	83	1.0(-12)	3(-7)	3	1	0	1	38	38.0	38t	1	0	0	0.0	0	0	
2022 Arizona4-2	7	6 –	13	0.0(0)	1(-6)	0	1	0	0	0	0.0	0	0	0	0	0.0	0	0	
2023 Minnesota8-0	0	0 –	0	0.0(0)	0(0)	0	0	0	0	0	0.0	0	0	0	0	0.0	0	0	
Totals97-53	253	171 –	424	5.0(-22)	16(-56)	10	17	2	3	72	24.0	38t	1	5	13	2.6	13	0	



PRO: In an effort to bolster the interior of their defensive line, the Dallas Cowboys signed Carlos Watkins off Washington's practice squad in Week 3 of the 2024 season, reuniting with the veteran defensive tackle who played two seasons with the Cowboys previously. Watkins originally arrived in Dallas in 2021 after playing the first four seasons of his career with Houston following his selection by the Texans in the fourth round (142nd overall) in 2017. Watkins stepped into the defensive line rotation and started 18 of the 27 games he played over two years in Dallas, setting career-bests in tackles (32) and tackles for loss (four) while intercepting his first career pass for a 29-yard touchdown return in 2021. For his career, Watkins has played in 72 games with 37 career starts, and he has logged 143 tackles, 6.0 sacks, 16 tackles for losses, 12 hurries, seven breakups, three fumble recoveries and an interception in that span

TRANSACTION SUMMARY:

9/18/24: Signed to Dallas' active roster.

8/14/24: Signed with the LA Rams, released (8/25) and signed to Washington's practice squad (8/28).

4/4/23: Signed a one-year contract with Arizona.

10/22/22: Signed to Dallas' active roster.

3/24/22: Signed a one-year extension with Dallas, released (8/30) and signed to Dallas' practice squad (8/31).

3/22/21: Signed with Dallas as an unrestricted free agent through 2021.

4/29/17: Drafted in the fourth round (142nd overall) by Houston

2024 (LA Rams/Washington):

- Went to camp with the LA Rams, was released at the end and signed with Washington's practice squad, where he was elevated for one game before signing with the Cowboys active roster.
- Elevated for the Commanders game against the N.Y. Giants (9/15), but did not record any stats.

 2023 (Arizona):

- Made one start and played in two games for the Cardinals before going on Reserve/Injured with a biceps injury, tallying seven tackles, a tackle for loss, a sack and a pass deflection.
- Played in the season opener at Washington (9/10) and recorded five tackles, a sack and a tackle for loss.
- Started against the N.Y. Giants (9/17), making two tackles and registering a pass deflection before a biceps injury ended his season prematurely. **2022:**
- Returned to Dallas and started four-of-12 games for the Cowboys, tallying 30 tackles, two tackles for loss, four pressures and a forced fumble. Began the season on the practice squad, seeing his first action as an elevation at the LA Rams (10/9) and adding a pressure.
- Signed to the active roster prior to the game against Detroit (10/23), registering three tackles.
- Had a season-best five takedowns in the game against Houston (12/11), then logged his first start of the season the following week at Jacksonville (12/18), tallying three tackles and a pressure.
- Started both postseason contests, tallying two tackles, a pressure and a pass breakup across both games.

2021:

- Started a career-high 14 games, seeing action in 15, and a set a personal-best with 32 tackles and four tackles for loss while adding a sack, two hurries, one breakup and an interception he returned 29 yards for a touchdown.
- Started his Cowboys debut at Tampa Bay (9/9) and had a tackle.
- Missed games against Philadelphia (9/27) and Carolina (10/3) with a knee injury but returned against the N.Y. Giants (10/10) to the tune of three tackles and a hurry.
- Logged his 25th career start, playing in his 50th career game, logging three tackles with one for a loss at Kansas City (11/21).
- Selected as the defensive captain on Thanksgiving Day against Las Vegas (11/25), then had two tackles and intercepted his first career pass that he returned 29 yards for his first career touchdown at New Orleans (12/2).
- With two tackles against Washington (12/26), topped 100 for his career.
- Logged a pressure in his first career postseason start in the Wild Card game against San Francisco (1/16/22).

2020 (Houston):

- Played in all 16 games for the first time in his career starting 11 and finished with 27 tackles, 2.0 sacks, two tackles for losses, two hurries, three breakups and a fumble recovery.
- Posted a sack at Pittsburgh (9/27) and had a season-high four stops at Chicago (12/13).
- Added his second sack of the season with a season-high tying four tackles against Tennessee (1/3/21).

Carlos Watkins, cont.

2019 (Houston):

- Played in 10 games with one start and notched 23 tackles, one sack, two hurries, a breakup and a fumble recovery.
- Had two stops and a breakup in the opener at New Orleans (9/9), then recovered his first career fumble in the game against Carolina (9/29).
- Notched his sack at Jacksonville (11/3), then had a career-best six tackles in the finale against Tennessee (12/29) in which he started.
- Made his postseason debut in the Wild Card Game against Buffalo (1/4/20) but did not have any stats.

2018 (Houston):

- Played in just four games inactive for 12 and logged three tackles, one sack and a hurry.
- All of his stats came in the season finale against Jacksonville (12/30)

2017 (Houston):

- Played in 12 games with six starts as a rookie to finish with 21 tackles, three for losses, and a breakup. Made his NFL debut and logged his first career tackle against Tennessee (10/1).
- Earned his first career start and finished against Indianapolis (11/5) with three stops and his first tackle for a loss.

COLLEGE:

- In five seasons at Clemson (2012-16), tallied 191 tackles, 26 for losses, and 14.0 sacks in 53 games with 30 starts.
- As a senior in 2016, notched 82 tackles, 13.5 for loss, 10.5 sacks tops by a school tackle while starting all 15 games.
- Registered 69 tackles, eight for losses, and 3.5 sacks, starting 14-of-15 games played as a junior in 2015.
- In 2014 as a redshirt sophomore, had 13 tackles, two for losses, and four pressures in 11 games.
- Posted 11 tackles, 1.5 for loss, and a pressure in three games, missing the remainder of the season following a car accident as a sophomore in 2013 and received a redshirt.
- As a freshman in 2012, notched 16 tackles, one for a loss, and three pressures in nine games.
 PERSONAL:

- Ranked as the seventh defensive lineman in the nation out of Chase High School in Forest City, N.C., logging 15.0 sacks, five forced fumbles and an interception as a senior.
- Averaged over 21 points and 10 rebounds-per-game for Chase's basketball team.
- Earned his degree in sociology at Clemson.

COMMUNITY:

- · WrestleMania 38 School Pep Rally.
- Annual Team Holiday Hospital Visits.

					WATE	(INS	S' NF	L TO	DTAI	LS								
			IN	TERCEP	TIONS	1		FU	MBLES	REC								
Year Team GP-GS 2017 Houston 12-6 2018 Houston 4-0 2019 Houston 10-1 2020 Houston 16-11 2021 Dallas 15-14 2022 Dallas 12-4	9 2 10 17 18 13	AT 12 - 1 - 13 - 10 - 14 - 17 -	TT 21 3 23 27 32 30	Sks- Yds 0.0(0) 1.0(-2) 1.0(-3) 2.0(-10) 1.0(-8) 0.0(0)	Ls 3(-9) 1(-2) 1(-3) 4(-13) 4(-10) 2(-3)	QB Prs 0 1 2 2 2 4	PBU 1 0 1 3 1 0	FF 0 0 0 0 1	No 0 0 0 0 1	Yds 0 0 0 0 0 29 0	Avg 0.0 0.0 0.0 0.0 29.0 0.0	Lg 0 0 0 0 29t 0	TD 0 0 0 0 1	No 0 0 1 1 1 0	Yds 0 0 0 0 0	Avg 0.0 0.0 0.0 0.0 0.0 0.0	Lg 0 0 0 0 0	TD 0 0 0 0 0
2023 Arizona2-1 Totals71-37	73	3 – 70 –	7 143	1.0(-6) 6.0(-29)	1(-6) 16(-46)	1 12	1 7	0 1	0 1	0 29	0.0 29.0	0 29t	0 1	3	0 0	0.0 0.0	0 0	0 0
Playoffs 2018 Houston	0 0 0 2	0 - 0 - 0 - 0 -	0 0 0 2	0.0(0) 0.0(0) 0.0(0) 0.0(0)	0(0) 0(0) 0(0) 0(0)	0 0 0 1	0 0 1 1	0 0 0	0 0 0 0	0 0 0 0	0.0 0.0 0.0 0.0	0 0 0 0	0 0 0 0	0 0 0 0	0 0 0 0	0.0 0.0 0.0 0.0	0 0 0 0	0 0 0
Totals4-3	2	U —	2	0.0(0)	0(0)	1	2	0	0	0	0.0	0	0	0	U	0.0	0	U





ONE COWBOYS WAY 🖈 FRISCO, TEXAS 75034 🖈 P:972.497.4959 🖈 WWW.DALLASCOWBOYS.COM

2024 PLAYER BIO UPDATES

5 Bryan Anger, P

Games/Starts: 2024-4/0 Career-197/0

•			P	unting					
No	Yds	Avq	TB	In20	Lq	Blk	Ret	RetYds	Net
Last Game3	165	55.Ŏ	1	1	60	0	1	22	41.0
2024 14	721	51.5	1	4	62	0	8	123	41.3
Career 842	39,510	46.9	62	304	83	5	387	3,235	41.4
	Solo A	Asst –	Spec To	ial Tear t F	ms F	FR	ВР	BFG	ВХР
Career		_	14	4					

at Cleveland (9/8) Had six punts for a gross average of 49.0 and net average of 37.0.

vs. New Orleans (9/15) Played in his 195th career game where he punted once for 53 yards.
vs. Baltimore (9/22) Had four punts for 209 yards with a gross aver-

age of 52.3 yards and net average of 45.0 yards.

at N.Y. Giants (9/26) Punted three times for 165 yards with a gross average of 55.0 yards and net average of 41.0 yards

17 Brandon Aubrey, K

Games/Starts: 2024-4/0 Career-21/0

		Scoring	g				Kickoffs	S	
Last Game 2024 Career	7-7	FG 2-3 12-13 48-51	Lng 60 65 65	Pts 8 43 200	No 5 22 131	TB 1 12 111	TB% 20% 54.5% 84.7%	Opp Ret 4 10 18	Avg. Ret 21.8 23.5 24.1
Field Goals Last Game 2024 Totals	0-0	20-29 0-0 0-0 9-9		80-39 0-0 1-1 4-16	40-49 1-1 5-5 9-9	1	-	Total 2-3 12-13 48-51	Pct 66.7 92.3 94.1

at Cleveland (9/8) Opened the season as perfect, nailing four field goals (57, 40, 50, 46). Improved his career record to 12-of-12 for field goals from 50 yards-or-more. His 57-yard field goal was the longest

made field goal in a Cowboys season opener.

vs. New Orleans (9/15) Made four field goals (52, 38, 48, 40). His eight field goals in 2024 are tied for the most through two games in

ranchise history (Richie Cunningham, 1997).

vs. Baltimore (9/22) Connected on two field goals (65, 51). Made 10 field goals in 2024 – the third-most through three games in franchise history, trailing only Richie Cunningham (13, 1997) and Rafael Septien (11, 1981). His 65-yard field goal in the first quarter was the longest made field goal in franchise history and the second-longest make in NEL history behind luctin Tuelcar and the gighth kicker in NEL history. NFL history behind Justin Tucker and the eighth kicker in NFL history with multiple made field goals of at least 60 yards. Made 15 straight field goals of 50-or-more yards, the most in NFL history to open a

at N.Y. Giants (9/26) Made two-of-three field goals, including a 60-yard field goal, his second consecutive game with a field goal of 60 or more yards. Became the second player in NFL history to make multiple field goals from 60-plus yards in the same season, joining former Cowboy Brett Maher (2019). Is the fourth kicker in NFL history with three made field goals of at least 60 yards in a career. His 60-yard field goal was the longest in Cowboys vs. Giants series history. The previous long was also at MetLife stadium in 2021 by Greg Zuerlein (57 yards).

66 T.J. Bass, G

Games/Starts: 2024-4/0

Career-21/2

at Cleveland (9/8) Served as a reserve for the offensive line and pre-dominately played special teams.

vs. New Orleans (9/15) Saw action in a reserve role on the offensive line and played special teams.

vs. Baltimore (9/22) Played in his 20th career game and saw action

on special teams

at N.Y. Giants (9/26) Saw action on special teams and served as a reserve at right guard for Zach Martin during a series.

56 Cooper Beebe, C

Games/Starts: 2024-4/4

Career-4/4

at Cleveland (9/8) Made his NFL debut at center and blocked for an offense that tallied 265 net yards and 102 yards on the ground. Beebe, combined with Guyton, became the second rookie offensive lineman

duo that the Cowboys have started in the second rooke offensive internal duo that the Cowboys have started in the season opener.

vs. New Orleans (9/15) Started at center and blocked for an offense that registered 353 net yards with 68 on the ground.

vs. Baltimore (9/22) Helped the offense log 412 net yards and 26 first downs. Allowed Prescott to pass for 379 yards and two touchdowns.

at N.Y. Giants (9/26) Assisted an offense that netted 293 yards and

allowed Prescott to pass for 227 yards and two touchdowns.

14 Markquese Bell, S Career-25/8

Games/Starts: 2024-3/0

Solo Last Game		kles sst – INAC	To l	t Y	ks/ ds JRED -	TkI/ Loss - Ankle	QB Prs	PBU	FF-FR
	4	1 –	104			3(-9)	1	4	2-0
S	Solo	Asst		pecial Tot	Teams FF	FR	ВР	BFG	ВХР
Last Game2024		0	_	2					
Carnor	2	Λ		2					

- at Cleveland (9/8) Saw action primarily on special teams, making two special teams tackles, but also served in reserve role at safety.
- vs. New Orleans (9/15) Predominately played on special teams but saw limited action as a reserve safety.
- vs. Baltimore (9/22) Played in his 25th career game on special teams and one snap at safety before being ruled out with an ankle injury early in the second half.
- at N.Y. Giants (9/26) Inactive/Injured with an ankle injury.

26 DaRon Bland, CB

Games/Starts: 2024-0/0 Career-34/23

Last Game	Solo	Tackles Asst –	Tot ESER	Yo		Tkl/ Loss - FOOT	QB Prs	PBU	FF-FR
Career	93	35 -	128			4(-7)	4	22	
Career	No. 14		eption Avg. 6.3	Lg 63t	TD 5	Fı No.		Recoverie Avg.	
		olo Asst		ecial T Tot	eams FF	FR	ВР	BFG	ВХР

 Suffered a stress fracture in his left foot at the conclusion of training camp. Underwent surgery later in the summer and placed on Reserve/ Injured (Designated to Return).

25 Andrew Booth, CB

Games/Starts: 2024-1/1 Career-24/3

Solo	Tackles Asst –	Tot	Sks/ Yds	Tkl/ Loss	QB Prs	PBU	FF-FR
Last Game	0 – 0 – 1 –	4 4 23	0.0(0)	O(0)	0	1	0-0
Sol Career1	o Asst		ecial Teams Tot FF	FR	ВР	BFG	ВХР

at Cleveland (9/8), vs. New Orleans (9/15) and vs. Baltimore

(9/22) Inactive.

at N.Y. Giants (9/26) Made his third career start and Cowboys debut where he notched four tackles.

83 Jalen Brooks, WR

Games/Starts: 2024-4/0 Career-11/0

	R	eceivin	g		
		Yds.	Avg.	Lg	TD
Last Game 2024 Career	3			24 24	0

Career1

			9	Special 1	eams				
9	Solo	Asst	_	Tot	FF	FR	BP	BFG	BXP
Last Game									
2024	2	1	_	3					
Career	2	1	_	3					

at Cleveland (9/8) Saw action primarily on special teams but served as a reserve wide receiver. Caught one pass for 18 yards in the second quarter and made two special teams tackles.

vs. New Orleans (9/15) Served as a reserve wide receiver where he

tallied one catch for 10 yards and played special teams.

vs. Baltimore (9/22) Caught one pass for 24 yards and made one special teams tackle in his 10th career game.

at N.Y. Giants (9/26) Played as a reserve wide receiver and saw action on special teams.

<u>21 Caelen Carson, CB</u>

Games/Starts: 2024-3/3 Career-3/3

	Tackles		Sks/	TkI/	QB		
Solo	Asst -	Tot	Yds	Loss	Prs	PBU	FF-FR
Last Game	INAC	TIVE/ I	NJURED -	 SHOULDE 	ΞR		
2024 14	1 –	15				2	

at Cleveland (9/8) Made his NFL debut and first career start at corner, tallying four tackles and two passes defended.

vs. New Orleans (9/15) Started his second career game at corner where he posted four tackles.
vs. Baltimore (9/22) Notched a career-high seven tackles.

at N.Y. Giants (9/26) Inactive/Injured with a shoulder injury.

33 Damone Clark, LB

Games/Starts: 2024-4/1

Career-30/23

	Solo	Tack Ass		Tot	SI Yo	cs/ ds	Tkl/ Loss	QB Prs	PBU	FF-FR
Last Game 2024 Career	9	-	- -	15 180			5(-16)	9	2	2-1
Career	So	olo 1	Asst		pecial 1	Teams FF	FR	ВР	BFG	ВХР

at Cleveland (9/8) Saw action primarily as a reserve linebacker, where he made four tackles and also contributed on special teams.

vs. New Orleans (9/15) Made his first start of the season at linebacker where he notched seven tackles.

vs. Baltimore (9/22) Tallied four tackles while also seeing action on special teams.

at N.Y. Giants (9/26) Played in his 30th career game where he saw action on special teams and on defense.

3 Brandin Cooks, WR

Games/Starts: 2024-4/4 Career-152/139

	Re	eceiving				Rus	hing		
Rec.	Yds.	Avg.	Lg	TD	Att.	Yds.	Avg.	Lg	TD
Last Game1	16	16.Ŏ	16	0			•	•	
2024 9	91	10.1	21t	1	2	2	1.0	5	0
Career 693	9,364	13.5	98t	58	57	346	6.1	28	2
	Dur	ıt Roturn				Kickoff	Doturn		

Lg TD Yds. Yds. Avg. Avg. Lg Career13 49 3.8 15 15 0 1 12 12.0

at Cleveland (9/8) Started at wide receiver where he caught four passes for 40 yards and a touchdown. Has caught a touchdown in four consecutive games dating back to Week 16 of last season at Miami (12/24/23), the longest touchdown streak of his career.

vs. New Orleans (9/15) Played his 150th career game at wide receiver

where he registered two catches for 19 yards. vs. Baltimore (9/22) Reeled in two passes for 16 yards. at N.Y. Giants (9/26) Tallied one reception for 16 yards.

7 Trevon Diggs, CB

Games/Starts: 2024-4/4 Career-51/50

	No.	In Yds		eption Ava.	ns La TD	No.	Fumble F		es La TD
20241	.14	5	_	19 191	1.0(0)	1(-1)		3 53	2-1
Last Game	Solo	Asst	_	Tot	Sks/ Yds	TKI/ Loss	QB Prs	PBU	FF-FR

Last Game..... **2024**.....1 Career19 204 10.7 59t 17 17.0 17

at Cleveland (9/8) Started at cornerback in his first game back from injury where he posted five tackles, one interception and two passes defended. Tallied his 19th career interception which is the second-most by a Cowboys player through the first 48 games of his career, trailing only Everson Walls (25). Diggs currently leads the NFL with 16 interceptions since 2021, despite not playing the final 14 games of the 2023 season due to injury. vs. New Orleans (9/15) Made his second start of the season at corner

where tallied five tackles.

vs. Baltimore (9/22) Played in his 50th career game at corner where he registered six tackles.

at N.Y. Giants (9/26) Made his 50th NFL start where he tallied three tackles and a pass breakup.

23 Rico Dowdle, RB

Games/Starts: 2024-4/3

Career-40/3

	R	ushing				Receiving				
Att.	Yds.	Avg.	Lg	TD	Rec.	Yds.	Avg.	Lg	TD	
Last Game 11	46	4.2	9	0	1	15	15.0	15t	1	
2024 34	134	3.9	10	0	9	74	8.2	18	1	
Career 130	519	4.0	21	2	26	218	8.4	32	3	

Kickoff Returns Yds. Avg. Lg Career 10 23.8

Special Teams										
Solo	Asst	_	Tot	FF	FR	BP	BFG	BXP		
Career4	1	_	5							

at Cleveland (9/8) In a reserve role, registered eight carries for 26 yards and caught one pass for six yards.

vs. New Orleans (9/15) Started his first career game at running back where he led the team in rushing yards with seven carries for 30 yards

while also tallying four catches for 29 yards.

vs. Baltimore (9/22) Started his second game at running back where he led the team with eight carries for 32 yards while also notching three catches for 24 yards.

at N.Y. Giants (9/26) Made his third consecutive start at running back in his 40th career game where he led the team with 11 carries for 46 yards and also picked up one reception for 15 yards and a touchdown.

15 Ezekiel Elliott, RB

Games/Starts: 2024-4/1

Career-124/108

	R	ushing				Receiving					
Att.	Yds.	Avg.	Lg	TD	Rec.	Yds.	Avg.	Lg	TD		
Last Game 5	19	3.8	8	0	1	5	5.0	5	0		
2024 24	81	3.4	9	1	6	36	6.0	15	0		
Career 2.089	8.985	4.3	60t	72	362	2.685	7.4	83t	14		

- at Cleveland (9/8) Started his first game back in a Cowboys uniform where he recorded 10 carries for 40 yards and a touchdown while also catching two passes for nine yards. Elliott's three-yard touchdown rush was his first as a Cowboy since 2022 at Tennessee (12/29). Tallied his 69th career touchdown as a Cowboy, third in franchise history behind
- Tony Dorsett (72) and Emmitt Smith (153). vs. **New Orleans (9/15)** Carried the ball six times for 16 yards while also picking up two receptions for 16 yards.
- vs. Baltimore (9/22) Recorded three carries for six yards and one reception for six yards.
- at N.Y. Giants (9/26) Played as a reserve running back where he notched five carries for 19 yards and one catch for five yards.

85 Princeton Fant, TE

Games/Starts: 2024-1/0 Career-3/0

Receiving Rec. Yds. Yds. Avg. Lg PRACTICE SQUAD TD Last Game..... 2024..... **Career**0 0.0

vs. New Orleans (9/15) Elevated from the practice squad and saw action on special teams.

87 Jake Ferguson, TE Games/Starts: 2024-3/3 Career-36/

	Receiving									
F	Rec. Yds. Avg. Lg									
Last Game	7	49	7.0	9	0					
2024	16	159	9.9	26	0					
Career1	06	1,094	10.3	40	7					

Special Teams											
Solo	o Asst	_ `	Tot	FF	FR	BP	BFG	BXP			
Career 1	Ω	_	1								

at Cleveland (9/8) Started at tight end, catching three passes for 15

at Cleveland (9/8) Started at tight end, catching three passes for 15 yards before leaving the game with a knee injury.
vs. New Orleans (9/15) Inactive/Injured-Knee.
vs. Baltimore (9/22) Led all Cowboys receivers with six receptions for a career-high 95 yards. Surpassed 1,000 career receiving yards and became the second-fastest tight end in Cowboys history (35 games) to reach the 1,000-yard mark, behind Jason Witten (26 games).
at N.Y. Giants (9/26) Reeled in seven receptions for 49 yards. Surpassed 100 earner receptions and became the second tight end in

passed 100 career receptions and became the second tight end in Cowboys history to reach the 100-catch mark in his first 36 career games, joining Jason Witten.

80 Ryan Flournoy, WR

Games/Starts: 2024-0/0

		Re	ceiving				Rus	hing		
Last Game	Rec.	Yds.	Avg.	Lg ∥	TD NACTIVE	Att.	Yds.	Avg.	Lg	TD

at Cleveland (9/8), vs. New Orleans (9/15), vs. Baltimore (9/22) and at N.Y. Giants (9/26) Inactive.

99 Chauncey Golston, DE

Games/Starts: 2024-4/0 Career-51/3

Solo		kles st –	Tot	Sks/ Yds	Tkl/ Loss	QB Prs	PBU	FF-FR
Last Game 0 2024 1	7	<u>2</u> –	2 8	1.0(-1)		1 1	3	
Career 44	43	3 –	87	4.5(-22)	3(-7)	31	5	1-1
			Sp	ecial Teams				
	olo	Asst	-	Tot FF	FR	BP	BFG	BXP
Last Game 2024								1
Career	2	2	_	4				2

at Cleveland (9/8) Saw action in a reserve role on defense where he notched two tackles and three quarterback pressures while also contributing on special teams.

vs. New Orleans (9/15) Served as a reserve defensive end and registered three tackles and one sack. Tallied his second career blocked extra point in the third quarter and was also the last Cowboy to block

an extra point in 2021 at Washington (12/12). vs. **Baltimore** (9/22) Played his 50th career game in a reserve role on the defensive line where he notched one tackle and saw action on

special teams.

at N.Y. Giants (9/26) Saw action on defense where he registered two tackles and one quarterback pressure. Part of a defensive line that halted the Giants running game to 1.08 yards-per-carry, the sixth lowest allowed rushing average in franchise history.

29 C.J. Goodwin, CB

Games/Starts: 2024-4/0 Career-106/1

Last Game	Solo	Asst		ecial T Tot	eams FF	FR	ВР	BFG	ВХР
2024 Career	1	0 14		1 58	1				
Career	Solo As	kles sst – 4 –	Tot 15	Sk Yd		Tkl/ Loss	QB Prs 2	PBU 2	FF-FR
	No. Yd:	Punt R s. Av			ı TD				

Yds. Avg. FC

Career0 73 at Cleveland (9/8) Contributed in a reserve role on defense and primarily contributed on special teams.

vs. New Orleans (9/15) Played on special teams. vs. Baltimore (9/22) Contributed on special teams in his 105th career game where he recovered an onside kick and made one tackle.

at N.Y. Giants (9/26) Saw action on special teams.

60 Tyler Guyton, T

Games/Starts: 2024-4/4 Career-4/4

- at Cleveland (9/8) Made his NFL debut at left tackle and blocked for an offense that tallied 265 net yards and 102 yards on the ground. Combined with Beebe to become the second rookie offensive lineman duo that the Cowboys have started in the season opener.
- vs. New Orleans (9/15) Started at left tackle and blocked for an offense that registered 353 net yards with 68 on the ground.
- vs. Baltimore (9/22) Helped the offense log 412 net yards and 26 first downs. Allowed Prescott to pass for 379 yards and two touchdowns.
- at N.Y. Giants (9/26) Assisted an offense that netted 293 yards and allowed Prescott to pass for 227 yards and two touchdowns.

67 Brock Hoffman, C

Games/Starts: 2024-4/0 Career-24/2

- at Cleveland (9/8) Primarily contributed on special teams and saw limited action on offense late in the fourth quarter.
- vs. New Orleans (9/15), vs. Baltimore (9/22) and at N.Y. Giants (9/26) Saw action on special teams.

28 Malik Hooker, S

Games/Starts: 2024-4/4 Career-87/63

Solo	Tackle Asst		Tot	Sks/ Yds	Tki/ Loss	QB Prs	PBU	FF-F	R
Last Game 5	0	_	5				1		
2024 13	4	_	17				1		
Career 206	102	- 3	308	0.0(0)	7(-91)	1	20	12-	1
	In	terce	ptions		Fumble Recoveries				
No. Career12	Yds. 175	Avg 14.6		TD 0	No. 4	Yds. 41	Avg. 10.3	Lg T 38t	'D

Special Teams Solo Asst -Tot

at Cleveland (9/8) Posted five tackles in his 60th career start at safety. vs. New Orleans (9/15) Played his 85th career game at safety where made two tackles

vs. Baltimore (9/22) Registered five tackles to exceed 300 career tackles

at N.Y. Giants (9/26) Recorded five tackles and one pass breakup.

57 Buddy Johnson, LB Games/Starts: 2024-0/0 Career-6/0

	ackles Asst –		iks/ 'ds TIVE	Tkl/ Loss	QB Prs	PBU	FF-FR
	0 -	2					
Solo Career3			FF	FR	ВР	BFG	ВХР

at Cleveland (9/8), vs. New Orleans (9/15), vs. Baltimore (9/22) and at N.Y. Giants (9/26) Inactive.

93 Linval Joseph, DT

Games/Starts: 2024-4/0 Career-190/170

Solo Last Game	Tackle Asst	Tot	Sks/ Yds	Tkl/ Loss	QB Prs	PBU	FF-FR
2024 1 Career 477	3 343	4 820	26.5(-184.0)	57()	181	6	8-5
No. Career	In Yds.	eption vg. L	s .g TD	No. 5	Fumble Yds. 80	Recove Avg. 16.0	ries Lg TD 64 0

- at Cleveland (9/8) Saw action in a reserve role on defense tallying one tackle.
- vs. New Orleans (9/15) Served in a reserve role for the defensive line where he made two tackles.
- vs. Baltimore (9/22) Saw action in a reserve role as a defensive tackle where he tallied one tackle.
- at N.Y. Giants (9/26) Contributed on the defensive line in his 190th career game. Part of a defensive line that halted the Giants running game to 1.08 yards-per-carry, the sixth-lowest allowed rushing average in franchise history.

50 Eric Kendricks, LB

Career-141/131 Games/Starts: 2024-4/4

Sol	Tack o Ass		Tot	Sks/ Yds	Tkl/ Loss	QB Prs	PBU	FF-FR
Last Game7	7	_	14					
2024						2 38	1 58	5-6

Interceptions

Yds. Avg. No. Avg. TD No. TD Yds. Lq Lq Last Game..... 8 **2024**.....1 **Career**......10 8.0 8 14.1 77t 141 2 6 27

Fumble Recoveries

- at Cleveland (9/8) Made his debut in a Cowboys uniform where he started at linebacker. Recorded eight tackles, 2.0 sacks, an interception, two quarterback pressures and one pass defended. Became the third player in franchise history to tally an interception and 2.0 sacks in the same game (Jim Jeffcoat; against NYG, 12/15/1985 and Tommy Haynes; @NYJ, 10/4/87). Kendrick's 2.0 sacks tied for the second-most in his career.
- vs. New Orleans (9/15) Started at linebacker where he led the team with eight tackles
- vs. Baltimore (9/22) Made his 130th career start where he led the team with 12 tackles

at N.Y. Giants (9/26) Led the team with 14 tackles, a season high.

94 Marshawn Kneeland, DE

Games/Starts: 2024-4/0 Career-4/0

Solo	Tackles Asst –	Tot	Sks/ Yds	Tkl/ Loss	QB Prs	PBU	FF-FR
Last Game 1 2024 4	1 – 5 –	2 9		1(-5) 1(-5)	2 6	1	

Special Teams FR ΒP **BFG BXP** Solo Asst -Tot Last Game.....1 \cap Õ **2024**.....1

at Cleveland (9/8) Made his NFL debut on defense while recording four tackles, four quarterback pressures and one pass defended.

vs. New Orleans (9/15) Played in a reserve role on the defensive line where he registered one tackle and saw some action on special teams. vs. Baltimore (9/22) Registered two tackles on defense while also

contributing on special teams. at N.Y. Giants (9/26) Played as a reserve on the defensive line where he tallied two tackles, one tackle for loss and two quarterback pressures while also contributing on special teams, making a tackle. Part of a defensive line that halted the Giants running game to 1.08 yards-percarry, the sixth lowest allowed rushing average in franchise history.

88 CeeDee Lamb, WR

Games/Starts: 2024-4/4 Career-70/65

		Rushing								
	Rec.	Yds.	Avg	. Lg	TD	Att.	Yds.	Avg.	Lq	TD
Last Game	4	67	16.8					•	•	
2024	9	151	16.8	65	t 1	3	25	8.3	12	0
Career	.404	5,296	13.1	92	t 33	46	343	7.5	33	3
		Pui	nt Retu	rns			Kickoff	Returr	ıs	
	No. .38	Yds. 311	Avg. 8.2	FC 18	Lg TD 27 0		Yds. 47	Avg. 47.0	Lg 47t	TD

- at Cleveland (9/8) Started at wide receiver, catching five passes for 61 yards and picked up 25 more yards on the ground across three carries. His 25 rushing yards marked the third-most rushing yards in
- vs. New Orleans (9/15) Led all Cowboys receivers with four catches for 90 yards and a touchdown. With 90 receiving yards, Lamb (5,296) passed Frank Clarke (5,214) for seventh on the Cowboys all-time receiving yards list.

vs. Baltimore (9/22) Reeled in four passes for 67 yards. Extended his streak to 10-straight games, including post season, with at least four catches and 50 yards. That is the longest active streak among wide receivers in the NFL, and Michael Irvin is the only other Cowboys to

produce a streak of more than nine games (11, 1991-92).

at N.Y. Giants (9/26) Led all Cowboys receivers with seven receptions for 98 yards and one touchdown while adding eight rushing yards on three carries. Recorded his 22nd career game with 100-plus scrimmage yards, fourth all-time among Cowboys receivers, trailing Michael Irvin (47), Tony Hill (26) and Bob Hayes (24). Has tallied at least four receptions in 37 consecutive games, the third-longest streak in NFL history. Notched at least four receptions and 50 receiving yards in 11 straight games, the longest active streak among NFL wide receivers. His 52yard touchdown reception in the second quarter was the second-longest touchdown catch of his career. Since 2023, he has tallied three touchdown receptions from 50-plus yards, tied for the second-most over that span, trailing only Tyreek Hill (five).

15 Trey Lance, QB

Games/Starts: 2024-0/0 Career-8/4

Att Career102	Com 56	Yds 797 5	Pct Y	sing ds/Att 7.8	TD 5		Sk/Yds 6/24		itng 84.5
Att Career 54	. Yds.		•			Rec.	ceiving . Avg.	Lg	TD

at Cleveland (9/8), vs. New Orleans (9/15), vs. Baltimore (9/22) and at N.Y. Giants (9/26) Inactive/third quarterback.

90 DeMarcus Lawrence, DE

Games/Starts: 2024-4/4 Career-141/123

Tackles	S		Sks/	TkI/	QB		
Asst	_	Tot	Yds	Loss	Prs	PBU	FF-FR
2	_	2	1.0(-4)		1		
9	_	13	3.0(-19)	1(-2)	8	0	1-0
166	-	406	61.5(-482)	61(-147)	330	22	21-8
	Asst 2 9	9 -	Asst – Tot 2 – 2 9 – 13	Asst – Tot Yds 2 – 2 1.0(-4) 9 – 13 3.0(-19)	Asst – Tot Yds Loss 2 – 2 1.0(-4) 9 – 13 3.0(-19) 1(-2)	Asst - Tot Yds Loss Prs 2 - 2 1.0(-4) 1	Asst – Tot Yds Loss Prs PBU 2 – 2 1.0(-4) 1 1 9 – 13 3.0(-19) 1(-2) 8 0

Interceptions **Fumble Recoveries** No. Yds. Ävg. TD No. Yds. Avg. TD 26.5

- at Cleveland (9/8) Started his 120th game at defensive end where he registered three tackles, 2.0 sacks, one tackle for loss, five quarterback pressures and a forced fumble. With his sack in the third quarter, Lawrence (59.5) passed Tony Tolbert (59.0) for 11th all-time on the Cowbovs sack list
- vs. New Orleans (9/15) Started at defensive end where he tallied three

tackles and two quarterback pressures.

vs. Baltimore (9/22) Notched five tackles to exceed 400 career tackles in his 140th career game at defensive end.

at N.Y. Giants (9/26) Tallied two tackles, one sack and a quarterback pressure. Recorded his ninth career sack against Daniel Jones, his highest sack total against any quarterback in his career. Part of a defensive line that halted the Giants running game to 1.08 yards-per-carry, the sixth lowest allowed rushing average in franchise history. Left the game in the third quarter with a foot injury.

<u>55 Carl Lawson, DE</u>

Games/Starts: 2024-2/0 **Career-76/31**

Solo	Tackle Asst		Tot	Sks/ Yds	Tkl/ Loss	QB Prs	PBU	FF-FR
Last Game 2024						3 3		
Career 69	50	-	119	27.0(-150)	27(-150)	110	0	3-1

Interceptions **Fumble Recoveries** Avg. Yds. Avg. Lg TD Career

vs. Baltimore (9/22) Elevated from the practice squad where he made his Cowboys debut in a reserve role on the defensive line.

at N.Y. Giants (9/26) Elevated from the practice squad where he registered three quarterback pressures and contributed on special teams. Part of a defensive line that halted the Giants running game to 1.08 yards-per-carry, the sixth-lowest allowed rushing average in franchise history.

2 Jourdan Lewis, CB

Games/Starts: 2024-4/2 Career-103/53

Solo	Asst –	Tot	Sks/ Yds	I KI/ Loss	UB Prs	PBU	FF-FR
Last Game 5	1 –	6				1	
2024 10	6 -	16				2	
Career260	69 -	329	8.5(-46)	10(-20)	3	39	4-8
	Interceptions						es

TD

2hY

87

Avg.

10.9

No.

TD

Lg

Special Teams Rushing Solo Tot Yds. Avg. TD Asst -Att. 0 6.0 Career 12

> **Kickoff Returns** Yds. Avg.

Avg.

15.6

No. 19.Ŏ

T- -1-1-

2hY

140

No.

Career9

- at Cleveland (9/8) Started his 100th career game at corner where he tallied six tackles
- vs. New Orleans (9/15) Made two tackles and notched a pass break-
- vs. Baltimore (9/22) Started at corner where he recorded two tackles. at N.Y. Giants (9/26) Recorded six tackles, tying his season high and tallied pass breakup.

35 Marist Liufau, LB

Games/Starts: 2024-4/2 Career-4/2

Solo Last Game 1 2024 5	Tackles Asst – 1 – 4 –	Tot Sks/ Yds	Tkl/ Loss 1(-3) 1(-3)	QB Prs	PBU	FF-FR
•		Special Teams			DE0	DVD.

Solo Asst -Tot BXP Last Game.....0

- at Cleveland (9/8) Made his NFL debut as a reserve linebacker where he notched one tackle and a quarterback pressure. Was also a contributor on special teams where he recorded one tackle.
- vs. New Orleans (9/15) Started his first career NFL game and registered four tackles while also seeing action on special teams.
- vs. Baltimore (9/22) Recorded two tackles while also contributing on special teams
- at N.Y. Giants (9/26) Made his second NFL start where he tallied three tackles and one tackle for loss while also making a tackle on special

40 Hunter Luepke, RB

Games/Starts: 2024-4/0 Career-21/0

	Receiving								
Att.	Yds.	Avg.	Lg	TD	Rec.	Yds.	Avg.	Lg	TD
Last Game 2	8	4.0	6	0	2	14	7.0	11	0
2024 2	8	4.0	6	0	6	73	12.2	24	0
Career 8	27	3.4	9	1	9	91	10.1	24	0

Kickoff Returns No. Yds. TD **Lg** 15 Avg. Career 2 15

Special Teams										
	Solo	Asst	_	Tot	FF	FR	BP	BFG	BXP	
Last Game	2	1	_	3						
2024	2	3	-	5						
Career	5	4	-	9						

at Cleveland (9/8) Was a contributor on offense, catching two passes for 18 yards and played special teams where he registered one tackle. vs. New Orleans (9/15) Saw action in a reserve role on offense and

contributed on special teams. vs. Baltimore (9/22) Played in his 20th career game where he caught

- two passes for 41 yards, a career high, and recorded one special teams tackle.
- at N.Y. Giants (9/26) Recorded two carries for eight yards while also catching two passes for 14 yards and made three tackles on special teams.

70 Zack Martin, G

Games/Starts: 2024-4/4 Career-156/156

- at Cleveland (9/8) Started the season opener at right guard and blocked for an offense that tallied 265 net yards and 102 yards on the ground.
- vs. New Orleans (9/15) Blocked for an offense that registered 353 net yards with 68 on the ground.
- vs. Baltimore (9/22) Helped the offense log 412 net yards and 26 first downs in his 155th career game. Allowed Prescott to pass for 379 yards and two touchdowns.
- at N.Y. Giants (9/26) Assisted an offense that netted 293 yards and allowed Prescott to pass for 227 yards and two touchdowns.

24 Israel Mukuamu, S

Games/Starts: 2024-4/0 Career-37/3

Last Game	Solo	Tackles Asst –	Tot		ks/ ds	Tkl/ Loss	QB Prs	PBU	FF	-FR
2024 Career		4 -	21				1	2	C)-1
Career	No. 1	Interest Yds. O	Avg.		TD 0	No. 1	Fumble F Yds. -3		ies Lg -3	TD
		olo Ass		ecial [*] Tot	Teams FF	FR	ВР	BFG	В	ХP
Last Game 2024 Career		.1 0	- - -	1 1 4						

at Cleveland (9/8) Saw action in the season opener and served as a reserve safety while contributing on special teams. vs. New Orleans (9/15) Played in his 35th career game where he

predominately played special teams and saw limited action at safety. vs. Baltimore (9/22) Contributed on special teams. at N.Y. Giants (9/26) Registered one tackle on special teams.

97 Osa Odighizuwa, DT

Games/Starts: 2024-4/4 Career-54/50

Solo	Tackles Asst -	Tot	Sks/ Yds	Tkl/ Loss	QB Prs	PBU	FF-FR
Last Game3	1 -	4			4		
2024 6	6 –	12		1(-2)	10	1	
Career 74	65 –	139	9.0(-65)	16(-46)	74	1	1-0

at Cleveland (9/8) Started at defensive tackle where he registered three tackles and three quarterback pressures. Earned his 130th career tackle.

vs. New Orleans (9/15) Made a start at defensive tackle and recorded two tackles, one tackle for loss, a quarterback pressure and his first career pass breakup.

vs. Baltimore (9/22) Registered three tackles and two quarterback

at N.Y. Giants (9/26) Made his 50th start where he tallied four tackles and four quarterback pressures. Part of a defensive line that halted the Giants running game to 1.08 yards-per-carry, the sixth-lowest allowed rushing average in franchise history.

27 Amani Oruwariye, CB

Career-54/36 Games/Starts: 2024-1/0

Solo	Tackles Asst –	Tot 3	Sks/ Yds	Tkl/ Loss 1(-1)	QB Prs	PBU 2	FF-FR
2024 3 Career 144	0 -	3 174	0.0(0)	1(-1) 5(-12)	0	2 26	0-2
No. Last Game1	Interce Yds. Av	•	TD	No.	Fumble Yds.	Recover Avg.	ies Lg TD

0 0.0 **2024**.....1 73 8.1 50 Career10

Special Teams Solo Asst -Tot **Career**2 0

at N.Y. Giants (9/26) Elevated from the practice squad where he made his Cowboys debut, finishing with three tackles, one tackle for loss, two pass breakups and a game-clinching interception. Tallied his 10th career interception and first since the 2021 season finale with Detroit.

13 DeMarvion Overshown, LB

Games/Starts: 2024-4/3 Career-4/3

	Tackles		Sks/	TkI/	QB		
Solo	Asst -	Tot	Yds	Loss	Prs	PBU	FF-FR
Last Game 6	3 -	9				1	
2024 19	10 –	29	1.0(-3)		1	1	
Career 19	10 -	29	1.0(-3)		1	1	

Special Teams											
	Solo	Asst	-	Tot	FF	FR	BP	BFG	BXP		
Last Game	0	1	_	1							
2024	1	2	_	3							
Career	1	2	-	3							

- at Cleveland (9/8) Made his NFL debut and first career start at linebacker. Recorded nine tackles, one sack and a quarterback pressure while also notching two special teams tackles. The last Cowboys player to record a sack in his NFL debut was Charles Tapper in 2017 against the N.Y. Giants (9/10).
- vs. New Orleans (9/15) Played in a reserve role at linebacker where he registered five tackles.
- vs. Baltimore (9/22) Made his second start at linebacker where he tallied six tackles and saw some action on special teams. at N.Y. Giants (9/26) Tallied nine tackles and one pass breakup while
- also making one special teams tackle.

11 Micah Parsons, DE

Games/Starts: 2024-4/4 Career-54/54

Solo	Tackles Asst -	Tot	Sks/ Yds	Tkl/ Loss	QB Prs	PBU	FF-FR
Last Game2	2 -	4		1(-4)	4		
2024 10	8 –	18	1.0(-5)	1(-4)	21	1	
Career 123	69 -	192	41.5(-330)	25(-66)	223	9	7-4

		Inte	rception	าร		Fumble Recoveries				
	No.	Yds.	Avg.	Lg	TD	No.	Yds.	Avg.	Lg	TD
Career			-	•		3	36	12.0	36t	1

- at Cleveland (9/8) Recorded three tackles, one sack, 11 pressures and one pass breakup. With his sack, has recorded 4.0 career sacks in season openers. Tallied at least 1.0 sack in three consecutive season openers.
- vs. New Orleans (9/15) Notched four tackles and three guarterback pressures.
- vs. Baltimore (9/22) Registered seven tackles, a season high, and three quarterback pressures.
- at N.Y. Giants (9/26) Tallied four tackles, one tackle for loss and four quarterback pressures. Part of a defensive line that halted the Giants running game to 1.08 yards-per-carry, the sixth-lowest allowed rushing average in franchise history.

98 Jordan Phillips, DT

Games/Starts: 2024-2/0 Career 122/62

Solo	Tackles Asst – Tot	Sks/ Yds	TkI/ QB Loss Prs	PBU	FF-FR
Last Game	RESERVE/IN	IJURED - WI	RIST		
2024	1 - 1 62 - 182 2	4.0(-183) 36(-198) 2 53	17	0-1 3-3

		Inte	rception	IS		Fumble Recoveries				
N	lo.	Yds.	Ävg.	Lg	TD	No.	Yds.	Avg.	Lg	TD
Career	1	17	17.Ō	17	0	2	0	0.0	Ō	0

- Placed on Reserve/Injured with a wrist injury on Sept. 18.
- at Cleveland (9/8) Made his Cowboys debut where he served in a reserve role for the defense. Tallied one tackle, two pressures and a fumble recovery.
- vs. New Orleans (9/15) Saw action playing as a reserve defensive tackle.

4 Dak Prescott, QB

Games/Starts: 2024-4/4 Career-118/118

Passing											
Att	Com	Yds	Pct	Yds/Att	TD	Int	Lng	Sk/Yds	Rtng		
Last Game 27	22	221	81.5	8.2	2	0	55t	1/8	125.5		
2024 149	96	1072	64.4	7.2	6	2	65t	10/56	93.6		
Career 4,022	2,691	30,531	66.9	7.6	208	76	92t	245/1,473	98.8		

	Receiving								
Att.	Yds.	Avg.	Lg	TD	Rec.	Yds.	Avg.	Lg	TD
Last Game 2	-1	-0.5	Ō	0			_	_	
2024 7	21	3.0	8	1					
Career 414		4.6	42	29	1	11	11.0	11t	1

- at Cleveland (9/8) Opened the season 19-of-32 (59.4) for 179 yards with one touchdown and no interceptions after signing a four-year extension prior to kickoff. Added one rush for three yards and a first down. Won back-to-back season openers for Dallas for the first time since 2012-2013.
- vs. New Orleans (9/15) Completed 27-of-39 passes (69.2) for 293 yards, one touchdown and two interceptions while also adding two rushes for 12 yards. At 410 career rush attempts, Prescott tied Roger Staubach for the most rush attempts by a quarterback in franchise history.
- vs. Baltimore (9/22) Completed 28-of-53 passes for 379 yards and two touchdowns while adding a rushing touchdown. Achieved his 27th career 300-yard passing game, second in franchise history behind Tony Romo (46 games). Surpassed 30,000 career passing yards to become the ninth quarterback in NFL history to reach the mark in his first 117 career games. Recorded his 21st career game with a rushing touchdown and a passing touchdown in the same game, most in franchise history and second-most among NFL quarterbacks since 2016 (Josh Allen, 37 games). With his two rushes, Prescott (412) passed Roger Staubach (410) for the most rush attempts by a quarterback in franchise history
- at N.Y. Giants (9/26) Went 22-of-27 (81.5%) for 221 yards and two touchdowns while recording a 125.5 passer rating, his highest in a game since the 2023 Thanksgiving matchup against Washington (142.1). This marked his 62nd career game with a 100.0 passer rating, second in franchise history behind Tony Romo (67 games). Won 13 consecutive starts against the New York Giants, becoming the fourth quarterback in NFL history to register 13 consecutive wins against an opponent. With his two passing touchdowns, has thrown 29 career touchdowns against the Giants, the most against any opponent in his career.

76 Asim Richards, T

Games/Starts: 2024-4/0 Career-12/0

- at Cleveland (9/8) Served in a reserve role on the offensive line contributing mostly on special teams.

 vs. New Orleans (9/15) Saw limited action on special teams in his 10th
- vs. Baltimore (9/22) Contributed in a limited capacity on special teams. at N.Y. Giants (9/26) Saw minimal action on special teams.

10 Cooper Rush, QB

Games/Starts: 2024-2/0 Career-28/6

Passing										
Att	Com	Yds	Pct	Yds/Att	TD	Int	Lng	Sk/Yds	Rtng	
Last Game				TON DIC	PLAY					
2024 3	1	6	33.3	2.0	0	0	6	0/0	42.4	
Career 239	144	1,625	60.3	6.8	8	5	73t	11/76	83.1	

	R	ushing			Receiving				
Att.	Yds.	Avg.	Lq	TD	Rec.	Yds.	Avg.	Lq	TD
Last Game		•	•				•	•	
2024 1	-1	-1.0	-1	0					
Career33			15	0					

- at Cleveland (9/8) Entered the game in the fourth quarter on the final
- possession and took a knee to secure the Cowboys victory. vs. New Orleans (9/15) Came into the game late in the fourth quarter on the Cowboys last possession where he completed one pass for six
- vs. Baltimore (9/22) and at N.Y. Giants (9/26) Did not play.

86 Luke Schoonmaker, TE

Games/Starts: 2024-4/1 Career-21/1

	Receiving											
R	Rec. Yds. Avg. Lg Ti											
Last Game 2024 Career	7	48 113	6.9 7.5	15 18t	0							

Special Teams BXP Asst -

- at Cleveland (9/8) Played on offense and contributed on special teams in the season opener.
- vs. New Orleans (9/15) Made his first NFL start at tight end and tallied six receptions for 43 yards - both career highs. Also saw limited action on special teams
- vs. Baltimore (9/22) Saw action in his 20th career game at tight end, notching one reception for five yards, while also contributing on special teams.
- at N.Y. Giants (9/26) Contributed as a reserve tight end and saw action on special teams.

44 Trent Sieg, LS

Games/Starts: 2024-4/0 Career-101/0

Special Teams											
	Solo	Asst -	Tot	FF	FR	BP	BFG	BXP			
Last Game											
2024	2	0 -	2								
Career	5	3 -	8								

- at Cleveland (9/8) Contributed clean snaps on six punts, four field goals and three extra points while also making two special teams tack-
- vs. New Orleans (9/15) Added clean snaps on four field goals, one PAT and one punt.
- vs. Baltimore (9/22) Tallied clean snaps in his 100th career game on four punts, two field goals and one extra point.

 at N.Y. Giants (9/26) Contributed clean snaps on three field goals,
- three punts and two extra points.

58 Mazi Smith, DT

Games/Starts: 2024-4/4 Career-21/7

	Tackles	Sks/	TkI/	QB			
Solo	Asst -	Tot	Yds	Loss	Prs	PBU	FF-FR
Last Game2	2 -	4		1(-3)	1		
2024 5	3 -	8		1(-3)	1		
Career13	9 –	22	1.0(-9)	3(-8)	6		

- at Cleveland (9/8) Started at defensive tackle where he contributed to a defense who allowed 54 total yards and just one first down in the first half, its lowest since 2023 against the N.Y. Giants (11/12; 27 yards).

 vs. New Orleans (9/15) Made his fifth career start at defensive tackle
- where he registered one stop.
- vs. Baltimore (9/22) Played in his 20th career game where he tallied three tackles.
- at N.Y. Giants (9/26) Registered four tackles, a season high, while also adding one tackle for loss and a quarterback pressure. Part of a defensive line that halted the Giants running game to 1.08 yards-per-carry, the sixth-lowest allowed rushing average in franchise history.

73 Tyler Smith, G Games/Starts: 2024-4/4 Career

Career-35/35

- at Cleveland (9/8) Started at left guard and blocked for an offense that tallied 265 net yards and 102 yards on the ground.
- vs. New Orleans (9/15) Blocked for an offense that registered 353 net
- yards with 68 on the ground.

 vs. Baltimore (9/22) Helped the offense log 412 net yards and 26 first downs. Allowed Prescott to pass for 379 yards and two touchdowns.
- at N.Y. Giants (9/26) Assisted an offense that netted 293 yards and allowed Prescott to pass for 227 yards and two touchdowns.

89 Brevyn Spann-Ford, TE

Games/Starts: 2024-4/0 Career-4/0

Receiving Rec. Yds. Avg. Lg TD

Last Game..... 2024..

- at Cleveland (9/8) Made his NFL debut at tight end where he served as
- a blocker and played on special teams. vs. New Orleans (9/15) Contributed on offense at tight end and saw
- limited action on special teams. vs. Baltimore (9/22) Saw limited action on offense and special teams. at N.Y. Giants (9/26) Assisted on offense and special teams in a limited capacity.

78 Terence Steele, T

Games/Starts: 2024-4/4 Career-66/61

- at Cleveland (9/8) Started the season opener at right tackle and blocked for an offense that tallied 265 net yards and 102 yards on the ground.
- vs. New Orleans (9/15) Blocked for an offense that registered 353 net
- yards with 68 on the ground.

 vs. Baltimore (9/22) Helped the offense log 412 net yards and 26 first downs in his 65th career game. Allowed Prescott to pass for 379 yards and two touchdowns.
- at N.Y. Giants (9/26) Assisted an offense that netted 293 yards and allowed Prescott to pass for 227 yards and two touchdowns.

81 John Stephens, TE

Games/Starts: 2024-0/0 Career-0/0

Receiving Rec. Yds. Avg. Lg TD
Last Game............ INACTIVE/INJURED - HAMSTRING 2024..... Career

at Cleveland (9/8), vs. New Orleans (9/15), vs. Baltimore (9/22) and at N.Y. Giants (9/26) Inactive/Injured - Hamstring.

30 Juanyeh Thomas, S

Games/Starts: 2024-4/0 Career-20/1

Last Game	Solo	Tackles Asst –	Tot		ks/ ds	Tkl/ Loss	QB Prs	PBU	FF-FR
2024 Career		0 – 6 –	1 20				1	4	
Last Game		Specia plo Asst		ms Tot	FF	FR	ВР	BFG	ВХР
2024 Career				3	'			1	

	Punt Returns							Kickoff Returns			
No	0.	Yds.	Avg.	FC	Lg	TD	No.	Yds.	Avg.	Lg	TD
Last Game			•		_		2	58	29.0	33	0
2024							6	144	24.0	33	0
Career							6	144	24.0	33	0

- at Cleveland (9/8) Saw action in the season opener on defense where he made one tackle and predominately played special teams.
 vs. New Orleans (9/15) Registered his first stats as a returner, returning four kickoffs for 86 yards (21.5 avg) while also seeing limited
- action as a reserve safety.

 vs. Baltimore (9/22) Fielded two kickoff returns for 58 yards (29.0) avg), while also registering two special teams tackles.
- at N.Y. Giants (9/26) Contributed on special teams, making one tackle and forcing a fumble in his 20th career game.

18 Jalen Tolbert, WR

Games/Starts: 2024-4/4 Career-29/11

	Receiving								
	Rec. Yds. Avg. Lg								
Last Game	3	24	8.Ŏ	15	0				
2024	13	160	12.3	39	1				
Career	37	440	11.9	45	3				

Special Teams											
	Solo	Asst -	Tot	FF	FR	BP	BFG	BXP			
Career	2	0 -	2								

- at Cleveland (9/8) Started at wide receiver where he caught one pass for 12 yards.
- vs. New Orleans (9/15) Made a start at receiver where he tallied six receptions for 82 yards.
 vs. Baltimore (9/22) Reeled in three receptions for 42 yards and his
- first touchdown of the season on his 10th career start while also contributing on special teams.
- at N.Y. Giants (9/26) Caught three passes for 24 yards.

9 KaVontae Turpin, WR

Games/Starts: 2024-4/0

	- Call	00, 00	a		., •	ou. o	J. J.,			
		P Yds.	leceivin Avg.	J .	TD	Att.		shing Avg.	Lg	TD
Last Game 2024 Career	2	4 191	2.0 10.6		0 4	2 16	3 130	1.5 8.1	2 46	0
	No.	Yds.	nt Retu Avg.		_	No.	Kickoff Yds.			TD
Last Game 2024 Career	5	0 96 478	0 19.2 10.2		0 0 Ot 1 Ot 1	2 33	69 869	34.5 26.3	35 63	0
Career	So		sst – 0 –	pecial Tot	Teams FF	FR	ВР	BFG	ı	ВХР

- at Cleveland (9/8) Saw action on offense but predominately served as the teams KR/PR on special teams. Returned one kickoff for 34 yards and returned five punts for 96 yards and a touchdown. His 60yard punt return for a touchdown was the first touchdown return of his career and the longest punt return of his career. It was Dallas' first punt return for a touchdown since 2017, when Ryan Switzer had an 83-yard touchdown return against Washington (11/30). The last time Dallas had a punt return for a touchdown in the season opener was in 1992 when Kelvin Martin returned a punt for a touchdown against Washington (9/7). Turpin became the fourth player in Cowboys history to record a punt return touchdown, a rushing touchdown and a receiving touchdown with the team. Only Bob Hayes, Kevin Williams and Wane McGarity have accomplished all three.
- vs. New Orleans (9/15) Played in his 35th career game where he primarily served as the teams returner, tallying one kickoff return for 35 yards. Also caught two passes for four yards and registered one carry for two yards.
- vs. Baltimore (9/22) Tallied career-highs in receptions (three) and receiving yards (51) while recording his fourth career touchdown reception, first of the season.
- at N.Y. Giants (9/26) Served as the team's primary returner on where he fair caught one punt and was a reserve receiver.

42 Deuce Vaughn, RB

Games/Starts: 2024-4/0 Career-11/0

	R	ushing				Rec	eiving		
Att.	Yds.	Avg.	Lg	TD	Rec.	Yds.	Avg.	Lg	TD
Last Game				_	_			_	
2024 7	20	2.9	4	0	2	14	7.0	8	0
Career 30	60	2.0	13	0	9	54	6.0	11	0
	_								
		t Returr					Return		
No.	Yds.	Avg. I	FC L	g TD	No.	Yds.	Avg.	Lg	TD
Career4	19	4.8	1 1	1 0					

- at Cleveland (9/8) Registered one carry for four yards and saw action on special teams
- vs. New Orleans (9/15) Added four carries for 11 yards and one reception for six yards while seeing limited action on special teams.
- vs. Baltimore (9/22) Played in his 10th career game where he carried the ball twice for five yards and added one reception for eight yards. at N.Y. Giants (9/26) Saw limited action on offense and special teams.

41 Nick Vigil, LB

Games/Starts: 2024-3/0 Career-100/53

Solo Last Game	Tackles Asst –	Tot	Sks/ Yds PRACTICE	TkI/ Loss SQUAD	QB Prs	PBU	FF-FR
2024 0 Career 253	1 – 172 –	1 425	5.0(-22)	16(-56)	10	17	2-5
No. Career3	Yds.	ception Avg. 24.0	Lg Ti	D No. 1 5	Fumble I Yds. 13		ies Lg TD 13 0
Solution Sol		t –	ecial Tear Tot F RACTICE	F FR	ВР	BFG	ВХР

at Cleveland (9/8) Elevated from the practice squad and played on both defense and special teams, making his debut in a Cowboys uniform. Made two tackles, one on defense and the other on special teams

11 -

Career12

- vs. New Orleans (9/15) Elevated from the practice squad for the second time this season where he saw action on defense and special
- vs. Baltimore (9/22) Elevated from the practice squad for the third time where he played on special teams in his 100th career game and notched a special teams tackle.

79 Matt Waletzko, T

Games/Starts: 2024-0/0 Career-3/0

at Cleveland (9/8), vs. New Orleans (9/15), vs. Baltimore (9/22) and at N.Y. Giants (9/26) Inactive.

92 Carlos Watkins, DT

Games/Starts: 2024-1/0 Career-73/37

Solo	Tackles Asst -	Tot	Sks/ Yds	Tkl/ Loss	QB Prs	PBU	FF-FR
2024 73	70 -	143	6.0(-29)	16(-46)	12	7	1-3

Fumble Recoveries Interceptions **TD** Yds. **Avg.** 29.0 No. **Yds. Avg. Lg** 0.0 0 Career1

• Signed with Dallas on Sept. 18

vs. Baltimore (9/22) Played in his first game back in a Cowboys uniform four days later as a reserve defensive lineman. at N.Y. Giants (9/26) Saw action as a reserve on the defensive line.

91 Tyrus Wheat, DE

Games/Starts: 2024-2/0

	duillos,	, otal t	J\)_	Oui	001 11/	Ŭ	
Last Game 2024	Solo As	kles sst –	Tot	Sks/ Yds INACTIVE	Tkl/ Loss	QB Prs	PBU	FF-FR
Career		Asst		oecial Tear Tot F	ns F FR	ВР	BFG	ВХР
Last Game 2024 Career	0	1 1	<u>-</u> - -	1 5	r rn	br 1	DFU	DAP

at Cleveland (9/8) Registered two tackles on defense and made one tackle on special teams.

vs. New Orleans (9/15) Primarily played on special teams while also tallying two tackles on defense. vs. Baltimore (9/22) and at N.Y. Giants (9/26) Inactive.

54 Sam Williams, DE

Games/Starts: 2024-0/0-IR Career-32/0

Solo 2024	Tackles Asst –	Tot R	Sks/ Yds ESERVE/IN	TkI/ Loss	QB Prs	PBU	FF-FR
	19 –				37	1	2-3
			ecial Teams				
Career	lo Asst		Tot FF	FR	BP	BFG	BXP

• Tore his ACL in his left knee during a training camp practice. Underwent surgery later in the summer and spent the season on Reserve/Injured.

6 Donovan Wilson, S Games/Starts: 2024-4/4 Career-70,

Solo Last Game 4 2024 7 Career 215	Tackles Asst – 2 – 16 – 110 –	Tot 6 13 325	Yo	ks/ ds (-60)	Tkl/ Loss 8(-20)	QB Prs 1 1 17	PBU 2 12	FF-FR 6-5
No. Last Game	Yds.	eption Avg.	Lg	TD	No.	umble F Yds.	Avg.	Lg TD
2024	0 5	0.0	0 5	0	2	0	0.0	0 0
Special Teams Solo Asst Tot FF FR BP BFG BXP								

at Cleveland (9/8) Started at safety where he recorded two tackles and a pass breakup.

vs. New Orleans (9/15) Made his 45th career start where he tallied seven tackles one interception and a pass breakup.

vs. Baltimore (9/22) Notched eight tackles, a season high.

at N.Y. Giants (9/26) Registered six tackles and one quarterback pres-