

NEWS RELEASE

ONE COWBOYS WAY ★ FRISCO, TEXAS 75034 ★ P:972.497.4959 ★ WWW.DALLASCOWBOYS.COM



\star TABLE OF CONTENTS \star

Radio and TV broadcast info	
Dallas Cowboys media schedule	
Dallas Cowboys OMG info	1
Cowboys PR contact info	1
Dallas Cowboys 2024 schedule	2
This Week's Uniform Matchup	2
2024 Team Captains	
What to watch for	3
Mike McCarthy Facts and Figures	4
2024 Coaching Staff	4
Mike McCarthy coaching record	5
Head coach bios	5
Series history	
NFC East series history	6
AT&T Stadium stats and figures	7
A Championship Tradition	8
Pro Bowl Numbers	
Individual Notes	9-18
Dak Prescott	
CeeDee Lamb	12-13
Trevon Diggs/DaRon Bland	14
Micah Parsons	15
Defensive Notes	16
Special Teams Notes	17-18
Unoffical Depth Chart	20
Pronunciation Guide	20
Alphabetical Roster	21
Numerical Roster	22
Positional Roster	23
How The Cowboys Were Built	24
Contract Status	25
Contract Analysis	26
When The Cowboys Were Built	
Transactions by Date	28
Transactions by Player	
Team and Individual Stats	
2024 Regular Season/Defensive Stats	
2024 Team Stats/Snap Count	
GxG Player Participation	35
2024/2023 Stat Comparison	36
GxG Starters/Inactives	37
GxG Elevations	
Non-Media Guide Bios	
2024 Bio Updates	57-78

\star UNIFORM MATCHUP \star

Below is this week's uniform matchup between the Dallas Cowboys vs. Houston Texans:



\star NFC EAST STANDINGS \star

Team W	L	Т	Home	Road	Div.	Con.	PF	PA
Philadelphia 10	2	0	4-1	6-1	3-0			
Washington 8			5-2	3-3		5-3	376	296
Dallas 5	7	0	1-5	4-2	3-1	3-5		
New York2	10	0	0-6	2-4	0-5	1-8	183	279

2024 DALLAS COWBOYS SCHEDULE

DATE Sun., Sept. 8 Sun., Sept. 15	REGULAR SEASON (TV) @ Cleveland Browns (FOX) NEW ORLEANS SAINTS (FOX)	KICKOFF W, 33-17 L, 19-44
Sun., Sept. 22	BALTIMORE RAVENS (FOX)	L, 25-28
Thurs., Sept. 26	@ New York Giants (Prime Video)	W, 20-15
Sun., Oct. 5	@ Pittsburgh Steelers (NBC)*	W, 20-17
Sun., Oct. 13	DETROIT LIONS (FOX)	L, 9-47
Sun., Oct. 20	BYE	
Sun., Oct. 27	@ San Francisco 49ers (NBC)*	L, 24-30
Sun., Nov. 3	@ Atlanta Falcons (FOX)	L, 21-27
Sun., Nov. 10	PHILADELPHIA EAGLES (CBS)	L, 6-34
Mon., Nov. 18	HOUSTON TEXANS (ESPN)	L, 10-34
Sun., Nov. 24	@ Washington Commanders (FOX)	W, 34-26
Thurs., Nov. 28	NEW YORK GIANTS (FOX)	W, 27-20
Mon., Dec. 9	CINCINNATI BENGALS (ESPN)*	7:15 p.m.
Sun., Dec. 15	@ Carolina Panthers (FOX)	Noon
Sun., Dec. 22	TAMPA BAY BUCCANEERS (NBC)*	7:20 p.m.
Sun., Dec. 29	@ Philadelphia Eagles (FOX)	3:25 p.m.
Jan. 4/5	WASHINGTON COMMANDERS	TBD

Home Games in BOLD

Game times and television broadcasts are subject to change * Select Prime Time games subject to change, Week 18 TBD

2024 TEAM CAPTAINS ★ \star

The Dallas Cowboys select three team captains weekly throughout the season, as chosen by the team prior to that week's game. Below are the captains from each week of the 2024 season:

2024 Dallas Cowboys Captains

Week 1 - at Cleveland	Week 2 - vs. New Orleans
OffenseDak Prescott	OffenseCeeDee Lamb
DefenseDeMarcus Lawrence	DefenseJourdan Lewis
Special TeamsC.J. Goodwin	Special TeamsMarkquese Bell
Week 3 - vs. Baltimore	Week 4 - at N.Y. Giants
Offense Tyler Smith	OffenseZack Martin
Defense Micah Parsons	Defense Donovan Wilson
Special Teams Israel Mukuamu	Special TeamsTrent Sieg
Week 5 - at Pittsburgh	Week 6 - vs. Detroit
Offense Jake Ferguson	OffenseRico Dowdle
Defense Eric Kendricks	DefenseChauncey Golston
Special Teams Buddy Johnson	Special TeamsDamone Clark
Week 8 - at San Francisco	Week 9 - at Atlanta
Offense Terence Steele	OffenseJalen Tolbert
Defense Osa Odighizuwa	DefenseDeMarvion Overshown
Special Teams Juanyeh Thomas	Special TeamsNick Vigil
Week 10 - vs. Philadelphia	Week 11 vs. Houston
Offense Hunter Luepke	OffenseCooper Beebe
Defense Malik Hooker	Defense Trevon Diggs
Special Teams KaVontae Turpin	Special TeamsBryan Anger
Week 12 - at Washington	Week 13 - vs. N.Y. Giants
Offense Cooper Rush	OffenseBrock Hoffman
Defense Linval Joseph	DefenseJosh Butler
Special Teams Princeton Fant	Special TeamsKemon Hall

\star what to watch for in week 14 \star

6	*	DONOVAN WILSON Donovan Wilson has 2.0 sacks in 2024, tied for fourth among defensive backs in the NFL. Overall, Wilson has 10. career sacks, and with a sack on Monday, he would move past Darren Woodson (11.0) for the third-most sacks b a Cowboys defensive back since 1982.
10		COOPER RUSH
10	*	In 2022 against Cincinnati, Cooper Rush made his first start of the season - second of his career - in place of an injured Dak Prescott. He threw for 235 yards and a touchdown while leading Dallas on a six-play, 33-yar game-winning drive that resulted in a 50-yard field goal as time expired.
		MICAH PARSONS
11	*	With 1.5 sacks against the N.Y. Giants on Thanksgiving, Micah Parsons has 16 career multi-sack games, whic ranks third in the NFL since he was drafted in 2021, trailing only T.J. Watt (18 games) and Myles Garrett (17).
	*	Parsons has recorded multiple sacks in back-to-back games. With 1.5 sacks against Cincinnati, he would becom the second Cowboy since 1982 with three consecutive multi-sack games in the same season, joining DeMarcu Lawrence (vs. NYG, 9/10/17 - at Ari, 9/25/17).
		DEMARVION OVERSHOWN
13	*	Overshown tied the team lead with 10 tackles while also adding a fumble recovery and interception returned for touchdown last week against the N.Y. Giants (11/24), becoming the first Cowboy since Roy Williams (at Washingtor 12/2/02) with a pick-six and fumble recovery in the same game.
		RICO DOWDLE
23	*	Since Week 9 at Atlanta (11/3), Rico Dowdle is averaging 4.72 yards-per-carry, the eighth-highest rushing aver age in the NFL over the last five weeks.
	*	Dowdle needs 15 rushing yards to reach 1,000 career rushing yards.
	*	Lamb needs 51 yards from scrimmage to reach 1,000 scrimmage yards in 2024. It would be his fifth season wir 1,000 scrimmage yards, and Lamb would become be the fourth wide receiver in NFL history to open a career wir 1,000 scrimmage yards in each of his first five seasons, joining Mike Evans, A.J. Green and Randy Moss.
88	*	With seven receptions, Lamb will tie Jarvis Landry (481) for the second-most receptions in a player's first fix seasons in NFL history.
	*	Lamb, who has 474 career receptions, needs six catches on Monday to pass Tony Hill (479) for sixth in franchis history.
	*	Lamb needs 120 receiving yards to reach 1,000 receiving yards in 2024. He would become the first player in Cov boys history to record 1,000 receiving yards in four of his first five seasons.
		DALLAS COWBOYS
•	*	The Cowboys are 7-1 all-time at home against the Bengals, their best home record against any opponent in frar chise history. Dallas has won five straight over Cincinnati overall, with two wins coming on a game-winning fiel
		goal as timé expired (2022 - 20-17; 2012 - 20-19).
	*	
	*	Since Dallas shifted its color rush uniform to the All-White 'Arctic' helmet in 2022, the Cowboys are 4-0 with wir against Tennessee (12/29/22), LA Chargers (10/16/23), Philadelphia (12/10/23) and the N.Y. Giants (9/26).
	*	Since Dallas shifted its color rush uniform to the All-White 'Arctic' helmet in 2022, the Cowboys are 4-0 with wir against Tennessee (12/29/22), LA Chargers (10/16/23), Philadelphia (12/10/23) and the N.Y. Giants (9/26). With a win on Monday, Head Coach Mike McCarthy would tie Jeff Fisher (173 wins) for the 13th-most regular sea



In recognition of the My Cause My Cleats initiative and as tonight's game sponsor, Dr Pepper is proud to celebrate its cause to make dreams come true through tuition assistance. Over the past 30 years, Dr Pepper has donated over \$19 million in tuition to students across the country. To celebrate, Dr Pepper has created custom, one-of-a-kind cleats that you could win by going to [www.drpepper.com/terms] to learn more.

MIKE McCARTHY Head Coach

Baker University Head Coach: 18th Year • NFL: 31st Year • Cowboys: 5th Year

🖌 WINNING HEAD COACH 🗲

The Dallas Cowboys named Mike McCarthy the ninth head coach in franchise history on Jan. 5, 2020. Along with 13 years of head coaching experience and 13 additional years as an assistant coach in the NFL, McCarthy came to Dallas with a 125-77-2 regular season coaching record - all with the Green Bay Packers (2006-18).

After a 47-32 record in four-plus seasons with Dallas, he owns the third-most wins (tied 14th all-time) and ninth-highest winning percentage (.611) among qualifying active NFL coaches. His teams have qualified for the postseason 12 times, won six NFC North Division titles and two NFC East titles, made four NFC Championship Game appearances and took home a Super Bowl XLV championship.

Most Regular Season Wins by Active Head Coach						
Coach	Years	Won	Loss	Tied	Pct	
Andy Reid	1999-2024	269	145	1	.649	
Mike Tomlin	2007-2024	182	103	2	.638	
Mike McCarthy	2006-2024	172	109	2	.611	
Sean Payton	2006-2024	168	103	0	.620	
John Harbaugh			104	0	.618	

🕇 2024 ASSISTANT COACHES ★

Booth (B); Sideline (S) OFFENSE

	OTTENDE
Brian Schottenheimer (S)	Offensive Coordinator
Jeff Blasko (B)	Run Game Coord./Running Backs
Ramon Chinyoung Sr. (S)	Asst. Offensive Line/Quality Control
Ryan Feder (B) A	sst. Quarterbacks/Game Management
Evan Harrington (S)	Offensive Asst./Minority Fellowship
	Pass Game Specialist
Robert Prince (S) Pa	ass Game Coordinator/Wide Receivers
	Offensive Asst./Quality Control
Eric Simonelli (S)	Head Coach Asst./Quality Control
Mike Solari (S)	Offensive Line
Scott Tolzien (B)	Quarterbacks
Lunda Wells (S)	

DEFENSE

Mike Zimmer (S)	Defensive Coordinator
Greg Ellis (B)	Asst. Defensive Line/Quality Control
Cristian Gàrcia (B)	Asst. Defensive Backs/Quality Control
Paul Guenther (S)	Defensive Run Game Coordinator
Al Harris (S)	Asst. Head Coach/Defensive Backs
Cannon Matthews (S)	Safeties
Scott McCurley (S)	Linebackers
	Asst. Linebackers/Quality Control
Jeff Zgonina (S)	Defensive Line

SPECIAL TEAMS

John Fassel (S)	Special Teams Coordinator
	Asst. Special Teams

STRENGTH AND CONDITIONING/OPERATIONS

Strength and Conditioning Coordinator
Asst. Strength and Conditioning
Asst. Strength and Conditioning
Markus Paul Strength and Conditioning Intern
baching Operations Manager/Football Analytics

🖌 McCARTHY IN COWBOYS LORE ★

Mike McCarthy led the Cowboys to double-digit wins in three consecutive seasons for the first time since 1991-96. McCarthy has stacked up wins since he arrived in Dallas in 2020, as his .595 winning percentage with Dallas is the fourth-highest among any head coach in franchise history:

Career Winning Percentage	- Cov	vboys	Hea	d Coaches
Coach	W	Ĺ	Т	Win%
Barry Switzer, 1994-97	40	24	2	.625
Wade Phillips, 2007-10	34	22	0	.607
Tom Landry, 1960-88	.250	162	6	.607
Mike McCarthy, 2020-23	47	32	0	.595
Chan Gailey, 1998-99	18	14	0	.563
Jason Garrett, 2010-19	85	67	0	.559
Jimmy Johnson, 1989-93	44	36	0	.550
Bill Parcells, 2003-06	34	30	0	.531
Dave Campo, 2000-02	15	33	0	.313

🖈 McCARTHY'S RECORD WHEN... 🗡

Below is a look at Mike McCarthy's head coaching record under several different circumstances:

Regular season Postseason Overall	11-11	
September October November December January February	45-22 35-40-1 48-21 6-4	Post 10-11 1-0
Playing at home Playing on the road Playing at AT&T Stadium Playing in prime time	72-69 27-13	5-5 6-6 2-2 4-1
Thursday Saturday Sunday Monday Tuesday	4-1 140-88-2 11-11	3-2 7-9 1-0
Playing against the NFC East Playing against the rest of the NFC Playing against the AFC	114-71-2	5-2 5-9 1-0
Playing on grass surface Playing on artificial surface	107-62-2 65-48	8-7 3-4
Post Bye Post Bye Home Post Bye Road	5-1	
When scoring 30-plus points When team scores first When team leads at halftime	119-39-2	7-3 5-2 10-2

McCARTHY'S HEAD COACHING RECORD AND COACHING EXPERIENCE

	Regular Season Postseason					McCarthy v	s. NF	I (R	ea. S	Season)				
	Team W	Ľ	Т	Pct.	Result	W	L	Pct.	Result	Team	W	Ľ	T	PCT.
2006	Green Bay8	8	0	.500	2nd NFC North					Arizona	3	5	0	0.375
2007	Green Bay13	3	0	.813	1st NFC North	1	1	.500	NFC Championship Game	Atlanta	5	5	0	0.500
2008	Green Bay6	10	0	.375	3rd NFC North					Baltimore	2	3	0	0.400
2009	Green Bay11	5	0	.688	2nd NFC North	0	1	.000	Wild Card Game	Buffalo	2	3	0	0.400
2010	Green Bay 10	6	0	.625	2nd NFC North	4	0	1.000	Super Bowl XLV	Carolina	5	3	0	0.625
2011	Green Bay 15	1	0	.938	1st NFC North	0	1	.000	Divisional Game	Chicago	19	7	0	0.731
2012	Green Bay11	5	0	.688	1st NFC North	1	1	.500	Divisional Game	Cincinnati	3	2	0	0.600
2013	Green Bay8	7	1	.531	1st NFC North	0	1	.000	Wild Card Game	Cleveland	4	1	0	0.800
2014	Green Bay 12	4	0	.750	1st NFC North	1	1	.500	NFC Championship Game	Dallas	5	3	0	0.625
2015	Green Bay 10	6	0	.625	2nd NFC North	1	1	.500	Divisional Game	Denver	2	2	0	0.500
2016	Green Bay 10	6	0	.625	1st NFC North	2	1	.667	NFC Championship Game	Detroit	20	8	0	0.714
2017	Green Bay7	9	0	.438	3rd NFC North					Green Bay	0	1	0	0.000
2018	Green Bay4	7	1	.375						Houston	3	2	0	0.600
2020	Dallas6	10	0	.375	3rd NFC East					Indianapolis	2	2	0	0.500
2021	Dallas12	5	0	.714	1st NFC East	0	1	.000	Wild Card Game	Jacksonville Kansas City	2	2	0 0	0.500 0.500
2022	Dallas12	5	0	.714	2nd NFC East	1	1	.500	Divisional Game	LA Chargers	2 5	2	0	1.000
2023	Dallas12	5	0	.714	1st NFC East	0	1	.000	Wild Card Game	LA Rams	7	3	0	0.700
2024	Dallas5	7	0	.417						Las Vegas	3	1	0	0.750
Total		109	2	.611		11	11	.500		Miami	3	2	0	0.600
Total	5 172	100	-					.000		Minnesota	18	9	2	0.667
				N.	Destrict	-				New England		3	0	0.500
				1087-					-1-	New Orleans	3	5	Õ	0.375

Year	Position, Team	New England
		New Orleans
		N.Y. Giants
		N.Y. Jets Philadelphia
1993-94	Offensive Quality Control, Kansas City Chiefs	Pittsburgh
1995-98	Quarterbacks, Kansas City Chiefs	San Francisco
1999	Quarterbacks, Green Bay Packers	Seattle
	Offensive Coordinator, New Orleans Saints	Tampa Bay
	Offensive Coordinator, San Francisco 49ers	Tennessee
	Head Coach, Green Bay Packers	Washington
2020-24	Head Coach, Dallas Cowboys	Totals 1

HEAD COACHES

MIKE McCARTHY (172-109-2, 18th Year, 47-32 with Dallas) The Dallas Cowboys named Mike McCarthy the ninth head coach in franchise history on Jan. 8, 2020, and he has led the franchise to three consecutive playoff appearances for the first time since 1991-96. He also won 12 games in each of the last three seasons, the first time Dallas posted three consecutive 12-win seasons since 1993-95.

McCarthy is in his 18th year as a head coach - 13 with Green Bay and four with Dallas - along with 13 years as an assistant coach in the NFL, including six as an offensive coordinator.

As a head coach, McCarthy has racked up a 172-109-2 regular season coaching record, and he owns the third-most wins (tied 15th all-time) among active NFL coaches. His teams have qualified for the postseason 12 times, won six NFC North Division titles, two NFC East titles, made four NFC Championship Game appearances and took home a Super Bowl XLV championship held at AT&T Stadium in Arlington, Texas, following the 2010 NFL season.

In 2023 McCarthy led the charges of a team that finished 12-5 for the third straight season. En route to the team's third straight playoff berth, the Dallas offense led the league in points-per-game (29.9) while the Cowboys finished with a +10 turnover differential for the third consecutive season. During his time in Green Bay, McCarthy was known as a prolific offensive mind and the primary play-caller for the Packers. McCarthy's offense finished fourth in the NFL in total offense and third in points-per-game through his 14-year stint with the club.

McCarthy is only the fourth head coach in NFL history to lead a single franchise to eight-or-more consecutive playoff appearances, joining Tom Landry, Chuck Noll and Bill Belichick. Those eight appearances from 2009-16 were more than the rest of the NFC North Division combined over that span (Minnesota, three; Detroit, three; Chicago, one).

McCarthy's nine playoff appearances overall are the most by a Packers coach since the NFL postseason began in 1933, and he guided the Packers to a franchise-record fourth consecutive division title in 2014. With the victory over Dallas in the 2016 playoffs, McCarthy surpassed Vince Lombardi and Mike Holmgren for the most playoff victories in team history (10).

ZAC TAYLOR (41-52-1, 6th Year)

0.813

0.750

0 600

0.200

0.600

0 545

0.429

0 500

0.571

0.611

0

0

0

2

4 6 4 0

2

13 3 0 0

3

9 6

6 5 0

3 4 0

2

8 6 0

172 109

Zac Taylor was named the 10th Bengals head coach on Feb. 2019. Taylor achieved the top job after six seasons in various 4 offensive assistant positions.

With Taylor at the helm, the Bengals have claimed two AFC North Division titles (2021 and 2022), posted three consecutive winning campaigns (2021-23), an AFC title (2021) and a Super Bowl LVI appearance.

In 2023 Taylor steered the injury-ridden Bengals to a 9-8 campaign. The 2023 offense finished fourth in passing yards-per-game (275.6) and nabbed top-ten marks in scoring (26.6 points).

Taylor's breakout season came in 2021 as the Bengal's posted a 10-7 campaign on the way to an AFC Championship title and Super Bowl LVI appearance. Joe Burrow set team records for passing yards (4,611), touchdown passes (34) and passer rating (108.3) while posting a league-high 70.4 completion percentage.

While Taylor's first season as head coach in 2019 ended with a 2-14 record, signs of growth showed at the end of the season as the Bengals rushing attack jumped from 59.5 yards-per-game in the first half of the season to 130.1 yards-per-game in the second.

Prior to Cincinnati, Taylor spent two seasons with the LA Rams. serving as assistant wide receivers coach in 2017 and quarter backs coach in 2018. With Taylor's guidance, Jared Goff set then career-highs in every major passing category – completions (364), attempts (56.1), passing yards (4,688), touchdowns (32), completion percentage (64.9) and passer rating (101.1) – on the way to a Super Bowl LIII appearance against the New England Patriots.

Taylor made a brief return to collegiate coaching in 2016 for a one-year stint as offensive coordinator and guarterbacks at the University of Cincinnati.

The former quarterback made his NFL debut with the Miami Dolphins, spending time as assistant guarterbacks coach (2012) and quarterbacks coach (2013-15).

Taylor found his coaching start at Texas A&M, serving as offensive graduate assistant and tight ends coach from 2008-11.

The Norman, Okla. native played quarterback at Nebraska (2005-06).

\star PLAYER HIGHLIGHTS VS. CIN \star

Ezekiel Elliott- RB

Totaled 235 rushing yards and two touchdowns on 42 attempts through three games against the Bengals.

CeeDee Lamb - WR

Has nine catches for 121 yards in two games played against Cincinnati.

Jourdan Lewis - CB

Tallied ten tackles in two games played against the Bengals.

Micah Parsons - DE Recorded four tackles, 2.0 sacks and six quarterback pressures in Dallas' 20-17 victory over Cincinnati in 2022.

Cooper Rush - QB

Completed 61.3% of his passes for 235 yards and one touchdown in Dallas' 2022 win over the Bengals.

Donovan Wilson - S

Tallied eight tackles, one tackles for loss and a quarterback pressure in the 2022 win.

2024 STAT COMPARISON

(league	e ranking)	
(league Record Scoring Avg. (NFL rank) Opp. Scoring Avg. (NFL rank) Total Off. (NFL rank) Rushing Off. (NFL rank) Passing Off. (NFL rank) Total Def. (NFL rank) Rushing Def. (NFL rank) Passing Def. (NFL rank) Passing Def. (NFL rank) Kickoff Return Avg. Punt Return Avg. Punt Return Avg. Turnover Margin Penalties Penalty Yards	Cowboys 5-7 20.7 (21) 28.3 (29t) 322.7 (20) 85.8 (31) 236.8 (7) 359.7 (26) 147.6 (31) 212.1 (13) 33.9 (1) 11.8 (8) -7 (27) 86 (9) 620 (14t)	Bengals 4-8 27.9 (5t) 28.3 (29t) 356.0 (9) 91.7 (27) 264.3 (1) 369.2 (27) 128.2 (22) 241.0 (27) 27.9 (13) 7.0 (31) -1 (15t) 63 (31) 515 (30)

🕈 MONDAY NIGHT LIGHTS 🛨

The Cowboys are 2-2 in primetime games in 2024. Since 2021, Dallas is 15-6 in primetime games, tied for the most primetime wins during that span:

Most Primetime Wins - 2021-24

Team	W	L	Win%
Kansas City	15	5	.750
Dallas	15	6	.714
Buffalo	15	6	.714
Baltimore	14	4	.778

The Cowboys hold a 50-36 Monday Night Football record and will be making their 87th regular season appearance on Monday Night Football this week against Cincinnati. Only Miami, with 89 games, has appeared on MNF more. Dallas' 50 MNF wins by the Cowboys are third in league history behind Pittsburgh (54) and San Francisco (52).

Dallas has appeared on ESPN's Monday Night Football broadcast - twice on Saturdays - six times since 2020. The Cowboys are 4-2 on ESPN during that span.

🛨 DECEMBER DEFENDERS 🗅

Over the past five seasons (2020-24), Dallas is tied for the third-highest winning percentage in December since Head Coach Mike McCarthy arrived:

Highest Win Percentage in December - 2020-24

Team W	L	т	Win%	Team W	L	т	Win%
Buffalo 15	2	0	.882	LA Rams13	5	0	.722
Green Bay 13	2	0	.867	Indianapolis10	6	0	.625
Dallas 13	4	0	.765	Baltimore11	7	0	.611
Kansas City 13	4	0	.765	Cincinnati 11	7	0	.611
Tampa Bay 13	4	0	.765	San Fran 11	7	0	.611

🗧 SERIES HISTORY 🗲

Dallas and Cincinnati have squared off 14 times, with Dallas holding a 10-4 advantage. Dallas won the first two meetings before losing the next two. The Cowboys are currently on a five-game winning streak against the Bengals. Below is a brief look at the results of the 14 games in the series:

		Dal				Dal	
Date 11/4/73	Loc. Dal	W/L W	Score 38-10	Date 11/12/00	Loc. Dal	W/L	Score 23-6
9/30/79	Dal	ŵ	38-13	11/7/04	Cin	Ĭ	3-26
12/8/85	Cin	Ľ	24-50	10/5/08	Dal	Ŵ	31-22
11/20/88	Dal	L	24-38	12/9/12	Cin	W	20-19
10/13/91	Dal	W	35-23	10/9/16	Dal	W	28-14
10/30/94	Cin	W	23-20	12/13/20	Cin	W	30-7
12/14/97	Cin	L	24-31	9/18/22	Dal	W	20-17

\star INSIDE THE SERIES HISTORY γ

The Dallas Cowboys and Cincinnati Bengals have squared off 14 times since their first matchup in 1973.

In 14 games of the series there have been:

- * Eight games decided by double-digits
- * Four games decided by three-or-more touchdowns
- * Four games decided by a touchdown-or-less
- * Three games decided by less than a touchdown
- Five-game winning streak by Dallas
- * A 28-point win by Dallas (11/4/73) biggest Cowboys win
- * A 26-point loss by Dallas (12/8/85) biggest Cowboys loss
- * 331 points scored by Dallas, 289 allowed
- * A 7-1 Cowboys record at home, 3-3 on the road
- * Five consecutive home victories for Dallas
- * A 14-point road win biggest Cowboys road win (9/26/10)
- A nine-point road loss biggest Cowboys road loss (9/8/02)

\star THE NORTH FACE \star

By virtue of the NFL schedule, the Dallas Cowboys face the AFC North this season. All time, Dallas holds a 44-44 record against teams from the AFC North - the only division in which Dallas does not having a winning record against. The Cowboys are 2-1 against the AFC North in 2024 and have won four of the last five against the division.

Below is a look at Dallas' all-time record and current streaks against the AFC North:

Dallas vs. AFC North - Reg + Postseason

Team <i>Cincinnati</i>	W	L	T	Win% .714	Current Streak W5
Pittsburgh		4 16	0	.529	W1
Cleveland	15	18	Õ	.438	W1
Baltimore	1	6	0	.143	L2
Div. Totals	44	44	0	.500	W1

★ DALLAS VS. AFC ★

The Dallas Cowboys are 2-2 against the AFC in 2024. Dallas' all-time record against opponents in the AFC is 115-92 since the NFL merger in 1970, the third-most wins and second-best win percentage (.556) by an NFC club:

Team	W	L	Т	Win% Č
Philadelphia	118	87	3	.575
San Francisco	116	98	0	.542
Dallas	115	92	Ö	.556
Minnesota	109	101	0	.519
St. Louis/L.A Rams	s 108	103	Ō	.512

*Seattle has 194 wins against AFC since 1970, but the team was a member of the AFC from 1977-2001.

HOME IS WHERE THE TDS ARE

Dak Prescott has proven to be one of the top quarterbacks in the league when playing at home. Since he entered the league in 2016, Prescott's 140 total touchdowns (121 passing, 19 rushing) at AT&T Stadium are the most combined passing and rushing touchdowns at home during that span:

Passing and Rushing Touchdowns at Home - NFL inco 2016

	0			
Player	Gms	PassTD	RushTD	TotTD
Dak Prescott	61	121	19	140
Russell Wilson	63	127	8	135
Kirk Cousins	67	125	7	132
Aaron Rodgers	59	125	7	132
Josh Allen		101	29	130

Overall, Dallas has scored 139 touchdowns in 39 games at home versus 100 touchdowns in 39 games on the road since 2020. Dallas' 139 home touchdowns are second in the NFL over that span behind Buffalo (146):

Overall Touchdowns at Home Since 2020 - NFL

Team	Games	TD	TD/G	Pts/G
Buffalo	40	146	3.65	30.3
Dallas	39	139	3.56	30.6
Detroit	39	137	3.51	28.8
Green Bay	40	126	3.15	26.3
Baltimore		124	3.10	27.2

HOME COOKING

Since AT&T Stadium opened in 2009, Dallas has posted a 74-50 regular season record at home. Since Head Coach Mike McCarthy arrived in 2020, the Cowboys have utilized their home field advantage, going 25-13 at AT&T Stadium, tied for the seventh-most home wins in the NFL since 2020:

NEL Team Home Wins Since 2020

Team	Games	W	L	T	Win %
Buffalo	39	32	7	0	.821
Kansas City	39	30	9		.769
Green Bay	39	29	10	0	.744
Miami	40	27	13	0	.675
Pittsburgh	39	26	12	1	.679
Cleveland	40	26	14	0	.650
Dallas	38	25	13	0	.658
Baltimore	39	25	14	0	.641

\star point men at home \star

Dallas lit up the 175-foot scoreboard at AT&T Stadium in 2023, as it led the NFL with 37.4 points-per-game at home. The Cowboys scored 299 total points at home in 2023, a single-season franchise record and the fifth-most home points in a single NFL regular season. Since Head Coach Mike McCarthy arrived in 2020, Dallas is averaging 30.6 points-per-game at home, most in the NFL during that span:

Points-Per-Game at Home - NFL 2020-24TeamPPGTeamPPGDallas30.6Baltimore27.2Buffalo30.3Philadelphia26.4Detroit28.8Green Bay26.3										
Team	PPG	Team	PPG							
Dallas	30.6	Baltimore	27.2							
Buffalo		Philadelphia								
Detroit		Green Bay								



★ AT&T STADIUM RECORD...

The Dallas Cowboys are in their 16th regular season calling AT&T Stadium home. Dallas' first game at the venue was on Sept. 20, 2009 - a 31-33 loss to the N.Y. Giants. The club's first win

came a week later with a 21-7 decision over Carolina. Dallas was 8-0 at AT&T Stadium in 2023, and before losing to New Orleans in Week 2 of 2024, they held a 16-game win streak at home, the second-longest home win streak in franchise history (18 from 1979-81). Dallas joined the New England Patriots as the only teams since 2000 to win at least 16 straight regular season home games. Below is a breakdown of the club's record at AT&T Stadium:

Regular se Postseason Overall	ason า		7	75-52 3-3 78-55 Regular	P	ost
September October November December January				17-8 .17-15 .21-18 18-9		-3
Playing at noon Playing at 3:30 Playing in prime ti	 me			.24-11 .29-26 .22-15	1 2	-3 -0
Thursday Saturday Sunday Monday				2-2 .59-36	2 1	-0 -3
Fully closed stadiu Fully open stadiur Roof open, doors Roof closed, door	um n closed s open			.51-33 .12-11 2-5 10-3	3	-3
Playing against th Playing against th Playing against th	e AFC.	•••••	••••••	.31-16 .26-20 .18-15	1 2	-0 -3
TeamWArizona0Atlanta3Baltimore1Buffalo1Carolina2Chicago2Cincinnati2Cleveland1Denver0Detroit5Green Bay0Houston2Indianapolis2	L 3 .0 3 1 .7 1 1 .5 0 1 .0 1 2 2 .7 3 1 .0 1 2 .5 0 1 .0 1 2 .5 0 1 .0 1	eam-b; Pct)000 750 500 500 500 500 500 500	y-team Team Minnesota. New Englar New Orlear N.Y. Giants N.Y. Jets Philadelphia Pittsburgh San Francis Seattle Tampa Bay Tennessee Washingtor	nd1 ns2 11 a9 1 sco1 sco1 3 3 0	L113517112124	Pct .500 .400 .688 .500 .563 .500 .500 .600 .750 .000 .733
Jacksonville 1 Kansas City1 LA Chargers0 LA Rams 4 Las Vegas 2 Miami 2	1 .5 0 1.0 2 .0 1 .8 1 .6	500 500 500 500 500 500 567 500	Postseaso Detroit Green Bay. Philadelphia Seattle San Francis	1 0 a1 1	0 2 0 1	1.000 .000 1.000 1.000 .000

Dallas finished 2023 with an 8-0 record at AT&T Stadium in 2023. It marked just the fourth time in franchise history that Dallas went undefeated at home, joining the 1980, 1981 and 1969 teams.

Undefeated Seasons at Home – Dallas Cowboys Consec. Home \A/:----**0** - - - - --

	beason	wins	VVIIIS	Record	
	2023	8	8	8-0	
	1981	8	8	8-0	
-	1980	8	8	8-0	
	1969	6	4	6-0-1	

Dallas' offense has averaged 387.8 yardsper-game at AT&T Stadium since 2020. most in the NFL.

The Cowbovs have intercercepted 42 passes at home since 2020, second in the NFL.

Dallas is averaging

271.9 passing yardsper-game at home since 2020, second in the NFL.

\star THE DALLAS COWBOYS - A CHAMPIONSHIP TRADITION \star

SUPER BOWL
CHAMPIONSHIPS
New England Patriots 6
Pittsburgh Steelers 6
DALLAS COWBOYS5
San Francisco 49ers5
Green Bay Packers4
New York Giants 4
Denver Broncos3
Kansas City Chiefs 3
Oakland Raiders3
Washington Commanders 3

POSTSEASON GAMES
DALLAS COWBOYS 67
Pittsburgh Steelers64
Green Bay Packers63
Green Bay Packers63 San Francisco 49ers62
New England Patriots59
StL/LA Řams54
Minnesota Vikings52

SUPER BOWL APPEARANCES

New England Patriots	. 11
DALLAS COWBOYS	. 8
Pittsburgh Steelers	8
Denver Broncos	8
San Francisco 49ers	8
Kansas City Chiefs	6
Green Bay Packers	5
Miami Doľphins	5
New York Giants	5
Oakland Raiders	5
Washington Commanders	5

CONSEC. POSTSEASON APPEARANCES

New England Patriots (2009-19)..11 **DALLAS COWBOYS (1975-83) ..9** Indianapolis Colts (2002-10)9 **DALLAS COWBOYS (1966-73) ..8** Pittsburgh Steelers (1972-79)..8 Los Angeles Rams (1973-80)...8 San Francisco 49ers (1983-90)....8

New England Patriots Green Bay Packers	37
DALLAS COWBOYS	.36
Pittsburgh Steelers StL/LA Rams Oak/LV Raiders	36 26
New York Giants Philadelphia Eagles	25

CONSECUTIVE WINNING SEASONS

DALLAS COWBOYS (1966-85) ...20 New England Patriots (2001-19) .19 Oakland Raiders (1965-80) ... 16 San Francisco 49ers (1983-98). 16 Chicago Bears (1930-44) 15 Green Bay Packers (1934-47)...14

POSTSEASON APPEARANCES

DALLAS COWBOYS	36
Green Bay Packers	36
Pittsburgh Steelers	34
New York Giants	
Cle./StL/LA Rams	32
Minnesota Vikings	31
Philadelphia Eagles	30
Indianapolis Colts	
San Francisco 49ers	
New England Patriots	28
Chicago Bears	

ALL-TIME REGULAR SEASON WINNING %

DALLAS COWBOYS	0.574
Green Bay Packers	0.573
Baltimore Ravens	0.570
Chicago Bears	
Miami Dolphins	0.552
Kansas City Chiefs	0.552
New England Patriots	0.551

46 SEASON .500-OR-E		POSTS	36 SEASON RANCES	20 DIVIS TITI	ION	NF Cham Game		SHIP	8 NF Champic	C	5 Super Champio	BOWL
1965 1982 1966 1982 1966 1983 1969 1999 1970 1992 1971 1993 1972 1994 1973 1995 1974 1996 1975 1993 1976 1995 1978 2003 1979 2006 1980 2007 1981 2008	2011 2012 2013 2014 2016 2017 2018 2019 2021 2022 2023	1966 1967 1968 1969 1970 1971 1972 1973 1975 1976 1977 1978 1979 1980 1981 1982 1983 1985	1991 1992 1993 1994 1995 1996 1998 2003 2006 2007 2009 2014 2016 2018 2021 2022 2023	1966 1967 1968 1970 1971 1973 1976 1977 1978 1979 1981 1985	1992 1993 1994 1995 1996 1998 2007 2009 2014 2016 2018 2021 2023	1966 1967 1970 1971 1972 1973	1975 1977 1978 1980 1981 1982	1992 1993 1994 1995	1970 1971 1975 1977 1978	1992 1993 1995	1971 1977	1992 1993 1995



PRO BOWL COWBOYS

 \star

Over the last decade, Dallas has selected 15 players in the NFL Draft that have gone on to make at least one Pro Bowl - the most in the NFL over that span. Baltimore has selected the second-most with 12 Pro Bowl draft picks since 2014. Since 1989 Dallas has sent 61 different players to the Pro Bowl, and of those, Dallas drafted 43.

COWBOYS PRO BOWL DRAFT PICKS SINCE 2014 (BY YEAR DRAFTED)

2014: Zack Martin (9)* 2014: DeMarcus Lawrence (4) 2015: Byron Jones (1)* 2016: Dak Prescott (3) 2016: Ezekiel Elliott (3)* 2016: Jaylon Smith (1) 2018: Leighton Vander Esch (1)* 2019: Tony Pollard (1) *First round picks



2020: Tyler Biadasz (1) 2020: Trevon Diggs (2) 2020: CeeDee Lamb (3)* 2021: Micah Parsons (3)* 2022: DaRon Bland (1) 2022: Jake Ferguson (1) 2022: Tyler Smith (1)*

DAK PRESCOTT NOTES





\star 30K CLUB \star

In Week Three against Baltimore (9/22), Dak Prescott surpassed 30,000 career passing yards. Prescott has the ninth-most passing yards in an NFL player's first 122 career games:

Most Passing Yards in First 122 Career Games NFL History

Player, Team	PassYds
Matthew Stafford, Det	33,986
Dan Marino, Mia	32,004
Kurt Warner, StL	32,000
Peyton Manning, Ind	31,976
Kirk Cousins, Was/Min	31,941
Jared Goff, LAR/Det	31,759
Matt Ryan, Atl	31,647
Aaron Rodgers, GB	
Dak Prescott, Dal	31,304
Drew Brees, NO	30,646

\star moving up the charts \star

Dak Prescott has thrown for 300-plus yards in two games during 2024 (vs. Baltimore and at Pittsburgh). Prescott's 28 career games with at least 300 yards through the air are second in Cowboys history:

Player Tony Romo	Games
Dak Prescott	
Troy Aikman Danny White	

\star COMPLETE CONTROL \star

Dak Prescott's accuracy has been a staple of his nine-year tenure in the NFL. Prescott is seventh in NFL history in completion percentage (min. 1,500 pass attempts):

Completion Percentage - NFL History min. 1,500 pass attempts

	,000 puss u	litempto		
Player		Att	Comp%	
Tua Tagovailoa	1,303	1,916	68.0%	
Joe Burrow	1,590	2,341	67.9%	
Drew Brees	7,142	10,551	67.7%	
Jimmy Garoppolo	1,277	1,895	67.4%	
Kirk Cousins	3,734	5,576	67.0%	
Kyler Murray	1,738	2,597	66.9%	
Dak Prescott	2,780	4,159	66.8%	
Patrick Mahomes	2,678	4,017	66.7%	

\star DAK TO THE FUTURE \star

Now in his ninth pro season, Dak Prescott ranks first in completion percentage (66.8%), second in passing touchowns (213), third in completions (2,780), attempts (4,159), passing yards (31,437) and fourth in wins (76) in team history:

All-Time QB Chart

Dallas Co	wboys
WINS AS STARTE	R
Troy Aikman	94
Roger Staubach	85
Tony Romo	78
Dak Prescott	76
Danny White	

PASSING YAR	DS
Tony Romo	. 34,183
Troy Aikman	32,942
Dak Prescott	31,437
Roger Staubach	22,700
Danny White	21,959

PASSING TOUCHDOWNS

ATTEMPTS

	,
Troy Aikman	4,715
Tony Romo	4,335
Dak Prescott	4,159
Roger Staubach	
Danny White	2.950

COMPLETIONS		
Troy Aikman	2,898	
Tony Romo	2,829	
Dak Prescott	2,780	
Danny White	1,761	
Roger Staubach	1,685	

Tony Romo	247
Dak Prescott Troy Aikman	213
Danny White	155
Roger Staubach	153
COMPLETION PCT	
Dak Prescott	5.8%

Dak Prescott	66.8%
Tony Romo	65.3%
Troy Aikman	61.5%
Danny White	59.7%
Roger Staubach	

\star LEADING THE CHARGE \star

Over the last four seasons, the Cowboys are scoring 26.8 offensive points-per-game when Dak Prescott is under center, thirdmost in the NFL by any quarterback with 25-or-more starts since 2021:

Offensive Points-Per-Game With Starting Quarterback

NFL - 2021-24			
QB, Team	GS	PPG	
Brock Purdy, SF		27.4	
Josh Allen, Buf	61	27.0	
Dak Prescott, Dal	52	26.8	
Lamar Jackson, Bal		26.3	
Jalen Hurts, Phi	58	25.5	



In Week Four at the New York Giants (9/26), Prescott completed 81.5% of his pass attempts. Prescott has eight games since 2021 with at least an 80.0% completion rate, tied for the second-most such games in the NFL since the 2021 season.

DAK PRESCOTT NOTES, CONT.

★ DAK'S RECORD WHEN... 🕆

Since taking over as Dallas' starting quarterback in 2016, Dak Prescott has compiled a 76-46 regular season record in 122 career starts, and he is 2-5 in the postseason. Below is a look at Prescott's record under several different circumstances:

Playing at home: Playing on the road:	Regular 43-18 33-28	Post 1-3 1-2
Playing indoors: Playing outdoors:		1-3 1-2
Playing against the NFC East Playing against the NFC (non- Playing against the AFC:		2-5
Playing on Thursday: Playing on Saturday Playing on Sunday: Playing on Sunday night Playing on Monday night:		1-1 0-4 1-0
Playing on artificial turf: Playing on natural grass:		1-3 1-2
Offense totals over 400 yards: Throws for over 300 yards: Throws for 200-299 yards: Attempts 30 passes-or-more .	:	1-2 1-2 1-3 2-5
Throws only one touchdown: Throws more than one touchd Completes 65.0%-or-more of Averages more than 7.0 yards Has more than one Big Play (2	lown:	1-3 1-2 2-1 1-2 2-2
Throws no interceptions: Throws one interception: Throws more than one interce Records at least 100.0 passer		1-1 1-2 0-2 1-1
Commits no turnovers	43-11	1-1
Against teams with winning re Against teams with .500 recor Against teams with losing reco	cord:	1-5 1-0
Has between one-five rush att Has five-or-more rush attempt	tempts 49-37	0-4 2-1
Sacked one time-or-less: Sacked more than once:	41-11 35-35	2-2 0-3
September: October: November: December: January:		2-5
Team- Team W L Pct	by-team , Team W	L Pct
Arizona 1 2 333 Atlanta 3 2 600 Baltimore 1 1 500 Buffalo 0 2 .000 Carolina 2 1 .667 Chicago 2 1 .667 Cincinnati 1 0 1000 Cleveland 2 1 .667 Denver 0 2 .000 Detroit 5 1 .833 Green Bay 1 3 .250 Houston 1 1 .500 Jacksonville 1 1 .500 Kansas City 1 1 .500 LA Chargers 2 1 .667	Minnesota2 New England2 New Orleans2 N.Y. Giants13 N.Y. Jets1 Philadelphia9 Pittsburgh2 San Francisco. 2 Seattle1 Tampa Bay2 Tennessee1 Washington11 Postseason Green Bay0 L.A. Rams0 San Francisco. 0	1 .667 1 .667 2 .500 2 .867 1 .500 4 .692 0 1.000 2 .500 3 .250 2 .500 1 .500 2 .500 1 .500 2 .846 2 .000 1 .000 2 .000
Las Vegas 1 1 .500 Miami 1 1 .500	Seattle1 Tampa Bay1	0 1.000 0 1.000

🛛 QB WINS ★

In his ninth season as the Dallas Cowboys quarterback, Dak Prescott has proven to be a winner, as his 76 regular season victories are fourth in team history and rank third among NFL quarterbacks since 2016:

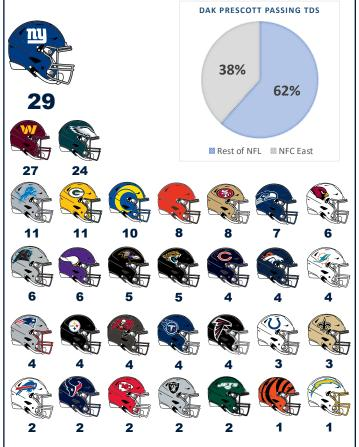
NFL Q	B - 2010	6-24	
W	L	Т	Win%
85	23	0	.787
	31	0	.718
77	51	1	.601
76	46	0	.623
t 74	55	1	.573
71	45	1	.611
71	59	2	.545
	NFL Q W 85 79 77 76 t74 71 71	W L	79 31 0 77 51 1 76 46 0 t74 55 1 71 45 1

Since 2016, Prescott has the second-most wins against his division among NFL quarterbacks, going 33-8 in games he has started against the NFC East:

Player Wins	Player Wir	IS
Patrick Mahomes, KC		

🕐 PRESCOTT TDs BY TEAM 🖈

Dak Prescott has thrown a touchdown pass against all 31 NFL teams in the regular season. He is the 30th quarterback in NFL history to throw at least one touchdown pass against 31-or-more opponents. Below is a team-by-team breakdown of his touchdowns through the air:



Prescott has added 14 passing touchdowns in his postseason career. Below is a team-by-team breakdown of his postseason touchdowns through the air:



DAK PRESCOTT NOTES, CONT.

\star QB RATINGS AT 100.0 \star

In 2023 Prescott had 11 games with a 100.0 rating, most in the NFL. In 2024 Prescott has recorded a 100.0 passer rating in two contests. Overall, he has 63 career games with a 100.0 passer rating, second in team history:

Prescott's 63 career games with at least a 100.0 rating from 2016-24 are the second-most 100.0 rating games by a quarterback in his first nine seasons in NFL history:

Troy Aikman44

100.0 QB Rating Games - First Nine Seasons			
Player		Seasons	
Russell Wilson			
Dak Prescott		2016-24	
Matt Ryan Patrick Mahomes	61	2008-16	
Patrick Mahomes	56	2018-24	

🖌 FOURTH QUARTER WINS 🗲

Since taking over as the Dallas Cowboys starting quarterback in 2016, Dak Prescott has engineered his share of fourth quarter wins for the club. Included in his 76 regular season wins as a starter are 23 occasions in which he led the team to victory when the club was tied or trailing in the fourth quarter or overtime. Prescott's 23 wins are the second-most by a Dallas signal caller:

4th Quarter/OT Wins - Cowboys				
Quarterback	Wins		Wins	
Tony Romo	24	Roger Staubach	13	
Dak Prescott		Danny White	11	
Troy Aikman	15			

Below is a look at each of Prescott's 23 games in which the game was tied or the team trailed in the fourth quarter to pull out the win and his fourth guarter/overtime stats:

Date 9/18/16 10/30/16 11/13/16 12/11/16 12/18/16 9/25/17 12/10/17 12/31/17 12/31/17 12/31/17 12/31/17 12/31/17 12/31/17 12/31/17 12/31/17 12/31/17 12/31/17 12/31/17 12/30/18 9/20/20 9/19/21 10/17/21 12/11/22 12/24/22 10/16/23 11/30/23	Opp @Was PHI* @Pit @Ari @NYG @Oak @Phi DET @Phi @ET @Phi @LAC @LAC Sea	Score 20-23 23-23 29-30 7-9 20-20 14-14 10-10 17-17 0-0 23-24 20-20 19-19 23-23 28-32 24-36 17-17 29-29 20-23 34-34 17-17 30-35	Time Left 10:35 <i>10:00</i> 0:42 14:11 9:35 14:45 9:29 6:30 15:00 2:17 7:27 1:52 <i>10:00</i> 3:21 1:49 3:49 7:53 3:20 4:19 7:51 1:49	Att 6544223661146592557565	553222353734541556334	Yds 566 28 266 41 77 82 58 75 58 75 58 71 79 31 45 58 71 79 31 34 35	01011011000110010001	Int 000000000000000000000000000000000000	Final Score 27-23 29-23 35-30 17-15 26-20 28-17 30-10 20-17 6-0 26-24 27-20 22-19 29-23 36-35 40-39 20-17 35-29 27-23 40-34 20-17 41-35
10/16/23	@LAC	17-17	7:11	6		34	Õ	Õ	20-17

*italics indicate overtime and are reflected in the stats totals

Amongst all NFL quarterbacks, Prescott has the fifth-most game-winning drives from 2016-24:

Game-Winning Drives - NFL (2016-24)

Player	Drives	Player	Drives
Derek Carr		Russell Wilson	
Kirk Cousins		Dak Prescott	
Matthew Stafford	27	Patrick Mahomes	22
*Game Winning Drive = Fou	ırth quarter driv	ve that puts team ahead for th	ne final time

*4th Quarter Comeback = Offense overcomes a deficit to win the game

R QBS MULTIPLE TOUCHDOWNS

Dak Prescott had 11 multi-passing touchdown games in 2023, tied with Jordan Love for most in the NFL and tied for second in single-season franchise history:

Multi-Passing Touchdown Games in a Season

Player, Season	Games	Player, Season	Games				
Tony Romo, 2007	12	Tony Romo, 2014	11				
Dak Prescott, 2023.		Tony Romo, 2011	11				
Dak Prescott, 2021		- j , -					

Prescott has four multi-touchdown games in 2024, and his 67 career games with two-or-more touchdown passes rank second in team history behind Tony Romo (79).

Prescott also recorded three-or-more touchdown passes in six games in 2023, most in the NFL. Prescott's 36 career three-touchdown games rank second in franchise history:

Three Passing Touchdown Games - Dallas Cowboys							
Player	Games	Player	Games				
Tony Romo	40	Roger Staubach	17				
Dak Prescott	36	Don Meredith	14				
Danny White	20	Troy Aikman	20				

Prescott has thrown four touchdowns in 11 career games, most in franchise history:

Four Passing Touchdown Games - Dallas Cowboys								
Player	Games	I Player	Games					
Dak Prescott	11	Don Meredith	6					
Tony Romo	10	Troy Aikman	3					
Danny White	8	Troy Aikman Craig Morton	2					

★ MAN-TO-MAN ★

Over his eight-plus year career, Dak Prescott has been among the league's best against man coverage. Since he was drafted in 2016, Prescott is eighth in the NFL in passer rating against man coverage, per Next Gen Stats (min. 30 games played):

Passer Rating	Against Man Coverage - NFL 201	6-24
•	min 20 nomen played	

n	1in. 30 g	ames	played			
QB, Team	Comp	Att	Comp%	TD	INT	Rtng
Jared Goff, LAR/Det .	353	571	61.8%	57	3	113.8
Joe Burrow, Cin	340	582	58.4%	73	13	112.3
Tua Tagovailoa, Mia	274	448	61.2%	46	5	111.8
Brock Purdy, SF	186	308	60.4%	32	8	111.3
Kirk Cousins, Min/Atl.		605	58.3%	62	6	110.7
Sam Darnold, Min	149	260	57.3%	30	5	110.0
Derek Carr, NO	304	523	58.1%	51	10	108.7
Dak Prescott, Dal	328	568	57.7%	63	13	108.2

F PRESCOTT TDs BY PLAYER 🗲

In his ninth pro season, Dak Prescott has thrown 213 touchdown passes - second all-time in team history. Below is his individual touchdown totals:

Player CeeDee LambAmari Cooper Michael Gallup Dalton Schultz Dez Bryant Cole Beasley Ezekiel Elliott Jason Witten Brandin Cooks Blake Jarwin Cedrick Wilson Brice Butler Jake Ferguson Rico Dowdle Tony Pollard Jalen Tolbert Kalvontae Turnin	22 16 15 14 12 11 9 	Player Tavon Austin	3 2 2 2 2 2 1 1 1 1
Jalén Tolbert KaVontae Turpin	4	Sean McKeon Terence Steele	1
		current players	1

CEEDEE LAMB NOTES

Career Statistics

Receptions *most by Cowboys player in first five seasons

Receiving Yards *most by Cowboys player in first five seasons

Games with 10+ Receptions *most in Cowboys history

2021 2022 2023

★ NO SILENCING THIS LAMB ★ CeeDee Lamb was named first-team All-Pro in 2023 after a

breakout season. His 135 receptions and 1,749 receiving yards both set single-season franchise records.

In 2024 Lamb is tied for second in the NFL in receptions (79) and ranks fifth in receiving yards (880):

Receptions - NFL 2024							
Player, Team	Rec	Player, Team	Rec				
Brock Bowers, LV	84	Travis Kelce, KC	75				
CeeDee Lamb, Dal	79	Malik Nabers, NYG	75				
Ja'Marr Chase, Cin		Garrett Wilson, NYJ					
Amon-Ra St. Brown, Det	76	Trey McBride, Ari	73				

Since the start of the 2022 season, Lamb's first as the Cowboys No. 1 receiver, he leads the NFL in receptions (321) and ranks second in receiving yards (3,988) over that span. Over his four-plus NFL seasons, Lamb has 474 receptions, the

third-most catches in a player's first five seasons in NFL history:

Most Receptions in	First Five Seasons -	NFL History
	•	

Player, Team	Seasons	Rec
Michael Thomas, NO	2016-20	510
Jarvis Landry, Mia	2014-18	481
CeeDee Lamb, Dal	2020-24	474
Justin Jefferson, Min	2020-24	460
Cooper Kupp, LAR		433
Larry Fitzgerald, Ari		426

★ RACKING UP YARDS

CeeDee Lamb ranks fifth in the NFL with 880 receiving yards. On Thanksgiving against the N.Y. Giants, Lamb surpassed 6,000 career receiving yards, becoming the fastest player in Cowboys history to reach 6,000 receiving yards:

Bob Hayes, 1965-71	81
Michael Irvin, 1988-94	85
Dez Bryant, 2010-16	88

Lamb's 6,025 receiving yards are eighth in a player's first five seasons in NFL history:

Most Receiving Yards in First Five Seasons - NFL History			
Player	Rec Yds	Player	Rec Yds
Justin Jefferson	6,937	A.J. Green	6,171
Torry Holt	6,784	Mike Evans	6,103
Randy Moss	6,743	CeeDee Lamb	6,025
Jerry Rice	6,364	Larry Fitzgerald	5,975
Julio Jones	6,201	Michael Thomas	5,950

★ ON THE LAMB 🗲

CeeDee Lamb quickly rose to the No. 1 receiver spot for the Dallas Cowboys. Lamb had eight 100-yard performances in 2023, a single-season career-high, and has one 100-yard game in 2024. Lamb has 19 career games with at least 100 receiving yards, tied for fifth in Cowboys history:

100-Yard Receiving Games - Cowboys History			
Player Michael Irvin Tony Hill	100-Yd Gms 47	Player CeeDee Lamb Drew Pearson	100-Yd Gms
Bob Hayes Jason Witten	22	Dez Bryant	

Below are all 19 of Lamb's 100-yard performances:

CeeDee Lamb Career 100-Yard Rec Games

Opp, Date Rec Y vs. Det, 12/30/23 227 at Phi, 11/5/23 191 vs. LAR, 10/29/23 158 vs. NYG, 11/12/23 151 at GB, 11/13/22 150 at NE, 10/17/21 149 at SF, 10/27/24 143 at Jax, 12/18/22 126 vs. NYG, 10/11/20 124	ds Opp, Date vs. Phi, 12/24/23 at Mia, 12/24/23 at LAC, 10/16/23 vs. Sea, 11/30/23 at Min, 10/31/21 vs. Atl, 9/20/20 vs. NYG, 11/24/2 at TB, 9/9/21 at Ten, 12/29/22.	118 117 116 112 106 2106 104
--	--	--

\star TARGETS ACQUIRED \star

Along with tying for second in the league in receptions (79), CeeDee Lamb has also been targeted the most (124) in the NFL in 2024:

Most Targets - NFL 2024

Player, Team	Tgts I	Player, Team	Tgts
CeeDee Lamb, Dal	.124	Brock Bowers, LV	. 113
Garrett Wilson, NYJ	. 118	Ja'Marr Chase, Cin	.109
Malik Nabers, NYG	.116	Drake London, Atl	.106

Lamb has been targeted on 124 of his 426 routes in 2024, a 29.1 target percentage that ranks fifth among NFL receivers who have ran at least 250 routes:

Player, Team Malik Nabers, NYG	Routes	Tgts	Tgt % 32.7%	
Malik Nabers, NYG	355	116	32.7%	
Cooper Kupp, LAR	259	83	32.0%	
Brock Bowers, LV	379	113	29.8%	
Trey McBride, Ari	311	92	29.6%	
CeeDee Lamb, Dal	426	124	29.1%	



CeeDee Lamb is tied for second in the NFL with 79 receptions in 2024. He joined Jarvis Landry as the only players in NFL history with at least 70 receptions in each of his first five seasons.

CEEDEE LAMB NOTES, CONT.

★ LAMB CHOP ★

CeeDee Lamb has also racked up yards in his career. Lamb led all wide receivers in 2023 with 1,862 scrimmage yards, tied for the fifth-most in a season by any NFL wide receiver. In 2024 he ranks third among NFL wide receivers with 949 yards from scrimmage:

Scrimmage Yards Leaders - NFL WRs 2024

	Rush Yds	Rec Yds	Scrm Yds
Ja'Marr Chase, Cin	11	1,142	1,153
Justin Jefferson, Min		1,038	1,041
CeeDee Lamb, Dal	69	880	949
Zay Flowers, Bal	44	863	907
Terry McLaurin, Was	2	896	898

Lamb has 6,412 career scrimmage yards, the fifth-most scrimmage yards by an NFL wide receiver in the first five seasons of a career:

Most Scrimmage Yards in First Five Seasons

NFL WIGE Receivers			
Player	Yds	Player	Yds
Justin Jefferson	6,968	Julio Jones	6,295
Randy Moss	6,884	A.J. Green	6,264
Torry Holt	6,839	Mike Evans	6,103
Jerry Rice	6,653	Calvin Johnson	6,039
CeeDee Lamb	6.412	Larry Fitzgerald	6.030

Lamb has recorded at least 100 scrimmage yards in three games in 2024. In his career, Lamb has 24 games with 100-plus scrimmage yards, tied with Bob Hayes for third among Cowboys receivers:

Games 100-Plus Scrimmage Yards - Cowboys WRs All-Time			
Player Michael Irvin	Games	Player	Games
Michael Irvin	47	Bob Hayes	24
Tony Hill		Drew Pearson	18
CeeDee Lamb	24	Dez Bryant	

★ YAC ATTACK ★

CeeDee Lamb has a dynamic ability to make defenders miss after the catch. Lamb led the NFL with 680 yards after the catch in 2023, and he currently ranks 11th in 2024 with 393 yards after the catch:

Yards After Catch - NFL 2024

Player, Team YA		Player, Team	
Ja'Marr Chase, Cin 5	51	Rachaad White, TB	. 415
De'Von Achane, Mia 5	18	Austin Ekeler, Was	
Khalil Shakir, Buf 49		Zay Flowers, Bal	. 399
Alvin Kamara, NO 48		Breece Hall, NYJ	. 396
Bijan Robinson, Atl 47	79	CeeDee Lamb, Dal	. 393
Brock Bowers, LV4		Bucky Irving, TB	

🛧 CEEDEE'S STREAKING ★

Prior to the Cowboys Thanksgiving Day win over the N.Y. Giants (11/28), CeeDee Lamb recorded at least four receptions in 44 consecutive games, the longest such streak in NFL history:

Consecutive Games	s with Fo	ur Receptions - NFL H	listory
Player, Team	Games	Player, Season	Games
CeeDee Lamb, Dal	44	Antonio Brown, Pit	36
Michael Thomas, NO.	43	Davante Adams, GB	35
Julio Jones, Atl	38	Sterling Sharpe, GB	34

Lamb recorded at least four receptions and 50 receiving yards in 15 consecutive games (vs. Was, 11/23/23 - at SF, 10/27/24), becoming the only player in Cowboys history to produce a 15-game streak of four receptions and 50-plus yards.

t 10-PIECE ★

CeeDee Lamb reeled in at least 10 receptions seven times in 2023, most in the NFL and a single-season franchise record. Lamb has two games with 10-plus catches in 2024, and in his career, he has 12 games with 10-plus catches, the most in franchise history:

Games with 10-Plus Receptions - Cowboys History Player Games Player Games

Flayer	Games
Amari Cooper	6
Miles Austin	5
Dez Bryant	

Lamb did not record 10 receptions in a game until 2022. Since 2022, he leads the NFL in games with 10-or-more receptions:

Games with 10-Plus Receptions - NFL 2022-24		
Player Games	Player Games	
CeeDee Lamb, Dal12	Tyreek Hill, Mia7	
Justin Jefferson, Min8	Amon-Ra St. Brown, Det7	
Ja'Marr Chase, Ćin8	, , , , , , , , , , , , , , , , , , ,	
,		

With two double-digit games in 2024, Lamb has 12 career contests with 10-or-more catches, tied for the second-most 10-catch games in an NFL player's first five seasons:

Games with Double-Digit Catches in First Five Seasons NFL History

	es Player	Games			
Michael Thomas, NO 18	Christian McCa	affrey, Car. 11			
CeeDee Lamb, Dal12	Julio Jones, At	tl10			
Brandon Marshall, Den 12					

Below are Lamb's 12 career games with 10-plus receptions:

CeeDee Lamb Games with 10-Plus Receptions

		as neceptic
Opp/Date	Rec.	Yds
Det, 12/30/23	13	227
@SF, 10/27/24	13	146
@Was, 1/7/24	13	98
LAR, 10/29/23		158
Sea, 11/30/23	12	116
@Phi, 11/5/23	11	191
NYG, 11/12/23	11	151
NYJ, 9/17/23	11	143
@GB, 11/13/22	11	150
@Ten, 12/29/22	11	100
Phi, 12/24/22	10	120
@Ŵas, 11/24/24.	10	67

🕆 CEEDEE's BIG PLAYS 🛧

CeeDee Lamb is no stranger when it comes to big plays. Since 2022, Lamb has reeled in 64 receptions of 20-plus yards, second in the NFL over that span:

20-Plus Yard Reception Leaders - NFL 2022-24

Player	20-Yd Rec	Player	20-Yd Rec	;
Justin Jefferson,			wn, Phi 57	
CeeDee Lamb,	Dal64	George	Pickens, Pit 55	
Tyreek Hill, Mia	63	DJ Mooi	re, Chi51	

r SLOT VS. OUT WIDE 🖈

CeeDee Lamb has been a versatile weapon through five-plus NFL seasons. Head Coach Mike McCarthy moves Lamb all over the field, seeing time in both the slot and on the outside.

CeeDee Lamb - Slot vs. Outside 2024

<u>Slot</u>	<u>Outside</u>
Targets: 56	Targets: 68
Receptions: 33	Receptions: 46
Receiving Yards: 292	Receiving Yards: 588
TD: 0	TD: 4

TREVON DIGGS/DaRON BLAND NOTES



68

Interceptions *1st in the NFL

Passer Rating Against *3rd in the NFL

★ CAN YOU DIGG(S) IT? 🗲

Trevon Diggs has tallied two interceptions in 2024, bringing his career total to 20. Diggs' 20 interceptions are tied for the second-most by a Cowboys player through the first 57 career games, trailing Everson Walls (25):

Most Interceptions in First 57 Career Games

Cowboys History

 Player
 INT

 Everson Walls, 1981-84 25
 7

 Trevon Diggs, 2020-24 20
 Michael Downs, 1981-84 20

DaRon Bland, Dal14

COWBOYS

Four others tied10

Diggs caught his 20th career interception against Philadelphia (11/10) at 26 years and 51 days old, the second-youngest Cowboy to reach 20 interceptions in his career in franchise history (Everson Walls, 23-264 in 1983).

🖌 NOT SO BLAND ★

The Dallas Cowboys selected cornerback DaRon Bland in the fifth round (167th overall) of the 2022 NFL Draft. As a rookie, Bland filled in as a starter at both nickel corner and outside corner due to injuries. Bland stepped up for the Dallas secondary, tying for second among NFL rookies with five interceptions, and his five picks were the most by a Cowboys rookie since 2002 (Roy Williams and Derek Ross).

Bland was up to the task once again in 2023, as he led the NFL with nine interceptions. He also has the second-most interceptions (14) since entering the league in 2022:

Interceptions - NFL 2022-24				
Player		Player	INT	
Kerby Joseph, Det	15	Jessie Bates III.	Cin/Atl12	

NEXT MAN UP

Due to injuries in the secondary, the Dallas Cowboys have played nine different players at cornerback in 2024. Below are the Cowboys who have lined up at corner and their snap counts:

Dallas Cowboys Cornerback Snap Counts - 2024						
Player	Exp	Snaps	Śnap%	INT	PD	
Trevon Diggs	5	614	78.4%	2	8	
Jourdan Lewis	9	562	71.8%	0	4	
Caelen Carson	R	252	32.2%	0	4	
Amani Oruwariye		182	23.2%	1	3	
Israel Mukuamu	4	162	20.7%	1	1	
Josh Butler	1	160	20.4%	0	5	
DaRon Bland	3	116	14.8%	0	1	
Andrew Booth	3	38	4.9%	0	0	
C.J. Goodwin	9	4	0.5%	0	0	

\star NO FLY ZONE \star

Since 2021 the Cowboys are second in the league in interceptions (68), while Dallas' secondary has allowed an 83.3 passer rating, the third-lowest mark in the NFL during that span:

Passer Rating Allowed - NFL 2021-24					
Team	INT	PsRtingAg 78.5			
Buffalo Bills					
New Orleans Saints		82.2			
Dallas Cowboys New England Patriots	68	83.3			
New England Patriots	58	84.8			
Pittsburgh Steelers	62	85.5			

DYNAMIC DUO ★

Spurred by his franchise record 11 interceptions in 2021, Diggs leads the league in interceptions (17) since 2021. Standing on the opposite side of Diggs is third-year corner DaRon Bland, who is tied for the fourth-most interceptions since 2021:

Interceptions - NFL 2021-24			
Player, Team	INTs		
Trevon Diggs, Dal	17		
Justin Simmons, Den/Atl	15		
Kerby Joseph, Det Xavier McKinney, NYG/GB	15		
Xavier McKinney, NYG/GB	15		
DaRon Bland, Dal	14		
Rasul Douglas, GB/Buf			

\star THE BUTLER DID IT γ

Josh Butler, a first-year corner, signed with the Cowboys during 2023 training camp after spending the previous spring with the USFL's Michigan Panthers. After spending the entire 2023 season on Dallas' practice squad, Butler has developed into a valuable piece of the Cowboys secondary.

Butler made his second career start at Washington (11/24), recording three pass breakups and a sack, the first Cowboy since 1994 - when pass breakups became an official stat - to record a sack and three pass breakups in a game.

Additionally, Butler became the fifth undrafted corner to tally three pass breakups in a game for Dallas:

Undrafted Cowboys with Most PBUs in a Game - Since 1994				
Player	Game, Date	PBU		
Josh Butler	@WAS, 11/24/24	3		
Sterling Moore	vs. GB, 12/15/13	3		
Barry Church	vs. StL, 9/22/13	3		
Duane Hawthorne		3		
Kevin Mathis	@KC, 12/13/98	3		

MICAH PARSONS NOTES



BY THE NUMBERS

Career Sacks *5th in the NFL since 2021

Multi-Sack Games *3rd since 2021

🖈 BEWARE OF THE LION ★

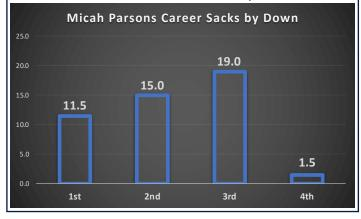
Micah Parsons is explosive off the edge and has tallied 44 pressures in 2024, per NFL Pro. Among defenders with at least 200 pass rush snaps, Parsons is seventh in the NFL with an 18.3% pressure rate:

Quarterback Pressure Rate - NFL Pro, 2024 min. 200 pass rush snaps

11111. 200 pass rush shaps						
Pressures	Ps Rush	Prsr%				
81	392	20.7%				
59	306	19.3%				
63	333	18.9%				
58	307	18.9%				
40	212	18.9%				
	266	18.8%				
	240	18.3%				
48	275	17.5%				
	Pressures 81 59 63 58	Pressures Ps Rush				

★ PARSONS SACKS BY DOWN

Micah Parsons has recorded 47.0 career sacks in the regular season. Below is a breakdown of his sacks by down:



16

Since Micah Parsons returned from injury in Week 10, the Dallas Cowboys have notched 16 sacks, tied with Denver for the most sacks over the last four weeks.

\star THE LION IS ALWAYS HUNGRY γ

Micah Parsons has been a game wrecker for opposing defenses since he was drafted in 2021 and is coming off a career-high 14.0 sacks in 2023.

Parsons' career sack total is up to 47.0, the sixth-most sacks in a NFL player's first 58 career games since sacks became official in 1982:

Most	Sacks	Through	First 58	Career	Games	- Since	1982

	Seasons	Sacks
Reagie White, Phi	1985-88	70.0
Derrick Thomas, KC	1989-92	55.0
Myles Garrett, Cle		52.0
Von Miller, Den		50.0
Dwight Freeney, Ind	2002-05	47.5
Micah Parsons, Dal	2021-24	47.0
Aldon Smith, SF	2011-15	46.5
J.J. Watt, Hou	2011-14	46.0

Parsons has 16 career multi-sack games, the fifth-most multisack games in an NFL player's first four seasons:

Most Multi-Sack Games Through First Four Seasons

	Since 1982	
Player/Team	Multi-Sack Gms	Seasons
Regaie White, Phi	23	1985-88
Richard Dent, Chi		1983-86
Aldon Smith, SF	17	2011-14
J.J. Watt, Hou		2011-14
Micah Parsons, Dal	16	2021-24
Andre Tippett, NE	15	1983-85

Parsons' 16 multi-sack games rank third in the NFL since he was drafted in 2021, trailing only T.J. Watt (18 games) and Myles Garrett (17).

\star sack king \star

Micah Parsons had a career-high 14.0 sacks in 2023 and became the second NFL player since 1982 with at least 12.0 sacks in each of his first three seasons, joining Hall of Famer Reggie White. Parsons currently leads the Cowboys with 6.5 sacks in 2024. If Parsons can reach 10.0 sacks by the end of 2024, he would

If Parsons can reach 10.0 sacks by the end of 2024, he would become the fifth NFL player in NFL history with double-digit sacks in each of his first four seasons:

Players with 10.0-Plus Sacks	s in First Four Seasons
NFL Hist	ory
Player, Team	Seasons
	1000 71

	00000113
Claude Humphrey, Atl	1968-71
Reggie White, Phi	.1985-88
Derrick Thomas, KC	.1989-92
Dwight Freeney, Ind	

DEFENSIVE NOTES

★ SACK ATTACK 🛧

In 2024 the Cowboys have 34 sacks, tied for ninth in the NFL. despite missing all four of their top defensive ends from Weeks 5-9 (Micah Parsons, DeMarcus Lawrence, Marshawn Kneeland and Sam Williams).

Against the N.Y. Giants on Thanksgiving Day, Dallas tied a season-high with six sacks. Since 2021, Dallas is tied with the Philadelphia Eagles for the most games in the NFL with five-ormore sacks:

Most Games	with	5.0-Plus	Sacks -	NFL 2021-24

Team	Games	I Team	Games
Dallas		N.Y. Jets	
Philadelphia	14	LA Chargers	11
Kansas City	12	Minnesota	11

Below are all of Dallas' 2024 sacks broken down by player:

Dallas Cowboys Sack Leaders - 2024 Sacks Player Player Sacks Micah Parsons6.5 Donovan Wilson2.0 DeMarvion Overshown 5.0 Josh Butler1.0 Carl Lawson4.0 Linval Joseph1.0 KJ Henry1.0 Damone Clark0.5 Osa Odighizuwa......3.0 Mazi Smith0.5

\star D-MO'S SHOW \star

Tyrus Wheat0.5

DeMarcus Lawrence3.0 Chauncey Golston.....2.0

Second-year linebacker DeMarvion Overshown, who missed all of his rookie campaign in 2023 with a knee injury, has jumped off the screen with his athleticism and speed.

Overshown ranks second with 5.0 sacks in 2024, the second-most sacks by a Cowboys player in his first 11 career games since 1982 behind Parsons:

Most Sacks in First 12 Career Games - Cowboys History				
Player	Sacks	Player	Sacks	
Micah Parsons	10.0	Bill Bates	4.0	
DeMarvion Overshow	vn 5.0	Jay Ratliff	4.0	
DeMarcus Ware	4.0	Dimitrius Under		

Against the N.Y. Giants on Thanksgiving Day, Overshown recorded a pick-six and a fumble recovery, becoming the first Cowboys player since Roy Williams (at Was, 12/2/02) to achieve the feat, and the fifth Cowboy overall:

Cowboys Players with Pick-Six, Fum. Rec. in Same Game				
Player	Date, Opp			
DeMarvion Overshown	vs. NYG, 11/28/24	1	1	
Roy Williams	at Was, 12/29/02	1	1	
Deion Sanders		1	1	
Kevin Smith	at NYJ, 12/18/93	1	1	
Jim Jeffcoat	vs. NYĠ, 11/2/87	1	1	



THIRD-AND-I GOT THIS 🛧

In 2024 under Defensive Coordinator Mike Zimmer, the Cowboys are allowing their opponents to convert 34.2% of third downs, sixth in the NFL:

Opponent Third Down Conversion Percentage - NFL 2024

Team	3DAtt	3DConv.	3DPct
Detroit	139	44	31.7%
LA Chargers	162	54	33.3%
Philadelphia	144	48	33.3%
Pittsburgh	141	48	34.0%
Chicago		52	34.2%
Dallas		50	34.2%
Miami	142	49	34.5%
Tennessee	147	51	34.7%

Below is a breakdown of the Cowboys opponent third down conversions by distance in 2024:

Cow	4		
3rd & Short	3rd & Med	3rd & Long	3rd & 10+
(<4 Yds)	(4-6 Yds)	(>6 Yds)	
26-40 (65.0%)	16-37 (43.2%)	8-69 (11.6%)	2-35 (5.7%)
Rank: 29th	Rank: 14th	Rank: 1st	Rank: 4th

TAKEAWAYS IN BUNCHES ★

The Cowboys led the NFL in takeaways in both 2021 (34) and 2022 (33), becoming the first team to lead the NFL in takeaways in back-to-back seasons since the Pittsburgh Steelers from 1972-74 (three straight seasons).

Since 2021, the Cowboys rank second in the NFL with 107 takeaways:

Takeaways in the NFL - 2021-24

Team	INT	FR	Takeaways
Buffalo		44	111
Dallas		39	107
Houston	63	37	100

Dallas struggled to force takeaways in the first half of 2024, ranking 23rd in the NFL with eight takeaways through 10 weeks of the season. However, in the last three games, the Cowboys have six takeaways, tied with Denver and Houston for the second-most takeaways since Week 11.

★ BALL HAWKING ★

Since Dallas came off its bye in Week 8 at San Francisco, the Cowboys rank second in the NFL with 13 "ball hawking" plays. which combine pass breakups, interceptions, forced fumbles and fumble recoveries:

Ball Hawking Plays - NFL 2024, Weeks 8-13

TeamINTDetroit4Dallas2Pittsburgh1	PBU	FR	FF	BH Plays
	11	0	0	15
	9	1	1	13
	9	1	1	12

HEAVY HITTER

Donovan Wilson, known for his physical style of play, has re-corded 2.0 sacks in 2024, tied for fourth among NFL defensive backs. Wilson has 10.5 career sacks, fourth-most all-time by a Cowboys defensive back:

Most Career Sacks by Cowboys Defensive Back

	Since	1982	
Player		Player	Sacks
Bill Bates	18.0	Donovan Wilson	10.5
Orlando Scandrick	11.5	Jourdan Lewis	8.5
Darren Woodson	11.0	Michael Downs	8.0

SPECIAL TEAMS NOTES



Field Goals (T-1st)

Field Goal Percentage (8th)

Kicking Points (1st)

BUTTER AUBREY ★

Brandon Aubrey, who spent his collegiate athletic career as a soccer player at Notre Dame, led the NFL in field goals made (36 franchise record) in his first NFL season. After Aubrey made a game-winning field goal at the LA Chargers in 2023, Dak Prescott called Aubrey "Butter Aubrey" in reference to his historic start and how he played "as smooth as butter."

Aubrey made his first 35 field goal attempts in 2023, an NFL record for field goals made without a miss to start a career.

Aubrey has made 27-of-32 field goal attempts in 2024 - tied for the third-most made field goals in the NFL this season:

Most Field Goals Made - NFL 2024

Player, Team	FGM	FGA
Chris Boswell, Pit	34	37
Ka'imi Fairbairn, Hou	31	37
Brandon Aubrey, Dal	27	32
Austin Seibert, Was		30
Cameron Dicker, LAC	27	29

★ LONG BALL BRANDON

Brandon Aubrey has made 10 field goals from 50-plus yards in 2024, tied second-most in the NFL and tied for third in single-season NFL history. Before missing the first 50-plus yarder of his career at the N.Y. Giants (9/26), Aubrey made the most field goals from 50-or-more yards (16) to start a career in NFL history. Aubrey's 20 makes from 50-plus yards are the second-most 50-yard makes in Cowboys history:

Most 50-Yard Field Goals Made in a Career - Cowboys History

	50+ Y	dFG
Player, Season	FGM	FGA
Dan Bailey, 2011-17	27	40
Brandon Aubrey, 2023-24		21
Brett Maher, 2018-22		26

Against Baltimore (9/22) Aubrey nailed a 65-yard field goal. the longest made field goal in franchise history and the second-longest in NFL history:

Longest Field Goals - NFL History					
Player, Team	Opp, Date	FG Length			
Justin Tucker, Bal	@Det, 9/26/21	66			
Brandon Aubrey, Dal	Bal, 9/22/24	65			
Matt Prater, Den	Ten, 12/8/13	64			

Aubrey has three field goals from 60-plus yards in his career, becoming the fourth kicker in NFL history with three-or-more field goals from 60-plus yards:

Kickers with Multiple 60-Yard Field Goals - NFL History

Player	60YdFGs	Player 60YdFGs		
Brett Maher	4	Harrison Butker2		
Matt Prater		Jake Elliott2		
Greg Zuerlein	3	Sebastian Janikowski2		
Brandon Aubrey	3	Justin Tucker2		

★ POINT PERSON ★

Along with precision, Brandon Aubrey racked up points thanks to touchdowns from all three phases. Aubrey's 157 kicking points led the league in 2023, set a franchise record and were the most points scored in a player's first season in NFL history. In 2024, Aubrey is tied for fifth in the league with 102 points scored:

Kicking Points - NFL 2024

Player, Team Pts Chris Boswell, Pit	Player, Team Pts Brandon Aubrey, Dal102
Chris Boswell, Pit	Cameron Dicker, LAC102 Jake Bates, Det101

Aubrey has 259 career kicking points, second-most through a player's first 29 career games in NFL history:

Points Scored in First 29 Career Games - NFL History				
	FGA	FG%	PAT	Pts
Harrison Butker, 2017-18 62	69	89.9%	93	279
Brandon Aubrey, 2023-24 63	70	90.0%	70	259
Younghoe Koo, 2017-21 66	74	89.2%	59	257

ACCURATE AUBREY ★

Aubrey's career 90.0 field goal percentage is the fourth-high-est field goal percentage in NFL history through 29 career games (min. 20 attempts):

Field Goal Percentage in First 29 Career Games - NFL His	tory
--	------

Player	FGM	FGA	FG%
Cameron Dicker, 2022-24	55	58	94.8%
Justin Tucker, 2012-13	59	64	92.2%
Blair Walsh, 2012-13		65	90.8%
Brandon Aubrey, 2023-24	63	70	90.0%
Chandler Catanzaro, 2014-15	554	60	90.0%

Aubrey has made 63-of-70 career field goal attempts in his career. His 63 made field goals are the second-most by an NFL player in their first 29 career games:

Most Field Goals Made In First 29 Career Games - NFL History Player, Seasons FGM FGA Younghoe Koo. 2017-20 74 66

Brandon Aubrey, 2023-2463	70	
Harrison Butker, 2017-1862	69	



Brandon Aubrey has made two field goals from 60-plus yards in 2024, the second player in NFL history to make multiple field goals from 60 yards out in the same season. Former Cowboy Brett Maher was the only other kicker to accomplish this feat in 2019.

SPECIAL TEAMS NOTES, CONT.

RETURN MEN

The Dallas Cowboys return team has flourished under the NFL's new kickoff rule in 2024. Dallas has returned 28 kickoffs, tied for second in the NFL, and is averaging 33.9 yards-per-return, first in the NFL:

Kickoff Return Average Leaders - NFL 2024

min. 10 kick returns					
Team	KR	KRYds	Avg.		
Dallas	28	949	33.9		
N.Y. Jets	22	676	30.7		
Houston	19	580	30.5		

KaVontae Turpin and Juanyeh Thomas both returned kickoffs for a touchdown at Washington (11/24). It was just the third time in the last 15 years - first time in Cowboys history - that a team had two kickoff return touchdowns in the same game:

Multiple Kick Retur	n TDs in Same Game	- Since 2010
Team	Game, Date	KRTD
Dallas Cowboys.	@WAS, 11/24/24	2
	vs. NE, 1/8/23	2
Seattle Seahawks	s vs. SD, 9/26/10	2

★ BLOCK PARTY ★

The Cowboys were one-of-three teams in the NFL in 2023 with three blocked kicks, joining Cleveland and Pittsburgh. In 2024 Dallas has blocked one extra point.

Since John "Bones" Fassel arrived as Dallas' special teams coordinator in 2020, the Cowboys 11 blocked kicks are tied for the league lead (punts, field goals and PATs):

Blocked Kicks - NFL 2020-24

Team	BIkPAT	BlkFG	BlkPunt	BlkKck	
Dallas	3	2	6	11	
Pittsburgh	2	4	5	11	
Cleveland	2	7	0	9	
Minnesota	2	4	3	9	

TURPIN TIME 🛧

Dallas Cowboys return man/wide receiver KaVontae Turpin has been one of the electric returners in the NFL with the new kickoff rule. Turpin averages 36.3 yards-per-kickoff return in 2024, best in the NFL:

Kickoff Return Average Leaders - NFL 2024

Player, Team	KR	KRYds	Avg. 36.3	TD
KaVontae Turpin, Dal Austin Ekeler, Was DeeJay Dallas, Ari	19	762 594 459	30.3 31.3 30.6	0 1

Turpin's 36.3 kickoff return average currently ranks first in a season in Cowboys history and second in NFL history:

Kickoff Return Average Leaders - NFL History min. 1.25 KR/game

Player, Team	GŬ	KR	KRYds	Avg.	TD
Travis Williams, GB 1967	14	18	739	41.1	4
KaVontae Turpin, Dal 2024	12	21	762	36.3	1
Jim Duncan, Bal 1970	14	20	707	35.4	1

Turpin returned a punt 60 yards for a touchdown in Week One at Cleveland (9/8) before returning a kickoff 99 yards for a touchdown at Washington (11/24). Turpin joined Kevin Williams as the only two players in Cowboys history to record a rushing touchdown, receiving touchdown, punt return touchdown and kick return touchdown in a career.





2024 DALLAS COWBOYS UNOFFICIAL DEPTH CHART

		OFFENSE	
88 CeeDee Lamb	83 Jalen Brooks		
<u>60 Tyler Guyton</u>	71 Chuma Edoga		
73 Tyler Smith	66 T.J. Bass		
<u>56 Cooper Beebe</u>	67 Brock Hoffman		
70 Zack Martin	66 T.J. Bass		
78 Terence Steele	71 Chuma Edoga	79 Matt Waletzko	
87 Jake Ferguson	86 Luke Schoonmaker	89 Brevyn Spann-Ford	85 Princeton Fant
3 Brandin Cooks	9 KaVontae Turpin		
1 Jalen Tolbert	81 Jonathan Mingo	<u>80 Ryan Flournoy</u>	
10 Cooper Rush	19 Trey Lance		
23 Rico Dowdle	15 Ezekiel Elliott	42 Deuce Vaughn	
40 Hunter Luepke			
		DEFENSE	
99 Chauncey Golston	94 Marshawn Kneeland	91 Tyrus Wheat	
58 Mazi Smith		- ,	
97 Osa Odighizuwa	92 Carlos Watkins		
11 Micah Parsons	55 Carl Lawson		
<u>35 Marist Liufau</u>	18 Damone Clark		
50 Eric Kendricks	41 Nick Vigil		
13 DeMarvion Overshown	57 Buddy Johnson		
7 Trevon Diggs	31 Josh Butler		
2 Jourdan Lewis	24 Israel Mukuamu		
26 DaRon Bland	29 C.J. Goodwin		
6 Donovan Wilson	24 Israel Mukuamu		
28 Malik Hooker	30 Juanyeh Thomas		
	S	PECIALISTS	
17 Brandon Aubrev			
•			
44 Trent Sieg			
•			
9 KaVontae Turpin	30 Juanyeh Thomas	23 Rico Dowdle	
9 KaVontae Turpin	42 Deuce Vaughn		
	PRONI	INCIATION GUIDE	
	duh-RON	Israel Mukuamu	M00-kwah-m
			oh-DIGGY-zoo de-MAR-vee-on over-SHOV
،dle	DOWD-ill		SKOON-mal
5			
			MAH-2
	60 Tyler Guyton 73 Tyler Smith 56 Cooper Beebe 70 Zack Martin 78 Terence Steele 87 Jake Ferguson 3 Brandin Cooks 1 Jalen Tolbert 10 Cooper Rush 23 Rico Dowdle 40 Hunter Luepke 99 Chauncey Golston 58 Mazi Smith 97 Osa Odighizuwa 11 Micah Parsons 35 Marist Liufau 50 Eric Kendricks 13 DeMarvion Overshown 7 Trevon Diggs 2 Jourdan Lewis 26 DaRon Bland 6 Donovan Wilson 28 Malik Hooker 17 Brandon Aubrey 5 Bryan Anger 9 KaVontae Turpin 9 KaVontae Turpin 9 KaVontae Turpin 9 KaVontae Turpin	60 Tyler Guyton 71 Chuma Edoga 73 Tyler Smith 66 T.J. Bass 56 Cooper Beebe 67 Brock Hoffman 70 Zack Martin 66 T.J. Bass 78 Terence Steele 71 Chuma Edoga 87 Jake Ferguson 86 Luke Schoonmaker 3 Brandin Cooks 9 KaVontae Turpin 1 Jalen Tolbert 81 Jonathan Mingo 10 Cooper Rush 19 Trey Lance 23 Rico Dowdle 15 Ezekiel Elliott 40 Hunter Luepke 92 Chalocey Golston 94 Marshawn Kneeland 58 Mazi Smith 93 Linval Joseph 97 Osa Odighizuwa 92 Carlos Watkins 11 Micah Parsons 55 Carl Lawson 35 Marist Liufau 18 Damone Clark 50 Eric Kendricks 41 Nick Vigil 13 DeMarvion Overshown 57 Buddy Johnson 7 Trevon Diggs 31 Josh Butler 2 Jourdan L	60 Tyler Guyton 71 Chuma Edoga 73 Tyler Smith 66 T.J. Bass 50 Cooper Beebe 67 Brock Hoffman 70 Zack Martin 66 T.J. Bass 78 Terence Steele 71 Chuma Edoga 79 Matt Waletzko 87 Jake Ferguson 86 Luke Schoonmaker 89 Brevryn Spann-Ford 3 Brandin Cooks 9 KaVontae Turpin 1 Jalen Tolbert 81 Jonathan Mingo 80 Ryan Flournoy 10 Cooper Rush 19 Trey Lance 23 Rico Dowdle 15 Ezekiel Elliott 42 Deuce Vaughn 40 Hunter Luepke 91 Chauncey Golston 94 Marshawn Kneeland 91 Tyrus Wheat 58 Mazi Smith 93 Linval Joseph 91 Tyrus Wheat 50 Carl Lawson 35 Sarit Liufau 18 Damone Clark 50 Eric Kendricks 41 Nick Vigil 13 DeMarvion Overshown 57 Buddy Johnson 7 Frevon Digg

COACHING STAFF

KaVontae Turpin kuh-VON-tay

Marist Liufau MARE-ist LEE-oo-FOW

Hunter Luepke LIP-key

HEAD COACH: Mike McCarthy ASSISTANTS: Jeff Blasko (Running Game Coordinator/Running Backs), Ramon Chinyoung (Asst. Offensive Line/Quality Control), Greg Ellis (Asst. Defensive Line/Quality Control), John Fassel (Special Teams Coordinator), Ryan Feder (Asst. Quarterbacks/Game Management), Cristian Garcia (Asst. Defensive Backs/Quality Control), Paul Guenther (Def. Run Game Coordinator), Evan Harrington (Offensive Assistant/Minority Fellowship), Al Harris (Asst. Head Coach/Defensive Backs), Chase Haslett (Pass Game Specialist), Cannon Matthews (Safeties), Scott McCurley (Linebackers), Harold Nash (Strength & Conditioning Coordinator), Robert Prince (Pass Game Coordinator/Wide Receivers), Justin Rudd (Coaching Operations Manager/Football Analytics), Brian Schottenheimer (Offensive Coordinator), Steve Shimko (Offensive Assistant/Quality Control), Eric Simonelli (Head Coach Assistant/Quality Control), Cedric Smith (Assistant Strength & Conditioning), Kendall Smith (Assistant Strength & Conditioning), Mike Solari (Offensive Line), Rayna Stewart (Assistant Special Teams), Darian Thompson (Asst. Linebackers/Quality Control), Scott Tolzien (Quarterbacks), Lunda Wells (Tight Ends), Jeff Zgonina (Defensive Line), Mike Zimmer (Defensive Coordinator).

2024 DALLAS COWBOYS ALPHABETICAL ROSTER

0.	NAME	POS	HT	WT	DOB	EXP	COLLEGE	HOMETOWN
	Anger, Bryan	Р	6-3	214	10/6/1988	13	California	Camarillo, Calif.
	Aubrey, Brandon	K	6-3	208	3/14/1995	2	Notre Dame	St. Louis, Mo.
	Bass, T.J.	G	6-4	315	3/31/1999	2	Oregon Kanaga Stata	Deming, Wash.
	Beebe, Cooper Bland, DaRon	G/C CB	6-3 6-2	322 202	5/19/2001 7/12/1999	R 3	Kansas State Fresno State	Kansas City, Kansas Modesto, Calif.
_	Brooks, Jalen	WR	6-1	202	5/7/2000	2	South Carolina	Harrisburg, N.C.
	Butler, Josh	CB	6-0	186	11/25/1996	1	Michigan State	Mesquite, Texas
	Clark, Damone	LB	6-2	245	6/28/2000	3	Louisiana State	Baton Rouge, La.
	Cooks, Brandin	ŴŔ	5-10	193	9/25/1993	11	Oregon State	Stockton, Calif.
	Diggs, Trevon	CB	6-1	204	9/20/1998	5	Alabama	Gaithersburg, Md.
	Dowdle, Rico	RB	5-11	218	6/14/1998	5	South Carolina	Asheville, N.C.
	Edoga, Chuma	OL	6-4	315	5/25/1997	6	Southern California	Atlanta, Ga.
	Elliott, Ezekiel	RB	6-0	226	7/22/1995	9	Ohio State	St. Louis, Mo.
	Fant, Princeton	TE	6-2	250	3/11/1999	1	Tennessee	Nashville, Tenn.
	Ferguson, Jake	TE	6-5	252	1/18/1999	3	Wisconsin	Madison, Wisc.
	Flournoy, Ryan	WR	6-1	202	10/27/1999	R	Southeast Missouri State	Hazelcrest, III.
	Golston, Chauncey	DE	6-5	285	2/10/1998	4 9	lowa California (PA)	Detroit, Mich.
	Goodwin, C.J. Guyton, Tyler	CB T	6-3 6-7	195 322	2/4/1990 6/11/2002	R	Oklahoma	Wheeling, W.V. Austin, TX
	Hoffman, Brock	Ċ	6-4	322	7/2/1999	к 2	Virginia Tech	Statesville, N.C.
	Hooker, Malik	CS	6-1	215	4/2/1999	8	Ohio State	New Castle, Pa.
	Johnson, Buddy	LB	6-2	240	2/27/1999	2	Texas A&M	Dallas, TX
	Joseph. Linval	NT	6-4	329	10/10/1988	15	East Carolina	Christiansted, U.S. Virgin Islands
	Kendricks, Eric	LB	6-0	232	2/29/1992	10	UCLA	Fresno, Calif.
	Kneeland, Marshawn	DE	6-3	267	7/8/2001	R	Western Michigan	Grand Rapids, Mich.
	Lamb, CeeDee	WR	6-2	197	4/8/1999	5	Oklahoma	Richmond, Texas
	Lance, Trey	QB	6-4	226	5/9/2000	4	North Dakota State	Marshall, Minn.
	Lawson, Carl	DE	6-2	265	6/29/1995	8	Auburn	Alpharetta, GA
	Lewis, Jourdan	CB	5-10	190	8/31/1995	8	Michigan	Detroit Mich.
	Liufau, Marist	LB	6-2	234	2/9/2001	R	Notre Dame	Kalihi, Hawaii
	Luepke, Hunter	FB	6-1	245	2/28/2000	2	North Dakota State	Spencer, Wisc.
	Martin, Zack	G	6-4	315	11/20/1990	11	Notre Dame	Indianapolis, Ind.
	Mingo, Jonathan	WR	6-2	220	4/20/2001	2	Mississippi	Brandon, Miss.
	Mukuamu, Israel	S	6-4	215	11/28/1999	4	South Carolina	Charlotte, N.C.
	Odighizuwa, Osa	DT	6-2	294	8/13/1998	4	UCLA	Dayton, Ohio
	Overshown, DeMarvion	LB	6-3	230	8/13/2000	2 4	Texas Dopp State	Arp, Texas
	Parsons, Micah Rush, Cooper	DE QB	6-3 6-3	250 224	5/26/1999 11/21/1993	4	Penn State Central Michigan	Harrisburg, Pa. Charlotte, Mich.
	Schoonmaker, Luke	TE	6-5	255	9/28/1998	2	Michigan	Hamden, Conn,
	Sieg, Trent	LS	6-3	233	5/19/1995	7	Colorado State	Eaton, Colo.
	Smith, Mazi	DT	6-3	328	6/16/2001	2	Michigan	Grand Rapids, Mich.
	Smith, Tyler	G/T	6-5	320	4/3/2001	3	Tulsa	Fort Worth, Texas
	Spann-Ford, Brevyn	TE	6-6	260	12/27/1999	Ř	Minnesota	St. Cloud, Minn.
	Steele, Terence	Т	6-6	320	6/4/1997	5	Texas Tech	Cibolo, Texas
	Thomas, Juanyeh	S	6-1	215	6/24/2000	2	Georgia Tech	Niceville, Fla.
	Tolbert, Jalen	WR	6-1	200	2/27/1999	3	South Alabama	Mobile, Ala.
	Turpin, KaVontae	WR	5-7	155	8/2/1996	3	TCU	Monroe, La.
	Vaughn, Deuce	RB	5-5	180	11/2/2001	2	Kansas State	Round Rock, Texas
	Vigil, Nick	LB	6-2	230	8/20/1993	9	Utah State	Plain City, Utah
	Waletzko, Matt	T	6-8	320	12/15/1999	3	North Dakota	Cold Spring, Minn.
	Watkins, Carlos	DT	6-3	305	12/5/1993	8	Clemson	Mooresboro, N.C.
	Wheat, Tyrus	DE	6-2	263	12/8/1999	2	Mississippi State	Amite, La.
	Wilson, Donovan	S	6-0	205	2/21/1995	6	Texas A&M	Shreveport, La.
ACTI	ICE SQUAD				=			
	Ball, Josh	T	6-8	320	5/15/1998	4	Marshall	Fredericksburg, Va.
	Booth, Andrew	CB	6-0	200	9/28/2000	3	Clemson	Lawrenceville, Ga.
	Cook, Dalvin	RB	5-10	210	8/10/1995	8	Florida State	Opa-locka, FL
	Cropper, Jalen	WR	5-11	180 200	5/3/2001	1	Fresno State	Parlier, Calif.
	Dalton, Jalen	DT RB	<u>6-6</u> 5-10	300	8/4/1997 11/26/1998	4	North Carolina Florida	Clemmons, N.C.
	Davis, Malik Daxon, Denzel	DT	5-10 6-2	205 304	3/27/1998	2 R	Illinois	Tamp, Fla. Nassau, Bahamas
	Grier, Will	QB	6-2 6-1	304 215	4/3/1995	к 5	West Virginia	Charlotte, N.C.
	Hall, Kemon	CB	5-11	190	6/2/1997	2	North Texas	Calhoun City, Miss.
	Harmon, Kelvin	WR	6-2	215	12/15/1996	3	North Carolina State	Palmyra, N.J.
	Harris, Darius	LB	6-2	238	1/17/1996	5	Middle Tennessee	Horn Lake, Miss.
	Mogensen, Brock	LB	6-2	234	2/9/2001	Ř	South Dakota	Farmington, Minn.
	Shepley, Dakoda	G	6-4	290	12/27/1994	3	British Columbia	Windsor, Ontario
	Vilain, Luiji	DE	6-4	250	3/10/1998	3	Wake Forest	Ottawa, Ontario, Canada
	Williams, Seth	WR	6-4	211	4/10/2000	2	Auburn	Cottondale, Ala.
ERV	/E/INJURED							
	Bell, Markquese	S	6-2	218	12/31/1999	3	Florida A&M	Bridgeton, N.J.
	Bostick, Earl	T	6-6	315	12/31/1998	1	Kansas	Barnwell, S.C.
	Carson, Caelen	ĊB	6-0	193	3/3/2002	Ŕ	Wake Forest	Waldorf, Maryland
	Lawrence, DeMarcus	DE	6-3	254	4/28/1992	11	Boise State	Aiken, S.C.
	Oruwariye, Amani	CB	6-2	202	2/9/1996	5	Penn State	Tampa, Fla.
	Prescott, Dak	QB	6-2	228	7/29/1993	9	Mississippi State	Haughton, La.
	Richards, Asim	Ť	6-4	315	10/2/2000	2	North Carolina	Philadelphia, Pa.
	Stephens, John	TE	6-6	245	9/23/1999	2	Louisiana-Lafayette	Logansport, LA.
	Thomas, Nate	G/T	6-5	332	8/22/2001	R	Louisiana	New Orleans, La.
	Williams, Sam	DE	6-4	262	3/31/1999	3	Mississippi	Montgomery, Ala.

2024 DALLAS COWBOYS NUMERICAL ROSTER

10.	NAME	POS	HT	WT	AGE	EXP	COLLEGE	HOW ACQ
	Jalen Tolbert	WR	6-1	200	25	3	South Alabama	D3-'22
	Jourdan Lewis	CB	5-10	190	29	8	Michigan	D3-'17
	Brandin Cooks Bryan Anger	WR P	5-10 6-3	193 214	31 36	11 13	Oregon State California	T(Hou)-'23 FA-'21
	Donovan Wilson	г S	6-0	205	29	6	Texas A&M	D6-'19
	Trevon Diggs	CB	6-1	203	26	5	Alabama	D2-'20
	KaVontae Turpin	ŴŔ	5-7	155	28	3 3	TCU	UDFA-'22
)	Cooper Rush	QB	6-3	224	31	7	Central Michigan	FA-'20
	Micah Parsons	DE	6-3	250	25	4	Penn State	D1-'21
3	DeMarvion Overshown	LB	6-3	230	24	2	Texas	D3-'23
5	Ezekiel Elliott	RB	6-0	226	29	9	Ohio State	FA-'24
7	Brandon Aubrey	K	6-3	208	29	2	Notre Dame	FA-'23
8	Damone Clark	LB	6-2	245	24	3	Louisiana State	D5c-'22
	Trey Lance	QB	6-4	226	24	4	North Dakota State	T(SF)-'23
	Rico Dowdle Israel Mukuamu	<u></u>	<u>5-11</u> 6-4	<u>218</u> 215	<u>26</u> 25	5	South Carolina South Carolina	UDFA-'20 D6b-'21
	DaRon Bland	CB	6-4 6-2	215	25	4	Fresno State	D5b-'22
	Malik Hooker	S	6-1	202	23	8	Ohio State	FA-'21
	C.J. Goodwin	CB	6-3	195	34	9	California (PA)	PS(Cin)-'18
	Juanyeh Thomas	S	6-1	215	24	2	Georgia Tech	UDFA-'22
	Josh Butler	CB	6-0	186	28	1	Michigan State	FA-'23
	Marist Liufau	LB	6-2	234	23	R	Notre Dame	D3b-'24
	Hunter Luepke	FB	6-1	245	24	2	North Dakota State	UDFA-'23
	Nick Vigil	LB	6-2	230	31	9	Utah State	FA-'24
	Deuce Vaughn	RB	5-5	180	23	2	Kansas State	D6b-'23
	Trent Sieg	LS	6-3	240	29	7	Colorado State	FA-'23
	Eric Kendricks	LB	6-0	232	32	10	UCLA	FA-'24
	Carl Lawson Cooper Beebe	DE	6-2	265	29	8	Auburn	FA-'24
	Cooper Beebe Buddy Johnson	G/C LB	6-3 6-2	322 240	23 25	R 2	Kansas State Texas A&M	D3a-'24 FA '23
	Mazi Smith	DT	6-2	328	25	2	Michigan	D1-'23
	Tyler Guyton	Т	6-7	320	23	Ŕ	Oklahoma	D1-23
	T.J. Bass	Ġ	6-4	315	25	2	Oregon	UDFA-'23
	Brock Hoffman	č	6-4	315	25	2	Virginia Tech	FA-'22
	Zack Martin	G	6-4	315	34	11	Notre Dame	D1-'14
	Chuma Edoga	OL	6-4	315	27	6	Southern California	UFA(Atl)-'23
	Tyler Smith	G/T	6-5	320	23	3	Tulsa	D1-'22
	Terence Steele	Т	6-6	320	27	5	Texas Tech	UDFA-'20
	Matt Waletzko	Т	6-8	320	24	3	North Dakota	D5a-'22
	Ryan Flournoy	WR	6-1	202	25	R	Southeast Missouri State	D6-'24
	Jonathan Mingo	WR	6-2	220	23	2	Mississippi	T(Car)-'24
	Jalen Brooks	WR	6-1	203	24	2	South Carolina	
	Princeton Fant Luke Schoonmaker	TE TE	6-2	250	25	1 2	Tennessee	UDFA-'23
	Jake Ferguson	TE	6-5 6-5	255 252	26 25	2	Michigan Wisconsin	D2-'23 D4-'22
	CeeDee Lamb	WR	6-2	197	25	5	Oklahoma	D1-20
	Brevyn Spann-Ford	TE	6-6	260	24	R	Minnesota	UDFA-'24
	Tyrus Wheat	DE	6-2	263	24	2	Mississippi State	UDFA-'23
	Carlos Watkins	DT	6-3	305	30	8	Clemson	(PS)WAS-'24
	Linval Joseph	NT	6-4	329	36	15	East Carolina	ÈA-'24
	Marshawn Kneeland	DE	6-3	267	23	R	Western Michigan	D2-'24
	Osa Odighizuwa	DT	6-2	294	26	4	UCLA	D3a-'21
	Chauncey Golston	DE	6-5	285	26	4	lowa	D3b-'21
ACTIC	E SQUAD							
	Seth Williams	WR	6-4	211	24	2	Auburn	FA-'24
	Will Grier	QB	6-1	215	29	5	West Virginia	FA-'24
	Jalen Cropper	WR	5-11	180	23	1	Fresno State	UDFA-'23
	Dalvin Cook	RB	5-10	210	29	8	Florida State	FA-'24
	Andrew Booth	CB	6-0	200	24	3	Clemson	T(MIN)-'24
	Malik Davis	RB	5-10	205	26	2	Florida	UDFA-'22
	Kemon Hall	CB	5-11	190	27	2	North Texas	W(SF)-'24
	Darius Harris	LB	6-2	238	28	5	Middle Tennessee	FA-'24
	Luiji Vilain Brock Mogensen	DE LB	6-4 6-2	250	26	3 D	Wake Forest	FA-'24
	Brock Mogensen Dakoda Shepley	LB	<u>6-2</u> 6-4	<u>234</u> 290	23 29	R 3	South Dakota British Columbia	UDFA-'24 FA-'23
	Jalen Dalton	DT	6-4 6-6	290 300	29 27	3 4	North Carolina	FA-23 FA-'24
	Josh Ball	Т	6-8	300	26	4	Marshall	D4b-'21
	Kelvin Harmon	ŴR	6-2	215	20	3	North Carolina State	FA-'24
	Denzel Daxon	DT	6-2	304	25	Ř	Illinois	UDFA-'24
CEDVE	/INJURED				-			
JERVE,	Dak Prescott	QB	6-2	228	31	9	Mississippi State	D4b-'16
	Markguese Bell	ЦВ S	6-2 6-2	220	24	3	Florida A&M	UDFA-'22
	Caelen Carson	CB	6-0	193	24	R	Wake Forest	D5-'24
	Amani Oruwariye	CB	6-2	202	28	5	Penn State	FA-'24
	Sam Williams	DE	6-4	262	25	3	Mississippi	D2-'22
	Nate Thomas	G/T	6-5	332	23	R	Louisiana	D7a-'24
	Earl Bostick	T	6-6	315	25	1	Kansas	UDFA-'23
	Asim Richards	Ť	6-4	315	24	2	North Carolina	D5-'23
	John Stephens	TE	6-6	245	25	2	Louisiana-Lafayette	UDFA-'23

2024 DALLAS COWBOYS POSITIONAL ROSTER

	NAME	POS.	HT.	WT.	AGE	EXP.	COLLEGE	HOW ACQ.
				QUARTE	RBACKS (2)			
)	Cooper Rush	QB	6-3	224	31	7	Central Michigan	FA-'20
)	Trey Lance	QB	6-4	226	24	4	North Dakota State	T(SF)-'23
				RUNNIN	G BACKS (4)			
	Ezekiel Elliott	RB	6-0	226	29	9	Ohio State	FA-'24
	Rico Dowdle	RB	5-11	218	26	5	South Carolina	UDFA-'20
)	Hunter Luepke	FB	6-1	245	24	2	North Dakota State	UDFA-'23
)	Deuce Vaughn	RB	5-5	180	23	2	Kansas State	D6b-'23
					CEIVERS (7)			
	Jalen Tolbert	WR	6-1	200	25	3	South Alabama	D3-'22
	Brandin Cooks	WR	5-10	193	31	11	Oregon State	T(Hou)-'23
	KaVontae Turpin	WR	5-7	155	28	3	TCU	UDFA-'22
	Ryan Flournoy	WR	6-1	202	25	R	Southeast Missouri State	D6-'24
	Jonathan Mingo	WR	6-2	220	23	2	Mississippi	T(Car)-'24
	Jalen Brooks	WR	6-1	203	24	2	South Carolina	D7-'23
	CeeDee Lamb	WR	6-2	197	25	5	Oklahoma	D1-20
					FENDS (4)			2.20
	Princeton Fant	TE	6-2	250	25	1	Topposses	UDFA-'23
	Luke Schoonmaker	TE	6-2	250	25	2	Tennessee Michigan	D2-'23
		TE	6-5 6-5	255	26	2	Wisconsin	D2-23 D4-'22
, I	Jake Ferguson	TE	6-5 6-6	252	25	R	Minnesota	UDFA-'24
	Brevyn Spann-Ford	16	0-0			N	WIIIIIIESOLA	UDFA- 24
		2 (2			IVE LINE (9)			
)	Cooper Beebe	G/C	6-3	322	23	R	Kansas State	D3a-'24
)	Tyler Guyton	Т	6-7	322	22	R	Oklahoma	D1-'24
1	T.J. Bass	G	6-4	315	25	2	Oregon	UDFA-'23
	Brock Hoffman	C	6-4	315	25	2	Virginia Tech	FA-'22
	Zack Martin	G	6-4	315	34	11	Notre Dame	D1-'14
	Chuma Edoga	0L	6-4	315	27	6	Southern California	UFA(Atl)-'23
	Tyler Smith	G/T	6-5	320	23	3	Tulsa	D1-'22
	Terence Steele	T	6-6	320	27	5	Texas Tech	UDFA-'20
	Matt Waletzko	Т	6-8	320	24	3	North Dakota	D5a-'22
					IVE LINE (9)			
	Micah Parsons	DE	6-3	250	25	4	Penn State	D1-'21
	Carl Lawson	DE	6-2	265	29	8	Auburn	FA-'24
	Mazi Smith	DT	6-3	328	23	2	Michigan	D1-'23
	Tyrus Wheat	DE	6-2	263	24	2	Mississippi State	UDFA-'23
	Carlos Watkins	DT	6-3	305	30	8	Clemson	(PS)WAS-'24
	Linval Joseph	NT	6-4	329	36	15	East Carolina	FA-'24
	Marshawn Kneeland	DE	6-3	267	23	R	Western Michigan	D2-'24
	Osa Odighizuwa	DT	6-2	294	26	4	UCLA	D3a-'21
	Chauncey Golston	DE	6-5	285	26	4	lowa	D3b-'21
ĺ				LINEB	ACKERS (6)			
	DeMarvion Overshown	LB	6-3	230	24	2	Texas	D3-'23
	Damone Clark	LB	6-2	245	24	3	Louisiana State	D5c-'22
	Marist Liufau	LB	6-2	234	23	R	Notre Dame	D3b-'24
	Nick Vigil	LB	6-2	230	31	9	Utah State	FA-'24
	Eric Kendricks	LB	6-0	232	32	10	UCLA	FA-'24
	Buddy Johnson	LB	6-2	240	25	2	Texas A&M	FA '23
				DEFENSI	VE BACKS (9)			
	Jourdan Lewis	CB	5-10	190	29	8	Michigan	D3-'17
	Donovan Wilson	S	6-0	205	29	6	Texas A&M	D6-'19
	Trevon Diggs	CB	6-1	204	26	5	Alabama	D2-'20
	Israel Mukuamu	S	6-4	215	25	4	South Carolina	D6b-'21
	DaRon Bland	CB	6-2	202	25	3	Fresno State	D5b-'22
		S	6-1	215	28	8	Ohio State	FA-'21
	Malik Hooker		6-3	195	34	9	California (PA)	PS(Cin)-'18
	Malik Hooker C.J. Goodwin	CB						
	C.J. Goodwin	CB S			24	2	Georgia Tech	UDFA-'22
	C.J. Goodwin Juanyeh Thomas	CB S CB	6-1 6-0	215 186	24 28	2 1	Georgia Tech Michigan State	UDFA-'22 FA-'23
	C.J. Goodwin	S	6-1	215 186	28		Georgia Tech Michigan State	UDFA-'22 FA-'23
	C.J. Goodwin Juanyeh Thomas Josh Butler	S CB	6-1 6-0	215 186 SPECI	28 ALISTS (3)	1	Michigan State	FA-'23
	C.J. Goodwin Juanyeh Thomas	S	6-1	215 186	28			

HOW THE COWBOYS WERE BUILT/CONTRACT STATUS

YEAR	DRAFT PICKS (32)	FREE AGENTS (14)	COLLEGE FREE AGENTS (12)	TRADES/WAIVERS (3)	PRACTICE SQUAD (2)
2014	Z. Martin (1st) D. Lawrence (2nd) *				
2016	E. Elliott (1st) D. Prescott (4th) *				
2017	J. Lewis (3rd)				
2018					C. Goodwin (PS Cin -'18)
2019	D. Wilson (6th)				
2020	C. Lamb (1st) T. Diggs (2nd)	C. Rush (FA-'20)	R. Dowdle (UDFA-'20) T. Steele (UDFA-'20)		
2021	M. Parsons (1st) O. Odighizuwa (3rd-a) C. Golston (3rd-b) I. Mukuamu (6th-b)	B. Anger (FA-'21) M. Hooker (FA-'21)			
2022	T. Smith (1st) S. Williams (2nd) * J. Tolbert (3rd) J. Ferguson (4th) D. Bland (5th) D. Clark (5th) M. Waletzko (5th)	B. Hoffman (FA-'22)	M. Bell (UDFA-'22) * J. Thomas (UDFA-'22) K. Turpin (UDFA-'22)		
2023	M. Smith (1st) L. Schoonmaker (2nd) D. Overshown (3rd) A. Richards (5th) * D. Vaughn (6th) J. Brooks (7th)	B. Aubrey (FA-'23) J. Butler (FA-'23) C. Edoga (UFA Atl -'23) B. Johnson (FA '23) T. Sieg (FA-'23)	T. Bass (UDFA-'23) E. Bostick (UDFA-'23) * P. Fant (UDFA-'23) H. Luepke (UDFA-'23) J. Stephens (UDFA-'23) * T. Wheat (UDFA-'23)	B. Cooks (T Hou -'23) T. Lance (T SF -'23)	
2024	T. Guyton (1st) M. Kneeland (2nd) C. Beebe (3rd-a) M. Liufau (3rd-b) C. Carson (5th) * R. Flournoy (6th) N. Thomas (7th-a) *	L. Joseph (FA-'24) E. Kendricks (FA-'24) C. Lawson (FA-'24) A. Oruwariye (FA-'24) * N. Vigil (FA-'24)	B. Spann-Ford (UDFA-'24)	J. Mingo (T Car -'24)	C. Watkins (PS WAS-'24)

Key: * Reserve/Injured

		CONTRACT	STATUS		
PLAYER	SIGNED THROUGH	PLAYER	SIGNED THROUGH	PLAYER	SIGNED THROUGH
Bryan Anger	2024	Tyler Guyton		Dak Prescott *	202
Brandon Aubrey	2025	Brock Hoffman	2024	Asim Richards *	202
T.J. Bass		Malik Hooker		Cooper Rush	2024
Cooper Beebe	2027	Buddy Johnson	2025	Luke Schoonmaker	202
Markquese Bell *		Linval Joseph		Trent Sieg	2024
		Eric Kendricks	2024	Mazi Smith	
Earl Bostick *		Marshawn Kneeland	2027	Tyler Smith	
Jalen Brooks		CeeDee Lamb		Brevyn Spann-Ford	
Josh Butler		Trey Lance	2024	Terence Steele	
Caelen Carson *	2027	DeMarcus Lawrence *		John Stephens *	202
Damone Clark		Carl Lawson	2024	Juanyeh Thomas	
Brandin Cooks		Jourdan Lewis		Nate Thomas *	
Trevon Diggs		Marist Liufau		Jalen Tolbert	
		Hunter Luepke		KaVontae Turpin	
Chuma Edoga	2024	Zack Martin		Deuce Vaughn	
		Jonathan Mingo	2026	Nick Vigil	
Princeton Fant		Israel Mukuamu		Matt Waletzko	
		Osa Odighizuwa	2024	Carlos Watkins	
-		Amani Oruwariye *		Tyrus Wheat	
		DeMarvion Overshown		Sam Williams *	
•		Micah Parsons		Donovan Wilson	

2024 DALLAS COWBOYS CONTRACT ANALYSIS

	OFFENSE	2024	2025	2026	2027	2028	2029	2030
~	Lance, Trey		UFA					
BQ	Prescott, Dak (IR)*						UFA	
	Rush, Cooper		UFA					
	Dowdle, Rico		UFA					
RB	Elliott, Ezekiel		UFA					
2	Luepke, Hunter			RFA	UFA			
	Vaughn Deuce				UFA			
	Brooks, Jalen				UFA			
	Cooks, Brandin		UFA					
~	Flournoy, Ryan					UFA		
WR	Lamb, CeeDee						UFA	
>	Mingo, Jonathan				UFA			
	Tolbert, Jalen			UFA				
	Turpin, KaVontae		RFA	UFA				
	Fant, Princeton			ERFA	RFA	UFA		
	Ferguson, Jake			UFA				
μ	Schoonmaker, Luke				UFA			
	Spann-Ford, Brevyn				RFA	UFA		
	Stephens, John (IR)*			RFA	UFA			
	Bass, T.J.			RFA	UFA			
	Beebe, Cooper					UFA		
	Bostick, Earl (IR)*			ERFA	RFA	UFA		
	Edoga, Chuma		UFA					
	Guyton, Tyler					OPTION	UFA	
<u> </u>	Hoffman, Brock		ERFA	RFA	UFA			
0	Martin, Zack		UFA					
	Richards, Asim (IR-R)*				UFA			
	Smith, Tyler			OPTION	UFA			
	Steele, Terence						UFA	
	Thomas, Nate (IR)*					UFA		
	Waletzko, Matt			UFA				

	DEFENSE	2024	2025	2026	2027	2028	2029	2030
	Golston, Chauncey		UFA					
	Joseph, Linval		UFA					
DB LB DL	Kneeland, Marshawn					UFA		
	Lawrence, DeMarcus (IR-R)*		UFA					
	Lawson, Carl		UFA					
DB LB DL QSERTORING SOUTING SOUTING	Odighizuwa, Osa		UFA					
	Parsons, Micah		OPTION	UFA				
	Smith, Mazi				OPTION	UFA		
	Watkins, Carlos		UFA		Image: Second			
	Wheat, Tyrus		ERFA	RFA	UFA			
	Williams, Sam (IR)*			UFA				
	Clark, Damone			UFA				
	Johnson, Buddy			UFA				
B	Kendricks, Eric		UFA					
	Liufau, Marist					UFA		
	Overshown, DeMarvion				UFA			
	Vigil, Nick		UFA					
	Bell, Markquese (IR)*		RFA	UFA				
	Bland, DaRon			UFA				
DB LB DL HORITEOTOREE (11750) SISTER	Butler, Josh			ERFA	RFA	UFA		
	Carson, Caelen (IR)*					UFA		
	Diggs, Trevon						UFA	
ш	Goodwin, C.J.		UFA					
	Hooker, Malik				UFA			
	Lewis, Jourdan		UFA					
	Mukuamu, Israel		UFA					
	Oruwariye, Amani (IR)*		UFA					
	Thomas, Juanyeh		RFA	UFA				
	Wilson, Donovan			UFA				

	SPECIAL TEAMS	2024	2025	2026	2027	2028	2029	2030
	Anger, Bryan		UFA					
ST	Aubrey, Brandon			RFA	UFA			
5	Sieg, Trent		UFA					

Player is under contract for season

Player will be an exclusive rights free agent

Player will be an unrestricted free agent

Player will be a restricted free agent

Player has a club option available

WHEN BUILT AND WHEN THEY GOT TO THE COWBOYS

 1st Round (10)

 [16] Zack Martin (2014)

 [20] Brandin Cooks (2014-NO)

 [4] Ezekiel Elliott (2016)

 [15] Malik Hooker (2017-IND)

 [17] CeeDee Lamb (2020)

 [3] Trey Lance (2021-SF)

 [12] Micah Parsons (2021)

 [24] Tyler Smith (2022)
 [24] Tyler Smith (2022) [26] Mazi Smith (2023) [29] Tyler Guyton (2024)

- 2nd Round (10) [46] Linval Joseph (2010-NYG) [40] Linvar Josephi (2010-NYG)
 [34] DeMarcus Lawrence (2014)*
 [45] Eric Kendricks (2015-MIN)
 [41] Dalvin Cook (2017-MIN)^
 [51] Trevon Diggs (2020)
 [42] Andrew Booth (2022-MIN)^
 [56] Sam Williams (2022)* [39] Jonathan Mingo (2023-CAR)
 [58] Luke Schoonmaker (2023)
 [56] Marshawn Kneeland (2024)

Key: * Reserve/Injured, ^ Practice Squad

2014 (2) Zack Martin, Round 1 DeMarcus Lawrence, Round 2*

2016 (2) Ezekiel Elliott. Round 1 Dak Prescott, Round 4*

2017 (1) Jourdan Lewis, Round 3

2018 (1) C.J. Goodwin, Practice Squad (CIN)

2019 (1) Donovan Wilson, Round 6

2020 (5) CeeDee Lamb, Round 1 Trevon Diggs, Round 2 Rico Dowdle, UDFA Cooper Rush, FA Terence Steele, UDFA

2021 (7) Micah Parsons, Round 1 Chauncey Golston, Round 3 Osa Odighizuwa, Round 3 Josh Ball, Round 4^A Israel Mukuamu, Round 6 Bryan Anger, FA Malik Hooker, FA

2022 (12) Tyler Smith, Round 1 Sam Williams, Round 2* Jalen Tolbert, Round 3 Jake Ferguson, Round 4 DaRon Bland, Round 5 Damone Clark, Round 5 Matt Waletzko, Round 5 Markquese Bell, UDFA* Malik Davis, UDFA* Brock Hoffman, FA Juanyeh Thomas, UDFA Juanyeh Thomas, UDFA KaVontae Turpin, UDFA

 3rd Round (11)

 [70] Bryan Anger (2012-JAX)

 [87] Nick Vigil (2016-CIN)

 [92] Jourdan Lewis (2017)

 [92] Chuma Edoga (2019-NYJ)

 [100] Will Grier (2019-CAR)^

 [75] Osa Odighizuwa (2021)

 [84] Chauncey Golston (2021)

 [84] Jalen Tolbert (2022)

 [90] DeMarvion Overshown (2023)

 [73] Cooper Beebe (2024)
 [88] Jalen Tolbert (2022) [90] DeMarvion Overshow [73] Cooper Beebe (2024) [87] Marist Liufau (2024)

4th Round (6)

[135] Dak Prescott (2016)* [116] Carl Lawson (2017-CIN) [142] Carlos Watkins (2017-HOU) [138] Josh Ball (2021)^ [140] Buddy Johnson (2021-PIT) [129] Jake Ferguson (2022)

5th Round (6)

Amani Oruwariye (2019-DET)* [155] Matt Waletzko (2022) 167 DaRon Bland (2022) [176] Damone Clark (2022) [169] Asim Richards (2023)* [174] Caelen Carson (2024)*

6th Round (6) [206] Kelvin Harmon (2019-WAS)^A [213] Donovan Wilson (2019) [219] Seth Williams (2021-DEN)^A [227] Israel Mukuamu (2021) [212] Deuce Vaughn (2023) [216] Ryan Flournoy (2024)

WHEN THEY GOT TO THE COWBOYS

2023 (21) Mazi Smith, Round 1 Luke Schoonmaker, Round 2 DeMarvion Overshown, Round 3 Asim Richards, Round 5* Deuce Vaughn, Round 6 Jalen Brooks, Round 7 Jalen Brooks, Round 7 Brandon Aubrey, FA T.J. Bass, UDFA Earl Bostick, UDFA* Josh Butler, FA Brandin Cooks, Trades (HOU) Jalen Cropper, UDFA^ Chuma Edoga, UFA (ATL) Princeton Fant, UDFA Buddy Johnson, FA Trey Lance, Trades (SF) Hunter Luepke, UDFA Dakoda Shepley, FA^ Trent Sieg, FA Trent Sieg, FA John Stephens, UDFA* Tyrus Wheat, UDFA

<u>2024 (26)</u> Tyler Guyton, Round 1 Marshawn Kneeland, Round 2 Marshawn Kneeland, Round 2 Cooper Beebe, Round 3 Marist Liufau, Round 3 Caelen Carson, Round 5* Ryan Flournoy, Round 6 Nate Thomas, Round 7* Andrew Booth, Trades (MIN)^ Dalvin Cook, FA^ Jalen Dalton, FA^ Denzel Daxon, UDFA^ Will Grier, FA^ Kemon Hall, Waivers (SF)^ Kelvin Harmon. FA^ Kemon Hall, walver Kelvin Harmon, FA[^] Darius Harris, FA[^] Linval Joseph, FA Eric Kendricks, FA Carl Lawson, FA Jonathan Mingo, Trades (CAR) Brock Mogensen, UDFA[^] Brock Mogensen, UDFA^{...} Amani Oruwariye, FA* Brevyn Spann-Ford, UDFA Nick Vigil, FA Luiji Vilain, FA[^] Carlos Watkins, Practice Squad (WAS) Seth Williams, FA[^]

<u>7th Round (2)</u> [244] Jalen Brooks (2023) [233] Nate Thomas (2024)*

Undrafted (27)

C.J. Goodwin (2014-PIT) Cooper Rush (2017) Dakoda Shepley (2018)^A Trent Sieg (2018) Jalen Dalton (2019)^A Kemon Hall (2019)^A Darius Harris (2019)^ Rico Dowdle (2020) Terence Steele (2020) Markquese Bell (2022)* Malik Davis (2022)* Brock Hoffman (2022) Juanyeh Thomas (2022) KaVontae Turpin (2022) Luiji Vilain (2022)^A Brandon Aubrey (2023) Brandon Aubrey (2023) T.J. Bass (2023) Earl Bostick (2023)* Josh Butler (2023) Jalen Cropper (2023)^ Princeton Fant (2023) Hunter Luepke (2023) John Stephens (2023)* Tyrus Wheat (2023) Ponzel Davon (2024) Denzel Daxon (2024)^ Brock Mogensen (2024)^ Brevyn Spann-Ford (2024)

2024 TRANSACTIONS BY DATE

- Jan. 15......Signed Earl Bostick, Josh Butler, Jalen Cropper, Princeton Fant, Buddy Johnson, Durrell Johnson, Racey McMath and Sheldrick Redwine as Reserve/Future.
- Jan. 16..... Signed Dakoda Shepley as Reserve/Future.
- Jan. 17 Signed Martavis Bryant, Snoop Conner and Malik Davis as Reserve/Future.
- March 6..... Signed Carl Davis.
- March 14... Signed Jourdan Lewis and Trent Sieg.
- March 15... Signed C.J. Goodwin and Eric Kendricks.
- March 19...Signed Rico Dowdle.
- April 11..... Signed Chuma Edoga.
- April 16 Signed Royce Freeman.
- April 29 Signed Damien Wilson.
- April 30 Signed **Tyron Billy-Johnson**. May 8 Released **Martavis Bryant**.
- May 8....... Released Martavis Bryant. May 10...... Signed Cooper Beebee, Caelen Carson, Corey Crooms, Denzel Daxon, Josh DeBerry, Ryan Flournoy, Tyler Guyton, Alec
 - Holler, Cam Johnson, Emany Johnson, Jason Johnson, Marist Liufau, Brock Mogensen, Nathaniel Peat, Justin Rogers, Brevyn Spann-Ford, Nate Thomas, Byron Vaughns and Julius Wood.
- June 11 Signed Marshawn Kneeland.
- June 18.....Signed Gareon Conley and Willie Harvey.
- July 25 Placed Trevon Diggs on Active/PUP.
- July 27 Signed Deontay Burnett and Kelvin Harmon and released Gareon Conley.
- July 28 Acquired Kemon Hall off waivers from San Francisco.
- July 30 Trevon Diggs passed his physical and was removed from Active/PUP.
- Aug. 1 Signed Al-Quadin Muhammad and Shaka Toney and waived/injured Corey Crooms.
- Aug. 6 Waived Byron Vaughns, placed CeeDee Lamb on Reserve/Did Not Report, placed Sam Williams on Reserve/Injured and signed Darius Harris, Albert Huggins and Nick Vigil.
- Aug. 9 Traded Nahshon Wright to Minnesota for Andrew Booth.
- Aug. 14 Waived/Injured Shaka Toney and signed Cohl Cabral.
- Aug. 15 Released Carl Davis and acquired Jordan Phillips via trade from the N.Y. Giants.
- Aug. 18 Placed Earl Bostick on Reserve/Injured and signed Carl Lawson.
- Aug. 20 Released Sheldrick Redwine.
- Aug. 26 Waived Deontay Burnett, Cohl Cabral, Josh DeBerry, Willie Harvey, Alec Holler, Cam Johnson, Jason Johnson, Nathaniel Peat and Eric Scott. Waived/Injured David Durden, Viliami Fehoko and Durrell Johnson. Released Tyron Billy-Johnson, Albert Huggins and Damien Wilson. Signed CeeDee Lamb to a four-year contract extension.
- Aug. 27 Waived Josh Ball, Josh Butler, Snoop Conner, Jalen Cropper, Malik Davis, Denzel Daxon, Princeton Fant, Kemon Hall, Kelvin Harmon, Emany Johnson, Racey McMath, Brock Mogensen, Justin Rogers, Julius Wood. Released Royce Freeman, Darius Harris, Carl Lawson, Dakoda Shepley and Nick Vigil. Placed DaRon Bland on Reserve/Injured - Designated for Return and Nate Thomas on Reserve/Injured. Signed Linval Joseph. Signed CeeDee Lamb to a four-year contrract extension and placed him on Reserve/Exempt.
- Aug. 28 Signed Josh Ball, Josh Butler, Jalen Cropper, Malik Davis, Denzel Daxon, Princeton Fant, Kemon Hall, Darius Harris, Kelvin Harmon, Emany Johnson, Carl Lawson, Brock Mogensen, Dakoda Shepley and Nick Vigil to the practice squad. Released Al-Quadin Muhammad.
- Aug. 29 Signed Dalvin Cook, Amani Oruwariye and Phil Hoskins to the practice squad and placed Chuma Edoga on Reserve/Injured.
- Sept. 7 Activated CeeDee Lamb from Reserve/Exempt.
- Sept. 9 Signed **Dak Prescott** to a four-year contract extension.
- Sept. 18 Placed Jordan Phillips on Reserve/Injured and signed Carlos Watkins.
- Oct. 1 Placed **DeMarcus Lawrence** on Reserve/Injured and signed **KJ Henry**.
- Oct. 5 Placed Brandin Cooks on Reserve/Injured and signed Nick Vigil to the active roster.
- Oct. 9....... Placed Marshawn Kneeland on Reserve/Injured, signed Carl Lawson to the active roster and signed Luiji Vilain and Seth Williams to the practice squad. Placed DaRon Bland on Reserve/Designated to Return.
- Oct. 15 Released Phil Hoskins.
- Oct. 16 Signed Jalen Dalton to practice squad.
- Oct. 27 Placed John Stephens on Reserve/Injured and signed Amani Oruwariye to the active roster.
- Oct. 30 Placed Amani Oruwariye on Reserve/Injured and activated DaRon Bland from Reserve/Designated for Return.
- Nov. 5...... Acquired Jonathan Mingo in a trade with Carolina and released Andrew Booth and Jordan Phillips.
- Nov. 7...... Signed Andrew Booth to the practice squad.
- Nov. 12..... Signed Will Grier to the practice squad and released Emany Johnson.
- Nov. 18..... Placed Dak Prescott on Reserve/Injured and signed Josh Butler to the active roster from the practice squad.
- Nov. 23...... Placed Markquese Bell on Reserve/Injured, waived KJ Henry and activated Chuma Edoga and Marshawn Kneeland from Reserve/Designated To Return.
- Nov. 27..... Placed Caelen Carson and Asim Richards on Reserve/Injured, activated Brandin Cooks from Reserve/Designated To Return and signed Princeton Fant to the active roster from the practice squad.

2024 TRANSACTIONS BY PLAYER

BEEBEE, Cooper - G/C 5/10.....Signed BELL, Markquese - S 11/23......Placed on Reserve/Injured BILLY-JOHNSON, Tyron - WR 4/30.....Signed 8/26.....Released BOOTH, Andrew - CB 8/9.....Acquired via trade from Minnesota 11/5.....Released 11/7 Signed to practice squad BOSTICK, Ĕarl - T 1/15......Śigned as a Reserve/Future 8/18......Placed on Reserve/Injured **BRYANT, Martavis - WR** 1/17......Signed as a Reserve/Future 5/8.....Released **BURNETT, Deontay - WR** 7/27.....Signed 8/26......Waived BALL, Josh - T 8/27 Waived 8/28......Signed to practice squad BLAND, DaRon - CB 8/27......Placed on Reserve/Injured 10/9......Placed on Reserve/DTR 10/30.....Activated from Reserve/DTR BUTLER, Josh - CB 1/15.....Signed as a Reserve/Future 8/27......Waived 8/28......Signed to practice squad 11/18.....Signed to active roster CABRAL, Cohl - C 8/14.....Signed 8/26......Waived CARSON, Caelen - CB 5/10.....Signed 11/27 Placed on Reserve/Injured CONNER, Snoop - RB 1/17......Signed as a Reserve/Future 8/27......Waived **CONLEY, Gareon - CB** 6/18.....Signed 7/27.....Released COOK, Dalvin - RB 8/29......Signed top practice squad COOKS, Brandin - WR 10/5..... Placed on Reserve/Injured 11/27.....Activated from Reserve/DTR **CROOMS, Corey - WR** 5/10.....Śigned 8/1.....Waived/injured **CROPPER**, Jalen - WR 1/15.....Signed as a Reserve/Future 8/27......Waived 8/28......Signed to practice squad DALTON, Jalen - DT 10/16.....Signed to practice squad **DAVIS, Carl - DT** 3/6.....Signed 8/15.....Released DAVIS, Malik - RB 1/17......Signed as a Reserve/Future 8/27......Waived 8/28......Signed to practice squad DAXON, Denzel - DT 5/10.....Signed 8/27......Waived 8/28......Signed to practice squad DEBERRY, Josh- CB 5/10.....Śigned 8/26...... Waived **DIGGS**, Trevon - CB 7/25......Placed on Active/PUP 7/30.....Passed physical DOWDLE, Rico - RB 3/19......Signed DURDEN, David - WR 8/26...... Waived/Injured

EDOGA, Chuma - T 4/11......Signed 8/29......Placed on Reserve/Injured 11/23.....Activated from Reserve/DTR FANT, Princeton- TE 1/15.....Signed as a Reserve/Future 8/27......Waived 8/28......Signed to practice squad 11/27 Signed to active roster FEHOKO, Viliami - DE 8/26...... Waived/Injured FLOURNOY, Ryan - WR 5/10.....Signed FREEMAN, Royce - RB 4/16.....Signed 8/27.....Released GOODWIN, C.J.- CB 3/15.....Signed GRIER, Will - QB GUYTON, Tyler - T 5/10.......Signed to practice squad HALL, Kemon - CB 7/28......Acquired off waivers 8/27......Waived 8/28......Signed to practice squad HARRIS, Darius - LB 8/6.....Signed 8/27.....Released 8/28......Signed to practice squad HARMON, Kelvin - WR 7/27.....Śigned 8/27...... Waived 8/28......Signed to practice squad HARVEY, Willie - LB 6/18.....Signed 8/26......Waived HENRY, KJ - DE 10/1.....Signed 11/23 Waived HOLLER, Alec - TE 5/10.....Signed 8/26......Waived HOSKINS, Phil - DT 8/29......Śigned to practice squad 10/15.....Released HUGGINS, Albert - DT 8/6.....Signed 8/26.....Released JOHNSON, Buddy - LB 1/15...... Signed as a Reserve/Future JOHNSON, Cam - WR 5/10.....Signed 8/26...... Waived JOHNSON, Durrell - DE 1/15......Signed as a Reserve/Future 8/26......Waived/Injured JOHNSON, Emany - S 5/10.....Signed 8/27......Waived 8/28......Signed to practice squad 11/12.....Released JOHNSON, Jason - LB 5/10.....Signed 8/26...... Waived JOSEPH, Linval - NT 8/27.....Signed KENDRICKS, Eric- LB 3/15.....Signed KNEELAND, Marshawn - DE 6/11.....Signed 10/9......Placed on Reserve/Injured 11/23.....Activated from Reserve/DTR LAMB. CeeDee - WR 8/6.....Placed on Reserve/DNR 8/27......Placed on Reserve/Exempt 9/7.....Activated 8/26......Signed a four-year extension

LAWRENCE, DeMarcus - DE 10/1......Placed on Reserve/Injured LAWSON, Carl - DE 8/18......Śigned 8/27.....Released 8/28...... Signed to practice squad 10/9......Signed to active roster LEWIS, Jourdan - CB 3/14.....Signed LIUFAU, Marist - LB 5/10.....Signed McMATH, Racey - WR 1/15......Signed as a Reserve/Future 8/27......Waived MINGO, Jonathan - WR 11/5......Acquired via trade with Carolina MOGENSEN, Brock - LB 5/10.....Signed 8/27......Waived 8/28......Signed to practice squad MUHAMMAD, Al-Quadin - DE 8/1.....Signed 8/28......Released ORUWARIYE, Amani - CB 8/29......Signed to practice squad 10/27.....Signed to active roster 10/30.....Placed on Reserve/Injured PEAT, Nathaniel - RB 5/10.....Signed 8/26......Waived PHILLIPS, Jordan - DT 8/15.....Ácquired via trade from the N.Y. Giants 9/18..... Placed on Reserve/Injured 10/23..... Placed on Reserve/DTR 11/5..... Released PRESCOTT, Dak - QB 9/9......Signed a four-year extension 11/18.....Placed on Reserve/Injured **REDWINE, Sheldrick - S** 1/15......Signed as a Reserve/Future 8/20.....Released **RICHARDS**, Asim - T 11/27 Placed on Reserve/Injured **ROGERS, Justin - DT** 5/10.....Śigned 8/27......Waived SCOTT, Eric - CB 8/26......Waived SHEPLEY, Dakoda - G 1/16......Śigned as a Reserve/Future 8/27.....Released 8/28.....Signed to practice squad SIEG, Trent - LS 3/14.....Signed SPANN-FORD, Brevyn - TE 5/10.....Signed STEPHENS, John - TE 10/27.....Placed on Reserve/Injured THOMAS, Nate - T 5/10.....Signed 8/27......Placed on Reserve/Injured TONEY, Shaka - DE 8/1....Signed ..Waived/Injured 8/14..... VAUGHNS, Byron - LB 5/10.....Signed 8/6......Waived VIGIL, Nick - LB 8/6....Signed 8/27.....Released 8/28.....Signed to practice squad 10/5.....Signed to active roster VILAIN, Luiji - DE 10/9......Signed to practice squad WATKINS, Carlos - DT 9/18.....Signed WILLIAMS, Sam - DE 8/6.....Placed on Reserve/Injured

2024 TRANSACTIONS BY PLAYER, cont.

WILLIAMS, Seth - WR 10/9......Signed to practice squad WILSON, Damien - LB 4/29.....Signed 8/26.....Released WOOD, Julius - S 5/10.....Signed 8/27.....Waived WRIGHT, Nahshon - CB 8/9......Traded to Minnesota



2024 DALLAS COWBOYS STATISTICS

/ON 5, LOST 7						RUSHING	NO.	YDS	AVG	LONG	
8 W	33-17		veland		67,43		134	600	4.5	22	
(15 L	19-44)rleans		93,69		59 13	189 69	3.2 5.3	11 18	
22 L 26 W	25-28 20-15	Baltim at N V	iore 1. Giants		93,56 80,42		13	69 54	5.3 4.2	22	
26 W	20-15		sburgh		80,42 67,38		11	33	3.0	7	
//13 L	9-47	Detroi			93,64		9	23	2.6	6	
1/27 L	24-30		Francisc	0	71,52	D. Cook	8	20	2.5	4	
I/3 L	21-27	at Atla	anta		72,66	K. Turpin	6	16	2.7	11	
1/10 L	6-34		lelphia		93,64		4	14	3.5	11	
1/18 L	10-34	Houst			93,46		16 2	10 2	0.6 1.0	4 5	
1/24 W 1/28 W	34-26		shington		64,95 92,19		275	1,030	3.7	22	
1/28 W	27-20	N.Y. G	ants		92,19	OPPONENTS	364	1,030	4.9	45t	
024 TEAM STATISTICS				DAL	OPP				• • • • • •	1.0110	
IRST DOWNS				232	24		NO. 79	YD 88		LONG 65t	
Rushing Passing				60 141	10 11	J. Tolbert	39	45		48	
Penalty				31	10	J. Ferguson	43	36		27	
Third Down-Made/A	Att			56/158	50/14	R. Dowdle	32	19		22t	
Third Down Efficien				35.4%	34.2%	K. Turpin	25	32	8 13.1	64t	
Fourth Down-Made/	Átt			8/24	14/20	L. Schoonmaker	22	20		24	
Fourth Down Efficie	ncy			33.3%	70.09	J. Brooks	10	14		41	
OTAL NET YARDS				3,872	4,31	B. Cooks B. Spann-Ford	12 8	10 8		21t 18	
Avg. Per Game Total Plays				322.7 784	359.1 74		8 10	8		18	
Avg. Per Play				/84 4.9	/4	H. Luepke	10	10		24	
ET YARDS RUSHING				1,030	1,77	J. Mingo	2	1		8	
Avg. Per Game				85.8	147.0	R. Flournoy	4	4	4 11.0	15	
Total Rushes				275	364	D. Vaughn	3	1		8	
Avg. Per Rush				3.7	4.9	D. Cook	1		0 10.0	10	
ET YARDS PASSING				2,842	2,54	J. Thomas	1		4 4.0 0 0.0	4	
Avg. Per Game Sacked/Yards Lost				236.8 30/169	212.1 34/213	T. Smith C. Goodwin	1		0 0.0 0 0.0	0 0	
Gross Yards				30/169	2,75	TEAM	302	3,01		65t	
Attempts/Completi	ons			479/302	347/232	OPPONENTS	232	2,76		86t	
Pct. of Completion				63.0%	66.99						
Had Intercepted				11	9	INTERCEPTIONS	NO.	YDS	AVG	LONG	
UNTS/AVERAGE				43/47.7	46/46.	T. Diggs	2	1	0.5	1	
Net Punting Averag	е			40.6	42.0	D. Overshown	1	23	23.0	23t	
UNT RETURN/AVG. ICKOFF RETURN/AVG.				12/11.8 28/33.9	18/13.3 30/25.8	M. Hooker	1	21	21.0	21	
ICROFF REFURN/AVG.	;			28/33.9 9/8.4	30/25.0 11/10.0	C. Golston	1	18	18.0	18	
ENALTIES/YARDS				86/620	99/75	E. Kendricks	1	8	8.0	8	
UMBLES/BALL LOST				24/10	14/	I. Mukuamu	1	5	5.0	5	
OUCHDOWNS				24	3		l 1	0	0.0 0.0	0 0	
Rushing				4	2	TEAM	9	76	8.4	23t	
Passing				16	1	OPPONENTS	11	119	10.8	47	
Returns XTRA POINTS/ATTEMPTS				4 21/21	34/3						
WO POINT CONVERSION/A	IT.			1/3	1/:	PUNTING	NO. YDS	AVG	NET TB		LG
IELD GOALS/ATTEMPTS				27/32	23/2	B. Anger	43 2,052	47.7	40.6 3		62
VG. TIME OF POSSESSION				28:48	31:12	TEAM OPPONENTS	43 2,052 46 2,153	47.7 46.8	40.6 3 42.0 4		62 62
CORE BY PERIODS	Q1	Q2	Q3	Q4		PUNT RETURNS	RET	FC	YDS AVG	E LONG	
EAM PPONENTS	35 85	85 77	43 91	85	0 0	248 339 K. Turpin	12	15	141 11.8		
FFUNENTS	00	//	91	86	U	TEAM	12	15	141 11.8		
CORING T	D RU	PA R1	Г РАТ	FG 2P	T S	OPPONENTS	18	16	247 13.7		
Aubrey	0 0) 21/21		0 0	102 26 KICKOFF RETURNS	NO.	YDS	AVG	LONG	
. Lamb	4 0		0/0		1 0	20					
. Dowdle . Tolbert	4 1) 0/0) 0/0		0 0	24 K. Turpin	21	762	36.3	99t	
. Tolbert . Turpin	4 0 4 0		0/0 2 0/0		0 0 0 0	24 J. Thomas 24 TEAM	7 28	187 949	26.7 33.9	43t 99t	
	4 0 2 0		2 0/0		0 0	12 OPPONENTS	28 30	<u>949</u> 774	25.8	38	
) 0/0		0 0	12 OPPONENTS	30	- 774	23.0	30	
Cooks	2 2		i 0/0		ŏ ŏ	6 FIELD GOALS	1-19	20-29	30-39	40-49	
. Cooks Elliott	2 2 1 0	U									
Cooks Elliott Overshown Prescott	1 0 1 1	0 (0/0		0 0	6 B Aubrey	0/0	2/2	5/7	0/11	
Cooks Elliott Overshown Prescott Schoonmaker	1 0 1 1 1 0	0 (0/0 0/0	0/0	0 0	6 B. Aubrey	0/0	3/3 3/3	5/7 5/7	9/11 9/11	
Cooks Elliott Overshown Prescott Schoonmaker Thomas	1 0 1 1	0 (1 (0 1	0/0	0/0 0/0			0/0 0/0 0/0	3/3 3/3 3/3	5/7 5/7 6/6	9/11 9/11 10/11	

(34, 57) (46, 23) (53, 40RU) (35B, 42RU, 46, 48) (23, 33) **OPP:** (51) (26) (46WL) (52, 41, 38, 22, 42) (41) (40, 48, 33, 33) (50, 44, 41) () (39, 38) (33, 29) (41, 51SH, 51) (46, 47)

SACKS: M. Parsons 6.5, D. Overshown 5.0, C. Lawson 4.0, E. Kendricks 3.0, D. Lawrence 3.0, O. Odighizuwa 3.0, C. Golston 2.0, D. Wilson 2.0, L. Joseph 1.0, J. Butler 1.0, K. Henry 1.0, D. Clark 0.5, T. Wheat 0.5, M. Smith 0.5, **TM** 33.0, **OPP** 29.0

FUM/LOST: C. Rush 7/2, D. Prescott 4/1, J. Ferguson 3/1, K. Turpin 3/1, R. Dowdle 2/1, C. Lamb 1/1, E. Elliott 1/1, R. Flournoy 1/1, T. Guyton 1/1, C. Beebe 1/0, TM 24/10, OPP 14/5

PASSING	ATT	СМР	YDS	CMP%	YDS/ATT	TD	TD%	INT	INT%	LONG	SACK/LOST	RATING
D. Prescott	286	185	1,978	64.7	6.9	11	3.8	8	2.8	65t	21/112	86.0
C. Rush	185	112	1,008	60.5	5.4	5	2.7	2	1.1	64t	7/50	79.7
T. Lance	6	4	21	66.7	3.5	0	0.0	1	16.7	10	2/7	32.6
B. Anger	2	1	4	50.0	2.0	0	0.0	0	0.0	4	0/0	56.3
TEAM	479	302	3,011	63.0	6.3	16	3.3	11	2.3	65t	30.0/169	82.4
OPPONENTS	347	232	2,758	66.9	7.9	17	4.9	9	2.6	86t	34.0/213	96.4

2024 DALLAS COWBOYS DEFENSIVE STATISTICS

RNK	PLAYER	TKL	AST	TOTAL	SACKS/YDS	TFL/YDS	QBPR	FR	FF	INT/YDS	PD
1.	Kendricks, Eric	53	57	110	3.0/-8	1/-2	5	1	3	1/8	2
2.	Overshown, DeMarvion	51	37	88	5.0/-32	3/-8	13	1	1	1/23	3
3.	Wilson, Donovan	27	43	70	2.0/-21	2/-2	8	1	1	1/0	4
4.	Hooker, Malik	32	25	57		1/-1	1			1/21	3
5.	Lewis, Jourdan	27	22	49		2/-3	1	1	1		4
6.	Diggs, Trevon	31	7	38			1			2/1	8
7.	Golston, Chauncey	14	24	38	2.0/-5	1/-4	26			1/18	3
8.	Odighizuwa, Osa	17	16	33	3.0/-16	2/-4	35				1
	Smith, Mazi	17	16	33	0.5/-4	3/-5	3				
10.	Parsons, Micah	13	15	28	6.5/-46	1/-4	42		1		1
11.	Carson, Caelen	24	3	27							4
12.	Clark, Damone	13	11	24	0.5/-4	1/-3					1
13.	Liufau, Marist	14	8	22		1/-3	5	1			2
14.	Butler, Josh	16	4	20	1.0/0						5
	Oruwariye, Amani	16	4	20		1/-1				1/0	3
16.	Bland, DaRon	9	8	17							1
17.	Joseph, Linval	5	10	15	1.0/-14		3		1		
18.	Wheat, Tyrus	6	7	13	0.5/0	1/-1	7				
19.	Lawrence, DeMarcus	4	9	13	3.0/-20	1/-2	8		1		
20.	Watkins, Carlos	3	9	12			2				
21.	Kneeland, Marshawn	6	5	11		1/-5	6				1
	Mukuamu, Israel	6	5	11			2			1/5	1
23.	Booth, Andrew	5	1	6							
24.	Thomas, Juanyeh	4	2	6					1		1
25.	Lawson, Carl	3	3	6	4.0/-27		18		1		
26.	Vigil, Nick	2	3	5							
27.	Bell, Markquese	3	1	4							
28.	Henry, KJ	0	2	2	1.0/-9						
29.	Phillips, Jordan	0	1	1			2				

Ast=Assist, TFL=Tackle for a Loss, QBPR=Pressures, Int=Interception, FR=Fumble Recovery, FF=Forced Fumble, PD=Pass Defense

	2024 COWBOYS	SPEC	CIAL	TEAM	S					DEFEN	SIVE ST	ATS BY RANK			
RNK	PLAYER	S	Α	TOT	FF	FR	BL	PRESSURES		SACKS		TACKLES FOR LOSS		INTERCEPTIONS	
1.	Luepke, Hunter	2	8	10				PLAYER	NO	PLAYER	NO	PLAYER	NO	PLAYER	NO
2.	Thomas, Juanyeh	5	2	7	1			1. M. Parsons	42	1. M. Parsons	6.5	1. D. Overshown	3	1. T. Diggs	2
3.	Johnson, Buddy	2	5	7				2. O. Odighizuwa	35	2. D. Overshown	5.0	M. Smith	3	2. C. Golston	1
4.	Goodwin, C.J.	5	1	6	1			3. C. Golston	26	3. C. Lawson	4.0	3. J. Lewis	2	M. Hooker	1
5.	Vigil, Nick	2	4	6				4. C. Lawson	18	4. E. Kendricks	3.0	0. Odighizuwa	2	E. Kendricks	1
6.	Clark, Damone	3	1	4				5. D. Overshown	13	D. Lawrence	3.0	D. Wilson	2	I. Mukuamu	1
7.	Liufau, Marist	2	2	4						I		1		1	

Overshown, DeMarvion	2	2	4	FORCED FUMBLES		FUMBLE RECOVER	IES	PASSES DE	FENSED
Brooks, Jalen	2	1	3	PLAYER	NO	PLAYER	NO	PLAYER	NO
Sieg, Trent	2	1	3	 1. E. Kendricks	3	1. E. Kendricks	1	1. T. Diggs	8
Bell, Markquese	2	0	2	2. L. Joseph	1	J. Lewis	1	2. J. Butler	5
Flournoy, Ryan	2	0	2	D. Lawrence	1	M. Liufau		3. C. Carson	4
Hall, Kemon	2	0	2	C. Lawson	1	D. Overshown	1	J. Lewis	4
Mukuamu, Israel	2	0	2	J. Lewis	1	D. Wilson	1	D. Wilson	4
Anger, Bryan	1	0	1	J. LEWIS	•	D. WIISOII		D. WIISOII	
Kneeland, Marshawn	1	0	1						
		~	-						

Schoonmaker, Luke Spann-Ford, Brevyn 1 0 1 Wheat. Tvrus 0 1 1 20. Wheat, Tyrus 21. Golston, Chauncey 0 0 0

Richards, Asim 1 0 1 Schoonmaker, Luke 1 0 1

1

9.

11.

Bell, Markquese Flournoy, Ryan Hall, Kemon Mukuamu, Israel 15. Anger, Bryan

2024 TEAM STATS

																		C	cov	BOYS																	
		F	RST	DOW	'NS		TOTAL O	FF.	R	USHIN	G		PAS	SING			INT	BY DA	L.	PUNTS	PUI	NT RET	URNS	KC	RETUR	RNS	PEI	N.	FUM.				SCO	RING			
		Т	R	Ра	Pe	YDS	PLYS	AVG	YDS	ATT	AVG	YDS	SK/YD	ATT	COM	1	NO	YDS '	TD	NO-AVG	NO	YDS	FC TD	NO	YDS	TD	NO-Y	/DS	NO/LT	TD	TDr	TDp	TDrt	PAT	2-PT	FG	T.O.P.
9/8	@ Cleveland	15	7	8	0	265	60	4.4	102	25	4.1	163	3 / 16	32	19	0	2	9	0	6 - 49.0	5	96	0 1	1	34	0	11 -	85	1/0	3	1	1	1	3/3	0/0	4/4	29:06
9/15	NEW ORLEANS	20	5	13	2	353	66	5.3	68	21	3.2	285	3 / 14	42	28	2	1	0	0	1 - 53.0	0	0	0 0	5	121	0	4 -	26	1/0	1	0	1	0	1/1	0/0	4/4	29:29
9/22	BALTIMORE	26	2	18	6	412	70	5.9	51	16	3.2	361	3 / 18	51	28	0	0	0	0	4 - 52.3	0	0	2 0	2	58	0	6 -	44	2/1	3	1	2	0	1/1	0/2	2/2	25:15
9/26	@ N.Y. Giants	14	5	9	0	293	51	5.7	80	23	3.5	213	1/8	27	22	0	1	0	0	3 - 55.0	0	0	1 0	0	0	0	11 -	89	1/0	2	0	2	0	2/2	0/0	2/3	24:23
10/6	@ Pittsburgh	25	9	14	2	445	75	5.9	109	31	3.5	336	2 / 16	42	29	2	0	0	0	1 - 45.0	0	0	2 0	1	38	0	11 -	87	2/1	2	0	2	0	2/2	0/0	2/3	32:29
10/13	DETROIT	16	2	10	4	251	65	3.9	53	17	3.1	198	4 / 26	44	25	3	0	0	0	2 - 46.5	0	0	0 0	4	194	0	4 -	30	2/2	0	0	0	0	0/0	0/0	3/3	25:17
10/27	@ San Francisco	18	3	13	2	292	59	4.9	56	19	2.9	236	2 / 7	38	25	2	0	0	0	4 - 48.5	1	13	1 0	5	115	0	6 -	30	2/0	3	1	2	0	3/3	0/0	1/1	26:48
11/3	@ Atlanta	23	9	13	1	378	74	5.1	137	21	6.5	241	3 / 7	50	31	0	0	0	0	3 - 46.3	3	37	1 0	1	28	0	9 -	55	1/0	2	0	2	0	1/1	1/1	2/2	30:40
11/10	PHILADELPHIA	11	5	4	2	146	56	2.6	97	24	4.0	49	3 / 17	29	17	1	1	0	0	6 - 50.7	0	0	1 0	2	83	0	5 -	40	4/4	0	0	0	0	0/0	0/0	2/2	25:59
11/18	HOUSTON	24	3	17	4	388	79	4.9	64	18	3.6	358	5 / 34	56	33	1	1	21	0	2 - 41.0	0	0	2 0	2	56	0	9 -	66	3/1	1	0	1	0	1/1	0/0	1/2	29:23
11/24	@ Washington	19	3	12	4	332	61	5.4	91	28	3.3	241	1/6	32	24	0	2	23	0	6 - 39.7	1	-2	3 0	5	222	2	4 -	20	3/1	4	0	2	2	4/4	0/0	2/4	35:12
11/28	N.Y. GIANTS	21	7	10	4	317	68	4.7	122	32	3.8	195	0/0	36	21	0	1	23	1	5 - 47.2	2	-3	2 0	0	0	0	6 -	48	2/0	3	1	1	1	3/3	0/0	2/2	31:36
12/9	CINCINNATI																													1							
12/15	@ Carolina																																				
12/22	TAMPA BAY																																				
12/29	@ Philadelphia]																		l l							
TBD	WASHINGTON]																		l l							
	2024 Totals	232	60	141	31	3872	784	4.9	1030	275	3.7	2876	30 / 169	479	302	11	9	76	1	43 - 47.7	12	141	15 1	28	949	2	86 -	620	24/10	24	4	16	4	21/21	1/3	27/32	28:48
	•																																				

3rd DOWN	9/8 at Cleveland	4/14 28.6%	10/13 DETROIT	3/13 23.1%	11/18 HOUSTON	5/15 33.3%	12/15 @ Carolina	SEASON TOTAL
EFFICIENCY	9/15 NEW ORLEANS	6/13 46.2%	10/27 @ San Francisco	4/12 33.3%	11/24 @ Washington	2/11 18.2%	12/22 TAMPA BAY	56 / 158 35.4%
	9/22 BALTIMORE	7/13 53.8%	11/3 @ Atlanta	3/13 23.1%	11/28 N.Y. GIANTS	7/15 46.7%	12/29 @ Philadelphia	
	9/26 @ N.Y. Giants	3/10 30/0%	11/10 PHILADELPHIA	3/14 21.4%	12/9 CINCINNATI		TBD WASHINGTON	
	10/6 @ Pittsburgh	9/15 60.0%						

																		o	PPC	ONENTS					-												
		F	IRST	DOW	NS		TOTAL C	FF.	R	USHING	3		PAS	SING			INT	BY OP	P	PUNTS	PUI	NT RET	TURNS	KC	RETUR	NS	PEN.	Fl	JM.				-SCO	RING			
		Т	R	Ра	Pe	YDS	PLYS	AVG	YDS	ATT	AVG	YDS	SK/YD	ATT	COM	1	NO	YDS	TD	NO-AVG	NO	YDS	FC TD	NO	YDS	TD	NO-YDS	NC)/LT	TD	TDr ⁻	TDp 1	TDrt	PAT	2-PT	FG	T.O.P.
9/8	@ Cleveland	15	5	8	2	230	70	3.3	93	19	4.9	137	6 / 32	45	24	2	0	0	0	7 - 51.0	5	72	0 0	4	97	0	11 - 64	1	/0	2	1	1	0	2/2	0/0	1/1	30:54
9/15	NEW ORLEANS	24	15	8	1	432	56	7.7	190	39	4.9	242	1 / 1	16	11	1	2	47	0	1 - 49	0	0	1 0	0	0	0	5 - 40	C	/0	6	4	2	0	5/6	0/0	1/1	30:31
9/22	BALTIMORE	24	16	8	0	456	60	7.6	274	45	6.1	182	0/0	15	12	0	0	0	0	4 - 42.8	2	29	2 0	2	51	0	13 - 105	5 0	/0	4	3	1	0	4/4	0/0	0/1	34:45
9/26	@ N.Y. Giants	16	4	12	0	303	65	4.7	26	24	1.1	277	1/4	40	29	1	0	0	0	1 - 44.0	1	22	1 0	4	87	0	4 - 35	1	/0	0	0	0	0	0/0	0/0	5/5	35:37
10/6	@ Pittsburgh	17	6	7	4	226	57	4.0	92	26	3.5	134	3 / 16	28	16	0	2	18	0	5 - 44.4	0	0	1 0	4	101	0	8 - 50	2	/1	2	0	2	0	2/2	0/0	1/1	27:31
10/13	DETROIT	27	12	14	1	492	66	7.5	184	36	5.1	308	3 / 26	27	19	0	3	47	0	0 - 0.0	1	6	0 0	3	47	0	8 - 63	1	/0	5	2	3	0	5/5	0/0	4/4	34:43
10/27	@ San Francisco	19	10	9	0	469	64	7.3	223	36	6.2	246	2 / 14	26	18	0	2	0	0	4 - 43.0	2	22	2 0	2	59	0	9 - 73	1	/0	3	2	1	0	3/3	0/0	3/3	33:12
11/3	@ Atlanta	17	5	12	0	310	56	5.5	100	30	3.3	210	2 / 12	24	19	0	0	0	0	5 - 49.0	1	5	1 0	4	95	0	4 - 26	3	/1	4	1	3	0	3/4	0/0	0/0	29:20
11/10	PHILADELPHIA	24	11	9	4	348	65	5.4	187	38	4.9	161	5 / 46	22	15	1	1	0	0	4 - 52.0	3	43	2 0	3	87	0	7 - 49	1	/1	4	2	2	0	4/4	0/0	2/2	34:01
11/18	HOUSTON	21	6	13	2	391	60	6.5	141	25	5.6	250	1 / 7	34	23	1	1	7	0	4 - 52.5	0	0	2 0	2	26	0	9 - 69	C	/0	4	3	0	1	4/4	0/0	2/2	30:37
11/24	@ Washington	19	8	11	0	411	67	6.1	145	25	5.8	266	4 / 8	38	25	2	0	0	0	6 - 41.2	1	19	3 0	3	101	0	8 - 78	2	/1	3	1	2	0	0/2	1/1	2/3	24:48
11/28	N.Y. GIANTS	17	7	8	2	247	59	4.2	116	21	5.5	131	6 / 47	32	21	1	0	0	0	5 - 45.6	2	29	1 0	1	36	0	13 - 98	2	/1	2	2	0	0	2/2	0/0	2/2	28:24
12/9	CINCINNATI																																				
12/15	@ Carolina																																				
12/22	TAMPA BAY]																															
12/29	@ Philadelphia]																															
TBD	WASHINGTON																																				
	2024 Totals	240	105	119	16	4315	745	5.8	1771	364	4.9	2544	34 / 213	347	232	9	11	119	0	46 - 46.8	18	247	16 0	32	787	0	99 - 750) 1	1/5	39	21	17	1	35/39	1/1	23/26	31:12

3rd DOWN	9/8 at Cleveland	4/14 28.6%	10/13 DETROIT	4/10 40.0%	11/18 HOUSTON	4/12 33.3%	12/15 @ Carolina	SEASON TOTAL
EFFICIENCY	9/15 NEW ORLEANS	5/8 62.5%	10/27 @ San Francisco	8/16 50.0%	11/24 @ Washington	4/12 33.3%	12/22 TAMPA BAY	50 / 146 34.2%
	9/22 BALTIMORE	4/9 44.4%	11/3 @ Atlanta	4/13 30.8%	11/28 N.Y. GIANTS	3/12 25.0%	12/29 @ Philadelphia	
	9/26 @ N.Y. Giants	5/16 31.3%	11/10 PHILADELPHIA	4/11 36.4%	12/9 CINCINNATI		TBD WASHINGTON	
	10/6 @ Pittsburgh	3/12 25.0%						

				1	EAM	GAME	-BY-	GAMES	SCORI	NG						
					COW	BOYS					0PP0	NENTS			POINT	OVERALL
DATE	OPPONENT	W/L/T	1ST	2ND	3RD	4TH	OT	TOTAL	1ST	2ND	3RD	4TH	OT	TOTAL	DIFF	RECORD
9/8	at Cleveland	W	7	13	10	3		33	3	0	7	7		17	+16	1-0
9/15	New Orleans	L	3	13	3	0		19	14	21	6	3		44	-25	1-1
9/22	Baltimore	L	3	3	0	19		25	14	7	7	0		28	-3	1-2
9/26	at N.Y. Giants	W	7	7	3	3		20	3	6	3	3		15	+5	2-2
10/6	at Pittsburgh	W	3	3	0	14		20	3	0	7	7		17	+3	3-2
10/13	Detroit	L	3	3	3	0		9	7	20	10	10		47	-38	3-3
10/27	at San Francisco	L	0	10	0	14		24	3	3	21	3		30	-6	3-4
11/3	at Atlanta	L	3	7	3	8		21	7	7	7	6		27	-6	3-5
11/10	Philadelphia	L	3	3	0	0		6	7	7	14	6		34	-28	3-6
11/18	Houston	L	0	10	0	0		10	14	3	3	14		34	-24	3-7
11/24	at Washington	W	0	3	7	24		34	3	0	6	17		26	+8	4-7
11/28	N.Y. Giants	W	3	10	14	0		27	7	3	0	10		20	+7	5-7
12/9	Cincinnati															
12/15	at Carolina															
12/22	Tampa Bay															
12/29	at Philadelphia															
1/5	Washington															
	2024 TOTALS	5-7	35	85	43	85		248	85	77	91	86		339	-91	5-7
	AVG/GAME		2.9	7.1	3.6	7.1		20.7	7.1	6.4	7.6	7.2		28.3	-7.6	

2024 SNAP COUNT

	9/8 SE @ CLI	9/15 NO	9/22 BAL	9/26 @ NYG	10/6 @ PIT	10/13 DET	10/27 @ SF	11/3 @ ATL	11/10 PHI	11/18 HOU	11/24 @ WAS	11/28 NYG	12/9 CIN	12/15 @ CAR	12/22 TB	12/29 @ PHI	TBD WAS	Total Pct. Snaps Snaps
Total Pla	ays-Off-Pct 63 - PC	T 70 - PCT	80 - PCT	56 - PCT	76 - PCT	69 - PCT	62 - PCT	77 - PCT	60 - PCT	83 - PCT		76 - PCT				- Ŭ		838 - PCT
4 Dak Pres				56 - 100.0%		51 - 73.9%	62 - 100.0%	47 - 61.0%	45 35 00/	IR 100 00/	IR at a7 au	IR 100.00/						501 - 59.8%
a 10 Cooper R 15 Trey Lan		6 3 - 4.3%	0 - 0.0%	0 - 0.0%	0 - 0.0%	18 - 26.1%	0 - 0.0%	30 - 39.0%	45 - 75.0% 15 - 25.0%	83 - 100.0% 0 - 0.0%	64 - 97.0% 2 - 3.0%	76 - 100.0%						320 - 38.2% 17 - 2.0%
15 Ezekiel E		% 28 - 40.0%	15 - 18.8%	10 - 17.9%	23 - 30.3%	28 - 40.6%	28 - 45.2%		13 - 21.7%			9 - 11.8%						225 - 26.8%
20 Dalvin Co							17 - 27.4%	7 - 9.1%										24 - 2.9%
23 Rico Dow 40 Hunter Lu				25 - 44.6% 29 - 51.8%	38 - 50.0%	19 - 27.5%	25 - 40.3%	55 - 71.4% 17 - 22.1%	31 - 51.7%	41 - 49.4%		53 - 69.7% 32 - 42.1%						397 - 47.4% 239 - 28.5%
40 Hunter Lt 42 Deuce Va				29 - 51.8% 4 - 7.1%	23 - 30.3%	22 - 31.9%	25 - 40.3%	0 - 0.0%	16 - 26.7%	16 - 19.3%	15 - 22.7%	32 - 42.1%						239 - 28.5% 37 - 4.4%
1 Jalen Tol				39 - 69.6%	68 - 89.5%	64 - 92.8%	55 - 88.7%	73 - 94.8%	56 - 93.3%	66 - 79.5%	64 - 97.0%	55 - 72.4%						702 - 83.8%
3 Brandin C	Cooks 50 - 79.4	% 57 - 81.4%	64 - 80.0%	46 - 82.1%	IR	IR	IR	IR	IR	IR	IR	30 - 39.5%						247 - 29.5%
9 KaVontae		6 19 - 27.1%	18 - 22.5%	7 - 12.5%	22 - 28.9%	32 - 46.4%	14 - 22.6%	17 - 22.1%	8 - 13.3%	23 - 27.7%	14 - 21.2%	14 - 18.4%						194 - 23.2%
16 Jalen Cro 80 Ryan Flo					10 - 13.2%	2 - 2.9%	2 - 3.2%	17 - 22.1%	12 - 20.0% 16 - 26.7%	54 - 65.1%	10 - 15.2%							12 - 1.4% 111 - 13.2%
81 Johnatha		ter Not on Roste	r Not on Roster	Not on Roster	Not on Roster	Z = 2.5% Not on Roster	Not on Roster	Not on Roster	10 - 20.7 /6	24 - 28.9%	15 - 22.7%	26 - 34.2%						65 - 7.8%
83 Jalen Bro				8 - 14.3%	37 - 48.7%	49 - 71.0%	41 - 66.1%	56 - 72.7%	35 - 58.3%	2. 20.070		23 - 30.3%						322 - 38.4%
88 CeeDee I		% 58 - 82.9%	71 - 88.8%	47 - 83.9%	66 - 86.8%	49 - 71.0%	55 - 88.7%	64 - 83.1%	50 - 83.3%	66 - 79.5%		51 - 67.1%						684 - 81.6%
81 John Ster								IR	IR	IR	IR	IR						0 - 0.0%
85 Princeton 86 Luke Sch		0 - 0.0% % 28 - 40.0%	25 - 31.3%	19 - 33.9%	20 - 26.3%	21 20 49/	2 - 3.2%	1 - 1.3%	11 - 18.3%	7 - 8.4% 44 - 53.0%	0 - 0.0% 43 - 65.2%	3 - 3.9% 50 - 65.8%						0 - 0.0% 283 - 33.8%
► 87 Jake Fer			53 - 66.3%	41 - 73.2%		46 - 66.7%	2 - 3.2% 52 - 83.9%		45 - 75.0%	44 - 53.0% 7 - 8.4%	43 - 05.2%	50 - 65.6%						403 - 48.1%
89 Brevyn S		% 22 31.4%	9 - 11.3%		15 - 19.7%		19 - 30.6%	16 - 20.8%	6 - 10.0%	41 - 49.4%	33 - 50.0%	32 - 42.1%						230 - 27.4%
56 Cooper B						69 - 100.0%	62 - 100.0%		60 - 100.0%	83 - 100.0%		76 - 100.0%						837 - 99.9%
60 Tyler Guy			6 80 - 100.0%		23 - 30.3%	0 - 0.0%	62 - 100.0%		0 40 000	60 - 72.3%		14 - 18.4%						548 - 65.4%
66 T.J. Bass 67 Brock Ho				3 - 5.4% 0 - 0.0%	53 - 69.7% 4 - 5.3%	69 - 100.0% 18 - 26.1%	0 - 0.0% 0 - 0.0%	0 - 0.0% 0 - 0.0%	6 - 10.0% 6 - 10.0%	17 - 20.5% 13 - 15.7%	66 - 100.0% 66 - 100.0%	0 - 0.0%						223 - 26.6% 184 22.0%
70 Zack Mar					72 - 94.7%	51 - 73.9%	62 - 100.0%		54 - 90.0%	66 - 79.5%	00 - 100.070	10 - 100.070						639 - 76.3%
O 71 Chuma E		IR	IR	IR	IR	IR	IR	IR	IR	IR	0 - 0.0%	62 - 81.6%						62 - 7.4%
73 Tyler Smi			6 80 - 100.0%			51 - 73.9%	62 - 100.0%		54 - 90.0%	70 - 84.3%		76 - 100.0%						734 - 87.6%
76 Asim Rich				0 - 0.0%	1 - 1.3%	18 - 26.1%	0 - 0.0%				22 - 33.3%	IR 76 100.0%						128 - 15.3% 838 - 100.0%
78 Terence 79 Matt Wale		1% 70 - 100.0%	6 80 - 100.0%	56 - 100.0%	76 - 100.0%	69 - 100.0%	62 - 100.0%	77 - 100.0%	1 - 1.7%	83 - 100.0%	66 - 100.0% 0 - 0.0%	2 - 2.6%						838 - 100.0% 3 - 0.4%
	9/8	9/15	9/22	9/26	10/6	10/13	10/27	11/3	11/10	11/18	11/24	11/28	12/9	12/15	12/22	12/29	TBD	Total Pct.
Defense Tetel Pla	e @ CLI ays-Def-Pct 76 - PC		BAL 63 - PCT	@ NYG 69 - PCT	@ PIT 58 - PCT	DET 68 - PCT	@ SF 68 - PCT	@ ATL 57 - PCT	PHI 68 - PCT	HOU 64 - PCT	@ WAS 70 - PCT	NYG 63 - PCT	CIN	@ CAR	ТВ	@ PHI	WAS	Snaps Snaps 783 - PCT
11 Micah Pa				57 - 82.6%	50 - PCI	00 - PCI	0 - 0.0%		37 - 54.4%	61 - 95.3%		60 - 95.2%						446 - 57.0%
52 KJ Henry									01 04.470	01 00.070								
55 Carl Laws	·	ter Not on Roste	r Not on Roster	Not on Roster		30 - 44.1%	10 - 14.7%				Not on Roster	Not on Roster						40 - 5.1%
58 Mazi Smi			8 - 12.7%	22 - 31.9%	30 - 51.7%	24 - 35.3%	36 - 52.9%	36 - 63.2%	43 - 63.2%	15 - 23.4%	33 - 47.1%	33 - 52.4%						40 - 5.1% 280 - 35.8%
00 D M	nith 23 - 30.3	% 33 - 55.9%	8 - 12.7% 46 - 73.0%	22 - 31.9% 26 - 37.7%	28 - 48.3%	24 - 35.3% 32 - 47.1%	36 - 52.9% 38 - 55.9%	28 - 49.1%	31 - 45.6%	43 - 67.2%	33 - 47.1% 34 - 48.6%	33 - 52.4% 23 - 36.5%						40 - 5.1% 280 - 35.8% 385 - 49.2%
90 DeMarcu	hith 23 - 30.3 us Lawrence 52 - 68.4	% 33 - 55.9% % 34 - 57.6%	8 - 12.7% 46 - 73.0% 51 - 81.0%	22 - 31.9%	28 - 48.3% IR	24 - 35.3% 32 - 47.1% IR	36 - 52.9% 38 - 55.9% IR	28 - 49.1% IR	31 - 45.6% IR	43 - 67.2% IR	33 - 47.1%	33 - 52.4% 23 - 36.5% IR						40 - 5.1% 280 - 35.8% 385 - 49.2% 167 - 21.3%
🚽 91 Tyrus Wr	hith 23 - 30.3 us Lawrence 52 - 68.4 /heat 3 - 3.9	% 33 - 55.9% % 34 - 57.6% % 10 - 16.9%	8 - 12.7% 46 - 73.0% 51 - 81.0%	22 - 31.9% 26 - 37.7% 30 - 43.5%	28 - 48.3% IR 35 - 60.3%	24 - 35.3% 32 - 47.1% IR 41 - 60.3%	36 - 52.9% 38 - 55.9% IR 32 - 47.1%	28 - 49.1% IR 25 - 43.9%	31 - 45.6% IR 19 - 27.9%	43 - 67.2% IR 0 - 0.0%	33 - 47.1% 34 - 48.6% IR	33 - 52.4% 23 - 36.5% IR 0 - 0.0%						40 - 5.1% 280 - 35.8% 385 - 49.2% 167 - 21.3% 165 - 21.1%
_ 91 Tyrus Wr	23 - 30.3 us Lawrence 52 - 68.4 /heat 3 - 3.9 Vatkins Not on Res	% 33 - 55.9% % 34 - 57.6% 6 10 - 16.9% ter Not on Roste	8 - 12.7% 46 - 73.0% 51 - 81.0% 9 - 14.3%	22 - 31.9% 26 - 37.7%	28 - 48.3% IR 35 - 60.3% 16 - 27.6%	24 - 35.3% 32 - 47.1% IR	36 - 52.9% 38 - 55.9% IR	28 - 49.1% IR 25 - 43.9% 16 - 28.1%	31 - 45.6% IR	43 - 67.2% IR	33 - 47.1% 34 - 48.6% IR 6 - 8.6%	33 - 52.4% 23 - 36.5% IR						40 - 5.1% 280 - 35.8% 385 - 49.2% 167 - 21.3%
91 Tyrus Wh 92 Carlos W 93 Linval Jos 94 Marshaw	nith 23 - 30.3 us Lawrence 52 - 68.4 /heat 3 - 3.9 Vatkins Not on Rois sseph 13 - 17.7 vn Kneeland 44 - 57.5	 % 33 - 55.9% % 34 - 57.6% % 10 - 16.9% ter Not on Roste % 24 - 40.7% % 18 - 30.5% 	8 - 12.7% 46 - 73.0% 51 - 81.0% 9 - 14.3% 13 - 20.6% 10 - 15.9%	22 - 31.9% 26 - 37.7% 30 - 43.5% 10 - 14.5% 22 - 31.9% 36 - 52.2%	28 - 48.3% IR 35 - 60.3% 16 - 27.6% 22 - 37.9% 4 - 6.9%	24 - 35.3% 32 - 47.1% IR 41 - 60.3% 34 - 50.0% 29 - 42.6% IR	36 - 52.9% 38 - 55.9% IR 32 - 47.1% 24 - 35.3% 15 - 22.1% IR	28 - 49.1% IR 25 - 43.9% 16 - 28.1% 18 - 31.6% IR	31 - 45.6% IR 19 - 27.9% 20 - 29.4% 15 - 22.1% IR	43 - 67.2% IR 0 - 0.0% 10 - 15.6% 12 - 18.8% IR	33 - 47.1% 34 - 48.6% IR 6 - 8.6% 4 - 5.7% 19 - 27.1%	33 - 52.4% 23 - 36.5% IR 0 - 0.0% 7 - 11.1% 10 - 15.9%						$\begin{array}{rrrrrrrrrrrrrrrrrrrrrrrrrrrrrrrrrrrr$
91 Tyrus Wh 92 Carlos W 93 Linval Jos 94 Marshaw 97 Osa Odig	iith 23 - 30.3 us Lawrence 52 - 68.4 /heat 3 - 3.9 Vatkins Not on Rois pseph 13 - 17.7 yn Kneeland 44 - 57.5 ighizuwa 61 - 80.3	 % 33 - 55.9% % 34 - 57.6% % 10 - 16.9% ter Not on Roste % 24 - 40.7% % 18 - 30.5% % 40 - 67.8% 	8 - 12.7% 46 - 73.0% 51 - 81.0% 9 - 14.3% 13 - 20.6% 10 - 15.9% 53 - 84.1%	22 - 31.9% 26 - 37.7% 30 - 43.5% 10 - 14.5% 22 - 31.9% 36 - 52.2% 53 - 76.8%	28 - 48.3% IR 35 - 60.3% 16 - 27.6% 22 - 37.9% 4 - 6.9% 42 - 72.4%	24 - 35.3% 32 - 47.1% IR 41 - 60.3% 34 - 50.0% 29 - 42.6% IR 40 - 58.8%	36 - 52.9% 38 - 55.9% IR 32 - 47.1% 24 - 35.3% 15 - 22.1% IR 54 - 79.4%	28 - 49.1% IR 25 - 43.9% 16 - 28.1% 18 - 31.6% IR 42 - 73.7%	31 - 45.6% IR 19 - 27.9% 20 - 29.4% 15 - 22.1% IR 47 - 69.1%	43 - 67.2% IR 0 - 0.0% 10 - 15.6% 12 - 18.8% IR 57 - 89.1%	33 - 47.1% 34 - 48.6% IR 6 - 8.6% 4 - 5.7% 19 - 27.1% 64 - 91.4%	33 - 52.4% 23 - 36.5% IR 0 - 0.0% 7 - 11.1% 10 - 15.9% 57 - 90.5%						$\begin{array}{rrrrrrrrrrrrrrrrrrrrrrrrrrrrrrrrrrrr$
91 Tyrus Wh 92 Carlos W 93 Linval Jos 94 Marshaw 97 Osa Odig 98 Jordan P	hith 23 - 30.3 us Lawrence 52 - 68.4 /heat 3 - 3.9 yatkins Not on Roit oseph 13 - 17.7 vn Kneeland 44 - 57.5 ighizuwa 61 - 80.3 hoililips 15 - 19.7	 % 33 - 55.9% % 34 - 57.6% % 10 - 16.9% hot on Roste % 24 - 40.7% % 18 - 30.5% % 40 - 67.8% % 19 - 32.2% 	8 - 12.7% 46 - 73.0% 51 - 81.0% 13 - 20.6% 10 - 15.9% 53 - 84.1% IR	22 - 31.9% 26 - 37.7% 30 - 43.5% 10 - 14.5% 22 - 31.9% 36 - 52.2% 53 - 76.8% IR	28 - 48.3% IR 35 - 60.3% 16 - 27.6% 22 - 37.9% 4 - 6.9%	24 - 35.3% 32 - 47.1% IR 41 - 60.3% 34 - 50.0% 29 - 42.6% IR	36 - 52.9% 38 - 55.9% IR 32 - 47.1% 24 - 35.3% 15 - 22.1% IR	28 - 49.1% IR 25 - 43.9% 16 - 28.1% 18 - 31.6% IR	31 - 45.6% IR 19 - 27.9% 20 - 29.4% 15 - 22.1% IR	43 - 67.2% IR 0 - 0.0% 10 - 15.6% 12 - 18.8% IR	33 - 47.1% 34 - 48.6% IR 6 - 8.6% 4 - 5.7% 19 - 27.1% 64 - 91.4% Not on Roster	33 - 52.4% 23 - 36.5% IR 0 - 0.0% 7 - 11.1% 10 - 15.9%						$\begin{array}{rrrrrrrrrrrrrrrrrrrrrrrrrrrrrrrrrrrr$
91 Tyrus Wr 92 Carlos W 93 Linval Jos 94 Marshaw 97 Osa Odig 98 Jordan P 99 Chaunce	hith 23 - 30.3 us Lawrence 52 - 68.4 /heat 3 - 3.9 yatkins Not on Roit oseph 13 - 17.7 vn Kneeland 44 - 57.5 ighizuwa 61 - 80.3 hoililips 15 - 19.7	% 33 - 55.9% % 34 - 57.6% % 10 - 16.9% ter Not on Roste % 24 - 40.7% % 18 - 30.5% % 40 - 67.8% % 19 - 32.2% % 28 - 47.5%	8 - 12.7% 46 - 73.0% 51 - 81.0% 9 - 14.3% 13 - 20.6% 10 - 15.9% IR II - 17.5%	22 - 31.9% 26 - 37.7% 30 - 43.5% 10 - 14.5% 22 - 31.9% 36 - 52.2% 53 - 76.8% IR 25 - 36.2% 59 - 85.5%	28 - 48.3% IR 35 - 60.3% 16 - 27.6% 22 - 37.9% 4 - 6.9% 42 - 72.4% IR 52 - 89.7%	24 - 35.3% 32 - 47.1% IR 41 - 60.3% 34 - 50.0% IR 40 - 58.8% IR	36 - 52.9% 38 - 55.9% IR 32 - 47.1% 24 - 35.3% 15 - 22.1% IR 54 - 79.4% IR	28 - 49.1% IR 25 - 43.9% 16 - 28.1% 18 - 31.6% IR 42 - 73.7% IR 53 - 93.0%	31 - 45.6% IR 19 - 27.9% 20 - 29.4% 15 - 22.1% IR 47 - 69.1% Not on Roster	43 - 67.2% IR 0 - 0.0% 10 - 15.6% 12 - 18.8% IR 57 - 89.1% Not on Roster	33 - 47.1% 34 - 48.6% IR 6 - 8.6% 4 - 5.7% 19 - 27.1% 64 - 91.4% Not on Roster 56 - 80.0%	33 - 52.4% 23 - 36.5% IR 0 - 0.0% 7 - 11.1% 10 - 15.9% 57 - 90.5% Not on Roster						$\begin{array}{rrrrrrrrrrrrrrrrrrrrrrrrrrrrrrrrrrrr$
d 91 Tyrus Wr 92 Carlos W 93 Linval Jos 94 Marshaw 97 Osa Odig 98 Jordan P 99 Chaunce 13 DeMarvio 18 Damone	itith 23 - 30. us Lawrence 52 - 68.4 heat 3 - 39.2 Vatkins Not on Ro sseph 13 - 17.7 vn Kneeland 44 - 57.5 ghizuwa 61 - 80.7 hilips 15 - 19.7 ay Golston 29 - 38.2 on Overshown 44 - 57.5 Clark	33 - 55.9% 34 - 57.6% 6 10 - 16.9% ter Not on Roste 8 24 - 40.7% 18 - 30.5% 40 - 67.8% 19 - 32.2% 28 - 47.5% 18 - 30.5% 41 - 69.5%	8 - 12.7% 46 - 73.0% 51 - 81.0% 13 - 20.6% 10 - 15.9% 53 - 84.1% IR 11 - 17.5% 49 - 77.8% 12 - 19.0%	22 - 31.9% 26 - 37.7% 30 - 43.5% 10 - 14.5% 22 - 31.9% 36 - 52.2% 53 - 76.8% IR 25 - 36.2% 59 - 85.5% 5 - 7.2%	28 - 48.3% IR 35 - 60.3% 16 - 27.6% 22 - 37.9% 4 - 6.9% 42 - 72.4% IR 52 - 89.7% 58 - 100.0% 0 - 0.0%	$\begin{array}{rrrrr} 24 & - & 35.3\% \\ 32 & - & 47.1\% \\ IR \\ 41 & - & 60.3\% \\ 34 & - & 50.0\% \\ 29 & - & 42.6\% \\ IR \\ 40 & - & 58.8\% \\ IR \\ 45 & - & 66.2\% \\ 63 & - & 92.6\% \\ 55 & - & 80.9\% \end{array}$	36 - 52.9% 38 - 55.9% IR 32 - 47.1% 24 - 35.3% 15 - 22.1% IR 54 - 79.4% IR 58 - 85.3% 68 - 100.0% 0 - 0.0%	28 - 49.1% IR 25 - 43.9% 16 - 28.1% 18 - 31.6% IR 42 - 73.7% IR 53 - 93.0% 56 - 98.2% 0 - 0.0%	$\begin{array}{r} 31 - 45.6\% \\ IR \\ 19 - 27.9\% \\ 20 - 29.4\% \\ 15 - 22.1\% \\ IR \\ 47 - 69.1\% \\ Not on Roster \\ 54 - 79.4\% \\ 48 - 70.6\% \\ 20 - 29.4\% \end{array}$	43 - 67.2% IR 0 - 0.0% 10 - 15.6% 12 - 18.8% IR 57 - 89.1% Not on Roster 61 - 95.3% 64 - 100.0%	33 - 47.1% 34 - 48.6% IR 6 - 8.6% 4 - 5.7% 19 - 27.1% 64 - 91.4% Not on Roster 56 - 80.0% 70 - 100.0% 0 - 0.0%	33 - 52.4% 23 - 36.5% IR 0 - 0.0% 7 - 11.1% 10 - 15.9% 57 - 90.5% Not on Roster 59 - 93.7% 62 - 98.4% 1 - 1.6%						$\begin{array}{rrrrrrrrrrrrrrrrrrrrrrrrrrrrrrrrrrrr$
 91 Tyrus Wi 92 Carlos W 93 Linval Joc 94 Marshaw 97 Osa Odig 98 Jordan P 99 Chaunce 13 DeMarvic 18 Damone 35 Marist Liu 	hith 23 - 30.3 us Lawrence 52 - 66.4 Meat 3 - 3.9 Vatkins Not on Ro- sseph vatkins Not on Ro- sseph yghizuwa 61 - 80.3 Phillips 15 - 19.7 yg Colston 29 - 38.4 ion Overshown 44 - 57.5 i Clark 26 - 34.2 ufau 9 - 114.5	33 - 55.9% 34 - 57.6% 40 - 16.9% 41 - 16.9% 41 - 16.9% 42 - 40.7% 54 - 40.7% 54 - 40.7% 54 - 40.7% 54 - 40.7% 54 - 40.7% 54 - 40.7% 54 - 40.7% 54 - 40.7% 54 - 40.7% 55 - 40.7% 54 - 40.7% 54 - 40.7% 54 - 40.7% 54 - 40.7% 54 - 40.7% 54 - 40.7% 54 - 40.7% 54 - 40.7% 55 - 40.7% 56 - 40.7% 56 - 40.7% 57 - 40.7% 58 - 47.5% 58 - 47.5% 59 - 66.1% 59 - 66.1%	8 - 12.7% 46 - 73.0% 51 - 81.0% 13 - 20.6% 10 - 15.9% 53 - 84.1% II - 17.5% 49 - 77.8% 12 - 19.0% 29 - 46.0%	22 - 31.9% 26 - 37.7% 30 - 43.5% 10 - 14.5% 22 - 31.9% 36 - 52.2% 53 - 76.8% IR 25 - 36.2% 59 - 85.5%	$\begin{array}{rrrrrrrrrrrrrrrrrrrrrrrrrrrrrrrrrrrr$	$\begin{array}{rrrrrrrrrrrrrrrrrrrrrrrrrrrrrrrrrrrr$	36 - 52.9% 38 - 55.9% IR 32 - 47.1% 24 - 35.3% 15 - 22.1% IR 54 - 79.4% IR 58 - 85.3% 68 - 100.0% 0 - 0.0% 34 - 50.0%	28 - 49.1% IR 25 - 43.9% 16 - 28.1% 18 - 31.6% IR 42 - 73.7% IR 53 - 93.0% 56 - 98.2% 0 - 0.0% 5 - 8.8%	$\begin{array}{rrrrrrrrrrrrrrrrrrrrrrrrrrrrrrrrrrrr$	$\begin{array}{rrrr} 43 &-& 67.2\% \\ & IR \\ 0 &-& 0.0\% \\ 10 &-& 15.6\% \\ 12 &-& 18.8\% \\ & IR \\ 57 &-& 89.1\% \\ Not on Roster \\ 61 &-& 95.3\% \\ 64 &-& 100.0\% \\ 23 &-& 35.9\% \end{array}$	33 - 47.1% 34 - 48.6% IR 6 - 8.6% 4 - 5.7% 19 - 27.1% 64 - 91.4% Not on Roster 56 - 80.0% 70 - 100.0% 0 - 0.0% 17 - 24.3%	33 - 52.4% 23 - 36.5% IR 0 - 0.0% 7 - 11.1% 10 - 15.9% 57 - 90.5% Not on Roster 59 - 93.7% 62 - 98.4% 1 - 1.6% 8 - 12.7%						$\begin{array}{rrrrrrrrrrrrrrrrrrrrrrrrrrrrrrrrrrrr$
 91 Tyrus Wi 92 Carlos W 93 Linval Joo 94 Marshaw 97 Osa Odig 98 Jordan P 99 Chaunce 13 DeMarvic 18 Damone 35 Marist Lia 41 Nick Vigil 	hith 23 - 30.3 us Lawrence 52 - 68.4 hheat 3 - 3.9.2 Vatkins Not on Records ysseph 13 - 17.7 yn Kneeland 44 - 57.7 yglizuwa 61 - 80.3 hhlips 15 - 19.3 yg Golston 29 - 38.2 on Overshown 44 - 57.7 Clark 26 - 34.4 jufau 9 - 11.8 il 25 - 32.2	33 - 55.9% 34 - 55.9% 34 - 57.6% 10 - 16.9% ter Not on Roste 24 - 40.7% 18 - 30.5% % 40 - 67.8% % 28 - 47.5% % 18 - 30.5% % 41 - 69.5% % 33 - 66.1% % 33 - 5.1%	$\begin{array}{rrrrr} 8 & - & 12.7\% \\ 46 & - & 73.0\% \\ 51 & - & 81.0\% \\ 13 & - & 20.6\% \\ 10 & - & 15.9\% \\ 53 & - & 84.1\% \\ IR \\ 11 & - & 17.5\% \\ 49 & - & 77.8\% \\ 12 & - & 19.0\% \\ 29 & - & 46.0\% \\ 0 & - & 0.0\% \end{array}$	$\begin{array}{rrrrrrrrrrrrrrrrrrrrrrrrrrrrrrrrrrrr$	$\begin{array}{cccccccccccccccccccccccccccccccccccc$	$\begin{array}{rrrrr} 24 & - & 35.3\% \\ 32 & - & 47.1\% \\ IR \\ 41 & - & 60.3\% \\ 34 & - & 50.0\% \\ 29 & - & 42.6\% \\ IR \\ 40 & - & 58.8\% \\ IR \\ 45 & - & 66.2\% \\ 63 & - & 92.6\% \\ 55 & - & 80.9\% \end{array}$	$\begin{array}{rrrrrrrrrrrrrrrrrrrrrrrrrrrrrrrrrrrr$	$\begin{array}{cccccccccccccccccccccccccccccccccccc$	$\begin{array}{rrrrrrrrrrrrrrrrrrrrrrrrrrrrrrrrrrrr$	$\begin{array}{rrrrrrrrrrrrrrrrrrrrrrrrrrrrrrrrrrrr$	33 - 47.1% 34 - 48.6% IR 6 - 8.6% 4 - 5.7% 19 - 27.1% 64 - 91.4% Not on Roster 70 - 100.0% 0 - 0.0% 17 - 24.3% 0 - 0.0%	$\begin{array}{rrrrrrrrrrrrrrrrrrrrrrrrrrrrrrrrrrrr$						$\begin{array}{rrrrrrrrrrrrrrrrrrrrrrrrrrrrrrrrrrrr$
 91 Tyrus Wi 92 Carlos W 93 Linval Joc 94 Marshaw 97 Osa Odig 98 Jordan P 99 Chaunce 13 DeMarvic 18 Damone 35 Marist Liu 	itith 23 - 30. us Lawrence 52 - 68.4 heat 3 - 3.9. Vatkins Not on Ro- sseph 13 - 17.5 ghizuwa 61 - 80.5 hillips 15 - 19.7 ay Golston 29 - 38.4 on Overshown 44 - 57.5 Clark Clark 26 - 34.4 ufrau 9 - 11.8 1 25 - 32.5 dricks 51 - 67.7	33 - 55.9% 34 - 57.6% 40 - 16.9% 41 - 16.9% 41 - 16.9% 42 - 40.7% 54 - 40.7% 54 - 40.7% 54 - 40.7% 54 - 40.7% 54 - 40.7% 54 - 40.7% 54 - 40.7% 54 - 40.7% 54 - 40.7% 55 - 40.7% 54 - 40.7% 54 - 40.7% 54 - 40.7% 54 - 40.7% 54 - 40.7% 54 - 40.7% 54 - 40.7% 54 - 40.7% 55 - 40.7% 56 - 40.7% 56 - 40.7% 57 - 40.7% 58 - 47.5% 58 - 47.5% 59 - 66.1% 59 - 66.1%	$\begin{array}{rrrrr} 8 & - & 12.7\% \\ 46 & - & 73.0\% \\ 51 & - & 81.0\% \\ 13 & - & 20.6\% \\ 10 & - & 15.9\% \\ 53 & - & 84.1\% \\ IR \\ 11 & - & 17.5\% \\ 49 & - & 77.8\% \\ 12 & - & 19.0\% \\ 29 & - & 46.0\% \\ 0 & - & 0.0\% \end{array}$	$\begin{array}{rrrrrrrrrrrrrrrrrrrrrrrrrrrrrrrrrrrr$	$\begin{array}{rrrrrrrrrrrrrrrrrrrrrrrrrrrrrrrrrrrr$	$\begin{array}{rrrrrrrrrrrrrrrrrrrrrrrrrrrrrrrrrrrr$	36 - 52.9% 38 - 55.9% IR 32 - 47.1% 24 - 35.3% 15 - 22.1% IR 54 - 79.4% IR 58 - 85.3% 68 - 100.0% 0 - 0.0% 34 - 50.0%	$\begin{array}{cccccccccccccccccccccccccccccccccccc$	$\begin{array}{rrrrrrrrrrrrrrrrrrrrrrrrrrrrrrrrrrrr$	$\begin{array}{rrrr} 43 &-& 67.2\% \\ & IR \\ 0 &-& 0.0\% \\ 10 &-& 15.6\% \\ 12 &-& 18.8\% \\ & IR \\ 57 &-& 89.1\% \\ Not on Roster \\ 61 &-& 95.3\% \\ 64 &-& 100.0\% \\ 23 &-& 35.9\% \end{array}$	33 - 47.1% 34 - 48.6% IR 6 - 8.6% 4 - 5.7% 19 - 27.1% 64 - 91.4% Not on Roster 70 - 100.0% 0 - 0.0% 17 - 24.3% 0 - 0.0%	33 - 52.4% 23 - 36.5% IR 0 - 0.0% 7 - 11.1% 10 - 15.9% 57 - 90.5% Not on Roster 59 - 93.7% 62 - 98.4% 1 - 1.6% 8 - 12.7%						$\begin{array}{rrrrrrrrrrrrrrrrrrrrrrrrrrrrrrrrrrrr$
 91 Tyrus Wi 92 Carlos W 93 Linval Jos 94 Marshaw 97 Osa Odig 98 Jordan P 99 Chaunce 13 DeMarvic 18 Damone 35 Marist Li 41 Nick Vigil 50 Eric Kenc 57 Buddy Jo 2 Jourdan I 	itith 23 - 30.3 us Lawrence 52 - 68.4 heat 3 - 3.9.3 Vatkins Not on Roisseph sseph 13 - 17.7 vn Kneeland 44 - 57.3 ghizuwa 61 - 80.7 hillips 15 - 19.7 vg Golston 29 - 38.2 on Overshown 44 - 57.3 Clark 26 - 34.4 ufau 9 - 11.6 ui 25 - 32.2 dricks 51 - 67.7 ohnson Lewis		$\begin{array}{rrrrrrrrrrrrrrrrrrrrrrrrrrrrrrrrrrrr$	$\begin{array}{cccccccccccccccccccccccccccccccccccc$	$\begin{array}{rrrrrrrrrrrrrrrrrrrrrrrrrrrrrrrrrrrr$	$\begin{array}{rrrrr} 24 & - & 35.3\% \\ 32 & - & 47.1\% \\ IR \\ 41 & - & 60.3\% \\ 34 & - & 50.0\% \\ 29 & 42.6\% \\ IR \\ 40 & - & 58.8\% \\ 40 & - & 58.8\% \\ IR \\ 45 & - & 66.2\% \\ 63 & - & 92.6\% \\ 55 & - & 80.9\% \\ 28 & - & 41.2\% \\ 55 & - & 80.9\% \\ 28 & - & 41.2\% \\ 55 & - & 7.4\% \\ 55 & - & 7.4\% \\ 55 & - & 7.4\% \\ 55 & - & 7.4\% \\ 55 & - & 7.4\% \\ \end{array}$	$\begin{array}{rrrrrrrrrrrrrrrrrrrrrrrrrrrrrrrrrrrr$	$\begin{array}{rrrrrrrrrrrrrrrrrrrrrrrrrrrrrrrrrrrr$	$\begin{array}{rrrrrrrrrrrrrrrrrrrrrrrrrrrrrrrrrrrr$	43 - 67.2% IR 0 - 0.0% 10 - 15.6% 12 - 18.8% Not on Roster 61 - 95.3% 0 - 0.0% 64 - 100.0% 0 - 0.0% 64 - 100.0% 0 - 0.0%	$\begin{array}{rrrrrrrrrrrrrrrrrrrrrrrrrrrrrrrrrrrr$	$\begin{array}{rrrrrrrrrrrrrrrrrrrrrrrrrrrrrrrrrrrr$						$\begin{array}{rrrrrrrrrrrrrrrrrrrrrrrrrrrrrrrrrrrr$
 91 Tyrus Wi 92 Carlos W 93 Linval Joo 94 Marshaw 97 Osa Odig 98 Jordan P 99 Chaunce 13 DeMarvic 18 Damone 35 Marist Li, 41 Nick Vigil 50 Eric Kenc 57 Buddy Jo 2 Jourdan I 6 Donovan 	itith 23 - 30.3 us Lawrence 52 - 68.4 Meat 3 - 3.9.3 Vatkins Not on Ro- baseph variant 13 - 17.7 vn Kneeland 44 - 57.5 op Golston 29 - 38.2 on Overshown 44 - 57.5 Clark 26 - 34.4 uifau 9 - 11.8 il 25 - 32.6 dricks 51 - 67 ohricks 51 - 67 ohricks 51 - 67 voisson 72 - 94.3		$\begin{array}{rrrrrrrrrrrrrrrrrrrrrrrrrrrrrrrrrrrr$	$\begin{array}{rrrrrrrrrrrrrrrrrrrrrrrrrrrrrrrrrrrr$	$\begin{array}{rrrrrrrrrrrrrrrrrrrrrrrrrrrrrrrrrrrr$	$\begin{array}{rrrrrrrrrrrrrrrrrrrrrrrrrrrrrrrrrrrr$	$\begin{array}{rrrrrrrrrrrrrrrrrrrrrrrrrrrrrrrrrrrr$	$\begin{array}{rrrrrrrrrrrrrrrrrrrrrrrrrrrrrrrrrrrr$	$\begin{array}{rrrrrrrrrrrrrrrrrrrrrrrrrrrrrrrrrrrr$	$\begin{array}{rrrrrrrrrrrrrrrrrrrrrrrrrrrrrrrrrrrr$	$\begin{array}{rrrrrrrrrrrrrrrrrrrrrrrrrrrrrrrrrrrr$	$\begin{array}{rrrrrrrrrrrrrrrrrrrrrrrrrrrrrrrrrrrr$						$\begin{array}{rrrrrrrrrrrrrrrrrrrrrrrrrrrrrrrrrrrr$
 91 Tyrus Wi 92 Carlos W 93 Linval Jos 94 Marshaw 97 Osa Odig 98 Jordan P 99 Chaucei 99 Chaucei 13 DeMarvic 18 Damone i 35 Marist Liu 41 Nick Vigil 50 Eric Kenc 57 Buddy Jo 2 Jourdan I 6 Donovan 7 Trevon D 	hith 23 - 30.3 us Lawrence 52 - 66.4 heat 3 - 3.9.3 Vatkins Not on Ropseph yatkins Not on Ropseph yatkins Not on Ropseph yatkins 13 - 17.7 yor Kneeland 44 - 57.5 yor Golston 29 - 38.2 yor Golston 29 - 34.2 yor Colvershown 44 - 57.5 yor Calco 29 - 34.2 uifau 25 - 32.5 dricks 51 - 67 ohnson - Lewis 68 - 88.9 h Wilson 72 - 94.7 jöggs 72 - 94.7	33 - 55.9% 34 - 57.6% 6 10 - 16.9% r Not on Roste 24 4 - 40.7% 18 - 30.5% 40 - 67.8% 19 - 32.2% % 18 - 30.5% 18 - 30.5% % 14 - 69.5% 39 - 66.1% % 39 - 61.4% 5 - 94.9% % 34 - 57.6% 55 - 93.2%	8 12.7% 46 73.0% 51 81.0% r 9 14.3% 13 20.6% 10 15.9% 53 84.1% IR 11 17.5% 49 49 77.8% 29 46.0% 0 0.0% 63 100.0% 31 49.2% 63 100.0%	$\begin{array}{cccccccccccccccccccccccccccccccccccc$	$\begin{array}{rrrrrrrrrrrrrrrrrrrrrrrrrrrrrrrrrrrr$	$\begin{array}{rrrrrrrrrrrrrrrrrrrrrrrrrrrrrrrrrrrr$	$\begin{array}{rrrrrrrrrrrrrrrrrrrrrrrrrrrrrrrrrrrr$	$\begin{array}{rrrrrrrrrrrrrrrrrrrrrrrrrrrrrrrrrrrr$	$\begin{array}{rrrrrrrrrrrrrrrrrrrrrrrrrrrrrrrrrrrr$	$\begin{array}{rrrrrrrrrrrrrrrrrrrrrrrrrrrrrrrrrrrr$	$\begin{array}{rrrrrrrrrrrrrrrrrrrrrrrrrrrrrrrrrrrr$	$\begin{array}{rrrrrrrrrrrrrrrrrrrrrrrrrrrrrrrrrrrr$						$\begin{array}{rrrrrrrrrrrrrrrrrrrrrrrrrrrrrrrrrrrr$
 P1 Tyrus Wi 92 Carlos W 93 Linval Jos 94 Marshaw 97 Osa Odig 98 Jordan P 99 Chaunce 18 Damone 18 Damone 35 Marist Li 41 Nick Vigil 50 Eric Kenc 57 Buddy Jo 2 Jourdan I 6 Donovan 7 Trevon D 14 Markques 	itith 23 - 30.3 us Lawrence 52 - 68.4 heat 3 - 3.9.3 Vatkins Not on Roisseph sseph 13 - 17.7 vn Kneeland 44 - 57.5 ghizuwa 61 - 80.7 hillips 15 - 19.7 ay Golston 29 - 38.2 on Overshown 44 - 57.5 Clark Clark 26 - 34.4 úrdiau 9 - 11.6 il 25 - 32.5 dricks 51 - 67.7 ohrson Lewis Lewis 68 - 89.9 h Wilson 72 - 94.3 size Bell 4 - 53.3		$\begin{array}{rrrrrrrrrrrrrrrrrrrrrrrrrrrrrrrrrrrr$	$\begin{array}{rrrrrrrrrrrrrrrrrrrrrrrrrrrrrrrrrrrr$	$\begin{array}{rrrrrrrrrrrrrrrrrrrrrrrrrrrrrrrrrrrr$	$\begin{array}{rrrrrrrrrrrrrrrrrrrrrrrrrrrrrrrrrrrr$	$\begin{array}{rrrrrrrrrrrrrrrrrrrrrrrrrrrrrrrrrrrr$	$\begin{array}{rrrrrrrrrrrrrrrrrrrrrrrrrrrrrrrrrrrr$	$\begin{array}{rrrrrrrrrrrrrrrrrrrrrrrrrrrrrrrrrrrr$	$\begin{array}{rrrrrrrrrrrrrrrrrrrrrrrrrrrrrrrrrrrr$	$\begin{array}{rrrrrrrrrrrrrrrrrrrrrrrrrrrrrrrrrrrr$	$\begin{array}{rrrrrrrrrrrrrrrrrrrrrrrrrrrrrrrrrrrr$						$\begin{array}{rrrrrrrrrrrrrrrrrrrrrrrrrrrrrrrrrrrr$
 91 Tyrus Wi 92 Carlos W 93 Linval Jos 94 Marshaw 97 Osa Odig 98 Jordan P 99 Chaucei 99 Chaucei 13 DeMarvic 18 Damone i 35 Marist Liu 41 Nick Vigil 50 Eric Kenc 57 Buddy Jo 2 Jourdan I 6 Donovan 7 Trevon D 	itith 23 - 30. us Lawrence 52 - 68.4 Meat 3 - 3.9. Vatkins Not on Re- baseph varkins 13 - 17.1 varkins 61 - 80.2 philips 15 - 19.2 varkins 29 - 38.2 var Coark 26 - 34.4 varking 9 - 11.8 il 25 - 32.2 dricks 51 - 67.1 ohnson 22 - 94.3 Diggs 72 - 94.3 varson 60 - 78.2		$\begin{array}{rrrrrrrrrrrrrrrrrrrrrrrrrrrrrrrrrrrr$	$\begin{array}{cccccccccccccccccccccccccccccccccccc$	$\begin{array}{rrrrrrrrrrrrrrrrrrrrrrrrrrrrrrrrrrrr$	$\begin{array}{rrrrrrrrrrrrrrrrrrrrrrrrrrrrrrrrrrrr$	$\begin{array}{rrrrrrrrrrrrrrrrrrrrrrrrrrrrrrrrrrrr$	$\begin{array}{rrrrrrrrrrrrrrrrrrrrrrrrrrrrrrrrrrrr$	$\begin{array}{rrrrrrrrrrrrrrrrrrrrrrrrrrrrrrrrrrrr$	$\begin{array}{rrrrrrrrrrrrrrrrrrrrrrrrrrrrrrrrrrrr$	33 - 47.1% 34 - 48.6% IR 6 - 8.6% 4 - 5.7% 19 - 27.1% 64 - 91.4% Not on Roster 56 - 80.0% 70 - 100.0% 0 - 0.0% 17 - 24.3% 0 - 0.0% 63 - 90.0% 0 - 0.0% 64 - 98.6% 48 - 68.6% IR	33 - 52.4% IR 0 - 0.0% 7 - 11.1% 10 - 15.9% 57 - 90.5% Not on Roster 59 - 93.7% 62 - 98.4% 1 - 1.6% 8 - 12.7% 0 - 0.0% 63 - 100.0% 0 - 0.0% 62 - 98.4% IR						$\begin{array}{rrrrrrrrrrrrrrrrrrrrrrrrrrrrrrrrrrrr$
 P1 Tyrus Wi 92 Carlos W 93 Linval Jos 94 Marshaw 97 Osa Odig 98 Jordan P 99 Chaunce; 13 DeMarvic 18 Damone Tabelarvic 18 Damone Tabelarvic 18 Damone Tabelarvic 18 Damone Tabelarvic 18 Damone Tabelarvic 18 Damone DeMarvic 18 Dam	itith 23 - 30.3 us Lawrence 52 - 68.4 heat 3 - 39.3 Vatkins Not on Ro- seph vatkins Not on Ro- seph yasseph 13 - 17.7 phizuwa 61 - 80.3 philips 15 - 19.3 ay Golston 29 - 38.2 on Overshown 44 - 57.5 Clark Clark 26 - 34.4 úrdau 9 - 11.6 il 25 - 32.5 dröcks 51 - 67.7 ohroson - Lewis 68 - 89.1 h Wilson 72 - 94.3 Scarson 60 - 78.5 ukuamu 16 - 21.7		$\begin{array}{rrrrrrrrrrrrrrrrrrrrrrrrrrrrrrrrrrrr$	$\begin{array}{cccccccccccccccccccccccccccccccccccc$	$\begin{array}{rrrrrrrrrrrrrrrrrrrrrrrrrrrrrrrrrrrr$	$\begin{array}{rrrrrrrrrrrrrrrrrrrrrrrrrrrrrrrrrrrr$	$\begin{array}{rrrrrrrrrrrrrrrrrrrrrrrrrrrrrrrrrrrr$	$\begin{array}{rrrrrrrrrrrrrrrrrrrrrrrrrrrrrrrrrrrr$	$\begin{array}{rrrrrrrrrrrrrrrrrrrrrrrrrrrrrrrrrrrr$	$\begin{array}{rrrrrrrrrrrrrrrrrrrrrrrrrrrrrrrrrrrr$	$\begin{array}{rrrrrrrrrrrrrrrrrrrrrrrrrrrrrrrrrrrr$	$\begin{array}{rrrrrrrrrrrrrrrrrrrrrrrrrrrrrrrrrrrr$						$\begin{array}{rrrrrrrrrrrrrrrrrrrrrrrrrrrrrrrrrrrr$
 P1 Tyrus Wi 92 Carlos W 93 Linval Joo 94 Marshaw 97 Osa Odig 98 Jordan P 99 Chaunce 13 DeMarvic 18 Damone 18 Damone 35 Marist Li. 41 Nick Vigil 50 Eric Kenc 57 Buddy Jo 2 Jourdan I 6 Donovan 7 Trevon D 14 Markques 21 Caelen C 24 Israel Mu 25 Andrew E 26 DaRon B 	itith 23 - 30.3 us Lawrence 52 - 68.4 Meat 3 - 3.9.3 Vatkins Not on Reposed sseph 13 - 17.1 vn Kneeland 44 - 57.5 ghizuwa 61 - 80.3 Phillips 15 - 19.3 variant 26 - 34.4 variant 26 - 34.4 urfau 9 - 11.8 il 25 - 32.5 dricks 51 - 67.2 ohnson 22 - 94.3 Lewis 68 - 89.5 Jogss 72 - 94.3 Jarson 60 - 76.5 Booth 38.4		$\begin{array}{rrrrrrrrrrrrrrrrrrrrrrrrrrrrrrrrrrrr$	22 - 31.9% 26 - 37.7% 30 - 43.5% 10 - 14.5% 22 - 31.9% 36 - 52.2% 53 - 76.8% 1R 25 - 36.2% 59 - 85.5% 5 - 7.2% 27 - 39.1% 68 - 98.6% 2 - 2.9% 2 - 2.9% 1R	$\begin{array}{rrrrrrrrrrrrrrrrrrrrrrrrrrrrrrrrrrrr$	$\begin{array}{rrrrr} 24 & 35.3\%\\ 32 & 47.1\%\\ & IR\\ 41 & 60.3\%\\ 34 & 50.0\%\\ 29 & 42.6\%\\ IR\\ 40 & 58.8\%\\ IR\\ 45 & 66.2\%\\ 65 & 80.9\%\\ 55 & 80.9\%\\ 55 & 80.9\%\\ 55 & 80.9\%\\ 55 & 80.9\%\\ 55 & 80.9\%\\ 55 & 80.9\%\\ 55 & 7.4\%\\ 14 & 25.0\%\\ 56 & 82.4\%\\ 14 & 20.6\%\\ 2 & 2.9\%\\ 11 & 16.2\%\\ IR\\ IR\\ \end{array}$	36 - 52.9% 38 - 55.9% IR 32 - 47.1% 24 - 35.3% 15 - 22.1% IR 54 - 79.4% 68 - 100.0% 68 - 100.0% 68 - 100.0% 65 - 95.6% 65 - 95.6% 65 - 95.6% 65 - 95.6% 3 - 4.4% 15 - 22.1% IR	$\begin{array}{rrrrrrrrrrrrrrrrrrrrrrrrrrrrrrrrrrrr$	31 - 45.6% IR 19 - 27.9% 20 - 29.4% 15 - 22.1% Not on Roster 54 - 79.4% 48 - 70.6% 20 - 29.4% 16 - 23.5% 8 - 11.8% 0 - 86.8% 0 - 0.0% 59 - 86.8% 3 - 4.4% 45 - 66.2% 21 - 30.9% IR	43 - 67.2% IR 0 - 0.0% 10 - 15.6% 12 - 18.8% Not on Roster 61 - 95.3% 64 - 100.0% 23 - 35.9% 0 - 0.0% 63 - 98.4% 62 - 96.9% 3 - 4.7% 0 - 0.0% 38 - 59.4% IR	33 - 47.1% 34 - 48.6% IR 6 - 8.6% 4 - 5.7% 19 - 27.1% 64 - 91.4% Not on Roster 56 - 80.0% 70 - 100.0% 0 - 0.0% 17 - 24.3% 0 - 0.0% 63 - 90.0% 0 - 0.0% 63 - 90.0% 0 - 0.0% 64 - 68.6% IR 15 - 21.4% 58 - 82.9%	$\begin{array}{rrrrrrrrrrrrrrrrrrrrrrrrrrrrrrrrrrrr$						$\begin{array}{rrrrrrrrrrrrrrrrrrrrrrrrrrrrrrrrrrrr$
 P1 Tyrus Wi 92 Carlos W 93 Linval Jos 94 Marshaw 97 Osa Odig 98 Jordan P 99 Chaunce 99 Chaunce 13 DeMarvic 18 Damone 13 DeMarvic 13 DeMarvic 14 Dick Vigil 50 Eric Kenc 57 Buddy Jo 2 Jourdan I 6 Donovan 7 Trevon D 14 Israel Mu 25 Andrew E 26 DaRon Bi 27 Amail OT 	itth 23 - 30.3 us Lawrence 52 - 68.4 heat 3 - 3.9.3 Vatkins Not on Roisseph sseph 13 - 17.7 vn Kneeland 44 - 57.9 ghizuwa 61 - 80.7 hillips 15 - 19.7 ay Golston 29 - 38.2 on Overshown 44 - 57.9 Clark 26 - 34.4 tufau 9 - 11.6 ii 25 - 32.2 dricks 51 - 67 ohnson 128.6 Lewis 68 - 89.9.1 a Size Bell 4 - 53.3 Jacron 60 - 78.3 Jacron 60 - 78.1 Jaluan 16 - 21.7 Booth IR Irward IR		$\begin{array}{cccccccccccccccccccccccccccccccccccc$	$\begin{array}{rrrrrrrrrrrrrrrrrrrrrrrrrrrrrrrrrrrr$	$\begin{array}{rrrrrrrrrrrrrrrrrrrrrrrrrrrrrrrrrrrr$	$\begin{array}{rrrrrrrrrrrrrrrrrrrrrrrrrrrrrrrrrrrr$	$\begin{array}{rrrrrrrrrrrrrrrrrrrrrrrrrrrrrrrrrrrr$	$\begin{array}{rrrrrrrrrrrrrrrrrrrrrrrrrrrrrrrrrrrr$	31 - 45.6% IR 19 - 27.9% 20 - 29.4% 15 - 22.1% 47 - 69.1% Not on Roster 54 - 79.4% 48 - 70.6% 20 - 29.4% 60 - 88.2% 0 - 0.0% 59 - 86.8% 3 - 4.4% 45 - 66.2% 21 - 30.9% IR	43 - 67.2% IR 0 - 0.0% 10 - 15.6% 12 - 18.8% IR 57 - 89.1% Not on Roster 61 - 95.3% 64 - 100.0% 23 - 35.9% 0 - 0.0% 63 - 98.4% 62 - 96.9% 3 - 4.7% 0 - 0.0% 38 - 59.4% IR	33 - 47.1% 34 - 48.6% IR 6 - 8.6% 4 - 5.7% 19 - 27.1% 64 - 91.4% Not on Roster 56 - 80.0% 0 - 0.0% 17 - 24.3% 0 - 0.0% 63 - 90.0% 69 - 98.6% 48 - 68.6% IR 15 - 21.4% 58 - 82.9% IR	$\begin{array}{rrrrrrrrrrrrrrrrrrrrrrrrrrrrrrrrrrrr$						$\begin{array}{rrrrrrrrrrrrrrrrrrrrrrrrrrrrrrrrrrrr$
 P1 Tyrus Wi 92 Carlos W 93 Linval Jos 94 Marshaw 97 Osa Odig 98 Jordan P 99 Chaunce 13 DeMarvic 18 Damone 18 Damone 21 DeMarvic 18 Damone 18 Damone 21 DeMarvic 18 Damone 21 DeMarvic 18 Damone 21 DeMarvic 18 Damone 21 DeMarvic 18 Damone 21 DeMarvic 21 Caelen C 24 Israel Mu 26 DaRon Bi 27 Amani Or 28 Malik Hoo 	itith 23 - 30.3 us Lawrence 52 - 68.4 heat 3 - 3.9 Vatkins Not on Ro- sseph 13 - 17.5 ysbit 13 - 17.5 ghizuwa 61 - 80.5 hillips 15 - 19.7 ay Golston 29 - 38.4 ion Overshown 44 - 57.5 Clark Clark 26 - 34.4 ufrau 9 - 11.8 iii 25 - 32.5 dricks 51 - 67.7 ohnson 72 - 94.3 See Bell 4 - 52.1 Booth 33and Rruwariye IR rowariye soker	% 33 - 55.9% % 34 - 57.6% % 10 - 16.9% Her Not on Roster % 24 - 40.7% % 18 - 30.5% % 19 - 32.2% % 88 - 47.5% % 18 - 50.5% % 39 - 66.1% % 38 - 57.6% % 39 - 66.1% % 36 - 57.6% % 39 - 66.1% % 56 - 94.9% % 56 - 94.9% % 56 - 93.2% % 31 - 52.5% % 3 - 5.1% IR IR % 54 - 91.5%	8 - 12.7% 46 - 73.0% 51 - 81.0% 11 - 17.5% 49 - 15.9% 53 - 84.1% 11 - 17.5% 49 - 77.8% 12 - 19.0% 12 - 19.0% 29 - 46.0% 63 - 100.0% 63 - 100.0% 11 - 1.6% 62 - 98.4% 0 - 0.0% II - 1.6% 62 - 98.4% 0 - 0.0% IR IR 63 - 100.0%	$\begin{array}{cccccccccccccccccccccccccccccccccccc$	$\begin{array}{rrrrrrrrrrrrrrrrrrrrrrrrrrrrrrrrrrrr$	$\begin{array}{rrrrrrrrrrrrrrrrrrrrrrrrrrrrrrrrrrrr$	$\begin{array}{rrrrrrrrrrrrrrrrrrrrrrrrrrrrrrrrrrrr$	$\begin{array}{rrrrrrrrrrrrrrrrrrrrrrrrrrrrrrrrrrrr$	31 - 45.6% IR 19 - 27.9% 20 - 29.4% 15 - 22.1% IR 47 - 69.1% Not on Roster 54 - 79.4% 48 - 70.6% 20 - 29.4% 16 - 23.5% 8 - 11.8% 59 - 86.8% 0 - 88.2% 0 - 0.0% 59 - 86.8% 21 - 30.9% IR IR 65 - 95.6%	43 - 67.2% IR 0 - 0.0% 10 - 15.6% 12 - 18.8% 18 57 - 89.1% Not on Roster 64 - 100.0% 0 - 0.0% 63 - 98.4% 64 - 100.0% 0 - 0.0% 63 - 98.4% 63 - 96.9% 0 - 0.0% 38 - 59.4% IR R 10 61 - 95.3%	33 - 47.1% 34 - 48.6% IR 6 - 8.6% 4 - 5.7% 19 - 27.1% 64 - 91.4% Not on Roster 56 - 80.0% 0 - 0.0% 17 - 24.3% 0 - 0.0% 63 - 90.0% 0 - 0.0% 69 - 98.6% 48 - 68.6% IR 15 - 21.4% 58 - 82.9% IR 68 - 97.1%	33 - 52.4% IR 0 - 0.0% 7 - 11.1% 10 - 15.9% 57 - 90.5% Not on Roster 59 - 93.7% 62 - 98.4% 1 - 1.6% 8 - 12.7% 0 - 0.0% 63 - 100.0% 62 - 98.4% IR IR IR 34 - 54.0% 58 - 92.1% IR 63 - 100.0%						$\begin{array}{rrrrrrrrrrrrrrrrrrrrrrrrrrrrrrrrrrrr$
 P1 Tyrus Wi 92 Carlos W 93 Linval Jos 94 Marshaw 97 Osa Odig 98 Jordan P 99 Chance 13 DeMarvic 13 DeMarvic 13 DeMarvic 13 DeMarvic 14 Markques 2 Jourdan I 6 Donovan 7 Trevon D 14 Markques 24 Israel Mu 25 Andrew E 26 Daron Bi 27 Amani O' 28 Malik Hoc 29 Carlos 20 Juanyeh 	itith 23 - 30.3 us Lawrence 52 - 68.4 heat 3 - 39.3 Vatkins Not on Roisseph sseph 13 - 17.7 vn Kneeland 44 - 57.5 ghizuwa 61 - 80.7 hillips 15 - 19.7 ay Golston 29 - 38.2 on Overshown 44 - 57.5 Clark Clark 26 - 34.4 úrdicks 51 - 67.7 ofricks 51 - 67.7 ofrikos 51 - 67.7 oficks 51 - 67.7 oficks 68 - 89.9 tifilos 62 - 24.2 ses Bell 4 - 53.3 clasch 61 - 21.7 booth IR vukuamu 16 - 21.7 booker 72 - 94.3 odwir 4 - 5.33 odwir 4 - 5.3 odwir 4 - 5.3	% 33 - 55.9% % 34 - 57.6% % 10 - 16.9% % 10 - 16.9% % 18 - 30.5% % 40 - 67.8% % 19 - 32.2% % 18 - 30.5% % 14 - 69.5% % 3 - 5.1% % 56 - 94.9% % 55 - 93.2% % 3 - 5.1% % 35 - 51.2% % 3 - 5.1% % 3 - 5.1% % 3 - 5.1% % 3 - 5.1% % 3 - 5.1% % 3 - 5.1% % 3 - 5.1% % 3 - 5.1% % 3 - 5.1% % 3 - 5.1% % 3 - 5.1% <	8 12.7% 46 73.0% 51 81.0% r 9 13 20.6% 10 15.9% 53 84.1% 11 17.5% 49 77.8% 12 19.0% 29 46.0% 0 0.0% 63 100.0% 31 49.2% 62 98.4% 1 1.6% 62 98.4% 1 1.6% 63 0.0% IR 63 63 100.0%	$\begin{array}{rrrrrrrrrrrrrrrrrrrrrrrrrrrrrrrrrrrr$	$\begin{array}{rrrrrrrrrrrrrrrrrrrrrrrrrrrrrrrrrrrr$	$\begin{array}{rrrrrrrrrrrrrrrrrrrrrrrrrrrrrrrrrrrr$	$\begin{array}{rrrrrrrrrrrrrrrrrrrrrrrrrrrrrrrrrrrr$	$\begin{array}{rrrrrrrrrrrrrrrrrrrrrrrrrrrrrrrrrrrr$	$\begin{array}{rrrrrrrrrrrrrrrrrrrrrrrrrrrrrrrrrrrr$	$\begin{array}{rrrrrrrrrrrrrrrrrrrrrrrrrrrrrrrrrrrr$	33 - 47.1% 34 - 48.6% IR 6 - 8.6% 4 - 5.7% 19 - 27.1% 64 - 91.4% Not on Roster 56 - 80.0% 70 - 100.0% 0 - 0.0% 63 - 90.0% 0 - 0.0% 63 - 90.0% 69 - 98.6% 48 - 68.6% IR 15 - 21.4% 58 - 82.9% IR 68 - 97.1% 0 - 0.0% 24 - 34.3%	33 - 52.4% IR 0 - 0.0% 7 - 11.1% 10 - 15.9% 57 - 90.5% Not on Roster 59 - 93.7% 62 - 98.4% 1 - 1.6% 8 - 12.7% 0 - 0.0% 63 - 100.0% 62 - 98.4% IR IR IR 34 - 54.0% 58 - 92.1% IR 63 - 100.0% 0 - 0.0% 2 - 32.2%						$\begin{array}{rrrrrrrrrrrrrrrrrrrrrrrrrrrrrrrrrrrr$
 91 Tyrus Wi 92 Carlos W 93 Linval Jos 94 Marshaw 97 Osa Odig 98 Jordan P 99 Chaunce 99 Chaunce 13 DeMarvic 18 Damone 13 DeMarvic 13 DeMarvic 14 Nick Vigil 50 Eric Kenc 57 Buddy Jo 2 Jourdan I 6 Donovan 7 Trevon D 14 Markques 21 Caelen C 24 Israel Mu 25 Andrew E 26 DaRon Bi 27 Amani Or 28 Maik Hoo 29 C.J. Goo 	itith 23 - 30.3 us Lawrence 52 - 68.4 heat 3 - 39.3 Vatkins Not on Roisseph sseph 13 - 17.7 vn Kneeland 44 - 57.5 ghizuwa 61 - 80.7 hillips 15 - 19.7 ay Golston 29 - 38.2 on Overshown 44 - 57.5 Clark Clark 26 - 34.4 úrdicks 51 - 67.7 ofricks 51 - 67.7 ofrikos 51 - 67.7 oficks 51 - 67.7 oficks 68 - 89.9 tifilos 62 - 24.2 ses Bell 4 - 53.3 clasch 61 - 21.7 booth IR vukuamu 16 - 21.7 booker 72 - 94.3 odwir 4 - 5.33 odwir 4 - 5.3 odwir 4 - 5.3		8 12.7% 46 73.0% 51 81.0% r 9 13 20.6% 10 15.9% 53 84.1% 11 17.5% 49 77.8% 12 19.0% 29 46.0% 0 0.0% 63 100.0% 31 49.2% 62 98.4% 1 1.6% 62 98.4% 1 1.6% 63 0.0% IR 63 63 100.0%	$\begin{array}{rrrrrrrrrrrrrrrrrrrrrrrrrrrrrrrrrrrr$	$\begin{array}{rrrrrrrrrrrrrrrrrrrrrrrrrrrrrrrrrrrr$	$\begin{array}{rrrrrrrrrrrrrrrrrrrrrrrrrrrrrrrrrrrr$	$\begin{array}{rrrrrrrrrrrrrrrrrrrrrrrrrrrrrrrrrrrr$	$\begin{array}{rrrrrrrrrrrrrrrrrrrrrrrrrrrrrrrrrrrr$	31 - 45.6% IR 19 - 27.9% 20 - 29.4% 15 - 22.1% IR 47 - 69.1% Not on Roster 54 - 79.4% 48 - 70.6% 20 - 29.4% 16 - 23.5% 8 - 11.8% 59 - 86.8% 0 - 88.2% 0 - 0.0% 59 - 86.8% 21 - 30.9% IR IR 65 - 95.6%	$\begin{array}{rrrrrrrrrrrrrrrrrrrrrrrrrrrrrrrrrrrr$	33 - 47.1% 34 - 48.6% IR 6 - 8.6% 4 - 5.7% 19 - 27.1% 64 - 91.4% Not on Roster 56 - 80.0% 70 - 100.0% 0 - 0.0% 63 - 90.0% 0 - 0.0% 63 - 90.0% 69 - 98.6% 48 - 68.6% IR 15 - 21.4% 58 - 82.9% IR 68 - 97.1% 0 - 0.0% 24 - 34.3%	33 - 52.4% IR 0 - 0.0% 7 - 11.1% 10 - 15.9% 57 - 90.5% Not on Roster 59 - 93.7% 62 - 98.4% 1 - 1.6% 8 - 12.7% 0 - 0.0% 62 - 98.4% IR 34 - 54.0% 58 - 92.1% IR 34 - 54.0% 58 - 92.1% IR 36 - 100.0% 0 - 0.0% 100.0% 0 - 0.0% 10						$\begin{array}{rrrrrrrrrrrrrrrrrrrrrrrrrrrrrrrrrrrr$
 91 Tyrus Wi 92 Carlos W 93 Linval Jos 94 Marshaw 97 Osa Odig 98 Jordan P 99 Chance 13 DeMarvic 13 DeMarvic 18 Damone 18 DeMarvic 18 DeMarvic 18 DeMarvic 18 Damone 18 Damone	itith 23 - 30.3 us Lawrence 52 - 68.4 heat 3 - 39.3 Vatkins Not on Roisseph sseph 13 - 17.7 vn Kneeland 44 - 57.5 ghizuwa 61 - 80.7 hillips 15 - 19.7 ay Golston 29 - 38.2 on Overshown 44 - 57.5 Clark Clark 26 - 34.4 úrdicks 51 - 67.7 ofricks 51 - 67.7 ofrikos 51 - 67.7 oficks 51 - 67.7 oficks 68 - 89.9 tifilos 62 - 24.2 ses Bell 4 - 53.3 clasch 61 - 21.7 booth IR vukuamu 16 - 21.7 booker 72 - 94.3 odwir 4 - 5.33 odwir 4 - 5.3 odwir 4 - 5.3	% 33 - 55.9% % 34 - 57.6% % 10 - 16.9% # Noton Roste 24 % 40 - 67.8% % 40 - 67.8% % 40 - 67.8% % 40 - 67.8% % 40 - 67.8% % 19 - 32.2% % 41 - 69.5% % 3 - 51.1% % 34 - 57.6% % 34 - 52.5% % 34 - 52.5% % 3 - 51.1% % 34 - 52.5% % 3 - 51.5% IR - 46.8% - 91.5% % 54 - 91.5% % 54 - 91.5% % 5 - 8.5%	8 - 12.7% 46 - 73.0% 51 - 81.0% 7 9 - 14.3% 13 - 20.6% 10 - 15.9% 53 - 84.1% IR 11 - 17.5% 49 - 77.8% 12 - 19.0% 63 - 100.0% 63 - 100.0% 63 - 100.0% 62 - 98.4% 1 - 1.6% 62 - 98.4% 0 - 0.0% IR 63 - 100.0% 0 - 0.0% 0 - 0.0%	$\begin{array}{rrrrrrrrrrrrrrrrrrrrrrrrrrrrrrrrrrrr$	$\begin{array}{rrrrrrrrrrrrrrrrrrrrrrrrrrrrrrrrrrrr$	$\begin{array}{rrrrrrrrrrrrrrrrrrrrrrrrrrrrrrrrrrrr$	$\begin{array}{rrrrrrrrrrrrrrrrrrrrrrrrrrrrrrrrrrrr$	$\begin{array}{rrrrrrrrrrrrrrrrrrrrrrrrrrrrrrrrrrrr$	31 - 45.6% IP - 27.9% 20 - 29.4% 15 - 22.1% Not on Roster 54 - 79.4% 48 - 70.6% 20 - 29.4% 16 - 23.5% 8 - 11.8% 0 - 86.8% 0 - 0.0% 59 - 86.8% 3 - 4.4% 45 - 66.2% 21 - 30.9% IR IR 65 - 95.6% 0 - 0.0% 9 - 13.2%	43 - 67.2% IR 0 - 0.0% 10 - 15.6% 12 - 18.8% Not on Roster 61 - 95.3% 64 - 100.0% 0 - 0.0% 63 - 98.4% 64 - 100.0% 0 - 0.0% 63 - 98.4% 62 - 96.9% 3 - 4.7% 0 - 0.0% 63 - 98.4% IR IR IR 61 - 95.3% 0 - 0.0% 61 - 95.3% 0 - 0.0% 0 - 0.0	$\begin{array}{rrrrrrrrrrrrrrrrrrrrrrrrrrrrrrrrrrrr$	$\begin{array}{rrrrrrrrrrrrrrrrrrrrrrrrrrrrrrrrrrrr$	12/9	12/15	12/22	12/29	TBD	$\begin{array}{rrrrrrrrrrrrrrrrrrrrrrrrrrrrrrrrrrrr$
 91 Tyrus Wi 92 Carlos W 93 Linval Jos 94 Marshaw 97 Osa Odig 98 Jordan P 99 Chaunce 13 DeMarvic 18 Damone I 35 Marist Li. 14 Mick Vigil 50 Eric Kenc 57 Buddy Jo 2 Jourdan I 6 Donovan 7 Trevon D 14 Markques 2 Jourdan I 6 Danovan 7 Trevon D 14 Markques 25 Andrew E 26 DaRon Bi 27 Amani O' 28 Malik Hoc 29 C.J. Goo 30 Juanyeh 31 Josh Butt 	itith 23 - 30.3 us Lawrence 52 - 68.4 heat 3 - 39.2 Vatkins Not on Ro sseph 13 - 17.7 ny Kneeland 44 - 57.5 ghizuwa 61 - 80.2 hilips 15 - 19.2 ay Golston 29 - 38.2 on Overshown 44 - 57.5 Clark Clark 26 - 34.4 úrdau 9 - 11.8 il 25 - 32.5 dröcks 51 - 67.7 ohroson 29 - 33.2 Lewis 68 - 89.1 h Wilson 72 - 94.3 Sarson 60 - 78.3 Jukuamu 16 - 21.7 Booth R viruwariye volker ooker 72 - 94.3 ster 9/8	% 33 - 55.9% % 34 - 57.6% % 10 - 16.9% Her Not on Roster % 24 - 40.7% % 18 - 30.5% % 19 - 32.2% % 18 - 30.5% % 18 - 30.5% % 18 - 30.5% % 18 - 30.5% % 18 - 30.5% % 18 - 30.5% % 18 - 30.5% % 18 - 61.6% % 39 - 66.1% % 56 - 94.9% % 56 - 94.9% % 31 - 52.5% % 31 - 52.5% % 3 - 5.1% IR R % 54 - 91.5% % 5 - 8.5% 9/15 NO	8 12.7% 46 73.0% 51 81.0% r 9 13 20.6% 10 15.9% 53 84.1% 11 17.5% 49 77.8% 12 19.0% 29 46.0% 0 0.0% 63 100.0% 31 49.2% 62 98.4% 1 1.6% 62 98.4% 1 1.6% 63 0.0% IR 63 63 100.0%	22 - 31.9% 26 - 37.7% 30 - 43.5% 10 - 14.5% 22 - 31.9% 36 - 52.2% 53 - 76.8% 59 - 85.5% 5 - 7.2% 27 - 39.1% 68 - 98.6% 64 - 98.6% 51 - 73.9% 69 - 100.0% 68 - 98.6% 2 - 2.9% 27 - 39.1% IR 33 - 47.8% 66 - 95.7% 0 - 0.0% 3 - 4.3% 9/26 @ NYG	$\begin{array}{rrrrrrrrrrrrrrrrrrrrrrrrrrrrrrrrrrrr$	24 - 35.3% 32 - 47.1% IR 41 - 60.3% 34 - 50.0% 29 - 42.6% IR 40 - 58.8% 40 - 58.8% 63 - 92.6% 55 - 80.9% 28 - 41.2% 55 - 7.4% 34 - 50.0% 56 - 82.4% 54 - 79.4% 14 - 20.6% 2 - 2.9% 11 - 16.2% IR 65 - 95.6% 57 - 83.8% 0 - 0.0% 12 - 17.6% 10/13 DET	36 - 52.9% 38 - 55.9% 18 32 - 47.1% 24 - 35.3% 15 - 22.1% 18 54 - 79.4% 58 - 85.3% 68 - 100.0% 0 - 0.0% 34 - 50.0% 0 - 0.0% 68 - 100.0% 0 - 0.0% 65 - 95.6% 65 - 95.6% 65 - 95.6% 65 - 95.6% 67 - 98.5% 0 - 0.0% 3 - 4.4% 16 10/27 @ SF	$\begin{array}{rrrrrrrrrrrrrrrrrrrrrrrrrrrrrrrrrrrr$	31 - 45.6% IR 19 - 27.9% 20 - 29.4% 15 - 22.1% IR 47 - 69.1% Not on Roster 54 - 79.4% 48 - 70.6% 0 - 29.4% 16 - 23.5% 8 - 11.8% 60 - 88.2% 0 - 0.0% 59 - 86.8% 60 - 88.2% 21 - 30.9% IR IR 65 - 95.6% 0 - 0.0% 9 - 13.2% 11/10 PHI	$\begin{array}{rrrrrrrrrrrrrrrrrrrrrrrrrrrrrrrrrrrr$	$\begin{array}{rrrrrrrrrrrrrrrrrrrrrrrrrrrrrrrrrrrr$	33 - 52.4% IR 0 - 0.0% 7 - 11.1% 10 - 15.9% 57 - 90.5% Not on Roster 59 - 90.7% 62 - 98.4% 1 - 1.6% 8 - 12.7% 0 - 0.0% 63 - 100.0% 0 - 0.0% 62 - 98.4% IR IR IR IR 34 - 54.0% 58 - 92.1% 18 54.0% 58 - 92.1% 18 63 - 100.0% 0 - 0.0% 2 - 3.2% 29 - 46.0% 11/28 NYG	12/9 CIN	12/15 @ CAR	12/22 TB	12/29 @ PHI	TBD WAS	40 - 5.1% 280 - 35.8% 385 - 49.2% 167 - 21.3% 165 - 21.3% 197 - 25.2% 107 - 25.2% 11 - 16.7% 610 - 77.9% 34 - 4.3% 551 - 6.7% 559 - 33.1% 531 - 6.8% 671 - 8.57% 52 - 0.6% 562 - 71.8% 727 - 92.8% 614 - 78.4% 34 - 4.3% 252 - 32.2% 162 - 20.7% 38 - 4.9% 116 - 14.8% 126 - 23.2% 162 - 20.7% <tr< th=""></tr<>
 91 Tyrus Wi 92 Carlos W 93 Linval Jos 94 Marshaw 97 Osa Odig 98 Jordan P 99 Chaunce 13 DeMarvic 18 Damone i 13 DeMarvic 18 Damone i 20 Eric Kenc 57 Buddy Jos 2 Jourdan I 6 Donovan 7 Trevon D 14 Markques 21 Caelen C 24 Israel Mu 25 Andrew E 26 DaRon Bl 27 Amani Or 28 Malik Hoc 29 C.J. Goo 30 Juanyeh 31 Josh But 	ihith 23 - 30.3 us Lawrence 52 - 68.4 heat 3 - 3.9.3 Vatkins Not on Re- baseph 13 - 17.1 vin Kneeland 44 - 57.5 ghizuwa 61 - 80.3 Phillips 15 - 19.3 urfau 9 - 38.2 ion Overshown 44 - 57.5 52 - 32.5 con Cvershown 44 - 57.5 51 - 67.2 ohnson 26 - 34.2 Lewis 68 - 89.5 joligs 72 - 94.3 Jarson 60 - 78.8 ukuamu 16 - 21.7 Booth 31 Thomas jodwin 4 - 5.3 ists 02 CLI normer 73	% 33 - 55.9% % 34 - 57.6% % 10 - 16.9% Vation Rose 24 - 40.7% Nation Rose 24 - 40.7% 18 - 30.5% 40 - 67.8% 19 - 32.2% 28 - 47.5% % 14 - 69.5% 39 - 61.7% % 34 - 57.6% 39 - 66.1% % 56 - 94.9% 56 - 94.9% % 56 - 94.9% 31 - 52.5% % 31 - 52.5% 3 - 5.1% % 54 - 91.5% - 5 - 8.5% IR IR - 91.5% - 5 - 8.5%	8 - 12.7% 46 - 73.0% 51 - 81.0% 7 9 - 14.3% 13 - 20.6% 10 - 15.9% 53 - 84.1% 11 - 17.5% 19 - 14.3% 12 - 19.0% 29 - 46.0% 0 - 0.0% 63 - 100.0% 63 - 100.0% 1 - 1.6% 62 - 98.4% 0 - 0.0% IR 63 - 100.0% 0 - 0.0% 9/22	22 - 31.9% 26 - 37.7% 30 - 43.5% 10 - 14.5% 22 - 31.9% 36 - 52.2% 53 - 76.8% 53 - 76.8% 59 - 85.5% 5 - 7.2% 27 - 39.1% 68 - 98.6% 0 - 0.0% 61 - 73.9% 69 - 100.0% 68 - 98.6% 2 - 2.9% 27 - 39.1% IR 33 - 47.8% 66 - 95.7% 0 - 0.0% 3 - 4.3%	28 - 48.3% 18 35 - 60.3% 16 - 27.6% 22 - 37.9% 4 - 6.9% 42 - 72.4% 18 52 - 89.7% 58 - 100.0% 54 - 100.0% 55 - 94.8% 55 - 94.8% 55 - 94.8% 55 - 94.8% 58 - 100.0% 3 - 5.2% 0 - 0.0% 18 58 - 100.0% 58 - 100.0% 58 - 100.0%	24 - 35.3% 32 - 47.1% IR 41 - 60.3% 34 - 50.0% 29 - 42.6% IR 40 - 58.8% 40 - 58.8% 40 - 58.8% 40 - 58.8% 63 - 92.6% 55 - 80.9% 28 - 41.2% 55 - 74% 34 - 50.0% 55 - 74% 34 - 50.0% 54 - 79.4% 14 - 20.6% 2 - 2.9% 11 - 16.2% IR 65 - 95.6% 57 - 83.8% 0 - 0.0% 12 - 17.6%	36 - 52.9% 38 - 55.9% IR 32 - 47.1% 24 - 35.3% 15 - 22.1% IR 54 - 79.4% 58 - 88.3% 68 - 100.0% 0 - 0.0% 68 - 100.0% 0 - 0.0% 65 - 95.6% 65 - 95.6% 65 - 96.5% 67 - 98.5% 67 - 98.5% 0 - 0.0% 15 - 22.1% IR 26 - 38.2% 67 - 98.5% 0 - 0.0% 3 - 4.4% 10/27	28 - 49.1% 25 - 43.9% 16 - 28.1% 18 - 28.1% 18 - 31.6% 18 - 31.6% 18 - 31.6% 18 - 31.6% 18 - 31.6% 18 - 31.6% 53 - 98.2% 0 - 0.0% 55 - 96.5% 55 - 96.5% 54 - 94.7% 0 - 0.0% 18 - 22.8% 0 - 0.0% 14 - 7.0% 0 - 0.0% 11/3	31 - 45.6% IP - 27.9% 20 - 29.4% 15 - 22.1% IR 47 - 69.1% Not on Roster 54 - 79.4% 48 - 70.6% 48 - 70.6% 48 - 11.8% 60 - 88.2% 0 - 0.0% 59 - 86.8% 68 - 100.0% 59 - 86.8% 59 - 86.8% 21 - 30.9% IR IR 65 - 95.6% 0 - 0.0% 9 - 13.2% 11/10	43 - 67.2% IR 0 - 0.0% 10 - 15.6% 12 - 18.8% IZ - 18.8% IZ - 89.1% Not on Roster 61 - 95.3% 64 - 100.0% 0 - 0.0% 63 - 96.9% 3 - 4.7% 0 - 0.0% 63 - 96.9% 3 - 4.7% 0 - 0.0% 61 - 95.3% 61 - 95.3% 11/18	33 - 47.1% 34 - 48.6% IR 6 - 8.6% 4 - 5.7% 19 - 27.1% 64 - 91.4% Not on Roster 56 - 80.0% 70 - 100.0% 70 - 100.0% 70 - 100.0% 63 - 90.0% 0 - 0.0% 63 - 90.0% 0 - 0.0% 64 - 91.4% 15 - 21.4% 58 - 82.9% IR 15 - 21.4% 58 - 82.9% IR 15 - 21.4% 58 - 82.9% IR 15 - 21.4% 58 - 83.9% IR 15 - 21.4% 58 - 83.9% 17 - 0.0% 58 - 83.9% 17 - 0.0% 58 - 83.9% 17 - 10.0% 58 - 87.1% 58 - 87.1% 58 - 87.1% 58 - 8	33 - 52.4% IR 0 - 0.0% 7 - 11.1% 10 - 15.9% 57 - 90.5% Not on Roster 59 - 93.7% 62 - 98.4% 1 - 1.6% 8 - 12.7% 0 - 0.0% 62 - 98.4% 100.0% 0 - 0.0% 62 - 98.4% IR IR 34 - 54.0% 58 - 92.1% IR 63 - 100.0% 0 - 0.0% 2 - 3.2% 29 - 46.0% 11/28						$\begin{array}{rrrrrrrrrrrrrrrrrrrrrrrrrrrrrrrrrrrr$

GAME-BY-GAME PLAYER PARTICIPATION

	AT CLE	NO	BAL	AT NYG	AT PIT	DET	AT SF	AT ATL	PHI	HOU	AT WAS	NYG									
PLAYERS	9/8	9/15	9/22	9/26	10/6	10/13	10/27	11/3	11/10	11/18	11/24	11/28	12/9	12/15	12/22	12/29	1/5	GP	GS	DNP	I
Bryan Anger	Р	Р	Р	Р	Р	Р	Р	Р	Р	Р	Р	Р	-	-	-	-	-	12	0	0	0
Brandon Aubrey	P	P	P	P	P	P	P	P	P	P	P	P	-	-	-	-	-	12	0	0	0
Josh Ball T.J. Bass	PS P	PS P	PS P	PS P	PS P	PS LG	PS P	PS P	PS P	PS P	PS LG	PS P		1	-	-	-	0	0	0	0 0
Cooper Beebe	C F	C	C	C F	C	C	C F	C F	C	C	C	C	-		-	-		12	12	0	0
Markguese Bell	P	P	P	1	P	P	P	P	P	P	IR	IR	-	-	-	-	-	9	0	0	1
DaRon Bland	İR	İR	İR	İR	İR	DFR	DFR	1	1	1	CB	CB	-	-	-	-	-	2	2	Ō	3
Andrew Booth	D	D	D	CB	Р	P	D	D	PS	PS	PS	D	-	-	-	-	-	3	1	0	6
Earl Bostick	IR	IR	IR	IR	IR	IR	IR	IR	IR	IR	IR	IR	-	-	-	-	-	0	0	0	0
Jalen Brooks	P	P	P	P	Р	P	P	WR	P	D	P	P	-	-	-	-	-	11	1	0	1
Josh Butler	PS	PS	PS	PS	PS	PS	PS	P	P	CB	CB	CB	-	-	-	-	-	5	3	0	0
Caelen Carson Damone Clark	CB	CB LB	CB P	<i> </i> P	I P	l LB	P	CB	CB	P D	D P	IR P	-	1	-	-	-	6 11	5	0	5 1
Dalvin Cook	PS	PS	PS	PS	PS	PS	P	P	PS	PS	PS	PS	-		-	-		2	0	0	0
Brandin Cooks	WR	WR	WR	WR	IR	IR	İR	İR	IR	IR	DFR	WR	-	- I	-	-	-	5	5	0	0
Jalen Cropper	PS	PS	PS	PS	PS	PS	PS	PS	P	PS	PS	PS	-	-	-	-	-	1	0	0	0
Jalen Dalton	^	٨	^	^	٨	^	PS	PS	PS	PS	PS	PS	-	-	-	-	-	0	0	Ō	0
Malik Davis	PS	PS	PS	PS	PS	PS	PS	PS	PS	PS	PS	PS	-	-	-	-	-	0	0	0	0
Denzel Daxon	PS	PS	PS	PS	PS	PS	PS	PS	PS	PS	PS	PS	-	-	-	-	-	0	0	0	0
Trevon Diggs	CB	CB	CB	CB	CB	CB	CB	CB	CB	CB	1	1	-	-	-	-	-	10	10	0	2
Rico Dowdle	P	RB	RB	RB	RB	RB	1	RB	RB	RB	RB	RB	-	-	-	-	-	11	10	0	1
Chuma Edoga	IR	IR	IR	IR	IR	IR	IR	IR	IR	DFR	DNP	P	-	-	-	-	-	1	0	1	0
Ezekiel Elliott Princeton Fant	RB PS	P P	P PS	P PS	P PS	P PS	RB PS	D PS	P PS	P P	P P	P P		1	-	-	-	11	2	0	1 0
Jake Ferguson	TE		TE	TE	PS TE	TE	TE	TE	TE	TE				-	-	-		4	9	0	3
Ryan Flournoy	D	D	D	D	P	P	P	P	P	WR	P	D	-	-	-	-	-	7	1	0	5
Chauncev Golston	P	P	P	P	DE	DE	DE	DE	DE	DE	DE	DE	-	-	-	-	-	12	8	Ö	0
C.J. Goodwin	P	P	P	P	P	P	P	P	P	P	P	P	-	-	-	-	-	12	Ő	0	0
Will Grier	•	۸	^	^	۸	•	•	^	•	PS	PS	PS	-	-	-	-	-	0	0	0	0
Tyler Guyton	LT	LT	LT	LT	LT	DNP	LT	LT	1	LT	LT	LT	-	-	-	-	-	10	10	1	1
Kemon Hall	PS	PS	PS	PS	PS	PS	PS	PS	PS	Р	Р	Р	-	-	-	-	-	3	0	0	0
Kelvin Harmon	PS	PS	PS	PS	PS	PS	PS	PS	PS	PS	PS	PS	-	-	-	-	-	0	0	0	0
Darius Harris	PS	PS ^	PS ^	PS ^	PS	P P	PS P	PS	PS	PS	PS ^	PS ^	-	-	-	-	-	1	0	0	0
KJ Henry Brock Hoffman	P	P	P	P	D	P	P	D P	D	D P	RG	RG	1	-	-	-		2	0	0	4 0
Malik Hooker	S P	S	S S	S S	S S	S	S	S S	S	S	S	S	-	-	-	-	-	12	12	0	0
Phil Hoskins	PS	PS	PS	PS	PS	PS	×	^	×	×	×	۵ ۱	-	- I	-	-	-	0	0	0	0
Buddy Johnson	D	D	D	P	P	P	Р	Р	Р	Р	Р	Р	-	-	-	-	-	9	Ő	0	3
Durrell Johnson	IR	IR	IR	IR	IR	IR	•	^	•	•	۸	•	-	-	-	-	-	0	0	0	0
Emany Johnson	PS	PS	PS	PS	PS	PS	PS	PS	PS	۸	۸	•	-	-	-	-	-	0	0	0	0
Linval Joseph	P	Р	P	P	Р	P	P	P	P	P	Р	P	-	-	-	-	-	12	0	0	0
Eric Kendricks	LB	LB	LB	LB	LB		LB	LB	LB	LB	LB	LB	-	-	-	-	-	11	11	0	1
Marshawn Kneeland	P	P	P	P	DE	IR	IR	IR	IR	IR	P		-	-	-	-	-	6	1	0	1
CeeDee Lamb Trey Lance	WR I-QB3	WR I-QB3	WR I-QB3	WR I-QB3	WR I-QB3	WR I-QB3	WR I-QB3	WR I-QB3	WR	WR DNP	WR P	WR DNP		1	-	-	1	12	12 0	0	0 8
DeMarcus Lawrence	DE	DE	DE	DE	IR	IR	IR	IR	IR	IR	IR	IR	-	-	-	-	-	4	4	0	0
Carl Lawson	PS	PS	P	P	P	DE	DE	DE	P	P	P	P	-	-	-	-	-	10	3	Ö	0
Jourdan Lewis	NCB	P	NCB	P	NCB	P	CB	NCB	NCB	1	NCB	NCB	-	-	-	-	-	11	8	Ő	1
Marist Liufau	P	LB	P	LB	Р	LB	LB	Р	P	LB	Р	P	-	-	-	-	-	12	5	0	0
Hunter Luepke	Р	Р	P	P	RB	P	FB	Р	P	1	FB	P	-	-	-	-	-	11	3	0	1
Zack Martin	RG	RG	RG	RG	RG	RG	RG	RG	RG	RG	1	1	-	-	-	-	-	10	10	0	2
Jonathan Mingo	^	^	^	^	^	^	^	^	^	P	^	^	-	-	-	-	-	1	0	0	0
Brock Mogensen	PS	PS	PS	PS	PS	PS	PS	PS	PS P	PS	PS	PS	-	-	-	-	-	0	0	0	0
Israel Mukuamu Osa Odighizuwa	P DT	P DT	P DT	P DT	P DT	P DT	P DT	P DT	DT	P DT	P DT	P DT	1			-		12 12	0	0	0 0
Amani Oruwariye	PS	PS	PS	P	CB	CB	P	IR	IR	IR	IR	IR	-	-	-	-	-	4	2	0	0
DeMarvion Overshown	LB	P	LB	LB	LB	LB	LB	LB	LB	LB	LB	LB	-	-	-	-	-	12	11	0	0
Micah Parsons	DE	DE	DE	DE	Ĩ	Ĩ	Ĩ	Ĩ	DE	DE	DE	DE	-	-	-	-	-	8	8	0	4
Jordan Phillips	P	Р	IR	IR	İR	İR	DFR	DFR	٨	٨	٨	^	-	-	-	-	-	2	0	Ō	0
Dak Prescott	QB	QB	QB	QB	QB	QB	QB	QB	1	IR	IR	IR	-	-	-	-	-	8	8	0	1
Asim Richards	Р	Р	P	P	Р	P	P	Р	LT	P	Р	IR	-	-	-	-	-	11	1	0	0
Cooper Rush	P	Р	DNP	DNP	DNP	P	DNP	P	QB	QB	QB	QB	-	-	-	-	-	8	4	4	0
Luke Schoonmaker	Р	TE	P	P	Р	Р	P	Р	TE	Р	TE	TE	-	-	-	-	-	12	4	0	0
Dakoda Shepley	PS P	PS P	PS P	PS P	PS P	PS P	PS P	PS P	PS P	PS P	PS P	PS P	-		-	-	-	0	0	0	0 0
Trent Sieg Mazi Smith	NT	NT	NT	NT	NT	NT	NT	NT	NT	NT	NT P	NT	-	-	-	-	-	12 12	0	0	0
Tyler Smith	LG	LG	LG	LG	LG	LT	LG	LG	LG	LG		LG	-	1	-	-	1	11	11	0	1
Brevyn Spann-Ford	P	P	P	P	P	P	P	P	P	P	P	P	_			_		12	0	0	0
Terence Steele	RT	RT	RT	RT	RT	RT	RT	RT	RT	RT	RT	RT	-	-	-	-	-	12	12	Ő	0
John Stephens	1	1	1	D	D	D	IR	IR	IR	IR	IR	IR	-	-	-	-	-	0	0	Ō	6
Juanyeh Thomas	Р	Р	Р	Р	Р	Р	Р	Р	1	Р	Р	Р	-	-	-	-	-	11	0	0	1
Nate Thomas	IR	IR	IR	IR	IR	IR	IR	IR	IR	IR	IR	IR	-	-	-	-	-	0	0	0	0
Jalen Tolbert	WR	WR	WR	WR	WR	WR	WR	WR	WR	WR	WR	WR	-	-	-	-	-	12	12	0	0
KaVontae Turpin	P	P	P	P	P	WR	P	P	P	P	P	P	-	-	-	-	-	12	1	0	0
Deuce Vaughn	P	P	P	P	D	D	DNP	P	D	P	D	D	-	-	-	-	-	6	0	1	5
Nick Vigil Matt Walatzko	P	P	P	PS	P	P	P	P	P	P	Р	P	-	-	-	-	-	11	0	0	0
Matt Waletzko Carlos Watkins	D	D	D P	D P	D P	D P	D P	D P	P P	D P	P P	P P	1	1	-	-	1	3 10	0	0	9 0
Tyrus Wheat	P	P	D	D	P	P	P	P	P	P P	D	DNP		[-		8	0	1	3
Sam Williams	IR	IR	IR	IR	IR	IR	IR	IR	IR	IR	IR	IR	1	1	-	-		0	0	0	0
Seth Williams	A	A	^//	^	^	A	A	л. ^	A	A	PS	^	-	-	-	-	-	0	0	0	0
Donovan Wilson	s	S	S	s	S	s	s	S	S	s	S	s	-	-	-	-	-	12	12	0	0
	. v								~		~		1			1	1			-	

Position abbreviation indicated start, P=Played, D=Inactive, I-QB3=Inactive - QB3, I=Inactive/Injured, DNP=Did Not Play, PS=Practice Squad, IR=Reserve/Injured, A=Not on Roster, DFR=Reserve/Designated for Return, ^=With Other Team

2024/2023 STATISTICAL COMPARISON

COWBOYS OFFENSE	2024	2023	DIFFERENCE
Nins	5	9	-4
LOSSES	7	3	4
Points Scored	248	388	-140
Fouchdowns	24	44	-20
Field Goals Made	27	26	1
Field Goals Attempted	32	26	6
Field Goal Percentage	84.4%	100.0%	-15.6%
Third Down Efficiency	35.4%	48.5%	-13.0%
let Yards per Game	322.7	380.4	-57.8
NFL Rank Net Yds. per Game	20	5	15
Average Plays per Game	65.3	66.6	-1.3
Average Yards per Play	4.9	5.7	-0.8
Rushing Yards per Game	85.8	117.0	-31.2
NFL Rank Rush Yds. per Game	31	11	20
Average Yards per Rush	3.7	4.1	-0.4
Rushing Attempts per Game	22.9	28.4	-5.5
Rushing Touchdowns	4	11	-7
Net Passing Yards per Game	236.8	263.4	-26.6
NFL Rank Net Pass Yds. per Game	7	3	4
Yards per Pass Attempt	6.3	7.8	-1.5
Passing Attempts	479	431	48
Passing Completions	302	303	-1
Completion Percentage	63.0%	70.3%	-7.3%
Passing Touchdowns	16	26	-10
nterceptions Thrown	11	7	4
Sacks Allowed	30	27	3
Fumbles	24	9	15
Fumbles Lost	10	3	7
Penalties	86	90	-4
Penalty Yards	620	764	-144
Gross Punting Average	47.7	51.0	-3.2
Net Punting Average	43.0	46.7	-3.7
Punt Return Average	11.8	5.8	6.0
Kickoff Return Average	33.9	22.3	11.6

COWBOYS DEFENSE (OPPONENT)	2024	2023	DIFFERENCE
Points Allowed	339	220	119
Total Touchdowns Allowed	39	27	12
Field Goals Made	23	11	12
Field Goals Attempted	25	15	10
Field Goal Percentage	92.0%	73.3%	18.7%
Third Down Efficiency	34.2%	36.9%	-2.7%
Net Yards per Game	359.7	287.1	72.6
NFL Rank Net Yds. per Game	26	3	23
Average Plays per Game	62.1	59.8	2.3
Average Yards per Play	5.8	4.8	1.0
Rushing Yards per Game	147.6	106.0	41.6
NFL Rank Rush Yds. per Game	31	10	21
Average Yards per Rush	4.9	4.1	0.8
Rushing Attempts per Game	30.3	26.1	4.3
Rushing Touchdowns Allowed	21	10	11
Net Passing Yards per Game	212.1	181.1	31.0
NFL Rank Net Pass Yds. per Game	14	5	9
Yards per Pass Attempt	7.9	6.6	1.4
Passing Attempts	347	366	-19
Passing Completions	232	218	14
Completion Percentage	66.9%	59.6%	7.3%
Passing Touchdowns Allowed	17	17	0
Interceptions	9	13	-4
Sacks	34	38	-4
Fumbles Caused	14	13	1
Fumbles Recovered	5	5	0
Penalties	99	78	21
Penalty Yards	750	717	33
Gross Punting Average	46.8	46.2	0.6
Net Punting Average	39.7	41.9	-2.2
Punt Return Average	13.7	8.1	5.6
Kickoff Return Average	25.8	31.0	-5.2

Bold indicates Cowboys improvement

GAME-BY-GAME STARTERS AND INACTIVES

						2024 REGUL	AR SEASON	I					
	OFFENSE												
DATE	OPPONENT	WR	LT	LG	С	RG	RT	TE	QB	RB	FB	WR	WR
9/8	at Cleveland	B. Cooks	T. Guyton	T. Smith	C. Beebe	Z. Martin	T. Steele	J. Ferguson	D. Prescott	E. Elliott		J. Tolbert	C. Lamb
9/15	New Orleans	B. Cooks	T. Guyton	T. Smith	C. Beebe	Z. Martin	T. Steele	L. Schoonmaker	D. Prescott	R. Dowdle		J. Tolbert	C. Lamb
9/22	Baltimore	B. Cooks	T. Guyton	T. Smith	C. Beebe	Z. Martin	T. Steele	J. Ferguson	D. Prescott	R. Dowdle		J. Tolbert	C. Lamb
9/26	at N.Y. Giants	B. Cooks	T. Guyton	T. Smith	C. Beebe	Z. Martin	T. Steele	J. Ferguson	D. Prescott	R. Dowdle		J. Tolbert	C. Lamb
10/6	at Pittsburgh	J. Tolbert	T. Guyton	T. Smith	C. Beebe	Z. Martin	T. Steele	J. Ferguson	D. Prescott	R. Dowdle	H. Luepke		C. Lamb
10/13	Detroit	J. Tolbert	T. Smith	T. Bass	C. Beebe	Z. Martin	T. Steele	J. Ferguson	D. Prescott	R. Dowdle		K. Turpin	C. Lamb
10/27	at San Francisco	J. Tolbert	T. Guyton	T. Smith	C. Beebe	Z. Martin	T. Steele	J. Ferguson	D. Prescott	E. Elliott	H. Luepke		C. Lamb
11/3	at Atlanta	J. Tolbert	T. Guyton	T. Smith	C. Beebe	Z. Martin	T. Steele	J. Ferguson	D. Prescott	R. Dowdle		J. Brooks	C. Lamb
11/10	Philadelphia	J. Tolbert	A. Richards	T. Smith	C. Beebe	Z. Martin	T. Steele	J. Ferguson	C. Rush	R. Dowdle	L. Schoonmaker		C. Lamb
11/18	Houston	R. Flournoy	T. Guyton	T. Smith	C. Beebe	Z. Martin	T. Steele	J. Ferguson	C. Rush	R. Dowdle		J. Tolbert	C. Lamb
11/24	at Washington	J. Tolbert	T. Guyton	T. Bass	C. Beebe	B. Hoffman	T. Steele	L. Schoonmaker	C. Rush	R. Dowdle	H. Luepke		C. Lamb
11/28	N.Y. Giants	B. Cooks	T. Guyton	T. Smith	C. Beebe	B. Hoffman	T. Steele	L. Schoonmaker	C. Rush	R. Dowdle		J. Tolbert	C. Lamb
12/9													
12/15													
12/22													
12/29													
1/5													

	2024 REGULAR SEASON												
						DEFENSE							
DATE	OPPONENT	DE	DT	DT	DE	LB	LB	LB	СВ	NCB	СВ	S	S
9/8	at Cleveland	M. Parsons	M. Smith	0. Odighizuwa	D. Lawrence	E. Kendricks		D. Overshown	T. Diggs	J. Lewis	C. Carson	D. Wilson	M. Hooker
9/15	New Orleans	M. Parsons	M. Smith	0. Odighizuwa	D. Lawrence	D. Clark	E. Kendricks	<u>M. Liufau</u>	T. Diggs		C. Carson	D. Wilson	M. Hooker
9/22	Baltimore	M. Parsons	M. Smith	0. Odighizuwa	D. Lawrence	E. Kendricks		D. Overshown	T. Diggs	J. Lewis	C. Carson	D. Wilson	M. Hooker
9/26	at N.Y. Giants	M. Parsons	M. Smith	0. Odighizuwa	D. Lawrence	<u>M. Liufau</u>	E. Kendricks	D. Overshown	T. Diggs		A. Booth	D. Wilson	M. Hooker
10/6	at Pittsburgh	M. Kneeland	M. Smith	0. Odighizuwa	C. Golston	E. Kendricks		D. Overshown	T. Diggs	J. Lewis	A. Oruwariye	D. Wilson	M. Hooker
10/13	Detroit	C. Golston	M. Smith	0. Odighizuwa	C. Lawson	<u>M. Liufau</u>	D. Clark	D. Overshown	T. Diggs		A. Oruwariye	D. Wilson	M. Hooker
10/27	at San Francisco	C. Golston	M. Smith	0. Odighizuwa	C. Lawson	<u>M. Liufau</u>	E. Kendricks	D. Overshown	T. Diggs		J. Lewis	D. Wilson	M. Hooker
11/3	at Atlanta	C. Golston	M. Smith	0. Odighizuwa	C. Lawson	E. Kendricks		D. Overshown	T. Diggs	J. Lewis	C. Carson	D. Wilson	M. Hooker
11/10	Philadelphia	C. Golston	M. Smith	0. Odighizuwa	M. Parsons	E. Kendricks		D. Overshown	T. Diggs	J. Lewis	C. Carson	D. Wilson	M. Hooker
11/18	Houston	C. Golston	M. Smith	0. Odighizuwa	M. Parsons	<u>M. Liufau</u>	E. Kendricks	D. Overshown	T. Diggs		J. Butler	D. Wilson	M. Hooker
11/24	at Washington	C. Golston	M. Smith	0. Odighizuwa	M. Parsons	E. Kendricks		D. Overshown	J. Butler	J. Lewis	D. Bland	D. Wilson	M. Hooker
11/28	N.Y. Giants	C. Golston	M. Smith	0. Odighizuwa	M. Parsons	E. Kendricks		D. Overshown	J. Butler	J. Lewis	D. Bland	D. Wilson	M. Hooker
12/9													
12/15													
12/22													
12/29													
1/5													
Rookies	<u>underlined</u> .												

	2024 REGULAR SEASON INACTIVES											
DATE	OPPONENT	1	2	3	4	5	6	7				
9/8	at Cleveland	A. Booth	R. Flournoy	B. Johnson	T. Lance-*	J. Stephens-I	M. Waletzko					
9/15	New Orleans	A. Booth	J. Ferguson-I	R. Flournoy	B. Johnson	T. Lance-*	J. Stephens-I	M. Waletzko				
9/22	Baltimore	A. Booth	R. Flournoy	B. Johnson	T. Lance-*	J. Stephens-I	M. Waletzko	T. Wheat				
9/26	at N.Y. Giants	M. Bell-I	C. Carson-I	R. Flournoy	T. Lance-*	J. Stephens	M. Waletzko	T. Wheat				
10/6	at Pittsburgh	C. Carson-I	K. Henry	T. Lance-*	M. Parsons-I	J. Stephens	D. Vaughn	M. Waletzko				
10/13	Detroit	C. Carson-I	E. Kendricks-I	T. Lance-*	M. Parsons-I	J. Stephens	D. Vaughn	M. Waletzko				
10/27	at San Francisco	A. Booth	C. Carson-I	R. Dowdle-I	T. Lance-*	M. Parsons-I	M. Waletzko					
11/3	at Atlanta	D. Bland-I	A. Booth	E. Elliott	K. Henry	T. Lance-*	M. Parsons-I	M. Waletzko				
11/10	Philadelphia	D. Bland-I	T. Guyton-I	K. Henry	D. Prescott-I	J. Thomas-I	D. Vaughn					
11/18	Houston	D. Bland-I	J. Brooks	D. Clark	K. Henry	J. Lewis-I	H. Luepke-I	M. Waletzko				
11/24	at Washington	C. Carson	T. Diggs-I	J. Ferguson-I	Z. Martin-I	T. Smith-I	D. Vaughn	T. Wheat				
11/28	N.Y. Giants	A. Booth	T. Diggs-I	J. Ferguson-I	R. Flournoy	M. Kneeland-I	Z. Martin-I	D. Vaughn				
12/9	Cincinnati											
12/15	at Carolina											
12/22	Tampa Bay											
12/29	at Philadelphia											
1/5	Washington											
Indarlin	, n damatan yankin "l"	donotoo iniuru "*" da	natas OD2	1								

<u>Underline</u> denotes rookie, "I" denotes injury, "*" denotes QB3

Date	Opponent	ELEVAT	TIONS
9/8	@ Cleveland	LB, Nick Vigil	
9/15	New Orleans	LB, Nick Vigil	TE, Princeton Fant
9/22	Baltimore	LB, Nick Vigil	DE, Carl Lawson
9/26	@ N.Y. Giants	CB, Amari Oruwariye	DE, Carl Lawson
10/6	@ Pittsburgh	CB, Amari Oruwariye	DE, Carl Lawson
10/13	Detroit	CB, Amari Oruwariye	LB, Darius Harris
10/27	@ San Francisco	RB, Dalvin Cook	
11/3	@ Atlanta	RB, Dalvin Cook	CB, Josh Butler
11/10	Philadelphia	CB, Josh Butler	WR, Jalen Cropper
11/18	Houston	TE, Princeton Fant	DB, Kemon Hall
11/24	@ Washington	TE, Princeton Fant	DB, Kemon Hall
11/28	N.Y. Giants	DB, Andrew Booth	DB, Kemon Hall
12/9	Cincinnati		
12/15	@ Carolina		
12/22	Tampa Bay		
12/29	Philadelphia		
1/4-5/25	Washington		

SCORING DRIVES

DATE	OPPONENT	Q	TIME	PLAYS	YARDS	SCORING PLAY	DAL	OPP	Q	TIME	PLAYS	YARDS	SCORING PLAY	DAL	OPP
9/8	at Cleveland	1 2	2:28 5:56	6 11	70	B. Cooks: 21 pass from D. Prescott	7 14	3 3	1	3:16 4:17	6 12	13 75	D. Hopkins: 51 FG	0 27	3 10
		2	2:28	5	78 17	E. Elliott: 3 run B. Aubrey: 57 FG	14	3	4	4:17 6:53	12	75 64	J. Jeudy: 6 pass from D. Watson J. Ford: 2 run	33	10
		2 3	0:55 2:28	4 6	1 14	B. Aubrey: 40 FG B. Aubrey: 50 FG	20 30	3 10							
		4	2:16	6	10	B. Aubrey: 46 FG	33	10							
9/15	New Orleans	1 2	6:36 7:26	13 14	45 41	B. Aubrey: 52 FG	3 6	7 14	1	4:10 0:09	7 1	80 70	A. Kamara: 5 run R. Shaheed: 70 pass from D. Carr	0 3	7 14
		2	1:47	4	78	B. Aubrey: 38 FG C. Lamb: 65 pass from D. Prescott	13	21	2	2:09	4	70	A. Kamara: 57 pass from D. Carr	6	21
		2 3	0:39 5:55	7 10	40 51	B. Aubrey: 48 FG B. Aubrey: 40 FG	16 19	35 35	2	4:55 0:23	11 3	70 20	A. Kamara: 12 run D. Carr: 1 run	13 13	28 35
		5	5.55	10	51	b. Aubrey. 4010	15	55	3	7:56	13	70	A. Kamara: 7 run	19	41
9/22	Baltimore	1	3:03	7	24	B. Aubrey: 65 FG	3	7	4	2:38	4	5 71	B. Grupe: 26 FG L. Jackson: 9 run	19 0	44
9/ Z Z	Dattimore	2	0:23	3	37	B. Aubrey: 51 FG	6	21	1	3:52	7	70	D. Henry: 1 run	3	14
		4 4	1:48 1:46	6 7	64 56	D. Prescott: 1 run J. Tolbert: 15 pass from D. Prescott	12 18	28 28	2	2:42 3:02	8 5	88 70	R. Bateman: 13 pass from L. Jackson D. Henry: 26 run	3 6	21 28
		4	2:33	11	91	K. Turpin: 16 pass from D. Prescott	25	28							
9/26	at N.Y. Giants	1 2	6:57 1:55	12 5	75 70	R. Dowdle: 15 pass from D. Prescott C. Lamb: 55 pass from D. Prescott	7 14	3 6	1	4:43 5:55	8 11	51 55	G. Joseph: 52 FG G. Joseph: 41 FG	0 7	3 6
		3	3:36	8	28	B. Aubrey: 60 FG	17	12	2	8:10	15	52	G. Joseph: 38 FG	14	9
		4	4:17	10	48	B. Aubrey: 40 FG	20	15	3	6:18 4:20	11 10	77 28	G. Joseph: 22 FG G. Joseph: 42 FG	14 17	12 15
10/6	at Pittsburgh	1	2:25	6	21	B. Aubrey: 55 FG	3	0	1	5:02	11	52	C. Boswell: 41 FG	3	3
		2 4	3:29 8:32	8 16	51 90	B. Aubrey: 33 FG R. Dowdle: 22 pass from D. Prescott	6 13	3 10	3	3:10 5:32	6 12	72 63	C. Heyward: 16 pass from J. Fields P. Freiermuth: 6 pass from J. Fields	6 13	10 17
		4	4:36	15	70	J. Tolbert: 4 pass from D. Prescott	20	17	-	0.02	12				
10/13	Detroit	1 2	3:39 0:28	9 4	54 1	B. Aubrey: 34 FG B. Aubrey: 47 FG	3 6	0 27	1	2:15 6:06	5 12	70 58	D. Montgomery: 16 run J. Bates: 40 FG	3 3	7 10
		3	0.28 3:47	10	39	B. Aubrey: 50 FG	9	34	2	0:51	3	63	S. LaPorta: 52 pass from J. Goff	3	17
									2	6:20 2:03	11 6	39 38	J. Bates: 48 FG D. Montgomery: 1 run	3 3	20 27
									3	2:25	5	70	J. Williams: 37 pass from J. Goff	6	34
									3	3:22 5:12	6 9	44 57	J. Bates: 33 FG J. Bates: 33 FG	9 9	37 40
									4	0:02	1	4	A. St. Brown: 4 pass from J. Goff	9	47
10/27	at San Francisco	2 2	6:35 3:36	11 8	65 46	E. Elliott: 1 run B. Aubrey: 29 FG	7 10	3 3	1	4:30 1:26	7 6	55 39	A. Carlson: 50 FG A. Carlson: 44 FG	0 10	3 6
	FIGICISCO	4	3:59	10	70	C. Lamb: 7 pass from D. Prescott	17	27	3	2:03	5	60	I. Guerendo: 4 run	10	13
		4	0:53	4	70	C. Lamb: 20 pass from D. Prescott	24	30	3	4:16 5:33	7 9	32 75	G. Kittle: 2 pass from B. Purdy B. Purdy: 2 run	10 10	20 27
									4	3:33	6	47	A. Carlson: 41 FG	17	30
11/3	at Atlanta	1 2	3:32 4:27	7 9	59 70	B. Aubrey: 34 FG R. Dowdle: 3 pass from D. Prescott	3 10	0 14	1	4:09 2:50	7 5	78 53	D. London: 9 pass from K. Cousins D. Mooney: 36 pass from K. Cousins	3 3	7 14
		3	4:11	9	22	B. Aubrey: 57 FG	13	21	3	2:47	5	38	R. McCloud III: 11 pass from K.	10	21
		4	3:28	14	86	J. Tolbert: 4 pass from C. Rush	21	27	4	3:52	7	66	Cousins T. Allgeier: 6 run	13	27
11/10	Philadelphia	1	3:55	9	32	B. Aubrey: 46 FG	3	7	1	1:47	4	17	J. Hurts: 1 run	0	7
		2	0:20	4	1	B. Aubrey: 23 FG	6	7	2	1:25 2:50	7 7	84 37	D. Goedert: 14 pass from J. Hurts J. Wilson: 5 pass from J. Hurts	6 6	14 21
									3	4:17	7	83	J. Hurts: 8 run	6	28
									4	1:13 2:10	4 4	0 9	J. Elliott: 39 FG J. Elliott: 38 FG	6 6	31 34
11/18	Houston	2	0:58	3	64	K. Turpin: 64 pass from C. Rush	7	14	1	2:18	6	77	J. Mixon: 45 run	0	7
		2	3:15	8	35	B. Aubrey: 53 FG	10	17	1	5:00 5:41	10 9	63 77	J. Mixon: 1 run K. Fairbairn: 33 FG	0 7	14 17
									3	5:47	10	65	K. Fairbairn: 29 FG	10	20
11/24	at Washington	2	0:42	3	58	B. Aubrey: 46 FG	3	3	4	2:50 2:24	6 7	35 17	J. Mixon: 1 run A. Seibert: 41 FG	10 0	34
	g.on	3	5:13	8	80	J. Tolbert: 6 pass from C. Rush	10	9	3	5:07	10	60	J. Daniels: 17 run	3	9
		4 4	3:06 2:47	6 5	20 44	B. Aubrey: 48 FG L. Schoonmaker: 22 pass from C. Rush	13 1 20	9 9	4	2:14 1:09	9 6	69 37	Z. Ertz: 4 pass from J. Daniels A. Seibert: 51 FG	20 27	17 20
		4	0:13	0	0	K. Turpin: 99 ret	27	17	4	0:12	1	86	T. McLaurin: 86 pass from J. Daniels	27	26
11/28	N.Y. Giants	4	0:07 5:17	0	0 65	J. Thomas: 43 ret B. Aubrey: 23 FG	34 3	26 0	1	6:37	13	70	T. Tracy Jr.: 1 run	3	7
, 20		2	6:22	13	55	B. Aubrey: 33 FG	6	7	2	1:51	4	1	G. Gano: 46 FG	13	10
		3 3	2:03 4:59	6 9	38 70	B. Cooks: 2 pass from C. Rush R. Dowdle: 4 run	20 27	10 10	4	5:49 2:21	10 8	41 80	G. Gano: 47 FG D. Lock: 8 run	27 27	13 20
12/9															
12/15															
12/22															
12/29															
1/5															
	AVG		3:18	7.8	47.2					3:35	7.4	53.8			

TURNOVER CHART

		TAKEAWAYS				
DATE	OPPONENT	TAKEAWAY	QTR.	SCORE	YD-LINE	RESULT
9/8	at Cleveland	E. Kendricks INT (D. Watson) T. Diggs INT (D. Watson)	2 4	17-3 33-10	CLV 31 DAL 22	FG Punt
9/15	New Orleans	D. Wilson INT (D. Carr)	4	19-41	NO 47	INT
9/22	Baltimore	None				
9/26	at N.Y. Giants	A. Oruwariye INT (D. Jones)	4	20-15	DAL 4	EOG
10/6	at Pittsburgh	J. Lewis FR (E. Kendricks FF)	4	20-17	PIT 11	EOG
10/13	Detroit	None				
10/27	at San Francisco	None				
11/3	at Atlanta	D. Wilson FR (C. Lawson FF)	2	3-7	DAL 33	Downs
11/10	Philadelphia	T. Diggs INT (J. Hurts: touchback) M. Liufau FR (M. Parsons FF)	2	3-7 3-7	DAL (-8) PHI 6	Punt FG
11/18	Houston	M. Hooker INT (C. Stroud)	1	0-7	DAL 12	INT
11/24	at Washington	C. Golston INT (J. Daniels) E. Kendricks FR (D. Wilson FF) I. Mukuamu INT (J. Daniels)	2 4 4	0-3 13-9 34-26	DAL 32 WAS 44 DAL 5	Punt TD EOG
11/28	N.Y. Giants	D. Overshown INT (D. Lock) D. Overshown FR (E. Kendricks FF)	2 3	13-7 13-10	NYG 23 NYG 38	TD TD
12/9						
12/15						
12/22						
12/29						
1/5						

		GIVEAWAYS				
DATE	OPPONENT	TAKEAWAY	QTR.	SCORE	YD-LINE	RESULT
9/8	at Cleveland	None				
9/15	New Orleans	D. Prescott INT (P. Adebo) D. Prescott INT (T. Mathieu)	2 4	13-28 19-41	NO 33 NO 30	TD Punt
9/22	Baltimore	C. Lamb fumble (N. Wiggins FF; M. Williams FR)	2	3-14	BLT 9	Punt
9/26	at N.Y. Giants	None				
10/6	at Pittsburgh	D. Prescott fumble (T. Watt FF; N. Herbig FR) D. Prescott INT (D. Jackson) D. Prescott INT (J. Porter Jr.)	2 2 4	3-3 6-3 13-10	PIT 20 End Zone PIT 21	Punt End of Half TD
10/13	Detroit	D. Prescott INT (B. Branch: touchback) R. Flournoy fumble (B. Branch FF, T. Arnold FR) D. Prescott INT (B. Branch) C. Rush INT (K. Joseph: touchback)	1 3 4 4	3-7 9-37 9-40 9-47	DET (-8) DET 29 DET 49 DET (-5)	FG FG TD Downs
		K. Turpin fumble (J. Reeves-Maybin FF; M. Rodriguez FR)	4	9-47	DET 33	EOG
10/27	at San Francisco	D. Prescott INT (J. Brown) D. Prescott INT (D. Lenoir)	1 3	0-3 10-13	SF 8 DAL 32	Punt TD
11/3	at Atlanta	None				
11/10	Philadelphia	C. Rush fumble (M. Williams FR) E. Elliott fumble (Z. Baun FF; C. DeJean FR: touchback) C. Rush fumble (B. Huff FF; Z. Baun FR) J. Ferguson fumble (Z. Baun FF; R. Blankenship FR) T. Lance INT (C. Gardner-Johnson)	1 2 3 4 4	0-0 3-7 6-28 6-31 6-34	DAL 17 PHI (-8) DAL 21 DAL 45 PHI 26	TD Fumble FG FG Punt
11/18	Houston	C. Rush INT (D. Stingley Jr.) C. Rush fumble (D. Barnett FF; D. Barnett FR)	1 4	0-7 10-27	HST 30 DAL 33	TD TD
11/24	at Washington	R. Dowdle fumble (J. Newton FF; B. Wagner FR)	1	0-3	DAL 47	Punt
11/28	N.Y. Giants	None				
12/9 12/15						
12/15						
12/22 12/29 1/5						

	T	JRNOVERS
Offense:	21 Giveaways 61 Points (7 TD, 4 FG)	Ratio
Defense:	14 Takeaways 27 Points (3 TD, 2 FG)	-7 (14 takes, 21 gives)
Special Teams:	0 Giveaways 0 Points (0 TD, 0 FG)	Points Off Turnovers Ratio
	0 Takeaways 0 Points (0 TD, 0 FG)	-34 (27 scored, 61 allowed)

TAKEAWAY/GIVEAWAY CHART

DATE	OPPONENT	+/- RATIO	COWBOYS Takeaways	POINTS OFF TAKEAWAYS	COWBOYS GIVEAWAYS	POINTS OFF GIVEAWAYS	POINTS OFF TO RATIO
9/8	at Cleveland	+2	2 (0 FUM, 2 INT)	3	0 (0 FUM, 0 INT)	0	+3
9/15	New Orleans	-1	1 (0 FUM, 1 INT)	0	2 (0 FUM, 2 INT)	7	-7
9/22	Baltimore	-1	0 (0 FUM, 0 INT)	0	1 (1 FUM, 0 INT)	0	0
9/26	at N.Y. Giants	+1	1 (0 FUM, 1 INT)	0	0 (0 FUM, 0 INT)	0	0
10/6	at Pittsburgh	-2	1 (1 FUM, 0 INT)	0	3 (1 FUM, 2 INT)	7	-7
10/13	Detroit	-5	0 (0 FUM, 0 INT)	0	5 (2 FUM, 3 INT)	13	-13
10/27	at San Francisco	-2	0 (0 FUM, 0 INT)	0	2 (0 FUM, 2 INT)	7	-7
11/3	at Atlanta	+1	1 (1 FUM, 0 INT)	0	0 (0 FUM, 0 INT)	0	0
11/10	Philadelphia	-3	2 (1 FUM, 1 INT)	3	5 (4 FUM, 1 INT)	13	-10
1/18	Houston	-1	1 (0 FUM, 1 INT)	0	2 (1 FUM, 1 INT)	13	-13
1/24	at Washington	+2	3 (1 FUM, 2 INT)	7	1 (1 FUM, 0 INT)	0	+7
11/28	N.Y. Giants	+2	2 (1 FUM, 1 INT)	14	0 (0 FUM, 0 INT)	0	+14
2/09			······ · · · · · · · · · · · · · · · ·		, ,, ,		
2/15							
12/22							
12/29							
01/05							

01/05					
TOTALS -7 14	4 (5 FUM, 9 INT)	27	21 (10 FUM, 11 INT)	60	-33

FUMBLES

<u>Player</u>	Fu	m-Lo	ost
C. Lamb	1	-	1
R. Dowdle	2	-	1
J. Ferguson	3	-	1
C. Rush	7	-	2
E. Kendricks	1	-	0
C. Beebe	1	-	0
T. Guyton	1	-	1
E. Elliott	1	-	1
K. Turpin	2	-	1
R. Flournoy	1	-	1
D. Prescott	4	-	1
Total	24	-	10
Opponent	12	-	4

PLUS/MINUS TURNOVER RATIO

First Quarter Second Quarter First Half	1 Takeaway 6 Takeaways 7 Takeaways	6 Turnovers 4 Turnovers 10 Turnovers	+/- -5 2 -3
Third Quarter Fourth Quarter Overtime Second Half	1 Takeaway 6 Takeaways 0 Takeaways 7 Takeaways	3 Turnovers 8 Turnovers 0 Turnovers 11 Turnovers	-2 -2 E -4
Totals	14 Takeaways	21 Turnovers	-7

TAKE-AWAY BREAKDOWN

	<u>TA</u>	KE-AWAY	<u>s</u>		<u>P(</u>	DINTS O	FF TA	KE-AWAY	<u>′S</u>
	INTs	Fum	Total	TDs	FGs	Tot. Scores		Scoring Pct.	Pts./ Take-away
Cowboys Opponents	9 11	5 9	14 20	3 7	1 4	4 11	24 61	0.0 55.0%	1.7 3.1

FIRST DOWNS EARNED

Total First Downs (First downs on third and fourth downs)

<u>No</u> <u>Player</u>	Rushing	Receiving	Passing	<u>Total</u>
4 D. Prescott	4 (1)		84 (24)	88 (25)
10 C. Rush	3 (2)		53 (20)	56 (22)
88 C. Lamb	4	40 (10)		44 (10)
23 R. Dowdle	31 (5)	11		42 (5)
1 J. Tolbert		20 (6)		20 (6)
9 K. Turpin	1 (1)	14 (9)		15 (10)
87 J. Ferguson		15 (3)		15 (3)
15 E. Elliott	11 (5)	2 (1)		13 (6)
3 B. Cooks		9 (7)		9 (7)
40 H. Luepke	4 (4)	5 (3)		9 (7)
86 L. Schoonmake	r	9 (3)		9 (3)
89 B. Spann-Ford		6 (1)		6 (1)
83 J. Brooks		4 (1)		4 (1)
19 T. Lance	2 (1)		1 (1)	3 (2)
80 R. Flournoy		2 (1)		2 (1)
20 D. Cook		1		1
Totals	60 (19)	138 (45)	138 (45)	

Note - One awarded to the passer and receiver on a pass competion

THIRD DOWN EFFICIENCY

					C	OWBOYS						
Date	Opponent	3rd & 1	3rd & 2	3rd & 3	3rd & 4	3rd & 5	3rd & 6	3rd & 7	3rd & 8	3rd & 9	3rd & 10+	Total
9/8	at Cleveland	2/2	0 / 0	1/1	0 / 0	1/2	0 / 2	0/3	0/0	0/0	0/4	4 / 14
9/15	New Orleans	1/1	1/1	0 / 1	0/1	0/0	2/2	1/1	0/1	0/0	1/5	6 / 13
9/22	Baltimore	1/1	1/1	0/0	3/3	1/1	0/0	0 / 1	0/0	0/1	1/5	7 / 13
9/26	at N.Y. Giants	1/1	0/0	2/2	0/0	0/2	0/0	0 / 1	0/0	0/0	0/4	3 / 10
10/6	at Pittsburgh	3 / 4	0 / 0	0 / 0	1/2	2/3	1/2	0 / 0	0/0	1/1	1/3	9/15
10/13	Detroit	1/1	0/0	0/0	0/0	0/3	1/4	0/0	0/1	1/1	0/3	3 / 13
10/27	at San Francisco	0 / 0	0/0	0/1	2/4	0/2	0/0	0/1	0/0	1/1	1/3	4 / 12
11/3	at Atlanta	1/2	1/1	0/0	0/0	1/3	0/0	0/2	0/0	0/1	0/4	3 / 13
11/10	Philadelphia	1/1	2/2	0 / 1	0/1	0 / 1	0 / 1	0 / 1	0/2	0/1	0/3	3 / 14
11/18	Houston	0 / 0	0/0	0/0	0/0	2/2	1/1	0 / 0	0/2	0/3	2/7	5/15
11/24	at Washington	0/1	0/1	1/1	0/0	0/1	1/1	0/0	0/1	0/1	0/4	2/11
11/28	N.Y. Giants	1/2	2/2	0/0	1/2	1/1	1/2	0 / 1	0/1	0/1	1/3	7/15
12/9	Cincinnati											
12/15	at Carolina											
12/22	Tampa Bay											
12/29	at Philadelphia											

		3RD &	1-3: 23 / 31 =	74.2%	3RD &	4-6: 22 / 49 =	44.9%		3RD & 7-10+: 1	1 / 78 = 14.1%		
		75.0%	87.5%	57.1%	53.8%	38.1%	46.7%	9.1%	0.0%	27.3%	14.6%	35.4%
	TOTALS	12 / 16	7 / 8	4 / 7	7 / 13	8 / 21	7 / 15	1/11	0 / 8	3 / 11	7 / 48	56 / 158
1/5	Washington											

					0	PPONENT						
Date	Opponent	3rd & 1	3rd & 2	3rd & 3	3rd & 4	3rd & 5	3rd & 6	3rd & 7	3rd & 8	3rd & 9	3rd & 10+	Total
9/8	at Cleveland	0 / 0	0 / 0	0 / 0	0 / 1	0 / 0	1 / 2	0 / 2	0 / 1	0 / 1	1/8	2/15
9/15	New Orleans	0 / 0	3/3	1/1	0/0	0/0	1/1	0 / 1	0/0	0 / 0	0 / 2	5/8
9/22	Baltimore	1/2	1/1	0 / 1	0/0	1/2	1/1	0/0	0/1	0 / 0	0 / 1	4/9
9/26	at N.Y. Giants	0 / 0	0 / 0	2/2	1/3	0/0	0 / 1	0/0	1/3	1/2	0/5	5/16
10/6	at Pittsburgh	1/3	2/2	0 / 0	0 / 1	0 / 2	0 / 1	0 / 0	0 / 2	0 / 0	0 / 1	3 / 12
10/13	Detroit	1/1	0/0	0 / 0	0/0	2/2	0 / 1	0/0	1/2	0 / 2	0 / 2	4/10
10/27	at San Francisco	1/2	3/3	1/1	0 / 1	0/0	1/3	2/2	0/0	0/0	0 / 4	8/16
11/3	at Atlanta	1/1	0/0	0/1	1/1	1/2	0 / 1	0/1	1/2	0 / 1	0/3	4/13
11/10	Philadelphia	0 / 0	1/1	0 / 2	0 / 1	2/2	1/1	0 / 0	0 / 0	0 / 1	0/3	4 / 11
11/18	Houston	0/1	0/1	2/3	1/1	1/1	0 / 1	0/0	0/1	0 / 0	0/3	4/12
11/24	at Washington	1/1	0/1	2/2	0/1	0/0	0/0	0 / 4	0/0	0/2	1/1	4/12
11/28	N.Y. Giants	1/2	0/1	1/1	0 / 1	0 / 1	1/1	0/0	0 / 2	0 / 1	0 / 2	3 / 12
12/9	Cincinnati											
12/15	at Carolina											
12/22	Tampa Bay											
12/29	at Philadelphia											
1/5	Washington											
ſ	TOTALS	7 / 13	10 / 13	9 / 14	3 / 11	7 / 12	6 / 14	2/10	3 / 14	1 / 10	2 / 35	50 / 146

	3RD &	1-3: 26 / 40 =	65.0%	3RD &	4-6: 16 / 37 =	43.2%		3RD & 7-10+:	8 / 69 = 11.6%		
	53.8%	76.9%	64.3%	27.3%	58.3%	42.9%	20.0%	21.4%	10.0%	5.7%	34.2%
TUTALS	// 13	10/13	9/14	3/11	//12	0/14	2/10	3/14	1/10	2/35	50/140

FOURTH DOWN EFFICIENCY

				COW	BOYS					OPPC	NENT		
Date	Opponent	4th & 1	4th & 2	4th & 3	4th & 4	4th & 5+	Total	4th & 1	4th & 2	4th & 3	4th & 4	4th & 5+	Total
9/8	at Cleveland	0/0	0 / 0	0/0	0 / 0	0/0	0/0	1/1	0/0	0/0	1/2	1/2	3/5
9/15	New Orleans	1/1	0/0	0/0	0/1	0/1	1/3	0/0	0/0	0/0	0/0	0/0	0/0
9/22	Baltimore	0/0	0/0	0/0	0/0	0/1	0/1	0/0	0/0	0/0	0/0	0/0	0/0
9/26	at N.Y. Giants	1/1	0/0	0/0	0/0	0/0	1/1	2/2	0/0	1/1	0/0	0/1	3/4
10/6	at Pittsburgh	0/0	0 / 0	0/0	1/1	0/0	1/1	2/2	0/0	0 / 0	0/0	0/0	2/2
10/13	Detroit	0/0	0/1	0/0	0/0	1/3	1/4	0/0	1/1	0 / 1	0/0	0/0	1/2
10/27	at San Francisco	0/0	0/0	0/0	1/1	0/1	1/2	0/0	0/0	0 / 1	0/0	0/0	0/1
11/3	at Atlanta	0/1	0/1	0/0	0/0	1/3	1/5	0/0	0/0	1/1	1/1	0/0	2/2
11/10	Philadelphia	1/1	0 / 0	0/0	1/1	0/0	2/2	1/1	0/0	0/0	0 / 0	0/0	1/1
11/18	Houston	0/0	0/1	0/0	0/0	0/3	0/4	1/1	0/0	0 / 1	0/0	0/0	1/2
11/24	at Washington	0/0	0/0	0/0	0/0	0/0	0/0	0/0	0/0	0/0	0/0	0/0	0/0
11/28	N.Y. Giants	0/1	0/0	0/0	0/0	0/0	0/1	1/1	0/0	0/0	0/0	0/0	1/1
12/9	Cincinnati												
12/15	at Carolina												
12/22	Tampa Bay												
12/29	at Philadelphia												
1/5	Washington												
	TOTALS	3 / 5	0/3	0 / 0	3 / 4	2 / 12	8 / 24	8 / 8	1/1	2 / 5	2/3	1 / 3	14 / 20
		60.0%	0.0%	0.0%	75.0%	16.7%	33.3%	100.0%	100.0%	40.0%	66.7%	33.3%	70.0%

		Time	Pct	Time	Pct	Time	Pct	Tot
	Opponent	Tied	Tied	Lead	Lead	Behind	Behind	Time
9/8	@ Cleveland	5:37	9.4	51:55	86.5	2:28	4.1	60:00
9/15	New Orleans	4:06	6.8	0:00	0.0	55:54	93.2	60:00
9/22	Baltimore	5:18	8.8	0:00	0.0	54:42	91.2	60:00
9/26	@ N.Y. Giants	5:53	9.8	47:12	78.7	6:55	11.5	60:00
10/6	@ Pittsburgh	16:02	26.7	26:26	44.1	17:32	29.2	60:00
10/13	Detroit	3:36	6.0	2:11	3.6	54:13	90.4	60:00
10/27	@ San Francisco	7:41	12.8	12:58	21.6	39:21	65.6	60:00
11/3	@ Atlanta	5:24	9.0	4:09	6.9	50:27	84.1	60:00
11/10	Philadelphia	7:50	13.1	0:00	0.0	52:10	86.9	60:00
11/18	Houston	2:10	3.6	0:00	0.0	57:50	96.4	60:00
11/24	@ Washington	11:07	18.5	19:40	32.8	29:13	48.7	60:00
11/28	N.Y. Giants	5:14	8.7	48:14	80.4	6:32	10.9	60:00
12/9	Cincinnati							
12/15	@ Carolina							
12/22	Tampa Bay							
12/29	Philadelphia							
1/4-5/25	Washington							
	Total	79:58	11.1	212:45	29.5	427:17	59.3	720:00
	Average/Game	6:4	40	17:	44	35	:36	

TIME SPENT

QUARTERBACK DRIVE CHART

	Tot. Drives	TD	FG	Miss FG	Bik FG	Punt	Blk Punt	Downs	Fum	Int	Safety	Game/ Half	Tot Pts.	Score Pct	Pts/ Poss
D. Prescott	80	14	20	1	1	22	0	8	3	8	0	3	158	42.5	2.0
C. Rush	54	8	7	2	1	20	0	6	5	2	0	3	77	27.8	1.4
T. Lance	4	0	0	0	0	1	0	0	2	1	0	0	0	0.0	0.0
Cowboys Tot.	138	22	27	3	2	43	0	14	10	11	0	6	235	35.5	1.7
Opp. Totals	142	38	23	2	0	46	0	5	5	9	0	13	335	43.0	2.4

DRIVE EFFICIENCY

									C	OWBOYS											
DATE	OPPONENT	POSS	TD	PAT	2-PT	M-2PT	FG	FGA	MFG	BK-FG	PUNT	INT	FUM	SAF	DWNS	HF	GM	PTS	TD%	SCORE%	PTS/POSS
9/8	at Cleveland	14	2	3	0	0	4	4	0	0	6	0	0	0	0	1	1	26	14.3	42.9	1.9
9/15	New Orleans	10	1	1	0	0	4	4	0	0	1	2	0	0	2	0	0	19	10.0	50.0	1.9
9/22	Baltimore	11	3	1	2	0	2	2	0	0	4	0	1	0	1	0	0	25	27.3	45.5	2.3
9/26	at N.Y. Giants	9	2	2	0	0	2	3	1	0	3	0	0	0	0	0	1	20	22.2	44.4	2.2
10/6	at Pittsburgh	9	2	2	0	0	2	3	1	1	1	2	1	0	0	0	0	20	22.2	44.4	2.2
10/13	Detroit	11	0	0	0	0	3	3	0	0	2	3	2	0	1	0	0	9	0.0	27.3	0.8
10/27	at San Francisco	12	3	3	0	0	1	1	0	0	4	2	0	0	1	1	0	24	25.0	33.3	2.0
11/3	at Atlanta	11	2	2	1	1	2	2	0	0	3	0	0	0	4	0	0	21	18.2	36.4	1.9
11/10	Philadelphia	13	0	0	0	0	2	2	0	0	6	1	4	0	0	0	0	6	0.0	15.4	0.5
11/18	Houston	12	1	1	0	0	1	2	1	0	2	1	1	0	4	0	1	10	8.3	16.7	0.8
11/24	at Washington	15	2	4	0	0	2	4	2	1	6	0	1	0	0	0	0	20	13.3	40.0	1.3
11/28	N.Y. Giants	11	2	3	0	0	2	2	0	0	5	0	0	0	1	0	1	20	18.2	36.4	1.8
12/9	Cincinnati																				
12/15	at Carolina																				
12/22	Tampa Bay																				
12/29	at Philadelphia																				
1/5	Washington																				
	2024 TOTALS	138	20	22	3	1	27	32	5	2	43	11	10	0	14	2	4	220	14.5	35.5	1.6

									OF	PONENT											
DATE	OPPONENT	POSS	TD	PAT	2-PT	M-2PT	FG	FGA	MFG	BK-FG	PUNT	INT	FUM	SAF	DWNS	HF	GM	PTS	TD%	SCORE%	PTS/POSS
9/8	at Cleveland	14	2	2	0	0	1	1	0	0	7	2	0	0	2	0	0	17	14.3	21.4	1.2
9/15	New Orleans	10	6	5	0	0	1	1	0	0	1	1	0	0	0	0	1	44	60.0	70.0	4.4
9/22	Baltimore	11	4	4	0	0	0	1	1	0	4	0	0	0	0	1	1	28	36.4	36.4	2.5
9/26	at N.Y. Giants	9	0	0	0	0	5	5	0	0	1	1	0	0	1	1	0	15	0.0	55.6	1.7
10/6	at Pittsburgh	10	2	2	0	0	1	1	0	0	5	0	1	0	0	1	0	17	20.0	30.0	1.7
10/13	Detroit	12	5	5	0	0	4	4	0	0	0	0	0	0	1	1	1	47	41.7	75.0	3.9
10/27	at San Francisco	12	3	3	0	0	3	3	0	0	4	0	0	0	1	0	1	30	25.0	50.0	2.5
11/3	at Atlanta	11	4	3	1	0	0	0	0	0	5	0	1	0	0	0	1	27	36.4	36.4	2.5
11/10	Philadelphia	14	4	4	0	0	2	2	0	0	4	1	1	0	0	1	1	34	28.6	42.9	2.4
11/18	Houston	10	3	4	0	0	2	2	0	0	4	1	0	0	0	0	0	27	30.0	50.0	2.7
11/24	at Washington	16	3	1	1	1	2	3	1	0	6	2	1	0	0	1	0	26	18.8	31.3	1.6
11/28	N.Y. Giants	12	2	2	0	0	2	2	0	0	5	1	1	0	0	1	0	20	16.7	33.3	1.7
12/9	Cincinnati																				
12/15	at Carolina																				
12/22	Tampa Bay																				
12/29	at Philadelphia																				
1/5	Washington																				
	2024 TOTALS	141	38	35	2	1	23	25	2	0	46	9	5	0	5	7	6	332	27.0	43.3	2.4

OPENING DRIVES

					CC	OWBOY	S						0PP0	NENT			
			FIRS	T HAL			SE	COND	HALF		FIRST	HALF			SECON	D HAL	F
DATE	OPPONENT	PLAYS	YDS	TIME	RESULT	PLAYS	YDS	TIME	RESULT	PLAYS	YDS	TIME	RESULT	PLAYS	YDS	TIME	RESULT
09/08	at Browns	3	-1	2:21	Punt	3	3	0:55	Punt	6	13	3:16	FG	3	-14	2:01	Punt
09/15	Saints	13	45	6:36	FG	10	51	5:55	FG	7	80	4:10	TD	13	70	7:56	TD
09/22	Ravens	7	13	2:57	Punt	8	23	4:06	Punt	5	71	2:27	TD	5	70	3:02	TD
09/26	at Giants	3	5	1:14	Punt	8	28	3:36	FG	8	51	4:43	FG	11	77	6:18	FG
10/06	at Steelers	6	21	2:25	FG	8	50	3:06	Blocked FG, Downs	11	52	5:02	FG	6	72	3:10	TD
10/13	Lions	9	54	3:39	FG	10	39	3:47	FG	5	70	2:15	TD	5	70	2:25	TD
10/27	at 49ers	5	16	3:16	Punt	3	6	1:27	INT	7	55	4:30	FG	5	60	2:03	TD
11/03	at Falcons	7	59	3:32	FG	4	8	1:50	Downs	4	2	1:56	Punt	5	38	2:47	TD
11/10	Eagles	3	3	1:25	Punt	3	3	2:06	Punt	6	15	4:38	Punt	3	1	1:12	Punt
11/18	Texans	6	19	2:06	Downs	3	5	2:08	Punt	6	77	2:18	TD	10	65	5:47	FG
11/24	at Commanders	7	48	3:35	Blocked FG	8	80	5:13	TD	7	17	2:24	FG	10	60	5:07	TD
11/28	Giants	11	65	5:17	FG	6	38	2:03	TD	13	70	6:37	TD	3	8	1:20	FUM

SCORING DRIVE LENGTH

					п	ALLAS				
	<10 Yards	10-19 Yards	20-29 Yards	30-39 Yards	40-49 Yards	50-59 Yards	60-69 Yards	70-79 Yards	80-89 Yards	90+ Yards TOTAL
Opponent	TD FG Tot	TD FG Tot	TD FG Tot	TD FG Tot	TD FG Tot	TD FG Tot	TD FG Tot	TD FG Tot	TD FG Tot	TD FG Tot TD FG Tot
@ Cleveland	0 - 2 - 2	0 - 2 - 2	0 - 0 - 0	0 - 0 - 0	0 - 0 - 0	0 - 0 - 0	0 - 0 - 0	2 - 0 - 2	0 - 0 - 0	0 - 0 - 0 2 - 4 - 6
New Orleans	0 - 0 - 0	0 - 0 - 0	0 - 0 - 0	0 - 0 - 0	0 - 3 - 0	0 - 1 - 0	0 - 0 - 0	1 - 0 - 0	0 - 0 - 0	0 - 0 - 0 1 - 4 - 5
Baltimore	0 - 0 - 0	0 - 0 - 0	0 - 1 - 0	0 - 1 - 0	0 - 0 - 0	1 - 0 - 0	1 - 0 - 0	0 - 0 - 0	0 - 0 - 0	1 - 0 - 0 3 - 2 - 5
@ N.Y. Giants	0 - 0 - 0	0 - 0 - 0	0 - 1 - 0	0 - 0 - 0	0 - 1 - 0	0 - 0 - 0	0 - 0 - 0	2 - 0 - 0	0 - 0 - 0	0 - 0 - 0 2 - 2 - 4
@ Pittsburgh	0 - 0 - 0	0 - 0 - 0	0 - 1 - 1	0 - 0 - 0	0 - 0 - 0	0 - 1 - 1	0 - 0 - 0	1 - 0 - 1	0 - 0 - 0	1 - 0 - 1 2 - 2 - 4
Detroit	0 - 1 - 1	0 - 0 - 0	0 - 0 - 0	0 - 1 - 1	0 - 0 - 0	0 - 1 - 1	0 - 0 - 0	0 - 0 - 0	0 - 0 - 0	0 - 0 - 0 0 - 3 - 3
@ San Francisco	0 - 0 - 0	0 - 0 - 0	0 - 0 - 0	0 - 0 - 0	0 - 1 - 1	0 - 0 - 0	1 - 0 - 1	2 - 0 - 2	0 - 0 - 0	0 - 0 - 0 3 - 1 - 4
@ Atlanta	0 - 0 - 0	0 - 0 - 0	0 - 1 - 1	0 - 0 - 0	0 - 0 - 0	0 - 1 - 1	0 - 0 - 0	1 - 0 - 1	1 - 0 - 1	0 - 0 - 0 2 - 2 - 4
Philadelphia	0 - 1 - 1	0 - 0 - 0	0 - 0 - 0	0 - 1 - 1	0 - 0 - 0	0 - 0 - 0	0 - 0 - 0	0 - 0 - 0	0 - 0 - 0	0 - 0 - 0 0 - 2 - 2
Houston	0 - 0 - 0	0 - 0 - 0	0 - 0 - 0	0 - 1 - 1	0 - 0 - 0	0 - 0 - 0	1 - 0 - 1	0 - 0 - 0	0 - 0 - 0	0 - 0 - 0 1 - 1 - 2
@ Washington	0 - 0 - 0	0 - 0 - 0	0 - 1 - 1	0 - 0 - 0	1 - 0 - 1	0 - 1 - 1	0 - 0 - 0	0 - 0 - 0	1 - 0 - 1	0 - 0 - 0 2 - 2 - 4
N.Y. Giants	0 - 0 - 0	0 - 0 - 0	0 - 0 - 0	1 - 0 - 1	0 - 0 - 0	0 - 1 - 1	0 - 1 - 1	1 - 0 - 1	0 - 0 - 0	0 - 0 - 0 2 - 2 - 4
Cincinnati										
@ Carolina										
Tampa Bay										
@ Philadelphia										
Washington										
TOTALS	0 - 4 - 4	0 - 2 - 2	0 - 5 - 3	1 - 4 - 4	1 - 5 - 2	1 - 6 - 5	3 - 1 - 3	10 - 0 - 7	2 - 0 - 2	2 - 0 - 1 20 - 27 - 47

																						ONE																					
	<1	10 Y	ards	5	10	-19	Yaı	ds	2	20-2	θYa	rds		30-3	39 Y	ards	s	40	-49	Yar	ds	50	-59	Yar	ds	60)-69	Yar	ds	7	0-79	Yar	ds	8)-89	Yard	ds	90)+ Ya	rds		тоти	AL.
Opponent	TD	FC	;	Tot	TD	F	G	Tot	TD		FG	Тс	t T	D	FG	1	ot	TD	E	G	Tot	TD	E	G	Tot	TD	E	G	Tot	TD	F	G	Tot	TD	E	G	Tot	TD	FG	Tot	TD	FG	Tot
@ Cleveland	0	- 0	-	0	0	- '		1	0	-	0	- 0	-	0 -	0	-	0	0	- () -	0	0	- () -	0	1	-	0 -	1	1	-	0 -	1	0	- () -	0	0	- 0	- 0	2	- 1	- 3
New Orleans	0	- 1	-	0	0	- () -	0	1	-	0	- 0		0 -	0	-	0	0	- () -	0	0	- () -	0	0	-	0 -	0	4	-	0 -	0	1	- () -	0	0	- 0	- 0	6	- 1	- 7
Baltimore	0	- 0	-	0	0	- () -	0	0	-	0	- 0		0 -	0	-	0	0	- () -	0	0	- () -	0	0	-	0 -	0	3	-	0 -	0	1	- () -	0	0	- 0	- 0	4	- 0	- 4
@ N.Y. Giants	0	- 0	-	0	0	- () -	0	0	-	1	- 0		0 -	0	-	0	0	- () -	0	0	- 3	3 -	0	0	-	0 -	0	0	-	1 -	0	0	- () -	0	0	- 0	- 0	0	- 5	- 5
@ Pittsburgh	0	- 0	-	0	0	- () -	0	0	-	0	- 0	1	0 -	0	-	0	0	- () -	0	0	- 1	1 -	1	1	-	0 -	1	1	-	0 -	1	0	- () -	0	0	- 0	- 0	2	- 1	- 3
Detroit	1	- 0	-	1	0	- () -	0	0	-	0	- 0		1 -	1	-	2	0	- 1	1 -	1	0	- 2	2 -	2	1	-	0 -	1	2	-	0 -	2	0	- () -	0	0	- 0	- 0	5	- 4	- 9
@ San Francisco	0	- 0	-	0	0	- () -	0	0	-	0	- 0		1 -	1	-	2	0	- 1	1 -	1	0	- 1	1 -	1	1	-	0 -	1	1	-	0 -	1	0	- () -	0	0	- 0	- 0	3	- 3	- 6
@ Atlanta	0	- 0	-	0	0	- () -	0	0	-	0	- 0		1 -	0	-	1	0	- () -	0	1	- () -	1	1	-	0 -	1	1	-	0 -	1	0	- () -	0	0	- 0	- 0	4	- 0	- 4
Philadelphia	0	- 2	-	2	1	- () -	1	0	-	0	- 0		1 -	0	-	1	0	- () -	0	0	- () -	0	0	-	0 -	0	0	-	0 -	0	2	- () -	2	0	- 0	- 0	4	- 2	- 6
Houston	0	- 0	-	0	0	- () -	0	1	-	0	- 1		1 -	0	-	1	0	- () -	0	0	- () -	0	1	-	1 -	2	1	-	1 -	2	0	- () -	0	0	- 0	- 0	4	- 2	- 6
@ Washington	0	- 0	-	0	0	- 1	I -	1	0	-	0	- 0		0 -	1	-	1	0	- () -	0	0	- () -	0	2	-	0 -	2	0	-	0 -	0	1	- () -	1	0	- 0	- 0	3	- 2	- 5
N.Y. Giants	0	- 1	-	1	0	- () -	0	0	-	0	- 0	1	0 -	0	-	0	0	- 1	1 -	1	0	- () -	0	0	-	0 -	0	1	-	0 -	1	1	- () -	1	0	- 0	- 0	2	- 2	- 4
Cincinnati																																											
@ Carolina																																											
Tampa Bay																																											
@ Philadelphia																																											
Washington																																											
TOTALS	1	- 4	-	4	1	- 2	2 -	3	2	-	1	- 1		5-	3	-	8	0	- 3	3 -	3	1	- 7	7 -	5	8	-	1 -	9	15	-	2 -	9	6	- () -	4	0	- 0	- 0	39	- 23	- 62

INSIDE THE 20

								COW	BOYS									
						Miss			Blk/					Drive End	s		Score	
Date	Opponent	Pos	TD	PAT	2-Pt.	PAT	FG	FGA	MFG	INT	Fum	Dwns	Half	Game	Pts	TD%	Pct.	Pts/Poss
9/8	at Cleveland	1	1	1	0	0	0	0	0	0	0	0	0	0	7	100.0	100.0	7.0
9/15	New Orleans	3	0	0	0	0	2	2	0	0	0	1	0	0	6	0.0	66.7	2.0
9/22	Baltimore	4	3	1	0	0	0	0	0	0	1	0	0	0	19	75.0	75.0	4.8
9/26	at N.Y. Giants	1	1	1	0	0	0	0	0	0	0	0	0	0	7	100.0	100.0	7.0
10/6	at Pittsburgh	4	1	1	0	0	1	1	0	1	1	0	0	0	10	25.0	50.0	2.5
10/13	Detroit	3	0	0	0	0	1	1	0	2	0	0	0	0	3	0.0	33.3	1.0
10/27	at San Francisco	3	2	2	0	0	1	1	0	0	0	0	0	0	17	66.7	100.0	5.7
11/3	at Atlanta	3	2	1	1	0	1	1	0	0	0	0	0	0	18	66.7	100.0	6.0
11/10	Philadelphia	2	0	0	0	0	1	1	0	0	1	0	0	0	3	0.0	50.0	1.5
11/18	Houston	1	0	0	0	0	0	0	0	0	0	1	0	0	0	0.0	0.0	0.0
11/24	at Washington	3	2	2	0	0	0	1	1	0	0	0	0	0	14	66.7	66.7	4.7
11/28	N.Y. Giants	4	2	2	0	0	2	2	0	0	0	0	0	0	20	50.0	100.0	5.0
12/9	Cincinnati							-						-			-	

12/15 at Carolina

12/22 Tampa Bay 12/29 at Philadelphia

1/5 Washington

	TOTALS	32	14	11	1	0	9	10	1	3	3	2	0	0	124	43.8	71.9	3.9
								OPPO	NENT									
						Miss			Blk/				I	Drive End	s		Score	
Date	Opponent	Pos	TD	PAT	2-Pt.	PAT	FG	FGA	MFG	INT	Fum	Dwns	Half	Game	Pts	TD%	Pct.	Pts/Poss
9/8	at Cleveland	2	2	2	0	0	0	0	0	0	0	0	0	0	14	100.0	100.0	7.0
9/15	New Orleans	5	4	3	0	1	1	1	0	0	0	0	0	0	30	80.0	100.0	6.0
9/22	Baltimore	3	3	3	0	0	0	0	0	0	0	0	0	0	21	100.0	100.0	7.0
9/26	at N.Y. Giants	2	0	0	0	0	2	2	0	0	0	0	0	0	6	0.0	100.0	3.0
10/6	at Pittsburgh	2	2	2	0	0	0	0	0	0	0	0	0	0	14	100.0	100.0	7.0
10/13	Detroit	5	3	3	0	0	2	2	0	0	0	0	0	0	27	60.0	100.0	5.4
10/27	at San Francisco	4	3	3	0	0	0	0	0	0	0	0	0	1	21	75.0	75.0	5.3
11/3	at Atlanta	3	3	2	0	0	0	0	0	0	0	0	0	0	20	100.0	100.0	6.7
11/10	Philadelphia	5	4	4	0	0	0	0	0	1	0	0	0	0	28	80.0	80.0	5.6
11/18	Houston	4	2	2	0	0	2	2	0	0	0	0	0	0	20	50.0	100.0	5.0
11/24	at Washington	2	2	0	1	1	0	0	0	0	0	0	0	0	14	100.0	100.0	7.0
11/28	N.Y. Giants	2	2	2	0	0	0	0	0	0	0	0	0	0	14	100.0	100.0	7.0
12/9	Cincinnati																	
12/15	at Carolina																	
12/22	Tampa Bay																	
12/29	at Philadelphia																	
1/5	Washington																	
	TOTALS	39	30	26	1	2	7	7	0	1	0	0	0	1	229	76.9	94.9	5.9

GOAL TO GO

								COW	BOYS									
						Miss			Blk/					Drive End	s		Score	
Date	Opponent	Pos	TD	PAT	2-Pt.	PAT	FG	FGA	MFG	INT	Fum	Dwns	Half	Game	Pts	TD%	Pct.	Pts/Poss
9/8	at Cleveland	1	1	1	0	0	0	0	0	0	0	0	0	0	7	100.0	100.0	7.0
9/15	New Orleans	0	0	0	0	0	0	0	0	0	0	0	0	0	0	0.0	0.0	0.0
9/22	Baltimore	2	1	0	0	0	0	0	0	0	1	0	0	0	6	50.0	50.0	3.0
9/26	at N.Y. Giants	1	1	1	0	0	0	0	0	0	0	0	0	0	7	100.0	100.0	7.0
10/6	at Pittsburgh	1	1	1	0	0	0	0	0	0	0	0	0	0	7	100.0	100.0	7.0
10/13	Detroit	1	0	0	0	0	0	0	0	1	0	0	0	0	0	0.0	0.0	0.0
10/27	at San Francisco	2	2	2	0	0	0	0	0	0	0	0	0	0	14	100.0	100.0	7.0
11/3	at Atlanta	2	2	1	1	0	0	0	0	0	0	0	0	0	15	100.0	100.0	7.5
11/10	Philadelphia	2	0	0	0	0	1	1	0	0	1	0	0	0	3	0.0	50.0	1.5
11/18	Houston	0	0	0	0	0	0	0	0	0	0	0	0	0	0	0.0	0.0	0.0
11/24	at Washington	1	1	1	0	0	0	0	0	0	0	0	0	0	7	100.0	100.0	7.0
11/28	N.Y. Giants	2	2	2	0	0	0	0	0	0	0	0	0	0	14	100.0	100.0	7.0
12/9	Cincinnati																	

12/15 at Carolina

12/22 Tampa Bay 12/29 at Philadelphia

1/5 Washington

	TOTALS	15	11	9	1	0	1	1	0	1	2	0	0	0	80	73.3	80.0	5.3
								OPPO	NENT									
						Miss			Blk/				I	Drive End	s		Score	
Date	Opponent	Pos	TD	PAT	2-Pt.	PAT	FG	FGA	MFG	INT	Fum	Dwns	Half	Game	Pts	TD%	Pct.	Pts/Poss
9/8	at Cleveland	2	2	2	0	0	0	0	0	0	0	0	0	0	14	100.0	100.0	7.0
9/15	New Orleans	3	3	2	0	1	0	0	0	0	0	0	0	0	20	100.0	100.0	6.7
9/22	Baltimore	2	2	2	0	0	0	0	0	0	0	0	0	0	14	100.0	100.0	7.0
9/26	at N.Y. Giants	1	0	0	0	0	1	1	0	0	0	0	0	0	3	0.0	100.0	3.0
10/6	at Pittsburgh	1	1	1	0	0	0	0	0	0	0	0	0	0	7	100.0	100.0	7.0
10/13	Detroit	3	2	2	0	0	1	1	0	0	0	0	0	0	17	66.7	100.0	5.7
10/27	at San Francisco	4	3	3	0	0	0	0	0	0	0	0	0	1	21	75.0	75.0	5.3
11/3	at Atlanta	2	2	2	0	0	0	0	0	0	0	0	0	0	14	100.0	100.0	7.0
11/10	Philadelphia	3	3	3	0	0	0	0	0	0	0	0	0	0	21	100.0	100.0	7.0
11/18	Houston	2	2	2	0	0	0	0	0	0	0	0	0	0	14	100.0	100.0	7.0
11/24	at Washington	1	1	0	1	0	0	0	0	0	0	0	0	0	8	100.0	100.0	8.0
11/28	N.Y. Giants	2	2	2	0	0	0	0	0	0	0	0	0	0	14	100.0	100.0	7.0
12/9	Cincinnati																	
12/15	at Carolina																	
12/22	Tampa Bay																	
12/29	at Philadelphia																	
1/5	Washington																	
	TOTALS	26	23	21	1	1	2	2	0	0	0	0	0	1	167	88.5	96.2	6.4

RUSHES/COMPLETIONS CHART

		2024 REGULAR S	EASON COWBOYS ADVANCES		
DATE	OPPONENT	RUSHES	COMPLETIONS	ADVANCES	OUTCOME
9/8	at Cleveland	25	19	44	W 33-17
9/15	New Orleans	21	28	49	L 44-19
9/22	Baltimore	16	28	44	L 28-25
9/26	at N.Y. Giants	23	22	45	W 20-15
10/6	at Pittsburgh	31	29	60	W 20-17
10/13	Detroit	17	25	42	L 47-9
10/27	at San Francisco	19	25	44	L 30-24
11/3	at Atlanta	21	31	52	L 27-21
11/10	Philadelphia	24	17	41	L 34-6
11/18	Houston	18	33	51	L 34-10
11/24	at Washington	28	24	52	W 34-26
11/28	N.Y. Giants	32	21	53	W 27-20
12/9	Cincinnati				
12/15	at Carolina				
12/22	Tampa Bay				
12/29	at Philadelphia				
1/5	Washington				
TOTALS		275	302	577	

		2024 REGULAR SE	ASON OPPONENT ADVANCES	3	
DATE	OPPONENT	RUSHES	COMPLETIONS	ADVANCES	OUTCOME
9/8	at Cleveland	19	24	43	W 33-17
9/15	New Orleans	39	11	50	L 44-19
9/22	Baltimore	45	12	57	L 28-25
9/26	at N.Y. Giants	24	29	53	W 20-15
10/6	at Pittsburgh	26	16	42	W 20-17
10/13	Detroit	36	19	55	L 47-9
10/27	at San Francisco	36	18	54	L 30-24
11/3	at Atlanta	30	19	49	L 27-21
11/10	Philadelphia	38	15	53	L 34-6
11/18	Houston	25	23	48	L 34-10
11/24	at Washington	25	25	50	W 34-26
11/28	N.Y. Giants	21	21	42	W 27-20
12/9	Cincinnati				
12/15	at Carolina				
12/22	Tampa Bay				
12/29	at Philadelphia				
1/5	Washington				
TOTALS		364	232	596	

COWBOYS RECORD WHEN:		
Having 45 or more advances	4 - 3	
Having 50 or more advances	3 - 2	
Having less than 45 advances	1 - 4	
Having less than 50 advances	2 - 5	
Allowing 45 or more advances	2-7	
Allowing 50 or more advances	2 - 5	
Allowing less than 45 advances	3 - 0	
Allowing less than 50 advances	3 - 2	

NOTE: Advances equal to all rushing attempts plus completions.

QUARTER BY QUARTER ANALYSIS

						DALL	AS									<u>c</u>	OPPO	<u>NENT</u>				
										1:	st Quar	ter										
	1				1st		3rd Do	own		Pen	alties					1st		3rd Do	own		Pena	alties
	Pts	Yds	Rush	Pass	Dwns	Md	Att	Pct	TOP	No.	Yds	Pts	Yds	Rush	Pass	Dwns	Md	Att	Pct	TOP	No.	Yds
@ Cle	7	110	32	78	5	2	4	50.0%	8:24	3	25	3	30	12	18	1	0	3	0.0%	6:36	5	25
NO	3	81	33	48	6	1	3	33.3%	10:41	1	10	14	150	15	135	5	1	1	100.0%	4:19	2	20
Bal	3	102	23	79	6	3	5	60.0%	8:41	3	19	14	141	55	86	7	1	1	100.0%	6:19	1	5
@ NYG	7	100	18	82	5	2	3	66.7%	8:11	3	25	3	73	16	57	2	2	3	66.7%	6:49	1	15
@ Pit	3	91	9	82	4	1	4	25.0%	8:07	4	25	3	44	28	16	5	1	3	33.3%	6:53	1	5
Det	3	107	9	98	6	1	3	33.3%	8:11	0	0	7	128	71	57	6	2	2	100.0%	6:49	2	10
@ SF	0	65	28	37	4	1	2	50.0%	8:36	2	15	3	96	19	77	2	1	3	33.3%	6:24	2	15
@ Atl	3	56	6	50	3	0	2	0.0%	5:41	1	10	7	113	35	78	6	1	3	33.3%	9:19	2	15
Phi	3	35	26	9	2	1	3	33.3%	5:25	1	5	7	97	50	47	7	2	3	66.7%	9:35	2	15
Hou	0	50	21	29	3	0	2	0.0%	5:28	3	20	14	142	67	75	8	2	4	50.0%	9:32	2	10
@ Was	0	93	26	67	5	1	3	33.3%	9:11	0	0	3	56	53	3	3	1	3	33.3%	5:49	1	5
NYG	3	112	50	62	7	2	3	66.7%	8:23	1	15	7	70	59	11	5	2	3	66.7%	6:37	1	5
Cin																						
@ Car																						
тв																						
@ Phi																						
Was																						
Totals	35	1,002	281	721	56	15	37	40.5%	7:55	22	169	85	1,140	480	660	57	16	32	50.0%	7:05	22	145

2nd Quarter

										2r	nd Qua	rter										
					1st		3rd Do	own		Pen	alties					1st		3rd D	own		Pena	alties
	Pts	Yds	Rush	Pass	Dwns	Md	Att	Pct	TOP	No.	Yds	Pts	Yds	Rush	Pass	Dwns	Md	Att	Pct	TOP	No.	Yds
@ Cle	14	106	44	62	8	2	5	40.0%	11:32	1	5	0	24	11	13	0	0	3	0.0%	3:28	2	14
NO	10	145	14	131	9	3	4	75.0%	7:33	1	5	14	160	73	87	9	2	2	100.0%	7:27	1	5
Bal	3	67	9	58	2	1	3	33.3%	4:32	1	10	7	131	56	75	8	4	4	100.0%	10:28	2	10
@ NYG	7	85	11	74	3	0	2	0.0%	2:55	6	45	6	94	13	81	6	3	6	50.0%	12:05	2	10
@ Pit	3	111	14	97	4	1	2	50.0%	5:42	1	5	0	45	42	3	2	0	4	0.0%	9:18	4	30
Det	3	4	5	-1	0	0	4	0.0%	4:06	3	15	20	134	21	113	8	0	3	0.0%	10:54	0	0
@ SF	10	86	18	68	7	3	5	60.0%	8:24	1	5	3	118	51	67	5	1	4	25.0%	6:36	4	34
@ Atl	7	119	74	45	8	0	2	0.0%	8:31	2	10	7	68	10	58	3	1	4	25.0%	6:29	2	11
Phi	3	69	42	27	6	1	5	20.0%	9:05	1	5	7	91	32	59	6	1	2	50.0%	5:55	4	29
Hou	10	159	12	147	9	3	6	50.0%	7:00	2	20	3	90	13	77	5	0	3	0.0%	8:00	4	19
@ Was	3	83	17	66	4	0	3	0.0%	8:56	0	0	0	57	5	52	4	0	3	0.0%	6:04	3	18
NYG	10	63	9	54	4	1	6	16.7%	7:50	4	19	3	33	12	21	4	1	5	20.0%	7:10	5	35
Cin																						
@ Car																						
TB																						
@ Phi																						
Was																						
Totals	83	1,097	269	828	64	15	47	31.9%	7:11	23	144	70	1,045	339	706	60	13	43	30.2%	7:50	33	215

												i										
					1st		3rd Do	own		Pen	alties					1st		3rd Do	own		Pena	lties
_	Pts	Yds	Rush	Pass	Dwns	Md	Att	Pct	TOP	No.	Yds	Pts	Yds	Rush	Pass	Dwns	Md	Att	Pct	TOP	No.	Yds
@ Cle	16	26	21	5	1	0	3	0.0%	4:41	3	20	7	71	12	59	6	2	5	40.0%	10:19	3	20
NO	3	87	21	66	3	2	3	66.7%	7:04	2	11	6	69	49	20	6	2	2	100.0%	7:56	1	5
Bal	0	52	11	41	6	0	1	0.0%	5:42	2	15	7	122	122	0	5	1	2	50.0%	9:18	7	60
@ NYG	3	48	24	24	2	0	2	0.0%	6:02	2	19	3	91	-3	94	5	0	2	0.0%	8:58	0	0
@ Pit	0	121	41	80	7	3	4	75.0%	10:29	4	35	7	83	5	78	5	0	1	0.0%	4:31	1	5
Det	3	53	2	51	4	1	3	33.3%	4:49	0	0	10	186	67	119	9	1	2	50.0%	10:11	4	28
@ SF	0	16	10	6	0	0	2	0.0%	3:08	2	5	21	167	64	103	10	5	5	100.0%	11:52	1	0
@ Atl	3	71	40	31	3	1	4	25.0%	8:42	4	25	7	66	39	27	4	1	2	50.0%	6:18	0	0
Phi	0	4	5	-1	0	0	3	0.0%	5:38	2	15	14	116	66	50	8	1	2	50.0%	9:22	1	5
Hou	0	67	4	63	5	0	3	0.0%	7:00	1	10	3	99	12	87	4	1	2	50.0%	8:00	2	25
@ Was	7	74	19	55	6	0	1	0.0%	7:28	2	10	6	76	53	23	4	3	5	60.0%	7:32	2	34
NYG	14	90	16	74	6	3	3	100.0%	7:02	0	0	0	57	37	20	3	0	2	0.0%	7:58	3	28
Cin																						
@ Car																						
TB																						
@ Phi																						
Was																						
Totals	49	709	214	495	43	10	32	31.3%	6:29	24	165	91	1,203	523	680	69	17	32	53.1%	8:31	25	210

3rd Quarter

										4th	Quarte	r/OT								_		
	I				1st		3rd Do	own		Pen	alties					1st		3rd Do	own		Pena	lties
	Pts	Yds	Rush	Pass	Dwns	Md	Att	Pct	TOP	No.	Yds	Pts	Yds	Rush	Pass	Dwns	Md	Att	Pct	TOP	No.	Yds
@ Cle	3	23	5	18	1	0	2	0.0%	4:29	4	35	7	105	58	47	8	0	4	0.0%	10:31	1	5
NO	0	40	0	40	2	0	3	0.0%	4:11	0	0	3	53	53	0	4	0	3	0.0%	10:49	1	10
Bal	19	191	4	187	12	3	4	75.0%	6:20	0	0	0	62	41	21	4	1	3	33.3%	8:40	3	30
@ NYG	3	60	27	33	4	1	3	33.3%	7:15	0	0	3	45	0	45	3	0	5	0.0%	7:45	1	10
@ Pit	14	122	45	77	10	4	5	80.0%	8:11	2	22	7	54	17	37	5	2	4	50.0%	6:49	2	10
Det	0	87	37	50	6	1	3	33.3%	8:11	1	15	10	44	25	19	4	1	3	33.3%	6:49	2	25
@ SF	14	125	0	125	7	0	3	0.0%	6:40	1	5	3	88	89	-1	2	1	4	25.0%	8:20	2	24
@ Atl	8	132	17	115	9	2	5	40.0%	7:46	2	10	6	63	16	47	4	1	4	25.0%	7:14	0	0
Phi	0	38	24	14	3	1	3	33.3%	5:51	1	15	6	44	39	5	3	0	4	0.0%	9:09	0	0
Hou	0	112	27	85	7	2	4	50.0%	9:55	3	16	14	60	49	11	4	1	3	33.3%	5:05	1	15
@ Was	24	82	30	52	4	1	4	25.0%	9:37	2	10	17	223	35	188	8	0	1	0.0%	5:23	2	20
NYG	0	52	47	5	4	1	3	33.3%	8:21	1	14	10	87	8	79	5	0	2	0.0%	6:39	4	30
Cin																						
@ Car																						
TB																						
@ Phi																						
Was																						
Totals	85	1,064	263	801	69	16	42	38.1%	7:14	0:00	142	86	928	430	498	54	7	40	17.5%	7:46	19	179

HALF BY HALF ANALYSIS

					0	ALLA	5									O	PPONE	INT				
											1st Half	f										
	Pts	Yds	Rush	Pass	1st Dwns	Md	3rd Do Att	wn Pct	тор	Per No.	nalties Yds	Pts	Yds	Rush	Pass	1st Dwns	Md	3rd Dov Att	wn Pct	ТОР	Pena No.	alties Yds
@ Cle	20	216	76	140	13	4	9	44.4%	19:56	4	30	3	54	23	31	1	0	6	0.0%	10:04	7	39
NO	13	226	47	179	15	4	7	57.1%	18:14	2	15	28	310	88	222	14	3	3	#####	11:46	3	25
Bal	6	169	32	137	8	4	8	50.0%	13:13	4	29	21	272	111	161	15	5	5	#####	16:47	3	15
@NYG	14	185	29	156	8	2	5	40.0%	11:06	9	70	9	167	29	138	8	5	9	55.6%	18:54	3	25
@ Pit	6	202	23	179	8	2	6	33.3%	13:49	5	30	3	89	70	19	7	1	7	14.3%	16:11	5	35
Det	6	111	14	97	6	1	7	14.3%	12:17	3	15	27	262	92	170	14	2	5	40.0%	17:43	2	10
@ SF	10	151	46	105	11	4	7	57.1%	17:00	3	20	6	214	70	144	7	2	7	28.6%	13:00	6	49
@ Atl	10	175	80	95	11	0	4	0.0%	14:12	3	20	14	181	45	136	9	2	7	28.6%	15:48	4	26
Phi	6	104	68	36	8	2	8	25.0%	14:30	2	10	14	188	82	106	13	3	5	60.0%	15:30	6	44
Hou	10	209	33	176	12	3	8	37.5%	12:28	5	40	17	232	80	152	13	2	7	28.6%	17:32	6	29
@ Was	3	176	43	133	9	1	6	16.7%	18:07	0	0	3	113	58	55	7	1	6	16.7%	11:53	4	23
NYG	13	175	59	116	11	3	9	33.3%	16:13	5	34	10	103	71	32	9	3	8	37.5%	13:47	6	40
Cin @ Car TB																						
@ Phi Was																						
Totals	118	2,099	550	1,549	120	30	84	35.7%	15:05	45	313	155	2,185	819	1,366	60	29	75	38.7	14:55	55	360

											ia maii/											
				_	_1st		Brd Do			-	nalties Yds	.			_	_1st		3rd Dov			Pena	alties Yds
	Pts 19	<u>Yds</u> 49	Rush 26	23	Dwns 2	Md 0	<u>Att</u> 5	Pct 0.0%	TOP 9:10	No.	55	Pts 14	<u>Yds</u> 176	Rush 70	Pass 106	Dwns 14	Md 2	<u>Att</u> 9	Pct 22.2%	20:50	No.	25
@ Cle	-			-	_	-															4	-
NO	3	127	21	106	5	2	6	33.3%	11:15	2	11	9	122	102	20	10	2	5	40.0%	18:45	2	15
Bal	19	243	15	228	18	3	5	60.0%	12:02	2	15	7	184	163	21	9	2	5	40.0%	17:58	10	90
@ NYG	6	108	51	57	6	1	5	20.0%	13:17	2	19	6	136	-3	139	8	0	7	0.0%	16:43	1	10
@ Pit	14	243	86	157	17	7	9	77.8%	18:40	6	57	14	137	22	115	10	2	5	40.0%	11:20	3	15
Det	3	140	39	101	10	2	6	33.3%	13:00	1	15	20	230	92	138	13	2	5	40.0%	17:00	6	53
@ SF	14	141	10	131	7	0	5	0.0%	9:48	3	10	24	255	153	102	12	6	9	66.7%	20:12	3	24
@ Atl	11	203	57	146	12	3	9	33.3%	16:28	6	35	13	129	55	74	8	2	6	33.3%	13:32	0	0
Phi	0	42	29	13	3	1	6	16.7%	11:29	3	30	20	160	105	55	11	1	6	16.7%	18:31	1	5
Hou	0	179	31	148	12	2	7	28.6%	16:55	4	26	17	159	61	98	8	2	5	40.0%	13:05	3	40
@ Was	31	156	49	107	10	1	5	20.0%	17:05	4	20	23	299	88	211	12	3	6	50.0%	12:55	4	54
NYG	14	142	63	79	10	4	6	66.7%	15:23	1	14	10	144	45	99	8	0	4	0.0%	14:37	7	58
Cin																						
@ Car																						
TB																						
@ Phi																						
Was																						
Totals	134	1773	477	1296	112	26	74	35.1%	13:43	28	307	177	2131	953	1178	123	24	72	33.3%	16:17	44	389

2nd Half/OT

PENALTY BREAKDOWN

				DAL	LAS							OPPO	<u>ONENT</u>			
	Off. Pen	Pen. Yds	Def. Pen.	Pen. Yds	Spec. Pen.	Tms Yds	Tot Pen	Tot. Yds.	Off. Pen	Pen. Yds	Def. Pen.	Pen. Yds	Spec Pen.	. Tms Yds	Tot Pen	Tot. Yds.
9/8 @Cle	7	55	3	25	1	5	11	85	8	50	2	9	1	5	11	64
9/15 NO	3	20	1	6	0	0	4	26	2	15	2	10	1	15	5	40
9/22 Bal	5	34	0	0	1	10	6	44	5	35	6	50	2	20	13	105
9/26 @NYG	6	59	3	15	2	15	11	89	4	35	0	0	0	0	4	35
10/6 @Pit	6	45	5	42	0	0	11	87	3	15	2	20	3	15	8	50
10/13 Det	0	0	2	20	2	10	4	30	3	20	5	43	0	0	8	63
10/27 @SF	2	15	0	0	4	15	6	30	5	40	3	33	1	0	9	73
11/3 @Atl	8	45	0	0	1	10	9	55	3	25	1	1	0	0	4	26
11/10 Phi	1	10	4	30	0	0	5	40	2	10	3	19	2	20	7	49
11/18 Hou	4	30	4	26	1	10	9	66	3	19	3	25	3	25	9	69
11/24 @Was	3	20	0	0	1	0	4	20	3	20	5	58	0	0	8	78
11/28 NYG	3	25	2	18	1	5	6	48	6	45	6	48	1	5	13	98
12/9 Cin 12/15 @Car 12/22 TB 12/29 @Phi 1/4-5/25 Was																
Totals	48	358	24	182	14	80	86	620	47	329	38	316	14	105	99	750

OPPONENT

YARDS GAINED BY DOWN

						(COWBO	YS											OPPON	ENT					
		1	ST DOV	WN	2	ND DOV	VN	3	RD DO	WN	41	'H DO'	WN	1	ST DOV	WN	2	ND DO\	NN	31	RD DO	WN	4	TH DO	WN
Date	Opponent	Att	Yds	Avg	Att	Yds	Avg	Att	Yds	Avg	Att	Yds	Avg	Att	Yds	Avg	Att	Yds	Avg	Att	Yds	Avg	Att	Yds	Avg
9/8	at Cleveland	27	102	3.8	19	123	6.5	14	52	3.7	0	0	0.0	26	65	2.5	24	93	3.9	15	47	3.1	5	25	5.0
9/15	New Orleans	29	169	5.8	21	89	4.2	13	91	7.0	3	4	1.3	28	217	7.8	20	159	8.0	8	56	7.0	0	0	0.0
9/22	Baltimore	33	148	4.5	23	154	6.7	13	110	8.5	1	0	0.0	30	212	7.1	21	191	9.1	9	53	5.9	0	0	0.0
9/26	at N.Y. Giants	21	132	6.3	19	115	6.1	10	40	4.0	1	6	6.0	25	138	5.5	20	53	2.7	16	103	6.4	4	13	3.3
10/6	at Pittsburgh	32	143	4.5	27	151	5.6	15	147	9.8	1	4	4.0	22	92	4.2	21	85	4.0	12	46	3.8	2	3	1.5
10/13	Detroit	26	104	4.0	22	91	4.1	13	37	2.8	4	19	4.8	34	283	8.3	20	121	6.1	10	95	9.5	2	-7	-3.5
10/27	at San Francisco	26	108	4.2	19	101	5.3	12	67	5.6	2	16	8.0	28	232	8.3	19	112	5.9	16	125	7.8	1	0	0.0
11/3	at Atlanta	31	180	5.8	25	154	6.2	13	25	1.9	4	19	4.8	24	177	7.4	17	46	2.7	13	44	3.4	2	46	23.0
11/10	Philadelphia	23	59	2.6	17	56	3.3	14	23	1.6	2	8	4.0	31	204	6.6	22	79	3.6	11	64	5.8	1	1	1.0
11/18	Houston	34	164	4.8	26	85	3.3	15	141	9.4	3	-6	-2.0	27	190	7.0	19	136	7.2	12	56	4.7	2	9	4.5
11/24	at Washington	29	209	7.2	21	77	3.7	11	46	4.2	0	0	0.0	31	212	6.8	24	160	6.7	12	40	3.3	0	0	0.0
11/28	N.Y. Giants	29	133	4.6	23	84	3.7	15	100	6.7	1	0	0.0	27	146	5.4	19	95	5.0	12	12	1.0	1	6	6.0
12/9	Cincinnati																								
12/15	at Carolina																								
12/22	Tampa Bay																								
12/29	at Philadelphia																								
1/5	Washington																								
	TOTALS	340	1,651	4.9	262	1,280	4.9	158	879	5.6	22	70	3.2	333	2,168	6.5	246	1,330	5.4	146	741	5.1	20	96	4.8

KICKOFF ANALYSIS

		Opp.		Opp. Return	Opp. Avg.	Opp. Avg. Starting	Opp. Starts	Opp. Returns
	Total	Returns	ТВ	Yards	Return	Yard Line	Inside 10	over 20 yards
Aubrey	57	28	26	733	26.2	29.2	1	24
Tot.	57	28	26	733	26.2	29.2	1	24
Opp. Tot.	69	28	42	943	33.7	30.5	0	24

Does not include squibb, pooch and onside kicks

Decision

Upheld

Drive Result

Punt

REPLAY CHALLENGES

Dallas

(1-3)

Game Bal NYG Pit HOU	SituationPlayBAL-3-5-BAL 27L. Jackson ruNYG-1-10-NYG 2 D. SingletaryPIT-2-10-PIT 42J. Fields sackHOU-1-10-HOU 3C. Stroud pase	down by contact ed, fumble recovered by Pit	Challenge First down ruling Down by contact ruling Pit recovered fumble ruling Complete pass ruling	Decision Upheld Upheld Upheld Reversed	Drive Result Punt Field Goal Punt Punt
		Opponent			

			(0-1)	
Game	Situation	Play		Challenge
WAS	DAL-3-12-DAL	12 C. Rush pass incomplete to J. Brooks		Incomplete pass ruling

Overturned Booth Review

Situation	Play	Challenge	Decision	Drive Result
1-4-PIT 4	D. Prescott scrambles ob at PIT 1	Runner out of bounds ruling	Reversed	Touchdown
DET 1-9-DAL 9	J. Goff pass short left to T. Patrick, TD	Runner broke the plane rulin	Reversed	Touchdown
DAL 1-10-50	R. Flournoy fumble recovered by DET	Inbounds ruling	Upheld	Field Goal
SF-1-10-SF 17	B. Purdy scrambles left end pushed ob at SF 30	Runner out of bounds ruling	Reversed	Punt
NYG-3-6-DAL 29	D. Lock scrambles up the middle, TD	Touchdown ruling	Reversed	Touchdown
NYG-1-10-NYG 3	D. Lock pass incomplete	Incomplete pass ruling	Reversed	Half
DAL-2-6-NYG 6	C. Rush fumble, recovered by NYG	Fumble ruling	Reversed	Touchdown
	1-4-PIT 4 DET 1-9-DAL 9 DAL 1-10-50 SF-1-10-SF 17 NYG-3-6-DAL 29 NYG-1-10-NYG 3	1-4-PIT 4D. Prescott scrambles ob at PIT 1DET 1-9-DAL 9J. Goff pass short left to T. Patrick, TDDAL 1-10-50R. Flournoy fumble recovered by DET	1-4-PIT 4D. Prescott scrambles ob at PIT 1Runner out of bounds rulingDET 1-9-DAL 9J. Goff pass short left to T. Patrick, TDRunner broke the plane rulinDAL 1-10-50R. Floumoy fumble recovered by DETInbounds rulingSF-1-10-SF 17B. Purdy scrambles left end pushed ob at SF 30Runner out of bounds rulingNYG-3-6-DAL 29D. Lock scrambles up the middle, TDTouchdown rulingNYG-1-10-NYG 3 D. Lock pass incompleteIncomplete pass ruling	1-4-PIT 4D. Prescott scrambles ob at PIT 1Runner out of bounds ruling ReversedDET 1-9-DAL 9J. Goff pass short left to T. Patrick, TDRunner broke the plane rulin ReversedDAL 1-10-50R. Floumoy fumble recovered by DETInbounds rulingUpheldSF-1-10-SF 17B. Purdy scrambles left end pushed ob at SF 30Runner out of bounds rulingReversedNYG-3-6-DAL 29D. Lock scrambles up the middle, TDTouchdown rulingReversedNYG-1-10-NYG 3 D. Lock pass incompleteIncomplete pass rulingReversed

TEAM RECORD WHEN

CATEGORY	2024 SEASON W-L	CATEGORY	2024 SEASOI W-L
COWBOYS AT AT&T STADIUM	1-5	COWBOYS LEAD AT HALFTIME	4-1
COWBOYS ON THE ROAD	4-2	SCORE TIED AT HALFTIME	1-0
COWBOYS ON ARTIFICIAL TURF	2-6	COWBOYS TRAIL AT HALFTIME	0-6
COWBOYS ON GRASS	3-1	COWBOYS LEAD AFTER 1ST QUARTER	2-0
COWBOYS IN DOMES	0-0	SCORE TIED AFTER 1ST QUARTER	1-0
COWBOYS IN RETRACTABLE ROOF STADIUMS	0-1	COWBOYS TRAIL AFTER 1ST QUARTER	2-7
COWBOYS OUTDOORS	0-0	COWBOYS LEAD AFTER 3RD QUARTER	4-0
COWBOYS INDOORS	0-1	SCORE TIED AFTER 3RD QUARTER	0-0
		COWBOYS TRAIL AFTER 3RD QUARTER	1-7
DAY GAMES	3-5	GAME GOES TO OVERTIME	0-0
KICKOFF AT 12:00 CST	1-2		
(ICKOFF AT 3:00 CST	2-3	COWBOYS SCORE 20 OR MORE POINTS	5-3
IIGHT GAMES	2-2	COWBOYS SCORE 19 OR LESS POINTS	0-4
		COWBOYS SCORE FIRST	2-2
/S. NFC EAST OVERALL	3-1	OPPONENT SCORES FIRST	3-5
/S. NFC EAST AT HOME	1-1	COWBOYS SCORE ON FIRST POSSESSION	2-3
/S. NFC EAST ON THE ROAD	2-0	COWBOYS ALLOW 20 OR MORE	2-7
		COWBOYS ALLOW 19 OR LESS POINTS	3-0
/S. NFC	3-5		
/S. NFC SOUTH	0-2	COWBOYS HAVE + TURNOVER RATIO	4-1
/S. NFC NORTH	0-1	TURNOVER RATIO EVEN	0-0
/S. NFC WEST	0-1	COWBOYS HAVE - TURNOVER RATIO	1-6
/S. AFC	2-2	COWBOYS HAVE 30:00+TOP	3-1
/S. AFC EAST	0-0	COWBOYS HAVE LESS THAN 30:00 TOP	2-6
/S. AFC SOUTH	0-1		
/S. AFC NORTH	2-1	COWBOYS HAVE 100-YARD RUSHER	1-0
/S. AFC WEST	0-0	COWBOYS HAVE 300 NET PASSING YARDS	1-2
		COWBOYS HAVE 1 100-YARD RECEIVER	0-1
COWBOYS WIN COIN TOSS	1-7	COWBOYS HAVE 2 100-YARD RECEIVERS	0-0
COWBOYS LOSE COIN TOSS	4-0		
N SEPTEMBER	2-2	OPPONENTS HAVE 100-YARD RUSHER	0-3
N OCTOBER	1-2	OPPONENTS HAVE 300 NET PASSING YARDS	0-1
N NOVEMBER	2-3	OPPONENTS HAVE 1 100-YARD RECEIVER	2-2
N DECEMBER	0-0	OPPONENTS HAVE 2 100-YARD RECEIVERS	0-0
N JANUARY	0-0		
ON SUNDAY NIGHT	1-1		
ON THURSDAY NIGHT	1-0		
N MONDAY NIGHT	0-1		
IN SATURDAY	0-0		

DRIVE CHARTS

WEEK 1: COWBOYS 33, BROWNS 17

	★ COW	BOYS											BROV	VNS									
#	RECD	LOST	POSS	OBTAINED	BEGAN	PLAYS	YDS	PEN	NET 1	ST ENDED	GIVEN UP		RECD	LOST	POSS	OBTAINED	BEGAN	PLAYS	YDS	PEN	NET 1	ST ENDED	GIVEN UP
1	15:00	12:39	2:21	KO	DAL 33	3	9	-10	-1 () DAL 32	Punt	1	12:39	09:23	3:16	Punt	DAL 46	6	23	-10	13	1 DAL 33	Field Goal
2	09:23	06:55	2:28	KO	DAL 30	6	70	0	70 3	3 CLE 21	TD	2	06:55	04:45	2:10	KO	CLE 25	3	12	-5	7	0 CLE 32	Punt
3	04:45	01:10	3:35	Punt	DAL 10	8	31	0	31 2	2 DAL 41	Punt	3	01:10	00:00	1:10	Punt	CLE 20	3	-5	0	-5	0 CLE 15	Punt
4	15:00	12:56	2:04	Punt	DAL 29	3	2	0	2 () DAL 31	Punt	4	12:56	11:11	1:45	Punt	CLE 23	3	8	0	8	0 CLE 31	Punt
5	11:11	05:15	5:56	Punt	DAL 22	11	74	4	78 (5 CLE 3	TD	5	05:15	04:34	0:41	KO	CLE 20	3	3	0	3	0 CLE 23	Punt
6	04:34	02:06	2:28	Punt	DAL 44	5	17	0	17 '	1 CLE 39	Field Goal	6	02:06	01:46	0:20	KO	CLE 30	2	6	-10	-4	0 CLE 26	Int
7	01:46	00:51	0:55	Int	CLE 23	4	1	0	1 () CLE 22	Field Goal	7	00:51	00:09	0:42	KO	CLE 27	3	7	0	7	0 CLE 34	Punt
8	00:09	00:00	0:09	Punt	DAL 40	2	12	-5	7 '	1 DAL 47	End Half	8	15:00	12:59	2:01	КО	CLE 25	3	-9	-5	-14	0 CLE 11	Punt
9	08:42	07:47	0:55	KO	DAL 30	3	3	0	3 () DAL 33	Punt	9	12:59	08:42	4:17	KO	CLE 25	12	75	0	75	5 DAL 6	TD
1	0 06:35	05:17	1:18	Punt	DAL 13	3	4	0	4 () DAL 17	Punt	10	07:47	06:35	1:12	Punt	CLE 14	3	-4	5	1	1 CLE 15	Punt
1	1 03:55	01:27	2:28	Downs	CLE 46	6	19	-5	14 '	1 CLE 32	Field Goal	11	05:17	03:55	1:22	Punt	CLE 45	4	1	0	1	0 CLE 49	Downs
1	2 14:07	11:51	2:16	Downs	CLE 38	6	20	-10	10 1	1 CLE 28	Field Goal	12	01:27	14:07	2:20	KO	CLE 32	4	11	-5	6	0 CLE 38	Downs
1	3 09:06	07:22	1:44	Int	DAL 23	3	4	0	4 () DAL 27	Punt	13	11:51	09:06	2:45	KO	CLE 30	7	48	0	48	3 DAL 22	Int
1	4 00:29	00:00	0:29	КО	DAL 30	1	-1	0	-1 (DAL 30	End Game	14	07:22	00:29	6:53	Punt	CLE 36	15	54	10	64	5 DAL 2	TD

WEEK 2: COWBOYS 19, SAINTS 44

*	COW	BOYS								4	SAIN	TS											
#	RECD	LOST	POSS	OBTAINED	BEGAN	PLAYS	YDS	PEN	NET 1	ST ENDED	GIVEN UP		RECD	LOST	POSS	OBTAINED	BEGAN	PLAYS	YDS	PEN	NET	1ST ENDED	GIVEN UP
1	10:50	04:14	6:36	KO	DAL 21	13	50	-5	45	4 NO 34	Field Goal	1	15:00	10:50	4:10	KO	NO 20	7	80	0	80	4 DAL 5	TD
2	04:05	11:39	7:26	KO	DAL 39	14	41	0	41	4 NO 20	Field Goal	2	04:14	04:05	0:09	KO	NO 30	1	70	0	70	1 NO 30	TD
3	09:30	07:43	1:47	KO	DAL 22	4	78	0	78	2 DAL 35	TD	3	11:39	09:30	2:09	KO	NO 30	4	70	0	70	2 NO 43	TD
4	02:48	01:02	1:46	KO	DAL 32	5	17	0	17	2 DAL 49	Int	4	07:43	02:48	4:55	KO	NO 30	11	70	0	70	5 DAL 12	TD
5	00:39	00:00	0:39	KO	DAL 30	7	40	0	40	3 NO 30	Field Goal	5	01:02	00:39	0:23	Int	DAL 20	3	20	0	20	2 DAL 1	TD
6	15:00	09:05	5:55	KO	DAL 27	10	56	-5	51	2 NO 22	Field Goal	6	09:05	01:09	7:56	КО	NO 30	13	69	1	70	6 DAL 7	TD
7	01:09	13:41	2:28	KO	DAL 30	9	54	0	54	3 NO 16	Downs	7	13:41	12:04	1:37	Downs	NO 17	3	10	0	10	1 NO 27	Int
8	12:04	11:59	0:05	Int	NO 47	1	0	0	0	0 NO 47	Int	8	11:59	09:34	2:25	Int	NO 30	5	9	0	9	1 NO 39	Punt
9	09:34	07:49	1:45	Punt	DAL 12	4	1	0	1	0 DAL 13	Downs	9	07:49	05:11	2:38	Downs	DAL 13	4	15	-10	5	0 DAL 8	Field Goal
10	05:11	04:09	1:02	KO	DAL 30	3	6	0	6	0 DAL 36	Punt	10	04:09	00:00	4:09	Punt	NO 11	6	19	0	19	2 NO 31	End Game

WEEK 3: COWBOYS 25, RAVENS 28

	🖈 cow	/BOYS										⊨ RAVI	ENS									
#	RECD	LOST	POSS	OBTAINED	BEGAN	PLAYS	YDS	PEN NI	T 1ST ENDED	GIVEN UP		RECD	LOST	POSS	OBTAINED	BEGAN	PLAYS	YDS	PEN	NET	1ST ENDED	GIVEN UP
1	15:00	12:03	2:57	КО	DAL 15	7	17	-4 1	3 2 DAL 28	Punt	1	12:03	09:36	2:27	Punt	BAL 29	5	71	0	71	4 DAL 9	TD
2	09:36	06:33	3:03	КО	DAL 30	7	24	0 2	4 1 BAL 46	Field Goal	2	06:33	02:41	3:52	KO	BAL 30	7	70	0	70	3 DAL 1	TD
3	02:41	14:34	3:07	КО	DAL 30	7	70 -	10 6	0 3 BAL 19	FUM	3	14:34	09:18	5:16	FUM	BAL 9	8	34	-5	29	2 BAL 38	Punt
4	09:18	08:14	1:04	Punt	DAL 7	3	0	0	0 0 DAL7	Punt	4	08:14	05:46	2:28	Punt	BAL 47	3	9	-5	4	0 DAL 49	Punt
5	05:46	03:07	2:39	Punt	DAL 13	6	21	02	1 1 DAL 34	Punt	5	03:07	00:25	2:42	Punt	BAL 12	8	88	0	88	6 DAL 13	TD
6	00:25	00:02	0:23	КО	DAL 30	3	37	03	7 1 BAL 33	Field Goal	6	00:02	00:00	0:02	KO		0	0	0	0	0	End Half
7	11:58	07:52	4:06	КО	DAL 29	8	13	10 2	3 3 BAL 48	Punt	7	15:00	11:58	3:02	KO	BAL 30	5	80	-10	70	2 DAL 26	TD
8	01:36	14:47	1:49	Punt	DAL 23	7	39	03	9 3 BAL 38	Downs	8	07:52	01:36	6:16	Punt	BAL 11	8	42	-25	17	3 BAL 28	Punt
9	10:41	08:53	1:48	Missed FG	DAL 36	6	64	06	4 4 BAL1	TD	9	14:47	10:41	4:06	Downs	BAL 39	7	33	0	33	2 DAL 28	Missed FG
10	08:53	07:07	1:46	Onside Kick	DAL 44	7	56	0 5	6 3 BAL 15	TD	10	07:07	05:26	1:41	KO	DAL 47	3	7	0	7	0 DAL 40	Punt
11	05:26	02:53	2:33	Punt	DAL 9	11	71	20 9	1 5 BAL 16	TD	11	02:53	00:00	2:53	КО	BAL 21	7	22	0	22	2 BAL 44	End Game

WEEK 4: COWBOYS 20, GIANTS 15

	★ COV	VBOYS	;									1	😃 GIA	NTS								
#	RECD	LOST	POSS	OBTAINED	BEGAN	PLAYS	YDS	PEN I	NET 1S	T ENDED	GIVEN UP		RECD	LOST	POSS	OBTAINED	BEGAN	PLAYS Y	'DS	PEN NET 1	T ENDED	GIVEN UP
1	15:00	13:46	1:14	KO	DAL 30	3	5	0	5 0	DAL 35	Punt	1	13:46	09:03	4:43	Punt	NYG 15	8 (66 -	15 51 1	DAL 34	Field Goal
2	09:03	02:06	6:57	KO	DAL 25	12	95	-20	75 5	NYG 15	TD	2	02:06	11:11	5:55	КО	NYG 23	11	55	0 55 3	DAL 22	Field Goal
3	11:11	09:16	1:55	KO	DAL 30	5	70	0	70 2	DAL 45	TD	3	09:16	01:06	8:10	КО	NYG 28	15 4	47	5 52 4	DAL 20	Field Goal
4	01:06	00:06	1:00	KO	DAL 30	5	15	-5	10 1	DAL 40	Punt	4	00:06	00:00	0:06	Punt	NYG 30	1	-1	0 -1 (NYG 30	End Half
5	08:42	05:06	3:36	KO	DAL 30	8	38	-10	28 2	NYG 42	Field Goal	5	15:00	08:42	6:18	КО	NYG 20	11 3	77	0 77 5	5 DAL 3	Field Goal
6	02:57	00:31	2:26	Punt	DAL 18	3	10	-9	1 0	DAL 19	Punt	6	05:06	02:57	2:09	КО	NYG 32	3	6	0 6 0	NYG 38	Punt
7	11:11	06:54	4:17	KO	DAL 30	10	48	0	48 3	NYG 22	Field Goal	7	00:31	11:11	4:20	Punt	NYG 48	10 3	38 -	10 28 2	DAL 24	Field Goal
8	03:21	00:28	2:53	Downs	NYG 45	7	13	0	13 1	NYG 32	Missed FG	8	06:54	03:21	3:33	KO	NYG 30	8	15	0 15 1	NYG 45	Downs
9	00:05	00:00	0:05	Int	DAL 4	1	-1	0	-1 0	DAL 4	End Game	9	00:28	00:05	0:23	Missed FG	NYG 41	3	0	0 0 0	NYG 41	Int

SEPTEMBER 8, 2024

SEPTEMBER 15, 2024

SEPTEMBER 22, 2024

SEPTEMBER 26, 2024

DRIVE CHARTS

WEEK 5: COWBOYS 20, STEELERS 17

	🖈 co	WBOY	'S							3) STE	ELER	S							
#	RECD	LOST	POSS	OBTAINED	BEGAN	PLAYS YDS	PEN	NET 1ST ENDED	GIVEN UP		RECD	LOST	POSS	OBTAINED	BEGAN	PLAYS	YDS	PEN NET	1ST ENDED	GIVEN UP
1	15:00	12:35	2:25	KO	DAL 43	6 21	0	21 1 PIT 36	Field Goal	1	12:35	07:33	5:02	КО	PIT 25	11	47	5 52	3 DAL 23	Field Goal
2	07:33	06:32	1:01	KO	DAL 30	3 14	-15	-1 0 DAL 29	Punt	2	06:32	04:41	1:51	Punt	PIT 26	5	-3	52	2 PIT 28	Punt
3	04:41	00:00	4:41	Punt	DAL 24	9 56	0	56 3 PIT 11	FUM	3	15:00	12:20	2:40	FUM	PIT 20	3	10	-10 0	0 PIT 20	Punt
4	12:20	08:51	3:29	Punt	DAL 34	8 41	10	51 2 PIT 15	Field Goal	4	08:51	03:05	5:46	KO	PIT 30	9	26	-5 21	2 DAL 49	Punt
5	03:05	00:52	2:13	Punt	DAL 15	7 70	0	70 2 PIT 15	Int	5	00:52	00:00	0:52	Int	PIT 2	3	9	09	0 PIT 6	End Half
6	11:50	08:44	3:06	КО	DAL 30	8 50	0	50 2 PIT 20	Blocked FG, Downs	6	15:00	11:50	3:10	КО	PIT 28	6	57	15 72	4 DAL 16	TD
7	07:23	13:51	8:32	Punt	DAL 10	16 95	-5	90 7 PIT 22	TD	7	08:44	07:23	1:21	Blocked FG, Downs	PIT 27	4	26	0 26	1 DAL 47	Punt
8	12:54	10:28	2:26	Punt	DAL 14	6 28	-15	13 2 DAL 27	Int	8	13:51	12:54	0:57	KO	PIT 34	3	5	0 5	0 PIT 39	Punt
9	04:56	00:20	4:36	КО	DAL 30	15 70	0	70 6 PIT 4	TD	9	10:28	04:56	5:32	Int	PIT 37	12	56	7 63	5 DAL 6	TD
										10	00:20	00:00	0:20	КО	PIT 21	2	-7	0 -7	0 PIT 21	FUM

WEEK 6: COWBOYS 9, LIONS 47

	🖈 COW	BOYS										×	LION	S										
#	RECD	LOST	POSS	OBTAINED	BEGAN	PLAYS	YDS	PEN	NET 1	ST ENDED	GIVEN UP	*	RECD	LOST	POSS	OBTAINED	BEGAN	PLAYS	YDS	PEN	NET	1ST E	NDED	GIVEN UP
1	15:00	11:21	3:39	KO	DAL 30	9	49	5	54	3 DET 16	Field Goal	1	11:21	09:06	2:15	KO	DET 30	5	70	0	70	2 D	OAL 16	TD
2	09:06	04:34	4:32	KO	DAL 30	9	58	5	63	3 DET 7	Int	2	04:34	13:28	6:06	Int	DET 20	12	58	0	58	4 D	DAL 22	Field Goal
3	13:28	12:30	0:58	KO	DAL 30	3	5	-5	0	0 DAL 30	Punt	3	12:30	11:39	0:51	Punt	DET 37	3	63	0	63	2 D	DET 48	TD
4	11:39	10:17	1:22	KO	DAL 30	3	-10	0	-10	0 DAL 20	Punt	4	10:17	03:57	6:20	Punt	DET 31	11	39	0	39	3 D	DAL 30	Field Goal
5	03:57	02:39	1:18	KO	DAL 30	4	8	0	8	0 DAL 38	Downs	5	02:39	00:36	2:03	Downs	DAL 38	6	33	5	38	3 D	DAL 1	TD
6	00:36	00:08	0:28	KO	DET 30	4	1	0	1	0 DET 29	Field Goal	6	00:08	00:00	0:08	КО	DET 30	1	-1	0	-1	0 D	DET 30	End Half
7	12:35	08:48	3:47	КО	DAL 29	10	21	18	39	3 DET 32	Field Goal	7	15:00	12:35	2:25	KO	DET 30	5	70	0	70	3 D	DAL 37	TD
8	05:26	04:24	1:02	KO	DAL 30	4	32	0	32	1	FUM	8	08:48	05:26	3:22	KO	DET 41	6	49	-5	44	2 D	OAL 15	Field Goal
9	14:12	13:22	0:50	KO	DAL 28	4	4	0	4	0 DAL 32	Int	9	04:24	14:12	5:12	FUM	DET 28	9	72	-15	57	4 D	DAL 15	Field Goal
10	13:18	08:02	5:16	KO	DAL 41	11	54	0	54	4 DET 5	Int	10	13:22	13:18	0:04	Int	DAL 4	1	4	0	4	1 D	OAL 4	TD
11	04:23	02:18	2:05	Downs	DAL 40	7	29	0	29	2 DET 34	FUM	11	08:02	04:23	3:39	Int	DET 20	7	25	15	40	2 D	OAL 31	Downs
												12	02:18	00:00	2:18	FUM	DET 33	4	10	0	10	1 D	DET 44	End Game

WEEK 8: COWBOYS 24, 49ERS 30

	★ cow	BOYS											6	• 49ER	S									
#	RECD	LOST	POSS	OBTAINED	BEGAN	PLAY	S YDS	s pe	N NE		ENDED	GIVEN UP		RECD	LOST	POSS	OBTAINED	BEGAN	PLAYS	YDS	PEN	NET	IST ENDED	GIVEN UP
1	15:00	11:44	3:16	KO	DAL 25		5 16	, '	01	61	DAL 41	Punt	1	11:44	07:14	4:30	Punt	SF 13	7	70	-15	55	1 DAL 32	Field Goal
2	07:14	04:27	2:47	KO	DAL 32		5 23	\$ · '	0 2	32	SF 45	Int	2	04:27	02:33	1:54	Int	SF 8	5	26	0	26	1 SF 34	Punt
3	02:33	10:58	6:35	Punt	DAL 35	1	1 66	5 -	16	56	SF 1	TD	3	10:58	06:32	4:26	KO	SF 34	7	33	-10	23	1 DAL 43	Downs
4	06:32	02:56	3:36	Downs	DAL 43	1	8 41	1	54	62	SF 11	Field Goal	4	02:56	01:30	1:26	KO	SF 35	6	49	-10	39	2 DAL 26	Field Goal
5	01:30	00:54	0:36	KO	DAL 33	:	37	1 1	0	70	DAL 40	Punt	5	00:54	00:10	0:44	Punt	SF 17	5	36	0	36	2 DAL 47	Punt
6	00:10	00:00	0:10	Punt	DAL 2		1 -1		0 -	10	DAL 2	End Half	6	15:00	12:57	2:03	KO	SF 40	5	60	0	60	3 DAL 4	TD
7	12:57	11:30	1:27	КО	DAL 11	:	36	, · ·	0	60	DAL 17	Int	7	11:30	07:14	4:16	Int	DAL 32	7	32	0	32	3 DAL 2	TD
8	07:14	06:09	1:05	KO	DAL 26	:	36	, '	0	60	DAL 32	Punt	8	06:09	00:36	5:33	Punt	SF 25	9	75	0	75	4 DAL 2	TD
9	00:36	13:34	2:02	KO	DAL 40		33	, · ·	0	30	DAL 43	Punt	9	13:34	11:57	1:37	Punt	SF 17	3	9	0	9	0 SF 26	Punt
1() 11:57	07:58	3:59	Punt	DAL 30	1() 56	, 1	47	04	SF 7	TD	10	07:58	04:25	3:33	KO	SF 31	6	52	-5	47	1 DAL 22	Field Goal
1	1 04:25	03:32	0:53	KO	DAL 30	4	4 70)	07	03	SF 20	TD	11	03:32	03:05	0:27	KO	SF 30	3	6	0	6	0 SF 36	Punt
1:	2 03:05	02:43	0:22	Punt	DAL 25	4	4 0	1	0	0 0	DAL 25	Downs	12	02:43	00:00	2:43	Downs	DAL 25	4	21	0	21	1 DAL 3	End Game

WEEK 9: COWBOYS 21, FALCONS 27

7	🗶 COM	BOYS									7	FALC	ONS								
#	RECD	LOST	POSS	OBTAINED	BEGAN	PLAYS Y	DS PE	N NE	T 1ST ENDED	GIVEN UP		RECD	LOST	POSS	OBTAINED	BEGAN	PLAYS	YDS	PEN	NET 1ST ENDED	GIVEN UP
1	13:04	09:32	3:32	Punt	DAL 25	7 5	9	0 59	9 3 ATL 16	Field Goal	1	15:00	13:04	1:56	KO	ATL 30	4	12	-10	2 0 ATL 32	Punt
2	05:23	03:14	2:09	KO	DAL 16	3 -	3	0 -3	3 0 DAL 13	Punt	2	09:32	05:23	4:09	KO	ATL 22	7	78	0	78 5 DAL 9	TD
3	14:16	11:18	2:58	FUM	DAL 33	6 2	0	0 20) 1 ATL 44	Downs	3	03:14	14:16	3:58	Punt	DAL 49	7	16	-5	11 1 DAL 32	FUM
4	08:28	04:01	4:27	KO	DAL 30	97	9 -	9 70) 6 ATL3	TD	4	11:18	08:28	2:50	Downs	ATL 47	5	63	-10	53 2 DAL 36	TD
5	01:06	00:00	1:06	Punt	DAL 23	62	0	0 20) 1 DAL 43	Downs	5	04:01	01:06	2:55	KO	ATL 23	6	10	0	10 1 ATL 33	Punt
6	15:00	13:10	1:50	KO	DAL 30	4 1	3 -	58	3 0 DAL 38	Downs	6	13:10	10:23	2:47	Downs	DAL 38	5	38	0	38 3 DAL 11	TD
7	10:23	07:42	2:41	KO	DAL 30	4 2	6 -1	0 10	5 1 DAL 46	Punt	7	07:42	04:11	3:31	Punt	ATL 1	6	28	0	28 1 ATL 29	Punt
8	04:11	00:00	4:11	Punt	DAL 39	93	2 -1	0 22	2 2 ATL 39	Field Goal	8	15:00	11:08	3:52	KO	ATL 34	7	66	0	66 4 DAL 6	TD
9	11:08	09:22	1:46	KO	DAL 30	5 1	6 -	5 1	I 1 DAL 41	Punt	9	09:22	07:52	1:30	Punt	ATL 14	3	3	0	3 0 ATL 17	Punt
10	07:52	05:20	2:32	Punt	DAL 44	93	0 -	5 2	5 2 ATL 31	Downs	10	05:20	04:56	0:24	Downs	ATL 31	3	5	0	5 0 ATL 36	Punt
11	04:56	01:28	3:28	Punt	DAL 14	14 8	6	0 8	56 ATL 4	TD	11	01:28	00:00	1:28	KO	DAL 42	3	-11	0	-11 0	End Game

OCTOBER 13, 2024

OCTOBER 6, 2024

OCTOBER 27, 2024

NOVEMBER 3, 2024

DRIVE CHARTS

WEEK 10: COWBOYS 6, EAGLES 34

	🖈 COW	BOYS										43	FAGL	ES									
#	RECD	LOST	POSS	OBTAINED	BEGAN	PLAYS	YDS	PEN	NET 18	ST ENDED	GIVEN UP		RECD	LOST	POSS	OBTAINED	BEGAN	PLAYS	YDS	PEN	NET 1	T ENDED	GIVEN UP
1	15:00	13:35	1:25	KO	DAL 30	3	3	0	3 () DAL 33	Punt	1	13:35	08:57	4:38	Punt	PHI 30	6	15	0	15 2	2 PHI 45	Punt
2	08:57	08:52	0:05	Punt	DAL 20	1	-3	0	-3 () DAL 20	FUM	2	08:52	07:05	1:47	FUM	DAL 17	4	17	0	17 2	2 DAL 1	TD
3	07:05	03:10	3:55	KO	DAL 40	9	32	0	32 2	2 PHI 28	Field Goal	3	03:10	14:55	3:15	KO	PHI 23	6	65	0	65 3	3 DAL 12	Int
4	14:55	12:49	2:06	Int	DAL 20	3	5	0	5 () DAL 25	Punt	4	12:49	09:21	3:28	Punt	PHI 23	5	27	-5	22 1	PHI 45	Punt
5	09:21	03:04	6:17	Punt	DAL 20	13	63	14	77 6	5 PHI6	FUM	5	03:04	02:08	0:56	FUM	PHI 20	2	-19	5	-14 1	PHI 26	FUM
6	02:08	01:48	0:20	FUM	PHI 6	4	1	0	1 () PHI 5	Field Goal	6	01:48	00:23	1:25	KO	PHI 16	7	84	0	84 4	1 DAL 14	TD
7	00:23	00:01	0:22	KO	DAL 30	3	0	0	0 0) DAL 30	Punt	7	00:01	00:00	0:01	Punt	PHI 13	1	-1	0	-1 () PHI 13	End Half
8	13:48	11:42	2:06	Punt	DAL 11	3	3	0	3 () DAL 14	Punt	8	15:00	13:48	1:12	KO	PHI 37	3	1	0	1 () PHI 38	Punt
9	08:52	07:13	1:39	KO	DAL 30	3	5	0	5 (DAL 35	Punt	9	11:42	08:52	2:50	Punt	DAL 37	7	32	5	37 4	1 DAL 5	TD
10	02:56	01:03	1:53	KO	DAL 30	3	-4	-5	-9 () DAL 31	FUM	10	07:13	02:56	4:17	Punt	PHI 17	7	83	0	83 4	1 DAL 8	TD
11	14:50	12:42	2:08	KO	DAL 30	5	13	0	13 1	I DAL 42	FUM	11	01:03	14:50	1:13	FUM	DAL 21	4	0	0	0 () DAL 21	Field Goal
12	10:32	09:53	0:39	KO	DAL 30	2	11	0	11 1	DAL 41	Int	12	12:42	10:32	2:10	FUM	DAL 29	4	9	0	9 () DAL 20	Field Goal
13	08:07	05:03	3:04	Punt	DAL 21	6	14	0	14 1	I DAL 35	Punt	13	09:53	08:07	1:46	Int	PHI 26	3	6	0	6 () PHI 32	Punt
												14	05:03	00:00	5:03	Punt	PHI 21	8	29	15	44 3	3 DAL 36	End Game

WEEK 11: COWBOYS 10, TEXANS 34

	★ cow	BOYS										5	TEX/	ANS								
#	RECD	LOST	POSS	OBTAINED	BEGAN	PLAYS	YDS	PEN N	ET 1S	r ended	GIVEN UP		RECD	LOST	POSS	OBTAINED	BEGAN	PLAYS YDS	PEN	NET	ST ENDED	GIVEN UP
1	12:42	10:36	2:06	KO	DAL 18	6	19	0 1	91	DAL 33	Downs	1	15:00	12:42	2:18	KO	HOU 23	6 77	0) 77	4 DAL 45	TD
2	08:22	05:49	2:33	Int	DAL 33	5	26	0 2	26 2	HOU 41	Int	2	10:36	08:22	2:14	Downs	DAL 37	4 7	0	7	0 DAL 30	Int
3	00:49	14:51	0:58	KO	DAL 36	3	69	-5 6	64 1	DAL 36	TD	3	05:49	00:49	5:00	Int	HOU 37	10 58	5	5 63	4 DAL1	TD
4	09:10	05:55	3:15	KO	DAL 30	8	35	0 3	35 2	HOU 35	Field Goal	4	14:51	09:10	5:41	KO	HOU 8	9 71	6	5 77	4 DAL 15	Field Goal
5	03:55	00:56	2:59	Punt	DAL 20	12	48	10 5	58 5	HOU 22	Missed FG	5	05:55	03:55	2:00	KO	HOU 30	4 19	0) 19	1 HOU 49	Punt
6	00:37	00:00	0:37	Punt	DAL 18	6	12	0 1	2 1	DAL 30	Downs	6	00:56	00:37	0:19	Missed FG	HOU 30	3 0	0	0	0 HOU 30	Punt
7	15:00	12:52	2:08	KO	DAL 30	3	5	0	5 0	DAL 35	Punt	7	12:52	07:05	5:47	Punt	HOU 25	10 75	-10	65	3 DAL 10	Field Goal
8	07:05	02:13	4:52	KO	DAL 30	13	57	56	52 5	HOU 8	Downs	8	02:13	14:26	2:47	Downs	HOU 8	6 26	0) 26	1 HOU 34	Punt
9	14:26	12:31	1:55	Punt	DAL 7	3	26	-5 2	21 1	DAL 40	FUM	9	11:26	09:45	1:41	Punt	HOU 19	4 24	0) 24	1 HOU 43	Punt
1	0 12:31	11:26	1:05	KO	DAL 30	4	4	5	91	DAL 39	Punt	10	06:06	03:16	2:50	Downs	DAL 35	6 34	1	35	3 DAL 1	TD
1	1 09:45	06:06	3:39	Punt	DAL 9	9	26	0 2	26 2	DAL 41	Downs											
1	2 03:16	00:00	3:16	KO	DAL 30	9	51	0 5	51 3	HOU 26	End Game											

WEEK 12: COWBOYS 34, COMMANDERS 26

,	🖈 cow	BOYS									W	CON	MAN	DERS							
#	RECD	LOST	POSS	OBTAINED	BEGAN	PLAYS	YDS P	EN NE	T 1ST ENDED	GIVEN UP		RECD	LOST	POSS	OBTAINED	BEGAN	PLAYS	YDS F	PEN N	ET 1ST ENDED	GIVEN UP
1	15:00	11:25	3:35	КО	DAL 35	7	43	5 48	3 2 WAS 17	Blocked FG	1	11:25	09:01	2:24	Blocked FG	DAL 40	7	17	0 1	7 1 DAL 23	Field Goal
2	09:01	03:39	5:22	КО	DAL 32	10	44	0 44	1 3 WAS 24	Missed FG	2	03:39	00:45	2:54	Missed FG	WAS 32	7	36	0 3	6 2 DAL 32	Missed FG
3	00:45	00:31	0:14	Missed FG	DAL 41	1	6	0 6	5 0 DAL 41	FUM	3	00:31	14:46	0:45	FUM	DAL 47	3	3	0	3 0 DAL 44	Punt
4	14:46	10:55	3:51	Punt	DAL 6	7	9	6 1	5 2 DAL 21	Punt	4	10:55	08:14	2:41	Punt	WAS 42	5	17	-5 1	2 1 DAL 46	Punt
5	08:14	06:19	1:55	Punt	DAL 7	3	9	0 9	0 DAL 16	Punt	5	06:19	05:01	1:18	Punt	DAL 39	3	11	0 1	1 1 DAL 28	Int
6	05:01	02:33	2:28	Int		3	2	0 2	2 0 WAS 48	Punt	6	02:33	00:45	1:48	Punt	WAS 16	7	29	0 2	9 2 WAS 45	Punt
7	00:45	00:03	0:42	Punt	DAL 14	3	50	8 58	3 2 WAS 28	Field Goal	7	00:03	00:00	0:03	KO		0	0	0	0 0	End Half
8	09:53	04:40	5:13	КО	DAL 20	8	56 2	24 80) 5 WAS6	TD	8	15:00	09:53	5:07	KO	WAS 40	10	70 -	10 6	0 4 DAL 17	TD
9	03:48	01:52	1:56	Punt	DAL 14	3	8 -1	0 -2	2 0 DAL 12	Punt	9	04:40	03:48	0:52	KO	WAS 30	3	3	0	3 0 WAS 33	Punt
1(00:19	12:43	2:36	Punt	DAL 13	6	19 1	5 34	1 2 DAL 47	Punt	10	01:52	00:19	1:33	Punt	WAS 45	3	3	0	3 0 WAS 48	Punt
1	11:17	08:11	3:06	Punt		6	25	-5 20) 1 WAS 30	Field Goal	11	12:43	11:17	1:26	Punt	WAS 5	3	6	0	6 0 WAS11	Punt
1:	2 08:03	05:16	2:47	FUM	WAS 44	5	49	-5 44	1 2 WAS 22	TD	12	08:11	08:03	0:08	KO	WAS 30	1	13	0 1	3 0 WAS 30	FUM
13	3 03:02	02:49	0:13	КО		0	0	0 0	0 0	TD	13	05:16	03:02	2:14	KO	WAS 31	9	69	06	9 5 DAL 4	TD
14	01:40	00:33	1:07	КО	WAS 49	3	-1	0 - 1	0	Punt	14	02:49	01:40	1:09	KO	WAS 30	6	42	-53	7 2 DAL 33	Field Goal
1	5 00:21	00:14	0:07	KO		0	0	0 (0 0	TD	15	00:33	00:21	0:12	Punt	WAS 14	1	86	08	6 1 WAS14	TD
											16	00:14	00:00	0:14	KO	WAS 36	2	6	0	6 0 WAS 42	Int

WEEK 13: COWBOYS 27, GIANTS 20

7	🖈 cow	BOYS									m	GIAN	TS									
#	RECD	LOST	POSS	OBTAINED	BEGAN	PLAYS YDS	PE	N NET	1ST ENDED	GIVEN UP		RECD	LOST	POSS	OBTAINED	BEGAN	PLAYS	YDS	PEN	NET	IST ENDED	GIVEN UP
1	15:00	09:43	5:17	KO	DAL 30	11 60		5 65	4 NYG 5	Field Goal	1	09:43	03:06	6:37	KO	NYG 30	13	70	0	70	5 DAL 1	TD
2	03:06	11:44	6:22	KO	DAL 30	13 70	-1	5 55	4 NYG 15	Field Goal	2	11:44	11:29	0:15	KO	NYG 40	1	0	0	0	0 NYG 40	Int
3	08:59	07:15	1:44	Punt	DAL 13	5 31	() 31	1 DAL 44	Downs	3	11:29	08:59	2:30	KO	NYG 30	4	8	0	8	1 NYG 38	Punt
4	06:07	05:12	0:55	Punt	DAL 1	31	() 1	0 DAL 2	Punt	4	07:15	06:07	1:08	Downs	DAL 44	3	2	0	2	0 DAL 42	Punt
5	03:21	01:50	1:31	KO	DAL 30	4 13	-{	58	1 DAL 38	Punt	5	05:12	03:21	1:51	Punt	DAL 29	4	6	-5	1	0 DAL 28	Field Goal
6	01:29	01:05	0:24	Punt	DAL 34	3 0	1	5 15	1 DAL 49	Punt	6	01:50	01:29	0:21	Punt	NYG 14	3	3	-5	-2	0 NYG 12	Punt
7	13:40	11:37	2:03	FUM	NYG 38	6 38	() 38	2 NYG 2	TD	7	01:05	00:00	1:05	Punt	NYG 11	6	14	4	18	3 NYG 40	End Half
8	09:22	04:23	4:59	Punt	DAL 30	9 52	18	3 70	4 NYG 4	TD	8	15:00	13:40	1:20	KO	NYG 30	3	8	0	8	0 NYG 38	FUM
9	13:34	09:51	3:43	KO	DAL 20	7 33	() 33	2 NYG 47	Punt	9	11:37	09:22	2:15	KO	NYG 30	3	-6	0	-6	0 NYG 24	Punt
10	06:59	04:39	2:20	Punt	DAL 39	4 16	() 16	1 NYG 45	Punt	10	04:23	13:34	5:49	KO	NYG 30	10	56	-15	41	3 DAL 29	Field Goal
11	02:18	00:00	2:18	KO	DAL 30	53	ļ	58	1 DAL 39	End Game	11	09:51	06:59	2:52	Punt	NYG 20	3	10	-10	0	0 NYG 20	Punt
											12	04:39	02:18	2:21	Punt	NYG 20	8	76	4	80	5 DAL 8	TD

NOVEMBER 10, 2024

NOVEMBER 18, 2024

NOVEMBER 24, 2024

NOVEMBER 28, 2024





2024 NON-MEDIA GUIDE BIOS

DALVIN COOK 20 • Running Back 5-10 • 210 • 8/10/95 Florida State • FA-'24 NFL: 8th Year • Cowboys: 1st Year Games/Starts: 2023-15/0; Career-88/72 Postseason: 2023-1/0; Career-4/3

PRO: The Dallas Cowboys added a four-time Pro Bowl running back in Dalvin Cook prior to the regular season. Cook spent six seasons in Minnesota (five with Mike Zimmer) and rushed for 5,993 yards and 47 touchdowns on 1,282 carries (4.7 avg.) while adding 221 receptions for 1,794 yards. With Ezekiel Elliott's three Pro Bowls and Cook's four career nods, the Cowboys position group can now claim the most Pro Bowl honors of any running back 2019 2020 2021 room in the NFL (seven). Cook started the season on the practice squad in Dallas while ramping up his conditioning and knowledge of the offense due to missing training camp and preseason

TRANSACTION SUMMARY:



- Signed to Dallas' practice squad. Released by the N.Y. Jets and signed to Baltimore's practice squad (1/5/24).
- Released by Minnesota and signed with a one-year contract with the N.Y. Jets (8/16).
- Signed a five-year extension with Minnesota through 2025.
- Placed on Reserve/Injured with a knee injury

Drafted in the second round (41st overall) by Minnesota.

- 20/17. Drated in the second round (41st overlain by innesota. 2023 (N.Y. Jets/Baltimore): Signed with the N.Y. Jets as a free agent during training camp and finished with 214 rushing yards on 67 carries in 16 games played. Released ahead of the playoffs and signed to Baltimore's practice squad where he played in one game.

- In his lone game with the Ravens, rushed for 23 yards on eight carries in the Divisional Round win over Houston (1/20/24). 2022 (Minnesota): Started all 17 games and was named to his fourth consecutive Pro Bowl, recording 1,173 rushing yards and eight touchdowns on 264 Went over 100 rushing yards twice - against Arizona (111 yards; 10/30) and at Buffalo (119 yards; 11/13). Carried the ball at least 20 times in five games and had over 100 scrimmage yards in five contests. Tallied 17 carries for 96 yards (5.6 avg.) with a touchdown in the win against Detroit (9/25). Recorded a season-high 119 rushing yards on 14 carries (8.5) at Buffalo, including a career-long 81-yard touchdown run. **2021 (Minnesota):**

- 2021 (Minnesota): Started all 13 games he played and led the NFC in rushing with 1,159 yards, his third consecutive season reaching the 1,000-yard mark, while garnering his third straight Pro Bowl nod. Recorded his first 100-yard rushing day of the season at Arizona (9/19), gaining 131 yards on 22 carries. In the overtime win at Carolina (10/17), rushed for 140 yards and a touchdown on 29 carries. Tallied a season-best 64 receiving yards on six catches with 39 rushing yards 103 scrimmage yards at San Francisco (11/28). Had his second career 200-yard rushing game with 205 yards against Pittsburgh (12/9), the most rushing yards in a game in the NFL during 2021. Also scored two touchdowns, his first multi-touchdown game of the season. 2020 (Minnesota): Was named to his second Pro Bowl while starting 14 games loading the to toam in rushing (1 557 yards), rushing touchdowns (16) and

- Was named to his second Pro Bowl while starting 14 games, leading the team in rushing (1,557 yards), rushing touchdowns (16) and
- scrimmage yards (1,918). His 1,557 rushing yards and 16 rushing touchdowns both ranked second in the NFL, while his 111.2 rushing yards-per-game were second in Vikings history behind only Adrian Peterson's 2012 season (131.1). Had eight games with 100-plus rushing yards, second in the NFL in 2020 behind Derrick Henry (10).

- Had two rushing touchdowns in the season opener against Green Bay (9/13), along with 50 rushing yards on 12 carries. Against Tennessee (9/27), finished with 181 rushing yards on 22 carries (8.2). Combined with Justin Jefferson for 374 scrimmage yards, third among Vikings duos for a single game. Totaled 130 rushing yards and two touchdowns on 27 carries the next week at Houston (10/4).
- In the win at Green Bay (11/1), ran for 163 yards and three touchdowns on 30 carries and added two receptions for 63 yards, including a career-long 50-yard touchdown reception. With the performance, became only the fifth player in the Super Bowl era with 200-plus scrimmage yards (226), three-plus rushing touchdowns (three) and a receiving touchdown in a single game. Rushed for 206 yards and two touchdowns on 22 carries (9.4) against Detroit (11/8), his first career 200-yard rushing game.
- Set a career-high in carries (32) and rushed for 120 yards against Jacksonville (12/6). 2019 (Minnesota):
- Named to his first Pro Bowl as a starter, finishing the season with 1,135 rushing yards (10th in the NFL), 13 rushing touchdowns (fourth) and 1,654 scrimmage yards (seventh) Earned FedEx Ground Player of the Week, rushing for 154 yards at Green Bay (9/15), including a career-long 75-yard touchdown.
- Became the first Vikings player to open a season with three straight 100-yard rushing games after he tallied 110 yards on 16 carries with a touchdown against Oakland (9/22). Recorded 218 scrimmage yards (132 rushing, 86 receiving) at the N.Y. Giants (10/6).
- Finished with 142 rushing yards and two rushing touchdowns on 25 carries at Detroit (10/20) to earn FedEx Ground Player of the Week.

- Named NFC Offensive Player of the Week, totaling 183 scrimmage yards (97 rushing, 86 receiving) and one score at Dallas (11/10). Rushed 28 times for 94 yards and two touchdowns in the Wild Card win at New Orleans (1/5/20). 2018 (Minnesota):

- Finished with 615 rushing yards and two touchdowns on 133 carries while adding 40 catches for 305 yards and a pair of scores in his second season with the Vikings.
- Totaled 95 scrimmage yards in his first regular season game back from a torn ACL suffered in 2017, rushing 16 times for 40 yards while grabbing six receptions for 55 yards against San Francisco (9/9). Scored his first touchdown of the season and his first receiving touchdown of his career against Green Bay (11/25).

- Named NFC Offensive Player of the Week, totaling a season-high 136 rushing yards with two touchdowns against Miami (12/16). **2017 (Minnesota):** Played in only four games, missing the final 12 due to a torn ACL suffered against Detroit (10/1). Carried the ball 74 times for 354 yards and two touchdowns with 11 catches for 90 yards before the injury. Notched 127 rushing yards on 22 carries (5.8) in his first career game against New Orleans (9/11), the most rushing yards by any Vi-tings player in their poetic debut.
- kings player in their rookie debut.
- Had 288 rushing yards through the first three games, the most by a Vikings rookie running back through three games. Totaled 169 scrimmage yards (97 rushing, 72 receiving) and his first career touchdown against Tampa Bay (9/24).
- COLLEGE:
- Played three seasons (2014-16) at Florida State and left as the program's leader in rushing yards (4,464) and rushing touchdowns (46) and ranked second in school history with 5,399 all-purpose yards. Posted 100-plus rushing yards in 21 career games. Earned first-team All-ACC and first-team All-America as a junior in 2016, recording a career-high and school record 1,765 rushing yards
- with 19 touchdowns.
- Totaled 1,691 rushing yards with 19 touchdowns on the ground as a sophomore and was the recipient of the Jim Brown Award given to the nation's top running back. Added 24 receptions for 244 yards and one touchdown while leading the nation with 168.2 scrimmage
- yards-per-game. Also named a team captain during his second season at FSU. Set a Florida State freshman record with 1,008 yards and eight rushing scores on just 170 carries (5.9) as a true freshman for the Sem-inoles. Became the first freshman in program history to reach the 1,000-yard plateau. **PERSONAL:**
- Attended Miami, Fla., Central High School, where he rushed for 4,267 yards and 64 touchdowns during his prep career while leading Central High School to a 52-5 overall record. In the Class 6A state championship game, rushed for 223 yards and four touchdowns to lead Miami Central to a state title.
- Rushed for 1,940 yards and 24 touchdowns on just 177 carries (11.0 avg.) as a senior. Also recorded three interceptions on defense. Two-time first-team Class 6A all-state selection and named Mr. Florida in 2013.
- Also ran track at Central High School.
- Majored in social science at Florida State.

COOK'S NFL TOTALS											
					IUTALS	1					
Year Team GP-GS 2017 Minnesota 4-4 2018 Minnesota 11-10 2019 Minnesota 14-14 2020 Minnesota 14-14 2021 Minnesota 13-13 2022 Minnesota 17-17 2023 N.Y. Jets 15-0	No 74 133 250 312 249 264 67	Yds 354 615 1,135 1,557 1,159 1,173 214	RUSHING Avg 4.8 4.6 4.5 5.0 4.7 4.4 3.2	Long 33 70 75t 70t 66t 81t 14t	TD 2 13 16 6 8 0	No 11 40 53 44 34 39 15	Yds 90 305 519 361 224 295 78	ECEIVING Avg 8.2 7.6 9.8 8.2 6.6 7.6 5.2	Long 36 27 31 50t 24t 64t 15t	TD 0 2 0 1 0 2 0	
Baltimore0-0 Totals	0 1,349	0 6,207	0.0 4.6	0 81t	<u>0</u> 47	0 236	0 1,872	0.0 7.9	0 64t	0	
Playoffs 2017 Minnesota 0-0 2019 Minnesota 2-2 2022 Minnesota 1-1 2023 Baltimore 1-0 Totals 4-3 Carries – 32 v. Playoffs – 2 Rushing Yard Playoffs – 2 Rushing Aver Playoffs – 2 Rushing Touc 2 Rushing Touc 2	37 15 8 60 5. Jacksonville 8 at New Orle 5 – 206 vs. Dr 4 at New Orle 10 vs. N.Y. Gr 10 vs. N.Y. Gr 11 at Buffalo, 2 at New Orle	RE 112 60 23 195 e, 12/6/20 eans, 1/5/20 eans, 1/5/20 Detroit, 11/8/ ants, 1/5/23 11/13/22 eans, 1/5/20 at Green Bay	SERVE/INJU 3.0 4.0 2.9 3.3 SI	JRED-Knee 22 11 19 22 NGLE-GAME R R	2 0 2 E HIGHS eceptions – Playoffs – (Playoffs – (Playoffs –) ong Recepti	9 6 0 15 8 at New Eng 6 at San Fran ds – 95 vs. li 36 at New Or on – 64t vs. l	RES 44 10 0 54 gland, 12/2/18 <i>cisco, 1/11/20</i> ndianapolis, 12/	ERVE/INJUR 4.9 1.7 0.0 3.6		0 0 0	
		C	OOK'S 10	0-YARD RU		MES					
	205 vs. Pitt 181 vs. Ter 163 at Gree 154 at Gree 142 at Detr 140 at Care 136 vs. Mia 132 at N.Y. 132 vs. Ch	troit, 11/18/2 (sburgh, 11/8 (en Bay, 11/1) en Bay, 9/15 oit, 10/20/19 (blina, 10/17/2) ami, 12/16/18 (Giants, 10/6) (cago, 12/20) ona, 9/19/21	/20 (36 att.) 7/20 (30 att.) /20 (28 att.) /19 (16 att.) 0 (42 att.) 21(34 att). 3 (41 att.) 5/19 (28 att.) /20 (27 att.)) 11 1 1 1 1 1 1 1 1 1	30at Hous27vs. New20vs. Jack19at Buffa15vs. Dalla15vs. Atlan11vs. Atlan11vs. Arizo10vs. Oak10at Baltir		(1/17 (29 att.) 6/20 (27 att.) (33 att.) (28 att.) (34 att.) (34 att.) (34 att.) 20 (31 att.)				

COOK'S CAREER GAME-BY-GAME RECEIVING

	2017	(Minne	sota)			
Game	No	Yds	Avg	Long	TD	
W-NO 9/11	22	127	5.8	33 Č	0	
L-@ PIT 9/17	12	64	5.3	25	ŏ	
W-TB 9/24	27		3.6	26	1	
		97				
L-Det 10/1	13	66	5.1	10	1	
W-@ Chi 10/9	RE	SERVE	/INJUK	ED-Knee)	
W-GB 10/15	RE	ESERVE	/INJUR	ED-Knee	;	
W-Bal 10/22				ED-Knee		
W-@ Cle 10/29				ED-Knee		
W-@ Was 11/12				ED-Knee		
W-LAR 11/19						
				ED-Knee		
W-@ Det 11/23				ED-Knee		
W-@ Atl 12/3				ED-Knee		
L-@ Car 12/10	RE	ESERVE	/INJUR	ED-Knee	;	
W-Cin 12/17	RE	SERVE	/INJUR	ED-Knee	;	
W-@ GB 12/23	RF	SFRVF	/IN.IUR	ED-Knee	ć	
W-Chi 12/31				ED-Knee		
Totals	74	354	4.8	33	2	_
101015	74	554	4.0	33	2	
Playoffs						
W-NO 1/14/18				ED-Knee		
L-@ Phi 1/21/18	RE	SERVE	/INJUR	ED-Knee	9	
Totals						
	2018	(Minne	sota)			
Game	No	Yds	Avg	long	TD	
W-SF 9/9	16	40	2.5	Long 15	0	
T-@ GB 9/16	10	38	3.8	9	0	
L-Buf 9/23				ED-Ham	~0	
L-@ LAR 9/27	10	20	2.0	9	0	
W-@ Phi 10/7				ED-Ham		
W-Ari 10/14				ED-Ham		
W-@ NYJ 10/21				ED-Ham		
L-NÖ 10/28				ED-Ham		
W-Det 11/4	10				_0	
		89	8.9	70	0	
L-@ Chi 11/18	9	12	1.3	7	0	
W-GB 11/25	10	29	2.9	9	0	
L-@ NE 12/2	9	84	9.3	32	0	
L-@ Sea12/10	13	55	4.2	13	0	
W-Mia 12/16	19	136	7.2	26	2	
W-@ Det 12/23	16	73	46	18	0	
W-@ Det 12/23	16 11	73 39	4.6 3.5	18 10	0	
L-Chi 12/30	11	39	3.5	10	Ō	_
L-Chi 12/30	11 133	<u>39</u> 615	3.5 4.6	10	Ō	
L-Chi 12/30 Totals	11 133 2019	39 615 (Minne	3.5 4.6 sota)	10 70	0 2	
L-Chi 12/30 Totals	11 133 2019 No	39 615 (Minne: Yds	3.5 4.6 sota) Avg	10 70 Long	0 2 TD	
L-Chi 12/30 Totals Game W-Atl 9/8	11 133 2019 No 21	39 615 (Minne Yds 111	<u>3.5</u> 4.6 sota) <u>Avg</u> <u>5.3</u>	10 70 Long 22	0 2 TD 2	
L-Chi 12/30 Totals Game W-Atl 9/8 L-@ GB 9/15	11 133 2019 No 21 20	39 615 (Minne: Yds 111 154	3.5 4.6 sota) Avg 5.3 7.7	10 70 Long 22 75t	0 2 TD 2 1	
L-Chi 12/30 Totals W-Atl 9/8 L-@ GB 9/15 W-Oak 9/22	11 133 2019 No 21 20 16	39 615 (Minne: Yds 111 154 110	3.5 4.6 sota) Avg 5.3 7.7 6.9	10 70 Long 22 75t 25	0 2 TD 2 1 1	_
L-Chi 12/30 Totals W-Atl 9/8 L-@ GB 9/15 W-Oak 9/22 L-@ Chi 9/29	11 133 2019 No 21 20 16 14	39 615 (Minne: Yds 111 154 110 35	3.5 4.6 sota) Avg 5.3 7.7 6.9 2.5	10 70 22 75t 25 9	0 2 TD 2 1 1 1	_
L-Chi 12/30 Totals W-Atl 9/8 L-@ GB 9/15 W-Oak 9/22 L-@ Chi 9/29 W-@ NYG 10/6	11 133 2019 No 21 20 16 14 21	39 615 (Minne: Yds 111 154 110	3.5 4.6 sota) 5.3 7.7 6.9 2.5 6.3	10 70 22 75t 25 9 41	0 2 TD 2 1 1 1 0	_
L-Chi 12/30 Totals W-Atl 9/8 L-@ GB 9/15 W-Oak 9/22 L-@ Chi 9/29	11 133 2019 No 21 20 16 14	39 615 (Minne: Yds 111 154 110 35	3.5 4.6 sota) 5.3 7.7 6.9 2.5 6.3	10 70 22 75t 25 9	0 2 TD 2 1 1 1	
L-Chi 12/30 Totals W-Atl 9/8 L-@ GB 9/15 W-Oak 9/22 L-@ Chi 9/29 W-@ NYG 10/6 W-Phi 10/13	11 133 2019 No 21 20 16 14 21 16 14 21 16	39 615 Yds 111 154 110 35 132 41	3.5 4.6 sota) 5.3 7.7 6.9 2.5 6.3 2.6	10 70 22 75t 25 9 41 14	0 2 TD 2 1 1 1 0 1	
L-Chi 12/30 Totals W-Atl 9/8 L-@ GB 9/15 W-Oak 9/22 L-@ Chi 9/29 W-@ NYG 10/6 W-Phi 10/13 W-@ Det 10/20	11 133 2019 No 21 20 16 14 21 16 25	39 615 Yds 111 154 110 35 132 41 142	3.5 4.6 sota) 5.3 7.7 6.9 2.5 6.3 2.6 5.7	10 70 22 75t 25 9 41 14 23	0 2 TD 2 1 1 1 0 1	_
L-Chi 12/30 Totals W-Atl 9/8 L-@ GB 9/15 W-Oak 9/22 L-@ Chi 9/29 W-@ NYG 10/6 W-Phi 10/13 W-@ Det 10/20 W-Was 10/24	11 133 2019 No 21 20 16 14 21 16 25 23	39 615 Yds 111 154 110 35 132 41 142 98	3.5 4.6 sota) 5.3 7.7 6.9 2.5 6.3 2.6 5.7 4.3	10 70 22 75t 25 9 41 14 23 11	0 2 TD 2 1 1 1 0 1 2 1	_
L-Chi 12/30 Totals Totals U-@ GB 9/15 W-Oak 9/22 L-@ Chi 9/29 W-@ NYG 10/6 W-Phi 10/13 W-@ Det 10/20 W-Was 10/24 L-@ KC 11/3	11 133 2019 No 21 20 16 14 21 16 25 23 21	39 615 (Minne: Yds 111 154 110 35 132 41 142 98 71	3.5 4.6 sota) 5.3 7.7 6.9 2.5 6.3 2.6 5.7 4.3 3.4	10 70 22 75t 25 9 41 14 23 11 12	0 2 TD 2 1 1 1 1 0 1 2 1 0	
L-Chi 12/30 Totals W-Atl 9/8 L-@ GB 9/15 W-Oak 9/22 L-@ Chi 9/29 W-@ NYG 10/6 W-Phi 10/13 W-@ Det 10/20 W-Was 10/24 L-@ KC 11/3 W-@ Dal 11/10 	11 133 2019 No 21 20 16 14 21 16 25 23 21 26	39 615 Yds 111 154 110 35 132 41 142 98 71 97	3.5 4.6 sota) 5.3 7.7 6.9 2.5 6.3 2.6 5.7 4.3 3.4 3.7	10 70 22 75t 25 9 41 14 23 11 12 23	0 2 TD 2 1 1 1 0 1 2 1 0 1	
L-Chi 12/30 Totals Totals W-Atl 9/8 L-@ GB 9/15 W-Oak 9/22 L-@ Chi 9/29. W-@ NYG 10/6 W-Phi 10/13 W-@ Det 10/20 W-Was 10/24 L-@ KC 11/3 W-@ Dal 11/10 W-Den 11/17	11 133 2019 No 21 20 16 14 21 16 25 23 21 26 11	39 615 (Minne: Yds 111 154 110 35 132 41 142 98 71 97 26	3.5 4.6 5.3 7.7 6.9 2.5 6.3 2.6 5.7 4.3 3.4 3.7 2.4	10 70 22 75t 25 9 41 14 23 11 12 23 5	0 2 TD 2 1 1 1 0 1 2 1 0 1 1 1	
L-Chi 12/30 Totals Totals W-Atl 9/8 L-@ GB 9/15 W-Oak 9/22 L-@ Chi 9/29 W-@ NYG 10/6 W-Phi 10/13 W-@ Det 10/20 W-Was 10/24 L-@ KC 11/3 W-@ Dal 11/10 W-Den 11/17 L-@ Sea 12/2	11 133 2019 No 21 20 16 14 21 16 25 23 21 26 11 9	39 615 (Minne: Yds 111 154 110 35 132 41 142 98 71 97 26 29	3.5 4.6 5.3 7.7 6.9 2.5 6.3 2.6 5.7 4.3 3.4 3.7 2.4 3.2	10 70 22 75t 25 9 41 14 23 11 12 23 5 9	D 2 TD 2 1 1 1 0 1 2 1 0 1 1 1 1 1	
L-Chi 12/30 Totals Totals U-@ GB 9/15 W-Oak 9/22 L-@ Chi 9/29 W-@ NYG 10/6 W-Phi 10/13 W-@ Det 10/20 W-Was 10/24 L-@ KC 11/3 W-@ Dal 11/10 W-Den 11/17 L-@ Sea 12/2 W-Det 12/8	11 133 2019 No 21 20 16 14 21 16 25 23 21 26 11 9 18	39 615 (Minne: Yds 111 154 110 35 132 41 142 98 71 97 26 29 62	3.5 4.6 5.3 7.7 6.9 2.5 6.3 2.6 5.7 4.3 3.4 3.7 2.4 3.2 3.4	10 70 22 75t 25 9 41 14 23 11 12 23 5 9 9 9	D 2 TD 2 1 1 1 0 1 2 1 0 1 1 1 1 1 1	
L-Chi 12/30 Totals Totals U-@ GB 9/15 W-Oak 9/22 L-@ Chi 9/29 W-@ NYG 10/6 W-Phi 10/13 W-@ Det 10/20 W-Was 10/24 L-@ KC 11/3 W-@ Dal 11/10 W-Den 11/17 W-Den 11/17 W-Den 12/2 W-@ LAC 12/15 	11 133 2019 No 21 20 16 14 21 20 16 14 25 23 21 26 11 9 18 9	39 615 (Minne: Yds 111 154 110 35 132 41 142 98 71 98 71 97 26 29 62 27	3.5 4.6 5.3 5.3 7.7 6.9 2.5 6.3 2.6 5.7 4.3 3.4 3.7 2.4 3.2 3.4 3.0	10 70 22 75t 25 9 41 14 23 11 12 23 5 9 9 8	0 2 TD 2 1 1 1 0 1 2 1 0 1 1 1 0 1 1 0 1 1 0 1 1 0 1 1 0 1 1 0 1 0 1 0 1 0 1 0 0 1 0 0 0 0 0 0 0 0 0 0 0 0 0	_
L-Chi 12/30 Totals Totals U-Q GB 9/15 W-Oak 9/22 L-@ Chi 9/29 W-@ NYG 10/6 W-Phi 10/13 W-@ Det 10/20 W-Was 10/24 L-@ KC 11/3 W-@ Dal 11/10 W-Den 11/17 L-@ Sea 12/2 W-Det 12/8 W-Q LAC 12/15 L-GB 12/23	11 133 2019 No 21 20 16 14 21 20 16 14 25 23 21 26 11 9 IN	39 615 (Minne: Yds 111 154 110 35 132 41 142 98 71 97 26 29 62 27 4CTIVE/	3.5 4.6 5.3 7.7 6.9 2.5 6.3 2.6 5.7 4.3 3.4 3.7 2.4 3.2 3.4 3.2 3.4 3.0 "INJURI	10 70 22 75t 25 9 41 14 23 11 12 23 5 9 9 8 ED-Ches	7D 2 1 1 1 1 2 1 0 1 2 1 0 1 1 1 1 0 1 2	
L-Chi 12/30 Totals Totals W-Atl 9/8 L-@ GB 9/15 W-Oak 9/22 L-@ Chi 9/29 W-@ NYG 10/6 W-Phi 10/13 W-@ Det 10/20 W-Was 10/24 L-@ KC 11/3 W-@ Dal 11/10 W-Den 11/17 L-@ Sea 12/2 W-Det 12/8 W-@ LAC 12/15 L-GB 12/23 L-Chi 12/29	11 133 2019 No 21 20 16 14 21 20 16 14 21 23 21 26 11 9 18 9 IN/	39 615 (Minne: Yds 111 154 110 35 132 41 142 98 71 97 26 29 62 27 27 27 4 CTIVE/	3.5 4.6 5.3 7.7 6.9 2.5 6.3 2.6 5.7 4.3 3.4 3.7 2.4 3.2 3.4 3.2 3.4 3.0 "INJURI	10 70 22 75t 25 9 41 14 23 11 12 23 5 9 9 8	0 2 1 1 1 1 2 1 0 1 2 1 0 1 1 1 1 0 1 1 1 0 1 1 1 0 1 1 1 1	
L-Chi 12/30 Totals Totals U-Q GB 9/15 W-Oak 9/22 L-@ Chi 9/29 W-@ NYG 10/6 W-Phi 10/13 W-@ Det 10/20 W-Was 10/24 L-@ KC 11/3 W-@ Dal 11/10 W-Den 11/17 L-@ Sea 12/2 W-Det 12/8 W-Q LAC 12/15 L-GB 12/23	11 133 2019 No 21 20 16 14 21 20 16 14 21 23 21 26 11 9 18 9 IN/	39 615 (Minne: Yds 111 154 110 35 132 41 142 98 71 97 26 29 62 27 4CTIVE/	3.5 4.6 5.3 7.7 6.9 2.5 6.3 2.6 5.7 4.3 3.4 3.7 2.4 3.2 3.4 3.2 3.4 3.0 "INJURI	10 70 22 75t 25 9 41 14 23 11 12 23 5 9 9 8 ED-Ches	7D 2 1 1 1 1 2 1 0 1 2 1 0 1 1 1 1 0 1 2	
L-Chi 12/30 Totals Totals W-Atl 9/8 L-@ GB 9/15 W-Oak 9/22 L-@ Chi 9/29 W-@ NYG 10/6 W-@ NYG 10/6 W-@ Det 10/20 W-Was 10/24 L-@ KC 11/3 W-@ Dal 11/10 W-De 11/17 W-De 11/17 W-De 11/17 W-Det 12/8 W-@ LAC 12/15 L-GB 12/23 L-Chi 12/29 Totals	11 133 2019 No 21 20 16 14 21 20 16 14 21 23 21 26 11 9 18 9 IN/	39 615 (Minne: Yds 111 154 110 35 132 41 142 98 71 97 26 29 62 27 27 27 4 CTIVE/	3.5 4.6 5.3 7.7 6.9 2.5 6.3 2.6 5.7 4.3 3.4 3.7 2.4 3.2 3.4 3.2 3.4 3.0 INJURI INJURI	10 70 22 75t 25 9 41 14 23 11 12 23 5 9 9 8 ED-Ches ED-Ches	0 2 1 1 1 1 2 1 0 1 2 1 0 1 1 1 1 0 1 1 1 0 1 1 1 0 1 1 1 1	
L-Chi 12/30 Totals Totals Totals L-@ GB 9/15 W-Oak 9/22 L-@ Chi 9/29 W-@ NYG 10/6 W-@ NYG 10/6 W-@ Det 10/20 W-Was 10/24 L-@ KC 11/3 W-@ Dal 11/10 W-Den 11/17 L-@ Sea 12/2 W-Det 12/8 W-@ LAC 12/15 L-GB 12/23 L-Chi 12/29 Totals Playoffs	11 133 2019 No 21 20 16 25 23 21 16 25 23 21 26 19 18 9 N/ 20 20 20 20 20 20 20 20 20 20 20 20 20 20 20 20 20 20 20 20 20 20 20 20 20 20 20 20 20 20 20 20 20 21 20 21 25 23 21 26 23 21 26 23 21 26 23 21 26 23 21 26 23 21 26 23 21 26 23 21 26 23 21 26 23 27 27 27 27 27 27 27 27 27 27 27 27 27 27 27 27 27 27 27 27 27 27 27 27 27 27 27 27 27 27 27 27 27 27 27 27 27 27 27 27 27 27 27 27 27 27 27 27 27 27 27 27 27 27 27 27 27 27 27 27 27 27 27 27 27 27 27 27 27 27 27 27 27 27 27 27 27 27 27 27 27 27 27 27 27 27 27 27 27 27 27 27 27 27 27 27 27 27 27 27 27 27 27 27 27 27 27 27 27 27 27 27 27 27 27 27 27 27 27 27 27 27 27 27 27 27 27 27 27 27 27 27 27 27 27 27 27 27 27 27 27 27 27 27 27 27 27 27 27 27 27 27 27 27 27 27 27 27 27 27 27 27 27 27 27 27 27 27 27 27 27 27 27 27 27 27 27 27 27 27 27 27 27 27 27 27 27 27 27 27 27 27 27 27 27 27 27 27 27 27 27 27 27 27 27 27 27 27 27 27 27 27 27 27 27 27 27 27 27 27 27 27 27 27 27 27 27 27 27 27 27 27 27 27 27 27 27 27 27 27 27 27 27 27 27 27 27 27 27 27 27 27 27 27 27 27 27 27 27 27 27 27	39 615 (Minne: Yds 111 154 110 35 132 41 142 98 71 142 98 71 26 29 62 27 4 CTIVE/ 4 CTIVE/ 1,135	3.5 4.6 5.3 5.3 7.7 6.9 2.5 6.3 2.6 5.7 4.3 3.4 3.2 3.4 3.0 INJURI INJURI INJURI 4.5	10 70 22 75t 25 9 41 14 23 11 12 23 5 9 9 8 ED-Chess 75t	TD 2 1 1 1 1 2 1 0 1 1 1 1 1 0 1 1 1 1 0 1 1 1 1	
L-Chi 12/30 Totals Totals U-@ GB 9/15 W-Oak 9/22 L-@ Chi 9/29 W-@ NYG 10/6 W-Phi 10/13 W-@ Det 10/20 W-Was 10/24 L-@ KC 11/3 W-@ Dal 11/10 W-Den 11/17 L-@ Sea 12/2 W-Det 12/8 W-@ LAC 12/15 L-GB 12/23 L-Chi 12/29 Totals W-@ NO 1/5/20 	11 133 2019 No 2 21 20 16 14 21 25 23 21 26 11 9 IN/ 2 25 23 21 26 10 10 10 10 10 10 10 10 10 10	39 615 (Minne: Yds 111 154 110 35 132 41 142 98 71 97 26 29 62 27 27 27 4 CTIVE/	3.5 4.6 5.3 5.3 7.7 6.9 2.5 6.3 2.6 5.7 4.3 3.4 3.7 2.4 3.4 3.0 INJURI INJURI 1NJURI 4.5	10 70 22 75t 25 9 41 14 23 11 12 23 5 9 9 8 ED-Ches ED-Ches	0 2 1 1 1 1 2 1 0 1 2 1 0 1 1 1 1 0 1 1 1 0 1 1 1 0 1 1 1 1	
L-Chi 12/30 Totals Totals Totals L-@ GB 9/15 W-Oak 9/22 L-@ Chi 9/29 W-@ NYG 10/6 W-@ NYG 10/6 W-@ Det 10/20 W-Was 10/24 L-@ KC 11/3 W-@ Dal 11/10 W-Den 11/17 W-Den 11/17 W-Den 11/17 W-Den 12/28 W-@ LAC 12/15 L-GB 12/23 L-Chi 12/29 Totals Playoffs	11 133 2019 No 2 21 20 16 14 21 25 23 21 26 11 9 IN/ 2 25 23 21 26 10 10 10 10 10 10 10 10 10 10	39 615 (Minne: Yds 111 154 110 35 132 41 142 98 71 142 98 71 26 29 62 27 4 CTIVE/ 4 CTIVE/ 1,135	3.5 4.6 5.3 5.3 7.7 6.9 2.5 6.3 2.6 5.7 4.3 3.4 3.7 2.4 3.4 3.0 INJURI INJURI 1NJURI 4.5	10 70 22 75t 25 9 41 14 23 11 12 23 5 9 9 8 ED-Chess 75t	TD 2 1 1 1 1 2 1 0 1 1 1 1 1 0 1 1 1 1 0 1 1 1 1	
L-Chi 12/30 Totals Totals U-@ GB 9/15 W-Oak 9/22 L-@ Chi 9/29 W-@ NYG 10/6 W-Phi 10/13 W-@ Det 10/20 W-Was 10/24 L-@ KC 11/3 W-@ Dal 11/10 W-@ Dal 11/10 W-@ Dal 11/10 W-@ LAC 12/15 L-GB 12/23 L-Chi 12/29 Totals Playoffs W-@ NO 1/5/20 L-@ SF 1/11/20	11 133 2019 No 2 21 20 16 14 21 25 23 21 26 11 9 IN/ 2 25 23 21 26 10 10 10 10 10 10 10 10 10 10	39 615 (Minne: Yds 111 154 110 35 132 41 142 98 71 97 26 29 62 27 4CTIVE/ ACTIVE/ 1,135	3.5 4.6 5.3 5.3 7.7 6.9 2.5 6.3 2.6 5.7 4.3 3.4 3.2 3.4 3.0 INJURI INJURI INJURI 4.5	10 70 22 75t 25 9 41 14 23 11 12 23 5 9 9 8 ED-Ches 5 75t	TD 2 1 1 1 1 2 1 0 1 2 1 0 1 1 1 1 0 1 1 1 1	
L-Chi 12/30 Totals Totals W-Atl 9/8 L-@ GB 9/15 W-Oak 9/22 L-@ Chi 9/29 W-@ NYG 10/6 W-Phi 10/13 W-@ Det 10/20 W-Was 10/24 L-@ KC 11/3 W-@ Dal 11/10 W-Den 11/17 L-@ Sea 12/2 W-Det 12/8 W-@ LAC 12/15 L-GB 12/23 L-Chi 12/29 Totals W-@ NO 1/5/20 	11 133 2019 No 21 20 16 14 21 20 16 14 21 25 23 21 26 11 9 IN/ NO 25 23 21 26 10 10 25 23 21 26 20 20 20 20 20 20 20 20 20 20	39 615 (Minne: Yds 111 154 110 35 132 41 142 98 71 97 26 29 62 27 4CTIVE/ ACTIVE/ 1,135 94 18	3.5 4.6 5.3 5.3 7.7 6.9 2.5 6.3 2.6 5.7 4.3 3.4 3.2 3.4 3.0 INJURI INJURI MJURI 10,0000 10,00000 10,00000000	10 70 22 75t 25 9 41 14 23 11 12 23 5 9 9 8 ED-Ches ED-Ches 75t 22 6	0 2 TD 2 1 1 1 0 1 2 1 0 1 1 1 0 1 1 1 0 1 1 1 0 1 1 1 0 1 1 1 0 1 1 1 0 1 1 1 0 1 1 1 0 1 1 1 0 1 1 1 0 1 1 1 0 1 1 2 1 1 0 1 1 1 0 1 1 0 1 1 0 1 1 1 0 1 1 0 1 1 0 1 1 0 1 1 0 1 1 0 1 1 0 1 1 1 0 1 1 1 0 1 1 1 0 1 1 1 0 1 1 1 0 1 1 1 1 0 1 1 1 1 0 1 1 1 0 1 1 1 1 1 1 1 0 1 1 1 1 1 1 1 1 1 1 1 1 0 1 1 1 1 1 1 1 0 1 1 1 1 1 1 1 1 1 1 1 1 1	
L-Chi 12/30 Totals Totals U-@ GB 9/15 W-Oak 9/22 L-@ Chi 9/29 W-@ NYG 10/6 W-Phi 10/13 W-@ Det 10/20 W-Was 10/24 L-@ KC 11/3 W-@ Dal 11/10 W-@ Dal 11/10 W-@ Dal 11/10 W-@ LAC 12/15 L-GB 12/23 L-Chi 12/29 Totals Playoffs W-@ NO 1/5/20 L-@ SF 1/11/20	11 133 2019 No 21 20 16 25 23 21 20 16 25 23 21 20 16 25 23 21 20 16 25 23 21 20 16 25 23 20 26 20 27 20 16 25 20 20 20 20 20 20 20 20 20 20	39 615 (Minne: Yds 111 154 110 35 132 41 142 98 71 26 29 62 27 27 27 27 27 27 27 27 27 27 27 27 27	3.5 4.6 5.3 7.7 6.9 2.5 6.3 2.6 5.7 4.3 3.4 3.7 2.4 3.2 3.4 3.0 INJURI INJURI 4.5 3.4 2.0 3.0	10 70 22 75t 25 9 41 14 23 11 12 23 5 9 9 8 ED-Ches ED-Ches 75t 22 6	0 2 TD 2 1 1 1 0 1 2 1 0 1 1 1 0 1 1 1 0 1 1 1 0 1 1 1 0 1 1 1 0 1 1 1 0 1 1 1 0 1 1 1 0 1 1 1 0 1 1 1 0 1 1 1 0 1 1 2 1 1 0 1 1 1 0 1 1 0 1 1 0 1 1 1 0 1 1 0 1 1 0 1 1 0 1 1 0 1 1 0 1 1 0 1 1 1 0 1 1 1 0 1 1 1 0 1 1 1 0 1 1 1 0 1 1 1 1 0 1 1 1 1 0 1 1 1 0 1 1 1 1 1 1 1 0 1 1 1 1 1 1 1 1 1 1 1 1 0 1 1 1 1 1 1 1 0 1 1 1 1 1 1 1 1 1 1 1 1 1	
L-Chi 12/30 Totals Totals W-Atl 9/8 L-@ GB 9/15 W-Oak 9/22 L-@ Chi 9/29 W-@ NYG 10/6 W-Whi 10/13 W-@ Det 10/20 W-Was 10/24 L-@ KC 11/3 W-@ Dat 11/10 W-@ Dat 11/17 L-@ Sea 12/2 W-Det 12/8 W-@ LAC 12/15 L-GB 12/23 L-Chi 12/29 Totals Playoffs W-@ NO 1/5/20 L-@ SF 1/11/20 Totals	11 133 2019 No 21 20 16 25 23 21 26 14 21 26 23 21 26 16 25 23 21 26 16 25 23 21 20 16 25 23 21 20 16 25 20 20 20 20 20 20 20 20 20 20	39 615 (Minne: Yds 111 154 110 35 132 41 142 98 71 97 26 29 62 27 27 26 29 62 27 4 CTIVE/ ACTIVE/ 1,135 94 18 112 (Minne:	3.5 4.6 5.3 7.7 6.9 2.5 6.3 2.6 5.7 4.3 3.4 3.2 3.4 3.0 INJURI INJURI MJURI 4.5 3.4 3.0 Sota)	10 70 22 75t 25 9 41 14 23 11 12 23 5 9 9 8 ED-Chess 75t 22 6 22	0 2 TD 2 1 1 1 0 1 2 1 0 1 1 1 0 1 1 1 0 1 1 1 0 1 1 1 0 1 1 1 0 1 1 1 0 1 1 1 0 1 1 2 1 1 0 1 1 0 1 1 0 1 1 0 1 2 1 1 0 1 1 0 1 2 1 1 0 1 2 1 1 0 1 2 1 0 1 2 1 0 1 2 1 0 1 2 1 0 1 2 1 0 1 2 1 0 1 2 1 0 1 2 1 0 1 2 1 0 1 2 1 0 1 2 1 0 1 2 1 0 1 2 1 0 1 2 1 0 1 2 1 0 1 2 1 0 1 1 2 1 0 1 2 1 1 1 1 0 1 2 1 0 1 2 1 1 1 2 1 0 1 2 1 2 1 2 1 2 1 2 1 2 1 2 1 2 1 2 1 2 1 2 1 2 1 2 1 2 1 2 1 2 1 2 1 2 2 2 2 2 2 2 2 2 2 2 2 2	
L-Chi 12/30 Totals Totals U-@ GB 9/15 W-Oak 9/22 L-@ Chi 9/29 W-@ NYG 10/6 W-@ NYG 10/6 W-@ Det 10/20 W-Was 10/24 L-@ KC 11/3 W-@ Dal 11/10 W-Den 11/17 W-Den 11/17 L-@ Sea 12/2 W-Det 12/8 W-@ LAC 12/15 L-GB 12/23 L-Chi 12/29 Totals W-@ NO 1/5/20 L-@ SE 1/11/20 Totals W-@ Sea 1/2/2 M-@ LAC 12/15 Completed to the second	11 133 2019 No 21 20 16 14 21 25 23 21 25 23 21 26 11 9 9 N/V 25 23 21 25 23 21 26 16 14 25 23 21 25 27 27 27 27 27 27 27 27 27 27	39 615 (Minne: Yds 111 154 110 35 132 41 142 98 71 97 26 29 62 27 4CTIVE/ 4CTIVE/ 1,135 94 18 112 (Minne: Yds	3.5 4.6 5.3 7.7 6.9 2.5 6.3 2.6 5.7 4.3 3.4 3.7 2.4 3.4 3.7 2.4 3.4 3.0 INJURI INJURI INJURI 10,0000 10,00000000	10 70 22 75t 25 9 41 14 23 11 12 23 5 9 9 9 8 ED-Chess 75t 22 6 22 22 22	0 2 TD 2 1 1 1 0 1 2 1 0 1 1 1 0 1 1 1 0 1 1 1 0 1 1 1 0 1 1 2 1 1 1 0 1 1 2 1 1 1 0 1 2 1 1 1 0 1 2 1 1 1 0 1 2 1 1 1 0 1 2 1 1 1 0 1 2 1 1 1 0 1 2 1 1 1 0 1 2 1 1 1 0 1 2 1 1 1 0 1 2 1 1 1 0 1 2 1 1 1 1 0 1 1 2 1 1 1 1 0 1 2 1 1 1 1 1 1 1 1 1 1 1 1 1	
L-Chi 12/30 Totals Totals U-@ GB 9/15 W-Oak 9/22 L-@ Chi 9/29 W-@ NYG 10/6 W-@ NYG 10/6 W-@ Det 10/20 W-Was 10/24 L-@ KC 11/3 W-@ Dal 11/10 W-Den 11/17 L-@ Sea 12/2 W-Det 12/8 W-@ LAC 12/15 L-GB 12/23 L-Chi 12/29 Totals Playoffs W-@ NO 1/5/20 L-@ SF 1/11/20 Totals Came L-GB 9/13	11 133 2019 No 21 20 16 14 21 20 16 14 25 23 21 25 23 21 26 11 9 9 N/V 25 23 21 26 16 14 25 23 21 26 27 27 27 27 27 27 27 27 27 27	39 615 (Minne: Yds 111 154 110 35 132 41 142 98 71 97 26 29 62 27 4CTIVE/ ACTIVE/ 1,135 94 18 112 (Minne: Yds 50	3.5 4.6 5.3 7.7 6.9 2.5 6.3 2.6 5.7 4.3 3.4 3.7 2.4 3.4 3.7 2.4 3.4 3.0 INJURI INJURI INJURI 10,000 10,000 10,0	10 70 22 75t 25 9 41 14 23 11 12 23 5 9 9 8 ED-Ches 5 D-Ches 75t 22 6 22 22 22	0 2 TD 2 1 1 1 0 1 2 1 0 1 1 1 0 1 2 1 0 1 1 1 0 1 2 1 1 0 1 2 1 1 0 1 2 1 1 0 1 2 1 1 0 1 2 1 1 0 1 2 1 1 0 1 2 1 1 0 1 2 1 1 0 1 2 1 1 0 1 2 1 1 0 1 2 1 1 0 1 2 1 1 0 1 2 1 1 0 1 2 1 1 0 1 2 1 1 0 1 2 1 1 0 1 2 1 1 0 1 2 1 1 0 1 2 1 1 1 0 1 2 1 1 0 1 2 1 1 1 1 2 1 1 2 1 1 1 1 2 1 1 1 2 1 1 1 2 1 1 1 2 1 1 2 1 1 2 1 1 2 1 1 2 1 1 2 1 1 1 2 1 1 2 1 1 1 1 2 1 2 1 2 1 2 1 1 1 1 2 1 1 2 1 1 1 1 1 1 1 1 1 1 1 1 1	
L-Chi 12/30 Totals Totals Totals W-Atl 9/8 L-@ GB 9/15 W-Oak 9/22 L-@ Chi 9/29 W-@ NYG 10/6 W-Phi 10/13 W-@ Det 10/20 W-Was 10/24 L-@ KC 11/3 W-@ Dal 11/10 W-Den 11/17 L-@ Sea 12/2 W-@ LAC 12/15 L-GB 12/23 L-GB 12/23 L-GB 12/23 L-Chi 12/29 Totals Playoffs W-@ NO 1/5/20 L-@ SE 1/11/20 Totals Bame L-GB 9/13 L-@ Ind 9/20	11 133 2019 No 21 20 16 14 21 20 16 14 21 25 23 21 26 11 9 IN/ IN/ 25 23 21 26 16 14 25 23 21 26 16 14 25 23 21 26 27 27 28 29 37 20 20 20 20 20 20 20 20 20 20	39 615 (Minnee Yds 111 154 110 35 132 41 142 98 71 97 26 29 62 27 4 CTIVE/ ACTIVE/ 1,135 94 18 112 (Minnee Yds 50 63	3.5 4.6 5.3 5.3 7.7 6.9 2.5 6.3 2.6 5.7 4.3 3.4 3.7 2.4 3.4 3.2 3.4 3.0 INJURI INJURI INJURI 10,0000 10,00000000	10 70 70 22 75t 25 9 41 14 23 11 12 23 5 9 9 8 ED-Ches: 75t 22 6 22 22 22	0 2 TD 2 1 1 1 0 1 2 1 0 1 1 1 0 1 1 1 0 1 1 1 0 1 2 1 1 0 1 2 1 1 0 1 2 1 1 0 1 2 1 1 0 1 2 1 1 0 1 2 1 1 0 1 2 1 1 0 1 2 1 1 0 1 2 1 1 0 1 2 1 1 0 1 2 1 1 0 1 2 1 1 0 1 2 1 1 1 0 1 2 1 1 1 1 1 1 1 2 1 1 1 1 1 1 1 1 1 1 1 1 1	_
L-Chi 12/30 Totals Totals W-Atl 9/8 L-@ GB 9/15 W-Oak 9/22 L-@ Chi 9/29 W-@ NYG 10/6 W-Phi 10/13 W-@ Det 10/20 W-Was 10/24 L-@ KC 11/3 W-@ Dal 11/10 W-Den 11/17 L-@ Sea 12/2 W-Det 12/8 W-@ LAC 12/15 L-GB 12/23 L-Chi 12/29 Totals Playoffs W-@ NO 1/5/20 L-@ SF 1/11/20 Totals Game L-GB 9/13 L-@ Ind 9/20 L-Ten 9/27	11 133 2019 No 21 20 16 25 23 21 20 16 25 23 21 20 16 25 23 21 20 16 25 23 21 20 16 25 23 21 20 16 25 23 20 16 25 23 20 16 25 23 20 16 25 23 20 16 25 23 20 20 20 20 20 20 20 20 20 20	39 615 (Minne: Yds 111 154 110 35 132 41 142 98 71 97 26 29 62 27 27 27 27 27 27 27 27 27 27 27 27 27	3.5 4.6 5.3 7.7 6.9 2.5 6.3 2.6 5.7 4.3 3.4 3.7 2.4 3.2 3.4 3.0 INJURI INJURI 4.5 3.4 2.0 3.0 Sota) 4.2 4.5 8.2	10 70 22 75t 25 9 41 14 23 11 12 23 5 9 9 9 8 ED-Chess 75t 22 6 22 75t 22 6 22 16 39t	TD 2 TD 2 1 1 1 0 1 2 1 0 1 1 1 0 1 2 1 1 0 1 2 1 1 0 1 2 1 1 0 1 2 1 1 0 1 2 1 1 0 1 2 1 1 0 1 2 1 1 0 1 2 1 0 1 2 1 1 0 1 2 1 0 1 2 1 0 1 2 1 0 1 2 1 0 1 2 1 0 1 2 1 0 1 2 1 0 1 2 1 0 1 2 1 0 1 2 1 0 1 1 1 0 1 2 1 0 1 1 1 0 1 1 1 1 0 1 2 1 1 1 1 0 1 1 1 1 0 1 2 1 1 1 1 0 1 1 1 1 0 1 2 1 1 1 1 0 1 2 1 1 1 1 0 1 2 1 1 1 1 1 0 1 2 1 1 1 1 1 1 1 0 1 2 1 1 1 1 1 2 1 2 1 1 1 1 1 1 1 2 0 2 1 1 1 1 1 1 1 2 1 2 1 1 1 1 1 1 1 1 1 1 2 1 2 1 1 1 1 1 1 1 1 1 1 2 1 1 1 1 1 1 1 1 1 1 1 1 1	
L-Chi 12/30 Totals Totals U-20 GB 9/15 W-20 GB 9/15 W-20 Chi 9/29 W-20 Chi 9/29 W-20 NYG 10/6 W-20 NYG 10/6 W-20 Chi 10/20 W-20 Chi 10/20 W-20 Chi 10/20 W-20 Chi 10/20 W-20 Chi 10/20 W-20 Chi 12/29 Totals Playoffs W-20 NO 1/5/20 L-20 SF 1/11/20 Totals Playoffs W-20 NO 1/5/20 L-35 F 1/11/20 Totals Came L-36 9/13 L-30 Ind 9/20 L-Ten 9/27 W-20 Hou 10/4 W-20	11 133 2019 No 21 20 16 25 23 21 26 16 25 23 21 26 16 25 23 21 26 16 25 23 21 26 16 25 23 21 26 16 25 23 21 26 20 16 25 23 21 26 27 20 16 25 23 21 26 27 20 16 25 23 21 26 27 20 16 25 23 21 26 27 27 20 16 25 23 21 26 27 27 27 20 16 25 23 21 26 27 27 27 27 27 27 27 27 27 27	39 615 (Minne: Yds 111 154 110 35 132 41 142 98 71 97 26 29 62 27 27 26 29 62 27 4 112 (Minne: 112 112 (Minne: Yds 50 63 181 130	3.5 4.6 5.3 7.7 6.9 2.5 6.3 2.6 5.7 4.3 3.4 3.7 2.4 3.2 3.4 3.0 INJURI INJURI INJURI INJURI 4.5 3.4 2.6 5.7 4.3 3.4 3.0 Sota) 4.5 3.4 2.6 5.7 4.3 3.4 3.0 5 3.0 5 3.0 5 3.0 5 3.4 2.6 5.7 4.3 3.4 3.0 5 3.0 5 3.0 5 3.0 5 3.0 5 3.7 5.7 5.7 4.3 3.4 3.0 5 3.0 5.7 4.3 3.4 3.0 5 3.0 5 5 7 5 7 4.3 3.4 3.0 5 5 7 5 7 4.3 3.4 3.0 5 5 7 5 7 5 7 4.3 3.4 3.0 5 5 7 7 4.3 3.4 3.0 5 5 7 5 7 4.3 3.4 3.0 5 5 7 4.3 3.4 3.0 5 7 5 7 5 7 5 7 5 7 4.3 3.4 3.0 5 5 7 8 5 7 5 7 8 5 7 8 5 7 8 5 7 8 5 7 8 8 5 7 8 5 7 8 5 7 8 3.4 3.0 8 5 7 8 3.0 8 8 8 8 8 8 8 8 8 8 8 8 8 8 8 8 8 8 8	10 70 22 75t 25 9 41 14 23 11 12 23 5 9 9 8 ED-Chess 75t 22 6 22 22 6 22 22 16 39t 15	0 2 TD 2 1 1 1 0 1 2 1 0 1 2 1 0 1 1 1 0 1 2 1 1 0 1 2 1 1 1 0 1 2 1 1 1 1 0 1 2 1 1 1 2 1 0 1 2 1 1 1 1 0 1 2 1 1 1 1 2 1 2 1 2 1 1 2 2 1 2 2 1 2 1 2 2 2 2 2 2 2 2 2 2 2 2 2	
L-Chi 12/30 Totals Totals -@ GB 9/15 W-Oak 9/22 L-@ Chi 9/29 W-@ NYG 10/6 W-Phi 10/13 W-@ Det 10/20 W-Was 10/24 L-@ KC 11/3 W-@ Dal 11/10 W-Den 11/17 W-@ Dal 11/10 W-De 12/8 W-@ LAC 12/15 L-GB 12/23 L-Chi 12/29 Totals Playoffs W-@ NO 1/5/20 L-@ SF 1/11/20 Totals -@ SF 1/11/20 Totals -@ SF 1/11/20 Totals -@ SF 1/11/20 Totals -@ SF 1/11/20 Totals -@ Ind 9/20 L-Ten 9/27 W-@ Hou 10/4 L-@ Sea 10/11 -@ Sea 10/11	11 133 2019 No 21 20 16 25 23 21 26 16 25 23 21 26 16 25 23 21 26 16 25 23 21 26 16 25 23 21 20 16 25 23 21 20 16 25 23 21 20 16 25 23 21 26 27 20 16 25 23 21 20 16 25 23 21 20 16 25 23 21 26 27 27 20 16 25 23 21 26 27 27 27 27 27 27 27 27 27 27	39 615 (Minne: Yds 111 154 110 35 132 41 142 98 71 132 41 142 98 71 26 29 62 27 27 26 29 62 27 27 4 112 (Minne: 94 11 12 (Minne: 29 62 27 4 11 12 132 41 142 98 71 26 29 62 27 41 11 142 98 71 26 29 62 27 41 11 142 97 26 29 62 27 41 11 142 98 71 26 29 62 27 41 11 142 97 26 29 62 27 41 11 142 97 26 29 62 27 41 11 142 97 26 29 62 27 41 11 142 97 26 29 62 27 41 11 142 97 26 29 62 27 41 11 12 41 142 97 26 29 62 27 41 11 12 27 41 11 12 41 11 12 12 11 12 12 11 12 12 12 12 12 12	3.5 4.6 5.3 7.7 6.9 2.5 6.3 2.6 5.7 4.3 3.4 3.7 2.4 3.2 3.4 3.0 INJURI INJURI 4.5 3.4 3.0 Sota) 4.2 3.0 Sota) 4.2 3.0 3.0 3.0 3.0 3.0 3.0 3.0 3.0 3.0 3.0	10 70 70 22 75t 25 9 41 14 23 11 12 23 5 9 9 9 8 ED-Chess 75t 22 6 22 22 22 16 39t 15 10	0 2 TD 2 1 1 1 0 1 2 1 0 1 1 1 0 1 2 1 1 0 1 2 1 1 0 1 2 1 0 1 1 1 0 1 2 1 1 1 0 1 2 1 1 1 0 1 2 1 1 1 0 1 2 1 1 1 1 0 2 0 1 2 1 1 1 1 0 2 0 1 2 1 1 1 1 0 2 1 1 1 1 2 0 2 1 1 1 1 1 2 1 2 1 1 1 2 1 1 1 2 1 1 1 1 2 1 2 1 1 1 2 1 1 1 1 1 1 1 1 1 1 1 1 1	
L-Chi 12/30 Totals Totals -@ GB 9/15 W-Qak 9/22 L-@ Chi 9/29 W-@ NYG 10/6 W-Phi 10/13 W-@ Det 10/20 W-Was 10/24 L-@ KC 11/3 W-@ Dal 11/10 W-Den 11/17 W-Den 11/17 W-Den 11/17 W-De 12/8 W-@ LAC 12/15 L-GB 12/23 L-Chi 12/29 Totals Playoffs W-@ NO 1/5/20 L-@ SE 1/11/20 Totals -@ Sea 10/11 L-@ Sea 10/11 L-@ Ind 9/27 W-@ Hou 10/4 L-Atl 10/18 	11 133 2019 No 21 20 16 14 21 25 23 21 26 11 9 IN/ 25 23 21 26 14 25 23 21 26 16 14 25 23 21 26 10 8 9 INO 20 20 10 10 10 10 10 10 10 10 10 1	39 615 (Minne: Yds 111 154 110 35 132 41 142 98 71 97 26 29 62 27 4 142 98 71 97 26 29 62 27 4 112 (Minne: 94 18 112 (Minne: 29 62 27 4 111 142 98 71 97 62 27 4 111 142 98 71 97 62 27 62 62 27 62 27 62 27 62 27 62 62 27 62 62 27 62 62 62 62 62 62 62 62 62 62 62 62 62	3.5 4.6 5.3 5.3 7.7 6.9 2.5 6.3 2.6 5.7 4.3 3.4 3.2 3.4 3.2 3.4 3.0 INJURI INI INJURI INJURI INJURI INJURI INJURI INJURI INJURI INJURI INJURI INJURI INJURI INI INJURI INI INJURI INI INI INI INI INI INI INI INI INI I	10 70 70 22 75t 25 9 41 14 23 11 12 23 5 9 9 8 8 ED-Chess 75t 22 6 22 22 75t 22 75t 22 6 22 75t 22 75t 25 9 9 9 8 8 20 75t 23 75 12 23 75 12 23 75 12 23 75 12 23 75 12 25 9 9 22 75 12 25 9 9 23 75 12 25 9 9 22 75 12 25 9 9 9 8 8 20 75 12 25 9 9 9 8 8 20 75 12 25 9 9 9 8 8 20 75 12 25 9 9 9 8 8 20 75 12 20 75 12 20 9 9 9 8 8 20 75 12 20 20 75 12 20 20 75 12 20 20 20 20 20 20 20 20 20 20 20 20 20	0 2 TD 2 1 1 1 1 0 1 2 1 0 1 1 1 0 1 1 1 0 1 1 1 0 1 1 2 1 1 1 0 1 2 1 1 1 0 1 2 1 1 1 0 1 2 1 1 1 0 1 2 1 1 1 0 1 2 1 1 0 1 2 1 1 0 1 2 1 1 0 1 2 1 1 0 1 2 1 1 0 1 2 1 1 0 1 2 1 1 1 0 1 2 1 0 1 1 1 1 0 1 2 1 1 1 1 0 1 2 1 1 1 1 1 1 1 1 1 1 1 1 1	
L-Chi 12/30 Totals Totals Totals Game W-Atl 9/8 L-@ GB 9/15 W-Qak 9/22 L-@ Chi 9/29. W-@ NYG 10/6 W-Phi 10/13 W-@ Det 10/20 W-Was 10/24 L-@ KC 11/3 W-@ Dal 11/10 W-Den 11/17 L-@ Sea 12/2 W-@ LaC 12/15 L-GH 12/29 Totals Playoffs W-@ NO 1/5/20 L-GH 12/29 Totals Playoffs W-@ NO 1/5/20 L-GH 9/13 L-@ Ind 9/20 L-Ten 9/27 W-@ Hou 10/4 L-@ Sea 10/11 L-@ Sea 10/11 L-Atl 10/18 W-@ GB 11/1	11 133 2019 No 21 20 16 14 21 25 23 21 26 11 9 IN/ 25 23 21 26 14 25 23 21 26 16 14 25 23 21 26 10 8 9 IN/ 25 27 27 27 27 27 27 27 27 27 27	39 615 (Minne: Yds 111 154 110 35 132 41 142 98 71 97 26 29 62 27 4 CTIVE/ ACTIVE/ 1,135 94 18 112 (Minne: Yds 50 63 181 132 4 27 4 CTIVE/ 1,135 132 4 11 97 26 29 6 27 4 CTIVE/ 1,135 132 4 11 97 26 29 6 27 4 CTIVE/ 1,135 132 4 11 97 26 27 4 CTIVE/ 1,135 132 4 11 97 26 27 6 27 4 CTIVE/ 1,135 132 4 11 142 97 26 27 6 27 4 CTIVE/ 1,135 132 4 11 142 97 26 27 6 27 4 CTIVE/ 1,135 132 4 11 142 97 26 27 6 27 6 27 11 11 142 97 26 27 6 27 11 11 12 14 11 11 142 97 26 27 6 27 11 11 12 27 11 12 27 11 12 27 11 12 13 12 13 27 11 12 13 13 27 13 13 27 13 13 27 13 27 13 27 13 27 13 27 11 12 13 13 13 13 13 14 11 14 27 15 13 27 11 13 27 11 13 27 11 13 13 14 11 14 11 14 27 11 15 11 14 11 14 11 14 11 14 14 11 14 14 14	3.5 4.6 5.3 5.3 7.7 6.9 2.5 6.3 2.6 5.7 4.3 3.4 3.7 2.4 3.4 3.7 2.4 3.4 3.7 2.4 3.4 3.0 INJURI INJURI INJURI 10,000 4.2 4.5 3.4 2.0 3.0 Sota) Avg 4.5 3.4 2.0 3.0 INJURI 3.4 2.5 3.4 3.0 INJURI INI INI INI INI INI INI INI INI INI I	10 70 70 22 75t 25 9 41 14 23 11 12 23 5 9 9 8 ED-Ches 5 5 D-Ches 75t 22 6 22 22 22 10 22 10 ED-Groir 37	0 2 TD 2 1 1 1 1 0 1 2 1 0 1 1 1 0 1 1 1 0 1 1 1 0 1 1 2 1 1 1 0 1 2 1 1 1 0 1 2 1 1 1 0 1 2 1 1 1 0 1 2 1 1 1 0 1 2 1 1 0 1 2 1 1 0 1 2 1 1 0 1 2 1 1 0 1 2 1 1 0 1 2 1 1 0 1 2 1 1 1 0 1 2 1 0 1 1 1 1 0 1 2 1 1 1 1 0 1 2 1 1 1 1 1 1 1 1 1 1 1 1 1	
L-Chi 12/30 Totals Totals -@ GB 9/15 W-Qak 9/22 L-@ Chi 9/29 W-@ NYG 10/6 W-Phi 10/13 W-@ Det 10/20 W-Was 10/24 L-@ KC 11/3 W-@ Dal 11/10 W-Den 11/17 W-Den 11/17 W-Den 11/17 W-De 12/8 W-@ LAC 12/15 L-GB 12/23 L-Chi 12/29 Totals Playoffs W-@ NO 1/5/20 L-@ SE 1/11/20 Totals -@ Sea 10/11 L-@ Sea 10/11 L-@ Ind 9/27 W-@ Hou 10/4 L-Atl 10/18 	11 133 2019 No 21 20 16 14 21 25 23 21 26 11 9 IN/ 25 23 21 26 14 25 23 21 26 16 14 25 23 21 26 10 8 9 INO 20 20 10 10 10 10 10 10 10 10 10 1	39 615 (Minne: Yds 111 154 110 35 132 41 142 98 71 97 26 29 62 27 4 142 98 71 97 26 29 62 27 4 112 (Minne: 94 18 112 (Minne: 29 62 27 4 111 142 98 71 97 62 27 4 111 142 98 71 97 62 27 62 62 27 62 62 27 62 27 62 62 27 62 62 27 62 62 62 62 62 62 62 62 62 62 62 62 62	3.5 4.6 5.3 5.3 7.7 6.9 2.5 6.3 2.6 5.7 4.3 3.4 3.2 3.4 3.2 3.4 3.0 INJURI INI INJURI INJURI INJURI INJURI INJURI INJURI INJURI INJURI INJURI INJURI INJURI INI INJURI INI INJURI INI INI INI INI INI INI INI INI INI I	10 70 70 22 75t 25 9 41 14 23 11 12 23 5 9 9 8 8 ED-Chess 75t 22 6 22 22 75t 22 75t 22 6 22 75t 22 75t 23 5 9 9 8 8 22 75t 25 9 9 23 75 75 25 9 9 23 75 75 25 9 9 22 75 75 25 9 9 23 75 75 25 9 9 23 75 75 25 9 9 9 8 8 20 75 75 25 9 9 9 8 8 20 75 75 25 9 9 9 8 8 20 75 75 25 9 9 9 8 8 20 75 75 25 9 9 9 8 8 20 75 75 25 9 9 9 8 8 20 75 75 20 20 75 75 20 20 75 75 20 20 75 20 20 75 75 20 20 20 20 75 75 20 20 75 75 20 20 20 20 75 75 75 20 20 20 20 20 20 20 20 20 20 20 20 20	0 2 TD 2 1 1 1 0 1 2 1 0 1 1 1 0 1 2 1 1 0 1 2 1 1 0 1 2 1 0 1 1 1 0 1 2 1 1 1 0 1 2 1 1 1 0 1 2 1 1 1 0 1 2 1 1 1 1 0 2 0 1 2 1 1 1 1 0 2 0 1 2 1 1 1 1 0 2 1 1 1 1 2 0 2 1 1 1 1 1 2 1 2 1 1 1 2 1 1 1 2 1 1 1 1 2 1 2 1 1 1 2 1 1 1 1 1 1 1 1 1 1 1 1 1	

	IVING
2017 (Minnesota)	2020 (Minnesota), cont.
Game No Yds Avg Long TD W-NO 9/11 22 127 5.8 33 0	Game No Yds Avg Long TD
W-NO 9/11	W-Car 11/29
W-TB 9/24 27 97 3.6 26 1	L-@ TB 12/13 22 102 4.6 14 1
L-Det 10/1	L-Ĉhi 12/20 24 132 5.5 20 1
W-@ Chi 10/9 RESERVE/INJURED-Knee W-GB 10/15 RESERVE/INJURED-Knee	L-@ NO 12/25 15 73 4.9 15t 1 W-@ Det 1/3/21 INACTIVE/PERSONAL
W-GB 10/15 RESERVE/INJURED-Knee W-Bal 10/22 RESERVE/INJURED-Knee	W-@ Det 1/3/21 INACTIVE/PERSONAL Totals
W-@ Cle 10/29 RESERVE/INJURED-Knee	
W-@ Was 11/12 RESERVE/INJURED-Knee	2021 (Minnesota)
W-LAR 11/19 RESERVE/INJURED-Knee W-@ Det 11/23 RESERVE/INJURED-Knee	Game No Yds Avg Long TD L-@ Cin 9/12 20 61 3.1 17 1
W-@ Atl 12/3 RESERVE/INJURED-Knee	L-@ Ari 9/19
L-@ Car 12/10 RESERVE/INJURED-Knee	W-Sea 9/26 INACTIVE/INJURED-Ankle
W-Cin 12/17 RESERVE/INJURED-Knee	L-Cle 10/3
W-@ GB 12/23 RESERVE/INJURED-Knee W-Chi 12/31 RESERVE/INJURED-Knee	W-Det 10/10 INACTIVE/INJURED-Ankle W-@ Car 10/17 29 140 4.8 23 1
Totals	L-Dal 10/31
	L-@ Bal 11/7 17 110 6.5 66 0
Playoffs W-NO 1/14/18 RESERVE/INJURED-Knee	W-@ LAC 11/14 24 94 3.96 12 1
W-NO 1/14/18 RESERVE/INJURED-Knee L-@ Phi 1/21/18 RESERVE/INJURED-Knee	W-ĞB 11/21
Totals	L-@ Det 12/5 INACTIVE/INJURED-Shoulder
	W-Pit 12/9 27 205 7.6 30 2
2018 (Minnesota) Game No Yds Avg Long TD	W-@ Chi 12/20 28 89 3.2 10 0 L-LAR 12/26 INACTIVE/INJURED-Covid
Game No Yds Avg Long TD W-SF 9/9 16 40 2.5 15 0	L-@,GB1/2/22
T-@ GB 9/16 10 38 3.8 9 0	W-Chi 1/9/22 14 79 5.6 29 0
L-Buf 9/23 INACTIVE/INJURED-Hamstring	Totals 24 1,159 4.7 66 6
L-@ LAR 9/27 10 20 2.0 9 0 W-@ Phi 10/7 INACTIVE/INJURED-Hamstring	2022 (Minnesota)
W-Ari 10/14 INACTIVE/INJURED-Hamstring	Game No Yds Avg Long TD
W-@ NYJ 10/21 INACTIVE/INJURED-Hamstring	W-GB 9/11 20 90 4.5 16 0
L-NO 10/28 INACTIVE/INJURED-Hamstring	L-@ Phi 9/19
W-Det 11/4 10 89 8.9 70 0 L-@ Chi 11/18 9 12 1.3 7 0	W-Det 9/25
W-GB 11/25	W-@ NO 10/2 20 76 3.8 14 0 W-Chi 10/9 18 94 5.2 15 2 W-@ Mia 10/16 13 77 5.9 53t 1
L-@, NE 12/2 9 84 9.3 32 0	
L-@ Sea12/10 13 55 4.2 13 0	W-Āri 10/30
W-Mia 12/16 19 136 7.2 26 2 W-@ Det 12/23 16 73 4.6 18 0	W-@ Was 11/6 17
L-Chi 12/30 11 39 3.5 10 0	L-Dal 11/20 11 72 6.5 17 0
Totals 133 615 4.6 70 2	W-NE 11/24 22 42 1.9 6 0
2010 (Minnesota)	W-NYJ 12/4
2019 (Minnesota) Game No Yds Avg Long TD	L-@ Det 12/11 15 23 1.5 5 1 W-Ind 12/17 17 95 5.6 40 0
W-Atl 9/8 21 111 5.3 22 2	W-NYG 12/24 14 64 4.6 18 0
L-@ GB 9/15 20 154 7.7 75t 1	L-@ GB 1/1/23 9 27 3.0 9 0
W-Ōak 9/22	W-@ Chi 1/8/23 11 37 3.4 15 0 Totals
W-@ NYG 10/6 21 132 6.3 41 0	Totals
W-Pīhi 10/13 16 41 2.6 14 1	Playoffs
W-@ Det 10/20 25 142 5.7 23 2	L-NYG 1/15/23 15 60 4.0 11 0
W-Was 10/24 23 98 4.3 11 1 L-@ KC 11/3 21 71 3.4 12 0	2023 (N.Y. Jets)
W-@ Dal 11/10 26 97 3.7 23 1	Game No Yds Avg Long TD
W-Den 11/17 11 26 2.4 5 1	W-Buf 9/11 13 33 2.5 10 0
L-@ Sea 12/2 9 29 3.2 9 1 W-Det 12/8 18 62 3.4 9 1	L-@ Dal 9/17 4 7 1.8 6 0 L-NE 9/24 8 18 2.3 5 0
W-@LAC 12/15 9 27 3.0 8 0	
	L-KC 10/1
L-GB 12/23 INACTIVE/INJURED-Chest	L-KC 10/1 5 16 3.2 5 0 W-@ Den 10/8 6 23 3.8 9 0
L-GB 12/23 INACTIVE/INJURED-Chest L-Chi 12/29 INACTIVE/INJURED-Chest	L-KC 10/1 5 16 3.2 5 0 W-@ Den 10/8 6 23 3.8 9 0 W-Phi 10/15 3 12 4.0 8 0
L-GB 12/23 INACTIVE/INJURED-Chest	L-KC 10/1 5 16 3.2 5 0 W-@ Den 10/8 6 23 3.8 9 0 W-Phi 10/15 3 12 4.0 8 0 W-@NYG 10/29 2 5 2.5 4 0
L-GB 12/23 INACTIVE/INJURED-Chest L-Chi 12/29 INACTIVE/INJURED-Chest Totals	L-KC 10/15 16 3.2 5 0 W-@ Den 10/8 6 23 3.8 9 0 W-Phi 10/15 3 12 4.0 8 0 W-@NYG 10/29 2 5 2.5 4 0 L-LAC 11/6 2 7 3.5 4 0 L-@LV 11/12 4 26 6.5 10 0
L-GB 12/23INACTIVE/INJURED-Chest L-Chi 12/29250 1,135 4.5 75t 13 Totals250 1,135 4.5 75t 13 Playoffs W-@ NO 1/5/20 28 94 3.4 22 2	L-KC 10/15 16 3.2 5 0 W-@ Den 10/8 6 23 3.8 9 0 W-Phi 10/15 3 12 4.0 8 0 W-@NYG 10/29 2 5 2.5 4 0 L-LAC 11/6 2 7 3.5 4 0 L-@ LV 11/124 26 6.5 10 0 L-@ Buf 11/19 2 13 6.5 10 0
L-GB 12/23 INACTIVE/INJURED-Chest L-Chi 12/29 INACTIVE/INJURED-Chest Totals	L-KC 10/1 5 16 3.2 5 0 W-@ Den 10/8 6 23 3.8 9 0 W-Phi 10/15 3 12 4.0 8 0 W-@NYG 10/29 2 5 2.5 4 0 L-LAC 11/6 2 7 3.5 4 0 L-@ LV 11/12 4 26 6.5 10 0 L-@ Buf 11/19 2 13 6.5 10 0 L-Mia 11/24 1 2 2.0 2 0
L-GB 12/23INACTIVE/INJURED-Chest L-Chi 12/29250 1,135 4.5 75t 13 Totals250 1,135 4.5 75t 13 Playoffs W-@ NO 1/5/20 28 94 3.4 22 2	L-KC 10/1 5 16 3.2 5 0 W-@ Den 10/8 6 23 3.8 9 0 W-Phi 10/15 3 12 4.0 8 0 W-@NYG 10/29 2 5 2.5 4 0 L-LAC 11/6 2 7 3.5 4 0 L-@ LV 11/12 4 26 6.5 10 0 L-@ Buf 11/19 2 13 6.5 10 0 L-Mia 11/24 1 2 2.0 2 0 L-Att 12/3 9 35 3.9 14 0
L-GB 12/23 INACTIVE/INJURED-Chest L-Chi 12/29	$\begin{array}{cccccccccccccccccccccccccccccccccccc$
L-GB 12/23 INACTIVE/INJURED-Chest L-Chi 12/29	$\begin{array}{cccccccccccccccccccccccccccccccccccc$
L-GB 12/23 INACTIVE/INJURED-Chest L-Chi 12/29	$\begin{array}{cccccccccccccccccccccccccccccccccccc$
L-GB 12/23 INACTIVE/INJURED-Chest L-Chi 12/29	L-KC 10/1
L-GB 12/23 INACTIVE/INJURED-Chest L-Chi 12/29	$\begin{array}{cccccccccccccccccccccccccccccccccccc$
L-GB 12/23 INACTIVE/INJURED-Chest L-Chi 12/29	L-KC 10/1
L-GB 12/23 INACTIVE/INJURED-Chest L-Chi 12/29	L-KC 10/1
L-GB 12/23 INACTIVE/INJURED-Chest L-Chi 12/29250 1,135 4.5 75t 13 Playoffs W-@ NO 1/5/20 28 94 3.4 22 2 L-@ SF 1/11/20 9 18 2.0 6 0 Totals	L-KC 10/1
L-GB 12/23 INACTIVE/INJURED-Chest L-Chi 12/29	L-KC 10/1
L-GB 12/23 INACTIVE/INJURED-Chest L-Chi 12/29	L-KC 10/1



PRO: The Dallas Cowboys signed Jalen Dalton to their practice squad midway through the 2024 season. Dalton, originally signed as an undrafted free agent with Chicago in 2019, comes to Dallas to help provide a cog in the middle of the defensive line. Dalton has played in seven NFL games - all coming in 2022 with the Falcons - and has battled injuries throughout his pro career, which has limited his playing time. He has tallied 13 tackles, and a tackle for loss in his career. TRANSACTION SUMMARY:

10/16/24: Signed to Dallas' practice squad.

- Released, claimed off waivers by Carolina (6/8) and released (6/13).
- Signed to Atlanta's practice squad and activated (11/5)
- 6/7/23: 10/18/22: 5/3/22: Released, signed with Atlanta (6/16) and released (8/30).
- Placed on Reserve/Injured with a triceps injury.
- Placed on Reserve/Injured with an undisclosed injury.
- 8/24/21: 8/30/20: 1/6/20: Signed a Futures contract with New Orleans.
- 8/31/19: Released by Chicago and signed to New Orleans' practice squad (12/18).
- 5/5/19: Signed with Chicago as an undrafted free agent.

2024 (Dallas):

- Signed to Dallas' practice squad in October after being out of football in 2023
- 2023 (Atlanta/Carolina):
- Released by Atlanta prior to training camp, claimed off waivers by Carolina, released a week later and spent the season out of football. 2022 (New Orleans/Atlanta):
- · Released by New Orleans during the offseason, signed with Atlanta and went to training camp with the Falcons before being released prior to the regular season. Signed to the Falcons practice squad and was elevated for two games before signing to the active roster for the remained of the year to
- appear in a total of seven games and register 13 tackles with a tackle for loss.
- Made his NFL debut against Carolina (10/30), tallying a tackle in the overtime victory.
- Registered a career-best three tackles and a tackle for loss on Christmas Eve at Baltimore (12/24).

- Spent the season on Reserve/Injured with a triceps injury.
 2020 (New Orleans):
 2020 (New Orleans): Signed a Futures contract with New Orleans but spent the season on Reserve/Injured with an undisclosed injury.

2019 (Chicago/New Orleans):

Signed with Chicago as an undrafted free agent, released at the end of training camp and joined the New Orleans practice squad near the end of the year.

COLLEGE:

- Played in 38 games with five starts over four seasons at North Carolina and recorded 93 tackles, 15 tackles for loss, 6.5 sacks seven pass breakups, one forced fumble and a fumble recovery.
- Appeared in seven games along the defensive line as a senior in 2018, posting 23 tackles, 3.5 sacks, 4.5 tackles for loss, a pressure, a forced fumble and a pass breakup.
- Appeared in nine games and made three starts in his 2017 junior season, registering 28 tackles, 3.0 sacks and ranked second on the team with eight tackles for loss. Added three pass breakups and three pressures.
- Played in all 13 games and made two starts in 2016, finishing with 27 tackles, 1.5 tackles for loss, a blocked kick, a pass breakup, a fumble recovery and a pressure.
- Appeared in nine games as a true freshman in 2015 and tallied 15 tackles, two quarterback hurries, a tackle for loss and two pass breakups.

PERSONAL:

- · Attended West Forsyth High School in Winston-Salem, N.C., where he earned first-team all-state honors by the Associated Press and was the top-ranked player in North Carolina by Rivals.com.
- Selected to play in the Shrine Bowl of the Carolinas and the Under Armour All-America Game.
- Majored in sociology at North Carolina.

DALTON'S NFL TOTALS																		
	DEFENSE								INTERCEPTIONS						FU	MBLES	REC	
Year Team GP-GS 2019 New Orleans	ST	AT	тт	Sks- Yds PRACTICE S		QB Prs	PBU	FF	No	Yds	Avg CTICE S	Lg	TD	No	Yds	Avg Actice	Lg	TD
2019 New Orleans				RESERVE/II ESERVE/INJ	NJURED					RESI	ERVE/IN	JURE	C		RE	SERVE/ RVE/INJU	INJURE	ĒD
2022 Atlanta	8	5 –	13	0.0(0) OUT OF FO	1(-1)	0	0	0	0	0	0.0 0.0 0F FOO	0	0	0	0	0.0 0.0	0	0
2024 Dallas 0-0				PRACTICE							TICE S					ACTICE		
Totals 7-0	8	5 –	13	0.0(0)	1(-1)	0	0	0	0	0	0.0	0	0	0	0	0.0	0	0



PRO: The Dallas Cowboys re-signed Will Grier to the practice squad in Week 11 after Dak Prescott's hamstring injury landed him on Reserve/ Injured. Grier returns to Dallas after playing for four teams over the past two seasons. The former Heisman Trophy Finalist out of West Virginia was originally drafted in the third round of the 2019 NFL Draft by the Carolina Panthers. Grier started two games in his rookie season before not seeing any action in 2020. In his previous two-season stint with Dallas, Grier saw time as the club's third quarterback and was active for five games in 2022 as the primary backup, but did not make any game appearances. TRANSACTION SUMMARY:

- 11/12/24: 8/26/24: Signed to Dallas' practice squad. Released by Philadelphia and signed to its practice squad (8/28).
- Signed one-year contract with Philadelphia.
- 4/1/24: 12/18/23: Signed with the LA Chargers.
- 9/22/23: Signed with New England, released (11/25) and signed to its practice squad (11/29).
- Released by Dallas and signed to Cincinnati's practice squad (8/30). Placed on Reserve/Injured with a knee injury. 8/29/23:
- 1/10/22:
- Waived by Carolina and claimed by Dallas (9/1). 8/31/21:
- 5/9/19:

 /9/19: Drafted in the third round (100th overall) by Carolina.
 2024 (LA Chargers/Philadelphia/Dallas):
 Signed one-year contract with Philadelphia but was released after training camp and signed to the Eagles practice squad. Released by Phil-٠ adelphia and signed back with Dallas' practice squad in November. 2023 (Dallas/Cincinnati/New England/LA Chargers):

- Remained with Dallas through the offseason and training camp before being released on the roster cut down date and then signing to Cincin-nati's practice squad. Signed to New England's active roster at the end of September.
- Released by New England (11/25) and signed to its practice squad (11/29) before signing to the LA Chargers active roster (12/18), where he finished the season.

2022 (Dallas):

- Started the season on the practice squad, signed to the active roster after Week 1 to serve as the backup to Cooper Rush for five games, but did not see any game action and spent the final 11 weeks as a gameday inactive.
- With Prescott (thumb) injured in Week 1, was active but did not play in the games against Cincinnati (9/18), at the N.Y. Giants (9/26), against Washington (10/2), at the LA Rams (10/9) and at Philadelphia (10/16). 2021 (Dallas): Was a gameday inactive for 16 contests and active for one but did not play. With Descent (10/2), at the game at Minemate (10/1), active but did not play.

- With Prescott (calf) injured for the game at Minnesota (10/31), active but did not play. Suffered a knee injury prior to the finale at Philadelphia (1/8/22) that landed him on Reserve/Injured.

- Suffered a knee injury prior to the finale at Prinadelphila (170/22) that failed in the second
- Played and started the final two games, completing 28-of-52 passes for 228 yards and four interceptions. Made his NFL debut at Indianapolis (12/22), completing 27-of-44 passes for 224 yards and three interceptions.

COLLEGE:

- Three-year starter at West Virginia where he was a Heisman Trophy Finalist in 2018, was named Maxwell Award Finalist, Johnny Unitas Gold Arm Award Top-5 Finalist and Manning Award Finalist.
- As a senior led the NCAA in passing yards-per-game (305.6) and ranked fifth in the nation in career pas efficiency (165.1). He also ranked second in the country in touchdown passes (37) and third in passing yards (3,864), along with a career-best 67.0% completion rate. In 2017 started the first eleven games before a hand injury ended his season. Despite the injury, finished with All-Big 12 second-team honors after throwing for 3,490 yards and 34 touchdowns.
- Sat out the 2016 season due to NCAA transfer requirements.
- Played in six games as a true freshman at Florida in 2015. In his six appearances, completed 65.9% of his passes for 1,204 yards, 10 touchdowns and just three interceptions.

PERSONAL:

- Played quarterback under his father, Chad Grier, at Davidson Day School in Davidson, N.C
- Threw for 4,989 yards as a senior and led the nation with 77 touchdowns, along with 1,251 rushing yards and 13 scores on the ground, . earning 2013 Parade National Player of the Year and Maxwell Player of the Year.
- Graduated with his bachelor's degree in multidisciplinary studies from West Virginia. Has two daughters, Eloise and Adeline, with his wife, Jeanne.

CDIED'S NEL TOTALS

					JRIER	5 NI	-L IUIA	LS						
						PASS	SING							
Year Team	GP-GS	Att 52	Cmp 28	Pct	Ye	ds	Yds/Att	TD	TD%	Int	Int%	Long	Sacks	Rating
2019 Carolina	2-2	52	28	53.8	22	28	4.4	Q	0.0	4	7.7	28	6	33.2 0.0
2020 Carolina	0-0	0	0	0.0		0	0.0	0	0.0	0	0.0	0	0	0.0
2021 Dallas	0-0	0	0	0.0		0	0.0	0	0.0	0	0.0	0	0	0.0
2022 Dallas	0-0	0	0	0.0		0	0.0	0	0.0	0	0.0	0	0	0.0
2023 Cincinnati	0-0							CTICE SO						
2024 Philadelphia	0-0							CTICE SO						
Totals	2-2	52	28	53.8	22	28	4.4	0	0.0	4	7.7	28	6	33.2
			F	RUSHING										
Year Team		No	Yds	Avg	Long	TD								
2019 Carolina		7	22	3.1	11	0								
2020 Carolina		0	0	0.0	0	Ó								
2021 Dallas		0	0	0.0	0	0								
2022 Dallas		0	0	0.0	0	0								
2023 Cincinnati			PR	ACTICE S	SQUAD									
2024 Philadelphia			PR	ACTICE S	SQUAD		_							
Totals		7	22	3.1	11	0	_							
						F	5							



PRO: Midway through training camp in 2024, the Dallas Cowboys claimed cornerback Kemon Hall off waivers from San Francisco. Hall has played for five NFL teams since he entered the league in 2019. Playing primarily on special teams, Hall has recorded seven special teams stops, a fumble recovery and one defensive tackle. The most productive year of his career came in 2022 with the LA Chargers, when he played in 16 games and finished with six special teams tackles. Hall provides depth to a talented cornerback group in 2024 and looks to make an impact on special teams while competing for a roster spot throughout the remainder of camp.

TRANSACTION SUMMARY:

- Waived and claimed off waivers by Dallas (7/28).
- 7/27/24: 2/13/24: 11/28/23: 3/22/23 Signed a Futures contract with San Francisco.
- Signed to San Francisco's practice squad.
- Signed a one-year contract with the LA Chargers and released (8/23).
- 8/30/22: 9/3/21: 1/4/21: Released and signed to the LA Chargers practice squad (8/31).
- Waived and signed to the LA Chargers active roster (9/7)
 - Signed a Futures contract with Dallas, waived (5/5) and claimed off waivers by the LA Chargers (5/6).
- 9/6/20: 1/12/20: 9/1/19:
- Signed to New Orleans' practice squad, waived (9/19) and signed to Dallas' practice squad (12/23). Signed a Futures contract with Minnesota, waived (8/3), signed with New Orleans (8/25) and waived (9/5). Signed to the LA Chargers practice squad, waived (9/10) and signed to Minnesota's practice squad (12/31).
- 5/10/19: Signed with the LA Chargers as an undrafted free agent and waived (8/31).

2023 (LA Chargers/San Francisco):

 Went to training camp with the LA Chargers before being released in the middle of camp. Signed to San Francisco's practice squad midway through the season but saw no game action.

2022 (LA Chargers):

- Started the season on the Chargers practice squad before signing to the active roster in Week 14.
- Appeared in two games, posting one special teams tackle, before going on Reserve/Injured (hamstring). 2021 (LA Chargers):

- Played in 16 games, mainly on special teams, and finished with one tackle on defense along with six special teams tackles and a fumble recoverv
- Recorded a career-best two special teams stops against Las Vegas (10/4) and Cleveland (10/10).
- Against Denver (1/2/22), recovered a muffed punt that led to a Chargers touchdown on the ensuing offensive drive. 2020 (Minnesota/New Orleans/Dallas):
- Started training camp with the Minnesota Vikings before his release at the start of camp. Spent the rest of the season on the practice squads in New Orleans and Dallas.

2019 (LA Chargers/Minnesota):

Signed with the LA Chargers as an undrafted free agent and spent the season on the practice squads for the Chargers and Vikings.

COLLEGE:

- After starting his career at Itawamba Community College in Fulton, Miss., played two seasons at North Texas (2017-18) where he fin-ished with 120 tackles, two tackles for loss, six interceptions, 28 pass breakups and a forced fumble.
- As a senior, earned first-team All-Conference USA and tallied 48 tackles, five interceptions, two of which he brought back for touchdowns, and 14 pass breakups in 11 starts for the Mean Green.
- In 2017 as a junior, finished with 72 tackles, one for loss, an interception, a team-high eight pass breakups and a forced fumble while starting all 14 games.
- As a sophomore at Itawamba Community College, played nine games with two interceptions and 45 tackles. PERSONAL:

- · Four-year letterman at Calhoun City, Miss. High School, where he played cornerback, wide receiver and punter.
- Earned a degree in integrated studies from North Texas.

HALL'S NFL TOTALS																		
				DEFENS Sks-	E Tkl/	QB				INT	ERCEP	TIONS	;		FU	MBLES	REC	
Year Team GP-GS	ST	AT	ŢŢ	Yds	Ls		PBU	FF	No	Yds	Avg	Lg	TD	No	Yds	Avg	Lg	TD
2021 LA Chargers	0	0 – 0 –	1	0.0(0) 0.0(0)	0(0) 0(0)	1	0	0	0	0	0.0 0.0	0	0	0	0	0.0 0.0	0	0
Totals18-0	1	0 —	1	0.0(0)	0(0)	1	0	0	0	0	0.0	0	0	1	0	0.0	0	0

ADDITIONAL STATISTICS

Special Teams Tackles - 2021 (1-0-1), 2022 (6-0-6). Totals: 7-0-7.



PRO: The Dallas Cowboys added versatile linebacker Darius Harris to their defensive core midway through training camp in 2024, bringing in a player with multiplicity and a Super Bowl pedigree. Harris signed with Kansas City as an undrafted free agent in 2019 and played in 33 career games with six starts for the Chiefs since entering the league. He has compiled 55 tackles, two tackles for loss, 1.5 sacks, two pass breakups and two fumble recoveries in his career, adding three special teams tackles.

8/6/24: 10/31/23: 8/1/23: 2/2/22: Signed with Dallas.

- **TRANSACTION SUMMARY:**
- Signed to Kansas City's active roster, released (12/16) and signed to Kansas City's practice squad (12/19).
- Signed with Las Vegas, released (8/16) and signed to Las Vegas' practice squad (10/24).
- Re-signed with Kansas City.
- 10/9/21: 9/30/20: Released and signed to Kansas City's practice squad (10/12).
- Signed to Kansas City's active roster.
- Reinstated, released (9/5) and signed to Kansas City's practice squad (9/6). 3/20:
 - Signed with Kansas City as an undrafted free agent and placed on Reserve/Did Not Report (8/31). 2023 (Las Vegas/Kansas City): ′4/19:

Signed with Las Vegas during training camp, released and then signed to Las Vegas' practice squad. Signed to Kansas City's active roster midway through the season and played in five games for the Chiefs, but did not record any stats.

2022 (Kansas City):

- Played in all 17 games with four starts, recording career-bests across the board with 41 tackles, two tackles for loss, 1.5 sacks, a fumble recovery and two special teams tackles.
- Started at Indianapolis (9/25) his first of four-consecutive starts and set a career high with 13 tackles and a tackle for loss.
- Started again against Las Vegas (10/10), registering 10 tackles and his first career sack.
- Had six tackles, a tackle for loss, a fumble recovery and a pass breakup against Buffalo (10/16).
- Tallied three special teams tackles in the postseason, including a special teams stop at Philadelphia (12/12/23) in Super Bowl LVII. 2021 (Kansas City):

- Saw action in seven games while fluctuating between the Chiefs practice squad and active roster, recording a special teams tackle.
 2020 (Kansas City):
- Played in four games, starting two, and finished with 14 tackles, a fumble recovery and a pass breakup. Made his NFL debut at Miami (12/13), but did not record any stats.
- Started his first career game against Átlanta (12/27), finishing with four tackles and a fumble recovery, then recorded his first double-digit tackle game in the regular season finale against the LA Chargers (1/3/1), tallying 10 takedowns.
- Played in all three postseason games but did not record any stats.

2019 (Kansas City):

Signed with Kansas City as an undrafted free agent and was placed on the Reserve/Did Not Report list following training camp, causing him to miss the entire season.

COLLEGE:

- Appeared in 53 games with 31 starts at Middle Tennessee State, recording 278 tackles, 11.5 sacks, 13 passes defensed, four forced fumbles, three fumble recoveries and one interception.
- Earned first-team All-C-USA honors as a senior in 2018, ranking second on the team with a career-best 96 tackles, including 11 tackles for loss, 5.0 sacks, five quarterback pressures and four pass breakups
- Played in all 13 games and had 10 starts to finish with 64 tackles fifth on the team and added 7.5 tackles for loss, 4.5 sacks, six breakups, a hurry and fumble return for a touchdown in 2017 as a junior.
- Appeared in all 13 games in 2016 and had seven starts, registering 74 tackles, eight tackles for loss and two fumble recoveries. Named to Conference USA All-Freshman team in 2015, tallying 44 tackles and an interception after redshirting in 2014.

PERSONAL:

Played guarterback and defensive back for Horn Lake, Miss., High School.

HARRIS' NFL TOTALS																			
		DEFENSE INTERCEPTIONS FUMBLES RE Sks- Tkl/ QB											REC						
Year Team GP-		ST	AT	TT	Yds	Ls	Prs	PBU	FF	No	Yds	Avg	Lg	TD	No	Yds	Avg	Lg	TD
2019 Kansas City0-	0				RESERVE/	DNR					RESE	RVE/DN	IR			RE	SERVE/	DNR	
2020 Kansas City 4-	2	11	3 —	14	0.0(0)	0(0)	0	1	0	0	0	0.0	0	0	1	0	0.0	0	0
2021 Kansas City7-	0	0	0 —	0	0.0(0)	0(0)	0	0	0	0	0	0.0	0	0	0	0	0.0	0	0
2022 Kansas City 17-	4 1	23	18 –	41	1.5(-18)	2(-4)	2	1	0	0	0	0.0	0	0	1	0	0.0	0	0
2023 Kansas City 5-	0	0	0 —	0	0.0(0)	Ò(0)	0	0	0	0	0	0.0	0	0	0	0	0.0	0	0
Totals	6	34	21 –	55	1.5(-18)	2(-4)	2	2	0	0	0	0.0	0	0	2	0	0.0	0	0
Playoffs																			
2020 Kansas City3-	0	0	0 —	0	0.0(0)	0(0)	0	0	0	0	0	0.0	0	0	0	0	0.0	0	0
2022 Kansas City3-		1	1 –	2	0.0(0)	$0(0) \\ 0(0)$	0	0	0	0	0	0.0	0	0	0	0	0.0	0	0
2023 Kansas City 1-		0	0 —	0	0.0(0)	0(0)	0	0	0	0	0	0.0	0	0	0	0	0.0	0	0
Totals7-	0	1	1 –	2	0.0(0)	0(0)	0	0	0	0	0	0.0	0	0	0	0	0.0	0	0

ADDITIONAL STATISTICS

Special Teams Tackles - 2021 (1-0-1); 2022 (0-2-2). Totals: 1-2-3.

Playoffs - 2023 (3-0-3)



PRO: The Dallas Cowboys signed wide receiver Kelvin Harmon at the beginning of 2024 training camp. Harmon was originally drafted in the sixth round (206th overall) by Washington in the 2019 NFL Draft. After a productive rookie season where he appeared in 16 games and played valuable snaps on both offense and special teams, Harmon suffered an ACL tear prior to the 2020 season and was placed on the Reserve/Non-Football Injury list for the rest of the year. His last NFL action was in 2022 training camp with Washington, and he joins Dallas in 2024 with a chance to compete for a roster spot in a talented wide receivers room. TRANSACTION SUMMARY:

- /28/24: /10/22: Signed with Dallas as a free agent.
- Signed a Futures contract with Washington and waived (8/23).
- 9/29/21: 2/10/21: Signed to Washington's practice squad, waived (10/19) and re-signed to Washington's practice squad (10/20).
 - Reinstated from Reserve/NFI and waived (8/15).
- 9/5/20: Placed on Reserve/NFI (knee)
- 4⁄/2⁄7/19: Drafted in the sixth round (206th overall) by Washington.

2022 (Washington):

Signed a Futures contract with Washington and was waived during the second cutdown date at training camp.

2021 (Washington):

Began training camp with Washington before being released at the first cutdown date. Spent the rest of the season on Washington's practice squad.

2020 (Washington):

- Suffered a torn ACL injury while training in June and was placed on Reserve/Non-Football Injury at the start of training camp, where he remained for the season.
 - 2019 (Washington):
- As a rookie, appeared in 16 games and tallied 30 receptions for 365 yards while also contributing on special teams.
 - Made his NFL debut at Philadelphia (9/8), catching two passes for 31 yards.
- Had a career day against the N.Y. Jets (11/17), posting 53 receiving yards on a career-best five catches.
- Tallied a career-high 86 receiving yards on seven catches against the N.Y. Giants (12/22). COLLEGE:

- Played three seasons at NC State (2016-18), where he appeared in 38 games and totaled 177 receptions for 2,665 yards and 16 touchdowns
- Posted back-to-back seasons (2017-18) with 1,000 receiving yards.
- As a junior in 2018, recorded 81 receptions for 1,186 yards and seven touchdowns, earning first-team All-ACC honors and was named a Biletnikoff Award candidate.
- In 2017 as a sophomore, once again named a Biletnikoff Award candidate after amassing 1,017 receiving yards on 69 receptions with four touchdowns in 13 games played. Became the first NC State receiver to eclipse 1,000 receiving yards since 2003.
- As a true freshman, led the team in touchdown receptions (five) and was named to the Athlon Sports All-ACC Freshman squad.

PERSONAL:

- Attended Palmyra, N.J., High School, where he played both wide receiver and safety. In his career, collected 2,764 receiving vards on 165 receptions with 36 touchdowns.
- During his senior year, led the state of New Jersey with 1,111 receiving yards on 66 receptions and 14 touchdowns. Also tallied 38 tackles, 2.0 sacks and an interception at safety.
- Majored in parks, recreation and tourism management at NC State.
- Originally born in Liberia, came to the United States when he was four years old.

HARMON'S NFL TOTALS												
RECEIVING												
Year Team	GP-GS	No	Yds	Avg	Long	TD	No	Yds	Avg	Long	TD	
2019 Washington		30	365	12.2	30	0	0	0	0.0	õ	0	
2020 Washington	0-0		F	RESERVE/NFI	-Knee			RESE	RVE/NFI-Knee			
2021 Washington	0-0							PRACTICE SQUAD				
Totals	16-8	30	365	12.2	30	0	0	0	0.0	0	0	



PRO: The Dallas Cowboys were looking to strengthen the defensive line when they signed 15-year NFL veteran Linval Joseph at the conclusion of training camp. Joseph, a former 2010 NFL Draft second round pick (46th overall), joins the Cowboys after spending the 2023 season with Buffalo where he appeared in seven games, notching seven tackles, 1.0 sacks, one quarterback pressure and one tackle for loss. Throughout his time in the NFL, Joseph has played for five different teams where he collected a Super Bowl title (XLVI) as well as two Pro Bowl selections. He has played in 186 games with 170 starts to accumulate 816 tackles, 26.5 sacks, six passes defended, 181 quarterback pressures, 57 tackles for loss, eight forced fumbles and six fumble recoveries.

8/27/24: Signed with Dallas.

TRANSACTION SUMMARY:

- 11/2/23: 11/16/22: Signed a one-year contract with Buffalo.
- Signed a one-year deal with Philadelphia.
- 3/13/20: Released by Minnesota and signed a two year contract with the LA Chargers (3/18).
- 8/5/17: 3/12/14: Signed a four-year extension with Minnesota.
- Signed a five-year contract with Minnesota.
- Drafted by the New York Giants in the second round (46th overall). 2024 (Dallas): /31/10:
- Signed with the Cowboys at the conclusion of training camp

2023 (Buffalo):

- Signed a one year deal with Buffalo in Week 9 of the regular season where he appeared in seven games, notching 12 tackles, 1.0 sacks, one quarterback pressure and a tackle for loss.
- Appeared in his first game a Bill at Cincinnati (11/5), three days after signing to the roster, and registered two tackles.
- Posted three tackles and a quarterback pressure at LA Chargers (12/23). 2022 (Philadelphia):

- Signed a one year deal with Philadelphia in Week 11 of the regular season.
- Started in all eight of the final games as an Eagle where he tallied 20 tackles, 0.5 sacks and one quarterback pressure.
- Appeared in his first game four days after joining Philadelphia, where he registered four tackles, 0.5 sack and a quarterback pressure at Indiana (11/20).
- Posted five tackles, a season high, at Dallas (12/24).

2021 (LA Chargers):

- Accumulated 12 starts in 14 games in his final season in Los Angeles where he tallied 57 tackles, 1.0 sacks, two quarterback pressures and three tackles for loss.
- Registered eight tackles, his second-highest of the season, at Kansas City (9/26).
- Tallied four tackles, 1.0 sacks for ten yards, a quarterback pressure and one tackle for loss at Baltimore (10/17).
- Recorded a season-high nine tackles at Philadelphia (11/7

- Quickly became a defensive leader and force in the interior of the Bolts' defensive front where he started all 16 games to total 62 tackles (his most since 2017), two quarterback pressures and three tackles for loss.
- Led all Chargers defensive linemen with his 62 tackles to help bolster the Bolts' defense to finish top-10 in total defense.
- Recorded five tackles while knocking down Tom Brady for his first QB hit of the season at Tampa Bay (10/4).
- Played in his 150th career game where he recorded four tackles at Miami (11/15). Tallied a season-high seven tackles against New England (12/6) and matching that mark three weeks later against Denver (12/27).

- **2019 (Minnesota):** Registered 44 tackles, 3.0 sacks, six tackles for loss and a forced fumble in the 13 games he played in his final season as a Viking.
 - Posted four tackles, two tackles for loss, and an eight yard sack against Atlanta (9/8).
- Recorded his second sack in as many weeks while finishing with six tackles and two tackles for loss at Green Bay (9/15). Tallied three tackles and his third sack of the season against Washington (10/24).

2018 (Minnesota):

- Started all 15 games that he appeared in to finish the season with 77 tackles, five tackles for loss, 1.0 sacks, one forced fumble, one fumble recovery and a touchdown.
- Recorded seven tackles and a crucial forced fumble on a goal-line stand against San Francisco (9/9).
- Scored his first career touchdown when he recovered a Carson Wentz fumble and returned it for 64 yards to score against Philadelphia (10/7) while also registering five tackles, his first sack of the season and a quarterback pressure. Joseph's touchdown was the third-longest fumble recovery touchdown by a defensive line in Vikings history
- In his 125th career game, led the team with 10 tackles at Seattle (12/10) which topped a season high set the week before.
- 2017 (Minnesota): Set a career high with 58 solo tackles while starting all 16 games for the number one ranked scoring and yardage defense in the NFL while also earning his second Pro Bowl nod.
- Posted three tackles and two quarterback pressures against Tampa (9/24) in his 100th career game.
- Led the team with 11 tackles and notched his first sack of the season along with a quarterback pressure against Detroit (10/1).
- Started his 100th career NFL game while posting four tackles against the LA Rams (11/19)
- Tallied a team high 10 tackles and 1.0 sacks, a tackle for loss and two guarterback pressures at Carolina (12/10).
- Led the defensive line with nine tackles, four quarterback pressures and one tackle for loss against New Orleans in the Divisional Round Playoff win (1/14/18).

2016 (Minnesota):

- Earned his first career Pro Bowl bid and became the first Vikings defensive tackle to record 100 tackles in a season since Henry Thomas (100) in 1991.
- Accumulated 100 tackles, seven tackles for loss, 4.0 sacks, 36 quarterback pressures and three forced fumbles for the NFL's thirdranked defense (314.9 yards-per-game).
- Notched eight tackles, 1.0 sack, a career-high tying three tackles for loss and five quarterback pressures against Green Bay (9/18).

Linval Joseph, cont.

- Registered five tackles, one quarterback pressure and a blocked field goal at Jacksonville (12/11).
- Totaled a career-high 15 tackles against Indianapolis (12/18).
- Recorded seven tackles, one tackle for loss, 1.0 sacks, two quarterback pressures and one forced fumble that was returned 20 yards for a touchdown by teammate, Everson Griffen against Chicago (1/1/17). 2015 (Minnesota):
- Played a big role a Minnesota defense ranked fifth amongst NFL scoring defenses that allowed 18.9 points per-game and ranked 13th in total defense.
- Notched 12 starts in 12 games to tally 71 tackles, 0.5 sack, two passes defended, eight tackles for loss, 26 quarterback pressures and one forced fumble.
- Named NFC Defensive Player of the Week for his performance against St. Louis (11/8) for the first time in his career. Collected a pair of nine tackle games at Oakland (11/15) and against Green Bay (11/22). 2014 (Minnesota):

- Started all 16 games in his first season as a Viking where he finished second along the defensive line with 73 tackles while also tallying ٠ 3.0 sacks, one pass breakup, seven tackles for loss and 27 quarterback pressures. In his Vikings debut against St. Louis (9/7), he posted sic tackles, 1.0 sacks and four quarterback pressures.
- Helped Minnesota's defense become the most improved in 2014, allowing 7.1 fewer offensive points per game than in 2013.

2013 (NY Giants):

- Started 15 games in his final season as a Giant where he tallied 75 tackles, 3.0 sacks, one forced fumble and a fumble recovery.
- Notched a career-high 10 tackies at Oaroning (2.2.)
 Posted seven tackles and 1.0 sacks against Seattle (12/15).
 2012 (NY Giants):

- Started all 16 games to finish fifth on the team with 72 tackles as well as gaining 4.0 sacks, one forced fumble and two fumble recoveries.
- Posted a career best 2.0 sacks at Dallas (10/28).

2011 (NY Giants):

- Transitioned into a starting role in season two, clocking 15 starts across 16 games to accumulate 49 tackles, 2.0 sacks and thre pass breakups.
- Claimed first career seack against Miami (10/30).
- Notched a career high nine tackles against Green Bay (12/4).
- Opened all four playoff games in route to the Super Bowl XLVI title where he tallied three tackles in each of the first three contests. 2010 (NY Giants): ٠
- Saw action in six games as a rookie, making his NFL debut against Chicago (10/3).
- Had a season-best five stops at Green Bay (12/26).

COLLEGE:

IOCEDU'S NEL TOTALS

- Started 27 of his 41 career games at ECU, opening nine at nose tackles and 18 at defensive end.
- · Earned First-Team All-Conference USA as a senior and Honorable Mention All-Conference USA as a junior.

PERSONAL:

- Twice named Class AAA All-State and lettered four times in football.
- Earned state title in weightlifting as a junior.
- Competed in shot put and discus as a team advanced to state meet.
- Holds the school record in the shot put and discus.
- Born in the U.S. Virgin Islands and moved with his family to Florida when he was 10 years old.
- · He has two daughters, Elani and Lilah.

JOSEPH'S NFL TOTALS									
	DEFENS		INTERCEPTIONS	FUMBLES REC					
Year Team GP-GS 2010 NY Giants 6-0 2011 NY Giants 16-15 2012 NY Giants 16-16 2013 NY Giants 15-15 2014 Minnesota 16-16 2015 Minnesota 16-16 2017 Minnesota 16-16 2017 Minnesota 16-16 2018 Minnesota 15-15 2019 Minnesota 13-13 2020 LA Chargers 16-16 2021 LA Chargers 14-12 2022 Philadelphia 8-8	$\begin{array}{c ccccccccccccccccccccccccccccccccccc$	Tkl/ QB Ls Prs PBU FF $1()$ 0 0 0 $4()$ 5 4 0 $5()$ 7 0 1 $8()$ 27 1 0 $7()$ 26 1 1 $5()$ 36 0 3 $5()$ 38 0 0 $4()$ 22 0 1 $6()$ 6 0 1 $3()$ 2 0 0 $3()$ 2 0 0 $3()$ 2 0 0 $3()$ 2 0 0 $0(0)$ 1 0 0	No Yds Avg Lg TD 0 0 0.0 0 0 0 0 0.0 0 0 0 0 0.0 0 0 0 0 0.0 0 0 0 0 0.0 0 0 0 0 0.0 0 0 0 0 0.0 0 0 0 0 0.0 0 0 0 0 0.0 0 0 0 0 0.0 0 0 0 0 0.0 0 0 0 0 0.0 0 0 0 0 0.0 0 0 0 0 0.0 0 0	No Yds Avg Lg TD 0 0 0.0 0 0 0 0 0.0 0 0 0 0 0.0 0 0 0 0 0.0 0 0 2 16 8.0 16 0 1 0 0.0 0 0 0 0 0.0 0 0 0 0 0.0 0 0 1 0 0.0 0 0 1 0 0.0 0 0 1 0 0.0 0 0 1 64 64.0 64 0 0 0 0.0 0 0 0 0 0.0 0 0					
2023 Buffalo 7-0	7 5 – 12 1.0(3.0)	1() 1 0 0	0 0 0.0 0 0 0 0 0.0 0 0	0 0 0.0 0 0 5 80 16.0 64 0					
Totals 186-170 Playoffs 2011 NY Giants 4-4 2015 Minnesota 1-1 2017 Minnesota 2-2 2019 Minnesota 2-2 2022 Philadelphia 3-3 2023 Buffalo 2-0 Totals 14-12	476 340 - 816 26.5(-184.0) 5 5 - 10 0.0(0) 2 1 - 3 0.0(0) 6 3 - 9 0.0(0) 5 5 - 10 0.0(0) 0 1 - 1 0.0(0) 0 3 - 3 0.0(0) 18 18 - 36 0.0(0)	57() 181 6 8 0(0) 2 1 0 0(0) 0 0 0 2(3) 1 0 0 0(0) 0 0 0 0(0) 0 0 0 0(0) 0 0 0 0(0) 0 0 0 0(0) 0 0 0 2(3) 3 1 0	0 0 0.0 0 0 0 0 0.0 0 0 0 0 0.0 0 0 0 0 0.0 0 0 0 0 0.0 0 0 0 0 0.0 0 0 0 0 0.0 0 0 0 0 0.0 0 0 0 0 0.0 0 0 0 0 0.0 0 0	5 80 16.0 64 0 0 0 0.0 0 0 0 0 0.0 0 0 0 0 0.0 0 0 0 0 0.0 0 0 0 0 0.0 0 0 1 0 0.0 0 0 1 0 0.0 0 0					



PRO: The Dallas Cowboys signed Carl Lawson toward the end of training camp, adding a veteran pass rusher who has 119 tackles and 27.0 career sacks. Lawson burst onto the scene as a rookie after the Cincinati Bengals selected him in the fourth round (116th overall) of the 2017 NFL Draft. While playing under then Bengals Defensive Coordinator Paul Guenther, Lawson led all NFL rookies with 8.5 sacks. After four total years at Cincinnati, Lawson signed a three-year contract with the N.Y. Jets as an unrestricted free agent, where injuries limited playing time in two of the three seasons he resided in New York. In every season in which Lawson has played at least eight games, he has recorded 5.0-or-more sacks, and he will add talent and experience to a young Cowboys edge group in 2024.

8/15/24: Signed with Dallas

TRANSACTION SUMMARY:

- Placed on Reserve/Injured with an Achilles' tendon injury.
- 8/19/21: 3/17/21: Signed a three-year contract with the N.Y. Jets through 2023.
- 11/5/18:
- Placed on Reserve/Injured with a Knee injury. Drafted in the fourth round (116th overall) by Cincinnati. 2023 (N.Y. Jets): 5/7/17:

- After missing most of the preseason and training camp due to a back injury, played in six games and was inactive for the other 11 contests.
- Tallied five tackles in his final season with the N.Y. Jets.

2022 (N.Y. Jets):

- Started all 17 games as part of a defense that finished fourth in total defense (311.1 yards-per-game) and part of a pass rush that produced a 30.6% pressure rate, seventh in the NFL.
- Finished second on the team with 51 quarterback pressures, along with 33 tackles, 7.0 sacks, a single-season career-high nine tackles for loss, one forced fumble and a fumble recovery.
- Recorded a sack in back-to-back games at Pittsburgh (10/2) and against Miami (10/9).
- Had a career-high seven quarterback hits against Miami (10/9).
- Notched a season-high four tackles, a sack and two tackles for loss at Seattle (1/1/23).
- 2021 (N.Y. Jets): Missed the season after being placed on Reserve/Injured during training camp with an Achilles' injury. 2020 (Cincinnati):

- Appeared in all 16 games, with 11 starts, and registered a career-best 36 tackles and two forced fumbles to go with 5.5 sacks and 32 quarterback hits, the second-most in the league.
- In the season-opener against the LA Chargers (9/13), finished with four tackles and a sack.
- Recorded his only multi-sack game of the season with 2.0 sacks, eight tackles and a forced fumble at Philadelphia (9/27). Against Pittsburgh (12/21), tallied two tackles, a sack and tied a season-high six quarterback hits.

2019 (Cincinnati):

- Played in 12 games with two starts and registered 23 tackles, 5.0 sacks and 22 quarterback hits. Appeared in the first two games of the season but missed Weeks 3-4 due to a hamstring injury.
- Made his first start of the season at Baltimore (10/13) where he accumulated three tackles and a sack.
- Tallied a season-high five tackles, a sack and two quarterback hits at Cleveland (12/8).
- Had 2.0 sacks with four quarterback hits against Cleveland (12/29) 2018 (Cincinnati):

Limited to seven games before being placed on Reserve/Injured due to a torn ACL in Week 8. In those seven games, had six tackles, a sack and eight quarterback hits.

2017 (Cincinnati):

- Played in all 16 games and led all NFL rookies with 8.5 sacks (single-season career-high) and 21 quarterback hits.
- Became the first player drafted in the fourth round-or-later to lead all rookies in sacks since 2006 (Mark Anderson, Chicago).
- In his third career game, recorded a career-high 2.5 sacks, a season-high four tackles, three quarterback hits and two tackles for loss at Green Bay (9/24).
- Made his first career start in Week 4 at Cleveland (10/1).
- Notched his second career multi-sack game with 1.5 sacks against Cleveland (11/26).

COLLEGE:

- Played in 33 career games, with 20 starts, in four years at Auburn (2013-16), totaling 67 tackles, 24 tackles for loss and 14.0 sacks. Was a two-time team captain (2015 and 2016). As a junior in 2016, started all 13 games and notched 30 tackles, 13 tackles for loss and 9.0 sacks en route to first-team All-SEC honors.
- In 2015 had a sack, two tackles for loss and four tackles in the season opener against Louisville, but a hip injury caused him to miss the next six games and limited him the rest of the season.
- Redshirted in 2014 after missing the season with a torn ACL.
- As a true freshman, played in all 14 games for an Auburn team that won the SEC and played in the National Championship against Florida State. Finished his freshman campaign with 20 tackles, 4.0 sacks, seven tackles for loss and two forced fumbles.

PERSONAL:

- Attended Milton High School in Alpharetta, Ga., where he was considered one of the top high school prospects in the country.
- Recorded 78 tackles as a senior, including 44 tackles for loss and 27.0 sacks.
- Played in the 2013 Under Armour All-America Game.
- Also participated in wrestling and track at Milton High School.
- Majored in communications at Auburn.

Carl Lawson, cont. LAWSON'S NFL TOTALS DEFENSE **INTERCEPTIONS FUMBLES REC** Sks-Tkl/ QB Yds Prs PBU FF GP-GS ST AT TT Ls No Yds **Lg** 0 TD No Yds Avg **Lg** 0 TD Year Team Avg 8.5(-57) 8(-43) 2017 Cincinnati16-1 10 6 16 21 0 0 0 0 0.0 0 0 0 0.0 0 _ 1.0(-7) 5.0(-36) 2018 Cincinnati......7-0 4 2 _ 6 `0(0) 8 0 0 0 0 0.0 0 0 0 0 0.0 0 0 17 _ 22 6 23 6(-40) 0 0 0.0 0 0 0 0 0.0 0 2019 Cincinnati12-2 0 0 0 2 2020 Cincinnati......16-11 18 18 _ 36 5.5(-31) 4(-19) 32 0 0 0 0.0 0 0 0 0 0.0 0 0 **RESERVE/INJURED** 2021 N.Y. Jets0-0 **RESERV** /E/INJUŔED[,] -Achillés RESE RVE/IN URED 18 15 24 0 0 2022 N.Y. Jets17-17 33 7.0(-43) 9(-48) 0 1 0 0 0.0 0 1 0 0.0 0 _ 2 5 Ò(0) 0 2023 N.Y. Jets.....6-0 3 _ 0.0(0)0 0 0 0 0.0 0 0 0 0 0.0 0 0 Totals.....74-31 69 50 - 119 27.0(-174) 27(-150) 107 0 3 0 0 0.0 0 0 1 0 0.0 0 0



PRO: Looking for a spark in Week Nine, the Dallas Cowboys picked up Jonathan Mingo from Carolina at the trade deadline in exchange for draft pick compensation. Mingo was originally drafted in the second round (39th overall) by Carolina in the 2023 NFL Draft. He made an immediate impact, appearing in 15 games with 14 starts during his rookie season and caught 43 passes for 418 yards. Mingo has totaled 55 receptions for 539 yards through 24 career games and will be counted on to contribue in 2024 and the future for Dallas.

TRANSACTION SUMMARY:

Traded to Dallas from Carolina for draft pick compensation. 11/5/24:

4/28/23: Drafted in the second round (39th overall) by Carolina.

2024 (Carolina/Dallas):

Tallied 121 yards on 12 receptions through nine appearances and five starts with Carolina prior to his trade to Dallas (11/5).

2023 (Carolina):

- Saw action in 15 games and 14 starts, tallying 43 receptions for 418 yards.
- Made his NFL debut and first NFL start at Atlanta (9/10), nabbing two receptions for 17 yards.
- Set a career-high against Tampa Bay (12/3), amassing 69 yards receiving. ٠

COLLEGE:

- Played four seasons at Mississippi, appearing in 41 games and totaling 112 receptions for 1,758 yards and 12 touchdowns. In 2022 recorded 51 receptions for 861 yards and five touchdowns on his way to second-team All-SEC honors. ٠
- ٠ Posted 346 yards and three touchdowns on 22 catches through his first six starts in 2021 before missing seven games due to injury.
- Nabbed 27 catches for 379 yards and three touchdowns during his sophomore season in 2020, appearing in 10 games with eight starts. Started all 12 games as a true freshman in 2019, grabbing 12 catches for 172 yards and one touchdown. •

PERSONAL:

- Attended Brandon, Miss., High School, where he totaled 2,492 receiving yards and 23 touchdowns. Tallied 1,451 yards and 14 touchdowns as a senior on the way to a 13-2 campaign and 6A South State title game.

Majored in Exercise Science at Mississippi.

MINGO'S NFL TOTALS													
			1		RUSHING								
Year Team	GP-GS	No	Yds	Avg	Long	TD	No	Yds	Avg	Long	TD		
2023 Carolina	15-14	43	418	9.7	40	0	0	0	0.0	Õ	0		
2024 Carolina		12	121	10.1	35	0	2	5	2.5	3	0		
Totals	24-19	55	539	9.8	40	0	2	5	2.5	3	0		



PRO: The Dallas Cowboys added cornerback Amani Oruwariye to fill out their practice squad with a veteran defender who can help at multiple positions in the secondary. Oruwariye was originally a fifth round (146th overall) draft pick by Detroit in the 2019 NFL Draft and played in 53 games with 36 starts across four seasons with the Lions, accumulating 171 tackles, nine interceptions, 24 pass breakups and four tackles for loss. He spent 2023 on the practice squad of the N.Y. Giants and Jacksonville, but did not appear in any games. **TRANSACTION SUMMARY:**

- Released by Jacksonville and signed to Dallas' practice squad (8/29).
- /27/24: /9/24: 10/10/23: 8/29/23: 3/23/23:
 - Signed a Futures contract with Jacksonville.
 - Released by New York and signed with Jacksonville's practice squad (10/16). Released and signed to the N.Y. Giants practice squad (8/30).

 - Signed a one-year deal with the N.Y. Giants.
- Drafted in the fifth round (146th overall) by Detroit. 2023 (N.Y. Giants/Jacksonville): 4/27/19:

- Signed with the N.Y. Giants as an unrestricted free agent but was released after training camp and signed to the Giants practice squad.
- Released by the Giants midway through the year and signed to Jacksonville's practice squad. Did not see any game action for either the N.Y. Giants or Jacksonville.

2022 (Detroit):

- Appeared in 14 games with five starts, tallying 43 tackles, three breakups a tackle for loss and a fumble recovery.
- Started the season opener against Philadelphia (9/11), making four tackles and a pass breakup.
- Made nine tackles and a tackle for loss at Minnesota (9/25), then had five tackles in back-to-back weeks against Seattle (10/2) and at Dallas (10/23), adding a fumble recovery against the Cowboys.

2021 (Detroit):

- Started all 14 games played and produced a career-high six interceptions the third-most in the NFL and finished as one-of-three players to log at least 50 tackles, 10 pass defenses and six interceptions on the season.
- Totaled 57 tackles, two tackles for loss, six picks, 11 pass breakups and a fumble recovery.
- Recorded his first interception of the year against Baltimore (9/26), then added another the next week at Chicago (10/3). Made a season-best nine tackles with a tackle for loss at Minnesota (10/10).
- Picked off a pass against Cincinnati (10/17).
- Finished the year with interceptions in three of his last five games at Cleveland (11/21), against Chicago (11/25) and against Arizona (12/19) before a thumb injury landed him on Reserve/Injured and ended his season prematurely.

2020 (Detroit):

- Started 15-of-16 games played and posted 53 tackles, seven pass breakups and one interception. Added pass breakups in three-consecutive games, logging two at Arizona (9/27), one against New Orleans (10/4) and two at Jacksonville (10/18).
- Made his lone interception of the season at Carolina (11/22) to go along with a season-high five tackles. 2019 (Detroit):

- Finished his rookie year starting two-of-nine games played with 18 tackles, two interceptions, and three pass defenses as part of a defense that had the third-most passes defensed (42) by cornerbacks in the NFL.
- Made his NFL debut against Kansas City (9/29) but did not record any stats
- Registered his first career interception at Washington (11/24) to go along with his first two pass breakups. Started his first career game against Chicago (11/28) and added six tackles and a takedown on special teams.
- Finished the year with four tackles and an interception against Green Bay (12/29). COLLEGE:

- Played 48 games with 13 starts at Penn State, totaling 106 tackles, two tackles for loss, 30 pass breakups and eight interceptions in his ٠ caréer.
- Started all 13 games as a senior in 2018 and earned first-team All-Big Ten honors, finishing with 51 tackles, two tackles for loss a forced fumble, 15 pass breakups and three interceptions.
- Played in 11 games in 2017 and added 28 tackles, 12 breakups and a career-best four interceptions.
- Saw time in 11 games in 2016 and tallied 22 tackles with two passes defensed and a pick-six interception.
 - Played in all 13 games as a freshman in 2015, adding five tackles and a pass breakup.

PERSONAL:

- A three-year letterman at Gaither High School in Tampa, Fla., recorded 47 tackles, two tackles for loss, four interceptions and nine pass breakups as a senior to earn first-team all-district honors. Also blocked four kicks as a senior.
- As a junior, totaled 43 tackles, three interceptions and three blocked kicks to help Gaither win the 2012 Class 7-A District Championship.
- Earned his degree in telecommunications from Penn State.

	ORUWARIYE'S NFL TOTALS																	
		DEFENSE								INT	TERCEP	TIONS	;		FU	MBLES	REC	
	ет	АТ	тт	Sks-	Tkl/	QB	ווסס		No	Vda	A		тр	No	Vda	A	1	тр
Year TeamGP-GS2019 Detroit	ST 17	AT	TT 18	Yds 0.0(0)	Ls 0(0)	Prs	PBU	FF	No	Yds	Avg 0.0	Lg	TD	No	Yds	Avg	Lg	TD
2019 Detroit	45	1 – 8 –	53	0.0(0)	1(-6)	0	7	0		0	0.0	0	0		0	0.0	0	0
2021 Detroit 14-14	44	13 –	57	0.0(0)	2(-4)	õ	11	õ	6	73	12.2	50	õ	1	õ	0.0	ŏ	õ
2022 Detroit	35	8-	43	0.0(0)	1(-1)	Õ	3	Õ	Õ	Ő	0.0	Ő	Õ	1	Õ	0.0	Õ	Õ
2023 N.Y. Giants				PRACTIC	E SQÚA	۱D				PR	ACTICE	SQUA	D		PRA	CTICE S	SQUAD	
Jacksonville				PRACTIC	E SQUA	۱D				PR	ACTICE	SQUA	D		PRA	CTICE S	SQUAD	
Totals53-36	141	30 –	171	0.0(0)	4(-11)	0	24	0	9	73	8.1	50	0	2	0	0.0	0	0
					A	DDITI	ONAL	STATI	STICS	6								

Special Teams Tackles – 2019 (1-0-1); 2022 (1-0-1). Totals: 2-0-2.



PRO: Midway through training camp in 2024, the Dallas Cowboys signed seasoned NFL veteran Nick Vigil to a one-year deal. Vigil, a former 2016 third round pick by Cincinnati, hails to Dallas from Minnesota. He boasts 253 career tackles, 5.0 sacks, three interceptions, 17 pass breakups, 10 pressures, two forced fumbles and five fumble recoveries across 97 games, clocking 53 starts. Last season with Minnesota, Vigil spent time on both the Vikings practice squad and active roster where he appeared in eight games. Vigil provides seasoned experience to a young linebacker room.

TRANSACTION SUMMARY:

- 8/7/24: Signed with Dallas.
 12/29/23: Signed to Minnesota's practice squad (12/29).
 8/31/23: Signed to Minnesota's practice squad and wai Signed a one-year deal with the N.Y. Jets and
- Signed to Minnesota's practice squad and waived (12/23)
- Signed a one-year deal with the N.Y. Jets and released (8/28).
- Placed on Reserve/Injured with a hamstring injury.
- 10/8/22: 3/22/22: Signed a one-year contract with Arizona.
- 4/6/21: Signed a one-year contract with Minnesota.

- 4/6/21: Signed a one-year contract with the LA One gottal
 3/24/20: Signed a one-year contract with the back injury.
 12/22/17: Placed on Reserve/Injured with a back injury.
 5/10/16: Drafted in the third round (87th overall) by Cincinnati.
 2023 (N.Y. Jets/Minnesota): Signed with the N.Y. Jets midway through training camp, but was released at the roster cutdown date (8/28).
- Signed with Minnesota's practice squad and played in eight games, contributing two special teams tackles. ٠
- Made his season debut at Green Bay (10/29) after being elevated from the practice squad and recorded his first stat of the year with an assisted tackle on special teams.

2022 (Arizona):

 Appeared in four games with two starts, posting 13 tackles, one pass breakup and one tackle for loss before going on Reserved/Injured with a hamstring injury.

2021 (Minnesota):

- Appeared in 16 games with 12 starts to accumulate 83 tackles, a sack, three quarterback pressures and one pick-six.
- Intercepted Kyler Murray for his first career touchdown at Arizona (9/19). ٠
- Played every defensive snap and recorded 15 tackles, the second-most of his career, at Detroit (12/5). 2020 (LA Chargers):

- Appeared in 15 games, including two starts, to record 42 tackles, 2.0 sacks, one pass breakup, one forced fumble and two fumble recoveries.
- Had a career-high 2.0 sacks at Las Vegas (12/17) and again against Denver (12/27)
- Notched a season-best nine tackles in a pair of games against New England (12/6) and at Las Vegas (12/17).
- Recorded a fumble recovery at Miami (11/15) and returned it for 44 yards, his second fumble recovery of the season and fourth over the past two seasons.

2019 (Cincinnati):

- Started all 16 games, finishing with 111 tackles, a half-sack, three tackles for loss, one interception, five pass breakups, one forced fumble and two fumble recoveries.
- Kicked off a three-game stretch with 10-plus tackles, totaling 11 stops at Pittsburgh (9/30), and finished with 13 tackles each against Arizona (10/6) and at Baltimore (10/13).
- Returned an interception for 34 yards a posted four tackles and two passes defended at Cleveland (12/8).
 - 2018 (Cincinnati):
- · Played in 11 games with 10 starts at linebacker where he finished third on the team with 84 tackles while also logging three pass breakups and a fumble recovery.
- Recorded three games with 11-or-more tackles, at Indianapolis (11; 9/9), at Carolina (12; 9/23) and at Pittsburgh (17; 12/30).
- His 17 tackles at Pittsburgh were the most by a Bengal since Vontaze Burfict's 18 in 2013.
- 2017 (Cincinnati)): Started 11 games and recorded 77 tackles, a sack, five passes breakups and one interception.
- ٠ Notched first career interception against Baltimore (9/10).
- Had a season-high 11 tackles at Cleveland, including a sack (10/1).
- Placed on Reserve/Injured (12/22) due to a back injury.

2016 (Cincinnati):

- Appeared in 16 games as a rookie where he logged 14 tackles on defense and seven on special teams.
- Finished third on the team in special teams snaps with 306
- Tallied his first two tackles on defense against Buffalo (11/20).
- Clocked a season-high 37 defensive snaps and six tackles against Baltimore (1/1/17).

- Started 30 of his 40 career games at Utah State where he totaled 324 tackles and 15.5 sacks.
- Used as a situational running back in his final two seasons where he accumulated 169 yards on 47 carries (3.6) and four touchdowns. Helped the Aggies to the Mountain West Conference title in 2013 while also taking victories in the Poinsettia Bowl (2013) and New
- Mexico Bowl (2014). Earned First-Team All-MWC honors his sophomore and junior seasons
- PERSONAL:
- Earned three letters in football at Fremont High School in Plain City, Utah, and was a standout at running back and strong safety during his varsity tenure.

	NICK VIGII, CONT.																	
VIGIL'S NFL TOTALS																		
		DEFENSE Sks- Tkl/ QB							IN	TERCEP	TIONS	6		FU	MBLES	REC		
Year Team GP-GS	ST	AT	TT	Yds	Ls	Prs	PBU	FF	No	Yds	Avg	Lg	TD	No	Yds	Avg	Lg	TD
2016 Cincinnati16-0	11	3 –	14	0.0(0)	0(0)	0	1	0	0	0	0.0	0	0	0	0	0.0	0	0
2017 Cincinnati 11-11	43	34 –	77	1.0(-7)	3(-12)	2	5	0	1	0	0.0	0	0	0	0	0.0	0	0
2018 Cincinnati 11-10	62	22 –	84	0.0(0)	Š(-6)	1	3	0	0	0	0.0	0	0	1	0	0.0	0	0
2019 Cincinnati	60	51 –	111	1.0(0)	2(-6)	4	5	1	1	34	34.0	34	0	2	13	13.0	13	0
2020 LA Chargers	26	16 -	42	2.0(-3)	2(-7)	0	1	1	0	0	0.0	0	0	2	0	0.0	0	0
2021 Minnesota16-12	44	39 -	83	1.0(-12)	3(-7)	3	1	0	1	38	38.0	38t	1	0	0	0.0	0	0
2022 Arizona4-2	7	6 -	13	0.0(0)	1(-6)	0	1	0	0	0	0.0	0	0	0	0	0.0	0	0
2023 Minnesota8-0	0	0 —	0	0.0(0)	Ò(0)	0	0	0	0	0	0.0	0	0	0	0	0.0	0	0
Totals97-53	253	171 –	424	5.0(-22)	16(-56)	10	17	2	3	72	24.0	38t	1	5	13	2.6	13	0

Nick Vigil cont

LUIJI VILAIN (vill-ain)	
53 ● Defensive End	
6-4 • 250 • 3/10/98 Wake Forest • FA-'24	13
NFL: 3rd Year • Cowboys: 1st Year Games/Starts: 2023-2/0; Career-5/0 Postseason: 2023-0/0; Career-0/0	

PRO: The Dallas Cowboys signed Luiji Vilain to the practice squad with hopes of adding depth to their defensive front. Vilain, a former undrafted free agent signed with Minnesota after the 2022 NFL draft where he made the 53 man roster out of training camp and saw action in three games, recording two tackles and four special teams tackles. He spent the first few weeks of the 2023 season on Minnesota's practice squad before signing to Carolina's 53-man roster. Vilain appeared in one game for the Panthers before being placed on Reserve/Injured for the re-mainder of the 2023 season. He spent time this season with Carolina and Cleveland and hails to Dallas hungry for an opportunity. **TRANSACTION SUMMARY:**

- Released by Cleveland and signed to Dallas' practice squad (10/9). 9/25/24:
- 8/27/24: Released by Carolina and signed to Cleveland's practice squad (9/11).
- 11/7/23: Placed on Reserve/Injured with a knee injury.
- 8/29/23: Released by Minnesota and signed to their practice squad (8/30), then signed to Carolina's active roster (10/24).
- Signed with Minnesota as an undrafted free agent. 2024 (Carolina/Cleveland/Dallas): 5/1/22:

Went to camp with Carolina, was released at the end and signed with Cleveland's practice squad. Released by Cleveland and signed to the Cowboys practice squad.

2023 (Minnesota/Carolina):

- Appeared in one game for Minnesota before being poached off the practice squad and signed to Carolina's active roster.
- ٠ Elevated to the Viking's active roster from the practice squad against San Francisco (10/23), where he saw action on special teams.
- Signed to Carolina's active roster and saw action a week later against Indianapolis (11/5).
 Placed on Reserve/Injured (11/7) for the remainder of the season with a knee injury.

2022 (Minnesota):

- Signed with Minnesota as an undrafted free agent following the 2022 NFL Draft and appeared in three games for the Vikings. Made his NFL debut at Miami (10/16) where he notched one special teams tackle.
- •
- Played in his second game against Indianapolis (12/17), primarily on special teams, where he tallied one tackle.
 Saw action in the regular season finale at Chicago (1/8/23) where he recorded two defensive tackles and two special teams tackles.

COLLEGE:

- Appeared in 12 games throughout four seasons at Michigan before transferring to Wake Forest in 2021.
- Finished his graduate season at Wake Forest with a team-high 9.0 sacks while also adding 22 tackles, 10 tackles for loss, two forced fumbles, • one fumble recovery, two quarterback pressures and a pass breakup.
- Recorded 45 tackles, 8.0 sacks and recovered a fumble in the end-zone for a touchdown in his final season at Michigan in 2020.
- Registered 60 tackles, 15.5 tackles for loss, 4.5 sacks, three forced fumbles and one fumble recovery as a junior.
- · Did not see action as a freshman or sophomore at Michigan.

PERSONAL:

- Attended Episcopal High School in Virginia where he led the team to an 8-1 record in 2016.
- Registered 45 tackles and 8.0 sacks in his senior season and selected to the 2017 Under Armour All-American Game. ٠
- Made 60 tackles including 15.5 tackles for loss, 45 sacks and three forced fumbles as a junior.
- Moved to the United States from Toronto, Ontario, Canada prior to his junior season.
- Earned a bachelor's degree in General Studies from Michigan.

Luiji Vilain, cont.

VILAIN'S NFL TOTALS																		
DEFENSE Sks- Tkl/ QB										INT	ERCEP	TIONS			FU	MBLES	REC	
GP-GS	ST	AT	TT	Yds	Ls	Prs	PBU	FF	No	Yds	Avg	Lg	TD	No	Yds	Avg	Lg	TD
3-0	1	1 –	2	0.0(0)	0(0)	0	0	0	0	0	0.0	0	0	0	0	0.0	0	0
1-0	0	0 —	0	0.0(0)	0(0)	0	0	0	0	0	0.0	0	0	0	0	0.0	0	0
1-0	0	0 —	0	0.0(0)	0(0)	0	0	0	0	0	0.0	0	0	0	0	0.0	0	0
5-0	1	1 –	2	0.0(0)	0(0)	0	0	0	0	0	0.0	0	0	0	0	0.0	0	0
	3-0 1-0 1-0	3-0 1 1-0 0 1-0 0			GP-GS ST AT TT Yds 3-0 1 1 - 2 0.0(0) 1-0 0 0 - 0 0.0(0) 1-0 0 0 - 0 0.0(0)	GP-GS ST AT TT Yds Ls 3-0 1 1 - 2 0.0(0) 0(0) 1-0 0 0 - 0 0.0(0) 0(0) 1-0 0 0 - 0 0.0(0) 0(0)	GP-GS ST AT TT Yds Ls Prs 3-0 1 1 - 2 0.0(0) 0(0) 0 1-0 0 0 - 0 0.0(0) 0(0) 0 1-0 0 0 - 0 0.0(0) 0(0) 0	DEFENSE GP-GS ST AT TT Yds Ls Prs PBU 3-0 1 1 - 2 0.0(0) 0(0) 0 0 1-0 0 0 - 0 0.0(0) 0(0) 0 0 1-0 0 0 - 0 0.0(0) 0(0) 0 0	DEFENSE GP-GS ST AT TT Yds Ls Prs PBU FF 3-0 1 1 - 2 0.0(0) 0(0) 0 0 0 1-0 0 0 - 0 0.0(0) 0(0) 0 0 0 1-0 0 0 - 0 0.0(0) 0(0) 0 0 0	DEFENSE GP-GS ST AT TT Yds Ls Prs PBU FF No 3-0 1 1 - 2 0.0(0) 0(0) 0 0 0 0 1-0 0 0 - 0 0.0(0) 0(0) 0 0 0 0 1-0 0 0 - 0 0.0(0) 0(0) 0 0 0	DEFENSE INT Sks- Tkl/ QB GP-GS ST AT TT Yds Ls Prs PBU FF No Yds 3-0 1 1 - 2 0.0(0) 0(0) 0 0 0 0 1-0 0 0 - 0 0.0(0) 0(0) 0 0 0 0 0 1-0 0 0 - 0 0.0(0) 0(0) 0 0 0 0	GP-GS ST AT TT Yds Ls Prs PBU FF No Yds Avg 3-0 1 1 - 2 0.0(0) 0(0) 0 0 0 0 0 0.0(0) 1-0 0 0 - 0 0.0(0) 0(0) 0 0 0 0 0.0(0)	DEFENSE INTERCEPTIONS GP-GS ST AT TT Yds Ls Prs PBU FF No Yds Avg Lg 3-0 1 1 - 2 0.0(0) 0(0) 0 <td>GP-GS ST AT TT Yds Ls Prs PBU FF No Yds Avg Lg TD 3-0 1 1 - 2 0.0(0) 0(0) 0</td> <td>DEFENSE INTERCEPTIONS GP-GS ST AT TT Yds Ls Prs PBU FF No Yds Avg Lg TD No 3-0 1 1 - 2 0.0(0) 0(0) 0<!--</td--><td>GP-GS ST AT TT Yds Ls Prs PBU FF No Yds Avg Lg TD No Yds 3-0 1 1 - 2 0.0(0) 0(0) 0<td>GP-GS ST AT TT Yds Ls Prs PBU FF No Yds Avg Lg TD No Yds Avg O 0</td><td>GP-GS ST AT TT Yds Ls Prs PBU FF No Yds Avg Lg TD No Yds Avg Lg DU 0 <th< td=""></th<></td></td></td>	GP-GS ST AT TT Yds Ls Prs PBU FF No Yds Avg Lg TD 3-0 1 1 - 2 0.0(0) 0(0) 0	DEFENSE INTERCEPTIONS GP-GS ST AT TT Yds Ls Prs PBU FF No Yds Avg Lg TD No 3-0 1 1 - 2 0.0(0) 0(0) 0 </td <td>GP-GS ST AT TT Yds Ls Prs PBU FF No Yds Avg Lg TD No Yds 3-0 1 1 - 2 0.0(0) 0(0) 0<td>GP-GS ST AT TT Yds Ls Prs PBU FF No Yds Avg Lg TD No Yds Avg O 0</td><td>GP-GS ST AT TT Yds Ls Prs PBU FF No Yds Avg Lg TD No Yds Avg Lg DU 0 <th< td=""></th<></td></td>	GP-GS ST AT TT Yds Ls Prs PBU FF No Yds Avg Lg TD No Yds 3-0 1 1 - 2 0.0(0) 0(0) 0 <td>GP-GS ST AT TT Yds Ls Prs PBU FF No Yds Avg Lg TD No Yds Avg O 0</td> <td>GP-GS ST AT TT Yds Ls Prs PBU FF No Yds Avg Lg TD No Yds Avg Lg DU 0 <th< td=""></th<></td>	GP-GS ST AT TT Yds Ls Prs PBU FF No Yds Avg Lg TD No Yds Avg O 0	GP-GS ST AT TT Yds Ls Prs PBU FF No Yds Avg Lg TD No Yds Avg Lg DU 0 <th< td=""></th<>

ADDITIONAL STATISTICS

Special Teams Tackles - 2022 (2-0-2). Totals: 2-0-2.



PRO: In an effort to bolster the interior of their defensive line, the Dallas Cowboys signed Carlos Watkins off Washington's practice squad in Week 3 of the 2024 season, reuniting with the veteran defensive tackle who played two seasons with the Cowboys previously. Watkins originally arrived in Dallas in 2021 after playing the first four seasons of his career with Houston following his selection by the Texans in the fourth round (142nd overall) in 2017. Watkins stepped into the defensive line rotation and started 18 of the 27 games he played over two years in Dallas, setting career-bests in tackles (32) and tackles for loss (four) while intercepting his first career pass for a 29-yard touchdown return in 2021. For his career, Watkins has played in 72 games with 37 career starts, and he has logged 143 tackles, 6.0 sacks, 16 tackles for losses, 12 hurries, seven breakups, three fumble recoveries and an interception in that span

TRANSACTION SUMMARY:

- 9/18/24: Signed to Dallas' active roster.
- 8/14/24: Signed with the LA Rams, released (8/25) and signed to Washington's practice squad (8/28).
- Signed a one-year contract with Arizona. 4/4/23:
- 10/22/22: Signed to Dallas' active roster.
- 3/24/22: Signed a one-year extension with Dallas, released (8/30) and signed to Dallas' practice squad (8/31).
- 3/22/21. Signed with Dallas as an unrestricted free agent through 2021.
- 4/29/17: Drafted in the fourth round (142nd overall) by Houston

2024 (LA Rams/Washington):

- Went to camp with the LA Rams, was released at the end and signed with Washington's practice squad, where he was elevated for one game ٠ before signing with the Cowboys active roster.
- Elevated for the Commanders game against the N.Y. Giants (9/15), but did not record any stats.

2023 (Arizona):

- Made one start and played in two games for the Cardinals before going on Reserve/Injured with a biceps injury, tallying seven tackles, a tackle for loss, a sack and a pass deflection.
- Plaved in the season opener at Washington (9/10) and recorded five tackles, a sack and a tackle for loss.
- Started against the N.Y. Giants (9/17), making two tackles and registering a pass deflection before a biceps injury ended his season prematurely. 202Ž:
- ٠ Returned to Dallas and started four-of-12 games for the Cowboys, tallying 30 tackles, two tackles for loss, four pressures and a forced fumble.
- Began the season on the practice squad, seeing his first action as an elevation at the LA Rams (10/9) and adding a pressure.
- Signed to the active roster prior to the game against Detroit (10/23), registering three tackles.
- Had a season-best five takedowns in the game against Houston (12/11), then logged his first start of the season the following week at Jacksonville (12/18), tallying three tackles and a pressure.
- Started both postseason contests, tallying two tackles, a pressure and a pass breakup across both games.

2021:

- Started a career-high 14 games, seeing action in 15, and a set a personal-best with 32 tackles and four tackles for loss while adding a sack, two hurries, one breakup and an interception he returned 29 yards for a touchdown.
- Started his Cowboys debut at Tampa Bay (9/9) and had a tackle. Missed games against Philadelphia (9/27) and Carolina (10/3) with a knee injury but returned against the N.Y. Giants (10/10) to the tune of three tackles and a hurry.
- Logged his 25th career start, playing in his 50th career game, logging three tackles with one for a loss at Kansas City (11/21).
- Selected as the defensive captain on Thanksgiving Day against Las Vegas (11/25), then had two tackles and intercepted his first career pass that he returned 29 yards for his first career touchdown at New Orleans (12/2).
- With two tackles against Washington (12/26), topped 100 for his career.
- Logged a pressure in his first career postseason start in the Wild Card game against San Francisco (1/16/22).

2020 (Houston):

- Played in all 16 games for the first time in his career starting 11 and finished with 27 tackles, 2.0 sacks, two tackles for losses, two hurries, ٠ three breakups and a fumble recovery.
- Posted a sack at Pittsburgh (9/27) and had a season-high four stops at Chicago (12/13).
- Added his second sack of the season with a season-high tying four tackles against Tennessee (1/3/21).

Carlos Watkins, cont.

2019 (Houston):

- Played in 10 games with one start and notched 23 tackles, one sack, two hurries, a breakup and a fumble recovery.
- Had two stops and a breakup in the opener at New Orleans (9/9), then recovered his first career fumble in the game against Carolina (9/29).
- Notched his sack at Jacksonville (11/3), then had a career-best six tackles in the finale against Tennessee (12/29) in which he started.
- Made his postseason debut in the Wild Card Game against Buffalo (1/4/20) but did not have any stats.

2018 (Houston):

Played in just four games - inactive for 12 - and logged three tackles, one sack and a hurry.

• All of his stats came in the season finale against Jacksonville (12/30)

- 2017 (Houston):
- Played in 12 games with six starts as a rookie to finish with 21 tackles, three for losses, and a breakup. Made his NFL debut and logged his first career tackle against Tennessee (10/1). ٠
- Earned his first career start and finished against Indianapolis (11/5) with three stops and his first tackle for a loss.
- COLLEGE: In five seasons at Clemson (2012-16), tallied 191 tackles, 26 for losses, and 14.0 sacks in 53 games with 30 starts.
- As a senior in 2016, notched 82 tackles, 13.5 for loss, 10.5 sacks tops by a school tackle while starting all 15 games.
- Registered 69 tackles, eight for losses, and 3.5 sacks, starting 14-of-15 games played as a junior in 2015.
- In 2014 as a redshirt sophomore, had 13 tackles, two for losses, and four pressures in 11 games. ٠
- Posted 11 tackles, 1.5 for loss, and a pressure in three games, missing the remainder of the season following a car accident as a sophomore ٠ in 2013 and received a redshirt.
- As a freshman in 2012, notched 16 tackles, one for a loss, and three pressures in nine games. PERSONAL:

- Ranked as the seventh defensive lineman in the nation out of Chase High School in Forest City, N.C., logging 15.0 sacks, five forced fumbles and an interception as a senior.
- Averaged over 21 points and 10 rebounds-per-game for Chase's basketball team.
- Earned his degree in sociology at Clemson. ٠

COMMUNITY:

• WrestleMania 38 School Pep Rally.

Annual Team Holiday Hospital Visits.

WATKINS' NFL TOTALS

		DEFENSE								IN'	TERCEF	TIONS	;		FU	MBLES	REC	
				Sks-	Tkl/	QB												
Year Team GP-GS	ST	AT	TT	Yds	Ls	Prs	PBU	FF	No	Yds	Avg	Lg	TD	No	Yds	Avg	Lg	TD
2017 Houston 12-6	9	12 –	21	0.0(0)	3(-9)	0	1	0	0	0	0.0	0	0	0	0	0.0	0	0
2018 Houston 4-0	2	1 –	3	1.0(-2)	1(-2)	1	0	0	0	0	0.0	0	0	0	0	0.0	0	0
2019 Houston 10-1	10	13 –	23	1.0(-3)	1(-3)	2	1	0	0	0	0.0	0	0	1	0	0.0	0	0
2020 Houston 16-11	17	10 -	27	2.0(-10)	4(-13)	2	3	0	0	0	0.0	0	0	1	0	0.0	0	0
2021 Dallas15-14	18	14 –	32	1.Ò(-8)	4(-10)	2	1	0	1	29	29.0	29t	1	1	0	0.0	0	0
2022 Dallas12-4	13	17 –	30	0.Ò(O)	2(-3)	4	0	1	0	0	0.0	0	0	0	0	0.0	0	0
2023 Arizona2-1	4	3 —	7	1.0(` 6́)	1(-6)	1	1	0	0	0	0.0	0	0	0	0	0.0	0	0
Totals71-37	73	70 –	143	6.0(-29)	16(-46)	12	7	1	1	29	29.0	29t	1	3	0	0.0	0	0
Playoffs																		
2018 Houston0-0	0	0 —	0	0.0(0)	0(0)) 0	0	0	0	0	0.0	0	0	0	0	0.0	0	0
2019 Houston1-0	0	0 —	0	0.0(0)	0(0)	0	0	0	0	0	0.0	0	0	0	0	0.0	0	0
2021 Dallas1-1	0	0 —	0	0.0(0)	0(0)	0	1	0	0	0	0.0	0	0	0	0	0.0	0	0
2022 Dallas2-2	2	0 —	2	0.0(0)	0(0)) 1	1	0	0	0	0.0	0	0	0	0	0.0	0	0
Totals4-3	2	0 -	2	0.0(0)	0(0)) 1	2	0	0	0	0.0	0	0	0	0	0.0	0	0



PRO: The Dallas Cowboys signed Seth Williams to the practice squad during Week Six of the 2024 season. Williams was originally drafted in the sixth round (219th overall) by Denver in the 2021 NFL Draft. He saw his first NFL action at the tail end of his rookie season, appearing in the final two games for the Broncos and starting in the penultimate game. Williams comes to Dallas searching for any opportunity to contribute. **TRANSACTION SUMMARY:**

- 10/9/24: Signed to Dallas' practice squad as a free agent.
 - Signed a Futures contract with Jacksonville and released (8/25).
- 1/9/24: 1/23/23: Signed a Futures contract with Jacksonville, released (8/29) and signed to the practice squad (8/30).
- 8/30/22: Released by Denver and signed with Jacksonville's practice squad (9/2).
- 8/31/21: Released by Denver and signed to the practice squad (9/1).
- Drafted in the sixth round (219th overall) by Denver. 5/13/21:

2024 (Jacksonville/Dallas):

- Signed a Futures contract with Jacksonville and released at the end of training camp (8/25).
- Signed to Dallas' practice squad as a free agent.

2023 (Jacksonville):

Signed a Futures contract with Jacksonville and later released (8/29) and signed to the Jaguars practice squad (8/30).
 2022 (Denver/Jacksonville):

- Remained with Denver through the offseason and training camp before being released on the roster cut down date (8/30).
- Signed to Jacksonville's practice squad (9/2) where he remained for the season.

2021 (Denver):

- · Played in two games, starting one as a rookie and contributed one catch for 34 yards
- Made his NFL debut and first NFL start at the LA Chargers (1/2/22) grabbing one reception for 34 yards.
- Saw action in the regular season finale against Kansas City (1/8/22), seeing limited snaps on offense and special teams. **COLLEGE:**

- Played three seasons at Auburn, where he appeared in 36 games and tallied 132 receptions for 2,124 yards and 17 touchdowns. ٠
- Holds top-five slots in receiving yardage and touchdown receptions through Tiger program history.
- Recorded 47 catches for 760 yards and four touchdowns through 11 games in his junior season at Auburn, on his way to a second-team All-SEC nod.
- In 2019 as a sophomore, saw action in 12 games and seven starts, including a 121-yard performance against Georgia. Totaled 59 recpetions for 830 yards and eight touchdowns through the season.
- Appeared in 13 games with nine starts as a true freshman in 2018, totaling 534 yards on 26 catches for five touchdowns on the way to SEC all-freshman honors.

PERSONAL:

- ٠ Attended Bryant High School in Tuscaloosa, Ala., where he contributed as a receiver and safety to an Alabama Class 6A state playoff berth.
- Rated a four-star prospect by ESPN and 247Sports, the No. 10 athlete nationally and the No. 5 player in Alabama. •
 - Earned all-state honors in basketball and state medals in the long jump and high jump.
- ٠ Studied liberal arts at Auburn.

•

	WILLIAMS' NFL TOTALS													
Year Team	GP-GS	No	Yds	Avg	Long	TD	No	Yds	Avg	Long	TD			
2021 Denver	2-1	1	34	34.0	34	0	0	0	0.0	õ	0			
2022 Denver	0-0		F	RACTICE SQ	UAD			PRAC	TICE SQUAD					
2023 Jacksonville														
Totals	2-1	1	34	34.0	34	0	0	0	0.0	0	0			





2024 PLAYER BIO UPDATES

Ga	5 mes/Sta	Bry arts: 20				e r, P Caree		5/0						
No Yds Avg TB In20 Lg Blk Ret RetYds Net Last Game5 236 47.2 2 2 55 0 2 29 33.4 202443 2,052 47.7 3 17 62 0 18 247 40.6 Career														
Special Teams Solo Asst – Tot FF FR BP BFG BXP Last Game														
career at Cleveland (average of 3 vs. New Orlea	(9/8) Ha 7.0.			s for a	0		0							

- punted once for 53 yards.
- vs. Baltimore (9/22) Had four punts for 209 yards with a gross average of 52.3 yards and net average of 45.0 yards
- at N.Y. Giants (9/26) Punted three times for 165 yards with a gross average of 55.0 yards and net average of 41.0 yards at **Pittsburgh (10/6)** Recorded one punt for 45 yards.
- vs. Detroit (10/13) Notched two punts for 93 yards for a net average of 43.5 vards.
- at San Francisco (10/27) Tallied four punts for 194 yards with a gross average of 48.5 yards and a net average for 43.0 yards in his 200th career game.
- at Atlanta (11/3) Punted three times for 139 yards for a net average of 44.7 yards
- vs. Philadelphia (11/10) Recorded six punts for 304 yards, accumulating a net average of 43.5 yards and made one special teams tackle.
 vs. Houston (11/18) Tallied two punts for 82 yards and a net average
- of 41.0 yards
- at Washington (11/24) Punted six times for 238 yards with a net average of 36.5 yards and three punts inside the 20-yard line.
 vs. N.Y. Giants (11/28) Notched five punts for 236 yards with two touchbacks and two punts inside the 20-yard line.

<u>17 Brandon Aubrey, K</u> Games/Starts: 2024-12/0 Career-29/0

	Scorin	g				Kickoff	s Opp	Avq.
PAT	FG	Lng	Pts	No	TB	TB%	Ret	Ret
Last Game3-3	2-2	33	9	6	5	83.3%	1	36.0
2024 21-21	27-32	65	102	59	27	45.8%	30	25.8
Career70-73	63-70	65	259	168	126	75.0%	38	25.6
Field Goals 10-19	20-29	3	0-39	40-49	5	0+	Total	Pct
Last Game0-0	1-1		1-1	0-0	0	-0	2-2	100.0
2024 0-0	3-3		5-7	9-11	10	-11	27-32	84.4
Totals0-0	12-12	1	8-22	13-15	20	-21	63-70	90.0

- at Cleveland (9/8) Opened the season as perfect, nailing four field goals (57, 40, 50, 46). Improved his career record to 12-of-12 for field goals from 50 yards-or-more. His 57-yard field goal was the longest made field goal in a Cowboys season opener.
- vs. New Orleans (9/15) Made four field goals (52, 38, 48, 40). His eight field goals in 2024 are tied for the most through two games in franchise history (Richie Cunningham, 1997).

- vs. Baltimore (9/22) Connected on two field goals (65, 51). Made 10 field goals in 2024 the third-most through three games in franchise history, trailing only Richie Cunningham (13, 1997) and Rafael Septien (11, 1981). His 65-yard field goal in the first quarter was the longest made field goal in franchise history and the second-longest make in NFL history behind Justin Tucker and the eighth kicker in NFL history with multiple made field goals of at least 60 yards. Made 15 straight field goals of 50-or-more yards, the most in NFL history to open a caree
- at N.Y. Giants (9/26) Made two-of-three field goals, including a 60-yard field goal, his second consecutive game with a field goal of 60 or more yards. Became the second player in NFL history to make multiple field goals from 60-plus yards in the same season, joining former Cowboy Brett Maher (2019). Is the fourth kicker in NFL history with three made field goals of at least 60 yards in a career. His 60-yard field goal was the longest in Cowboys vs. Giants series history. The previous long was also at MetLife stadium in 2021 by Greg Zuerlein (57 yards). at **Pittsburgh (10/6)** Went two-of-three on field goals, including a
- 55-yarder. Has made a field goal from 50-plus yards in seven consec-
- utive games, an NFL record.
 vs. Detroit (10/13) Responsible for all nine of the team's points, nailing three field goals from 34, 47 and 50 yards. Aubrey has made 17 field goals in 2024, tied with Dan Bailey (2011) for the second-most made field goals through six games in team history. Has made a field goal from 50-plus yards in eight consecutive games, an NFL record. The previous record was five, held by Dustin Hopkins (9/18/23-10/22/23) and Justin Tucker (12/27/15-9/25/16).
- at San Francisco (10/27) Nailed one 29-yard field goal and three extra points.
- at Atlanta (11/3) Connected on two field goals from 34 and 57 yards and one extra point. The 57-yard field goal was his 19th career field goal from 50-plus yards, tying Brett Maher for the second-most 50-yard field goal makes in franchise history. Only Dan Bailey (27) has more 50-plus yard makes. Has nine made field goals from 50-or-more yards in 2024, just two shy of the NFL record set by Daniel Carlson (11) in 2022
- vs. Philadelphia (11/10) Accumulated all six of the teams' points when he made two field goals from 46 and 23 yards. vs. Houston (11/18) Made one-of-two field goals, including a 53-yard
- field goal in the second quarter. It was Aubrey's 20th career field goal of 50-or-more yards, making him the first kicker in NFL history to make 10 field goals from 50-plus yards in consecutive seasons. His 20 makes from 50-plus yards surpassed Brett Maher for the second-most 50-yard field goals in franchise history. Only Dan Bailey (27) has more field goals from 50-or-more yards.
- at Washington (11/24) Finished two-of-four on field goals with makes of 46 and 48 yards while also adding four PATs. vs. N.Y. Giants (11/28) Connected on two field goals from 23 and 33
- yards out while also adding three PATs.

66 T.J. Bass, G Games/Starts: 2024-12/2 Career-29/4

- at Cleveland (9/8) Served as a reserve for the offensive line and pre-dominately played special teams.
- vs. New Orleans (9/15) Saw action in a reserve role on the offensive line and played special teams. vs. Baltimore (9/22) Played in his 20th career game and saw action
- on special teams
- at N.Y. Giants (9/26) Saw action on special teams and served as a reserve at right guard for Zach Martin during a series.

T.J. Bass, cont.

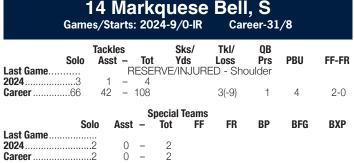
- at Pittsburgh (10/6) Stepped in at left guard when Tyler Guyton was injured in the second quarter and Tyler Smith was pushed out to tackle. Blocked for an offense that recorded a season-high 445 net yards
- while adding 25 first downs and 109 yards on the ground.
 vs. Detroit (10/13) Made his first start of the season at left guard and helped the offense log 251 net yards, including 53 yards on the ground.

- at San Francisco (10/27) Contributed on special teams. at Atlanta (11/3) Saw limited action on special teams. vs. Philadelphia (11/10) Played on offense and special teams in a limited capacity
- vs. Houston (11/18) Contributed as a reserve offensive lineman stepping in for Zach Martin when he got injured in the second half.
- at Washington (11/24) Made his second start of the season at left guard in place of an injured Tyler Smith. Blocked for an offense that amassed 332 net yards with 91 yards on the ground and 19 first downs
- vs. N.Y. Giants (11/28) Saw action on special teams.

56 Cooper Beebe, C Games/Starts: 2024-12/12 Career-12/12

- at Cleveland (9/8) Made his NFL debut at center and blocked for an offense that tallied 265 net yards and 102 yards on the ground. Beebe, combined with Guyton, became the second rookie offensive lineman duo that the Cowboys have started in the season opener.

- vs. New Orleans (9/15) Started at center and blocked for an offense that registered 353 net yards with 68 on the ground.
 vs. Baltimore (9/22) Helped the offense log 412 net yards and 26 first downs. Allowed Prescott to pass for 379 yards and two touchdowns.
 at N.Y. Giants (9/26) Assisted an offense that netted 293 yards and allowed Prescott to pass for 227 yards and two touchdowns.
 at Bitteburgh (10/6) Blocked for an offense that recorded a sea
- at Pittsburgh (10/6) Blocked for an offense that recorded a season-high 445 net yards while adding 25 first downs and 109 yards on the ground.
- vs. Detroit (10/13) Helped the offense log 251 net yards and 53 yards on the ground.
- at San Francisco (10/27) Blocked for an offense that generated 292
- net yards with 56 yards on the ground and three touchdowns. at Atlanta (11/3) Assisted an offense that netted 378 total yards with a season-high 137 yards on the ground. vs. Philadelphia (11/10) Blocked for an offense that recorded 146 net words are the ground.
- vs. Houston (11/18) Helped the offense log 388 net yards with 79 yards on the ground and 24 first downs in his 10th career game.
- at Washington (11/24) Blocked for an offense that amassed 332 net yards with 91 yards on the ground and 19 first downs. vs. N.Y. Giants (11/28) Assisted an offense that recorded 317 yards
- with 122 yards on the ground and allowed Cooper Rush to pass for 195 yards and one touchdown without being sacked.



- Suffered a shoulder injury against Houston and placed on Reserve/In jured on Nov. 23.
- at Cleveland (9/8) Saw action primarily on special teams, making tw special teams tackles, but also served in reserve role at safety.
- vs. New Orleans (9/15) Predominately played on special teams but saw limited action as a reserve safety. vs. Baltimore (9/22) Played in his 25th career game on special team
- and one snap at safety before being ruled out with an ankle injury early in the second half.
- at N.Y. Giants (9/26) Inactive/Injured with an ankle injury. at Pittsburgh (10/6) Contributed on special teams.
- vs. Detroit (10/13) Recorded his first defensive stats of the season, making two tackles while also contributing on special teams.

- at San Francisco (10/27) Played primarily on special teams and saw limited snaps on defense where he made a tackle.
- at Atlanta (11/3) Contributed on special teams and saw limited action on defense as a reserve
- vs. Philadelphia (11/10) Saw action on special teams while also registering a few snaps on defense where he made one tackle in his 30th career game.
- vs. Houston (11/18) Contributed as a defensive reserve and played on special teams.



 Suffered a stress fracture in his left foot at the conclusion of training camp. Underwent surgery later in the summer and placed on Reserve/ Injured (Designated to Return).

- Returned to practice on Oct. 9 and added to the active roster on Oct. 30. at Atlanta (11/3), vs. Philadelphia (11/10) and vs. Houston (11/18) Inactive/Injured - Foot.
- at Washington (11/24) Made his season debut and started his first

game back from injury where he recorded seven tackles. vs. N.Y. Giants (11/28) Tied for the team lead in tackles with 10 while also adding one pass breakup.

	25 Andrew Booth, CB Games/Starts: 2024-3/1 Career-26/3														
Last Game		Tackles Asst –		Sks/ Yds Nactive	Tkl/ Loss	QB Prs	PBU	FF-FR							
2024 Career		1 – 2 –	0	0.0(0)	0(0)	0	1	0-0							
Special Teams Solo Asst – Tot FF FR BP BFG BXP Career 1 0 – 1															

- Released from the active roster on Nov. 5 and added to the practice squad on Nov. 7
- at Cleveland (9/8), vs. New Orleans (9/15) and vs. Baltimore (9/22) Inactive. at N.Y. Giants (9/26) Made his third career start and Cowboys debut
- where he notched four tackles.
- at Pittsburgh (10/6) Saw action on special teams. vs Detroit (10/13) Recorded two tackles in his third game as a Cowboy while also contributing on special teams. at San Francisco (10/27) and at Atlanta (11/3) Inactive. vs. N.Y. Giants (11/28) Elevated from the practice squad the day be-
- fore the game but was a healthy inactive.

)			alen rts: 20				VR er-18/	′1	
In-	F	Receivin	q						
	Rec.		Ävq.	Lg	TD				
VO	Last Game1	0	0.0	ŏ	0				
	2024 10	148	14.8	41	Õ				
ut	Career16	212	13.3	41	Ō				
าร			Sp	ecial [.]	Teams				
ſly	So	lo As	ist – T	Tot	FF	FR	BP	BFG	BXP
-	Last Game								
	2024	2	1 –	3					
	Career	2	1 –	3					

at Cleveland (9/8) Saw action primarily on special teams but served as a reserve wide receiver. Caught one pass for 18 yards in the second quarter and made two special teams tackles.

Jalen Brooks, cont.

- vs. New Orleans (9/15) Served as a reserve wide receiver where he tallied one catch for 10 yards and played special teams.
 vs. Baltimore (9/22) Caught one pass for 24 yards and made one special teams tackle in his 10th career game.
- at N.Y. Giants (9/26) Played as a reserve wide receiver and saw action on special teams
- at Pittsburgh (10/6) Saw action as a reserve wide receiver, reeling in one pass for 10 yards.
 vs. Detroit (10/13) Caught one pass for 15 yards and a first down.
- at San Francisco (10/27) Saw action as a reserve wide receiver but did not record any statistics while also contributing on special teams.
- at Atlanta (11/3) Started his first NFL game where he caught two passes for 26 yards and played on special teams in his 15th career game. vs. Philadelphia (11/10) Recorded one catch for four yards as a re-
- serve receiver while also contributing on special teams.

- vs. Houston (11/18) Inactive.
 at Washington (11/24) Hauled in a 41-yard pass to set up a Brandon Aubrey field goal at the end of the first half. The 41-yard catch was a career long. Also contributed on special teams.
- vs. N.Y. Giants (11/28) Played as a reserve receiver where he caught one pass for zero yards and also contributed on special teams.

31 Josh Butler, CB Games/Starts: 2024-5/3 Career-5/3

	Tackles		Sks/	Tkl/	QB		
Solo	Asst –	Tot	Yds	Loss	Prs	PBU	FF-FR
Last Game2	1 –	3				1	
2024 16	4 –	20	1.0(0)			5	

Signed to the active roster on Nov. 18.

- at Atlanta (11/3) Elevated from the practice squad where he made his NFL debut and contributed on special teams.
- vs. Philadelphia (11/10) Elevated from the practice squad for the second straight week where he contributed as a reserve on defense,
- making his first career tackle, and saw action on special teams. vs. Houston (11/18) Made his first NFL start where he recorded a career-high five tackles and his first pass breakup.
- at Washington (11/24) Made his second consecutive start where he registered a career high 11 tackles, his first career sack, and a career-high three pass breakups. Tied the most pass breakups in a game by an undrafted Cowboys player since 1994. His three pass breakups were the most in a game by any Cowboy in 2024. vs. N.Y. Giants (11/28) Started his third consecutive game where he
- recorded three tackles and a pass breakup before leaving the game at the end of the second quarter with a knee injury.

21 Caelen Carson, CB

Games/Starts: 2024-6/5-IR Career-6/5

Solo	Tackles Asst – Tot	Sks/ Yds	Tkl/ Loss	QB Prs	PBU	FF-FR
Last Game	RESERV	/E/INJURE	D - Should	ler		
2024 24	3 – 27				4	

• Placed on Reserve/Injured with a shoulder injury on Nov. 27.

at Cleveland (9/8) Made his NFL debut and first career start at corner,

- tallying four tackles and two passes defended. vs. New Orleans (9/15) Started his second career game at corner where he posted four tackles.
- vs. Baltimore (9/22) Notched a career-high seven tackles. at N.Y. Giants (9/26), at Pittsburgh (10/6), vs. Detroit (10/13) and at San Francisco (10/27) Inactive/Injured - Shoulder.
- at Atlanta (11/3) Started his first game back from injury where he tied a career-high with seven tackles.
- vs. Philadelphia (11/10) Made his fifth start of the season where he logged five tackles and tallied two pass breakups. **vs. Houston (11/18)** Saw action on special teams.
- at Washington (11/24) Inactive.

18 Damone Clark, LB Games/Starts: 2024-10/2 Career-37/24

			1						
Last Game	Solo	Tack Ass		Tot	Sks/ Yds	Tkl/ Loss	QB Prs	PBU	FF-FR
2024 Career		11 73	_	24 189	0.5(-4) 0.5(-4)	1(-3) 6(-19)	9	1 3	2-1
Last Game	So		Asst		ecial Teams Tot FF		BP	BFG	BXP
2024			1	_	4				

2 -Career

at Cleveland (9/8) Saw action primarily as a reserve linebacker, where he made four tackles and also contributed on special teams.

9

- vs. New Orleans (9/15) Made his first start of the season at linebacker where he notched seven tackles.
- vs. Baltimore (9/22) Tallied four tackles while also seeing action on special teams.
- at N.Y. Giants (9/26) Played in his 30th career game where he saw action on special teams and on defense.
- at Pittsburgh (10/6) Contributed on special teams where he notched one tackle
- vs. Detroit (10/13) Made his second start of the season, leading the team with nine tackles and also picked up a half sack, one tackle for loss and a pass breakup
- at San Francisco (10/27) Saw action on special teams. at Atlanta (11/3) Contributed on special teams where he made a tackle in his 35th career game.
- vs. Philadelphia (11/10) Relieved DeMarvion Overshown at linebacker in the middle of the third quarter when he left the game with a knee injury and also contributed on special teams, making one tackle.
- vs. Houston (11/18) Inactive.
- at Washington (11/24) Contributed on special teams, where he made one tackle.
- vs. N.Y. Giants (11/28) Saw action on special teams.

20 Dalvin Cook, RB Games/Starts: 2024-2/0 Career-90/73

	R	ushing		Receiving					
Att.	Yds.	Avg.	Lg	TD	Rec.	Yds.	Avg.	Lg	TD
Last Game		PF	RACTI	CE SQL	JAD				
2024 8	20	2.5	4	0	1	10	10.0	10	0
Career 1,357	6,227	4.6	81t	47	237	1,882	7.9	64t	5
	. 110 /				11			- L	

at San Francisco (10/27) Elevated from the practice squad where he made his Cowboys debut, tallying six carries for 12 yards and added one reception for 10 yards.

at Atlanta (11/3) Elevated from the practice squad for the second straight week where he recorded two carries for eight yards.

3 Brandin Cooks, WR Games/Starts: 2024-5/5 Career-153/140

	R	eceiving		Rushing					
Rec	Yds.	Avg.	Lg	TD	Att.	Yds.	Avg.	Lg	TD
Last Game3	16	5.3	11	1			-	-	
2024 12	107	8.9	21t	2	2	2	1.0	5	0
Career	9,380	13.5	98t	59	57	346	6.1	28	2
	Pur	ıt Returi	ıs			Kickoff	Return	IS	
No.	Yds.	Avg.	FC I	_g TD	No.	Yds.	Avg.	Lg	TD
Career13	49	3.8	15 1	15 0	1	12	12.Õ	1Ž	0

• Placed on Reserve/Injured with a knee condition on Oct. 5.

 Designated for return on Nov. 20.
 at Cleveland (9/8) Started at wide receiver where he caught four passes for 40 yards and a touchdown. Has caught a touchdown in four consecutive games dating back to Week 16 of last season at Miami

- (12/24/23), the longest touchdown streak of his career. vs. New Orleans (9/15) Played his 150th career game at wide receiver where he registered two catches for 19 yards.

- vs. Baltimore (9/22) Reeled in two passes for 16 yards.
 at N.Y. Giants (9/26) Tallied one reception for 16 yards.
 vs. N.Y. Giants (11/28) Caught three passes for 16 yards and a touch down his second in 2024 during his first game since the Week Four matching of the N.Y. (2014) (2014) matchup at the N.Y. Giants (9/26).

16 Jalen Cropper, WR Games/Starts: 2024-1/0 Career-1/ Career-1/0

Receiving **S. Avg. Lg TI** PRACTICE SQUAD Rec. Yds. TD Last Game.....

2024.

vs. Philadelphia (11/10) Elevated from the practice squad, making his NFL debut where he contributed as a reserve wide receiver and on special teams.

7 Trevon Diggs, CB Games/Starts: 2024-10/10 Career-57/56													
Solo Last Game	7 -	- Tot Active - 38	Yc /injui	RED -	Tkl/ Loss Groin/K	QB Prs nee 1	PBU		-FR				
Career177 No.		- 210 rception Avg.		0(0) TD	1(-1) F No.	umble I Yds.	58 Recovei Avg.	ries	2-1 TD				
Last Game2 20242 Career20	1 204	0.5 10.2	1 59t	0 2	1	17	17.0	17	0				

- at Cleveland (9/8) Started at cornerback in his first game back from injury where he posted five tackles, one interception and two passes defended. Tallied his 19th career interception which is the second-most by a Cowboys player through the first 48 games of his career, trailing only Everson Walls (25). Diggs currently leads the NFL with 16 inter-ceptions since 2021, despite not playing the final 14 games of the
- 2023 season due to injury. vs. New Orleans (9/15) Made his second start of the season at corner where tallied five tackles.
- vs. Baltimore (9/22) Played in his 50th career game at corner where he registered six tackles. at N.Y. Giants (9/26) Made his 50th NFL start where he tallied three
- at Pittsburgh (10/6) Tallied two tackles. vs Detroit (10/13) Registered three tackles.

- at San Francisco (10/27) Notched five tackles, his first career quar-terback pressure and one pass breakup.
- at Atlanta (11/3) Made three tackles and tallied two pass breakups.
- vs. Philadelphia (11/10) His end zone interception was his first inter-ception since week one at Cleveland (9/8). It marked his 20th career interception, and he has an NFL-leading 17 interceptions since the start of the 2021 season. The interception was the first red zone takeaway for Dallas since Jourdan Lewis forced and recovered a fumble at Dan Francisco (10/8) in 2023. This was the third him in his career that he picked off Jalen Hurts, tied for the most interceptions against a single quarterback in his career - Carson Wentz. vs. Houston (11/18) Tallied six tackles and one pass breakup. at Washington (11/24) and vs. N.Y. Giants (11/28) Inactive/Injured

Groin/Knee.

23 Rico Dowdle, RB Games/Starts: 2024-11/10 Career-47/10											
Rushing Receiving TD Att. Yds. Avg. Lg TD Rec. Yds. Avg. Lg TD Last Game											
Kickoff Returns No. Yds. Avg. Lg TD Career 10 238 23.8 64 0											
So Career	lo Asst – .4 1 –	5	FR	BP	BFG BXP						

at Cleveland (9/8) In a reserve role, registered eight carries for 26 yards and caught one pass for six yards.
 vs. New Orleans (9/15) Started his first career game at running back

where he led the team in rushing yards with seven carries for 30 yards while also tallying four catches for 29 yards.

- vs. Baltimore (9/22) Started his second game at running back where he led the team with eight carries for 32 yards while also notching three catches for 24 yards.
 at N.Y. Gaints (9/26) Made his third consecutive start at running back does not be also here the second sec
- in his 40th career game where he led the team with 11 carries for 46 yards and also picked up one reception for 15 yards and a touchdown.
- at Pittsburgh (10/6) Tallied career-highs in carries (20) and rushing yards (87) while also adding two receptions for 27 yards, including a 22-yard touchdown that gave the Cowboys the lead in the fourth quarter. Registered a then career-best 114 scrimmage yards (87 rushing, 27 receiving), his second career game with 100 scrimmage yards. Has recorded a receiving touchdown in back-to-back games. The last Cowboys running back with a touchdown catch in consecutive contests within the same season was Robert Thomas in 2000 (at NYG,
- tests within the same season was Robert Thomas in 2000 (at NYG, 10/15 Ari, 10/22).
 vs. Detroit (10/13) Carried the ball five times for 25 yards while also adding five receptions for 30 yards.
 at San Francisco (10/27) Inactive due to illness.
 at Atlanta (11/3) Led the Cowboys with 12 carries for 75 yards, averaging a concern bigh 6-2 yards per attant.
- aging a season-high 6.3 yards-per-attempt second-best in his career (6.6 vs. NYG (11/12/23). Recorded his third touchdown reception in 2024, becoming the fourth running back in franchise history - first since Emmitt Smith in 1996 - with three touchdown catches in the first eight games of a season. Finished the game with a career-high 32 receiving yards and tied a career-best with five receptions.
- vs. Philadelphia (11/10) Recorded 12 carries for 53 yards as the Cowboys leading rusher while also picking up three receptions for three yards.
- vs. Houston (11/18) Tallied 10 carries for 28 yards and added two receptions for six yards.
- at Washington (11/24) Led all Cowboys rushers with 19 attempts for
- 86 yards while adding three receptions for 12 yards.
 vs. N.Y. Giants (11/28) Led all Cowboys running backs with 22 carries for 112 yards and one touchdown. Eclipsed 100 rushing yards for the first time in his career. He is the first Cowboys running back with a 100yard rushing game since Tony Pollard at Arizona (9/24/23). Achieved a career-high 123 scrimmage yards (112 rushing, 11 receiving), his fourth game with 100-plus scrimmage yards in 2024. Averaged 5.1 yards-per-carry, his second-highest rushing average of the season be-hind a 6.3 rushing average at Atlanta (11/3).

71 Chuma Edoga, OL Games/Starts: 2024-1/0 Career-43/19

at Washington (11/24) Did not play. vs. N.Y. Giants (11/28) Stepped in at left tackle for the remainder of the game when Tyler Guyton got injured at the end of the first quarter. Assisted an offense that recorded 317 yards with 122 yards on the ground and allowed Cooper Rush to pass for 195 yards and one touchdown without being sacked.

Games,					ott, F _{Career}		109		
Att.	R Yds.	Bec.	Rec Yds.	eiving Ava.	La	TD			
Last Game1	4	Avg. 4.0	Lg 4	TD 0				-9	
2024	189	3.2	11	2	10	56	5.6	15	0

- Career 2,124 9,093 4.3 60t 73 366 2,705 7.4 83t 14 at Cleveland (9/8) Started his first game back in a Cowboys uniform where he recorded 10 carries for 40 yards and a touchdown while also catching two passes for nine yards. Elliott's three-yard touchdown rush was his first as a Cowboy since 2022 at Tennessee (12/29). Tallied his 69th career touchdown as a Cowboy, third in franchise history behind Tony Dorsett (72) and Emmitt Smith (153). vs. New Orleans (9/15) Carried the ball six times for 16 yards while
- also picking up two receptions for 16 yards.
- vs. Baltimore (9/22) Recorded three carries for six yards and one reception for six yards.
- at N.Y. Giants (9/26) Played as a reserve running back where he notched five carries for 19 yards and one catch for five yards. at Pittsburgh (10/6) Served as a reserve and tallied six carries for
- 17 yards. With 17 rushing yards, he surpassed 9,000 career rushing yards in his 125th career game.
- vs. Detroit (10/13) Registered eight carries for 17 yards.

Ezekiel Elliott, cont.

- at San Francisco (10/27) Made his second start of the season where he led the team in rushing, notching 10 carries for 34 yards and one touchdown. With his rushing touchdown, he tallied his 70th rushing touchdown as a Cowboy, third in franchise history behind Tony Dorsett (72) and Emmitt Smith (153). Also added one reception for four yards. at Atlanta (11/3) Inactive.
- vs. Philadelphia (11/10) Recorded six carries for 22 yards. vs. Houston (11/18) Tallied one carry for eight yards and three receptions for 16 yards.
- at Washington (11/24) Notched three carries for six yards. vs. N.Y. Giants (11/28) Recorded one carry for four yards.

85 Princeton Fant, TE

Games/Starts: 2024-4/0 Career-6/0

	Receiving									
	Yds.	Avg.	Lg	TD						
Last Game 2024										
Career 0	0	0.0	0	0						

- Signed to the active roster on Nov. 27. **vs. New Orleans (9/15)** Elevated from the practice squad and saw action on special teams.
- vs. Houston (11/18) Elevated from the practice squad for the second time where he saw action on special teams and played as a reserve tight end
- at Washington (11/24) Elevated from the practice squad for the third time this season where he saw action on special teams in his fifth career game.
- vs. N.Y. Giants (11/28) Saw action on special teams while also playing a few snaps as a reserve tight end.



- a career-high 95 yards. Surpassed 1,000 career receiving yards and became the second-fastest tight end in Cowboys history (35 games) to reach the 1,000-yard mark, behind Jason Witten (26 games).
- at N.Y. Giants (9/26) Reeled in seven receptions for 49 yards. Surpassed 100 career receptions and became the second tight end in Cowboys history to reach the 100-catch mark in his first 36 career games, joining Jason Witten. at Pittsburgh (10/6) Tallied six receptions for 70 yards. vs. Detroit (10/13) Added three receptions for 11 yards.

- at San Francisco (10/27) Made his 30th career start where he caught six passes for 23 yards. at Atlanta (11/3) Led all Cowboys receivers with seven receptions for
- 71 yards in his 40th career game. vs. Philadelphia (11/10) Recorded four receptions for 24 yards.
- vs. Houston (11/18) Caught one pass for 11 yards before being ruled out in the first half with a concussion.
- at Washington (11/24) and vs. N.Y. Giants (11/28) Inactive/Injured Concussion.

80 Ryan Flournoy, WR Games/Starts: 2024-7/1 Career-7/1

Receiving INACTIVE Yds. Lg TD Rec. Last Game 44 15 0 **2024**......4 11.0

Special Teams

FR BP BFG **BXP** Solo Asst – Tot FF Last Game 0 _

2024.....

- at Cleveland (9/8), vs. New Orleans (9/15), vs. Baltimore (9/22) and at N.Y. Giants (9/26) Inactive.
- at Pittsburgh (10/6) Made his Cowboys debut primarily playing special teams
- vs. Detroit (10/13) Recorded his first NFL stats, catching one pass for 12 yards.
- at San Francisco (10/27) Primarily saw action on special teams where he made his first career special teams tackle and played limited snaps on offense
- at Atlanta (11/3) Served as a reserve receiver where he caught one pass for 13 yards and saw action on special teams.
 vs. Philadelphia (11/10) Saw action on special teams, making one
- special teams tackle, and also served as a reserve wide receiver in his fifth NFL game. vs. Houston (11/18) Started his first NFL game and recorded two
- catches for 19 yards

at Washington (11/24) Contributed as a reserve wide receiver and saw action on special teams.

99 Chauncey Golston, DE

vs. N.Y. Giants (11/28) Inactive.

Games/Starts: 2024-11/7 Career-58/10 **Tackles** Sks/ Tkl/ OB Solo Asst -Tot Yds Loss Prs PBU FF-FR Last Game.....0 _ 2 2 4 **2024**.....14 24 38 3 2.0(-5) 1(-4) 26 Career57 60 _ 117 5.5(-26) 4(-11) 53 5 1-1 Interceptions **Fumble Recoveries** Avg. Avg. No. Yds. Lg TD No. Yds. Lg TD Last Game 2024.....1 18 18.0 18 Career1 18 18.0 18 0 1 6 6.0 6 0 **Special Teams** BXP FR RP BFG Solo Asst Tot FF Last Game

- 2024..... Career2 2 -4
- at Cleveland (9/8) Saw action in a reserve role on defense where he notched two tackles and three guarterback pressures while also contributing on special teams.
- vs. New Orleans (9/15) Served as a reserve defensive end and registered three tackles and one sack. Tallied his second career blocked extra point in the third quarter and was also the last Cowboy to block an extra point in 2021 at Washington (12/12). vs. Baltimore (9/22) Played his 50th career game in a reserve role
- on the defensive line where he notched one tackle and saw action on special teams
- at N.Y. Giants (9/26) Saw action on defense where he registered two tackles and one quarterback pressure. Part of a defensive line that halted the Giants running game to 1.08 yards-per-carry, the sixth lowest allowed rushing average in franchise history. at Pittsburgh (10/6) Made his first start of the season where he
- notched five tackles, a half sack and three quarterback pressures. vs. Detroit (10/13) Notched his second consecutive start and regis-
- tered five tackles, a half sack, one tackle for loss and one quarterback pressure.
- at San Francisco (10/27) Registered five tackles and three quarterback pressures in his third start of the season.
- at Atlanta (11/3) Tallied five tackles and added one pressure.
- vs. Philadelphia (11/10) Notched four tackles and logged five quarterback pressures.

Chauncey Golston, cont. vs. Houston (11/18) Recorded three tackles and two pressures.

- at Washington (11/24) Logged one tackle, three pressures, two pass breakups and made his first career interception. The last Cowboys defensive lineman with an interception was DeMarcus Lawrence's 40-yard pick-six in 2021 against Washington (12/26).
- vs. N.Y. Giants (11/28) Tallied two tackles, four pressures and a pass breakup.

29 C.J. Goodwin, CB Games/Starts: 2024-11/0 Career-113/1

			Sr	ecial 1	Teams				
	Sol	lo Asst		Tot	FF	FR	BP	BFG	BXP
Last Game	·········	1 0	-	1	1				
2024	!	52	-	7	1				
Career	48	8 15	-	63	2				
		Tackles		SI	ks/	Tkl/	QB		
5	Solo	Asst –	Tot	Y	ds	Loss	Prs	PBU	FF-FR
Career	.13	4 –	15				2	2	
		Punt R	leturi	15					

- **Yds. Avg. FC** 73 0 **Lg TD** 73 0 No. Career0
- at Cleveland (9/8) Contributed in a reserve role on defense and primar-
- ily contributed on special teams. vs. New Orleans (9/15) Played on special teams.
- vs. Baltimore (9/22) Contributed on special teams in his 105th career game where he recovered an onside kick and made one tackle. at N.Y. Giants (9/26) Saw action on special teams. at Pittsburgh (10/6) Contributed on special teams.

- vs. Detroit (10/13) Saw action on special teams and made one special teams tackle.
- at San Francisco (10/27) Contributed on special teams, recording one tackle
- at Atlanta (11/3) Played on special teams where he made one tackle
- in his 110th career game. vs. Philadelphia (11/10) Saw action on special teams, making two tackles
- vs. Houston (11/18) Contributed on multiple phases of special teams. at Washington (11/24) Was a key contributor on special teams. vs. N.Y. Giants (11/28) Saw action on special teams, making one
- tackle and forcing a fumble.

60 Tyler Guyton, T Games/Starts: 2024-10/10 Career-10/10

- at Cleveland (9/8) Made his NFL debut at left tackle and blocked for an offense that tallied 265 net yards and 102 yards on the ground. Combined with Beebe to become the second rookie offensive lineman duo that the Cowboys have started in the season opener.
- vs. New Orleans (9/15) Started at left tackle and blocked for an offense that registered 353 net yards with 68 on the ground.
 vs. Baltimore (9/22) Helped the offense log 412 net yards and 26 first downs. Allowed Prescott to pass for 379 yards and two touchdowns.
 at N.Y. Giants (9/26) Assisted an offense that netted 293 yards and allowed Prescott to pass for 227 yards and two touchdowns.
 at Pittsburgh (10/6) Suffered a knee injury in the second quarter that kept him out for the remainder of the game but contributed to an offense of the game but contributed to an offense of the game but contributed to an offense the game but contributed to an offense of the ga

- kept him out for the remainder of the game but contributed to an offense that recorded a season-high 445 net yards while adding 25 first downs and 109 yards on the ground.
- vs. Detroit (10/13) Did not play.
- at San Francisco (10/27) Blocked for an offense that generated 292
- at Atlanta (11/3) Assisted an offense that netted 378 total yards with a season high 137 yards on the ground. **vs. Philadelphia (11/10)** Inactive/Injured Shoulder.
- vs. Houston (11/18) Helped the offense log 388 net yards with 79 yards on the ground and 24 first downs. Left in the fourth quarter due to a shoulder injury
- at Washington (11/24) Blocked for an offense that amassed 332 net yards with 91 yards on the ground and 19 first downs.

vs. N.Y. Giants (11/28) Started his 10th career NFL game at left tackle where he assisted an offense that recorded 317 yards with 122 yards on the ground and allowed Cooper Rush to pass for 195 yards and one touchdown without being sacked. Left the game at the end of the first quarter with an ankle injury.

	43 Kemon Hall, CB Games/Starts: 2024-3/0 Career-21/0												
Last Game		Tacki Ass		Tot	Sks/ Yds	Tkl/ Loss	QB Prs	PBU	FF-FR				
2024 Career		0	-	1	0.0(0)	O(0)	1	0	0-1				
Last Game 2024 Career		1	Asst 0 0		Tot FF 1 2 9		BP	BFG	BXP				

- vs. Houston (11/18) Elevated from the practice squad where he played on special teams, making one tackle.
- at Washington (11/24) Elevated from the practice squad for the second straight week and contributed on special teams in his 20th career game.
- vs. N.Y. Giants (11/28) Elevated from the practice squad for the third time this season where he saw action on special teams and made one tackle.

					IS Hai 24-1/0		L B er-33/	6	
Last Game		Tacki Assi		Tot P	Sks/ Yds Practice s	Tki/ Loss Squad	QB Prs	PBU	FF-FR
2024 Career		21	-	55	1.5(-18)	2(-4)	2	2	0-2
Career	S		Asst 2		ecial Teams Tot FF 3		BP	BFG	BXP

vs. Detroit (10/13) Elevated from the practice squad where made his Cowboys debut and contributed on special teams but didn't record any statistics.

67 Brock Hoffman, C Games/Starts: 2024-12/2 Career-32/4

- at Cleveland (9/8) Primarily contributed on special teams and saw limited action on offense late in the fourth quarter.
- vs. New Orleans (9/15), vs. Baltimore (9/22) and at N.Y. Giants (9/26) Saw action on special teams.
- at Pittsburgh (10/6) Contributed on special teams while also briefly stepping in at right guard when Zach Martin left the game for dehydration.
- vs. Detroit (10/13) Relieved Cooper Beebe at center a few minuted into the fourth quarter when Cooper Rush entered the game.
- at San Francisco (10/27) and at Atlanta (11/3) Saw action on special teams
- vs. Philadelphia (11/10) Contributed on special teams and saw action as a reserve offensive lineman.
- vs. Houston (11/18) Played on special teams in his 30th career game while also stepping in at left guard when Tyler Smith left the game with an injury in the fourth quarter.
- at Washington (11/24) Made his first start of the season at right guard in place of an injured Zack Martin. Blocked for an offense that amassed 332 net yards with 91 yards on the ground and 19 first downs. vs. N.Y. Giants (11/28) Started his second consecutive game at right
- guard in place of an injured Zack Martin where he assisted an offense that recorded 317 yards with 122 yards on the ground and allowed Cooper Rush to pass for 195 yards and one touchdown without being sacked.

28 Malik Hooker, S Games/Starts: 2024-12/12 Career-95/71

Solo Last Game1	Tackle Asst 3	– To	ot 4	Sks/ Yds	Tkl/ Loss	QB Prs	PBU	FF	-FR
2024 32 Career 225	25 123	- 5 - 34		0.0(0)	1(-1) 8(-92)	1 2	3 22	12	2-1
No.	ln Yds.	tercepti Avg.		TD	No.	Fumble Yds.	Recove Avg.	ries Lg	TD
Last Game1 20241 Career13	21 196	21.0 15.1	21 32	0 0	4	41	10.3	38t	1

Special Teams

Asst – Tot Solo

Career.

- at Cleveland (9/8) Posted five tackles in his 60th career start at safety. vs. New Orlean's (9/15) Played his 85th career game at safety where
- made two tackles vs. Baltimore (9/22) Registered five tackles to exceed 300 career tackles
- at N.Y. Giants (9/26) Recorded five tackles and one pass breakup. at Pittsburgh (10/6) Tallied six tackles, a season-high, while also adding one pass breakup.
- vs. Detroit (10/13) Notched five tackles.
- at San Francisco (10/27) Recorded six tackles in his 90th career game.
- at Atlanta (11/3) Made three tackles. vs. Philadelphia (11/10) Registered four tackles and his first quarterback pressure of the season.
- vs. Houston (11/18) Intercepted his first pass of the season, 13th of his career, while also logging a season-high eight tackles, one tackle for loss and a pass breakup. His last interception was in 2023 against the N.Y. Jets (9/17). at Washington (11/24) Tallied four tackles. vs. N.Y. Giants (11/28) Recorded four tackles.

57 Buddy Johnson, LB Games/Starts: 2024-9/0 Career-15/0 Taaklas Cke/ TLI/ ΛP

5	Solo	Asst –	Tot	Yds	Loss	Prs	PBU	FF-FR
Last Game 2024								
Career		0 -	2					
		Specia	al Teams					

Solo	Asst	- T(ot FF	FR	BP	BFG	BXP
Last Game							
2024 2	5	-	7				
Career5	6	- 1	1				

- at Cleveland (9/8), vs. New Orleans (9/15) and vs. Baltimore (9/22) Inactive.
- at N.Y. Giants (9/26) Made his season debut, playing special teams.

- at Pittsburgh (10/6) Notched one tackle on special teams. vs. Detroit (10/13) Primarily played on special teams. at San Francisco (10/27) Saw action on special teams where he made one tackle
- at Atlanta (11/3) Contributed on special teams and tallied three tackles

vs. Philadelphia (11/10) Played on all phases of special teams. vs. Houston (11/18) Saw action on all four phases of special teams,

- assisting on one tackle. at Washington (11/24) Contributed on special teams where he made one tackle
- vs. N.Y. Giants (11/28) Played on special teams in his 15th career game.

93 Linval Joseph, DT Games/Starts: 2024-11/0 Career-197/170

So Last Game	olo	Tackle Asst		Tot	Sks/ Yds	Tkl/ Loss	QB Prs	PBU	FF-FR
2024	5		_		1.0(-14) 27.5(-198)	57()	2 183	6	1-0 9-5
No Career		In Yds.		eption vg. L	ıs .g TD	No. 5	Fumble Yds. 80	Recove Avg. 16.0	ries Lg TD 64 0

- at Cleveland (9/8) Saw action in a reserve role on defense tallying one tackle.
- vs. New Orleans (9/15) Served in a reserve role for the defensive line where he made two tackles.
- vs. Baltimore (9/22) Saw action in a reserve role as a defensive tackle where he tallied one tackle.
- at N.Y. Giants (9/26) Contributed on the defensive line in his 190th career game. Part of a defensive line that halted the Giants running game to 1.08 yards-per-carry, the sixth-lowest allowed rushing average in franchise history
- at Pittsburgh (10/6) Tallied one tackle, a sack and a forced fumble, his first sack and forced fumble as a Cowboy. Marked his first sack since 2023 while playing for Buffalo at Philadelphia (11/26) and first forced fumble since 2019 while playing for Minnesota against Washington (10/24)

vs Detroit (10/13) Made three tackles and one quarterback pressure.

at San Francisco (10/27) Recorded three tackles. at Atlanta (11/3) Registered one tackle. vs. Philadelphia (11/10) Played as a reserve and logged two tackles. vs. Houston (11/18) and at Washington (11/24) Saw action as a reserve defensive lineman.

vs. N.Y. Giants (11/28) Notched one tackle and a pressure.

50 Eric Kendricks, LB Games /Starts: 2024-11/11 Caroor-143/138

aannoo	/ • ເພາ ເອາ	e ai e					
Solo	Tackles Asst –	Tot	Sks/ Yds	Tkl/ Loss	QB Prs	PBU	FF-FR
Last Game6	4 –	10	1.0(-2)				1-0
2024 53	57 -	110	3.0(-10)	1(-2)	5	2	3-1
Career711	435 -	1,146	21.5(-141)	48(-99)	41	9	8-7

No.	tercepti Ava.		TD	No.	Fumble Recoveries No. Yds. Avg. Lg T					
Last Game1 20241 Career10	8.0 14.1	8 77t	0 2	1 7	0 27	0.0 3.9	0 24	0 0		

at Cleveland (9/8) Made his debut in a Cowboys uniform where he started at linebacker. Recorded eight tackles, 2.0 sacks, an interception, one quarterback pressures and one pass defended. Became the third player in franchise history to tally an interception and 2.0 sacks in the same game (Jim Jeffcoat; against NYG, 12/15/1985 and Tommy Haynes; @NYJ, 10/4/87). Kendrick's 2.0 sacks tied for the second-most in his career

- vs. New Orleans (9/15) Started at linebacker where he led the team with eight tackles
- vs. Baltimore (9/22) Made his 130th career start where he led the team with 12 tackles
- at N.Y. Giants (9/26) Led the team with 14 tackles, a season high. at Pittsburgh (10/6) Registered a team-leading 10 tackles while also tallying two pressures, one pass breakup and a forced fumble.

- vs Detroit (10/13) Inactive/Injured Calf/Shoulder. at San Francisco (10/27) Led the team with nine tackles. at Atlanta (11/3) Led the defense with 10 tackles while also registering one quarterback pressure and a forced fumble. vs. Philadelphia (11/10) Recorded eight tackles. vs. Houston (11/18) Led the team with nine tackles.

- at Washington (11/24) Led the team with twelve tackles while also adding one quarterback pressure and a fumble recovery. Kendricks achieved 100 tackles on the season, marking his ninth consecutive season to top 100 tackles, the second longest active streak in the NFL behind only Bobby Wagner (12). vs. N.Y. Giants (11/28) Tied the team lead with 10 tackles, also re-
- corded a sack and a forced fumble. It was the first time in his career where he recorded a full sack and a forced fumble in the same game.

94 Marshawn Kneeland, DE Games/Starts: 2024-6/1 Career-6/1

Solo Last Game	Tackles Asst – To	Sks/ t Yds E/INJURED	Tkl/ Loss	QB Prs	PBU	FF-FR
2024 6			1(-5)	6	1	
Si set Como	olo Asst –	Special Team Tot FF		BP	BFG	BXP

Last Game..... 2024.....1 0 -

• Placed on Reserve/Injured with a knee injury on Oct. 9.

• Returned to the active roster on No. 23.

at Cleveland (9/8) Made his NFL debut on defense while recording four tackles, four quarterback pressures and one pass defended. vs. New Orleans (9/15) Played in a reserve role on the defensive line

- where he registered one tackle and saw some action on special teams.
- vs. Baltimore (9/22) Registered two tackles on defense while also contributing on special teams. at N.Y. Giants (9/26) Played as a reserve on the defensive line where he
- tallied two tackles, one tackle for loss and two quarterback pressures while also contributing on special teams, making a tackle. Part of a defensive line that halted the Giants running game to 1.08 yards-per-
- carry, the sixth lowest allowed rushing average in franchise history. at Pittsburgh (10/6) Started his first NFL game where he recorded two tackles. Suffered a knee injury in the first quarter that kept him out for the remainder of the game. at Washington (11/24) Saw action in his first game back from injury as

a reserve defensive end. vs. N.Y. Giants (11/28) Inactive/Injured - Knee.

88 CeeDee Lamb, WR

Games/Starts: 2024-12/12 Career-78/73

	Re		Rushing						
Rec.	Yds.	Avg.	Lg	TD	Att.	Yds.	Avg.	Lg	TD
Last Game2	39	19.5	29	0			-	-	
2024 79	880	11.1	65t	4	13	69	5.3	18	0
Career	6,025	12.7	92t	36	56	387	6.9	33	3

	Punt Returns						Kickoff Returns				
N	D.	Yds.	Avg.	FC	Lg	TD	No.	Yds.	Avg.	Lg	TD
Career	8	311	8.2	18	27	0	1	47	47.Ŏ	47t	1

at Cleveland (9/8) Started at wide receiver, catching five passes for 61 yards and picked up 25 more yards on the ground across three carries. His 25 rushing yards marked the third-most rushing yards in his career.

- vs. New Orleans (9/15) Led all Cowboys receivers with four catches for 90 yards and a touchdown. With 90 receiving yards, Lamb (5,296) passed Frank Clarke (5,214) for seventh on the Cowboys all-time receiving yards list
- vs. Baltimore (9/22) Reeled in four passes for 67 yards. Extended his streak to 10-straight games, including post season, with at least four catches and 50 yards. That is the longest active streak among wide receivers in the NFL, and Michael Irvin is the only other Cowboys to produce a streak of more than nine games (11, 1991-92).
- at N.Y. Giants (9/26) Led all Cowboys receivers with seven receptions for 98 yards and one touchdown while adding eight rushing yards on three carries. Recorded his 22nd career game with 100-plus scrimmage yards, fourth all-time among Cowboys receivers, trailing Michael Irvin (47), Tony Hill (26) and Bob Hayes (24). His 52-yard touchdown reception in the second quarter was the second-longest touchdown catch of his career. Since 2023, he has tallied three touchdown receptions from 50-plus yards, tied for the second-most over that span, trailing only Tyreek Hill (five).
- at Pittsburgh (10/6) Notched five receptions for 62 yards. Tallied at least four receptions and 50 receiving yards in 12 straight games, the longest active stretch among NFL wide receivers and the longest streak in franchise history
- vs. Detroit (10/13) Led the Cowboys with seven receptions for 89 yards. Notched at least four receptions and 50 receiving yards in 13 straight games, the longest active stretch among NFL wide receivers and the longest streak in franchise history.

- at San Francisco (10/27) Led the Cowboys with 13 receptions for 146 yards and two touchdowns. Has recorded 10-or-more receptions in 11 career games, tied with Jason Witten for the most in franchise history. Now has 440 career receptions, most in the NFL since he was drafted in 2020 and third-most in a player's first five seasons in NFL history. Achieved four career games with at least 10 receptions and two receiving touchdowns, most in Cowboys history. Recorded his first 100-yard receiving performance in 2024, and his 19 career games with 100 receiving yards are tied with Drew Pearson for fifth in Cowboys history. With a 29-yard reception, Lamb has recorded a reception of 25 plus yards in seven straight games, the only Cowboy in the last 30 years with a 25-yard catch in seven consecutive games. Registered 146 scrimmage yards, bringing his career total to 6,113 scrimmage yards. He is the 10th receiver in NFL history to reach the mark in his first 73 career games. at Atlanta (11/3) Caught eight passes for 47 yards while also adding two rushes for 15 yards.
- vs. Philadelphia (11/10) Recorded six catches for 21 yards while also adding one rush for three yards.
- vs. Houston (11/18) Led all Cowboys receivers with eight receptions for 93 yards (11.6 avg) and added one rush for a team long 13 yards.
 at Washington (11/24) Led Cowboys receivers with 10 receptions for
- 67 yards. Notched at least four receptions in 44 consecutive games, surpassing Michael Thomas for the longest such streak in NFL history. Has recorded 10-or-more receptions in 12 career games, surpassing Jason Witten for the most 10-catch games in franchise history. Tallied five receptions in the first quarter, a career-best for receptions in the opening quarter. vs. N.Y. Giants (11/28) Tallied two receptions for 39 yards, reaching
- 6,000 career receiving yards. Lamb is the fastest player in Cowboys history to reach 6,000 career receiving yards (78 games played).

15 Trey Lance, QB Games/Starts: 2024-2/0 Career-10/4

Att Last Game	Com	Yds	Pct	assing Yds/Att OT PLAY		Int	Lng	Sk/Yds	Rtng
2024 6 Career 108	4 60	21 818	66.7	3.5 7.6	0 5	1 4	10 76t	2/7 8/31	32.6 79.9
Att.	. Yds		g. L	g TD		Rec.	Re Yds	ceiving . Avg.	Lg TD
Last Game		3.	5 1	3 0 1 0 5 1					

at Cleveland (9/8), vs. New Orleans (9/15), vs. Baltimore (9/22), at N.Y. Giants (9/26), at Pittsburgh (10/6), vs. Detroit (10/13), at San Francisco (10/27) and at Atlanta (11/3) Inactive/Third Ouarterback

vs. Philadelphia (11/10) Saw action in his first NFL regular season game since 2022. Completed four-of-six passes for 21 yards and one interception in the fourth quarter.

vs. Houston (11/18) Did not play.

at Washington (11/24) Appeared in a goal-line series where he tallied one attempt for negative three yards in his 10th career game. vs. N.Y. Giants (11/28) Did not play.

90 DeMarcus Lawrence, DE Games/Starts: 2024-4/4 Career-141/123												
Last G	Solo ame	Tackles Asst	– Tot	Sks/ Yds Ve/Injure	Tkl/ Loss D - Foot	QB Prs	PBU	FF-	FR			
	4 r240	166	- 406	3.0(-20) 61.5(-483)	- ()	8 330	0 22	21	-0 -8			
	Interceptions Fumble Recover											
Caree	No. r2	Yds. 53	Avg. 26.5	Lg TD 40t 1	No. 8	Yds. 24	Avg. 3.0	Lg 19t	TD 1			

• Placed on Reserve/Injured with a foot injury on Oct. 1.

at Cleveland (9/8) Started his 120th game at defensive end where he registered three tackles, 2.0 sacks, one tackle for loss, five quarter-back pressures and a forced fumble. With his sack in the third quarter, Lawrence (59.5) passed Tony Tolbert (59.0) for 11th all-time on the Cowboys sack list.

DeMarcus Lawrence, cont.

- vs. New Orleans (9/15) Started at defensive end where he tallied three
- tackles and two quarterback pressures. vs. Baltimore (9/22) Notched five tackles to exceed 400 career tackles in his 140th career game at defensive end.
- at N.Y. Giants (9/26) Tallied two tackles, one sack and a quarterback pressure. Recorded his ninth career sack against Daniel Jones, his high-est sack total against any quarterback in his career. Part of a defen-sive line that halted the Giants running game to 1.08 yards-per-carry, the sixth lowest allowed rushing average in franchise history. Left the game in the third quarter with a foot injury.

55 Carl Lawson, DE Games/Starts: 2024-10/3 Career-84/34

Solo	Tackle Asst		Tot	Sks/ Yds	Tkl/ Loss	QB Prs	PBU	FF-FR
Last Game				1.0(-11)		6		
2024 3				5.0(-27)		20		
Career72	53	-	125	31.0(-201)	27(-150)	124	0	3-1

		Inte	rceptior	15		Fumble Recoveries				
	No.	Yds.	Ávg.	Lg	TD	No.	Yds.	Avg.	Lg	TD
Career		1	0	Ō	0	0				

Signed to the active roster on Oct. 9.

- vs. Baltimore (9/22) Elevated from the practice squad where he made his Cowboys début in a reserve role on the defensive line.
- at N.Y. Giants (9/26) Elevated from the practice squad where he registered three guarterback pressures and contributed on special teams. Part of a defensive line that halted the Giants running game to 1.08 yards-per-carry, the sixth-lowest allowed rushing average in franchise history.
- at Pittsburgh (10/6) Elevated from the practice squad for the third time where he registered his first half sack as a Cowboy and added one tackle and three quarterback pressures.
- vs. Detroit (10/13) Made his first start as a Cowboy where he registered two tackles and two guarterback pressures.
- at San Francisco (10/27) Notched his second start of the season and recorded three tackles and three quarterback pressures.
- at Atlanta (11/3) Started his third consecutive game where he recorded 2.0 sacks and a forced fumble. It marked his fifth career multi-sack game and his first since 2020 while playing for Cincinnati (at Philadelphia, 9/27)
- vs. Philadelphia (11/10) Saw action as a reserve with Micah Parsons back from injury where he notched a half sack and two quarterback pressures. Recorded a half sack in the first half to reach 30.0 career sacks. The last time he recorded a sack stat in consecutive games was 2022 while with the N.Y. Jets (at Denver, 10/23 and vs. New England, 10/30).
- vs. Houston (11/18) Contributed as a reserve defensive end where he recorded one pressure and played on special teams. at Washington (11/24) Played as a reserve defensive end and saw
- limited action on special teams.
- vs. N.Y. Giants (11/28) Saw action as a reserve defensive end where he notched 1.0 sack and a season-high six pressures while also contributing on special teams.

2 Jourdan Lewis CB

Games/Starts: 2024-11/8 Career-110/59										
Solo	Tackles Asst	– Tot	Sks/ Yds	Tkl/ Loss		PBU	FF-FR			
Last Game1 202427 Career277	22 ·	- 3 - 49 - 362	8.5(-46)	1(-2) 2(-3) 12(-23)) 1	4 40	1-1 5-9			
No.		erception Avg. L		No.	Fumble Yds.	Recove				
Last Game 2024 Career	140	15.6 6	6 0	1 9	0 87	0.0 10.9	0 0 63t 1			
	Specia	al Teams		-	Rus	hing				
So Career			Tot З	Att. 2		ivg. L 5.0 7	g TD 't O			
No. Career 2	Yds.	off Retur Avg. L 19.0 1								

- at Cleveland (9/8) Started his 100th career game at corner where he tallied six tackles.
- vs. New Orleans (9/15) Made two tackles and notched a pass breakup
- vs. Baltimore (9/22) Started at corner where he recorded two tackles. at N.Y. Giants (9/26) Registered six tackles, tying his season high and tallied pass breakup
- at Pittsburgh (10/6) Made a start at corner where he tallied one tackle, one pass breakup and a fumble recovery. vs. Detroit (10/13) Recorded four tackles.
- at San Francisco (10/27) Tallied his 55th career start where he notched six tackles
- at Atlanta (11/3) Recorded six tackles and one tackle for loss in his fifth start of the season.

Games/Starts: 2024-12/5

Tot

22

Tackles

8

_

Asst –

1 _

tor on special teams where he recorded one tackle.

Asst -

Solo

Solo

contributing on special teams.

while also contributing on special teams.

Last Game

2024.....14

Last Game

2024.....2

special teams

teams

NFL start.

- vs. Philadelphia (11/10) Logged six tackles. vs. Houston (11/18) Inactive/Injured Neck. at Washington (11/24) Registered seven tackles, one quarterback
- pressures, one pass breakup and a forced fumble. vs. N.Y. Giants (11/28) Played his 110th career game where he recorded three tackles and one tackle for loss.

35 Marist Liufau, LB

Sks/

Yds

Special Teams

at Cleveland (9/8) Made his NFL debut as a reserve linebacker where he

vs. New Orleans (9/15) Started his first career NFL game and regis-

vs. Baltimore (9/22) Recorded two tackles while also contributing on

at N.Y. Giants (9/26) Made his second NFL start where he tallied three

at Pittsburgh (10/6) Registered one tackle and added one pass break-

vs. Detroit (10/13) Notched two tackles in his third NFL start while also

at San Francisco (10/27) Recorded two tackles in his fourth career

at Atlanta (11/3) Tallied one quarterback pressure and one pass break-

up on defense while also contributing on special teams. vs. Philadelphia (11/10) Played as a reserve where he logged four

vs. Houston (11/18) Logged three tackles in his fifth NFL start. at Washington (11/24) Contributed as a reserve linebacker and also

tackles, one quarterback pressure and his first career fumble recovery

tackles and one tackle for loss while also making a tackle on special

notched one tackle and a guarterback pressure. Was also a contribu-

FF

Tot

3

tered four tackles while also seeing action on special teams.

Career-12/5

QB

Prs

5

BP

PBU

2

BFG

FF-FR

0-1

BXP

Tkl/

Loss

1(-3)

FR

		0 Ηι es/Star				ke,	RB er-28	/3		
		R	ushing				,	eiving	Lg	T
Last Game 2024 Career	3 9 15	4 23 42	1.3 2.6 2.8	2 6 9	0 0 1	10 13		10.5 9.5		(
Career		Yds.	off Retu Avg. 1 7.5	_g T						
Career			7.5	15						

9 -

14

Career5

Hunter Luepke, cont.

- at Cleveland (9/8) Was a contributor on offense, catching two passes for 18 yards and played special teams where he registered one tackle.
- vs. New Orleans (9/15) Saw action in a reserve role on offense and contributed on special teams. vs. Baltimore (9/22) Played in his 20th career game where he caught
- two passes for 41 yards, a career high, and recorded one special teams tackle.
- at N.Y. Giants (9/26) Recorded two carries for eight yards while also catching two passes for 14 yards and made three tackles on special teams.
- at Pittsburgh (10/6) Made his first career start where he tallied one reception for 18 yards and added two carries for six yards.
- vs. Detroit (10/13) Saw action on offense and special teams but did not record any statistics
- at San Francisco (10/27) Made his second career start where he had one attempt for zero yards and also made one special teams tackle.
- at Atlanta (11/3) Notched one rush for five yards and added two recep-
- tions for four yards while also making two tackles on special teams. vs. Philadelphía (11/10) Played as a reserve on offense while also contributing on special teams, making one tackle. vs. Houston (11/18) Inactive/Injured - Calf.
- at Washington (11/24) Made his third career start where he caught
- one pass for 10 yards and made one special teams tackle. vs. N.Y. Giants (11/28) Recorded three carries for four yards while also contributing on special teams.

70 Zack Martin, G Games/Starts: 2024-10/10 Career-162/162

- at Cleveland (9/8) Started the season opener at right guard and blocked for an offense that tallied 265 net yards and 102 yards on the ground.
- vs. New Orleans (9/15) Blocked for an offense that registered 353 net
- vs. Baltimore (9/22) Helped the offense log 412 net yards and 26 first downs in his 155th career game. Allowed Prescott to pass for 379 yards and two touchdowns.
- at N.Y. Giants (9/26) Assisted an offense that netted 293 yards and allowed Prescott to pass for 227 yards and two touchdowns. at Pittsburgh (10/6) Blocked for an offense that recorded a sea-son-high 445 net yards while adding 25 first downs and 109 yards on the ground.
- vs. Detroit (10/13) Helped the offense log 251 net yards and 53 yards on the ground.
- at San Francisco (10/27) Blocked for an offense that generated 292
- at Atlanta (11/3) Started his 160th game and assisted an offense that netted 378 total yards with a season high 137 yards on the ground.
- vs. Philadelphia (11/10) Blocked for an offense that recorded 146 net yards with 97 yards on the ground.
 vs. Houston (11/18) Helped the offense log 388 net yards with 79 yards on the ground and 24 first downs. Left the game in the fourth
- quarter with an ankle injury
- at Washington (11/24) and vs. N.Y. Giants (11/28) Inactive/Injured - Ankle/Shoulder.

81 Jonathan Mingo, WR Games/Starts: 2024-12/5 Career-27/19

	Re	ceiving				Rushing				
Rec.	Yds.	Avg.	Lg	TD	Att.	Yds.	Avg.	Lg	TD	
Last Game1	2	2.Ō	2	0			-	-		
2024 14	131	9.4	35	0	2		2.5	3	0	
Career57	549	9.6	40	0	2	5	2.5	3	0	
Special Teams										

Solo	Asst –	Tot	FR	BP	BFG	BXP
Career7	0 -	7				

- Acquired by Dallas in a trade with Carolina Nov. 5. **vs. Houston** (11/18) Made his Cowboys debut where he played on offense but did not record any statistics.
- at Washington (11/24) Recorded his first catch as a Cowboy, reeling in one reception for eight yards. vs. N.Y. Giants (11/28) Caught one pass for two yards.

24 Israel Mukuamu, S Career-45/3 Games/Starts: 2024-12/0

Solo Last Game2	Tackles Asst – 2 –	Tot 4		ks/ ds	Tkl/ Loss	QB Prs	PBU	FF-FR	
2024 5 Career 22	2 – 5 – 9 –	10 31				2 3	1 3	0-1	
No.	Intero Yds.	ception Avg.	ıs Lg	TD	F No.	umble F Yds.	lecover Avg.		
Last Game1 20241 Career2	5 5	5.0 2.0	5 5	0 0	1	-3	-3.0	-3 0	
Special Teams									
So Last Game 2024 Career		t – –	Tot 2 5	FF	FR	BP	BFG	BXP	

at Cleveland (9/8) Saw action in the season opener and served as a reserve safety while contributing on special teams.

vs. New Orleans (9/15) Played in his 35th career game where he vs. New Orleans (9/13) Flayed in his Savit career game where he predominately played special teams and saw limited action at safety.
 vs. Baltimore (9/22) Contributed on special teams.
 at N.Y. Giants (9/26) Registered one tackle on special teams.
 at Pittsburgh (10/6) Primarily played on special teams.
 vs. Detroit (10/13) Made one special teams tackle.
 vt. Savita S

- at San Francisco (10/27) Contributed on special teams and also served as a reserve on defense where he made one tackle and notched a quarterback pressure in his 40th career game.
- at Atlanta (11/3) Served as a reserve for the defense, recording one pressure, while also contributing on special teams.
- vs. Philadelphia (11/10) Saw action as a reserve on defense, logging
- one tackle, while also contributing on special teams. vs. Houston (11/18) Played as a reserve on defense and made four
- tackles while also seeing action on special teams. at Washington (11/24) Sealed the Cowboys victory with a game clinching interception at the end of the fourth quarter. It marked his second career interception and first since 2022 against Houston (12/22). Also tallied one tackle and one pass breakup while also contributing on special teams.
- vs. N.Y. Giants (11/28) Tallied a season-high four tackles stepping in at corner when Josh Butler left the game with a knee injury. Also contributed on special teams.

97 Osa O Games/Starts: 202				
Tackles	Ske/	Tkl/	0B	

	Tack	les		Sks/	Tkl/	QB		
Sol	o Ass	t –	Tot	Yds	Loss	Prs	PBU	FF-FR
Last Game	2 2	-	4	1.0(-6)		4		
202417	′ 16	-	33	3.0(-16)	2(-4)	35	1	
Career85	5 75	-	160	12.0(-81)	17(-48)	99	1	1-0

- at Cleveland (9/8) Started at defensive tackle where he registered three tackles and three guarterback pressures. Earned his 130th career tackle.
- vs. New Orleans (9/15) Made a start at defensive tackle and recorded two tackles, one tackle for loss, a quarterback pressure and his first career pass breakup
- vs. Baltimore (9/22) Registered three tackles and two quarterback pressures
- at N.Y. Giants (9/26) Made his 50th start where he tallied four tackles and four quarterback pressures. Part of a defensive line that halted the Giants running game to 1.08 yards-per-carry, the sixth-lowest allowed rushing average in franchise history.
- at Pittsburgh (10/6) Recorded one tackle, a half sack and three quarterback pressures
- vs. Detroit (10/13) Notched four tackles and added two guarterback pressures
- at San Francisco (10/27) Tallied two tackles and one pressure.
- at Atlanta (11/3) Registered three tackles and added three quarterback pressures
- vs. Philadelphia (11/10) Logged one tackle, a half sack and four quarterback pressures.

Osa Odighizuwa, cont.

vs. Houston (11/18) Recorded one tackle, one sack and three pressures

at Washington (11/24) Notched four tackles, one tackle for loss and a season-high five quarterback pressures.
 vs. N.Y. Giants (11/28) Tallied four tackles, one sack and four quarterback

terback pressures.

27 Amani Oruwariye, CB Games/Starts: 2024-4/2-IR Career-57/38

Solo Last Game	Tackle Asst	– To		Sks/ Yds /injure	Tkl/ Loss D - Back	QB Prs	PBU	FF	-FR
2024 16 Career 157	4 34	- 2 - 19		0.0(0)	1(-1) 5(-12)	0	3 27	(0-2
No. Last Game	Int Yds.	tercepti Avg.		TD	No.	Fumble Yds.	Recove Avg.	ries Lg	TD
2024 1 Career 10	0 73	0.0 8.1	0 50	0 0	2	0	0.0	0	0
So Career	olo A	ial Tean Isst – 0 –	ns Tot 2	t					

Career2 0 -

- Signed to the active roster from the practice squad on Oct. 26.
- Placed on Reserve/Injured with a back injury on Oct. 30.
- at N.Y. Giants (9/26) Elevated from the practice squad where he made his Cowboys debut, finishing with three tackles, one tackle for loss, two pass breakups and a game-clinching interception. Tallied his 10th career interception and first since the 2021 season finale with Detroit.
- at Pittsburgh (10/6) Elevated from the practice squad were he made his first start for the Cowboys and recorded four tackles while playing every defensive snap. vs. Detroit (10/13) Elevated from the practice squad for the third time
- this season where he started at corner and registered five tackles and a pass breakup.
- at San Francisco (10/27) Recorded eight tackles, a season-high, before leaving the game with a back injury.

13 DeMarvion Overshown, LB Games/Starts: 2024-12/11 Career-12/11										
Tackles Sks/ Tkl/ QB Solo Asst – Tot Yds Loss Prs PBU FF-FR Last Game 6 4 – 10 1 0-1 2024										
No. Last Game1 20241 Career1	Yds. A 23 23 23 23	eption vg. L 3.0 23 3.0 23 3.0 23	g TD Bt 1 Bt 1	No. 1 1 1	Fumble Yds. 0 0 0	Recoveri Avg. 0.0 0.0 0.0 0.0	es Lg TD 0 0 0 0 0 0			
Special Teams Solo Asst – Tot FF FR BP BFG BXP Last Game 2 2 - 4 Gareer 2 2 - 4										

- at Cleveland (9/8) Made his NFL debut and first career start at linebacker. Recorded nine tackles, one sack and a guarterback pressure while also notching two special teams tackles. The last Cowboys player to record a sack in his NFL debut was Charles Tapper in 2017 against the N.Y. Giants (9/10).
- vs. New Orleans (9/15) Played in a reserve role at linebacker where he registered five tackles.
- vs. Baltimore (9/22) Made his second start at linebacker where he tallied six tackles and saw some action on special teams.
- at N.Y. Giants (9/26) Tallied nine tackles and one pass breakup while
- also making one special teams tackle. at Pittsburgh (10/6) Registered nine tackles, two pressures and a pass breakup while also adding a special teams tackle. vs. Detroit (10/13) Recorded five tackles, one quarterback pressure and his first carger forced firmula
- and his first career forced fumble.

- at San Francisco (10/27) Made eight tackles and also added one sack and a quarterback pressure.
- at Atlanta (11/3) Tallied seven tackles, three tackles for loss and one quarterback pressure.
- vs. Philadelphia (11/10) Registered a career-high 10 tackles, 2.0 sacks and two quarterback pressures before leaving in the middle of the third quarter due to a knee injury. Tallied a career-high 2.0 sacks in the first half against Philadelphia, his first career multi-sack game. He is the 12th Cowboys player since 1982 with a 2.0-sack game in his first nine career contests. The last was Sam Williams in 2022 (vs. Detroit 10/23).
- vs. Houston (11/18) Tallied six tackles and two quarterback pressures.
 at Washington (11/24) Logged four tackles, one sack and three quarterback pressures. Boasts 5.0 sacks on the season, the second-most sacks in the first 11 career games since 1982, trailing only Micah Parsons (8.0 sacks)
- vs. N.Y. Giants (11/28) Tied the team lead with 10 tackles while also adding a pick-six, one pass breakup and a fumble recovery. Picked off Drew Lock in the second quarter and returned it 23 yards for a touchdown, his first career interception and touchdown. The touchdown was Dallas' first defensive score since DaRon Bland's Thanksgiving pick-six against Washington last season (11/23). Became the first Cowboys player since Roy Williams (12/2/02 at Was) to record a pick-six and a fumble recovery in the same game, and the fifth Cowboy to ever achieve the feat, joining Deion Sanders (9/21/98 at NYG), Kevin Smith (12/18/93 at NYJ) and Jim Jeffcoat (11/2/87 vs NYG). He is only the second player in NFL history to register both a pick-six and a fumble recovery on Thanksgiving Day, joining Charles Woodson (11/26/09 at Det).

11 Micah Parsons, DE Games/Starts: 2024-8/8 Career-58/58											
Solo	Tackles Asst –	Tot	Sks/ Yds	Tkl/ Loss	QB Prs	PBU	FF-FR				
Last Game0 202413 Career126	15 -	28	1.5(-14) 6.5(-46) 47.0(-371)	1(-4) 25(-66)	5 42 244	1 9	1-0 8-4				
Internet internet internet											

	Interceptions					Fumble Recoveries					
	No.					No.	Yds.	Avg.	Lg	TD	
Career			-	-		3	36	12.Ō	3ēt	1	

- at Cleveland (9/8) Recorded three tackles, one sack. 11 pressures and one pass breakup. With his sack, has recorded 4.0 career sacks in season openers. Tallied at least 1.0 sack in three consecutive season openers.
- vs. New Orleans (9/15) Notched four tackles and three pressures.
 vs. Baltimore (9/22) Registered seven tackles, a season high, and three quarterback pressures.
- at N.Y. Giants (9/26) Tallied four tackles, one tackle for loss and four quarterback pressures. Part of a defensive line that halted the Giants running game to 1.08 yards-per-carry, the sixth-lowest allowed rushing
- average in franchise history.
 at Pittsburgh (10/6), vs. Detroit (10/13), at San Francisco (10/27) and at Atlanta (11/3) Inactive/Injured Foot.
 vs. Philadelphia (11/10) Logged 2.0 sacks, five quarterback pressures and a forced fumble. Recorded his 14th career multi-sack game, tied for the fourth most multi-sack game, the fourth most multi-sack game through a players first 54. tied for the fourth-most multi-sack games through a players first 54 career games in NFL history, trailing only Reggie White (21 games), Aldon Smith (17) and Richard Dent (15). Marked his first game with at least 2.0 sacks since a 2.5-sack performance in 2023 at Carolina (11/19)
- vs. Houston (11/18) Notched two tackles and seven pressures. at Washington (11/24) Recorded six tackles, 2.0 sacks and four pressures. Tallied his 15th career multi-sack game, which surpassed Randy White for the fourth-most multi-sack games by a Cowboy since 1982, trailing DeMarcus Ware (28 games), Jim Jeffcoat (19) and Greg Ellis (19).
- vs. N.Y. Giants (11/28) Registered 1.5 sacks against the Giants, his third multi-sack game in his last four contests. He leads Dallas with 6.5 sacks this season. Recorded at least 1.0 sacks in each of his first four Thanksgiving games, becoming the fifth Cowboys player since 1982 with a sack in four consecutive Thanksgiving appearances, join-ing Greg Ellis (2004-08), Ed "Too Tall" Jones (1982-85), Tony Tolbert (1990-93) and Randy White (1982-85). Tallied his 16th career game with at least 1.5 sacks surpassing Andre Tippett for the fifth-most multi-sack games in the first four seasons of a career.

4 Dak Prescott, QB Games/Starts: 2024-8/8-IR Career-122/122

Att Last Game	Com	Yds Reser	Pct \			Sk/Yds	Rt	ng
2024 286 Career 4,159								
Att Last Game		Rushir Is. Avg	g. Lg		Rec.	eceiving ls. Avg.	Lg	TD

29 1 11 11.0 11t 1

• Had season ending surgery on his hamstring and placed on Reserve/ Injured on Nov. 18

- at Cleveland (9/8) Opened the season 19-of-32 (59.4) for 179 yards with one touchdown and no interceptions after signing a four-year ex-tension prior to kickoff. Added one rush for three yards and a first down. Won back-to-back season openers for Dallas for the first time since 2012-2013
- vs. New Orleans (9/15) Completed 27-of-39 passes (69.2) for 293 vards, one touchdown and two interceptions while also adding two
- rushes for 12 yards. vs. Baltimore (9/22) Completed 28-of-53 passes for 379 yards and two touchdowns while adding a rushing touchdown. Achieved his 27th career 300-yard passing game, second in franchise history behind Tony Romo (46 games). Surpassed 30,000 career passing yards to become the ninth quarterback in NFL history to reach the mark in his first 117 career games. Recorded his 21st career game with a rushing touchdown and a passing touchdown in the same game, most in franchise history and second-most among NFL quarterbacks since 2016 (Josh Allen, 37 games). With his two rushes, Prescott (412) passed Roger Staubach (410) for the most rush attempts by a quarterback in
- franchise history. at N.Y. Giants (9/26) Went 22-of-27 (81.5%) for 221 yards and two touchdowns while recording a 125.5 passer rating, his highest in a game since the 2023 Thanksgiving matchup against Washington (142.1). This marked his 62nd career game with a 100.0 passer rating, second in franchise history behind Tony Romo (67 games). Won 13 consecutive starts against the New York Giants, becoming the fourth guarterback in NFL history to register 13 consecutive wins against an opponent. With his two passing touchdowns, has thrown 29 career touchdowns against the Giants, the most against any opponent in his career.
- at Pittsburgh (10/6) Completed 29-of-42 pass attempts (69.0%) for 352 yards with two touchdowns and two interceptions. Led a 15-play, 70-yard game-winning drive to seal the Cowboys victory. Notched his 23rd career game-winning drive, fifth among NFL quarterbacks since he was drafted in 2016. Tallied his second 300-yard passing game of the career beaution and four guarderbacks the here multiple 200 the season, becoming one-of-four quarterbacks to have multiple 300-yard passing games in 2024. Improved his career record in primetime yard passing games in 2024. Improved his career record in primetime games to 26-11 (.703) and is one-of-four quarterbacks with a winning percentage of .700-or-higher in primetime starts since 1970 (minimum 25 starts), joining Steve Young (.767, 23-7), Joe Montana (.733, 22-8) and Peyton Manning (.723 47-18).
 vs Detroit (10/13) Went 17-of-33 (51.5%) for 178 yards with two interpreting in in 120 parts and peyton starts are made while also adding one rule for
- terceptions in his 120th career game while also adding one rush for one yard.
- at San Francisco (10/27) Completed 25-of-38 pass attempts for 243
- yards with two touchdowns and two interceptions. at Atlanta (11/3) Finished 18-of-24 (75.0%) for 133 yards and a touch-down while rushing three times for a season-high 30 yards. Prescott's 22-yard run in the second quarter tied the fifth-longest of his career and the longest since a 22-yard rush in 2023 at Miami (12/24). He fin-ished with a 101.6 passer rating, his 63rd career game with a 100.0 rating-or-better, second in team history behind Tony Romo (67 games). Left the game in the fourth quarter with a hamstring injury. **vs. Philadelphia (11/10)** Inactive/Injured - Hamstring.

76 Asim Richards, T Games/Starts: 2024-11/1 Career-1

Career-19/1

- Placed on Reserve/Injured with a high-ankle sprain on Nov. 27.
- at Cleveland (9/8) Served in a reserve role on the offensive line contributing mostly on special teams. vs. New Orleans (9/15) Saw limited action on special teams in his 10th
- career game
- vs. Baltimore (9/22) Contributed in a limited capacity on special teams.

- at N.Y. Giants (9/26) Saw minimal action on special teams. at Pittsburgh (10/6) Contributed on special teams. vs Detroit (10/13) Relieved Tyler Smith at left tackle a few minutes into the fourth quarter when Cooper Rush entered the game.
- at San Francisco (10/27) Saw limited action on special teams. at Atlanta (11/3) Played on special teams and saw limited action as a reserve tackle
- vs. Philadelphia (11/10) Made his first NFL start at left tackle in place of an injured Tyler Guyton where he blocked for an offense that recorded 146 net yards with 97 yards on the ground.
- vs. Houston (11/18) Stepped in when Tyler Guyton left the game with a shoulder injury early in the fourth quarter and also contributed on special teams.
- at Washington (11/24) Stepped in for Tyler Guyton on 22 snaps in the second half where he helped block for an offense that amassed 332 net yards with 91 yards on the ground and 19 first downs.

10 Cooper Rush, QB Games/Starts: 2024-8/4 Career-34/10

Passing											
Att	Com	Yds	Pct	Yds/Att	TD	Int	Lng	Sk/Yds	Rtng		
Last Game36	21	195	58.3	5.4	1	0	36	0/0	82.5		
2024 185	112	1,008	60.5	5.5	5	2	64t	7/50	79.7		
Career421	255	2,627	60.6	6.2	13	7	73t	18/126	81.9		
Att	. Ye	Rush ds. A	۰.	.g TD		Rec.	Rec Yds.	eiving Avg. L	g TD		

2024 16				0	
Career 48	16	0.3	15	0	
at Cleveland (9/8) Ente	red th	e gan	ne in th	ne fourth quarter on the final

4 0

- possession and took a knee to secure the Cowboys victory. vs. New Orleans (9/15) Came into the game late in the fourth quarter on the Cowboys last possession where he completed one pass for six yards
- vs. Baltimore (9/22), at N.Y. Giants (9/26) and at Pittsburgh (10/6) Did not play.
- vs Detroit (10/13) Entered the game early in the fourth quarter where he completed 8-of-11 passes for 46 yards and an interception while also adding one rush for two yards. at San Francisco (10/27) Did not play.

0

0.0

Last Game5

- at Atlanta (11/3) Came in for Dak Prescott (hamstring) in the fourth at Adama (11/3) Calle in for Dak Prescott (namstring) in the fourth quarter and completed 13-of-25 passes (52.0) and one touchdown while also adding one rush for four yards in his 30th career game.
 vs. Philadelphia (11/10) Started his first NFL game since 2022 where he completed 13-of-23 passes for 45 yards and no interceptions.
 vs. Houston (11/18) Made his second consecutive start where he set career bacts in passing yards (254) and pass attempts (55) while also
- career-bests in passing yards (354) and pass attempts (55) while also throwing one touchdown and one interception. His 64-yard touchdown to KaVontae Turpin was the second-longest completion of his career, trailing only a 73-yard touchdown throw to Cedrick Wilson in 2021 at Minnesota (10/31)
- at Washington (11/24) Completed 24-of-32 passes for 247 yards and two touchdowns while also recording a career-high 117.6 passer rating (min. of 10 pass attempts). Tallied a career-high 75.0% comple-tion percentage (min. 10 attempts). Rush now has 13 career passing touchdowns, passing Jason Garrett for 15th in Cowboys history. vs. N.Y. Giants (11/28) Made his 10th career start where he com-pleted 21-of-36 passes for 195 yards and one touchdown with no
- interceptions.

86 Luke Schoonmaker, TE Games/Starts: 2024-12/4 Career-29/3											
Last Game. 2024 Career	22	Re Yds. 33 200 265	eceiving Avg. 6.6 9.1 8.8	Lg 24	TD 0 1 3						
Last Game 2024 Career		lo As	cial Tea i st – 0 – 0 –		FF	FR	BP	BFG	BXP		

at Cleveland (9/8) Played on offense and contributed on special teams in the season opener.

Luke Schoonmaker, cont.

- vs. New Orleans (9/15) Made his first NFL start at tight end and tallied six receptions for 43 yards both career highs. Also saw limited action on special teams
- vs. Baltimore (9/22) Saw action in his 20th career game at tight end, notching one reception for five yards, while also contributing on special teams
- at N.Y. Giants (9/26) Contributed as a reserve tight end and saw action on special teams
- at Pittsburgh (10/6) Played as a reserve where he caught one pass for eight yards and saw action on special teams.
- vs. Detroit (10/13) Saw action as a reserve tight end and also contributed on special teams

- at San Francisco (10/27) Contributed on special teams. at Atlanta (11/3) Played on special teams. vs. Philadelphia (11/10) Made his second career start and also contributed on special teams.

vs. Houston (11/18) Tied a career-best six receptions for a career-high 56 yards.

- at Washington (11/24) Made his third career start where he caught three passes for 55 yards and one touchdown while also making one special teams tackle
- vs. N.Y. Giants (11/28) Led the team in receptions (five) for 33 yards in his second consecutive start at tight end.

44 Trent Sieg, LS Games/Starts: 2024-12/0 Career-109/0

Special Teams											
	Solo	Asst	-	Tot	FF	FR	BP	BFG	BXP		
Last Game											
2024	2	1	_	3							
Career	5	4	-	9							

- at Cleveland (9/8) Contributed clean snaps on six punts, four field goals and three extra points while also making two special teams tackles
- vs. New Orleans (9/15) Added clean snaps on four field goals, one PAT and one punt
- vs. Baltimore (9/22) Tallied clean snaps in his 100th career game on
- four punts, two field goals and one extra point. at N.Y. Giants (9/26) Contributed clean snaps on three field goals, three punts and two extra points.
- at Pittsburgh (10/6) Snapped on three field goals, two extra points and one punt.
- vs. Detroit (10/13) Added clean snaps on three field goals and two punts.
- at San Francisco (10/27) Contributed cleans snaps on four punts, three extra points and one field goal.
- at Atlanta (11/3) Tallied clean snaps on three punts, two field goals, one extra point in his 105th career game.
- vs. Philadelphia (11/10) Snapped for six punts and two field goals. vs. Houston (11/18) Added clean snaps for two punts, two field goals and one extra point
- at Washington (11/24) Contributed snaps on six punts, four field goals and two extra points. vs. N.Y. Giants (11/28) Tallied clean snaps on five punts, two field
- goals and three PATs.

58 Mazi Smith, DT Games/Starts: 2024-12/12 Career-29/15 Tackles Sks/ Tkl/ 0B

Solo	Asst –	Tot	Yds	Loss	Prs	PBU	FF-FR
Last Game0	2 -	2	0.5(-4)				
2024 17	16 –	29	0.5(-4)	3(-5)	4		
Career25	22 -	47	1.5(-13)	5(-10)	9		

- at Cleveland (9/8) Started at defensive tackle where he contributed to a defense who allowed 54 total yards and just one first down in the first half, its lowest since 2023 against the N.Y. Giants (11/12; 27 yards).
- vs. New Orleans (9/15) Made his fifth career start at defensive tackle where he registered one stop.
- vs. Baltimore (9/22) Played in his 20th career game where he tallied three tackles.
- at N.Y. Giants (9/26) Registered four tackles while also adding one tackle for loss and a quarterback pressure. Part of a defensive line that halted the Giants running game to 1.08 yards-per-carry, the sixth-lowest allowed rushing average in franchise history.

- at Pittsburgh (10/6) Tallied four tackles. vs. Detroit (10/13) Recorded three tackles.
- at San Francisco (10/27) Made three tackles and added a quarterback pressure
- at Atlanta (11/3) Started on the defensive line in his 25th career game. vs. Philadelphia (11/10) Logged four tackles, one tackle for loss and a quarterback pressure.
- vs. Houston (11/18) Registered a season-high five tackles. at Washington (11/24) Tallied four tackles, one tackle for loss and a quarterback pressure
- vs. N.Y. Giants (11/28) Recorded two tackles and a half sack.

73 Tyler Smith, G Games/Starts: 2024-11/11 Caree

Career-42/42

- at Cleveland (9/8) Started at left guard and blocked for an offense that tallied 265 net yards and 102 yards on the ground.
- vs. New Orleans (9/15) Blocked for an offense that registered 353 net
- yards with 68 on the ground. vs. Baltimore (9/22) Helped the offense log 412 net yards and 26 first downs. Allowed Prescott to pass for 379 yards and two touchdowns.
- at N.Y. Giants (9/26) Assisted an offense that netted 293 yards and allowed Prescott to pass for 227 yards and two touchdowns. at Pittsburgh (10/6) Started at left guard but then shifted to left tackle
- when Tyler Guyton left the game with a knee injury in the second guar-when Tyter Guyton left the game with a knee injury in the second quarter and blocked for an offense that recorded a season-high 445 net yards while adding 25 first downs and 109 yards on the ground.
 vs. Detroit (10/13) Started at left tackle in place of Tyler Guyton and helped the offense log 251 net yards and 53 yards on the ground.
 at San Francisco (10/27) Blocked for an offense that generated 292 net yards with 56 yards on the ground and threat to updowing.

- net yards with 56 yards on the ground and three touchdowns. at Atlanta (11/3) Assisted an offense that netted 378 total yards with a season high 137 yards on the ground. vs. Philadelphia (11/10) Blocked for an offense that recorded 146 net
- vs. Houston (11/18) Helped the offense log 388 net yards with 79 yards on the ground.
 vs. Houston (11/18) Helped the offense log 388 net yards with 79 yards on the ground and 24 first downs.
 at Washington (11/24) Inactive/Injured Ankle/Knee.
- vs. N.Y. Giants (11/28) Assisted an offense that recorded 317 yards with 122 yards on the ground and allowed Cooper Rush to pass for 195 yards and one touchdown without being sacked.

		89 Brevyn Spann-Ford, TE Games/Starts: 2024-12/0 Career-12/0												
	Last Game	Rec.	Ro Yds.	eceiving Avg.	Lg	TD								
	2024	8	86	10.8	18	0								
;		Sol		cial Team st –	ıs Tot	FF	FR	BP	BFG	BXP				
5	Last Game 2024	1		0 – 0 –	1									

- at Cleveland (9/8) Made his NFL debut at tight end where he served as a blocker and played on special teams.
- vs. New Orleans (9/15) Contributed on offense at tight end and saw limited action on special teams. vs. Baltimore (9/22) Saw limited action on offense and special teams.
- at N.Y. Giants (9/26) Assisted on offense and special teams in a lim-
- at Pittsburgh (10/6) Recorded his first career receptions as a Cowboy,
- also contributed on special teams.
- fense and also saw action on special teams.
- special teams.
- vs. Philadelphia (11/10) Saw action as a reserve and also contributed on special teams
- vs. Houston (11/18) Reeled in a career-best four receptions for a career-high 42 yards and four first downs.
 at Washington (11/24) Caught two passes for 24 yards as a reserve
- tight end.
- vs. N.Y. Giants (11/28) Played as a reserve on offense while also contributing on special teams where he made one tackle.

ited capacity

- reeling in two receptions for 20 yards. vs. Detroit (10/13) Saw action on offense as a reserve tight end and
- at San Francisco (10/27) Contributed as a reserve tight end on of-
- at Atlanta (11/3) Played as a reserve tight end and also saw action on

78 Terence Steele, T Games/Starts: 2024-12/12 Career-7 Career-74/68

- at Cleveland (9/8) Started the season opener at right tackle and blocked for an offense that tallied 265 net yards and 102 yards on the ground.
- vs. New Orleans (9/15) Blocked for an offense that registered 353 net yards with 68 on the ground.
 vs. Baltimore (9/22) Helped the offense log 412 net yards and 26 first downs in his 65th career game. Allowed Prescott to pass for 379 yards and two touchdowns.
- at N.Y. Giants (9/26) Assisted an offense that netted 293 yards and
- allowed Prescott to pass for 227 yards and two touchdowns. at Pittsburgh (10/6) Blocked for an offense that recorded a season high 445 net yards while adding 25 first downs and 109 yards on the ground.
- vs. Detroit (10/13) Helped the offense log 251 net yards and 53 yards on the ground.
- at San Francisco (10/27) Blocked for an offense that generated 292 net yards with 56 yards on the ground and three touchdowns.
- at Atlanta (11/3) Assisted an offense that netted 378 total yards with a
- at Adama (11/3) Assisted an other set that netted 378 other yards with a season high 137 yards on the ground in his 70th career game.
 vs. Philadelphia (11/10) Blocked for an offense that recorded 146 net yards with 97 yards on the ground.
 vs. Houston (11/18) Helped the offense log 388 net yards with 79 yards on the ground and 24 first downs.
- at Washington (11/24) Blocked for an offense that amassed 332 net yards with 91 yards on the ground and 19 first downs. vs. N.Y. Giants (11/28) Assisted an offense that recorded 317 yards
- with 122 yards on the ground and allowed Cooper Rush to pass for 195 yards and one touchdown without being sacked.

81 John Stephens, TE Games/Starts: 2024-0/0-IR

Career-0/0

Receiving Rec. Yds. Avg. Lg TD Last Game...... RESERVE/INJURED - Knee 2024..... Career

- Tore the ACL in his left knee during practice and was placed on Reserve/
- Injured for the rest of the season on Oct. 26. at Cleveland (9/8), vs. New Orleans (9/15), vs. Baltimore (9/22) Inactive/Injured Hamstring.
- at N.Y. Giants (9/26), at Pittsburgh (10/6) and vs. Detroit (10/13) Inactive.

30 Juanyeh Thomas, S Games/Starts: 2024-11/0 Career-27/1 Tackles Tkl/ 0B Sks/ PRII FF-FR Solo Asst – Tot Yds Loss Prs Last Game 2 6 **2024**......4 _ Career17 8 25 1 5 **Special Teams**

So	lo	Asst	_	Tot	FF	FR	BP	BFG	BXP	
Last Game										
2024	5	3	_	8	1					
Career	6	5	_	11	1			1		
		Dunt D	otu		Kickoff Poturne					

	Punt Returns							Kickoff Returns				
No.	Yds.	Avg.	FC	Lq	TD	No.	Yds.	Avg.	Lg	TD		
Last Game 2024 Career		Ū		Ū		7 7	187 187	26.7 26.7		0 0		

- at Cleveland (9/8) Saw action in the season opener on defense where he made one tackle and predominately played special teams. vs. New Orleans (9/15) Registered his first stats as a returner, re-turning four kickoffs for 86 yards (21.5 avg) while also seeing limited
- vs. Baltimore (9/22) Fielded two kickoff returns for 58 yards (29.0 avg), while also registering two special teams tackles.
 at N.Y. Giants (9/26) Contributed on special teams, making one tackle
- and forcing a fumble in his 20th career game.

- at Pittsburgh (10/6) Primarily played on special teams and made two tackles.
- vs. Detroit (10/13) Contributed on special teams and saw limited action on defense.
- at San Francisco (10/27) Played on special teams, making two tackles and saw limited snaps on defense.
- at Atlanta (11/3) Saw action on special teams before leaving the game in the fourth guarter after he was evaluated for a concussion after a kickoff.
- vs. Philadelphia (11/10) Inactive/Injured Concussion. vs. Houston (11/18) Recorded two defensive tackles and a pass breakup while also contributing on special teams. at Washington (11/24) Tallied three tackles and one special teams
- tackle while also returning an onside kick in the fourth quarter for a 43-yard touchdown. Marked his first career kick return for a touchdown. The last Cowboys player to return an onside kick for a touchdown was CeeDee Lamb in 2020 (vs. SF, 12/20).
- vs. N.Y. Giants (11/28) Saw action as a reserve on defense and con-tributed on special teams before suffering a knee injury early in the second quarter.

18 Jalen Tolbert, WR

Games/Starts: 2024-12/12 Career-37/19

	Receiving								
R	lec.	Yds.	Avg.	Lg	TD				
Last Game	2	41	20.5	36	0				
2024	39	451	11.6	48	4				
Career	63	731	11.6	48	6				

Career

	:	Special [·]	Teams				
Solo	Asst –	Tot	FF	FR	BP	BFG	BXP
2	0 -	2					

- at Cleveland (9/8) Started at wide receiver where he caught one pass for 12 yards.
- vs. New Orleans (9/15) Made a start at receiver where he tallied six receptions for 82 yards. vs. Baltimore (9/22) Reeled in three receptions for 42 yards and his
- first touchdown of the season on his 10th career start while also contributing on special teams.
- at N.Y. Giants (9/26) Caught three passes for 24 yards. at Pittsburgh (10/6) Led all Cowboys receivers with seven receptions for 87 yards, both career-highs, in his 30th career game. Also reeled in a career-long 48-yard reception in the second quarter along with the game-winning touchdown. The touchdown pass with 20 seconds left was the fourth-latest go ahead score in team history (2015 Romo to Witten, :07, NYG, 1967 Reeves to Meredith, 10:, Was., 2007 Romo to Witten, :18, Det.) Four of his seven receptions resulted in a first down, a career-high
- vs. Detroit (10/13) Reeled in four receptions for 43 vards and two first downs
- at San Francisco (10/27) Caught three passes for 44 yards. at Atlanta (11/3) Recorded three receptions for 19 yards and one touchdown

- vs. Philadelphia (11/10) Logged three receptions for14 yards. vs. Houston (11/18) Tallied two catches for 21 yards. at Washington (11/24) Caught two passes for 22 yards and a touchdown
- vs. N.Y. Giants (11/28) Recorded two catches for 41 yards.

		VON arts: 2				_ ·	WR eer-45				
Rec. Last Game4 202425 Career38	F Yds. 53 328 464	Receivin Avg 13.3 13.1 12.2	. Lg 30 64) At	0 2 5	Att. 1 6 20	Ru Yds. 2 16 143	shing Avg. 2.0 2.7 7.2	Lg 2 11 46	TD 0 0	
	Pu	ınt Retu	rns				Kickoff Returns				
No. Last Game2 2024 12 Career	Yds. -3 141 523	Avg. -1.5 11.8 10.1		Lg 0 60t 60t	TD 0 1	No. 0 21 52	Yds. 0 762 1,562	Avg. 0.0 36.3 30.0	Lg 0 99t 99t	TD 0 1	
So Career	lo A	sst – 0 –	Specia Tot		ms FF	FR	BP	BFG	E	BXP	

KaVontae Turpin, cont.

- at Cleveland (9/8) Saw action on offense but predominately served as the teams KR/PR on special teams. Returned one kickoff for 34 yards and returned five punts for 96 yards and a touchdown. His 60yard punt return for a touchdown was the first touchdown return of his career and the longest punt return of his career. It was Dallas' first punt return for a touchdown since 2017, when Ryan Switzer had an 83-yard touchdown return against Washington (11/30). The last time Dallas had a punt return for a touchdown in the season opener was in 1992 when Kelvin Martin returned a punt for a touchdown against Washington (9/7). Turpin became the fourth player in Cowboys history to record a punt return touchdown, a rushing touchdown and a receiving touchdown with the team. Only Bob Hayes, Kevin Williams and Wane McGarity have accomplished all three. vs. New Orleans (9/15) Played in his 35th career game where he
- primarily served as the teams returner, tallying one kickoff return for 35 yards. Also caught two passes for four yards and registered one carry for two yards.
- vs. Baltimore (9/22) Tallied career-highs in receptions (three) and receiving yards (51) while recording his fourth career touchdown reception, first of the season.
- at N.Y. Giants (9/26) Served as the team's primary returner on where he fair caught one punt and was a reserve receiver. at Pittsburgh (10/6) Reeled in a career-best four receptions for 50
- yards, the second-most of his career. Added one kickoff return for 38 vards
- vs. Detroit (10/13) Made his first career start and caught four passes for 24 yards and added one rush attempt for six yards. Returned four kicks for 194 yards, the sixth-most kick return yards in a game in fran-chise history. The last Cowboys player with more kickoff return yards was Felix Jones in 2008 (247; vs. Phi 9/15). Returned a career-long 79-yard kick. His previous career-long kick return was 63 yards twice - 2023 against the LA Rams (10/29) and 2022 at Philadelphia (10/16). Averaged 48.5 yards-per-return on kickoffs, the highest kickoff return
- average in franchise history (min. three kick returns). at San Francisco (10/27) Caught one pass for 16 yards and tallied one rush for 11 yards on offense while adding one punt return for 13 yards and five kickoff returns for 115 yards on special teams.
- at Atlanta (11/3) Recorded three receptions for 36 yards while also notching three punt returns for 37 yards and one kick return for 28 yards on special teams
- vs. Philadelphia (11/10) Served as the team's returner, returning two
- kickoffs for 83 yards. vs. Houston (11/18) Reeled in three receptions for a career-high 86 receiving yards. Caught a career-long 64-yard touchdown in the second quarter. His previous long was 34 yards against Washington. Also added two kick returns for 56 yards. at Washington (11/24) Returned a 99-yard kickoff for a touchdown
- in the fourth quarter, his first career kickoff return touchdown. He is the second player in franchise history to record a rushing touchdown, receiving touchdown, punt return touchdown and kickoff return touchdown in a career, joining Kevin Williams. Turpin's 99-yard kick return for a touchdown was the team's first since Tony Pollard had a 100-yard kickoff return score in 2021 against Las Vegas (11/25) on Thanksgiv-
- ing Day. vs. N.Y. Giants (11/28) Recorded four catches for a team-leading 53 yards.

42 Deuce Vaughn, RB Games/Starts: 2024-6/0 Career-13/0											
Att.	R Yds.	ushing Avg.		TD	Rec.		eiving Avg.	Lg	TD		
Last Game	33 73	3.0 2.1	7	ACTIVE 0 0	3 10	18 58	6.0 5.8	8 11	0 0		
Durat Datuma											

	Punt Returns				Kickoff Returns					
No.	Yds.	Avg.	FC	Lg	TD	No.	Yds.	Avg.	Lg	TD
Career4	19	4.8	1	11	0					

at Cleveland (9/8) Registered one carry for four yards and saw action on special teams

- vs. New Orleans (9/15) Added four carries for 11 yards and one reception for six yards while seeing limited action on special teams. vs. Baltimore (9/22) Played in his 10th career game where he carried
- the ball twice for five yards and added one reception for eight yards. at N.Y. Giants (9/26) Saw limited action on offense and special teams. at Pittsburgh (10/6) and vs. Detroit (10/13) Inactive.
- at San Francisco (10/27) Did not play. at Atlanta (11/3) Saw limited snaps on special teams.

vs. Philadelphia (11/10) Inactive.

vs. Houston (11/18) Tailied four carries for 13 yards and added one catch for four yards

at Washington (11/24) and vs. N.Y. Giants (11/28) Inactive.

41 Nick Vigil, LB Games/Starts: 2024-11/0 Career-108/53									
Solo	Tackles Asst –	Tot	Sks/ Yds	Tkl/ Loss	QB Prs	PBU	FF-FR		
Last Game2 20242 Career255			5.0(-22)	16(-56)	10	17	2-5		
No.		eption	ıs Lg Tl		Fumble I		ries Lg TD		
Career		Avg. 24.0		D No. 1 5	13	2.6			
Special Teams Solo Asst – Tot FF FR BP BFG BXP									
Last Game 2024 Career	2 4	_	6 27						

- Signed to Dallas' active roster from the practice squad on Oct. 5.
- at Cleveland (9/8) Elevated from the practice squad and played on both defense and special teams, making his debut in a Cowboys uniform. Made two tackles, one on defense and the other on special teams
- vs. New Orleans (9/15) Elevated from the practice squad for the second time this season where he saw action on defense and special teams
- vs. Baltimore (9/22) Elevated from the practice squad for the third time where he played on special teams in his 100th career game and notched a special teams tackle.
- at Pittsburgh (10/6) Contributed on special teams. vs Detroit (10/13) Tallied two defensive tackles and also played on special teams
- at San Francisco (10/27) Contributed on special teams. at Atlanta (11/3) Played on special teams where he tallied two tackles.
- vs. Philadelphia (11/10) Saw action as a reserve linebacker where he tallied two tackles and contributed on special teams.
- vs. Houston (11/18) Played on multiple phases of special teams where he recorded one tackle
- at Washington (11/24) Contributed on special teams where he assisted on one tackle
- vs. N.Y. Giants (11/28) Saw action on special teams.

79 Matt Waletzko, T Games/Starts: 2024-3/0 Career-7/0

at Cleveland (9/8), vs. New Orleans (9/15), vs. Baltimore (9/22), at N.Y. Giants (9/26), at Pittsburgh (10/6), vs. Detroit (10/13), at San Francisco (10/27) and at Atlanta (11/3) Inactive. vs. Philadelphia (11/10) Played one offensive snap as a reserve. vs. Houston (11/18) Inactive. at Washington (11/24) Played one special teams snap as a reserve. vs. N.Y. Giants (11/28) Played two offensive snaps as a reserve and added protection on the field goal unit for special teams added protection on the fied goal unit for special teams.

92 Carlos Watkins, DT Games/Starts: 2024-11/0 Career-82/37										
Solo Last Game	Tackles Asst – Tot	Sks/ Yds	Tkl/ Loss	QB Prs	PBU	FF-FR				
2024	9 - 12 79 - 155	6.0(-29)	16(-46)	2 14	7	1-3				
Interceptions Fumble Recoveries										

	NO.	rus.	Avy.	LY	טו	110.	rus.	Avy.	LY	ιD
Career	1	29	29.Ō	29t	1	3	0	0.Ō	Ō	0
 Signed with 	Dalla	c on Si	ont 18							

Signed with Dallas on Sept. 18
 vs. Baltimore (9/22) Played in his first game back in a Cowboys uniform four days later as a reserve defensive lineman.

at N.Y. Giants (9/26) Saw action as a reserve on the defensive line. at Pittsburgh (10/6) Recorded two tackles. vs Detroit (10/13) Tallied one tackle and one quarterback pressure.

at San Francisco (10/27) Made two tackles.

at Atlanta (11/3) Played as a reserve and made one tackle. vs. Philadelphia (11/10) Logged a season-high four tackles on defense.

vs. Houston (11/18) Recorded two tackles as a reserve in his 80th career game.

at Washington (11/24) Played as a reserve defensive lineman and saw action on special teams.

vs. N.Y. Giants (11/28) Saw action as a reserve on defense where he logged one quarterback pressures and assisted on special teams.

91 IYRUS WNEAT, DE Games/Starts: 2024-8/0 Career-20/0										
S Last Game	Solo	Tackles Asst –	Tot	SI Ya Did No		Tkl/ Loss	QB Prs	PBU	FF-FR	
2024 Career		7 – 7 –					7 7			
Special Teams Solo Asst – Tot FF FR BP BFG BXP										
Last Game 2024 Career		.0 1	_	1 5			1			

- at Cleveland (9/8) Registered two tackles on defense and made one tackle on special teams.
- vs. New Orleans (9/15) Primarily played on special teams while also
- tallying two tackles on defense. vs. Baltimore (9/22) and at N.Y. Giants (9/26) Inactive. at Pittsburgh (10/6) Saw a more prominent role on the defensive line when Marchaus Knowled and the more relative to the defensive line when Marshawn Kneeland exited the game early with a knee injury. Capitalized on his reps, contributing four tackles, a half sack, one tackle for loss and three quarterback pressures.
- vs Detroit (10/13) Logged three tackles and two pressures. at San Francisco (10/27) Made two tackles and tallied a quarterback pressure.
- at Atlanta (11/3) Served as a reserve on the defensive line where he made one tackle and added one quarterback pressure.
- vs. Philadelphia (11/10) Played as a reserve defensive end and recorded one tackle
- vs. Houston (11/18) Saw limited action on special teams in his 20th career game.
- at Washington (11/24) Inactive. vs. N.Y. Giants (11/28) Did not play.

54 Sam Williams, DE Games/Starts: 2024-0/0-IR Career-32/0

2024	Solo			ks/ ds	Tkl/ Loss	QB Prs	PBU	FF-FR
Career	20					37	1	2-3
			Special 1	Teams				
Career	So	lo Asst – 4 0 –		FF	FR	BP 1	BFG	BXP

 Tore the ACL in his left knee during a training camp practice. Underwent surgery later in the summer and spent the season on Reserve/Injured.

6 Donovan Wilson, S Games/Starts: 2024-12/12 Career-78/55

Solo Last Game1 202427 Career235	Tackles Asst – 4 – 43 – 137 –	Tot 5 70 372	Y 1.0 2.0	ks/ -12) -21) -81)	Tkl/ Loss 2(-2) 9(-21)	QB Prs 24	PBU 1 4							
									10					
No.	Yds.	Avg.	Lg	TD	No.	Yds.	Avg.	Lg	TD					
Last Game 20241 Career6	0 5	0.0 0.8	0 5	0 0	1 6	0 0	0.0 0.0	0 0	0 0					
Si	olo Ass		ecial [*] Tot	Teams FF	FR	(-21) 24 14 7-6 Fumble Recoveries No. Yds. Avg. Lg TD 1 0 0.0 0 0 6 0 0.0 0 0								

- at Cleveland (9/8) Started at safety where he recorded two tackles and a pass breakup
- vs. New Orleans (9/15) Made his 45th career start where he tallied seven tackles one interception and a pass breakup.
- vs. Baltimore (9/22) Notched eight tackles, a season high.

1 - 11

Career10

- at N.Y. Giants (9/26) Registered six tackles and one quarterback pressure
- at Pittsburgh (10/6) Recorded seven tackles and one tackle for loss.
- vs Detroit (10/13) Tallied six tackles and his first sack of the season for nine yards. Now has 9.5 career sacks, third-most by a Cowboys safety since 1982
- at San Francisco (10/27) Notched six tackles and added one quarterback pressure in his 50th career start.
- at Atlanta (11/3) Registered eight tackles, one tackle for loss, one quarterback pressure and a fumble recovery. The fumble recovery was recovered off a Carl Lawson strip sack, marking Wilson's sixth career fumble recovery.
- vs. Philadelphia (11/10) Logged four tackles and one quarterback pressure in his 75th career game.
- vs. Houston (11/18) Recorded six tackles, two quarterback pressures and one pass breakup. at Washington (11/24) Tallied five tackles and two quarterback pres-
- sures while also adding one forced fumble that was recovered by Eric Kendricks. It marked his seventh career forced fumble, tied for fifth
- all-time among Cowboys defensive backs. vs. N.Y. Giants (11/28) Recorded five tackles, one sack and a pass breakup. Registered the sack in the second quarter and now has 10.5 career sacks, fourth all-time by a Cowboys defensive back.