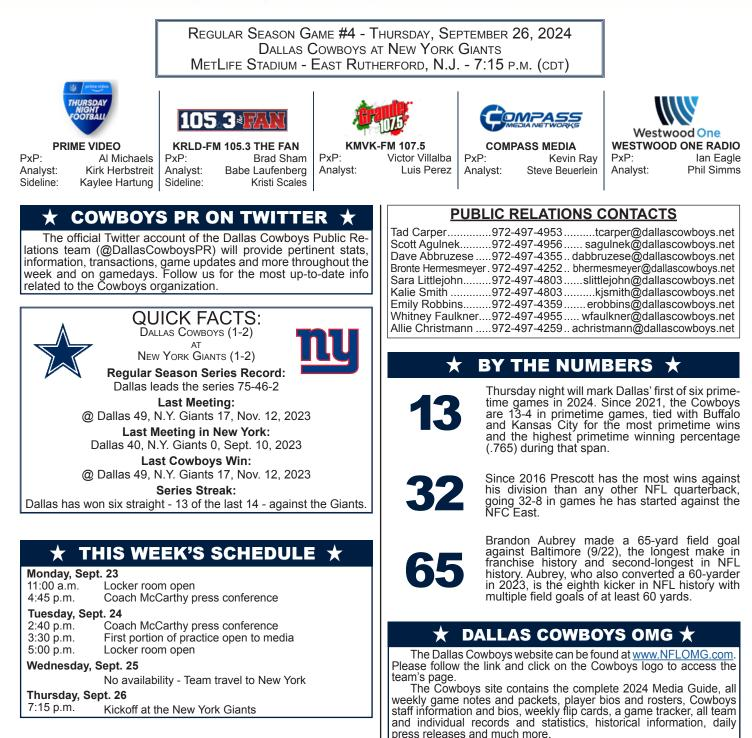


NEWS RELEASE

ONE COWBOYS WAY ★ FRISCO, TEXAS 75034 ★ P:972.497.4959 ★ WWW.DALLASCOWBOYS.COM



username: cowboysguest password: cowboys2024

\star TABLE OF CONTENTS \star

| Dallas Cowboys media schedule1Dallas Cowboys OMG info1Cowboys PR contact info1Dallas Cowboys 2024 schedule2This Week's Uniform Matchup2What to watch for3Mike McCarthy Facts and Figures42024 Coaching Staff4Mike McCarthy coaching record5Head coach bios52024 Draft Picks/Free agency additions6Series history7AT&T Stadium stats and figures8A Championship Tradition9Pro Bowl Numbers9Individual Notes10-22Dak Prescott10-13CeeDee Lamb14-15Ezekiel Elliott16Jake Ferguson17Offensive Notes20Defensive Notes20Defensive Notes20Defeinsive Notes20Defeinsive Notes20Defensive Notes20Defensive Notes20Defensive Notes20Defensive Notes20Defensive Notes20Defensive Notes20Defensive Notes20Decial Teams Notes21-22Unoffical Depth Chart27How The Cowboys Were Built28Contract Status29Contract Status29Contract Status30When The Cowboys Were Built31Transactions by Date32Transactions by Player33Team and Individual Stats34-42 | Radio and TV broadcast info 1 | |
|---|---|---------|
| Cowboys PR contact info.1Dallas Cowboys 2024 schedule2This Week's Uniform Matchup2What to watch for3Mike McCarthy Facts and Figures42024 Coaching Staff4Mike McCarthy coaching record5Head coach bios52024 Draft Picks/Free agency additions6Series history7AT&T Stadium stats and figures8A Championship Tradition9Pro Bowl Numbers9Individual Notes10-22Dak Prescott10-13CeeDee Lamb14-15Ezekiel Elliott16Jake Ferguson17Offensive Notes20Special Teams Notes20Special Teams Notes21-22Unoffical Depth Chart24Alphabetical Roster25Numerical Roster26Positional Roster27How The Cowboys Were Built30When The Cowboys Were Built31Transactions by Date32Transactions by Player33Team and Individual Stats34-422024 Regular Season/Defensive Stats35-362024 Team Stats/Snap Count37-38GxG Player Participation392024/2023 Stat Comparison30GxG Elevations42Non-Media Guide Bios43-60 | Dallas Cowboys media schedule 1 | 1 |
| Dallas Cowboys 2024 schedule2This Week's Uniform Matchup2What to watch for3Mike McCarthy Facts and Figures42024 Coaching Staff4Mike McCarthy coaching record5Head coach bios52024 Draft Picks/Free agency additions6Series history7AT&T Stadium stats and figures8A Championship Tradition9Pro Bowl Numbers9Individual Notes10-22Dak Prescott10-13CeeDee Lamb14-15Ezekiel Elliott16Jake Ferguson17Offensive Notes20Special Teams Notes20Special Teams Notes21-22Unoffical Depth Chart24Pronunciation Guide24Alphabetical Roster26Positional Roster26Positional Roster27How The Cowboys Were Built30When The Cowboys Were Built31Transactions by Date32Transactions by Player33Team and Individual Stats34-422024 Regular Season/Defensive Stats35-362024 Team Stats/Snap Count37-38GxG Player Participation392024/2023 Stat Comparison30GxG Elevations42Non-Media Guide Bios43-60 | Dallas Cowboys OMG info 1 | 1 |
| Dallas Cowboys 2024 schedule2This Week's Uniform Matchup2What to watch for3Mike McCarthy Facts and Figures42024 Coaching Staff4Mike McCarthy coaching record5Head coach bios52024 Draft Picks/Free agency additions6Series history7AT&T Stadium stats and figures8A Championship Tradition9Pro Bowl Numbers9Individual Notes10-22Dak Prescott10-13CeeDee Lamb14-15Ezekiel Elliott16Jake Ferguson17Offensive Notes20Special Teams Notes20Special Teams Notes21-22Unoffical Depth Chart24Pronunciation Guide24Alphabetical Roster25Numerical Roster26Positional Roster27How The Cowboys Were Built30When The Cowboys Were Built31Transactions by Date32Transactions by Player33Team and Individual Stats34-422024 Regular Season/Defensive Stats35-362024 Team Stats/Snap Count37-38GxG Player Participation392024/2023 Stat Comparison30GxG Elevations42Non-Media Guide Bios43-60 | Cowboys PR contact info 1 | 1 |
| This Week's Uniform Matchup2What to watch for3Mike McCarthy Facts and Figures42024 Coaching Staff4Mike McCarthy coaching record5Head coach bios52024 Draft Picks/Free agency additions6Series history7AT&T Stadium stats and figures8A Championship Tradition9Pro Bowl Numbers9Individual Notes10-22Dak Prescott10-13CeeDee Lamb14-15Ezekiel Elliott16Jake Ferguson17Offensive Notes17Trevon Diggs/DaRon Bland18Micah Parsons19-20Defensive Notes21Special Teams Notes21-22Unoffical Depth Chart24Alphabetical Roster26Positional Roster26Positional Roster26Positional Roster27How The Cowboys Were Built31Transactions by Date32Transactions by Date32Transactions by Date32Transactions by Date322024 Regular Season/Defensive Stats35-362024 Regular Season/Defensive Stats35-362024 Regular Season/Defensive Stats35-362024 Regular Season/Defensive Stats35-362024 Team Stats/Snap Count37-38GxG Player Participation392024/2023 Stat Comparison30GxG Elevations42Non-Media Guide Bios43-60 </td <td>Dallas Cowbovs 2024 schedule</td> <td>2</td> | Dallas Cowbovs 2024 schedule | 2 |
| What to watch for3Mike McCarthy Facts and Figures42024 Coaching Staff4Mike McCarthy coaching record5Head coach bios52024 Draft Picks/Free agency additions6Series history7AT&T Stadium stats and figures8A Championship Tradition9Pro Bowl Numbers9Individual Notes10-22Dak Prescott10-13CeeDee Lamb14-15Ezekiel Elliott16Jake Ferguson17Offensive Notes17Trevon Diggs/DaRon Bland18Micah Parsons19-20Defensive Notes20Special Teams Notes21-22Unoffical Depth Chart24Pronunciation Guide24Alphabetical Roster25Numerical Roster26Positional Roster29Contract Status29Contract Status29Contract Analysis30When The Cowboys Were Built31Transactions by Date32Transactions by Date32Transactions by Date322024 Regular Season/Defensive Stats35-362024 Regular Sea | This Week's Uniform Matchup 2 | 2 |
| Mike McCarthy Facts and Figures42024 Coaching Staff4Mike McCarthy coaching record5Head coach bios52024 Draft Picks/Free agency additions6Series history7AT&T Stadium stats and figures8A Championship Tradition9Pro Bowl Numbers9Individual Notes10-22Dak Prescott10-13CeeDee Lamb14-15Ezekiel Elliott16Jake Ferguson17Trevon Diggs/DaRon Bland18Micah Parsons19-20Defensive Notes21-22Unoffical Depth Chart24Pronunciation Guide24Alphabetical Roster25Numerical Roster26Positional Roster27How The Cowboys Were Built31Transactions by Date32Transactions by Date32Transactions by Date32Transactions by Date32Q24 Aregular Season/Defensive Stats35-362024 Team Stats/Snap Count.37-38GxG Player Participation392024/2023 Stat Comparison30GxG Starters/Inactives41Kard Statters/Inactives42Non-Media Guide Bios43-60 | What to watch for | 3 |
| 2024 Coaching Staff4Mike McCarthy coaching record5Head coach bios52024 Draft Picks/Free agency additions6Series history7AT&T Stadium stats and figures8A Championship Tradition9Pro Bowl Numbers9Individual Notes10-22Dak Prescott10-13CeeDee Lamb14-15Ezekiel Elliott16Jake Ferguson17Offensive Notes20Special Teams Notes20Special Teams Notes21-22Unoffical Depth Chart24Pronunciation Guide24Alphabetical Roster26Positional Roster27How The Cowboys Were Built28Contract Status29Contract Analysis30When The Cowboys Were Built31Transactions by Date32Transactions by Date33Team and Individual Stats34-422024 Regular Season/Defensive Stats35-362024/2023 Stat Comparison392024/2023 Stat Comparison30GKG Player Participation392024/2023 Stat Comparison42Non-Media Guide Bios43-60 | Mike McCarthy Facts and Figures | 1 |
| Mike McCarthy coaching record5Head coach bios52024 Draft Picks/Free agency additions6Series history7AT&T Stadium stats and figures8A Championship Tradition9Pro Bowl Numbers9Individual Notes10-22Dak Prescott10-13CeeDee Lamb14-15Ezekiel Elliott16Jake Ferguson17Offensive Notes17Trevon Diggs/DaRon Bland18Micah Parsons20Special Teams Notes20Special Teams Notes21-22Unoffical Depth Chart24Alphabetical Roster26Positional Roster26Positional Roster27How The Cowboys Were Built31Transactions by Date32Transactions by Date32Transactions by Date32Transactions by Player33Team and Individual Stats34-422024 Regular Season/Defensive Stats35-362024/2023 Stat Comparison30GxG Player Participation392024/2023 Stat Comparison30GxG Elevations42Non-Media Guide Bios43-60 | 2024 Coaching Staff | 1 |
| Head coach bios52024 Draft Picks/Free agency additions6Series history7AT&T Stadium stats and figures8A Championship Tradition9Pro Bowl Numbers9Individual Notes10-22Dak Prescott10-13CeeDee Lamb14-15Ezekiel Elliott16Jake Ferguson17Offensive Notes17Offensive Notes20Special Teams Notes20Special Teams Notes21-22Unoffical Depth Chart24Alphabetical Roster25Numerical Roster26Positional Roster27How The Cowboys Were Built31Transactions by Date32Transactions by Player33Team and Individual Stats34-422024 Regular Season/Defensive Stats35-362024 Team Stats/Snap Count37-38GxG Player Participation392024/2023 Stat Comparison30GxG Starters/Inactives41GxG Elevations42Non-Media Guide Bios43-60 | Mike McCarthy coaching record | 5 |
| 2024 Draft Picks/Free agency additions6Series history7AT&T Stadium stats and figures8A Championship Tradition9Pro Bowl Numbers9Individual Notes10-22Dak Prescott10-13CeeDee Lamb14-15Ezekiel Elliott16Jake Ferguson17Offensive Notes17Trevon Diggs/DaRon Bland18Micah Parsons19-20Defensive Notes20Special Teams Notes21-22Unoffical Depth Chart24Alphabetical Roster25Numerical Roster26Positional Roster27How The Cowboys Were Built28Contract Status30When The Cowboys Were Built31Transactions by Date32Transactions by Player33Team and Individual Stats34-422024 Regular Season/Defensive Stats35-362024 Team Stats/Snap Count37-38GxG Player Participation392024/2023 Stat Comparison30GxG Elevations42Non-Media Guide Bios43-60 | Head coach bios 5 | 5 |
| Series history7AT&T Stadium stats and figures8A Championship Tradition9Pro Bowl Numbers9Individual Notes10-22Dak Prescott10-13CeeDee Lamb14-15Ezekiel Elliott16Jake Ferguson17Offensive Notes17Trevon Diggs/DaRon Bland18Micah Parsons19-20Defensive Notes20Special Teams Notes21-22Unoffical Depth Chart24Pronunciation Guide24Alphabetical Roster25Numerical Roster27How The Cowboys Were Built28Contract Status29Contract Status29Contract Status24204 Regular Season/Defensive Stats33Team and Individual Stats34-422024 Regular Season/Defensive Stats35-362024 Regular Season/Defensive Stats35-362024 Regular Season/Defensive Stats35-362024/2023 Stat Comparison30GxG Elevations41GxG Elevations42Non-Media Guide Bios43-60 | 2024 Draft Picks/Free agency additions | 5 |
| AT&T Stadium stats and figures8A Championship Tradition9Pro Bowl Numbers9Individual Notes10-22Dak Prescott10-13CeeDee Lamb14-15Ezekiel Elliott16Jake Ferguson17Offensive Notes17Trevon Diggs/DaRon Bland18Micah Parsons19-20Defensive Notes20Special Teams Notes21-22Unoffical Depth Chart24Pronunciation Guide24Alphabetical Roster26Positional Roster27How The Cowboys Were Built28Contract Status29Contract Status29Contract Analysis30When The Cowboys Were Built31Transactions by Date32Transactions by Player33Team and Individual Stats34-422024 Regular Season/Defensive Stats35-362024 Team Stats/Snap Count37-38GxG Player Participation392024/2023 Stat Comparison30GxG Elevations41GxG Elevations42Non-Media Guide Bios43-60 | Series history 7 | 7 |
| A Championship Tradition9Pro Bowl Numbers9Individual Notes10-22Dak Prescott10-13CeeDee Lamb14-15Ezekiel Elliott16Jake Ferguson17Offensive Notes17Trevon Diggs/DaRon Bland18Micah Parsons19-20Defensive Notes20Special Teams Notes21-22Unoffical Depth Chart24Pronunciation Guide24Alphabetical Roster25Numerical Roster26Positional Roster27How The Cowboys Were Built28Contract Status29Contract Status29Contract Analysis30When The Cowboys Were Built31Transactions by Date33Team and Individual Stats34-422024 Regular Season/Defensive Stats35-362024 Team Stats/Snap Count37-38GxG Elevations30GxG Starters/Inactives41GxG Elevations42Non-Media Guide Bios43-60 | AT&T Stadium stats and figures | 3 |
| Pro Bowl Numbers9Individual Notes10-22Dak Prescott10-13CeeDee Lamb14-15Ezekiel Elliott16Jake Ferguson17Offensive Notes17Trevon Diggs/DaRon Bland18Micah Parsons19-20Defensive Notes20Special Teams Notes21-22Unofficial Depth Chart24Pronunciation Guide24Alphabetical Roster25Numerical Roster26Positional Roster27How The Cowboys Were Built28Contract Status29Contract Status29Contract Analysis30When The Cowboys Were Built31Transactions by Date32Transactions by Player33Team and Individual Stats34-422024 Regular Season/Defensive Stats35-362024 Team Stats/Snap Count37-38GxG Player Participation392024/2023 Stat Comparison30GxG Elevations42Non-Media Guide Bios43-60 | A Championship Tradition | à |
| Individual Notes10-22Dak Prescott10-13CeeDee Lamb14-15Ezekiel Elliott16Jake Ferguson17Offensive Notes17Trevon Diggs/DaRon Bland18Micah Parsons19-20Defensive Notes20Special Teams Notes21-22Unoffical Depth Chart24Pronunciation Guide24Alphabetical Roster25Numerical Roster26Positional Roster27How The Cowboys Were Built28Contract Status29Contract Status29Contract Analysis30When The Cowboys Were Built31Transactions by Date32Transactions by Player33Team and Individual Stats34-422024 Regular Season/Defensive Stats35-362024 Team Stats/Snap Count37-38GxG Player Participation392024/2023 Stat Comparison30GxG Elevations42Non-Media Guide Bios43-60 | Pro Bowl Numbers | Ĵ |
| Dak Prescott10-13CeeDee Lamb14-15Ezekiel Elliott16Jake Ferguson17Offensive Notes17Trevon Diggs/DaRon Bland18Micah Parsons19-20Defensive Notes20Special Teams Notes21-22Unoffical Depth Chart24Pronunciation Guide24Alphabetical Roster25Numerical Roster26Positional Roster27How The Cowboys Were Built28Contract Status29Contract Status29Contract Analysis30When The Cowboys Were Built31Transactions by Date32Transactions by Player33Team and Individual Stats34-422024 Regular Season/Defensive Stats35-362024 Team Stats/Snap Count37-38GxG Player Participation392024/2023 Stat Comparison30GxG Elevations42Non-Media Guide Bios43-60 | | |
| CeeDee Lamb14-15Ezekiel Elliott16Jake Ferguson17Offensive Notes17Trevon Diggs/DaRon Bland18Micah Parsons19-20Defensive Notes20Special Teams Notes21-22Unoffical Depth Chart24Pronunciation Guide24Alphabetical Roster25Numerical Roster26Positional Roster27How The Cowboys Were Built28Contract Status29Contract Status29Contract Analysis30When The Cowboys Were Built31Transactions by Date32Transactions by Player33Team and Individual Stats34-422024 Regular Season/Defensive Stats35-362024 Team Stats/Snap Count.37-38GxG Player Participation392024/2023 Stat Comparison30GxG Elevations42Non-Media Guide Bios43-60 | | |
| Ezekiel Elliott16Jake Ferguson17Offensive Notes17Trevon Diggs/DaRon Bland18Micah Parsons19-20Defensive Notes20Special Teams Notes21-22Unoffical Depth Chart24Pronunciation Guide24Alphabetical Roster25Numerical Roster26Positional Roster27How The Cowboys Were Built28Contract Status29Contract Status29Contract Analysis30When The Cowboys Were Built31Transactions by Date32Transactions by Player33Team and Individual Stats34-422024 Regular Season/Defensive Stats35-362024 Team Stats/Snap Count37-38GxG Player Participation392024/2023 Stat Comparison30GxG Elevations42Non-Media Guide Bios43-60 | CeeDee Lamb 14-15 | ŝ |
| Jake Ferguson17Offensive Notes17Trevon Diggs/DaRon Bland18Micah Parsons19-20Defensive Notes20Special Teams Notes21-22Unoffical Depth Chart24Pronunciation Guide24Alphabetical Roster25Numerical Roster26Positional Roster27How The Cowboys Were Built28Contract Status29Contract Status29Contract Analysis30When The Cowboys Were Built31Transactions by Date32Transactions by Player33Team and Individual Stats34-422024 Regular Season/Defensive Stats35-362024 Team Stats/Snap Count37-38GxG Player Participation392024/2023 Stat Comparison30GxG Elevations42Non-Media Guide Bios43-60 | | |
| Offensive Notes17Trevon Diggs/DaRon Bland18Micah Parsons19-20Defensive Notes20Special Teams Notes21-22Unoffical Depth Chart24Pronunciation Guide24Alphabetical Roster25Numerical Roster26Positional Roster27How The Cowboys Were Built28Contract Status29Contract Status29Contract Analysis30When The Cowboys Were Built31Transactions by Date32Transactions by Player33Team and Individual Stats34-422024 Regular Season/Defensive Stats35-362024 Team Stats/Snap Count37-38GxG Player Participation392024/2023 Stat Comparison30GxG Elevations42Non-Media Guide Bios43-60 | | |
| Trevon Diggs/DaRon Bland18Micah Parsons19-20Defensive Notes20Special Teams Notes21-22Unoffical Depth Chart24Pronunciation Guide24Alphabetical Roster25Numerical Roster26Positional Roster27How The Cowboys Were Built28Contract Status29Contract Status29Contract Analysis30When The Cowboys Were Built31Transactions by Date32Transactions by Player33Team and Individual Stats34-422024 Regular Season/Defensive Stats35-362024 Team Stats/Snap Count37-38GxG Player Participation392024/2023 Stat Comparison30GxG Elevations42Non-Media Guide Bios43-60 | | |
| Micah Parsons19-20Defensive Notes20Special Teams Notes21-22Unoffical Depth Chart24Pronunciation Guide24Alphabetical Roster25Numerical Roster26Positional Roster27How The Cowboys Were Built28Contract Status29Contract Analysis30When The Cowboys Were Built31Transactions by Date32Transactions by Player33Team and Individual Stats34-422024 Regular Season/Defensive Stats35-362024 Team Stats/Snap Count37-38GxG Player Participation392024/2023 Stat Comparison30GxG Elevations42Non-Media Guide Bios43-60 | | |
| Defensive Notes20Special Teams Notes21-22Unoffical Depth Chart24Pronunciation Guide24Alphabetical Roster25Numerical Roster26Positional Roster27How The Cowboys Were Built28Contract Status29Contract Analysis30When The Cowboys Were Built31Transactions by Date32Transactions by Player33Team and Individual Stats34-422024 Regular Season/Defensive Stats35-362024 Team Stats/Snap Count37-38GxG Player Participation392024/2023 Stat Comparison30GxG Elevations42Non-Media Guide Bios43-60 | Micah Parsons 19-20 | ń |
| Special Teams Notes21-22Unoffical Depth Chart24Pronunciation Guide24Alphabetical Roster25Numerical Roster26Positional Roster27How The Cowboys Were Built28Contract Status29Contract Analysis30When The Cowboys Were Built31Transactions by Date32Transactions by Player33Team and Individual Stats34-422024 Regular Season/Defensive Stats35-362024 Team Stats/Snap Count37-38GxG Player Participation30GxG Starters/Inactives41GxG Elevations42Non-Media Guide Bios43-60 | Defensive Notes 20 | ń |
| Unoffical Depth Chart.24Pronunciation Guide24Alphabetical Roster25Numerical Roster26Positional Roster27How The Cowboys Were Built28Contract Status29Contract Analysis30When The Cowboys Were Built31Transactions by Date32Transactions by Player33Team and Individual Stats34-422024 Regular Season/Defensive Stats35-362024 Team Stats/Snap Count.37-38GxG Player Participation392024/2023 Stat Comparison30GxG Elevations42Non-Media Guide Bios43-60 | | |
| Pronunciation Guide24Alphabetical Roster25Numerical Roster26Positional Roster27How The Cowboys Were Built28Contract Status29Contract Analysis30When The Cowboys Were Built31Transactions by Date32Transactions by Player33Team and Individual Stats34-422024 Regular Season/Defensive Stats35-362024 Team Stats/Snap Count37-38GxG Player Participation392024/2023 Stat Comparison30GxG Elevations42Non-Media Guide Bios43-60 | | |
| Alphabetical Roster25Numerical Roster26Positional Roster27How The Cowboys Were Built28Contract Status29Contract Analysis30When The Cowboys Were Built31Transactions by Date32Transactions by Player33Team and Individual Stats34-422024 Regular Season/Defensive Stats35-362024 Team Stats/Snap Count37-38GxG Player Participation392024/2023 Stat Comparison30GxG Elevations42Non-Media Guide Bios43-60 | Pronunciation Guide 24 | 1 |
| Numerical Roster26Positional Roster27How The Cowboys Were Built28Contract Status29Contract Analysis30When The Cowboys Were Built31Transactions by Date32Transactions by Player33Team and Individual Stats34-422024 Regular Season/Defensive Stats35-362024 Team Stats/Snap Count37-38GxG Player Participation392024/2023 Stat Comparison30GxG Elevations42Non-Media Guide Bios43-60 | Alphabetical Roster 25 | 5 |
| Positional Roster27How The Cowboys Were Built28Contract Status29Contract Analysis30When The Cowboys Were Built31Transactions by Date32Transactions by Player33Team and Individual Stats34-422024 Regular Season/Defensive Stats35-362024 Team Stats/Snap Count37-38GxG Player Participation392024/2023 Stat Comparison30GxG Starters/Inactives41GxG Elevations42Non-Media Guide Bios43-60 | | |
| How The Cowboys Were Built28Contract Status29Contract Analysis30When The Cowboys Were Built31Transactions by Date32Transactions by Player33Team and Individual Stats34-422024 Regular Season/Defensive Stats35-362024 Team Stats/Snap Count37-38GxG Player Participation392024/2023 Stat Comparison30GxG Starters/Inactives41GxG Elevations42Non-Media Guide Bios43-60 | | |
| Contract Status29Contract Analysis30When The Cowboys Were Built31Transactions by Date32Transactions by Player33Team and Individual Stats34-422024 Regular Season/Defensive Stats35-362024 Team Stats/Snap Count37-38GxG Player Participation392024/2023 Stat Comparison30GxG Starters/Inactives41GxG Elevations42Non-Media Guide Bios43-60 | How The Cowboys Were Built 28 | 2 |
| Contract Analysis30When The Cowboys Were Built31Transactions by Date32Transactions by Player33Team and Individual Stats34-422024 Regular Season/Defensive Stats35-362024 Team Stats/Snap Count37-38GxG Player Participation392024/2023 Stat Comparison30GxG Starters/Inactives41GxG Elevations42Non-Media Guide Bios43-60 | | |
| When The Cowboys Were Built31Transactions by Date32Transactions by Player33Team and Individual Stats34-422024 Regular Season/Defensive Stats35-362024 Team Stats/Snap Count37-38GxG Player Participation392024/2023 Stat Comparison30GxG Starters/Inactives41GxG Elevations42Non-Media Guide Bios43-60 | | |
| Transactions by Date32Transactions by Player33Team and Individual Stats34-422024 Regular Season/Defensive Stats35-362024 Team Stats/Snap Count37-38GxG Player Participation392024/2023 Stat Comparison30GxG Starters/Inactives41GxG Elevations42Non-Media Guide Bios43-60 | When The Cowboys Were Built 31 | 1 |
| Transactions by Player33Team and Individual Stats34-422024 Regular Season/Defensive Stats35-362024 Team Stats/Snap Count37-38GxG Player Participation392024/2023 Stat Comparison30GxG Starters/Inactives41GxG Elevations42Non-Media Guide Bios43-60 | Transactions by Date 32 | 2 |
| Team and Individual Stats34-422024 Regular Season/Defensive Stats35-362024 Team Stats/Snap Count37-38GxG Player Participation392024/2023 Stat Comparison30GxG Starters/Inactives41GxG Elevations42Non-Media Guide Bios43-60 | Transactions by Player 33 | 2 |
| 2024 Regular Season/Defensive Stats35-362024 Team Stats/Snap Count.37-38GxG Player Participation392024/2023 Stat Comparison30GxG Starters/Inactives41GxG Elevations42Non-Media Guide Bios43-60 | Team and Individual Stats 34-42 | 5 |
| 2024 Team Stats/Snap Count | 2024 Regular Season/Defensive Stats 35-36 | - |
| GxG Player Participation392024/2023 Stat Comparison30GxG Starters/Inactives41GxG Elevations42Non-Media Guide Bios43-60 | 2024 Team Stats/Snan Count 37-38 | , R |
| 2024/2023 Stat Comparison30GxG Starters/Inactives41GxG Elevations42Non-Media Guide Bios43-60 | GvG Player Participation | Ś |
| GxG Starters/Inactives | 2024/2023 Stat Comparison | י ר |
| GxG Elevations | CvC Starters/Inactives | 1 |
| Non-Media Guide Bios | GvG Elevations | 2 |
| | | |
| 2024 Dio Opuales | | |
| | 2024 Dio Opulico | <u></u> |

2024 DALLAS COWBOYS SCHEDULE

| ATE | REGULAR SEASON (TV) | KICKOFF |
|----------------|---------------------------------|-----------|
| n., Sept. 8 | @ Cleveland Browns (FOX) | W, 33-17 |
| n., Sept. 15 | NEW ORLEANS SAINTS (FOX) | L, 19-44 |
| n., Sept. 22 | BALTIMORE RAVENS (FOX) | L, 25-28 |
| urs., Sept. 26 | @ New York Giants (Prime Video) | 7:15 p.m. |
| n., Oct. 5 | @ Pittsburgh Steelers (NBC)* | 7:20 p.m. |
| n., Oct. 13 | DETROIT LIONS (FOX) | 3:25 p.m. |
| n., Oct. 20 | BYE | |
| n., Oct. 27 | @ San Francisco 49ers (NBC)* | 7:20 p.m. |
| n., Nov. 3 | @ Atlanta Falcons (FOX) | Noon |
| n., Nov. 10 | PHILADELPHIA EAGLES (CBS) | 3:25 p.m. |
| n., Nov. 18 | HOUSTON TEXANS (ESPN) | 7:15 p.m. |
| n., Nov. 24 | @ Washington Commanders (FOX) | Noon |
| urs., Nov. 28 | NEW YORK GIANTS (FOX) | 3:30 p.m. |
| n., Dec. 9 | CINCINNATI BENGALS (ESPN)* | 7:15 p.m. |
| n., Dec. 15 | @ Carolina Panthers (FOX) | Noon |
| n., Dec. 22 | TAMPA BAY BUCCANEERS (NBC)* | 7:20 p.m. |
| n., Dec. 29 | @ Philadelphia Eagles (FOX) | 3:25 p.m. |
| า. 4/5 | WASHINGTON COMMANDERS | TBD |
| | | |

Home Games in BOLD

Game times and television broadcasts are subject to change * Select Prime Time games subject to change, Week 18 TBD

UNIFORM MATCHUP *

Below is this week's uniform matchup between the Dallas Cowboys at New York Giants:



DALLASCOWBOYS.COM *

DA Sun Sur Sur Thι Sur Sur Sur Sur Sur Su Мо Sur Thι Mo Sur Sur Sur Jar

X



 \star

The Dallas Cowboys official website offers the best collection of timely articles, press conferences and videos, combined with the best spot to purchase tickets and order merchandise from the Cowboys Pro Shop. From the latest news to the latest apparel, there is no better place to visit than DallasCowboys.com.

To view the latest press conferences featuring coaches, player interviews from daily locker room sessions, radio interviews with Cowboys front office executives and Dallas Cowboys game high-lights, visit <u>https://www.dallascowboys.com/all-media/</u>





@dallascowboys /dallascowboys @dallascowboys @DallasCowboys @dallascowboys

\star what to watch for in week 3 \star



MIKE McCARTHY Head Coach

Baker University Head Coach: 18th Year • NFL: 31st Year • Cowboys: 5th Year

WINNING HEAD COACH

The Dallas Cowboys named Mike McCarthy the ninth head coach in franchise history on Jan. 5, 2020. Along with 13 years of head coaching experience and 13 additional years as an assistant coach in the NFL, McCarthy came to Dallas with a 125-77-2 regular season coaching record - all with the Green Bay Packers (2006-18).

After a 43-27 record in four seasons with Dallas, he owns the third-most wins (18th all-time) and sixth-highest winning percentage (.619) among qualifying active NFL coaches. His teams have qualified for the postseason 12 times, won six NFC North Division titles and two NFC East titles, made four NFC Championship Game appearances and took home a Super Bowl XLV championship.

| Most Regular Season Wins by Active Head Coach | | | | | | | | |
|---|-------------|-----|------|------|------|--|--|--|
| Coach | Years | Won | Loss | Tied | Pct | | | |
| Andy Reid | . 1999-2024 | 261 | 144 | 1 | .644 | | | |
| Mike Tomlin | . 2007-2024 | 176 | 100 | 2 | .637 | | | |
| Mike McCarthy | . 2006-2024 | 168 | 104 | 2 | .617 | | | |
| Sean Payton | . 2006-2024 | 161 | 100 | 0 | .617 | | | |
| John Harbaugh | | | 101 | 0 | .615 | | | |

2024 ASSISTANT COACHES \star

Booth (B); Sideline (S) OFFENSE

| , | JFFENJE |
|--------------------------|--|
| Brian Schottenheimer (S) | Offensive Coordinator |
| Jeff Blasko (B) | Run Game Coord./Running Backs |
| Ramon Chinyoung Sr. (S) | . Asst. Offensive Line/Quality Control |
| Ryan Feder (B) Ass | st. Quarterbacks/Game Management |
| Evan Harrington (S) | Offensive Asst./Minority Fellowship |
| Chase Haslett (B) | Pass Game Specialist |
| Robert Prince (S) Pas | s Game Coordinator/Wide Receivers |
| Steve Shimko (B) | Offensive Asst./Quality Control |
| Eric Simonelli (S) | Head Coach Asst./Quality Control |
| Mike Solari (S) | Offensive Line |
| Scott Tolzien (B) | Quarterbacks |
| Lunda Wells (S) | Tight Ends |

DEFENSE

| Mike Zimmer (S) | Defensive Coordinator |
|---------------------|---------------------------------------|
| Greg Ellis (B) | Asst. Defensive Line/Quality Control |
| Cristian Garcia (B) | Asst. Defensive Backs/Quality Control |
| Paul Guenther (S) | Defensive Run Game Coordinator |
| Al Harris (S) | Asst. Head Coach/Defensive Backs |
| Cannon Matthews (S) | Safeties |
| Scott McCurley (S) | Linebackers |
| | Asst. Linebackers/Quality Control |
| Jeff Zgonina (S) | Defensive Line |

SPECIAL TEAMS

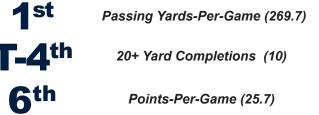
| John Fassel (S) | Special Teams Coordinator |
|-------------------|---------------------------|
| Rayna Stewart (S) | Asst. Special Teams |

STRENGTH AND CONDITIONING/OPERATIONS

| STRENGTH AND CONDIT | |
|--------------------------------|----------------------------------|
| Harold Nash Jr. (S)Strength | and Conditioning Coordinator |
| Cedric Smith (S)As | sst. Strength and Conditioning |
| Kendall Smith (Ś)As | |
| Braylon Tatum (S)Markus Paul S | Strength and Conditioning Intern |
| Justin Rudd (S)Coaching Operat | ions Manager/Football Analytics |



In 2024 Mike McCarthy's Cowboys rank at the top of the league in several key categories:



McCARTHY'S RECORD WHEN...

Below is a look at Mike McCarthy's head coaching record under several different circumstances:

| Regular season Postseason Overall | 11-11 | |
|--|----------------------------------|-----------------------------|
| September October November December January February | 44-20 33-37-1 48-21 6-4 | Post 10-11 1-0 |
| Playing at home Playing on the road Playing at AT&T Stadium Playing in prime time | 69-67 26-10 | 5-5 6-6 2-2 4-1 |
| Thursday Saturday Sunday Monday Tuesday | 4-1 138-84-2 11-10 | 3-2 7-9 1-0 |
| Playing against the NFC East Playing against the rest of the NFC Playing against the AFC | 114-68-2 | 5-2 5-9 1-0 |
| Playing on grass surface Playing on artificial surface | 105-61-2 63-44 | 8-7 3-4 |
| Post Bye Post Bye Home Post Bye Road | 5-1 | |
| When scoring 30-plus points When team scores first When team leads at halftime | 117-37-2 | 7-3 5-2 10-2 |

McCARTHY'S HEAD COACHING RECORD AND COACHING EXPERIENCE

| | Regular Season | | | | | | | Postse | ason | McCarthy v | s. NF | I (R | ea. S | Season) |
|-------|----------------|-----|---|------|---------------|-----|----|--------|-----------------------|--------------|-------|------|-------|---------|
| Year | Team W | Ľ | Т | Pct. | Result | W | L | Pct. | Result | Team | W | Ľ | Ť | PCT. |
| 2006 | Green Bay8 | 8 | 0 | .500 | 2nd NFC North | | | | | Arizona | 3 | 5 | 0 | 0.375 |
| 2007 | Green Bay 13 | 3 | 0 | .813 | 1st NFC North | 1 | 1 | .500 | NFC Championship Game | Atlanta | 5 | 4 | 0 | 0.556 |
| 2008 | Green Bay6 | 10 | 0 | .375 | 3rd NFC North | | | | | Baltimore | 2 | 3 | 0 | 0.400 |
| 2009 | Green Bay11 | 5 | 0 | .688 | 2nd NFC North | 0 | 1 | .000 | Wild Card Game | Buffalo | 2 | 3 | 0 | 0.400 |
| 2010 | Green Bay 10 | 6 | 0 | .625 | 2nd NFC North | 4 | 0 | 1.000 | Super Bowl XLV | Carolina | 5 | 3 | 0 | 0.625 |
| 2011 | Green Bay 15 | 1 | 0 | .938 | 1st NFC North | 0 | 1 | .000 | Divisional Game | Chicago | 19 | 7 | 0 | 0.731 |
| 2012 | Green Bay11 | 5 | Ō | .688 | 1st NFC North | 1 | 1 | .500 | Divisional Game | Cincinnati | 3 | 2 | 0 | 0.600 |
| 2013 | Green Bay8 | 7 | 1 | .531 | 1st NFC North | 0 | 1 | .000 | Wild Card Game | Cleveland | 4 | 1 | 0 | 0.800 |
| 2014 | Green Bay12 | 4 | 0 | .750 | 1st NFC North | 1 | 1 | .500 | NFC Championship Game | Dallas | 5 | 3 | 0 | 0.625 |
| 2015 | Green Bay 10 | 6 | Õ | .625 | 2nd NFC North | 1 | 1 | .500 | Divisional Game | Denver | 2 | 2 | 0 | 0.500 |
| 2016 | Green Bay 10 | 6 | Õ | .625 | 1st NFC North | 2 | 1 | .667 | NFC Championship Game | Detroit | 20 | 7 | 0 | 0.741 |
| 2017 | Green Bay7 | ğ | Õ | .438 | 3rd NFC North | - | | | | Green Bay | 0 | 1 | 0 | 0.000 |
| 2018 | Green Bay4 | 7 | 1 | .375 | | | | | | Houston | 3 | 1 | 0 | 0.750 |
| 2020 | Dallas | 10 | Ó | .375 | 3rd NFC East | | | | | Indianapolis | 2 | 2 | 0 | 0.500 |
| 2020 | Dallas | 5 | 0 | .714 | 1st NFC East | ٥ | 1 | .000 | Wild Card Game | Jacksonville | 2 | 2 | 0 | 0.500 |
| 2021 | Dallas | 5 | 0 | .714 | 2nd NFC East | 1 | 1 | .500 | Divisional Game | Kansas City | 2 | 2 | 0 | 0.500 |
| 2022 | Dallas12 | 5 | 0 | .714 | 1st NFC East | 0 | 1 | .000 | Wild Card Game | LA Chargers | 5 | 0 | 0 | 1.000 |
| | | 5 | - | | ISLINFU East | 0 | 1 | | wild Card Game | LA Rams | 7 | 3 | 0 | 0.700 |
| 2024 | Dallas1 | 2 | 0 | .333 | | 0 | 0 | .000 | | Las Vegas | 3 | 1 | 0 | 0.750 |
| Total | s 168 | 104 | 2 | .617 | | 11 | 11 | .500 | | Miami | 3 | 2 | 0 | 0.600 |
| | | | | | | | | | | Minnesota | 18 | 9 | 2 | 0.667 |
| | | | | Year | Position | Toa | m | | | New England | 3 | 3 | 0 | 0.500 |

Position, Team Year New Orleans 1987-88 Graduate Assistant, Fort Hays State N Y Giants 1989-91 Graduate Assistant, Pittsburgh N.Y. Jets 1992..... Wide Receivers, Pittsburgh Philadelphia 1993-94 Offensive Quality Control, Kansas City Chiefs Pittsburgh 1995-98 Quarterbacks, Kansas City Chiefs San Francisco 6 1999...... Quarterbacks, Green Bay Packers Seattle 2000-04 Offensive Coordinator, New Orleans Saints Tampa Bay 2005..... Offensive Coordinator, San Francisco 49ers Tennessee 2006-18 Head Coach, Green Bay Packers Washington 2020-24 Head Coach, Dallas Cowboys Totals

HEAD COACHES \mathbf{x} X

MIKE McCARTHY (168-104-2, 18th Year, 43-27 with Dallas) The Dallas Cowboys named Mike McCarthy the ninth head coach in franchise history on Jan. 8, 2020, and he has led the franchise to three consecutive playoff appearances for the first time since 1991-96. He also won 12 games in each of the last three seasons, the first time Dallas posted three consecutive 12-win seasons since 1993-95. The Cowboys 37 regular season wins since 2021 are the second-most in the NFL during the last three years, trailing only Kansas City (39).

McCarthy is in his 18th year as a head coach - 13 with Green Bay and four with Dallas - along with 13 years as an assistant coach in the NFL, including six as an offensive coordinator.

As a head coach, McCarthy has racked up a 168-104-2 regular season coaching record, and he owns the third-most wins (18th alltime) among active NFL coaches. His teams have qualified for the postseason 12 times, won six NFC North Division titles, two NFC East titles, made four NFC Championship Game appearances and took home a Super Bowl XLV championship held at AT&T Stadium in Arlington, Texas, following the 2010 NFL season.

In 2023 McCarthy led the charges of a team that finished 12-5 for the third straight season. En route to the team's third straight playoff berth, the Dallas offense led the league in points-per-game (29.9) while the Cowboys finished with a +10 turnover differential for the third consecutive season. During his time in Green Bay, McCarthy was known as a prolific offensive mind and the primary play-caller for the Packers. McCarthy's offense finished fourth in the NFL in total offense and third in points-per-game through his 14-year stint with the club.

McCarthy is only the fourth head coach in NFL history to lead a single franchise to eight-or-more consecutive playoff appearances, joining Tom Landry, Chuck Noll and Bill Belichick. Those eight ap-pearances from 2009-16 were more than the rest of the NFC North Division combined over that span (Minnesota, three; Detroit, three; Chicago, one).

McCarthy's nine playoff appearances overall are the most by a Packers coach since the NFL postseason began in 1933, and he guided the Packers to a franchise-record fourth consecutive division title in 2014. With the victory over Dallas in the 2016 playoffs, Mc-Carthy surpassed Vince Lombardi and Mike Holmgren for the most playoff victories in team history (10).

BRIAN DABOLL (16-20-1, 3rd Year)

3 5 0

11 3 0

3

9 5

0 4 0

6 5 0

3 4

2

0.375

0.786

0.750

0 643

0.000

0.667

0 545

0.429

0 500

0.538

0.617

0

0

0

2

3 0

2 0

6 0

168 104

Brian Daboll, who is in his third year with the New York Giants was named the 20th head coach in franchise history on Jan. 28. 2022

Daboll led one of the most successful debut seasons of the franchise in 2022, claiming nine regular season victories and the Giants first postseason win in 11 seasons en route to being named NFL Coach of the Year. He was the first Giants head coach to be named Coach of the Year since Jim Fassel in 1997

In 2023 Daboll oversaw a Giants squad that suffered multiple injuries, including quarterback Daniel Jones, running back Saquon Barkley, and key offensive linemen Andrew Thomas and Evan Neal. At the end of the season, the Giants finished with a 6-11 record.

Prior to New York, Daboll spent four seasons with Buffalo, helping the Bills make three straight postseasons and win two AFC Easi titles. Daboll oversaw the development of Josh Allen, and in Allen's first four seasons (2018-21) he made NFL history as the first player with 100 passing touchdowns and 30 rushing scores.

Daboll was voted the AP's NFL Assistant Coach of the Year in 2020 after the Bills finished 13-3 and won the AFC East for the first time since 1995 and made their first AFC Championship appearance since 1994.

Prior to Buffalo, Daboll served as the offensive coordinator and quarterbacks coach at Alabama in 2017. While at Alabama, the Crimson Tide won their 17th national championship where he was instrumental in the development of Jalen Hurts and Tua Tagovailoa.

Daboll joined Alabama after spending the previous four seasons with New England, his second stint with the team. Daboll spent a total of 11 seasons with the Patriots and helped the organization win five Super Bowl titles. He was an offensive assistant in 2013 before becoming the tight ends coach from 2014-16.

Daboll spent 2012 as Kansas City's offensive coordinator and 2011 as Miami's offensive play caller. Prior to joining the Dolphins Daboll took his first offensive coordinator job with the Cleveland Browns, where he served as the play caller in 2009 and 2010 under Head Coach Eric Mangini.

Daboll also had a stop at the N.Y. Jets as the quarterbacks coach (2007-08), where he helped Hall of Fame quarterback Brett Favre earn a Pro Bowl selection after coming out of retirement.

🛧 THURSDAY NIGHT LIGHTS 🤈

Since Thursday Night Football started airing in 2006, the Cowboys have played 10 contests on the *TNF* broadcast. Dallas is 8-2 in *TNF* games, and 2-0 since the broadcast moved to Prime Video:

| Date 11/29/07 12/4/14 12/1/16 11/30/17 11/29/18 | GB @Chi @Min | W W W W | 41-28 17-15 38-14 13-10 | 12/29/22 11/30/23 | @Chi @Bal* @NO @Ten | Dal W/L L W W W | Score 24-31 17-34 27-17 27-13 41-35 | |
|--|--------------------|------------------|----------------------------------|----------------------|------------------------------|--------------------------------|--|--|
| *played on Tuesday | | | | | | | | |

🛧 PRIMETIME COWBOYS ★

The Dallas Cowboys appeared in six primetime games in 2023. Dallas was 5-1 in primetime bouts in 2023, the most primetime wins among all NFL teams. Dallas will play in six primetime games again in 2024, with the Thursday night tilt at New York being the first. Since 2021, the Cowboys are 13-4 in primetime games, tied with Buffalo and Kansas City for the most primetime wins and the highest primetime winning percentage (.765) during that span:

w

| Vinning Percentage in | Primetime | Games | s - NFL 2021-24 |
|-----------------------|-----------|-------|-----------------|
| Team | W | L | Win% |
| Dallas | 13 | 4 | .765 |
| Detroit | 6 | 2 | .750 |
| Buffalo | 13 | 5 | .722 |
| Kansas City | 13 | 5 | .722 |
| Baltimore | 10 | 4 | .714 |
| Pittsburgh | 12 | 5 | .706 |

🖈 NFL TOP 💯 🕚

NFL Media released its annual Top 100 list, voted on by NFL players, to identify the best in the league heading into the 2024 season. Dallas had five players make this year's Top 100 list, tied for fourth in the league. CeeDee Lamb was the highest ranked Cowboy at No. 13, up 21 spots from his No. 34 ranking in 2023. Below is the list of Cowboys who made the NFL Top 100:

| Dallas Cowboys, 2024 NFL Top 100 | | | | | | | |
|----------------------------------|-----------------|--|--|--|--|--|--|
| Player Rank | Player Rank | | | | | | |
| WR CeeDee Lamb13 | CB DaRon Bland | | | | | | |
| QB Dak Prescott16 | G Zack Martin53 | | | | | | |
| DE Micah Parsons17 | | | | | | | |

Dallas' five players tied for the fourth-most in the league. San Francisco led the pack with nine. Below are the teams with the most players on the 2024 NFL Top 100 list:

| Most Players by Team, 2024 NFL Top 100 | | | | | | | |
|--|---------|---------------------|---------|--|--|--|--|
| Team | Players | | Players | | | | |
| San Francisco 49ers | 9 | Baltimore Ravens | 5 | | | | |
| Miami Dolphins | 8 | Detroit Lions | 5 | | | | |
| New York Jets | 6 | Philadelphia Eagles | 5 | | | | |
| Dallas Cowbovs | | 1 0 | | | | | |

🛪 2024 TEAM CAPTAINS ★

The Dallas Cowboys select three team captains weekly throughout the season, as chosen by the team prior to that week's game. Below are the captains from each week of the 2024 season:

2024 Dallas Cowboys Captains

| | ÷ · |
|---|--|
| Week 1 - at Cleveland OffenseDak Prescott DefenseDeMarcus Lawrence Special TeamsC.J. Goodwin | Week 2 - vs. New Orleans Offense CeeDee Lamb Defense Jourdan Lewis Special Teams Markquese Bell |
| Week 3 - vs. Baltimore | |

Defense Micah Parsons Special Teams.. Israel Mukuamu

ADDING EXPERIENCE

At the start of 2024 free agency, the Cowboys added two outside free agents before adding multiple key veterans later in the spring and deep into training camp. Overall, the Cowboys added 79 years of experience and 10 combined Pro Bowls to their 53man roster and practice squad heading into the regular season.

Below is a list of Dallas' 2024 free agent additions that made the initial 53-man roster or practice squad:

| - | | | | |
|--|-----------|------------------|----------------|--|
| External Free Agent, Date Eric Kendricks, 3/15 | Pos LB | Ехр 10 | Pro Bowls 1 | |
| Ezekiel Elliott, 4/29 | RB | 9 | 3 | |
| *Kelvin Harmon, 7/27 | WR | 3 | - | |
| *Darius Harris, 8/6 | | 4 | - | |
| *Nick Vigil, 8/6 | LB | 9 | - | |
| *Carl Lawson, 8/18 | DE | 8 | - | |
| Linval Joseph, 8/27 | DT | 15 | 2 | |
| *Dalvin Cook, 8/29 | | 8 | 4 | |
| *denotes practice squad | | | | |
| Acquired via trade, Date | | | | |
| Andrew Booth (Min), 8/9 Jordan Phillips (NYG), 8/15 | CB | 3 | - | |
| Jordan Phillips (NYG), 8/15 | DT | 10 | - | |

WINNING TRADITION

79 years

10

The Dallas Cowboys currently own the league's highest all-time regular season winning percentage by current NFL teams:

| Highest Win P | ercentage | - NFL R | egular | Season |
|---------------|-----------|---------|--------|--------|
| Team | W | L | T | Pct |
| Dallas | 563 | 415 | 6 | .576 |
| Green Bay | 801 | 599 | 38 | .572 |
| Baltimore | 257 | 196 | 1 | .567 |
| Chicago | 794 | 636 | 42 | .555 |
| New England | 542 | 435 | 9 | .555 |

* Since 1972, ties have been calculated as half-win and half loss. Prior to 1972 tie games were ignored in calculating a team's winning percentage. Ties since 1972: Dallas (0), Miami (1) Chicago (1), Green Bay (6).

🛧 ALL-TIME STAT COMPARISON 🔸

This week's matchup marks the 124th regular season game between Dallas and the New York Giants. Below is a brief look into the stats of the series:

| Т | EAM | TOTALS | | |
|---|--------|--------------|-------------------|-------------------------|
| | | <u>wboys</u> | Gi | <u>ants</u> |
| Wins | | 75 | | 46 |
| Points | 2,8 | 387 | 2,3 | |
| Total Net Yards | .41,9 | 969 | 37,3 | |
| Net Rushing Yards | . 15,2 | 204 | 13,6 | |
| Net Passing Yards | . 26,7 | 765 | 23,7 | 31 |
| | ~ • • | | | |
| SINGLE | | IE TEAM-H | | onto |
| Points | | wboys | <u>Gi</u> | <u>ants</u> 11/11/62 |
| F OILIS | 52 | 9/10/00 | 41 | |
| | | | | 10/25/10 |
| Total Net Yards | 640 | 11/12/23 | | |
| Net Rushing Yards | 251 | 9/20/09 | 258 | 10/15/61 |
| Net Passing Yards | 472 | 11/12/23 | 428 | 9/8/13 |
| , i i i i i i i i i i i i i i i i i i i | | | | |
| SINGLE-GA | (ME) | INDIVIDUAI | - HIGH | - |
| Cowboys |) | na Varda | | <u>Giants</u> |
| 437 - T. Romo 10/28/12 | | ng Yards | | ning 0/0/12 |
| | | ing Yards | | ining - 9/8/13 |
| 183 - T. Dorsett 11/9/80 | uəm | | R Han | 12/17/95 |
| | eceiv | ving Yards | 1. Hall | ipton 12/17/90 |
| 195 - B. Hayes 9/18/66 | 50014 | | <pre>K Tone</pre> | ey 10/10/21 |
| | | 100 1 | | |

★ PLAYER HIGHLIGHTS VS. NYG ★

Brandon Aubrey – Kicked two field goals and made 11 extra points across two games against the Giants in 2023.

Brandin Cooks – Notched 28 receptions for 388 yards (13.9 avg) and three touchdowns in five meetups with the Giants. Had nine catches for 173 yards and a touchdown in Week 10 last year.

CeeDee Lamb – Recorded 52 receptions for 722 yards (13.9 avg) and three touchdowns across eight games against the Giants. Caught 11 passes for 151 yards (13.7 avg) and scored a touchdown in his last meetup with New York.

DeMarcus Lawrence – Registered 34 tackles, 12.0 sacks, 25 quarterback pressures, 14 tackles for loss, four forced fumbles, one fumble recovery and three passes defended in 17 meetups with the New York Giants.

Micah Parsons – Boasts a perfect 6-0 record against the Giants where he has tallied 14 tackles, 3.0 sacks, 19 quarterback pressures, one tackle for loss and one pass defended.

Dak Prescott – Has a 12-2 career record against the Giants, completing 64.4% of his passes for 3,694 yards and 27 touch-downs, tied for his most against any single opponent.

★ 2024 STAT COMPARISON ★

| (league ra | anking) | |
|------------------------------|----------------|---------------|
| | <u>Cowboys</u> | <u>Giants</u> |
| Record | 1-2 | 1-2 |
| Scoring Avg. (NFL rank) | 25.7 (6) | 15.0 (29) |
| Opp. Scoring Avg. (NFL rank) | 29.7 (30) | 21.3 (18t) |
| Total Off. (NFL rank) | | 294.7 (22) |
| Rushing Off. (NFL rank) | 73.7 (30) | 105.0 (19) |
| Passing Off. (NFL rank) | 269.7 (1) | 189.7 (21) |
| Total Def. (NFL rank) | 372.7 (28) | 318.0 (15) |
| Rushing Def. (NFL rank) | | 131.7 (23) |
| Passing Def. (NFL rank) | 187.0 (14) | 186.3 (13) |
| Kickoff Return Avg. | 26.6 (15) | 25.6 (19) |
| Punt Return Avg. | 19.2 (2) | 6.3 (27) |
| Turnover Margin | 0(13t) | -1 (21t) |
| Penalties | 21 (12) | 23 (6t) |
| Penalty Yards | | 183 (10) |
| ·, · | | |

* NFC FEAST *

The Dallas Cowboys dominated the NFC East in 2023. Dallas went 5-1 against its own division and logged a point differential of +150, the highest point margin against the NFC East in franchise history:

Top-Five Divisional Point Differential - Cowboys History

| 150 | 2023 |
|-----|------|
| 144 | 1998 |
| 139 | 1994 |
| 133 | 2021 |
| 114 | 1971 |
| | |

The Cowboys allowed just 78 points against NFC East opponents in 2023, third-fewest in a season in franchise history:

Points Allowed Against NFC East - Cowboys History

| 41 | |
|----|------|
| 77 | 1998 |
| 78 | 2023 |
| 83 | |

Dallas racked up 228 points against the NFC East - second in a Cowboys season since 2000 and fourth in franchise history:

Points Scored Against NFC East - Cowboys History

| 240 | 2021 |
|-----|------|
| 240 | 1983 |
| 234 | 1994 |
| 228 | 2023 |
| 224 | 1973 |

🛧 ALL IN THE FAMILY 🔸

The Dallas Cowboys went 5-1 against the NFC East in 2023 and are 15-3 against divisional foes since the 2021 season. Dallas holds an all-time record of 227-151-4 against NFC East rivals. Below is a look at Dallas' record against the East:

| w | | т | Pct | Long Win Str. | | Cur. Str Str |
|-----------------|-----|---|------|------------------|------|-----------------|
| | | | | | LUSS | |
| Washington78 | 48 | 2 | .617 | 10 | 4 | W2 |
| NY Giants 75 | 47 | 2 | .613 | 12 | 6 | W6 |
| Philadelphia 74 | 56 | 0 | .569 | 11 | 8 | W1 |
| Totals 227 | 151 | 4 | .598 | - | - | W3 |

FAMILY MATTERS

The Cowboys have posted a record of 17-7 against their division foes since Head Coach Mike McCarthy arrived in 2020, a win total that is the third-most divisional wins by any team over that span:

Most Wins Against Own Division Since 2020

| | J | | | | Current |
|---------------|----------|---|---|------|---------|
| Team \ | N | L | Т | Win% | Streak |
| Buffalo2 | 0 | 5 | 0 | .800 | W4 |
| Kansas City1 | 9 | 5 | 1 | .792 | W1 |
| Dallas1 | 7 | 7 | 0 | .708 | W4 |
| New Orleans 1 | 6 | 8 | Ó | .667 | W4 |

SERIES HISTORY

Dallas and the N.Y. Giants have squared off 124 times, with Dallas holding a 75-47-2 advantage. The teams faced off in one playoff game - a 2007 Divisional game the Giants won. Dallas and New York battled to a tie in their first-ever meeting. The Cowboys have taken 13 of the last 14 from the Giants, including six consecutive wins. Below is a look at the last 20 meetings:

| Date | Loc. | Dal | Score | Date | Loc. | Dal | Score |
|---|---|-----------------------|--|--|---|------------------|--|
| 10/19/14 | Dal | W/L | 31-21 | 9/8/19 | Dal | W/L | 35-17 |
| 11/23/14 | NYG | W | 31-28 | 11/4/19 | NYG | W | 37-18 |
| 9/13/15 | Dal | W | 27-26 | 10/11/20 | Dal | W | 37-34 |
| 10/25/15 | NYG | W | 20-27 | 1/3/21 | NYG | W | 19-23 |
| 9/11/16 12/11/16 9/10/17 12/10/17 9/16/18 12/30/18 | Dal NYG Dal NYG Dal Dal NYG | W W W W W | 19-20 7-10 19-3 30-10 20-13 36-35 | 10/10/21 12/19/21 9/26/22 11/24/22 9/10/23 11/12/23 | Dal NYG NYG Dal @NY(Dal | Ŵ W W W | 44-20 21-6 23-16 28-20 40-0 49-17 |

TINSIDE THE SERIES HISTORY

The series between the Dallas Cowboys and New York Giants has been around since Dallas' inaugural season (1960). In total, the clubs have met 124 times, including one postseason game.

In the 124 games of the series there has been:

- * Sixty-three games decided by double digits
- * Twenty-five games decided by 20-plus points
- * Two Thanksgiving Day games both Dallas wins (1992, 2022)
 * One postseason game, with the Cowboys suffering a 17-21
- loss to the N.Y. Giants in the 2008 Divisional Round * Twelve-game winning streak by Dallas from 1974-1980
- * One shutout by Dallas (9/10/23) largest shutout in Cowboys history
- * A 45-point win by Dallas (9/8/66) biggest series win
- * A 31-point win by the N.Y. Giants (10/16/60)
- * A 34-26-1 road record for Dallas

HOME IS WHERE THE TDS ARE

Dak Prescott has proven to be one of the top quarterbacks in the league when playing at home. Since he entered the league in 2016, Prescott's 140 total touchdowns (121 passing, 19 rushing) at AT&T Stadium are the most combined passing and rushing touchdowns at home during that span:

Passing and Rushing Touchdowns at Home - NFL

| Since 2016 | | | | | | |
|----------------|-----|--------|--------|-------|--|--|
| Player | Gms | PassTD | RushTD | TotTD | | |
| Dak Prescott | 60 | 121 | 19 | 140 | | |
| Russell Wilson | 60 | 124 | 7 | 131 | | |
| Tom Brady | 54 | 118 | 6 | 124 | | |
| Kirk Cousins | | 117 | 7 | 124 | | |
| Aaron Rodgers | 54 | 116 | 7 | 123 | | |
| Josh Allen | 50 | 91 | 27 | 118 | | |

Overall, Dallas has scored 135 touchdowns in 35 games at home versus 90 touchdowns in 35 games on the road since 2020. Dallas' 135 home touchdowns lead the NFL over that span:

| Overall Touchdowns at Home Since 2020 - NFL | | | | | | |
|---|-------|-----|------|-------|--|--|
| Team | Games | TD | TD/G | Pts/G | | |
| Dallas | 35 | 135 | 3.86 | 32.6 | | |
| Buffalo | 36 | 130 | 3.61 | 30.1 | | |
| Detroit | 35 | 115 | 3.29 | 27.3 | | |
| Philadelphia | 35 | 110 | 3.14 | 26.5 | | |
| Green Bay | 34 | 106 | 3.12 | 26.0 | | |

HOME COOKING

Since AT&T Stadium opened in 2009, Dallas has posted a 74-49 regular season record at home. Since Head Coach Mike Mc-Carthy arrived in 2020, the Cowboys have utilized their home field advantage, going 25-10 at AT&T Stadium, tied for the fourth-most home wins in the NFL since 2020:

NFL Team Home Wins Since 2020

| | 1101110 1111 | 10 0111 | | | | |
|-------------|--------------|---------|----|---|-------|--|
| Team | Games | W | L | Т | Win % | |
| Buffalo | 36 | 29 | 7 | 0 | .806 | |
| Kansas City | 36 | 27 | 9 | 0 | .750 | |
| Green Bay | | 26 | 8 | 0 | .765 | |
| Dallas | 35 | 25 | 10 | 0 | .735 | |
| Miami | 36 | 25 | 11 | 0 | .694 | |

POINT MEN AT HOME ★

Dallas lit up the 175-foot scoreboard at AT&T Stadium in 2023, as it led the NFL with 37.4 points-per-game at home. The Cowboys scored 299 total points at home, a single-season franchise record and the fifth-most home points in a single NFL regular season.

Since Head Coach Mike McCarthy arrived in 2020, Dallas is averaging 32.6 points-per-game at home, most in the NFL during that span:

| Points-Per-Game at Home - NFL 2020-24 | | | | |
|---------------------------------------|------|--------------|------|--|
| Team, Season | PPG | Team, Season | PPG | |
| Dallas | 32.6 | Philadelphia | | |
| Buffalo | 29.6 | Baltimore | | |
| Detroit | 27.3 | Green Bay | 26.0 | |



★ AT&T STADIUM RECORD...

The Dallas Cowboys are in their 16th regular season calling AT&T Stadium home. Dallas' first game at the venue was on Sept. 20, 2009 - a 31-33 loss to the N.Y. Giants. The club's first win

came a week later with a 21-7 decision over Carolina. Dallas was 8-0 at AT&T Stadium in 2023, and before losing to New Orleans in Week 2 of 2024, they held a 16-game win streak at home, the second-longest home win streak in franchise history (18 from 1979-81). Dallas joined the New England Patriots as the only teams since 2000 to win at least 16 straight regular season home games. Below is a breakdown of the club's record at AT&T Stadium:

| Regular season . Postseason Overall. | | 77 | 3-3 | P | ost |
|--|--|---|--|------------------|---|
| September October November December January | | | 17-8 7-14 0-16 18-9 | - | -3 |
| Playing at noon Playing at 3:30 Playing in prime time | | | 4-11 8-24 2-14 | 1 | -3 2-0 |
| Thursday Saturday Sunday Monday | | | 2-2 9-34 | 2 1 | 2-0 -3 |
| Fully closed stadium Fully open stadium Roof open, doors close Roof closed, doors oper | d | 1 | 2-11 2-5 | 3 | -3 |
| Playing against the NFC Playing against the NFC Playing against the AFC | | | 0-15 6-19 8-14 | 1 | -0 2-3 |
| Team W L Arizona0 3 Atlanta3 1 Baltimore1 1 Buffalo1 1 Carolina2 1 Chicago2 2 Cincinnati2 0 Delveland1 1 Denver0 2 Detroit | Feam-by Pct .000 .500 .500 .667 .500 .000 .500 .000 .833 .000 .000 .000 .000 | y-team Team Minnesota New England New Orleans N.Y. Giants N.Y. Jets Philadelphia . Pittsburgh San Francisco Seattle Tampa Bay Tennessee Washington | 1 10 1 1 1 1 3 3 3 | L113516112124 | Pct .500 .400 .600 .500 .500 .500 .500 .750 .000 .733 |
| Jacksonville1 1 Kansas City1 0 1 LA Chargers0 2 LA Rams4 1 Las Vegas2 1 | .500 .000 .000 .800 .667 .000 | Postseason Detroit Green Bay Philadelphia . Seattle San Francisco | 0 1 1 | 0 2 0 0 | 1.000 .000 1.000 1.000 .000 |

Dallas finished 2023 with an 8-0 record at AT&T Stadium in 2023. It marked just the fourth time in franchise history that Dallas went undefeated at home, joining the 1980, 1981 and 1969 teams.

Undefeated Seasons at Home – Dallas Cowboys

| Season 2023 1981 | Wins | Wins 8 8 | Record 8-0 8-0 | |
|-------------------------------|--------|----------------|----------------------|--|
| 1980 1969 | 8 6 | 8 4 | 8-0 6-0-1 | |

Dallas' offense has averaged 400.6 yards per-game at AT&T Stadium since 2020, most in the NFL.



The Cowboys have intercercepted 39 passes at home since 2020, most in the NFL.

Dallas is averaging 281.1 passing yards-per-rush at home since 2020. first in the NFL.

\star THE DALLAS COWBOYS - A CHAMPIONSHIP TRADITION \star

| SUPER BOWL CHAMPIONSHIPS | |
|-----------------------------|--|
| New England Patriots | |
| San Francisco 49ers5 | |
| Green Bay Packers 4 | |
| New York Giants 4 | |
| Denver Broncos3 | |
| Kansas City Chiefs 3 | |
| Oakland Raiders3 | |
| Washington Commanders 3 | |

| POSTSEASON GAMES | |
|---|--|
| DALLAS COWBOYS67Pittsburgh Steelers64Green Bay Packers63San Francisco 49ers62New England Patriots59StL/LA Rams54Minnesota Vikings52 | |

SUPER BOWL APPEARANCES

| New England Patriots | . 11 |
|------------------------|------|
| DALLAŠ COWBOYS | |
| Pittsburgh Steelers | 8 |
| Denver Broncos | 8 |
| San Francisco 49ers | 8 |
| Kansas City Chiefs | 6 |
| Green Bay Packers | 5 |
| Miami Dolphins | 5 |
| New York Giants | 5 |
| Oakland Raiders | 5 |
| Washington Commanders. | 5 |

CONSEC. POSTSEASON APPEARANCES

| New England Patriots (2009-19)11 |
|----------------------------------|
| DALLAS COWBOYS (1975-83)9 |
| Indianapolis Colts (2002-10) 9 |
| DALLAS COWBOYS (1966-73)8 |
| Pittsburgh Steelers (1972-79)8 |
| Los Angeles Rams (1973-80)8 |
| San Francisco 49ers (1983-90)8 |

| DALLAS COWBOYS | |
|---------------------|----|
| Pittsburgh Steelers | 36 |
| StL/LA Řams | |
| Oak/LV Raiders | 25 |
| New York Giants | 25 |
| Philadelphia Eagles | 25 |

CONSECUTIVE WINNING SEASONS

DALLAS COWBOYS (1966-85) ...20 New England Patriots (2001-19) .19 Oakland Raiders (1965-80) ... 16 San Francisco 49ers (1983-98). 16 Chicago Bears (1930-44) 15 Green Bay Packers (1934-47)...14

POSTSEASON APPEARANCES

| DALLAS COWBOYS | 36 |
|----------------------|----|
| Green Bay Packers | |
| Pittsburgh Steelers | 34 |
| New York Giants | |
| Cle./StL/LA Rams | 32 |
| Minnesota Vikings | 31 |
| Philadelphia Eagles | |
| Indianapolis Colts | |
| San Francisco 49ers | |
| New England Patriots | 28 |
| Chicago Bears | |

ALL-TIME REGULAR SEASON WINNING %

| DALLAS COWBOYS | 0.576 |
|----------------------|-------|
| Green Bay Packers | 0.572 |
| Baltimore Ravens | 0.567 |
| Chicago Bears | 0.555 |
| New England Patriots | 0.555 |
| Miami Dolphins | 0.553 |
| Kansas City Chiefs | 0.549 |
| | |

| 46 SEASON .500-OR-B | | POSTS | 36 SEASON RANCES | 20 DIVIS TITI | ION | NF Cham Game | | SHIP | 8 NF Champic | C NSHIPS | 5 Super Champic | BOWL |
|---|--|--|--|--|--|--|--|------------------------------|--------------------------------------|----------------------|-----------------------|----------------------|
| 1965 1982 1966 1983 1967 1984 1968 1983 1969 1991 1970 1992 1971 1993 1972 1994 1973 1995 1974 1996 1975 1998 1976 1999 1978 2006 1980 2007 1981 2008 | 2011 2012 2013 2014 2016 2017 2018 2019 2021 2022 2023 | 1966 1967 1968 1969 1970 1971 1972 1973 1975 1976 1977 1978 1979 1980 1981 1982 1983 1983 | 1991 1992 1993 1994 1995 1996 1998 1999 2003 2006 2007 2009 2014 2016 2018 2021 2022 2023 | 1966 1967 1968 1970 1971 1973 1976 1977 1978 1979 1981 1985 | 1992 1993 1994 1995 1996 1998 2007 2009 2014 2016 2018 2021 2023 | 1966 1967 1970 1971 1972 1973 | 1975 1977 1978 1980 1981 1982 | 1992 1993 1994 1995 | 1970 1971 1975 1977 1978 | 1992 1993 1995 | 1971 1977 | 1992 1993 1995 |



PRO BOWL COWBOYS

 \star

Over the last decade, Dallas has selected 15 players in the NFL Draft that have gone on to make at least one Pro Bowl - the most in the NFL over that span. Baltimore has selected the second-most with 12 Pro Bowl draft picks since 2014. Since 1989 Dallas has sent 61 different players to the Pro Bowl, and of those, Dallas drafted 43.

COWBOYS PRO BOWL DRAFT PICKS SINCE 2014 (BY YEAR DRAFTED)

2014: Zack Martin (9)* 2014: DeMarcus Lawrence (4) 2015: Byron Jones (1)* 2016: Dak Prescott (3) 2016: Ezekiel Elliott (3)* 2016: Jaylon Smith (1) 2018: Leighton Vander Esch (1)* 2019: Tony Pollard (1)



2020: Tyler Biadasz (1) 2020: Trevon Diggs (2) 2020: CeeDee Lamb (3)* 2021: Micah Parsons (3)* 2022: DaRon Bland (1) 2022: Jake Ferguson (1) 2022: Tyler Smith (1)*

 \star

*First round picks

DAK PRESCOTT NOTES

1st

2nd

3rd



All-Time Ranks - Cowboys QBs

- Completion Pct. (66.8%)
- Passing Touchdowns (206)
- Passing Yards (30,310)
- Attempts (3,995)
- Completions (2,669)
- Total Wins (74)

★ 30K CLUB ★

In Week Three against Baltimore (9/22), Dak Prescott surpassed 30,000 career passing yards, becoming the ninth quarterback in NFL history to reach the 30,000-yard mark in his first 117 career games:

30,000 Career Passing Yards in First 117 Career Games NFL History

| Player, Team | PassYds |
|-----------------------|---------|
| Matthew Stafford, Det | 32,154 |
| Dan Marino, Mia | 30,687 |
| Kurt Warner, StL | 30,505 |
| Kirk Cousins, Was/Min | 30,325 |
| Peyton Manning, Ind | 30,310 |
| Dak Prescott, Dal | |
| Jared Goff, LAR/Det | 30,109 |
| Aaron Rodgers, GB | 30,069 |

🖈 DOWN FIELD DAK 🛧

Dak Prescott pushed the ball down the field in 2023, tying for fourth in the league with 62 big play (20+ yards) passes. Through three games in 2024, Prescott has continued to seek out big plays in the passing game, as his 10 completions of 20-plus yards are tied for fourth in the NFL:

Big Play Passes - NFL 2024

| Player | 20+ Comp | Player | 20+ Comp |
|---------------------|----------|----------------|----------|
| Brock Purdy, SF | | Trevor Lawren | |
| Gardner Minshew, | _V 12 | Jalen Hurts, P | hi 9 |
| Matthew Stafford, L | AR 11 | Jayden Daniel | |
| Dak Prescott, Dal | 10 | 5 | |

r PRESSURE IS PRIVELEGE 🤈

When opponents bring five-or-more pass rushers in 2024, Dak Prescott has completed 60.0% of his passes for 209 yards and two touchdowns, a 113.6 passer rating against the blitz that leads the NFL, per *Pro Football Focus*:

| Passer Rating Against the Blitz - NFL 2024 | | | | | | | | |
|--|----|----|-------|---|---|-------|--|--|
| | | | | | | Rtng | | |
| Dak Prescott, Dal | 25 | 15 | 60.0% | 2 | 0 | 113.6 | | |
| Brock Purdy, SF | 30 | 19 | 63.3% | 2 | 0 | 106.9 | | |
| C.J. Stroud, Hou | 24 | 15 | 62.5% | 1 | 0 | 105.4 | | |
| Lamar Jackson, Bal. | 15 | 8 | 53.3% | 1 | 0 | 105.2 | | |

Prescott's 60.0 completion percentage against the blitz in 2024 is also fourth in the NFL in 2024. He led the league in completion percentage against the blitz in 2023 (60.1%).

🖌 DAK TO THE FUTURE 🔺

Now in his ninth pro season, Dak Prescott ranks first in completion percentage (66.8%), second in passing touchowns (206), third in completions (2,669), attempts (3,995), passing yards (30,310) and fourth in wins (74) in team history:

| Dallas Cowb | oys |
|-----------------|-----|
| WINS AS STARTER | |
| Troy Aikman | 94 |
| Roger Staubach | 85 |
| Tony Romo | 78 |
| Dak Prescott | 74 |
| Danny White | 62 |

...

| ; A | All-Time QB Chart | | | | |
|-----|-------------------|--------|--|--|--|
| | PASSING YARDS | | | | |
| | Tony Romo | | | | |
| | Troy Aikman | 32,942 | | | |
| | Dak Prescott | 30,310 | | | |
| | Roger Staubach | 22,700 | | | |
| | Danny White | 21,959 | | | |

ATTEMPTS

| | , |
|----------------|-------|
| Troy Aikman | 4,715 |
| Tony Romo | 4,335 |
| Dak Prescott | 3,995 |
| Roger Staubach | 2,958 |
| Danny White | 2,950 |

| COMPLETIONS | | | | | |
|----------------|--------------------|--|--|--|--|
| Troy Aikman | 2,898 | | | | |
| Tony Romo | 2,829 | | | | |
| Dak Prescott | Dak Prescott 2,669 | | | | |
| Danny White | 1,761 | | | | |
| Roger Staubach | 1,685 | | | | |

| PASSING TOUCHDOWNS | | | |
|--------------------|-----|--|--|
| Tony Romo | 247 | | |
| Dak Prescott | 206 | | |
| Trov Aikman | 165 | | |
| Danny White | 155 | | |
| Roger Staubach | 153 | | |
| COMPLETION PCT | | | |

| Dak Prescott | 66.8% |
|----------------|-------|
| Tony Romo | 65.3% |
| Troy Aikman | 61.5% |
| Danny White | 59.7% |
| Roger Staubach | 57.0% |

\star LEADING THE CHARGE γ

Over the last four seasons, the Cowboys are scoring 27.6 offensive points-per-game when Dak Prescott is under center, most in the NFL by any quarterback with 25-or-more starts since 2021:

| Offensive | Points-Per-Game | With | Starting | Quarterback |
|-----------|-----------------|------|----------|-------------|
| | | | | |

| NFL - 2021-24 | | | | |
|---------------------|----|------|--|--|
| QB, Team | GS | PPG | | |
| Dak Prescott, Dal | 48 | 27.6 | | |
| Josh Allen, Buf | | 27.2 | | |
| Patrick Mahomes, KC | 53 | 25.5 | | |
| Lamar Jackson, Bal | 44 | 25.3 | | |
| Jalen Hurts, Phi | | 25.1 | | |



Dak Prescott completed six passes of 20-plus yards against Baltimore (9/22), tied for the most by a quarterback in a game this season.

DAK PRESCOTT NOTES, CONT.

★ DAK'S RECORD WHEN... 🕆

Since taking over as Dallas' starting quarterback in 2016, Dak Prescott has compiled a 74-43 regular season record in 117 career starts, and he is 2-5 in the postseason. Below is a look at Prescott's record under several different circumstances:

| Playing at home: Playing on the road: | Regula i 43-17 31-26 | • Post 1-3 1-2 |
|--|--|--|
| Playing indoors: Playing outdoors: | | 1-3 1-2 |
| Playing against the NFC East: Playing against the NFC (non- Playing against the AFC: | | 2-5 |
| Playing on Thursday: Playing on Saturday Playing on Sunday: Playing on Sunday night Playing on Monday night: | | 1-1 0-4 1-0 |
| Playing on artificial turf: Playing on natural grass: | | 1-3 1-2 |
| Offense totals over 400 yards: Throws for over 300 yards: Throws for 200-299 yards: Attempts 30 passes-or-more | | 1-2 1-2 1-3 2-5 |
| Throws only one touchdown: . Throws more than one touchdo Completes 65.0%-or-more of h Averages more than 7.0 yards- Has more than one Big Play (29) | own: | 1-3 1-2 2-1 1-2 2-2 |
| Throws no interceptions: Throws one interception: Throws more than one intercept Records at least 100.0 passer | | 1-1 1-2 0-2 1-1 |
| Commits no turnovers | 42-10 | 1-1 |
| Against teams with winning rec Against teams with .500 record Against teams with losing reco | cord: | 1-5 1-0 |
| Has between one-five rush atte Has five-or-more rush attempts | empts 47-34 | 0-4 2-1 |
| Sacked one time-or-less: Sacked more than once: | | 2-2 0-3 |
| September: October: November: December: January: | | 2-5 |
| Team-b Team W L Pct | oy-team Team W | L Pct |
| Arizona 1 2 .333 Atlanta 3 1 .750 Baltimore 1 1 .500 Buffalo 0 2 .000 Carolina 2 1 .667 Chicago 2 1 .667 Cincinnati 1 0 1.000 Cleveland 2 1 .667 Denver 0 2 .000 Detroit 5 0 1.000 Green Bay 1 3 .250 Houston 1 1 .500 | Minnesota2 New England2 New Orleans2 N.Y. Giants12 N.Y. Jets1 Philadelphia9 Pittsburgh1 San Francisco.2 Seattle1 Tampa Bay2 Tennessee1 Washington11 | 1 .667 1 .667 2 .500 2 .857 1 .500 4 .692 0 1.000 1 .667 3 .2500 2 .500 1 .500 2 .500 2 .846 |
| Jacksonville1 1 .500 Kansas City1 1 .500 LA Chargers2 1 .667 LA Rams 2 2.500 Las Vegas 1 1 .500 Miami 1 1 .500 | Postseason Green Bay 0 L.A. Rams 0 San Francisco 0 Seattle 1 Tampa Bay 1 | 2 .000 1 .000 2 .000 0 1.000 0 1.000 |

🛛 QB WINS ★

In his ninth season as the Dallas Cowboys quarterback, Dak Prescott has proven to be a winner, as his 74 regular season victories are fourth in team history and rank third among NFL quarterbacks since 2016:

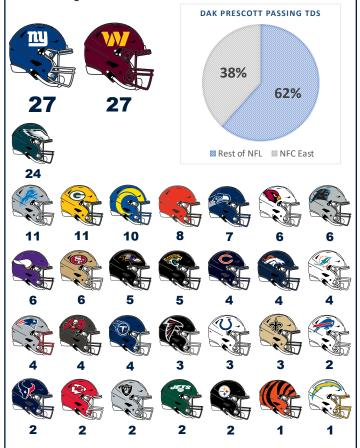
| Wins by Starting | NFL Q | B - 2010 | 6-23 | |
|-----------------------------|-------|----------|------|------|
| Player | W | L | Т | Win% |
| Tom Brady, NE/TB | 79 | 31 | 0 | .718 |
| Patrick Mahomes, KC | 77 | 22 | 0 | .778 |
| Dak Prescott, Dal | 74 | 43 | 0 | .632 |
| Aaron Rodgers, GB/NYJ | 70 | 37 | 1 | .653 |
| Russell Wilson, Sea/Den/Pit | | 54 | 1 | .560 |
| Jared Goff, LAR/Det | 68 | 51 | 1 | .571 |

Since 2016, Prescott has the most wins against his division than any other NFL quarterback, going 32-8 in games he has started against the NFC East:

| Player | Wins | Player | Wins |
|---|------|----------------------|-------|
| Player Dak Prescott, Dal Tom Brady, NE/TB | 32 | Patrick Mahomes, KC. | 30 |
| Tom Brady, NE/TB | 31 | Aaron Rodgers, GB/N | YJ 27 |

PRESCOTT TDs BY TEAM

Dak Prescott has thrown a touchdown pass against all 31 NFL teams in the regular season. He is the 30th quarterback in NFL history to throw at least one touchdown pass against 31-or-more opponents. Below is a team-by-team breakdown of his touchdowns through the air:



Prescott has added 14 passing touchdowns in his postseason career. Below is a team-by-team breakdown of his postseason touchdowns through the air:



DAK PRESCOTT NOTES, CONT.

Т

Ľ Γ

★ LEADING THE WAY

Dak Prescott has aired it out early in 2024, as his 122 pass attempts lead the NFL. Prescott has also racked up a plethora of yards, leading the NFL with 851 passing yards in 2024:

NFL Passsing Yards - 2024

| QB, Team Dak Prescott, Dal | Comp | | Comp% 60.7% | PsYds <i>851</i> | |
|-------------------------------|------|-----|----------------|---------------------|--|
| Brock Purdy, SF | | 95 | 72.6% | 842 | |
| Geno Smith, Sea | 77 | 103 | 74.8% | 787 | |
| Jalen Hurts, Phi | 72 | 102 | 70.6% | 772 | |
| Matthew Stafford, LAF | R 69 | 101 | 68.3% | 754 | |

QB RATINGS AT 100.0

Dak Prescott has 61 career games with a 100.0 passer rating second in team history behind Tony Romo (67). In 2023 Prescott had 11 games with a 100.0 rating, most in the NFL:

100.0 QB Rating Games - NFL 2023

| | s Player | Games |
|----------------------|------------------|-------|
| Dak Prescott, Dal 11 | Derek Carr, NO | 9 |
| Brock Purdy, SF10 | Four others tied | 8 |
| Jordan Love, GB10 | | |

Prescott's 11 games in 2023 also tied his franchise record that he set in 2016 for the most 100.0 rating games in a season. Prescott's 61 career games with at least a 100.0 rating from

2016-24 are tied for the second-most 100.0 rating games by a quarterback in his first nine seasons in NFL history.

| 100.0 QB Rating Games - First Nine Seasons | | | | |
|--|-------|---------|--|--|
| Player | Games | Seasons | | |
| Russell Wilson | 74 | 2012-20 | | |
| Dak Prescott | 61 | 2016-24 | | |
| Matt Ryan | 61 | 2008-16 | | |
| Patrick Mahomes | 54 | 2018-24 | | |

RUSH + PASS TDs

Dak Prescott threw two touchdowns and rushed for a score in Week Three against Baltimore (9/22). It was his 21st game with a rushing touchdown and passing touchdown in the same game, most in franchise history:

| Games with Rushing TD + Passing TD - Cowboys History | | | |
|--|-------|--------------|-------|
| Player | Games | Player | Games |
| Dak Prescott | 21 | Don Meredith | 10 |
| Roger Staubach | | | |

Prescott's 21 career games with a rushing touchdown and passing touchdown are also the second-most since he was drafted in 2016:

| Games with Rushing TD + Passing TD - NFL Since 2016 | | | nce 2016 |
|---|-------|--------------------|----------|
| Player | Ğames | | Games |
| Josh Allen, Buf | | Kyler Murray, Ari | |
| Dak Prescott, Dal | 21 | Russell Wilson, Se | ea/Den15 |
| Jalen Hurts, Phi | 18 | Lamar Jackson, Ba | al 15 |

MOVING UP THE CHARTS

Dak Prescott threw for 379 yards in Week Three against Balti-more (9/22), his 27th career 300-yard game. Prescott's 27 career games with at least 300 yards through the air are second in Cowboys history:

| Player Tony Romo | Games |
|----------------------------|-------|
| Tony Romo | 46 |
| Dak Prescott | |
| Trov Aikman | 13 |
| Troy Aikman Danny White | 10 |

TOUCHDOWNS GALORE

Dak Prescott led the NFL with 36 touchdown passes in 2023. He joined Bob Waterfield (1945-46) as the only two quarterbacks in NFL history to lead the league in passing touchdowns just one year after leading the NFL in interceptions.

| Passing Touchdowns - NFL 2023 | | | |
|-------------------------------|---------|-------------------|---------|
| Player, Team | Pass TD | | Pass TD |
| Dak Prescott, Dal | 36 | Jared Goff, Det | |
| Jordan Love, GB | | Josh Allen, Buf | |
| Brock Purdy, SF | 31 | Tua Tagovailoa, M | 1ia 29 |

Prescott also became the first quarterback in Cowboys history to lead the NFL in passing touchdowns outright. Roger Staubach tied the league lead (23) in 1973.

Prescott's 36 touchdown passes in 2023 tied for second in single-season team history, trailing only his franchise record of 37 passing touchdowns that he set in 2021:

| Passing Touchdowns in a S | Sea |
|---------------------------|-----|
| Player, Season Pass TD | F |
| Dak Prescott, 202137 | - |
| Dak Prescott, 202336 | 1 - |
| Tony Romo, 200736 | - |

| 5 | eason - Cowboys F | listory |
|---|-------------------|---------|
| | Player, Season | Pass TD |
| | Tony Romo, 2014. | |
| | Tony Romo, 2013. | |
| | Tony Romo, 2011. | |

QBS MULTIPLE TOUCHDOWNS

Dak Prescott had 11 multi-passing touchdown games in 2023, tied with Jordan Love for most in the NFL and tied for second in single-season franchise history:

| Multi-Passing | Touchdown | Games in | a Season | | | |
|-----------------|-----------|----------|----------|--|--|--|
| Cowboys History | | | | | | |

| | instory | | |
|---------------------|---------|-----------------|-------|
| Player, Season | Games | Player, Season | Games |
| Tony Romo, 2007 | | Tony Romo, 2014 | 11 |
| Dak Prescott, 2023. | 11 | Tony Romo, 2011 | 11 |
| Dak Prescott. 2021 | 11 | | |

Prescott has one multi-touchdown game in 2024, and his 64 career games with two-or-more touchdown passes rank second in team history behind Tony Romo (79).

Prescott also recorded three-or-more touchdown passes in six games in 2023, most in the NFL. Prescott's 36 career three-touchdown games rank second in franchise history:

| Three Passing T | ouchdown | Games - Dallas Cov | vboys |
|--|-----------------------|---|----------------|
| Player | Games | Player | Games |
| Tony Romo Dak Prescott Danny White | 40 36 20 | Roger Staubach Don Meredith Troy Aikman | 17 14 20 |

Prescott threw four touchdowns in four games in 2023, most in the NFL. His 11 career games with four scores through the air are the most in franchise history:

| Four Passing Touchdow | n Games - Dallas Cowboys |
|-----------------------|--------------------------|
| Player Games | Player Games |
| Dak Prescott11 | Don Meredith6 |
| Tony Romo10 | Troy Aikman3 |
| Danny White8 | Craig Morton2 |

FOUR STAR RATING

Dak Prescott ranks seventh in NFL history in passer rating, edging out Tony Romo (97.1) as the highest-rated passer in Cow boys history (min. 1,500 pass attempts):

All-Time NFL Quarterback Rating

| | | | | | | TD/IN1 | г |
|------------------------|-------|------|--------|-----|-----|--------|-------|
| Player Att | Cmp | Pct | Yds | TD | Int | Ratio | Rate |
| Aaron Rodgers 7,747 | 5,059 | 65.3 | 59,679 | 480 | 106 | 4.52 | 103.6 |
| Patrick Mahomes. 3,682 | 2,450 | 66.5 | 29,083 | 224 | 67 | 3.48 | 103.1 |
| Russell Wilson 5,665 | 3,668 | 64.7 | 43,653 | 334 | 106 | 3.15 | 100.0 |
| Deshaun Watson 2,205 | 1,457 | 66.1 | 17,307 | 121 | 47 | 2.62 | 99.3 |
| Joe Burrow 1,998 | 1,361 | 68.1 | 14,829 | 102 | 37 | 2.62 | 99.1 |
| Drew Brees 10,551 | 7,142 | 67.7 | 80,358 | 571 | 243 | 2.35 | 98.7 |
| Dak Prescott 3,995 | 2,669 | 66.8 | 30,310 | 206 | 76 | 2.73 | 98.6 |
| Kirk Cousins 5,261 | 3,521 | 66.9 | 40,097 | 274 | 113 | 2.45 | 98.0 |
| Lamar Jackson 2,202 | 1,421 | 64.5 | 16,589 | 128 | 46 | 2.78 | 97.9 |

DAK PRESCOTT NOTES, CONT.

THIRD DOWN DARLING

Dak Prescott's ability to make the play that extends the drive on third down should not be overlooked, especially in passing situations. In 2023 Prescott led all NFL quarterbacks in completion percentage (69.0%) and passer rating (116.7) on third down. In 2024 Prescott has the fifth-highest passer rating (122.3) on

third down:

Third Down Passer Rating - 2024 NFL QBs min. 10 third down pass attempts

| Player | Att. | Comp | Pct% | TD | INT | Rtng |
|-------------------|------|------|-------|----|-----|-------|
| Kyler Murray, Ari | 18 | 14 | 77.8% | 2 | 0 | 141.9 |
| Josh Allen, Buf | 20 | 13 | 65.0% | 3 | 0 | 137.5 |
| Malik Willis, GB | | 12 | 70.6% | 1 | 0 | 127.1 |
| Andy Dalton, Car | 11 | 8 | 72.7% | 1 | 0 | 125.9 |
| Dak Prescott, Dal | | 19 | 70.4% | 2 | 0 | 122.3 |

Prescott has proved to be successful through the air on third down throughout his career, as his 105.5 third down passer rating since 2021 ranks fifth among all NFL quarterbacks:

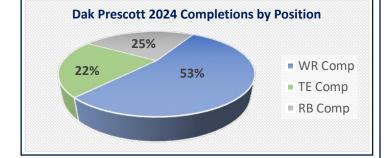
| Third Down Passer Rating - 2021-2 | Third | Down | Passer | Rating | - 2021-2 | 4 |
|-----------------------------------|-------|------|--------|--------|----------|---|
|-----------------------------------|-------|------|--------|--------|----------|---|

| Player At | t. | Comp | Pct% 64.2% | TD | INT | Rtng |
|-----------------------|----|------|----------------------|----|-----|-------|
| Brock Purdy, SF173 | 3 | 111 | 64.2% | 14 | 2 | 111.7 |
| Kyler Murray, Ari | 7 | 179 | 62.4% | 25 | 5 | 107.7 |
| Joe Burrow, Cin | 8 | 270 | 69.6% | | | |
| Patrick Mahomes, KC45 | 7 | 288 | 63.0% | 43 | 17 | 106.1 |
| Dak Prescott, Dal41 | 8 | 265 | | | | 105.5 |

au pass distribution $\, \star \,$

In 2024 Dak Prescott has completed 74-of-122 passes for 851 yards, four touchdowns and two interceptions. Below is a breakdown of Prescott's targets by position and player in 2024:

| | Position Breakdown | | | | | | | |
|-----------------|--------------------|------|------------------|----------|----|--|--|--|
| Comp. | Yds | TD | Comp. | Yds | TD | | | |
| WR | 536 | 4 | RB 18 | 157 | 0 | | | |
| TE16 | 158 | 0 | | | - | | | |
| | er Brea | kdow | n by Completions | | | | | |
| Player Cmp | Yds | TD | Player Cmp |) Yds | TD | | | |
| C. Lamb13 | 218 | 1 | E. Elliott5 | 31 | 0 | | | |
| J. Tolbert10 | 136 | 1 | H. Luepke4 | 59 52 | 0 | | | |
| J. Ferguson9 | 110 | 0 | J. Brooks3 | 52 | 0 | | | |
| B. Cooks8 | 75 | 0 | K. Turpin 2 | 4 | 0 | | | |
| R. Dowdle8 | 59 | 0 | D. Vaughn1 | 8 | 0 | | | |
| L. Schoonmaker7 | 48 | 0 | T. Smith1 | 0 | 0 | | | |
| K. Turpin5 | 55 | 1 | | | | | | |



AIR IT OUT ★

Dak Prescott has been aggressive in his decision making in 2024, pushing the ball downfield in an effort to pick up chunk plays for the offense. Prescott is averaging 9.0 air yards-per-attempt in 2024, the fifth-highest mark in the NFL and the second-highest in his career:

Air Yards-Per-Attempt - NFL 2024

| Player AY/Att | Player AY/Att |
|--------------------------------|-------------------------|
| Anthony Richardson, Ind., 12.6 | Kyler Murray, Ari 9.5 |
| Trevor Lawrence, Jax 9.9 | Dak Prescott, Dal |
| Brock Purdy, SF9.7 | Caleb Williams, Chi 8.8 |

Below is a year-by-year breakdown of Prescott's air yards-perattempt:

Dak Prescott Air Yards-Per-Attempt, Career Breakdown

| Year | Att | Air Yds | AY/Att | |
|----------|---------------------|---------|--------|--|
| 2016 | 459 | 3,743 | 8.2 | |
| 2017 | 490 | 3,950 | 8.1 | |
| 2018 | | 3.973 | 7.6 | |
| 2019 | | 5.587 | 9.4 | |
| 2020 (fi | ve games)222 | 1,762 | 7.9 | |
| 2021 | ve games)222 596 | 4.629 | 7.8 | |
| | | 3.223 | 8.2 | |
| 2023 | | 4.579 | 7.8 | |
| | | 1.102 | 9.0 | |
| | | | | |

🖌 FOURTH QUARTER WINS 🤈

Since taking over as the Dallas Cowboys starting quarterback in 2016, Dak Prescott has engineered his share of fourth quarter wins for the club. Included in his 74 regular season wins as a starter are 22 occasions in which he led the team to victory when the club was tied or trailing in the fourth quarter or overtime. Prescott's 22 wins are the second-most by a Dallas signal caller:

| 4th Quarter/OT Wins - Cowboys | | | | | |
|-------------------------------|------|----------------|------|--|--|
| Quarterback | Wins | Quarterback | Wins | | |
| Tony Romo | 24 | Roger Staubach | 13 | | |
| Dak Prescott | 22 | Danny White | 11 | | |
| Troy Aikman | 15 | | | | |

Below is a look at each of Prescott's 22 games in which the game was tied or the team trailed in the fourth quarter to pull out the win and his fourth quarter/overtime stats:

| Date 9/18/16 10/30/16 12/1/16 12/18/16 9/25/17 12/10/17 12/1717 12/31/17 9/30/18 11/18/18 12/30/18 9/20/20 9/19/21 10/17/21 12/11/22 12/24/22 10/16/23 11/30/23 | Opp @Was PHI* @Min TB @Ari @NYG @Phi DET @Phi @Ati PHI* @NYG Ati @LAC WNE* Hou Phi @LAC Sea | Score 20-23 23-23 29-30 7-9 20-20 14-14 10-10 17-17 0-0 23-24 20-20 19-19 23-23 28-32 24-36 17-17 29-29 20-23 34-34 17-17 30-35 | Time Left 10:35 10:00 0:42 14:11 9:35 14:45 9:29 6:30 15:00 2:17 7:27 1:52 10:00 3:21 1:49 3:49 7:53 3:20 4:19 7:11 7:04 | Att 6 5 4 4 2 2 3 6 6 1 4 6 5 9 2 5 5 7 5 6 5 | 55322235373454155633 | Yds 56682601417824997458572451791435335 | TD 0 1 0 1 1 0 1 0 0 0 1 1 0 0 0 1 0 0 0 1 1 0 0 0 0 1 1 0 0 0 0 1 1 0 0 0 0 0 1 0 0 0 0 0 1 0 | Int 0 0 0 0 0 0 0 0 0 0 0 0 0 0 0 0 0 0 0 | Final Score 27-23 29-23 35-30 28-17 30-10 20-17 6-0 26-24 27-20 22-19 22-219 22-23 36-35 40-39 20-17 35-29 27-23 40-34 20-34 40-34 20-17 41-35 |
|---|--|--|--|--|----------------------|---|---|--|---|
| | @LAC Sea Det | | | 6 5 5 | 3 4 5 | | 0 1 1 | | |

*italics indicate overtime and are reflected in the stats totals

Amongst all NFL quarterbacks, Prescott has the fifth-most game-winning drives from 2016-24:

Game-Winning Drives - NFL (2016-24) Player Drives - Player Drives

| Flayer | Dirves | i Flayel | Dilves |
|----------------|--------|------------------------|--------|
| Derek Carr | 29 | Matthew Stafford | |
| Russell Wilson | 25 | Dak Prescott | |
| Kirk Cousins | 25 | Tannehill/Roethlisberg | ger20 |
| | | 1 | |

*Game Winning Drive = Fourth quarter drive that puts team ahead for the final time *4th Quarter Comeback = Offense overcomes a deficit to win the game

CEEDEE LAMB NOTES

Career Statistics

408

Receptions <u>*most by Cowboys player in first 69 games</u>

Receiving Yards *most by Cowboys player in first 69 games

Games with 100 Receiving Yds *tied for sixth in Cowboys history

Drew Pearson 10

2021 2022 2023

🖈 NO SILENCING THIS LAMB 🦻

CeeDee Lamb was named first-team All-Pro in 2023 after a breakout season. His 135 receptions and 1,749 receiving yards both set single-season franchise records, and he is the first player in Cowboys history with multiple seasons of 100-plus catches:

Receptions in a Season - Cowboys History

| Player | | Season | Rec |
|---------|--------|--------|-----|
| CeeDee | Lamb | | 135 |
| Michael | Irvin | | 111 |
| Jason W | /itten | | 110 |
| CeeDee | Lamb | | 107 |

In addition to setting the franchise record, Lamb's 135 receptions ranked sixth in single-season NFL history:

Receptions in a Season - NFL History

| Player, Team | Season | Rec |
|----------------------|--------|-----|
| Michael Thomas, NO | 2019 | 149 |
| Cooper Kupp, LAR | | 145 |
| Marvin Harrison, Ind | 2002 | 143 |
| Antonio Brown, Pit | 2015 | 136 |
| Julio Jones, Atl | 2015 | 136 |
| CeeDee Lamb, Dal | 2023 | 135 |

Since the start of the 2022 season, Lamb leads the NFL in receptions (255) and ranks second in receiving yards (3,326) over that span.

Receptions Leaders - NFL 2022-24

| Player, Team Rec | Player, Team Rec |
|-----------------------------|-----------------------------|
| CeeDee Lamb, Dal 255 | Stefon Diggs, Buf/Hou 235 |
| Tyreek Hill, Mia 251 | Davante Adams, LV 221 |
| Amon-Ra St. Brown, Det. 246 | Michael Pittman Jr, Ind 219 |

★ YAC ATTACK 🔸

CeeDee Lamb has a dynamic ability to make defenders miss after the catch. Lamb led the NFL with 680 yards after the catch in 2023, per TruMedia, and he currently ranks 14th in 2024 with 106 yards after the catch through three games:

Yards After Catch - NFL 2024

| Player, TeamYACRashee Rice, KC186De'Von Achane, Mia183Dallas Goedert, Phi158Rachaad White, TB143Chris CodwinTB128 | Player, TeamYACBijan Robinson, Atl122Tyreek Hill, Mia119Aaron Jones, Min118Jayden Reed, GB116Austin Ekology100 |
|---|--|
| Chris Godwin, TB 138 | Austin Ekeler, Was 109 |
| Alvin Kamara, NO 128 | Nico Collins, Hou 107 |
| Malik Nabers, NYG 127 | <i>CeeDee Lamb, Dal</i> 106 |

★ ON THE LAMB 🕇

CeeDee Lamb quickly rose to the No. 1 receiver spot for the Dallas Cowboys. Lamb had eight 100-yard performances in 2023, a single-season career-high and the second-most by a Cowboys player in a single season.

Lamb has 18 games with at least 100 receiving yards, the second-most 100-yard performances by a Cowboys player in his first 69 career games:

100-Yard Receiving Games Through First 69 Career Contests Cowboys History

| COWDOYS HISTORY | | | | | |
|-----------------|------------|---------------|------------|--|--|
| Player | 100-Yd Gms | Player | 100-Yd Gms | | |
| Bob Hayes | 19 | Dez Bryant | | | |
| CeeDeé Lami | b18 | Miles Austin. | | | |

Below are all 18 of Lamb's 100-yard performances:

Michael Irvin17

CeeDee Lamb Career 100-Yard Rec Games

| | | | 100-Taru Rec Game | :5 |
|---|---------------------------------------|---------|-------------------|---------|
| 1 | Opp, Date vs. Det, 12/30/23 | Rec Yds | Opp, Date | Rec Yds |
| T | vs. Det, 12/30/23 | 227 | vs. Phi, 12/24/22 | 120 |
| T | at Phi, 11/5/23 | 191 | at Mia, 12/24/23 | 118 |
| | vs. LÁR, 10/29/23 | 158 | at LAC, 10/16/23 | 117 |
| | vs. NYG, 11/12/23 | 151 | vs. Sea, 11/30/23 | 116 |
| T | at GB, 11/13/22 | 150 | at Min, 10/31/21 | 112 |
| T | at NE, 10/17/21 | 149 | vs. Atl, 9/20/20 | 106 |
| T | vs. NÝJ, 9/17/23 | 143 | vs. NYG, 11/24/22 | 106 |
| | at Jax, 12/18/22 | 126 | at TB, 9/9/21 | 104 |
| | vs. NYG, 10/11/20 | | at Ten, 12/29/22 | |

CEEDEE FOR 400 🖈

CeeDee Lamb reeled in his 400th career reception Week 1 at Cleveland (9/8), becoming just the 10th player in NFL history first in Cowboys history - with 400 receptions in his first 67 career games. Lamb has the ninth-most receptions through a player's first 69 games in NFL history:

| Most Receptions in First 69 Career Games- NFL History | | | | |
|---|-----------------------------|--|--|--|
| Player, Team Rec | Player, Team Rec | | | |
| Michael Thomas, NO502 | Cooper Kupp, LAR420 | | | |
| Odell Beckham Jr., NYG 438 | Keenan Allen, LAC416 | | | |
| Julio Jones, Atl436 | Christian McCaffrey, Car415 | | | |
| Jarvis Landry, Mia/Cle429 | CeeDee Lamb, Dal408 | | | |
| | Justin Jefferson, Min406 | | | |

CEEDEE LAMB NOTES, CONT.

★ LAMB CHOP ★

CeeDee Lamb has also racked up yards in his career. Lamb's ceiver in NFL history in a player's first four seasons, trailing only Randy Moss (5,486), Michael Thomas (5,503) and Justin Jeffer-son (5,927). 5,463 career scrimmage yards are the fourth-most by a wide re-

Lamb led all wide receivers in 2023 with 1,862 scrimmage yards, tied for the fifth-most in a season by any NFL wide receiver:

Scrimmage Yards by Wide Receiver in a Season

| NFL HISTORY | | | | | |
|----------------------|----------|--|--|--|--|
| Player, Seasons | Scrm Yds | | | | |
| Cooper Kupp, 2021 | 1,965 | | | | |
| Calvin Johnson, 2012 | 1,964 | | | | |
| Jerry Rice, 1995 | 1,884 | | | | |
| Julio Jones, 2015 | 1,871 | | | | |
| CeeDee Lamb, 2023 | 1,862 | | | | |
| Antonio Brown, 2015 | 1,862 | | | | |
| | | | | | |

Lamb has 5,363 career receiving yards, the 12th-most receiving yards by an NFL player in his first 69 career games:

Most Receiving Yards in First 69 Career Games ory

| NFL | HIS | το |
|------|-----|----|
| V-I- | | |

| Player | Yds | Player | Yds |
|------------------|-------|---------------|-------|
| Julio Jones | 6,689 | A.J. Green | 5,643 |
| Justin Jefferson | 6,172 | Torry Holt | 5,625 |
| Odell Beckham Jr | 6,168 | Anguan Boldin | 5,540 |
| Michael Thomas | 5,866 | A.J. Brown | 5,496 |
| Jerry Rice | 5,843 | Mike Evans | 5,365 |
| Randy Moss | 5,714 | CeeDee Lamb | 5,363 |

★ CEEDEE'S BIG PLAYS ★

CeeDee Lamb is no stranger when it comes to big plays. Lamb reeled in a career-high 29 receptions of 20-plus yards in 2023, tied for the most in the NFL:

20-Plus Yard Reception Leaders - NFL 2023

| Player CeeDee Lamb, Da Tyreek Hill, Mia Brandon Aiyuk, SF | 29 28 | D.J. Moore, (| 20-Yd Rec LAR25 Chi25 son, Min25 |
|--|----------|---------------|--|
| Nico Collins, Hou | | | 5011, 10111125 |

Lamb has caught three passes over 20 yards in 2024, tied for 13th in 2024.

CEEDEE'S STREAKING X

CeeDee Lamb has recorded at least four receptions and 50 receiving yards in 10 consecutive games, the longest active streak in the NFL:

| Consecutive Games with 4 Rec. + 50 Rec. Yds NFL Active Streaks | | | | | |
|---|--------------------|--|--|--|--|
| Player, Team Games Player, Season Games CeeDee Lamb, Dal | | | | | |
| | Nico Collins, Hou5 | | | | |

Michael Irvin is the only other Cowboys player to produce a longer streak of four receptions and 50-plus yards (11 games, 1991ğ2).

SLOT VS. OUT WIDE

CeeDee Lamb has been a versatile weapon as he enters his fifth NFL season. Head Coach Mike McCarthy moves Lamb all over the field, seeing time in the slot and on the outside.

CeeDee Lamb - Slot vs. Outside 2024

| Slot | Outside |
|------------------|-------------------------|
| Targets: 11 | Targets: 12 |
| Receptions: 5 | Receptions: 8 |
| Receiving Yards: | 43 Receiving Yards: 175 |
| TD: 0 | TD: 1 |

10-PIECE ★

CeeDee Lamb reeled in at least 10 receptions, giving him seven games with at least 10 receptions in 2023, most in the NFL, a single-season franchise record and tied for the second-most such games in a season in NFL history:

| Games with 10 Receptions in a Season - NFL History | | | | |
|--|-----------------|--------|--|--|
| Player Games | Player | Games | | |
| Michael Thomas, 20199 | Wes Welker, 200 | 9 7 | | |
| CeeDee Lamb. 2023 7 | Andre Johnson. | 2008 7 | | |

Lamb has 10 career games with double-digit catches, tied for the fourth-most 10-catch games in an NFL player's first 69 career contests:

Games with Double-Digit Catches in First 69 Career Games NFL History

| Games |
|---|
| ee <i>Lamb, Dal 10</i> on Marshall, Den 10 |
| |

Lamb's 10 career games with at least 10 receptions rank second in franchise history:

Games with 10 Receptions - Cowboys History

| Player | Games | Player | Games |
|---------------|-------|--------------|-------|
| Jason Witten | 11 | Amari Cooper | 6 |
| CeeDee Lamb | 10 | Miles Austin | 5 |
| Michael Irvin | 7 | Dez Bryant | 4 |

Below are Lamb's 10 career games with 10-plus receptions:

| | 3 | |
|-------------------------------|----|-----|
| CeeDee Lamb Games Opp/Date | | |
| Det, 12/30/23 | 13 | 227 |
| @Was, 1/7/24 | 13 | 98 |
| LAR, 10/29/23 | | 158 |
| Sea, 11/30/23 | | 116 |
| @Phi, 11/5/23 | 11 | 191 |
| NYG, 11/12/23 | | 151 |
| NYJ, 9/17/23 | 11 | 143 |
| @GB, 11/13/22 | 11 | 150 |
| @Ten, 12/29/22 | 11 | 100 |
| Phi, 12/24/22 | | 120 |
| | | |

CEEDEE'S BREAKDOWN ★

Below is a chart detailing CeeDee Lamb's receptions in 2024, Pro Football Focus:

| Outside Left | Between Numbers | Outside Right | |
|--|----------------------|---------------------|--|
| 0/0 (0) 60.0 | 0/1 (0) 59.3 | 0/0 (0) 93.6 | |
| 0 (0) | 0 (0) | 0 (0) | |
| 0 TD, 0 INT | 0 TD, 0 INT | 0 TD, 0 IN⊤ | |
| 0 NFL | 39.6 NFL | 20+ | |
| 0/1 (0) 57.7 | 0/1 (0) 5 9.3 | 1/2 (0) 92.4 | |
| 0 (0) | 0 (0) | 65 (50) | |
| 0 TD, 0 INT | 0 TD, 1 INT | 1 TD, 0 IN⊤ | |
| 39.6 NFL | 0 NFL | 135.4 NFL 10+ | |
| 1/2 (0) 59.5 | 7/11 (2) 55.3 | 0/0 (0) 59.4 | |
| 4 (2) | 73 (26) | 0 (0) | |
| 0 TD, 0 INT | 0 TD, 0 INT | 0 TD, 0 INT | |
| 56.3 NFL | 82.8 NFL | 0 NFL 0 | |
| _ 0/0 (0) | 2/2 (0) 777.2 | 0/0 (0) | |
| _ 0 (0) | 11 (19) | 0 (0) | |
| _ 0 TD, 0 INT | 0 TD, 0 INT | 0 TD, 0 INT | |
| _ 0 NFL | 89.6 NFL | 0 NFL | |
| Statistics: REC/TGT (Drops) YDS (YAC) | | | |

EZEKIEL ELLIOTT NOTES



All-Time Ranks - Cowboys RBs

2nd - Scrimmage YPG (100.9)

- **3rd**
- Rushing Yards (8,324)
 Yards-Per-Carry (4.38)
 Rushing Touchdowns (69)
 Carries (1,900)
- 5th - Scrimmage Yards (10,691)

ALL-TIME COWBOYS RUSHERS

Below are Ezekiel Elliott's rankings in several key offensive categories in Cowboys history:

| RUSH ATTEMPTS | SCRIMMAGE YARDS |
|-----------------------|------------------------|
| Emmitt Smith 4,052 | Emmitt Smith 20,174 |
| Tony Dorsett 2,755 | Tony Dorsett 15,468 |
| Ezekiel Elliott 1,900 | Jason Witten 12,977 |
| Don Perkins 1,500 | Michael Irvin |
| DOITT CIKIII3 | Ezekiel Elliott 10,691 |
| RUSH YARDS | Ezekiel Elliott 10,091 |
| Emmitt Smith 17,162 | SCRIMMAGE YPG |
| Tony Dorsett 12,036 | DeMarco Murray 108.0 |
| Ezekiel Elliott | |
| Don Perkins 6,217 | Ezekiel Elliott 100.9 |
| DOIT FEIKIIIS | Emmitt Smith 100.4 |
| YARDS-PER-ATTEMPT | Tony Dorsett 98.5 |
| DeMarco Murray 4.85 | |
| Tony Pollard4.75 | TOTAL TOUCHDOWNS |
| Ezekiel Elliott | Emmitt Smith 164 |
| | Tony Dorsett 86 |
| Tony Dorsett4.37 | Ezekiel Elliott 81 |
| RUSHING TOUCHDOWNS | Bob Hayes76 |
| Emmitt Smith 153 | Dez Bryant75 |
| | , , |
| Tony Dorsett72 | |
| Ezekiel Elliott 69 | |

\star COMPLETE BACK \star

Ezekiel Elliott plays an integral part in protecting the quar-terback in Dallas' passing attack, picking up blitzers and helping combat opposing rushers. He posted efficiency numbers above 90.0% for the first eight years of his career, and his 97.6% pass blocking efficiency rate in his last year with Dallas (2022) was the best of his career, per PFF:

| Ye | ear Pass | Blk Sn | ps Eff% | Year | Pass Blk Snps | Eff% |
|-----|----------|-----------|---------|------|--|-------|
| 20 | 241 | 2 (19th) | 100.0% | 2019 | Pass Blk Snps 106 (2nd) 88 (5th) | 93.7% |
| 20 | 23*6 | 9 (14th) | 89.6% | 2018 | | 95.2% |
| 120 | 224 | 7 (t-27th | | | | 94.7% |
| 120 | 217 | 3 (8th) | 92.2% | 2016 | 60 (20th) | 95.5% |
| 120 | 209 | 9 (1st) | 94.0% | | | |

*New England



Since 2022, Ezekiel Elliott has rushed for 16 touchdowns. Thirteen of his 16 rushing scores have come from inside the 10-yard line, cementing his stance on one of the most productive short yardage backs in the NFL.

EATING UP SCRIMMAGE YDS

Ezekiel Elliott is the third Cowboys running back to reach 10,000 scrimmage yards, joining Emmitt Smith (20,174) and Tony Dorsett (15,648):

Most Scrimmage Yards All-Time, Cowboys RBs

| Player Emmitt Smith | Scrm. Yds | Player | Scrm. Yds |
|------------------------|-----------|-----------------|-----------|
| Emmitt Smith | 20,174 | Don Perkins | 7,572 |
| Tony Dorsett | 15,468 | Calvin Hill | 6,368 |
| Ezekiel Elliott | 10,691 | Herschel Walker | 6,047 |

Elliott recorded at least 1,000 scrimmage yards in each of his first six seasons, which is the second-longest streak in Cowboys history (Emmitt Smith, 13 seasons). Elliott's six 1,000 scrimmage vard seasons are the fourth-most in Cowboys history:

Most Seasons with 1,000 Scrimmage Yards, Cowboys History

| Player | 1,000-Yd Yrs | Player | 1,000-Yd Yrs |
|--------------|--------------|---------------|--------------|
| Emmitt Smith | 13 | Michael Irvir | า7 |
| Tony Dorsett | 9 | Ezekiel Elli | ott6 |

KEEP IT

Ezekiel Elliott has posted 30 games with at least 100 rushing yards since 2016 - second in the NFL during that time and third in Cowboys history:

100-Yard Rushing Games - Cowboys History

| Player | Games |
|-----------------|-------|
| Emmitt Smith | |
| Tony Dorsett | |
| Ezekiel Elliott | 30 |
| DeMarco Murray | |

THE PUNISHER ★

Ezekiel Elliott punishes defenses in short yardage situations. In third/fourth down-and-one situations in 2023 while with New England, Elliott converted all four of his short yardage chances for a first down. He was one-of-three running backs to sport a 100% short vardage conversion rate in 2023 (min. four chances):

| 3rd/4th Down and 1 Rushing Conversion | Pct 2023 |
|---------------------------------------|----------|
| NFL RBs (min. four attempts) | |

| | | Conv. | Pct% |
|------------------------|---|-------|--------|
| Ezekiel Elliott, Dal | 4 | 4 | 100.0% |
| Hunter Luepke, Dal | | 4 | 100.0% |
| Jerick McKinnon, KC | 4 | 4 | 100.0% |
| Kyren Williams, LAR 14 | 4 | 15 | 93.3% |
| Derrick Henry, Ten | | 8 | 88.9% |

OFFENSIVE NOTES

\star 400-YARD GAMES \star

Dallas recorded 412 total yards against Baltimore (9/22), its first 400-yard output in 2024. Since 2021 Dallas has totaled 400-plus yards in 23 games, most in the NFL over that span:

| Games wi | th 400 Tota | Yards - NFL 2021-24 | L I |
|---------------|-------------|---------------------|-------|
| Team | Games | Team | Games |
| Dallas | 23 | | 21 |
| Buffalo | 22 | Kansas City | 19 |
| San Francisco | 21 | New Orleans | 31:10 |

★ TAKE CARE (FT. COWBOYS)

One portion of Dallas' complementary football formula was its ability to take care of the ball on offense. Dallas' 16 giveaways in 2023 tied for second in the NFL.

Since the start of the 2023 season, Dallas' 18 giveaways are the third-fewest giveaways in the NFL:

Fewest Turnovers - NFL 2023-24

| Team | то | Team | то |
|------------|----|------------|----|
| Houston | 17 | Cincinnati | 19 |
| Pittsburgh | 17 | Green Bay | 20 |
| Dallas | | LA Rams | |

🖈 HALFTIME LEADS = WINS 🤈

In 2024 Dallas is 1-0 when they lead at the break and 0-2 when trailing at the half. Since 2021, the Cowboys are 29-2 when they lead at halftime, the most wins when leading at half in the last three-plus seasons:

Most Wins When Leading at Halftime - NFL 2021-24

| Team W Dallas29 Buffalo | L 2 | Win% | Team W Kansas City 26 | L 5 | Win% |
|---|--------|------|--------------------------|--------|-------------|
| Buffalo28 San Francisco27 | 6 | .824 | Tampa Bay23 | 4 | .852 |

SUSTAINING SUCCESS

Partly due to a successful third down conversion rate, the Cowboys sustained long drives in 2023. Dallas led the league with 47 10-play drives in 2023, eight more than any other team in the league.

Dallas' 47 10-play drives were the most by any NFL team since the stat was tracked in 1995:

10-Play Drives in a Season - Since 1995

| Team, Year | 10-PlyDr | Team, Year | 10-PlyDr |
|------------------|----------|-----------------|----------|
| Dallas, 2023 | 47 | LA Chargers, 2 | 02144 |
| Pittsburgh, 2022 | 45 | Kansas Čity, 20 | 02143 |

The Cowboys have five 10-play drives in 2024, cashing in for two touchdowns and three field goals on those five drives.

🕇 AERIAL ATTACK ★

The Dallas Cowboys passing attack is off to a strong start in 2024, leading the NFL with 269.7 passing yards-per-game. Dallas has also produced big plays through the air, as its 10 pass completions of 20-plus yards are tied for fourth in the NFL:

Big Play Passes (20-Plus Yards) - 2024 NFL

| Team | 20+ Pass |
|---------------|----------|
| San Francisco | |
| Las Vegas | 12 |
| LA Rams | |
| Dallas | 10 |
| Green Bay | 10 |
| Jacksonville | 10 |
| Philadelphia | 9 |
| Washington | 9 |

FERGALICIOUS ★

Third-year tight end Jake Ferguson excelled in his first season as the No. 1 tight end for the Dallas Cowboys in 2023. He has continued to be one of Dak Prescott's primary targets in 2024, catching nine passes for 110 yards, eighth among tight ends:

| Receiving Yar | ds Among | Tight Ends - NFL 20 | 24 |
|---------------------|----------|---------------------|--------|
| Player | RecYds | l Player | RecYds |
| Dallas Goedert, Phi | 239 | Cole Kmet, Chi | 128 |
| Brock Bowers, LV | 197 | Zach Ertz, Was | 128 |
| Mike Gesicki, Cin | 156 | Trey McBride, Ari | 122 |
| Isaiah Likely, Bal | 141 | George Kittle, SF | 116 |
| Hunter Henry, NE | 136 | Jake Ferguson, Da | I110 |

Ferguson's 99 career receptions are also the second-most catches by a Cowboys tight end through the first 35 games of a career:

| Receptions in First 35 Career Games - Cowboys TEs | | | | |
|---|-----|------------------|-----|--|
| Player | Rec | Player | Rec | |
| Jason Witten | 138 | Billy Joe Dupree | 66 | |
| Jake Ferguson | 99 | Blake Jarwin | 62 | |
| Eric Bjornson | | 1 | | |

Lastly, Ferguson has the second-most receiving yards by a Cowboys tight end through the first 35 games of a career:

| Receiving Yds in First 35 Career Games - Cowboys TEs | | | | |
|--|-------------------------------|--|--|--|
| Player Yds Jason Witten 1.508 | Player Yds Blake Jarwin704 | | | |
| Jason Witten 1,508 | Blake Jarwin704 | | | |
| Jake Ferguson 1,045 | Eric Bjornson682 | | | |
| Billy Joe Dupree | | | | |

🕇 BEEBE'S BLOCKING ★

Rookie center Cooper Beebe has held his ground in not only his first pro season, but his first time playing center in his football career. Beebe has allowed just three pressures on 151 pass blocking snaps in 2024, tied for fifth in the NFL (min. 100 pass blocking snaps) per PFF:

Least Pressures Allowed - NFL Centers 2024 min. 100 pass blocking snaps

| Player | Snaps | Prsrs |
|-----------------------|-------|-------|
| Austin Corbett, Car | 116 | 1 |
| Creed Humphrey, KC | 115 | 1 |
| Tyler Linderbaum, Bal | 114 | 1 |
| Jóe Tippmann, NÝJ | 109 | 2 |
| Cooper Beebe, Dal | 151 | 3 |
| Aaron Brewer, Mia | 135 | 3 |
| Zach Frazier, Pit | 101 | 3 |

THIRD DOWN SUCCESS

The Cowboys were second with a 48.3% third down conversion rate in 2023. Through three games in 2024, Dallas has converted 17-of-40 third down chances, a 42.5% conversion rate that ranks eighth in the NFL:

| Third Down Co | onversion | Percentage - | NFL 2024 | |
|----------------|-----------|--------------|----------|--|
| Team | 3DAtt | 3DConv. | 3DPct | |
| N.Y. Jets | 37 | 21 | 56.8% | |
| New Orleans | | 18 | 52.9% | |
| Minnesota | | 16 | 45.7% | |
| Arizona | | 15 | 45.5% | |
| Detroit | | 19 | 45.2% | |
| Pittsburgh | 44 | 19 | 43.2% | |
| Green Bay | | 18 | 42.9% | |
| Dallas | | 17 | 42.5% | |
| Baltimore | | 14 | 41.2% | |
| San Francisco. | | 14 | 41.2% | |
| Tampa Bay | 34 | 14 | 41.2% | |

TREVON DIGGS/DaRON BLAND NOTES



80_9

Interceptions *1st in the NFL

Passer Rating Against *3rd in the NFL

★ CAN YOU DIGG(S) IT?

COWBOYS

Trevon Diggs tallied an interception in the season opener at Cleveland (9/8), bringing his career total to 19. Diggs' 19 interceptions are the second-most by a Cowboys player through the first 49 career games, trailing Everson Walls (25).

Diggs is also one-of-14 players - first since J.C. Jackson - in NFL history with 19 interceptions in his first 50 career games:

| Most Interceptions in First 50 Career Games - NFL History | | | |
|---|--------------------------|--|--|
| Player INT | Player INT | | |
| Everson Walls, 1981-84 25 | Lemar Parrish, 1970-7319 | | |
| Dwight Hicks, 1979-82 21 | Jake Scott, 1970-73 19 | | |
| Ed Reed, 2002-04 21 | Bill Bradley, 1970-7219 | | |
| Kenny Easley, 1981-84 21 | Mike Haynes, 1976-79 19 | | |

| i layor | | 1 10 901 |
|-----------------------|--------|--------------------------|
| Everson Walls, 1981-8 | 34 25 | Lemar Parrish, 1970-7319 |
| Dwight Hicks, 1979-82 | 2 21 | Jake Scott, 1970-73 19 |
| Ed Reed, 2002-04 | 21 | Bill Bradley, 1970-72 19 |
| Kenny Easley, 1981-8 | 4 21 | Mike Haynes, 1976-79 19 |
| Mark Kelso, 1986-90 | 20 | Erik McMillan, 1988-9119 |
| Richard Sherman, 2011 | -13 20 | J.C. Jackson, 2018-21 19 |
| Marcus Peters, 2015-7 | 1820 | Trevon Diggs, 2020-24 19 |
| | | |

NOT SO BLAND 🛧

The Dallas Cowboys selected cornerback DaRon Bland in the fifth round (167th overall) of the 2022 NFL Draft. As a rookie, Bland filled in as a starter at both nickel corner and outside corner due to injuries. Bland stepped up for the Dallas secondary, tying for second among NFL rookies with five interceptions, and his five picks were the most by a Cowboys rookie since 2002 (Roy Williams and Derek Ross).

Bland was up to the task once again in 2023, as he led the NFL with nine interceptions. He also has more interceptions (14) than any other player since entering the league in 2022:

| Interceptions - NFL 2022-24 | | | |
|------------------------------|---------------------------|--|--|
| Player INT | Player INT | | |
| DaŘon Bland, Dal 14 | Justin Simmons, Den/Atl10 | | |
| Jessie Bates III, Cin/Atl 11 | Kerby Joseph, Det10 | | |

\star to the house \star

DaRon Bland led the NFL with nine interceptions in 2023. Bland returned five of his interceptions for touchdowns, a single-season NFL record and the most all-time in Cowboys history:

| Pick-Sixes in a Season - NFL History | | | |
|--------------------------------------|--------|--------------------|-------|
| Player, Season DaRon Bland, 2023 | INT TD | Player, Season | INT T |
| DaRon Bland, 2023 | 5 | Ken Houston, 1971 | 4 |
| Eric Allen, 1993 | 4 | Jim Kearney, 1972. | 4 |

Bland also became one-of-five defensive players since the NFL merger to record five touchdowns in a season:

Defensive TDs in a Season - NFL History Player, Season Def TD Def TD Player, Season Devin Hester, 2007......8 Devin Hester, 2006......5 DaRon Bland, 2023......5 Roy Green, 1981.....5 J.J. Watt, 20145 Ken Houston, 1971......5

★ LOOK AWAY ★

Dallas is currently tied for sixth in the NFL with three interceptions in 2024:

| Interceptions - NFL 2024 | | | |
|--------------------------|-----|-------------|-----|
| Team | ÎNT | | INT |
| Green Bay | 7 | Dallas | 3 |
| New Orleáns | 5 | Buffalo | 3 |
| Minnesota | | Detroit | |
| Chicago | 4 | Houston | 3 |
| Pittsburgh | 4 | LA Chargers | 3 |

Since 2021, the Cowboys lead the league in interceptions (62), while Dallas' secondary has allowed an 80.9 passer rating, the third-lowest mark in the NFL during that span:

| Passer Rating Allowed - NFL 2021-24 | | | |
|-------------------------------------|-----|-----------|--|
| Team | INT | PsRtingAg | |
| Buffalo Bills | 58 | 76.2 | |
| New Orleans Saints | | 80.8 | |
| Dallas Cowboys | 62 | 80.9 | |
| New England Patriots | 52 | 82.8 | |

DYNAMIC DUO ★

Spurred by his franchise record 11 interceptions in 2021, Diggs leads the league in interceptions (16) since 2021. Standing on the opposite side of Diggs is third-year corner DaRon Bland, who is tied for the third-most interceptions since 2021:

| Interceptions - NFL 20 | |
|--|------|
| Player, Team | INTs |
| Trevon Diggs, Dal Justin Simmons, Den/Atl | |
| Justin Simmons, Den/Atl | |
| DaRon Bland, Dal | |
| Rasul Douglas, GB/Buf Jessie Bates III, Cin/Atl | 14 |
| Jessie Bates III, Cin/Atl | |
| Tyrann Mathieu, NO | |

INT TD

MICAH PARSONS NOTES



BY THE NUMBERS

1.5

Career Sacks *T-4th in the NFL since 2021

Career Pressures *3rd in the NFL since 2021, per PFF



Multi-Sack Games *T-4th since 2021

\star THE LIONBACKER \star

Micah Parsons showed his explosiveness off the edge in 2023. Parsons tallied a career-best 103 pressures, per *Pro Football Focus*, which led the league. Parsons tied Aidan Hutchison for the most pressures in the NFL in Week One (11), and through three games, Parsons is tied for second in the NFL in pressures per PFF:

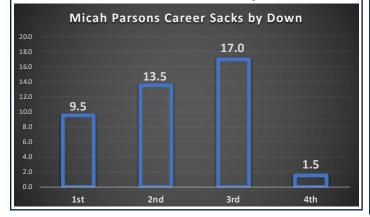
| Quarterback Pressures, PFF 2024 | | | | |
|---------------------------------|-----------|---------|-------|--|
| Player | Pressures | Ps Rush | Prsr% | |
| Aidan Hutchison, Det | 25 | 110 | 22.7% | |
| Micah Parsons, Dal | | 87 | 20.7% | |
| Carl Granderson, NO | | 106 | 17.0% | |
| Boye Mafe, Sea | | 81 | 21.0% | |
| Jonathan Greenard, Min | 17 | 105 | 16.2% | |

In 2023 Parsons became one-of-four players since 2006 with at least 100 pressures in a season, per *PFF*:

| 2011 | 110 |
|------|---------------------|
| 2015 | 106 |
| 2023 | 103 |
| 2021 | 100 |
| | 2015 2023 |

\star parsons sacks by down \star

Micah Parsons has recorded 41.5 career sacks in the regular season. Below is a breakdown of his sacks by down:



\star THE LION IS ALWAYS HUNGRY γ

Micah Parsons has been a game wrecker for opposing defenses since he was drafted in 2021, and is coming off a career-high 14.0 sacks in 2023.

Parsons' career sack total is up to 41.5, tied for the 10th-most sacks in a NFL player's first 52 career games since sacks became official in 1982:

| Most Sacks Through First 52 | | |
|-----------------------------|---------|-------|
| Player/Team | Seasons | Sacks |
| Reggie White, Phi | 1985-88 | 64.5 |
| Von Miller, Den | 2011-14 | 47.0 |
| Derrick Thomas, KC | 1989-92 | 46.0 |
| Dwight Freeney, Ind | 2002-05 | 45.0 |
| Aldon Smith, SF | 2011-15 | 44.0 |
| Myles Garrett, Cle | 2017-20 | 43.5 |
| Shawne Merriman, SD | | 43.5 |
| Nick Bosa, SF | 2019-22 | 43.0 |
| John Abraham, NYJ | | 42.0 |
| Micah Parsons, Dal | 2021-24 | 41.5 |
| Leslie O'Neal, SD | 1986-90 | 41.5 |

Parsons has 13 career multi-sack games, tied for the sixthmost multi-sack games in an NFL player's first 52 career games:

Most Multi-Sack Games Through First 52 Career Games

| | Since 1982 | |
|---------------------|----------------|---------|
| Player/Team | Multi-Sack Gms | Seasons |
| Reggie White, Phi | | 1985-88 |
| Aldon Smith, SF | 17 | 2011-14 |
| Richard Dent, Chi | | 1983-86 |
| Andre Tippett, NE | 14 | 1983-85 |
| Shawne Merriman, SD |)14 | 2005-09 |
| Micah Parsons, Dal | 13 | 2021-23 |
| Von Miller, Den | 13 | 2011-14 |

\star sack king \star

Micah Parsons had 14.0 sacks in 2023 and is the first player in Cowboys history with double-digit sacks in each of his first three seasons. Parsons became the second NFL player since 1982 with at least 12.0 sacks in each of his first three seasons, joining Hall of Famer Reggie White:

| Parsons Sacks b | |
|-----------------|-------|
| Season | Sacks |
| 2021 | 13.0 |
| 2022 | 13.5 |
| 2023 | 14.0 |
| 2024 | 1.0 |

PARSONS/DEFENSIVE NOTES

 \star

\star TANK ROLLING OVER QBS \star

DeMarcus Lawrence has recorded 60.5 sacks in the regular season, with his most coming against Daniel Jones (8.0). Below is a breakdown of his sacks by guarterback and by down:

| breakdown of his sacks by quarterback and by down. | | | |
|--|-------|--------------------|-------|
| Player Daniel Jones | Sacks | Player | Sacks |
| Daniel Jones | 8.0 | Josh Dobbs | 1.0 |
| Kirk Cousins | 6.5 | Tommy DeVito | 1.0 |
| Eli Manning | 4.0 | Justin Fields | 1.0 |
| Carson Palmer | | Ryan Fitzpatrick | 1.0 |
| Aaron Rodgers | 3.0 | Jared Goff | 1.0 |
| Matthew Stafford | 3.0 | Marcus Mariota | |
| Matt Ryan | 2.5 | Gardner Minshew | 1.0 |
| Taylor Heinicke | 2.0 | Nick Mullens | 1.0 |
| Trévor Siemien | 2.0 | Cam Newton | 1.0 |
| Deshaun Watson | | Ben Roethlisberger | 1.0 |
| Carson Wentz | 2.0 | Josh Rosen | 1.0 |
| Jameis Winston | 2.0 | Alex Smith | 1.0 |
| Russell Wilson | 1.5 | Ryan Tannehill | |
| Kyle Allen | 1.0 | Tyrod Taylor | 1.0 |
| C.J. Beathard | 1.0 | Bryce Young | 1.0 |
| Drew Brees | | Josh Allen | 0.5 |
| Teddy Bridgewater | 1.0 | Colt McCoy | 0.5 |
| | | | |

\star SACK ATTACK \star

Dallas was effective in rushing opposing passers in 2023, as Dallas' 46 sacks tied for 13th in the NFL. In 2024, the Cowboys six sacks are tied for 10th in the NFL.

Below are all of Dallas' 2024 sacks broken down by player:

| Dallas Cowboys Sack Leaders - 2024 | | | | | |
|------------------------------------|------------------------|--|--|--|--|
| Player Sacks | | | | | |
| Eric Kendricks2.0 | DeMarvion Overshown1.0 | | | | |
| DeMarcus Lawrence2.0 | Micah Parsons1.0 | | | | |
| Chauncey Golston1.0 | | | | | |

In Week One at Cleveland (9/8), Dallas recorded five sacks, its 12th game with five-plus sacks since the 2021 season - most in the NFL over that span:

| Most Games with 5.0-Plus Sacks - NFL 2021-24 | | | | |
|--|-------|-----------|-------|--|
| Team | Games | Team | Games | |
| Dallas | 12 | N.Y. Jets | 10 | |
| Philadelphia | 11 | Minnesota | 10 | |
| Kansas City | 11 | Buffalo | 9 | |

★ DEFENSIVE SCORES

In 2023 Dallas led the league with six defensive touchdowns, tying the single-season franchise record set in 2021:

Cowboys Defensive TDs in a Single Season

| Season | INT Ret | Fum Ret | Tot TD | |
|--------|---------|---------|--------|--|
| 2021 | 5 | 1 | 6 | |
| 2023 | 5 | 1 | 6 | |
| 2013 | 2 | 3 | 5 | |
| 1999 | 4 | 1 | 5 | |
| 1983 | 2 | 3 | 5 | |
| 1968 | 3 | 2 | 5 | |

Since 2021, Dallas' 15 defensive touchdowns lead the NFL:

Defensive Touchdowns - NFL 2021-24

| Team | | Fum Ret | Tot TD |
|--------------|---|---------|--------|
| Dallas | | 5 | 15 |
| Miami | 7 | 4 | 11 |
| New England | 8 | 2 | 10 |
| Philadelphia | 6 | 4 | 10 |

LAYING DOWN THE LAW

DeMarcus Lawrence is tied for 11th in the NFL with 2.0 sacks in 2024. In his career, Lawrence has 60.5 sacks, good for 10th in franchise history:

| Dallas Cowboys Sacks Leaders - All-Time | | | | |
|---|----------------|------------|--|--|
| Player Sac | ks Player | Sacks | | |
| DeMarcus Ware 117.0 | | | | |
| Lee Roy Jordan 114.0 | D Bob Lilly | 94.0 | | |
| Randy White 111.0 |) Greg Ellis | 77.0 | | |
| Ed "Too Tall" Jones106. | D DeMarcus La | wrence60.5 | | |
| George Andrie97. | D Larry Cole | 60.0 | | |
| Jethro Pugh95. | 5 Tony Tolbert | 59.0 | | |

KENDRICKS MOTOR SPEEDWAY

Eric Kendricks signed a one-year contract with Dallas in 2024 free agency, reuniting with Defensive Coordinator Mike Zimmer, who was his head coach in Minnesota from 2015-21.

Kendricks had quite the debut in his first game wearing the star, tallying 2.0 sacks and an interception at Cleveland (9/8). He became the third player in Cowboys history to have 2.0 sacks and an interception in the same game:

| Cowboys with Multiple Sacks + Interception in a Game | | | |
|--|----------------------------------|-------|-----|
| Player | Game, Date | Sacks | INT |
| Jim Jeffcoat | @NYĠ, 12/15/85 | 2.0 | 1 |
| Tommy Haynes . | @NYJ, 10/04/87 | 2.0 | 1 |
| Eric Kendricks. | @NYJ, 10/04/87 @CLE, 09/08/24 | 2.0 | 1 |

Kendricks was also the third NFL player in the last 30 years to have multiple sacks and an interception in his debut for a team:

| Players with Multiple Sacks + Interception in a Debut NFL 1994-2024 | | | |
|--|---------------------------------|-------|-----|
| Player | Game, Date | Sacks | INT |
| T.J. Watt | IND, 9/11/22 | 2.0 | 1 |
| Jerry Hughes | @CLE, 9/10/17 | 2.0 | 1 |
| Erić Kendricks | @CLE, 9/10/17 @CLE, 09/08/24 | 2.0 | 1 |

🕆 TAKEAWAYS IN BUNCHES 🛨

The Cowboys led the NFL in takeaways in both 2021 (34) and 2022 (33), becoming the first team to lead the NFL in takeaways in back-to-back seasons since the Pittsburgh Steelers from 1972-74 (three straight seasons).

Since 2021, the Cowboys lead the NFL in both takeaways (96) and interceptions (62):

Takeaways in the NFL - 2021-24

| Team | INT | FR | Takeaways |
|---------------|-----|----|-----------|
| Dallas | 62 | 34 | 96 |
| Buffalo | 58 | 35 | 93 |
| San Francisco | 53 | 29 | 82 |
| Indianapolis | 46 | 36 | 82 |
| New England | 52 | 28 | 80 |
| Houston | | 29 | 79 |

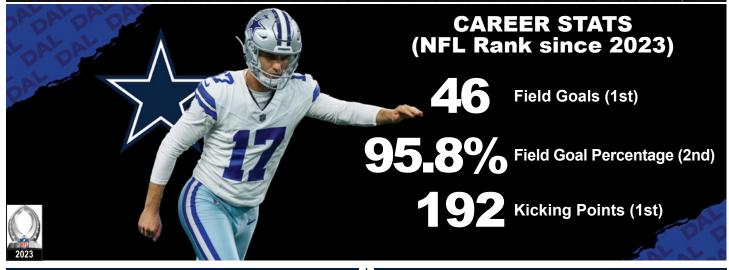
★ THIRD-AND-I GOT THIS ★

In 2024 under Defensive Coordinator Mike Zimmer, the Cowboys are allowing their opponents to convert 34.4% of third downs, tied for 15th in the NFL. When Dallas limits its opponents on first and second down, the Cowboys have only allowed one first down on 17 third down and long attempts (six-or-more yards).

Below is a breakdown of the Cowboys opponent third down conversions by distance in 2024:

| I | Cowboys Third Down Defense in 2024 | | | | |
|---|------------------------------------|------------------------|------------------------|-------------|--|
| | 3rd & Short (<4 Yds) | 3rd & Med (4-6 Yds) | 3rd & Long (>6 Yds) | 3rd & 10+ | |
| | 6-8 (75.0%) | 4-7 (57.1%) | 1-17 (5.9%) | 1-11 (9.1%) | |
| I | Rank: 28th | Rank: t-28th | Rank: t-3rd | Rank: t-8th | |

SPECIAL TEAMS NOTES



BUTTER AUBREY ★

Brandon Aubrey, who spent his collegiate athletic career as a soccer player at Notre Dame, led the NFL in field goals made (36 - franchise record) in his first NFL season. After Aubrey made a game-winning field goal at the LA Chargers in 2023, Dak Prescott called Aubrey "Butter Aubrey" in reference to his historic start and how he played "as smooth as butter."

Aubrey made his first 35 field goal attempts in 2023, an NFL record for field goals made without a miss to start a career. Aubrey has made all 10 field goal attempts in 2024 - tied for

most in the NFL:

Most Field Goals Made - NFL 2024

| Player, Team | FGM | FGA | |
|----------------------|-----|-----|--|
| Brandon Aubrey, Dal | 10 | 10 | |
| Chris Boswell, Pit | 10 | 11 | |
| Wil Lutz, Den | | 9 | |
| Brayden Narveson, GB | 9 | 11 | |

LONG BALL BRANDON

Aubrey has made five field goals from 50-plus yards in 2024, most in the NFL. He is now 15-of-15 on field goals from 50-plus yards in his career, the most to start a career in NFL history. It is also the third-most 50-yard makes in Cowboys history:

Most 50-Yard Field Goals Made in a Career - Cowboys History

| | 50+ Y | dFG |
|-------------------------|-------|-----|
| Player, Season | FGM | FGA |
| Dan Bailey, 2011-17 | 27 | 40 |
| Brett Maher, 2018-22 | 19 | 26 |
| Brandon Aubrey, 2023-24 | 15 | 15 |
| Rafael Septien, 1978-86 | 8 | 19 |

Most recently against Baltimore (9/22), Aubrey nailed a 65yard field goal, the longest made field goal in franchise history and the second-longest in NFL history:

| Longest | Field | Goals | - NFL | History | |
|---------|-------|-------|-------|---------|--|
| | | | | | |

| Player, Team | Opp, Date | FG Length |
|---------------------|----------------|-----------|
| Justin Tucker, Bal | @Det, 9/26/21 | 66 |
| Brandon Aubrey, Dal | . Bal, 9/22/24 | 65 |
| Matt Prater, Den | . Ten, 12/8/13 | 64 |

Aubrey now has two field goals from 60-plus yards in his career - Baltimore (9/22/24, 65) and Philadelphia (12/10/23, 61) and is the eighth kicker in NFL history with mutliple 60-yard field doals:

| Itiple 60-Ya | rd Field Goals - NFL I | History |
|--------------|-------------------------------|-------------------|
| 60YdFGs | Player | 60YdFGs |
| 4 | Harrison Butker | 2 |
| 3 | Jake Elliott | 2 |
| 3 | Sebastian Janikowsł | <i2< th=""></i2<> |
| 2 | Justin Tucker | 2 |
| | 60YdFGs 4 3 3 | |

POINT PERSON 🛧

Along with precision, Brandon Aubrey racked up points thanks to touchdowns from all three phases. Aubrey's 157 kicking points led the league in 2023, set a franchise record and were the most points scored in a player's first season in NFL history. Through three games in 2024, Aubrey leads the league once again with 35 points scored:

| Kicking | Points | - NFL | 2024 |
|---------|--------|-------|------|
| | | | |

| Player, Team Pts | Player, Team Pts |
|------------------------|------------------|
| Brandon Aubrey, Dal35 | |
| Chris Boswell, Pit33 | |
| Brayden Narveson, GB33 | Wil Lutz, Den30 |

His 192 career kicking points are the second-most through a player's first 20 career games:

| Points Scored in First 20 Career Games - NFL History | | | | | |
|--|-----|-----|--------------|-----|-----|
| Player | FGM | FGA | FG% | PAT | Pts |
| Harrison Butker, 2017-18 | 50 | 55 | 90.9% | 60 | 210 |
| Brandon Aubrey, 2023-24 | 46 | 48 | 95.8% | 54 | 192 |
| Tyler Bass, 2020-21 | 38 | 45 | 84.4% | 71 | 185 |
| Younghoe Koo, 2017-20 . | 47 | 54 | 87.0% | 42 | 183 |

★ ACCURATE AUBREY

Along with setting the franchise record for field goals made in a season (36), Brandon Aubrey's precision was on display in 2023. Aubrey's 94.7 field goal percentage ranked second in single-season franchise history:

| Single-Season Field Goal Percentage - Cowboys History | | | | | |
|---|-----|-----|-------|--|--|
| Player Chris Boniol, 1995 | FGM | FGA | FG% | | |
| Chris Boniol, 1995 | 27 | 28 | 96.4% | | |
| Brandon Aubrey, 2023 | 36 | 38 | 94.7% | | |
| Dan Bailey, 2015 | 30 | 32 | 93.8% | | |
| Dan Bailey, 2012 | 29 | 31 | 93.5% | | |

Aubrey's career 95.8 field goal percentage is the highest field goal percentage in NFL history through 20 career games (min. 20 attempts):

| Field Goal Percentage in First 20 Career Games - NFL History | | | | |
|--|-----|-----|-------|--|
| Player | FGM | FGA | FG% | |
| Brandon Aubrey, 2023-24 | 46 | 48 | 95.8% | |
| Cameron Dicker, 2022-23 | 35 | 37 | 94.6% | |
| Blair Walsh, 2012-13 | 43 | 47 | 91.5% | |
| Harrison Butker, 2017-18 | 50 | 55 | 90.9% | |

SPECIAL TEAMS NOTES, CONT.

\star AUBREY ACCOLADES \star

Brandon Aubrey has made 46-of-48 career field goal attempts in just 20 career games. His 46 made field goals are the thirdmost by an NFL player in their first 20 career contests:

| Most Field Goals Made In First 20 Caree | r Game | s - NFL Histor |
|---|--------|----------------|
| Player, Seasons | FGM | FGA |
| Harrison Butker, 2017-18 | 50 | 55 |
| Younghoe Koo, 2017-20 | 47 | 54 |
| Brandon Aubrey, 2023-24 | | 48 |
| Blair Walsh, 2012-13 | 43 | 47 |
| Rodrigo Blankenship, 2020-21. | 41 | 47 |

★ BLOCK PARTY ★

The Cowboys were one-of-three teams in the NFL in 2023 with three blocked kicks, joining Cleveland and Pittsburgh. In 2024 Dallas has blocked one extra point and is one-of-six teams to block at least one kick thus far in 2024.

Since John "Bones" Fassel arrived as Dallas' special teams coordinator in 2020, the Cowboys 11 blocked kicks lead the NFL (punts, field goals and PATs):

| Blocked Kicks - NFL 2020-24 | | | | | |
|-----------------------------|--------|-------|---------|--------|--|
| Team | BIkPAT | BlkFG | BlkPunt | BlkKck | |
| Dallas | 3 | 2 | 6 | 11 | |
| Cleveland | 2 | 6 | 0 | 8 | |
| Pittsburgh | 2 | 2 | 4 | 8 | |
| Indianapolis | | 1 | 6 | 8 | |
| Minnesota | 2 | 3 | 3 | 8 | |

🖞 TURPIN TIME ★

Dallas Cowboys return man KaVontae Turpin returned a punt 60 yards for a touchdown in Week One at Cleveland (9/8), the only punt return for a touchdown in the NFL last week. The score marked Dallas' first punt return for a touchdown since Ryan Switzer had an 83-yard return in 2017.

With the touchdown, Turpin also became the fourth player in Cowboys history to record a punt return TD, a rushing TD and a receiving TD over the course of a career. Only Bob Hayes, Kevin Williams and Wane McGarity have accomplished all three.

★ ONSIDE KICK INCOMING 🖈

The Dallas Cowboys were looking to spark a fourth quarter comeback against Baltimore (9/22). With over eight minutes remaining in the game, Dallas tried its first onside kick since the new kickoff rule was implemented, which notifies the opponent that an onside kick will be incoming.

Brandon Aubrey's onside kick was recovered by special teams ace C.J. Goodwin, the only onside kick recovery by any NFL team in 2024. Since the start of 2023, Dallas is one-of-three teams to recover an onside kick, joining Arizona and Houston.



2024 DALLAS COWBOYS UNOFFICIAL DEPTH CHART

| | | (As of Septer | nber 24, 2024) | |
|-----|----------------------|-------------------------|-----------------------------|------------------|
| | | OFF | ENSE | |
| WR | 88 CeeDee Lamb | 83 Jalen Brooks | | |
| LT | 60 Tyler Guyton | 76 Asim Richards | | |
| LG | 73 Tyler Smith | 66 T.J. Bass | | |
| C | 56 Cooper Beebe | 67 Brock Hoffman | | |
| RG | 70 Zack Martin | 66 T.J. Bass | | |
| RT | 78 Terence Steele | 79 Matt Waletzko | | |
| TE | 87 Jake Ferguson | 86 Luke Schoonmaker | <u>89</u> Brevyn Spann-Ford | 81 John Stephens |
| WR | 1 Jalen Tolbert | 9 KaVontae Turpin | | |
| WR | 3 Brandin Cooks | <u>80 Ryan Flournoy</u> | | |
| QB | 4 Dak Prescott | 10 Cooper Rush | 19 Trey Lance | |
| RB | 15 Ezekiel Elliott | 23 Rico Dowdle | 40 Hunter Luepke | 42 Deuce Vaughn |
| | | NEE | ENSE | |
| DE | 90 DeMarcus Lawrence | 99 Chauncey Golston | 91 Tyrus Wheat | |
| NT | 58 Mazi Smith | 93 Linval Joseph | Ji Tyrus Wilcat | |
| DT | 97 Osa Odighizuwa | 92 Carlos Watkins | | |
| DE | 11 Micah Parsons | 94 Marshawn Kneeland | | |
| LB | 35 Marist Liufau | 13 DeMarvion Overshown | | |
| LB | 50 Eric Kendricks | 57 Buddy Johnson | | |
| LB | 18 Damone Clark | | | |
| CB | 7 Trevon Diggs | 29 C.J. Goodwin | | |
| NCB | 2 Jourdan Lewis | 24 Israel Mukuamu | | |
| CB | 21 Caelen Carson | 25 Andrew Booth | | |
| S | 6 Donovan Wilson | 14 Markquese Bell | | |
| S | 28 Malik Hooker | 30 Juanyeh Thomas | | |
| | | _SPECI | ALISTS | |
| К | 17 Brandon Aubrey | | | |
| P | 5 Bryan Anger | | | |
| LS | 44 Trent Sieg | | | |
| H | 5 Bryan Anger | | | |
| KR | 9 KaVontae Turpin | 30 Juanyeh Thomas | 23 Rico Dowdle | |
| | | 10 D X 1 | | |

PRONUNCIATION GUIDE

42 Deuce Vaughn

| Markquese Bell | | | oh-DIGGY-zoowa |
|----------------|---------------------|---------------------|--------------------------|
| Damone Clark | duh-MONE | DeMarvion Overshown | de-MAR-vee-on over-SHOWN |
| Trevon Diggs | TRAY-von | Asim Richards | AH-sum |
| Rico Dowdle | DOWD-ill | Luke Schoonmaker | SKOON-maker |
| Ryan Flournoy | fla-NOY | Trent Sieg | SIG |
| Línval Joseph | LIN-vahl | Mazi Smith | MAH-zee |
| Marist Liufau | MARE-ist LEE-oo-FOW | Juanyeh Thomas | ONE-yay |
| Hunter Luepke | LIP-key | KaVontae Turpin | kuh-VON-tay |
| Israel Mukuamu | M00-kwah-moo | · | |

COACHING STAFF

HEAD COACH: Mike McCarthy

9 KaVontae Turpin

PR

ASSISTANTS: Jeff Blasko (Running Game Coordinator/Running Backs), Ramon Chinyoung (Asst. Offensive Line/Quality Control), Greg Ellis (Asst. Defensive Line/Quality Control), John Fassel (Special Teams Coordinator), Ryan Feder (Asst. Quarterbacks/Game Management), Cristian Garcia (Asst. Defensive Backs/Quality Control), Paul Guenther (Def. Run Game Coordinator), Evan Harrington (Offensive Assistant/Minority Fellowship), Al Harris (Asst. Head Coach/Defensive Backs), Chase Haslett (Pass Game Specialist), Cannon Matthews (Safeties), Scott McCurley (Linebackers), Harold Nash (Strength & Conditioning Coordinator), Robert Prince (Pass Game Coordinator/Wide Receivers), Justin Rudd (Coaching Operations Manager/Football Analytics), Brian Schottenheimer (Offensive Coordinator), Steve Shimko (Offensive Assistant/Quality Control), Cedric Smith (Assistant Strength & Conditioning), Kendall Smith (Assistant Strength & Conditioning), Mike Solari (Offensive Line), Rayna Stewart (Assistant Special Teams), Darian Thompson (Asst. Linebackers/Quality Control), Scott Tolzien (Quarterbacks), Lunda Wells (Tight Ends), Jeff Zgonina (Defensive Line), Mike Zimmer (Defensive Coordinator).

2024 DALLAS COWBOYS ALPHABETICAL ROSTER

| 1 0. | NAME | POS | HT | WT | DOB | EXP | COLLEGE | HOMETOWN |
|-------------|-------------------------------|-----------|------------|-----|------------|--------|--------------------------|------------------------------------|
| | Anger, Bryan | Р | 6-3 | 214 | 10/6/1988 | 13 | California | Camarillo, Calif. |
| | Aubrey, Brandon | K | 6-3 | 208 | 3/14/1995 | 2 | Notre Dame | St. Louis, Mo. |
| | Bass, T.J. | G | 6-4 | 315 | 3/31/1999 | 2 | Oregon | Deming, Wash. |
| | Beebe, Cooper | G/C | 6-3 | 322 | 5/19/2001 | R | Kansas State | Kansas City, Kansas |
| | Bell, Markquese | S | 6-2 | 218 | 12/31/1999 | 3 | Florida A&M | Bridgeton, N.J. |
| | Booth, Andrew | CB | 6-0 | 200 | 9/28/2000 | 3 | Clemson | Lawrenceville, Ga. |
| | Brooks, Jalen | WR | 6-1 | 203 | 5/7/2000 | 2 | South Carolina | Harrisburg, N.C. |
| | Carson, Caelen | CB | 6-0 | 193 | 3/3/2002 | R | Wake Forest | Waldorf, Maryland |
| | Clark, Damone | LB | 6-2 | 245 | 6/28/2000 | 3 | Louisiana State | Baton Rouge, La. |
| | Cooks, Brandin | WR | 5-10 | 193 | 9/25/1993 | 11 | Oregon State | Stockton, Calif. |
| | Diggs, Trevon | CB | 6-1 | 204 | 9/20/1998 | 5 | Alabama | Gaithersburg, Md. |
| | Dowdle, Rico | RB | 5-11 | 218 | 6/14/1998 | 5 | South Carolina | Asheville, N.C. |
| i | Elliott, Ezekiel | RB | 6-0 | 226 | 7/22/1995 | 9 | Ohio State | St. Louis, Mo. |
| | Ferguson, Jake | TE | 6-5 | 252 | 1/18/1999 | 3 | Wisconsin | Madison, Wisc. |
| | Flournoy, Ryan | WR | 6-1 | 202 | 10/27/1999 | R | Southeast Missouri State | Hazelcrest, III. |
| | Golston, Chauncey | DE | 6-5 | 285 | 2/10/1998 | 4 | lowa | Detroit, Mich. |
| | Goodwin, C.J. | CB | 6-3 | 195 | 2/4/1990 | 9 | California (PA) | Wheeling, W.V. |
| | Guyton, Tyler | Т | 6-7 | 322 | 6/11/2002 | R | Oklahoma | Austin, TX |
| | Hoffman, Brock | С | 6-4 | 315 | 7/2/1999 | 2 | Virginia Tech | Statesville, N.C. |
| | Hooker, Malik | S | 6-1 | 215 | 4/2/1996 | 8 | Ohio State | New Castle, Pa. |
| | Johnson, Buddy | LB | 6-2 | 240 | 2/27/1999 | 2 | Texas A&M | Dallas, TX |
| | Joseph, Linval | NT | 6-4 | 329 | 10/10/1988 | 15 | East Carolina | Christiansted, U.S. Virgin Islands |
| | Kendricks, Eric | LB | 6-0 | 232 | 2/29/1992 | 10 | UCLA | Fresno, Calif. |
| | Kneeland, Marshawn | DE | 6-3 | 267 | 7/8/2001 | R | Western Michigan | Grand Rapids, Mich. |
| | Lamb. CeeDee | WR | 6-3 6-2 | 197 | 4/8/1999 | к 5 | Oklahoma | Richmond. Texas |
| | Lamb, CeeDee Lance, Trey | QB | <u>6-4</u> | 226 | 5/9/2000 | 5 4 | North Dakota State | Marshall, Minn. |
| | | | | | | | | |
| | Lawrence, DeMarcus | DE | 6-3 | 254 | 4/28/1992 | 11 | Boise State | Aiken, S.C. |
| | Lewis, Jourdan | CB | 5-10 | 190 | 8/31/1995 | 8 | Michigan | Detroit Mich. |
| | Liufau, Marist | LB | 6-2 | 234 | 2/9/2001 | R | Notre Dame | Kalihi, Hawaii |
| | Luepke, Hunter | FB | 6-1 | 245 | 2/28/2000 | 2 | North Dakota State | Spencer, Wisc. |
| | Martin, Zack | G | 6-4 | 315 | 11/20/1990 | 11 | Notre Dame | Indianapolis, Ind. |
| | Mukuamu, Israel | S | 6-4 | 215 | 11/28/1999 | 4 | South Carolina | Charlotte, N.C. |
| | Odighizuwa, Osa | DT | 6-2 | 294 | 8/13/1998 | 4 | UCLA | Dayton, Ohio |
| | Overshown, DeMarvion | LB | 6-3 | 230 | 8/13/2000 | 2 | Texas | Arp, Texas |
| | Parsons, Micah | DE | 6-3 | 250 | 5/26/1999 | 4 | Penn State | Harrisburg, Pa. |
| | Prescott, Dak | QB | 6-2 | 228 | 7/29/1993 | 9 | Mississippi State | Haughton, La. |
| | Richards, Asim | Т | 6-4 | 315 | 10/2/2000 | 2 | North Carolina | Philadelphia, Pa. |
| | Rush, Cooper | QB | 6-3 | 224 | 11/21/1993 | 7 | Central Michigan | Charlotte, Mich. |
| | Schoonmaker, Luke | ŤE | 6-5 | 255 | 9/28/1998 | 2 | Michigan | Hamden, Conn, |
| Ļ | Sieg, Trent | LS | 6-3 | 240 | 5/19/1995 | 7 | Colorado State | Eaton, Colo. |
| | Smith, Mazi | DT | 6-3 | 328 | 6/16/2001 | 2 | Michigan | Grand Rapids, Mich. |
| | Smith, Tyler | G/T | 6-5 | 320 | 4/3/2001 | 3 | Tulsa | Fort Worth, Texas |
| | Spann-Ford, Brevyn | TE | 6-6 | 260 | 12/27/1999 | R | Minnesota | St. Cloud, Minn. |
| } | Steele, Terence | T | 6-6 | 320 | 6/4/1997 | 5 | Texas Tech | Cibolo, Texas |
|) | Stephens, John | TE | 6-6 | 245 | 9/23/1999 | 2 | Louisiana-Lafavette | Logansport, LA. |
| | Thomas, Juanyeh | S | <u>6-1</u> | 245 | 6/24/2000 | 2 | Georgia Tech | Niceville, Fla. |
| | Tolbert, Jalen | WR | 6-1 | 200 | 2/27/1999 | 3 | South Alabama | Mobile, Ala. |
| | | | | | | | | |
| | Turpin, KaVontae | WR | 5-7 | 155 | 8/2/1996 | 3 | TCU Kanada Stata | Monroe, La. |
| | Vaughn, Deuce | RB | 5-5 | 180 | 11/2/2001 | 2 | Kansas State | Round Rock, Texas |
| | Waletzko, Matt | <u> </u> | 6-8 | 320 | 12/15/1999 | 3 | North Dakota | Cold Spring, Minn. |
| | Watkins, Carlos | DT | 6-3 | 305 | 12/5/1993 | 8 | Clemson | Mooresboro, N.C. |
| | Wheat, Tyrus | DE | 6-2 | 263 | 12/8/1999 | 2 | Mississippi State | Amite, La |
| | Wilson, Donovan | S | 6-0 | 205 | 2/21/1995 | 6 | Texas A&M | Shreveport, La. |
| ACTI | CE SQUAD | | | | | | | |
| | Ball, Josh | Т | 6-8 | 320 | 5/15/1998 | 4 | Marshall | Fredericksburg, Va. |
| | Butler, Josh | CB | 6-0 | 186 | 11/25/1996 | 1 | Michigan State | Mesquite, Texas |
| | Cook, Dalvin | RB | 5-10 | 210 | 8/10/1995 | 8 | Florida State | Opa-locka, FL |
| | Cropper, Jalen | WR | 5-11 | 180 | 5/3/2001 | 1 | Fresno State | Parlier, Calif. |
| | Davis, Malik | RB | 5-10 | 205 | 11/26/1998 | 2 | Florida | Tamp, Fla. |
| | Davis, Malik Daxon, Denzel | DT | 6-2 | | 3/27/1998 | R | Illinois | Nassau, Bahamas |
| | | | | 304 | | | | |
| | Fant, Princeton | TE | 6-2 | 250 | 3/11/1999 | 1 | Tennessee | Nashville, Tenn. |
| | Hall, Kemon | CB | 5-11 | 190 | 6/2/1997 | 2 | North Texas | Calhoun City, Miss. |
| | Harmon, Kelvin | WR | 6-2 | 215 | 12/15/1996 | 3 | North Carolina State | Palmyra, N.J. |
| | Harris, Darius | LB | 6-2 | 238 | 1/17/1996 | 5 | Middle Tennessee | Horn Lake, Miss. |
| | Hoskins, Phil | DT | 6-5 | 315 | 1/2/1997 | 4 | Kentucky | Toledo, OH |
| | Johnson, Emany | S | 6-2 | 218 | 11/17/2000 | R | Nevada | Richmond, Calif. |
| | Lawson, Carl | DE | 6-2 | 265 | 6/29/1995 | 8 | Auburn | Alpharetta, GA |
| | Mogensen, Brock | LB | 6-2 | 234 | 2/9/2001 | R | South Dakota | Farmington, Minn. |
| | Oruwariye, Amani | CB | 6-2 | 202 | 2/9/1996 | 5 | Penn State | Tampa, Fla. |
| | Shepley, Dakoda | G | 6-4 | 290 | 12/27/1994 | 3 | British Columbia | Windsor, Ontario |
| | Vigil, Nick | LB | 6-2 | 230 | 8/20/1993 | 9 | Utah State | Plain City, Utah |
| | | | | | | | | ·· · · · |
| | E/INJURED | 0.5 | | 000 | 7/10/1000 | ~ | Freene Otot- | Madaata C-114 |
| | Bland, DaRon | CB | 6-2 | 202 | 7/12/1999 | 3 | Fresno State | Modesto, Calif. |
| | Bostick, Earl | T | 6-6 | 315 | 12/31/1998 | 1 | Kansas | Barnwell, S.C. |
| | Edoga, Chuma | OL | 6-4 | 315 | 5/25/1997 | 6 | Southern California | Atlanta, Ga. |
| | Johnson, Durrell | DE | 6-3 | 260 | 6/26/1998 | 1 | Liberty | Baltimore, Md. |
| | Phillips, Jordan | DT | 6-6 | 341 | 9/21/1992 | 10 | Oklahoma | Towanda, Kan. |
| | | 0/T | 6-5 | 332 | 8/22/2001 | R | Louisiana | New Orleans, La. |
| 2 | Thomas, Nate | G/T DE | 0-0 | 002 | 3/31/1999 | | Louisiullu | New Orleans, Ed. |

2024 DALLAS COWBOYS NUMERICAL ROSTER

|). | NAME | POS | HT | WT | AGE | EXP | COLLEGE | HOW ACQ |
|------|--------------------------------|----------|-------------|------------|----------|--------|-------------------------------|-------------------------|
| | Jalen Tolbert | WR | 6-1 | 200 | 25 | 3 | South Alabama | D3-'22 |
| | Jourdan Lewis | CB | 5-10 | 190 | 29 | 8 | Michigan | D3-'17 |
| | Brandin Cooks | WR | 5-10 | 193 | 30 | 11 | Oregon State | T(Hou)-'23 |
| | Dak Prescott | QB | 6-2 | 228 | 31 | 9 | Mississippi State | D4b-'16 |
| | Bryan Anger | Р | 6-3 | 214 | 35 | 13 | California | FA-'21 |
| | Donovan Wilson | S | 6-0 | 205 | 29 | 6 | Texas A&M | D6-'19 |
| | Trevon Diggs | CB | 6-1 | 204 | 26 | 5 | Alabama | D2-'20 |
| | KaVontae Turpin | WR | 5-7 | 155 | 28 | 3 | TCU | UDFA-'22 |
| | Cooper Rush | QB | 6-3 | 224 | 30 | 7 | Central Michigan | FA-'20 |
| | Micah Parsons | DE | 6-3 | 250 | 25 | 4 | Penn State | D1-'21 |
| | DeMarvion Overshown | LB | 6-3 | 230 | 24 | 2 | Texas | D3-'23 |
| | Markquese Bell | S | 6-2 | 218 | 24 | 3 | Florida A&M | UDFA-'22 |
| | Ezekiel Elliott | RB | 6-0 | 226 | 29 | 9 | Ohio State | FA-'24 |
| | Brandon Aubrey | K | 6-3 | 208 | 29 | 2 | Notre Dame | FA-'23 |
| | Damone Clark | LB | 6-2 | 245 | 24 | 3 | Louisiana State | D5c-'22 |
| | Trey Lance | QB | 6-4 | 226 | 24 | 4 | North Dakota State | T(SF)-'23 |
| | Caelen Carson | ĈB | 6-0 | 193 | 22 | Ŕ | Wake Forest | D5-'24 |
| | Rico Dowdle | RB | 5-11 | 218 | 26 | 5 | South Carolina | UDFA-'20 |
| | Israel Mukuamu | S | 6-4 | 215 | 24 | 4 | South Carolina | D6b-'21 |
| | Andrew Booth | CB | 6-0 | 200 | 23 | 3 | Clemson | T(MIN)-'24 |
| | Malik Hooker | S S | 6-1 | 200 | 28 | 8 | Ohio State | FA-'21 |
| | | | | | | | | |
| | C.J. Goodwin Juanveh Thomas | CB | 6-3 | 195 215 | 34 24 | 9 | California (PA) | PS(Cin)-'18 UDFA-'22 |
| | | S LB | 6-1 | | | 2 | Georgia Tech | UDFA-22 D3b-24 |
| | Marist Liufau | | 6-2 | 234 | 23 | R | Notre Dame | |
| | Hunter Luepke | FB | 6-1 | 245 | 24 | 2 | North Dakota State | UDFA-'23 |
| | Deuce Vaughn | RB | 5-5 | 180 | 22 | 2 | Kansas State | D6b-'23 |
| | Trent Sieg | LS | 6-3 | 240 | 29 | 7 | Colorado State | FA-'23 |
| | Eric Kendricks | LB | 6-0 | 232 | 32 | 10 | UCLA | FA-'24 |
| | Cooper Beebe | G/C | 6-3 | 322 | 23 | R | Kansas State | D3a-'24 |
| | Buddy Johnson | LB | 6-2 | 240 | 25 | 2 | Texas A&M | FA '23 |
| | Mazi Smith | DT | 6-3 | 328 | 23 | 2 | Michigan | D1-'23 |
| | Tyler Guyton | Т | 6-7 | 322 | 22 | R | Oklahoma | D1-'24 |
| | T.J. Bass | G | 6-4 | 315 | 25 | 2 | Oregon | UDFA-'23 |
| | Brock Hoffman | С | 6-4 | 315 | 25 | 2 | Virginia Tech | FA-'22 |
| | Zack Martin | G | 6-4 | 315 | 33 | 11 | Notre Dame | D1-'14 |
| | Tyler Smith | G/T | 6-5 | 320 | 23 | 3 | Tulsa | D1-'22 |
| | Asim Richards | Т | 6-4 | 315 | 23 | 2 | North Carolina | D5-'23 |
| | Terence Steele | Ť | 6-6 | 320 | 27 | 5 | Texas Tech | UDFA-'20 |
| | Matt Waletzko | Ť | 6-8 | 320 | 24 | 3 | North Dakota | D5a-'22 |
| | Ryan Flournoy | WR | 6-1 | 202 | 24 | Ř | Southeast Missouri State | D6-'24 |
| | John Stephens | TE | 6-6 | 245 | 25 | 2 | Louisiana-Lafayette | UDFA-'23 |
| | Jalen Brooks | WR | 6-1 | 203 | 23 | 2 | South Carolina | D7-'23 |
| | Luke Schoonmaker | TE | 6-5 | 255 | 25 | 2 | Michigan | D2-'23 |
| | Jake Ferguson | TE | 6-5 | 252 | 25 | 3 | Wisconsin | D4-'22 |
| | CeeDee Lamb | WR | 6-2 | 197 | 25 | 5 | Oklahoma | D1-20 |
| | Brevyn Spann-Ford | TE | 6-6 | 260 | 24 | | Minnesota | UDFA-'24 |
| | DeMarcus Lawrence | DE | 6-3 | 200 | 32 | 11 | Boise State | D2-'14 |
| | Tyrus Wheat | DE | 6-2 | 263 | 24 | 2 | Mississippi State | UDFA-'23 |
| | Carlos Watkins | DE | | 305 | 30 | 8 | Clemson | (PS)WAS-'24 |
| | | NT | 6-3 6-4 | 305 | 30 | | | (PS)WAS-24 FA-'24 |
| | Linval Joseph | | | | | 15 | East Carolina | D2-'24 |
| | Marshawn Kneeland | DE | 6-3 | 267 | 23 | R | Western Michigan | |
| | Osa Odighizuwa | DT | 6-2 | 294 | 26 | 4 | UCLA | D3a-'21 |
| | Chauncey Golston | DE | 6-5 | 285 | 26 | 4 | lowa | D3b-'21 |
| стіс | E SQUAD | | | | | | | |
| | Jalen Cropper | WR | 5-11 | 180 | 23 | 1 | Fresno State | UDFA-'23 |
| | Dalvin Cook | RB | 5-10 | 210 | 29 | 8 | Florida State | FA-'24 |
| | Amani Oruwariye | CB | 6-2 | 202 | 28 | 5 | Penn State | FA-'24 |
| | Josh Butler | CB | 6-0 | 186 | 20 | 1 | Michigan State | FA-'23 |
| | Emany Johnson | S | 6-2 | 218 | 23 | R | Nevada | UDFA-'24 |
| | Malik Davis | RB | 5-10 | 205 | 25 | 2 | Florida | UDFA-'22 |
| | Nick Vigil | LB | 6-2 | 203 | 31 | 9 | Utah State | FA-'24 |
| | Kemon Hall | CB | 6-2 5-11 | 230 190 | 27 | 2 | North Texas | W(SF)-'24 |
| | Darius Harris | LB | 6-2 | 238 | 27 | 2 5 | Middle Tennessee | W(SF)-24 FA-'24 |
| | | DE | | | 28 29 | 5 8 | Auburn | FA-24 FA-'24 |
| | Carl Lawson | | 6-2 | 265 | | | | UDFA-'24 |
| | Brock Mogensen | LB | 6-2 | 234 | 23 | R | South Dakota | |
| | Dakoda Shepley | G | 6-4 | 290 | 29 | 3 | British Columbia | FA-'23 |
| | Josh Ball | T | 6-8 | 320 | 26 | 4 | Marshall | D4b-'21 |
| | Kelvin Harmon | WR | 6-2 | 215 | 27 | 3 | North Carolina State | FA-'24 |
| | Princeton Fant | TE | 6-2 | 250 | 25 | | Tennessee | UDFA-'23 |
| | Denzel Daxon | DT | 6-2 | 304 | 25 | R | Illinois | UDFA-'24 |
| | Phil Hoskins | DT | 6-5 | 315 | 27 | 4 | Kentucky | FA-'24 |
| RV | E/INJURED | | | | | | | |
| | DaRon Bland | СВ | 6-2 | 202 | 25 | 3 | Fresno State | D5b-'22 |
| | Durrell Johnson | DE | 6-3 | 262 | 26 | 1 | Liberty | UDFA-'23 |
| | Sam Williams | DE | 6-3 6-4 | 260 | 20 | 3 | Mississippi | D2-'22 |
| | Nate Thomas | G/T | 6-4 6-5 | 332 | 25 23 | R | Louisiana | D2-22 D7a-'24 |
| | | | | | | | | UDFA-'23 |
| | Earl Bostick | <u> </u> | 6-6 | 315 | 25 | 1 | Kansas Southarn Colifornia | |
| | Chuma Edoga | OL | 6-4 | 315 | 27 | 6 | Southern California | UFA(Atl)-'23 |
| | Jordan Phillips | DT | 6-6 | 341 | 32 | 10 | Oklahoma | T(NYG)-'24 |

2024 DALLAS COWBOYS POSITIONAL ROSTER

| 10. | NAME | POS. | HT. | WT. | AGE | EXP. | COLLEGE | HOW ACQ. |
|--------|-------------------------------|--------|------------|---------------|--------------------|--------|--------------------------|--------------------|
| | | | | QUARTE | RBACKS (3) | | | |
| | Dak Prescott | QB | 6-2 | 228 | 31 | 9 | Mississippi State | D4b-'16 |
| 0 | Cooper Rush | QB | 6-3 | 224 | 30 | 7 | Central Michigan | FA-'20 |
| 9 | Trey Lance | QB | 6-4 | 226 | 24 | 4 | North Dakota State | T(SF)-'23 |
| | | | | | G BACKS (4) | Â | | |
| 5 | Ezekiel Elliott | RB | 6-0 | 226 | 29 | 9 | Ohio State | FA-'24 |
| 3 | Rico Dowdle | RB | 5-11 | 218 | 26 | 5 | South Carolina | UDFA-'20 |
|) | Hunter Luepke | FB | 6-1 | 245 | 24 | 2 | North Dakota State | UDFA-'23 |
| 2 | Deuce Vaughn | RB | 5-5 | 180 | 22 | 2 | Kansas State | D6b-'23 |
| | Jalen Tolbert | WR | 6-1 | 200 | CEIVERS (6) 25 | 3 | South Alabama | D3-'22 |
| | Brandin Cooks | WR | 5-10 | 193 | 30 | 11 | Oregon State | T(Hou)-'23 |
| | KaVontae Turpin | WR | 5-7 | 155 | 28 | 3 | TCU | UDFA-'22 |
|) | Ryan Flournoy | WR | 6-1 | 202 | 24 | R | Southeast Missouri State | D6-'24 |
| 3 | Jalen Brooks | WR | 6-1 | 203 | 24 | 2 | South Carolina | D7-'23 |
| | CeeDee Lamb | WR | 6-2 | 197 | 25 | 5 | Oklahoma | D1-20 |
| | | | | | FENDS (4) | | | |
| | John Stephens | TE | 6-6 | 245 | 25 | 2 | Louisiana-Lafayette | UDFA-'23 |
| | Luke Schoonmaker | TE | 6-5 | 255 | 25 | 2 | Michigan | D2-'23 |
| ' | Jake Ferguson | TE | 6-5 | 252 | 25 | 3 | Wisconsin | D4-'22 |
|) | Brevyn Spann-Ford | TE | 6-6 | 260 | 24 | R | Minnesota | UDFA-'24 |
| | | G/C | 6-3 | OFFENS 322 | IVE LINE (9) 23 | P | Kamara O. | |
| | Cooper Beebe | T | 6-3 | 322 | 23 | R R | Kansas State | D3a-'24 |
|) 5 | Tyler Guyton | G | 6-4 | 322 | 22 | R 2 | Oklahoma | D1-'24 |
|) 7 | T.J. Bass Brock Hoffman | C | 6-4 | 315 | 25 | 2 | Oregon Virginia Tech | UDFA-'23 FA-'22 |
|) | Zack Martin | G | 6-4 | 315 | 33 | 11 | Notre Dame | D1-'14 |
| | Tyler Smith | G/T | 6-5 | 320 | 23 | 3 | Tulsa | D1-'22 |
| , | Asim Richards | Т | 6-4 | 315 | 23 | 2 | North Carolina | D1-22 D5-'23 |
| } | Terence Steele | T | 6-6 | 320 | 27 | 5 | Texas Tech | UDFA-'20 |
| | Matt Waletzko | Т | 6-8 | 320 | 24 | 3 | North Dakota | D5a-'22 |
| | | | | DEFENS | IVE LINE (9) | | | |
| | Micah Parsons | DE | 6-3 | 250 | 25 | 4 | Penn State | D1-'21 |
| | Mazi Smith | DT | 6-3 | 328 | 23 | 2 | Michigan | D1-'23 |
|) | DeMarcus Lawrence | DE | 6-3 | 254 | 32 | 11 | Boise State | D2-'14 |
| | Tyrus Wheat | DE | 6-2 | 263 | 24 | 2 | Mississippi State | UDFA-'23 |
| - | Carlos Watkins | DT | 6-3 | 305 | 30 | 8 | Clemson | (PS)WAS-'24 |
| | Linval Joseph | NT | 6-4 | 329 | 35 | 15 | East Carolina | FA-'24 |
| | Marshawn Kneeland | DE | 6-3 | 267 | 23 | R | Western Michigan | D2-'24 |
| | Osa Odighizuwa | DT | 6-2 | 294 | 26 | 4 | UCLA | D3a-'21 |
| | Chauncey Golston | DE | 6-5 | 285 | 26 | 4 | lowa | D3b-'21 |
| | DeMarvion Overshown | LB | 6-3 | 230 | ACKERS (5) 24 | 2 | Texas | D3-'23 |
| | Damone Clark | LB | 6-2 | 245 | 24 | 3 | Louisiana State | D5c-'22 |
| | Marist Liufau | LB | 6-2 | 234 | 23 | R | Notre Dame | D3b-'24 |
| | Eric Kendricks | LB | 6-0 | 232 | 32 | 10 | UCLA | FA-'24 |
| | Buddy Johnson | LB | 6-2 | 240 | 25 | 2 | Texas A&M | FA '23 |
| | | | | DEFENSIV | E BACKS (10) | | | |
| | Jourdan Lewis | СВ | 5-10 | 190 | 29 | 8 | Michigan | D3-'17 |
| | Donovan Wilson | S | 6-0 | 205 | 29 | 6 | Texas A&M | D6-'19 |
| | Trevon Diggs | CB | 6-1 | 204 | 26 | 5 | Alabama | D2-'20 |
| | Markquese Bell | S | 6-2 | 218 | 24 | 3 | Florida A&M | UDFA-'22 |
| | Caelen Carson | CB | 6-0 | 193 | 22 | R | Wake Forest | D5-'24 |
| | Israel Mukuamu | S | 6-4 | 215 | 24 | 4 | South Carolina | D6b-'21 |
| | Andrew Booth | CB | 6-0 | 200 | 23 | 3 | Clemson | T(MIN)-'24 |
| | Malik Hooker | S | 6-1 | 215 | 28 | 8 | Ohio State | FA-'21 |
| | C.J. Goodwin | CB | 6-3 | 195 | 34 | 9 | California (PA) | PS(Cin)-'18 |
|) | Juanyeh Thomas | S | 6-1 | 215 | 24 | 2 | Georgia Tech | UDFA-'22 |
| | Druce Anger | Р | 6-3 | SPECI 214 | ALISTS (3) 35 | 13 | Colifornia | |
| | Bryan Anger Brandon Aubrey | P K | 6-3 6-3 | 214 | 35 29 | 13 | California Notro Domo | FA-'21 FA-'23 |
| | BIANDON AUDIEV | Л | 0-3 | 200 | 29 | 2 | Notre Dame | FA- 23 |

HOW THE COWBOYS WERE BUILT/CONTRACT STATUS

| YEAR | DRAFT PICKS (32) | FREE AGENTS (10) | COLLEGE FREE AGENTS (12) | TRADES/WAIVERS (4) | PRACTICE SQUAD (2) |
|------|--|--|---|---|--------------------------|
| 2014 | Z. Martin (1st) D. Lawrence (2nd) | | | | |
| 2016 | E. Elliott (1st) D. Prescott (4th) | | | | |
| 2017 | J. Lewis (3rd) | | | | |
| 2018 | | | | | C. Goodwin (PS Cin -'18) |
| 2019 | D. Wilson (6th) | | | | |
| 2020 | C. Lamb (1st) T. Diggs (2nd) | C. Rush (FA-'20) | R. Dowdle (UDFA-'20) T. Steele (UDFA-'20) | | |
| 2021 | M. Parsons (1st) O. Odighizuwa (3rd-a) C. Golston (3rd-b) I. Mukuamu (6th-b) | B. Anger (FA-'21) M. Hooker (FA-'21) | | | |
| 2022 | T. Smith (1st) S. Williams (2nd) * J. Tolbert (3rd) J. Ferguson (4th) D. Bland (5th) * D. Clark (5th) M. Waletzko (5th) | B. Hoffman (FA-'22) | M. Bell (UDFA-'22) J. Thomas (UDFA-'22) K. Turpin (UDFA-'22) | | |
| 2023 | M. Smith (1st) L. Schoonmaker (2nd) D. Overshown (3rd) A. Richards (5th) D. Vaughn (6th) J. Brooks (7th) | B. Aubrey (FA-'23) C. Edoga (UFA Atl -'23) * B. Johnson (FA '23) T. Sieg (FA-'23) | T. Bass (UDFA-'23) E. Bostick (UDFA-'23) * D. Johnson (UDFA-'23) * H. Luepke (UDFA-'23) J. Stephens (UDFA-'23) T. Wheat (UDFA-'23) | B. Cooks (T Hou -'23) T. Lance (T SF -'23) | |
| 2024 | T. Guyton (1st) M. Kneeland (2nd) C. Beebe (3rd-a) M. Liufau (3rd-b) C. Carson (5th) R. Flournoy (6th) N. Thomas (7th-a) * | L. Joseph (FA-'24) E. Kendricks (FA-'24) | B. Spann-Ford (UDFA-'24) | A. Booth (T MIN -'24) J. Phillips (T NYG -'24) * | C. Watkins (PS WAS-'24) |

Key: * Reserve/Injured

| CONTRACT STATUS | | | | | | | | | | |
|-----------------|----------------|---------------------|----------------|-------------------|----------------|--|--|--|--|--|
| PLAYER | SIGNED THROUGH | PLAYER | SIGNED THROUGH | PLAYER | SIGNED THROUGH | | | | | |
| Bryan Anger | | Tyler Guyton | 2027 | Dak Prescott | 2028 | | | | | |
| Brandon Aubrey | | Brock Hoffman | | Asim Richards | 2026 | | | | | |
| T.J. Bass | | Malik Hooker | 2026 | Cooper Rush | 2024 | | | | | |
| Cooper Beebe | 2027 | Buddy Johnson | 2025 | Luke Schoonmaker | | | | | | |
| Markquese Bell | 2024 | Durrell Johnson * | 2025 | Trent Sieg | 2024 | | | | | |
| | 2025 | Linval Joseph | | Mazi Smith | | | | | | |
| Andrew Booth | 2025 | Eric Kendricks | | Tyler Smith | 2025 | | | | | |
| Earl Bostick * | 2025 | Marshawn Kneeland | 2027 | Brevyn Spann-Ford | | | | | | |
| Jalen Brooks | | CeeDee Lamb | 2028 | Terence Steele | | | | | | |
| Caelen Carson | | Trey Lance | | John Stephens | 2025 | | | | | |
| | 2025 | DeMarcus Lawrence | | Juanyeh Thomas | 2025 | | | | | |
| | | Jourdan Lewis | | Nate Thomas * | 2027 | | | | | |
| | | Marist Liufau | | Jalen Tolbert | | | | | | |
| Rico Dowdle | | Hunter Luepke | | KaVontae Turpin | | | | | | |
| | 2024 | Zack Martin | | Deuce Vaughn | | | | | | |
| | | Israel Mukuamu | | Matt Waletzko | | | | | | |
| | | Osa Odighizuwa | | Carlos Watkins | | | | | | |
| - | | DeMarvion Overshown | | Tyrus Wheat | | | | | | |
| | 2024 | Micah Parsons | | Sam Williams * | | | | | | |
| | | Jordan Phillips * | | Donovan Wilson | | | | | | |

2024 DALLAS COWBOYS CONTRACT ANALYSIS

| | OFFENSE | 2024 | 2025 | 2026 | 2027 | 2028 | 2029 | 2030 |
|----------|---------------------|------|------|--------|------|--------|------|------|
| ~ | Lance, Trey | | UFA | | | | | |
| QB | Prescott, Dak | | | | | | UFA | |
| | Rush, Cooper | | UFA | | | | | |
| | Dowdle, Rico | | UFA | | | 1 | | |
| RB | Elliott, Ezekiel | | UFA | | | | | |
| 2 | Luepke, Hunter | | | RFA | UFA | | | |
| | Vaughn Deuce | | | | UFA | | | |
| | Brooks, Jalen | | | | UFA | | | |
| | Cooks, Brandin | | UFA | | | | | |
| WR | Flournoy, Ryan | | | | | UFA | | |
| ≤ | Lamb, CeeDee | | | | | | UFA | |
| | Tolbert, Jalen | | | UFA | | | | |
| | Turpin, KaVontae | | RFA | UFA | | | | |
| | Ferguson, Jake | | | UFA | | | | |
| μ | Schoonmaker, Luke | | | | UFA | | | |
| - | Spann-Ford, Brevyn | | | | RFA | UFA | | |
| | Stephens, John | | | RFA | UFA | | | |
| | Bass, T.J. | | | RFA | UFA | | | |
| | Beebe, Cooper | | | | | UFA | | |
| | Bostick, Earl (IR)* | | | ERFA | RFA | UFA | | |
| | Edoga, Chuma (IR)* | | UFA | | | | | |
| | Guyton, Tyler | | | | | OPTION | UFA | |
| | Hoffman, Brock | | ERFA | RFA | UFA | | | |
| 0 | Martin, Zack | | UFA | | | | | |
| | Richards, Asim | | | | UFA | | | |
| | Smith, Tyler | | | OPTION | UFA | | | |
| | Steele, Terence | | | | | | UFA | |
| | Thomas, Nate (IR)* | | | | | UFA | | |
| | Waletzko, Matt | | | UFA | | | | |

| | DEFENSE | 2024 | 2025 | 2026 | 2027 | 2028 | 2029 | 2030 |
|----|------------------------|------|--------|------|--------|------|------|------|
| | Golston, Chauncey | | UFA | | | | | |
| | Johnson, Durrell (IR)* | | | ERFA | RFA | UFA | | |
| | Joseph, Linval | | UFA | | | | | |
| | Kneeland, Marshawn | | | | | UFA | | |
| | Lawrence, DeMarcus | | UFA | | | | | |
| | Odighizuwa, Osa | | UFA | | | | | |
| | Parsons, Micah | | OPTION | UFA | | | | |
| | Philips, Jordan (IR)* | | UFA | | | | | |
| | Smith, Mazi | | | | OPTION | UFA | | |
| | Watkins, Carlos | | UFA | | | | | |
| | Wheat, Tyrus | | ERFA | RFA | UFA | | | |
| | Williams, Sam (IR)* | | | UFA | | | | |
| | Clark, Damone | | | UFA | | | | |
| Ш, | Johnson, Buddy | | | UFA | | | | |
| | Kendricks, Eric | | UFA | | | | | |
| | Liufau, Marist | | | | | UFA | | |
| | Overshown, DeMarvion | | | | UFA | | | |
| | Bell, Markquese | | RFA | UFA | | | | |
| | Bland, DaRon (IR-R)* | | | UFA | | | | |
| | Booth, Andrew | | | UFA | | | | |
| | Carson, Caelen | | | | | UFA | | |
| m | Diggs, Trevon | | | | | | UFA | |
| DB | Goodwin, C.J. | | UFA | | | | | |
| | Hooker, Malik | | | | UFA | | | |
| | Lewis, Jourdan | | UFA | | | | | |
| | Mukuamu, Israel | | UFA | | | | | |
| | Thomas, Juanyeh | | RFA | UFA | | | | |
| | Wilson, Donovan | | | UFA | | | | |

| | SPECIAL TEAMS | 2024 | 2025 | 2026 | 2027 | 2028 | 2029 | 2030 |
|--------|-----------------|------|------|------|------|------|------|------|
| | Anger, Bryan | | UFA | | | | | |
| S L | Aubrey, Brandon | | | RFA | UFA | | | |
| •• | Sieg, Trent | | UFA | | | | | |

Player is under contract for season Player will be an exclusive rights free agent

Player will be an unrestricted free agent Player will be a restricted free agent

Player has a club option available

WHEN BUILT AND WHEN THEY GOT TO THE COWBOYS

1st Round (10)

[16] Zack Martin (2014)
[20] Brandin Cooks (2014-NO)
[4] Ezekiel Elliott (2016)
[15] Malik Hooker (2017-IND)
[17] CeeDee Lamb (2020)
[3] Trey Lance (2021-SF)
[12] Micah Parsons (2021)
[24] Tyler Smith (2022)
[26] Mazi Smith (2023)
[29] Tyler Guyton (2024)

2nd Round (7)

[46] Linval Joseph (2010-NYG)
[34] DeMarcus Lawrence (2014)
[45] Eric Kendricks (2015-MIN)
[51] Trevon Diggs (2020)
[42] Andrew Booth (2022-MIN)
[58] Luke Schoonmaker (2023)
[56] Marshawn Kneeland (2024)

3rd Round (8)

[70] Bryan Anger (2012-JAX)
[92] Jourdan Lewis (2017)
[75] Osa Odighizuwa (2021)
[84] Chauncey Golston (2021)
[88] Jalen Tolbert (2022)
[90] DeMarvion Overshown (2023)
[73] Cooper Beebe (2024)
[87] Marist Liufau (2024)

4th Round (4)

[135] Dak Prescott (2016) [142] Carlos Watkins (2017-HOU) [140] Buddy Johnson (2021-PIT) [129] Jake Ferguson (2022)

5th Round (4)

[155] Matt Waletzko (2022) [176] Damone Clark (2022) [169] Asim Richards (2023) [174] Caelen Carson (2024)

6th Round (4)

[213] Donovan Wilson (2019) [227] Israel Mukuamu (2021) [212] Deuce Vaughn (2023) [216] Ryan Flournoy (2024)

<u>7th Round (1)</u>

[244] Jalen Brooks (2023)

Undrafted (15)

C.J. Goodwin (2014-PIT) Cooper Rush (2017) Trent Sieg (2018) Rico Dowdle (2020) Terence Steele (2020) Markquese Bell (2022) Brock Hoffman (2022) Juanyeh Thomas (2022) KaVontae Turpin (2022) Brandon Aubrey (2023) T.J. Bass (2023) Hunter Luepke (2023) John Stephens (2023) Tyrus Wheat (2023) Brevyn Spann-Ford (2024)

2014 (2)

Zack Martin, Round 1 DeMarcus Lawrence, Round 2

<u>2016 (2)</u> Ezekiel Elliott, Round 1 Dak Prescott, Round 4

2017 (1) Jourdan Lewis, Round 3

2018 (1) C.J. Goodwin, Practice Squad (CIN)

2019 (1) Donovan Wilson, Round 6

<u>2020 (5)</u>

CeeDee Lamb, Round 1 Trevon Diggs, Round 2 Rico Dowdle, UDFA Cooper Rush, FA Terence Steele, UDFA

WHEN THEY GOT TO THE COWBOYS

<u>2021 (6)</u>

Micah Parsons, Round 1 Chauncey Golston, Round 3 Osa Odighizuwa, Round 3 Israel Mukuamu, Round 6 Bryan Anger, FA Malik Hooker, FA

<u>2022 (9)</u>

Tyler Smith, Round 1 Jalen Tolbert, Round 3 Jake Ferguson, Round 4 Damone Clark, Round 5 Matt Waletzko, Round 5 Markquese Bell, UDFA Brock Hoffman, FA Juanyeh Thomas, UDFA KaVontae Turpin, UDFA

2023 (15)

Mazi Śmith, Round 1 Luke Schoonmaker, Round 2 DeMarvion Overshown, Round 3 Asim Richards, Round 5 Deuce Vaughn, Round 6 Jalen Brooks, Round 7 Brandon Aubrey, FA T.J. Bass, UDFA Brandin Cooks, Trades (HOU) Buddy Johnson, FA Trey Lance, Trades (SF) Hunter Luepke, UDFA Trent Sieg, FA John Stephens, UDFA Tyrus Wheat, UDFA

2024 (11)

Tyler Guyton, Round 1 Marshawn Kneeland, Round 2 Cooper Beebe, Round 3 Marist Liufau, Round 3 Caelen Carson, Round 5 Ryan Flournoy, Round 6 Andrew Booth, Trades (MIN) Linval Joseph, FA Eric Kendricks, FA Brevyn Spann-Ford, UDFA Carlos Watkins, Practice Squad (WAS)

2024 TRANSACTIONS BY DATE

- Jan. 15......Signed Earl Bostick, Josh Butler, Jalen Cropper, Princeton Fant, Buddy Johnson, Durrell Johnson, Racey McMath and Sheldrick Redwine as Reserve/Future.
- Jan. 16..... Signed Dakoda Shepley as Reserve/Future.
- Jan. 17 Signed Martavis Bryant, Snoop Conner and Malik Davis as Reserve/Future.
- March 6..... Signed Carl Davis.
- March 14... Signed Jourdan Lewis and Trent Sieg.
- March 15... Signed C.J. Goodwin and Eric Kendricks.
- March 19...Signed Rico Dowdle.
- April 11..... Signed Chuma Edoga.
- April 16 Signed Royce Freeman.
- April 29 Signed Damien Wilson.
- April 30 Signed Tyron Billy-Johnson.
- May 8...... Released Martavis Bryant.
- May 10......Signed Cooper Beebee, Caelen Carson, Corey Crooms, Denzel Daxon, Josh DeBerry, Ryan Flournoy, Tyler Guyton, Alec Holler, Cam Johnson, Emany Johnson, Jason Johnson, Marist Liufau, Brock Mogensen, Nathaniel Peat, Justin Rogers, Brevyn Spann-Ford, Nate Thomas, Byron Vaughns and Julius Wood.
- June 11 Signed Marshawn Kneeland.
- June 18.....Signed Gareon Conley and Willie Harvey.
- July 25 Placed Trevon Diggs on Active/PUP.
- July 27 Signed Deontay Burnett and Kelvin Harmon and released Gareon Conley.
- July 28 Acquired Kemon Hall off waivers from San Francisco.
- July 30 Trevon Diggs passed his physical and was removed from Active/PUP.
- Aug. 1 Signed Al-Quadin Muhammad and Shaka Toney and waived/injured Corey Crooms.
- Aug. 6 Waived Byron Vaughns, placed CeeDee Lamb on Reserve/Did Not Report, placed Sam Williams on Reserve/Injured and signed Darius Harris, Albert Huggins and Nick Vigil.
- Aug. 9 Traded Nahshon Wright to Minnesota for Andrew Booth.
- Aug. 14 Waived/Injured Shaka Toney and signed Cohl Cabral.
- Aug. 15 Released Carl Davis and acquired Jordan Phillips via trade from the N.Y. Giants.
- Aug. 18 Placed Earl Bostick on Reserve/Injured and signed Carl Lawson.
- Aug. 20 Released Sheldrick Redwine.
- Aug. 26 Waived Deontay Burnett, Cohl Cabral, Josh DeBerry, Willie Harvey, Alec Holler, Cam Johnson, Jason Johnson, Nathaniel Peat and Eric Scott. Waived/Injured David Durden, Viliami Fehoko and Durrell Johnson. Released Tyron Billy-Johnson, Albert Huggins and Damien Wilson. Signed CeeDee Lamb to a four-year contract extension.
- Aug. 27 Waived Josh Ball, Josh Butler, Snoop Conner, Jalen Cropper, Malik Davis, Denzel Daxon, Princeton Fant, Kemon Hall, Kelvin Harmon, Emany Johnson, Racey McMath, Brock Mogensen, Justin Rogers, Julius Wood. Released Royce Freeman, Darius Harris, Carl Lawson, Dakoda Shepley and Nick Vigil. Placed DaRon Bland on Reserve/Injured - Designated for Return and Nate Thomas on Reserve/Injured. Signed Linval Joseph. Signed CeeDee Lamb to a four-year contrract extension and placed him on Reserve/Exempt.
- Aug. 28 Signed Josh Ball, Josh Butler, Jalen Cropper, Malik Davis, Denzel Daxon, Princeton Fant, Kemon Hall, Darius Harris, Kelvin Harmon, Emany Johnson, Carl Lawson, Brock Mogensen, Dakoda Shepley and Nick Vigil to the practice squad. Released Al-Quadin Muhammad.
- Aug. 29 Signed Dalvin Cook, Amani Oruwariye and Phil Hoskins to the practice squad and placed Chuma Edoga on Reserve/Injured.
- Sept. 7 Activated CeeDee Lamb from Reserve/Exempt.
- Sept. 9 Signed Dak Prescott to a four-year contract extension.
- Sept. 18 Placed Jordan Phillips on Reserve/Injured and signed Carlos Watkins.

2024 TRANSACTIONS BY PLAYER

BEEBEE. Cooper - G/C 5/10.....Signed BILLY-JOHNSON, Tyron - WR 4/30.....Signed 8/26.....Released **BOOTH, Andrew - CB** 8/9.....Acquired via trade from Minnesota **BOSTICK. Earl - T** 1/15......Signed as a Reserve/Future 8/18......Placed on Reserve/Injured **BRYANT, Martavis - WR** 1/17......Signed as a Reserve/Future 5/8.....Released **BURNETT, Deontay - WR** 7/27.....Signed 8/26......Waived BALL, Josh - T 8/27......Waived 8/28......Signed to practice squad BLAND, DaRon - CB 8/27......Placed on Reserve/Injured-DFR BUTLER, Josh - CB 1/15......Signed as a Reserve/Future 8/27......Waived 8/28......Signed to practice squad CABRAL, Cohl - C 8/14.....Signed 8/26......Waived CARSON, Caelen - CB 5/10.....Signed CONNER, Snoop - RB 1/17......Signed as a Reserve/Future 8/27......Waived **CONLEY, Gareon - CB** 6/18.....Signed 7/27.....Released COOK, Dalvin - RB 8/29.....Signed top practice squad **CROOMS, Corey - WR** 5/10.....Signed 8/1.....Waived/injured **CROPPER**, Jalen - WR 1/15......Signed as a Reserve/Future 8/27......Waived 8/28.....Signed to practice squad DAVIS. Carl - DT 3/6.....Signed 8/15.....Released DAVIS, Malik - RB 1/17......Signed as a Reserve/Future 8/27......Waived 8/28.....Signed to practice squad DAXON, Denzel - DT 5/10.....Signed 8/27......Waived 8/28.....Signed to practice squad DEBERRY, Josh-CB 5/10.....Signed 8/26...... Waived **DIGGS**, Trevon - CB 7/25......Placed on Active/PUP 7/30.....Passed physical DOWDLE, Rico - RB 3/19.....Signed **DURDEN**, David - WR 8/26......Waived/Injured EDOGA, Chuma - T 4/11.....Signed 8/29.....Placed on Reserve/Injured

FANT. Princeton- TE 1/15......Signed as a Reserve/Future 8/27......Waived 8/28......Signed to practice squad FEHOKO, Viliami - DE 8/26......Waived/Injured FLOURNOY, Ryan -WR 5/10.....Signed FREEMAN, Royce - RB 4/16.....Signed 8/27......Released GOODWIN, C.J.- CB 3/15.....Signed GUYTON, Tyler - T 5/10.....Signed HALL, Kemon - CB 7/28.....Acquired off waivers 8/27......Waived 8/28......Signed to practice squad HARRIS, Darius - LB 8/6.....Signed 8/27.....Released 8/28......Signed to practice squad HARMON, Kelvin - WR 7/27.....Signed 8/27......Waived 8/28.....Signed to practice squad HARVEY, Willie - LB 6/18.....Signed 8/26......Waived HOLLER, Alec - TE 5/10.....Signed 8/26......Waived HOSKINS, Phil - DT 8/29......Śigned top practice squad HUGGINS, Albert - DT 8/6.....Signed 8/26.....Released JOHNSON, Buddy - LB 1/15.....Signed as a Reserve/Future JOHNSON, Cam - WR 5/10.....Signed 8/26......Waived JOHNSON, Durrell - DE 1/15......Signed as a Reserve/Future 8/26......Waived/Injured JOHNSON, Emany - S 5/10.....Signed 8/27......Waived 8/28......Signed to practice squad JOHNSON, Jason - LB 5/10.....Signed 8/26......Waived JOSEPH, Linval - NT 8/27.....Signed KENDRICKS, Eric- LB 3/15.....Signed KNEELAND, Marshawn - DE 6/11.....Signed LAMB, CeeDee - WR 8/6.....Placed on Reserve/DNR 8/27......Placed on Reserve/Exempt 9/7....Activated 8/26.....Signed a four-year extension LAWSON, Carl - DE 8/18.....Signed 8/27.....Released 8/28.....Signed to practice squad

LEWIS, Jourdan - CB 3/14.....Signed LIUFAU, Marist - LB 5/10.....Signed McMATH, Racey - WR 1/15.....Signed as a Reserve/Future 8/27......Waived MOGENSEN, Brock - LB 5/10.....Signed 8/27......Waived 8/28......Signed to practice squad MUHAMMAD, Al-Quadin - DE 8/1.....Signed 8/28.....Released **ORUWARIYE**, Amani - CB 8/29......Signed top practice squad PEAT, Nathaniel - RB 5/10.....Signed 8/26......Waived PHILLIPS, Jordan - DT 8/15......Acquired via trade from the N.Y. Giants 9/18..... Placed on Reserve/Injured PRESCOTT, Dak - QB 9/9.....Signed a four-year extension **REDWINE**, Sheldrick - S 1/15......Signed as a Reserve/Future 8/20.....Released **ROGERS**, Justin - DT 5/10.....Signed 8/27......Waived SCOTT, Eric - CB 8/26......Waived SHEPLEY, Dakoda - G 1/16......Signed as a Reserve/Future 8/27.....Released 8/28......Signed to practice squad SIEG, Trent - LS 3/14.....Signed SPANN-FORD, Brevyn - TE 5/10.....Signed THOMAS, Nate - T 5/10.....Signed 8/27......Placed on Reserve/Injured TONEY, Shaka - DE 8/1....Signed 8/14......Waived/Injured VAUGHNS, Byron - LB 5/10.....Signed 8/6..... Waived VIGIL, Nick - LB 8/6.....Signed 8/27.....Released 8/28......Signed to practice squad WATKINS, Carlos - DT 9/18.....Śigned WILLIAMS, Sam - DE 8/6.....Placed on Reserve/Injured WILSON. Damien - LB 4/29.....Signed 8/26.....Released WOOD, Julius - S 5/10.....Signed 8/27......Waived WRIGHT. Nahshon - CB 8/9..... Traded to Minnesota



2024 DALLAS COWBOYS STATISTICS

| WON 1, LOST 2 | | | | |
|----------------------|-------------|--------------|-----------------------|----------------|
| 9/8 W | 33-17 | at Cleveland | | 67,431 |
| 9/15 L | 19-44 | New Orleans | | 93,691 |
| 9/22 L | 25-28 | Baltimore | | 93,566 |
| 2024 TEAM STATISTIC | S | | DAL | OPP. |
| FIRST DOWNS | | | 61 | 63 |
| Rushing | | | 14 | 36 |
| Passing | | | 39 | 24 |
| Penalty | -l - / A ++ | | 17/40 | 3 |
| Third Down-Ma | | | 17/40 | 11/32 |
| Third Down Effi | , | | 42.5% 1/4 | 34.4% |
| Fourth Down-M | , | | 25.0% | 3/5 60.0% |
| Fourth Down Ef | nciency | | 25.0% 1,030 | 00.0% 1,118 |
| Avg. Per Game | | | 343.3 | 372.7 |
| Total Plays | | | 343.3 196 | 186 |
| Avg. Per Play | | | 5.3 | 6.0 |
| NET YARDS RUSHING | | | 221 | 557 |
| Avg. Per Game | | | 73.7 | 185.7 |
| Total Rushes | | | 62 | 103 |
| Avg. Per Rush | | | 3.6 | 5.4 |
| NET YARDS PASSING | | | 809 | 561 |
| Avg. Per Game | | | 269.7 | 187.0 |
| Sacked/Yards L | ost | | 9/48 | 7/33 |
| Gross Yards | | | 857 | 594 |
| Attempts/Com | oletions | | 125/75 | 76/47 |
| Pct. of Comple | | | 60.0% | 61.8% |
| Had Intercepted | | | 2 | 3 |
| PUNTS/AVERAGE | | | 11/50.5 | 12/48.1 |
| Net Punting Av | erage | | 41.4 | 40.1 |
| PUNT RETURN/AVG. | 0 | | 5/19.2 | 7/14.4 |
| KICKOFF RETURN/AVG. | | | 8/26.6 | 6/24.7 |
| INTERCEPTION RETURN | I/AVG. | | 3/3.0 | 2/23.5 |
| PENALTIES/YARDS | | | 21/155 | 29/209 |
| FUMBLES/BALL LOST | | | 4/1 | 1/0 |
| TOUCHDOWNS | | | 7 | 12 |
| Rushing | | | 2 | 8 |
| Passing | | | 4 | 4 |
| Returns | | | 1 | 0 |
| EXTRA POINTS/ATTEM | | | 5/5 | 11/12 |
| TWO POINT CONVERSIO | | | 0/2 | 0/0 |
| FIELD GOALS/ATTEMP | | | 10/10 | 2/3 |
| AVG. TIME OF POSSESS | SION | | 27:57 | 32:03 |

| SCORE BY PERIODS | | Q1 | Q2 | | Q3 | Q4 | | OT | PTS |
|------------------|----|----|----|----|-------|-------|-----|----|-----|
| TEAM | | 13 | 29 | | 13 | 22 | | 0 | 77 |
| OPPONENTS | | 31 | 28 | | 20 | 10 | | 0 | 89 |
| SCORING | TD | RU | PA | RT | PAT | FG | 2PT | S | PTS |
| B. Aubrey | 0 | 0 | 0 | 0 | 5/5 | 10/10 | 0 | 0 | 35 |
| K. Turpin | 2 | 0 | 1 | 1 | 0/0 | 0/0 | 0 | 0 | 12 |
| B. Cooks | 1 | 0 | 1 | 0 | 0/0 | 0/0 | 0 | 0 | 6 |
| E. Elliott | 1 | 1 | 0 | 0 | 0/0 | 0/0 | 0 | 0 | 6 |
| C. Lamb | 1 | 0 | 1 | 0 | 0/0 | 0/0 | 0 | 0 | 6 |
| D. Prescott | 1 | 1 | 0 | 0 | 0/0 | 0/0 | 0 | 0 | 6 |
| J. Tolbert | 1 | 0 | 1 | 0 | 0/0 | 0/0 | 0 | 0 | 6 |
| TEAM | 7 | 2 | 4 | 1 | 5/5 | 10/10 | 0 | 0 | 77 |
| OPPONENTS | 12 | 8 | 4 | 0 | 11/12 | 2/3 | 0 | 0 | 89 |

2-Pt Conv: TM 0-2, OPP 0-0

SACKS: E. Kendricks 2.0, D. Lawrence 2.0, C. Golston 1.0, M. Parsons 1.0, D. Overshown 1.0, TM 7.0, OPP 8.0

FUM/LOST: D. Prescott 3/0, C. Lamb 1/1, TM 4/1, OPP 1/0

| RUSHING | N | 0. | YDS | 1 | AVG | LONG | | TD |
|--|---|--|--|---|--|---|---------------------------------------|--|
| R. Dowdle | | 23 | 88 | | 3.8 | 10 | | 0 |
| E. Elliott | | 19 | 62 | | 3.3 | 9 | | 1 |
| C. Lamb | | 3 5 | 25 22 | | 8.3 | 12 | | 0 |
| D. Prescott D. Vaughn | | 5 7 | 22 | | 4.4 2.9 | 8 4 | | 1 0 |
| K. Turpin | | 2 | 3 | | 1.5 | 2 | | 0 |
| B. Cooks | | 2 | 2 | | 1.0 | 5 | | Ő |
| C. Rush | | 1 | -1 | | -1.0 | -1 | | 0 |
| TEAM | | 62 | 221 | | 3.6 | 12 | | 2 |
| OPPONENTS | 1 | 03 | 557 | | 5.4 | 29 | | 8 |
| RECEIVING | | NO. | YD | S | AVG | LON | G | TD |
| C. Lamb | | 13 | 21 | 18 | 16.8 | 65 | ōt | 1 |
| J. Tolbert | | 10 | 13 | | 13.6 | 39 | | 1 |
| J. Ferguson | | 9 | 11 | | 12.2 | 26 | | 0 |
| B. Cooks | | 8 | - | 75 | 9.4 | 21 | | 1 |
| R. Dowdle K. Turpin | | 8 5 | | 59 55 | 7.4 11.0 | 18 23 | | 0 1 |
| L. Schoonmaker | | 7 | - | 18 | 6.9 | 15 | | 0 |
| J. Brooks | | 3 | | 52 | 17.3 | 24 | - | Ő |
| E. Elliott | | 5 | 3 | 31 | 6.2 | 15 | 5 | Ō |
| H. Luepke | | 4 | Ę | 59 | 14.8 | 24 | 4 | 0 |
| D. Vaughn | | 2 | 1 | 14 | 7.0 | | 3 | 0 |
| T. Smith | | 1 | | 0 | 0.0 | |) | 0 |
| B. Spann-Ford | | 0 75 | 85 | 0 | 0.0 11.4 | 65 |) | 0 4 |
| TEAM OPPONENTS | | <u>75</u> 47 | | | 11.4 | | | 4 |
| OFFORENTS | | | | | 12.0 | | | - |
| | | | | | | | | |
| INTERCEPTIONS | N | 0. | YDS | | AVG | LONG | | TD |
| INTERCEPTIONS E. Kendricks | N | 0. 1 | YDS 8 | | AVG 8.0 | LONG 8 | | TD 0 |
| E. Kendricks T. Diggs | N | 1 1 | 8 1 | | | 8 1 | | 0 0 |
| E. Kendricks T. Diggs D. Wilson | N | 1 1 1 | 8 1 0 | | 8.0 1.0 0.0 | 8 1 0 | | 0 0 0 |
| E. Kendricks T. Diggs D. Wilson TEAM | N | 1 1 1 3 | 8 1 0 9 | | 8.0 1.0 0.0 3.0 | 8 1 0 8 | | 0 0 0 0 |
| E. Kendricks T. Diggs D. Wilson | N | 1 1 1 | 8 1 0 | | 8.0 1.0 0.0 | 8 1 0 | | 0 0 0 |
| E. Kendricks T. Diggs D. Wilson TEAM OPPONENTS PUNTING | NO. | 1 1 3 2 YDS | 8 1 0 9 47 AVG | NET | 8.0 1.0 0.0 3.0 | 8 1 0 8 47 | LG | 0 0 0 0 |
| E. Kendricks T. Diggs D. Wilson TEAM OPPONENTS PUNTING B. Anger | NO. 11 | 1 1 3 2 YDS 556 | 8 1 0 9 47 AVG 50.5 | NET 41.4 | 8.0 1.0 0.0 3.0 23.5 TB 0 | 8 1 0 8 47 IN 3 | 62 | 0 0 0 0 0 8 0 |
| E. Kendricks T. Diggs D. Wilson TEAM OPPONENTS PUNTING B. Anger TEAM | NO. 11 11 | 1 1 3 2 YDS 556 556 | 8 1 9 47 AVG 50.5 50.5 | NET 41.4 41.4 | 8.0 1.0 0.0 3.0 23.5 TB 0 0 | 8 1 0 8 47 IN 3 3 3 | 62 62 | 0 0 0 0 8 0 0 |
| E. Kendricks T. Diggs D. Wilson TEAM OPPONENTS PUNTING B. Anger | NO. 11 | 1 1 3 2 YDS 556 | 8 1 0 9 47 AVG 50.5 | NET 41.4 | 8.0 1.0 0.0 3.0 23.5 TB 0 | 8 1 0 8 47 IN 3 | 62 | 0 0 0 0 0 8 0 |
| E. Kendricks T. Diggs D. Wilson TEAM OPPONENTS PUNTING B. Anger TEAM OPPONENTS PUNT RETURNS | NO. 11 11 | 1 1 3 2 YDS 556 556 577 | 8 1 9 47 AVG 50.5 50.5 | NET 41.4 41.4 | 8.0 1.0 0.0 3.0 23.5 TB 0 0 | 8 1 0 8 47 IN 3 3 3 | 62 62 62 | 0 0 0 0 8 0 0 |
| E. Kendricks T. Diggs D. Wilson TEAM OPPONENTS PUNTING B. Anger TEAM OPPONENTS PUNT RETURNS K. Turpin | NO. 11 11 12 RE | 1 1 3 2 YDS 556 556 577 | 8 1 9 47 AVG 50.5 50.5 48.1 FC 2 | NET 41.4 41.4 40.1 YDS 96 | 8.0 1.0 0.0 3.0 23.5 TB 0 0 0 0 AVG 19.2 | 8 1 0 8 47 IN 3 3 5 LON 6 | 62 62 62 IG | 0 0 0 0 0 0 0 0 0 0 0 1 |
| E. Kendricks T. Diggs D. Wilson TEAM OPPONENTS PUNTING B. Anger TEAM OPPONENTS PUNT RETURNS K. Turpin TEAM | NO. 11 11 12 RE | 1 1 3 2 YDS 556 556 577 | 8 1 0 9 47 AVG 50.5 50.5 48.1 FC 2 2 | NET 41.4 41.4 40.1 YDS 96 96 | 8.0 1.0 0.0 3.0 23.5 TB 0 0 0 0 AVG 19.2 19.2 | 8 1 8 47 IN 3 3 5 LON 6 6 | 62 62 62 1G 0t | 0 0 0 0 0 0 0 0 0 1 1 |
| E. Kendricks T. Diggs D. Wilson TEAM OPPONENTS PUNTING B. Anger TEAM OPPONENTS PUNT RETURNS K. Turpin | NO. 11 11 12 RE | 1 1 3 2 YDS 556 556 577 | 8 1 9 47 AVG 50.5 50.5 48.1 FC 2 | NET 41.4 41.4 40.1 YDS 96 | 8.0 1.0 0.0 3.0 23.5 TB 0 0 0 0 AVG 19.2 | 8 1 8 47 IN 3 3 5 LON 6 6 | 62 62 62 IG | 0 0 0 0 0 0 0 0 0 0 0 1 |
| E. Kendricks T. Diggs D. Wilson TEAM OPPONENTS PUNTING B. Anger TEAM OPPONENTS PUNT RETURNS K. Turpin TEAM | NO. 11 11 12 RE | 1 1 3 2 YDS 556 556 577 | 8 1 0 9 47 AVG 50.5 50.5 48.1 FC 2 2 | NET 41.4 41.4 40.1 YDS 96 96 101 | 8.0 1.0 0.0 3.0 23.5 TB 0 0 0 0 AVG 19.2 19.2 | 8 1 8 47 IN 3 3 5 LON 6 6 | 62 62 62 1G 0t | 0 0 0 0 0 0 0 0 0 1 1 |
| E. Kendricks T. Diggs D. Wilson TEAM OPPONENTS PUNTING B. Anger TEAM OPPONENTS PUNT RETURNS K. Turpin TEAM OPPONENTS | NO. 11 11 12 RE | 1 1 2 YDS 556 556 577 | 8 1 0 9 47 50.5 50.5 48.1 FC 2 2 3 | NET 41.4 41.4 40.1 YDS 96 96 101 | 8.0 1.0 0.0 3.0 23.5 TB 0 0 0 0 AVG 19.2 19.2 14.4 | 8 1 0 8 47 IN 3 3 5 5 LON 6 6 2 | 62 62 62 1G 0t | 0 0 0 0 0 0 0 0 1 1 1 0 |
| E. Kendricks T. Diggs D. Wilson TEAM OPPONENTS PUNTING B. Anger TEAM OPPONENTS PUNT RETURNS K. Turpin TEAM OPPONENTS K. KOFF RETURNS J. Thomas K. Turpin | NO. 11 11 12 RE | 1 1 2 YDS 556 556 556 577 | 8 1 0 9 47 50.5 50.5 48.1 FC 2 2 2 3 YDS 144 69 | NET 41.4 41.4 40.1 YDS 96 96 101 | 8.0 1.0 0.0 3.0 23.5 TB 0 0 0 0 AVG 19.2 19.2 19.2 14.4 AVG 24.0 34.5 | 8 1 0 8 47 IN 3 3 5 LON 6 6 6 2 LONG 33 35 | 62 62 62 1G 0t | 0 0 0 0 0 0 0 0 0 0 0 0 0 0 0 0 0 0 0 |
| E. Kendricks T. Diggs D. Wilson TEAM OPPONENTS PUNTING B. Anger TEAM OPPONENTS PUNT RETURNS K. Turpin TEAM OPPONENTS KICKOFF RETURNS J. Thomas K. Turpin TEAM | NO. 11 11 12 RE | 1 1 2 YDS 556 556 577 5 5 5 7 0. 6 2 8 | 8 1 0 9 47 50.5 50.5 50.5 48.1 FC 2 2 3 3 YDS 144 69 213 | NET 41.4 41.4 40.1 YDS 96 96 101 | 8.0 1.0 0.0 3.0 23.5 TB 0 0 0 0 AVG 19.2 19.2 14.4 AVG 24.0 34.5 26.6 | 8 1 0 8 47 IN 3 3 5 LON 6 6 6 6 2 LONG 33 35 35 | 62 62 62 1G 0t | 0 0 0 0 0 0 0 0 0 0 1 1 1 0 0 0 0 0 0 0 |
| E. Kendricks T. Diggs D. Wilson TEAM OPPONENTS PUNTING B. Anger TEAM OPPONENTS PUNT RETURNS K. Turpin TEAM OPPONENTS K. KOFF RETURNS J. Thomas K. Turpin | NO. 11 11 12 RE | 1 1 2 YDS 556 556 556 577 | 8 1 0 9 47 50.5 50.5 48.1 FC 2 2 2 3 YDS 144 69 | NET 41.4 41.4 40.1 YDS 96 96 101 | 8.0 1.0 0.0 3.0 23.5 TB 0 0 0 0 AVG 19.2 19.2 19.2 14.4 AVG 24.0 34.5 | 8 1 0 8 47 IN 3 3 5 LON 6 6 6 2 LONG 33 35 | 62 62 62 1G 0t | 0 0 0 0 0 0 0 0 0 0 0 0 0 0 0 0 0 0 0 |
| E. Kendricks T. Diggs D. Wilson TEAM OPPONENTS PUNTING B. Anger TEAM OPPONENTS PUNT RETURNS K. Turpin TEAM OPPONENTS KICKOFF RETURNS J. Thomas K. Turpin TEAM | NO. 11 11 12 RE | 1 1 2 YDS 556 556 577 5 5 5 7 0. 6 2 8 6 | 8 1 0 9 47 50.5 50.5 50.5 48.1 FC 2 2 3 3 YDS 144 69 213 | NET 41.4 41.4 40.1 YDS 96 96 101 | 8.0 1.0 0.0 3.0 23.5 TB 0 0 0 0 AVG 19.2 19.2 14.4 AVG 24.0 34.5 26.6 | 8 1 0 8 47 IN 3 3 5 LON 6 6 6 6 2 LONG 33 35 35 | 62 62 62 1G 0t | 0 0 0 0 0 0 0 0 0 0 1 1 1 0 0 0 0 0 0 0 |
| E. Kendricks T. Diggs D. Wilson TEAM OPPONENTS PUNTING B. Anger TEAM OPPONENTS PUNT RETURNS K. Turpin TEAM OPPONENTS KICKOFF RETURNS J. Thomas K. Turpin TEAM OPPONENTS FIELD GOALS B. Aubrey | NO. 11 11 12 RE 3 3 3 3 3 3 3 3 3 3 3 3 3 3 3 3 3 3 | 1 1 2 YDS 556 556 577 C 5 5 5 7 0. 6 2 8 6 19 /0 | 8 1 0 9 47 50.5 50.5 48.1 FC 2 2 3 3 YDS 144 69 213 148 20-29 0/0 | NET 41.4 41.4 40.1 YDS 96 96 101 | 8.0 1.0 0.0 3.0 23.5 TB 0 0 0 0 0 0 0 0 0 0 0 0 0 | 8 1 0 8 47 IN 3 3 5 LON 6 6 6 2 LONG 3 3 3 5 3 5 3 3 3 5 3 3 1 40-49 4/4 | 62 62 62 1G 0t 0t 8 | 0 0 0 0 0 0 0 0 0 0 0 0 0 0 0 0 0 0 0 |
| E. Kendricks T. Diggs D. Wilson TEAM OPPONENTS PUNTING B. Anger TEAM OPPONENTS PUNT RETURNS K. Turpin TEAM OPPONENTS KICKOFF RETURNS J. Thomas K. Turpin TEAM OPPONENTS FIELD GOALS | NO. 11 11 12 RET 3 3 3 3 3 3 3 3 3 3 3 3 3 3 3 3 3 3 3 | 1 1 2 YDS 556 556 577 5 5 5 7 0. 6 2 8 6 | 8 1 0 9 47 50.5 50.5 48.1 FC 2 2 3 7 YDS 144 69 213 148 20-29 | NET 41.4 41.4 40.1 YDS 96 96 101 | 8.0 1.0 0.0 3.0 23.5 TB 0 0 0 0 AVG 19.2 19.2 19.2 14.4 AVG 24.0 34.5 26.6 24.7 0-39 | 8 1 0 8 47 IN 3 3 5 LON 6 6 6 2 LONG 3 3 3 5 35 31 40-49 | 62 62 62 1G 0t 0t 8 | 0 0 0 0 0 0 0 0 0 1 1 1 0 0 0 0 0 0 0 0 |

B. Aubrey: (57, 40, 50, 46) (52, 38, 48, 40) (65, 51)

OPP: (51) (26) (46WL)

| PASSING | ATT | СМР | YDS | CMP% | YDS/ATT | TD | TD% | INT | INT% | LONG | SACK/LOST | RATING |
|-------------|-----|-----|-----|------|---------|----|-----|-----|------|------|-----------|--------|
| D. Prescott | 122 | 74 | 851 | 60.7 | 7.0 | 4 | 3.3 | 2 | 1.6 | 65t | 9/48 | 85.8 |
| C. Rush | 3 | 1 | 6 | 33.3 | 2.0 | 0 | 0.0 | 0 | 0.0 | 6 | 0/0 | 42.4 |
| TEAM | 125 | 75 | 857 | 60.0 | 6.9 | 4 | 3.2 | 2 | 1.6 | 65t | 9.0/48 | 84.7 |
| OPPONENTS | 76 | 47 | 594 | 61.8 | 7.8 | 4 | 5.3 | 3 | 3.9 | 70t | 7.0/33 | 87.3 |

2024 DALLAS COWBOYS DEFENSIVE STATISTICS

| RNK | PLAYER | TKL | AST | TOTAL | SACKS/YDS | TFL/YDS | QBPR | FR | FF | INT/YDS | PD |
|-----|----------------------|-----|-----|-------|-----------|---------|------|----|----|---------|----|
| 1. | Kendricks, Eric | 13 | 15 | 28 | 2.0/-8 | | 1 | | | 1/8 | 1 |
| 2. | Overshown, DeMarvion | 13 | 7 | 20 | 1.0/-3 | | 1 | | | | |
| 3. | Wilson, Donovan | 3 | 14 | 17 | | | | | | 1/0 | 2 |
| 4. | Diggs, Trevon | 13 | 3 | 16 | | | | | | 1/1 | 2 |
| 5. | Carson, Caelen | 14 | 1 | 15 | | | | | | | 2 |
| 6. | Clark, Damone | 9 | 6 | 15 | | | | | | | |
| 7. | Parsons, Micah | 8 | 6 | 14 | 1.0/-5 | | 17 | | | | 1 |
| 8. | Hooker, Malik | 8 | 4 | 12 | | | | | | | |
| 9. | Lawrence, DeMarcus | 4 | 7 | 11 | 2.0/-16 | 1/-2 | 7 | | 1 | | |
| 10. | Lewis, Jourdan | 5 | 5 | 10 | | | | | | | 1 |
| 11. | Odighizuwa, Osa | 3 | 5 | 8 | | 1/-2 | 6 | | | | 1 |
| 12. | Liufau, Marist | 4 | 3 | 7 | | | 1 | | | | |
| 13. | Kneeland, Marshawn | 3 | 4 | 7 | | | 4 | | | | 1 |
| 14. | Golston, Chauncey | 1 | 5 | 6 | 1.0/-1 | | 3 | | | | |
| 15. | Smith, Mazi | 3 | 1 | 4 | | | | | | | |
| 16. | Joseph, Linval | 1 | 3 | 4 | | | | | | | |
| 17. | Wheat, Tyrus | 1 | 1 | 2 | | | | | | | |
| 18. | Thomas, Juanyeh | 1 | 0 | 1 | | | | | | | |
| 19. | Phillips, Jordan | 0 | 1 | 1 | | | 2 | | | | |
| | Vigil, Nick | 0 | 1 | 1 | | | | | | | |

Ast=Assist, TFL=Tackle for a Loss, QBPR=Pressures, Int=Interception, FR=Fumble Recovery, FF=Forced Fumble, PD=Pass Defense

| | 2024 COWBOYS S | SPE(| CIAL | TEAM | s | | | | | DEFENSI | /E ST | ATS BY RANK | | | |
|-----|----------------------|------|------|------|----|----|----|------------------|----|-------------------|-------|---------------------------------------|----|--------------|----|
| RNK | PLAYER | S | Α | TOT | FF | FR | BL | PRESSURES | | SACKS | | INTERCEPTIONS | | | |
| 1. | Brooks, Jalen | 2 | 1 | 3 | | | | PLAYER | NO | PLAYER | NO | PLAYER | NO | PLAYER | NO |
| 2. | Bell, Markquese | 2 | 0 | 2 | | | | 1. M. Parsons | 17 | 1. E. Kendricks | 2.0 | 1. D. Lawrence | 1 | 1. T. Diggs | 1 |
| | Sieg, Trent | 2 | 0 | 2 | | | | 2. D. Lawrence | 7 | D. Lawrence | 2.0 | 0. Odighizuwa | 1 | E. Kendricks | 1 |
| | Thomas, Juanyeh | 2 | 0 | 2 | | | | 3. O. Odighizuwa | 6 | 3. C. Golston | 1.0 | , , , , , , , , , , , , , , , , , , , | | D. Wilson | 1 |
| | Vigil, Nick | 2 | 0 | 2 | | | | 4. M. Kneeland | 4 | D. Overshown | 1.0 | | | | |
| 6. | Overshown, DeMarvion | 1 | 1 | 2 | | | | 5. C. Golston | 3 | M. Parsons | 1.0 | | | | |
| 7. | Luepke, Hunter | 0 | 2 | 2 | | | | | | 1 | | 1 | | | |
| 8. | Goodwin, C.J. | 1 | 0 | 1 | | | | FORCED FUMBLES | | FUMBLE RECOVERIES | | PASSES DEFENSED | | | |
| | Liufau, Marist | 1 | 0 | 1 | | | | PLAYER | NO | PLAYER | NO | PLAYER | NO | | |
| 10. | Wheat, Tyrus | 0 | 1 | 1 | | | | 1. D. Lawrence | 1 | | | 1. C. Carson | 2 | | |
| 11. | Golston, Chauncey | 0 | 0 | 0 | | | 1 | 1. D. Lawrence | - | | | T. Diggs | 2 | | |

| ED FUMBLES | | FUMBLE RECOVERIES | | PASSES DEFENSED | | | | | | |
|------------|----|-------------------|----|-----------------|----|--|--|--|--|--|
| | NO | PLAYER | NO | PLAYER | NO | | | | | |
| nce | 1 | | | 1. C. Carson | 2 | | | | | |
| | | | | T. Diggs | 2 | | | | | |
| | | | | D. Wilson | 2 | | | | | |
| | | | | 4. E. Kendricks | 1 | | | | | |
| | | | | M. Kneeland | 1 | | | | | |

2024 TEAM STATS

| | | | | | | | | | | | | | | | | | 0 | OW | BOYS | | | | | | | | | | | | | | | |
|--|---|--|--|------------------|-----------------------------------|---------------------------------|----------------------------|------------------|---------------------------|--|---|--|-----------------------|------------------|---|-------------------|---|----------------------------------|---|-----------------------------|-----------------------|---------------------------|-------------------|-------------------------------|--------------------------------------|--|--|-----------------------|--------------------|----------------------|----------------------------|---------------------------|------------------|---------------------------|
| | F | FIRST [| OWNS | | TOT | L OFF. | | R | USHING | 6 | | PA | SSING | | | INT | F BY DAI | | PUNTS | PUN | T RETU | JRNS | KO | RETUR | NS | PEN. | FUM. | | | S | CORING | | | |
| | т | R | Pa P | e YI | S PL | YS | AVG | YDS | ATT | AVG | YDS | SK/YD | ATT | COM | 1 | NO | YDS - | D | NO-AVG | NO | YDS F | C TD | NO | YDS | TD | NO-YDS | NO/LT | TD | TDr | TDp TD | t PAT | 2-PT | FG | т.о. |
| @ Cleveland | 15 | 7 | 8 0 |) 2 | 56 | 0 | 4.4 | 102 | 25 | 4.1 | 163 | 3 / 16 | 32 | 19 | 0 | 2 | 9 | 0 | 6 - 49.0 | 5 | 96 | 01 | 1 | 34 | 0 | 11 - 85 | 1/0 | 3 | 1 | 1 1 | 3/3 | 0/0 | 4/4 | 29:0 |
| NEW ORLEANS | 20 | 5 | 13 2 | 2 3 | 36 | 6 | 5.3 | 68 | 21 | 3.2 | 285 | 3 / 14 | 42 | 28 | 2 | 1 | 0 | 0 | 1 - 53.0 | 0 | 0 | 0 0 | 5 | 121 | 0 | 4 - 26 | 1/0 | 1 | 0 | 1 0 | 1/1 | 0/0 | 4/4 | 29: |
| BALTIMORE | 26 | 2 | 18 6 | 6 4 | 27 | 0 | 5.9 | 51 | 16 | 3.2 | 361 | 3 / 18 | 51 | 28 | 0 | 0 | 0 | 0 | 4 - 52.3 | 0 | 0 | 2 0 | 2 | 58 | 0 | 6 - 44 | 2/1 | 3 | 1 | 2 0 | 1/1 | 0/2 | 2/2 | 25: |
| @ N.Y. Giants | | | | | | | | | | | | | | | | | | | | | | | | | | | | | | | | | | |
| @ Pittsburgh | | | | | | | | | | | | | | | | | | | | | | | | | | | | | | | | | | |
| DETROIT | | | | | | | | | | | | | | | | | | | | | | | | | | | | | | | | | | |
| @ San Francisco | | | | | | | | | | | | | | | | | | | | | | | | | | | | | | | | | | |
| @ Atlanta | | | | | | | | | | | | | | | | | | | | | | | | | | | | | | | | | | |
| PHILADELPHIA | | | | | | | | | | | | | | | | | | | | | | | | | | | | | | | | | | |
| HOUSTON | | | | | | | | | | | | | | | | | | | | | | | | | | | | | | | | | | |
| @ Washington | | | | | | | | | | | | | | | | | | | | | | | | | | | | | | | | | | |
| N.Y. GIANTS | | | | | | | | | | | | | | | | | | | | | | | | | | | | | | | | | | |
| CINCINNATI | | | | | | | | | | | | | | | | | | | | | | | | | | | | | | | | | | |
| @ Carolina | | | | | | | | | | | | | | | | | | | | | | | | | | | | | | | | | | |
| TAMPA BAY | | | | | | | | | | | | | | | | | | | | | | | | | | | | | | | | | | |
| @ Philadelphia | | | | | | | | | | | | | | | | | | | | | | | | | | | | | | | | | | 1 |
| WASHINGTON | | | | | | | | | | | | | | | | | | | | | | | | | | | | | | | | | | |
| 2024 Totals | 61 | 14 | 20 0 | 3 10 | 30 19 | | 5.3 | 221 | 62 | 2.6 | 800 | 9 / 48 | 125 | 75 | 2 | 2 | 9 | 0 1 | 1 - 50.5 | F | 06 | 0 1 | 8 | 010 | 0 | 21 - 155 | 4/4 | 7 | 2 | 4 1 | 5/5 | 0/2 | 10/10 | 27 |
| 3rd DOWN | 9/8 at | t Cleve | and | | | | 28.6% | | | | DETRO | | | | | _ | 1 | | OUSTON | | | | | | | @ Carolina | | | | | _ | | ASON TO / 40 | ΟΤΑ |
| EFFICIENCY | 9/15 9/22 9/26 (| NEW C BALTII @ N.Y. | IORE Giants | IS | | 6/13 7/13 | 46.2% 53.8% | | | 11/3 @ | Atlanta | Francisco ELPHIA | | | | - | 1 | 1/28 N | Washing I.Y. GIANT NCINNAT | S | | | | | 12/29 | TAMPA BAY @ Philadelph WASHINGTO | nia | | | | _ | 17 | / 40 | 42 |
| | 9/15 9/22 9/26 (10/6 (| BALTI | IORE Giants burgh | | | | 53.8% | R | | 11/3 @ 11/10 F | Atlanta | Elphia | SSING | | | - - - INT | 1 1: | 1/28 N 2/9 Clf PPOI | .Y. GIANT | S I | TRETL | JRNS | ко | | 12/29 TBD \ | @ Philadelph | nia | | | S | | | | 42 |
| | 9/15 9/22 9/26 (10/6 (| BALTI @ N.Y. @ Pitts FIRST I | IORE Giants burgh | | тоти | 7/13 | 53.8% | | USHING | 11/3 @ 11/10 F | Atlanta PHILAD | Elphia | | | | | 1 1: 0 BY OPF | 1/28 N 2/9 CII PPOI | I.Y. GIANT NCINNAT | S I PUN | | | | RETUR | 12/29 TBD \ | @ Philadelph WASHINGTO | nia N FUM. | TD | TDr | | | | | |
| EFFICIENCY | 9/15 9/22 9/26 (10/6 (T | BALTI @ N.Y. @ Pitts FIRST I | IORE Giants burgh | e YI | TOT/ S PL | 7/13 AL OFF. YS | 53.8% AVG | YDS | USHING | 11/3 @ 11/10 F AVG |) Atlanta PHILAD YDS | ELPHIA PA SK/YD | ATT | COM | | | 1 1: BY OPF YDS | 1/28 N 2/9 CII PPOI | NCINNAT | S I PUN NO | YDS F | C TD | KO NO 4 | | 12/29 TBD V NS TD | @ Philadelph WASHINGTO PEN. NO-YDS | nia N FUM. NO/LT | TD 2 | TDr 1 | Si TDp TD 1 0 | t PAT | | FG | T. |
| @ Cleveland | 9/15 9/22 9/26 (10/6 (T 15 | BALTI @ N.Y. @ Pitts FIRST I R 5 | IORE Giants burgh DOWNS Pa P 8 2 | e YI 2 2 | тот, <u>S PL</u> 0 7 | 7/13 L OFF. YS 0 | 53.8% AVG 3.3 | YDS 93 | USHING ATT 19 | 11/3 @ 11/10 F AVG 4.9 | Atlanta PHILAD YDS 137 | ELPHIA ELPHIA SK/YD 6 / 32 | ATT 45 | <u>СОМ</u> 24 | - <u>I</u> 2 1 | NO 0 | 1 1 1 1 1 1 1 1 1 1 1 1 1 1 1 1 1 1 1 | PPOI | NCINNAT | PUN NO 5 | YDS F 72 (| <u>с тр</u> 0 0 | NO 4 | RETUR YDS 97 | 12/29 TBD V NS TD 0 | @ Philadelph WASHINGTO PEN. NO-YDS 11 - 64 | FUM. N/LT 1/0 | 2 | 1 | <u>TDp TD</u> 1 0 | t PAT 2/2 | 2-PT 0/0 | FG 1/1 | Т 3 |
| @ Cleveland NEW ORLEANS | 9/15 9/22 9/26 (10/6 (T 15 24 | BALTII @ N.Y. @ Pitts FIRST I R 5 15 | IORE Giants burgh DOWNS Pa P 8 2 8 1 | e YI 2 2 4 | TOT/ S PL 0 7 2 5 | 7/13 LL OFF. YS 0 6 | 53.8% AVG 3.3 7.7 | YDS 93 190 | USHING ATT 19 39 | 11/3 @ 11/10 F AVG 4.9 4.9 | Atlanta PHILAD YDS 137 242 | ELPHIA ELPHIA PA SK/YD 6 / 32 1 / 1 | ATT 45 16 | COM 24 11 | - - - - - - - - - - - - - - - - - - - | NO 0 2 | 0 BY OPF YDS 0 47 | PPOI 0 | NCINNAT NCINNAT NENTS PUNTS NO-AVG 7 - 51.0 1 - 49 | PUN NO 5 0 | YDS F 72 0 | <u>с тр</u> 0 0 1 0 | NO 4 0 | RETUR YDS 97 0 | 12/29 TBD V NS TD 0 0 | @ Philadelph WASHINGTO PEN. NO-YDS 11 - 64 5 - 40 | FUM. N/LT NO/LT 1/0 0/0 | TD 2 6 4 | TDr 1 4 3 | TDp TD 1 0 2 0 | t PAT 2/2 5/6 | 2-PT 0/0 0/0 | FG 1/1 1/1 | т 3 3 |
| @ Cleveland NEW ORLEANS BALTIMORE | 9/15 9/22 9/26 (10/6 (T 15 24 | BALTII @ N.Y. @ Pitts FIRST I R 5 15 | IORE Giants burgh DOWNS Pa P 8 2 | e YI 2 2 4 | TOT/ S PL 0 7 2 5 | 7/13 LL OFF. YS 0 6 | 53.8% AVG 3.3 | YDS 93 | USHING ATT 19 | 11/3 @ 11/10 F AVG 4.9 | Atlanta PHILAD YDS 137 | ELPHIA ELPHIA SK/YD 6 / 32 | ATT 45 | <u>СОМ</u> 24 | 1 | NO 0 | 0 BY OPF YDS 0 47 | PPOI 0 | NCINNAT | PUN NO 5 | YDS F 72 0 | <u>с тр</u> 0 0 | NO 4 | RETUR YDS 97 | 12/29 TBD V NS TD 0 0 | @ Philadelph WASHINGTO PEN. NO-YDS 11 - 64 | FUM. N/LT 1/0 | 2 6 | 1 4 | TDp TD 1 0 2 0 | t PAT 2/2 | 2-PT 0/0 | FG 1/1 | T. 31 31 |
| @ Cleveland NEW ORLEANS BALTIMORE @ N.Y. Giants | 9/15 9/22 9/26 (10/6 (T 15 24 | BALTII @ N.Y. @ Pitts FIRST I R 5 15 | IORE Giants burgh DOWNS Pa P 8 2 8 1 | e YI 2 2 4 | TOT/ S PL 0 7 2 5 | 7/13 LL OFF. YS 0 6 | 53.8% AVG 3.3 7.7 | YDS 93 190 | USHING ATT 19 39 | 11/3 @ 11/10 F AVG 4.9 4.9 | Atlanta PHILAD YDS 137 242 | ELPHIA ELPHIA PA SK/YD 6 / 32 1 / 1 | ATT 45 16 | COM 24 11 | 1 | NO 0 2 | 0 BY OPF YDS 0 47 | PPOI 0 | NCINNAT NCINNAT NENTS PUNTS NO-AVG 7 - 51.0 1 - 49 | PUN NO 5 0 | YDS F 72 0 | <u>с тр</u> 0 0 1 0 | NO 4 0 | RETUR YDS 97 0 | 12/29 TBD V NS TD 0 0 | @ Philadelph WASHINGTO PEN. NO-YDS 11 - 64 5 - 40 | FUM. N/LT NO/LT 1/0 0/0 | 2 6 | 1 4 | TDp TD 1 0 2 0 | t PAT 2/2 5/6 | 2-PT 0/0 0/0 | FG 1/1 1/1 | T. 31 31 |
| @ Cleveland NEW ORLEANS BALTIMORE @ N.Y. Giants @ Pittsburgh | 9/15 9/22 9/26 (10/6 (T 15 24 | BALTII @ N.Y. @ Pitts FIRST I R 5 15 | IORE Giants burgh DOWNS Pa P 8 2 8 1 | e YI 2 2 4 | TOT/ S PL 0 7 2 5 | 7/13 LL OFF. YS 0 6 | 53.8% AVG 3.3 7.7 | YDS 93 190 | USHING ATT 19 39 | 11/3 @ 11/10 F AVG 4.9 4.9 | Atlanta PHILAD YDS 137 242 | ELPHIA ELPHIA PA SK/YD 6 / 32 1 / 1 | ATT 45 16 | COM 24 11 | 1 | NO 0 2 | 0 BY OPF YDS 0 47 | PPOI 0 | NCINNAT NCINNAT NENTS PUNTS NO-AVG 7 - 51.0 1 - 49 | PUN NO 5 0 | YDS F 72 0 | <u>с тр</u> 0 0 1 0 | NO 4 0 | RETUR YDS 97 0 | 12/29 TBD V NS TD 0 0 | @ Philadelph WASHINGTO PEN. NO-YDS 11 - 64 5 - 40 | FUM. N/LT NO/LT 1/0 0/0 | 2 6 | 1 4 | TDp TD 1 0 2 0 | t PAT 2/2 5/6 | 2-PT 0/0 0/0 | FG 1/1 1/1 | T. 31 31 |
| @ Cleveland NEW ORLEANS BALTIMORE @ N.Y. Giants @ Pitsburgh DETROIT | 9/15 9/22 9/26 (10/6 (T 15 24 | BALTII @ N.Y. @ Pitts FIRST I R 5 15 | IORE Giants burgh DOWNS Pa P 8 2 8 1 | e YI 2 2 4 | TOT/ S PL 0 7 2 5 | 7/13 LL OFF. YS 0 6 | 53.8% AVG 3.3 7.7 | YDS 93 190 | USHING ATT 19 39 | 11/3 @ 11/10 F AVG 4.9 4.9 | Atlanta PHILAD YDS 137 242 | ELPHIA ELPHIA PA SK/YD 6 / 32 1 / 1 | ATT 45 16 | COM 24 11 | 1 | NO 0 2 | 0 BY OPF YDS 0 47 | PPOI 0 | NCINNAT NCINNAT NENTS PUNTS NO-AVG 7 - 51.0 1 - 49 | PUN NO 5 0 | YDS F 72 0 | <u>с тр</u> 0 0 1 0 | NO 4 0 | RETUR YDS 97 0 | 12/29 TBD V NS TD 0 0 | @ Philadelph WASHINGTO PEN. NO-YDS 11 - 64 5 - 40 | FUM. N/LT NO/LT 1/0 0/0 | 2 6 | 1 4 | TDp TD 1 0 2 0 | t PAT 2/2 5/6 | 2-PT 0/0 0/0 | FG 1/1 1/1 | T. 31 31 |
| @ Cleveland NEW ORLEANS BALTIMORE @ N.Y. Giants @ Pittsburgh DETROIT @ San Francisco | 9/15 9/22 9/26 (10/6 (T 15 24 | BALTII @ N.Y. @ Pitts FIRST I R 5 15 | IORE Giants burgh DOWNS Pa P 8 2 8 1 | e YI 2 2 4 | TOT/ S PL 0 7 2 5 | 7/13 LL OFF. YS 0 6 | 53.8% AVG 3.3 7.7 | YDS 93 190 | USHING ATT 19 39 | 11/3 @ 11/10 F AVG 4.9 4.9 | Atlanta PHILAD YDS 137 242 | ELPHIA ELPHIA PA SK/YD 6 / 32 1 / 1 | ATT 45 16 | COM 24 11 | 1 | NO 0 2 | 0 BY OPF YDS 0 47 | PPOI 0 | NCINNAT NCINNAT NENTS PUNTS NO-AVG 7 - 51.0 1 - 49 | PUN NO 5 0 | YDS F 72 0 | <u>с тр</u> 0 0 1 0 | NO 4 0 | RETUR YDS 97 0 | 12/29 TBD V NS TD 0 0 | @ Philadelph WASHINGTO PEN. NO-YDS 11 - 64 5 - 40 | FUM. N/LT NO/LT 1/0 0/0 | 2 6 | 1 4 | TDp TD 1 0 2 0 | t PAT 2/2 5/6 | 2-PT 0/0 0/0 | FG 1/1 1/1 | T. 30 30 |
| @ Cleveland NEW ORLEANS BALTIMORE @ N.Y. Giants @ Pittsburgh DETROIT @ San Francisco @ Atlanta | 9/15 9/22 9/26 (10/6 (T 15 24 | BALTII @ N.Y. @ Pitts FIRST I R 5 15 | IORE Giants burgh DOWNS Pa P 8 2 8 1 | e YI 2 2 4 | TOT/ S PL 0 7 2 5 | 7/13 LL OFF. YS 0 6 | 53.8% AVG 3.3 7.7 | YDS 93 190 | USHING ATT 19 39 | 11/3 @ 11/10 F AVG 4.9 4.9 | Atlanta PHILAD YDS 137 242 | ELPHIA ELPHIA PA SK/YD 6 / 32 1 / 1 | ATT 45 16 | COM 24 11 | 1 | NO 0 2 | 0 BY OPF YDS 0 47 | PPOI 0 | NCINNAT NCINNAT NENTS PUNTS NO-AVG 7 - 51.0 1 - 49 | PUN NO 5 0 | YDS F 72 0 | <u>с тр</u> 0 0 1 0 | NO 4 0 | RETUR YDS 97 0 | 12/29 TBD V NS TD 0 0 | @ Philadelph WASHINGTO PEN. NO-YDS 11 - 64 5 - 40 | FUM. N/LT NO/LT 1/0 0/0 | 2 6 | 1 4 | TDp TD 1 0 2 0 | t PAT 2/2 5/6 | 2-PT 0/0 0/0 | FG 1/1 1/1 | T. 31 31 |
| @ Cieveland NEW ORLEANS BALTIMORE @ N.Y. Giants @ Pittsburgh DETROIT @ San Francisco @ Atlanta PHILADELPHIA | 9/15 9/22 9/26 (10/6 (T 15 24 | BALTII @ N.Y. @ Pitts FIRST I R 5 15 | IORE Giants burgh DOWNS Pa P 8 2 8 1 | e YI 2 2 4 | TOT/ S PL 0 7 2 5 | 7/13 LL OFF. YS 0 6 | 53.8% AVG 3.3 7.7 | YDS 93 190 | USHING ATT 19 39 | 11/3 @ 11/10 F AVG 4.9 4.9 | Atlanta PHILAD YDS 137 242 | ELPHIA ELPHIA PA SK/YD 6 / 32 1 / 1 | ATT 45 16 | COM 24 11 | 1 | NO 0 2 | 0 BY OPF YDS 0 47 | PPOI 0 | NCINNAT NCINNAT NENTS PUNTS NO-AVG 7 - 51.0 1 - 49 | PUN NO 5 0 | YDS F 72 0 | <u>с тр</u> 0 0 1 0 | NO 4 0 | RETUR YDS 97 0 | 12/29 TBD V NS TD 0 0 | @ Philadelph WASHINGTO PEN. NO-YDS 11 - 64 5 - 40 | FUM. N/LT NO/LT 1/0 0/0 | 2 6 | 1 4 | TDp TD 1 0 2 0 | t PAT 2/2 5/6 | 2-PT 0/0 0/0 | FG 1/1 1/1 | T. 31 31 |
| @ Cleveland NEW ORLEANS BALTIMORE @ N.Y. Giants @ Pittsburgh DETROIT @ San Francisco @ Atlanta PHILADELPHIA HOUSTON | 9/15 9/22 9/26 (10/6 (T 15 24 | BALTII @ N.Y. @ Pitts FIRST I R 5 15 | IORE Giants burgh DOWNS Pa P 8 2 8 1 | e YI 2 2 4 | TOT/ S PL 0 7 2 5 | 7/13 LL OFF. YS 0 6 | 53.8% AVG 3.3 7.7 | YDS 93 190 | USHING ATT 19 39 | 11/3 @ 11/10 F AVG 4.9 4.9 | Atlanta PHILAD YDS 137 242 | ELPHIA ELPHIA PA SK/YD 6 / 32 1 / 1 | ATT 45 16 | COM 24 11 | 1 | NO 0 2 | 0 BY OPF YDS 0 47 | PPOI 0 | NCINNAT NCINNAT NENTS PUNTS NO-AVG 7 - 51.0 1 - 49 | PUN NO 5 0 | YDS F 72 0 | <u>с тр</u> 0 0 1 0 | NO 4 0 | RETUR YDS 97 0 | 12/29 TBD V NS TD 0 0 | @ Philadelph WASHINGTO PEN. NO-YDS 11 - 64 5 - 40 | FUM. N/LT NO/LT 1/0 0/0 | 2 6 | 1 4 | TDp TD 1 0 2 0 | t PAT 2/2 5/6 | 2-PT 0/0 0/0 | FG 1/1 1/1 | T. 31 31 |
| © Cleveland NEW ORLEANS BALTIMORE @ N.Y. Giants @ Pittsburgh DETROIT @ San Francisco @ Atlanta PHILADELPHIA HOUSTON @ Washington | 9/15 9/22 9/26 (10/6 (T 15 24 | BALTII @ N.Y. @ Pitts FIRST I R 5 15 | IORE Giants burgh DOWNS Pa P 8 2 8 1 | e YI 2 2 4 | TOT/ S PL 0 7 2 5 | 7/13 LL OFF. YS 0 6 | 53.8% AVG 3.3 7.7 | YDS 93 190 | USHING ATT 19 39 | 11/3 @ 11/10 F AVG 4.9 4.9 | Atlanta PHILAD YDS 137 242 | ELPHIA ELPHIA PA SK/YD 6 / 32 1 / 1 | ATT 45 16 | COM 24 11 | 1 | NO 0 2 | 0 BY OPF YDS 0 47 | PPOI 0 | NCINNAT NCINNAT NENTS PUNTS NO-AVG 7 - 51.0 1 - 49 | PUN NO 5 0 | YDS F 72 0 | <u>с тр</u> 0 0 1 0 | NO 4 0 | RETUR YDS 97 0 | 12/29 TBD V NS TD 0 0 | @ Philadelph WASHINGTO PEN. NO-YDS 11 - 64 5 - 40 | FUM. N/LT NO/LT 1/0 0/0 | 2 6 | 1 4 | TDp TD 1 0 2 0 | t PAT 2/2 5/6 | 2-PT 0/0 0/0 | FG 1/1 1/1 | Т 3 3 |
| @ Cleveland NEW ORLEANS BALTIMORE @ N.Y. Giants @ Pittsburgh DETROIT @ San Francisco @ Atlanta PHILADELPHIA HOUSTON @ Washington N.Y. GIANTS | 9/15 9/22 9/26 (10/6 (T 15 24 | BALTII @ N.Y. @ Pitts FIRST I R 5 15 | IORE Giants burgh DOWNS Pa P 8 2 8 1 | e YI 2 2 4 | TOT/ S PL 0 7 2 5 | 7/13 LL OFF. YS 0 6 | 53.8% AVG 3.3 7.7 | YDS 93 190 | USHING ATT 19 39 | 11/3 @ 11/10 F AVG 4.9 4.9 | Atlanta PHILAD YDS 137 242 | ELPHIA ELPHIA PA SK/YD 6 / 32 1 / 1 | ATT 45 16 | COM 24 11 | 1 | NO 0 2 | 0 BY OPF YDS 0 47 | PPOI 0 | NCINNAT NCINNAT NENTS PUNTS NO-AVG 7 - 51.0 1 - 49 | PUN NO 5 0 | YDS F 72 0 | <u>с тр</u> 0 0 1 0 | NO 4 0 | RETUR YDS 97 0 | 12/29 TBD V NS TD 0 0 | @ Philadelph WASHINGTO PEN. NO-YDS 11 - 64 5 - 40 | FUM. N/LT NO/LT 1/0 0/0 | 2 6 | 1 4 | TDp TD 1 0 2 0 | t PAT 2/2 5/6 | 2-PT 0/0 0/0 | FG 1/1 1/1 | T. 31 31 |
| @ Cleveland NEW ORLEANS BALTIMORE @ N.Y. Giants @ Pittsburgh DETROIT @ San Francisco @ Atlanta PHILADELPHIA HOUSTON @ Washington N.Y. GIANTS CINCINNATI | 9/15 9/22 9/26 (10/6 (T 15 24 | BALTII @ N.Y. @ Pitts FIRST I R 5 15 | IORE Giants burgh DOWNS Pa P 8 2 8 1 | e YI 2 2 4 | TOT/ S PL 0 7 2 5 | 7/13 LL OFF. YS 0 6 | 53.8% AVG 3.3 7.7 | YDS 93 190 | USHING ATT 19 39 | 11/3 @ 11/10 F AVG 4.9 4.9 | Atlanta PHILAD YDS 137 242 | ELPHIA ELPHIA PA SK/YD 6 / 32 1 / 1 | ATT 45 16 | COM 24 11 | 1 | NO 0 2 | 0 BY OPF YDS 0 47 | PPOI 0 | NCINNAT NCINNAT NENTS PUNTS NO-AVG 7 - 51.0 1 - 49 | PUN NO 5 0 | YDS F 72 0 | <u>с тр</u> 0 0 1 0 | NO 4 0 | RETUR YDS 97 0 | 12/29 TBD V NS TD 0 0 | @ Philadelph WASHINGTO PEN. NO-YDS 11 - 64 5 - 40 | FUM. N/LT NO/LT 1/0 0/0 | 2 6 | 1 4 | TDp TD 1 0 2 0 | t PAT 2/2 5/6 | 2-PT 0/0 0/0 | FG 1/1 1/1 | T. 31 31 |
| @ Cleveland NEW ORLEANS BALTIMORE @ N.Y. Giants @ Pitisburgh DETROIT @ San Francisco @ Atlanta PHILADELPHIA HOUSTON @ Washington N.Y. GIANTS CINCINNATI @ Carolina | 9/15 9/22 9/26 (10/6 (T 15 24 | BALTII @ N.Y. @ Pitts FIRST I R 5 15 | IORE Giants burgh DOWNS Pa P 8 2 8 1 | e YI 2 2 4 | TOT/ S PL 0 7 2 5 | 7/13 LL OFF. YS 0 6 | 53.8% AVG 3.3 7.7 | YDS 93 190 | USHING ATT 19 39 | 11/3 @ 11/10 F AVG 4.9 4.9 | Atlanta PHILAD YDS 137 242 | ELPHIA ELPHIA PA SK/YD 6 / 32 1 / 1 | ATT 45 16 | COM 24 11 | 1 | NO 0 2 | 0 BY OPF YDS 0 47 | PPOI 0 | NCINNAT NCINNAT NENTS PUNTS NO-AVG 7 - 51.0 1 - 49 | PUN NO 5 0 | YDS F 72 0 | <u>с тр</u> 0 0 1 0 | NO 4 0 | RETUR YDS 97 0 | 12/29 TBD V NS TD 0 0 | @ Philadelph WASHINGTO PEN. NO-YDS 11 - 64 5 - 40 | FUM. N/LT NO/LT 1/0 0/0 | 2 6 | 1 4 | TDp TD 1 0 2 0 | t PAT 2/2 5/6 | 2-PT 0/0 0/0 | FG 1/1 1/1 | т 3 3 |
| © Cleveland NEW ORLEANS BALTIMORE @ N.Y. Giants @ Pittsburgh DETROIT @ San Francisco @ Atlanta PHILADELPHIA HOUSTON @ Washington N.Y. GIANTS CINCINNATI @ Carolina TAMPA BAY | 9/15 9/22 9/26 (10/6 (T 15 24 | BALTII @ N.Y. @ Pitts FIRST I R 5 15 | IORE Giants burgh DOWNS Pa P 8 2 8 1 | e YI 2 2 4 | TOT/ S PL 0 7 2 5 | 7/13 LL OFF. YS 0 6 | 53.8% AVG 3.3 7.7 | YDS 93 190 | USHING ATT 19 39 | 11/3 @ 11/10 F AVG 4.9 4.9 | Atlanta PHILAD YDS 137 242 | ELPHIA ELPHIA PA SK/YD 6 / 32 1 / 1 | ATT 45 16 | COM 24 11 | 1 | NO 0 2 | 0 BY OPF YDS 0 47 | PPOI 0 | NCINNAT NCINNAT NENTS PUNTS NO-AVG 7 - 51.0 1 - 49 | PUN NO 5 0 | YDS F 72 0 | <u>с тр</u> 0 0 1 0 | NO 4 0 | RETUR YDS 97 0 | 12/29 TBD V NS TD 0 0 | @ Philadelph WASHINGTO PEN. NO-YDS 11 - 64 5 - 40 | FUM. N/LT NO/LT 1/0 0/0 | 2 6 | 1 4 | TDp TD 1 0 2 0 | t PAT 2/2 5/6 | 2-PT 0/0 0/0 | FG 1/1 1/1 | т 3 3 |
| © Cleveland NEW ORLEANS BALTIMORE @ N.Y. Giants @ Pittsburgh DETROIT @ San Francisco @ Atlanta PHILADELPHIA HOUSTON @ Washington N.Y. GIANTS CINCINNATI @ Carolina TAMPA BAY @ Philadelphia | 9/15 9/22 9/26 (10/6 (T 15 24 | BALTII @ N.Y. @ Pitts FIRST I R 5 15 | IORE Giants burgh DOWNS Pa P 8 2 8 1 | e YI 2 2 4 | TOT/ S PL 0 7 2 5 | 7/13 LL OFF. YS 0 6 | 53.8% AVG 3.3 7.7 | YDS 93 190 | USHING ATT 19 39 | 11/3 @ 11/10 F AVG 4.9 4.9 | Atlanta PHILAD YDS 137 242 | ELPHIA ELPHIA PA SK/YD 6 / 32 1 / 1 | ATT 45 16 | COM 24 11 | 1 | NO 0 2 | 0 BY OPF YDS 0 47 | PPOI 0 | NCINNAT NCINNAT NENTS PUNTS NO-AVG 7 - 51.0 1 - 49 | PUN NO 5 0 | YDS F 72 0 | <u>с тр</u> 0 0 1 0 | NO 4 0 | RETUR YDS 97 0 | 12/29 TBD V NS TD 0 0 | @ Philadelph WASHINGTO PEN. NO-YDS 11 - 64 5 - 40 | FUM. N/LT NO/LT 1/0 0/0 | 2 6 | 1 4 | TDp TD 1 0 2 0 | t PAT 2/2 5/6 | 2-PT 0/0 0/0 | FG 1/1 1/1 | T. 31 31 |
| © Cleveland NEW ORLEANS BALTIMORE @ N.Y. Giants @ Pittsburgh DETROIT @ San Francisco @ Atlanta PHILADELPHIA HOUSTON @ Washington N.Y. GIANTS CINCINNATI @ Carolina TAMPA BAY | 9/15 9/22 9/26 10/6 10/6 10/6 | BALTII @ N.Y. @ Pitts FIRST I R 5 15 | IORE Giants burgh DOWNS Pa P 8 2 8 1 8 1 8 0 | e YI 2 2 4 | TOT/ S PL 0 7 2 5 6 6 | 7/13 YS 0 6 0 | 53.8% AVG 3.3 7.7 | YDS 93 190 | USHING ATT 19 39 | 11/3 @ 11/10 F AVG 4.9 4.9 | Atlanta PHILAD YDS 137 242 182 | ELPHIA ELPHIA PA SK/YD 6 / 32 1 / 1 | ATT 45 16 15 | COM 24 11 | 1 | NO 0 2 0 | 1 1 1 1 1 1 1 1 1 1 1 1 1 1 1 1 1 1 1 | 1/28 N 2/9 CII | <u>NENTS</u> <u>NENTS</u> <u>PUNTS</u> <u>NO-AVG</u> 7 - 51.0 1 - 49 4 - 42.8 | S I NO 5 0 2 | YDS F 72 0 29 2 | <u>с тр</u> 0 0 1 0 | NO 4 0 2 | RETUR YDS 97 0 51 | 12/29 TBD \\ TD 0 0 0 | @ Philadelph WASHINGTO PEN. NO-YDS 11 - 64 5 - 40 | nia N FUM. NO/LT 1/0 0/0 0/0 | 2 6 4 | 1 4 3 | TDp TD 1 0 2 0 | t PAT 2/2 5/6 4/4 | 2.PT 0/0 0/0 0/0 | FG 1/1 1/1 | 42 T 30 30 34 |

| 3rd DOWN | 9/8 at Cleveland | 4/14 28.6% | 10/13 DETROIT | 11/18 HOUSTON | 12/15 @ Carolina | SEASON TOTAL |
|------------|--------------------|------------|-----------------------|--------------------|----------------------|---------------|
| EFFICIENCY | 9/15 NEW ORLEANS | 5/8 62.5% | 10/27 @ San Francisco | 11/24 @ Washington | 12/22 TAMPA BAY | 11 / 32 34.4% |
| | 9/22 BALTIMORE | 4/9 44.4% | 11/3 @ Atlanta | 11/28 N.Y. GIANTS | 12/29 @ Philadelphia | |
| | 9/26 @ N.Y. Giants | | 11/10 PHILADELPHIA | 12/9 CINCINNATI | TBD WASHINGTON | |
| | 10/6 @ Pittsburgh | | | | | |

| | TEAM GAME-BY-GAME SCORING | | | | | | | | | | | | | | | |
|----------------------------------|--|-------------|-------------------|---------------|--------------|--------------|----------|----------------|---------------|--------------|-------------|-------------|----------|----------------|------------------|-------------------|
| | | | COWBOYS OPPONENTS | | | | | | | | POINT | OVERALL | | | | |
| DATE | OPPONENT | W/L/T | 1ST | 2ND | 3RD | 4TH | OT | TOTAL | 1ST | 2ND | 3RD | 4TH | OT | TOTAL | DIFF | RECORD |
| 9/8 9/15 9/22 9/26 | at Cleveland New Orleans Baltimore at N.Y. Giants | W L L | 7 3 3 | 13 13 3 | 10 3 0 | 3 0 19 | | 33 19 25 | 3 14 14 | 0 21 7 | 7 6 7 | 7 3 0 | | 17 44 28 | +16 -25 -3 | 1-0 1-1 1-2 |
| 10/6 10/13 10/27 11/3 | at Pittsburgh Detroit at San Francisco at Atlanta | | | | | | | | | | | | | | | |
| 11/10 11/18 11/24 11/28 | Philadelphia Houston at Washington N.Y. Giants | | | | | | | | | | | | | | | |
| 12/9 12/15 12/22 12/29 | Cincinnati at Carolina Tampa Bay at Philadelphia | | | | | | | | | | | | | | | |
| 1/5 | Washington 2024 TOTALS | 1-2 | 13 | 29 | 13 | 22 | | 77 | 31 | 28 | 20 | 10 | | 89 | -12 | 1-2 |
| | AVG/GAME | | 4.3 | 9.7 | 4.3 | 7.3 | | 25.7 | 10.3 | 9.3 | 6.7 | 3.3 | | 29.7 | -4.0 | |

2024 SNAP COUNT

| | OFFENSE | 9/8 @ CLE | 9/15 NO | 9/22 BAL | 9/26 @ NYG | 10/6 @ PIT | 10/13 DET | 10/27 @ SF | 11/3 @ ATL | 11/10 PHI | 11/18 HOU | 11/24 @ WAS | 11/28 NYG | 12/9 CIN | 12/15 @ CAR | 12/22 TB | 12/29 @ PHI | TBD WAS | Total Pct. Snaps Snaps |
|----------|--|---|---|--|---------------|---------------|--------------|---------------|---------------|--------------|--------------|----------------|--------------|-------------|----------------|-------------|----------------|------------|---|
| QB | Total Plays-Off-Pct 4 Dak Prescott 10 Cooper Rush 15 Trey Lance | 63 - PCT 62 - 98.4% 1 - 1.6% | | 80 - PCT 80 - 100.0% 0 - 0.0% | | | | | | | | | | | | | | | 213 - PCT 209 - 98.1% 4 - 1.9% 0 - 0.0% |
| RB | 15 Ezekiel Elliott 23 Rico Dowdle 40 Hunter Luepke 42 Deuce Vaughn | 28 - 44.4% 20 - 31.7% 2 - 3.2% | 10 - 14.3% | 15 - 18.8% 37 - 46.3% 30 - 37.5% 5 - 6.3% | | | | | | | | | | | | | | | 75 - 35.2% 95 - 44.6% 60 - 28.2% 17 - |
| WR | 1 Jalen Tolbert 3 Brandin Cooks 9 KaVontae Turpin 80 Ryan Flournoy | 50 - 79.4% 6 - 9.5% | 19 - 27.1% | 64 - 80.0% 18 - 22.5% | | | | | | | | | | | | | | | $\begin{array}{rrrrrrrrrrrrrrrrrrrrrrrrrrrrrrrrrrrr$ |
| _ | 83 Jalen Brooks 88 CeeDee Lamb 81 John Stephens | 13 - 20.6% 45 - 71.4% | | | | | | | | | | | | | | | | | 54 - 25.4% 174 - 81.7% 0 - 0.0% |
| ۳ | 85 Princeton Fant 86 Luke Schoonmaker 87 Jake Ferguson 89 Brevyn Spann-Ford | 19 - 30.2% 39 - 61.9% 19 - 30.2% | 0 - 0.0% 28 - 40.0% 22 31.4% | 25 - 31.3% 53 - 66.3% 9 - 11.3% | | | | | | | | | | | | | | | $\begin{array}{rrrrrrrrrrrrrrrrrrrrrrrrrrrrrrrrrrrr$ |
| | 56 Cooper Beebe 60 Tyler Guyton 66 T.J. Bass 67 Brock Hoffman 70 Zack Martin | | 70 - 100.0% 70 - 100.0% 8 - 11.4% 0 - 0.0% 62 - 88.6% | 80 - 100.0% 0 - 0.0% 0 - 0.0% | | | | | | | | | | | | | | | $\begin{array}{rrrrrrrrrrrrrrrrrrrrrrrrrrrrrrrrrrrr$ |
| ō | 71 Chuma Edoga 73 Tyler Smith 76 Asim Richards 78 Terence Steele | IR 62 - 98.4% 1 - 1.6% | IR 70 - 100.0% | IR 80 - 100.0% 0 - 0.0% | | | | | | | | | | | | | | | 212 - 99.5% 1 - 0.5% 213 - 100.0% |
| | 79 Matt Waletzko | | | | | | | | | | | | | | | | | | 0 - 0.0% |
| | Defense | 9/8 @ CLE | 9/15 NO | 9/22 BAL | 9/26 @ NYG | 10/6 @ PIT | 10/13 DET | 10/27 @ SF | 11/3 @ ATL | 11/10 PHI | 11/18 HOU | 11/24 @ WAS | 11/28 NYG | 12/9 CIN | 12/15 @ CAR | 12/22 TB | 12/29 @ PHI | TBD WAS | Total Pct. Snaps Snaps |
| | Total Plays-Def-Pct 11 Micah Parsons | 76 - PCT 69 - 90.8% | 59 - PCT 44 - 74.6% | 63 - PCT 57 - 90.5% | | | | | | | | | | | | | | | 198 - PCT 170 - 85.9% |
| | 55 Carl Lawson 58 Mazi Smith | 23 - 30.3% | | 8 - 12.7% 46 - 73.0% | | | | | | | | | | | | | | | 8 - 4.0% 102 - 51.5% |
| Ы | 58 Mazi Smith 90 DeMarcus Lawrence 91 Tyrus Wheat 92 Carlos Watkins 93 Linval Joseph | 23 - 30.3% 52 - 68.4% 3 - 3.9% Not on Roster 13 - 17.1% | 34 - 57.6% 10 - 16.9% Not on Roster 24 - 40.7% | 46 - 73.0% 51 - 81.0% 9 - 14.3% 13 - 20.6% | | | | | | | | | | | | | | | $\begin{array}{rrrrrrrrrrrrrrrrrrrrrrrrrrrrrrrrrrrr$ |
| DL | 58 Mazi Smith 90 DeMarcus Lawrence 91 Tyrus Wheat 92 Carlos Watkins 93 Linval Joseph 94 Marshawn Kneeland 97 Osa Odighizuwa 98 Jordan Phillips 99 Chauncey Golston | 23 - 30.3% 52 - 68.4% 3 - 3.9% Not on Roster 13 - 17.1% 44 - 57.9% 61 - 80.3% 15 - 19.7% 29 - 38.2% | 34 - 57.6% 10 - 16.9% Not on Roster 24 - 40.7% 18 - 30.5% 40 - 67.8% 19 - 32.2% 28 - 47.5% | 46 - 73.0% 51 - 81.0% 9 - 14.3% 13 - 20.6% 10 - 15.9% 53 - 84.1% IR 11 - 17.5% | | | | | | | | | | | | | | | $\begin{array}{rrrrrrrrrrrrrrrrrrrrrrrrrrrrrrrrrrrr$ |
| LB DL | 58 Mazi Smith 90 DeMarcus Lawrence 91 Tyrus Wheat 92 Carlos Watkins 93 Linval Joseph 94 Marshawn Kneeland 97 Osa Odighrizuwa 98 Jordan Philips 99 Chauncey Golston 13 DeMarvion Overshow 13 Damone Clark 36 Marist Liufau 31 Nick Vigil | 23 - 30.3% 52 - 68.4% 3 - 3.9% Not on Roster 13 - 17.1% 61 - 80.3% 15 - 19.7% 29 - 38.2% 9 - 11.8% 25 - 32.9% | $\begin{array}{rrrrrrrrrrrrrrrrrrrrrrrrrrrrrrrrrrrr$ | $\begin{array}{rrrrrrrrrrrrrrrrrrrrrrrrrrrrrrrrrrrr$ | | | | | | | | | | | | | | | $\begin{array}{rrrrrrrrrrrrrrrrrrrrrrrrrrrrrrrrrrrr$ |
| LB DL | 58 Mazi Smith 90 DeMarcus Lawrence 91 Tyrus Wheat 92 Carlos Watkins 93 Linval Joseph 94 Marshawn Kneeland 97 Osa Odighizuwa 98 Jordan Philips 99 Ochauncey Golston 13 DeMarvion Overshow 18 Damone Clark 35 Marist Liufau 41 Nick Vigil 50 Eric Kendricks 57 Buddy Johnson 2 Jourdan Lewis | 23 - 30.3% 52 - 68.4% 3 - 3.9% Not on Roster 13 - 17.1% 44 - 57.9% 61 - 80.3% 15 - 19.7% 29 - 38.2% 9 - 11.8% 25 - 32.9% 51 - 67.1% 68 - 89.5% | $\begin{array}{rrrrrrrrrrrrrrrrrrrrrrrrrrrrrrrrrrrr$ | 46 - 73.0% 51 - 81.0% 9 - 14.3% 13 - 20.6% 10 - 15.9% 53 - 84.1% 49 - 77.8% 12 - 19.0% 29 - 46.0% 0 - 0.0% 63 - 100.0% 31 - 49.2% | | | | | | | | | | | | | | | $\begin{array}{rrrrrrrrrrrrrrrrrrrrrrrrrrrrrrrrrrrr$ |
| ГВ | 58 Mazi Smith 90 DeMarcus Lawrence 91 Tyrus Wheat 92 Carlos Watkins 93 Linval Joseph 94 Marshawn Kneeland 97 Osa Odighizuwa 98 Jordan Philips 99 Chauncey Golston 13 DeMarvion Overshow 18 Damone Clark 35 Marist Lufatu 41 Nick Vigil 50 Eric Kendricks 57 Buddy Johnson | 23 - 30.3% 52 - 68.4% 3 - 3.9% Not on Roster 13 - 17.1% 44 - 57.9% 61 - 80.3% 15 - 19.7% 29 - 38.2% 9 - 11.8% 25 - 32.9% 51 - 67.1% 68 - 89.5% 72 - 94.7% 72 - 94.7% 4 - 5.3% 60 - 78.9% | $\begin{array}{rrrrrrrrrrrrrrrrrrrrrrrrrrrrrrrrrrrr$ | $\begin{array}{rrrrrrrrrrrrrrrrrrrrrrrrrrrrrrrrrrrr$ | | | | | | | | | | | | | | | $\begin{array}{rrrrrrrrrrrrrrrrrrrrrrrrrrrrrrrrrrrr$ |
| DB LB DL | 58 Mazi Smith 90 DeMarcus Lawrence 91 Tyrus Wheat 92 Carlos Watkins 93 Linval Joseph 94 Marshawn Kneeland 97 Osa Odighizuwa 98 Jordan Philips 99 Chauncey Golston 13 DeMarvion Overshow 18 Damone Clark 35 Marist Liufau 41 Nick Vigil 50 Eric Kendricks 57 Buddy Johnson 2 Jourdan Lewis 6 Donovan Wilson 7 Trevon Diggs 14 Markquese Bell 21 Caelen Carson | 23 - 30.3% 52 - 68.4% 3 - 3.9% Not on Roster 13 - 17.1% 44 - 57.9% 61 - 80.3% 15 - 19.7% 29 - 38.2% 9 - 11.8% 25 - 32.9% 51 - 67.1% 68 - 89.5% 72 - 94.7% 72 - 94.7% 4 - 5.3% 60 - 78.9% | $\begin{array}{rrrrrrrrrrrrrrrrrrrrrrrrrrrrrrrrrrrr$ | $\begin{array}{rrrrr} 46 & -73.0\% \\ 51 & -81.0\% \\ 51 & -81.0\% \\ 13 & -20.6\% \\ 10 & -15.9\% \\ 53 & -84.1\% \\ 11 & -17.5\% \\ 49 & -77.8\% \\ 12 & -19.0\% \\ 49 & -77.8\% \\ 12 & -19.0\% \\ 63 & -100.0\% \\ 63 & -100.0\% \\ 63 & -100.0\% \\ 63 & -100.0\% \\ 62 & -98.4\% \\ 1 & -1.6\% \\ 62 & -98.4\% \end{array}$ | | | | | | | | | | | | | | | $\begin{array}{rrrrrrrrrrrrrrrrrrrrrrrrrrrrrrrrrrrr$ |
| ГВ | 58 Mazi Smith 90 DeMarcus Lawrence 91 Tyrus Wheat 92 Carlos Watkins 93 Linval Joseph 94 Marshawn Kneeland 97 Osa Odighizuwa 98 Jordan Philips 99 Chauncey Golston 13 DeMarvion Overshow 18 Damone Clark 35 Marist Liufau 41 Nick Vigil 50 Eric Kendricks 57 Buddy Johnson 2 Jourdan Lewis 6 Donovan Wilson 7 Trevon Diggs 14 Markquese Bell 21 Caelen Carson 24 Israel Mukuamu 25 Andrew Booth 26 DaRon Bland 28 Malik Hooker 29 CJ. Goodwin | 23 - 30.3% 52 - 68.4% 3 - 3.9% Not on Roster 13 - 17.1% 44 - 57.9% 45 - 19.7% 29 - 38.2% 15 - 19.7% 26 - 34.2% 9 - 11.8% 51 - 67.1% 68 - 89.5% 72 - 94.7% 4 - 5.3% 16 - 21.1% IR 72 - 94.7% 4 - 5.3% 4 - 5.3% 9/8 | $\begin{array}{cccccccccccccccccccccccccccccccccccc$ | 46 - 73.0% 51 - 81.0% 9 - 14.3% 13 - 20.6% 10 - 15.9% 53 - 84.1% II - 17.5% 49 - 77.8% 12 - 19.0% 63 - 100.0% 63 - 100.0% 63 - 100.0% 62 - 98.4% 0 - 0.0% IR 63 - 100.0% 0 - 0.0% 0 | 9/26 | 10/6 | 10/13 | 10/27 | 11/3 | 11/10 | 11/18 | 11/24 | 11/28 | 12/9 | 12/15 | 12/22 | 12/29 | TBD | $\begin{array}{rrrrrrrrrrrrrrrrrrrrrrrrrrrrrrrrrrrr$ |
| ГВ | 58 Mazi Smith 90 DeMarcus Lawrence 91 Tyrus Wheat 92 Carlos Watkins 93 Linval Joseph 94 Marshawn Kneeland 97 Osa Odighizuwa 98 Jordan Philips 99 Chauncey Golston 13 DeMarvion Overshow 18 Damone Clark 35 Marist Liufau 41 Nick Vigil 50 Eric Kendricks 57 Buddy Johnson 2 Jourdan Lewis 6 Donovan Wilson 7 Trevon Diggs 14 Markquese Bell 21 Caelen Carson 24 Israel Mukuamu 25 Andrew Booth 26 DaRon Bland 28 Malik Hooker 29 CJ. Goodwin | $\begin{array}{cccccccccccccccccccccccccccccccccccc$ | $\begin{array}{rrrrrrrrrrrrrrrrrrrrrrrrrrrrrrrrrrrr$ | $\begin{array}{rrrrrrrrrrrrrrrrrrrrrrrrrrrrrrrrrrrr$ | 9/26 @ NYG | 10/6 @ PIT | 10/13 DET | 10/27 @ SF | 11/3 @ ATL | 11/10 PHI | 11/18 HOU | 11/24 @ WAS | 11/28 NYG | 12/9 CIN | 12/15 @ CAR | 12/22 TB | 12/29 @ PHI | TBD WAS | $\begin{array}{rrrrrrrrrrrrrrrrrrrrrrrrrrrrrrrrrrrr$ |

GAME-BY-GAME PLAYER PARTICIPATION

| | AT CLE | NO | BAL | | | | | | | | | | | | | 1 | | | | | |
|------------------------------------|----------|----------|----------|------|------|-------|-------|------|-------|-------|-------|-------|------|----------|-------|-------|----------|----|----|-----|---|
| PLAYERS | 9/8 | 9/15 | 9/22 | 9/26 | 10/6 | 10/13 | 10/27 | 11/3 | 11/10 | 11/18 | 11/24 | 11/28 | 12/9 | 12/15 | 12/22 | 12/29 | 1/5 | GP | GS | DNP | 1 |
| Bryan Anger | P | P | P | - | | - | - | - | - | - | - | | - | | - | - | - | 3 | 00 | 0 | 0 |
| Brandon Aubrey | P | P | P | - | - | - | - | - | - | - | - | - | - | - | - | - | - | 3 | 0 | 0 | 0 |
| Josh Ball | PS | PS | PS | - | - | - | - | - | - | - | - | - | - | - | - | - | - | 0 | 0 | Ő | 0 |
| T.J. Bass | P | P | P | - | - | - | - | - | - | - | - | - | - | - | - | - | - | 3 | 0 | 0 | 0 |
| Cooper Beebe | С | С | С | - | - | - | - | - | - | - | - | - | - | - | - | - | - | 3 | 3 | 0 | 0 |
| Markquese Bell | Р | Р | Р | - | - | - | - | - | - | - | - | - | - | - | - | - | - | 3 | 0 | 0 | 0 |
| DaRon Bland | IR | IR | IR | - | - | - | - | - | - | - | - | - | - | - | - | - | - | 0 | 0 | 0 | 0 |
| Andrew Booth | D | D | D | - | - | - | - | - | - | - | - | - | - | - | - | - | - | 0 | 0 | 0 | 3 |
| Earl Bostick | IR | IR | IR | - | - | - | - | - | - | - | - | - | - | - | - | - | - | 0 | 0 | 0 | 0 |
| Jalen Brooks | Р | Р | Р | - | - | - | - | - | - | - | - | - | - | - | - | - | - | 3 | 0 | 0 | 0 |
| Josh Butler | PS | PS | PS | - | - | - | - | - | - | - | - | - | - | - | - | - | - | 0 | 0 | 0 | 0 |
| Caelen Carson | CB | CB | CB | - | - | - | - | - | - | - | - | - | - | - | - | - | - | 3 | 3 | 0 | 0 |
| Damone Clark | P | LB | P | - | - | - | - | - | - | - | - | - | - | - | - | - | - | 3 | 1 | 0 | 0 |
| Dalvin Cook Brandin Cooks | PS WR | PS WR | PS WR | - | - | - | - | - | - | - | - | - | - | : | - | - | | 03 | 03 | 0 | 0 |
| Jalen Cropper | PS | PS | PS | | - | - | - | - | - | - | - | - | - | - | - | - | - | 0 | 0 | 0 | 0 |
| Malik Davis | PS | PS | PS | _ | | | | | _ | | | - | - | | | | | 0 | 0 | 0 | 0 |
| Denzel Daxon | PS | PS | PS | - | - | - | - | - | - | - | - | - | - | - | - | - | | 0 | 0 | 0 | 0 |
| Trevon Diggs | CB | CB | CB | - | - | - | - | - | - | - | - | - | - | - | - | - | - | 3 | 3 | Ő | 0 |
| Rico Dowdle | P | RB | RB | - | - | - | - | - | - | - | - | - | - | - | - | - | - | 3 | 2 | 0 | 0 |
| Chuma Edoga | IR | IR | IR | - | - | - | - | - | - | - | - | - | - | - | - | - | - | 0 | 0 | 0 | 0 |
| Ezekiel Elliott | RB | P | P | - | - | - | - | - | - | - | - | - | - | - | - | - | - | 3 | 1 | 0 | 0 |
| Princeton Fant | PS | Р | PS | - | - | - | - | - | - | - | - | - | - | - | - | - | - | 1 | 0 | 0 | 0 |
| Jake Ferguson | TE | 1 | TE | - | - | - | - | - | - | - | - | - | - | - | - | - | - | 2 | 2 | 0 | 1 |
| Ryan Flournoy | D | D | D | - | - | - | - | - | - | - | - | - | - | - | - | - | - | 0 | 0 | 0 | 3 |
| Chauncey Golston | Р | Р | Р | - | - | - | - | - | - | - | - | - | - | - | - | - | - | 3 | 0 | 0 | 0 |
| C.J. Goodwin | P | P | P | - | - | - | - | - | - | - | - | - | - | - | - | - | - | 3 | 0 | 0 | 0 |
| Tyler Guyton | LT | LT | LT | - | - | - | - | - | - | - | - | - | - | - | - | - | - | 3 | 3 | 0 | 0 |
| Kemon Hall | PS | PS | PS | - | - | - | - | - | - | - | - | - | - | - | - | - | - | 0 | 0 | 0 | 0 |
| Kelvin Harmon Darius Harris | PS DS | PS | PS | - | - | - | - | - | - | - | - | - | - | - | - | - | - | 0 | 0 | 0 | 0 |
| Darius Harris Brock Hoffman | PS P | PS P | PS P | - | - | - | - | | - | - | | - | - | : | : | - | 1 | 03 | 0 | 0 | 0 |
| Malik Hooker | S | S | S | | | - | | | - | | | - | - | | 1 | | 1. | 3 | 3 | 0 | 0 |
| Phil Hoskins | PS | PS | PS | | - | - | - | - | - | - | | - | - | | | | 1. | 0 | 0 | 0 | 0 |
| Buddy Johnson | D | D 10 | D | - | - | - | - | - | - | - | - | - | - | - | - | - | - | 0 | 0 | 0 | 3 |
| Durrell Johnson | IR | IR | IR | - | - | - | - | - | - | - | - | - | - | - | - | - | - | 0 | 0 | 0 | 0 |
| Emany Johnson | PS | PS | PS | - | - | - | - | - | - | - | - | - | - | - | - | - | - | 0 | 0 | 0 | 0 |
| Linval Joseph | P | P | P | - | - | - | - | - | - | - | - | - | - | - | - | - | - | 3 | 0 | 0 | 0 |
| Eric Kendricks | LB | LB | LB | - | - | - | - | - | - | - | - | - | - | - | - | - | - | 3 | 3 | 0 | 0 |
| Marshawn Kneeland | Р | Р | Р | - | - | - | - | - | - | - | - | - | - | - | - | - | - | 3 | 0 | 0 | 0 |
| CeeDee Lamb | WR | WR | WR | - | - | - | - | - | - | - | - | - | - | - | - | - | - | 3 | 3 | 0 | 0 |
| Trey Lance | I-QB3 | I-QB3 | I-QB3 | - | - | - | - | - | - | - | - | - | - | - | - | - | - | 0 | 0 | 0 | 3 |
| DeMarcus Lawrence | DE | DE | DE | - | - | - | - | - | - | - | - | - | - | - | - | - | - | 3 | 3 | 0 | 0 |
| Carl Lawson | PS | PS | P | - | - | - | - | - | - | - | - | - | - | - | - | - | - | 1 | 0 | 0 | 0 |
| Jourdan Lewis Marist Liufau | NCB P | P LB | NCB P | - | - | - | - | - | - | - | - | - | - | - | - | - | - | 3 | 2 | 0 | 0 |
| Hunter Luepke | P | P LB | P | | - | - | | | - | | | - | - | | - | - | 1. | 3 | 1 | 0 | 0 |
| Zack Martin | RG | RG | RG | | | - | - | _ | - | - | _ | - | - | <u> </u> | | | 1. | 3 | 3 | 0 | 0 |
| Brock Mogensen | PS | PS | PS | - | - | - | - | - | - | - | - | - | - | - | - I | - | - I | 0 | 0 | 0 | 0 |
| Israel Mukuamu | P | P | P | - | - | - | - | - | - | - | - | - | - | - | - | - | - | 3 | 0 | 0 | 0 |
| Osa Odighizuwa | DT | DT | DT | - | - | - | - | - | - | - | - | - | - | - | - | - | - | 3 | 3 | 0 | 0 |
| Amani Oruwariye | PS | PS | PS | - | - | - | - | - | - | - | - | - | - | - | - | - | - | 0 | 0 | 0 | 0 |
| DeMarvion Overshown | LB | P | LB | - | - | - | - | - | - | - | - | - | - | - | - | - | - | 3 | 2 | 0 | 0 |
| Micah Parsons | DE | DE | DE | - | - | - | - | - | - | - | - | - | - | - | - | - | - | 3 | 3 | 0 | 0 |
| Jordan Phillips | P | P | IR | - | - | - | - | - | - | - | - | - | - | - | - | - | - | 2 | 0 | 0 | 0 |
| Dak Prescott | QB | QB | QB | - | - | - | - | - | - | - | - | - | - | - | - | - | - | 3 | 3 | 0 | 0 |
| Asim Richards | P | P | P | - | - | - | - | - | - | - | - | - | - | - | - | - | - | 3 | 0 | 0 | 0 |
| Cooper Rush | P P | P TE | DNP | - | - | - | - | - | - | - | - | - | - | - | - | | - | 2 | 0 | 1 | 0 |
| Luke Schoonmaker Dakoda Shepley | P PS | PS | P PS | - | - | - | - | - | - | - | - | - | - | | | - | 1 | 3 | 1 | 0 | 0 |
| Trent Sieg | P3 P | P3 P | P3 P | - | - | - | - | - | - | - | - | - | - | - | - | - | - | 3 | 0 | 0 | 0 |
| Mazi Smith | NT | NT | NT | | - | - | - | - | - | - | - | | - | | | | - | 3 | 3 | 0 | 0 |
| Tyler Smith | LG | LG | LG | - | - | - | - | - | - | - | - | - | - | - | - | - | - | 3 | 3 | 0 | 0 |
| Brevyn Spann-Ford | P | P | P | - | - | - | - | - | - | - | - | - | - | - | - | - | - | 3 | 0 | 0 | 0 |
| Terence Steele | RT | RT | RT | - | - | - | - | - | - | - | - | - | - | - | - | - | - | 3 | 3 | 0 | 0 |
| John Stephens | 1 | 1 | Ι | - | - | - | - | - | - | - | - | - | - | - | - | - | - | 0 | 0 | 0 | 3 |
| Juanyeh Thomas | P | Р | Р | - | - | - | - | - | - | - | - | - | - | - | - | - | - | 3 | 0 | 0 | 0 |
| Nate Thomas | IR | IR | IR | - | - | - | - | - | - | - | - | - | - | - | - | - | - | 0 | 0 | 0 | 0 |
| Jalen Tolbert | WR | WR | WR | - | - | - | - | - | - | - | - | - | - | - | - | - | - | 3 | 3 | 0 | 0 |
| KaVontae Turpin | Р | Р | Р | - | - | - | - | - | - | - | - | - | - | - | - | - | - | 3 | 0 | 0 | 0 |
| Deuce Vaughn | Р | P | Р | - | - | - | - | - | - | - | - | - | - | - | - | - | - | 3 | 0 | 0 | 0 |
| Nick Vigil | P | P | P | - | - | - | - | - | - | - | - | - | - | - | - | - | - | 3 | 0 | 0 | 0 |
| Matt Waletzko | D | D ^ | D | - | - | - | - | - | - | - | - | - | - | - | - | - | - | 0 | 0 | 0 | 3 |
| Carlos Watkins | | | P | - | - | - | - | - | - | - | - | - | - | - | - | - | - | 1 | 0 | 0 | 0 |
| Tyrus Wheat | P | P | D | - | - | - | - | - | - | - | - | - | - | - | - | - | - | 2 | 0 | 0 | 1 |
| Sam Williams Donovan Wilson | IR S | IR S | IR S | - | - | - | - | - | - | - | - | - | - | - | - | | | 03 | 03 | 0 | 0 |
| LEGEND: | <u>്</u> | <u> </u> | <u> </u> | | | | - | - | - | - | · · | | | | - | - | - | 3 | 3 | 0 | U |

 IEGEND:

 Position abbreviation indicated start, P=Played, D=Inactive, I-QB3=Inactive - QB3, I=Inactive/Injured, DNP=Did Not Play, PS=Practice Squad, A=Not on Roster, IR=Reserve/Injured, ^=With Other Team

2024/2023 STATISTICAL COMPARISON

| OWBOYS OFFENSE | 2024 | 2023 | DIFFERENCE |
|---------------------------------|--------|--------|------------|
| lins | 1 | 2 | -1 |
| osses | 2 | 1 | 1 |
| oints Scored | 77 | 86 | -9 |
| ouchdowns | 7 | 8 | -1 |
| ield Goals Made | 10 | 10 | 0 |
| ield Goals Attempted | 10 | 10 | 0 |
| ield Goal Percentage | 100.0% | 100.0% | 0.0% |
| hird Down Efficiency | 42.5% | 51.1% | -8.6% |
| et Yards per Game | 343.3 | 354.3 | -11.0 |
| NFL Rank Net Yds. per Game | 9 | 11 | -2 |
| verage Plays per Game | 65.3 | 71.0 | -5.7 |
| verage Yards per Play | 5.3 | 5.0 | 0.3 |
| ushing Yards per Game | 73.7 | 147.0 | -73.3 |
| NFL Rank Rush Yds. per Game | 30 | 8 | 22 |
| verage Yards per Rush | 3.6 | 4.1 | -0.6 |
| ushing Attempts per Game | 20.7 | 35.7 | -15.0 |
| ushing Touchdowns | 2 | 3 | -1 |
| et Passing Yards per Game | 269.7 | 207.3 | 62.3 |
| NFL Rank Net Pass Yds. per Game | 1 | 18 | -17 |
| ards per Pass Attempt | 6.9 | 6.3 | 0.6 |
| assing Attempts | 125 | 103 | 22 |
| assing Completions | 75 | 69 | 6 |
| ompletion Percentage | 60.0% | 67.0% | -7.0% |
| assing Touchdowns | 4 | 3 | 1 |
| nterceptions Thrown | 2 | 1 | 1 |
| acks Allowed | 9 | 3 | 6 |
| umbles | 4 | 2 | 2 |
| umbles Lost | 1 | 0 | 1 |
| enalties | 21 | 24 | -3 |
| enalty Yards | 155 | 180 | -25 |
| ross Punting Average | 50.5 | 50.4 | 0.2 |
| et Punting Average | 41.8 | 45.8 | -3.9 |
| unt Return Average | 19.2 | 5.7 | 13.5 |
| ickoff Return Average | 26.6 | 0.0 | 26.6 |

| COWBOYS DEFENSE (OPPONENT) | 2024 | 2023 | DIFFERENCE |
|---------------------------------|-------|-------|------------|
| Points Allowed | 89 | 38 | 51 |
| Total Touchdowns Allowed | 12 | 4 | 8 |
| Field Goals Made | 2 | 4 | -2 |
| Field Goals Attempted | 3 | 6 | -3 |
| Field Goal Percentage | 66.7% | 66.7% | 0.0% |
| Third Down Efficiency | 34.4% | 30.6% | 3.8% |
| Net Yards per Game | 372.7 | 262.0 | 110.7 |
| NFL Rank Net Yds. per Game | 26 | 4 | 22 |
| Average Plays per Game | 62.0 | 54.7 | 7.3 |
| Average Yards per Play | 6.0 | 4.8 | 1.2 |
| Rushing Yards per Game | 185.7 | 131.3 | 54.3 |
| NFL Rank Rush Yds. per Game | 29 | 25 | 4 |
| Average Yards per Rush | 5.4 | 5.3 | 0.1 |
| Rushing Attempts per Game | 34.3 | 24.7 | 9.7 |
| Rushing Touchdowns Allowed | 8 | 2 | 6 |
| Net Passing Yards per Game | 187.0 | 130.7 | 56.3 |
| NFL Rank Net Pass Yds. per Game | 13 | 2 | 11 |
| Yards per Pass Attempt | 7.8 | 6.0 | 1.8 |
| Passing Attempts | 76 | 78 | -2 |
| Passing Completions | 47 | 46 | 1 |
| Completion Percentage | 61.8% | 59.0% | 2.9% |
| Passing Touchdowns Allowed | 4 | 2 | 2 |
| Interceptions | 3 | 5 | -2 |
| Sacks | 7 | 12 | -5 |
| Fumbles Caused | 1 | 6 | -5 |
| Fumbles Recovered | 0 | 2 | -2 |
| Penalties | 29 | 19 | 10 |
| Penalty Yards | 209 | 170 | 39 |
| Gross Punting Average | 48.1 | 49.5 | -1.4 |
| Net Punting Average | 39.7 | 46.2 | -6.5 |
| Punt Return Average | 14.4 | 8.3 | 6.2 |
| Kickoff Return Average | 24.7 | 28.0 | -3.3 |

Bold indicates Cowboys improvement

GAME-BY-GAME STARTERS AND INACTIVES

| | 2024 REGULAR SEASON | | | | | | | | | | | | |
|---|--|----------------------------------|--|----------------------------------|---|-------------------------------------|-------------------------------------|--|---|--------------------------------------|--|-------------------------------|--|
| | OFFENSE | | | | | | | | | | | | |
| DATE | OPPONENT | WR | LT | LG | C | RG | RT | TE | QB | RB | WR | WR | |
| 9/8 9/15 9/22 9/26 10/6 10/13 10/27 | at Cleveland New Orleans Baltimore | B. Cooks B. Cooks B. Cooks | <u>T. Guyton</u> <u>T. Guyton</u> <u>T. Guyton</u> | T. Smith T. Smith T. Smith | <u>C. Beebe</u> <u>C. Beebe</u> <u>C. Beebe</u> | Z. Martin Z. Martin Z. Martin | T. Steele T. Steele T. Steele | J. Ferguson L. Schoonmaker J. Ferguson | D. Prescott D. Prescott D. Prescott | E. Elliott R. Dowdle R. Dowdle | J. Tolbert J. Tolbert J. Tolbert | C. Lamb C. Lamb C. Lamb | |
| 11/3 11/10 11/18 11/24 11/28 | | | | | | | | | | | | | |
| 12/9 12/15 12/22 12/29 1/5 | | | | | | | | | | | | | |

| | 2024 REGULAR SEASON | | | | | | | | | | | | | |
|----------------------------------|--|--|----------|---|-------------|----------|--------------|--|----------|-----|----|-----------|-------------------------------------|--|
| | DEFENSE | | | | | | | | | | | | | |
| DATE | OPPONENT | DE | DT | DT | DE | LB | LB | LB | СВ | NCB | СВ | S | S | |
| 9/8 9/15 9/22 9/26 | at Cleveland New Orleans Baltimore | M. Parsons M. Parsons M. Parsons | M. Smith | O. Odighizuwa O. Odighizuwa O. Odighizuwa | D. Lawrence | D. Clark | E. Kendricks | D. Overshown <u>M. Liufau</u> D. Overshown | T. Diggs | | | D. Wilson | M. Hooker M. Hooker M. Hooker | |
| 10/6 10/13 10/27 11/3 | | | | | | | | | | | | | | |
| 11/10 11/18 11/24 11/28 | | | | | | | | | | | | | | |
| 12/9 12/15 12/22 12/29 | | | | | | | | | | | | | | |
| 1/5 | | | | | | | | | | | | | | |

Rookies underlined.

| | 2024 REGULAR SEASON INACTIVES | | | | | | | | | | | | | |
|-------|-------------------------------|----------|---------------|--------------------|------------|---------------|---------------|-------------|--|--|--|--|--|--|
| DATE | OPPONENT | 1 | 2 | 3 | 4 | 5 | 6 | 7 | | | | | | |
| 9/8 | at Cleveland | A. Booth | R. Flournoy | B. Johnson | T. Lance-* | J. Stephens-I | M. Waletzko | | | | | | | |
| 9/15 | New Orleans | A. Booth | J. Ferguson-I | <u>R. Flournoy</u> | B. Johnson | T. Lance-* | J. Stephens-I | M. Waletzko | | | | | | |
| 9/22 | Baltimore | A. Booth | R. Flournoy | B. Johnson | T. Lance-* | J. Stephens-I | M. Waletzko | T. Wheat | | | | | | |
| 9/26 | at N.Y. Giants | | | | | | | | | | | | | |
| 10/6 | at Pittsburgh | | | | | | | | | | | | | |
| 10/13 | Detroit | | | | | | | | | | | | | |
| 10/27 | at San Francisco | | | | | | | | | | | | | |
| 11/3 | at Atlanta | | | | | | | | | | | | | |
| 11/10 | Philadelphia | | | | | | | | | | | | | |
| 11/18 | Houston | | | | | | | | | | | | | |
| 11/24 | at Washington | | | | | | | | | | | | | |
| 11/28 | N.Y. Giants | | | | | | | | | | | | | |
| 12/9 | Cincinnati | | | | | | | | | | | | | |
| 12/15 | at Carolina | | | | | | | | | | | | | |
| 12/22 | Tampa Bay | | | | | | | | | | | | | |
| 12/29 | at Philadelphia | | | | | | | | | | | | | |
| 1/5 | Washington | | | | | | | | | | | | | |

Underline denotes rookie, "I" denotes injury, "*" denotes QB3

GAME-BY-GAME ELEVATIONS

| Date | Opponent | ELEVA | TIONS |
|----------|-----------------|----------------|--------------------|
| 9/8 | @ Cleveland | LB, Nick Vigil | |
| 9/15 | New Orleans | LB, Nick Vigil | TE, Princeton Fant |
| 9/22 | Baltimore | LB, Nick Vigil | DE, Carl Lawson |
| 9/26 | @ N.Y. Giants | | |
| 10/6 | @ Pittsburgh | | |
| 10/13 | Detroit | | |
| 10/27 | @ San Francisco | | |
| 11/3 | @ Atlanta | | |
| 11/10 | Philadelphia | | |
| 11/18 | Houston | | |
| 11/24 | @ Washington | | |
| 11/28 | N.Y. Giants | | |
| 12/9 | Cincinnati | | |
| 12/15 | @ Carolina | | |
| 12/22 | Tampa Bay | | |
| 12/29 | Philadelphia | | |
| 1/4-5/25 | Washington | | |





2024 NON-MEDIA GUIDE BIOS



PRO: The Dallas Cowboys added a talented piece to their secondary when they traded for former second round pick, Andrew Booth, midway through training camp. Booth, originally drafted 42nd overall by Minnesota in the 2022 NFL Draft, was an ascending player for the Vikings as a rookie in 2022, but a season-ending knee injury sidelined him for most of the year. Booth returned to action in 2023 and played in all 17 games for the Vikings, mainly on special teams. With a clean slate in Dallas, Booth looks to contend for a roster spot in a talented Cowboys secondary.

TRANSACTION SUMMARY:

| 8 | / | 9/ | 2 | 4 | |
|---|----|----|---|----|----|
| 1 | 1, | /3 | 0 | 12 | 22 |
| Δ | ľ. | 2Q | | 22 | |

Traded to Dallas from Minnesota for Nahshon Wright.

Placed on Reserve/Injured with a knee injury. Drafted in the second round (42nd overall) by Minnesota. 2023 (Minnesota):

- Played in all 17 games, mostly on special teams, totaling eight tackles and a pass breakup.
 - Made his second career start at Detroit (1/7/24) in Week 18 and had one tackle. 2022 (Minnesota):

- Appeared in six games, with one start, and finished his rookie season with 11 tackles and one special teams stop. Made his NFL debut against Green Bay (9/11) and was inactive Weeks 2-4 due to a quad injury.
- - Played his first career defensive snaps at Buffalo (11/13), recording three tackles.
- Started his first career game against Dallas (11/20) and collected a game-high nine tackles. Suffered a meniscus tear during the Dallas game and was placed on Reserve/Injured the rest of the season

COLLEGE:

- Played 35 games with 15 starts over three seasons at Clemson (2019-21), recording 75 tackles, 5.5 for loss, 10 pass breakups, five interceptions, a sack and a fumble recovery that he returned 21 yards for a touchdown.
- As a junior in 2021, earned first-team All-ACC honors after tallying 39 tackles, five pass breakups and a team-high three interceptions in 11 starts.
- Credited with 30 tackles, four pass breakups, two interceptions, a sack and a 21-yard fumble returned for a touchdown over 11 games (four starts) in 2020.
- As a true freshman, recorded six tackles and a pass breakup while playing mostly on special teams in all 13 games.
 - PERSONAL:
- Rated a five-star prospect out of Archer High School in Lawrenceville, Ga. and the eighth overall prospect in the country by Rivals.com, the highest-ranked Clemson signee in his class.
- Was a three-year starter at Archer High School, notching 162 tackles, 44 pass breakups, 13 interceptions and four forced fumbles. Also played receiver on offense and reeled in 22 receptions for 557 vards.
- Selected to play in the 2018 Under Armour All-America game.
- Majored in communications at Clemson.

| BOOTH'S NFL TOTALS | | | | | | | | | | | | | | | | | | | |
|----------------------------------|---|-------------------------|------------------|-----------------|---------------|------------|----------|-----------------|----------------|----------------|----------|-------------------|----------------|----------------|----------------|----------|-------------------|----------------|----------------|
| | | DEFENSE Sks- Tkl/ QB | | | | | | | | INTERCEPTIONS | | | | | FUMBLES REC | | | | |
| Year Team GP-0 2022 Minnesota | | ST 11 | AT 0 – | TT 11 | Yds 0.0(0) | Ls 0(0) | Prs 0 | PBU 0 | FF 0 | No 0 | Yds 0 | Avg 0.0 | Lg 0 | TD 0 | No 0 | Yds 0 | Avg 0.0 | Lg 0 | TD 0 |
| 2023 Minnesota 17- | | 7 | 1 – | 8 | 0.0(0) | 0(0) | 0 | 1 | 0 | 0 | 0 | 0.0 | 0 | 0 | 0 | 0 | 0.0 | 0 | 0 |
| Totals23-2 | 2 | 18 | 1 – | 19 | 0.0(0) | 0(0) | 0 | 1 | 0 | 0 | 0 | 0.0 | 0 | 0 | 0 | 0 | 0.0 | 0 | 0 |

ADDITIONAL STATISTICS

Special Teams Tackles - 2022 (1-0-1). Totals: 1-0-1.



PRO: The Dallas Cowboys added a four-time Pro Bowl running back in Dalvin Cook prior to the regular season. Cook spent six seasons in Minnesota (five with Mike Zimmer) and rushed for 5,993 yards and 47 touchdowns on 1,282 carries (4.7 avg.) while adding 221 receptions for 1,794 yards. With Ezekiel Elliott's three Pro Bowls and Cook's four career nods, the Cowboys position group can now claim the most Pro Bowl honors of any running back room in the NFL (seven). Cook started the season on the practice squad in Dallas while ramping up his conditioning and knowledge of the offense due to missing training camp and preseason. TRANSACTION SUMMARY:

- 8/29/24: 1/3/24: 6/9/23: 9/12/20: 10/5/17: 4/29/17:
- Signed to Dallas' practice squad. Released by the N.Y. Jets and signed to Baltimore's practice squad (1/5/24).
 - Released by Minnesota and signed with a one-year contract with the N.Y. Jets (8/16).
- Signed a five-year extension with Minnesota through 2025.
- Placed on Reserve/Injured with a knee injury
- Drafted in the second round (41st overall) by Minnesota. 2023 (N.Y. Jets/Baltimore): 4/28/17:

- Signed with the N.Y. Jets as a free agent during training camp and finished with 214 rushing yards on 67 carries in 16 games played. Released ahead of the playoffs and signed to Baltimore's practice squad where he played in one game.
- In his lone game with the Ravens, rushed for 23 yards on eight carries in the Divisional Round win over Houston (1/20/24). 2022 (Minnesota):

- Started all 17 games and was named to his fourth consecutive Pro Bowl, recording 1,173 rushing yards and eight touchdowns on 264 carries. Added 39 receptions for 295 yards and two touchdowns.
- Went over 100 rushing yards twice against Arizona (111 yards; 10/30) and at Buffalo (119 yards; 11/13). Carried the ball at least 20 times in five games and had over 100 scrimmage yards in five contests.
- Tallied 17 carries for 96 yards (5.6 avg.) with a touchdown in the win against Detroit (9/25).
- Recorded a season-high 119 rushing yards on 14 carries (8.5) at Buffalo, including a career-long 81-yard touchdown run. 2021 (Minnesota):

- Started all 13 games he played and led the NFC in rushing with 1,159 yards, his third consecutive season reaching the 1,000-yard mark, while garnering his third straight Pro Bowl nod.
- Recorded his first 100-yard rushing day of the season at Arizona (9/19), gaining 131 rushing yards on 22 carries (6.0) with a pair of catches for 17 yards.
- In the overtime win at Carolina (10/17), rushed for 140 yards and a touchdown on 29 carries.
- Tallied a season-best 64 receiving yards on six catches with 39 rushing yards 103 scrimmage yards at San Francisco (11/28).
- Had his second career 200-yard rushing game with 205 yards against Pittsburgh (12/9), the most rushing yards in a game in the NFL during 2021. Also scored two touchdowns, his first multi-touchdown game of the season.

2020 (Minnesota):

- Was named to his second Pro Bowl while starting 14 games, leading the team in rushing (1,557 yards), rushing touchdowns (16) and scrimmage yards (1,918).
- His 1,557 rushing yards and 16 rushing touchdowns both ranked second in the NFL, while his 111.2 rushing yards-per-game were second in Vikings history behind only Adrian Peterson's 2012 season (131.1). Had eight games with 100-plus rushing yards, second in the NFL in 2020 behind Derrick Henry (10).

- Had two rushing touchdowns in the season opener against Green Bay (9/13), along with 50 rushing yards on 12 carries. Against Tennessee (9/27), finished with 181 rushing yards on 22 carries (8.2). Combined with Justin Jefferson for 374 scrimmage yards, third among Vikings duos for a single game.
- Totaled 130 rushing yards and two touchdowns on 27 carries the next week at Houston (10/4).
- In the win at Green Bay (11/1), ran for 163 yards and three touchdowns on 30 carries and added two receptions for 63 yards, including a career-long 50-yard touchdown reception. With the performance, became only the fifth player in the Super Bowl era with 200-plus scrimmage yards (226), three-plus rushing touchdowns (three) and a receiving touchdown in a single game.
- Rushed for 206 yards and two touchdowns on 22 carries (9.4) against Detroit (11/8), his first career 200-yard rushing game.
- Set a career-high in carries (32) and rushed for 120 yards against Jacksonville (12/6). 2019 (Minnesota):

- Named to his first Pro Bowl as a starter, finishing the season with 1,135 rushing yards (10th in the NFL), 13 rushing touchdowns (fourth) and 1,654 scrimmage yards (seventh)
- Earned FedEx Ground Player of the Week honors after rushing for 154 yards on 20 carries at Green Bay (9/15), including a career-long 75-yard touchdown.
- Became the first Vikings player to open a season with three straight 100-yard rushing games after he tallied 110 yards on 16 carries with a touchdown against Oakland (9/22).
- Recorded 218 scrimmage yards (132 rushing, 86 receiving) at the N.Y. Giants (10/6).
- Finished with 142 rushing yards and two rushing touchdowns on 25 carries at Detroit (10/20) to earn FedEx Ground Player of the Week.
- Named NFC Offensive Player of the Week after totaling 183 scrimmage yards (97 rushing, 86 receiving) and one rushing touchdown at Dallas (11/10).
- Rushed 28 times for 94 yards and two touchdowns in the Wild Card win at New Orleans (1/5/20). 2018 (Minnesota):
- Finished with 615 rushing yards and two touchdowns on 133 carries while adding 40 catches for 305 yards and a pair of scores in his second season with the Vikings.
- Totaled 95 scrimmage yards in his first regular season game back from a torn ACL suffered in 2017, rushing 16 times for 40 yards while grabbing six receptions for 55 yards against San Francisco (9/9).
- Scored his first touchdown of the season and his first receiving touchdown of his career against Green Bay (11/25).
- Named NFC Offensive Player of the Week after totaling a season-high 136 rushing yards on 19 carries (7.2) with two touchdowns against Miami (12/16).



2017 (Minnesota):

- Played in only four games, missing the final 12 due to a torn ACL suffered against Detroit (10/1). Carried the ball 74 times for 354 yards and two touchdowns with 11 catches for 90 yards before the injury. Notched 127 rushing yards on 22 carries (5.8) in his first career game against New Orleans (9/11), the most rushing yards by any Vi-
- kings player in their rookie debut.
- Had 288 rushing yards through the first three games, the most by a Vikings rookie running back through three games. Totaled 169 scrimmage yards (97 rushing, 72 receiving) and his first career touchdown against Tampa Bay (9/24).
- COLLEGE:
- Played three seasons (2014-16) at Florida State and left as the program's leader in rushing yards (4,464) and rushing touchdowns (46) and ranked second in school history with 5,399 all-purpose yards. Posted 100-plus rushing yards in 21 career games.
- Earned first-team All-ACC and first-team All-America as a junior in 2016, recording a career-high and school record 1,765 rushing yards with 19 touchdowns.
- Totaled 1,691 rushing yards with 19 touchdowns on the ground as a sophomore and was the recipient of the Jim Brown Award given to the nation's top running back. Added 24 receptions for 244 yards and one touchdown while leading the nation with 168.2 scrimmage yards-per-game. Also named a team captain during his second season at FSU.
- Eclipsed 1,000 rushing yards in just seven games in 2015, becoming the fastest player in Florida State history to eclipse 1,000 rushing yards in a season.
- Set a Florida State freshman record with 1,008 yards and eight rushing scores on just 170 carries (5.9) as a true freshman for the Sem-inoles. Became the first freshman in program history to reach the 1,000-yard plateau. PERSONAL:
- Attended Miami, Fla., Central High School, where he rushed for 4,267 yards and 64 touchdowns during his prep career while leading Central High School to a 52-5 overall record.
- In the Class 6A state championship game, rushed for 223 yards and four touchdowns to lead Miami Central to a state title.
- Rushed for 1,940 yards and 24 touchdowns on just 177 carries (11.0 avg.) as a senior. Also recorded three interceptions on defense. Two-time first-team Class 6A all-state selection and named Mr. Florida in 2013.

Also ran track at Central High School.

Majored in social science at Florida State.

| Najored in social science at F | iorida Sta | ate. | | | | | | | | | |
|--|--|---|--|--|---|--|--|---|--|--|--|
| | | | C00 | K'S NFL ' | TOTALS | | | | | | |
| | | | RUSHING | ; | | | R | ECEIVING | | | |
| Year Team GP-GS 2017 Minnesota 4-4 2018 Minnesota 11-10 2019 Minnesota 14-14 2020 Minnesota 14-14 2021 Minnesota 13-13 2022 Minnesota 17-17 2023 N.Y. Jets 15-0 Baltimore 0-0 Totals 88-73 | No 74 133 250 312 249 264 67 0 1,349 | Yds 354 615 1,135 1,557 1,159 1,173 214 0 6,207 | Avg 4.8 4.6 4.5 5.0 4.7 4.4 3.2 0.0 4.6 | Long 33 70 75t 70t 66t 81t 14t 0 81t | TD 2 13 16 6 8 0 0 47 | No 11 40 53 44 39 15 0 236 | Yds 90 305 519 361 224 295 78 0 1,872 | Avg 8.2 7.6 9.8 8.2 6.6 7.6 5.2 0.0 7.9 | Long 36 27 31 50t 24t 64t 15t 0 64t | TD 0 2 0 1 0 2 0 0 0 5 | |
| Playoffs | ffs | | | | | | | | | | |
| 2017 Minnesota0-0 2019 Minnesota2-2 | 37 | RE 112 | SERVE/INJU 3.0 | JRED-Knee 22 | 2 | 9 | RES 44 | ERVE/INJURI 4.9 | ED-Knee 19 | 0 | |
| 2019 Minnesota | 15 | 60 | 4.0 | 11 | 0 | 6 | 10 | 1.7 | 6 | 0 | |
| 2023 Baltimore1-0 | 8 | 23 | 2.9 | 19 | 0 | 0 | 0 | 0.0 | 0 | 0 | |
| Totals4-3 | 60 | 195 | 3.3 | 22 NGLE-GAME | 2 | 15 | 54 | 3.6 | 19 | 0 | |
| Carries – 32 vs. Playoffs – 28 Rushing Yards – Playoffs – 94 Rushing Averag Playoffs – 4.0 Long Rush – 81t Playoffs – 22 Rushing Toucho Playoffs – 2 a | at New Orle - 206 vs. De at New Orle e – 9.4 vs. [vs. N.Y. Gia at Buffalo, at New Orle lowns – 3 a | ans, 1/5/20 htroit, 11/8/20 Detroit, 11/8/20 Detroit, 11/8/2 ants, 1/15/23 11/13/22 hans, 1/5/20 ht Green Bay ans, 1/5/20 | 20 , 11/1/20 | R | Playoffs – (eceiving Yar Playoffs – 3 ong Recepti Playoffs – 7 | 6 at San Frar rds – 95 vs. I 36 at New Or on – 64t vs. I 19 at New Or | gland, 12/2/18 ncisco, 1/11/20 ndianapolis, 12 <i>teans, 1/5/20</i> Indianapolis, 12 <i>teans, 1/5/20</i> | | | | |
| | | | | (21 total | | | | | | | |
| 15 14 14 | 5 vs. Pitts 1 vs. Ten 3 at Gree 4 at Gree 2 at Detro 0 at Caro 6 vs. Mia 2 at N.Y. 2 vs. Chio | n Bay, 11/1/ n Bay, 9/15/ bit, 10/20/19 lina, 10/17/2 mi, 12/16/18 | /20 (36 átt.) 7/20 (30 att.) 20 (28 att.) (19 (16 att.) (42 att.) 21(34 att). 3 (41 att.) 5 (41 att.) 20 (28 att.) 20 (27 att.) |) 13 12 12 12 11 11 11 11 11 11 | 30 at Hous 27 vs. New 20 vs. Jack 9 at Buffa 15 vs. Dalla 1 vs. Atlar 1 vs. Atlar 1 vs. Oak 10 vs. Oak 10 at Baltin | xsonville, 12/ lo, 11/13/22 as, 11/22/20 nta, 9/8/19 (2 ona, 9/22/19 land, 11/7/21 nore, 12/13/2 | 11/17 (29 att.) /6/20 (27 att.) (33 att.) (28 att.) 28 att.) (34 att.) 1 (34 att.) | | | | |

COOK'S CAREER GAME-BY-GAME RECEIVING

| | 2017 | (Minne | sota) | | | |
|---|---|--|---|---|---|---|
| Game | No | `Yds | Avg | Long | TD | |
| W-NO 9/11 | 22 | 127 | 5.8 | 33 | 0 | |
| L-@ PIT 9/17 | 12 | 64 | | 25 | | |
| | | | 5.3 | | 0 | |
| W-TB 9/24 | 27 | 97 | 3.6 | 26 | 1 | |
| L-Det 10/1 | 13 | 66 | 5.1 | 10 | 1 | |
| W-@, Chi 10/9 | RE | SERVE | /INJUR | ED-Knee | à | |
| W-GB 10/15 | RF | SERV/E | /IN IL IR | ED-Knee | 2 | |
| W-Bal 10/22 | | | | ED-Knee | | |
| W @ Cla 10/22 | | | | | | |
| W-@ Cle 10/29 | | | | ED-Knee | | |
| W-@ Was 11/12 | | | | ED-Knee | | |
| W-LAR 11/19 | RE | SERVE | /INJUR | ED-Knee | Э | |
| W-@ Det 11/23 | | | | ED-Knee | | |
| W-@ Atl 12/3 | | | | ED-Knee | | |
| L-@ Car 12/10 | | | | ED-Knee | | |
| W-Cin 12/17 | | | | ED-Knee | | |
| W-OIII 12/17 | | | | | - | |
| W-@ GB 12/23 | | | | ED-Knee | | |
| W-Chi 12/31 | RE | SERVE | /INJUR | ED-Knee | | _ |
| Totals | 74 | 354 | 4.8 | 33 | 2 | |
| | | | | | | |
| Playoffs | | | | | | |
| | БС | | | | | |
| W-NO 1/14/18 | | | | ED-Knee | | |
| L-@ Phi 1/21/18 | RE | SERVE | /INJUK | ED-Knee | 9 | _ |
| Totals | | | | | | |
| | | | | | | |
| | 2018 | (Minne | sota) | | | |
| Game | No | `Yds | Avg | Long | TD | |
| W-SF 9/9 | 16 | 40 | 2.5 | 15 | 0 | |
| T-@ GB 9/16 | 10 | 38 | 3.8 | 9 | ŏ | |
| | | | | | | |
| L-Buf 9/23 | | | | ED-Ham | ~~ | |
| L-@ LAR 9/27 | 10 | 20 | 2.0 | 9 | 0 | |
| W-@ Phi 10/7 | IN | ACTIVE | /INJUR | ED-Ham | strina | |
| W-Ari 10/14 | | | | ED-Ham | | |
| W-@ NYJ 10/21 | | | | ED-Ham | | |
| L-NO 10/28 | | | | | | |
| | | | | ED-Ham | _0 | |
| W-Det 11/4 | 10 | 89 | 8.9 | 70 | 0 | |
| L-@ Chi 11/18 | 9 | 12 | 1.3 | 7 | 0 | |
| W-GB 11/25 | 10 | 29 | 2.9 | 9 | 0 | |
| L-@ NE 12/2 | 9 | 84 | 9.3 | 32 | 0 | |
| L-@ Sea12/10 | 13 | 55 | 4.2 | 13 | ŏ | |
| W-Mia 12/16 | 19 | 136 | 7.2 | 26 | 2 | |
| | | | | | 2 | |
| $VV_{-}(0) \cup PT \cup 2/23$ | 16 | | 4.6 | 18 | 0 | |
| W-@ Det 12/23 | | 73 | | | | |
| L-Chi 12/30 | 11 | 39 | 3.5 | 10 | 0 | _ |
| | | | | | 0 2 | - |
| L-Chi 12/30 | 11 133 | <u>39</u> 615 | 3.5 4.6 | 10 | | _ |
| L-Chi 12/30 Totals | 11 133 2019 | 39 | 3.5 4.6 | 10 70 | 2 | |
| L-Chi 12/30 Totals | 11 133 2019 No | 39 615 (Minne: Yds | 3.5 4.6 sota) Avg | 10 | 2 TD | |
| L-Chi 12/30 Totals | 11 133 2019 | 39 615 (Minne | 3.5 4.6 sota) Avg | 10 70 | 2 TD 2 | _ |
| L-Chi 12/30 Totals Game W-Atl 9/8 | 11 133 2019 No 21 | 39 615 (Minne Yds 111 | 3.5 4.6 sota) Avg 5.3 | 10 70 Long 22 | 2 TD 2 | |
| L-Chi 12/30 Totals Game W-Atl 9/8 L-@ GB 9/15 | 11 133 2019 No 21 20 | 39 615 (Minne: Yds 111 154 | 3.5 4.6 sota) Avg 5.3 7.7 | 10 70 Long 22 75t | 2 TD 2 1 | |
| L-Chi 12/30 Totals W-Atl 9/8 L-@ GB 9/15 W-Oak 9/22 | 11 133 2019 No 21 20 16 | 39 615 (Minne: Yds 111 154 110 | 3.5 4.6 sota) Avg 5.3 7.7 6.9 | 10 70 Long 22 75t 25 | 2 TD 2 1 1 | _ |
| L-Chi 12/30 Totals W-Atl 9/8 L-@ GB 9/15 W-Oak 9/22 L-@ Chi 9/29 | 11 133 2019 No 21 20 16 14 | 39 615 (Minne: Yds 111 154 110 35 | 3.5 4.6 sota) Avg 5.3 7.7 6.9 2.5 | 10 70 Long 22 75t 25 9 | 2 TD 2 1 1 1 | _ |
| L-Chi 12/30 Totals W-Atl 9/8 L-@ GB 9/15 W-Oak 9/22 L-@ Chi 9/29 W-@ NYG 10/6 | 11 133 2019 No 21 20 16 14 21 | 39 615 (Minne: Yds 111 154 110 35 132 | 3.5 4.6 sota) 5.3 7.7 6.9 2.5 6.3 | 10 70 22 75t 25 9 41 | 2 TD 2 1 1 1 0 | _ |
| L-Chi 12/30 Totals W-Atl 9/8 L-@ GB 9/15 W-Oak 9/22 L-@ Chi 9/29 W-@ NYG 10/6 W-Phi 10/13 | 11 133 2019 No 21 20 16 14 21 16 | 39 615 Yds 111 154 110 35 132 41 | 3.5 4.6 sota) 5.3 7.7 6.9 2.5 6.3 2.6 | 10 70 22 75t 25 9 41 14 | 2 TD 2 1 1 1 0 1 | _ |
| L-Chi 12/30 Totals W-Atl 9/8 L-@ GB 9/15 W-Oak 9/22 L-@ Chi 9/29 W-@ NYG 10/6 | 11 133 2019 No 21 20 16 14 21 16 25 | 39 615 (Minne: Yds 111 154 110 35 132 | 3.5 4.6 sota) 5.3 7.7 6.9 2.5 6.3 2.6 | 10 70 22 75t 25 9 41 | 2 TD 2 1 1 1 0 1 | _ |
| L-Chi 12/30 Totals W-Atl 9/8 L-@ GB 9/15 W-Oak 9/22 L-@ Chi 9/29 W-@ NYG 10/6 W-Phi 10/13 W-@ Det 10/20 | 11 133 2019 No 21 20 16 14 21 16 25 | 39 615 Yds 111 154 110 35 132 41 | 3.5 4.6 sota) 5.3 7.7 6.9 2.5 6.3 2.6 5.7 | 10 70 22 75t 25 9 41 14 | 2 TD 2 1 1 1 0 | _ |
| L-Chi 12/30 Totals W-Atl 9/8 L-@ GB 9/15 W-Oak 9/22 L-@ Chi 9/29 W-@ NYG 10/6 W-Phi 10/13 W-@ Det 10/20 W-Was 10/24 | 11 133 2019 No 21 20 16 14 21 16 25 23 | 39 615 (Minne: Yds 111 154 110 35 132 41 142 98 | 3.5 4.6 sota) 5.3 7.7 6.9 2.5 6.3 2.6 5.7 4.3 | 10 70 22 75t 25 9 41 14 23 11 | 2 TD 2 1 1 1 0 1 2 1 | _ |
| L-Chi 12/30 Totals Totals U-@ GB 9/15 W-Oak 9/22 L-@ Chi 9/29 W-@ NYG 10/6 W-Phi 10/13 W-@ Det 10/20 W-Was 10/24 L-@ KC 11/3 | 11 133 2019 No 21 20 16 14 21 16 25 23 21 | 39 615 (Minne: Yds 111 154 110 35 132 41 142 98 71 | 3.5 4.6 sota) 5.3 7.7 6.9 2.5 6.3 2.6 5.7 4.3 3.4 | 10 70 22 75t 25 9 41 14 23 11 12 | 2 TD 2 1 1 1 0 1 2 1 0 | _ |
| L-Chi 12/30 Totals W-Atl 9/8 L-@ GB 9/15 W-Oak 9/22 L-@ Chi 9/29 W-@ NYG 10/6 W-Phi 10/13 W-@ Det 10/20 W-Was 10/24 L-@ KC 11/3 W-@ Dal 11/10 | 11 133 2019 No 21 20 16 14 21 16 25 23 21 26 | 39 615 Yds 111 154 110 35 132 41 142 98 71 97 | 3.5 4.6 sota) 5.3 7.7 6.9 2.5 6.3 2.6 5.7 4.3 3.4 3.7 | 10 70 22 75t 25 9 41 14 23 11 12 23 | 2 TD 2 1 1 1 0 1 2 1 0 1 | |
| L-Chi 12/30 Totals Totals W-Atl 9/8 L-@ GB 9/15 W-Oak 9/22 L-@ Chi 9/29. W-@ NYG 10/6 W-Phi 10/13 W-@ Det 10/20 W-Was 10/24 L-@ KC 11/3 W-@ Dal 11/10 W-Den 11/17 | 11 133 2019 No 21 20 16 14 21 16 25 23 21 26 11 | 39 615 Yds 111 154 110 35 132 41 142 98 71 97 26 | 3.5 4.6 sota) 5.3 7.7 6.9 2.5 6.3 2.6 5.7 4.3 3.4 3.7 2.4 | 10 70 22 75t 25 9 41 14 23 11 12 23 5 | 2 TD 2 1 1 1 0 1 2 1 0 1 1 | _ |
| L-Chi 12/30 Totals Totals W-Atl 9/8 L-@ GB 9/15 W-Oak 9/22 L-@ Chi 9/29 W-@ NYG 10/6 W-Phi 10/13 W-@ Det 10/20 W-Was 10/24 L-@ KC 11/3 W-@ Dal 11/10 W-Den 11/17 L-@ Sea 12/2 | 11 133 2019 No 21 20 16 14 21 16 25 23 21 26 11 9 | 39 615 (Minne: Yds 111 154 110 35 132 41 142 98 71 97 26 29 | 3.5 4.6 5.3 7.7 6.9 2.5 6.3 2.6 5.7 4.3 3.4 3.7 2.4 3.2 | 10 70 22 75t 25 9 41 14 23 11 12 23 5 9 | 2 TD 2 1 1 1 0 1 2 1 0 1 1 1 1 | _ |
| L-Chi 12/30 Totals Totals U-@ GB 9/15 W-Oak 9/22 L-@ Chi 9/29 W-@ NYG 10/6 W-Phi 10/13 W-@ Det 10/20 W-Was 10/24 L-@ KC 11/3 W-@ Dal 11/10 W-Den 11/17 L-@ Sea 12/2 W-Det 12/8 | 11 133 2019 No 21 20 16 14 21 16 25 23 21 26 11 | 39 615 Yds 111 154 110 35 132 41 142 98 71 97 26 | 3.5 4.6 5.3 7.7 6.9 2.5 6.3 2.6 5.7 4.3 3.4 3.7 2.4 3.2 3.4 | 10 70 22 75t 25 9 41 14 23 11 12 23 5 | 2 TD 2 1 1 1 0 1 2 1 0 1 1 | _ |
| L-Chi 12/30 Totals Totals U-@ GB 9/15 W-Oak 9/22 L-@ Chi 9/29 W-@ NYG 10/6 W-Phi 10/13 W-@ Det 10/20 W-Was 10/24 L-@ KC 11/3 W-@ Dal 11/10 W-Den 11/17 L-@ Sea 12/2 W-Det 12/8 | 11 133 2019 No 21 20 16 14 21 16 25 23 21 26 11 9 | 39 615 (Minne: Yds 111 154 110 35 132 41 142 98 71 97 26 29 | 3.5 4.6 5.3 7.7 6.9 2.5 6.3 2.6 5.7 4.3 3.4 3.7 2.4 3.2 | 10 70 22 75t 25 9 41 14 23 11 12 23 5 9 | 2 TD 2 1 1 1 0 1 2 1 0 1 1 1 1 | |
| L-Chi 12/30 Totals Totals U-@ GB 9/15 W-Oak 9/22 L-@ Chi 9/29 W-@ NYG 10/6 W-Phi 10/13 W-@ Det 10/20 W-Was 10/24 L-@ KC 11/3 W-@ Dal 11/10 W-Den 11/17 W-Den 11/17 W-Den 12/2 W-@ LAC 12/15 | 11 133 2019 No 21 20 16 14 21 16 25 23 21 26 11 9 18 9 | 39 615 (Minne: Yds 111 154 110 35 132 41 142 98 71 98 71 97 26 29 62 27 | 3.5 4.6 5.3 7.7 6.9 2.5 6.3 2.6 5.7 4.3 3.4 3.7 2.4 3.2 3.4 3.0 | 10 70 22 75t 25 9 41 14 23 11 12 23 5 9 9 8 | 2 TD 2 1 1 1 0 1 2 1 0 1 1 1 0 1 0 1 1 0 0 1 1 0 0 0 0 | |
| L-Chi 12/30 Totals Totals W-Atl 9/8 L-@ GB 9/15 W-Oak 9/22 L-@ Chi 9/29 W-@ NYG 10/6 W-Phi 10/13 W-@ Det 10/20 W-Was 10/24 L-@ KC 11/3 W-@ Dal 11/10 W-Den 11/17 L-@ Sea 12/2 W-Det 12/8 W-@ LAC 12/15 L-GB 12/23 L-Chi 12/29 | 11 133 2019 No 21 20 16 14 21 20 16 14 21 23 21 26 11 9 18 9 18 9 10 10 10 10 10 10 10 10 10 10 | 39 615 Yds 111 154 110 35 132 41 142 98 71 97 26 29 62 27 4CTIVE/ | 3.5 4.6 5.3 7.7 6.9 2.5 6.3 2.6 5.7 4.3 3.4 3.7 2.4 3.2 3.4 3.0 INJURI | 10 70 22 75t 25 9 41 14 23 11 12 23 5 9 9 8 ED-Ches | 2 TD 2 1 1 1 0 1 2 1 0 1 1 1 1 0 t | |
| L-Chi 12/30 Totals Totals W-Atl 9/8 L-@ GB 9/15 W-Oak 9/22 L-@ Chi 9/29 W-@ NYG 10/6 W-Phi 10/13 W-@ Det 10/20 W-Was 10/24 L-@ KC 11/3 W-@ Dal 11/10 W-Den 11/17 L-@ Sea 12/2 W-Det 12/8 W-@ LAC 12/15 L-GB 12/23 L-Chi 12/29 | 11 133 2019 No 21 20 16 14 21 20 16 14 21 23 21 26 11 9 18 9 18 9 10 10 10 10 10 10 10 10 10 10 | 39 615 Yds 111 154 110 35 132 41 142 98 71 97 26 29 62 27 4CTIVE/ ACTIVE/ | 3.5 4.6 5.3 7.7 6.9 2.5 6.3 2.6 5.7 4.3 3.4 3.7 2.4 3.2 3.4 3.2 3.4 3.0 INJURI INJURI | 10 70 22 75t 25 9 41 14 23 11 12 23 5 9 9 8 ED-Ches ED-Ches | 2 TD 2 1 1 0 1 2 1 0 1 1 1 0 1 1 0 1 1 1 0 1 1 1 1 | |
| L-Chi 12/30 Totals Totals U-Q GB 9/15 W-Oak 9/22 L-@ Chi 9/29 W-Q NYG 10/6 W-Phi 10/13 W-@ Det 10/20 W-Was 10/24 W-Was 10/24 W-Q Dal 11/10 W-Den 11/17 L-@ Sea 12/2 W-Det 12/8 W-Q LAC 12/15 L-GB 12/23 | 11 133 2019 No 21 20 16 14 21 20 16 14 21 23 21 26 11 9 18 9 18 9 10 10 10 10 10 10 10 10 10 10 | 39 615 Yds 111 154 110 35 132 41 142 98 71 97 26 29 62 27 4CTIVE/ | 3.5 4.6 5.3 7.7 6.9 2.5 6.3 2.6 5.7 4.3 3.4 3.7 2.4 3.2 3.4 3.0 INJURI | 10 70 22 75t 25 9 41 14 23 11 12 23 5 9 9 8 ED-Ches | 2 TD 2 1 1 1 0 1 2 1 0 1 1 1 1 0 t | |
| L-Chi 12/30 Totals Totals W-Atl 9/8 L-@ GB 9/15 W-Oak 9/22 L-@ Chi 9/29 W-@ NYG 10/6 W-@ NYG 10/6 W-@ Det 10/20 W-Was 10/24 L-@ KC 11/3 W-@ Dat 11/10 W-Den 11/17 L-@ Sea 12/2 W-Det 12/8 W-@ LAC 12/15 L-GB 12/23 L-Chi 12/29 Totals | 11 133 2019 No 21 20 16 14 21 20 16 14 21 23 21 26 11 9 18 9 18 9 10 10 10 10 10 10 10 10 10 10 | 39 615 Yds 111 154 110 35 132 41 142 98 71 97 26 29 62 27 4CTIVE/ ACTIVE/ | 3.5 4.6 5.3 7.7 6.9 2.5 6.3 2.6 5.7 4.3 3.4 3.7 2.4 3.2 3.4 3.2 3.4 3.0 INJURI INJURI | 10 70 22 75t 25 9 41 14 23 11 12 23 5 9 9 8 ED-Ches ED-Ches | 2 TD 2 1 1 0 1 2 1 0 1 1 1 0 1 1 0 1 1 1 0 1 1 1 1 | |
| L-Chi 12/30 Totals Totals U-@ GB 9/15 W-Oak 9/22 L-@ Chi 9/29 W-@ NYG 10/6 W-@ NYG 10/6 W-@ Det 10/20 W-Was 10/24 L-@ KC 11/3 W-@ Dal 11/10 W-Den 11/17 W-@ Lal 12/2 W-Det 12/8 W-@ LAC 12/15 L-GB 12/23 L-Chi 12/29 Totals Plavoffs | 11 133 2019 No 21 20 16 25 23 21 16 25 23 21 16 25 23 21 16 25 23 21 20 16 14 25 23 21 20 20 20 20 20 20 20 20 20 20 | 39 615 (Minne: Yds 111 154 110 35 132 41 142 98 71 97 26 29 62 27 4 CTIVE/ ACTIVE/ 1,135 | 3.5 4.6 5.3 7.7 6.9 2.5 6.3 2.6 5.7 4.3 3.4 3.2 3.4 3.0 INJURI INJURI INJURI 4.5 | 10 70 22 75t 25 9 41 14 23 11 12 23 5 9 9 8 ED-Ches 75t | 2 TD 2 1 1 1 2 1 0 1 2 1 0 1 1 1 1 0 1 1 1 1 | |
| L-Chi 12/30 Totals Totals U-@ GB 9/15 W-Oak 9/22 L-@ Chi 9/29 W-@ NYG 10/6 W-Phi 10/13 W-@ Det 10/20 W-Was 10/24 L-@ KC 11/3 W-@ Dal 11/10 W-Den 11/17 L-@ Sea 12/2 W-Det 12/8 W-@ LAC 12/15 L-GB 12/23 L-Chi 12/29 Totals W-@ NO 1/5/20 | 11 133 2019 No 2 21 20 16 14 21 25 23 21 26 11 9 IN/ 2 2 1 2 1 2 1 2 1 2 1 2 1 2 1 2 1 2 1 2 1 2 1 1 1 1 1 1 1 1 | 39 615 (Minne: Yds 111 154 110 35 132 41 142 98 71 97 26 29 62 27 4CTIVE/ ACTIVE/ 1,135 | 3.5 4.6 5.3 5.3 7.7 6.9 2.5 6.3 2.6 5.7 4.3 3.4 3.7 2.4 3.4 3.0 INJURI INJURI 10,000 4.5 3.4 | 10 70 22 75t 25 9 41 14 23 11 12 23 5 9 9 8 ED-Ches 75t 22 | 2 TD 2 1 1 1 2 1 0 1 2 1 0 1 1 1 1 0 1 1 1 1 | |
| L-Chi 12/30 Totals Totals U-@ GB 9/15 W-Oak 9/22 L-@ Chi 9/29 W-@ NYG 10/6 W-Phi 10/13 W-@ Det 10/20 W-Was 10/24 L-@ KC 11/3 W-@ Dal 11/10 W-@ Dal 11/10 W-@ Dal 11/10 W-@ LAC 12/15 L-GB 12/23 L-Chi 12/29 Totals Playoffs W-@ NO 1/5/20 L-@ SF 1/11/20 | 11 133 2019 No 21 20 16 14 21 20 16 14 21 25 23 21 26 11 9 IN/ 9 IN/ 25 23 21 26 27 20 16 14 25 20 20 20 20 20 20 20 20 20 20 | 39 615 (Minne: Yds 111 154 110 35 132 41 142 98 71 97 26 29 62 27 4CTIVE/ ACTIVE/ 1,135 94 18 | 3.5 4.6 5.3 5.3 7.7 6.9 2.5 6.3 2.6 5.7 4.3 3.4 3.2 3.4 3.0 INJURI INJURI MJURI 10,0000 10,00000 10,00000000 | 10 70 22 75t 25 9 41 14 23 11 12 23 5 9 9 8 ED-Ches 75t 22 6 | 2 TD 2 1 1 1 2 1 0 1 2 1 0 1 1 1 1 0 1 1 1 1 | |
| L-Chi 12/30 Totals Totals U-@ GB 9/15 W-Oak 9/22 L-@ Chi 9/29 W-@ NYG 10/6 W-Phi 10/13 W-@ Det 10/20 W-Was 10/24 L-@ KC 11/3 W-@ Dal 11/10 W-Den 11/17 L-@ Sea 12/2 W-Det 12/8 W-@ LAC 12/15 L-GB 12/23 L-Chi 12/29 Totals W-@ NO 1/5/20 | 11 133 2019 No 2 21 20 16 14 21 25 23 21 26 11 9 IN/ 2 2 1 2 1 2 1 2 1 2 1 2 1 2 1 2 1 2 1 2 1 2 1 1 1 1 1 1 1 1 | 39 615 (Minne: Yds 111 154 110 35 132 41 142 98 71 97 26 29 62 27 4CTIVE/ ACTIVE/ 1,135 | 3.5 4.6 5.3 5.3 7.7 6.9 2.5 6.3 2.6 5.7 4.3 3.4 3.7 2.4 3.4 3.0 INJURI INJURI 10,000 4.5 3.4 | 10 70 22 75t 25 9 41 14 23 11 12 23 5 9 9 8 ED-Ches 75t 22 | 2 TD 2 1 1 1 2 1 0 1 2 1 0 1 1 1 1 0 1 1 1 1 | |
| L-Chi 12/30 Totals Totals U-@ GB 9/15 W-Oak 9/22 L-@ Chi 9/29 W-@ NYG 10/6 W-Phi 10/13 W-@ Det 10/20 W-Was 10/24 L-@ KC 11/3 W-@ Dal 11/10 W-@ Dal 11/10 W-@ Dal 11/10 W-@ LAC 12/15 L-GB 12/23 L-Chi 12/29 Totals Playoffs W-@ NO 1/5/20 L-@ SF 1/11/20 | 11 133 2019 No 21 20 16 25 23 21 20 16 25 23 21 20 16 25 23 21 20 16 25 23 21 20 16 25 23 20 16 25 20 20 16 20 20 16 20 20 20 20 20 20 20 20 20 20 | 39 615 (Minne: Yds 111 154 110 35 132 41 142 98 71 97 26 29 62 27 27 26 29 62 27 27 4 CTIVE/ ACTIVE/ 1,135 94 18 112 | 3.5 4.6 5.3 7.7 6.9 2.5 6.3 2.6 5.7 4.3 3.4 3.2 3.4 3.0 INJURI INJURI 4.5 3.4 2.0 3.0 | 10 70 22 75t 25 9 41 14 23 11 12 23 5 9 9 8 ED-Ches 75t 22 6 | 2 TD 2 1 1 1 2 1 0 1 2 1 0 1 1 1 1 0 1 1 1 1 | |
| L-Chi 12/30 Totals Totals W-Atl 9/8 L-@ GB 9/15 W-Oak 9/22 L-@ Chi 9/29 W-@ NYG 10/6 W-Whi 10/13 W-@ Det 10/20 W-Was 10/24 L-@ KC 11/3 W-@ Dat 11/10 W-@ Dat 11/17 L-@ Sea 12/2 W-Det 12/8 W-@ LAC 12/15 L-GB 12/23 L-Chi 12/29 Totals Playoffs W-@ NO 1/5/20 L-@ SF 1/11/20 Totals | 11 133 2019 No 21 20 16 25 23 21 26 16 25 23 21 26 16 25 23 21 20 16 25 23 21 20 16 25 23 21 20 20 20 20 20 20 20 20 20 20 | 39 615 (Minne: Yds 111 154 110 35 132 41 142 98 71 132 41 142 98 71 26 29 62 27 27 26 29 62 27 4 CTIVE/ ACTIVE/ 1,135 94 18 112 (Minne: 94 111 12 (Minne: 94 111 12 (Minne: 111 15 132 132 132 132 132 132 132 132 132 132 | 3.5 4.6 5.3 7.7 6.9 2.5 6.3 2.6 5.7 4.3 3.4 3.7 2.4 3.4 3.0 INJURI INJURI INJURI 10,0000 10,00000000 | 10 70 22 75t 25 9 41 14 23 11 12 23 5 9 9 8 ED-Ches 75t 22 6 | 2 TD 2 1 1 1 2 1 0 1 1 1 1 1 0 1 1 1 1 0 t 1 3 1 2 1 2 2 2 | _ |
| L-Chi 12/30 Totals Totals U-@ GB 9/15 W-Oak 9/22 L-@ Chi 9/29 W-@ NYG 10/6 W-@ NYG 10/6 W-@ Det 10/20 W-Was 10/24 L-@ KC 11/3 W-@ Dal 11/10 W-Den 11/17 W-Den 11/17 L-@ Sea 12/2 W-Det 12/8 W-@ LAC 12/15 L-GB 12/23 L-Chi 12/29 Totals W-@ NO 1/5/20 L-@ SE 1/11/20 Totals W-@ Sea 1/2/2 M-@ LAC 12/15 Completed to the second | 11 133 2019 No 21 20 16 14 21 25 23 21 25 23 21 26 11 9 9 1N/ 25 23 21 26 16 14 25 23 21 26 27 20 16 27 27 27 27 27 27 27 27 27 27 | 39 615 (Minne: Yds 111 154 110 35 132 41 142 98 71 97 26 29 62 27 27 26 29 62 27 27 4 CTIVE/ ACTIVE/ 1,135 94 18 112 | 3.5 4.6 5.3 7.7 6.9 2.5 6.3 2.6 5.7 4.3 3.4 3.7 2.4 3.4 3.0 INJURI INJURI INJURI 10,0000 10,00000000 | 10 70 22 75t 25 9 41 14 23 11 12 23 5 9 9 8 ED-Ches 75t 22 6 | 2 TD 2 1 1 1 2 1 0 1 2 1 0 1 1 1 1 1 0 1 1 2 1 1 0 1 2 1 1 1 2 1 1 1 2 1 1 1 2 1 1 1 1 | _ |
| L-Chi 12/30 Totals Totals U-@ GB 9/15 W-Oak 9/22 L-@ Chi 9/29 W-@ NYG 10/6 W-@ NYG 10/6 W-@ Det 10/20 W-Was 10/24 L-@ KC 11/3 W-@ Dal 11/10 W-Den 11/17 W-Den 11/17 L-@ Sea 12/2 W-Det 12/8 W-@ LAC 12/15 L-GB 12/23 L-Chi 12/29 Totals W-@ NO 1/5/20 L-@ SE 1/11/20 Totals W-@ Sea 1/2/2 M-@ LAC 12/15 Completed to the second | 11 133 2019 No 21 20 16 14 21 25 23 21 25 23 21 26 11 9 9 1N/ 25 23 21 26 16 14 25 23 21 26 27 20 16 27 27 27 27 27 27 27 27 27 27 | 39 615 (Minne: Yds 111 154 110 35 132 41 142 98 71 132 41 142 98 71 26 29 62 27 27 26 29 62 27 4 CTIVE/ ACTIVE/ 1,135 94 18 112 (Minne: 94 111 12 (Minne: 94 111 12 (Minne: 111 15 132 132 132 132 132 132 132 132 132 132 | 3.5 4.6 5.3 5.3 7.7 6.9 2.5 6.3 2.6 5.7 4.3 3.4 3.7 2.4 3.4 3.7 2.4 3.4 3.2 3.4 3.0 INJURI INJURI INJURI 10,0000 10,00000000 | 10 70 22 75t 25 9 41 14 23 11 12 23 5 9 9 8 ED-Ches 75t 22 6 6 22 | 2 TD 2 1 1 1 2 1 0 1 2 1 0 1 1 1 1 1 0 1 1 2 1 1 0 1 2 1 1 1 2 1 1 1 2 1 1 1 2 1 1 1 1 | |
| L-Chi 12/30 Totals Totals U-@ GB 9/15 W-Oak 9/22 L-@ Chi 9/29 W-@ NYG 10/6 W-@ NYG 10/6 W-@ Det 10/20 W-Was 10/24 L-@ KC 11/3 W-@ Det 10/24 L-@ KC 11/3 W-@ Dal 11/10 W-Den 11/17 L-@ Sea 12/2 W-Det 12/8 W-@ LAC 12/15 L-GB 12/23 L-Chi 12/29 Totals Playoffs W-@ NO 1/5/20 L-@ SF 1/11/20 Totals Came L-GB 9/13 | 11 133 2019 No 21 20 16 14 21 20 16 14 21 25 23 21 25 23 21 26 11 9 IN/ 25 23 21 26 16 14 25 23 21 26 27 27 27 27 27 27 27 27 27 27 | 39 615 (Minne: Yds 111 154 110 35 132 41 142 98 71 97 26 29 62 27 4CTIVE/ ACTIVE/ 1,135 94 18 112 (Minne: Yds 50 | 3.5 4.6 5.3 5.3 7.7 6.9 2.5 6.3 2.6 5.7 4.3 3.4 3.7 2.4 3.4 3.7 2.4 3.4 3.2 3.4 3.0 INJURI INJURI INJURI 10,0000 10,00000000 | 10 70 22 75t 25 9 41 14 23 11 12 23 5 9 9 8 ED-Ches 75t 22 6 22 22 Long 12 | 2 TD 2 1 1 1 0 1 2 1 0 1 1 1 1 0 1 1 1 1 0 1 1 1 1 | |
| L-Chi 12/30 Totals Totals W-Atl 9/8 L-@ GB 9/15 W-Oak 9/22 L-@ Chi 9/29 W-@ NYG 10/6 W-Phi 10/13 W-@ Det 10/20 W-Was 10/24 L-@ KC 11/3 W-@ Dal 11/10 W-Den 11/17 L-@ Sea 12/2 W-@ LAC 12/15 L-GB 12/23 L-GB 12/23 L-GB 12/23 L-Chi 12/29 Totals Playoffs W-@ NO 1/5/20 L-@ SE 1/11/20 Totals Bame L-GB 9/13 L-@ Ind 9/20 | 11 133 2019 No 21 20 16 14 21 20 16 14 21 25 23 21 26 11 9 IN/ 25 23 21 26 16 14 25 23 21 26 16 14 25 23 21 26 27 20 16 14 25 27 20 16 14 25 27 20 20 20 20 20 20 20 20 20 20 | 39 615 (Minne: Yds 111 154 110 35 132 41 142 98 71 97 26 29 62 27 4CTIVE/ ACTIVE/ ACTIVE/ 1,135 94 18 112 (Minne: Yds 50 63 | 3.5 4.6 5.3 5.3 7.7 6.9 2.5 6.3 2.6 5.7 4.3 3.4 3.7 2.4 3.4 3.2 3.4 3.0 INJURI INJURI INJURI 10,0000 10,00000000 | 10 70 70 22 75t 25 9 41 14 23 11 12 23 5 9 9 8 ED-Ches 75t 22 6 22 22 22 | 2 TD 2 1 1 1 0 1 1 1 0 1 1 1 0 1 1 1 0 1 1 1 0 1 1 1 0 1 2 1 0 1 1 1 0 1 2 1 1 1 0 1 2 1 1 1 0 1 2 1 1 1 0 1 2 1 1 1 0 1 2 1 1 1 0 1 2 1 1 1 0 1 2 1 1 1 0 1 2 1 1 1 0 1 2 1 1 1 0 1 1 1 1 0 1 1 1 1 1 0 1 1 1 1 1 0 1 1 1 1 1 1 1 1 1 1 1 1 1 | |
| L-Chi 12/30 Totals Totals W-Atl 9/8 L-@ GB 9/15 W-Oak 9/22 L-@ Chi 9/29 W-@ NYG 10/6 W-Phi 10/13 W-@ Det 10/20 W-Was 10/24 L-@ KC 11/3 W-@ Dal 11/10 W-Den 11/17 L-@ Sea 12/2 W-Det 12/8 W-@ LAC 12/15 L-GB 12/23 L-Chi 12/29 Totals Playoffs W-@ NO 1/5/20 L-@ SF 1/11/20 Totals Game L-GB 9/13 L-@ Ind 9/20 L-Ten 9/27 | 11 133 2019 No 21 20 16 25 23 21 20 16 25 23 21 20 16 25 23 21 20 16 25 23 21 20 16 25 23 21 20 16 25 23 21 20 16 25 23 21 20 16 25 23 21 20 16 25 23 21 20 16 25 23 21 20 16 25 23 21 20 16 25 23 21 26 14 25 23 21 26 11 27 20 16 25 23 21 20 16 25 23 21 20 17 20 20 20 20 20 20 20 20 20 20 | 39 615 (Minne: Yds 111 154 110 35 132 41 142 98 71 97 26 29 62 27 27 26 29 62 27 27 26 29 62 27 4 112 1135 112 (Minne: Yds 3132 41 142 98 71 142 98 71 142 97 26 29 62 27 27 37 26 29 62 27 37 37 37 37 37 37 37 37 37 37 37 37 37 | 3.5 4.6 5.3 7.7 6.9 2.5 6.3 2.6 5.7 4.3 3.4 3.7 2.4 3.2 3.4 3.0 NJURI 4.5 3.4 2.0 3.0 Sota) 4.2 4.5 8.2 | 10 70 22 75t 25 9 41 14 23 11 12 23 5 9 9 9 8 ED-Ches 75t 22 6 22 22 22 22 22 | 2 TD 2 1 1 1 0 1 2 1 0 1 1 1 0 1 1 1 0 1 1 1 0 1 2 1 1 1 0 1 2 1 1 1 0 1 2 1 1 1 0 1 2 1 1 1 0 1 2 1 1 1 0 1 2 1 1 1 0 1 2 1 1 1 0 1 2 1 1 1 0 1 2 1 1 1 0 1 2 1 0 1 1 1 1 0 1 2 1 0 1 1 1 1 1 0 1 2 1 1 1 1 1 1 1 1 1 1 1 1 1 | |
| L-Chi 12/30 Totals Totals W-Atl 9/8 L-@ GB 9/15 W-Oak 9/22 L-@ Chi 9/29 W-@ NYG 10/6 W-Phi 10/13 W-@ Det 10/20 W-Was 10/24 L-@ KC 11/3 W-@ Det 10/24 L-@ KC 11/3 W-@ Dat 11/17 L-@ Sea 12/2 W-Det 12/8 W-@ LAC 12/15 L-GB 12/23 L-Chi 12/29 Totals Playoffs W-@ NO 1/5/20 L-@ SF 1/11/20 Totals Game L-@ SP 1/13 L-@ Ind 9/20 L-Ten 9/27 W-@ Hou 10/4 | 11 133 2019 No 21 20 16 25 23 21 26 16 25 23 21 26 16 25 23 21 26 16 25 23 21 26 16 25 23 21 20 16 25 23 21 20 16 25 23 21 20 16 25 23 21 26 20 20 20 20 20 20 20 20 20 20 | 39 615 (Minne: Yds 111 154 110 35 132 41 142 98 71 132 41 142 98 71 26 29 62 27 27 26 29 62 27 4 112 (Minne: Yds 111 142 98 71 97 26 29 62 27 41 112 (Yds 132 41 142 98 71 132 41 142 98 71 132 41 142 98 71 26 29 62 27 8 27 8 41 11 142 98 71 26 29 62 27 8 41 11 142 98 71 26 29 62 27 8 41 11 142 98 71 26 29 62 27 8 41 11 142 97 26 29 62 27 41 11 142 97 26 29 62 27 41 11 12 27 41 11 12 27 41 11 12 27 62 27 62 27 41 11 12 27 62 27 62 27 62 27 11 11 12 26 29 62 27 11 11 12 26 29 62 27 11 11 12 26 29 62 27 11 11 26 29 62 27 11 11 26 29 62 27 11 11 26 29 62 27 11 11 26 29 62 27 11 11 26 29 62 27 11 11 20 41 11 20 62 27 11 11 20 62 27 11 11 20 62 27 11 11 20 62 27 11 11 20 62 27 11 11 20 62 27 11 11 20 62 27 11 11 20 62 27 11 11 20 62 27 11 11 20 11 20 11 20 11 20 11 20 11 20 11 20 11 20 11 20 11 20 11 20 11 20 11 11 20 11 20 11 20 11 11 20 11 11 20 11 11 20 11 11 2 11 11 2 11 11 2 11 11 2 11 11 2 11 11 | 3.5 4.6 5.3 7.7 6.9 2.5 6.3 2.6 5.7 4.3 3.4 3.0 INJURI INJURI INJURI 4.5 3.4 3.0 Sota) Avg 4.2 3.0 Sota) Avg 4.2 4.5 8.2 4.8 | 10 70 22 75t 25 9 41 14 23 11 12 23 5 9 9 9 8 ED-Ches 75t 22 6 22 22 6 22 22 16 39t 15 | 2 TD 2 1 1 1 0 1 2 1 0 1 1 1 0 1 1 1 0 1 1 1 0 1 2 1 1 1 0 1 2 1 1 1 0 1 2 1 1 1 0 1 2 1 1 1 0 1 2 1 1 1 0 1 2 1 1 1 0 1 2 1 1 1 0 1 2 1 1 1 0 1 2 1 1 1 0 1 2 1 0 1 1 1 1 0 1 2 1 0 1 1 1 1 1 0 1 2 1 1 1 1 1 1 1 1 1 1 1 1 1 | |
| L-Chi 12/30 Totals Totals -@ GB 9/15 W-Oak 9/22 L-@ Chi 9/29 W-@ NYG 10/6 W-Phi 10/13 W-@ Det 10/20 W-Was 10/24 L-@ KC 11/3 W-@ Dal 11/10 W-De 11/17 W-@ Dal 11/10 W-De 11/17 L-@ Sea 12/2 W-Det 12/8 W-@ LAC 12/15 L-GB 12/23 L-Chi 12/29 Totals Playoffs W-@ NO 1/5/20 L-@ SF 1/11/20 Totals -@ SF 1/11/20 Totals -@ Ind 9/20 L-Ten 9/27 W-@ Hou 10/4 L-@ Sea 10/11 -@ Sea 10/11 | 11 133 2019 No 221 20 16 225 23 21 26 25 23 21 26 16 25 23 21 26 16 25 23 21 26 16 25 23 21 26 27 20 16 25 23 21 26 27 20 16 25 23 21 26 27 27 20 27 20 27 20 27 20 27 20 27 20 27 20 27 27 27 27 27 27 27 27 27 27 | 39 615 (Minne: Yds 111 154 110 35 132 41 142 98 71 97 26 29 62 27 4 142 98 71 97 26 29 62 27 4 112 (Minne: 94 18 112 (Minne: 29 62 27 4 111 142 98 71 97 8 29 62 27 4 111 142 98 71 97 8 20 8 20 8 20 8 20 8 20 8 20 8 20 8 2 | 3.5 4.6 5.3 7.7 6.9 2.5 6.3 2.6 5.7 4.3 3.4 3.2 3.4 3.0 INJURI INJURI INJURI 10,000 10,000 10,0 | 10 70 70 22 75t 25 9 41 14 23 11 12 23 5 9 9 9 8 ED-Ches 75t 22 6 22 22 22 16 39t 15 10 | 2 TD 2 1 1 1 0 1 2 1 0 1 2 1 1 1 1 0 1 2 1 2 | |
| L-Chi 12/30 Totals Totals -@ GB 9/15 W-Qak 9/22 L-@ Chi 9/29 W-@ NYG 10/6 W-Phi 10/13 W-@ Det 10/20 W-Was 10/24 L-@ KC 11/3 W-@ Dal 11/10 W-Den 11/17 W-Den 11/17 W-Den 11/17 W-De 12/8 W-@ LAC 12/15 L-GB 12/23 L-Chi 12/29 Totals Playoffs W-@ NO 1/5/20 L-@ SE 1/11/20 Totals -@ SE 1/11/20 Totals -@ Game L-GB 9/13 L-@ Ind 9/20 L-Ten 9/27 W-@ Hou 10/4 L-@ Sea 10/11 L-@ Sea 10/11 L-Atl 10/18 | 11 133 2019 No 21 20 16 14 21 25 23 21 25 23 21 26 11 9 IN/ 25 23 21 26 16 14 25 23 21 26 16 14 25 23 21 26 27 27 28 9 INO 20 20 20 16 14 21 25 23 21 26 27 27 27 27 27 27 27 27 27 27 | 39 615 (Minne: Yds 111 154 110 35 132 41 142 98 71 97 26 29 62 27 4 CTIVE/ ACTIVE/ 1,135 94 18 112 (Minne: Yds 50 63 181 130 65 ACTIVE | 3.5 4.6 5.3 5.3 7.7 6.9 2.5 6.3 2.6 5.7 4.3 3.4 3.2 3.4 3.0 INJURI INJURI INJURI INJURI 10,00 3.0 5,00 8,00 3.0 5,00 3.0 5,00 3.0 5,00 3.0 5,00 3.0 5,00 5,00 5,00 5,00 5,00 5,00 5,00 5, | 10 70 70 22 75t 25 9 41 14 23 11 12 23 5 9 9 8 ED-Ches 75t 22 6 22 75t 22 6 22 75t 22 6 22 75t 22 6 22 75t 23 5 9 9 8 8 20 75t 23 75t 23 75 23 75 75 25 9 9 20 75 75 25 9 9 20 75 75 25 9 9 20 75 75 25 9 9 20 75 75 25 9 9 9 8 8 20 75 75 25 9 9 9 8 8 20 75 75 25 9 9 9 8 8 20 75 75 20 75 75 20 9 9 9 8 8 20 75 75 20 20 75 75 20 20 9 9 8 8 20 75 75 20 20 75 75 20 20 20 20 20 20 20 20 20 20 20 20 20 | 2 TD 2 1 1 1 0 1 2 1 0 1 2 1 1 1 2 0 2 TD 2 1 1 2 1 2 1 1 1 1 0 1 2 1 1 1 1 0 1 2 1 1 1 1 | |
| L-Chi 12/30 Totals Totals W-Atl 9/8 L-@ GB 9/15 W-Qak 9/22 L-@ Chi 9/29 W-@ NYG 10/6 W-Phi 10/13 W-@ Det 10/20 W-Was 10/24 L-@ KC 11/3 W-@ Dal 11/10 W-Den 11/17 L-@ Sea 12/2 W-@ LaC 12/15 L-GB 12/23 L-Chi 12/29 Totals Playoffs W-@ NO 1/5/20 L-GB 9/13 L-GB 9/13 L-GB 9/13 L-GB 9/13 L-GB 9/13 L-GB 9/13 L-GB 9/13 L-GB 9/13 L-GB 10/20 L-Ten 9/27 W-@ Hou 10/4 L-M 10/18 W-@ GB 11/1 W-@ GB 11/1 | 11 133 2019 No 21 20 16 14 21 25 23 21 26 11 9 IN/ 25 23 21 26 11 9 IN/ 25 23 21 26 16 14 25 23 21 26 10 8 9 INO 20 20 20 16 14 21 25 23 21 26 27 20 16 14 25 23 21 26 27 27 27 27 27 27 27 27 27 27 | 39 615 (Minne: Yds 111 154 110 35 132 41 142 98 71 97 26 29 62 27 4 CTIVE/ ACTIVE/ 1,135 94 18 112 (Minne: Yds 50 63 181 130 65 ACTIVE 163 | 3.5 4.6 5.3 5.3 7.7 6.9 2.5 6.3 2.6 5.7 4.3 3.4 3.7 2.4 3.4 3.7 2.4 3.4 3.7 2.4 3.4 3.0 INJURI INJURI INJURI 10,000 4.2 4.5 3.4 2.0 3.0 Sota) Avg 4.2 4.5 8.2 3.8 /INJURI 10,0000 10,0000 10,0000 10,0000 10,0000 10,0000 10,0000 10,0000 10,0000 10,0000 10,0000 10,0000 10,0000 10,0000 10,0000 10,0000 10,0000 10,00000 10,00000000 | 10 70 70 22 75t 25 9 41 14 23 11 12 23 5 9 9 8 ED-Ches 75t 22 6 22 22 22 10 22 10 ED-Groir 37 | 2 TD 2 1 1 1 0 1 2 1 0 1 2 1 1 1 2 0 2 TD 2 1 1 2 1 2 1 1 1 1 0 1 2 1 1 1 1 0 1 2 1 1 1 1 | - |
| L-Chi 12/30 Totals Totals Totals W-Atl 9/8 L-@ GB 9/15 W-Oak 9/22 L-@ Chi 9/29 W-@ NYG 10/6 W-Phi 10/13 W-@ Det 10/20 W-Was 10/24 L-@ KC 11/3 W-@ Dal 11/10 W-Den 11/17 L-@ Sea 12/2 W-@ LAC 12/15 L-GB 12/23 L-GB 12/24 M-@ CAC 12/15 L-GB 12/23 L-GB 12/24 M-@ CAC 12/15 Come L-GB 9/13 L-@ Ind 9/20 L-Ten 9/27 W-@ Hou 10/4 L-Atl 10/18 W-Det 11/8 | 11 133 2019 No 21 20 16 25 23 21 20 16 25 23 21 20 16 25 23 21 20 16 25 23 21 20 16 25 23 21 20 16 25 23 21 20 16 25 23 21 20 16 25 23 21 20 16 25 23 21 20 16 25 23 21 20 16 25 23 21 20 16 25 23 21 20 16 25 23 21 20 17 20 20 20 20 20 20 20 20 20 20 | 39 615 (Minne: Yds 111 154 110 35 132 41 142 98 71 97 26 29 62 29 62 27 CTIVE/ ACTIVE/ ACTIVE 1,135 94 18 112 (Minne: Yds 50 63 181 130 65 ACTIVE 163 206 | 3.5 4.6 5.3 7.7 6.9 2.5 6.3 2.6 5.7 4.3 3.4 3.7 2.4 3.2 3.4 3.0 INJURI 1NJURI 4.5 3.4 2.0 3.0 Sota) 4.2 4.5 8.2 8.5 8.2 8.5 8.5 8.5 8.5 8.5 8.5 8.5 8.5 8.5 8.5 | 10 70 70 22 75t 25 9 41 14 23 11 12 23 5 9 9 9 8 ED-Ches 75t 22 6 22 75t 22 75t 23 75t 23 75t 23 75t 12 16 39t 15 10 22 75t 27 75t 23 75 75 75 75 75 75 75 75 75 75 75 75 75 | 2 TD 2 1 1 1 0 1 2 1 0 1 1 1 0 1 1 1 0 1 1 1 0 1 1 2 1 0 1 1 2 1 0 1 2 1 0 1 2 1 0 1 2 1 0 1 2 1 0 1 2 1 0 1 2 1 0 1 2 1 0 1 2 1 0 1 2 1 0 1 2 1 0 1 2 1 0 1 2 1 0 1 2 1 0 1 1 1 0 1 2 1 0 1 1 1 1 0 1 2 1 0 1 1 1 1 0 1 2 1 1 1 1 0 1 2 1 1 1 1 0 1 2 1 1 1 1 0 2 1 1 1 1 1 0 1 2 1 1 1 2 1 1 2 1 2 1 1 2 1 2 1 2 1 2 1 2 1 2 1 2 1 2 1 2 1 1 2 1 2 1 1 2 1 2 1 1 2 1 1 2 1 1 2 1 2 1 2 1 2 1 2 1 3 2 1 3 2 1 1 2 1 3 2 1 1 2 1 3 2 1 1 2 1 3 2 1 1 2 1 3 2 1 1 2 1 1 2 1 3 2 1 3 2 1 1 2 1 3 2 1 1 2 1 3 2 1 3 2 1 1 2 1 3 2 1 1 2 1 1 2 1 1 3 2 1 1 3 2 1 1 3 2 1 1 3 2 1 1 1 1 1 1 1 1 1 1 1 1 1 | - |
| L-Chi 12/30 Totals Totals W-Atl 9/8 L-@ GB 9/15 W-Qak 9/22 L-@ Chi 9/29 W-@ NYG 10/6 W-Phi 10/13 W-@ Det 10/20 W-Was 10/24 L-@ KC 11/3 W-@ Dal 11/10 W-Den 11/17 L-@ Sea 12/2 W-@ LaC 12/15 L-GB 12/23 L-Chi 12/29 Totals Playoffs W-@ NO 1/5/20 L-GB 9/13 L-GB 9/13 L-GB 9/13 L-GB 9/13 L-GB 9/13 L-GB 9/13 L-GB 9/13 L-GB 9/13 L-GB 10/20 L-Ten 9/27 W-@ Hou 10/4 L-M 10/18 W-@ GB 11/1 W-@ GB 11/1 | 11 133 2019 No 21 20 16 14 21 25 23 21 26 11 9 IN/ 25 23 21 26 11 9 IN/ 25 23 21 26 16 14 25 23 21 26 10 8 9 INO 20 20 20 16 14 21 25 23 21 26 27 20 16 14 25 23 21 26 27 27 27 27 27 27 27 27 27 27 | 39 615 (Minne: Yds 111 154 110 35 132 41 142 98 71 97 26 29 62 27 4 CTIVE/ ACTIVE/ 1,135 94 18 112 (Minne: Yds 50 63 181 130 65 ACTIVE 163 | 3.5 4.6 5.3 5.3 7.7 6.9 2.5 6.3 2.6 5.7 4.3 3.4 3.7 2.4 3.4 3.7 2.4 3.4 3.7 2.4 3.4 3.0 INJURI INJURI INJURI 10,000 4.2 4.5 3.4 2.0 3.0 Sota) Avg 4.2 4.5 8.2 3.8 /INJURI 10,0000 10,0000 10,0000 10,0000 10,0000 10,0000 10,0000 10,0000 10,0000 10,0000 10,0000 10,0000 10,0000 10,0000 10,0000 10,0000 10,0000 10,00000 10,00000000 | 10 70 70 22 75t 25 9 41 14 23 11 12 23 5 9 9 8 ED-Ches 75t 22 6 22 22 22 10 22 10 ED-Groir 37 | 2 TD 2 1 1 1 0 1 2 1 0 1 2 1 1 1 2 0 2 TD 2 1 1 2 1 2 1 1 1 1 0 1 2 1 1 1 1 0 1 2 1 1 1 1 | - |

| | EIVING |
|--|---|
| 2017 (Minnesota) | 2020 (Minnesota), cont. |
| Game No Yds Avg Long TD W-NO 9/11 22 127 5.8 33 0 | Game No Yds Avg Long TD |
| W-NO 9/11 22 127 5.8 33 0 L-@ PIT 9/17 12 64 5.3 25 0 | W-Car 11/29 |
| W-TB 9/24 | L-@ TB 12/13 22 102 4.6 14 1 |
| L-Det 10/1 | L-Ĉhi 12/20 24 132 5.5 20 1 |
| W-@ Chi 10/9 RESERVE/INJURED-Knee W-GB 10/15 RESERVE/INJURED-Knee | L-@ NO 12/25 15 73 4.9 15t 1 W-@ Det 1/3/21 INACTIVE/PERSONAL |
| W-Bal 10/22 RESERVE/INJURED-Knee | Totals |
| W-@ Cle 10/29 RESERVE/INJURED-Knee | |
| W-@ Was 11/12 RESERVE/INJURED-Knee | 2021 (Minnesota) |
| W-LAR 11/19 RESERVE/INJURED-Knee W-@ Det 11/23 RESERVE/INJURED-Knee | Game No Yds Avg Long TD L-@ Cin 9/12 20 61 3.1 17 1 |
| W-@ Atl 12/3 RESERVE/INJURED-Knee | L-@ Ari 9/19 22 131 6.0 16 0 |
| L-@ Car 12/10 RESERVE/INJURED-Knee | W-Sea 9/26 INACTIVE/INJURED-Ankle |
| W-Cin 12/17 RESERVE/INJURED-Knee | L-Cle 10/3 |
| W-@ GB 12/23 RESERVE/INJURED-Knee W-Chi 12/31 RESERVE/INJURED-Knee | W-Det 10/10 INACTIVE/INJURED-Ankle W-@ Car 10/17 29 140 4.8 23 1 |
| Totals | L-Dal 10/31 |
| | L-@ Bal 11/7 17 110 6.5 66 0 |
| Playoffs W-NO 1/14/18 RESERVE/INJURED-Knee | W-@ LAC 11/14 24 94 3.96 12 1 |
| W-NO 1/14/18 RESERVE/INJURED-Knee L-@ Phi 1/21/18 RESERVE/INJURED-Knee | W-ĞB 11/21 |
| Totals | L-@ Det 12/5 INACTIVE/INJURED-Shoulder |
| | W-Pit 12/9 27 205 7.6 30 2 |
| 2018 (Minnesota) Game No Yds Avg Long TD | W-@ Chi 12/20 28 89 3.2 10 0 L-LAR 12/26 INACTIVE/INJURED-Covid |
| Game No Yds Avg Long TD W-SF 9/9 16 40 2.5 15 0 | L-LAR 12/26 INAC TVE/INJURED-COVID |
| T-@ GB 9/16 10 38 3.8 9 0 | W-Chi 1/9/22 14 79 5.6 29 0 |
| L-Buf 9/23 INACTIVE/INJURED-Hamstring | Totals 24 1,159 4.7 66 6 |
| L-@ LAR 9/27 10 20 2.0 9 0 W-@ Phi 10/7 INACTIVE/INJURED-Hamstring | 2022 (Minnesota) |
| W-Ari 10/14 INACTIVE/INJURED-Hamstring | Game No Yds Avg Long TD |
| W-@ NYJ 10/21 INACTIVE/INJURED-Hamstring | W-GB 9/11 20 90 4.5 16 0 |
| L-NO 10/28 INACTIVE/INJURED-Hamstring | L-@ Phi 9/19 6 17 2.8 6 0 |
| W-Det 11/4 10 89 8.9 70 0 L-@ Chi 11/18 9 12 1.3 7 0 | W-Det 9/25 |
| W-GB 11/25 | W-@ NO 10/2 20 76 3.8 14 0 W-Chi 10/9 18 94 5.2 15 2 W-@ Mia 10/16 13 77 5.9 53t 1 |
| L-@, NE 12/2 9 84 9.3 32 0 | |
| L-@ Sea12/10 13 55 4.2 13 0 | W-Āri 10/30 |
| W-Mia 12/16 19 136 7.2 26 2 W-@ Det 12/23 16 73 4.6 18 0 | W-@ Was 11/6 17 47 2.8 9 0 W-@ Buf 11/13 14 119 8.5 81t 1 |
| L-Chi 12/30 11 39 3.5 10 0 | L-Dal 11/20 11 72 6.5 17 0 |
| Totals 133 615 4.6 70 2 | W-NE 11/24 22 42 1.9 6 0 |
| 2010 (Minnesota) | W-NYJ 12/4 |
| 2019 (Minnesota) Game No Yds Avg Long TD | L-@ Det 12/11 15 23 1.5 5 1 W-Ind 12/17 17 95 5.6 40 0 |
| W-Atl 9/8 21 111 5.3 22 2 | W-NYG 12/24 14 64 4.6 18 0 |
| L-@ GB 9/15 20 154 7.7 75t 1 | L-@ GB 1/1/23 9 27 3.0 9 0 |
| W-Ōak 9/22 | W-@ Chi 1/8/23 11 37 3.4 15 0 |
| W-@ NYG 10/6 21 132 6.3 41 0 | Totals 264 1 173 4 4 81t 8 |
| | Totals |
| W-Pīhi 10/13 | Totals |
| W-Phi 10/13 | Totals 264 1,173 4.4 81t 8 |
| W-Phi 10/13 16 41 2.6 14 1 W-@ Det 10/20 25 142 5.7 23 2 W-Was 10/24 23 98 4.3 11 1 | Totals |
| W-Phi 10/13 16 41 2.6 14 1 W-@ Det 10/20 25 142 5.7 23 2 W-Was 10/24 23 98 4.3 11 1 L-@ KC 11/3 21 71 3.4 12 0 W-@ Dal 11/10 26 97 3.7 23 1 | Totals |
| W-Phi 10/13 16 41 2.6 14 1 W-@ Det 10/20 25 142 5.7 23 2 W-Was 10/24 23 98 4.3 11 1 L-@ KC 11/3 21 71 3.4 12 0 W-@ Dal 11/10 26 97 3.7 23 1 W-Den 11/17 11 26 2.4 5 1 | Totals |
| W-Phi 10/13 16 41 2.6 14 1 W-@ Det 10/20 25 142 5.7 23 2 W-Was 10/24 23 98 4.3 11 1 L-@ KC 11/3 21 71 3.4 12 0 W-@ Dal 11/10 26 97 3.7 23 1 W-Den 11/17 11 26 2.4 5 1 L-@ Sea 12/2 9 29 3.2 9 1 | Totals |
| W-Phi 10/13 16 41 2.6 14 1 W-@ Det 10/20 25 142 5.7 23 2 W-Was 10/24 23 98 4.3 11 1 L-@ KC 11/3 21 71 3.4 12 0 W-@ Dal 11/10 26 97 3.7 23 1 W-Den 11/17 11 26 2.4 5 1 L-@ Sea 12/2 9 29 3.2 9 1 W-Det 12/8 18 62 3.4 9 1 | Totals |
| W-Phi 10/13 16 41 2.6 14 1 W-@ Det 10/20 25 142 5.7 23 2 W-Was 10/24 23 98 4.3 11 1 L-@ KC 11/3 21 71 3.4 12 0 W-@ Dal 11/10 26 97 3.7 23 1 W-Den 11/17 11 26 2.4 5 1 L-@ Sea 12/2 9 29 3.2 9 1 W-Det 12/8 18 62 3.4 9 1 W-@ LAC 12/15 9 27 3.0 8 0 L-GB 12/23 INACTIVE/INJURED-Chest 10 10 10 | Totals |
| W-Phi 10/13 16 41 2.6 14 1 W-@ Det 10/20 25 142 5.7 23 2 W-Was 10/24 23 98 4.3 11 1 L-@ KC 11/3 21 71 3.4 12 0 W-@ Dal 11/10 26 97 3.7 23 1 W-Den 11/17 11 26 2.4 5 1 L-@ Sea 12/2 9 29 3.2 9 1 W-Det 12/8 18 62 3.4 9 1 W-@ LAC 12/15 9 27 3.0 8 0 L-GB 12/23 INACTIVE/INJURED-Chest L-Chi 12/29 L-Chi 12/29 L-Chest | Totals |
| W-Phi 10/13 16 41 2.6 14 1 W-@ Det 10/20 25 142 5.7 23 2 W-Was 10/24 23 98 4.3 11 1 L-@ KC 11/3 21 71 3.4 12 0 W-@ Dal 11/10 26 97 3.7 23 1 W-Den 11/17 11 26 2.4 5 1 L-@ Sea 12/2 9 29 3.2 9 1 W-Det 12/8 18 62 3.4 9 1 W-@ LAC 12/15 9 27 3.0 8 0 L-GB 12/23 INACTIVE/INJURED-Chest 10 10 10 | Totals |
| W-Phi 10/13 16 41 2.6 14 1 W-@ Det 10/20 25 142 5.7 23 2 W-Was 10/24 23 98 4.3 11 1 L-@ KC 11/3 21 71 3.4 12 0 W-@ Dal 11/10 26 97 3.7 23 1 U-Den 11/17 11 26 2.4 5 1 L-@ Sea 12/2 9 29 3.2 9 1 W-Det 12/8 18 62 3.4 9 1 W-@ LAC 12/15 9 27 3.0 8 0 L-GB 12/23 INACTIVE/INJURED-Chest L-Chi 12/29 INACTIVE/INJURED-Chest L-Chi 12/29 INACTIVE/INJURED-Chest 13 | Totals |
| W-Phi 10/13 16 41 2.6 14 1 W-@ Det 10/20 25 142 5.7 23 2 W-Was 10/24 23 98 4.3 11 1 L-@ KC 11/3 21 71 3.4 12 0 W-@ Dal 11/10 26 97 3.7 23 1 W-Den 11/17 11 26 2.4 5 1 L-@ Sea 12/2 9 29 3.2 9 1 W-Det 12/8 18 62 3.4 9 1 W-OE LAC 12/15 9 27 3.0 8 0 L-GB 12/23 INACTIVE/INJURED-Chest INACTIVE/INJURED-Chest Integes L-Chi 12/29 INACTIVE/INJURED-Chest 13 Playoffs 94 3.4 22 2 | Totals |
| W-Phi 10/13 | Totals |
| W-Phi 10/13 16 41 2.6 14 1 W-@ Det 10/20 25 142 5.7 23 2 W-Was 10/24 23 98 4.3 11 1 L-@ KC 11/3 21 71 3.4 12 0 W-@ Dal 11/10 26 97 3.7 23 1 W-Den 11/17 11 26 2.4 5 1 L-@ Sea 12/2 9 29 3.2 9 1 W-Det 12/8 18 62 3.4 9 1 W-OE LAC 12/15 9 27 3.0 8 0 L-GB 12/23 INACTIVE/INJURED-Chest INACTIVE/INJURED-Chest Integes L-Chi 12/29 INACTIVE/INJURED-Chest 13 Playoffs 94 3.4 22 2 | Totals |
| W-Phi 10/13 16 41 2.6 14 1 W-@ Det 10/20 | Totals |
| W-Phi 10/13 16 41 2.6 14 1 W-@ Det 10/20 | Totals 264 1,173 4.4 81t 8 Playoffs |
| W-Phi 10/13 16 41 2.6 14 1 W-@ Det 10/20 25 142 5.7 23 2 W-Was 10/24 23 98 4.3 11 1 L-@ KC 11/3 21 71 3.4 12 0 W-@ Dal 11/10 26 97 3.7 23 1 U-@ KC 11/3 11 26 97 3.7 23 1 W-Den 11/17 11 26 2.4 5 1 1 L-@ Sea 12/2 9 29 3.2 9 1 W-Det 12/8 18 62 3.4 9 1 W-@ LAC 12/15 9 27 3.0 8 0 L-GB 12/23 INACTIVE/INJURED-Chest L-Chi 12/29 INACTIVE/INJURED-Chest INACTIVE/INJURED-Chest 13 Playoffs Y-@ SE 1/11/20 9 18 2.0 6 0 Totals 37 112 3.0 22 2 2 2020 (Minnesota) No Yds Avg Long TD <td>Totals</td> | Totals |
| W-Phi 10/13 16 41 2.6 14 1 W-@ Det 10/20 25 142 5.7 23 2 W-Was 10/24 23 98 4.3 11 1 L-@ KC 11/3 | Totals |
| W-Phi 10/13 | Totals |
| W-Phi 10/13 | Totals |
| W-Phi 10/13 | Totals |
| W-Phi 10/13 16 41 2.6 14 1 W-@ Det 10/20 | Totals |
| W-Phi 10/13 | Totals |
| $\begin{array}{c ccccccccccccccccccccccccccccccccccc$ | Totals |



PRO: Midway through training camp in 2024, the Dallas Cowboys claimed cornerback Kemon Hall off waivers from San Francisco. Hall has played for five NFL teams since he entered the league in 2019. Playing primarily on special teams, Hall has recorded seven special teams stops, a fumble recovery and one defensive tackle. The most productive year of his career came in 2022 with the LA Chargers, when he played in 16 games and finished with six special teams tackles. Hall provides depth to a talented cornerback group in 2024 and looks to make an impact on special teams while competing for a roster spot throughout the remainder of camp.

TRANSACTION SUMMARY:

- 7/27/24: 2/13/24: 11/28/23: 3/22/23 Waived and claimed off waivers by Dallas (7/28).
- Signed a Futures contract with San Francisco.
- Signed to San Francisco's practice squad.
- Signed a one-year contract with the LA Chargers and released (8/23).
- 8/30/22: 9/3/21: 1/4/21: Released and signed to the LA Chargers practice squad (8/31).
- Waived and signed to the LA Chargers active roster (9/7)
 - Signed a Futures contract with Dallas, waived (5/5) and claimed off waivers by the LA Chargers (5/6).
- 9/6/20: 1/12/20: 9/1/19:
- Signed to New Orleans' practice squad, waived (9/19) and signed to Dallas' practice squad (12/23). Signed a Futures contract with Minnesota, waived (8/3), signed with New Orleans (8/25) and waived (9/5). Signed to the LA Chargers practice squad, waived (9/10) and signed to Minnesota's practice squad (12/31).
- 5/10/19: Signed with the LA Chargers as an undrafted free agent and waived (8/31).

2023 (LA Chargers/San Francisco):

 Went to training camp with the LA Chargers before being released in the middle of camp. Signed to San Francisco's practice squad midway through the season but saw no game action.

2022 (LA Chargers):

- Started the season on the Chargers practice squad before signing to the active roster in Week 14.
- Appeared in two games, posting one special teams tackle, before going on Reserve/Injured (hamstring). 2021 (LA Chargers):

- Played in 16 games, mainly on special teams, and finished with one tackle on defense along with six special teams tackles and a fumble recoverv
- Recorded a career-best two special teams stops against Las Vegas (10/4) and Cleveland (10/10).
- Against Denver (1/2/22), recovered a muffed punt that led to a Chargers touchdown on the ensuing offensive drive. 2020 (Minnesota/New Orleans/Dallas):
- Started training camp with the Minnesota Vikings before his release at the start of camp. Spent the rest of the season on the practice squads in New Orleans and Dallas.

2019 (LA Chargers/Minnesota):

Signed with the LA Chargers as an undrafted free agent and spent the season on the practice squads for the Chargers and Vikings.

COLLEGE:

- After starting his career at Itawamba Community College in Fulton, Miss., played two seasons at North Texas (2017-18) where he fin-ished with 120 tackles, two tackles for loss, six interceptions, 28 pass breakups and a forced fumble.
- As a senior, earned first-team All-Conference USA and tallied 48 tackles, five interceptions, two of which he brought back for touchdowns, and 14 pass breakups in 11 starts for the Mean Green.
- In 2017 as a junior, finished with 72 tackles, one for loss, an interception, a team-high eight pass breakups and a forced fumble while starting all 14 games.
- As a sophomore at Itawamba Community College, played nine games with two interceptions and 45 tackles. PERSONAL:

- · Four-year letterman at Calhoun City, Miss. High School, where he played cornerback, wide receiver and punter.
- Earned a degree in integrated studies from North Texas.

| | | | | | | HA | LL'S | NFL | <u>. TO</u> | TAL | S | | | | | | | | |
|--------------------|------|----|-----|----|----------------|-----------|------|-----|-------------|-----|-----|-------|-------|----|----|-----|-------|-----|----|
| | | | | | DEFENS Sks- | E Tkl/ | QB | | | | INT | ERCEP | TIONS | 5 | | FU | MBLES | REC | |
| | P-GS | ST | AT | TT | Yds | Ls | | PBU | FF | No | Yds | Avg | Lg | TD | No | Yds | Avg | Lg | TD |
| 2021 LA Chargers 1 | 16-0 | 1 | 0 — | 1 | 0.0(0) | 0(0) | 0 | 0 | 0 | 0 | 0 | 0.0 | Ō | 0 | 0 | 0 | 0.0 | 0 | 0 |
| 2022 LA Chargers | 2-0 | 0 | 0 — | 0 | 0.0(0) | 0(0) | 0 | 0 | 0 | 0 | 0 | 0.0 | 0 | 0 | 0 | 0 | 0.0 | 0 | 0 |
| Totals1 | 18-0 | 1 | 0 - | 1 | 0.0(0) | 0(0) | 0 | 0 | 0 | 0 | 0 | 0.0 | 0 | 0 | 0 | 0 | 0.0 | 0 | 0 |

ADDITIONAL STATISTICS

Special Teams Tackles - 2021 (1-0-1), 2022 (6-0-6). Totals: 7-0-7.



PRO: The Dallas Cowboys added versatile linebacker Darius Harris to their defensive core midway through training camp in 2024, bringing in a player with multiplicity and a Super Bowl pedigree. Harris signed with Kansas City as an undrafted free agent in 2019 and played in 33 career games with six starts for the Chiefs since entering the league. He has compiled 55 tackles, two tackles for loss, 1.5 sacks, two pass breakups and two fumble recoveries in his career, adding three special teams tackles. **TRANSACTION SUMMARY:**



8/6/24: 10/31/23: 8/1/23: 2/2/22: Signed with Dallas.

- Signed to Kansas City's active roster, released (12/16) and signed to Kansas City's practice squad (12/19).
- Signed with Las Vegas, released (8/16) and signed to Las Vegas' practice squad (10/24).
- Re-signed with Kansas City.
- 10/9/21: 9/30/20: Released and signed to Kansas City's practice squad (10/12).
- Signed to Kansas City's active roster.
- Reinstated, released (9/5) and signed to Kansas City's practice squad (9/6). 3/20:
 - Signed with Kansas City as an undrafted free agent and placed on Reserve/Did Not Report (8/31). 2023 (Las Vegas/Kansas City): ′4/19:

Signed with Las Vegas during training camp, released and then signed to Las Vegas' practice squad. Signed to Kansas City's active roster midway through the season and played in five games for the Chiefs, but did not record any stats.

2022 (Kansas City):

- Played in all 17 games with four starts, recording career-bests across the board with 41 tackles, two tackles for loss, 1.5 sacks, a fumble recovery and two special teams tackles.
- Started at Indianapolis (9/25) his first of four-consecutive starts and set a career high with 13 tackles and a tackle for loss.
- Started again against Las Vegas (10/10), registering 10 tackles and his first career sack.
- Had six tackles, a tackle for loss, a fumble recovery and a pass breakup against Buffalo (10/16).
- Tallied three special teams tackles in the postseason, including a special teams stop at Philadelphia (12/12/23) in Super Bowl LVII. 2021 (Kansas City):

- Saw action in seven games while fluctuating between the Chiefs practice squad and active roster, recording a special teams tackle.
 2020 (Kansas City):
- Played in four games, starting two, and finished with 14 tackles, a fumble recovery and a pass breakup. Made his NFL debut at Miami (12/13), but did not record any stats.
- Started his first career game against Átlanta (12/27), finishing with four tackles and a fumble recovery, then recorded his first double-digit tackle game in the regular season finale against the LA Chargers (1/3/1), tallying 10 takedowns.
- Played in all three postseason games but did not record any stats.

2019 (Kansas City):

Signed with Kansas City as an undrafted free agent and was placed on the Reserve/Did Not Report list following training camp, causing him to miss the entire season.

COLLEGE:

- Appeared in 53 games with 31 starts at Middle Tennessee State, recording 278 tackles, 11.5 sacks, 13 passes defensed, four forced fumbles, three fumble recoveries and one interception.
- Earned first-team All-C-USA honors as a senior in 2018, ranking second on the team with a career-best 96 tackles, including 11 tackles for loss, 5.0 sacks, five quarterback pressures and four pass breakups
- Played in all 13 games and had 10 starts to finish with 64 tackles fifth on the team and added 7.5 tackles for loss, 4.5 sacks, six breakups, a hurry and fumble return for a touchdown in 2017 as a junior.
- Appeared in all 13 games in 2016 and had seven starts, registering 74 tackles, eight tackles for loss and two fumble recoveries. Named to Conference USA All-Freshman team in 2015, tallying 44 tackles and an interception after redshirting in 2014.

PERSONAL:

Played guarterback and defensive back for Horn Lake, Miss., High School.

| | | | | | HAF | RRIS | ' NF | L TC | TAL | S | | | | | | | | |
|-----------------------|----|------|----|----------------|----------------|------|------|------|-----|------|--------|-------|----|----|-----|--------|-----|----|
| | | | | DEFENS Sks- | SE Tkl/ | QB | | | | INT | ERCEP | TIONS | ; | | FU | MBLES | REC | |
| Year Team GP-GS | ST | AT | TT | Yds | Ls | Prs | PBU | FF | No | Yds | Avg | Lg | TD | No | Yds | Avg | Lg | TD |
| 2019 Kansas City0-0 | | | | RESERVE/I | DNR | | | | | RESE | RVE/DN | IR | | | RE | SERVE/ | DNR | |
| 2020 Kansas City 4-2 | 11 | 3 – | 14 | 0.0(0) | 0(0) | 0 | 1 | 0 | 0 | 0 | 0.0 | 0 | 0 | 1 | 0 | 0.0 | 0 | 0 |
| 2021 Kansas City7-0 | 0 | 0 — | 0 | 0.0(0) | 0(0) | 0 | 0 | 0 | 0 | 0 | 0.0 | 0 | 0 | 0 | 0 | 0.0 | 0 | 0 |
| 2022 Kansas City 17-4 | 23 | 18 – | 41 | 1.5(-18) | 2(-4) | 2 | 1 | 0 | 0 | 0 | 0.0 | 0 | 0 | 1 | 0 | 0.0 | 0 | 0 |
| 2023 Kansas City 5-0 | 0 | 0 — | 0 | 0.0(0) | 0(0) | 0 | 0 | 0 | 0 | 0 | 0.0 | 0 | 0 | 0 | 0 | 0.0 | 0 | 0 |
| Totals33-6 | 34 | 21 – | 55 | 1.5(-18) | 2(-4) | 2 | 2 | 0 | 0 | 0 | 0.0 | 0 | 0 | 2 | 0 | 0.0 | 0 | 0 |
| Playoffs | | | | | | | | | | | | | | | | | | |
| 2020 Kansas City3-0 | 0 | 0 — | 0 | 0.0(0) | 0(0) | 0 | 0 | 0 | 0 | 0 | 0.0 | 0 | 0 | 0 | 0 | 0.0 | 0 | 0 |
| 2022 Kansas City3-0 | 1 | 1 – | 2 | 0.0(0) | $0(0) \\ 0(0)$ | 0 | 0 | 0 | 0 | 0 | 0.0 | 0 | 0 | 0 | 0 | 0.0 | 0 | 0 |
| 2023 Kansas City 1-0 | 0 | 0 — | 0 | 0.0(0) | 0(0) | 0 | 0 | 0 | 0 | 0 | 0.0 | 0 | 0 | 0 | 0 | 0.0 | 0 | 0 |
| Totals7-0 | 1 | 1 - | 2 | 0.0(0) | 0(0) | 0 | 0 | 0 | 0 | 0 | 0.0 | 0 | 0 | 0 | 0 | 0.0 | 0 | 0 |

ADDITIONAL STATISTICS

Special Teams Tackles - 2021 (1-0-1); 2022 (0-2-2). Totals: 1-2-3.

Playoffs - 2023 (3-0-3)



PRO: The Dallas Cowboys signed wide receiver Kelvin Harmon at the beginning of 2024 training camp. Harmon was originally drafted in the sixth round (206th overall) by Washington in the 2019 NFL Draft. After a productive rookie season where he appeared in 16 games and played valuable snaps on both offense and special teams, Harmon suffered an ACL tear prior to the 2020 season and was placed on the Reserve/Non-Football Injury list for the rest of the year. His last NFL action was in 2022 training camp with Washington, and he joins Dallas in 2024 with a chance to compete for a roster spot in a talented wide receivers room. TRANSACTION SUMMARY:

- /28/24: /10/22: Signed with Dallas as a free agent.
- Signed a Futures contract with Washington and waived (8/23).
 - Signed to Washington's practice squad, waived (10/19) and re-signed to Washington's practice squad (10/20).
 - Reinstated from Reserve/NFI and waived (8/15).
- 9/29/21: 2/10/21: 9/5/20: Placed on Reserve/NFI (knee)
- 4⁄/2⁄7/19: Drafted in the sixth round (206th overall) by Washington.

2022 (Washington):

Signed a Futures contract with Washington and was waived during the second cutdown date at training camp.

2021 (Washington):

Began training camp with Washington before being released at the first cutdown date. Spent the rest of the season on Washington's practice squad.

2020 (Washington):

Suffered a torn ACL injury while training in June and was placed on Reserve/Non-Football Injury at the start of training camp, where he remained for the season.

2019 (Washington):

- As a rookie, appeared in 16 games and tallied 30 receptions for 365 yards while also contributing on special teams.
 - Made his NFL debut at Philadelphia (9/8), catching two passes for 31 yards.
- Had a career day against the N.Y. Jets (11/17), posting 53 receiving yards on a career-best five catches.
- Tallied a career-high 86 receiving yards on seven catches against the N.Y. Giants (12/22). COLLEGE:

- Played three seasons at NC State (2016-18), where he appeared in 38 games and totaled 177 receptions for 2,665 yards and 16 touchdowns
- Posted back-to-back seasons (2017-18) with 1,000 receiving yards.
- As a junior in 2018, recorded 81 receptions for 1,186 yards and seven touchdowns, earning first-team All-ACC honors and was named a Biletnikoff Award candidate.
- In 2017 as a sophomore, once again named a Biletnikoff Award candidate after amassing 1,017 receiving yards on 69 receptions with four touchdowns in 13 games played. Became the first NC State receiver to eclipse 1,000 receiving yards since 2003.
- As a true freshman, led the team in touchdown receptions (five) and was named to the Athlon Sports All-ACC Freshman squad.

PERSONAL:

- Attended Palmyra, N.J., High School, where he played both wide receiver and safety. In his career, collected 2,764 receiving vards on 165 receptions with 36 touchdowns.
- During his senior year, led the state of New Jersey with 1,111 receiving yards on 66 receptions and 14 touchdowns. Also tallied 38 tackles, 2.0 sacks and an interception at safety.
- Majored in parks, recreation and tourism management at NC State.
- Originally born in Liberia, came to the United States when he was four years old.

| | | | | HARN | ION'S NF | L TOTA | LS | | | | |
|-----------------|-------|----|-----|-------------|----------|--------|----|------|--------------|------|----|
| | | 1 | | RECEIVI | NG | | 1 | | RUSHING | | |
| Year Team | GP-GS | No | Yds | Avg | Long | TD | No | Yds | Avg | Long | TD |
| 2019 Washington | | 30 | 365 | 12.2 | 30 | 0 | 0 | 0 | 0.0 | õ | 0 |
| 2020 Washington | 0-0 | | F | RESERVE/NFI | -Knee | | | RESE | RVE/NFI-Knee | | |
| 2021 Washington | 0-0 | | F | PRACTICE SQ | UAD | | | PRAC | TICE SQUAD | | |
| Totals | 16-8 | 30 | 365 | 12.2 | 30 | 0 | 0 | 0 | 0.0 | 0 | 0 |



PRO: The Dallas Cowboys were looking to add depth to the defensive line when they signed Phil Hoskins to the practice squad prior to the 2024 season. Hoskins, originally drafted in the seventh round (232nd overall) by Carolina in the 2021 NFL Draft, has played in 13 career games. He comes to the Cowboys in 2024 looking to contribute as a depth piece at defensive tackle while contributing on special teams. TRANSACTION SUMMARY:

- Signed to Dallas' practice squad.
- /29/24: /27/24: /29/23: /24/23: Released by Arizona.
- Released by Kansas City and signed to Arizona's practice squad (10/3).
- Signed with Kansas City.
- Signed to Kansas City's practice squad.
- 1/12/23: 10/22/22: Released by Carolina and signed to Carolina's practice squad (10/25).
 - Drafted in the seventh round (232nd overall) by Carolina. 2023 (Kansas City/Arizona): /13/21:

- Signed to Kansas City's practice squad in the postseason, later signing with Kansas City as a free agent in the spring.
- Signed to Arizona's practice squad on midway through the season, where he remained for the rest of the season.
 - Saw action in five games and tallied eight tackles for the Cardinals.

2022 (Carolina):

Signed to Carolina's practice squad midway through the year and he saw action in five games, accumulating two tackles on the season. 2021 (Carolina):

- As a rookie, appeared in three games and tallied four tackles and 1.0 sack. Made his NFL debut at Miami (11/28), totaling two tackles and 1.0 sack
 - COLLEGE:
- Played three seasons at Kentucky (2017-20), where he appeared in 31 games and totaled 52 tackles, 25 solo tackles, 7.5 tackles for loss, 4.0 sacks, one forced fumble and one interception with the Wildcats.
- Started all 11 games as a redshirt senior, tallying 30 tackles, four tackles for loss, 1.0 sack and his first career interception.
- Missed the 2019 season due to injury.
- Played all 13 games as junior, totaling 20 tackles, 3.5 tackles for loss, one forced fumble and 3.0 sacks.
- Signed with Kentucky in 2017, playing in seven games and tallying two tackles in his first season for the Wildcats.
- Started his collegiate career at Highland Community College in Highland, Kan., accumulating 25 tackles, eight tackles for loss and 4.0 sacks as a freshman in 2016.

PERSONAL:

- Played at Whitmer High School in Toledo, Ohio, tallying 63 tackles, 8.0 sacks and two forced fumbles in 2014. Named Three Rivers Athletic Conference (TRAC) All-Conference honorable mention as a senior in 2014.
- Majored in community, leadership and development at Kentucky.

| | | | | | Н | OSK | INS | 'NFL | _ ТС | DTAI | _S | | | | | | | | |
|---------------|-------|----|-----|----|-----------------|------|-----|------|------|------|-----|-------|-------|----|----|-----|-------|-----|----|
| | | | | | DEFENSE Sks- | Tkl/ | QB | | | | INT | ERCEP | TIONS | 5 | | FU | MBLES | REC | |
| Year Team | GP-GS | ST | AT | TT | Yds | Ls | Prs | PBU | FF | No | Yds | Avg | Lg | TD | No | Yds | Avg | Lg | TD |
| 2021 Carolina | 3-0 | 3 | 1 – | 4 | 1.0(-8) | 0(0) | 1 | 0 | 0 | 0 | 0 | 0.0 | Ő | 0 | 0 | 0 | 0.0 | 0 | 0 |
| 2022 Carolina | 5-0 | 1 | 1 – | 2 | 0.0(0) | 0(0) | 0 | 0 | 0 | 0 | 0 | 0.0 | 0 | 0 | 0 | 0 | 0.0 | 0 | 0 |
| 2023 Arizona | 5-1 | 2 | 6 — | 8 | 0.0(0) | 0(0) | 0 | 0 | 0 | 0 | 0 | 0.0 | 0 | 0 | 0 | 0 | 0.0 | 0 | 0 |
| Totals | 13-1 | 6 | 8 - | 14 | 1.0(-8) | 0(0) | 1 | 0 | 0 | 0 | 0 | 0.0 | 0 | 0 | 0 | 0 | 0.0 | 0 | 0 |



PRO: The Dallas Cowboys were looking to strengthen the defensive line when they signed 15-year NFL veteran Linval Joseph at the conclusion of training camp. Joseph, a former 2010 NFL Draft second round pick (46th overall), joins the Cowboys after spending the 2023 season with Buffalo where he appeared in seven games, notching seven tackles, 1.0 sacks, one quarterback pressure and one tackle for loss. Throughout his time in the NFL, Joseph has played for five different teams where he collected a Super Bowl title (XLVI) as well as two Pro Bowl selections. He has played in 186 games with 170 starts to accumulate 816 tackles, 26.5 sacks, six passes defended, 181 quarterback pressures, 57 tackles for loss, eight forced fumbles and six fumble recoveries.

8/27/24: Signed with Dallas.

TRANSACTION SUMMARY:

- 11/2/23: 11/16/22: Signed a one-year contract with Buffalo.
- Signed a one-year deal with Philadelphia.
- 3/13/20: Released by Minnesota and signed a two year contract with the LA Chargers (3/18).
- 8/5/17: 3/12/14: Signed a four-year extension with Minnesota.
- Signed a five-year contract with Minnesota.
- Drafted by the New York Giants in the second round (46th overall). 2024 (Dallas): /31/10:
- Signed with the Cowboys at the conclusion of training camp

2023 (Buffalo):

- Signed a one year deal with Buffalo in Week 9 of the regular season where he appeared in seven games, notching 12 tackles, 1.0 sacks, one quarterback pressure and a tackle for loss.
- Appeared in his first game a Bill at Cincinnati (11/5), three days after signing to the roster, and registered two tackles.
- Posted three tackles and a quarterback pressure at LA Chargers (12/23). 2022 (Philadelphia):

- Signed a one year deal with Philadelphia in Week 11 of the regular season.
- Started in all eight of the final games as an Eagle where he tallied 20 tackles, 0.5 sacks and one quarterback pressure.
- Appeared in his first game four days after joining Philadelphia, where he registered four tackles, 0.5 sack and a quarterback pressure at Indiana (11/20).
- Posted five tackles, a season high, at Dallas (12/24).

2021 (LA Chargers):

- Accumulated 12 starts in 14 games in his final season in Los Angeles where he tallied 57 tackles, 1.0 sacks, two quarterback pressures and three tackles for loss.
- Registered eight tackles, his second-highest of the season, at Kansas City (9/26).
- Tallied four tackles, 1.0 sacks for ten yards, a quarterback pressure and one tackle for loss at Baltimore (10/17).
- Recorded a season-high nine tackles at Philadelphia (11/7

- Quickly became a defensive leader and force in the interior of the Bolts' defensive front where he started all 16 games to total 62 tackles (his most since 2017), two quarterback pressures and three tackles for loss.
- Led all Chargers defensive linemen with his 62 tackles to help bolster the Bolts' defense to finish top-10 in total defense.
- Recorded five tackles while knocking down Tom Brady for his first QB hit of the season at Tampa Bay (10/4).
- Played in his 150th career game where he recorded four tackles at Miami (11/15). Tallied a season-high seven tackles against New England (12/6) and matching that mark three weeks later against Denver (12/27).

- **2019 (Minnesota):** Registered 44 tackles, 3.0 sacks, six tackles for loss and a forced fumble in the 13 games he played in his final season as a Viking.
 - Posted four tackles, two tackles for loss, and an eight yard sack against Atlanta (9/8).
- Recorded his second sack in as many weeks while finishing with six tackles and two tackles for loss at Green Bay (9/15). Tallied three tackles and his third sack of the season against Washington (10/24).

2018 (Minnesota):

- Started all 15 games that he appeared in to finish the season with 77 tackles, five tackles for loss, 1.0 sacks, one forced fumble, one fumble recovery and a touchdown.
- Recorded seven tackles and a crucial forced fumble on a goal-line stand against San Francisco (9/9).
- Scored his first career touchdown when he recovered a Carson Wentz fumble and returned it for 64 yards to score against Philadelphia (10/7) while also registering five tackles, his first sack of the season and a quarterback pressure. Joseph's touchdown was the third-longest fumble recovery touchdown by a defensive line in Vikings history
- In his 125th career game, led the team with 10 tackles at Seattle (12/10) which topped a season high set the week before.
- 2017 (Minnesota): Set a career high with 58 solo tackles while starting all 16 games for the number one ranked scoring and yardage defense in the NFL while also earning his second Pro Bowl nod.
- Posted three tackles and two quarterback pressures against Tampa (9/24) in his 100th career game.
- Led the team with 11 tackles and notched his first sack of the season along with a quarterback pressure against Detroit (10/1).
- Started his 100th career NFL game while posting four tackles against the LA Rams (11/19)
- Tallied a team high 10 tackles and 1.0 sacks, a tackle for loss and two guarterback pressures at Carolina (12/10).
- Led the defensive line with nine tackles, four quarterback pressures and one tackle for loss against New Orleans in the Divisional Round Playoff win (1/14/18).

2016 (Minnesota):

- Earned his first career Pro Bowl bid and became the first Vikings defensive tackle to record 100 tackles in a season since Henry Thomas (100) in 1991.
- Accumulated 100 tackles, seven tackles for loss, 4.0 sacks, 36 quarterback pressures and three forced fumbles for the NFL's thirdranked defense (314.9 yards-per-game).
- Notched eight tackles, 1.0 sack, a career-high tying three tackles for loss and five quarterback pressures against Green Bay (9/18).

Linval Joseph, cont.

- Registered five tackles, one quarterback pressure and a blocked field goal at Jacksonville (12/11).
- Totaled a career-high 15 tackles against Indianapolis (12/18).
- Recorded seven tackles, one tackle for loss, 1.0 sacks, two quarterback pressures and one forced fumble that was returned 20 yards for a touchdown by teammate, Everson Griffen against Chicago (1/1/17). 2015 (Minnesota):
- Played a big role a Minnesota defense ranked fifth amongst NFL scoring defenses that allowed 18.9 points per-game and ranked 13th in total defense.
- Notched 12 starts in 12 games to tally 71 tackles, 0.5 sack, two passes defended, eight tackles for loss, 26 quarterback pressures and one forced fumble.
- Named NFC Defensive Player of the Week for his performance against St. Louis (11/8) for the first time in his career. Collected a pair of nine tackle games at Oakland (11/15) and against Green Bay (11/22). 2014 (Minnesota):

- Started all 16 games in his first season as a Viking where he finished second along the defensive line with 73 tackles while also tallying ٠ 3.0 sacks, one pass breakup, seven tackles for loss and 27 quarterback pressures. In his Vikings debut against St. Louis (9/7), he posted sic tackles, 1.0 sacks and four quarterback pressures.
- Helped Minnesota's defense become the most improved in 2014, allowing 7.1 fewer offensive points per game than in 2013.

2013 (NY Giants):

- Started 15 games in his final season as a Giant where he tallied 75 tackles, 3.0 sacks, one forced fumble and a fumble recovery.
- Notched a career-high 10 tackies at Oaroning (2.2.)
 Posted seven tackles and 1.0 sacks against Seattle (12/15).
 2012 (NY Giants):

- Started all 16 games to finish fifth on the team with 72 tackles as well as gaining 4.0 sacks, one forced fumble and two fumble recoveries.
- Posted a career best 2.0 sacks at Dallas (10/28).

2011 (NY Giants):

- Transitioned into a starting role in season two, clocking 15 starts across 16 games to accumulate 49 tackles, 2.0 sacks and thre pass breakups.
- Claimed first career seack against Miami (10/30).
- Notched a career high nine tackles against Green Bay (12/4).
- Opened all four playoff games in route to the Super Bowl XLVI title where he tallied three tackles in each of the first three contests. 2010 (NY Giants): ٠
- Saw action in six games as a rookie, making his NFL debut against Chicago (10/3).
- Had a season-best five stops at Green Bay (12/26).

COLLEGE:

IOCEDU'S NEL TOTAL S

- Started 27 of his 41 career games at ECU, opening nine at nose tackles and 18 at defensive end.
- Earned First-Team All-Conference USA as a senior and Honorable Mention All-Conference USA as a junior.

PERSONAL:

- Twice named Class AAA All-State and lettered four times in football.
- Earned state title in weightlifting as a junior.
- Competed in shot put and discus as a team advanced to state meet.
- Holds the school record in the shot put and discus.
- Born in the U.S. Virgin Islands and moved with his family to Florida when he was 10 years old.
- · He has two daughters, Elani and Lilah.

| | | JOSEPH'S NFL T | UTALS | |
|---|---|---|--|---|
| | DEFENS | | INTERCEPTIONS | FUMBLES REC |
| Year Team GP-GS 2010 NY Giants 6-0 2011 NY Giants 16-15 2012 NY Giants 16-16 2013 NY Giants 15-15 2014 Minnesota 16-16 2015 Minnesota 16-16 2017 Minnesota 16-16 2017 Minnesota 16-16 2018 Minnesota 15-15 2019 Minnesota 13-13 2020 LA Chargers 16-16 2021 LA Chargers 14-12 2022 Philadelphia 8-8 | $\begin{array}{c ccccccccccccccccccccccccccccccccccc$ | Tkl/ QB Ls Prs PBU FF $1()$ 0 0 0 $4()$ 5 4 0 $5()$ 7 0 1 $8()$ 27 1 0 $7()$ 26 1 1 $5()$ 36 0 3 $5()$ 38 0 0 $4()$ 22 0 1 $6()$ 6 0 1 $3()$ 2 0 0 $3()$ 2 0 0 $3()$ 2 0 0 $3()$ 2 0 0 $0(0)$ 1 0 0 | No Yds Avg Lg TD 0 0 0.0 0 0 0 0 0.0 0 0 0 0 0.0 0 0 0 0 0.0 0 0 0 0 0.0 0 0 0 0 0.0 0 0 0 0 0.0 0 0 0 0 0.0 0 0 0 0 0.0 0 0 0 0 0.0 0 0 0 0 0.0 0 0 0 0 0.0 0 0 0 0 0.0 0 0 0 0 0.0 0 0 | No Yds Avg Lg TD 0 0 0.0 0 0 0 0 0.0 0 0 0 0 0.0 0 0 0 0 0.0 0 0 2 16 8.0 16 0 1 0 0.0 0 0 0 0 0.0 0 0 0 0 0.0 0 0 1 0 0.0 0 0 1 0 0.0 0 0 1 0 0.0 0 0 1 64 64.0 64 0 0 0 0.0 0 0 0 0 0.0 0 0 |
| 2023 Buffalo 7-0 | 7 5 – 12 1.0(3.0) | 1() 1 0 0 | 0 0 0.0 0 0 0 0 0.0 0 0 | 0 0 0.0 0 0 5 80 16.0 64 0 |
| Totals 186-170 Playoffs 2011 NY Giants 4-4 2015 Minnesota 1-1 2017 Minnesota 2-2 2019 Minnesota 2-2 2022 Philadelphia 3-3 2023 Buffalo 2-0 Totals 14-12 | 476 340 - 816 26.5(-184.0) 5 5 - 10 0.0(0) 2 1 - 3 0.0(0) 6 3 - 9 0.0(0) 5 5 - 10 0.0(0) 0 1 - 1 0.0(0) 0 3 - 3 0.0(0) 18 18 - 36 0.0(0) | 57() 181 6 8 0(0) 2 1 0 0(0) 0 0 0 2(3) 1 0 0 0(0) 0 0 0 0(0) 0 0 0 0(0) 0 0 0 0(0) 0 0 0 0(0) 0 0 0 2(3) 3 1 0 | 0 0 0.0 0 0 0 0 0.0 0 0 0 0 0.0 0 0 0 0 0.0 0 0 0 0 0.0 0 0 0 0 0.0 0 0 0 0 0.0 0 0 0 0 0.0 0 0 0 0 0.0 0 0 0 0 0.0 0 0 | 5 80 16.0 64 0 0 0 0.0 0 0 0 0 0.0 0 0 0 0 0.0 0 0 0 0 0.0 0 0 0 0 0.0 0 0 1 0 0.0 0 0 1 0 0.0 0 0 |



PRO: The Dallas Cowboys signed Carl Lawson toward the end of training camp, adding a veteran pass rusher who has 119 tackles and 27.0 career sacks. Lawson burst onto the scene as a rookie after the Cincinati Bengals selected him in the fourth round (116th overall) of the 2017 NFL Draft. While playing under then Bengals Defensive Coordinator Paul Guenther, Lawson led all NFL rookies with 8.5 sacks. After four total years at Cincinnati, Lawson signed a three-year contract with the N.Y. Jets as an unrestricted free agent, where injuries limited playing time in two of the three seasons he resided in New York. In every season in which Lawson has played at least eight games, he has recorded 5.0-or-more sacks, and he will add talent and experience to a young Cowboys edge group in 2024. TRANSACTION SUMMARY:

- 8/15/24: Signed with Dallas
 - Placed on Reserve/Injured with an Achilles' tendon injury.
- 8/19/21: 3/17/21: Signed a three-year contract with the N.Y. Jets through 2023.
- 11/5/18:
- Placed on Reserve/Injured with a Knee injury. Drafted in the fourth round (116th overall) by Cincinnati. 2023 (N.Y. Jets): 5/7/17:

- After missing most of the preseason and training camp due to a back injury, played in six games and was inactive for the other 11 contests.
- Tallied five tackles in his final season with the N.Y. Jets.

2022 (N.Y. Jets):

- Started all 17 games as part of a defense that finished fourth in total defense (311.1 yards-per-game) and part of a pass rush that produced a 30.6% pressure rate, seventh in the NFL.
- Finished second on the team with 51 quarterback pressures, along with 33 tackles, 7.0 sacks, a single-season career-high nine tackles for loss, one forced fumble and a fumble recovery.
- Recorded a sack in back-to-back games at Pittsburgh (10/2) and against Miami (10/9).
- Had a career-high seven quarterback hits against Miami (10/9).
- Notched a season-high four tackles, a sack and two tackles for loss at Seattle (1/1/23).
- 2021 (N.Y. Jets): Missed the season after being placed on Reserve/Injured during training camp with an Achilles' injury. 2020 (Cincinnati):

- Appeared in all 16 games, with 11 starts, and registered a career-best 36 tackles and two forced fumbles to go with 5.5 sacks and 32 quarterback hits, the second-most in the league.
- In the season-opener against the LA Chargers (9/13), finished with four tackles and a sack.
- Recorded his only multi-sack game of the season with 2.0 sacks, eight tackles and a forced fumble at Philadelphia (9/27). Against Pittsburgh (12/21), tallied two tackles, a sack and tied a season-high six quarterback hits.

2019 (Cincinnati):

- Played in 12 games with two starts and registered 23 tackles, 5.0 sacks and 22 quarterback hits. Appeared in the first two games of the season but missed Weeks 3-4 due to a hamstring injury.
- Made his first start of the season at Baltimore (10/13) where he accumulated three tackles and a sack.
- Tallied a season-high five tackles, a sack and two quarterback hits at Cleveland (12/8).
- Had 2.0 sacks with four quarterback hits against Cleveland (12/29) 2018 (Cincinnati):

Limited to seven games before being placed on Reserve/Injured due to a torn ACL in Week 8. In those seven games, had six tackles, a sack and eight quarterback hits.

2017 (Cincinnati):

- Played in all 16 games and led all NFL rookies with 8.5 sacks (single-season career-high) and 21 quarterback hits.
- Became the first player drafted in the fourth round-or-later to lead all rookies in sacks since 2006 (Mark Anderson, Chicago).
- In his third career game, recorded a career-high 2.5 sacks, a season-high four tackles, three quarterback hits and two tackles for loss at Green Bay (9/24).
- Made his first career start in Week 4 at Cleveland (10/1).
- Notched his second career multi-sack game with 1.5 sacks against Cleveland (11/26).

COLLEGE:

- Played in 33 career games, with 20 starts, in four years at Auburn (2013-16), totaling 67 tackles, 24 tackles for loss and 14.0 sacks. Was a two-time team captain (2015 and 2016). As a junior in 2016, started all 13 games and notched 30 tackles, 13 tackles for loss and 9.0 sacks en route to first-team All-SEC honors.
- In 2015 had a sack, two tackles for loss and four tackles in the season opener against Louisville, but a hip injury caused him to miss the next six games and limited him the rest of the season.
- Redshirted in 2014 after missing the season with a torn ACL.
- As a true freshman, played in all 14 games for an Auburn team that won the SEC and played in the National Championship against Florida State. Finished his freshman campaign with 20 tackles, 4.0 sacks, seven tackles for loss and two forced fumbles.

PERSONAL:

- Attended Milton High School in Alpharetta, Ga., where he was considered one of the top high school prospects in the country.
- Recorded 78 tackles as a senior, including 44 tackles for loss and 27.0 sacks.
- Played in the 2013 Under Armour All-America Game.
- Also participated in wrestling and track at Milton High School.
- Majored in communications at Auburn.

Carl Lawson, cont.

| | | | | LAWS | ON'S | S NF | LT | ΟΤΑ | LS | | | | | | | | |
|----------------------|----|----------|----------------|---------------|------|------|----|-----|------|--------|-------|----|----|------|---------|-------|----|
| | | | DEFENS Sks- | SE Tkl/ | QB | | | | INT | ERCEP | TIONS | | | FU | MBLES | REC | |
| Year Team GP-GS | ST | AT T | Yds | Ls | Prs | PBU | FF | No | Yds | Avg | Lg | TD | No | Yds | Avg | Lg | TD |
| 2017 Cincinnati16-1 | 10 | 6 - 16 | 8.5(-57) | 8(-43) | 21 | 0 | 0 | 0 | 0 | 0.0 | Ő | 0 | 0 | 0 | 0.0 | 0 | 0 |
| 2018 Cincinnati7-0 | 4 | 2 - 6 | 1.Ò(-7) | ` 0(0) | 8 | 0 | 0 | 0 | 0 | 0.0 | 0 | 0 | 0 | 0 | 0.0 | 0 | 0 |
| 2019 Cincinnati12-2 | 17 | 6 - 23 | 5.0(-36) | 6(-À0) | 22 | 0 | 0 | 0 | 0 | 0.0 | 0 | 0 | 0 | 0 | 0.0 | 0 | 0 |
| 2020 Cincinnati16-11 | 18 | 18 – 36 | 5.5(-31) | 4(-19) | 32 | 0 | 2 | 0 | 0 | 0.0 | 0 | 0 | 0 | 0 | 0.0 | 0 | 0 |
| 2021 N.Y. Jets0-0 | | RES | ERVE/INJUŔI | ED-Achillé | S | | | | RESE | RVE/IN | JURED |) | | RESE | RVE/IN. | IURED | |
| 2022 N.Y. Jets17-17 | 18 | 15 - 33 | 7.0(-43) | 9(-48) | 24 | 0 | 1 | 0 | 0 | 0.0 | 0 | 0 | 1 | 0 | 0.0 | 0 | 0 |
| 2023 N.Y. Jets6-0 | 2 | 3 - 5 | 0.Ò(O) | Ò(0) | 0 | 0 | 0 | 0 | 0 | 0.0 | 0 | 0 | 0 | 0 | 0.0 | 0 | 0 |
| Totals74-31 | 69 | 50 - 119 | 27.0(-174) | 27(-150) | 107 | 0 | 3 | 0 | 0 | 0.0 | 0 | 0 | 1 | 0 | 0.0 | 0 | 0 |

AMANI ORUWARIYE (oh-rue-WARR-ee-A) 27 • Cornerback 6-2 · 202 · 2/9/96 Penn State • FA-'24 NFL: 5th Year • Cowboys: 1st Year Games/Starts: 2023-0/0; Career-53/36 Postseason: 2023-0/0; Career-0/0

PRO: The Dallas Cowboys added cornerback Amani Oruwariye to fill out their practice squad with a veteran defender who can help at multiple positions in the secondary. Oruwariye was originally a fifth round (146th overall) draft pick by Detroit in the 2019 NFL Draft and played in 53 games with 36 starts across four seasons with the Lions, accumulating 171 tackles, nine interceptions, 24 pass breakups and four tackles for loss. He spent 2023 on the practice squad of the N.Y. Giants and Jacksonville, but did not appear in any games. **TRANSACTION SUMMARY:**

Released by Jacksonville and signed to Dallas' practice squad (8/29).

- Signed a Futures contract with Jacksonville.
- Released by New York and signed with Jacksonville's practice squad (10/16).

Released and signed to the N.Y. Giants practice squad (8/30).

8/27/24: 1/9/24: 10/10/23: 8/29/23: 3/23/23: Signed a one-year deal with the N.Y. Giants.

Drafted in the fifth round (146th overall) by Detroit. 2023 (N.Y. Giants/Jacksonville): 4/27/19:

- Signed with the N.Y. Giants as an unrestricted free agent but was released after training camp and signed to the Giants practice squad.
- Released by the Giants midway through the year and signed to Jacksonville's practice squad.
- Did not see any game action for either the N.Y. Giants or Jacksonville.

2022 (Detroit):

- Appeared in 14 games with five starts, tallying 43 tackles, three breakups a tackle for loss and a fumble recovery.
- Started the season opener against Philadelphia (9/11), making four tackles and a pass breakup. Made nine tackles and a tackle for loss at Minnesota (9/25), then had five tackles in back-to-back weeks against Seattle (10/2) and at Dallas (10/23), adding a fumble recovery against the Cowboy

2021 (Detroit):

- Started all 14 games played and produced a career-high six interceptions the third-most in the NFL and finished as one-of-three players to log at least 50 tackles, 10 pass defenses and six interceptions on the season.
 Totaled 57 tackles, two tackles for loss, six picks, 11 pass breakups and a fumble recovery.
 Recorded his first interception of the year against Baltimore (9/26), then added another the next week at Chicago (10/3).

- Made a season-best nine tackles with a tackle for loss at Minnesota (10/10).
- Picked off a pass against Cincinnati (10/17). Finished the year with interceptions in three of his last five games at Cleveland (11/21), against Chicago (11/25) and against Arizona (12/19) - before a thumb injury landed him on Reserve/Injured and ended his season prematurely.

2020 (Detroit):

- Started 15-of-16 games played and posted 53 tackles, seven pass breakups and one interception.
- Added pass breakups in three-consecutive games, logging two at Arizona (9/27), one against New Orleans (10/4) and two at Jacksonville (10/18).

- Made his lone interception of the season at Carolina (11/22) to go along with a season-high five tackles. 2019 (Detroit):
 Finished his rookie year starting two-of-nine games played with 18 tackles, two interceptions, and three pass defenses as part of a defense that had the third-most passes defensed (42) by cornerbacks in the NFL.
- Made his NFL debut against Kansas City (9/29) but did not record any stats. Registered his first career interception at Washington (11/24) to go along with his first two pass breakups.
- Started his first career game against Chicago (11/28) and added six tackles and a takedown on special teams. Finished the year with four tackles and an interception against Green Bay (12/29). **COLLEGE:**
- Played 48 games with 13 starts at Penn State, totaling 106 tackles, two tackles for loss, 30 pass breakups and eight interceptions in his ٠ career.
- Started all 13 games as a senior in 2018 and earned first-team All-Big Ten honors, finishing with 51 tackles, two tackles for loss a forced fumble, 15 pass breakups and three interceptions. Played in 11 games in 2017 and added 28 tackles, 12 breakups and a career-best four interceptions. Saw time in 11 games in 2016 and tallied 22 tackles with two passes defensed and a pick-six interception.

- Played in all 13 games as a freshman in 2015, adding five tackles and a pass breakup.

Amani Oruwariye, cont. PERSONAL:

- A three-year letterman at Gaither High School in Tampa, Fla., recorded 47 tackles, two tackles for loss, four interceptions and nine pass breakups as a senior to earn first-team all-district honors. Also blocked four kicks as a senior.
- As a junior, totaled 43 tackles, three interceptions and three blocked kicks to help Gaither win the 2012 Class 7-A District Championship. Earned his degree in telecommunications from Penn State.

| | | | | 0 | RUW | ٩RI | Έ'S | NFL | TO | TALS | | | | | | | | |
|--------------------|-----|----------------|-----|----------------|------------|-----|-----|-----|----|------|--------|-------|----|----|-----|----------|-------|----|
| | | | | DEFENS Sks- | SE Tkl/ | QB | | | | INT | FERCEP | TIONS | 5 | | FU | MBLES | REC | |
| Year Team GP-GS | ST | AT | TT | Yds | Ls | Prs | PBU | FF | No | Yds | Avg | Lg | TD | No | Yds | Ava | Lg | TD |
| 2019 Detroit 9-2 | 17 | 1 – | 18 | 0.0(0) | 0(0) | 0 | 3 | 0 | 2 | 0 | 0.0 | ŏ | 0 | 0 | 0 | 0.0 | Ő | 0 |
| 2020 Detroit 16-15 | 45 | 8 – | 53 | 0.0(0) | 1(-6) | 0 | 7 | 0 | 1 | 0 | 0.0 | 0 | 0 | 0 | 0 | 0.0 | 0 | 0 |
| 2021 Detroit 14-14 | 44 | 13 – | 57 | 0.0(0) | 2(-4) | 0 | 11 | 0 | 6 | 73 | 12.2 | 50 | 0 | 1 | 0 | 0.0 | 0 | 0 |
| 2022 Detroit 14-5 | 35 | 8 – | 43 | 0.0(0) | 1(-1) | 0 | 3 | 0 | 0 | 0 | 0.0 | 0 | 0 | 1 | 0 | 0.0 | 0 | 0 |
| 2023 N.Y. Giants | | | | PRACTIC | CE SQÚA | ٩D | | | | PR | ACTICE | SQUA | D | | PR/ | ACTICE S | SQUAD | |
| Jacksonville | | PRACTICE SQUAD | | | | | | | | PR | ACTICE | SQUA | D | | PR/ | ACTICE S | SQUAD | |
| Totals53-36 | 141 | 30 – | 171 | 0.0(0) | 4(-11) | 0 | 24 | 0 | 9 | 73 | 8.1 | 50 | 0 | 2 | 0 | 0.0 | 0 | 0 |

ADDITIONAL STATISTICS

Special Teams Tackles - 2019 (1-0-1); 2022 (1-0-1). Totals: 2-0-2.



PRO: Toward the end of training camp, the Dallas Cowboys facilitated a trade with division rival New York Giants to land a veteran defensive tackle in Jordan Phillips. Phillips, a seasoned NFL vet, comes to Dallas having accumulated 120 games played with 62 starts. He has racked up 120 tackles, 24.0 sacks, one interception, 24 pass breakups, 51 quarterback pressures, 36 tackles for loss, three forced fumbles and two fumble recoveries. Phillips, a known run-stopper around the league, will add experience and depth to a relatively young group on the defensive interior.

TRANSACTION SUMMARY:

- 8/15/24 4/11/24: 12/21/23: Traded to Dallas from the N.Y. Giants for draft pick compensation.
- Signed a one-year contract with the New York Giants.
- Placed on Reserve/Injured with a wrist injury.
- 4/6/23: 3/16/22: 9/2/21: Signed a one-year contract with Buffalo.
- Released by Arizona and signed with Buffalo (3/17)
- Placed on Reserve/Injured with a back injury and activated (10/16).
- 12/19/20: 11/19/20: 3/18/20: Placed on Reserve/Injured with a hamstring injury.
- Placed on Reserve/Injured with a hamstring injury and activated (12/12).
- Signed a three-year contract with Arizona.
- Signed a one-year contract with Buffalo.
- 3/5/19: 10/2/18: 5/7/15: Waived by Miami and claimed off waivers by Buffalo (10/3). Drafted in the second round (52nd overall) by Miami.

2023 (Buffalo):

- · Played in 14 games with nine starts before he suffered a wrist injury in Week 15 against Dallas (12/17) and was placed on Reserve/ Injured for the remainder of the season.
- Finished his campaign with 15 tackles, 2.5 sacks, two tackles for loss and a career-best five pass breakups.
- Had a season-high three tackles and a sack at the N.Y. Jets (9/11) in the season opener on Monday Night Football.
- Tallied a sack and a tackle against Dallas (12/17).

2022 (Buffalo):

- Appeared in 12 games with one start for the Bills, tallying 20 tackles and 1.5 sacks. .
- Inactive for Weeks 3-4 with a hamstring injury.
- Notched 1.5 sacks as part of a career-high tying four tackles at the LA Rams (9/8).
- Had a solo tackle in the postseason game against Cincinnati (1/22/23).

2021 (Arizona):

- Started off his final season with the Cardinals on Reserve/Injured with a back injury and missed the first five games.
- Played in nine games with eight starts and contributed 22 tackles, 3.0 sacks, three tackles for loss and two pass breakups.
- Posted a career-high five tackles, including a sack, against the LA Rams (12/12).
- Placed on Reserve/Injured with a hamstring injury and missed the final two regular season games and the playoffs. 2020 (Arizona):

- Started all nine games he played, collecting 11 tackles, one tackle for loss, 2.0 sacks, two forced fumbles and a fumble recovery. Inactive with a hamstring injury at Buffalo (11/15) and placed on Reserve/Injured (hamstring) the next week. Played one game at the N.Y. Giants (12/13) before returning to Reserve/Injured on Dec. 19.
- Against Washington (9/20) strip-sacked Dwayne Haskins Jr. and added a tackle.
- Sacked Matthew Stafford for a 10-yard loss while adding two tackles against Detroit (9/27)
- Recorded two tackles, two guarterback hits, forced and recovered a fumble at Dallas (10/19) just two days after his father's funeral. Marked the first time in his career that he had a forced fumble and recovery in the same game.

2019 (Buffalo):

- Played in all 16 games with nine starts, posting career-high totals of 31 tackles, 9.5 sacks, 16 quarterback hits and 13 tackles for loss.
- Phillips' 9.5 sacks ranked second among defensive tackles, trailing only Aaron Donald (12.5).
 Notched a career-high 3.0 sacks at Tennessee (10/16) and recorded 2.0 sacks at Pittsburgh (12/15).
- Notched a career-nigh 3.0 sacks at rennessee (10/16) and recorded 2.0 sacks at Pittsburgh (12/1)
 Started the Bills playoff game at Houston (1/4/20), posting one quarterback pressure.

2018 (Miami/Buffalo):

- Appeared in four games where he logged three tackles, one sack, one pass defended and three quarterback pressures for Miami before being waived (10/2) then picked up by Buffalo (10/3).
- Saw action in 12 games for the Bills where he tallied 12 tackles, three passes defended and one fumble recovery. 2017 (Miami):
- Appeared in 13 games, making 11 starts to accumulate 16 tackles, 2.0 sacks and three passes defended.
- Appeared in 15 games, making 11 starts to accumulate to tackies, 2.0 sacks and 1
 Recorded two tackles, a sack and one pass defended against Denver (12/3).
- Notched one tackle and a sack against New England (12/11).

2016 (Miami):

- Played in all 16 games, making 11 starts, and tallied 23 tackles, a half sack, one interception, three pass breakups and one blocked PAT.
- Logged four tackles, a half sack, and forced a fumble at Seattle (9/11).
- Made one tackle, one pass defended, tallied his first career interception and returned it for 17 yards against the N.Y. Jets (11/6).
- Recorded one pass defended and blocked a PAT that was returned for a defensive two-point conversion against Arizona (12/11).

2015 (Miami):

- Appeared in 15 games as a rookie, clocking four starts, and logged 19 tackles, 2.0 sacks and four passes defensed.
- Made his NFL debut at Washington (9/13), where he made one tackle and notched his first career sack.
- Tallied two tackles and two tipped passes against Dallas (11/22).
- Accumulated four tackles and tipped a pass that resulted in an interception by teammate Reshad Jones against Baltimore (12/6).

COLLEGE:

- Three-year letterman at Oklahoma, where he played in 28 games with 17 starts and totaled 57 tackles, 2.0 sacks, two passes defensed, and one fumble recovery.
- As a junior in his final season in 2014, started all 13 games and earned second-team All-Big 12 honors after totaling 38 tackles, 2.0 sacks, and one fumble recovery in 13 games.
- In his sophomore season, started four games and collected seven tackles, 1.5 sacks, and one pass defensed before a back injury ended his season.
- Redshirted as a true freshman in 2011.

PERSONAL:

- Earned All-American honors in football and all-state recognition in basketball and baseball at Circle High School in Towanda, Kansas.
 As a senior in 2010, earned all-state honors with 68 tackles, 8.5 sacks, one interception, and two fumble recoveries while also adding
- 17 receptions for 40 yards and four touchdowns, blocked two kicks, and had a 36.9-yard gross punting average.
- Picked up photography after his son, Malik, was born.
- Majored in criminology at Oklahoma.

| | | | | | PHILI | | ' NF | LTC | DTA | LS | | | | | | | | |
|------------------|-----|------|-------|------------|----------|-------|------|-----|------------|------|---------------|-------|----|----|-----|--------|---------|-----------------|
| | | | | DEFEN | SE | | | | | IN | FERCEP | TIONS | | | FU | MBLES | REC | |
| | | | | Sks- | Tkl/ | QB | | | | | | | | | | | | |
| Year Team GP-GS | ST | AT | TT | Yds | Ls | | PBU | FF | No | Yds | Avg | Lg | TD | No | Yds | Avg | Lg | TD |
| 2015 Miami15-4 | 14 | 5 - | - 19 | 2.0(-14) | 2(-14) | 5 | 1 | 0 | 0 | 0 | 0.0 | 0 | 0 | 0 | 0 | 0.0 | 0 | 0 |
| 2016 Miami16-11 | 13 | 10 - | - 23 | 0.5(0) | 5(-11) | 3 | 5 | 0 | 1 | 17 | 17.0 | 17 | 0 | 0 | 0 | 0.0 | 0 | 0 |
| 2017 Miami13-11 | 10 | 6 - | - 16 | 2.0(-22) | 4-(27) | 6 | 3 | 0 | 0 | 0 | 0.0 | 0 | 0 | 0 | 0 | 0.0 | 0 | 0 |
| 2018 Miami4-0 | 3 | 2 - | - 5 | 1.Ò(-5) | 1(-5) | 3 | 5 | 0 | 0 | 0 | 0.0 | 0 | 0 | 0 | 0 | 0.0 | 0 | 0 |
| Buffalo12-0 | 12 | 7 - | - 19 | 0.Ò(O) | 2(-5) | 0 | 5 | 0 | 0 | 0 | 0.0 | 0 | 0 | 1 | 0 | 0.0 | 0 | 0 |
| 2019 Buffalo16-9 | 25 | 6 - | - 31 | 9.5(-71) | 13(-72) | 16 | 1 | 1 | 0 | 0 | 0.0 | 0 | 0 | 0 | 0 | 0.0 | 0 | 0 |
| 2020 Arizona9-9 | 10 | 1 - | - 11 | 2.0(-13) | 1(-10) | 3 | 1 | 2 | 0 | 0 | 0.0 | 0 | 0 | 1 | 0 | 0.0 | 0 | 0 |
| 2021 Arizona9-8 | 14 | 8 - | - 22 | 3.0(-20) | 3(-20) | 4 | 1 | 0 | Ō | Õ | 0.0 | Ō | Ō | Ó | Ō | 0.0 | Õ | Ō |
| 2022 Buffalo12-1 | 9 | 11 - | - 20 | 1.5(-15) | 3(-13) | 6 | 1 | õ | Ő | õ | 0.0 | ŏ | õ | Ő | õ | 0.0 | ŏ | Õ |
| 2023 Buffalo14-9 | 10 | 5 - | - 15 | 2.5(-24) | 2(-21) | 5 | Ó | Õ | Ő | Õ | 0.0 | Õ | Õ | Õ | Õ | 0.0 | Õ | Õ |
| Totals120-62 | 120 | 61 - | - 181 | 24.0(-183) | 36(-198) | 51 | 17 | 3 | 1 | 17 | 17.0 | 17 | 0 | 2 | 0 | 0.0 | 0 | 0 |
| Playoffs | | | | | | | | | | | | | | | | | | |
| 2016 Miami1-1 | 2 | 1 - | - 3 | 0.0(0) | 2(-4) | 0 | 0 | 0 | 0 | 0 | 0.0 | 0 | 0 | 0 | 0 | 0.0 | 0 | 0 |
| 2019 Buffalo1-1 | ō | 0 | - Õ | 0.0(0) | Ō(O) | 1 | Õ | õ | 0 | õ | 0.0 | õ | õ | Ő | Õ | 0.0 | õ | õ |
| 2021 Arizona0-0 | Ũ | 5 | RESE | ERVE/INJUR | | trina | Ŭ | 5 | ľ | RESE | RVE/INJI | JRFD | 5 | ľ | ŘF | SERVE/ | IN.IŬRI | =n [~] |
| 2022 Buffalo | 1 | 0 - | _ 1 | 0.0(0) | 0(0) | 0 | 0 | 0 | 0 | 0 | 0.0 | 0 | 0 | 0 | 0 | 0.0 | 0 | 0 |
| 2023 Buffalo0-0 | | 5 | Ŕ | SERVE/INJU | | ist | 0 | 5 | | RESE | RVE/INJ | JRĚD | 0 | | RE | SERVE/ | INJÜRI | EDŬ |
| Totals3-2 | 3 | 1 - | - 4 | 0.0(0) | 2(-4) | 1 | 0 | 0 | 0 | 0 | 0.0 | 0 | 0 | 0 | 0 | 0.0 | 0 | 0 |



PRO: Midway through training camp in 2024, the Dallas Cowboys signed seasoned NFL veteran Nick Vigil to a one-year deal. Vigil, a former 2016 third round pick by Cincinnati, hails to Dallas from Minnesota. He boasts 253 career tackles, 5.0 sacks, three interceptions, 17 pass breakups, 10 pressures, two forced fumbles and five fumble recoveries across 97 games, clocking 53 starts. Last season with Minnesota, Vigil spent time on both the Vikings practice squad and active roster where he appeared in eight games. Vigil provides seasoned experience to a young linebacker room.

TRANSACTION SUMMARY:

- 8/7/24: Signed with Dallas.
 12/29/23: Signed to Minnesota's practice squad (12/29).
 8/31/23: Signed to Minnesota's practice squad and wai Signed a one-year deal with the N.Y. Jets and
- Signed to Minnesota's practice squad and waived (12/23)
- Signed a one-year deal with the N.Y. Jets and released (8/28).
- Placed on Reserve/Injured with a hamstring injury.
- 10/8/22: 3/22/22: Signed a one-year contract with Arizona.
- 4/6/21: Signed a one-year contract with Minnesota.

- 4/6/21: Signed a one-year contract with the LA One gottal
 3/24/20: Signed a one-year contract with the back injury.
 12/22/17: Placed on Reserve/Injured with a back injury.
 5/10/16: Drafted in the third round (87th overall) by Cincinnati.
 2023 (N.Y. Jets/Minnesota): Signed with the N.Y. Jets midway through training camp, but was released at the roster cutdown date (8/28).
- Signed with Minnesota's practice squad and played in eight games, contributing two special teams tackles. ٠
- Made his season debut at Green Bay (10/29) after being elevated from the practice squad and recorded his first stat of the year with an assisted tackle on special teams.

2022 (Arizona):

 Appeared in four games with two starts, posting 13 tackles, one pass breakup and one tackle for loss before going on Reserved/Injured with a hamstring injury.

2021 (Minnesota):

- Appeared in 16 games with 12 starts to accumulate 83 tackles, a sack, three quarterback pressures and one pick-six.
- Intercepted Kyler Murray for his first career touchdown at Arizona (9/19).
- Played every defensive snap and recorded 15 tackles, the second-most of his career, at Detroit (12/5). 2020 (LA Chargers):

- Appeared in 15 games, including two starts, to record 42 tackles, 2.0 sacks, one pass breakup, one forced fumble and two fumble recoveries.
- Had a career-high 2.0 sacks at Las Vegas (12/17) and again against Denver (12/27)
- Notched a season-best nine tackles in a pair of games against New England (12/6) and at Las Vegas (12/17).
- Recorded a fumble recovery at Miami (11/15) and returned it for 44 yards, his second fumble recovery of the season and fourth over the past two seasons.

2019 (Cincinnati):

- Started all 16 games, finishing with 111 tackles, a half-sack, three tackles for loss, one interception, five pass breakups, one forced fumble and two fumble recoveries.
- Kicked off a three-game stretch with 10-plus tackles, totaling 11 stops at Pittsburgh (9/30), and finished with 13 tackles each against Arizona (10/6) and at Baltimore (10/13).
- Returned an interception for 34 yards a posted four tackles and two passes defended at Cleveland (12/8).
 - 2018 (Cincinnati):
- · Played in 11 games with 10 starts at linebacker where he finished third on the team with 84 tackles while also logging three pass breakups and a fumble recovery.
- Recorded three games with 11-or-more tackles, at Indianapolis (11; 9/9), at Carolina (12; 9/23) and at Pittsburgh (17; 12/30).
- His 17 tackles at Pittsburgh were the most by a Bengal since Vontaze Burfict's 18 in 2013.
 - 2017 (Cincinnati)):
- Started 11 games and recorded 77 tackles, a sack, five passes breakups and one interception.
- ٠ Notched first career interception against Baltimore (9/10).
 - Had a season-high 11 tackles at Cleveland, including a sack (10/1).
- Placed on Reserve/Injured (12/22) due to a back injury.

2016 (Cincinnati):

- Appeared in 16 games as a rookie where he logged 14 tackles on defense and seven on special teams.
- Finished third on the team in special teams snaps with 306
- Tallied his first two tackles on defense against Buffalo (11/20).
- Clocked a season-high 37 defensive snaps and six tackles against Baltimore (1/1/17).

- Started 30 of his 40 career games at Utah State where he totaled 324 tackles and 15.5 sacks.
- Used as a situational running back in his final two seasons where he accumulated 169 yards on 47 carries (3.6) and four touchdowns. Helped the Aggies to the Mountain West Conference title in 2013 while also taking victories in the Poinsettia Bowl (2013) and New
- Mexico Bowl (2014). Earned First-Team All-MWC honors his sophomore and junior seasons
- PERSONAL:
- Earned three letters in football at Fremont High School in Plain City, Utah, and was a standout at running back and strong safety during his varsity tenure.

| Nick | Vigil, | cont |
|-------|--------|-------|
| 11101 | vign, | 00110 |

| | | | | | VIG | IL'S | NFL | . TO | TAL | S | | | | | | | | |
|-----------------------|-----|-------|-----|---------------|------------|------|-----|-------------|-----|-----|--------|-------|----|----|-----|-------|-----|----|
| | | | | DEFEN Sks- | SE Tkl/ | QB | | | | IN | TERCEF | TIONS | 6 | | FU | MBLES | REC | |
| Year Team GP-GS | ST | AT | TT | Yds | Ls | Prs | PBU | FF | No | Yds | Avg | Lg | TD | No | Yds | Avg | Lg | TD |
| 2016 Cincinnati16-0 | 11 | 3 — | 14 | 0.0(0) | 0(0) | 0 | 1 | 0 | 0 | 0 | 0.0 | 0 | 0 | 0 | 0 | 0.0 | Ő | 0 |
| 2017 Cincinnati 11-11 | 43 | 34 – | 77 | 1.0(-7) | 3(-12) | 2 | 5 | 0 | 1 | 0 | 0.0 | 0 | 0 | 0 | 0 | 0.0 | 0 | 0 |
| 2018 Cincinnati 11-10 | 62 | 22 – | 84 | 0.0(0) | Š(-6) | 1 | 3 | 0 | 0 | 0 | 0.0 | 0 | 0 | 1 | 0 | 0.0 | 0 | 0 |
| 2019 Cincinnati16-16 | 60 | 51 – | 111 | 1.0(0) | 2(-6) | 4 | 5 | 1 | 1 | 34 | 34.0 | 34 | 0 | 2 | 13 | 13.0 | 13 | 0 |
| 2020 LA Chargers15-2 | 26 | 16 — | 42 | 2.0(-3) | 2(-7) | 0 | 1 | 1 | 0 | 0 | 0.0 | 0 | 0 | 2 | 0 | 0.0 | 0 | 0 |
| 2021 Minnesota16-12 | 44 | 39 - | 83 | 1.0(-12) | 3(-7) | 3 | 1 | 0 | 1 | 38 | 38.0 | 38t | 1 | 0 | 0 | 0.0 | 0 | 0 |
| 2022 Arizona4-2 | 7 | 6 — | 13 | 0.0(0) | 1(-6) | 0 | 1 | 0 | 0 | 0 | 0.0 | 0 | 0 | 0 | 0 | 0.0 | 0 | 0 |
| 2023 Minnesota8-0 | 0 | 0 — | 0 | 0.0(0) | Ò(0) | 0 | 0 | 0 | 0 | 0 | 0.0 | 0 | 0 | 0 | 0 | 0.0 | 0 | 0 |
| Totals97-53 | 253 | 171 – | 424 | 5.0(-22) | 16(-56) | 10 | 17 | 2 | 3 | 72 | 24.0 | 38t | 1 | 5 | 13 | 2.6 | 13 | 0 |

CARLOS WATKINS 92 • Defensive Tackle 6-3 • 305 • 12/5/93 Clemson • PS(Was)-'24 NFL: 8th Year • Cowboys: 3rd Year Games/Starts: 2023-2/1; Career-72/37 Postseason: 2023-0/0; Career-4/3

PRO: In an effort to bolster the interior of their defensive line, the Dallas Cowboys signed Carlos Watkins off Washington's practice squad in Week 3 of the 2024 season, reuniting with the veteran defensive tackle who played two seasons with the Cowboys previously. Watkins originally arrived in Dallas in 2021 after playing the first four seasons of his career with Houston following his selection by the Texans in the fourth round (142nd overall) in 2017. Watkins stepped into the defensive line rotation and started 18 of the 27 games he played over two years in Dallas, setting career-bests in tackles (32) and tackles for loss (four) while intercepting his first career pass for a 29-yard touchdown return in 2021. For his career, Watkins has played in 72 games with 37 career starts, and he has logged 143 tackles, 6.0 sacks, 16 tackles for losses, 12 hurries, seven breakups, three fumble recoveries and an interception in that span

TRANSACTION SUMMARY:

9/18/24: Signed to Dallas' active roster.

- 8/14/24: Signed with the LA Rams, released (8/25) and signed to Washington's practice squad (8/28).
- 4/4/23: Signed a one-year contract with Arizona.

10/22/22: Signed to Dallas' active roster.

- 3/24/22: Signed a one-year extension with Dallas, released (8/30) and signed to Dallas' practice squad (8/31).
- 3/22/21: Signed with Dallas as an unrestricted free agent through 2021.
- 4/29/17: Drafted in the fourth round (142nd overall) by Houston

2024 (LA Rams/Washington):

- Went to camp with the LA Rams, was released at the end and signed with Washington's practice squad, where he was elevated for one game before signing with the Cowboys active roster.
- Elevated for the Commanders game against the N.Y. Giants (9/15), but did not record any stats. 2023 (Arizona):

- Made one start and played in two games for the Cardinals before going on Reserve/Injured with a biceps injury, tallying seven tackles, a tackle for loss, a sack and a pass deflection.
- Played in the season opener at Washington (9/10) and recorded five tackles, a sack and a tackle for loss.
- Started against the N.Y. Giants (9/17), making two tackles and registering a pass deflection before a biceps injury ended his season prematurely. 2022:
- Returned to Dallas and started four-of-12 games for the Cowboys, tallying 30 tackles, two tackles for loss, four pressures and a forced fumble. Began the season on the practice squad, seeing his first action as an elevation at the LA Rams (10/9) and adding a pressure.
- Signed to the active roster prior to the game against Detroit (10/23), registering three tackles.
- Had a season-best five takedowns in the game against Houston (12/11), then logged his first start of the season the following week at Jacksonville (12/18), tallying three tackles and a pressure.
- Started both postseason contests, tallying two tackles, a pressure and a pass breakup across both games.
- 2021: Started a career-high 14 games, seeing action in 15, and a set a personal-best with 32 tackles and four tackles for loss while adding a sack, two hurries, one breakup and an interception he returned 29 yards for a touchdown.
- Started his Cowboys debut at Tampa Bay (9/9) and had a tackle.
- Missed games against Philadelphia (9/27) and Carolina (10/3) with a knee injury but returned against the N.Y. Giants (10/10) to the tune of three tackles and a hurry.
- Logged his 25th career start, playing in his 50th career game, logging three tackles with one for a loss at Kansas City (11/21).
- Selected as the defensive captain on Thanksgiving Day against Las Vegas (11/25), then had two tackles and intercepted his first career pass that he returned 29 yards for his first career touchdown at New Orleans (12/2).
- With two tackles against Washington (12/26), topped 100 for his career.
- Logged a pressure in his first career postseason start in the Wild Card game against San Francisco (1/16/22). 2020 (Houston):
- Played in all 16 games for the first time in his career starting 11 and finished with 27 tackles, 2.0 sacks, two tackles for losses, two hurries, three breakups and a fumble recovery.
- Posted a sack at Pittsburgh (9/27) and had a season-high four stops at Chicago (12/13).
- Added his second sack of the season with a season-high tying four tackles against Tennessee (1/3/21).

Carlos Watkins, cont.

2019 (Houston):

- Played in 10 games with one start and notched 23 tackles, one sack, two hurries, a breakup and a fumble recovery.
- Had two stops and a breakup in the opener at New Orleans (9/9), then recovered his first career fumble in the game against Carolina (9/29).
- Notched his sack at Jacksonville (11/3), then had a career-best six tackles in the finale against Tennessee (12/29) in which he started.
- Made his postseason debut in the Wild Card Game against Buffalo (1/4/20) but did not have any stats.

2018 (Houston):

Played in just four games - inactive for 12 - and logged three tackles, one sack and a hurry.

• All of his stats came in the season finale against Jacksonville (12/30)

- 2017 (Houston):
- Played in 12 games with six starts as a rookie to finish with 21 tackles, three for losses, and a breakup. Made his NFL debut and logged his first career tackle against Tennessee (10/1). ٠
- Earned his first career start and finished against Indianapolis (11/5) with three stops and his first tackle for a loss.

COLLEGE:

- In five seasons at Clemson (2012-16), tallied 191 tackles, 26 for losses, and 14.0 sacks in 53 games with 30 starts.
- As a senior in 2016, notched 82 tackles, 13.5 for loss, 10.5 sacks tops by a school tackle while starting all 15 games.
- Registered 69 tackles, eight for losses, and 3.5 sacks, starting 14-of-15 games played as a junior in 2015.
- In 2014 as a redshirt sophomore, had 13 tackles, two for losses, and four pressures in 11 games. ٠
- Posted 11 tackles, 1.5 for loss, and a pressure in three games, missing the remainder of the season following a car accident as a sophomore ٠ in 2013 and received a redshirt.
- As a freshman in 2012, notched 16 tackles, one for a loss, and three pressures in nine games. PERSONAL:

- · Ranked as the seventh defensive lineman in the nation out of Chase High School in Forest City, N.C., logging 15.0 sacks, five forced fumbles and an interception as a senior.
- Averaged over 21 points and 10 rebounds-per-game for Chase's basketball team.
- Earned his degree in sociology at Clemson. ٠

COMMUNITY:

• WrestleMania 38 School Pep Rally.

Annual Team Holiday Hospital Visits.

WATKINS' NFL TOTALS

| | | | | | | 1111 | | | | | | | | | | | | |
|--------------------|----|------|-----|----------|---------|------|-----|----|----|-----|--------|-------|----|----|-----|-------|-----|----|
| | | | | DEFEN | SE | | | | | IN | TERCEF | TIONS | ; | | FU | MBLES | REC | |
| | | | | Sks- | Tkl/ | QB | | | | | | | | | | | | |
| Year Team GP-GS | ST | AT | TT | Yds | Ls | Prs | PBU | FF | No | Yds | Avg | Lg | TD | No | Yds | Avg | Lg | TD |
| 2017 Houston 12-6 | 9 | 12 – | 21 | 0.0(0) | 3(-9) | 0 | 1 | 0 | 0 | 0 | 0.0 | 0 | 0 | 0 | 0 | 0.0 | 0 | 0 |
| 2018 Houston 4-0 | 2 | 1 – | 3 | 1.0(-2) | 1(-2) | 1 | 0 | 0 | 0 | 0 | 0.0 | 0 | 0 | 0 | 0 | 0.0 | 0 | 0 |
| 2019 Houston 10-1 | 10 | 13 – | 23 | 1.0(-3) | 1(-3) | 2 | 1 | 0 | 0 | 0 | 0.0 | 0 | 0 | 1 | 0 | 0.0 | 0 | 0 |
| 2020 Houston 16-11 | 17 | 10 - | 27 | 2.0(-10) | 4(-13) | 2 | 3 | 0 | 0 | 0 | 0.0 | 0 | 0 | 1 | 0 | 0.0 | 0 | 0 |
| 2021 Dallas15-14 | 18 | 14 – | 32 | 1.Ò(-8) | 4(-10) | 2 | 1 | 0 | 1 | 29 | 29.0 | 29t | 1 | 1 | 0 | 0.0 | 0 | 0 |
| 2022 Dallas12-4 | 13 | 17 – | 30 | 0.Ò(O) | 2(-3) | 4 | 0 | 1 | 0 | 0 | 0.0 | 0 | 0 | 0 | 0 | 0.0 | 0 | 0 |
| 2023 Arizona2-1 | 4 | 3 — | 7 | 1.0(-6) | 1(-6) | 1 | 1 | 0 | 0 | 0 | 0.0 | 0 | 0 | 0 | 0 | 0.0 | 0 | 0 |
| Totals71-37 | 73 | 70 – | 143 | 6.0(-29) | 16(-46) | 12 | 7 | 1 | 1 | 29 | 29.0 | 29t | 1 | 3 | 0 | 0.0 | 0 | 0 |
| Playoffs | | | | | | | | | | | | | | | | | | |
| 2018 Houston0-0 | 0 | 0 — | 0 | 0.0(0) | 0(0) |) 0 | 0 | 0 | 0 | 0 | 0.0 | 0 | 0 | 0 | 0 | 0.0 | 0 | 0 |
| 2019 Houston1-0 | 0 | 0 — | 0 | 0.0(0) | 0(0) | 0 | 0 | 0 | 0 | 0 | 0.0 | 0 | 0 | 0 | 0 | 0.0 | 0 | 0 |
| 2021 Dallas 1-1 | 0 | 0 — | 0 | 0.0(0) | 0(0) | 0 | 1 | 0 | 0 | 0 | 0.0 | 0 | 0 | 0 | 0 | 0.0 | 0 | 0 |
| 2022 Dallas2-2 | 2 | 0 — | 2 | 0.0(0) | 0(0) |) 1 | 1 | 0 | 0 | 0 | 0.0 | 0 | 0 | 0 | 0 | 0.0 | 0 | 0 |
| Totals4-3 | 2 | 0 - | 2 | 0.0(0) | 0(0) |) 1 | 2 | 0 | 0 | 0 | 0.0 | 0 | 0 | 0 | 0 | 0.0 | 0 | 0 |





2024 PLAYER BIO UPDATES

| Ga | 5 ames/Sta | | | h Ar ⊦3⁄0 | | e r, P Caree | | /0 | |
|---|------------------------------------|------------------------------------|---------------------------------------|---|-----------------------------|---------------------------|-----------------------------|-------------------------------------|------------------------------------|
| No Last Game4 202411 Career839 | Yds 209 556 39,345 | Avg 45.0 50.5 46.9 | P TB 0 0 61 | unting In20 2 3 303 | Lg 62 62 83 | Bik 0 0 5 | Ret 2 7 386 | RetYds 29 101 3,213 | Net 45.0 41.4 41.4 |
| Career | | sst – | Spec To | | ns F | FR | BP | BFG | BXP |

at Cleveland (9/8) Had six punts for a gross average of 49.0 and net average of 37.0.

vs. New Orleans (9/15) Played in his 195th career game where he punted once for 53 yards.
 vs. Baltimore (9/22) Had four punts for 209 yards with a gross aver-

age of 52.3 yards and net average of 45.0 yards.

| | Bra s/Starts | | | | | K -20/0 | | |
|---|------------------------------------|------------------------------|-----------------------------------|-----------------------------------|-----------------------------|-------------------------------------|---------------------------------------|-------------------------------------|
| | Scorin | g | | | | Kickoff | - | |
| PAT Last Game1-1 20245-5 Career54-57 | FG 2-2 10-10 46-48 | Lng 65 65 65 | Pts 7 35 192 | No 4 17 126 | TB 2 11 110 | TB% 50% 64.7% 87.3% | 2 6 | Avg. Ret 25.5 24.7 24.7 |
| Field Goals 10-19 Last Game 0-0 2024 0-0 Totals 0-0 | 20-29 0-0 0-0 9-9 | - | 0-39 0-0 1-1 4-16 | 40-49 0-0 4-4 8-8 | 2 5 | - | Total 2-2 10-10 46-48 | Pct 100.0 100.0 95.8 |

- at Cleveland (9/8) Opened the season as perfect, nailing four field goals (57, 40, 50, 46). Improved his career record to 12-of-12 for field goals from 50 yards-or-more. His 57-yard field goal was the longest made field goal in a Cowboys season opener. vs. New Orleans (9/15) Made four field goals (52, 38, 48, 40). His
- eight field goals in 2024 are tied for the most through two games in franchise history (Richie Cunningham, 1997).
- made field goal in franchise history and the second-longest make in NFL history behind Justin Tucker and the eighth kicker in NFL history with multiple made field goals of at least 60 yards. Made 15 straight field goals of 50-or-more yards, the most in NFL history to open a career.

66 T.J. Bass, G Games/Starts: 2024-3/0 Career-20/2

- at Cleveland (9/8) Served as a reserve for the offensive line and pre-dominately played special teams.
- vs. New Orleans (9/15) Saw action in a reserve role on the offensive line and played special teams. vs. Baltimore (9/22) Played in his 20th career game and saw action
- on special teams.

56 Cooper Beebe, C

Games/Starts: 2024-3/3 Career-3/3

at Cleveland (9/8) Made his NFL debut at center and blocked for an offense that tallied 265 net yards and 102 yards on the ground. Beebe, combined with Guyton, became the second rookie offensive lineman duo that the Cowboys have started in the season opener.

vs. New Orleans (9/15) Started at center and blocked for an offense that registered 353 net yards with 68 on the ground.
 vs. Baltimore (9/22) Helped the offense log 412 net yards and 26 first

downs. Allowed Prescott to pass for 379 yards and two touchdowns.

| I 4 MARKQUESE BEII, 5 Games/Starts: 2024-3/0 Career-25/8 | | | | | | | | | | | |
|---|--|-------------------|-----|----------------------|--------------|-----------|-----|-------|--|--|--|
| Last Game | | Tackles Asst – | Tot | Sks/ Yds | Tkl/ Loss | QB Prs | PBU | FF-FR | | | |
| 2024 Career | | 41 – | | | 3(-9) | 1 | 4 | 2-0 | | | |
| Last Game 2024 Career | | 2 0 | | ecial Tean Tot Fl | | BP | BFG | BXP | | | |

at Cleveland (9/8) Saw action primarily on special teams, making two special teams tackles, but also served in reserve role at safety.

vs. New Orleans (9/15) Predominately played on special teams but saw limited action as a reserve safety

vs. Baltimore (9/22) Played in his 25th career game on special teams and one snap at safety before being ruled out with an ankle injury early in the second half.



 Suffered a stress fracture in his left foot at the conclusion of training camp. Underwent surgery later in the summer and placed on Reserve/ Injured (Designated to Return).

25 Andrew Booth, CB Games/Starts: 2024-0/0 Career-23/2

| Solo Last Game | Tackles Asst – | Tot | Sks/ Yds INACTIVE | Tkl/ Loss | QB Prs | PBU | FF-FR |
|---------------------------------|------------------------|-----|-------------------------|--------------|-----------|-----|-------|
| 2024 Career 18 | 1 – | 19 | 0.0(0) | O(0) | 0 | 1 | 0-0 |
| S Career | olo Asst 1 O | | ecial Teams Tot FF | FR | BP | BFG | ВХР |

at Cleveland (9/8), vs. New Orleans (9/15) and vs. Baltimore (9/22) Inactive.

| | | | alen arts: 20 | | | · · · · | VR er-10/ | 0 | |
|-----------------------------|-----------------------|---|---------------------------------------|-----------------------------|---------------------|---------|---------------------|-----|-----|
| Last Game 2024 Career | Rec. 1 3 | eceivin Yds. 24 52 116 | g 24.0 17.3 12.9 | Lg 24 24 24 | TD 0 0 | | | | |
| Last Game 2024 Career | |) | Sp 1 – 1 – 1 – 1 – | Tot 3 3 | Teams FF | FR | BP | BFG | BXP |

at Cleveland (9/8) Saw action primarily on special teams but served as a reserve wide receiver. Caught one pass for 18 yards in the second quarter and made two special teams tackles.

vs. New Orleans (9/15) Served as a reserve wide receiver where he tallied one catch for 10 yards and played special teams. vs. Baltimore (9/22) Caught one pass for 24 yards and made one

special teams tackle in his 10th career game.

21 Caelen Carson, CB Games/Starts: 2024-3/3 Career-3/3

| Solo | Tackles Asst – | Tot | Sks/ Yds | Tkl/ Loss | QB Prs | PBU | FF-FR |
|----------------|-------------------|-----|-------------|--------------|-----------|-----|-------|
| Last Game6 | 1 – | 7 | | | | | |
| 2024 14 | 1 – | 15 | | | | 2 | |

at Cleveland (9/8) Made his NFL debut and first career start at corner,

tallying four tackles and two passes defended.
 vs. New Orleans (9/15) Started his second career game at corner where he posted four tackles.

vs. Baltimore (9/22) Notched a career-high seven career tackles.

33 Damone Clark, LB Games/Starts: 2024-3/1 Career-29/23 Tackles 0B Sks/ Tkl/

| Solo | Asst – | Tot | Yds | Loss | Prs | PBU | FF-FR |
|-------------|---------|-----|------------|--------|-----|-----|-------|
| Last Game2 | 2 – | 4 | | | | | |
| 2024 | 6 - | 15 | | | | | |
| Career112 | 68 - | 180 | | 5(-16) | 9 | 2 | 2-1 |
| | | | | () | | | |
| | | Spe | cial Teams | | | | |
| So | lo Asst | | ot FF | FR | BP | BFG | BXP |
| Career | 4 1 | - | 5 | | | | |

at Cleveland (9/8) Saw action primarily as a reserve linebacker, where he made four tackles and also contributed on special teams.

vs. New Orleans (9/15) Made his first start of the season at linebacker where he notched seven tackles.

vs. Baltimore (9/22) Tallied four tackles while also seeing action on special teams.

3 Brandin Cooks, WR Games/Starts: 2024-3/3 Career-151/138

| | _ | | eceiving | | | _ | | ushing | | |
|-----------|-------|------|-----------|------|------|------|---------|--------|----|----|
| | Rec. | Yds. | Avg. | Lg | TD | Att. | Yds. | Avg. | Lg | TD |
| Last Game | 2 | 16 | 8.Õ | ğ | 0 | | | Ŭ | | |
| 2024 | 8 | 75 | 9.4 | 21t | 1 | 2 | 2 | 1.0 | 5 | 0 |
| Career | 692 9 | ,348 | 13.5 | 98t | 58 | 57 | 346 | 6.1 | 28 | 2 |
| | | | | | | | | | | |
| | | Pur | nt Returr | ıs | | | Kickoff | Return | IS | |
| | No. | Yds. | Avg. | FC L | g TD | No. | Yds. | Avg. | Lg | TD |
| Career | 13 | 49 | 3.8 | 15 1 | 50 | 1 | 12 | 12.Õ | 1Ž | 0 |

at Cleveland (9/8) Started at wide receiver where he caught four passes for 40 yards and a touchdown. Has caught a touchdown in four consecutive games dating back to Week 16 of last season at Miami (12/24/23), the longest touchdown streak of his career.

vs. New Orleans (9/15) Played his 150th career game at wide receiver where he registered two catches for 19 yards. vs. Baltimore (9/22) Reeled in two passes for 16 yards.

| 7 Trevon Diggs, CB Games/Starts: 2024-3/3 Career-50/49 | | | | | | | | | | | | | |
|---|-------------------|------------------|----------|------|--------------|-----------------|---------|------------|------|--|--|--|--|
| Solo Last Game5 | Tackles Asst - | | Sk Yd | | Tkl/ Loss | QB Prs | PBU | FI | F-FR | | | | |
| 2024 13 Career 159 | 3 - 29 - | - 16 | 1. | 0(0) | 1(-1) | | 2 52 | | 2-1 | | | | |
| No. | Inte Yds. | rceptior Avg. | ıs Lg | TD | F No. | umble I Yds. | | ries Lg | TD | | | | |
| Last Game1 20241 Career19 | 1 204 | 1 10.7 | 1 59t | 2 | 1 | 17 | 17.0 | 17 | 0 | | | | |

at Cleveland (9/8) Started at cornerback in his first game back from injury where he posted five tackles, one interception and two passes defended. Tallied his 19th career interception which is the second-most by a Cowboys player through the first 48 games of his career, trailing only Everson Walls (25). Diggs currently leads the NFL with 16 inter-ceptions since 2021, despite not playing the final 14 games of the 2022 eacond due to initiate

2023 season due to injury. vs. New Orleans (9/15) Made his second start of the season at corner where tallied five tackles.

vs. Baltimore (9/22) Played in his 50th career game at corner where he registered six tackles.

| | | I | Rushing | 1 | | | Rec | eiving | | |
|-----------------------------|--------------------|--------------------------------|---------------------------|-------------------|---------------------|-----------------------------|--------------------------------|----------------------------------|-----------------------------|---|
| Last Game 2024 Career | 23 | Yds. 32 88 473 | Avg. 4.0 3.8 4.0 | 6 10 21 | TD 0 2 | Rec. 3 8 25 | Yds. 24 59 203 | Avg. 8.0 7.4 8.1 | Lg 18 18 32 | T |
| | | Kick | off Ret | urns | | | | | | |
| Career | No. . 10 | | Avg. 23.8 | Lg T 64 | D 0 | | | | | |

at Cleveland (9/8) In a reserve role, registered eight carries for 26 yards and caught one pass for six yards.

vs. New Orleans (9/15) Started his first career game at running back where he led the team in rushing yards with seven carries for 30 yards while also tallying four catches for 29 yards. vs. Baltimore (9/22) Started his second consecutive game at running

back where he led the team with eight carries for 32 yards while also notching three catches for 24 yards.

15 Ezekiel Elliott, RB Games/Starts: 2024-2/1 Career-122/108

| | Rushing | | | | | | | | |
|----------------|---------|------|-----|----|------|-------|------|-----|----|
| Att. | Yds. | Avg. | Lg | TD | Rec. | Yds. | Avg. | Lg | TD |
| Last Game | 6 | 2.0 | 2 | 0 | 1 | 6 | 6.0 | 6 | 0 |
| 2024 19 | 62 | 3.3 | 9 | 1 | 5 | 31 | 6.2 | 15 | 0 |
| Career 2,084 | 8,966 | 4.3 | 60t | 72 | 361 | 2,680 | 7.4 | 83t | 14 |

at Cleveland (9/8) Started his first game back in a Cowboys uniform where he recorded 10 carries for 40 yards and a touchdown while also catching two passes for nine yards. Elliott's three-yard touchdown rush was his first as a Cowboy since 2022 at Tennessee (12/29). Tallied his 69th career touchdown as a Cowboy, third in franchise history behind Tony Dorsett (72) and Emmitt Smith (153).

vs. New Orleans (9/15) Carried the ball six times for 16 yards while also picking up two receptions for 16 yards. vs. Baltimore (9/22) Recorded three carries for six yards and one

reception for six yards.

| 85 Princeton Fant, TE | |
|-----------------------------------|--|
| Games/Starts: 2024-1/0 Career-3/0 | |

| | Receiving | | | | | | | | | | |
|--------------------------------|-----------|------------------|---|----|--|--|--|--|--|--|--|
| Last Game | | Avg. Tice Sqi | | TD | | | | | | | |
| 2024 Career 0 | 0 | 0.0 | 0 | 0 | | | | | | | |

vs. New Orleans (9/15) Elevated from the practice squad and saw action on special teams.

| 87 Jake Fergu Games/Starts: 2024-2/2 | |
|---|--|
| Receiving | |

| | n | cociviliy | | |
|-------------|-------|-----------|----|----------|
| Rec. | Yds. | Avg. | Lg | TD |
| Last Game6 | 95 | 15.8 | 26 | 0 |
| 2024 | 110 | 12.2 | 26 | 0 |
| Career | 1,045 | 10.6 | 40 | 7 |
| | | | | |
| | | 0 | | - |

| | | | Special | leams | | | | |
|--------|------|--------|---------|-------|----|----|-----|-----|
| | Solo | Asst – | Tot | FF | FR | BP | BFG | BXP |
| Career | 1 | 0 – | 1 | | | | | |

at Cleveland (9/8) Started at tight end, catching three passes for 15

vards before leaving the game with a knee injury.
 vs. New Orleans (9/15) Inactive/Injured-Knee.
 vs. Baltimore (9/22) Led all Cowboys receivers with six receptions for a career-high 95 yards. Surpassed 1,000 career receiving yards and became the second-fastest tight end in Cowboys history (35 games) to reach the 1,000-yard mark, behind Jason Witten (26 games).

| 80 Ryan Flournoy, WR Games/Starts: 2024-0/0 Career-0/0 | | | | | | | | | | | |
|---|--|------------|-----------------|--|---------------|------|--------------|--|----|----|--|
| Last Game | | Re Yds. | ceiving Avg. | | TD Jactive | Att. | Rusl Yds. | | Lg | TD | |

at Cleveland (9/8), vs. New Orleans (9/15) and vs. Baltimore (9/22) Inactive.

99 Chauncey Golston, DE Games/Starts: 2024-3/0 Career-50/3

| Solo Last Game0 | Tackles Asst – | Tot | Sks/ Yds | Tkl/ Loss | QB Prs | PBU | FF-FR |
|--------------------|-------------------|---------|-----------------------|--------------|-----------|--------|--------|
| 20241 | 5 – 41 – | 6 85 | 1.0(-1) 4.5(-22) | 3(-7) | 30 | 3 5 | 1-1 |
| Sc Last Game | olo Asst | | ecial Teams Tot FF | FR | BP | BFG | BXP |
| 2024 Career | .2 2 | _ | 4 | | | | 1 2 |

at Cleveland (9/8) Saw action in a reserve role on defense where he notched two tackles and three quarterback pressures while also contributing on special teams.

vs. New Orleans (9/15) Served as a reserve defensive end and registered three tackles and one sack. Tallied his second career blocked extra point in the third quarter and was also the last Cowboy to block an extra point in 2021 at Washington (12/12).
 vs. Baltimore (9/22) Played his 50th career game in a reserve role on the defensive line where he netched one tackle and caw action on

on the defensive line where he notched one tackle and saw action on special teams.

| | 29 C.J. Goodwin, CB Games/Starts: 2024-3/0 Career-105/1 Special Teams | | | | | | | | | | | |
|-----------------------------|---|------------------------------|------------------|------------|------------|--------------|-----------------------|-----------------|-------|--|--|--|
| Last Game 2024 Career | 1 | Asst 0 0 14 | - ' | | eams FF | FR | BP | BFG | ВХР | | | |
| Career | Solo A | ckles sst – 4 – | Tot 15 | Sk: Yd: | | Tkl/ Loss | QB Prs 2 | PBU 2 | FF-FI | | | |
| | No Vo | Punt F | | | п | | | | | | | |

FC Lg TD 0 73 0 NO. Yds. Avg. Career0 73

at Cleveland (9/8) Contributed in a reserve role on defense and primarily contributed on special teams.

vs. New Orleans (9/15) Played on special teams. vs. Baltimore (9/22) Contributed on special teams in his 105th career game where he recovered an onside kick and made one tackle.

60 Tyler Guyton, T Games/Starts: 2024-3/3 Career-3/3

at Cleveland (9/8) Made his NFL debut at left tackle and blocked for an offense that tallied 265 net yards and 102 yards on the ground. Combined with Beebe to become the second rookie offensive lineman duo that the Cowboys have started in the season opener.

vs. New Orleans (9/15) Started at left tackle and blocked for an offense that registered 353 net yards with 68 on the ground.
 vs. Baltimore (9/22) Helped the offense log 412 net yards and 26 first

downs. Allowed Prescott to pass for 379 yards and two touchdowns.

67 Brock Hoffman, C

Games/Starts: 2024-3/0 Career-23/2

at Cleveland (9/8) Primarily contributed on special teams and saw limited action on offense late in the fourth quarter.

vs. New Orleans (9/15) Played on special teams. vs. Baltimore (9/22) Saw action on special teams.

28 Malik Hooker, S Games/Starts: 2024-3/3 Career-86/62

| Solo Last Game5 | 0 | – To – | 5 | Sks/ Yds | Tkl/ Loss | QB Prs | PBU | FF-F | R |
|------------------------------------|--------------------|-------------------------|----------|----------------|-----------------|----------------------|--------------|------|---|
| 2024 8 Career 201 | | - 30 | | 0.0(0) | 7(-91) | 1 | 19 | 12-1 | 1 |
| No. Career 12 | Yds. 175 | tercept Avg. 14.6 | Lg 32 | TD 0 | No. 4 | Fumble Yds. 41 | Avg. 10.3 | | 1 |
| | - | | | | | | | | |

Special Teams Solo Tot

Asst – 0

Career1

at Cleveland (9/8) Posted five tackles in his 60th career start at safety. vs. New Orleans (9/15) Played his 85th career game at safety where made two tackles

vs. Baltimore (9/22) Registered five tackles to exceed 300 career tackles.

57 Buddy Johnson, LB Games/Starts: 2024-0/0 Career-6/0

| Solo | Tackles Asst – | Tot | Sks/ Yds | Tkl/ Loss | QB Prs | PBU | FF-FR |
|------------------------------|-------------------|-----|-------------|--------------|-----------|-----|-------|
| Last Game 2024 Career2 | 0 – | 2 | INACTIVE | | | | |

Special Teams Solo Asst – FF FR BP BFG BXP Tot 1

at Cleveland (9/8), vs. New Orleans (9/15) and vs. Baltimore (9/22) Inactive.

| Ga | | | | | l Jose 4-3/0 | | DT er-189/ | 170 | |
|-----------------------------------|-----|---|------|-----------------------------|------------------------------------|--------------|--------------------------------|----------|---------------------|
| S Last Game 2024 Career4 | 1 | Tackle Asst 1 3 343 | - | Tot 1 4 820 | Sks/ Yds 26.5(-184.0) | Tkl/ Loss | QB Prs 181 | PBU 6 | FF-FR 8-5 |
| | No. | | terc | eption | · · · · | No. 5 | Fumble Yds. 80 | - | |

at Cleveland (9/8) Saw action in a reserve role on defense tallying one tackle.

vs. New Orleans (9/15) Served in a reserve role for the defensive line where he made two tackles.

vs. Baltimore (9/22) Saw action in a reserve role as a defensive tackle where he tallied one tackle.

50 Eric Kendricks, LB Games/Starts: 2024-3/3 Career-140/130

| Solo Last Game6 | Tackles Asst – | | | Sks/ Yds | Tkl/ Loss | QB Prs | PBU | F | F-FR |
|---------------------------------|-------------------|----------------|----------|-------------|--------------|----------------|----------------|------------|------|
| | 15 – 393 – | 28 | 2.0 | | 47(-97) | 2 38 | 1 58 | | 5-6 |
| No. | Inter Yds. A | ceptio Avg. | | TD | No. | Fumble Yds. | Recove Avg. | ries Lg | TD |
| Last Game1 20241 Career10 | | | 8 77t | 0 2 | 6 | 27 | 4.5 | 24 | 0 |

at Cleveland (9/8) Made his debut in a Cowboys uniform where he started at linebacker. Recorded eight tackles, 2.0 sacks, an interception, two quarterback pressures and one pass defended. Became the third player in franchise history to tally an interception and 2.0 sacks in the same game (Jim Jeffcoat; against NYG, 12/15/1985 and Tommy Haynes; @NYJ, 10/4/87). Kendrick's 2.0 sacks tied for the sec-ond-most in his career.

- vs. New Orleans (9/15) Started at linebacker where he led the team with eight tackles
- vs. Baltimore (9/22) Made his 130th career start where he led the team with 12 tackles, a season high.

| | /I ars n nes/Star | | | | , | | |
|--------------------|-----------------------------|--------|-------------|--------------|-----------|-----|-------|
| Solo | Tackles Asst – | Tot | Sks/ Yds | Tkl/ Loss | QB Prs | PBU | FF-FR |
| Last Game1 2024 | 1 – 4 – | 2 7 | | | 4 | 1 | |

at Cleveland (9/8) Made his NFL debut on defense while recording four tackles, four quarterback pressures and one pass defended. vs. New Orleans (9/15) Played in a reserve role on the defensive line

where he registered one tackle and saw some action on special teams. vs. Baltimore (9/22) Registered two tackles on defense while also contributing on special teams.

| | special | leans | • | | | | | | |
|--------------------|------------------|--------------------------|-----------------|---------|---------------------------|-----------|--------------|----------|--------|
| | 88 Co es/Star | | | | nb, V _{Caree} | | 4 | | |
| Rec. Last Game4 | Yds. | eceiving Avg. 16.8 | Lg 31 | TD | Att. | | hing Avg. | Lg | TD |
| 2024 | 151 | 16.8 | 65t 92t | 1 33 | 3 46 | 25 343 | 8.3 7.5 | 12 33 | 0 3 |

| | | Pu | nt Retu | rns | | | | Kickof | f Return | S | |
|--------|-----|------|---------|-----|----|---|---|---------------|----------|-----|---|
| _ | No. | Yds. | | | | | | | Avg. | | |
| Career | 38 | 311 | 8.2 | 18 | 27 | 0 | 1 | 47 | 47.0 | 47t | 1 |

at Cleveland (9/8) Started at wide receiver, catching five passes for 61 yards and picked up 25 more yards on the ground across three carries. His 25 rushing yards marked the third-most rushing yards in his career.

vs. New Orleans (9/15) Led all Cowboys receivers with four catches for 90 yards and a touchdown. With 90 receiving yards, Lamb (5,296) passed Frank Clarke (5,214) for seventh on the Cowboys all-time receiving yards list.

vs. Baltimore (9/22) Reeled in four passes for 67 yards. Extended his streak to 10-straight games, including post season, with at least four catches and 50 yards. That is the longest active streak among wide receivers in the NFL, and Michael Irvin is the only other Cowboys to produce a streak of more than nine games (11, 1991-92).

15 Trey Lance, QB Games/Starts: 2024-0/0 Career-8/4

| | | _ | | | assing | | | | |
|---------------|-------------------|--------------------|-------------------|-----|-----------------------|----------|-----|-----------------------|---------------------|
| A Career10 | | | Yds 797 | | Yds/Att 7.8 | Int 3 | | Sk/Yds 6/24 | Rtng 84.5 |
| | | 1 | Rushi | ing | | | Re | ceiving | |
| - | Att. 54 | Yds. 235 | A v 4 | | .g TD 5 1 | Rec. | Yds | . Avg. | Lg TD |

at Cleveland (9/8), vs. New Orleans (9/15) and vs. Baltimore (9/22) Inactive/third quarterback.

90 DeMarcus Lawrence, DE Games/Starts: 2024-3/3 Career-140/122

| So | | Tackle Asst | - | Tot | Sks/ Yds | Tkl/ Loss | QB Prs | PBU | FF-FR |
|-----------|---|----------------|---|-----|-------------|--------------|-----------|-----|-------------|
| Last Game | 4 | 7 | - | | | | | | 1-0 21-8 |

| | Inte | rception | 15 | | F | umble F | lecover | ries | |
|---------|------|----------|-----|----|-----|---------|---------|------|----|
| No. | Yds. | Avg. | Lg | TD | No. | Yds. | Avg. | Lg | TD |
| Career2 | 53 | 26.5 | 4Ōt | 1 | 8 | 24 | 3.Ō | 19t | 1 |

at Cleveland (9/8) Started his 120th game at defensive end where he registered three tackles, 2.0 sacks, one tackle for loss, five quarterback pressures and a forced fumble. With his sack in the third quarter, Lawrence (59.5) passed Tony Tolbert (59.0) for 11th all-time on the Cowboys sack list.

vs. New Orleans (9/15) Started at defensive end where he tallied three tackles and two quarterback pressures.

vs. Baltimore (9/22) Notched five tackles to exceed 400 career tackles in his 140th career game at defensive end.

| Garr | 55 Cá nes/Starts | | Laws 24-1/0 | on, D _{Caree} | | 31 | |
|-------------------|---------------------|-------|----------------|---------------------------|-----------|----------|-------|
| Solo Last Game | Tackles Asst – | Tot | Sks/ Yds | Tkl/ Loss | QB Prs | PBU | FF-FR |
| 2024 69 | 50 - | 119 | 27.0(-150) | 27(-150) | 107 | 0 | 3-1 |
| | Interc | entio | ns | F | umble | Recoveri | es |

| | | | | | | | | ICCOVCI | 162 | |
|--------|-----|------|------|----|----|-----|------|---------|-----|----|
| | No. | Yds. | Avg. | Lg | TD | No. | Yds. | Avg. | Lg | TD |
| Career | | | | | | 1 | 0 | 0 | 0 | 0 |

vs. Baltimore (9/22) Elevated from the practice squad where he made his Cowboys debut in a reserve role on the defensive line.

2 Jourdan Lewis, CB Games/Starts: 2024-3/2 Career-102/53

| Solo Last Game0 | Tackles Asst – | Tot 2 | Sks/ Yds | Tkl/ Loss | | PBU | FF-FR |
|------------------------------------|------------------------------|---|----------------|------------------|----------------------|--------------------------------------|------------------------|
| 2024 5 Career 255 | 5 – 68 – | 10 323 | 8.5(-46) | 10(-20) |) 3 | 1 38 | 4-8 |
| No. Career 9 | Yds. A | eptions vg. Lg 5.6 66 | j TD | No. 8 | Fumble Yds. 87 | Recove Avg. 10.9 | ries Lg TD 63t 1 |
| Se Career | Special 1 blo Asst 3 0 | – T | ot 3 | Att. 2 | | vg.ĽL | .g TD 7t 0 |
| No. Career 2 | Yds. A | f Return vg. Lg).0 19 | j TD | | | | |

at Cleveland (9/8) Started his 100th career game at corner where he tallied six tackles.

vs. New Orleans (9/15) Made two tackles and notched a pass breakup.

vs. Baltimore (9/22) Started at corner where he recorded two tackles.

| 35 Marist Liufau, LB Games/Starts: 2024-3/1 Career-3/1 | | | | | | | | | | | |
|--|---|----------------------|-----------------------|--------------|------------------|-----|-------|--|--|--|--|
| Solo Last Game1 20244 | Tackles Asst – 1 – 3 – | Tot 2 7 | Sks/ Yds | Tkl/ Loss | QB Prs | PBU | FF-FR | | | | |
| So Last Game 2024 | blo Asst .1 0 | | ecial Teams Tot FF | FR | BP | BFG | BXP | | | | |

at Cleveland (9/8) Made his NFL debut as a reserve linebacker where he notched one tackle and a quarterback pressure. Was also a contributor on special teams where he recorded one tackle.

vs. New Orleans (9/15) Started his first career NFL game and registered four tackles while also seeing action on special teams.

vs. Baltimore (9/22) Recorded two tackles while also contributing on special teams.

40 Hunter Luepke, RB

| | Gam | , | rts: 20 | 24-3 | /0 | Caree | er-20/ | | | |
|-------------------|-----------------|-----------|------------------------------|------|---------------|-----------------------|-------------------------|-------------------------------|-----------------------|----------|
| Last Game 2024 | | K Yds. | ushing Avg. | Lg | TD | Rec. 2 2 | Yds. 41 18 | eiving Avg. 20.5 9.0 | Lg 24 24 | T |
| Career | | 19 | 3.2 | 9 | 1 | 7 | 77 | 11.0 | 24 | (|
| Career | No. 2 | | off Retur Avg. L 7.5 1 | .g T | D 0 | | | | | |
| | | | 0 | | Teams | | | | | |

at Cleveland (9/8) Was a contributor on offense, catching two passes for 18 yards and played special teams where he registered one tackle. vs. New Orleans (9/15) Saw action in a reserve role on offense and

 contributed on special teams.
 vs. Baltimore (9/22) Played in his 20th career game where he caught two passes for 41 yards, a career high, and recorded one special teams tackle.

70 Zack Martin, G Games/Starts: 2024-3/3 Career-155/155

- at Cleveland (9/8) Started the season opener at right guard and blocked for an offense that tallied 265 net yards and 102 yards on the ground.
- vs. New Orleans (9/15) Blocked for an offense that registered 353 net yards with 68 on the ground.
- vs. Baltimore (9/22) Helped the offense log 412 net yards and 26 first downs in his 155th career game. Allowed Prescott to pass for 379 yards and two touchdowns.

| | 24 Israel Mukuamu, S Games/Starts: 2024-3/0 Career-36/3 | | | | | | | | | | | |
|----------------|--|-------------------|-----------------|-----------------------|---------------|-----------|-----|----------------------------|--|--|--|--|
| Last Game | Solo | Tackles Asst – | Tot | Sks/ Yds | Tkl/ Loss | QB Prs | PBU | FF-FR | | | | |
| 2024 Career | | 4 – | 21 | | | 1 | 2 | 0-1 | | | | |
| Career | No. | | eption: Avg. | | F No. 1 | | | es Lg TD -3 0 | | | | |
| Career | | olo Asst | Spe | ecial Teams fot FF | FR | BP | BFG | BXP | | | | |

at Cleveland (9/8) Saw action in the season opener and served as a reserve safety while contributing on special teams.

vs. New Orleans (9/15) Played in his 35th career game where he predominately played special teams and saw limited action at safety.
 vs. Baltimore (9/22) Contributed on special teams.

97 Osa Odighizuwa, DT Games/Starts: 2024-3/3 Career-53/49

| Solo | Tackles Asst – | Tot | Sks/ Yds | Tkl/ Loss | QB Prs | PBU | FF-FR |
|-------------|-------------------|-----|-------------|--------------|-----------|-----|-------|
| Last Game1 | 2 – | 3 | | | 2 | | |
| 2024 | 5 - | 8 | | 1(-2) | 6 | 1 | |
| Career71 | 64 - | 135 | 9.0(-65) | 16(-46) | 70 | 1 | 1-0 |

at Cleveland (9/8) Started at defensive tackle where he registered three tackles and three guarterback pressures. Earned his 130th career tackle.

vs. New Orleans (9/15) Made a start at defensive tackle and recorded two tackles, one tackle for loss, a quarterback pressure and his first career pass breakup

vs. Baltimore (9/22) Registered three tackles and two guarterback pressures.

13 DeMarvion Overshown, LB Games/Starts: 2024-3/2 Career-3/2

| Solo | Tackles Asst – | Tot | Sks/ Yds | Tkl/ Loss | QB Prs | PBU | FF-FR |
|----------------|-------------------|------|-------------|--------------|-----------|-----|-------|
| Last Game4 | 2 - | 6 | | | | | |
| 2024 13 | 7 – | 20 | 1.0(-3) | | 1 | | |
| Career13 | 7 – | 20 | 1.0(-3) | | 1 | | |
| | | Spec | ial Teams | | | | |
| So | lo Asst | | | FR | BP | BFG | BXP |
| Last Game | | | | | | | |
| 2024 1 | 1 – | 2 | | | | | |
| Career 1 | 1 - | 2 | | | | | |

at Cleveland (9/8) Made his NFL debut and first career start at linebacker. Recorded nine tackles, one sack and a quarterback pressure while also notching two special teams tackles. The last Cowboys play-er to record a sack in his NFL debut was Charles Tapper in 2017 against the N.Y. Giants (9/10). vs. New Orleans (9/15) Played in a reserve role at linebacker where

- he registered five tackles.
- vs. Baltimore (9/22) Made his second start at linebacker where he tallied six tackles and saw some action on special teams.

11 Micah Parsons, DE Games/Starts: 2024-3/3 Career-53/53

| Solo Last Game4 | Tackles Asst – 3 – | Tot | Sks/ Yds | Tkl/ Loss | QB Prs 3 | PBU | FF-FR |
|------------------------------------|--------------------------|---------------|-----------------------|--------------|------------------------|-------------------------|------------------------|
| 2024 8 Career 121 | 6 – 67 – | 14 188 | 1.0(-5) 41.5(-330) | 24(-62) | 17 219 | 1 9 | 7-4 |
| No. Career | Intero Yds. | eptio Avg. | ns Lg TD | | Fumble Yds. 36 | Recover Avg. 12.0 | ries Lg TD 36t 1 |

at Cleveland (9/8) Recorded three tackles, one sack, 11 pressures and one pass breakup. With his sack, has recorded 4.0 career sacks in season openers. Tallied at least 1.0 sack in three consecutive season openers.

vs. New Orleans (9/15) Notched four tackles and three guarterback pressures.

vs. Baltimore (9/22) Registered seven tackles, a season high, and three guarterback pressures.

98 Jordan Phillips, DT Games/Starts: 2024-2/0 Career 122/62

| Solo | Tackles Asst – | Tot | Sks/ Yds | Tkl/ Loss | QB Prs | PBU | FF-FR |
|------------------|-------------------|--------|-------------|--------------|-----------|----------|-------|
| Last Game | RESE | RVE/IN | JURED - | WRIST | 2 | | 0-1 |
| Career120 | 62 – | 182 2 | 4.0(-183) | 36(-198) | 53 | 17 | 3-3 |
| | Interc | ention | 5 | | Fumble I | Recoveri | ies |

| | Interceptions | | | | | Fulliple necoveries | | | | | |
|--------|---------------|------|------|----|----|---------------------|------|------|----|----|--|
| | No. | Yds. | Avg. | Lg | TD | No. | Yds. | Avg. | Lg | TD | |
| Career | 1 | 17 | 17.Ō | 17 | 0 | 2 | 0 | 0.0 | Ō | 0 | |

• Placed on Reserve/Injured with a wrist injury on Sept. 18.

at Cleveland (9/8) Made his Cowboys debut where he served in a reserve role for the defense. Tallied one tackle, two pressures and a fumble recovery.

vs. New Orleans (9/15) Saw action playing as a reserve defensive tackle.

4 Dak Prescott, QB Games/Starts: 2024-3/3 Career-117/117 Passing Att Com Yds Pct Yds/Ătt TD Int Lng Sk/Yds Rtng Last Game53 28 379 54.9 7.4 2 0 31 3/18 91.<u>9</u> **2024**.....122 74 851 60.7 7.0 4 2 65t 9/48 85.8 7.6 206 76 92t 244/1,465 98.6

| | R | ushing | | | | Rec | eiving | | |
|---------------|-------|--------|----|----|------|------|--------|-----|----|
| Att. | Yds. | Avg. | Lg | TD | Rec. | Yds. | Avg. | Lg | TD |
| Last Game | 7 | 3.5 | 6 | 1 | | | - | - | |
| 2024 5 | 22 | 4.4 | 8 | 1 | | | | | |
| Career 410 | 1,899 | 4.6 | 42 | 28 | 1 | 11 | 11.0 | 11t | 1 |

- at Cleveland (9/8) Opened the season 19-of-32 (59.4) for 179 yards with one touchdown and no interceptions after signing a four-year extension prior to kickoff. Added one rush for three yards and a first down. Won back-to-back season openers for Dallas for the first time since 2012-2013.
- vs. New Orleans (9/15) Completed 27-of-39 passes (69.2) for 293 yards, one touchdown and two interceptions while also adding two rushes for 12 yards. At 410 career rush attempts, Prescott tied Roger Staubach for the most rush attempts by a quarterback in franchise history.
- vs. Baltimore (9/22) Completed 28-of-53 passes for 379 yards and two touchdowns while adding a rushing touchdown. Achieved his 27th career 300-yard passing game, second in franchise history behind Tony Romo (46 games). Surpassed 30,000 career passing yards to become the ninth quarterback in NFL history to reach the mark in his first 117 career games. Recorded his 21st career game with a rushing touchdown and a passing touchdown in the same game, most in fran-chise history and second-most among NFL quarterbacks since 2016 (Josh Allen, 37 games). With his two rushes, Prescott (412) passed Roger Staubach (410) for the most rush attempts by a quarterback in franchise history.

76 Asim Richards, T Games/Starts: 2024-3/0 Career-11/0

at Cleveland (9/8) Served in a reserve role on the offensive line contributing mostly on special teams.

vs. New Orleans (9/15) Saw limited action on special teams in his 10th career game.

vs. Baltimore (9/22) Contributed in a limited capacity on special teams.

10 Cooper Rush, QB Games/Starts: 2024-2/0 Career-28/6

| Att Last Game | | Yds | Pct | assing Yds/A TPLA | |) Int | Lng | Sk/Yds | Rtng |
|------------------|----------|---------------|--------------|-------------------------|--------|------------|----------|------------------|--------------|
| 2024 | 1 144 | 6 1,625 | 33.3 60.3 | 2.0 6.8 | C 8 |) 0 3 5 | 6 73t | 0/0 11/76 | 42.4 83.1 |
| Att | . Yo | Rush Is. A | | Lg T | D | Rec. | | eiving Avg. L | g TD |
| Last Game | | -1 -1 5 0 | | -1 15 | 0 0 | | | | |

at Cleveland (9/8) Entered the game in the fourth quarter on the final possession and took a knee to secure the Cowboys victory. vs. New Orleans (9/15) Came into the game late in the fourth quarter

on the Cowboys last possession where he completed one pass for six yards

vs. Baltimore (9/22) Did not play.

86 Luke Schoonmaker, TE Games/Starts: 2024-3/1 Career-20/1

| | Re | eceiving | | |
|---------------|--------|----------|-----|----|
| Rec. | Yds. | Avg. | Lg | TD |
| Last Game1 | 5 | 5.Õ | 5 | |
| 2024 7 | 48 | 6.9 | 15 | 0 |
| Career15 | 113 | 7.5 | 18t | 2 |
| | | | | |
| | Concer | iel Teen | | |

| | | Special le | ams | | | | | |
|--------|------|------------|-----|----|----|----|-----|-----|
| | Solo | Asst – | Tot | FF | FR | BP | BFG | BXP |
| Career | 2 | 0 - | 2 | | | | | |

at Cleveland (9/8) Played on offense and contributed on special teams in the season opener

- vs. New Orleans (9/15) Made his first NFL start at tight end and tallied six receptions for 43 yards - both career highs. Also saw limited action on special teams
- vs. Baltimore (9/22) Saw action in his 20th career game at tight end, notching one reception for five yards, while also contributing on special teams.

| Games∕ | 44 Ti ⁄Starts: | | | | | ⁄0 | |
|----------------------------------|--------------------------|------------|---------------|----|---------|---------|----------|
| Solo Last Game | Asst - | | l Teams FF | FR | BP | BFG | ВХР |
| 2024 2 Career 5 | 0 - 3 - | - 2 - 8 | | | | | |
| at Claveland (Q/Q) | Contril | outod c | loon c | | , civ n | unto fo | ur field |

at Cleveland (9/8) Contributed clean snaps on six punts, four field goals and three extra points while also making two special teams tackles

vs. New Orleans (9/15) Added clean snaps on four field goals, one PAT and one punt

vs. Baltimore (9/22) Tallied clean snaps in his 100th career game on four punts, two field goals and one extra point.

58 Mazi Smith, DT Games/Starts: 2024-3/3 Career-20/6

| Solo | Tackles Asst – | Tot | Sks/ Yds | Tkl/ Loss | QB Prs | PBU | FF-FR |
|-------------|-------------------|-----|-------------|--------------|-----------|-----|-------|
| Last Game3 | 0 - | 3 | | | | | |
| 2024 | 1 – | 4 | | | | | |
| Career11 | 7 – | 18 | 1.0(-9) | 2(-5) | 5 | | |

at Cleveland (9/8) Started at defensive tackle where he contributed to a defense who allowed 54 total yards and just one first down in the first half, its lowest since 2023 against the N.Y. Giants (11/12; 27 yards).

vs. New Orleans (9/15) Made his fifth career start at defensive tackle where he registered one stop.

vs. Baltimore (9/22) Played in his 20th career game where he tallied three tackles, a season high.

73 Tyler Smith, G Games/Starts: 2024-3/3 Career Career-34/34

at Cleveland (9/8) Started at left guard and blocked for an offense that tallied 265 net yards and 102 yards on the ground.

vs. New Orleans (9/15) Blocked for an offense that registered 353 net

yards with 68 on the ground. vs. Baltimore (9/22) Helped the offense log 412 net yards and 26 first downs. Allowed Prescott to pass for 379 yards and two touchdowns.

89 Brevyn Spann-Ford, TE

Games/Starts: 2024-3/0 Career-3/0

Receiving

Rec. Yds. Avg. Lg TD

Last Game 2024

at Cleveland (9/8) Made his NFL debut at tight end where he served as a blocker and played on special teams.
 vs. New Orleans (9/15) Contributed on offense at tight end and saw

limited action on special teams.

vs. Baltimore (9/22) Saw limited action on offense and special teams.

78 Terence Steele, T

Games/Starts: 2024-3/3 Career-65/60

at Cleveland (9/8) Started the season opener at right tackle and blocked for an offense that tallied 265 net yards and 102 yards on the ground.

- vs. New Orleans (9/15) Blocked for an offense that registered 353 net
- yards with 68 on the ground. vs. Baltimore (9/22) Helped the offense log 412 net yards and 26 first downs in his 65th career game. Allowed Prescott to pass for 379 yards and two touchdowns.

| 81 John Stephens, TE Games/Starts: 2024-0/0 Career-0/0 |
|--|
| Receiving Rec. Yds. Avg. Lg TD Last GameINACTIVE/INJURED - HAMSTRING 2024 Career |

at Cleveland (9/8), vs. New Orleans (9/15) and vs. Baltimore (9/22) Inactive/Injured - Hamstring

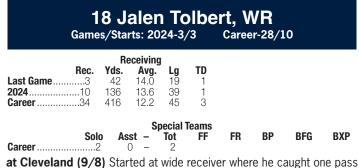
30 Juanyeh Thomas, S Games/Starts: 2024-3/0 Career-19/1

| Last Game | Solo | Tackl Ass | | Tot | | ks/ ds | Tkl/ Loss | QB Prs | PBU | FF-FR |
|-----------------------------|------|--------------|-------------|------------|-------------|-----------|--------------|-----------|-----------|-------|
| 2024 Career | 1 | 0 6 | - | 1 20 | | | | 1 | 4 | |
| Last Como | | olo | Asst | l Tea _ | Tot | FF | FR | BP | BFG | BXP |
| Last Game 2024 Career | | 2 | 0 0 2 | - | 2 2 5 | | | | 1 | |
| | No | P Vde | | Retur | ns FC I | a TD | No | Kickof | f Returns | la TD |

| | i unit neturna | | | | | | KICKUII IICIUIIIS | | | | | |
|-----------|----------------|------|----|----|----|-----|-------------------|------|----|----|--|--|
| No. | Yds. | Avg. | FC | Lg | TD | No. | Yds. | Avg. | Lg | TD | | |
| Last Game | | | | | | 2 | 58 | 29.Ō | 33 | 0 | | |
| 2024 | | | | | | 6 | 144 | 24.0 | 33 | 0 | | |
| Career | | | | | | 6 | 144 | 24.0 | 33 | 0 | | |
| | | | | | | | | | | | | |

 at Cleveland (9/8) Saw action in the season opener on defense where he made one tackle and predominately played special teams.
 vs. New Orleans (9/15) Registered his first stats as a returner, returning four kickoffs for 86 yards (21.5 avg) while also seeing limited action as a reserve safety.

vs. Baltimore (9/22) Fielded two kickoff returns for 58 yards (29.0 avg), while also registering two special teams tackles.



for 12 yards.

- vs. New Orleans (9/15) Made a start at receiver where he tallied six receptions for 82 yards.
- vs. Baltimore (9/22) Reeled in three receptions for 42 yards and his first touchdown of the season on his 10th career start while also contributing on special teams.

9 KaVontae Turpin, WR Games/Starts: 2024-3/0 Career-36/0

| | F | Receivin | g | | | Rus | shing | | |
|-----------------------------------|-----------|--------------|---------------|------|---------|-----------|--------------|----------|-----|
| Rec. | | | | TD | Att. | Yds. | Avg. | Lg | TD |
| Last Game3 20242 | 51 4 | 17.0 2.0 | 23 5 | 0 | 2 | 3 | 1.0 1.5 | 2 | 0 |
| Career | 191 | 10.6 | 34t | 4 | 16 | 130 | 8.1 | 46 | 1 |
| | Pu | nt Retu | rns | | | Kickof | f Return | IS | |
| No. | Yds. | Avg. | FC Lg | | No. | Yds. | Avg. | Lg | TD |
| Last Game0 | 0 | 0 | 2 (| , , | 0 | 00 | 045 | 05 | 0 |
| 2024 5 Career 47 | 96 478 | 19.2 10.2 | 2 60 50 60 | | 2 33 | 69 869 | 34.5 26.3 | 35 63 | 0 |
| | | | pecial T | aama | | | | | |
| 50 | lo A | sst – | Tot | FF | FR | BP | BFG | F | BXP |

- at Cleveland (9/8) Saw action on offense but predominately served as the teams KR/PR on special teams. Returned one kickoff for 34 yards and returned five punts for 96 yards and a touchdown. His 60-yard punt return for a touchdown was the first touchdown return of his career and the longest punt return of his career. It was Dallas' first punt return for a touchdown since 2017, when Ryan Switzer had an 83-yard touchdown return against Washington (11/30). The last time Dallas had a punt return for a touchdown in the season opener was in 1992 when Kelvin Martin returned a punt for a touchdown against Washington (9/7). Turpin became the fourth player in Cowboys history to record a punt return touchdown, a rushing touchdown and a receiving touchdown with the team. Only Bob Hayes, Kevin Williams and Wane McGarity have accomplished all three.
- vs. New Orleans (9/15) Played in his 35th career game where he primarily served as the teams returner, tallying one kickoff return for 35 yards. Also caught two passes for four yards and registered one carry for two yards. vs. Baltimore (9/22) Tallied career-highs in receptions (three) and re-
- ceiving yards (51) while recording his fourth career touchdown reception, first of the season.

| | 42 Deuce Vaughn, RB Games/Starts: 2024-3/0 Career-10/0 | | | | | | | | | | | |
|---|--|----------------------------------|--------------------------|--------------------------|----------------------------|-------------------------------------|-------------------------------------|----------------------|---------------------|--|--|--|
| Att. Last Game2 20247 Career30 | R Yds. 5 20 60 | Avg. 2.5 2.9 2.0 | Lg 4 13 | TD 0 0 0 | Rec. 1 2 9 | Rec Yds. 8 14 54 | eiving Avg. 8.0 7.0 6.0 | Lg 8 11 | TD 0 0 | | | |
| No. Career4 | | t Return Avg. 1 4.8 | IS FC L | g TD 1 0 | No. | Kickoff Yds. | Return Avg. | s Lg | TD | | | |

at Cleveland (9/8) Registered one carry for four yards and saw action on special teams.

vs. New Orleans (9/15) Added four carries for 11 yards and one reception for six yards while seeing limited action on special teams. vs. Baltimore (9/22) Played in his 10th career game where he carried

the ball twice for five yards and added one reception for eight yards.

41 Nick Vigil, LB Games/Starts: 2024-3/0 Career-100/53

| Last Game | Solo | Tackles Asst – | Tot | | ks/ ds | Tkl/ Loss | QB Prs | PBU | FF-FR | | |
|---|-----------------|-------------------|---------------------------------------|------------------------|----------------|--------------|------------------------|-----|------------------------------|--|--|
| 2024 Career | 0 | 1 – 172 – | | 5.0(| -22) | 16(-56) | 10 | 17 | 2-5 | | |
| Career | No. 3 | | ceptior Avg. 24.0 | 15 Lg 38t | TD 1 | 6 No. | Fumble F Yds. 13 | - | ies Lg TD 13 0 | | |
| Special Teams Solo Asst – Tot FF FR BP BFG BXP | | | | | | | | | | | |
| Last Game 2024 | | .1 0 .2 0 | - | 1 2 | | | | | | | |

Career12 11 – 23

- at Cleveland (9/8) Elevated from the practice squad and played on both defense and special teams, making his debut in a Cowboys uniform. Made two tackles, one on defense and the other on special teams.
- vs. New Orleans (9/15) Elevated from the practice squad for the second time this season where he saw action on defense and special teams
- vs. Baltimore (9/22) Elevated from the practice squad for the third time where he played on special teams in his 100th career game and notched a special teams tackle.

79 Matt Waletzko, T Games/Starts: 2024-0/0 Career-3/0

at Cleveland (9/8), vs. New Orleans (9/15) and vs. Baltimore (9/22) Inactive.

92 Carlos Watkins, DT Games/Starts: 2024-1/0 Career-73/37

| Solo | Tot | Sks/ Yds | Tkl/ Loss | QB Prs | PBU | FF-FR |
|-------------------------------|---------|-------------|--------------|-----------|-----|-------|
| Last Game 2024 Career73 | 143 | 6.0(-29) | 16(-46) | 12 | 7 | 1-3 |

| | Inte | rception | 15 | | F | umble F | Recover | ries | |
|---------|------|-------------|-----------|-----------|------------|-------------|-------------|-----------|-----------|
| No. | | Åvg. | Lg | TD | No. | Yds. | Avg. | Lg | TD |
| Career1 | | 29.0 | 29t | 1 | 3 | 0 | 0.0 | 0 | 0 |

vs. Baltimore (9/22) Signed with the team on Sept. 18 and played in his first game back in a Cowboys uniform four days later as a reserve defensive lineman.

91 Tyrus Wheat, DE Games/Starts: 2024-2/0 Career-1 Career-14/0

| Last Game 2024 Career | Solo A | ckles Asst – 1 – 1 – | Tot 2 4 | INACTIVE | Tkl/ Loss | QB Prs | PBU | FF-FR |
|-----------------------------|--------|--------------------------------------|----------------------|-----------------------|--------------|-----------|-----|-------|
| Last Game | Solo | Asst | | pecial Team Tot FF | | BP | BFG | BXP |
| 2024 Career | 0 4 | 1 1 | _ | 1 5 | | 1 | | |

at Cleveland (9/8) Registered two tackles on defense and made one tackle on special teams.

vs. New Orleans (9/15) Primarily played on special teams while also tallying two tackles on defense.

vs. Baltimore (9/22) Inactive.

| | | | | Willia 4-0/0-IR | - | DE eer-32 | 2/0 | |
|--------|------|-------------------|-----|-----------------------------------|--------------|--------------|----------|---------|
| 2024 | Solo | Tackles Asst – | Tot | Sks/ Yds Reserve/In | Tkl/ Loss | QB Prs | PBU | FF-FR |
| Career | 20 | 19 - | | 8.5(-53) | | 37 | 1 | 2-3 |
| Career | | 19 – | Sp | 8.5(-53) ecial Teams Tot FF | - () | 37 BP | 1 BFG | 2 B) |

• Tore his ACL in his left knee during a training camp practice. Underwent surgery later in the summer and spent the season on Reserve/Injured.

| | 6 Donovan Wilson, S Games/Starts: 2024-3/3 Career-69/46 | | | | | | | | | | | | |
|----------------------------------|--|-----------------|---------------------------|-------------|--------------|-----------|-----------------|--------|-----|--|--|--|--|
| Solo Last Game1 | Tackles Asst – 7 – | Tot | | ks/ ds | Tkl/ Loss | QB Prs | PBU | FF | -FR | | | | |
| 2024 | 14 – | | 8.5(| (-60) | 8(-20) | 16 | 2 12 | | 6-5 | | | | |
| No. | Inter Yds. | ceptior Avg. | | TD | F No. | umble F | Recover Avg. | | TD | | | | |
| Last Game | | | Ū | _ | _ | 105. | | | _ | | | | |
| 2024 1 Career 6 | 0 5 | 0.0 0.8 | 0 5 | 0 | 0 2 | 0 0 | 0.0 0.0 | 0 0 | 0 | | | | |
| So | olo Ass | | ecial ⁻ Tot | Teams FF | FR | BP | BFG | E | BXP | | | | |
| Career | 10 1 | _ | 11 | | | | | | | | | | |

at Cleveland (9/8) Started at safety where he recorded two tackles and a pass breakup.

vs. New Orleans (9/15) Made his 45th career start where he tallied seven tackles one interception and a pass breakup. vs. Baltimore (9/22) Notched eight tackles, a season high.