

NEWS RELEASE

ONE COWBOYS WAY ★ FRISCO, TEXAS 75034 🛧 P:972.497.4959 ★ WWW.DALLASCOWBOYS.COM

REGULAR SEASON GAME #7 - SUNDAY, OCTOBER 27, 2024
DALLAS COWBOYS AT SAN FRANCISCO 49ERS
LEVI'S STADIUM - SANTA CLARA, CALIF. - 7:20 P.M. (CDT)



NBC SPORTS/NBC 5 DFW PxP: Mike Tirico

Analyst: Cris Collinsworth
Sideline: Melissa Stark

105.3 EM

KRLD-FM 105.3 THE FAN

PxP: Brad Sham
Analyst: Babe Laufenberg
Sideline: Kristi Scales



KMVK-FM 107.5

PxP: Victor Villalba Analyst: Luis Perez



COMPASS MEDIA

PxP: Kevin Ray Analyst: Steve Beuerlein



PxP: Ryan Radtke Analyst: Mike Golic

\star COWBOYS PR ON TWITTER \star

The official Twitter account of the Dallas Cowboys Public Relations team (@DallasCowboysPR) will provide pertinent stats, information, transactions, game updates and more throughout the week and on gamedays. Follow us for the most up-to-date info related to the Cowboys organization.



QUICK FACTS:

Dallas Cowboys (3-3)

AT

San Francisco 49ers (3-4)



Regular Season Series Record:

San Francisco leads the series 16-14-1

Last Regular Season Meeting:

@ San Francisco 42, Dallas 10, Oct. 8, 2023

Last Meeting in San Francisco:

San Francisco 42, Dallas 10, Oct. 8, 2023

Last Cowboys Win:

@ Dallas 41, San Francisco 33, Dec. 20, 2020

Series Streak:

The 49ers have won the last three meetings, including postseason.

★ THIS WEEK'S SCHEDULE ★

Wednesday, Oct. 23

11:30 a.m. Coach McCarthy press conference 12:20 p.m. First portion of practice open to media

1:50 p.m. Locker room open

Thursday, Oct. 24

11:10 a.m. Coach McCarthy press conference 12:05 p.m. First portion of practice open to media

2:00 p.m. Locker room open

Friday, Oct. 25

12:30 p.m. Coach McCarthy conference call

Saturday, Oct. 26

No availability

Sunday, Oct. 27

7:20 p.m. Kickoff at San Francisco 49ers

PUBLIC RELATIONS CONTACTS

Tad Carper972-497-4953tcarper@dallascowboys.net
Scott Agulnek972-497-4956 sagulnek@dallascowboys.net
Dave Abbruzese972-497-4355 dabbruzese@dallascowboys.net
Bronte Hermesmeyer. 972-497-4252 bhermesmeyer@dallascowboys.net
Sara Littlejohn972-497-4803slittlejohn@dallascowboys.net
Kalie Smith972-497-4114kjsmith@dallascowboys.net
Emily Robbins972-497-4359erobbins@dallascowboys.net
Whitney Faulkner972-497-4955 wfaulkner@dallascowboys.net

\star BY THE NUMBERS \star

15

The Cowboys are 2-0 in primetime games in 2024. Since 2021, the Cowboys are 15-4 in primetime games, the most primetime wins and the highest primetime winning percentage (.789) during that span.

24

Since the bye week was instituted in 1990, the Cowboys hold a 24-11 record in games following the bye, tied with Buffalo for the third-most wins after a bye and behind only Philadelphia (26) and Denver (25).

31k

Dak Prescott surpassed 31,000 career passing yards in Week 6. He joined Kirk Cousins, Peyton Manning and Dan Marino as the only quarterbacks to reach that mark while throwing at least 210 touchdowns through 120 career games.

\star DALLAS COWBOYS OMG \star

The Dallas Cowboys website can be found at www.NFLOMG.com. Please follow the link and click on the Cowboys logo to access the team's page.

The Cowboys site contains the complete 2024 Media Guide, all weekly game notes and packets, player bios and rosters, Cowboys staff information and bios, weekly flip cards, a game tracker, all team and individual records and statistics, historical information, daily press releases and much more.

username: cowboysguest password: cowboys2024

* IABLE OF CONTENTS	×
Radio and TV broadcast info	1
Dallas Cowboys media schedule	1
Dallas Cowboys OMG info	
Cowboys PR contact info	
Dallas Cowboys 2024 schedule	2
This Week's Uniform Matchup	2
2024 Team Captains	2
What to watch for	
Mike McCarthy Facts and Figures	
2024 Coaching Staff	4
Mike McCarthy coaching record	5
Head coach bios	5
Series history	6
Primetime Cowboys	0
AT&T Stadium stats and figures	/
Pro Bowl Numbers	
Individual Notes	
Dak Prescott	
CeeDee Lamb	
Jake Ferguson	
Offensive Notes	
Trevon Diggs/DaRon Bland	
Micah Parsons	17
Defensive Notes	18
Special Teams Notes	
Unoffical Depth Chart	22
Pronunciation Guide	22
Alphabetical Roster	
Numerical Roster	24
Positional Roster	25
How The Cowboys Were Built	
Contract Status	27
Contract Analysis	28
When The Cowboys Were Built	29
Transactions by Date	30
Transactions by Player	31
Team and Individual Stats	32-40
2024 Regular Season/Defensive Stats	33-34
2024 Team Stats/Snap Count	35-36
GxG Player Participation	37
2024/2023 Stat Comparison	38
GxG Starters/Inactives	39
Non-Media Guide Bios	4U
2024 Bio Updates	41-00 50_70
ZUZ4 DIO OPUALES	59-70

★ 2024 TEAM CAPTAINS ★

The Dallas Cowboys select three team captains weekly throughout the season, as chosen by the team prior to that week's game. Below are the captains from each week of the 2024 season:

2024 Dallas Cowboys Captains

l
l
l
l

Week 3 - v	s. Baltimore
Offense	Tyler Smith
Defense	Micah Parsons
Special Teams	Israel Mukuamu

Week 5 - at Pittsburgh		
	Jake Ferguson	
Defense	Eric Kendricks	
Special Teams	Buddy Johnson	

Week 2 - vs.	New Orleans
Offense	CeeDee Lamb
Defense	Jourdan Lewis
Special Teams	Markquese Bell
Week 4 - at I	

Week 4 - at N.Y. Giants			
Offense	Zack Martin		
Defense	Donovan Wilson		
Special Teams	Trent Sieg		

Week 6 - vs.	Detroit
Offense	Rico Dowdle
Defense	. Chauncey Golston
Special Teams	Damone Clark

★ NFC EAST STANDINGS W L T Home Road PA Div. Con. PF **Team** Washington 5 2 0 3-0 2-2 1-0 3-1 218 152 Philadelphia4 2 0 2-1 2-1 1-0 3-2 134 115 Dallas 3 3 0 0-3 3-0 1-0 1-2 126 168 New York......2 5 0 0-4 2-1 0-3 1-4 99 149

2024 DALLAS COWBOYS SCHEDULE

DATE Sun., Sept. 8 Sun., Sept. 15 Sun., Sept. 22 Thurs., Sept. 26	REGULAR SEASON (TV) @ Cleveland Browns (FOX) NEW ORLEANS SAINTS (FOX) BALTIMORE RAVENS (FOX) @ New York Giants (Prime Video)	KICKOFF W, 33-17 L, 19-44 L, 25-28 W, 20-15
Sun., Oct. 5	@ Pittsburgh Steelers (NBC)*	W, 20-17
Sun., Oct. 13	DETROIT LIONS (FOX)	L, 9-47
Sun., Oct. 20	BYE	
Sun., Oct. 27	@ San Francisco 49ers (NBC)*	7:20 p.m.
Sun., Nov. 3	@ Atlanta Falcons (FOX)	Noon
Sun., Nov. 10	PHILADELPHIA EAGLES (CBS)	3:25 p.m.
Mon., Nov. 18	HOUSTON TEXANS (ESPN)	7:15 p.m.
Sun., Nov. 24	@ Washington Commanders (FOX)	Noon
Thurs., Nov. 28	NEW YORK GIANTS (FOX)	3:30 p.m.
Mon., Dec. 9	CINCINNATI BENGALS (ESPN)*	7:15 p.m.
Sun., Dec. 15	@ Carolina Panthers (FOX)	Noon
Sun., Dec. 22	TAMPA BAY BUCCANEERS (NBC)*	7:20 p.m.
Sun., Dec. 29	@ Philadelphia Eagles (FOX)	3:25 p.m.
Jan. 4/5	WASHINGTON COMMANDERS	TBD

Home Games in BOLD

Game times and television broadcasts are subject to change * Select Prime Time games subject to change, Week 18 TBD

\star uniform matchup \star

Below is this week's uniform matchup between the Dallas Cowboys at San Francisco 49ers:













@dallascowboys /dallascowboys

s @dallascowboys





\star WHAT TO WATCH FOR IN WEEK 8 \star

1

JALEN TOLBERT

Jalen Tolbert has already set single-season career-highs in both receptions (24) and receiving yards (290), surpassing his 2023 totals of 22 catches for 268 yards. Tolbert's two receiving touchdowns in 2024 are currently tied for his career-best that he set in 2023.

4

DAK PRESCOTT

- Dak Prescott led the Cowboys on a game-winning drive last time they played on Sunday Night Football. With one more game-winning drive, Prescott will tie Tony Romo (24 games) for the most game-winning drives in franchise history.
- Prescott, who already has the most rushing touchdowns among Cowboys quarterbacks all-time, needs one more rushing score to reach 30 career rushing touchdowns, which would tie with Walt Garrison for eighth in team history.

5

BRYAN ANGER

* Bryan Anger will play in his 200th game on Sunday at San Francisco. He would be the 32nd punter in league history to reach 200 career games.

9

KAVONTAE TURPIN

- In Week 6 against Detroit (10/13), KaVontae Turpin returned four kicks for 194 yards, a 48.5 kickoff return average that was the highest in a game in franchise history (min. three kick returns). Due to Turpin's success on kickoff returns, the Cowboys lead the league in kickoff return average (34.2) in 2024.
- * Turpin has seven kickoff returns of 30-plus yards in 2024, most in the NFL.

17

BRANDON AUBREY

- With one field goal from 50-plus yards, Brandon Aubrey will tie Brett Maher (19) for the second-most made field goals from 50-plus yards in franchise history. Dan Bailey has the most with 27 makes from 50-plus yards.
- * Aubrey leads the NFL with eight field goals from 50-plus yards in 2024. Aubrey set the franchise record for most makes from 50-plus yards in a season with 10 in 2023. The NFL record for most 50-yard makes in a season is 11, set by Daniel Carlson in 2022.

23

RICO DOWDLE

Rico Dowdle needs 94 yards from scrimmage on Sunday to reach 1,000 career scrimmage yards.

88

CEEDEE LAMB

- CeeDee Lamb has one reception of 25-plus yards in every game in 2024. With a 25-yard catch against the 49ers, Lamb will become the only Cowboy in the last 30 years with at least one 25-yard reception in seven straight games.
- * Lamb, currently with 5,967 career scrimmage yards, needs 33 scrimmage yards on Sunday to reach 6,000 yards from scrimmage in his career. He would be the 10th receiver in NFL history to reach the mark in his first 73 career games. Lamb would also be the sixth Cowboys receiver to reach 6,000 career scrimmage yards, joining Michael Irvin, Tony Hill, Drew Pearson, Dez Bryant and Bob Hayes.



DALLAS COWBOYS

- * Head Coach Mike McCarthy is 12-5 in games immediately following the break and 3-1 during his tenure with the Cowboys with the lone loss coming to Green Bay 31-28 in overtime in 2022.
- * Dallas is 3-0 on the road in 2024. With a win on Sunday, it would mark the first time since 2016 that the Cowboys start 4-0 on the road. Dallas started 6-0 on the road in 2016.
- * The Cowboys have 12 different players with at least a half sack in 2024, tied for second in the NFL and trailing only Chicago (13 players).
- Since 2021, Dallas is 13-3 in games following a loss, the second-highest win percentage in the NFL in weeks after a loss, trailing only Kansas City (12-2, .857).

MIKE McCARTHY

Head Coach

Baker University
Head Coach: 18th Year • NFL: 31st Year • Cowboys: 5th Year



★ WINNING HEAD COACH ★

The Dallas Cowboys named Mike McCarthy the ninth head coach in franchise history on Jan. 5, 2020. Along with 13 years of head coaching experience and 13 additional years as an assistant coach in the NFL, McCarthy came to Dallas with a 125-77-2 regular season coaching record - all with the Green Bay Packers (2006-18).

After a 45-28 record in four-plus seasons with Dallas, he owns the third-most wins (tied 15th all-time) and sixth-highest winning percentage (.617) among qualifying active NFL coaches. His teams have qualified for the postseason 12 times, won six NFC North Division titles and two NFC East titles, made four NFC Championship Game appearances and took home a Super Bowl XLV championship.

Most Regular Season Wins by Active Head Coach

Coach	Years	Won	Loss	Tied	Pct	
Andy Reid	1999-2024	264	144	1	.647	
Mike Tomlin	2007-2024	178	102	2	.635	
Mike McCarthy	2006-2024	170	105	2	.617	
Sean Payton	2006-2024	164	101	0	.619	
John Harbaugh	2008-2024	166	101	0	.619	

★ 2024 ASSISTANT COACHES ★

Booth (B); Sideline (S) OFFENSE

Brian Schottenheimer (S) Jeff Blasko (B) Rur Ramon Chinyoung Sr. (S) Ryan Feder (B) Evan Harrington (S) Chase Haslett (B) Robert Prince (S) Steve Shimko (B) Eric Simonelli (S) Scott Tolzien (B)	n Game Coord./Running Backs Offensive Line/Quality Control arterbacks/Game Management nsive Asst./Minority Fellowship
Scott Tolzien (B) Lunda Wells (S)	

DEFENSE

Mike Zimmer (S)	Defensive Coordinator
Greg Ellis (B)	Asst. Defensive Line/Quality Control
Cristian Garcia (B)	Asst. Defensive Backs/Quality Control
Paul Guenther (S)	Defensive Run Game Coordinator
Al Harris (S)	Asst. Head Coach/Defensive Backs
Cannon Matthews (S)	Safeties
Scott McCurley (S)	Linebackers
Darian Thompson (B) Jeff Zgonina (S)	Asst. Linebackers/Quality ControlDefensive Line

SPECIAL TEAMS

John Fassel (S))	Special Team	s Coordinator
Rayna Stewart	(S)	Asst. S	Special Teams

STRENGTH AND CONDITIONING/OPERATIONS

Harold Nash Jr. (S)	Strength and Conditioning Coordinator
Cedric Smith (S)	Asst. Strength and Conditioning
Kendall Smith (S)	Asst. Strength and Conditioning
Braylon Tatum (S)	Markus Paul Strength and Conditioning Intern
Justin Rudd (S)Co	paching Operations Manager/Football Analytics

★ McCarthy in Cowboys Lore ★

Mike McCarthy has led the Cowboys to double-digit wins in three consecutive seasons for the first time since 1991-96. McCarthy has stacked up wins since he arrived in Dallas in 2020, as his .616 winning percentage with Dallas is the second-highest among any head coach in franchise history:

Career Winning Percentage	- Co	wboys	Hea	d Coaches
Coach	W	Ĺ	Т	Win%
Barry Switzer, 1994-97	40	24	2	.625
Mike McCarthy, 2020-23		28	0	.616
Wade Phillips, 2007-10	34	22	0	.607
Tom Landry, 1960-88	.250	162	6	.607
Chan Gailey, 1998-99	18	14	0	.563
Jason Garrett, 2010-19	85	67	0	.559
Jimmy Johnson, 1989-93	44	36	0	.550
Bill Párcells, 2003-06		30	0	.531
Dave Campo, 2000-02	15	33	0	.313

\star McCarthy's record when... \star

Below is a look at Mike McCarthy's head coaching record under several different circumstances:

Regular season	11-11 181-116-2 Regular	Post
September	45-21 33-37-1 48-21 6-4	10-11 1-0
Playing at home	71-67 26-11	5-5 6-6 2-2 4-1
ThursdaySaturdaySundayMondayTuesday	4-1 139-85-2 11-10	3-2 7-9 1-0
Playing against the NFC EastPlaying against the rest of the NFCPlaying against the AFC	114-69-2	5-2 5-9 1-0
Playing on grass surfacePlaying on artificial surface		8-7 3-4
Post Bye Post Bye Home Post Bye Road	5-1	
When scoring 30-plus points When team scores first When team leads at halftime	118-38-2	7-3 5-2 10-2

\star McCarthy's head coaching record and coaching experience \star

	Regular Season					Postseason			
Year	Team W	Ľ	Т	Pct.	Result	W	L	Pct.	Result
2006	Green Bay 8	8	0	.500	2nd NFC North				
2007	Green Bay 13	3	0	.813	1st NFC North	1	1	.500	NFC Championship Game
2008	Green Bay 6	10	0	.375	3rd NFC North				
2009	Green Bay11	5	0	.688	2nd NFC North	0	1	.000	Wild Card Game
2010	Green Bay 10	6	0	.625	2nd NFC North	4	0	1.000	Super Bowl XLV
2011	Green Bay 15	1	0	.938	1st NFC North	0	1	.000	Divisional Game
2012	Green Bay11	5	0	.688	1st NFC North	1	1	.500	Divisional Game
2013	Green Bay 8	7	1	.531	1st NFC North	0	1	.000	Wild Card Game
2014	Green Bay 12	4	0	.750	1st NFC North	1	1	.500	NFC Championship Game
2015	Green Bay 10	6	0	.625	2nd NFC North	1	1	.500	Divisional Game
2016	Green Bay 10	6	0	.625	1st NFC North	2	1	.667	NFC Championship Game
2017	Green Bay 7	9	0	.438	3rd NFC North				
2018	Green Bay 4	7	1	.375					
2020	Dallas6	10	0	.375	3rd NFC East				
2021	Dallas12	5	0	.714	1st NFC East	0	1	.000	Wild Card Game
2022	Dallas12	5	0	.714	2nd NFC East	1	1	.500	Divisional Game
2023	Dallas12	5	0	.714	1st NFC East	0	1	.000	Wild Card Game
2024	Dallas3	3	0	.500					
Total	ls 170	105	2	.617		11	11	.500	

7	11 11 .500	Miami	3	2	0	0.600
		Minnesota	18	9	2	0.667
⁄ear	Position, Team	New England	3	3	0	0.500
		New Orleans	3	5	0	0.375
	Graduate Assistant, Fort Hays State	N.Y. Giants	12	3	0	0.800
	. Graduate Assistant, Pittsburgh	N.Y. Jets	3	1	0	0.750
	. Wide Receivers, Pittsburgh	Philadelphia	9	5	0	0.643
	. Offensive Quality Control, Kansas City Chiefs	Pittsburgh	1	4	0	0.200
995-98	. Quarterbacks, Kansas City Chiefs	San Francisco	6 0	3	0	0.667
999	. Quarterbacks, Green Bay Packers	Seattle	6	5	0	0.545
000-04	. Offensive Coordinator, New Orleans Saints	Tampa Bay	3	4	0	0.429
005	. Offensive Coordinator, San Francisco 49ers	Tennessee	2	2	0	0.500
006-18	. Head Coach, Green Bay Packers	Washington	7	6	0	0.538
020-24	. Head Coach, Dallas Cowboys	Totals	170	105	2	0.617

★ HEAD COACHES ★

MIKE McCARTHY (170-105-2, 18th Year, 45-28 with Dallas)

The Dallas Cowboys named Mike McCarthy the ninth head coach in franchise history on Jan. 8, 2020, and he has led the franchise to three consecutive playoff appearances for the first time since 1991-96. He also won 12 games in each of the last three seasons, the first time Dallas posted three consecutive 12-win seasons since 1993-95. The Cowboys 39 regular season wins since 2021 are the third-most in the NFL during the last three-plus years, trailing only Kansas City (43) and Buffalo (40).

McCarthy is in his 18th year as a head coach - 13 with Green Bay and four with Dallas - along with 13 years as an assistant coach in the NFL, including six as an offensive coordinator.

As a head coach, McCarthy has racked up a 170-105-2 regular season coaching record, and he owns the third-most wins (tied 15th all-time) among active NFL coaches. His teams have qualified for the postseason 12 times, won six NFC North Division titles, two NFC East titles, made four NFC Championship Game appearances and took home a Super Bowl XLV championship held at AT&T Stadium in Arlington, Texas, following the 2010 NFL season.

In 2023 McCarthy led the charges of a team that finished 12-5 for the third straight season. En route to the team's third straight playoff berth, the Dallas offense led the league in points-per-game (29.9) while the Cowboys finished with a +10 turnover differential for the third consecutive season. During his time in Green Bay, McCarthy was known as a prolific offensive mind and the primary play-caller for the Packers. McCarthy's offense finished fourth in the NFL in total offense and third in points-per-game through his 14-year stint with the club.

McCarthy is only the fourth head coach in NFL history to lead a single franchise to eight-or-more consecutive playoff appearances, joining Tom Landry, Chuck Noll and Bill Belichick. Those eight appearances from 2009-16 were more than the rest of the NFC North Division combined over that span (Minnesota, three; Detroit, three; Chicago, one).

McCarthy's nine playoff appearances overall are the most by a Packers coach since the NFL postseason began in 1933, and he guided the Packers to a franchise-record fourth consecutive division title in 2014. With the victory over Dallas in the 2016 playoffs, McCarthy surpassed Vince Lombardi and Mike Holmgren for the most playoff victories in team history (10).

KYLE SHANAHAN (67-55, 8th Year)

McCarthy vs. NFL (Reg. Season)

PCT

0.375

0.556

0.400

0.400

0.625

0.731

0.600

0.800

0.625

0.500

0.714

0.000

0.750

0.500

0.500

0.500

1.000

0.700

0.750

0

0

0

0

3 0

2 0

2 0

2 0

2 0

0 0

3 0

0

W L

3 5 0

5 4

2 3

5 3 0

19

3

5 3 0

20 8 0

0 1 0

2 2 0

Team

Arizona

Atlanta

Buffalo

Carolina

Chicago

Cincinnati

Cleveland

Dallas

Denver

Detroit

Green Bay

Indianapolis

Jacksonville

Kansas City

LA Chargers

LA Rams

Las Vegas

Houston

Baltimore

Kyle Shanahan, who is in his eighth year with the San Francisco 49ers, was named the 20th head coach in franchise history on Feb. 6 2017

In 2023 the 49ers posted a 12-5 campaign en route to their second consecutive NFC West title and a Super Bowl LVIII appearance. San Francisco claimed top-five marks in total offense (398.4), scoring offense (28.9), rushing yards-per-game (140.5) and passing yards-per-game (257.9).

The Shanahan era in the Bay Area began with two losing seasons in 2017 and 2018. The breakthrough season for Shanahan and the 49ers came in 2019 as the 49ers finished 13-3, claiming the NFC West Division title and appeared in Super Bowl LIV. San Francisco's offense ranked first in rushing touchdowns (23), second in points-per-game (29.9) and rushing yards-per-game (144.1) while the defense claimed second in total yards allowed-per-game (281.8).

With Shanahan at the helm, San Francisco has racked up four postseason appearances, three NFC West Division titles (2019, 2022-23), advanced to four NFC Championship Games (2019, 2021-23) and two Super Bowls (LIV, LVIII).

Meanwhile, the 49ers defense nabbed top-10 spots in total defense (303.9), rushing defense (89.7), sacks (48) and tied for first in interceptions (22).

Prior to arriving in San Francisco, Shanahan had 15 seasons of NFL coaching experience, including nine as an offensive coordinator at Atlanta (2015-16), Cleveland (2014), Washington (2010-13) and Houston (2008-09). Shanahan led an offense that ranked in the top-10 in the NFL in yards gained in six of his nine seasons as an offensive coordinator (2008-09, 2012-13 and 2015-16).

Shanahan was just 26 years old when he was named the wide receivers coach for the Houston Texans. He was elevated to the Texans offensive coordinator two years later at 28 years old, becoming the youngest coordinator in the NFL.

The Minneapolis, Minn., native played wide receiver at Duke before transferring to Texas.

PLAYER HIGHLIGHTS VS. SF ★

CeeDee Lamb - WR

Caught nine passes for 134 yards (14.9 avg.) in two regular season games against the 49ers. In the 2022 postseason contest at San Francisco, Lamb caught a postseason career-high 10 receptions for 117 yards.

Eric Kendricks - LB

Tallied 11 tackles, a pass deflection and a forced fumble in three games against San Francisco.

Jourdan Lewis - CB

Registered 12 tackles, a sack, one quarterback pressure, two tackles for loss, two passes defended, one forced fumble and a fumble recovery across three regular season games against San Francisco.

Dak Prescott - QB

Completed 53-of-81 (65.4%) of his passes for 632 yards, six touchdowns and three interceptions throughout three regular season games against the 49ers. Threw two touchdowns and racked up 245 passing yards in the Week 4 matchup of his rookie sea-

KaVontae Turpin - WR

Reeled in one catch for 26 yards to score the only Cowboys touchdown against San Francisco last season. Also contributed on special teams by returning two kickoffs for 33 yards.

2024 STAT COMPARISON

(league ranking)						
. •	Cowboys	<u>49ers</u>				
Record	3-3	3-4				
Scoring Avg. (NFL rank)	21.0 (20)	25.7 (8t)				
Opp. Scoring Avg. (NFL rank)	28.0 (31)	22.6 (16)				
Total Off. (NFL rank)	336.5 (12)	404.3 (3)				
Rushing Off. (NFL rank)	77.2 (32)	149.9 (7)				
Passing Off. (NFL rank)	259.3 (2)	254.4 (4)				
Total Def. (NFL rank)	356.5 (24)	318.0 (14)				
Rushing Def. (NFL rank)	143.2 (27)	112.9 (12)				
Passing Def. (NFL rank)	213.3 (19)	205.1 (16)				
Kickoff Return Avg.	34.2 (1)	26.0 (20)				
Punt Return Avg.	19.2 (2)	6.2 (30)				
Turnover Margin	-6 (28t)	+2 (10t)				
Penalties	43 (3t)	31 (14t)				
Penalty Yards	331 (6)	307 (7)				

BYE-BYE, BYE ★

This week's game at San Francisco marks the 36th game for Dallas following a regular season bye week. The Cowboys hold a 24-11 record in games following the bye, tied with Buffalo for the third-most wins after a bye since the off week was instituted in

In total, the Cowboys have played 23 times on the road after a bye and own a 15-8 record in those games, the most road wins after the bye week in the NFL since 1990.

Head Coach Mike McCarthy has a 12-5 record in games following a bye week, including a 3-1 record with the Cowboys.

ROAD WARRIORS ★

Dallas is 3-0 on the road in 2024 after winning just three away games in 2023. Since 2000, the Cowboys have started out the season 3-0 on the road just five times. Below are those four seasons, along with the Cowboys final road and overall records:

Season	Final Away Record	Overall Record
2003	4-4	10-6
2007	7-1	13-3
2014	8-0	12-4
2016	6-2	13-3
2022	TDD	TDD

The Cowboys are one-of-five teams undefeated on the road this season, including the Atlanta Falcons, Detroit Lions, Kansas City Chiefs and Minnesota Vikings.

SERIES HISTORY

Dallas and San Francisco share a historic rivalry dating back to 1960. The two squads have squared off 40 times, with San Francisco holding a narrow 20-19-1 advantage. The Cowboys have won six of the last 10 matchups. Below is a brief look into the outcome of each game in the series.

		Dal			Dal	
Date	Loc.	W/L	Score	Date	Loc. W/L	Score
11/10/63	3 SF	L	24-31	1/23/94	Dal** W	38-21
11/7/65	Dal	W	39-31	11/13/94	SF L	14-21
12/16/67	7 SF	L	16-24	1/15/95	SF** L	28-38
11/27/69	Dal	Τ	24-24	11/12/95	Dal L	20-38
1/3/71	SF**	W	17-10	11/10/96	SF W(OT)	20-17
1/2/72	Dal**	W	14-3	11/2/97	SF Ĺ ´	10-17
11/23/72	2 Dal	L	10-31	9/24/00	Dal L	24-41
12/23/72	2 SF*	W	30-28	12/30/01	Dal W	27-21
11/10/74	1 Dal	W	20-14	12/8/02	Dal L	27-31
12/12/77	7 SF	W	42-35	9/25/05	SF W	34-31
9/9/79	SF	W	21-13	11/23/08	Dal W	35-22
10/12/80	Dal Dal	W	59-14	9/18/11	SF W(OT)	27-24
10/11/81	l SF	L	14-45	9/7/14	Dal L	17-28
1/10/82	SF**	L	27-28	10/2/16	SF W	27-17
12/19/83	3 SF	L	17-42	10/22/17	SF W	40-10
12/22/8	5 SF	L	16-31	12/20/20	Dal W	41-33
10/15/89	9 Dal	L	14-31	1/16/22	Dal^ L	17-23
11/11/90) Dal	L	6-24	1/22/23	@SF* L	12-19
1/17/93	SF**	W	30-20	10/8/23	@SF L	10-42
10/17/93	3 Dal	W	26-17			

NFC Championship *NFC Divisional Round **^Wild Card Round

INSIDE THE SERIES HISTORY

The rivalry between the Dallas Cowboys and San Francisco 49ers has been around since the Cowboys entered the NFL in 1960.

In 40 games of the series there have been:

- 19 games decided by double digits
- Ten games decided by less than a touchdown
- One tie 24-24 (11/27/69)
- A five-game winning streak by Dallas from 1972-1980
- A six-game losing streak by Dallas from 1981-1990
- A 45-point win by Dallas (10/12/80) tying the third-largest margin of victory in franchise history A 32-point loss by Dallas (10/8/23) - biggest series loss
- 59 points scored by Dallas (10/12/80) tying the most points in a game in franchise history
- Nine playoff games a 5-4 Dallas record six NFC Champion ship games (4-2), two Divisional playoff games (1-1) and a Wild Card game (0-1)
- A 10-11 Cowboys record when playing in San Francisco

PRIMETIME COWBOYS *

Dallas was 5-1 in primetime bouts in 2023, the most primetime wins among all NFL teams. The Cowboys are 2-0 in primetime games in 2024

Since 2021, the Cowboys are 15-4 in primetime games, the most primetime wins and the highest primetime winning percentage (.789) during that span:

Winning Percentage in Primetime Games - NFL 2021-24

leam	W	L	Win%
Dallas	15	4	.789
Detroit	7	2	.778
Baltimore	12	4	.750
Kansas City	14	5	.737
Buffalo		6	.700

Sunday will mark the Cowboys NFL-high 81st appearance on NBC's Sunday Night Football, well ahead of the second place Pittsburgh Steelers, who have appeared in 58 NBC SNF games.

All-time, Dallas is 41-39 on Sunday Night Football.
Forty-three of the Cowboys prior 59 NBC SNF appearances have averaged at least 20 million viewers - also an NFL-high - and the Cowboys own a 32-27 record in those 59 games.

★ HOME IS WHERE THE TDS ARE ★

Dak Prescott has proven to be one of the top quarterbacks in the league when playing at home. Since he entered the league in 2016, Prescott's 140 total touchdowns (121 passing, 19 rushing) at AT&T Stadium are the most combined passing and rushing touchdowns at home during that span:

Passing and Rushing Touchdowns at Home - NFL Since 2016

Player	Gms	PassTD	RushTD	TotTD
Dak Prescott	61	121	19	140
Russell Wilson	61	126	8	134
Kirk Cousins	65	122	7	129
Aaron Rodgers	56	117	7	125
Tom Brady		118	6	124
Josh Allen	51	95	27	122

Overall, Dallas has scored 135 touchdowns in 36 games at home versus 94 touchdowns in 37 games on the road since 2020. Dallas' 135 home touchdowns lead the NFL over that span:

Overall Touchdowns at Home Since 2020 - NFL

Team	Games	TD	TD/G	Pts/G
Dallas	36	135	3.75	32.0
Buffalo	37	134	3.62	30.2
Detroit	36	121	3.36	27.7
Green Bay	37	117	3.16	26.2
Philadelphia	36	112	3.03	26.8
Baltimore		112	3.11	26.3

★ HOME COOKING ★

Since AT&T Stadium opened in 2009, Dallas has posted a 74-50 regular season record at home. Since Head Coach Mike McCarthy arrived in 2020, the Cowboys have utilized their home field advantage, going 25-11 at AT&T Stadium, tied for the fourth-most home wins in the NFL since 2020:

NFL Team Home Wins Since 2020

Games	W	L	- 1	Win %
37	30	7	0	.811
37	28	9	0	.757
37	28	9	0	.757
36	25	11	0	.694
37	25	12	0	.676
	37 37 37	37 30 37 28 37 28 36 25	37 30 7 37 28 9 37 28 9 36 25 11	37 30 7 0 37 28 9 0 37 28 9 0 36 25 11 0

★ POINT MEN AT HOME ★

Dallas lit up the 175-foot scoreboard at AT&T Stadium in 2023, as it led the NFL with 37.4 points-per-game at home. The Cowboys scored 299 total points at home in 2023, a single-season franchise record and the fifth-most home points in a single NFL regular season.

Since Head Coach Mike McCarthy arrived in 2020, Dallas is averaging 32.0 points-per-game at home, most in the NFL during that span:

Points-Per-Game at Home - NFL 2020-24

Team	PPG	Team	PPG
Dallas	32.0	Baltimore	26.8
Buffalo	30.2	Philadelphia	26.3
Detroit	27.7	I Green Bay	26.2



★ AT&T STADIUM RECORD... ★

The Dallas Cowboys are in their 16th regular season calling AT&T Stadium home. Dallas' first game at the venue was on Sept. 20, 2009 - a 31-33 loss to the N.Y. Giants. The club's first win came a week later with a 21-7 decision over Carolina.

came a week later with a 21-7 decision over Carolina.

Dallas was 8-0 at AT&T Stadium in 2023, and before losing to New Orleans in Week 2 of 2024, they held a 16-game win streak at home, the second-longest home win streak in franchise history (18 from 1979-81). Dallas joined the New England Patriots as the only teams since 2000 to win at least 16 straight regular season home games. Below is a breakdown of the club's record at AT&T

Regular season.....74-50

Postseason Overall					
September October November December January			17-15 20-16 18-9		ost -3
Playing at noon Playing at 3:30 Playing in prime time			24-11	1	-3 !-0
Thursday Saturday Sunday Monday			2-2 59-35	2	?-0 -3
Fully closed stadium Fully open stadium Roof open, doors close Roof closed, doors ope	ed		12-11 2-5	3	3-3
Playing against the NF Playing against the NF Playing against the AF			30-15 26-20 18-14		-0 2-3
Team W L Arizona 0 3 Atlanta 3 1 Baltimore 1 1 Buffalo 1 1 Carolina 2 1 Chicago 2 2 Cincinnati 2 0 Cleveland 1 1 Denver 0 2 Detroit 5 2 Green Bay 0 3 Houston 2 0	Team-b Pct	Minnesota New Englan New Orlean N.Y. Giants N.Y. Jets Philadelphia Pittsburgh San Francis Seattle Tampa Bay. Tennessee . Washington	d1 s2101 i91 co133	L 113516112124	Pct .500 .500 .400 .667 .500 .500 .500 .500 .750 .000 .733
Jacksonville1 1	.500 1.000 .000 .800	Postseasor Detroit Green Bay Philadelphia	1 0	0 2 0	1.000 .000 1.000

Dallas finished 2023 with an 8-0 record at AT&T Stadium in 2023. It marked just the fourth time in franchise history that Dallas went undefeated at home, joining the 1980, 1981 and 1969 teams.

Seattle.....1

San Francisco...0

Undefeated Seasons at Home – Dallas Cowboys Consec. Home

Season	Wins	Wins	Record	
2023	8	8	8-0	
1981	8	8	8-0	
1980	8	8	8-0	
1969	6	4	6-0-1	

396.5 39

Dallas' offense has averaged 400.6 yardsper-game at AT&T Stadium since 2020, most in the NFL. The Cowboys have intercercepted 39 passes at home since 2020, tied for second in the NFL. 278.8

1.000

Dallas is averaging 281.1 passing yardsper-game at home since 2020, first in the NFL.

\star THE DALLAS COWBOYS - A CHAMPIONSHIP TRADITION \star

SUPER BOWL CHAMPIONSHIPS

New England Patriots	6
Pittsburgh Steelers	6
DALLAS COWBOYS	5
San Francisco 49ers	
Green Bay Packers	4
New York Giants	4
Denver Broncos	3
Kansas City Chiefs	3
Oakland Raiders	
Washington Commanders	3

POSTSEASON GAMES

DALLAS COWBOYS.	67
Pittsburgh Steelers	64
Green Bay Packers	63
San Francisco 49ers	
New England Patriots	59
StL/LA Rams	54
Minnesota Vikings	52

SUPER BOWL APPEARANCES

New England Patriots	11
DALLAS COWBOYS	8
Pittsburgh Steelers	8
Denver Broncos	8
San Francisco 49ers	8
Kansas City Chiefs	6
Green Bay Packers	
Miami Dolphins	
New York Giants	
Oakland Raiders	
Washington Commanders	5
•	

CONSEC. POSTSEASON APPEARANCES

New England Patriots (2009-19)11
DALLAS COWBOYS (1975-83)9
Indianapolis Colts (2002-10) 9
DALLAS COWBOYS (1966-73)8
Pittsburgh Steelers (1972-79) 8
Los Angeles Rams (1973-80) 8
San Francisco 49ers (1983-90)8

POSTSEASON VICTORIES

San Francisco 49ers	38
New England Patriots	37
Green Bay Packers	37
DALLAS COWBOYS	. 36
Pittsburgh Steelers	36
StL/LA Řams	
Oak/LV Raiders	25
New York Giants	25
Philadelphia Eagles	25

CONSECUTIVE WINNING SEASONS

DALLAS COWBOYS (1966-85)	
New England Patriots (2001-19)	19
Oakland Raiders (1965-80)	16
San Francisco 49ers (1983-98).	16
Chicago Bears (1930-44)	15
Green Bay Packers (1934-47)	14

POSTSEASON APPEARANCES

DALLAS COWBOYS	. 36
Green Bay Packers	36
Pittsburgh Steelers	34
New York Giants	33
Cle./StL/LA Rams	32
Minnesota Vikings	31
Philadelphia Eagles	
Indianapolis Colts	
San Francisco 49ers	
New England Patriots	28
Chicago Bears	27

ALL-TIME REGULAR SEASON WINNING %

DALLAS COWBOYS	0.576
Green Bay Packers	0.572
Baltimore Ravens	0.571
Chicago Bears	0.556
Miami Dolphins	0.553
New England Patriots	0.552
Kansas City Chiefs	

	46 SONS OR-BE	OF ETTER	POSTS APPEA	36 SEASON RANCES	20 DIVIS TITI	SION	CHAM GAME	FINA	SHIP LIST		C ONSHIPS	5 SUPER CHAMPIO	BOWL
1965 1966 1967 1968 1969 1970 1971 1972 1973 1974 1975 1976 1977 1978 1980 1981	1982 1983 1984 1991 1992 1993 1994 1995 1996 1998 2003 2005 2006 2007 2008	2009 2011 2012 2013 2014 2016 2017 2018 2019 2021 2022 2023	1966 1967 1968 1969 1970 1971 1972 1973 1975 1976 1977 1978 1980 1981 1982 1983	1991 1992 1993 1994 1995 1996 1998 1999 2003 2006 2007 2007 2009 2014 2016 2018 2021 2022	1966 1967 1968 1969 1970 1971 1973 1976 1977 1978 1979 1981 1985	1992 1993 1994 1995 1996 1998 2007 2009 2014 2016 2018 2021 2023	1966 1967 1970 1971 1972 1973	1975 1977 1978 1980 1981 1982	1992 1993 1994 1995	1970 1971 1975 1977 1978	1992 1993 1995	1971 1977	1992 1993 1995



\star PRO BOWL COWBOYS \star

Over the last decade, Dallas has selected 15 players in the NFL Draft that have gone on to make at least one Pro Bowl - the most in the NFL over that span. Baltimore has selected the second-most with 12 Pro Bowl draft picks since 2014. Since 1989 Dallas has sent 61 different players to the Pro Bowl, and of those, Dallas drafted 43.

COWBOYS PRO BOWL DRAFT PICKS SINCE 2014 (BY YEAR DRAFTED)

2014: Zack Martin (9)*

2014: DeMarcus Lawrence (4)

2015: Byron Jones (1)*

2016: Dak Prescott (3)

2016: Ezekiel Elliott (3)*

2016: Jaylon Smith (1)

2018: Leighton Vander Esch (1)*

2019: Tony Pollard (1)

*First round picks



2020: Tyler Biadasz (1) 2020: Trevon Diggs (2)

2020: CeeDee Lamb (3)*

2021: Micah Parsons (3)*

2022: DaRon Bland (1)

2022: Jake Ferguson (1)

2022: Tyler Smith (1)*

DAK PRESCOTT NOTES



All-Time Ranks - Cowboys QBs

1st 2nd 3rd

- Completion Pct. (66.8%)

- Passing Touchdowns (210)

- Passing Yards (31,061) - Attempts (4,097)

- Completions (2,737)

- Total Wins (76)

★ 30K CLUB ★

In Week Three against Baltimore (9/22), Dak Prescott surpassed 30,000 career passing yards. Prescott has the eighth-most passing yards in an NFL player's first 120 career games:

Most Passing Yards in First 120 Career Games NFL History

Player, Team	PassYds
Matthew Stafford, Det	33,313
Dan Marino, Mia	31,683
Kurt Warner, StL	31,594
Kirk Cousins, Was/Min	31,385
Peyton Manning, Ind	31,314
Jared Goff, LAR/Det	
Matt Ryan, Atl	31,148
Dak Prescott, Dal	

\star MOVING UP THE CHARTS $^{ au}$

Dak Prescott has thrown for 300-plus yards in two games during 2024 (vs. Baltimore and at Pittsburgh). Prescott's 28 career games with at least 300 yards through the air are second in Cowboys history:

Player Tony Romo	Games
Tony Romo	46
Dak Prescoll	
Trov Aikman	13
Danny White	10

Prescott's two 300-yard games in 2024 make him one-of-eight quarterbacks to have multiple 300-yard passing games.

★ PRIMETIME PRESCOTT ★

Dak Prescott has shined under the lights in crucial primetime games. Prescott has a 26-11 (.703) career record in primetime games, one-of-four quarterbacks with a winning percentage of .700-or-higher in primetime starts since 1970 (minimum 25 starts):

All-Time Win Percentage in Primetime - NFL QBs

Silice 1970					
Player V	V L	Т	Win%		
Steve Young, SF2	3 7	0	.767		
Joe Montana, SF 2	2 8	0	.733		
Peyton Manning, Ind/Den 4	7 18	0	.723		
Dak Prescott, Dal 2	6 11	0	.703		

\star DAK TO THE FUTURE \star

Now in his ninth pro season, Dak Prescott ranks first in completion percentage (66.8%), second in passing touchowns (210), third in completions (2,737), attempts (4,097), passing yards (31,061) and fourth in wins (76) in team history:

Dallas Cowboys All-Time QB Chart

WINS AS STARTER	PASSING YARDS
Troy Aikman 94	Tony Romo 34,183
Roger Staubach 85	Troy Aikman32,942
Tony Romo78	Dak Prescott31,061
Dak Prescott 76	Roger Staubach22,700
Danny White62	Danny White21,959
,	,
ATTEMPTS	PASSING TOUCHDOWNS
Troy Aikman4,715	Tony Romo 247
Tony Romo 4,335	Dak Prescott 210
Dak Prescott 4,097	Troy Aikman 165
Roger Staubach 2,958	Danny White155
Danny White2,950	Roger Staubach 153
Danny Winto2,000	1 togor otdabaori 100
COMPLETIONS	COMPLETION PCT
Troy Aikman2,898	Dak Prescott 66.8%
Tony Romo 2,829	Tony Romo65.3%
Dak Prescott 2,737	Troy Aikman61.5%
Danny White1,761	Danny White59.7%
Roger Staubach 1,685	Roger Staubach57.0%
-	-

\star LEADING THE CHARGE \star

Over the last four seasons, the Cowboys are scoring 26.9 offensive points-per-game when Dak Prescott is under center, second-most in the NFL by any quarterback with 25-or-more starts since 2021:

Offensive Points-Per-Game With Starting Quarterback NFL - 2021-24

141 -	- LUL I -LT	
QB, Team	GS	PPG
Brock Purdy, SF	28	28.4
Dak Prescott, Dal	51	26.9
Josh Allen, Buf		26.8
Lamar Jackson, Bal	47	26.2
Patrick Mahomes, KC.		25.4

25+

Dak Prescott completed four passes of 25-plus yards in Week Five at Pittsburgh (10/6), tied for the second-most completions of 25-plus yards in Week Five, trailing only Chicago's Caleb Williams (five).

DAK PRESCOTT NOTES, CONT.

DAK'S RECORD WHEN... *

Since taking over as Dallas' starting quarterback in 2016, Dak Prescott has compiled a 76-44 regular season record in 120 career starts, and he is 2-5 in the postseason. Below is a look at Prescott's record under several different circumstances:

Playing at home:Playing on the road:	Regular 43-18 33-26	Post 1-3 1-2
Playing indoors:Playing outdoors:	40-17 36-26	1-3 1-2
Playing against the NFC East:Playing against the NFC (non-NFC East) Playing against the AFC:	33-8): 25-20 18-16	2-5
Playing on Thursday: Playing on Saturday. Playing on Sunday: Playing on Sunday night	3-0 52-36 13-8	1-1 0-4
Playing on Monday night: Playing on artificial turf: Playing on natural grass:	58-29	1-0 1-3 1-2
Offense totals over 400 yards:	42-14 18-10 44-19	1-2 1-2 1-3 2-5
Throws only one touchdown: Throws more than one touchdown: Completes 65.0%-or-more of his passes Averages more than 7.0 yards-per-attempth Has more than one Big Play (25+) passin	48-18 : 56-15 ot 58-15	1-3 1-2 2-1 1-2 2-2
Throws no interceptions: Throws one interception: Throws more than one interception: Records at least 100.0 passer rating:	17-16 7-15	1-1 1-2 0-2 1-1
Commits no turnovers	43-10	1-1
Against teams with winning record: Against teams with .500 record: Against teams with losing record:	24-23 15-9 37-11	1-5 1-0
Has between one-five rush attempts Has five-or-more rush attempts	49-35 26-9	0-4 2-1
Sacked one time-or-less: Sacked more than once:		2-2 0-3
September: October: November: December: January:	18-9 19-12	2-5
Team-by-team Team W L Pct Team	W	L Pct
Atlanta	ohia 9 yh 2 ncisco . 2 1 say 2 ee 1 tton 11 ason ay 0	1 .667 1 .667 2 .500 2 .867 1 .500 4 .692 0 1.000 1 .667 3 .250 2 .500 1 .500 2 .846

LA Chargers 2

LA Ramš 2

Las Vegas 1

Miami 1

2

.500

.500

.500

★ QB WINS ★

In his ninth season as the Dallas Cowboys quarterback, Dak Prescott has proven to be a winner, as his 76 regular season victories are fourth in team history and rank third among NFL quarterbacks since 2016:

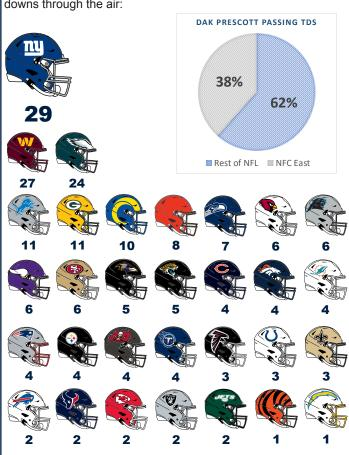
Wins by Starting NFL QB - 2016-24					
Player	W	L	Т	Win%	
Patrick Mahomes, KC	80	22	0	.784	
Tom Brady, NE/TB	79	31	0	.718	
Dak Prescott, Dal	76	44	0	.633	
Jared Goff, LAR/Det	71	51	1	.581	
Aaron Rodgers, GB/NYJ	70	41	1	.629	
Russell Wilson, Sea/Den/Pit.	70	54	1	.564	

Since 2016, Prescott has more wins against his division than any other NFL quarterback, going 33-8 in games he has started against the NFC East:

	Player Wins
Dak Prescott, Dal 33	Patrick Mahomes, KC31
Tom Brady, NE/TB 31	Aaron Rodgers, GB/NYJ 27

\star PRESCOTT TDs BY TEAM \star

Dak Prescott has thrown a touchdown pass against all 31 NFL teams in the regular season. He is the 30th quarterback in NFL history to throw at least one touchdown pass against 31-or-more opponents. Below is a team-by-team breakdown of his touchdowns through the air:



Prescott has added 14 passing touchdowns in his postseason career. Below is a team-by-team breakdown of his postseason touchdowns through the air:



.A. Rams 0

2

.000

0 1.000

0 1.000

San Francisco. 0

Seattle.....1

Tampa Bay 1

DAK PRESCOTT NOTES, CONT.

\star LEADING THE WAY \star

Dak Prescott has aired it out early in 2024, as his 224 pass attempts are tied for seventh in the NFL. Prescott is also averaging 267.0 passing yards-per-game, fourth among quarterbacks in 2024:

NFL Passing Yards-Per-Game - 2024

QB, Team	Games	Att	PsYds	Yds/Game
Geno Smith, Sea	7	279	1,985	283.6
Jordan Love, GB	5	179	1,351	270.2
Jared Goff, Det	6	174	1,610	268.3
Dak Prescott, Dal.	6	224	1,602	267.0
Baker Mayfield, TB	7	234	1,859	265.6

\star QB RATINGS AT 100.0 \star

In 2023 Prescott had 11 games with a 100.0 rating, most in the NFL. Thus far in 2024, Prescott has recorded a 100.0 passer rating in one contest. Overall, he has 62 career games with a 100.0 passer rating, second in team history:

100.0 QB Rating Games - Cowboys History							
Player		Player	Games				
Tony Romo	67	Roger Staubach	37				
Dak Prescott		Danny White					
Troy Aikman	44						

Prescott's 11 games in 2023 also tied his franchise record that he set in 2016 for the most 100.0 rating games in a season.

Prescott's 62 career games with at least a 100.0 rating from 2016-24 are the second-most 100.0 rating games by a quarter-back in his first nine seasons in NFL history:

100.0 QB Rating Games - First Nine Seasons						
Player		Seasons				
Russell Wilson	74	2012-20				
Dak Prescott	62	2016-24				
Matt Ryan	61	2008-16				
Patrick Mahomes	54	2018-24				

★ QUICK DRAW DAK ★

Per *PFF*, Dak Prescott recorded an average time to throw of 2.34 seconds-per-dropack in the Week 1 win at Cleveland (9/8), the fastest among starting quarterbacks in Week 1.

Overall in 2024, Prescott is averaging 2.60 seconds-per-dropback, seventh in the league:

Average Time To Throw - Per Dropback 2024

Player	Avg Release			
Aaron Rodgers	, NYJ 2.51	Joe Flacco	o, Ind2.	58
Andy Dalton, C	ar2.54	Jordan Lov	ve, GB2.	59
Kirk Cousins, A	tl2.55	Dak Preso	ott, Dal 2.	60
Derek Carr, NO	2.57	Matthew S	taffórd, LAR2.	64

★ DOWN FIELD DAK ★

Dak Prescott pushed the ball down the field in 2023, tying for fourth in the league with 62 big play (20+ yards) passes. Through five games in 2024, Prescott has continued to seek out big plays in the passing game, as his 18 completions of 20-plus yards are tied for 12th in the NFL:

Ria	Play	Passes	- NFI	2024

Player	20+ Comp	Player Kirk Cousins, Atl	20+ Comp
Brock Purdy, SF	26 ·	Kirk Cousins, Atl	20 ·
Josh Allen, Buf	23	Jayden Daniels, W	/as 19
Jared Goff, Det	23	Jordan Love, GB	19
Aaron Rodgers, N	′J 23	C.J. Stroud, Hou	19
Sam Darnold, Min.		Dak Prescott, Dal	
Trevor Lawrence, J	lax 21	Baker Mayfield, TE	3 18
Bo Nix, Den		Geno Smith, Sea.	

★ QBS MULTIPLE TOUCHDOWNS ★

Dak Prescott had 11 multi-passing touchdown games in 2023, tied with Jordan Love for most in the NFL and tied for second in single-season franchise history:

Multi-Passing Touchdown Games in a Season Cowbovs History

	00118090		
Player, Season	Games	Player, Season	Games
Tony Romo, 2007		Tony Romo, 2014	11
Dak Prescott, 2023	11	Tony Romo, 2011	11
Dak Prescott, 2021.	11		

Prescott has three multi-touchdown game in 2024, and his 66 career games with two-or-more touchdown passes rank second in team history behind Tony Romo (79).

Prescott also recorded three-or-more touchdown passes in six games in 2023, most in the NFL. Prescott's 36 career three-touchdown games rank second in franchise history:

Three Passing	Touchdown	Games - Dallas Co	wboys
Player	Games	Player	Games
Tony Romo	40	Roger Staubach	17
Dak Prescott	36	Don Meredith	14
Danny White	20	Troy Aikman	20

Prescott threw four touchdowns in four games in 2023, most in the NFL. His 11 career games with four scores through the air are the most in franchise history:

		Games - Dallas Cov	
Player	Games	Plaver	Games
Player Dak Prescott	11	Don Meredith	6
Tony Romo	10	Troy Aikman	3
Danny White	8	Craig Morton	2

★ COMPLETE CONTROL ★

Dak Prescott led the league with a 69.5 completion percentage in 2023. In Week Four at the New York Giants (9/26), Prescott completed 81.5% of his pass attempts, the eighth game since 2021 where he completed at least 80.0% of his attempts, most in the NFL since the 2021 season:

Games with 80.0% Completion Percentage - NFL 2021-24						
Player, Team G	ames	Player, Team	Games			
Dak Prescott, Dal	8	Trevor Lawrence, Jax	5			
Tua Tagovailoa, Mia		Lamar Jackson, Bal	5			
Jared Goff, Det		Joe Burrow, Cin	5			
Kyler Murray, Ari	5	l '				

★ FOUR STAR RATING ★

Dak Prescott ranks eighth in NFL history in passer rating, edging out Tony Romo (97.1) as the highest-rated passer in Cowboys history (min. 1,500 pass attempts):

All-Time NFL Quarterback Rating

TD/INT

1							I D/III I	
Player	Att	Cmp	Pct	Yds	TD	Int	Ratio	Rate
Aaron Rodgers 7	7,917	5,159	65.2	60,718	485	112	4.33	102.9
Patrick Mahomes . 3	3,777	2,513	66.5	29,813	225	71	3.17	102.4
Russell Wilson 5	5,694	3,684	64.7	43,917	336	106	3.17	100.0
Joe Burrow 2	2,121	1,447	68.2	15,842	111	39	2.85	99.8
Lamar Jackson 2	2,310	1,497	64.8	17,697	140	47	2.98	99.7
Deshaun Watson2	2,305	1,527	66.2	17,904	123	48	2.56	98.8
Drew Brees 1	0,551	7,142	67.7	80,358	571	243	2.35	98.7
Dak Prescott 4	1,097	2,737	66.8	31,061	210	80	2.63	98.3
Kirk Cousins 5	5,419	3,627	66.9	41,301	280	117	2.39	97.8
Jimmy Garoppolo . 1	1,894	1,277	67.4	15,494	94	51	1.84	97.7

DAK PRESCOTT NOTES, CONT.

★ AIR IT OUT ★

Dak Prescott started out the year aggressive in his decision making in 2024, pushing the ball downfield in an effort to pick up chunk plays for the offense. Prescott is averaging 8.2 air yardsper-attempt in 2024, the sixth-highest mark in the NFL and tied for the second-highest in his career:

Air Yards-Per-Attempt, per TruMedia - NFL 2024 min. 120 attempts

Player	AY/Att	Player	AY/Att
Brock Purdy, SF	9.7	∣ Player ∣ <i>Dak Prescott, Dal</i>	8.2
		Derek Carr, NO	
Sam Darnold, Min		Kyler Murray, Ari	
Jordan Love, GB		Will Levis, Ten	
Josh Allen, Buf	8.8	Bo Nix, Den	7.7

Below is a year-by-year breakdown of Prescott's air yards-perattempt:

Dak Prescott Air Ya	ards-Per-Atter	npt, Career	Breakdown
Year	Att	Air Yds	AY/Att
2016	459	3.743	8.2
2017	490	3.950	8.1
2018	526	3.973	7.6
2010	506	E'E07	0.4

490	3.950	8.1
526	3,973	7.6
	5.587	9.4
	1.762	7.9
596	4.629	7.8
394	3,223	8.2
590	4.579	7.8
224	1.833	8.2
	526 596 222 596 394	526 3,973 596 5,587 222 1,762 596 4,629 394 3,223 590 4,579

★ PRESCOTT TDs BY PLAYER ★

In his ninth pro season, Dak Prescott has thrown 210 touchdown passes - second all-time in team history. Below is his individual touchdown totals:

Player CeeDee Lamb Amari Cooper Michael Gallup Dalton Schultz Dez Bryant Cole Beasley Ezekiel Elliott Jason Witten Brandin Cooks Blake Jarwin Cedrick Wilson Brice Butler Jake Ferguson Rico Dowdle	22161514121198766	Player Tavon Austin	3 2 2 2 1 1
Jake Ferguson	6 4 4	Geoff Swaim	1 1 1

*italics indicate current players

\star PASS DISTRIBUTION \star

In 2024 Dak Prescott has completed 142-of-224 passes for 1,602 yards, eight touchdowns and six interceptions. Below is a breakdown of Prescott's targets by position and player in 2024:

			reakdown		
WR79 8	ds 83 15	TD 6 0	Comp. RB28	Yds 257	TD 2
Player	Breal	kdowi	n by Completions		
Player Cmp	Yds	TD	Player Cmp	Yds	TD
C. Lamb32 J. Ferguson24 J. Tolbert23 R. Dowdle14 K. Turpin10 B. Cooks9 L. Schoonmaker8	467 239 281 122 117 91 56	2 0 2 1 1	H. Luepke	91 36 62 20 12	0 0 0 0 0 0

★ RUSH + PASS TDs ★

Dak Prescott threw two touchdowns and rushed for a score in Week Three against Baltimore (9/22). It was his 21st game with a rushing touchdown and passing touchdown in the same game, most in franchise history:

Games with Rushing TD + Passing TD - Cowboys History				
Player	Games	Player	Games	
Dak Prescott	21	Don Meredith	10	
Roger Staubach	14	Danny White	8	

Prescott's 21 career games with a rushing touchdown and passing touchdown are also the second-most since he was drafted in 2016:

Games with Rushing TD + Passing TD - NFL Since 2016				
Player	Games		Games	
Josh Allen, Buf	38	Kyler Murray, Ari	19	
Dak Prescott, Dal	21	Lamar Jackson, Bal	16	
Jalen Hurts, Phi	20	Russell Wilson, Sea/D	en16	

★ FOURTH QUARTER WINS ★

Since taking over as the Dallas Cowboys starting quarterback in 2016, Dak Prescott has engineered his share of fourth quarter wins for the club. Included in his 76 regular season wins as a starter are 23 occasions in which he led the team to victory when the club was tied or trailing in the fourth quarter or overtime. Prescott's 23 wins are the second-most by a Dallas signal caller:

4th Quarter/OT Wins - Cowboys					
Quarterback	Wins	Quarterback	Wins		
Tony Romo	24	Roger Staubach	13		
Dak Prescott		Danny White	11		
Trov Aikman	15	1			

Below is a look at each of Prescott's 23 games in which the game was tied or the team trailed in the fourth quarter to pull out the win and his fourth quarter/overtime stats:

*italics indicate overtime and are reflected in the stats totals

Amongst all NFL quarterbacks, Prescott has the fifth-most game-winning drives from 2016-24:

Game-Winning Drives - NFL (2016-24)				
Player	Drives	Player `	Drives	
Derek Carr	29	Player Matthew Stafford	25	
Kirk Cousins	26	Dak Prescott	23	
Russell Wilson				

*Game Winning Drive = Fourth quarter drive that puts team ahead for the final time *4th Quarter Comeback = Offense overcomes a deficit to win the game



NO SILENCING THIS LAMB \star

CeeDee Lamb was named first-team All-Pro in 2023 after a breakout season. His 135 receptions and 1,749 receiving yards both set single-season franchise records, and he is the first player in Cowboys history with multiple seasons of 100-plus catches:

Receptions in a Season - Cowboys History

CeeDee Lamb	2023	135
Michael Irvin	1995	111
Jason Witten	2012	110
CeeDee Lamb	2022	107

In addition to setting the franchise record, Lamb's 135 receptions ranked sixth in single-season NFL history:

Receptions in a Season - NEL History

Player, Team	Season	Rec
Michael Thomas, NO	2019	149
Cooper Kupp, LAR	2021	145
Marvin Harrison, Ind	2002	143
Antonio Brown, Pit	2015	136
Julio Jones, Atl		136
CeeDee Lamb, Dal	2023	135

Since the start of the 2022 season, Lamb's first as the Cowboys No. 1 receiver, he leads the NFL in receptions (274) and ranks second in receiving yards (3,575) over that span.

Recentions Leaders - NEI 2022-24

Neceptions Leaders - IN L 2022-24				
Player, Team Rec	Player, Team Rec			
CeeDee Lamb, Dal 274	Stefon Diggs, Buf/Hou 257			
Amon-Ra St. Brown, Det 264	Michael Pittman Jr, Ind 236			
Tyreek Hill, Mia262	Travis Kelce, KC 231			

POST BYE CEEDEE

In 2023, as a first-team All-Pro selection and Offensive Player of the Year nominee, CeeDee Lamb set franchise records in both receptions and receiving yards. Despite the record-breaking season, Lamb and the Cowboys passing attack started off slow.

Below are Lamb's stats heading into the Week 7 bye in both 2023 and 2024:

Cooper Lamb State Heading Into Pye Week

Ceebee Lamb - Stats reading into Bye week				
2023 (Six Games)	2024 (Six Games)			
Targets: 42	Targets: 55			
Receptions: 32	Receptions: 34			

Receptions: 32 Receiving Yards: 475

2023 (Post Bye - 11 games)

Targets: 139 Receptions: 101 Receiving Yards: 1,274 TD: 11

★ ON THE LAMB

CeeDee Lamb quickly rose to the No. 1 receiver spot for the Dallas Cowboys. Lamb had eight 100-yard performances in 2023, a single-season career-high and the second-most by a Cowboys player in a single season.

Lamb has 18 games with at least 100 receiving yards, the thirdmost 100-yard performances by a Cowboys player in his first 72 career games:

100-Yard Receiving Games Through First 72 Career Contests **Cowboys History**

Player	100-Yd Gms	Player	100-Yd Gms
Bob Haves	20	Miles Austin	12
Michael Irvin.	19	Tony Hill	10
CeeDee Lam	b18	Drew Pearsor	า10
Dez Bryant	13	'	

Below are all 18 of Lamb's 100-yard performances:

CeeDee Lamb Career 100-Yard Rec Games

Opp, Date	Rec Yds	Opp, Date vs. Phi, 12/24/22	Rec Yds
vs. Det, 12/30/23	227	vs. Phi, 12/24/22	120
at Phi, 11/5/23	191	at Mia, 12/24/23	118
vs. LAR, 10/29/23	158	at LAC, 10/16/23	117
vs. NYG, 11/12/23		vs. Sea, 11/30/23	
at GB, 11/13/22	150	at Min, 10/31/21	112
at NE, 10/17/21	149	vs. Atl. 9/20/20	106
vs. NÝJ, 9/17/23	143	vs. NÝG, 11/24/22	106
at Jax, 12/18/22	126	at TB, 9/9/21	104
vs. NÝG, 10/11/20	124	at Ten, 12/29/22	100

CEEDEE'S STREAKING ★

CeeDee Lamb has recorded at least four receptions and 50 receiving yards in 13 consecutive games, becoming the only Cowboy to produce a 13-game streak of four receptions and 50-plus vards. Lamb's 13-game streak is also the longest active streak in the NFI :

Consecutive Games with 4 Rec. + 50 Rec. Yds NFL Active Streaks

Player, Team Gar	nes		Games
CeeDee Lamb, Dal 1	3	Justin Jefferson, Min	10
T.J. Hockenson, Min1	1	Chris Godwin, TB	7

Lamb has also recorded at least four receptions in 39 consecutive games, the second-longest such streak in NFL history:

Consecutive Games with Four Receptions - NFL History Player, Season Player, Team Games | Games Michael Thomas, NO 43 Antonio Brown, Pit......36 CeeDee Lamb, Dal...... 39 Davante Adams, GB......35 Julio Jones, Atl......38 Sterling Sharpe, GB34

Receiving Yards: 467

TD: 2

CEEDEE LAMB NOTES, CONT.

★ LAMB CHOP ★

CeeDee Lamb has also racked up yards in his career. Lamb's 5,463 career scrimmage yards are the fourth-most by a wide receiver in NFL history in a player's first four seasons, trailing only Randy Moss (5,486), Michael Thomas (5,503) and Justin Jefferson (5,927).

Lamb led all wide receivers in 2023 with 1,862 scrimmage yards, tied for the fifth-most in a season by any NFL wide receiver:

Scrimmage Yards by Wide Receiver in a Season NFL History

Player, Seasons	Scrm Yd
Cooper Kupp, 2021	1,965
Calvin Johnson, 2012	1,964
Jerry Rice, 1995	
Julio Jones, 2015	1,871
CeeDee Lamb, 2023	1,862
Antonio Brown, 2015	1,862

Lamb has 5,967 career scrimmage yards, the ninth-most scrimmage yards by an NFL wide receiver in his first 72 career games:

Most Scrimmage Yards in First 72 Career Games NFL Wide Receivers

	_I Player	Yds
7,125	Randy Moss	6,076
6,461	Michael Thomas	6,064
6,436	A.J. Green	
6,404	CeeDee Lamb	5,967
6,121	Anquan Boldin	5,954
	7,125 6,461 6,436 6,404	7,125 Randy Moss

★ CEEDEE FOR 400 ★

CeeDee Lamb reeled in his 400th career reception Week 1 at Cleveland (9/8), becoming just the 10th player in NFL history - first in Cowboys history - with 400 receptions in his first 67 career games. Lamb has the ninth-most receptions (427) through a player's first 72 games in NFL history:

Most Receptions in First 72 Career Games- NFL History Player, Team Rec | Player, Team Re

Player, leam	Rec	Player, leam	Rec
Michael Thomas, NO	521	Anquan Boldin, Ari	440
Julio Jones, Atl	454	Keenan Allen, LAC	436
Odell Beckham Jr., NYG	449	Christian McCaffrey, Car.	431
Jarvis Landry, Mia/Cle	449	CeeDee Lamb, Dal	427
Cooper Kupp, LAR	446	Justin Jefferson, Min	425

★ CEEDEE'S TDS ★

CeeDee Lamb is no stranger when it comes to big plays. Lamb reeled in a career-high 29 receptions of 20-plus yards in 2023, tied with Tyreek Hill for the most in the NFL.

In 2024 both of Lamb's touchdown receptions have come from 50-plus yards. Since 2023, Lamb has three touchdowns from 50-plus yards, tied for third in the NFL over that span:

50-Yard Touchdown Receptions - NFL 2023-24

Player	50-Yd TD	Player	50-Yd TD
Tyreek Hill, Mia	5	D.K. Metcalf,	Sea3
Ja'Marr Chase, Cin	5	George Picke	ens, Pit3
CeeDee Lamb, Dal	3	Rashid Shah	eed, NO3
Nico Collins, Hou	3	Alec Pierce,	Ind3

\star SLOT VS. OUT WIDE \star

CeeDee Lamb has been a versatile weapon as he enters his fifth NFL season. Head Coach Mike McCarthy moves Lamb all over the field, seeing time in the slot and on the outside.

CeeDee Lamb - Slot vs. Outside 2024 <u>Slot</u> Targets: 24 <u>Outside</u> Targets: 22

<u>510t</u>	<u>Outside</u>
Targets: 24	Targets: 22
Receptions: 13	Receptions: 19
Receiving Yards: 137	Receiving Yards: 330
TD: 0	TD: 2

★ 10-PIECE ★

CeeDee Lamb reeled in at least 10 receptions seven times in 2023, most in the NFL, a single-season franchise record and tied for the second-most such games in a season in NFL history:

Games with 10 Receptions in a Season - NFL History Player Games Michael Thomas, 2019....9 CeeDee Lamb, 2023......7 Wes Welker, 2009.......7 Andre Johnson, 2008....7

Lamb has 10 career games with double-digit catches, tied for the fourth-most 10-catch games in an NFL player's first 72 career contests:

Games with Double-Digit Catches in First 72 Career Games NFL History

Player	Games		Games
Michael Thomas, NO.	18	CeeDee Lamb	Dal 10
Christian McCaffrey, S		Brandon Marsh	
Julio Jones, Atl	11	Anquan Boldin,	Ari10

Lamb's 10 career games with at least 10 receptions rank second in franchise history:

Games with 10 Receptions - Cowboys History Player Games Jason Witten 11 Amari Cooper 6 CeeDee Lamb 10 Miles Austin 5 Dez Bryant 4

Below are Lamb's 10 career games with 10-plus receptions:

W all Lallib o lo dalool	garrioo mit	o piao rocopiac
CeeDee Lamb Games Opp/Date		
Det, 12/30/23	13	227
@Was, 1/7/24	13	98
ĽAR, 10/29/23		158
Sea, 11/30/23	12	116
@Phi, 11/5/23	11	191
NYG, 11/12/23	11	151
NYJ, 9/17/23	11	143
@GB, 11/13/22	11	150
@Ten, 12/29/22	11	100
Phi. 12/24/22	10	120

CEEDEE'S BREAKDOWN *

Below is a chart detailing CeeDee Lamb's receptions in 2024, *Pro Football Focus:*

Outside Left	Between Numbers	Outside Right
0/0 (0) 60.0 0 (0) 0 TD, 0 INT 0 NFL	0/1 (0) 59.3 0 (0) 0 TD, 0 INT 39.6 NFL	0/0 (0) ■ 95.4 □ 0 (0) □ 0 TD, 0 INT □ 20•
2/5 (0) ■ 92.0 - 66 (36) - 1 TD, 2 INT - 87.5 NFL	2/3 (0) 87.1 38 (8) 0 TD, 1 INT 70.1 NFL	1/2 (0) 92.4 = 65 (50) 1 TD, 0 INT 135.4 NFL
4/5 (0) ■ 81.7 30 (13) 0 TD, 0 INT 91.7 NFL	14/23 (3) ■ 70.2 137 (61) 0 TD, 0 INT 77.6 NFL	2/4 (0) 70.0 22 (10) 0 TD, 0 INT 66.7 NFL 0+
0/0 (0) 0 (0) 0 TD, 0 INT 0 NFL	3/3 (0) 75.0 13 (24) 0 TD, 0 INT 84.7 NFL	1/1 (0) 61.1 = 4 (7) 0 TD, 0 INT 83.3 NFL
Statistics: REC/TGT (Drops) YDS (YAC)		

8

In addition to his playmaking ability on the perimeter, CeeDee Lamb has shown his versatility as a runner in 2024. Lamb's eight rush attempts rank third among NFL wide receivers behind only Deebo Samuel (12) and Jayden Reed (10). Lamb's 37 rushing yards rank fifth among NFL wideouts.

OFFENSIVE NOTES

★ 400-YARD GAMES ★

Dallas recorded has recorded 400 yards twice in 2024, most recently its season-high 445 total yards at Pittsburgh (10/6). Since 2021, Dallas has totaled 400-plus yards in 24 games, most in the NFL over that span:

Games with 400 Total Yards - NFL 2021-24

Team	Games		Games
Dallas	24	Philadelphia	21
San Francisco	23	Baltimore	20
Buffalo	22	Kansas City	20

★ HALFTIME LEADS = WINS ★

In 2024 Dallas is 3-0 when they lead at the break and 0-3 when trailing at the half. Since 2021, the Cowboys are 31-2 when they lead at halftime, the most wins and highest win percentage (.939) when leading at half in the last three-plus seasons:

Most Wins When Leading at Halftime - NFL 2021-24

Team W	L	Win%			Win%
Dallas31	2	.939	Kansas City 28	5	.848
Buffalo29	6	.829	Baltimore27	10	.730
San Francisco 29	8	.784	Detroit25	5	.833

\star THIRD DOWN SUCCESS \star

The Cowboys were second with a 48.3% third down conversion rate in 2023. After a slow start in 2024, Dallas has rebounded the last couple of games and improved its third down conversion rate to 41.0%, 10th in the NFL:

Third Down Conversion Percentage - NFL 2024

Team	3DAtt	3DConv.	3DPct
Baltimore	68	35	51.5%
Washington	82	40	48.8%
Tampa Bay	68	32	47.1%
Kansas City		34	45.3%
Detroit	68	30	44.1%
New Orleans	87	38	43.7%
LA Chargers	73	31	42.5%
San Francisco	81	34	42.0%
Cincinnati	85	35	41.2%
Dallas	78	32	41.0%

Below is a breakdown of the Cowboys third down conversions by distance in 2024:

Cowboys Third Down Offense in 2024

(<4 Yds)	(4-6 Yds)	(>6 Yds)	Sru & Tu+
14-16 (87.5%)	12-27 (44.4%)	6-35 (17.1%)	3-24 (12.5%)
Rank: 2nd	Rank: 13th	Rank: 28th	Rank: t-21st

★ SUSTAINING SUCCESS ★

The Dallas Cowboys led the league with 47 10-play drives in 2023, the most by any NFL team since the stat was tracked in 1995. Through six games in 2024, Dallas has 11 10-play drives.

While Dallas' number of 10-play drives is down in 2024, the Cowboys efficiency has improved. Dallas has scored points on all but one of its 10-play drives in 2024, a 90.9%% scoring rate on 10-play drives that is tied for fifth in the league:

Scoring Efficiency on 10-Play Drives - NFL 2024

0009		□ ,		~	·- ·
Team	10-Play Ďrvs	TD [*]	FG	Scores	Effcy
Buffalo	11	6	5	11	100.0%
Las Vegas	9	6	3	9	100.0%
Minnesota		1	3	4	100.0%
Baltimore	12	6	5	11	91.7%
Dallas	11	5	5	10	90.9%
Arizona	11	7	3	10	90.9%
LA Chargers	11	3	7	10	90.9%
New Orleans.		5	5	10	90.9%
Washington	18	8	8	16	88.9%

★ FERGALICIOUS ★

Third-year tight end Jake Ferguson excelled in his first season as the No. 1 tight end for the Dallas Cowboys in 2023. He has continued to be one of Dak Prescott's primary targets in 2024, catching 25 passes for 240 yards. Ferguson's 25 receptions are tied for seventh among NFL tight ends in 2024:

Receptions Among Tight Ends - NFL 2024

Player			Rec
Brock Bowers, LV	47	Cole Kmet, Chi	26
George Kittle, SF	34	Jake Ferguson, Dal	25
Travis Kelce, KC	28	Zach Ertz, Was	25
Trey McBride, Atl	28	Kyle Pitts, Atl	25
Hunter Henry, NE	27	,	

Ferguson's 115 career receptions are also the second-most catches by a Cowboys tight end through the first 38 games of a career:

Lastly, Ferguson has the second-most receiving yards by a Cowboys tight end through the first 38 games of a career:

Eric Bjornson..... 87

Receiving Yds in First 38 Career Games - Cowboys TEs			
Player Yd	ls Player 1 Blake Jarwin	Yds	
Jason Witten 1,69	1 Blake Jarwin	773	
Jake Ferguson 1,17	5 Eric Bjornson	737	
Billy Joe Dupree 97	9		

★ PASS PROTECTION ★

The Cowboys offensive line includes two rookies, first round draft pick Tyler Guyton at left tackle and third round center Cooper Beebe. Despite the youth up front, Dallas' offensive line, which includes All-Pro guards in Tyler Smith and Zack Martin, have kept Dak Prescott upright.

Per *Pro Football Focus*, Dallas is allowing a pressure rate of 26.9%, third in the NFL in 2024:

Allowed Pressure Rate - PFF 2024

Team	Pressures	Dropbacks	Prsr%
Cincinnati	51	192	26.6%
Indianapolis	44	165	26.7%
Dallas	56	208	26.9%
Carolina	52	190	27.4%
New York Jets	60	212	28.3%

\star TURNING THE TIDES \star

The Dallas Cowboys finished 2023 with the league's highest scoring offense (29.9) while also finishing second in third down offense (48.3%), fifth in yards-per-game (371.6) and sixth in yards-per-play (5.6). However, just as they have in 2024, the Dallas offense did not start rolling until after the Week 7 bye.

Below are Dallas' offensive stats from both 2023 and 2024 through the first six games:

Cowboys Offense - Weeks 1-6					
2023		2024			
21.0 (17)	Off. Points/Game	19.8 (19)			
329.8 (17)	Net Yards/Game	336.5 (14)			
119.7 (9)	Rushing Yards	77.2 (32)			
210.2 (19)	Passing Yards	259.3 (3)			
47.7% (4)	3rd Down %	41.0% (12)			
39.1% (26)	Red Zone TD %	37.5% (30)			
hath DVF wasks fall on Mask 7					

TREVON DIGGS/Daron Bland Notes



\star CAN YOU DIGG(S) IT? \star

Trevon Diggs tallied an interception in the season opener at Cleveland (9/8), bringing his career total to 19. Diggs' 19 interceptions are the second-most by a Cowboys player through the first 53 career games, trailing Everson Walls (25):

Most Interceptions in First 53 Career Games Cowboys History

Player INT	Player INT
Everson Walls, 1981-84 25	Michael Downs, 1981-8417
Trevon Diggs, 2020-24 19	DaRon Bland, 2022-2314
Charlie Waters, 1970-73 18	

★ NOT SO BLAND ★

The Dallas Cowboys selected cornerback DaRon Bland in the fifth round (167th overall) of the 2022 NFL Draft. As a rookie, Bland filled in as a starter at both nickel corner and outside corner due to injuries. Bland stepped up for the Dallas secondary, tying for second among NFL rookies with five interceptions, and his five picks were the most by a Cowboys rookie since 2002 (Roy Williams and Derek Ross).

Bland was up to the task once again in 2023, as he led the NFL with nine interceptions. He also has more interceptions (14) than any other player since entering the league in 2022:

interceptions - NFL 2022-24			
Player	NT	Player	INT
DaŘon Bland, Dal 1	14	Jessie Bates III, Cin/Atl	11
Kerby Joseph, Det1	2	Justin Simmons, Den/Atl	10

★ TO THE HOUSE ★

DaRon Bland led the NFL with nine interceptions in 2023. Bland returned five of his interceptions for touchdowns, a single-season NFL record and the most all-time in Cowboys history:

Pick-Sixes in a Season - NFL History			
Player, Season DaRon Bland, 2023	INT TD	Player, Season	INT TD
Dakon Biand, 2023	5	Ken Houston, 1971.	4
Eric Allen, 1993	4	I Jim Kearney, 1972	4

Bland also became one-of-five non-offensive players since the NFL merger to record five touchdowns in a season:

Non-Offensive TDs in a Season - NFL History			
Player, Season		Player, Season	Def TD
Devin Hester, 2007	8	Devin Hester, 2006	5
DaRon Bland, 2023	5	Roy Green, 1981	5
J.J. Watt, 2014	5	Ken Houston, 1971	5

\star NO FLY ZONE \star

Since 2021, the Cowboys lead the league in interceptions (63), while Dallas' secondary has allowed an 82.1 passer rating, the third-lowest mark in the NFL during that span:

Passer Rating Allowed - NFL 2021-24			
Team	INT	PsRtingAg	
Buffalo Bills	61	77.5	
New Orleans Saints	53	81.0	
Dallas Cowboys	63	82.1	
New England Patriots	55	83.2	
Cleveland Browns	43	84.3	

★ DYNAMIC DUO ★

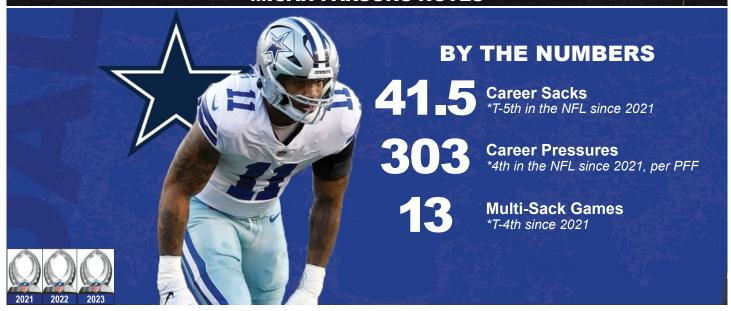
Spurred by his franchise record 11 interceptions in 2021, Diggs leads the league in interceptions (16) since 2021. Standing on the opposite side of Diggs is third-year corner DaRon Bland, who is tied for the third-most interceptions since 2021:

Interceptions - NFL 2021-2	4
Player, Team	INTs
Trevon Diggs, Dal	16
Justin Simmons, Den/Atl	15
DaRon Bland, Dal	14
Rasul Douglas, GB/Buf	14
Xavier McKinney, NYG/GB	13

★ NEXT MAN UP ★

Due to injuries in the secondary, the Dallas Cowboys have played seven different players at cornerback in 2024. Below are the Cowboys who have lined up at corner and their snap counts:

Dallas Cowboys Cornerback Snap Counts - 2024						
Player	Exp	Snaps	Snap%			
Trevon Diggs	5	369	93.9%	1	3	
Jourdan Lewis	9	252	64.1%	0	2	
Caelen Carson	R	153	38.9%	0	2	
Amani Oruwariye	5	156	39.7%	1	2	
Andrew Booth	3	38	9.7%	0	0	
Israel Mukuamu	4	26	6.6%	0	0	
C.J. Goodwin	9	4	1.0%	0	0	



★ THE LIONBACKER ★

Micah Parsons is explosive off the edge and has tallied 20 pressures in 2024, per NFL Pro. Parsons tied Aidan Hutchison for the most pressures in the NFL in Week One (11), and in 2024 Parsons is sixth in the NFL with a 17.5% pressure rate, per NFL Pro:

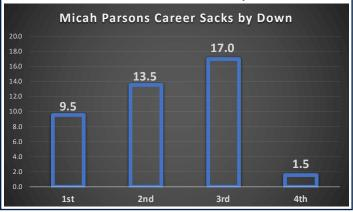
Quarterback Pressure Rate - NFL Pro 2024 **Pressures** Prsr% **Player** Ps Rush Will McDonald IV, NYJ30 148 19.7% Jared Verse, LAR29 130 19.6% Myles Garrett, Cle33 19.1% 165 Danielle Hunter, Hou......39 203 19.0% Dorance Armstrong, Was 20 106 17.9% 17.5% Micah Parsons, Dal 20 110 Nick Bosa, SF39 17.3% 221 Trey Hendrickson, Cin.....34 17.0% 193

In 2023 Parsons tallied a career-best 103 pressures, per Pro Football Focus, and became one-of-four players since 2006 with at least 100 pressures in a season, per *PFF*:

Pressures in a Season, PFF - NFL Since 2006				
Player, Team	Season	Pressures		
J.J. Watt, Hou	2014	119		
Aaron Donald, LAR	2015	106		
Micah Parsons, Dal		103		
Maxx Crosby, LV	2021	100		

★ PARSONS SACKS BY DOWN ★

Micah Parsons has recorded 41.5 career sacks in the regular season. Below is a breakdown of his sacks by down:



\star The Lion is always hungry \star

Micah Parsons has been a game wrecker for opposing defenses since he was drafted in 2021, and is coming off a career-high 14.0 sacks in 2023.

Parsons' career sack total is up to 41.5, tied for the 11th-most sacks in a NFL player's first 53 career games since sacks became official in 1982:

Most Sacks Through First 53	Career Games	
Player/Team	Seasons	Sacks
Reggie White, Phi Derrick Thomas, KC	1985-88	65.0
Derrick Thomas, KC	1989-92	49.0
Von Miller, Den	2011-14	48.0
Dwight Freeney, Ind	2002-05	45.0
Aldon Smith, SF	2011-15	44.0
Myles Garrett, Cle	2017-20	43.5
Shawne Merriman, SD	2005-09	43.5
Nick Bosa, SF	2019-22	43.0
John Abraham, NYJ		42.0
Joey Bosa, LAC	2016-20	42.0
Micah Parsons, Dal	2021-24	41.5
Leslie O'Neal, SD		41.5
Richard Dent, Chi		41.5

Parsons has 13 career multi-sack games, tied for the sixthmost multi-sack games in an NFL player's first 53 career games:

Most Multi-Sack Games Through First 53 Career Games Since 1982

Player/Team	Multi-Sack Gms	Seasons
Reggie White, Phi	21	1985-88
Aldon Smith, SF	17	2011-14
Richard Dent, Chi		1983-86
Andre Tippett, NE	14	1983-85
Shawne Merriman, SE	D14	2005-09
Micah Parsons, Dal		2021-23
Von Miller. Den		2011-14

\star sack king \star

Micah Parsons had 14.0 sacks in 2023 and is the first player in Cowboys history with double-digit sacks in each of his first three seasons. Parsons became the second NFL player since 1982 with at least 12.0 sacks in each of his first three seasons, joining Hall of Famer Reggie White:

Parsons Sacks by	Season
Season	Sacks
2021	13.0
2022	13.5
2023	14.0
2024	1.0

DEFENSIVE NOTES

★ SACK ATTACK ★

Dallas was effective in rushing opposing passers in 2023, as Dallas' 46 sacks tied for 13th in the NFL. In 2024 the Cowboys

Below are all of Dallas' 2024 sacks broken down by player:

Dallae	Cowbovs	Sack I	padore	- 2024
Dallas	COMPOAS	Sack	_eauers	- 2024

Player	Sacks	Player	Sacks
DeMarcus Lawrence.	3.0	Micah Parsons	1.0
Eric Kendricks	2.0	Donovan Wilson	1.0
Chauncey Golston	2.0	Damone Clark	0.5
KJ Henry	1.0	Carl Lawson	0.5
Linval Joseph	1.0	Osa Odighizuwa	0.5
DeMarvion Overshown	11.0	I Tyrus Wheat	0.5

In Week One at Cleveland (9/8), Dallas recorded five sacks, its 12th game with five-plus sacks since the 2021 season - most in the NFL over that span:

Most Games with 5.0-Plus Sacks - NFL 2021-24 Games | Team Games Team .. 10 . 10

Philadelphia13	N.Y. Jets
Dallas12	Minnesota
Kansas City11	

\star Stop right there \star

In Week Four at the N.Y. Giants (9/26), the Dallas defense held the Giants rush attack to 1.08 yards-per-carry, the sixth-lowest opponent rushing average in franchise history:

Lowest Opponent Rushing Average in a Game Cowboys History - min. 10 carries

Opp, Date	Att	Yds	OppRushAvg.
Ind, 12/21/14	10	1	0.10
at Phi, 9/20/15	17	7	0.41
Pit, 10/30/66	12	7	0.58
at Cle, 9/17/67	17	11	0.65
at Was, 10/8/67	19	16	0.84
at NYG, 9/26/24	24	26	1.08

The last time the Cowboys allowed less than 1.08 yards-percarry was in Week Two of the 2015 season against Philadelphia (0.58; 9/20).

TAKEAWAYS IN BUNCHES

The Cowboys led the NFL in takeaways in both 2021 (34) and 2022 (33), becoming the first team to lead the NFL in takeaways in back-to-back seasons since the Pittsburgh Steelers from 1972-74 (three straight seasons).

Since 2021, the Cowboys lead the NFL in both takeaways (98) and interceptions (63):

Takeaways in the NFL - 2021-24

Team	INT	FR	Takeaways
Dallas	63	35	98
Buffalo	59	37	96
San Francisco		31	86
Indianapolis	47	39	86
New England	54	30	84
Minnesota	53	31	84

\star TEXAS HOLD 'EM \star

Dallas has allowed less than 20 points in three of its five games in 2024 (Cleveland, N.Y. Giants and Pittsburgh). Since 2021, the Cowboys have held their opponents to 20 points-or-less in 33 contests, fourth in the NFL over that span:

Games Allowing 20 Points-or-Less - NFL 2021-24

Team Pittsburgh	Games 37		Games33
San Francisco		Denver	33
Buffalo	34	Kansas City	32

THIRD-AND-I GOT THIS

In 2024 under Defensive Coordinator Mike Zimmer, the Cowboys are allowing their opponents to convert 32.9% of third downs, tied for 10th in the NFL:

Opponent Third Down Conversion Percentage - NFL 2024

Team	3DAtt	3DConv.	3DPct
Miami	68	18	26.5%
Las Vegas	83	24	28.9%
N.Y. Giants	83	25	30.1%
Detroit		20	31.3%
Tennessee	76	24	31.6%
Philadelphia	72	23	
Chicago	78	25	32.1%
Minnesota	81	26	32.1%
Cleveland	93	30	32.3%
Dallas		23	32.9%
Kansas City	70	23	32.9%

When Dallas limits its opponents on first and second down, the Cowboys defense leads the league third down and long situations (11.1%). Below is a breakdown of the Cowboys opponent third down conversions by distance in 2024:

Cowboys Third Down Defense in 2024

3rd & Short	3rd & Med	3rd & Long	3rd & 10+
(<4 Yds)	(4-6 Yds)	(>6 Yds)	
12-16 (75.0%)	7-18 (38.9%)	4-36 (11.1%)	1-19 (5.3%)
Rank: 32nd	Rank: t-12th	Rank: 1st	Rank: t-1st

HEAVY HITTER

Donovan Wilson, known for his physical style of play, recorded his first sack of the season against Detroit (10/13). Wilson has 9.5 career sacks, fourth-most all-time by a Cowboys defensive back:

Most Career Sacks by Cowboys Defensive Back Since 1982

Player	Player	Sacks
Bill Bates	Donovan Wilson	9.5
Orlando Scandrick Darren Woodson	Jourdan Lewis Michael Downs	

KENDRICKS MOTOR SPEEDWAY

Eric Kendricks signed a one-year contract with Dallas in 2024 free agency, reuniting with Defensive Coordinator Mike Zimmer, who was his head coach in Minnesota from 2015-21.

Kendricks had quite the debut in his first game wearing the star, tallying 2.0 sacks and an interception at Cleveland (9/8). He became the third player in Cowboys history to have 2.0 sacks and an interception in the same game:

Cowbovs with Multiple Sacks + Interception in a Game

Player	Game, Date	Sacks	INT
Jim Jeffcoat	@NYG, 12/15/85	2.0	1
Tommy Haynes	@NYJ, 10/04/87	2.0	1
	商CLF 09/08/24	20	1

Kendricks was also the third NFL player in the last 30 years to have multiple sacks and an interception in his debut for a team:

Players with Multiple Sacks + Interception in a Debut NFL 1994-2024

Player	Game, Date	Sacks	INT
T.J. Watt	IND, 9/11/22	2.0	1
Jerry Hughes	@CLE, 9/10/17	2.0	1
Eric Kendricks.	@CLE. 09/08/24	2.0	1

SPECIAL TEAMS NOTES



★ BUTTER AUBREY ★

Brandon Aubrey, who spent his collegiate athletic career as a soccer player at Notre Dame, led the NFL in field goals made (36 - franchise record) in his first NFL season. After Aubrey made a game-winning field goal at the LA Chargers in 2023, Dak Prescott called Aubrey "Butter Aubrey" in reference to his historic start and how he played "as smooth as butter."

Aubrey made his first 35 field goal attempts in 2023, an NFL record for field goals made without a miss to start a career.

Aubrey has made 17-of-19 field goal attempts in 2024 - tied for the third-most made field goals in the NFL this season:

Most Field Goals Made -	NFL 202	4
Player, Team	FGM	FGA
Chris Boswell, Pit	19	20
Austin Seibert, Was	19	20
Brandon Aubrey, Dal	17	19
Wil Lutz, Den		18

★ LONG BALL BRANDON ★

Aubrey has made seven field goals from 50-plus yards in 2024, most in the NFL. Before missing his first 50-plus yarder of his career at the N.Y. Giants (9/26), Aubrey made the most field goals from 50-or-more vards (16) to start a career in NFL history.

from 50-or-more yards (16) to start a career in NFL history.
Aubrey's 17 makes from 50-plus yards are the third-most 50-yard makes in Cowboys history:

Most 50-Yard Field Goals Made in a Career - Cowboys History

	5U+ 1	arG
Player, Season	FGM	FG/
Dan Bailey, 2011-17	27	40
Brett Maher, 2018-22	19	26
Brandon Aubrey, 2023-24	18	19

Against Baltimore (9/22) Aubrey nailed a 65-yard field goal, the longest made field goal in franchise history and the second-longest in NFL history:

Longest Field Goals - NFL History					
Player, Team	Opp, Date	FG Length			
Justin Tucker, Bal	@Det, 9/26/21	66			
Brandon Aubrey, Dal	Bal, 9/22/24	65			
Matt Prater, Den		64			

Aubrey has three field goals from 60-plus yards in his career, becoming the fourth kicker in NFL history with three-or-more field goals from 60-plus yards:

Kickers with Multiple 60-Yard Field Goals - NFL History				
Player	60YdFGs	Player	60YdFGs	
Brett Maher	4	Harrison Butker	2	
Matt Prater	3	Jake Elliott	2	
Greg Zuerlein	3	Sebastian Janikow	/ski2	
Brandon Aubrey.	3	Justin Tucker		

* POINT PERSON *

Along with precision, Brandon Aubrey racked up points thanks to touchdowns from all three phases. Aubrey's 157 kicking points led the league in 2023, set a franchise record and were the most points scored in a player's first season in NFL history. Through six games in 2024, Aubrey is sixth in the league with 60 points scored:

Kicking Points - NFL 2024				
Player, Team Pts	Player, Team Pts			
Austin Seibert, Was76	Wil Lutz, Den63			
Chris Boswell, Pit71				
Ka'imi Fairbairn, Hou63	Brandon Aubrey, Dal60			

Aubrey has 217 career kicking points, the third-most through a player's first 23 career games in NFL history:

Points Scored in First 23 Career Games - NFL History					
Player	FGM	FGA	FG%	PAT	Pts
Harrison Butker, 2017-18		59	91.5%	69	231
Younghoe Koo, 2017-20.	58	65	89.2%	47	221
Brandon Aubrey, 2023-24	53	57	93.0%	58	217

★ ACCURATE AUBREY ★

Aubrey's career 93.0 field goal percentage is the second-highest field goal percentage in NFL history through 23 career games (min. 20 attempts):

Field Goal Percentage in First 2	3 Care	er Game	s - NFL History
Player	FGM	FGA	FG%
Cameron Dicker, 2022-23		42	95.2%
Brandon Aubrey, 2023-24	53	57	93.0%
Harrison Butker, 2017-18	54	59	91.5%

Aubrey has made 53-of-57 career field goal attempts in just 23 career games. His 53 made field goals are the third-most by an NFL player in their first 23 career contests:

Most Field Goals Made In First 23 Career			History
Player, Seasons	FGM	FGA	
Younghoe Koo, 2017-20	58	65	
Harrison Butker, 2017-18	54	59	
Brandon Aubrev. 2023-24	53	57	

Brandon Aubrey has made a field goal from 50-plus yards in eight consecutive games, an NFL record. The previous record was five, held by Dustin Hopkins (9/18/23 - 10/22/23) and Justin Tucker (12/27/15 - 9/25/16).

Brandon Aubrey has made two field goals from 60plus yards in 2024, the second player in NFL history to make multiple field goals from 60 yards out in the same season. Former Cowboy Brett Maher was the only other kicker to accomplish this feat in 2019.

SPECIAL TEAMS NOTES, CONT.

★ RETURN MEN ★

The Dallas Cowboys have adapted well to the NFL's new kickoff rule in 2024. Dallas has returned 13 kickoffs, tied for 10th in the NFL, and is averaging 34.2 yards-per-return, which leads the league:

2024 Kickoff R	eturn Ave	rage Leaders	- NFL
Team	KR	KRYds	Avg.
Dallas	13	445	34.2
Houston	7	223	31.9
Washington	9	282	31.3
Buffalo		187	31.2
Seattle	20	620	31.0

KaVontae Turpin and Juanyeh Thomas are the two Cowboys return men in 2024. Below is a look at their 2024 kickoff return stats:

Player	KR	KRYds	Avg.
KaVontae Turpin.	7	301	43.0
Juanyeh Thomas	6	144	24.0

★ ONSIDE KICK INCOMING ★

The Dallas Cowboys were looking to spark a fourth quarter comeback against Baltimore (9/22). With over eight minutes remaining in the game, Dallas tried its first onside kick since the new kickoff rule was implemented, which notifies the opponent that an onside kick will be incoming.

Brandon Aubrey's onside kick was recovered by special teams ace C.J. Goodwin, one-of-two onside kick recoveries by any NFL team in 2024. Since the start of 2023, Dallas is one-of-four teams to recover an onside kick, joining Arizona and Houston.

★ TURPIN TIME ★

Dallas Cowboys return man KaVontae Turpin returned a punt 60 yards for a touchdown in Week One at Cleveland (9/8), one-of-three punt returns for a touchdown in the NFL. The score marked Dallas' first punt return for a touchdown since Ryan Switzer had an 83-yard return in 2017.

With the touchdown, Turpin also became the fourth player in Cowboys history to record a punt return TD, a rushing TD and a receiving TD over the course of a career. Only Bob Hayes, Kevin Williams and Wane McGarity have accomplished all three.

★ BLOCK PARTY ★

The Cowboys were one-of-three teams in the NFL in 2023 with three blocked kicks, joining Cleveland and Pittsburgh. In 2024 Dallas has blocked one extra point.

Since John "Bones" Fassel arrived as Dallas' special teams coordinator in 2020, the Cowboys 11 blocked kicks are tied for the league lead (punts, field goals and PATs):

Blocked Kicks - NFL 2020-24							
Team	BIKPAT	BIkFG	BlkPunt	BlkKck			
Dallas	3	2	6	11			
Pittsburgh	2	4	5	11			
Cleveland	2	7	0	9			
Indianapolis	1	1	6	8			
Minnesota		3	3	8			



2024 DALLAS COWBOYS UNOFFICIAL DEPTH CHART

(As of October 22, 2024)

OFFENSE

WR	88 CeeDee Lamb	83 Jalen Brooks
LT	60 Tyler Guyton	76 Asim Richards
LG	73 Tyler Smith	66 T.J. Bass
C	56 Cooper Beebe	67 Brock Hoffman
RG	70 Zack Martin	66 T.J. Bass
RT	78 Terence Steele	79 Matt Waletzko
TE	87 Jake Ferguson	86 Luke Schoonmak

WR 9 KaVontae Turpin

WR 1 Jalen Tolbert

DE

QB 4 Dak Prescott

RB 15 Ezekiel Elliott

00 Chauncey Coleton

80 Ryan Flournoy 10 Cooper Rush

23 Rico Dowdle

01 Tyrus Wheat

86 Luke Schoonmaker

89 Brevyn Spann-Ford

81 John Stephens

52 KJ Henry

19 Trey Lance

40 Hunter Luepke

42 Deuce Vaughn

DEFENSE

VΕ	99 Chauncey Goiston	91 Tyrus Wileat
NT	58 Mazi Smith	93 Linval Joseph
DT	97 Osa Odighizuwa	92 Carlos Watkins
DE	11 Micah Parsons	55 Carl Lawson
LB	35 Marist Liufau	18 Damone Clark
LB	50 Eric Kendricks	41 Nick Vigil
LB	13 DeMarvion Overshown	57 Buddy Johnson
CB	7 Trevon Diggs	29 C.J. Goodwin
NCB	2 Jourdan Lewis	24 Israel Mukuamu
CB	21 Caelen Carson	25 Andrew Booth
S	6 Donovan Wilson	14 Markquese Bell
S	28 Malik Hooker	30 Juanyeh Thomas

SPECIALISTS

K	17	Brandon Aubrey
Р	5	Bryan Anger
LS	44	Trent Sieg
Н	5	Bryan Anger
KR	a	KaVontae Turnin

30 Juanyeh Thomas Kavontae Turpin 42 Deuce Vaughn PR 9 KaVontae Turpin

23 Rico Dowdle

PRONUNCIATION GUIDE

Markquese Bell	mar-KEESE
Damone Clark	duh-MONE
Trevon Diggs	TRAY-von
Rico Dowdle	
Ryan Flournoy	fla-NOY
Linval Joseph	
Marist Liufau	
Hunter Luepke	
Israel Mukuamu	M00-kwah-moo

oh-DIGGY-zoowa
de-MAR-vee-on over-SHOWN
AH-sum
SKOON-maker
SIG
MAH-zee
ONE-yay
ONE-yay kuh-VON-tay

COACHING STAFF

HEAD COACH: Mike McCarthy

ASSISTANTS: Jeff Blasko (Running Game Coordinator/Running Backs), Ramon Chinyoung (Asst. Offensive Line/Quality Control), Greg Ellis (Asst. Defensive Line/Quality Control), John Fassel (Special Teams Coordinator), Ryan Feder (Asst. Quarterbacks/Game Management), Cristian Garcia (Asst. Defensive Backs/Quality Control), Paul Guenther (Def. Run Game Coordinator), Evan Harrington (Offensive Assistant/Minority Fellowship), Al Harris (Asst. Head Coach/Defensive Backs), Chase Haslett (Pass Game Specialist), Cannon Matthews (Safeties), Scott McCurley (Linebackers), Harold Nash (Strength & Conditioning Coordinator), Robert Prince (Pass Game Co Coordinator/Wide Receivers), Justin Rudd (Coaching Operations Manager/Football Analytics), Brian Schottenheimer (Offensive Coordinator), Steve Shimko (Offensive Assistant/Quality Control), Eric Simonelli (Head Coach Assistant/Quality Control), Cedric Smith (Assistant Strength & Conditioning), Mike Solari (Offensive Line), Rayna Stewart (Assistant Special Teams), Darian Thompson (Asst. Linebackers/Quality Control), Scott Tolzien (Quarterbacks), Lunda Wells (Tight Ends), Jeff Zgonina (Defensive Line), Mike Zimmer (Defensive Coordinator).

2024 DALLAS COWBOYS ALPHABETICAL ROSTER

NO.	NAME	POS	HT	WT	DOB	EXP	COLLEGE	HOMETOWN
5_	Anger, Bryan	P	6-3	214	10/6/1988	13	California	Camarillo, Calif.
17	Aubrey, Brandon	K	6-3	208	3/14/1995	2	Notre Dame	St. Louis, Mo.
66	Bass, T.J.	G	6-4	315	3/31/1999	2	Oregon	Deming, Wash.
56	Beebe, Cooper	G/C	6-3	322	5/19/2001	R	Kansas State	Kansas City, Kansas
14 25	Bell, Markquese Booth, Andrew	S CB	6-2 6-0	218 200	12/31/1999 9/28/2000	3	Florida A&M Clemson	Bridgeton, N.J. Lawrenceville, Ga.
83	Brooks, Jalen	WR	6-0 6-1	200	5/7/2000	2	South Carolina	Harrisburg, N.C.
21	Carson, Caelen	CB	6-0	193	3/3/2002	R	Wake Forest	Waldorf, Maryland
18	Clark, Damone	LB	6-2	245	6/28/2000	3	Louisiana State	Baton Rouge, La.
7	Diggs, Trevon	CB	6-1	204	9/20/1998	5	Alabama	Gaithersburg, Md.
23	Dowdle. Rico	RB	5-11	218	6/14/1998	5	South Carolina	Asheville, N.C.
15	Elliott, Ezekiel	RB	6-0	226	7/22/1995	9	Ohio State	St. Louis, Mo.
87	Ferguson, Jake	TE	6-5	252	1/18/1999	3	Wisconsin	Madison, Wisc.
80	Flournoy, Ryan	WR	6-1	202	10/27/1999	R	Southeast Missouri State	Hazelcrest, Ill.
99	Golston, Chauncey	DE	6-5	285	2/10/1998	4	lowa	Detroit, Mich.
29	Goodwin, C.J.	СВ	6-3	195	2/4/1990	9	California (PA)	Wheeling, W.V.
60	Guyton, Tyler	T	6-7	322	6/11/2002	R	Oklahoma` ´	Austin, TX
52	Henry, KJ	DE	6-4	255	1/27/1999	2	Clemson	Winston-Salem, N.C.
67	Hoffman, Brock	С	6-4	315	7/2/1999	2	Virginia Tech	Statesville, N.C.
28	Hooker, Malik	S	6-1	215	4/2/1996	8	Ohio State	New Castle, Pa.
57	Johnson, Buddy	LB	6-2	240	2/27/1999	2	Texas A&M	Dallas, TX
93	Joseph, Linval	NT	6-4	329	10/10/1988	15	East Carolina	Christiansted, U.S. Virgin Islands
50	Kendricks, Eric	LB	6-0	232	2/29/1992	10	UCLA	Fresno, Calif.
88	Lamb, CeeDee	WR	6-2	197	4/8/1999	5	Oklahoma	Richmond, Texas
19	Lance, Trey	QB	6-4	226	5/9/2000	4	North Dakota State	Marshall, Minn.
55	Lawson, Carl	DE	6-2	265	6/29/1995	8	Auburn	Alpharetta, GA
2	Lewis, Jourdan	CB	5-10	190	8/31/1995	8	Michigan	Detroit Mich.
35 40	Liufau, Marist Luepke, Hunter	LB RB	6-2 6-1	234 245	2/9/2001 2/28/2000	R 2	Notre Dame North Dakota State	Kalihi, Hawaii Spencer, Wisc.
		G	6-4		11/20/1990	11		Indianapolis, Ind.
70 24	Martin, Zack Mukuamu, Israel	S	6-4	315 215	11/28/1990	4	Notre Dame South Carolina	Charlotte. N.C.
97	Odighizuwa. Osa	DT	6-2	294	8/13/1998	4	UCLA	Dayton, Ohio
13	Overshown, DeMarvion	LB	6-3	230	8/13/2000	2	Texas	Arp, Texas
11	Parsons. Micah	DE	6-3	250	5/26/1999	4	Penn State	Harrisburg, Pa.
4	Prescott, Dak	QB	6-2	228	7/29/1993	9	Mississippi State	Haughton, La.
76	Richards, Asim	Ť	6-4	315	10/2/2000	2	North Carolina	Philadelphia, Pa.
10	Rush, Cooper	QB	6-3	224	11/21/1993	7	Central Michigan	Charlotte, Mich.
86	Schoonmaker, Luke	ÌΕ	6-5	255	9/28/1998	2	Michigan	Hamden, Conn,
44	Sieg, Trent	LS	6-3	240	5/19/1995	7	Colorado State	Eaton, Colo.
58	Smith, Mazi	DT	6-3	328	6/16/2001	2	Michigan	Grand Rapids, Mich.
73	Smith, Tyler	G/T	6-5	320	4/3/2001	3	Tulsa	Fort Worth, Texas
89	Spann-Ford, Brevyn	TE	6-6	260	12/27/1999	R	Minnesota	St. Cloud, Minn.
78	Steele, Terence	Ţ	6-6	320	6/4/1997	5	Texas Tech	Cibolo, Texas
81	Stephens, John	TE	6-6	245	9/23/1999	2	Louisiana-Lafayette	Logansport, LA.
30	Thomas, Juanyeh	S	6-1	215	6/24/2000	2	Georgia Tech	Niceville, Fla.
1	Tolbert, Jalen	WR	6-1	200	2/27/1999	3	South Alabama	Mobile, Ala.
9	Turpin, KaVontae	WR	5-7	155	8/2/1996	3	TCU	Monroe, La.
42	Vaughn, Deuce	RB	5-5	180	11/2/2001	2	Kansas State	Round Rock, Texas
41	Vigil, Nick Waletzko. Matt	LB	6-2	230	8/20/1993	9 3	Utah State North Dakota	Plain City, Utah
79 92	Watkins, Carlos	T DT	6-8 6-3	320 305	12/15/1999 12/5/1993	<u>3</u> 8	Clemson	Cold Spring, Minn. Mooresboro, N.C.
91	Wheat, Tyrus	DE	6-2	263	12/8/1999	2	Mississippi State	Amite, La.
6	Wilson, Donovan	S	6-0	205	2/21/1995	6	Texas A&M	Shreveport, La.
		3	0 0	200	2/21/1990	U	TEXAS AGIVI	omeveport, La.
	CE SQUAD	-		000	F /4 F /4 00 0			e i i i i v
75	Ball, Josh	T	6-8	320	5/15/1998	4	Marshall	Fredericksburg, Va.
31	Butler, Josh	CB	6-0 5-10	186	11/25/1996	1	Michigan State	Mesquite, Texas
20 16	Cook, Dalvin Cropper, Jalen	RB WR	5-10 5-11	210 180	8/10/1995 5/3/2001	8 1	Florida State Fresno State	Opa-locka, FL Parlier, Calif.
72	Dalton, Jalen	DT	5-11 6-6	300	8/4/1997	4	North Carolina	Clemmons, N.C.
34	Darton, Jaien Davis, Malik	RB	5-10	205	11/26/1998	2	Florida	Tamp, Fla.
95	Davis, Malik Daxon, Denzel	DT	6-2	304	3/27/1999	R	Illinois	Nassau, Bahamas
85	Fant, Princeton	TE	6-2	250	3/11/1999	1	Tennessee	Nashville, Tenn.
43	Hall, Kemon	CB	5-11	190	6/2/1997	2	North Texas	Calhoun City, Miss.
84	Harmon, Kelvin	WR	6-2	215	12/15/1996	3	North Carolina State	Palmyra, N.J.
47	Harris, Darius	LB	6-2	238	1/17/1996	5	Middle Tennessee	Horn Lake, Miss.
33	Johnson, Emany	S	6-2	218	11/17/2000	Ř	Nevada	Richmond, Calif.
59	Mogensen, Brock	LB	6-2	234	2/9/2001	R	South Dakota	Farmington, Minn.
27	Oruwariye, Amani	CB	6-2	202	2/9/1996	5	Penn State	Tampa, Fla.
65	Shepley, Dakoda	G	6-4	290	12/27/1994	3	British Columbia	Windsor, Ontario
53	Vilain, Luiji	DE	6-4	250	3/10/1998	3	Wake Forest	Ottawa, Ontario, Canada
13	Williams, Seth	WR	6-4	211	4/10/2000	2	Auburn	Cottondale, Ala.
RESERV 26	E/DESIGNATED FOR RETURN Bland, DaRon	СВ	6-2	202	7/12/1999	3	Fresno State	Modesto, Calif.
		OD	V 2	202	,,,_,,,,,	3		oucoto, ount.
	E/INJURED	-		04.5	10/04/2000	4	V	Deserved O.C.
64	Bostick, Earl	T	6-6 5-10	315	12/31/1998	1	Kansas Oragan Stata	Barnwell, S.C.
3 71	Cooks, Brandin	WR	5-10 6-4	193	9/25/1993 5/25/1997	11	Oregon State	Stockton, Calif.
71 94	Edoga, Chuma Kneeland, Marshawn	OL DE	6-4 6-3	315 267	5/25/1997 7/8/2001	6 R	Southern California Western Michigan	Atlanta, Ga. Grand Rapids, Mich.
94 90	Lawrence, DeMarcus	DE	6-3 6-3	257 254	7/8/2001 4/28/1992	н 11	Western Michigan Boise State	Grand Rapids, Mich. Aiken, S.C.
98	Phillips, Jordan	DT	6-6	341	9/21/1992	10	Oklahoma	Towanda, Kan.
62	Thomas, Nate	G/T	6-5	332	8/22/2001	R	Louisiana	New Orleans, La.
54	Williams, Sam	DE	6-4	262	3/31/1999	3	Mississippi	Montgomery, Ala.
J 1	amo, oum	DL	J 7	202	0,01,1999	J		montgomery, rau.

2024 DALLAS COWBOYS NUMERICAL ROSTER

NO.	NAME	POS	НТ	WT	AGE	EXP	COLLEGE	HOW ACQ
1	Jalen Tolbert	WR	6-1	200	25	3	South Alabama	D3-'22
2	Jourdan Lewis	CB	5-10	190	29	8	Michigan	D3-'17
4	Dak Prescott	QB	6-2	228	31	9	Mississippi State	D4b-'16
5	Bryan Anger	P	6-3	214	36	13	California	FA-'21
<u>6</u> 7	Donovan Wilson	S	6-0	205	29	6	Texas A&M	D6-'19 D2-'20
9	Trevon Diggs KaVontae Turpin	CB WR	6-1 5-7	204 155	26 28	5 3	Alabama TCU	D2-20 UDFA-'22
10	Cooper Rush	WK QB	5-7 6-3	224	28 30	3 7	Central Michigan	ODFA-22 FA-'20
11	Micah Parsons	DE	6-3	250	25	4	Penn State	D1-'21
13	DeMarvion Overshown	LB	6-3	230	24	2	Texas	D3-'23
14	Markquese Bell	S	6-2	218	24	3	Florida A&M	UDFA-'22
15	Ezekiel Elliott	RB	6-0	226	29	9	Ohio State	FA-'24
17	Brandon Aubrev	K	6-3	208	29	2	Notre Dame	FA-'23
18	Damone Clark	LB	6-2	245	24	3	Louisiana State	D5c-'22
19	Trey Lance	QB	6-4	226	24	4	North Dakota State	T(SF)-'23
21	Caelen Carson	CB	6-0	193	22	R	Wake Forest	D5-'24
23	Rico Dowdle	RB	5-11	218	26	5	South Carolina	UDFA-'20
24	Israel Mukuamu	S	6-4	215	24	4	South Carolina	D6b-'21
25	Andrew Booth	CB	6-0	200	24	3	Clemson	T(MIN)-'24
28	Malik Hooker	S	6-1	215	28	8	Ohio State	FA-'21
29	C.J. Goodwin	CB	6-3	195	34	9	California (PA)	PS(Cin)-'18
30	Juanyeh Thomas	S	6-1	215	24	2	Georgia Tech	UDFA-'22
35	Marist Liufau	LB	6-2	234	23	R	Notre Dame	D3b-'24
40	Hunter Luepke	RB	6-1	245	24	2	North Dakota State	UDFA-'23
41	Nick Vigil	LB	6-2	230	31	9	Utah State	FA-'24 D6b-'23
42 44	Deuce Vaughn	RB LS	5-5 6-3	180 240	22 29	2 7	Kansas State Colorado State	D6b-'23 FA-'23
50	Trent Sieg Eric Kendricks	LS LB	6-3 6-0	240 232	29 32	7 10	UCLA	FA-23 FA-'24
50 52	KJ Henry	DE	6-4	232 255	32 25	2	Clemson	PS(Cin)-'24
52 55	Carl Lawson	DE	6-4 6-2	265	25 29	8	Auburn	FA-'24
56	Cooper Beebe	G/C	6-3	322	23	R	Kansas State	D3a-'24
57	Buddy Johnson	LB	6-2	240	25	2	Texas A&M	FA '23
58	Mazi Smith	DT	6-3	328	23	2	Michigan	D1-'23
60	Tyler Guyton	T	6-7	322	22	Ŕ	Oklahoma	D1-'24
66	T.J. Bass	Ġ	6-4	315	25	2	Oregon	UDFA-'23
67	Brock Hoffman	С	6-4	315	25	2	Virginia Tech	FA-'22
70	Zack Martin	G	6-4	315	33	11	Notre Dame	D1-'14
73	Tyler Smith	G/T	6-5	320	23	3	Tulsa	D1-'22
76	Asim Richards	T	6-4	315	24	2	North Carolina	D5-'23
78	Terence Steele	T	6-6	320	27	5	Texas Tech	UDFA-'20
79	Matt Waletzko	Ţ	6-8	320	24	3	North Dakota	D5a-'22
80	Ryan Flournoy	WR	6-1	202	24	R	Southeast Missouri State	D6-'24
81	John Stephens	TE	6-6	245	25	2	Louisiana-Lafayette	UDFA-'23
83	Jalen Brooks	WR	6-1	203	24	2	South Carolina	D7-'23 D2-'23
86	Luke Schoonmaker	TE TE	6-5 6-5	255	26	2	Michigan Wisconsin	D2-23 D4-'22
87 88	Jake Ferguson CeeDee Lamb	WR	6-2	252 197	25 25	3 5	Oklahoma	D4-22 D1-20
89	Brevyn Spann-Ford	TE	6-6	260	24	R	Minnesota	UDFA-'24
91	Tyrus Wheat	DE	6-2	263	24	2	Mississippi State	UDFA-'23
92	Carlos Watkins	DT	6-3	305	30	8	Clemson	(PS)WAS-'24
93	Linval Joseph	NT	6-4	329	36	15	East Carolina	FA-'24
97	Osa Odighizuwa	DT	6-2	294	26	4	UCLA	D3a-'21
99	Chauncey Golston	DE	6-5	285	26	4	lowa	D3b-'21
PRACTICE	•							
13	Seth Williams	WR	6-4	211	24	2	Auburn	FA-'24
16	Jalen Cropper	WR	5-11	180	23	1	Fresno State	UDFA-'23
20	Dalvin Cook	RB	5-10	210	23 29	8	Florida State	FA-'24
27	Amani Oruwarive	CB	6-2	202	28	5	Penn State	FA-'24
31	Josh Butler	CB	6-0	186	27	1	Michigan State	FA-'23
33	Emany Johnson	S	6-2	218	23	Ř	Nevada	UDFA-'24
34	Malik Davis	RB	5-10	205	25	2	Florida	UDFA-'22
43	Kemon Hall	CB	5-11	190	27	2	North Texas	W(SF)-'24
47	Darius Harris	LB	6-2	238	28	5	Middle Tennessee	FÀ-'24
53	Luiji Vilain	DE	6-4	250	26	3	Wake Forest	FA-'24
59	Brock Mogensen	LB	6-2	234	23	R	South Dakota	UDFA-'24
65	Dakoda Shepley	G	6-4	290	29	3	British Columbia	FA-'23
72	Jalen Dalton	DT	6-6	300	27	4	North Carolina	FA-'24
75	Josh Ball	T	6-8	320	26	4	Marshall	D4b-'21
84	Kelvin Harmon	WR	6-2	215	27	3	North Carolina State	FA-'24
85	Princeton Fant	TE	6-2	250	25	1	Tennessee	UDFA-'23
95	Denzel Daxon	DT	6-2	304	25	R	Illinois	UDFA-'24
RESERVE/ 26	DESIGNATED FOR RETURN DaRon Bland	СВ	6-2	202	25	3	Fresno State	D5b-'22
RESERVE/								
3	Brandin Cooks	WR	5-10	193	31	11	Oregon State	T(Hou)-'23
54	Sam Williams	DE	6-4	262	25	3	Mississippi	D2-'22
62	Nate Thomas	G/T	6-5	332	23	R	Louisiana	D7a-'24
64	Earl Bostick	T	6-6	315	25	1	Kansas	UDFA-'23
71	Chuma Edoga	oL.	6-4	315	27	6	Southern California	UFA(Atl)-'23
90	DeMarcus Lawrence	DE	6-3	254	32	11	Boise State	D2-'14
94	Marshawn Kneeland	DE	6-3	267	23	R	Western Michigan	D2-'24
98	Jordan Phillips	DT	6-6	341	32	10	Oklahoma	T(NYG)-'24

2024 DALLAS COWBOYS POSITIONAL ROSTER

NO.	NAME	POS.	HT.	WT.	AGE	EXP.	COLLEGE	HOW ACQ.
				OUART	ERBACKS (3)			
4	Dak Prescott	QB	6-2	228	31	9	Mississippi State	D4b-'16
10	Cooper Rush	QB	6-3	224	30	7	Central Michigan	FA-'20
19	Trey Lance	QB	6-4	226	24	4	North Dakota State	T(SF)-'23
	,				G BACKS (4)			
15	Ezekiel Elliott	RB	6-0	226	29	9	Ohio State	FA-'24
23	Rico Dowdle	RB	5-11	218	26	5	South Carolina	UDFA-'20
40	Hunter Luepke	RB	6-1	245	24	2	North Dakota State	UDFA-'23
42	Deuce Vaughn	RB	5-5	180	22	2	Kansas State	D6b-'23
					CEIVERS (5)	_		
1	Jalen Tolbert	WR	6-1	200	25	3	South Alabama	D3-'22
9	KaVontae Turpin	WR	5-7	155	28	3	TCU	UDFA-'22
80	Ryan Flournoy	WR WR	6-1 6-1	202 203	24 24	R 2	Southeast Missouri State	D6-'24
83 88	Jalen Brooks CeeDee Lamb	WR	6-2	197	24 25	5	South Carolina Oklahoma	D7-'23 D1-20
00	Сеерее сапір	WK	0-2		Γ ENDS (4)	J	UKIANOINA	D1-20
81	John Stephens	TE	6-6	245	25	2	Louisiana-Lafayette	UDFA-'23
86	Luke Schoonmaker	TE	6-5	255	26	2	Michigan	D2-'23
87	Jake Ferguson	TE	6-5	252	25	3	Wisconsin	D4-'22
89	Brevyn Spann-Ford	TE	6-6	260	24	R	Minnesota	UDFA-'24
	, , , , , ,			OFFENS	SIVE LINE (9)			
56	Cooper Beebe	G/C	6-3	322	23	R	Kansas State	D3a-'24
60	Tyler Guyton	T	6-7	322	22	R	Oklahoma	D1-'24
66	T.J. Bass	G	6-4	315	25	2	Oregon	UDFA-'23
67	Brock Hoffman	С	6-4	315	25	2	Virginia Tech	FA-'22
70	Zack Martin	G	6-4	315	33	11	Notre Dame	D1-'14
73	Tyler Smith	G/T	6-5	320	23	3	Tulsa	D1-'22
76	Asim Richards	T	6-4	315	24	2	North Carolina	D5-'23
78	Terence Steele	Т	6-6	320	27	5	Texas Tech	UDFA-'20
79	Matt Waletzko	Ţ	6-8	320	24	3	North Dakota	D5a-'22
		2.5			IVE LINE (9)			
11	Micah Parsons	DE	6-3	250	25	4	Penn State	D1-'21
52	KJ Henry	DE DE	6-4 6-2	255 265	25 29	2	Clemson	PS(Cin)-'24
55 58	Carl Lawson Mazi Smith	DT	6-3	328	29	2	Auburn	FA-'24 D1-'23
91	Tyrus Wheat	DE	6-2	263	24	2	Michigan Mississippi State	UDFA-'23
92	Carlos Watkins	DT	6-3	305	30	8	Clemson	(PS)WAS-'24
93	Linval Joseph	NT	6-4	329	36	15	East Carolina	FA-'24
97	Osa Odighizuwa	DT	6-2	294	26	4	UCLA	D3a-'21
99	Chauncey Golston	DE	6-5	285	26	4	lowa	D3b-'21
				LINEBA	ACKERS (6)			
13	DeMarvion Overshown	LB	6-3	230	24	2	Texas	D3-'23
18	Damone Clark	LB	6-2	245	24	3	Louisiana State	D5c-'22
35	Marist Liufau	LB	6-2	234	23	R	Notre Dame	D3b-'24
41	Nick Vigil	LB	6-2	230	31	9	Utah State	FA-'24
50	Eric Kendricks	LB	6-0	232	32	10	UCLA	FA-'24
57	Buddy Johnson	LB	6-2	240	25	2	Texas A&M	FA '23
2	lourden Louis	СВ	5-10	DEFENSIN 190	/E BACKS (10) 29	8	Michigan	D2 !17
2 6	Jourdan Lewis Donovan Wilson	S	6-0	205	29 29	6	Michigan Texas A&M	D3-'17 D6-'19
7	Trevon Diggs	СВ	6-1	204	26	5	Alabama	D0-19 D2-'20
14	Markquese Bell	S	6-2	218	24	3	Florida A&M	UDFA-'22
21	Caelen Carson	СВ	6-0	193	22	R	Wake Forest	D5-'24
24	Israel Mukuamu	S	6-4	215	24	4	South Carolina	D6b-'21
25	Andrew Booth	СВ	6-0	200	24	3	Clemson	T(MIN)-'24
28	Malik Hooker	S	6-1	215	28	8	Ohio State	FA-'21
29	C.J. Goodwin	CB	6-3	195	34	9	California (PA)	PS(Cin)-'18
30	Juanyeh Thomas	S	6-1	215	24	2	Georgia Tech	UDFA-'22
					ALISTS (3)			
5	Bryan Anger	P	6-3	214	36	13	California	FA-'21
17	Brandon Aubrey	K	6-3	208	29	2	Notre Dame	FA-'23
44	Trent Sieg	LS	6-3	240	29	7	Colorado State	FA-'23

HOW THE COWBOYS WERE BUILT/CONTRACT STATUS

YEAR	DRAFT PICKS (32)	FREE AGENTS (12)	COLLEGE FREE AGENTS (11)	TRADES/WAIVERS (4)	PRACTICE SQUAD (3)
2014	Z. Martin (1st) D. Lawrence (2nd) *				
2016	E. Elliott (1st) D. Prescott (4th)				
2017	J. Lewis (3rd)				
2018					C. Goodwin (PS Cin -'18)
2019	D. Wilson (6th)				
2020	C. Lamb (1st) T. Diggs (2nd)	C. Rush (FA-'20)	R. Dowdle (UDFA-'20) T. Steele (UDFA-'20)		
2021	M. Parsons (1st) O. Odighizuwa (3rd-a) C. Golston (3rd-b) I. Mukuamu (6th-b)	B. Anger (FA-'21) M. Hooker (FA-'21)			
2022	T. Smith (1st) S. Williams (2nd) * J. Tolbert (3rd) J. Ferguson (4th) D. Bland (5th) ` D. Clark (5th) M. Waletzko (5th)	B. Hoffman (FA-'22)	M. Bell (UDFA-'22) J. Thomas (UDFA-'22) K. Turpin (UDFA-'22)		
2023	M. Smith (1st) L. Schoonmaker (2nd) D. Overshown (3rd) A. Richards (5th) D. Vaughn (6th) J. Brooks (7th)	B. Aubrey (FA-'23) C. Edoga (UFA Atl -'23) * B. Johnson (FA '23) T. Sieg (FA-'23)	T. Bass (UDFA-'23) E. Bostick (UDFA-'23) * H. Luepke (UDFA-'23) J. Stephens (UDFA-'23) T. Wheat (UDFA-'23)	B. Cooks (T Hou -'23) * T. Lance (T SF -'23)	
2024	T. Guyton (1st) M. Kneeland (2nd) * C. Beebe (3rd-a) M. Liufau (3rd-b) C. Carson (5th) R. Flournoy (6th) N. Thomas (7th-a) *	L. Joseph (FA-'24) E. Kendricks (FA-'24) C. Lawson (FA-'24) N. Vigil (FA-'24)	B. Spann-Ford (UDFA-'24)	A. Booth (T MIN -'24) J. Phillips (T NYG -'24) *	K. Henry (PS Cin -'24) C. Watkins (PS WAS-'24)

Key: * Reserve/Injured, `Reserve/Designated for Return

	CONTRACT STATUS											
PLAYER	SIGNED THROUGH	PLAYER	SIGNED THROUGH	PLAYER	SIGNED THROUGH							
Bryan Anger	2024	KJ Henry	2025	Asim Richards	2026							
Brandon Aubrey		Brock Hoffman			2024							
T.J. Bass		Malik Hooker	2026	Luke Schoonmaker								
Cooper Beebe	2027	Buddy Johnson	2025	Trent Sieg	2024							
Markquese Bell	2024	Linval Joseph		Mazi Smith								
DaRon Bland `		Eric Kendricks		Tyler Smith	2025							
Andrew Booth	2025	Marshawn Kneeland *	2027		2024							
Earl Bostick *	2025	CeeDee Lamb	2028		2028							
Jalen Brooks	2026	Trey Lance	2024	John Stephens	2025							
Caelen Carson	2027	DeMarcus Lawrence *	2024		2025							
Damone Clark	2025	Carl Lawson	2024	Nate Thomas *								
Brandin Cooks *	2024	Jourdan Lewis	2024	Jalen Tolbert	2025							
Trevon Diggs	2028	Marist Liufau	2027	KaVontae Turpin	2024							
Rico Dowdle		Hunter Luepke	2025	Deuce Vaughn	2026							
Chuma Edoga *	2024	Zack Martin	2024	Nick Vigil								
Ezekiel Elliott		Israel Mukuamu	2024	Matt Waletzko								
Jake Ferguson	2025	Osa Odighizuwa	2024	Carlos Watkins	2024							
Ryan Flournoy	2027	DeMarvion Overshown		Tyrus Wheat								
Chauncey Golston		Micah Parsons	2024	Sam Williams *								
C.J. Goodwin	I	Jordan Phillips *	2024	Donovan Wilson								
Tyler Guyton	2027	Dak Prescott										

2024 DALLAS COWBOYS CONTRACT ANALYSIS

	OFFENSE	2024	2025	2026	2027	2028	2029	2030
	Lance, Trey		UFA					
QB	Prescott, Dak						UFA	
	Rush, Cooper		UFA					
	Dowdle, Rico		UFA					
RB	Elliott, Ezekiel		UFA					
22	Luepke, Hunter			RFA	UFA			
	Vaughn Deuce				UFA			
	Brooks, Jalen				UFA			
	Cooks, Brandin (IR-R)*		UFA					
WR	Flournoy, Ryan					UFA		
≥	Lamb, CeeDee						UFA	
	Tolbert, Jalen			UFA				
	Turpin, KaVontae		RFA	UFA				
	Ferguson, Jake			UFA				
ш	Schoonmaker, Luke				UFA			
—	Spann-Ford, Brevyn				RFA	UFA		
	Stephens, John			RFA	UFA			
	Bass, T.J.			RFA	UFA			
	Beebe, Cooper					UFA		
	Bostick, Earl (IR)*			ERFA	RFA	UFA		
	Edoga, Chuma (IR-R)*		UFA					
	Guyton, Tyler					OPTION	UFA	
	Hoffman, Brock		ERFA	RFA	UFA			
0	Martin, Zack		UFA					
	Richards, Asim				UFA			
	Smith, Tyler			OPTION	UFA			
	Steele, Terence						UFA	
	Thomas, Nate (IR)*					UFA		
	Waletzko, Matt			UFA				

	DEFENSE	2024	2025	2026	2027	2028	2029	2030
	Golston, Chauncey		UFA					
	Henry, KJ			RFA	UFA			
	Joseph, Linval		UFA					
	Kneeland, Marshawn (IR-R)*					UFA		
	Lawrence, DeMarcus (IR-R)*		UFA					
	Lawson, Carl		UFA					
ᆸ	Odighizuwa, Osa		UFA					
	Parsons, Micah		OPTION	UFA				
	Philips, Jordan (IR-R)*		UFA					
	Smith, Mazi				OPTION	UFA		
	Watkins, Carlos		UFA					
	Wheat, Tyrus		ERFA	RFA	UFA			
	Williams, Sam (IR)*			UFA				
	Clark, Damone			UFA				
	Johnson, Buddy			UFA				
B	Kendricks, Eric		UFA					
	Liufau, Marist					UFA		
	Overshown, DeMarvion				UFA			
	Vigil, Nick		UFA					
	Bell, Markquese		RFA	UFA				
	Bland, DaRon (IR-R)*			UFA				
	Booth, Andrew			UFA				
	Carson, Caelen					UFA		
m	Diggs, Trevon						UFA	
DB	Goodwin, C.J.		UFA					
_	Hooker, Malik				UFA			
	Lewis, Jourdan		UFA					
	Mukuamu, Israel		UFA					
	Thomas, Juanyeh		RFA	UFA				
	Wilson, Donovan			UFA				

	SPECIAL TEAMS	2024	2025	2026	2027	2028	2029	2030
· ·	Anger, Bryan		UFA					
S	Aubrey, Brandon			RFA	UFA			
	Sieg, Trent		UFA					

Player is under contract for season

Player will be an exclusive rights free agent Player will be an unrestricted free agent

Player will be a restricted free agent

Player has a club option available

WHEN BUILT AND WHEN THEY GOT TO THE COWBOYS

1st Round (10)
[16] Zack Martin (2014)
[20] Brandin Cooks (2014-NO)*
[4] Ezekiel Elliott (2016)
[15] Malik Hooker (2017-IND)
[17] CeeDee Lamb (2020)
[3] Trey Lance (2021-SF)
[12] Micah Parsons (2021)
[24] Tyler Smith (2022)
[26] Mazi Smith (2023)
[29] Tyler Guyton (2024)

2nd Round (10) [46] Linval Joseph (2010-NYG) [34] DeMarcus Lawrence (2014)*

| 34| DeMarcus Lawrence (2014)*
45	Eric Kendricks (2015-MIN)
52	Jordan Phillips (2015-MIA)*
41	Dalvin Cook (2017-MIN)^
51	Trevon Diggs (2020)
42	Andrew Booth (2022-MIN)
56	Sam Williams (2022)*
58	Luke Schoonmaker (2023)
56	Marshawn Kneeland (2024)*

3rd Round (10) [70] Bryan Anger (2012-JAX) [87] Nick Vigil (2016-CIN) [92] Jourdan Lewis (2017) [92] Chuma Edoga (2019-NYJ)* [75] Osa Odighizuwa (2021)

Chauncey Golston (2021) Jalen Tolbert (2022) DeMarvion Overshown (2023)

[73] Cooper Beebe (2024) [87] Marist Liufau (2024)

4th Round (6) [135] Dak Prescott (2016) [116] Carl Lawson (2017-CIN) [142] Carlos Watkins (2017-HOU) [138] Josh Ball (2021) [140] Buddy Johnson (2021-PIT) [129] Jake Ferguson (2022)

5th Round (6)

Amani Oruwariye (2019-DET)^ [155] Matt Waletzko (2022) [176] Damone Clark (2022) [137] KJ Henry (2023-WAS) [169] Asim Richards (2023) [174] Caelen Carson (2024)

6th Round (6)
[206] Kelvin Harmon (2019-WAS)^
[213] Donovan Wilson (2019)
[219] Seth Williams (2021-DEN)^
[227] Israel Mukuamu (2021)
[212] Deuce Vaughn (2023)
[216] Ryan Flournoy (2024)

7th Round (2) [244] Jalen Brooks (2023) [233] Nate Thomas (2024)*

Undrafted (28)
C.J. Goodwin (2014-PIT)
Cooper Rush (2017)
Dakoda Shepley (2018)
Trent Sieg (2018)
Jalen Dalton (2019)
Kemon Hall (2019)
Rico Dowdle (2020)
Terence Steele (2020)
Markquese Bell (2022)
Malik Davis (2022)
Malik Davis (2022)
Brock Hoffman (2022)
Juanyeh Thomas (2022)
KaVontae Turpin (2022)
Luiji Vilain (2022)
Brandon Aubrey (2023)
T.J. Bass (2023)
Earl Bostick (2023)*
John Butler (2023)*
Jalen Cropper (2023)
Hunter Luepke (2023)
Tyrus Wheat (2023)
Tyrus Wheat (2023)
Denzel Daxon (2024)*
Emany Johnson (2024)
Brock Mogensen (2024)
Brevyn Spann-Ford (2024)

Key: * Reserve/Injured, ^ Practice Squad

WHEN THEY GOT TO THE COWBOYS

Zack Martin, Round 1 DeMarcus Lawrence, Round 2*

2016 (2) Ezekiel Elliott, Round 1 Dak Prescott, Round 4

2017 (1) Jourdan Lewis, Round 3

2018 (1) C.J. Goodwin, Practice Squad (CIN)

2019 (1) Donovan Wilson, Round 6

2020 (5) CeeDee Lamb, Round 1 Trevon Diggs, Round 2 Rico Dowdle, UDFA Cooper Rush, FA Terence Steele, UDFA

2021 (7) Micah Parsons, Round 1 Chauncey Golston, Round 3 Osa Odighizuwa, Round 3 Josh Ball, Round 4[^] Israel Mukuamu, Round 6 Bryan Anger, FA Malik Hooker, FA

2022 (11)Tyler Smith, Round 1
Sam Williams, Round 2*
Jalen Tolbert, Round 3
Jake Ferguson, Round 4
Damone Clark, Round 5
Matt Waletzko, Round 5
Markquese Bell, UDFA
Malik Davis, UDFA
Brock Hoffman, FA Brock Hoffman, FA Juanyeh Thomas, UDFA KaVontae Turpin, UDFA

WHEN THEY GOT TO TH

2023 (21)

Mazi Smith, Round 1

Luke Schoonmaker, Round 2

DeMarvion Overshown, Round 3

Asim Richards, Round 5

Deuce Vaughn, Round 6

Jalen Brooks, Round 7

Brandon Aubrey, FA

T.J. Bass, UDFA

Earl Bostick, UDFA*

Josh Butler, FA^

Brandin Cooks, Trades (HOU)*

Jalen Cropper, UDFA^

Chuma Edoga, UFA (ATL)*

Princeton Fant, UDFA^

Buddy Johnson, FA

Trey Lance, Trades (SF)

Hunter Luepke, UDFA

Dakoda Shepley, FA^

Trent Sieg, FA

John Stephens, UDFA

Tyrus Wheat, UDFA

2024 (27) 2024 (27)
Tyler Guyton, Round 1
Marshawn Kneeland, Round 2*
Cooper Beebe, Round 3
Marist Liufau, Round 3
Caelen Carson, Round 5
Ryan Flournoy, Round 6
Nate Thomas, Round 7*
Andrew Booth, Trades (MIN)
Dalvin Cook, FA*
Jalen Dalton, FA*
Denzel Daxon, IDFA* Denzel Daxon, UDFA* Kemon Hall, Waivers (SF)* Kemon Hall, Waivers (SF)^
Kelvin Harmon, FA^
Darius Harris, FA^
KJ Henry, Practice Squad (CIN)
Emany Johnson, UDFA^
Linval Joseph, FA
Eric Kendricks, FA
Carl Lawson, FA
Brock Mogensen, UDFA^
Amani Oruwariye, FA^
Jordan Phillips, Trades (NYG)*
Brevyn Spann-Ford, UDFA
Nick Vigil, FA
Luiji Vilain, FA^
Carlos Watkins, Practice Squad (WAS)
Seth Williams, FA^

2024 TRANSACTIONS BY DATE

- Jan. 15......Signed Earl Bostick, Josh Butler, Jalen Cropper, Princeton Fant, Buddy Johnson, Durrell Johnson, Racey McMath and Sheldrick Redwine as Reserve/Future.
- Jan. 16..... Signed Dakoda Shepley as Reserve/Future.
- Jan. 17..... Signed Martavis Bryant, Snoop Conner and Malik Davis as Reserve/Future.
- March 6..... Signed Carl Davis.
- March 14... Signed Jourdan Lewis and Trent Sieg.
- March 15... Signed C.J. Goodwin and Eric Kendricks.
- March 19... Signed Rico Dowdle.
- April 11..... Signed Chuma Edoga.
- April 16 Signed Royce Freeman.
- April 29 Signed Damien Wilson.
- April 30 Signed Tyron Billy-Johnson.
- May 8...... Released Martavis Bryant.
- May 10......Signed Cooper Beebee, Caelen Carson, Corey Crooms, Denzel Daxon, Josh DeBerry, Ryan Flournoy, Tyler Guyton, Alec Holler, Cam Johnson, Emany Johnson, Jason Johnson, Marist Liufau, Brock Mogensen, Nathaniel Peat, Justin Rogers, Brevyn Spann-Ford, Nate Thomas, Byron Vaughns and Julius Wood.
- June 11 Signed Marshawn Kneeland.
- June 18..... Signed Gareon Conley and Willie Harvey.
- July 25 Placed Trevon Diggs on Active/PUP.
- July 27 Signed Deontay Burnett and Kelvin Harmon and released Gareon Conley.
- July 28 Acquired Kemon Hall off waivers from San Francisco.
- July 30 Trevon Diggs passed his physical and was removed from Active/PUP.
- Aug. 1 Signed Al-Quadin Muhammad and Shaka Toney and waived/injured Corey Crooms.
- Aug. 6 Waived Byron Vaughns, placed CeeDee Lamb on Reserve/Did Not Report, placed Sam Williams on Reserve/Injured and signed Darius Harris, Albert Huggins and Nick Vigil.
- Aug. 9 Traded Nahshon Wright to Minnesota for Andrew Booth.
- Aug. 14 Waived/Injured Shaka Toney and signed Cohl Cabral.
- Aug. 15 Released Carl Davis and acquired Jordan Phillips via trade from the N.Y. Giants.
- Aug. 18 Placed Earl Bostick on Reserve/Injured and signed Carl Lawson.
- Aug. 20 Released **Sheldrick Redwine**.
- Aug. 26 Waived Deontay Burnett, Cohl Cabral, Josh DeBerry, Willie Harvey, Alec Holler, Cam Johnson, Jason Johnson, Nathaniel Peat and Eric Scott. Waived/Injured David Durden, Viliami Fehoko and Durrell Johnson. Released Tyron Billy-Johnson, Albert Huggins and Damien Wilson. Signed CeeDee Lamb to a four-year contract extension.
- Aug. 27 Waived Josh Ball, Josh Butler, Snoop Conner, Jalen Cropper, Malik Davis, Denzel Daxon, Princeton Fant, Kemon Hall, Kelvin Harmon, Emany Johnson, Racey McMath, Brock Mogensen, Justin Rogers, Julius Wood. Released Royce Freeman, Darius Harris, Carl Lawson, Dakoda Shepley and Nick Vigil. Placed DaRon Bland on Reserve/Injured Designated for Return and Nate Thomas on Reserve/Injured. Signed Linval Joseph. Signed CeeDee Lamb to a four-year contract extension and placed him on Reserve/Exempt.
- Aug. 28Signed Josh Ball, Josh Butler, Jalen Cropper, Malik Davis, Denzel Daxon, Princeton Fant, Kemon Hall, Darius Harris, Kelvin Harmon, Emany Johnson, Carl Lawson, Brock Mogensen, Dakoda Shepley and Nick Vigil to the practice squad. Released Al-Quadin Muhammad.
- Aug. 29 Signed Dalvin Cook, Amani Oruwariye and Phil Hoskins to the practice squad and placed Chuma Edoga on Reserve/Injured.
- Sept. 7 Activated CeeDee Lamb from Reserve/Exempt.
- Sept. 9 Signed **Dak Prescott** to a four-year contract extension.
- Sept. 18 Placed Jordan Phillips on Reserve/Injured and signed Carlos Watkins.
- Oct. 1 Placed **DeMarcus Lawrence** on Reserve/Injured and signed **KJ Henry**.
- Oct. 5 Placed Brandin Cooks on Reserve/Injured and signed Nick Vigil to the active roster.
- Oct. 9 Placed Marshawn Kneeland on Reserve/Injured, signed Carl Lawson to the active roster and signed Luiji Vilain and Seth Williams to the practice squad. Placed DaRon Bland on Reserve/Designated to Return.
- Oct. 15 Released Phil Hoskins.
- Oct. 16 Signed Jalen Dalton to practice squad.

2024 TRANSACTIONS BY PLAYER

BEEBEE, Cooper - G/C	FANT, Princeton- TE	LEWIS, Jourdan - CB
5/10Signed	1/15Signed as a Reserve/Future	3/14Signed
BILLY-JOHNSON, Tyron - WR 4/30Signed	8/27Waived 8/28Signed to practice squad	LIUFAU, Marist - LB 5/10 Signed
8/26Released	FEHOKO, Viliami - DE	McMATH, Racey - WR
BOOTH, Andrew - CB	8/26Waived/Injured	1/15Signed as a Reserve/Future
8/9Acquired via trade from Minnesota	FLOURNOY, Ryan -WR	8/27Waived
BOSTICK, Earl - T	5/10Signed	MOGENSEN, Brock - LB
1/15Signed as a Reserve/Future 8/18Placed on Reserve/Injured	FREEMAN, Royce - RB 4/16Signed	5/10 Signed 8/27 Waived
BRYANT, Martavis - WR	8/27Released	8/28Signed to practice squad
1/17Signed as a Reserve/Future	GOODWIN, C.J CB	MUHAMMAD, Al-Quadin - DE
5/8Released	3/15Signed	8/1Signed
BURNETT, Deontay - WR	GUYTON, Tyler - T 5/10Signed	8/28Released ORUWARIYE, Amani - CB
7/27Signed 8/26Waived	HALL, Kemon - CB	8/29Signed top practice squad
BALL, Josh - T	7/28Acquired off waivers	PEAT, Nathaniel - RB
8/27Waived	8/27Waived	5/10Signed
8/28Signed to practice squad	8/28 Signed to practice squad	8/26Waived
BLAND, DaRon - CB	HARRIS, Darius - LB 8/6Signed	PHILLIPS, Jordan - DT 8/15Acquired via trade from the N.Y. Giants
8/27Placed on Reserve/Injured 10/9Placed on Reserve/DTR	8/27Released	9/18 Placed on Reserve/Injured
BUTLER, Josh - CB	8/28 Signed to practice squad	PRESCOTT, Dak - QB
1/15Signed as a Reserve/Future	HARMON, Kelvin - WR	9/9Signed a four-year extension
8/27Waived	7/27Signed	REDWINE, Sheldrick - S
8/28Signed to practice squad	8/27Waived	1/15Signed as a Reserve/Future
CABRAL, Cohl - C 8/14Signed	8/28Signed to practice squad HARVEY, Willie - LB	8/20Released ROGERS, Justin - DT
8/26Waived	6/18Signed	5/10Signed
CARSON, Caelen - CB	8/26Waived	8/27Waived
5/10Signed	HENRY, KJ - DE	SCOTT, Eric - CB
CONNER, Snoop - RB	10/1Signed	8/26Waived
1/17Signed as a Reserve/Future 8/27Waived	HOLLER, Alec - TE 5/10Signed	SHEPLEY, Dakoda - G 1/16Signed as a Reserve/Future
CONLEY, Gareon - CB	8/26Waived	8/27Released
6/18Signed	HOSKINS, Phil - DT	8/28Signed to practice squad
7/27Released	8/29Signed to practice squad	SIEG, Trent - LS
COOK, Dalvin - RB	10/15Released	3/14Signed
8/29Signed top practice squad COOKS, Brandin - WR	HUGGINS, Albert - DT 8/6Signed	SPANN-FORD, Brevyn - TE 5/10Signed
10/5Placed on Reserve/Injured	8/26Released	THOMAS, Nate - T
CROOMS, Corey - WR	JOHNSON, Buddy - LB	5/10Signed
5/10Signed	1/15Signed as a Reserve/Future	8/27Placed on Reserve/Injured
8/1Waived/injured	JOHNSON, Cam - WR	TONEY, Shaka - DE
CROPPER, Jalen - WR 1/15Signed as a Reserve/Future	5/10Signed 8/26Waived	8/1Signed 8/14Waived/Injured
8/27Waived	JOHNSON, Durrell - DE	VAUGHNS, Byron - LB
8/28 Signed to practice squad	1/15Signed as a Reserve/Future	5/10Signed
DALTON, Jalen - DT	8/26Waived/Injured	8/6Waived
10/16Signed to practice squad	JOHNSON, Emany - S	VIGIL, Nick - LB
DAVIS, Carl - DT 3/6Signed	5/10Signed 8/27Waived	8/6Signed 8/27Released
8/15Released	8/28Signed to practice squad	8/28Signed to practice squad
DAVIS, Malik - RB	JOHNSON, Jason - LB	10/5Signed to active roster
1/17Signed as a Reserve/Future	5/10Signed	VILAIN, Luiji - DE
8/27Waived	8/26Waived	10/9Signed to practice squad
8/28Signed to practice squad DAXON, Denzel - DT	JOSEPH, Linval - NT 8/27Signed	WATKINS, Carlos - DT 9/18 Signed
5/10Signed	KENDRICKS, Eric- LB	WILLIAMS, Sam - DE
8/27Waived	3/15Signed	8/6Placed on Reserve/Injured
8/28Signed to practice squad	KNEELAND, Marshawn - DE	WILLIAMS, Seth - WR
DEBERRY, Josh- CB	6/11Signed	10/9 Signed to practice squad
5/10Signed 8/26Waived	10/9Placed on Reserve/Injured LAMB, CeeDee - WR	WILSON, Damien - LB 4/29 Signed
DIGGS, Trevon - CB	8/6Placed on Reserve/DNR	8/26Released
7/25Placed on Active/PUP	8/27Placed on Reserve/Exempt	WOOD, Julius - S
7/30Passed physical	9/7Activated	5/10Signed
DOWDLE, Rico - RB	8/26Signed a four-year extension	8/27Waived
3/19Signed DURDEN, David - WR	LAWRENCE, DeMarcus - DE 10/1Placed on Reserve/Injured	WRIGHT, Nahshon - CB 8/9 Traded to Minnesota
8/26Waived/Injured	LAWSON, Carl - DE	
EDOGA, Chuma - T	8/18Signed	
4/11Signed	8/27Released	
8/29Placed on Reserve/Injured	8/28Signed to practice squad 10/9Signed to active roster	
ı	Tora Signed to active toster	



2024 DALLAS COWBOYS STATISTICS

WON 3, LOST	3			
9/8	W	33-17	at Cleveland	67,431
9/15	L	19-44	New Orleans	93,691
9/22	L	25-28	Baltimore	93,566
9/26	W	20-15	at N.Y. Giants	80,425
10/6	W	20-17	at Pittsburgh	67,380
10/13	L	9-47	Detroit	93,644

10/13	Detroit	93,044
2024 TEAM STATISTICS	DAL	OPP.
FIRST DOWNS	116	123
Rushing	30	58
Passing	72	57
Penalty	14	8
Third Down-Made/Att	32/78	23/70
Third Down Efficiency	41.0%	32.9%
Fourth Down-Made/Att	4/10	9/13
Fourth Down Efficiency	40.0%	69.2%
TOTAL NET YARDS	2,019	2,139
Avg. Per Game	336.5	356.5
Total Plays	387	374
Avg. Per Play	5.2	5.7
NET YARDS RUSHING	463	859
Avg. Per Game	77.2	143.2
Total Rushes	133	189
Avg. Per Rush	3.5	4.5
NET YARDS PASSING	1,556	1,280
Avg. Per Game	259.3	213.3
Sacked/Yards Lost	16/98	14/79
Gross Yards	1,654	1,359
Attempts/Completions	238/151	171/111
Pct. of Completion	63.4%	64.9%
Had Intercepted	7	4
PUNTS/AVERAGE	17/50.5	18/46.8
Net Punting Average	41.8	40.4
PUNT RETURN/AVG.	5/19.2	9/14.3
KICKOFF RETURN/AVG.	13/34.2	15/24.7
INTERCEPTION RETURN/AVG.	4/2.3	7/16.0
PENALTIES/YARDS	47/361	49/357
FUMBLES/BALL LOST	9/4	5/1
TOUCHDOWNS	11	19
Rushing	2	10
Passing	8	9
Returns	1	0
EXTRA POINTS/ATTEMPTS	9/9	18/19
TWO POINT CONVERSION/ATT.	0/2	0/0
FIELD GOALS/ATTEMPTS	17/19	12/13
AVG. TIME OF POSSESSION	27:40	32:20

SCORE BY PERIODS		Q1	Q2		Q3	Q4		OT	PTS
TEAM OPPONENTS		26 44	42 54		19 40	39 30		0 0	126 168
SCORING	TD	RU	PA	RT	PAT	FG	2PT	S	PTS
B. Aubrey	0	0	0	0	9/9	17/19	0	0	60
R. Dowdle	2	0	2	0	0/0	0/0	0	0	12
C. Lamb	2	0	2	0	0/0	0/0	0	0	12
J. Tolbert	2	0	2	0	0/0	0/0	0	0	12
K. Turpin	2	0	1	1	0/0	0/0	0	0	12
B. Cooks	1	0	1	0	0/0	0/0	0	0	6
E. Elliott	1	1	0	0	0/0	0/0	0	0	6
D. Prescott	1	1	0	0	0/0	0/0	0	0	6
TEAM	11	2	8	1	9/9	17/19	0	0	126
OPPONENTS	19	10	9	0	18/19	12/13	0	0	168

2-Pt Conv: TM 0-2, OPP 0-0

SACKS: D. Lawrence 3.0, C. Golston 2.0, E. Kendricks 2.0, L. Joseph 1.0, D. Wilson 1.0, M. Parsons 1.0, K. Henry 1.0, D. Overshown 1.0, O. Odighizuwa 0.5, T. Wheat 0.5, C. Lawson 0.5, D. Clark 0.5, **TM** 14.0, **OPP** 15.0

FUM/LOST: D. Prescott 4/1, K. Turpin 1/1, R. Flournoy 1/1, C. Lamb 1/1, R. Dowdle 1/0, J. Ferguson 1/0, **TM** 9/4, **OPP** 5/1

RUSHING	N	0.	YDS		AVG	LONG	;	TD
R. Dowdle		59	246		4.2	13		0
E. Elliott		38	115		3.0	9		1
C. Lamb		8	37		4.6	12		0
D. Prescott		9	25		2.8	8		1
D. Vaughn		7	20		2.9	4		0
H. Luepke		4	14		3.5	6		0
K. Turpin		4	3		8.0	6		0
B. Cooks		2	2		1.0	5		0
C. Rush		2	1		0.5	2		0
TEAM OPPONENTS		33 89	463 859		3.5 4.5	13 29		2 10
				_				
RECEIVING		NO.	YC		AVG	LON		TD
C. Lamb		32 24	46 29		14.6 12.1		5t .8	2
J. Tolbert		24 25	25		9.6		.8 	
J. Ferguson R. Dowdle		25 16	13		9.0 8.2		. / 2t	0 2
K. Turpin		13	12		8.2 9.9		۷۱ 4	1
R. Turpin B. Cooks		9		29 91	10.1	-	1t	1
J. Brooks		5		77	15.4		.π. .4	0
L. Schoonmaker		8		56	7.0		5	0
E. Elliott		6		36	6.0		5	0
H. Luepke		7		91	13.0	-	4	0
B. Spann-Ford		2		20	10.0	_	3	0
D. Vaughn		2		14	7.0		8	0
R. Flournoy		1		12	12.0		2	0
T. Smith		1		0	0.0		0	0
TEAM		151	1,65	-	11.0		5t	8
OPPONENTS		111	1,36		12.3		0t	9
INTERCEPTIONS	N	0.	YDS		AVG	LONG		TD
E. Kendricks		1	8		8.0	8		0
T. Diggs		1	1		1.0	1		0
A. Oruwariye		1	0		0.0	0		0
n			U					0
D. Wilson		1	0		0.0	0		
			-		0.0 2.3	0		0
TEAM		1	Ō					0
D. Wilson TEAM OPPONENTS PUNTING	NO.	1	0	NET	2.3	8	LG	
TEAM OPPONENTS PUNTING B. Anger	17	1 4 7 YDS 859	0 9 112 AVG 50.5	41.8	2.3 16.0 TB	8 47 IN 4	62	O B 0
TEAM OPPONENTS PUNTING B. Anger TEAM	17 17	1 4 7 YDS 859 859	0 9 112 AVG 50.5 50.5	41.8 41.8	2.3 16.0 TB 1	8 47 IN 4 4	62 62	0 B 0
TEAM OPPONENTS PUNTING B. Anger TEAM	17	1 4 7 YDS 859	0 9 112 AVG 50.5	41.8	2.3 16.0 TB	8 47 IN 4	62	O B 0
TEAM OPPONENTS PUNTING B. Anger TEAM OPPONENTS	17 17	1 4 7 YDS 859 859 843	0 9 112 AVG 50.5 50.5	41.8 41.8	2.3 16.0 TB 1 1	8 47 IN 4 4	62 62 62	0 B 0
TEAM OPPONENTS PUNTING B. Anger TEAM OPPONENTS PUNT RETURNS K. Turpin	17 17 18	1 4 7 YDS 859 859 843	0 9 112 AVG 50.5 50.5 46.8 FC	41.8 41.8 40.4 YDS 96	2.3 16.0 TB 1 1 1 AVG 19.2	8 47 IN 4 4 8 LOI	62 62 62 NG	0 B 0 0 TD
TEAM OPPONENTS PUNTING B. Anger TEAM OPPONENTS PUNT RETURNS K. Turpin TEAM	17 17 18 RE	1 4 7 YDS 859 859 843	0 9 112 AVG 50.5 50.5 46.8 FC 5	41.8 41.8 40.4 YDS 96 96	2.3 16.0 TB 1 1 1 AVG 19.2 19.2	8 47 IN 4 4 8 LOI	62 62 62 NG 50t	0 B 0 0 TD
TEAM OPPONENTS PUNTING B. Anger TEAM OPPONENTS PUNT RETURNS K. Turpin TEAM	17 17 18 RE	1 4 7 YDS 859 859 843	0 9 112 AVG 50.5 50.5 46.8 FC	41.8 41.8 40.4 YDS 96	2.3 16.0 TB 1 1 1 AVG 19.2	8 47 IN 4 4 8 LOI	62 62 62 NG	0 B 0 0 TD
TEAM OPPONENTS PUNTING B. Anger TEAM OPPONENTS PUNT RETURNS K. Turpin TEAM OPPONENTS	17 17 18 RE	1 4 7 YDS 859 859 843	0 9 112 AVG 50.5 50.5 46.8 FC 5	41.8 41.8 40.4 YDS 96 96	2.3 16.0 TB 1 1 1 AVG 19.2 19.2	8 47 IN 4 4 8 LOI	62 62 62 NG 50t 28	0 B 0 0 TD
TEAM OPPONENTS PUNTING B. Anger TEAM OPPONENTS PUNT RETURNS K. Turpin TEAM OPPONENTS KICKOFF RETURNS K. Turpin	17 17 18 RE	1 4 7 YDS 859 859 843 F 55 59 0.	0 9 112 AVG 50.5 50.5 46.8 FC 5 5 5 5	41.8 41.8 40.4 YDS 96 96	2.3 16.0 TB 1 1 1 AVG 19.2 19.2 14.3 AVG	8 47 IN 4 8 LOI 6 6 2 LONG 79	62 62 62 NG 50t 50t	0 B 0 0 TD 1 1 0
TEAM OPPONENTS PUNTING B. Anger TEAM OPPONENTS PUNT RETURNS K. Turpin TEAM OPPONENTS KICKOFF RETURNS K. Turpin J. Thomas	17 17 18 RE	1 4 7 YDS 859 859 843 F 55 9 0.	0 9 112 AVG 50.5 50.5 46.8 FC 5 5 5 5 7DS	41.8 41.8 40.4 YDS 96 96	2.3 16.0 TB 1 1 1 AVG 19.2 19.2 14.3 AVG 43.0 24.0	8 47 IN 4 8 LOI 6 6 2 2 LONG 79 33	62 62 62 NG 50t 50t	0 0 0 TD 1 1 0 TD
TEAM OPPONENTS PUNTING B. Anger TEAM OPPONENTS PUNT RETURNS K. Turpin TEAM OPPONENTS KICKOFF RETURNS K. Turpin J. Thomas TEAM	17 17 18 RE	1 4 7 YDS 859 859 843 F 55 59 0.	0 9 112 AVG 50.5 50.5 46.8 FC 5 5 5 5	41.8 41.8 40.4 YDS 96 96	2.3 16.0 TB 1 1 1 AVG 19.2 19.2 14.3 AVG	8 47 IN 4 8 LOI 6 6 2 LONG 79	62 62 62 NG 50t 50t	0 B 0 0 TD 1 1 0
TEAM OPPONENTS PUNTING B. Anger TEAM OPPONENTS PUNT RETURNS K. Turpin TEAM OPPONENTS KICKOFF RETURNS K. Turpin J. Thomas TEAM OPPONENTS	17 17 18 RE	1 4 7 YDS 859 843 T 55 9 0. 7 6 13	0 9 112 AVG 50.5 50.5 46.8 FC 5 5 5 5 7 7 8 301 144 445 370	41.8 41.8 40.4 YDS 96 96 129	2.3 16.0 TB 1 1 1 AVG 19.2 19.2 14.3 AVG 43.0 24.0 34.2 24.7	8 47 IN 4 8 LOI 6 6 2 2 LONG 79 33 79 34	62 62 62 NG 60t 60t	0 B 0 0 TD 1 1 0 TD 0 0
TEAM OPPONENTS PUNTING B. Anger TEAM OPPONENTS PUNT RETURNS K. Turpin TEAM OPPONENTS KICKOFF RETURNS K. Turpin J. Thomas TEAM OPPONENTS FIELD GOALS	17 17 18 RE	1 4 7 YDS 859 843 T 5 5 7 6 13 15	0 9 112 AVG 50.5 50.5 46.8 FC 5 5 5 5 7 VDS 301 144 445 370 20-29	41.8 41.8 40.4 YDS 96 96 129	2.3 16.0 TB 1 1 1 AVG 19.2 19.2 14.3 AVG 43.0 24.0 34.2 24.7	8 47 IN 4 8 LOI 6 6 2 2 2 2 2 2 2 2 2 2 2 2 2 2 2 2 2	62 62 62 NG 60t 60t 28	0 B 0 0 TD 1 1 0 TD 0 0
TEAM OPPONENTS PUNTING B. Anger TEAM OPPONENTS PUNT RETURNS K. Turpin TEAM OPPONENTS KICKOFF RETURNS K. Turpin J. Thomas TEAM OPPONENTS	17 17 18 RE N	1 4 7 YDS 859 843 T 55 9 0. 7 6 13	0 9 112 AVG 50.5 50.5 46.8 FC 5 5 5 5 7 7 8 301 144 445 370	41.8 41.8 40.4 YDS 96 96 129	2.3 16.0 TB 1 1 1 AVG 19.2 19.2 14.3 AVG 43.0 24.0 34.2 24.7	8 47 IN 4 8 LOI 6 6 2 2 LONG 79 33 79 34	62 62 62 NG 60t 60t 28	0 B 0 0 TD 1 1 0 TD 0 0

B. Aubrey: (57, 40, 50, 46) (52, 38, 48, 40) (65, 51) (60, 40, 51WR) (55, 33, 38B) (34, 47, 50)

OPP: (51) (26) (46WL) (52, 41, 38, 22, 42) (41) (40, 48, 33, 33)

PASSING	ATT	CMP	YDS	CMP%	YDS/ATT	TD	TD%	INT	INT%	LONG	SACK/LOST	RATING
D. Prescott	224	142	1,602	63.4	7.2	8	3.6	6	2.7	65t	16/98	85.5
C. Rush	14	9	52	64.3	3.7	0	0.0	1	7.1	15	0/0	41.4
TEAM	238	151	1,654	63.4	6.9	8	3.4	7	2.9	65t	16.0/98	82.9
OPPONENTS	171	111	1,359	64.9	7.9	9	5.3	4	2.3	70t	14.0/79	97.1

2024 DALLAS COWBOYS DEFENSIVE STATISTICS

RNK	PLAYER	TKL	AST	TOTAL	SACKS/YDS	TFL/YDS	QBPR	FR	FF	INT/YDS	PD
1.	Kendricks, Eric	24	28	52	2.0/-8	1/-2	3		1	1/8	2
2.	Overshown, DeMarvion	29	14	43	1.0/-3		4		1		2
3.	Wilson, Donovan	13	23	36	1.0/-9	1/-1	1			1/0	2
4.	Hooker, Malik	19	9	28							2
5.	Diggs, Trevon	19	5	24						1/1	3
6.	Clark, Damone	13	11	24	0.5/-4	1/-3					1
7.	Lewis, Jourdan	12	9	21				1			3
8.	Parsons, Micah	10	8	18	1.0/-5	1/-4	21				1
9.	Odighizuwa, Osa	9	9	18	0.5/-1	1/-2	12				1
10.	Golston, Chauncey	5	13	18	2.0/-5	1/-4	8				
11.	Carson, Caelen	14	1	15							2
12.	Smith, Mazi	10	5	15		1/-3	1				
13.	Liufau, Marist	7	6	13		1/-3	1				1
14.	Lawrence, DeMarcus	4	9	13	3.0/-20	1/-2	8		1		
15.	Oruwariye, Amani	10	2	12		1/-1				1/0	3
16.	Kneeland, Marshawn	6	5	11		1/-5	6				1
17.	Wheat, Tyrus	5	4	9	0.5/0	1/-1	5				
18.	Joseph, Linval	4	4	8	1.0/-14		2		1		
19.	Booth, Andrew	5	1	6							
20.	Lawson, Carl	1	2	3	0.5/-1		8				
	Vigil, Nick	1	2	3							
22.	Watkins, Carlos	0	3	3			1				
23.	Bell, Markquese	2	0	2							
24.	Henry, KJ	0	2	2	1.0/-9						
25.	Thomas, Juanyeh	1	0	1					1		
26.	Phillips, Jordan st, TFL=Tackle for a Loss, QBPR=Pressures	0	1 =Fumble Recov	1	hla PD=Pass Dafanso		2				

Ast=Assist, TFL=Tackle for a Loss, QBPR=Pressures, Int=Interception, FR=Fumble Recovery, FF=Forced Fumble, PD=Pass Defense

	2024 COWBOYS S	PEC	IAL	TEAMS	;		
RNK	PLAYER	S	A	TOT	FF	FR	BL
1.	Thomas, Juanyeh	4	1	5	1		
2.	Luepke, Hunter	2	3	5			
3.	Overshown, DeMarvion	2	2	4			
4.	Brooks, Jalen	2	1	3			
5.	Bell, Markquese	2	0	2			
	Goodwin, C.J.	2	0	2			
	Mukuamu, Israel	2	0	2			
	Sieg, Trent	2	0	2			
	Vigil, Nick	2	0	2			
10.	Liufau, Marist	1	1	2			
11.	Clark, Damone	1	0	1			
	Kneeland, Marshawn	1	0	1			
13.	Johnson, Buddy	0	1	1			
	Wheat, Tyrus	0	1	1			
15.	Golston, Chauncey	0	0	0			1

		DEF	ENSIVE ST	ATS BY RANK			
PRESSURES		SACKS		TACKLES FOR LO	oss	INTERCEPTIO	NS
PLAYER	NO	PLAYER	NO	PLAYER	NO	PLAYER	NO
1. M. Parsons	21	1. D. Lawrence	3.0	1. D. Clark	1	1. T. Diggs	1
2. O. Odighizuwa	12	2. C. Golston	2.0	C. Golston	1	E. Kendricks	1
3. C. Golston	8	E. Kendricks	2.0	E. Kendricks	1	A. Oruwariye	1
D. Lawrence	8	4. K. Henry	1.0	M. Kneeland	1	D. Wilson	1
C. Lawson	8	L. Joseph	1.0	D. Lawrence	1		

FORCED FUMBLES		FUMBLE RECOVERIES		PASSES DEFENSE	ED	
PLAYER	NO	PLAYER	NO	PLAYER	NO	
1. L. Joseph	1	1. J. Lewis	1	1. T. Diggs	3	
E. Kendricks	1			J. Lewis	3	
D. Lawrence	1			A. Oruwariye	3	
D. Overshown	1			4. C. Carson	2	
				M. Hooker	2	

2024 TEAM STATS

																		VBOYS																	
	FII	RST DO	WNS		TOTAL C			USHIN			PA	SSING		-	II	TBY		PUNTS			TURNS			URNS	II.	PEN.	FUM.					ORING			
	Т	R Pa	Pe	YDS	PLYS	AVG	YDS	ATT	AVG	YDS	SK/YD	ATT	COM		NO	YDS	TD		NO	YDS	FC TD	NO			NO	D-YDS	NO/L1	Γ TD	TDr	r TDp	TDrt	PAT	2-PT	FG	
@ Cleveland	15	7 8	0	265	60	4.4	102	25	4.1	163	3 / 16	32	19	0	2	9	0	6 - 49.0	5	96	0 1	1	34		11	- 85	1/0	3	1	1	1	3/3	0/0	4/4	29:0
NEW ORLEANS		5 13	2	353	66	5.3	68	21	3.2	285	3 / 14	42	28	2	1	0	0	1 - 53.0	0	0	0 0	5	12		4	- 26	1/0	1	0	1	0	1/1	0/0	4/4	29:
BALTIMORE	II	2 18	6	412	70	5.9	51	16	3.2	361	3 / 18	51	28	0	0	0	0	4 - 52.3	0	0	2 0	2	58	3 0	6	- 44	2/1	3	1	2	0	1/1	0/2	2/2	25:
@ N.Y. Giants	14	5 9	0	293	51	5.7	80	23	3.5	213	1 / 8	27	22	0	1	0	0	3 - 55.0	0	0	1 0	0	0	U		- 89	1/0	2	0	2	0	2/2	0/0	2/3	24:2
@ Pittsburgh		9 14	2	445	75	5.9	109	31	3.5	336	2 / 16	42	29	2	0	0	0	1 - 45.0	0	0	2 0	1	38		11	- 87	2/1	2	0	2	0	2/2	0/0	2/3	32:2
B DETROIT	16	2 10	4	251	65	3.9	53	17	3.1	198	4 / 26	44	25	3	0	0	0	2 - 46.5	0	0	0 0	4	19	4 0	4	- 30	2/2	0	0	0	0	0/0	0/0	3/3	25:1
7 @ San Francisco																																			
@ Atlanta																																			
) PHILADELPHIA																																			
B HOUSTON																																			
4 @ Washington																																			
N.Y. GIANTS																																			
CINCINNATI																																			
6 @ Carolina																																			
2 TAMPA BAY																																			
 @ Philadelphia 																																			
WASHINGTON																																			
2024 Totals	116	30 72	14	2019	387	5.2	463	133	3.5	1556	16 / 98	238	151	7	4	9	0	17 - 50.5	5	96	5 1	13	44:	5 0	47	- 361	9/4	11	2	8	1	9/9	0/2	17/19	27:4
											_																								
3rd DOWN	9/8 at 0					4 28.6%	_			DETROI			3/13	23.1%	-			HOUSTON					_			arolina								ASON	
EFFICIENCY	9/15 N					3 46.2%					rancisco				-			@ Washing					_			/IPA BA							32	/ 78	41
	9/22 B					3 53.8%				Atlanta					_			N.Y. GIAN					_			hiladelp									
		N.Y. G				30/0%				PHILADE								CINCINNAT								HINGTO									

																		(OPP	ONENTS																	
		F	IRST	DOW	'NS		TOTAL O	FF.	R	USHING	3		PA	SSING		-	INT	T BY O	PP	PUNTS	PU	INT RE	TURNS	K	O RETUR	RNS	PI	EN.	FUM.				SCO	RING			ſ
		Т	R	Pa	Pe	YDS	PLYS	AVG	YDS	ATT	AVG	YDS	SK/YD	ATT	COM	- 1	NO	YDS	TD	NO-AVG	NO	YDS	FC TD	NO	YDS	TD	NO-	YDS	NO/LT	TD	TDr	TDp	TDrt	PAT	2-PT	FG	T.O.P.
9/8	@ Cleveland	15	5	8	2	230	70	3.3	93	19	4.9	137	6 / 32	45	24	2	0	0	0	7 - 51.0	5	72	0 0	4	97	0	11 -	64	1/0	2	1	1	0	2/2	0/0	1/1	30:54
9/15	NEW ORLEANS	24	15	8	1	432	56	7.7	190	39	4.9	242	1 / 1	16	11	1	2	47	0	1 - 49	0	0	1 0	0	0	0	5 -	40	0/0	6	4	2	0	5/6	0/0	1/1	30:31
9/22	BALTIMORE	24	16	8	0	456	60	7.6	274	45	6.1	182	0/0	15	12	0	0	0	0	4 - 42.8	2	29	2 0	2	51	0	13 -	105	0/0	4	3	1	0	4/4	0/0	0/1	34:45
9/26	@ N.Y. Giants	16	4	12	0	303	65	4.7	26	24	1.1	277	1 / 4	40	29	1	0	0	0	1 - 44.0	1	22	1 0	4	87	0	4 -	35	1/0	0	0	0	0	0/0	0/0	5/5	35:37
10/6	@ Pittsburgh	17	6	7	4	226	57	4.0	92	26	3.5	134	3 / 16	28	16	0	2	18	0	5 - 44.4	0	0	1 0	4	101	0	8 -	50	2/1	2	0	2	0	2/2	0/0	1/1	27:31
10/13	DETROIT	27	12	14	1	492	66	7.5	184	36	5.1	308	3 / 26	27	19	0	3	47	0	0 - 0.0	1	6	0 0	3	47	0	8 -	63	1/0	5	2	3	0	5/5	0/0	4/4	34:43
10/27	@ San Francisco																																				1 1
11/3	@ Atlanta																																			l	1 1
11/10	PHILADELPHIA																																				
11/18	HOUSTON																																			l	1 1
11/24	@ Washington																																				1 1
11/28	N.Y. GIANTS																																			l	1 1
12/9	CINCINNATI																																				
12/15	@ Carolina																																				ı l
12/22	TAMPA BAY											1																		1							1
12/29	@ Philadelphia											1																		1							1
TBD	WASHINGTON																																				
	2024 Totals	123	58	57	8	2139	374	5.7	859	189	4.5	1280	14 / 79	171	111	4	7	112	0	18 - 46 8	q	129	5 0	17	383	0	49 -	357	5/1	19	10	a	Λ	18/19	0/0	12/13	32.20

3rd DOWN	9/8 at Cleveland	4/14	28.6%
EFFICIENCY	9/15 NEW ORLEANS	5/8	62.5%
	9/22 BALTIMORE	4/9	44.4%
	9/26 @ N.Y. Giants	5/16	31.3%
	40/0 @ Ditt-bb	0/40	05.00/

10/13 DETROIT	4/10 40.0%
10/27 @ San Francisco	
11/3 @ Atlanta	
11/10 PHILADELPHIA	

11/18 HOUSTON	
11/24 @ Washington	
11/28 N.Y. GIANTS	
12/9 CINCINNATI	

12/15 @ Carolina
12/22 TAMPA BAY
12/29 @ Philadelphia
TBD WASHINGTON

SEASON	TOTAL
23 / 70	32.9%

TEAM GAME-BY-GAME SCORING

					COW	BOYS					OPP0	NENTS			POINT	OVERALL
DATE	OPPONENT	W/L/T	1ST	2ND	3RD	4TH	ОТ	TOTAL	1ST	2ND	3RD	4TH	ОТ	TOTAL	DIFF	RECORD
9/8	at Cleveland	W	7	13	10	3		33	3	0	7	7		17	+16	1-0
9/15	New Orleans	L	3	13	3	0		19	14	21	6	3		44	-25	1-1
9/22	Baltimore	L	3	3	0	19		25	14	7	7	0		28	-3	1-2
9/26	at N.Y. Giants	W	7	7	3	3		20	3	6	3	3		15	+5	2-2
10/6	at Pittsburgh	W	3	3	0	14		20	3	0	7	7		17	+3	3-2
10/13	Detroit	L	3	3	3	0		9	7	20	10	10		47	-38	3-3
10/27	at San Francisco															
11/3	at Atlanta															
11/10	Philadelphia															
11/18	Houston															
11/24	at Washington															
11/28	N.Y. Giants															
12/9	Cincinnati															
12/15	at Carolina															
12/22	Tampa Bay															
12/29	at Philadelphia															
1/5	Washington															
	2024 TOTALS	3-3	26	42	19	39		126	44	54	40	30		168	-42	3-3
	AVG/GAME		4.3	7.0	3.2	6.5		21.0	7.3	9.0	6.7	5.0		28.0	-7.0	

2024 SNAP COUNT

	OFFENSE	9/8 @ CLE	9/15 NO	9/22 BAL	9/26 @ NYG	10/6 @ PIT	10/13 DET	10/27 @ SF	11/3 @ ATL	11/10 PHI	11/18 HOU	11/24 @ WAS	11/28 NYG	12/9 CIN	12/15 @ CAR	12/22 TB	12/29 @ PHI	TBD WAS	Total Pct. Snaps Snaps
QB	Total Plays-Off-Pct 4 Dak Prescott 10 Cooper Rush 15 Trey Lance		70 - PCT 67 - 95.7% 3 - 4.3%	80 - PCT 80 - 100.0% 0 - 0.0%	56 - PCT 56 - 100.0% 0 - 0.0%	76 - PCT 76 - 100.0% 0 - 0.0%	69 - PCT 51 - 73.9% 18 - 26.1%												414 - PCT 392 - 94.7% 22 - 5.3% 0 - 0.0%
RB	15 Ezekiel Elliott 23 Rico Dowdle 40 Hunter Luepke 42 Deuce Vaughn	20 - 31.7% 2 - 3.2%	30 - 42.9% 10 - 14.3% 10 - 14.3%	15 - 18.8% 37 - 46.3% 30 - 37.5% 5 - 6.3%	29 - 51.8% 4 - 7.1%	23 - 30.3% 38 - 50.0% 23 - 30.3%	19 - 27.5%												136 - 32.9% 177 - 42.8% 134 - 32.4% 21 - 5.1%
WR	1 Jalen Tolbert 3 Brandin Cooks 9 KaVontae Turpin 80 Ryan Flournoy 83 Jalen Brooks 88 CeeDee Lamb	50 - 79.4% 6 - 9.5% 13 - 20.6%	19 - 27.1% 28 - 40.0%	60 - 75.0% 64 - 80.0% 18 - 22.5% 13 - 16.3% 71 - 88.8%	46 - 82.1% 7 - 12.5% 8 - 14.3%	68 - 89.5% IR 22 - 28.9% 10 - 13.2% 37 - 48.7% 66 - 86.8%	64 - 92.8% IR 32 - 46.4% 2 - 2.9% 49 - 71.0% 49 - 71.0%												333 - 80.4% 217 - 52.4% 104 - 25.1% 12 - 2.9% 148 - 35.7% 336 - 81.2%
끧	81 John Stephens 85 Princeton Fant 86 Luke Schoonmaker 87 Jake Ferguson 89 Brevyn Spann-Ford	39 - 61.9% 19 - 30.2%	22 31.4%	53 - 66.3% 9 - 11.3%	5 - 8.9%	57 - 75.0% 15 - 19.7%	46 - 66.7% 13 - 18.8%												0 - 0.0% 0 - 0.0% 132 - 31.9% 236 - 57.0% 83 - 20.0%
OF	56 Cooper Beebe 60 Tyler Guyton 66 T.J. Bass 67 Brock Hoffman 70 Zack Martin 71 Chuma Edoga 73 Tyler Smith 76 Asim Richards 78 Terence Steele	63 - 100.0% 1 - 1.6% 1 - 1.6% 62 - 98.4% IR 62 - 98.4% 1 - 1.6%	70 - 100.0% 8 - 11.4% 0 - 0.0% 62 - 88.6% IR 70 - 100.0% 0 - 0.0%		56 - 100.0% 3 - 5.4% 0 - 0.0% 53 - 94.6% IR 56 - 100.0% 0 - 0.0%	72 - 94.7% IR 76 - 100.0% 1 - 1.3%	0 - 0.0% 69 - 100.0% 18 - 26.1% 51 - 73.9% IR 51 - 73.9% 18 - 26.1%												413 - 99.8% 292 - 70.5% 134 - 32.4% 23 - 5.6% 380 - 91.8% 395 - 95.4% 20 - 4.8% 414 - 100.0%
	79 Matt Waletzko																	<u> </u>	0 - 0.0%
	Defense	9/8 @ CLE	9/15 NO	9/22 BAL	9/26 @ NYG	10/6 @ PIT	10/13 DET	10/27 @ SF	11/3 @ ATL	11/10 PHI	11/18 HOU	11/24 @ WAS	11/28 NYG	12/9 CIN	12/15 @ CAR	12/22 TB	12/29 @ PHI	TBD WAS	Total Pct. Snaps Snaps
DF	Total Plays-Def-Pct 11 Micah Parsons 52 KJ Henry 55 Carl Lawson 58 Mazi Smith 90 DeMarcus Lawrence 91 Tyrus Wheat 92 Carlos Waltkins 93 Linval Joseph 94 Marshawn Kneeland 97 Osa Odighizuwa 98 Jordan Phillips 99 Chauncey Golston	69 - 90.8% Not on Roster 23 - 30.3% 52 - 68.4% 3 - 3.9% Not on Roster 13 - 17.1% 44 - 57.9% 61 - 80.3% 15 - 19.7%	59 - PCT 44 - 74.6% Not on Roster 33 - 55.9% 34 - 57.6% 10 - 16.9% Not on Roster 24 - 40.7% 18 - 30.5% 40 - 67.8% 19 - 32.2% 28 - 47.5%	9 - 14.3%	69 - PCT 57 - 82.6% Not on Roster 22 - 31.9% 26 - 37.7% 30 - 43.5% 10 - 14.5% 22 - 31.9% 36 - 52.2% 53 - 76.8% IR 25 - 36.2%	IR 35 - 60.3% 16 - 27.6%	IR 41 - 60.3% 34 - 50.0% 29 - 42.6% IR												393 - PCT 227 - 57.8% 30 - 7.6% 84 - 21.4% 188 - 47.8% 167 - 42.5% 89 - 22.6% 69 - 17.6% 123 - 31.3% 112 - 28.5% 34 - 8.7% 190 - 48.3%
	13 DeMarvion Overshow 18 Damone Clark	n 44 - 57.9%	18 - 30.5%		59 - 85.5%	58 - 100.0%													291 - 74.0%
9	35 Marist Liufau 41 Nick Vigil 50 Eric Kendricks 57 Buddy Johnson	9 - 11.8% 25 - 32.9% 51 - 67.1%	39 - 66.1% 3 - 5.1% 56 - 94.9%	0 - 0.0% 63 - 100.0%	5 - 7.2% 27 - 39.1% 68 - 98.6% 0 - 0.0%	58 - 100.0% 0 - 0.0%	17 - 25.0% 5 - 7.4%												139 - 35.4% 156 - 39.7% 45 - 11.5% 296 - 75.3% 5 - 1.3%
80	35 Marist Liufau 41 Nick Vigil 50 Eric Kendricks	9 - 11.8% 25 - 32.9% 51 - 67.1% 68 - 89.5% 72 - 94.7% 4 - 5.3% 60 - 78.9% 16 - 21.1% IR 72 - 94.7%	39 - 66.1% 3 - 5.1% 56 - 94.9% 34 - 57.6% 56 - 94.9% 55 - 93.2% 4 - 6.8% 31 - 52.5% 3 - 5.1%	29 - 46.0% 0 - 0.0% 63 - 100.0% 31 - 49.2% 63 - 100.0%	27 - 39.1% 68 - 98.6% 0 - 0.0% 51 - 73.9%	24 - 41.4% 0 - 0.0% 58 - 100.0% 0 - 0.0% 34 - 58.6% 55 - 94.8% 58 - 100.0%	28 - 41.2% 17 - 25.0% 5 - 7.4% 34 - 50.0% 56 - 82.4% 54 - 79.4% 14 - 20.6% 2 - 2.9% 11 - 16.2% IR 65 - 95.6%												156 - 39.7% 45 - 11.5% 296 - 75.3%
80	35 Marist Liufau 41 Nick Vigil 50 Eric Kendricks 57 Buddy Johnson 2 Jourdan Lewis 6 Donovan Wilson 7 Trevon Diggs 14 Markquese Bell 21 Caelen Carson 24 Israel Mukuamu 25 Andrew Booth 26 DaRon Bland 27 Amani Oruwariye 28 Malik Hooker 29 C.J. Goodwin	9 - 11.8% 25 - 32.9% 51 - 67.1% 68 - 89.5% 72 - 94.7% 4 - 5.3% 60 - 78.9% 16 - 21.1% IR 72 - 94.7% 4 - 5.3%	39 - 66.1% 3 - 5.1% 56 - 94.9% 56 - 94.9% 55 - 93.2% 4 - 6.8% 3 - 5.1% IR	29 - 46.0% 0 - 0.0% 63 - 100.0% 31 - 49.2% 63 - 100.0% 62 - 98.4% 1 - 1.6% 62 - 98.4% IR 63 - 100.0% 0 - 0.0%	27 - 39.1% 68 - 98.6% 0 - 0.0% 51 - 73.9% 69 - 100.0% 68 - 98.6% 2 - 2.9% 27 - 39.1% 18 33 - 47.8% 66 - 95.7% 0 - 0.0%	24 - 41.4% 0 - 0.0% 58 - 100.0% 0 - 0.0% 34 - 58.6% 55 - 94.8% 58 - 100.0% 0 - 0.0% 3 - 5.2% 0 - 0.0% 18 58 - 100.0% 58 - 100.0% 58 - 100.0% 0 - 0.0%	28 - 41.2% 17 - 25.0% 5 - 7.4% 34 - 50.0% 56 - 82.4% 54 - 79.4% 14 - 20.6% 2 - 2.9% 11 - 16.2% 18.65 - 95.6% 57 - 83.8% 0 - 0.0%	10/27 @ SF	11/3 @ ATL	11/10 PHI	11/18 HOU	11/24 @ WAS	11/28 NYG	12/9 CIN	12/15 @ CAR	12/22 TB	12/29 @ PHI	TBD	156 - 39.7% 45 - 11.5% 296 - 75.3% 5 - 1.3% 252 - 64.1% 371 - 94.4% 369 - 93.9% 23 - 5.9% 153 - 38.9% 26 - 6.6% 38 - 9.7% 156 - 39.7% 370 - 94.1% 4 - 1.0%

GAME-BY-GAME PLAYER PARTICIPATION

	AT CLE	NO	BAL	AT NYG	AT PIT	DET									10100	10/00					Ļ
PLAYERS	9/8	9/15	9/22	9/26	10/6	10/13	10/27	11/3	11/10	11/18	11/24	11/28	12/9	12/15	12/22	12/29	1/5	GP	GS	DNP	
Bryan Anger	P	P	P	P	P	P	-	-	-	-	-	-	-	-	-	-	-	6	0	0	19
Brandon Aubrey	P	P	P	P	P	P	-	-	-	-	-	-	-	-	-	-	-	6	0	0	
Josh Ball	PS	PS	PS	PS	PS	PS	-	-	-	-	-	-	-	-	-	-	-	0	0	0	1
T.J. Bass	P	P	P	P	P	LG	-	-	-	-	-	-	-	-	-	-	-	6	1	0	19
Cooper Beebe	C	C	С	C	С	С	-	-	-	-	-	-	-	-	-	-	-	6	6	0	(
Markquese Bell	P	P	P	1	P	P	-	-	-	-	-	-	-	-	-	-	-	5	0	0	
DaRon Bland	IR	IR	IR	IR	IR	DFR	-	-	-	-	-	-	-	-	-	-	-	0	0	0	0
Andrew Booth	D	D	D	CB	P	P	-	-	-	-	-	-	-	-	-	-	-	3	1	0	3
Earl Bostick	IR	IR	IR	IR	IR	IR	-	-	-	-	-	-	-	-	-	-	-	0	0	0	(
Jalen Brooks	P	P	P	Р	P	Р	-	-	-	-	-	-	-	-	-	-	-	6	0	0	(
Josh Butler	PS	PS	PS	PS	PS	PS	-	-	-	-	-	-	-	-	-	-	-	0	0	0	(
Caelen Carson	CB	CB	CB	1	1	1	-	-	-	-	-	-	-	-	-	-	-	3	3	0	3
Damone Clark	P	LB	P	P	P	LB	-	-	-	-	-	-	-	-	-	-	-	6	2	0	(
Dalvin Cook	PS	PS	PS	PS	PS	PS	-	-	-	-	-	-	-	-	-	-	-	0	0	0	(
Brandin Cooks	WR	WR	WR	WR	IR	IR	-	-	-	-	-	-	-	-	-	-	-	4	4	0	(
Jalen Cropper	PS	PS	PS	PS	PS	PS	-	-	-	-	-	-	-	-	-	-	-	0	0	0	(
Malik Davis	PS	PS	PS	PS	PS	PS	-	-	-	-	-	-	-	-	-	-	-	0	0	0	(
Denzel Daxon	PS	PS	PS	PS	PS	PS	-	-	-	-	-	-	-	-	-	-	-	0	0	0	(
Trevon Diggs	CB	CB	CB	CB	CB	CB	-	-	-	-	-	-	-	-	-	-	-	6	6	0	(
Rico Dowdle	P	RB	RB	RB	RB	RB	-	-	-	-	-	-	-	-	-	-	-	6	5	0	(
Chuma Edoga	IR	IR	IR	IR	IR	IR	-	-	-	-	-	-	-	-	-	-	-	0	0	0	(
Ezekiel Elliott	RB	P	P	Р	P	P	-	-	-	-	-	-	-	-	-	-	-	6	1	0	(
Princeton Fant	PS	P	PS	PS	PS	PS	-	-	-	-	-	-	-	-	-	-	-	1	0	0	(
Jake Ferguson	TE	1	TE	TE	TE	TE	-	-	-	-	-	-	-	-	-	-	-	5	5	0	-
Ryan Flournoy	D	D	D	D	P	P	-	-	-	-	-	-	-	-	-	-	-	2	0	0	4
Chauncey Golston	P	P	P	P	DE	DE	-	-	-	-	-	-	-	-	-	-	-	6	2	0	1
C.J. Goodwin	P .	P	P	P	P	P	-	-	-	-	-	-	-	-	-	-	-	6	0	0	
Tyler Guyton	ĹŤ	LT	LT	ĹT	LT	DNP	-	-	-	-	-	-	-	-	-	-	-	5	5	1	
Kemon Hall	PS	PS	PS	PS	PS	PS	-	-	-	-	-	-	-	-	-	-	-	0	0	Ö	
Kelvin Harmon	PS	PS	PS	PS	PS	PS	_	-	-	-	-	-	-	_	-	-	-	0	0	0	
Darius Harris	PS	PS	PS	PS	PS	P	-	-	-	-	-	-	-	-	-	-	_	1	0	0	0
KJ Henry	/ ,	10	1,0	٨	D	P	_	_	_		_	_	_	_	_	_		i	0	0	1
Brock Hoffman	P	P	P	Р	P	P	_	_	_		_		_	_	_	_	_	6	0	0	ď
Malik Hooker	S	S	S	S	S	S	-	_	_		_		-	_	_		-	6	6	0	0
Phil Hoskins	PS	PS	PS	PS	PS	PS	_	_	_		_	_	-	_	_	_	-	0	0	0	0
	D	D	D	P	P	P	-	-	-	-	-	-	-	-	-	-	-	3	0	0	3
Buddy Johnson	IR	IR	IR	IR	IR	IR	-	-	_	-	-	-	-	_	-	-	_		0	0	0
Durrell Johnson	PS	PS	PS	PS	PS PS	PS	-	-	_	-	_	-	-		-	-	-	0		0	0
Emany Johnson	PS	PS	PS	PS	PS	PS	-	-	_	-	-	-	-	_	-	-	_	0	0		
Linval Joseph Eric Kendricks	LB	LB	LB	LB	LB		-	-	_	-	-	[-	_	-	-	ļ -	6 5	0	0	1
	P	Р	Р	P			-	-		-					-	-			5		
Marshawn Kneeland					DE	IR			-	-	-	-	-	-			-	5	1	0	0
CeeDee Lamb	WR	WR	WR	WR	WR	WR	-	-	-	-	-	-	-	-	-	-	-	6	6	0	0
Trey Lance	I-QB3	I-QB3	I-QB3	I-QB3	I-QB3	I-QB3	-	-	-	-	-	-	-	-	-	-	-	0	0	0	6
DeMarcus Lawrence	DE	DE	DE	DE	IR D	IR	-	-	-	-	_	-	-	-	-	-	-	4	4	0	0
Carl Lawson	PS	PS	Р	P	P	DE	-	1		-	-	-			1			4	1	0	0
Jourdan Lewis	NCB	Р	NCB	Р	NCB	P	-	-	-	-	-	-	-	-	-	-	-	6	3	0	0
Marist Liufau	P	LB	P	LB	P	LB	-	-	-	-	-	-	-	-	-	-	-	6	3	0	0
Hunter Luepke	P	P	P	P	RB	P	-	-	-	-	-	-	-	-	-	-	-	6	1	0	0
Zack Martin	RG	RG	RG	RG	RG	RG	-	-	-	-	-	-	-	-	-	-	-	6	6	0	0
Brock Mogensen	PS	PS	PS	PS	PS	PS	-	-	-	-	-	-	-	-	-	-	-	0	0	0	0
Al-Quadin Muhammad	۸	٨	۸	٨	^	PS	-	-	-	-	-	-	-	-	-	-	-	0	0	0	0
Israel Mukuamu	P	P	P	P	P	P	-	-	-	-	-	-	-	-	-	-	-	6	0	0	0
Osa Odighizuwa	DT	DT	DT	DT	DT	DT	-	-	-	-	-	-	-	-	-	-	-	6	6	0	0
Amani Oruwariye	PS	PS	PS	P	CB	CB	-	-	-	-	-	-	-	-	-	-	-	3	2	0	0
DeMarvion Overshown	LB	Р	LB	LB	LB	LB	-	-	-	-	-	-	-	-	-	-	-	6	5	0	(
Micah Parsons	DE	DE	DE	DE	1	1	-	-	-	-	-	-	-	-	-	-	-	4	4	0	2
Jordan Phillips	P	P	IR	IR	IR	IR	-	-	-	-	-	-	-	-	-	-	-	2	0	0	(
Dak Prescott	QB	QB	QB	QB	QB	QB	-	-	-	-	-	-	-	-	-	-	-	6	6	0	(
Asim Richards	P	P	P	P	P	P	-	-	-	-	-	-	-	-	-	-	-	6	0	0	0
Cooper Rush	P	P	DNP	DNP	DNP	P	-	-	-	-	-	-	-	-	-	-	-	3	0	3	(
Luke Schoonmaker	Р	TE	Р	Р	Р	Р	-	-	-	-	-	-	-	-	-	-	-	6	1	0	(
Dakoda Shepley	PS	PS	PS	PS	PS	PS	-	-	-	-	-	-	-	-	-	-	-	0	0	0	0
Trent Sieg	P	P	Р	Р	P	P	-	-	-	-	-	-	-	-	-	-	-	6	0	0	(
Mazi Smith	NT	NT	NT	NT	NT	NT	-	-	-	-	-	-	-	-	-	-	-	6	6	0	0
Tyler Smith	LG	LG	LG	LG	LG	LT	-	-	-	-	-	-	-	-	-	-	-	6	6	Ö	ď
Brevyn Spann-Ford	P	P	P	P	P	P	-	-	-	-	-	-	-	-	-	-	-	6	0	0	0
Terence Steele	RT	RT	RT	RT	RT	RT	-	-	-	-	-	-	-	-	-	-	-	6	6	0	
John Stephens	i		l i	D	D	D	-	-	-	-	-	-	-	-	-	-	-	0	ő	0	16
Juanyeh Thomas	P	P	P	P	P	P	_	_	-	_	-	-	-	_	-	-	-	6	0	0	0
Nate Thomas	İR	İR	İR	İR	İR	İR	-	_	_	-		-	-	_	_	_	_	0	0	0	
Jalen Tolbert	WR	WR	WR	WR	WR	WR	-	-	-	-	-	-	-	_	-	-	-	6	6	0	10
KaVontae Turpin	P	P	P	P	P	WR	-	-	-	1 .	1 .	1 .	-	_	-	1 -	ļ -	6	1	0	
Deuce Vaughn	P	P	P	P	D	D	-	[-	-	-	-	-	-	1 -	1 -	1	4	0	0	12
Nick Vigil	P	P	P	PS	P	P	-	-	-	-	-	-	-	-	-	1 -	_	5	0	0	1
Matt Waletzko	D	D	D	D PS	D	D	-	-	_	-	_	_	-	_	-	-	ļ -	0	0	0	16
Carlos Watkins	\ \ \ \ \	\ \ \ \ \	P	P	P	P	-	-	-	-	-	-	-	-	-	-	-	4	0	0	
	P	P			P		-	-	-	-	-	-		_		-			1 -		
Turus Whost		1 P	D	D	P	P	-	-	1 -			1 -	-		-	1 -	-	4	0	0	2
Tyrus Wheat		in	ID	ID	In	ID.												0	0	0	
Tyrus Wheat Sam Williams Donovan Wilson	IR S	IR S	IR S	IR S	IR S	IR S	-	-	-	-	-	-	-	-	-	-	-	0	0	0	

Position abbreviation indicated start, P=Played, D=Inactive, I-QB3=Inactive - QB3, I=Inactive/Injured, DNP=Did Not Play, PS=Practice Squad, A=Not on Roster, IR=Reserve/Injured, DFR=Reserve/Designated for Return, ^=With Other Team

2024/2023 STATISTICAL COMPARISON

COWBOYS OFFENSE	2024	2023	DIFFERENCE
Wins	3	4	-1
osses	3	2	1
Points Scored	126	154	-28
Touchdowns	11	15	-4
Field Goals Made	17	16	1
Field Goals Attempted	19	16	3
Field Goal Percentage	89.5%	100.0%	-10.5%
Third Down Efficiency	41.0%	47.7%	-6.6%
Net Yards per Game	336.5	329.8	6.7
NFL Rank Net Yds. per Game	14	17	-3
Average Plays per Game	64.5	65.3	-0.8
Average Yards per Play	5.2	5.0	0.2
Rushing Yards per Game	77.2	119.7	-42.5
NFL Rank Rush Yds. per Game	32	9	23
Average Yards per Rush	3.5	3.9	-0.5
Rushing Attempts per Game	22.2	30.3	-8.2
Rushing Touchdowns	2	5	-3
Net Passing Yards per Game	259.3	210.2	49.2
NFL Rank Net Pass Yds. per Game	3	19	-16
Yards per Pass Attempt	6.9	7.0	0.0
Passing Attempts	238	195	43
Passing Completions	151	136	15
Completion Percentage	63.4%	69.7%	-6.3%
Passing Touchdowns	8	6	2
nterceptions Thrown	7	4	3
Sacks Allowed	16	15	1
Fumbles	9	6	3
Fumbles Lost	4	2	2
Penalties	47	46	1
Penalty Yards	361	357	4
Gross Punting Average	50.5	51.5	-0.9
Net Punting Average	43.7	47.5	-3.8
Punt Return Average	19.2	6.9	12.3
Kickoff Return Average	34.2	14.8	19.4
COWBOYS DEFENSE (OPPONENT)	2024	2023	DIFFERENCE
Points Allowed	168	100	68

COWBOYS DEFENSE (OPPONENT)	2024	2023	DIFFERENCE
Points Allowed	168	100	68
Total Touchdowns Allowed	19	12	7
Field Goals Made	12	6	6
Field Goals Attempted	13	9	4
Field Goal Percentage	92.3%	66.7%	25.6%
Third Down Efficiency	32.9%	35.1%	-2.3%
Net Yards per Game	356.5	288.7	67.8
NFL Rank Net Yds. per Game	24	8	16
Average Plays per Game	62.3	57.8	4.5
Average Yards per Play	5.7	5.0	0.7
Rushing Yards per Game	143.2	111.7	31.5
NFL Rank Rush Yds. per Game	25	17	8
Average Yards per Rush	4.5	4.2	0.4
Rushing Attempts per Game	31.5	26.8	4.7
Rushing Touchdowns Allowed	10	4	6
Net Passing Yards per Game	213.3	177.0	36.3
NFL Rank Net Pass Yds. per Game	18	3	15
Yards per Pass Attempt	7.9	6.8	1.1
Passing Attempts	171	170	1
Passing Completions	111	102	9
Completion Percentage	64.9%	60.0%	4.9%
Passing Touchdowns Allowed	9	8	1
Interceptions	4	8	-4
Sacks	14	16	-2
Fumbles Caused	5	8	-3
Fumbles Recovered	1	4	-3
Penalties	49	40	9
Penalty Yards	357	344	13
Gross Punting Average	46.8	46.3	0.6
Net Punting Average	38.6	41.8	-3.2
Punt Return Average	14.3	9.8	4.5
Kickoff Return Average	24.7	28.0	-3.3

GAME-BY-GAME STARTERS AND INACTIVES

					2	024 REGUL	AR SEASON						
						OFFE	NSE						
DATE	OPPONENT	WR	LT	LG	С	RG	RT	TE	QB	RB	RB	WR	WR
9/8	at Cleveland	B. Cooks	T. Guyton	T. Smith	C. Beebe	Z. Martin	T. Steele	J. Ferguson	D. Prescott	E. Elliott		J. Tolbert	C. Lamb
9/15	New Orleans	B. Cooks	T. Guyton	T. Smith	C. Beebe	Z. Martin	T. Steele	L. Schoonmaker	D. Prescott	R. Dowdle		J. Tolbert	C. Lamb
9/22	Baltimore	B. Cooks	T. Guyton	T. Smith	C. Beebe	Z. Martin	T. Steele	J. Ferguson	D. Prescott	R. Dowdle		J. Tolbert	C. Lamb
9/26	at N.Y. Giants	B. Cooks	T. Guyton	T. Smith	C. Beebe	Z. Martin	T. Steele	J. Ferguson	D. Prescott	R. Dowdle		J. Tolbert	C. Lamb
10/6	at Pittsburgh	J. Tolbert	T. Guyton	T. Smith	C. Beebe	Z. Martin	T. Steele	J. Ferguson	D. Prescott	R. Dowdle	H. Luepke		C. Lamb
10/13	Detroit	J. Tolbert	T. Smith	T. Bass	C. Beebe	Z. Martin	T. Steele	J. Ferguson	D. Prescott	R. Dowdle		K. Turpin	C. Lamb
10/27													
11/3													
11/10													
11/18													
11/24													
11/28													
12/9													
12/15													
12/22													
12/29													
1/5													

					2024	REGULAR SEA	SON						
						DEFENSE							
DATE	OPPONENT	DE	DT	DT	DE	LB	LB	LB	СВ	NCB	СВ	S	S
9/8	at Cleveland	M. Parsons	M. Smith	O. Odighizuwa	D. Lawrence	E. Kendricks		D. Overshown	T. Diggs	J. Lewis	C. Carson	D. Wilson	M. Hooker
9/15	New Orleans	M. Parsons	M. Smith	O. Odighizuwa	D. Lawrence	D. Clark	E. Kendricks	M. Liufau	T. Diggs		C. Carson	D. Wilson	M. Hooker
9/22	Baltimore	M. Parsons	M. Smith	O. Odighizuwa	D. Lawrence	E. Kendricks		D. Overshown	T. Diggs	J. Lewis	C. Carson	D. Wilson	M. Hooker
9/26	at N.Y. Giants	M. Parsons	M. Smith	O. Odighizuwa	D. Lawrence	M. Liufau	E. Kendricks	D. Overshown	T. Diggs		A. Booth	D. Wilson	M. Hooker
10/6	at Pittsburgh	M. Kneeland	M. Smith	O. Odighizuwa	C. Golston	E. Kendricks		D. Overshown	T. Diggs	J. Lewis	A. Oruwariye	D. Wilson	M. Hooker
10/13	Detroit	C. Golston	M. Smith	O. Odighizuwa	C. Lawson	M. Liufau	D. Clark	D. Overshown	T. Diggs		A. Oruwariye	D. Wilson	M. Hooker
10/27													
11/3													
11/10													
11/18													
11/24													
11/28													
12/9													
12/15													
12/22													
12/29													
1/5													
Rookies	underlined.												

				2024 REGULAR SEA	SON INACTIVES			
DATE	OPPONENT	1	2	3	4	5	6	7
9/8	at Cleveland	A. Booth	R. Flournoy	B. Johnson	T. Lance-*	J. Stephens-I	M. Waletzko	
9/15	New Orleans	A. Booth	J. Ferguson-I	R. Flournoy	B. Johnson	T. Lance-*	J. Stephens-I	M. Waletzko
9/22	Baltimore	A. Booth	R. Flournoy	B. Johnson	T. Lance-*	J. Stephens-I	M. Waletzko	T. Wheat
9/26	at N.Y. Giants	M. Bell-I	C. Carson-I	R. Flournoy	T. Lance-*	J. Stephens	M. Waletzko	T. Wheat
10/6	at Pittsburgh	C. Carson-I	K. Henry	T. Lance-*	M. Parsons-I	J. Stephens	D. Vaughn	M. Waletzko
10/13	Detroit	C. Carson-I	E. Kendricks-I	T. Lance-*	M. Parsons-I	J. Stephens	D. Vaughn	M. Waletzko
10/27	at San Francisco							
11/3	at Atlanta							
11/10	Philadelphia							
11/18	Houston							
11/24	at Washington							
11/28	N.Y. Giants							
12/9	Cincinnati							
12/15	at Carolina							
12/22	Tampa Bay							
12/29	at Philadelphia							
1/5	Washington							

<u>Underline</u> denotes rookie, "I" denotes injury, "*" denotes QB3

GAME-BY-GAME ELEVATIONS

Date	Opponent	ELEVAT	IONS
9/8	@ Cleveland	LB, Nick Vigil	
9/15	New Orleans	LB, Nick Vigil	TE, Princeton Fant
9/22	Baltimore	LB, Nick Vigil	DE, Carl Lawson
9/26	@ N.Y. Giants	CB, Amari Oruwariye	DE, Carl Lawson
10/6	@ Pittsburgh	CB, Amari Oruwariye	DE, Carl Lawson
10/13	Detroit	CB, Amari Oruwariye	LB, Darius Harris
10/27	@ San Francisco		
11/3	@ Atlanta		
11/10	Philadelphia		
11/18	Houston		
11/24	@ Washington		
11/28	N.Y. Giants		
12/9	Cincinnati		
12/15	@ Carolina		
12/22	Tampa Bay		
12/29	Philadelphia		
1/4-5/25	Washington		





ONE COWBOYS WAY 🖈 FRISCO, TEXAS 75034 🖈 P:972.497.4959 🖈 WWW.DALLASCOWBOYS.COM

2024 NON-MEDIA GUIDE BIOS



PRO: The Dallas Cowboys added a talented piece to their secondary when they traded for former second round pick, Andrew Booth, midway through training camp. Booth, originally drafted 42nd overall by Minnesota in the 2022 NFL Draft, was an ascending player for the Vikings as a rookie in 2022, but a season-ending knee injury sidelined him for most of the year. Booth returned to action in 2023 and played in all 17 games for the Vikings, mainly on special teams. With a clean slate in Dallas, Booth looks to contend for a roster spot in a talented Cowboys secondary.

TRANSACTION SUMMARY:

8/9/24: 11/30/22: Traded to Dallas from Minnesota for Nahshon Wright.

Placed on Reserve/Injured with a knee injury.

Drafted in the second round (42nd overall) by Minnesota.

2023 (Minnesota): 4/29/22:

- Played in all 17 games, mostly on special teams, totaling eight tackles and a pass breakup.
- Made his second career start at Detroit (1/7/24) in Week 18 and had one tackle.

 2022 (Minnesota):

- Appeared in six games, with one start, and finished his rookie season with 11 tackles and one special teams stop. Made his NFL debut against Green Bay (9/11) and was inactive Weeks 2-4 due to a quad injury.
- Played his first career defensive snaps at Buffalo (11/13), recording three tackles.
- Started his first career game against Dallas (11/20) and collected a game-high nine tackles. Suffered a meniscus tear during the Dallas game and was placed on Reserve/Injured the rest of the season

COLLEGE:

- Played 35 games with 15 starts over three seasons at Clemson (2019-21), recording 75 tackles, 5.5 for loss, 10 pass breakups, five interceptions, a sack and a fumble recovery that he returned 21 yards for a touchdown.
- As a junior in 2021, earned first-team All-ACC honors after tallying 39 tackles, five pass breakups and a team-high three interceptions in 11 starts.
- Credited with 30 tackles, four pass breakups, two interceptions, a sack and a 21-yard fumble returned for a touchdown over 11 games (four starts) in 2020.
- As a true freshman, recorded six tackles and a pass breakup while playing mostly on special teams in all 13 games.

PERSONAL:

- Rated a five-star prospect out of Archer High School in Lawrenceville, Ga. and the eighth overall prospect in the country by Rivals.com, the highest-ranked Clemson signee in his class.
- Was a three-year starter at Archer High School, notching 162 tackles, 44 pass breakups, 13 interceptions and four forced fumbles. Also played receiver on offense and reeled in 22 receptions for 557 yards.
- Selected to play in the 2018 Under Armour All-America game.
- Majored in communications at Clemson.

						BOC	TH'	S NF	L TO	DTAL	_S								
					DEFENS	_					INT	ERCEP	TIONS	6		FU	MBLES	REC	
VT	00.00	ОТ.	A.T.		Sks-	Tkl/	QB	DDII		NI.	V-I-	A	1	TD	N.	V-I-	A	1	TD
Year Team	GP-GS	ST	ΑT	- 11	Yds	Ls	Prs	PBU	FF	No	Yds	Avg	Lg	TD	No	Yds	Avg	Lg	TD
2022 Minnesota	6-1	11	0 –	11	0.0(0)	0(0)	0	0	0	0	0	0.0	Ō	0	0	0	$0.\bar{0}$	Ō	0
2023 Minnesota	17-1	7	1 –	8	0.0(0)	0(0)	0	1	0	0	0	0.0	0	0	0	0	0.0	0	0
Totals	23-2	18	1 -	19	0.0(0)	0(0)	0	1	0	0	0	0.0	0	0	0	0	0.0	0	0

ADDITIONAL STATISTICS

Special Teams Tackles - 2022 (1-0-1). Totals: 1-0-1.



PRO: The Dallas Cowboys added a four-time Pro Bowl running back in Dalvin Cook prior to the regular season. Cook spent six seasons in Minnesota (five with Mike Žimmer) and rushed for 5,993 yards and 47 touchdowns on 1,282 carries (4.7 avg.) while adding 221 receptions for 1,794 yards. With Ezekiel Elliott's three Pro Bowls and Cook's four career nods, the Cowboys position group can now claim the



most Pro Bowl honors of any running back room in the NFL (seven). Cook started the season on the practice squad in Dallas while ramping up his conditioning and knowledge of the offense due to missing training camp and preseason.

TRANSACTION SUMMARY:

Signed to Dallas' practice squad. Released by the N.Y. Jets and signed to Baltimore's practice squad (1/5/24).

Released by Minnesota and signed with a one-year contract with the N.Y. Jets (8/16).

8/29/24: 1/3/24: 6/9/23: 9/12/20: 10/5/17: Signed a five-year extension with Minnesota through 2025.

Placed on Reserve/Injured with a knee injury

Drafted in the second round (41st overall) by Minnesota.

2023 (N.Y. Jets/Baltimore): 4/28/17:

Signed with the N.Y. Jets as a free agent during training camp and finished with 214 rushing yards on 67 carries in 16 games played. Released ahead of the playoffs and signed to Baltimore's practice squad where he played in one game.

In his lone game with the Ravens, rushed for 23 yards on eight carries in the Divisional Round win over Houston (1/20/24).

2022 (Minnesota):

Started all 17 games and was named to his fourth consecutive Pro Bowl, recording 1,173 rushing yards and eight touchdowns on 264 carries. Added 39 receptions for 295 yards and two touchdowns.

Went over 100 rushing yards twice - against Arizona (111 yards; 10/30) and at Buffalo (119 yards; 11/13). Carried the ball at least 20 times in five games and had over 100 scrimmage yards in five contests.

Tallied 17 carries for 96 yards (5.6 avg.) with a touchdown in the win against Detroit (9/25).

Recorded a season-high 119 rushing yards on 14 carries (8.5) at Buffalo, including a career-long 81-yard touchdown run. **2021 (Minnesota):**

Started all 13 games he played and led the NFC in rushing with 1,159 yards, his third consecutive season reaching the 1,000-yard mark, while garnering his third straight Pro Bowl nod.

Recorded his first 100-yard rushing day of the season at Arizona (9/19), gaining 131 rushing yards on 22 carries (6.0) with a pair of catches for 17 yards.

In the overtime win at Carolina (10/17), rushed for 140 yards and a touchdown on 29 carries.

Tallied a season-best 64 receiving yards on six catches with 39 rushing yards - 103 scrimmage yards - at San Francisco (11/28).

Had his second career 200-yard rushing game with 205 yards against Pittsburgh (12/9), the most rushing yards in a game in the NFL during 2021. Also scored two touchdowns, his first multi-touchdown game of the season.

2020 (Minnesota):

Was named to his second Pro Bowl while starting 14 games, leading the team in rushing (1,557 yards), rushing touchdowns (16) and scrimmage yards (1,918).

His 1,557 rushing yards and 16 rushing touchdowns both ranked second in the NFL, while his 111.2 rushing yards-per-game were second in Vikings history behind only Adrian Peterson's 2012 season (131.1).

Had eight games with 100-plus rushing yards, second in the NFL in 2020 behind Derrick Henry (10).

Had two rushing touchdowns in the season opener against Green Bay (9/13), along with 50 rushing yards on 12 carries. Against Tennessee (9/27), finished with 181 rushing yards on 22 carries (8.2). Combined with Justin Jefferson for 374 scrimmage yards, third among Vikings duos for a single game.

Totaled 130 rushing yards and two touchdowns on 27 carries the next week at Houston (10/4).

In the win at Green Bay (11/1), ran for 163 yards and three touchdowns on 30 carries and added two receptions for 63 yards, including a career-long 50-yard touchdown reception. With the performance, became only the fifth player in the Super Bowl era with 200-plus scrimmage yards (226), three-plus rushing touchdowns (three) and a receiving touchdown in a single game.

Rushed for 206 yards and two touchdowns on 22 carries (9.4) against Detroit (11/8), his first career 200-yard rushing game.

Set a career-high in carries (32) and rushed for 120 yards against Jacksonville (12/6). **2019 (Minnesota):**

 Named to his first Pro Bowl as a starter, finishing the season with 1,135 rushing yards (10th in the NFL), 13 rushing touchdowns (fourth) and 1,654 scrimmage yards (seventh)

Earned FedEx Ground Player of the Week honors after rushing for 154 yards on 20 carries at Green Bay (9/15), including a career-long 75-yard touchdown.

Became the first Vikings player to open a season with three straight 100-yard rushing games after he tallied 110 yards on 16 carries with a touchdown against Oakland (9/22).

Recorded 218 scrimmage yards (132 rushing, 86 receiving) at the N.Y. Giants (10/6).

- Finished with 142 rushing yards and two rushing touchdowns on 25 carries at Detroit (10/20) to earn FedEx Ground Player of the Week.
- Named NFC Offensive Player of the Week after totaling 183 scrimmage yards (97 rushing, 86 receiving) and one rushing touchdown at Dallas (11/10).

Rushed 28 times for 94 yards and two touchdowns in the Wild Card win at New Orleans (1/5/20).

2018 (Minnesota):

Finished with 615 rushing yards and two touchdowns on 133 carries while adding 40 catches for 305 yards and a pair of scores in his second season with the Vikings.

Totaled 95 scrimmage yards in his first regular season game back from a torn ACL suffered in 2017, rushing 16 times for 40 yards while grabbing six receptions for 55 yards against San Francisco (9/9).

Scored his first touchdown of the season and his first receiving touchdown of his career against Green Bay (11/25).

Named NFC Offensive Player of the Week after totaling a season-high 136 rushing yards on 19 carries (7.2) with two touchdowns against Miami (12/16).

2017 (Minnesota):

- Played in only four games, missing the final 12 due to a torn ACL suffered against Detroit (10/1). Carried the ball 74 times for 354 yards and two touchdowns with 11 catches for 90 yards before the injury.

 Notched 127 rushing yards on 22 carries (5.8) in his first career game against New Orleans (9/11), the most rushing yards by any Vi-
- kings player in their rookie debut.
- Had 288 rushing yards through the first three games, the most by a Vikings rookie running back through three games. Totaled 169 scrimmage yards (97 rushing, 72 receiving) and his first career touchdown against Tampa Bay (9/24).

COLLEGE:

- Played three seasons (2014-16) at Florida State and left as the program's leader in rushing yards (4,464) and rushing touchdowns (46) and ranked second in school history with 5,399 all-purpose yards. Posted 100-plus rushing yards in 21 career games.
- Earned first-team All-ACC and first-team All-America as a junior in 2016, recording a career-high and school record 1,765 rushing yards with 19 touchdowns.
- Totaled 1,691 rushing yards with 19 touchdowns on the ground as a sophomore and was the recipient of the Jim Brown Award given to the nation's top running back. Added 24 receptions for 244 yards and one touchdown while leading the nation with 168.2 scrimmage yards-per-game. Also named a team captain during his second season at FSU.
- Eclipsed 1,000 rushing yards in just seven games in 2015, becoming the fastest player in Florida State history to eclipse 1,000 rushing vards in a season.
- Set a Florida State freshman record with 1,008 yards and eight rushing scores on just 170 carries (5.9) as a true freshman for the Seminoles. Became the first freshman in program history to reach the 1,000-yard plateau.

PERSONAL:

- Attended Miami, Fla., Central High School, where he rushed for 4,267 yards and 64 touchdowns during his prep career while leading Central High School to a 52-5 overall record.
- In the Class 6A state championship game, rushed for 223 yards and four touchdowns to lead Miami Central to a state title.
- Rushed for 1,940 yards and 24 touchdowns on just 177 carries (11.0 avg.) as a senior. Also recorded three interceptions on defense.
- Two-time first-team Class 6A all-state selection and named Mr. Florida in 2013.
- Also ran track at Central High School.
- Majored in social science at Florida State.

			COO	K'S NFL 1	TOTALS					
			RUSHING	}			RI	ECEIVING		
Year Team GP-GS	No	Yds	Avg	Long	TD	No	Yds	Avg	Long	TD
2017 Minnesota 4-4	74	354	4.8	33	2	11	90	8.2	36	0
2018 Minnesota11-10	133	615	4.6	70	2	40	305	7.6	27	2
2019 Minnesota 14-14	250	1,135	4.5	75t	13	53	519	9.8	31	0
2020 Minnesota 14-14	312	1,557	5.0	70t	16	44	361	8.2	50t	1
2021 Minnesota 13-13	249	1,159	4.7	66t	6	34	224	6.6	24t	0
2022 Minnesota 17-17	264	1,173	4.4	81t	8	39	295	7.6	64t	2
2023 N.Y. Jets15-0	67	214	3.2	14t	0	15	78	5.2	15t	0
Baltimore0-0	0	0	0.0	0	0	0	0	0.0	0	0
Totals88-73	1,349	6,207	4.6	81t	47	236	1,872	7.9	64t	5
Playoffs										
2017 Minnesota 0-0		DE	SERVE/INJU	IDED Knoo			DEC	ERVE/INJURI	ED Knoo	
2019 Minnesota2-2	37	112	3.0	22	2	a	44	4.9	19	Λ
2022 Minnesota 1-1	15	60	4.0	11	0	6	10	17	6	0
2023 Baltimore1-0	8	23	2.9	19	0	0	0	0.0	0	0
	60	195	3.3	22	2	15	0	3.6	19	0
Totals4-3	60	193	3.3	22	2	15	34	3.0	19	U

SINGLE-GAME HIGHS

Carries - 32 vs. Jacksonville, 12/6/20 Playoffs – 28 at New Orleans, 1/5/20 Rushing Yards – 206 vs. Detroit, 11/8/20 Playoffs – 94 at New Orleans, 1/5/20

Rushing Average – 9.4 vs. Detroit, 11/8/20 Playoffs – 4.0 vs. N.Y. Giants, 1/15/23 Long Rush – 81t at Buffalo, 11/13/22

Playoffs – 22 at New Orleans, 1/5/20

Rushing Touchdowns – 3 at Green Bay, 11/1/20 Playoffs – 2 at New Orleans, 1/5/20

Receptions – 8 at New England, 12/2/18 Playoffs – 6 at San Francisco, 1/11/20

Receiving Yards - 95 vs. Indianapolis, 12/17/22 Playoffs – 36 at New Orleans, 1/5/20

Long Reception – 64t vs. Indianapolis, 12/17/22 Playoffs - 19 at New Orleans, 1/5/20

COOK'S	100-YARD	RUSHING	GAMES
	/04 4	- 4 - IV	

		(21 total)	
206	vs. Detroit, 11/18/20 (34 att.)	` 130	at Houston, 10/4/20 (31 att.)
205	vs. Pittsburgh, 11/8/20 (36 att.)	127	vs. New Orleans, 9/11/17 (29 att.)
181	vs. Tennessee, 9/27/20 (30 att.)	120	vs. Jacksonville, 12/6/20 (27 att.)
163	at Green Bay, 11/1/20 (28 att.)	119	at Buffalo, 11/13/22 (33 att.)
154	at Green Bay, 9/15/19 (16 att.)	115	vs. Dallas, 11/22/20 (28 att.)
	at Detroit, 10/20/19 (42 att.)	111	vs. Atlanta, 9/8/19 (28 att.)
140	at Carolina, 10/17/21(34 att).	111	vs. Arizona, 9/22/19 (34 att.)
136	vs. Miami, 12/16/18 (41 att.)	110	vs. Oakland, 11/7/21 (34 att.)
132	at N.Y. Giants, 10/6/19 (28 att.)	110	at Baltimore, 12/13/20 (31 att.)
132	vs. Chicago, 12/20/20 (27 att.)	102	at Tampa Bay, 10/24/19 (14 att.)
131	at Arizona, 9/19/21 (33 att.)		

COOK'S CAREER GAME-BY-GAME RECEIVING

			IVING	/			
•	2017 (Minnesota)				nesota), co		TD
Game	No Yds Avg	Long TD	Game		Yds Âvg		ΤĎ
W-NO 9/11	22 127 5.8	33 0		18	61 3.4	14 12	0
L-@ PIT 9/17 W-TB 9/24	. 12 64 5.3 . 27 97 3.6	25 0 26 1	W-Jac 12/6 L-@ TB 12/13		120 3.8 102 4.6	12 14	0 1
L-Det 10/1	. 13 66 5.1	10 1		24	132 5.5	20	1
W-@ Chi 10/9	RESERVE/INJUF		L-@ NO 12/25		73 4.9	15t	1
W-GB 10/15		RED-Knee	W-@ Det 1/3/21				'
W-Bal 10/22			Totals	312 1.	557 5.0	70t	16
W-@ Cle 10/29		RED-Knee		,		. ••	
W-@ Was 11/12	. RESERVE/INJUF			2021 (Minnesota)		
W-LAR 11/19					Yds Avg		TD
W-@ Det 11/23			L-@ Cin 9/12	20	61 3.1	17	1
W-@ Atl 12/3	. RESERVE/INJUF		L-@ Ari 9/19		131 6.0	16	0
L-@ Car 12/10	. RESERVE/INJUF	RED-Knee	W-Sea 9/26		CTIVE/INJU		
W-Cin 12/17		KED-Knee	L-Cle 10/3 W-Det 10/10	9	34 3.8 CTIVE/INJU	13 DED Ankle	0
W-@ GB 12/23 W-Chi 12/31			W-@ Car 10/17		140 4.8	23	1
Totals	. 74 354 4.8	33 2	L-Dal 10/31	18	78 4.3	19	Ó
10000	17 007 40	00 2	L-@ Bal 11/7		110 6.5	66	Ŏ
Playoffs				24	94 3.96	12	ĭ
W-NO 1/14/18	. RESERVE/INJUF	RED-Knee	W-GB 11/21	22	86 3.9	13	1
L-@ Phi 1/21/18	RESERVE/INJUF	RED-Knee	L-@ SF 11/28	10	39 3.9	30	0
Totals	ı				IVE/INJURE		
					205 7.6	30	2
0	2018 (Minnesota)	Laure TD	W-@ Chi 12/20		89 3.2	10	. 0
Game	No Yds Avg	Long TD	L-LĀR 12/26		CTIVE/INJU		
W-SF 9/9 T-@ GB 9/16		15 0 9 0	L-@ GB 1/2/22		13 1.4 79 5.6	6 29	0 0
L-Buf 9/23	. 10 38 3.8 . INACTIVE/INJUF		W-Chi 1/9/22 Totals	2/1 1	159 5.6 159 4.7	66	<u> </u>
L-@ LAR 9/27	. 10 20 2.0	9 0	10(013	4 → 1,	100 4.1	00	U
W-@ Phi 10/7		RED-Hamstring		2022 (Minnesota)		
W-Ari 10/14	. INACTIVE/INJUF	RED-Hamstring	Game	No	Yds Avg	Long	TD
W-@ NYJ 10/21	. INACTIVE/INJUF	RED-Hamstring	W-GB 9/11		90 4.5	16	0
L-NO 10/28	. INACTIVE/INJUF	RED-Hamstring	L-@ Phi 9/19	6	17 2.8	6	0
W-Det 11/4	. 10 89 8.9	70 0	W-Det 9/25		96 5.6	13	1
L-@ Chi 11/18		7 0	W-@ NO 10/2		76 3.8	14	0
W-GB 11/25		9 0	W-Chi 10/9	18	94 5.2	15	2
L-@ NE 12/2		32 0	W-@ Mia 10/16	13	77 5.9	53t	1
L-@ Sea12/10	. 13 55 4.2	13 0	W-Āri 10/30	20	111 5.6	30	1
W-Mia 12/16		26 2	W-@ Was 11/6		47 2.8	9	0 1
W-@ Det 12/23 L-Chi 12/30	. 16 73 4.6 . 11 39 3.5	18 0 10 0	W-@ Buf 11/13 L-Dal 11/20	14 11	119 8.5 72 6.5	81t 17	0
Totals	133 615 4.6	70 2	W-NE 11/24	22	42 1.9	6	Ö
10tais	100 010 4.0	10 2		20	86 4.3	21	1
	2019 (Minnesota)			15	23 1.5		
Game	No Yds Avg			10		5	1
W-Atl 9/8		Long TD				5 40	1 0
V V / \(\(\tau \) / \(\tau \)	. 21 111 5.3	Long TD 22 2	W-Ind 12/17	17			1 0 0
L-@ GB 9/15	. 21 111 5.3 . 20 154 7.7		W-Ind 12/17 W-NYG 12/24 L-@ GB 1/1/23	17 14 9	95 5.6 64 4.6 27 3.0	40 18 9	0 0 0
L-@ GB 9/15 W-Oak 9/22	. 21 111 5. 3 . 20 154 7.7 . 16 110 6.9	22 2 75t 1 25 1	W-Ind 12/17 W-NYG 12/24 L-@ GB 1/1/23 W-@ Chi 1/8/23	17 14 9 11	95 5.6 64 4.6 27 3.0 37 3.4	40 18 9 15	0 0 0
L-@ GB 9/15 W-Oak 9/22 L-@ Chi 9/29	21 111 5.3 20 154 7.7 16 110 6.9 14 35 2.5	22 2 75t 1 25 1 9 1	W-Ind 12/17 W-NYG 12/24 L-@ GB 1/1/23	17 14 9 11	95 5.6 64 4.6 27 3.0	40 18 9	0 0 0
L-@ GB 9/15 W-Oak 9/22 L-@ Chi 9/29 W-@ NYG 10/6	21 111 5.3 20 154 7.7 16 110 6.9 14 35 2.5 21 132 6.3	22 2 75t 1 25 1 9 1 41 0	W-Ind 12/17 W-NYG 12/24 L-@ GB 1/1/23 W-@ Chi 1/8/23 Totals	17 14 9 11	95 5.6 64 4.6 27 3.0 37 3.4	40 18 9 15	0 0 0
L-@ GB 9/15 W-Oak 9/22 L-@ Chi 9/29 W-@ NYG 10/6 W-Phi 10/13	21 111 5.3 20 154 7.7 16 110 6.9 14 35 2.5 21 132 6.3 16 41 2.6	22 2 75t 1 25 1 9 1 41 0 14 1	W-Ind 12/17	17 14 9 11 264 1,	95 5.6 64 4.6 27 3.0 37 3.4 173 4.4	40 18 9 15 81t	0 0 0 0 8
L-@ GB 9/15 W-Oak 9/22 L-@ Chi 9/29 W-@ NYG 10/6 W-Phi 10/13 W-@ Det 10/20	21 111 5.3 20 154 7.7 16 110 6.9 14 35 2.5 21 132 6.3 16 41 2.6 25 142 5.7	22 2 75t 1 25 1 9 1 41 0 14 1 23 2	W-Ind 12/17 W-NYG 12/24 L-@ GB 1/1/23 W-@ Chi 1/8/23 Totals	17 14 9 11 264 1,	95 5.6 64 4.6 27 3.0 37 3.4	40 18 9 15	0 0 0
L-@ GB 9/15 W-Oak 9/22 L-@ Chi 9/29 W-@ NYG 10/6 W-Phi 10/13 W-@ Det 10/20 W-Was 10/24	21 111 5.3 20 154 7.7 16 110 6.9 14 35 2.5 21 132 6.3 16 41 2.6 125 142 5.7 23 98 4.3	22 2 75t 1 25 1 9 1 41 0 14 1 23 2 11 1	W-Ind 12/17	17 14 9 11 264 1,	95 5.6 64 4.6 27 3.0 37 3.4 173 4.4	40 18 9 15 81t	0 0 0 0 8
L-@ GB 9/15 W-Oak 9/22 L-@ Chi 9/29 W-@ NYG 10/6 W-Phi 10/13 W-@ Det 10/20 W-Was 10/24 L-@ KC 11/3	21 111 5.3 20 154 7.7 16 110 6.9 14 35 2.5 21 132 6.3 16 41 2.6 25 142 5.7 23 98 4.3 21 71 3.4	22 2 75t 1 25 1 9 1 41 0 14 1 23 2 11 1 12 0	W-Ind 12/17 W-NYG 12/24 L-@ GB 1/1/23 W-@ Chi 1/8/23 Totals	17 14 9 11 264 1,	95 5.6 64 4.6 27 3.0 37 3.4 173 4.4 60 4.0 (N.Y. Jets)	40 18 9 15 81t	0 0 0 0 8
L-@ GB 9/15 W-Oak 9/22 L-@ Chi 9/29 W-@ NYG 10/6 W-Phi 10/13 W-@ Det 10/20 W-Was 10/24 L-@ KC 11/3 W-@ Dal 11/10	21 111 5.3 20 154 7.7 16 110 6.9 14 35 2.5 21 132 6.3 16 41 2.6 25 142 5.7 23 98 4.3 21 71 3.4 26 97 3.7	22 2 75t 1 25 1 9 1 41 0 14 1 23 2 11 1 12 0 23 1	W-Ind 12/17	17 14 9 11 264 1,	95 5.6 64 4.6 27 3.0 37 3.4 173 4.4 60 4.0 (N.Y. Jets)	40 18 9 15 81t	0 0 0 0 8
L-@ GB 9/15 W-Oak 9/22 U-@ Chi 9/29 W-@ NYG 10/6 W-Phi 10/13 W-@ Det 10/20 W-Was 10/24 L-@ KC 11/3 W-@ Dal 11/10 W-Den 11/17	21 111 5.3 20 154 7.7 16 110 6.9 14 35 2.5 21 132 6.3 16 41 2.6 25 142 5.7 23 98 4.3 21 71 3.4 26 97 3.7 21 26 2.4	22 2 75t 1 25 1 9 1 41 0 14 1 23 2 11 1 12 0	W-Ind 12/17 W-NYG 12/24 L-@ GB 1/1/23 W-@ Chi 1/8/23 Totals	17 14 9 11 264 1,	95 5.6 64 4.6 27 3.0 37 3.4 173 4.4 60 4.0 (N.Y. Jets) Yds Avg 33 2.5 7 1.8	40 18 9 15 81t	0 0 0 0 8
L-@ GB 9/15 W-Oak 9/22 L-@ Chi 9/29 W-@ NYG 10/6 W-Phi 10/13 W-@ Det 10/20 W-Was 10/24 L-@ KC 11/3 W-@ Dal 11/10 W-Den 11/17 L-@ Sea 12/2 W-Det 12/8	21 111 5.3 20 154 7.7 16 110 6.9 14 35 2.5 21 132 6.3 21 132 5.7 23 98 4.3 21 71 3.4 26 97 3.7 11 26 2.4 9 29 3.2 18 62 3.4	22 2 75t 1 25 1 9 1 41 0 14 1 23 2 11 1 12 0 23 1 5 1 9 1	W-Ind 12/17	17 14 9 11 264 1, 15 2023 No 13 4 8	95 5.6 64 4.6 27 3.0 37 3.4 173 4.4 60 4.0 (N.Y. Jets) Yds Avg 33 2.5 7 1.8 18 2.3	40 18 9 15 81t 11 Long 10 6 5	0 0 0 0 8 0 TD 0 0
L-@ GB 9/15 W-Oak 9/22 L-@ Chi 9/29 W-@ NYG 10/6 W-Phi 10/13 W-@ Det 10/20 W-Was 10/24 L-@ KC 11/3 W-@ Dal 11/10 W-Den 11/17 L-@ Sea 12/2 W-Det 12/8 W-@ LAC 12/15	21 111 5.3 20 154 7.7 16 110 6.9 14 35 2.5 21 132 6.3 25 142 5.7 23 98 4.3 21 71 3.4 26 97 3.7 11 26 2.4 9 29 3.2 18 62 3.4 9 27 3.0	22 2 75t 1 25 1 9 1 41 0 14 1 23 2 11 1 12 0 23 1 5 1 9 1	W-Ind 12/17	17 14 9 11 264 1, 15 2023 No 13 4 8 5	95 5.6 64 4.6 27 3.0 37 3.4 173 4.4 60 4.0 (N.Y. Jets) Yds Avg 33 2.5 7 1.8 18 2.3 16 3.2	40 18 9 15 81t 11 Long 10 6 5	0 0 0 0 8 0 TD 0 0 0
L-@ GB 9/15 W-Oak 9/22 L-@ Chi 9/29 W-@ NYG 10/6 W-Phi 10/13 W-@ Det 10/20 W-Was 10/24 L-@ KC 11/3 W-@ Dal 11/10 W-Den 11/17 L-@ Sea 12/2 W-@ LAC 12/15	21 111 5.3 20 154 7.7 16 110 6.9 14 35 2.5 21 132 6.3 16 41 2.6 25 142 5.7 23 98 4.3 21 71 3.4 26 97 3.7 11 26 2.4 9 29 3.2 18 62 3.4 9 27 3.0 INACTIVE/INJUR	22 2 75t 1 25 1 9 1 41 0 144 1 23 2 11 1 1 12 0 23 1 5 1 9 1 9 1 8 0 ED-Chest	W-Ind 12/17	17 14 9 11 264 1, 15 2023 No 13 4 8 5 6	95 5.6 64 4.6 27 3.0 37 3.4 173 4.4 60 4.0 (N.Y. Jets) Yds Avg 33 2.5 7 1.8 18 2.3 16 3.2 23 3.8	40 18 9 15 81t 11 Long 10 6 5 9	0 0 0 0 8 0 TD 0 0 0
L-@ GB 9/15 W-Oak 9/22 L-@ Chi 9/29 W-@ NYG 10/6 W-Phi 10/13 W-@ Det 10/20 W-Was 10/24 L-@ KC 11/3 W-@ Dal 11/10 W-Den 11/17 L-@ Sea 12/2 W-Det 12/8 W-@ LAC 12/15 L-GB 12/23	21 111 5.3 20 154 7.7 16 110 6.9 14 35 2.5 21 132 6.3 16 41 2.6 125 142 5.7 23 98 4.3 21 71 3.4 26 97 3.7 11 26 2.4 9 29 3.2 18 62 3.4 9 27 3.0 INACTIVE/INJUR	22 2 75t 1 25 1 9 1 41 0 14 1 23 2 11 1 12 0 23 1 5 1 9 1 9 1 8 0 ED-Chest	W-Ind 12/17	17 14 9 11 264 1, 15 2023 No 13 4 8 5 6 3	95 5.6 64 4.6 27 3.0 37 3.4 173 4.4 60 4.0 (N.Y. Jets) Yds Avg 33 2.5 7 1.8 18 2.3 16 3.2 23 3.8 12 4.0	40 18 9 15 81t 11 Long 10 6 5 9 8	0 0 0 0 8 0 TD 0 0 0
L-@ GB 9/15 W-Oak 9/22 L-@ Chi 9/29 W-@ NYG 10/6 W-Phi 10/13 W-@ Det 10/20 W-Was 10/24 L-@ KC 11/3 W-@ Dal 11/10 W-Den 11/17 L-@ Sea 12/2 W-@ LAC 12/15. L-GB 12/23	21 111 5.3 20 154 7.7 16 110 6.9 14 35 2.5 21 132 6.3 16 41 2.6 125 142 5.7 23 98 4.3 21 71 3.4 26 97 3.7 11 26 2.4 9 29 3.2 18 62 3.4 9 27 3.0 INACTIVE/INJUR	22 2 75t 1 25 1 9 1 41 0 144 1 23 2 11 1 1 12 0 23 1 5 1 9 1 9 1 8 0 ED-Chest	W-Ind 12/17	17 14 9 11 264 1, 15 2023 No 13 4 8 5 6 3 2	95 5.6 64 4.6 27 3.0 37 3.4 173 4.4 60 4.0 (N.Y. Jets) Yds Avg 33 2.5 7 1.8 18 2.3 16 3.2 23 3.8 21 4.0 5 2.5	40 18 9 15 81t 11 Long 10 6 5 5 9 8 4	0 0 0 0 8 0 TD 0 0 0 0
L-@ GB 9/15 W-Oak 9/22 L-@ Chi 9/29 W-@ NYG 10/6 W-Phi 10/13 W-@ Det 10/20 W-Was 10/24 L-@ KC 11/3 W-@ Dal 11/10 W-Den 11/17. L-@ Sea 12/2 W-Det 12/8 W-@ LAC 12/15 L-GB 12/23 L-Chi 12/29	21 111 5.3 20 154 7.7 16 110 6.9 14 35 2.5 21 132 6.3 16 41 2.6 125 142 5.7 23 98 4.3 21 71 3.4 26 97 3.7 11 26 2.4 9 29 3.2 18 62 3.4 9 27 3.0 INACTIVE/INJUR	22 2 75t 1 25 1 9 1 41 0 14 1 23 2 11 1 12 0 23 1 5 1 9 1 9 1 8 0 ED-Chest	W-Ind 12/17	17 14 9 11 264 1, 15 2023 No 13 4 8 5 6 3 2 2	95 5.6 64 4.6 27 3.0 37 3.4 173 4.4 60 4.0 (N.Y. Jets) Yds Avg 33 2.5 7 1.8 18 2.3 16 3.2 23 3.8 12 4.0 5 2.5 7 3.5	40 18 9 15 81t 11 Long 10 6 5 5 9 8 4	0 0 0 0 8 0 7D 0 0 0 0
L-@ GB 9/15 W-Oak 9/22 L-@ Chi 9/29 W-@ NYG 10/6 W-Phi 10/13 W-@ Det 10/24 L-@ KC 11/3 W-@ Dal 11/10 W-Den 11/17 L-@ Sea 12/2 W-Det 12/8 W-@ LAC 12/15 L-GB 12/23 L-Chi 12/29 Totals	21 111 5.3 20 154 7.7 16 110 6.9 14 35 2.5 21 132 6.3 16 41 2.6 25 142 5.7 23 98 4.3 21 71 3.4 26 97 3.7 11 26 2.4 9 29 3.2 18 62 3.4 9 27 3.0 INACTIVE/INJUR INACTIVE/INJUR 250 1,135 4.5	22 2 75t 1 25 1 9 1 41 0 14 1 23 2 11 1 12 0 23 1 5 1 9 1 8 0 ED-Chest ED-Chest 75t 13	W-Ind 12/17	17 14 9 11 264 1, 15 2023 No 13 4 8 5 6 3 2 2 4	95 5.6 64 4.6 27 3.0 37 3.4 173 4.4 60 4.0 (N.Y. Jets) Yds Avg 33 2.5 7 1.8 18 2.3 16 3.2 23 3.8 12 4.0 5 2.5 7 3.5 26 6.5	40 18 9 15 81t 11 Long 10 6 5 5 9 8 4 4 10	0 0 0 0 8 0 TD 0 0 0 0 0
L-@ GB 9/15 W-Oak 9/22 L-@ Chi 9/29 W-@ NYG 10/6 W-Phi 10/13 W-@ Det 10/24 L-@ KC 11/3 W-@ Dal 11/10 W-Den 11/17 L-@ Sea 12/2 W-@ LAC 12/15 L-GB 12/23 L-Chi 12/29 Totals	21 111 5.3 20 154 7.7 16 110 6.9 14 35 2.5 21 132 6.3 16 41 2.6 25 142 5.7 23 98 4.3 21 71 3.4 26 97 3.7 11 26 2.4 9 29 3.2 18 62 3.4 9 27 3.0 INACTIVE/INJUR INACTIVE/INJUR 28 94 3.4	22 2 75t 1 25 1 9 1 41 0 14 1 23 2 11 1 12 0 23 1 5 1 9 1 9 1 8 0 ED-Chest ED-Chest 75t 13	W-Ind 12/17	17 14 9 11 264 1, 15 2023 No 13 4 8 5 6 3 2 2 4 2	95 5.6 64 4.6 27 3.0 37 3.4 173 4.4 60 4.0 (N.Y. Jets) Yds Avg 33 2.5 7 1.8 18 2.3 16 3.2 23 3.8 12 4.0 5 2.5 7 3.5 26 6.5 13 6.5	40 18 9 15 81t 11 Long 10 6 5 5 9 8 4 4 10 10	0 0 0 0 8 0 TD 0 0 0 0 0
L-@ GB 9/15 W-Oak 9/22 L-@ Chi 9/29 W-@ NYG 10/6 W-Phi 10/13 W-@ Det 10/24 L-@ KC 11/3 W-@ Dal 11/10 W-Den 11/17 L-@ Sea 12/2 W-Det 12/8 W-@ LAC 12/15 L-GB 12/23 L-Chi 12/29 Totals Playoffs W-@ NO 1/5/20 L-@ SF 1/11/20	21 111 5.3 20 154 7.7 16 110 6.9 14 35 2.5 21 132 6.3 16 41 2.6 25 142 5.7 23 98 4.3 21 71 3.4 26 97 3.7 11 26 2.4 9 29 3.2 18 62 3.4 9 27 3.0 INACTIVE/INJUR INACTIVE/INJUR 10 135 4.5	22 2 75t 1 25 1 9 1 41 0 144 1 23 2 11 1 12 0 23 1 5 1 9 1 8 0 ED-Chest ED-Chest ED-Chest 22 2 6 0	W-Ind 12/17	17 14 9 11 164 1, 15 2023 No 13 4 8 5 6 3 2 2 4 2 1	95 5.6 64 4.6 27 3.0 37 3.4 173 4.4 60 4.0 (N.Y. Jets) Yds Avg 33 2.5 7 1.8 18 2.3 16 3.2 23 3.8 12 4.0 5 2.5 7 3.5 26 6.5 2 2.0	40 18 9 15 81t 11 Long 10 6 5 5 9 8 4 4 10 10 2	0 0 0 0 8 0 TD 0 0 0 0 0 0
L-@ GB 9/15 W-Oak 9/22 L-@ Chi 9/29 W-@ NYG 10/6 W-Phi 10/13 W-@ Det 10/24 L-@ KC 11/3 W-@ Dal 11/10 W-Den 11/17 L-@ Sea 12/2 W-@ LAC 12/15 L-GB 12/23 L-Chi 12/29 Totals	21 111 5.3 20 154 7.7 16 110 6.9 14 35 2.5 21 132 6.3 16 41 2.6 25 142 5.7 23 98 4.3 21 71 3.4 26 97 3.7 11 26 2.4 9 29 3.2 18 62 3.4 9 27 3.0 INACTIVE/INJUR INACTIVE/INJUR 10 135 4.5	22 2 75t 1 25 1 9 1 41 0 14 1 23 2 11 1 12 0 23 1 5 1 9 1 9 1 8 0 ED-Chest ED-Chest 75t 13	W-Ind 12/17	17 14 9 11 264 1, 15 2023 No 13 4 8 5 6 3 2 2 4 2	95 5.6 64 4.6 27 3.0 37 3.4 173 4.4 60 4.0 (N.Y. Jets) Yds Avg 33 2.5 7 1.8 18 2.3 16 3.2 23 3.8 12 4.0 5 7 3.5 26 6.5 13 6.5 13 2.0 3.9	40 18 9 15 81t 11 Long 10 6 5 5 9 8 4 4 10 10	0 0 0 0 8 0 TD 0 0 0 0 0
L-@ GB 9/15 W-Oak 9/22 L-@ Chi 9/29 W-@ NYG 10/6 W-Phi 10/13 W-@ Det 10/24 L-@ KC 11/3 W-@ Dal 11/10 W-Den 11/17 L-@ Sea 12/2 W-Det 12/8 W-@ LAC 12/15 L-GB 12/23 L-Chi 12/29 Totals Playoffs W-@ NO 1/5/20 L-@ SF 1/11/20	21 111 5.3 20 154 7.7 16 110 6.9 14 35 2.5 21 132 6.3 16 41 2.6 25 142 5.7 23 98 4.3 21 71 3.4 26 97 3.7 11 26 2.4 9 29 3.2 18 62 3.4 9 27 3.0 INACTIVE/INJUR INACTIVE/INJUR 250 1,135 4.5 28 94 3.4 9 18 2.0 28 94 3.4 9 18 2.0 2020 (Minnesota)	22 2 75t 1 25 1 9 1 41 0 144 1 23 2 11 1 12 0 23 1 5 1 9 1 8 0 ED-Chest ED-Chest ED-Chest 22 2 6 0	W-Ind 12/17	17 14 9 11 264 1, 15 2023 No 13 4 8 5 6 3 2 2 4 2 1 9	95 5.6 64 4.6 27 3.0 37 3.4 173 4.4 60 4.0 (N.Y. Jets) Yds Avg 33 2.5 7 1.8 18 2.3 16 3.2 23 3.8 12 4.0 5 2.5 7 3.5 26 6.5 2 2.0	40 18 9 15 81t 11 Long 10 6 5 5 9 8 4 4 10 10 10 10	0 0 0 0 0 0 0 0 0 0 0 0 0 0 0 0
L-@ GB 9/15 W-Oak 9/22 L-@ Chi 9/29 W-@ NYG 10/6 W-Phi 10/13 W-@ Det 10/24 L-@ KC 11/3 W-@ Dal 11/10 W-Den 11/17 L-@ Sea 12/2 W-Det 12/8 W-@ LAC 12/15 L-GB 12/23 L-Chi 12/29 Totals Playoffs W-@ NO 1/5/20 L-@ SF 1/11/20 Totals	21 111 5.3 20 154 7.7 16 110 6.9 14 35 2.5 21 132 6.3 16 41 2.6 25 142 5.7 23 98 4.3 21 71 3.4 26 97 3.7 11 26 2.4 9 29 3.2 18 62 3.4 9 27 3.0 INACTIVE/INJUR INACTIVE/INJUR 250 1,135 4.5 28 94 3.4 9 18 2.0 28 94 3.4 9 18 2.0 2020 (Minnesota)	22 2 75t 1 25 1 9 1 41 0 14 1 23 2 11 1 12 0 23 1 5 1 9 1 8 0 ED-Chest ED-Chest 75t 13 22 2 6 0 22 2 Long TD	W-Ind 12/17	17 14 9 11 264 1, 15 2023 No 13 4 8 5 6 3 2 2 4 2 1 9 7 1 0	95 5.6 64 4.6 27 3.0 37 3.4 173 4.4 60 4.0 (N.Y. Jets) Yds Avg 33 2.5 7 1.8 18 2.3 16 3.2 23 3.8 12 4.0 5 2.5 7 3.5 26 6.5 13 6.5 2 2.0 35 3.9 13 4.0 0 0.0	40 18 9 15 81t 11 Long 10 6 5 5 9 8 4 4 10 10 2 14 5 4 0	0 0 0 0 0 8 0 0 0 0 0 0 0 0 0 0 0
L-@ GB 9/15 W-Oak 9/22 L-@ Chi 9/29 W-@ NYG 10/6 W-Phi 10/13 W-@ Det 10/24 L-@ KC 11/3 W-@ Dal 11/10 W-Den 11/17 L-@ Sea 12/2 W-Det 12/8 W-@ LAC 12/15 L-GB 12/23 L-Chi 12/29 Totals Playoffs W-@ NO 1/5/20 L-@ SF 1/11/20 Totals	21 111 5.3 20 154 7.7 16 110 6.9 14 35 2.5 21 132 6.3 16 41 2.6 25 142 5.7 23 98 4.3 21 71 3.4 26 97 3.7 11 26 2.4 9 29 3.2 18 62 3.4 9 27 3.0 INACTIVE/INJUR INACTIVE/INJUR 28 94 3.4 9 18 2.0 37 112 3.0 2020 (Minnesota) No Yds Avg 12 50 4.2	22 2 75t 1 25 1 9 1 41 0 14 1 23 2 11 1 12 0 23 1 5 1 9 1 8 0 ED-Chest ED-Chest 75t 13 22 2 6 0 22 2 Long TD 12 2	W-Ind 12/17	17 14 9 11 264 1, 15 2023 No 13 4 8 5 6 3 2 2 4 2 1 9 7	95 5.6 64 4.6 27 3.0 37 3.4 173 4.4 60 4.0 (N.Y. Jets) Yds Avg 33 2.5 7 1.8 18 2.3 16 3.2 23 3.8 12 4.0 5 7 3.5 26 6.5 13 6.5 2 2.0 35 3.9 13 1.9 0 0.0 DID NOT PL	40 18 9 15 81t 11 Long 10 6 5 5 9 8 4 4 10 10 2 14 5 4 0 0 AY	0 0 0 0 0 8 0 0 0 0 0 0 0 0 0 0 0 0 0 0
L-@ GB 9/15 W-Oak 9/22 L-@ Chi 9/29 W-@ NYG 10/6 W-Phi 10/13 W-@ Det 10/20 W-Was 10/24 L-@ KC 11/3 W-@ Dal 11/10 W-Den 11/17 L-@ Sea 12/2 W-Det 12/8 W-@ LAC 12/15 L-GB 12/23 L-Chi 12/29 Totals Playoffs W-@ NO 1/5/20 L-@ SF 1/11/20 Totals	21 111 5.3 20 154 7.7 16 110 6.9 14 35 2.5 21 132 6.3 16 41 2.6 25 142 5.7 23 98 4.3 21 71 3.4 26 97 3.7 11 26 2.4 9 29 3.2 18 62 3.4 9 27 3.0 INACTIVE/INJUR INACTIVE/INJUR 250 1,135 4.5 28 94 3.4 9 18 2.0 2020 (Minnesota) No Yds Avg 12 50 4.2 14 63 4.5	22 2 75t 1 25 1 9 1 41 0 14 1 23 2 11 1 12 0 23 1 5 1 9 1 9 1 8 0 ED-Chest ED-Chest ED-Chest ED-Chest 22 2 6 0 22 2 Long TD 12 2 16 1	W-Ind 12/17 W-NYG 12/24 L-@ GB 1/1/23 W-@ Chi 1/8/23 Totals	17 14 9 11 1264 1, 15 2023 No 13 4 8 5 6 3 2 2 4 2 1 9 7 1 0	95 5.6 64 4.6 27 3.0 37 3.4 173 4.4 60 4.0 (N.Y. Jets) Yds Avg 33 2.5 7 1.8 18 2.3 16 3.2 23 3.8 12 4.0 5 2.5 7 3.5 26 6.5 2 2.0 35 3.9 13 1.9 4 4.0 0 0.0 DID NOT PL	40 18 9 15 81t 11 Long 10 6 5 5 9 8 4 4 10 10 2 14 5 4 0 0 AY	0 0 0 0 0 0 0 0 0 0 0 0 0 0 0 0 0 0 0
L-@ GB 9/15 W-Oak 9/22 L-@ Chi 9/29 W-@ NYG 10/6 W-Phi 10/13 W-@ Det 10/20 W-Was 10/24 L-@ KC 11/3 W-@ Dal 11/10 W-Den 11/17 L-@ Sea 12/2 W-Det 12/8 W-@ LAC 12/15 L-GB 12/23 L-Chi 12/29 Totals Playoffs W-@ NO 1/5/20 L-@ SF 1/11/20 Totals Game L-GB 9/13 L-@ Ind 9/20 L-@ Ind 9/20 L-Ten 9/27	21 111 5.3 20 154 7.7 16 110 6.9 14 35 2.5 21 132 6.3 16 41 2.6 25 142 5.7 23 98 4.3 21 71 3.4 26 97 3.7 11 26 2.4 9 29 3.2 18 62 3.4 9 27 3.0 INACTIVE/INJUR INACTIVE/INJUR 250 1,135 4.5 28 94 3.4 9 18 2.0 2020 (Minnesota) No Yds Avg 	22 2 75t 1 25 1 9 1 41 0 14 1 23 2 11 1 12 0 23 1 5 1 9 1 8 0 ED-Chest ED-Chest 75t 13 22 2 2 Long TD 12 2 16 1 39t 1	W-Ind 12/17	17 14 9 11 1264 1, 15 2023 No 13 4 8 5 6 3 2 2 4 2 1 9 7 1 0	95 5.6 64 4.6 27 3.0 37 3.4 173 4.4 60 4.0 (N.Y. Jets) Yds Avg 33 2.5 7 1.8 18 2.3 16 3.2 23 3.8 12 4.0 5 7 3.5 26 6.5 13 6.5 2 2.0 35 3.9 13 1.9 0 0.0 DID NOT PL	40 18 9 15 81t 11 Long 10 6 5 5 9 8 4 4 10 10 2 14 5 4 0 0 AY	0 0 0 0 0 8 0 0 0 0 0 0 0 0 0 0 0 0 0 0
L-@ GB 9/15 W-Oak 9/22 L-@ Chi 9/29 W-@ NYG 10/6 W-Phi 10/13 W-@ Det 10/20 W-Was 10/24 L-@ KC 11/3 W-@ Dal 11/10 W-Den 11/17. L-@ Sea 12/2 W-Det 12/8 W-@ LAC 12/15 L-GB 12/23 L-Chi 12/29 Totals Playoffs W-@ NO 1/5/20 L-@ SF 1/11/20 Totals Game L-GB 9/13 L-@ Ind 9/20 L-Ten 9/27 W-@ Hou 10/4	21 111 5.3 20 154 7.7 16 110 6.9 14 35 2.5 21 132 6.3 16 41 2.6 25 142 5.7 23 98 4.3 21 71 3.4 26 97 3.7 11 26 2.4 9 29 3.2 18 62 3.4 9 27 3.0 INACTIVE/INJUR 250 1,135 4.5 28 94 3.4 9 18 2.0 28 94 3.4 9 18 2.0 29 3.2 10 10 10 10 10 10 10 10 10 10 10 10 10 1	22 2 75t 1 25 1 9 1 41 0 14 1 23 2 11 1 12 0 23 1 5 1 9 1 8 0 ED-Chest ED-Chest FD-Chest 22 2 6 0 22 2 Long TD 12 2 16 1 39t 1 15 2	W-Ind 12/17 W-NYG 12/24 L-@ GB 1/1/23 W-@ Chi 1/8/23 Totals	17 14 9 11 264 1, 15 2023 No 13 4 8 5 6 3 2 2 4 2 1 9 7 1 0	95 5.6 64 4.6 27 3.0 37 3.4 173 4.4 60 4.0 (N.Y. Jets) Yds Avg 33 2.5 7 1.8 18 2.3 16 3.2 23 3.8 12 4.0 5 2.5 7 3.5 26 6.5 13 6.5 2 2.0 35 3.9 13 1.9 4 4.0 0 0.0 DID NOT PL RELEASED 214 3.2	40 18 9 15 81t 11 Long 10 6 5 5 9 8 4 4 10 10 2 14 5 4 0 0 AY	0 0 0 0 0 0 0 0 0 0 0 0 0 0 0 0 0 0 0
L-@ GB 9/15 W-Oak 9/22 L-@ Chi 9/29 W-@ NYG 10/6 W-Phi 10/13 W-@ Det 10/24 L-@ KC 11/3 W-@ Dal 11/10 W-Den 11/17 W-Den 11/17 W-Den 11/17 W-Det 12/8 W-@ LAC 12/15 L-GB 12/23 L-Chi 12/29 Totals Playoffs W-@ NO 1/5/20 L-@ SF 1/11/20 Totals Game L-GB 9/13 L-@ Ind 9/20 L-Ten 9/27 W-@ Hou 10/4 L-@ Sea 10/11	21 111 5.3 20 154 7.7 16 110 6.9 14 35 2.5 21 132 6.3 16 41 2.6 25 142 5.7 23 98 4.3 21 71 3.4 26 97 3.7 11 26 2.4 9 29 3.2 18 62 3.4 9 27 3.0 INACTIVE/INJUR INACTIVE/INJUR 250 1,135 4.5 28 94 3.4 9 18 2.0 28 94 3.4 9 18 2.0 29 3.2 10 1,135 4.5 20 1,135 4.5 21 12 3.0 21 14 63 4.5 22 181 8.2 27 130 4.8 17 65 3.8	22 2 75t 1 25 1 9 1 41 0 14 1 23 2 11 1 12 0 23 1 5 1 9 1 8 0 ED-Chest ED-Chest T5t 13 22 2 6 0 22 2 Long TD 12 2 16 1 39t 1 15 2 10 1	W-Ind 12/17	17 14 9 11 264 1, 15 2023 No 13 4 8 5 6 3 2 2 4 2 1 9 7 1 0	95 5.6 64 4.6 27 3.0 37 3.4 173 4.4 60 4.0 (N.Y. Jets) Yds Avg 33 2.5 7 1.8 18 2.3 16 3.2 23 3.8 12 4.0 5 2.5 7 3.5 26 6.5 13 6.5 2 2.0 35 3.9 13 1.9 4 4.0 0 0.0 DID NOT PI RELEASED 214 3.2 Baltimore)	40 18 9 15 81t 11 Long 10 6 5 5 9 8 4 4 10 10 2 14 5 4 0 AY 1/3/24	0 0 0 0 0 0 0 0 0 0 0 0 0 0 0 0 0 0 0
L-@ GB 9/15 W-Oak 9/22 L-@ Chi 9/29 W-@ NYG 10/6 W-Phi 10/13 W-@ Det 10/24 L-@ KC 11/3 W-@ Dal 11/10 W-Den 11/17 L-@ Sea 12/2 W-Det 12/8 W-@ LAC 12/15 L-GB 12/23 L-Chi 12/29 Totals Playoffs W-@ NO 1/5/20 L-@ SF 1/11/20 Totals Game L-GB 9/13 L-@ Ind 9/20 L-Ten 9/27 W-@ Hou 10/4 L-Atl 10/11	21 111 5.3 20 154 7.7 16 110 6.9 14 35 2.5 21 132 6.3 16 41 2.6 25 142 5.7 23 98 4.3 21 71 3.4 26 97 3.7 11 26 2.4 9 29 3.2 18 62 3.4 9 27 3.0 INACTIVE/INJUR INACTIVE/INJUR 250 1,135 4.5 28 94 3.4 9 18 2.0 27 3.0 28 94 3.4 9 18 2.0 28 94 3.4 9 18 2.0 29 3.2 2020 (Minnesota) No Yds Avg 12 50 4.2 14 63 4.5 22 181 8.2 27 130 4.8 INACTIVE/INJUR	22 2 75t 1 25 1 9 1 41 0 144 1 23 2 11 1 12 0 23 1 5 1 9 1 8 0 ED-Chest ED-Chest 75t 13 22 2 6 0 22 2 Long TD 12 2 16 1 39t 1 15 2 10 1 RED-Groin	W-Ind 12/17 W-NYG 12/24 L-@ GB 1/1/23 W-@ Chi 1/8/23 Totals	17 14 9 11 264 1, 15 2023 No 13 4 8 5 6 3 2 2 4 2 1 9 7 1 0	95 5.6 64 4.6 27 3.0 37 3.4 173 4.4 60 4.0 (N.Y. Jets) Yds Avg 33 2.5 7 1.8 18 2.3 16 3.2 23 3.8 12 4.0 5 2.5 7 3.5 26 6.5 13 6.5 2 2.0 35 3.9 13 1.9 4 4.0 0 0.0 DID NOT PL RELEASED 214 3.2	40 18 9 15 81t 11 Long 10 6 5 5 9 8 4 4 10 10 2 14 5 4 0 AY 1/3/24	0 0 0 0 0 0 0 0 0 0 0 0 0 0 0 0 0 0 0
L-@ GB 9/15 W-Oak 9/22 L-@ Chi 9/29 W-@ NYG 10/6 W-Phi 10/13 W-@ Det 10/24 L-@ KC 11/3 W-@ Dal 11/10 W-Den 11/17 L-@ Sea 12/2 W-Det 12/8 W-@ LAC 12/15 L-GB 12/23 L-Chi 12/29 Totals Playoffs W-@ NO 1/5/20 L-@ SF 1/11/20 Totals Game L-GB 9/13 L-@ Ind 9/20 L-Ten 9/27 W-@ Hou 10/4 L-Atl 10/18 W-@ GB 11/1	21 111 5.3 20 154 7.7 16 110 6.9 14 35 2.5 21 132 6.3 16 41 2.6 25 142 5.7 23 98 4.3 21 71 3.4 26 97 3.7 11 26 2.4 9 29 3.2 18 62 3.4 9 27 3.0 INACTIVE/INJUR INACTIVE/INJUR 28 94 3.4 9 18 2.0 37 112 3.0 2020 (Minnesota) No Yds Avg 12 50 4.2 14 63 4.5 22 181 8.2 27 130 4.8 INACTIVE/INJUR 30 163 5.4	22 2 75t 1 25 1 9 1 41 0 14 1 23 2 11 1 12 0 23 1 5 1 9 1 8 0 ED-Chest ED-Chest ED-Chest ED-Chest 22 2 6 0 22 2 Long TD 12 2 16 1 39t 1 15 2 10 1 RED-Groin 37 3	W-Ind 12/17 W-NYG 12/24 L-@ GB 1/1/23	17 14 9 11 264 1, 15 2023 No 13 4 8 5 6 3 2 2 4 2 1 9 7 1 0	95 5.6 64 4.6 27 3.0 37 3.4 173 4.4 60 4.0 (N.Y. Jets) Yds Avg 33 2.5 7 1.8 18 2.3 16 3.2 23 3.8 12 4.0 5 2.5 7 3.5 26 6.5 2 2.0 35 3.9 13 1.9 4 4.0 0 0.0 DID NOT PL RELEASED 214 3.2 Baltimore) Yds Avg	40 18 9 15 81t 11 Long 10 6 5 5 9 8 4 4 10 10 2 14 5 4 0 AY 1/3/24 Long	0 0 0 0 0 0 0 0 0 0 0 0 0 0 0 0 0 0 0
L-@ GB 9/15 W-Oak 9/22 L-@ Chi 9/29 W-@ NYG 10/6 W-Phi 10/13 W-@ Det 10/20 W-Was 10/24 L-@ KC 11/3 W-@ Dal 11/10 W-Den 11/17 L-@ Sea 12/2 W-Det 12/8 W-@ LAC 12/15 L-GB 12/23 L-Chi 12/29 Totals Playoffs W-@ NO 1/5/20 L-@ SF 1/11/20 Totals Game L-GB 9/13 L-@ Ind 9/20 L-Ten 9/27 W-@ Hou 10/4 L-@ Sea 10/11 L-Atl 10/18 W-@ GB 11/1 W-Det 11/8	21 111 5.3 20 154 7.7 16 110 6.9 14 35 2.5 21 132 6.3 16 41 2.6 25 142 5.7 23 98 4.3 21 71 3.4 26 97 3.7 11 26 2.4 9 29 3.2 18 62 3.4 9 27 3.0 INACTIVE/INJUR INACTIVE/INJUR 250 1,135 4.5 28 94 3.4 9 18 2.0 2020 (Minnesota) No Yds Avg 22 181 8.2 21 4 63 4.5 22 181 8.2 27 130 4.8 17 65 3.8 INACTIVE/INJUR 22 181 8.2 27 130 4.8 17 65 3.8 INACTIVE/INJUR 30 163 5.4 22 206 9.4	22 2 75t 1 25 1 9 1 41 0 14 1 23 2 11 1 12 0 23 1 5 1 9 1 8 0 ED-Chest ED-Chest ED-Chest ED-Chest 22 2 2 Long TD 12 2 16 1 39t 1 15 2 16 1 39t 1 15 2 16 1 39t 1 15 2 16 1 39t 1 15 2 16 1 39t 1 15 2 16 1 39t 1 15 2 16 1 39t 2	W-Ind 12/17	17 14 9 11 1264 1, 15 2023 No 13 4 8 5 6 3 2 2 4 2 1 9 7 1 0 67 2023 (No 8	95 5.6 64 4.6 27 3.0 37 3.4 173 4.4 60 4.0 (N.Y. Jets) Yds Avg 33 2.5 7 1.8 18 2.3 16 3.2 23 3.8 12 4.0 5 2.5 7 3.5 26 6.5 7 3.5 26 6.5 13 6.5 2 2.0 35 3.9 13 1.9 4 4.0 0 0.0 DID NOT PI RELEASED 214 3.2 Baltimore) Yds Avg 23 2.9	40 18 9 15 81t 11 Long 10 6 5 5 9 8 4 4 10 10 2 14 5 4 0 AY 1/3/24 14 Long 19	0 0 0 0 0 0 0 0 0 0 0 0 0 0 0 0 0 0 0
L-@ GB 9/15 W-Oak 9/22 L-@ Chi 9/29 W-@ NYG 10/6 W-Phi 10/13 W-@ Det 10/24 L-@ KC 11/3 W-@ Dal 11/10 W-Den 11/17 L-@ Sea 12/2 W-Det 12/8 W-@ LAC 12/15 L-GB 12/23 L-Chi 12/29 Totals Playoffs W-@ NO 1/5/20 L-@ SF 1/11/20 Totals Game L-GB 9/13 L-@ Ind 9/20 L-Ten 9/27 W-@ Hou 10/4 L-Atl 10/18 W-@ GB 11/1	21 111 5.3 20 154 7.7 16 110 6.9 14 35 2.5 21 132 6.3 16 41 2.6 25 142 5.7 23 98 4.3 21 71 3.4 26 97 3.7 11 26 2.4 9 29 3.2 18 62 3.4 9 27 3.0 INACTIVE/INJUR 250 1,135 4.5 28 94 3.4 9 18 2.0 37 112 3.0 2020 (Minnesota) No Yds Avg 	22 2 75t 1 25 1 9 1 41 0 14 1 23 2 11 1 12 0 23 1 5 1 9 1 8 0 ED-Chest ED-Chest ED-Chest ED-Chest 22 2 6 0 22 2 Long TD 12 2 16 1 39t 1 15 2 10 1 RED-Groin 37 3	W-Ind 12/17 W-NYG 12/24 L-@ GB 1/1/23	17 14 9 11 1264 1, 15 2023 No 13 4 8 5 6 3 2 2 4 2 1 9 7 1 0 67 2023 (No 8	95 5.6 64 4.6 27 3.0 37 3.4 173 4.4 60 4.0 (N.Y. Jets) Yds Avg 33 2.5 7 1.8 18 2.3 16 3.2 23 3.8 12 4.0 5 2.5 7 3.5 26 6.5 2 2.0 35 3.9 13 1.9 4 4.0 0 0.0 DID NOT PL RELEASED 214 3.2 Baltimore) Yds Avg	40 18 9 15 81t 11 Long 10 6 5 5 9 8 4 4 10 10 2 14 5 4 0 AY 1/3/24 14 Long 19	0 0 0 0 0 0 0 0 0 0 0 0 0 0 0 0 0 0 0



PRO: The Dallas Cowboys signed Jalen Dalton to their practice squad midway through the 2024 season. Dalton, originally signed as an undrafted free agent with Chicago in 2019, comes to Dallas to help provide a cog in the middle of the defensive line. Dalton has played in seven NFL games - all coming in 2022 with the Falcons - and has battled injuries throughout his pro career, which has limited his playing time. He has tallied 13 tackles, and a tackle for loss in his career.

TRANSACTION SUMMARY:

10/16/24: Signed to Dallas' practice squad.

Released, claimed off waivers by Carolina (6/8) and released (6/13).

6/7/23: 10/18/22: 5/3/22: Signed to Atlanta's practice squad and activated (11/5) Released, signed with Atlanta (6/16) and released (8/30).

8/24/21: 8/30/20: 1/6/20: Placed on Reserve/Injured with a triceps injury.

Placed on Reserve/Injured with an undisclosed injury.

Signed a Futures contract with New Orleans. 8/31/19: Released by Chicago and signed to New Orleans' practice squad (12/18).

5/5/19: Signed with Chicago as an undrafted free agent.

2024 (Dallas):

 Signed to Dallas' practice squad in October after being out of football in 2023 **2023** (Atlanta/Carolina):

 Released by Atlanta prior to training camp, claimed off waivers by Carolina, released a week later and spent the season out of football. 2022 (New Orleans/Atlanta):

· Released by New Orleans during the offseason, signed with Atlanta and went to training camp with the Falcons before being released prior to the regular season.
Signed to the Falcons practice squad and was elevated for two games before signing to the active roster for the remained of the year to

appear in a total of seven games and register 13 tackles with a tackle for loss.

Made his NFL debut against Carolina (10/30), tallying a tackle in the overtime victory.

• Registered a career-best three tackles and a tackle for loss on Christmas Eve at Baltimore (12/24).

Spent the season on Reserve/Injured with a triceps injury.

 2020 (New Orleans):

2020 (New Orleans):

Signed a Futures contract with New Orleans but spent the season on Reserve/Injured with an undisclosed injury.

2019 (Chicago/New Orleans):

Signed with Chicago as an undrafted free agent, released at the end of training camp and joined the New Orleans practice squad near the end of the year.

COLLEGE:

· Played in 38 games with five starts over four seasons at North Carolina and recorded 93 tackles, 15 tackles for loss, 6.5 sacks seven pass breakups, one forced fumble and a fumble recovery.

Appeared in seven games along the defensive line as a senior in 2018, posting 23 tackles, 3.5 sacks, 4.5 tackles for loss, a pressure, a forced fumble and a pass breakup.

Appeared in nine games and made three starts in his 2017 junior season, registering 28 tackles, 3.0 sacks and ranked second on the team with eight tackles for loss. Added three pass breakups and three pressures.

Played in all 13 games and made two starts in 2016, finishing with 27 tackles, 1.5 tackles for loss, a blocked kick, a pass breakup, a fumble recovery and a pressure.

Appeared in nine games as a true freshman in 2015 and tallied 15 tackles, two quarterback hurries, a tackle for loss and two pass breakups.

PERSONAL:

- Attended West Forsyth High School in Winston-Salem, N.C., where he earned first-team all-state honors by the Associated Press and was the top-ranked player in North Carolina by Rivals.com.
- Selected to play in the Shrine Bowl of the Carolinas and the Under Armour All-America Game.

Majored in sociology at North Carolina.

					DALT	ON	'S NI	FL T	OTA	LS								
				DEFENS		0.0				INT	ERCEP	TIONS	6		FUI	MBLES I	REC	
Year Team GP-GS	ST	AT	TT	Sks- Yds	Tkl/ Ls	QB Prs	PBU	FF	No	Yds	Avg	Lg	TD	No	Yds	Avg	Lg	TD
2019 New Orleans 0-0				PRACTICE S							CTICE S					ACTICE		
2020 New Orleans 0-0 2021 New Orleans 0-0			D	RESERVE/II ESERVE/INJ					DE		ERVE/IN					SERVE/I RVE/INJU		
2022 Atlanta	8	5 –	40	0.0(0)	1(-1)	nceps	·	Λ) 	OERVE	/INJURE 0.0	יוור-עב ח	eps n	١	KESER	0.0	νκ⊑υ-1 Ω	nceps
2023	0	5 –	13	OUT OF FO	otàaíl	·	U	U	0	OUT	OF FOO	TBALL		0		T OF FC		
2024 Dallas 0-0				PRACTICE :	SQUAD					PRAC	TICE SO	QUAD			PR	ACTICE	SQUAD)
Totals 7-0	8	5 -	13	0.0(0)	1(-1)	0	0	0	0	0	0.0	0	0	0	0	0.0	0	0



PRO: Midway through training camp in 2024, the Dallas Cowboys claimed cornerback Kemon Hall off waivers from San Francisco. Hall has played for five NFL teams since he entered the league in 2019. Playing primarily on special teams, Hall has recorded seven special teams stops, a fumble recovery and one defensive tackle. The most productive year of his career came in 2022 with the LA Chargers, when he played in 16 games and finished with six special teams tackles. Hall provides depth to a talented cornerback group in 2024 and looks to make an impact on special teams while competing for a roster spot throughout the remainder of camp.

TRANSACTION SUMMARY:

7/27/24: 2/13/24: 11/28/23: 3/22/23 Waived and claimed off waivers by Dallas (7/28). Signed a Futures contract with San Francisco.

Signed to San Francisco's practice squad.

Signed a one-year contract with the LA Chargers and released (8/23).

Released and signed to the LA Chargers practice squad (8/31). Waived and signed to the LA Chargers active roster (9/7).

8/30/22: 9/3/21: 1/4/21: Signed a Futures contract with Dallas, waived (5/5) and claimed off waivers by the LA Chargers (5/6). 9/6/20: 1/12/20: 9/1/19: Signed to New Orleans' practice squad, waived (9/19) and signed to Dallas' practice squad (12/23). Signed a Futures contract with Minnesota, waived (8/3), signed with New Orleans (8/25) and waived (9/5). Signed to the LA Chargers practice squad (4/20) and signed to Minnesota's practice squad (12/31).

5/10/19: Signed with the LA Chargers as an undrafted free agent and waived (8/31). 2023 (LA Chargers/San Francisco):

 Went to training camp with the LA Chargers before being released in the middle of camp. Signed to San Francisco's practice squad midway through the season but saw no game action.

2022 (LA Chargers):

Started the season on the Chargers practice squad before signing to the active roster in Week 14.

Appeared in two games, posting one special teams tackle, before going on Reserve/Injured (hamstring).

2021 (LA Chargers):

Played in 16 games, mainly on special teams, and finished with one tackle on defense along with six special teams tackles and a fumble

Recorded a career-best two special teams stops against Las Vegas (10/4) and Cleveland (10/10).

Against Denver (1/2/22), recovered a muffed punt that led to a Chargers touchdown on the ensuing offensive drive.

2020 (Minnesota/New Orleans/Dallas):

- Started training camp with the Minnesota Vikings before his release at the start of camp. Spent the rest of the season on the practice squads in New Orleans and Dallas.
 - 2019 (LA Chargers/Minnesota):

· Signed with the LA Chargers as an undrafted free agent and spent the season on the practice squads for the Chargers and Vikings. COLLEGE:

- After starting his career at Itawamba Community College in Fulton, Miss., played two seasons at North Texas (2017-18) where he finished with 120 tackles, two tackles for loss, six interceptions, 28 pass breakups and a forced fumble.
- As a senior, earned first-team All-Conference USA and tallied 48 tackles, five interceptions, two of which he brought back for touchdowns, and 14 pass breakups in 11 starts for the Mean Green.
- In 2017 as a junior, finished with 72 tackles, one for loss, an interception, a team-high eight pass breakups and a forced fumble while starting all 14 games.
- As a sophomore at Itawamba Community College, played nine games with two interceptions and 45 tackles.

PERSONAL:

- · Four-year letterman at Calhoun City, Miss. High School, where he played cornerback, wide receiver and punter.
- Earned a degree in integrated studies from North Texas.

						НА	LL'S	NFL	_ TO	TAL	S								
					DEFENS Sks-	SE Tkl/				INT	ERCEP	TIONS	3		FU	MBLES	REC		
Year Team	GP-GS	ST	AT	TT	Yds	Ls	QB Prs	PBU	FF	No	Yds	Avg	Lg	TD	No	Yds	Avg	Lg	TD
2021 LA Chargers	16-0	1	0 -	1	0.0(0)	0(0)	0	0	0	0	0	0.0	Õ	0	0	0	0.0	0	0
2022 LA Chargers	2-0	0	0 -	0	0.0(0)	0(0)	0	0	0	0	0	0.0	0	0	0	0	0.0	0	0
Totals	18-0	1	0 -	1	0.0(0)	0(0)	0	0	0	0	0	0.0	0	0	0	0	0.0	0	0

ADDITIONAL STATISTICS

Special Teams Tackles – 2021 (1-0-1), 2022 (6-0-6). **Totals: 7-0-7**.



PRO: The Dallas Cowboys added versatile linebacker Darius Harris to their defensive core midway through training camp in 2024, bringing in a player with multiplicity and a Super Bowl pedigree. Harris signed with Kansas City as an undrafted free agent in 2019 and played in 33 career games with six starts for the Chiefs since entering the league. He has compiled 55 tackles, two tackles for loss, 1.5 sacks, two pass breakups and two fumble recoveries in his career, adding three special teams tackles.



TRANSACTION SUMMARY:

Signed with Dallas.

8/6/24: 10/31/23: 8/1/23: 2/2/22: Signed to Kansas City's active roster, released (12/16) and signed to Kansas City's practice squad (12/19).

Signed with Las Vegas, released (8/16) and signed to Las Vegas' practice squad (10/24).

Re-signed with Kansas City.

10/9/21: 9/30/20: Released and signed to Kansas City's practice squad (10/12).

Signed to Kansas City's active roster.

Reinstated, released (9/5) and signed to Kansas City's practice squad (9/6). 3/20:

Signed with Kansas City as an undrafted free agent and placed on Reserve/Did Not Report (8/31). 2023 (Las Vegas/Kansas City): ′4/19:

Signed with Las Vegas during training camp, released and then signed to Las Vegas' practice squad. Signed to Kansas City's active roster midway through the season and played in five games for the Chiefs, but did not record any stats.

2022 (Kansas City):

- Played in all 17 games with four starts, recording career-bests across the board with 41 tackles, two tackles for loss, 1.5 sacks, a fumble recovery and two special teams tackles.
- Started at Indianapolis (9/25) his first of four-consecutive starts and set a career high with 13 tackles and a tackle for loss.
- Started again against Las Vegas (10/10), registering 10 tackles and his first career sack.
- Had six tackles, a tackle for loss, a fumble recovery and a pass breakup against Buffalo (10/16).
- Tallied three special teams tackles in the postseason, including a special teams stop at Philadelphia (12/12/23) in Super Bowl LVII.

 2021 (Kansas City):
- Saw action in seven games while fluctuating between the Chiefs practice squad and active roster, recording a special teams tackle.
 2020 (Kansas City):
- Played in four games, starting two, and finished with 14 tackles, a fumble recovery and a pass breakup. Made his NFL debut at Miami (12/13), but did not record any stats.
- Started his first career game against Átlanta (12/27), finishing with four tackles and a fumble recovery, then recorded his first double-digit tackle game in the regular season finale against the LA Chargers (1/3/1), tallying 10 takedowns.
- Played in all three postseason games but did not record any stats.

2019 (Kansas City):

Signed with Kansas City as an undrafted free agent and was placed on the Reserve/Did Not Report list following training camp, causing him to miss the entire season.

COLLEGE:

- Appeared in 53 games with 31 starts at Middle Tennessee State, recording 278 tackles, 11.5 sacks, 13 passes defensed, four forced fumbles, three fumble recoveries and one interception.
- Earned first-team All-C-USA honors as a senior in 2018, ranking second on the team with a career-best 96 tackles, including 11 tackles for loss, 5.0 sacks, five quarterback pressures and four pass breakups
- Played in all 13 games and had 10 starts to finish with 64 tackles fifth on the team and added 7.5 tackles for loss, 4.5 sacks, six breakups, a hurry and fumble return for a touchdown in 2017 as a junior.
- Appeared in all 13 games in 2016 and had seven starts, registering 74 tackles, eight tackles for loss and two fumble recoveries. Named to Conference USA All-Freshman team in 2015, tallying 44 tackles and an interception after redshirting in 2014.

PERSONAL:

Played quarterback and defensive back for Horn Lake, Miss., High School.

					HAF	RRIS	'NF	L TC	TAL	S								
				DEFENS Sks-	SE Tkl/	QB				INT	ERCEP	TIONS	1		FUI	MBLES I	REC	
Year Team GP-GS	ST	ΑT	TT	Yds	Ls	Prs	PBU	FF	No	Yds	Avg	Lg	TD	No	Yds	Avg	Lg	TD
2019 Kansas City0-0				RESERVE/	DNR					RESE	RVE/DN	IR T			RE	SERVE/	DNR	
2020 Kansas City 4-2	11	3 –	14	0.0(0)	0(0)	0	1	0	0	0	0.0	0	0	1	0	0.0	0	0
2021 Kansas City7-0	0	0 –	0	0.0(0)	0(0)	0	0	0	0	0	0.0	0	0	0	0	0.0	0	0
2022 Kansas City 17-4	23	18 –	41	1.5(-18)	2(-4)	2	1	0	0	0	0.0	0	0	1	0	0.0	0	0
2023 Kansas City 5-0	0	0 –	0	0.0(0)	0(0)	0	0	0	0	0	0.0	0	0	0	0	0.0	0	0
Totals33-6	34	21 –	55	1.5(-18)	2(-4)	2	2	0	0	0	0.0	0	0	2	0	0.0	0	0
Playoffs																		
2020 Kansas City3-0	0	0 -	0	0.0(0)	0(0)	0	0	0	0	0	0.0	0	0	0	0	0.0	0	0
2022 Kansas City3-0	1	1 –	2	0.0(0)	0(0) 0(0)	0	0	0	0	0	0.0	0	0	0	0	0.0	0	0
2023 Kansas City 1-0	0	0 -	0	0.0(0)	0(0)	0	0	0	0	0	0.0	0	0	0	0	0.0	0	0
Totals7-0	1	1 -	2	0.0(0)	0(0)	0	0	0	0	0	0.0	0	0	0	0	0.0	0	0

ADDITIONAL STATISTICS

Special Teams Tackles - 2021 (1-0-1); 2022 (0-2-2). Totals: 1-2-3.

Playoffs - 2023 (3-0-3)



PRO: The Dallas Cowboys signed wide receiver Kelvin Harmon at the beginning of 2024 training camp. Harmon was originally drafted in the sixth round (206th overall) by Washington in the 2019 NFL Draft. After a productive rookie season where he appeared in 16 games and played valuable snaps on both offense and special teams, Harmon suffered an ACL tear prior to the 2020 season and was placed on the Reserve/Non-Football Injury list for the rest of the year. His last NFL action was in 2022 training camp with Washington, and he joins Dallas in 2024 with a chance to compete for a roster spot in a talented wide receivers room.

TRANSACTION SUMMARY:

/28/24: /10/22: Signed with Dallas as a free agent.

Signed a Futures contract with Washington and waived (8/23).

9/29/21: 2/10/21: Signed to Washington's practice squad, waived (10/19) and re-signed to Washington's practice squad (10/20).

Reinstated from Reserve/NFI and waived (8/15).

9/5/20: Placed on Reserve/NFI (knee)

4/27/19: Drafted in the sixth round (206th overall) by Washington.

2022 (Washington):

Signed a Futures contract with Washington and was waived during the second cutdown date at training camp.

2021 (Washington):

Began training camp with Washington before being released at the first cutdown date. Spent the rest of the season on Washington's practice squad.

2020 (Washington):

Suffered a torn ACL injury while training in June and was placed on Reserve/Non-Football Injury at the start of training camp, where he remained for the season.

2019 (Washington):

- As a rookie, appeared in 16 games and tallied 30 receptions for 365 yards while also contributing on special teams.
- Made his NFL debut at Philadelphia (9/8), catching two passes for 31 yards.
- Had a career day against the N.Y. Jets (11/17), posting 53 receiving yards on a career-best five catches.
- Tallied a career-high 86 receiving yards on seven catches against the N.Y. Giants (12/22).

 COLLEGE:

- Played three seasons at NC State (2016-18), where he appeared in 38 games and totaled 177 receptions for 2,665 yards and 16 touchdowns
- Posted back-to-back seasons (2017-18) with 1,000 receiving yards.
- As a junior in 2018, recorded 81 receptions for 1,186 yards and seven touchdowns, earning first-team All-ACC honors and was named a Biletnikoff Award candidate.
- In 2017 as a sophomore, once again named a Biletnikoff Award candidate after amassing 1,017 receiving yards on 69 receptions with four touchdowns in 13 games played. Became the first NC State receiver to eclipse 1,000 receiving yards since 2003.
- As a true freshman, led the team in touchdown receptions (five) and was named to the Athlon Sports All-ACC Freshman squad.

PERSONAL:

- Attended Palmyra, N.J., High School, where he played both wide receiver and safety. In his career, collected 2,764 receiving yards on 165 receptions with 36 touchdowns.
- During his senior year, led the state of New Jersey with 1,111 receiving yards on 66 receptions and 14 touchdowns. Also tallied 38 tackles, 2.0 sacks and an interception at safety.
- Majored in parks, recreation and tourism management at NC State.
- Originally born in Liberia, came to the United States when he was four years old.

				HARN	MON'S NE	L TOTA	LS				
		1					1		DUCUINO		
				RECEIVI	NG				RUSHING		
Year Team	GP-GS	No	Yds	Avg	Long	TD	No	Yds	Avg	Long	TD
2019 Washington	16-8	30	365	12.2	30	0	0	0	0.0	Õ	0
2020 Washington	0-0		F	RESERVE/NFI	-Knee			RESE	RVE/NFI-Knee		
2021 Washington	0-0		F	PRACTICE SQ	UAD			PRAC	TICE SQUAD		
Totale	16-8	30	365	12.2	30	n	Λ	n	0.0	Λ	0



PRO: After a slew of injuries to the defensive front, the Dallas Cowboys signed KJ Henry off the Cincinnati Bengals practice squad prior to Week 5 of the 2024 season. Henry, originally a fifth round draft pick (137th overall) by Washington in 2023, comes to Dallas to help provide pass rush depth in the short term absence of key defensive line contributors, but also is a young and intriguing talent to build around for future years. Henry has played in 12 NFL games and started three in just over one year as a professional, tallying 19 tackles, 1.5 sacks, two pressures, two pass deflections and four tackles for loss

TRANSACTION SUMMARY:

Signed with Dallas.

Released by Cincinnati and signed to Cincinnati's practice squad (9/20).

10/1/24: 9/17/24: 8/27/24: 4/29/23: Released by Ciricinnati and signed to Ciricinnati 3 practice square (8.25).

Released and claimed off waivers by Cincinnati (8/28).

Drafted in the fifth round (137th overall) by Washington.

2024 (Washington/Cincinnati):

- · Went to training camp with Washington but was released at the end and claimed off waivers by Cincinnati. Appeared in two games with the Bengals before being released and signing with Cincinnati's practice squad.
- Made his Bengals debut in the season opener against New England (9/8), but did not record any stats.

Played in the game at Kansas City (9/15), seeing snaps on defense and specials teams.

2023 (Washington):

- Played in 10 games with three starts, recording 19 tackles, 1.5 sacks, two pressures, two pass deflections and four tackles for loss.
- Made his NFL debut in the season opener against Arizona (9/10), seeing time on defense and special teams, but did not record any stats.
- Was a healthy inactive from Weeks two through eight, then saw time at New England (11/5) in Week nine.
- Recorded his first career stats and became the third rookie in NFL history to record at least 1.5 sacks, two quarterback hits, one tackle for loss and two passes defended in a single game against the N.Y. Giants (11/19). Started his first NFL game against Miami (12/3), recording two tackles and a tackle for loss.
- Made a career-best five tackles and a tackle for loss in his second career start at the LA Rams (12/17).
- Started his third game of the year in the regular season finale against Dallas (1/7/24), registering a tackle. **COLLEGE:**

- · Played five seasons at Clemson, appearing in 58 games most all-time for a Clemson defensive lineman with 24 starts and recorded 147 tackles, 28 tackles for loss, 13.5 sacks, 11 pass deflections and four fumble recoveries from 2018-22. Won a national championship with the team in his first collegiate season.
- Voted a team captain by his teammates as a senior in 2022 and earned first-team All-ACC honors from the Associated Press after
- starting all 14 games and collecting 59 tackles, nine tackles for loss, 3.5 sacks, six passes defended and a team-best 24 pressures. Credited with 28 tackles, 4.5 sacks, a forced fumble and a fumble recovery over 13 games with four starts in 2021, also earning an All-ACC Academic Team selection.
- Started six-of-12 games played in 2020, tallying 29 tackles, six tackles for loss, 3.5 sacks, two pass breakups and a fumble recovery. Played in 15 games in 2019 and made 22 tackles to go along with five tackles for loss, 2.0 sacks and a three pass deflections.
- Redshirted his freshman season in 2018 after appearing in four games and was credited with nine tackles, two tackles for loss and a fumble recovery in those four contests.

PERSONAL:

- · Attended West Forsyth High School in Winston-Salem, N.C., where he starred in football and basketball.
- Named as co-recipient of the 2022 Tim Bourret Award, given annually to the player who best represents himself, his teammates and Clemson University in the media.
- Earned his degree in sports communication in only three years and added a master's degree in athletic leadership from Clemson.

						HEN	RY'	S NF	L TO	DTAL	.S								
					DEFEN Sks-	SE Tkl/	QB				INT	ERCEP	TIONS	6		FU	MBLES	REC	
Year Team	GP-GS	ST	AT	TT	Yds	Ls	Prs	PBU	FF	No	Yds	Avg	Lg	TD	No	Yds	Avg	Lg	TD
2023 Washington	10-3	14	5 –	19	1.5(-5)	4(-16)	2	2	0	0	0	0.0	Õ	0	0	0	0.0	0	0
2024 Cincinnati	2-0	0	0 -	0	0.0(0)	(0)0	0	0	0	0	0	0.0	0	0	0	0	0.0	0	0
Totals	12-3	14	5 –	19	1.5(-5)	4(-16)	2	2	0	0	0	0.0	0	0	0	0	0.0	0	0



PRO: The Dallas Cowboys were looking to strengthen the defensive line when they signed 15-year NFL veteran Linval Joseph at the conclusion of training camp. Joseph, a former 2010 NFL Draft second round pick (46th overall), joins the Cowboys after spending the 2023 season with Buffalo where he appeared in seven games, notching seven tackles, 1.0 sacks, one quarterback pressure and one tackle for loss. Throughout his time in the NFL, Joseph has played for five different teams where he collected a Super Bowl title (XLVI) as well as two Pro Bowl selections. He has played in 186 games with 170 starts to accumulate 816 tackles, 26.5 sacks, six passes defended, 181 quarterback pressures, 57 tackles for loss, eight forced fumbles and six fumble recoveries.

TRANSACTION SUMMARY:

Signed with Dallas.

11/2/23: 11/16/22: Signed a one-year contract with Buffalo. Signed a one-year deal with Philadelphia.

3/13/20: Released by Minnesota and signed a two year contract with the LA Chargers (3/18).

8/5/17: 3/12/14: Signed a four-year extension with Minnesota. Signed a five-year contract with Minnesota.

Drafted by the New York Giants in the second round (46th overall). 2024 (Dallas): /31/10:

 Signed with the Cowboys at the conclusion of training camp 2023 (Buffalo):

Signed a one year deal with Buffalo in Week 9 of the regular season where he appeared in seven games, notching 12 tackles, 1.0 sacks, one quarterback pressure and a tackle for loss.

Appeared in his first game a Bill at Cincinnati (11/5), three days after signing to the roster, and registered two tackles.

Posted three tackles and a quarterback pressure at LA Chargers (12/23). **2022 (Philadelphia):**

Signed a one year deal with Philadelphia in Week 11 of the regular season.

Started in all eight of the final games as an Eagle where he tallied 20 tackles, 0.5 sacks and one quarterback pressure.

Appeared in his first game four days after joining Philadelphia, where he registered four tackles, 0.5 sack and a quarterback pressure at Indiana (11/20).

Posted five tackles, a season high, at Dallas (12/24).

2021 (LA Chargers):

Accumulated 12 starts in 14 games in his final season in Los Angeles where he tallied 57 tackles, 1.0 sacks, two quarterback pressures and three tackles for loss.

Registered eight tackles, his second-highest of the season, at Kansas City (9/26).

Tallied four tackles, 1.0 sacks for ten yards, a quarterback pressure and one tackle for loss at Baltimore (10/17).

Recorded a season-high nine tackles at Philadelphia (11/7

- 2020 (LA Chargers):
 Quickly became a defensive leader and force in the interior of the Bolts' defensive front where he started all 16 games to total 62 tackles (his most since 2017), two quarterback pressures and three tackles for loss.
- Led all Chargers defensive linemen with his 62 tackles to help bolster the Bolts' defense to finish top-10 in total defense.

Recorded five tackles while knocking down Tom Brady for his first QB hit of the season at Tampa Bay (10/4).

Played in his 150th career game where he recorded four tackles at Miami (11/15).
Tallied a season-high seven tackles against New England (12/6) and matching that mark three weeks later against Denver (12/27).

2019 (Minnesota):

Registered 44 tackles, 3.0 sacks, six tackles for loss and a forced fumble in the 13 games he played in his final season as a Viking. Posted four tackles, two tackles for loss, and an eight yard sack against Atlanta (9/8).

Recorded his second sack in as many weeks while finishing with six tackles and two tackles for loss at Green Bay (9/15). Tallied three tackles and his third sack of the season against Washington (10/24).

2018 (Minnesota):

Started all 15 games that he appeared in to finish the season with 77 tackles, five tackles for loss, 1.0 sacks, one forced fumble, one fumble recovery and a touchdown.

Recorded seven tackles and a crucial forced fumble on a goal-line stand against San Francisco (9/9).

Scored his first career touchdown when he recovered a Carson Wentz fumble and returned it for 64 yards to score against Philadelphia (10/7) while also registering five tackles, his first sack of the season and a quarterback pressure. Joseph's touchdown was the third-longest fumble recovery touchdown by a defensive line in Vikings history

In his 125th career game, led the team with 10 tackles at Seattle (12/10) which topped a season high set the week before.

2017 (Minnesota):

Set a career high with 58 solo tackles while starting all 16 games for the number one ranked scoring and yardage defense in the NFL while also earning his second Pro Bowl nod.

Posted three tackles and two quarterback pressures against Tampa (9/24) in his 100th career game.

Led the team with 11 tackles and notched his first sack of the season along with a quarterback pressure against Detroit (10/1).

Started his 100th career NFL game while posting four tackles against the LA Rams (11/19)

- Tallied a team high 10 tackles and 1.0 sacks, a tackle for loss and two quarterback pressures at Carolina (12/10).
- Led the defensive line with nine tackles, four quarterback pressures and one tackle for loss against New Orleans in the Divisional Round Playoff win (1/14/18).

2016 (Minnesota):

- Earned his first career Pro Bowl bid and became the first Vikings defensive tackle to record 100 tackles in a season since Henry Thomas (100) in 1991.
- Accumulated 100 tackles, seven tackles for loss, 4.0 sacks, 36 quarterback pressures and three forced fumbles for the NFL's thirdranked defense (314.9 yards-per-game).
- Notched eight tackles, 1.0 sack, a career-high tying three tackles for loss and five quarterback pressures against Green Bay (9/18).

Linval Joseph, cont.

- Registered five tackles, one quarterback pressure and a blocked field goal at Jacksonville (12/11).
- Totaled a career-high 15 tackles against Indianapolis (12/18).
- Recorded seven tackles, one tackle for loss, 1.0 sacks, two quarterback pressures and one forced fumble that was returned 20 yards for a touchdown by teammate, Everson Griffen against Chicago (1/1/17). **2015 (Minnesota):**

- Played a big role a Minnesota defense ranked fifth amongst NFL scoring defenses that allowed 18.9 points per-game and ranked 13th in total defense.
- Notched 12 starts in 12 games to tally 71 tackles, 0.5 sack, two passes defended, eight tackles for loss, 26 quarterback pressures and one forced fumble.
- Named NFC Defensive Player of the Week for his performance against St. Louis (11/8) for the first time in his career.
- Collected a pair of nine tackle games at Oakland (11/15) and against Green Bay (11/22). **2014 (Minnesota):**

- Started all 16 games in his first season as a Viking where he finished second along the defensive line with 73 tackles while also tallying 3.0 sacks, one pass breakup, seven tackles for loss and 27 quarterback pressures. In his Vikings debut against St. Louis (9/7), he posted sic tackles, 1.0 sacks and four quarterback pressures.
- Helped Minnesota's defense become the most improved in 2014, allowing 7.1 fewer offensive points per game than in 2013.

2013 (NY Giants):

- Started 15 games in his final season as a Giant where he tallied 75 tackles, 3.0 sacks, one forced fumble and a fumble recovery.
- Notched a career-high 10 tackles at Carolina (9/22).
- Posted seven tackles and 1.0 sacks against Seattle (12/15

2012 (NY Giants):

- Started all 16 games to finish fifth on the team with 72 tackles as well as gaining 4.0 sacks, one forced fumble and two fumble recover-
- Posted a career best 2.0 sacks at Dallas (10/28).

2011 (NY Giants):

- Transitioned into a starting role in season two, clocking 15 starts across 16 games to accumulate 49 tackles, 2.0 sacks and thre pass breakups.
- Claimed first career seack against Miami (10/30).
- Notched a career high nine tackles against Green Bay (12/4).
- Opened all four playoff games in route to the Super Bowl XLVI title where he tallied three tackles in each of the first three contests.

2010 (NY Giants):

- Saw action in six games as a rookie, making his NFL debut against Chicago (10/3).
- Had a season-best five stops at Green Bay (12/26).

COLLEGE:

- Started 27 of his 41 career games at ECU, opening nine at nose tackles and 18 at defensive end.
- Earned First-Team All-Conference USA as a senior and Honorable Mention All-Conference USA as a junior.

PERSONAL:

- Twice named Class AAA All-State and lettered four times in football.
- Earned state title in weightlifting as a junior.
- Competed in shot put and discus as a team advanced to state meet.
- Holds the school record in the shot put and discus.
- Born in the U.S. Virgin Islands and moved with his family to Florida when he was 10 years old.
- He has two daughters, Elani and Lilah.

JOSEPH'S NFL TOTALS

	DEFENSI Sks-	E Tkl/ QB		INTERCE	PTIONS	FU	IMBLES REC
Year Team GP-GS	ST AT TT Yds	Ls Prs PBU FF	No	Yds Avg	Lg TD	No Yds	Avg Lg TD
2010 NY Giants 6-0	8 3 - 11 0.0(0)	1() 0 0 0	0	0 0.0	0 0	0 0	0.0 0 0
2011 NY Giants 16-15	34 15 - 49 2.0(15.0)	4() 5 4 0	Ŏ	0 0.0	Ŏ Ŏ	0 0	0.0 0 0
2012 NY Giants 16-16	39 33 - 72 4.0(17.0)	5() 7 0 1	Ŏ	0 0.0	Ŏ Ŏ	2 16	8.0 16 0
2013 NY Giants 15-15	51 24 - 75 3.0(26.0)	8() 8 0 1	Ŏ	0.0	Ŏ Ŏ	1 0	0.0 0 0
2014 Minnesota 16-16	44 29 - 73 3.0(23.0)	5() 27 1 0	Ŏ	0 0.0	Ŏ Ŏ	0 0	0.0 0 0
2015 Minnesota 12-12	43 28 - 71 0.5(4.0)	7() 26 1 1	Ŏ	0 0.0	0 0	0 0	0.0 0 0
2016 Minnesota 16-16	48 52 – 100 4.0(21.5)	5() 36 0 3	Ŏ	0 0.0	0 0	0 0	0.0 0 0
2017 Minnesota 16-16	58 35 - 93 3.5(23.5)	5() 38 0 0	Ŏ	0 0.0	0 0	1 0	0.0 0 0
2018 Minnesota 15-15	47 30 - 77 1.0(15.0)	4() 22 0 1	Ŏ	0 0.0	0 0	1 64	64.0 64 0
2019 Minnesota 13-13	26 18 – 44 3.0(23.0)	6() 6 0 1	0	0.0	0 0	0 0	0.0 0 0
2020 LA Chargers 16-16	33 29 - 62 0.0(0)	3() 2 0 0	0	0.0	0 0	0 0	0.0 0 0
2021 LA Chargers 14-12	30 27 - 57 1.0(10.0)	3() 2 0 0	0	0.0	0 0	0 0	0.0 0 0
2022 Philadelphia 8-8	8 12 – 20 0. 5 (3.0)	0(0) 1 0 0	0	0.0	0 0	0 0	0.0 0 0
2023 Buffalo 7-0	7 5 – 12 1.0(3.0)	1() 1 0 0	0	0.0	0 0	0 0	0.0 0 0
Totals 186-170	476 340 - 816 26.5(-184.0)	57() 181 6 8	0	0 0.0	0 0	5 80	16.0 64 0
	,						
Playoffs							
2011 NY Giants 4-4	5 5 – 10 0.0(0)	0(0) 2 1 0	0	0.0	0 0	0 0	0.0 0 0
2015 Minnesota 1-1	2 1 - 3 0.0(0)	0(0) 0 0 0 2(3) 1 0 0	0	0.0	0 0	0 0	0.0 0 0
2017 Minnesota2-2	6 3 – 9 0.0(0)	2(3) 1 0 0	0	0.0	0 0	0 0	0.0 0 0
2019 Minnesota2-2	5 5 – 10 0.0(0)	0(0) 0 0 0	0	0.0	0 0	0 0	0.0 0 0
2022 Philadelphia3-3	0 1 - 1 0.0(0)	0(0) 0 0 0	0	0.0	0 0	1 0	0.0 0 0
2023 Buffalo 2-0	0 3 - 3 0.0(0)	0(0) 0 0 0	0	0.0	0 0	0 0	0.0 0 0
Totals14-12	18 18 – 36 0.0(0)	2(3) 3 1 0	0	0.0	0 0	1 0	0.0 0 0



PRO: The Dallas Cowboys signed Carl Lawson toward the end of training camp, adding a veteran pass rusher who has 119 tackles and 27.0 career sacks. Lawson burst onto the scene as a rookie after the Cincinnati Bengals selected him in the fourth round (116th overall) of the 2017 NFL Draft. While playing under then Bengals Defensive Coordinator Paul Guenther, Lawson led all NFL rookies with 8.5 sacks. After four total years at Cincinnati, Lawson signed a three-year contract with the N.Y. Jets as an unrestricted free agent, where injuries limited playing time in two of the three seasons he resided in New York. In every season in which Lawson has played at least eight games, he has recorded 5.0-or-more sacks, and he will add talent and experience to a young Cowboys edge group in 2024.

TRANSACTION SUMMARY:

Signed with Dallas.

8/19/21: 3/17/21: Placed on Reserve/Injured with an Achilles' tendon injury. Signed a three-year contract with the N.Y. Jets through 2023.

11/5/18:

Placed on Reserve/Injured with a knee injury.

Drafted in the fourth round (116th overall) by Cincinnati.

2023 (N.Y. Jets): 5/7/17:

- After missing most of the preseason and training camp due to a back injury, played in six games and was inactive for the other 11 con-
- Tallied five tackles in his final season with the N.Y. Jets.

2022 (N.Y. Jets):

- Started all 17 games as part of a defense that finished fourth in total defense (311.1 yards-per-game) and part of a pass rush that produced a 30.6% pressure rate, seventh in the NFL.
- Finished second on the team with 51 quarterback pressures, along with 33 tackles, 7.0 sacks, a single-season career-high nine tackles for loss, one forced fumble and a fumble recovery.
- Recorded a sack in back-to-back games at Pittsburgh (10/2) and against Miami (10/9).
- Had a career-high seven quarterback hits against Miami (10/9).
- Notched a season-high four tackles, a sack and two tackles for loss at Seattle (1/1/23). **2021 (N.Y. Jets):**

Missed the season after being placed on Reserve/Injured during training camp with an Achilles' injury.
 2020 (Cincinnati):

- Appeared in all 16 games, with 11 starts, and registered a career-best 36 tackles and two forced fumbles to go with 5.5 sacks and 32 quarterback hits, the second-most in the league.
- In the season-opener against the LA Chargers (9/13), finished with four tackles and a sack.
- Recorded his only multi-sack game of the season with 2.0 sacks, eight tackles and a forced fumble at Philadelphia (9/27). Against Pittsburgh (12/21), tallied two tackles, a sack and tied a season-high six quarterback hits.

2019 (Cincinnati):

- Played in 12 games with two starts and registered 23 tackles, 5.0 sacks and 22 quarterback hits. Appeared in the first two games of the season but missed Weeks 3-4 due to a hamstring injury.
- Made his first start of the season at Baltimore (10/13) where he accumulated three tackles and a sack.
- Tallied a season-high five tackles, a sack and two quarterback hits at Cleveland (12/8).
- Had 2.0 sacks with four quarterback hits against Cleveland (12/29) **2018 (Cincinnati):**

Limited to seven games before being placed on Reserve/Injured due to a torn ACL in Week 8. In those seven games, had six tackles, a sack and eight quarterback hits.

2017 (Cincinnati):

- Played in all 16 games and led all NFL rookies with 8.5 sacks (single-season career-high) and 21 quarterback hits.
- Became the first player drafted in the fourth round-or-later to lead all rookies in sacks since 2006 (Mark Anderson, Chicago).
- In his third career game, recorded a career-high 2.5 sacks, a season-high four tackles, three quarterback hits and two tackles for loss at Green Bay (9/24).
- Made his first career start in Week 4 at Cleveland (10/1).
- Notched his second career multi-sack game with 1.5 sacks against Cleveland (11/26).

COLLEGE:

- Played in 33 career games, with 20 starts, in four years at Auburn (2013-16), totaling 67 tackles, 24 tackles for loss and 14.0 sacks. Was a two-time team captain (2015 and 2016).
 As a junior in 2016, started all 13 games and notched 30 tackles, 13 tackles for loss and 9.0 sacks en route to first-team All-SEC honors.
- In 2015 had a sack, two tackles for loss and four tackles in the season opener against Louisville, but a hip injury caused him to miss the next six games and limited him the rest of the season.
- Redshirted in 2014 after missing the season with a torn ACL.
- As a true freshman, played in all 14 games for an Auburn team that won the SEC and played in the National Championship against Florida State. Finished his freshman campaign with 20 tackles, 4.0 sacks, seven tackles for loss and two forced fumbles.

PERSONAL:

- Attended Milton High School in Alpharetta, Ga., where he was considered one of the top high school prospects in the country.
- Recorded 78 tackles as a senior, including 44 tackles for loss and 27.0 sacks.
- Played in the 2013 Under Armour All-America Game.
- Also participated in wrestling and track at Milton High School.
- Majored in communications at Auburn.

L/	<u>AWS</u>	ON'S	S NF	L T	<u>OTA</u>	LS					
NSE						INT	TERCEP	TIONS	;		
1	Tkl/	QB Prs	PRU	FF	No	Yds	Ava	Ιa	TD	No	١

				DEFENS						INT	ERCEP	TIONS	;		FU	MBLES	REC		
				Sks-	Tkl/	QB													
Year Team GP-GS	ST	ΑT	TT	Yds	Ls	Prs	PBU	FF	No	Yds	Avg	Lg	TD	No	Yds	Avg	Lg	TD	
2017 Cincinnati16-1	10	6 –	16	8.5(-57)	8(-43)	21	0	0	0	0	0.0	Õ	0	0	0	0.0	0	0	
2018 Cincinnati7-0	4	2 -	6	1.Ò(-7)	(0)0	8	0	0	0	0	0.0	0	0	0	0	0.0	0	0	
2019 Cincinnati12-2	17	6 –	23	5.0(-36)	6(-40)	22	0	0	0	0	0.0	0	0	0	0	0.0	0	0	
2020 Cincinnati16-11	18	18 –	36	5.5(-31)	4(-19)	32	0	2	0	0	0.0	0	0	0	0	0.0	0	0	
2021 N.Y. Jets0-0		F	RESE	RVE/INJUŔE	D-Achillé	S				RESE	RVE/IN	JURE)		RESE	RVE/INJ	URED		
2022 N.Y. Jets17-17	18	15 –	33	7.0(-43)	9(-48)	24	0	1	0	0	0.0	0	0	1	0	0.0	0	0	
2023 N.Y. Jets6-0	2	3 –	5	0.0(0)	0(0)	0	0	0	0	0	0.0	0	0	0	0	0.0	0	0	
Totals74-31	69	50 -	119	27.0(-174)	27(-150)	107	0	3	0	0	0.0	0	0	1	0	0.0	0	0	



PRO: The Dallas Cowboys added cornerback Amani Oruwariye to fill out their practice squad with a veteran defender who can help at multiple positions in the secondary. Oruwariye was originally a fifth round (146th overall) draft pick by Detroit in the 2019 NFL Draft and played in 53 games with 36 starts across four seasons with the Lions, accumulating 171 tackles, nine interceptions, 24 pass breakups and four tackles for loss. He spent 2023 on the practice squad of the N.Y. Giants and Jacksonville, but did not appear in any games.

TRANSACTION SUMMARY:

8/27/24: 1/9/24: 10/10/23: 8/29/23: 3/23/23: Released by Jacksonville and signed to Dallas' practice squad (8/29).

Signed a Futures contract with Jacksonville.

Released by New York and signed with Jacksonville's practice squad (10/16).

Released and signed to the N.Y. Giants practice squad (8/30).

Signed a one-year deal with the N.Y. Giants.

Drafted in the fifth round (146th overall) by Detroit.

2023 (N.Y. Giants/Jacksonville): 4/27/19:

- Signed with the N.Y. Giants as an unrestricted free agent but was released after training camp and signed to the Giants practice squad. Released by the Giants midway through the year and signed to Jacksonville's practice squad. Did not see any game action for either the N.Y. Giants or Jacksonville.

2022 (Detroit):

- Appeared in 14 games with five starts, tallying 43 tackles, three breakups a tackle for loss and a fumble recovery.
- Started the season opener against Philadelphia (9/11), making four tackles and a pass breakup.

 Made nine tackles and a tackle for loss at Minnesota (9/25), then had five tackles in back-to-back weeks against Seattle (10/2) and at Dallas (10/23), adding a fumble recovery against the Cowboy
 - 2021 (Detroit):
- Started all 14 games played and produced a career-high six interceptions the third-most in the NFL and finished as one-of-three players to log at least 50 tackles, 10 pass defenses and six interceptions on the season.
 Totaled 57 tackles, two tackles for loss, six picks, 11 pass breakups and a fumble recovery.
 Recorded his first interception of the year against Baltimore (9/26), then added another the next week at Chicago (10/3).

- Made a season-best nine tackles with a tackle for loss at Minnesota (10/10).
- Picked off a pass against Cincinnati (10/17).
 Finished the year with interceptions in three of his last five games at Cleveland (11/21), against Chicago (11/25) and against Arizona (12/19) - before a thumb injury landed him on Reserve/Injured and ended his season prematurely.
 - 2020 (Detroit): Started 15-of-16 games played and posted 53 tackles, seven pass breakups and one interception.
- Added pass breakups in three-consecutive games, logging two at Arizona (9/27), one against New Orleans (10/4) and two at Jacksonville (10/18).

- Made his lone interception of the season at Carolina (11/22) to go along with a season-high five tackles.
 2019 (Detroit):
 Finished his rookie year starting two-of-nine games played with 18 tackles, two interceptions, and three pass defenses as part of a defense that had the third-most passes defensed (42) by cornerbacks in the NFL.
- Made his NFL debut against Kansas City (9/29) but did not record any stats.

 Registered his first career interception at Washington (11/24) to go along with his first two pass breakups.
- Started his first career game against Chicago (11/28) and added six tackles and a takedown on special teams. Finished the year with four tackles and an interception against Green Bay (12/29).

 COLLEGE:

- Played 48 games with 13 starts at Penn State, totaling 106 tackles, two tackles for loss, 30 pass breakups and eight interceptions in his
- Started all 13 games as a senior in 2018 and earned first-team All-Big Ten honors, finishing with 51 tackles, two tackles for loss a forced fumble, 15 pass breakups and three interceptions.
 Played in 11 games in 2016 and tallied 28 tackles, 12 breakups and a career-best four interceptions.
 Saw time in 11 games in 2016 and tallied 22 tackles with two passes defensed and a pick-six interception.
 Played in all 13 games as a freshman in 2015, adding five tackles and a pass breakup.

PERSONAL:

- A three-year letterman at Gaither High School in Tampa, Fla., recorded 47 tackles, two tackles for loss, four interceptions and nine pass breakups as a senior to earn first-team all-district honors. Also blocked four kicks as a senior.
- As a junior, totaled 43 tackles, three interceptions and three blocked kicks to help Gaither win the 2012 Class 7-A District Championship.
- Earned his degree in telecommunications from Penn State.

				0	RUW	ARIY	Έ'S	NFL	TO	TALS								
				DEFEN						INT	ERCEP	TIONS	1		FU	MBLES	REC	
Year Team GP-GS	ST	AT	тт	Sks- Yds	Tkl/ Ls	QB Prs	PBU	FF	No	Yds	Δνα	La	TD	No	Yds	Δνα	La	TD
2019 Detroit 9-2	17	1-	18	0.0(0)	0(0)	0	3	0	2	0	Avg 0.0	Lg 0	0	0	0	Avg 0.0	Lg 0	0
2020 Detroit 16-15	45	8 –	53	0.0(0)	1(-6)	0	7	0	1	0	0.0	0	0	0	0	0.0	0	0
2021 Detroit 14-14	44	13 –	57	0.0(0)	2(-4)	0	11	0	6	73	12.2	50	0	1	0	0.0	0	0
2022 Detroit14-5	35	8 –	43	0.0(0)	1(-1)	0	3	0	0	0	0.0	0	0	1	0	0.0	0	0
2023 N.Y. Giants				PRAČŤIC	CE SQÚA	۸D				PR.	ACTICE	SQUA	D		PRA	CTICE S	SQUAD	
Jacksonville				PRACTIC	E SQUA	۸D				PR	ACTICE	SQUA	D		PRA	CTICE S	SQUAD	
Totals53-36	141	30 –	171	0.0(0)	4(-11)	0	24	0	9	73	8.1	50	0	2	0	0.0	0	0

ADDITIONAL STATISTICS Special Teams Tackles - 2019 (1-0-1); 2022 (1-0-1). Totals: 2-0-2.



PRO: Toward the end of training camp, the Dallas Cowboys facilitated a trade with division rival New York Giants to land a veteran defensive tackle in Jordan Phillips. Phillips, a seasoned NFL vet, comes to Dallas having accumulated 120 games played with 62 starts. He has racked up 120 tackles, 24.0 sacks, one interception, 24 pass breakups, 51 quarterback pressures, 36 tackles for loss, three forced fumbles and two fumble recoveries. Phillips, a known run-stopper around the league, will add experience and depth to a relatively young group on the defensive interior.

TRANSACTION SUMMARY:

Traded to Dallas from the N.Y. Giants for draft pick compensation.

Signed a one-year contract with the New York Giants.

8/15/24 4/11/24: 12/21/23: Placed on Reserve/Injured with a wrist injury. 4/6/23: 3/16/22: 9/2/21: Signed a one-year contract with Buffalo.

Released by Arizona and signed with Buffalo (3/17)

Placed on Reserve/Injured with a back injury and activated (10/16).

Placed on Reserve/Injured with a hamstring injury.

Placed on Reserve/Injured with a hamstring injury and activated (12/12).

12/19/20: 11/19/20: 3/18/20: Signed a three-year contract with Arizona. 3/5/19: 10/2/18: 5/7/15: Signed a one-year contract with Buffalo.

Waived by Miami and claimed off waivers by Buffalo (10/3). Drafted in the second round (52nd overall) by Miami.

2023 (Buffalo):

- Played in 14 games with nine starts before he suffered a wrist injury in Week 15 against Dallas (12/17) and was placed on Reserve/ Injured for the remainder of the season.
- Finished his campaign with 15 tackles, 2.5 sacks, two tackles for loss and a career-best five pass breakups.
- Had a season-high three tackles and a sack at the N.Y. Jets (9/11) in the season opener on Monday Night Football.
- Tallied a sack and a tackle against Dallas (12/17).

2022 (Buffalo):

- Appeared in 12 games with one start for the Bills, tallying 20 tackles and 1.5 sacks.
- Inactive for Weeks 3-4 with a hamstring injury. Notched 1.5 sacks as part of a career-high tying four tackles at the LA Rams (9/8).
- Had a solo tackle in the postseason game against Cincinnati (1/22/23).

2021 (Arizona):

- Started off his final season with the Cardinals on Reserve/Injured with a back injury and missed the first five games.
- Played in nine games with eight starts and contributed 22 tackles, 3.0 sacks, three tackles for loss and two pass breakups.
- Posted a career-high five tackles, including a sack, against the LA Rams (12/12).
- Placed on Reserve/Injured with a hamstring injury and missed the final two regular season games and the playoffs. **2020 (Arizona):**

- Started all nine games he played, collecting 11 tackles, one tackle for loss, 2.0 sacks, two forced fumbles and a fumble recovery. Inactive with a hamstring injury at Buffalo (11/15) and placed on Reserve/Injured (hamstring) the next week. Played one game at the N.Y. Giants (12/13) before returning to Reserve/Injured on Dec. 19.
- Against Washington (9/20) strip-sacked Dwayne Haskins Jr. and added a tackle.
- Sacked Matthew Stafford for a 10-yard loss while adding two tackles against Detroit (9/27)
- Recorded two tackles, two quarterback hits, forced and recovered a fumble at Dalla's (10/19) just two days after his father's funeral. Marked the first time in his career that he had a forced fumble and recovery in the same game.

Jordan Phillips, cont.

2019 (Buffalo):

- Played in all 16 games with nine starts, posting career-high totals of 31 tackles, 9.5 sacks, 16 quarterback hits and 13 tackles for loss.
- Phillips' 9.5 sacks ranked second among defensive tackles, trailing only Aaron Donald (12.5).
- Notched a career-high 3.0 sacks at Tennessee (10/16) and recorded 2.0 sacks at Pittsburgh (12/15).
- Started the Bills playoff game at Houston (1/4/20), posting one quarterback pressure.

2018 (Miami/Buffalo):

- Appeared in four games where he logged three tackles, one sack, one pass defended and three quarterback pressures for Miami before being waived (10/2) then picked up by Buffalo (10/3)
- Saw action in 12 games for the Bills where he tallied 12 tackles, three passes defended and one fumble recovery.

 2017 (Miami):

- Appeared in 13 games, making 11 starts to accumulate 16 tackles, 2.0 sacks and three passes defended.
- Recorded two tackles, a sack and one pass defended against Denver (12/3).
- Notched one tackle and a sack against New England (12/11)

2016 (Miami):

- Played in all 16 games, making 11 starts, and tallied 23 tackles, a half sack, one interception, three pass breakups and one blocked PAŤ.
- Logged four tackles, a half sack, and forced a fumble at Seattle (9/11).
- Made one tackle, one pass defended, tallied his first career interception and returned it for 17 yards against the N.Y. Jets (11/6).
- Recorded one pass defended and blocked a PAT that was returned for a defensive two-point conversion against Arizona (12/11).

2015 (Miami):

- · Appeared in 15 games as a rookie, clocking four starts, and logged 19 tackles, 2.0 sacks and four passes defensed.
- Made his NFL debut at Washington (9/13), where he made one tackle and notched his first career sack.
- Tallied two tackles and two tipped passes against Dallas (11/22).
- Accumulated four tackles and tipped a pass that resulted in an interception by teammate Reshad Jones against Baltimore (12/6).

COLLEGE:

- Three-year letterman at Oklahoma, where he played in 28 games with 17 starts and totaled 57 tackles, 2.0 sacks, two passes defensed, and one fumble recovery.
- As a junior in his final season in 2014, started all 13 games and earned second-team All-Big 12 honors after totaling 38 tackles, 2.0 sacks, and one fumble recovery in 13 games.
- In his sophomore season, started four games and collected seven tackles, 1.5 sacks, and one pass defensed before a back injury ended his season.
- Redshirted as a true freshman in 2011.

PERSONAL:

- Earned All-American honors in football and all-state recognition in basketball and baseball at Circle High School in Towanda, Kansas.
- As a senior in 2010, earned all-state honors with 68 tackles, 8.5 sacks, one interception, and two fumble recoveries while also adding 17 receptions for 40 yards and four touchdowns, blocked two kicks, and had a 36.9-yard gross punting average.
- Picked up photography after his son, Malik, was born.
- Majored in criminology at Oklahoma.

				PHILL	_IPS	' NF	L TC	ATC	LS								
			DEFEN						INT	TERCEP	TIONS			FU	MBLES	REC	
V T 00.00			Sks-		QB	DD		١	V I			TD		V.I			TD
Year Team GP-GS		AT TT	Yds			PBU	FF	No	Yds	Avg	Lg	TD	No	Yds	Avg	Lg	TD
2015 Miami15-4	14	5 – 19	2.0(-14)	2(-14)	5	1	0	0	0	0.0	0	0	0	0	0.0	0	0
2016 Miami16-11	13	10 – 23	0.5(0)	5(-11)	3	5	0	1	17	17.0	17	0	0	0	0.0	0	0
2017 Miami13-11	10	6 – 16	2.0(-22)	4-(27)	6	3	0	0	0	0.0	0	0	0	0	0.0	0	0
2018 Miami4-0	3	2 – 5	1.0(-5)	1(-5)	3	5	0	0	0	0.0	0	0	0	0	0.0	0	0
Buffalo12-0	12	7 – 19	0.0(0)	2(-5)	0	5	0	0	0	0.0	0	0	1	0	0.0	0	0
2019 Buffalo16-9	25	6 - 31	9.5(-71)	13(-72)	16	Ž	Ĭ.	Ō	Ō	0.0	Ô	Ô	0	Ō	0.0	Ö	0
2020 Arizona9-9	10	1 - 11	2.0(-13)	1(-10)	3	1	2	Õ	Õ	0.0	Õ	Õ	l ĭ	Õ	0.0	Õ	Õ
2021 Arizona9-8	14	8 - 22	3.0(-20)	3(-20)	ž	i	0	Ŏ	Õ	0.0	Õ	ñ	ń	Õ	0.0	Ŏ	Õ
2022 Buffalo12-1	9	11 - 20	1.5(-15)	3(-13)	6	i	ñ	l ő	ñ	0.0	ñ	ñ	ľň	ñ	0.0	Ô	Ô
2023 Buffalo14-9	10	5 - 15	2.5(-24)	2(-21)	5	١	0	0	0	0.0	0	0	١	0	0.0	0	0
				. ,			0	0				0	0	- 0			0
Totals120-62	120	61 – 181	24.0(-183)	36(-198)	51	17	3	1	17	17.0	17	0	2	0	0.0	0	0
Playoffs																	
2016 Miami1-1	2	1 _ 3	0.0(0)	2(-4)	Λ	0	0	0	Λ	0.0	Λ	0	n	Ο	0.0	0	0
2019 Buffalo1-1	l n	0 _ 0	0.0(0)	0(0)	1	ñ	Ô	Õ	ñ	0.0	ñ	ñ	ľň	ñ	0.0	ñ	Õ
2021 Arizona0-0	"	DEGI	ERVE/INJUR	ED Hame	trina	U	U	0	DECE	RVE/INJI	IDEU	U	"	0	SERVE/		-n
	1				ullig	0	0	_	NESE!			0	_	\ \ \ \ \ \ \ \ \ \ \ \ \ \ \ \ \ \ \		IINJUKE	_D
2022 Buffalo1-0	'	0 - 1	0.0(0)	0(0)	- U	U	U	0	DECE	0.0	IDED	U	U	U	0.0	IN II IDE	-D 0
2023 Buffalo0-0		KE	SERVE/INJU	JKFD-WI	St				KESE	RVE/INJI	JKED			KE	SERVE/	INJUKE	ט
Totals3-2	3	1 – 4	0.0(0)	2(-4)	1	0	0	0	0	0.0	0	0	0	0	0.0	0	0



PRO: Midway through training camp in 2024, the Dallas Cowboys signed seasoned NFL veteran Nick Vigil to a one-year deal. Vigil, a former 2016 third round pick by Cincinnati, hails to Dallas from Minnesota. He boasts 253 career tackles, 5.0 sacks, three interceptions, 17 pass breakups, 10 pressures, two forced fumbles and five fumble recoveries across 97 games, clocking 53 starts. Last season with Minnesota, Vigil spent time on both the Vikings practice squad and active roster where he appeared in eight games. Vigil provides seasoned experience to a young linebacker room.

TRANSACTION SUMMARY:

8/7/24: Signed with Dallas.
12/29/23: Signed to Minnesota's practice squad (12/29).
8/31/23: Signed to Minnesota's practice squad and wait Signed a one-year deal with the N.Y. Jets and Signed to Minnesota's practice squad and waived (12/23) Signed a one-year deal with the N.Y. Jets and released (8/28).

Placed on Reserve/Injured with a hamstring injury.

10/8/22: 3/22/22: Signed a one-year contract with Arizona. 4/6/21: Signed a one-year contract with Minnesota. 3/24/20: Signed a one-year contract with the LA Chargo.
12/22/17: Placed on Reserve/Injured with a back injury.
5/10/16: Drafted in the third round (87th overall) by Cincinnati.
2023 (N.Y. Jets/Minnesota):

Signed with the N.Y. Jets midway through training camp, but was released at the roster cutdown date (8/28).

Signed with Minnesota's practice squad and played in eight games, contributing two special teams tackles. Made his season debut at Green Bay (10/29) after being elevated from the practice squad and recorded his first stat of the year with an

assisted tackle on special teams.

2022 (Arizona):

· Appeared in four games with two starts, posting 13 tackles, one pass breakup and one tackle for loss before going on Reserved/Injured with a hamstring injury.

2021 (Minnesota):

· Appeared in 16 games with 12 starts to accumulate 83 tackles, a sack, three quarterback pressures and one pick-six.

Intercepted Kyler Murray for his first career touchdown at Arizona (9/19).

Played every defensive snap and recorded 15 tackles, the second-most of his career, at Detroit (12/5).
 2020 (LA Chargers):

- Appeared in 15 games, including two starts, to record 42 tackles, 2.0 sacks, one pass breakup, one forced fumble and two fumble
- Had a career-high 2.0 sacks at Las Vegas (12/17) and again against Denver (12/27)

Notched a season-best nine tackles in a pair of games against New England (12/6) and at Las Vegas (12/17).

 Recorded a fumble recovery at Miami (11/15) and returned it for 44 yards, his second fumble recovery of the season and fourth over the past two seasons.

2019 (Cincinnati):

- · Started all 16 games, finishing with 111 tackles, a half-sack, three tackles for loss, one interception, five pass breakups, one forced fumble and two fumble recoveries.
- Kicked off a three-game stretch with 10-plus tackles, totaling 11 stops at Pittsburgh (9/30), and finished with 13 tackles each against Arizona (10/6) and at Baltimore (10/13).
- Returned an interception for 34 yards a posted four tackles and two passes defended at Cleveland (12/8).

2018 (Cincinnati):

- Played in 11 games with 10 starts at linebacker where he finished third on the team with 84 tackles while also logging three pass breakups and a fumble recovery.
- Recorded three games with 11-or-more tackles, at Indianapolis (11; 9/9), at Carolina (12; 9/23) and at Pittsburgh (17; 12/30).

His 17 tackles at Pittsburgh were the most by a Bengal since Vontaze Burfict's 18 in 2013.

2017 (Cincinnati)):

Started 11 games and recorded 77 tackles, a sack, five passes breakups and one interception.

Notched first career interception against Baltimore (9/10).

Had a season-high 11 tackles at Cleveland, including a sack (10/1).

Placed on Reserve/Injured (12/22) due to a back injury.

2016 (Cincinnati):

Appeared in 16 games as a rookie where he logged 14 tackles on defense and seven on special teams.

Finished third on the team in special teams snaps with 306

- Tallied his first two tackles on defense against Buffalo (11/20).
- Clocked a season-high 37 defensive snaps and six tackles against Baltimore (1/1/17). **COLLEGE:**

- Started 30 of his 40 career games at Utah State where he totaled 324 tackles and 15.5 sacks.
- Used as a situational running back in his final two seasons where he accumulated 169 yards on 47 carries (3.6) and four touchdowns.
- Helped the Aggies to the Mountain West Conference title in 2013 while also taking victories in the Poinsettia Bowl (2013) and New Mexico Bowl (2014).
- Earned First-Team All-MWC honors his sophomore and junior seasons

PERSONAL:

Earned three letters in football at Fremont High School in Plain City, Utah, and was a standout at running back and strong safety during his varsity tenure.

					VIG	IL'S	NFL	<u>. TO'</u>	TAL:	S								
				DEFEN	SE					IN	TERCEF	TIONS	;		FU	MBLES	REC	
				Sks-	Tkl/	QB												
Year Team GP-GS	ST	ΑT	TT	Yds	Ls	Prs	PBU	FF	No	Yds	Avg	Lg	TD	No	Yds	Avg	Lg	TD
2016 Cincinnati16-0	11	3 –	14	0.0(0)	0(0)	0	1	0	0	0	0.0	0	0	0	0	0.0	0	0
2017 Cincinnati11-11	43	34 –	77	1.0(-7)	3(-12)	2	5	0	1	0	0.0	0	0	0	0	0.0	0	0
2018 Cincinnati11-10	62	22 –	84	0.0(0)	5(-6)	1	3	0	0	0	0.0	0	0	1	0	0.0	0	0
2019 Cincinnati16-16	60	51 –	111	1.0(0)	2(-6)	4	5	1	1	34	34.0	34	0	2	13	13.0	13	0
2020 LA Chargers15-2	26	16 –	42	2.0(-3)	2(-7)	0	1	1	0	0	0.0	0	0	2	0	0.0	0	0
2021 Minnesota16-12	44	39 –	83	1.0(-12)	3(-7)	3	1	0	1	38	38.0	38t	1	0	0	0.0	0	0
2022 Arizona4-2	7	6 –	13	0.0(0)	1(-6)	0	1	0	0	0	0.0	0	0	0	0	0.0	0	0
2023 Minnesota8-0	0	0 -	0	0.0(0)	0(0)	0	0	0	0	0	0.0	0	0	0	0	0.0	0	0
Totals97-53	253	171 –	424	5.0(-22)	16(-56)	10	17	2	3	72	24.0	38t	1	5	13	2.6	13	0



PRO: The Dallas Cowboys signed Luiji Vilain to the practice squad with hopes of adding depth to their defensive front. Vilain, a former undrafted free agent signed with Minnesota after the 2022 NFL draft where he made the 53 man roster out of training camp and saw action in three games, recording two tackles and four special teams tackles. He spent the first few weeks of the 2023 season on Minnesota's practice squad before signing to Carolina's 53-man roster. Vilain appeared in one game for the Panthers before being placed on Reserve/Injured for the remainder of the 2023 season. He spent time this season with Carolina and Cleveland and hails to Dallas hungry for an opportunity.

TRANSACTION SUMMARY:

9/25/24: Released by Cleveland and signed to Dallas' practice squad (10/9). 8/27/24: Released by Carolina and signed to Cleveland's practice squad (9/11).

Placed on Reserve/Injured with a knee injury. 11/7/23:

8/29/23: Released by Minnesota and signed to their practice squad (8/30), then signed to Carolina's active roster (10/24).

Signed with Minnesota as an undrafted free agent.

2024 (Carolina/Cleveland/Dallas): 5/1/22:

Went to camp with Carolina, was released at the end and signed with Cleveland's practice squad. Released by Cleveland and signed to the Cowboys practice squad.

2023 (Minnesota/Carolina):

- Appeared in one game for Minnesota before being poached off the practice squad and signed to Carolina's active roster.
- Elevated to the Viking's active roster from the practice squad against San Francisco (10/23), where he saw action on special teams.
- Signed to Carolina's active roster and saw action a week later against Indianapolis (11/5).
- Placed on Reserve/Injured (11/7) for the remainder of the season with a knee injury.

2022 (Minnesota):

- Signed with Minnesota as an undrafted free agent following the 2022 NFL Draft and appeared in three games for the Vikings. Made his NFL debut at Miami (10/16) where he notched one special teams tackle.
- Played in his second game against Indianapolis (12/17), primarily on special teams, where he tallied one tackle.
- Saw action in the regular season finale at Chicago (1/8/23) where he recorded two defensive tackles and two special teams tackles.

COLLEGE:

- · Appeared in 12 games throughout four seasons at Michigan before transferring to Wake Forest in 2021.
- Finished his graduate season at Wake Forest with a team-high 9.0 sacks while also adding 22 tackles, 10 tackles for loss, two forced fumbles, one fumble recovery, two quarterback pressures and a pass breakup.
- Recorded 45 tackles, 8.0 sacks and recovered a fumble in the end-zone for a touchdown in his final season at Michigan in 2020.
- Registered 60 tackles, 15.5 tackles for loss, 4.5 sacks, three forced fumbles and one fumble recovery as a junior.
- Did not see action as a freshman or sophomore at Michigan.

PERSONAL:

- Attended Episcopal High School in Virginia where he led the team to an 8-1 record in 2016.
- Registered 45 tackles and 8.0 sacks in his senior season and selected to the 2017 Under Armour All-American Game.
- Made 60 tackles including 15.5 tackles for loss, 45 sacks and three forced fumbles as a junior.
- Moved to the United States from Toronto, Ontario, Canada prior to his junior season.
- Earned a bachelor's degree in General Studies from Michigan.

						VILA	NN'S	S NF	L TO	TAL	.S								
					DEFENS Sks-	E Tkl/	QB				INT	ERCEP	TIONS	3		FU	MBLES	REC	
Year Team G	P-GS	ST	AT	TT	Yds	Ls	Prs	PBU	FF	No	Yds	Avg	Lg	TD	No	Yds	Avg	Lg	TD
2022 Minnesota	3-0	1	1 –	2	0.0(0)	0(0)	0	0	0	0	0	0.0	0	0	0	0	0.0	0	0
2023 Minnesota	1-0	0	0 -	0	0.0(0)	0(0)	0	0	0	0	0	0.0	0	0	0	0	0.0	0	0
Carolina	1-0	0	0 -	0	0.0(0)	0(0)	0	0	0	0	0	0.0	0	0	0	0	0.0	0	0
Totale	5.0	- 1	-1	2	0.0(0)	0(0)	Λ	Λ	Λ	Λ	Λ.	0.0	Λ	Λ	Λ	Λ.	0.0	Λ	

ADDITIONAL STATISTICS

Special Teams Tackles – 2022 (2-0-2). **Totals: 2-0-2**.



PRO: In an effort to bolster the interior of their defensive line, the Dallas Cowboys signed Carlos Watkins off Washington's practice squad in Week 3 of the 2024 season, reuniting with the veteran defensive tackle who played two seasons with the Cowboys previously. Watkins originally arrived in Dallas in 2021 after playing the first four seasons of his career with Houston following his selection by the Texans in the fourth round (142nd overall) in 2017. Watkins stepped into the defensive line rotation and started 18 of the 27 games he played over two years in Dallas, setting career-bests in tackles (32) and tackles for loss (four) while intercepting his first career pass for a 29-yard touchdown return in 2021. For his career, Watkins has played in 72 games with 37 career starts, and he has logged 143 tackles, 6.0 sacks, 16 tackles for losses, 12 hurries, seven breakups, three fumble recoveries and an interception in that span

TRANSACTION SUMMARY:

9/18/24: Signed to Dallas' active roster.

8/14/24: Signed with the LA Rams, released (8/25) and signed to Washington's practice squad (8/28).

4/4/23: Signed a one-year contract with Arizona.

10/22/22: Signed to Dallas' active roster.

3/24/22: Signed a one-year extension with Dallas, released (8/30) and signed to Dallas' practice squad (8/31).

3/22/21 Signed with Dallas as an unrestricted free agent through 2021.

4/29/17: Drafted in the fourth round (142nd overall) by Houston

2024 (LA Rams/Washington):

- Went to camp with the LA Rams, was released at the end and signed with Washington's practice squad, where he was elevated for one game before signing with the Cowboys active roster.
- Elevated for the Commanders game against the N.Y. Giants (9/15), but did not record any stats.

2023 (Arizona):

- Made one start and played in two games for the Cardinals before going on Reserve/Injured with a biceps injury, tallying seven tackles, a tackle for loss, a sack and a pass deflection.
- Played in the season opener at Washington (9/10) and recorded five tackles, a sack and a tackle for loss.
- Started against the N.Y. Giants (9/17), making two tackles and registering a pass deflection before a biceps injury ended his season prematurely. 2022:
- Returned to Dallas and started four-of-12 games for the Cowboys, tallying 30 tackles, two tackles for loss, four pressures and a forced fumble.
- Began the season on the practice squad, seeing his first action as an elevation at the LA Rams (10/9) and adding a pressure.
- Signed to the active roster prior to the game against Detroit (10/23), registering three tackles.
- Had a season-best five takedowns in the game against Houston (12/11), then logged his first start of the season the following week at Jacksonville (12/18), tallying three tackles and a pressure.
- Started both postseason contests, tallying two tackles, a pressure and a pass breakup across both games.

2021:

- Started a career-high 14 games, seeing action in 15, and a set a personal-best with 32 tackles and four tackles for loss while adding a sack, two hurries, one breakup and an interception he returned 29 yards for a touchdown.
- Started his Cowboys debut at Tampa Bay (9/9) and had a tackle.

 Missed games against Philadelphia (9/27) and Carolina (10/3) with a knee injury but returned against the N.Y. Giants (10/10) to the tune of three tackles and a hurry.
- Logged his 25th career start, playing in his 50th career game, logging three tackles with one for a loss at Kansas City (11/21).
- Selected as the defensive captain on Thanksgiving Day against Las Vegas (11/25), then had two tackles and intercepted his first career pass that he returned 29 yards for his first career touchdown at New Orleans (12/2).
- With two tackles against Washington (12/26), topped 100 for his career.
- Logged a pressure in his first career postseason start in the Wild Card game against San Francisco (1/16/22).

2020 (Houston):

- Played in all 16 games for the first time in his career starting 11 and finished with 27 tackles, 2.0 sacks, two tackles for losses, two hurries, three breakups and a fumble recovery.
- Posted a sack at Pittsburgh (9/27) and had a season-high four stops at Chicago (12/13).
- Added his second sack of the season with a season-high tying four tackles against Tennessee (1/3/21).

Carlos Watkins, cont.

2019 (Houston):

- Played in 10 games with one start and notched 23 tackles, one sack, two hurries, a breakup and a fumble recovery.
- Had two stops and a breakup in the opener at New Orleans (9/9), then recovered his first career fumble in the game against Carolina (9/29).
- Notched his sack at Jacksonville (11/3), then had a career-best six tackles in the finale against Tennessee (12/29) in which he started.
- Made his postseason debut in the Wild Card Game against Buffalo (1/4/20) but did not have any stats.

2018 (Houston):

- Played in just four games inactive for 12 and logged three tackles, one sack and a hurry.
- All of his stats came in the season finale against Jacksonville (12/30)

2017 (Houston):

- Played in 12 games with six starts as a rookie to finish with 21 tackles, three for losses, and a breakup. Made his NFL debut and logged his first career tackle against Tennessee (10/1).
- Earned his first career start and finished against Indianapolis (11/5) with three stops and his first tackle for a loss.

COLLEGE:

- In five seasons at Clemson (2012-16), tallied 191 tackles, 26 for losses, and 14.0 sacks in 53 games with 30 starts.
- As a senior in 2016, notched 82 tackles, 13.5 for loss, 10.5 sacks tops by a school tackle while starting all 15 games.
- Registered 69 tackles, eight for losses, and 3.5 sacks, starting 14-of-15 games played as a junior in 2015.
- In 2014 as a redshirt sophomore, had 13 tackles, two for losses, and four pressures in 11 games.
- Posted 11 tackles, 1.5 for loss, and a pressure in three games, missing the remainder of the season following a car accident as a sophomore in 2013 and received a redshirt.
- As a freshman in 2012, notched 16 tackles, one for a loss, and three pressures in nine games.
 PERSONAL:

- · Ranked as the seventh defensive lineman in the nation out of Chase High School in Forest City, N.C., logging 15.0 sacks, five forced fumbles and an interception as a senior.
- Averaged over 21 points and 10 rebounds-per-game for Chase's basketball team.
- Earned his degree in sociology at Clemson.

COMMUNITY:

- · WrestleMania 38 School Pep Rally.
- Annual Team Holiday Hospital Visits.

WATKINS' NFL TOTALS																		
		DEFENSE Sks- Tkl/ QB					INTERCEPTIONS			FUMBLES REC								
Year Team GP-GS 2017 Houston 12-6 2018 Houston 4-0	ST 9 2	AT 12 – 1 –	TT 21	Yds 0.0(0) 1.0(-2)	Ls 3(-9) 1(-2)	Prs 0	PBU	FF 0 0	No 0 0	Yds 0	Avg 0.0 0.0	Lg 0	TD 0	No 0	Yds 0	Avg 0.0 0.0	Lg 0	TD 0
2019 Houston	10 17 18	13 – 10 – 14 –	23 27 32	1.0(-3) 2.0(-10) 1.0(-8)	1(-3) 4(-13) 4(-10)	2 2	1 3	0	0 0	0 0 29	0.0 0.0 0.0 29.0	0 0 29t	0	1 1	0	0.0 0.0 0.0	0	0
2022 Dallas	13 4	17 – 17 – 3 –	30 7	0.0(0) 1.0(-6)	2(-3) 1(-6)	4	0	1	0	0 0	0.0 0.0	0 0	0	0	0	0.0 0.0	0	0
Totals71-37	73	70 –	143	6.0(-29)	16(-46)	12	7	1	1	29	29.0	29t	1	3	0	0.0	0	0
Playoffs 2018 Houston	0 0 0 2	0 - 0 - 0 - 0 -	0 0 0 2	0.0(0) 0.0(0) 0.0(0) 0.0(0)	0(0) 0(0) 0(0) 0(0)	0 0 0 1	0 0 1 1	0 0 0	0 0 0 0	0 0 0 0	0.0 0.0 0.0 0.0	0 0 0 0	0 0 0 0	0 0 0 0	0 0 0 0	0.0 0.0 0.0 0.0	0 0 0	0 0 0
Totals4-3	2	0 –	2	0.0(0)	0(0)	1	2	0	0	0	0.0	0	0	0	0	0.0	0	0



PRO: The Dallas Cowboys signed Seth Williams to the practice squad during Week Six of the 2024 season. Williams was originally drafted in the sixth round (219th overall) by Denver in the 2021 NFL Draft. He saw his first NFL action at the tail end of his rookie season, appearing in the final two games for the Broncos and starting in the penultimate game. Williams comes to Dallas searching for any opportunity to contribute.

TRANSACTION SUMMARY:

Signed to Dallas' practice squad as a free agent. 10/9/24:

1/9/24: Signed a Futures contract with Jacksonville and released (8/25).

1/23/23: Signed a Futures contract with Jacksonville, released (8/29) and signed to the practice squad (8/30).

8/30/22: Released by Denver and signed with Jacksonville's practice squad (9/2).

8/31/21: Released by Denver and signed to the practice squad (9/1).

Drafted in the sixth round (219th overall) by Denver. 5/13/21:

2024 (Jacksonville/Dallas):

- Signed a Futures contract with Jacksonville and released at the end of training camp (8/25).
- Signed to Dallas' practice squad as a free agent.

2023 (Jacksonville):

Signed a Futures contract with Jacksonville and later released (8/29) and signed to the Jaguars practice squad (8/30).
 2022 (Denver/Jacksonville):

- Remained with Denver through the offseason and training camp before being released on the roster cut down date (8/30).
- Signed to Jacksonville's practice squad (9/2) where he remained for the season.

2021 (Denver):

- · Played in two games, starting one as a rookie and contributed one catch for 34 yards
- Made his NFL debut and first NFL start at the LA Chargers (1/2/22) grabbing one reception for 34 yards.
- Saw action in the regular season finale against Kansas City (1/8/22), seeing limited snaps on offense and special teams. **COLLEGE:**

- Played three seasons at Auburn, where he appeared in 36 games and tallied 132 receptions for 2,124 yards and 17 touchdowns.
- Holds top-five slots in receiving yardage and touchdown receptions through Tiger program history.
- Recorded 47 catches for 760 yards and four touchdowns through 11 games in his junior season at Auburn, on his way to a second-team All-SEC nod.
- In 2019 as a sophomore, saw action in 12 games and seven starts, including a 121-yard performance against Georgia. Totaled 59 recpetions for 830 yards and eight touchdowns through the season.
- Appeared in 13 games with nine starts as a true freshman in 2018, totaling 534 yards on 26 catches for five touchdowns on the way to SEC all-freshman honors.

PERSONAL:

- Attended Bryant High School in Tuscaloosa, Ala., where he contributed as a receiver and safety to an Alabama Class 6A state playoff berth.
- Rated a four-star prospect by ESPN and 247Sports, the No. 10 athlete nationally and the No. 5 player in Alabama.
- Earned all-state honors in basketball and state medals in the long jump and high jump.
- Studied liberal arts at Auburn.

WILLIAMS' NFL TOTALS												
RECEIVING RUSHING												
Year Team	GP-GS	No	Yds	Avg	Long	TD	No	Yds	Avg	Long	TD	
2021 Denver	2-1	1	34	34.0	34	0	0	0	0.0	Õ	0	
2022 Denver	0-0		F	PRACTICE SQ	UAD		PRACTICE SQUAD					
2023 Jacksonville	0-0		F	PRACTICE SQUAD					PRACTICE SQUAD			
Totals	2-1	1	34	34.0	34	0	0	0	0.0	0	0	





ONE COWBOYS WAY 🖈 FRISCO, TEXAS 75034 🖈 P:972.497.4959 🖈 WWW.DALLASCOWBOYS.COM

2024 PLAYER BIO UPDATES

5 Bryan Anger, P

Games/Starts: 2024-6/0 Career-199/0

Punting											
No	Yds	Avq	TB	In20	Lg	Blk	Ret	RetYds	Net		
Last Game 2	93	46.5	0	0	55	0	1	6	43.5		
2024 17	859	50.5	1	4	62	0	9	129	41.8		
Career 845	39,648	46.9	62	304	83	5	388	3,241	41.4		
			_								
			Spec	ial Tear	ms						
	Solo A	Asst –	To	t F	F	FR	BP	BFG	BXP		
Career		_	14	4							

- at Cleveland (9/8) Had six punts for a gross average of 49.0 and net average of 37.0.
- vs. New Orleans (9/15) Played in his 195th career game where he punted once for 53 yards.
 vs. Baltimore (9/22) Had four punts for 209 yards with a gross aver-
- age of 52.3 yards and net average of 45.0 yards.

 at N.Y. Giants (9/26) Punted three times for 165 yards with a gross average of 55.0 yards and net average of 41.0 yards at Pittsburgh (10/6) Recorded one punt for 45 yards.

 vs Detroit (10/13) Notched two punts for 93 yards for a net average
- of 43.5 yards.

17 Brandon Aubrey, K

Games/Starts: 2024-6/0 Career-23/0

	Scoring						Kickoffs					
PAT Last Game0-0 20249-9 Career58-61	FG 3-3 17-19 53-57	Lng 50 65 65	Pts 9 60 217	No 4 31 140	TB 3 16 115	TB% 75.0% 51.6% 82.1%	Opp Ret 1 15 23	Avg. Ret 34.0 24.7 24.7				
Field Goals 10-19 Last Game 0-0 2024 0-0 Totals 0-0	20-29 0-0 0-0 9-9		60-39 1-1 3-4 6-19	40-49 1-1 6-6 10-10	1.8	-1 -9 1	Total 3-3 17-19 53-57	Pct 100.0 89.5 93.0				

- at Cleveland (9/8) Opened the season as perfect, nailing four field goals (57, 40, 50, 46). Improved his career record to 12-of-12 for field goals from 50 yards-or-more. His 57-yard field goal was the longest
- made field goal in a Cowboys season opener.

 vs. New Orleans (9/15) Made four field goals (52, 38, 48, 40). His eight field goals in 2024 are tied for the most through two games in
- eight field goals in 2024 are tied for the most through two games in franchise history (Richie Cunningham, 1997).

 vs. Baltimore (9/22) Connected on two field goals (65, 51). Made 10 field goals in 2024 the third-most through three games in franchise history, trailing only Richie Cunningham (13, 1997) and Rafael Septien (11, 1981). His 65-yard field goal in the first quarter was the longest made field goal in franchise history and the second-longest make in NFL history behind Justin Tucker and the eighth kicker in NFL history with multiple made field goals of at least 60 yards. Made 15 straight field goals of 50 or more yards, the most in NFL history to open a field goals of 50-or-more yards, the most in NFL history to open a career.

- at N.Y. Giants (9/26) Made two-of-three field goals, including a 60-yard field goal, his second consecutive game with a field goal of 60 or more yards. Became the second player in NFL history to make multiple field goals from 60-plus yards in the same season, joining former Cowboy Brett Maher (2019). Is the fourth kicker in NFL history with three made field goals of at least 60 yards in a career. His 60-yard field goal was the longest in Cowboys vs. Giants series history. The previous long was also at MetLife stadium in 2021 by Greg Zuerlein (57 yards).

 at Pittsburgh (10/6) Went two-of-three on field goals, including a
- 55-yarder. Has made a field goal from 50-plus yards in seven consec-
- utive games, an NFL record.

 vs Detroit (10/13) Responsible for all nine of the team's points, nailing three field goals from 34, 47 and 50 yards. Aubrey has made 17 field goals in 2024, tied with Dan Bailey (2011) for the second-most made field goals through six games in team history. Has made a field goal from 50-plus yards in eight consecutive games, an NFL record. The previous record was five, held by Dustin Hopkins (9/18/23-10/22/23) and Justin Tucker (12/27/15-9/25/16).

66 T.J. Bass, G

Games/Starts: 2024-6/1 Career-23/3

- at Cleveland (9/8) Served as a reserve for the offensive line and pre-dominately played special teams.
- vs. New Orlean's (9/15) Saw action in a reserve role on the offensive line and played special teams.

 vs. Baltimore (9/22) Played in his 20th career game and saw action

- on special teams.

 at N.Y. Giants (9/26) Saw action on special teams and served as a reserve at right guard for Zach Martin during a series.

 Stopped in at left guard when Tyler Guyton was at Pittsburgh (10/6) Stepped in at left guard when Tyler Guyton was injured in the second quarter and Tyler Smith was pushed out to tackle. Blocked for an offense that recorded a season-high 445 net yards
- while adding 25 first downs and 109 yards on the ground. vs **Detroit (10/13)** Made his first start of the season at left guard and helped the offense log 251 net yards, including 53 yards on the ground.

56 Cooper Beebe, C

Games/Starts: 2024-6/6 Career-6/6

- at Cleveland (9/8) Made his NFL debut at center and blocked for an offense that tallied 265 net yards and 102 yards on the ground. Beebe, combined with Guyton, became the second rookie offensive lineman duo that the Cowboys have started in the season opener.
- vs. New Orleans (9/15) Started at center and blocked for an offense that registered 353 net yards with 68 on the ground.
 vs. Baltimore (9/22) Helped the offense log 412 net yards and 26 first downs. Allowed Prescott to pass for 379 yards and two touchdowns.
- at N.Y. Giants (9/26) Assisted an offense that netted 293 yards and allowed Prescott to pass for 227 yards and two touchdowns.

 at Pittsburgh (10/6) Blocked for an offense that recorded a sea-
- son-high 445 net yards while adding 25 first downs and 109 yards on the ground
- vs Detroit (10/13) Helped the offense log 251 net yards and 53 yards on the ground.

14 Markquese Bell, S

Games/Starts: 2024-5/0 Career-27/8

	Tackles		Sks/	TkI/	QB		
Solo	Asst -	Tot	Yds	Loss	Prs	PBU	FF-FR
Last Game2	0 -	2					
2024 2	0 -	2					
Career 65	41 –	106		3(-9)	1	4	2-0

Special Teams											
	Solo	Asst	_	Tot	FF	FR	BP	BFG	BXP		
Last Game											
2024	2	0	_	2							
Career	2	0	_	2							

at Cleveland (9/8) Saw action primarily on special teams, making two special teams tackles, but also served in reserve role at safety.

vs. New Orleans (9/15) Predominately played on special teams but saw limited action as a reserve safety.

vs. Baltimore (9/22) Played in his 25th career game on special teams and one snap at safety before being ruled out with an ankle injury early in the second half.

at N.Y. Giants (9/26) Inactive/Injured with an ankle injury.
at Pittsburgh (10/6) Contributed on special teams.
vs Detroit (10/13) Recorded his first defensive stats of the season, making two tackles while also contributing on special teams.

26 DaRon Bland, CB

Games/Starts: 2024-0/0

Career-34/23

Solo Last Game	Tackles Asst – Tot RESER	Sks/ Yds RVE/INJUREI	Tkl/ Loss D - FOOT	QB Prs	PBU	FF-FR
2024 93	35 – 128		4(-7)	4	22	
No. Career14	Interception Yds. Avg. 228 16.3		No.		Recover Avg.	

Special Teams BFG BXP Tot FF FR Solo Asst -

- Suffered a stress fracture in his left foot at the conclusion of training camp. Underwent surgery later in the summer and placed on Reserve Injured (Designated to Return).
- Returned to practice Oct. 9.

25 Andrew Booth, CB

Games/Starts: 2024-3/1 Career-26/3

	,		, _				
Solo	Tackles Asst –	Tot	Sks/ Yds	Tkl/ Loss	QB Prs	PBU	FF-FR
Last Game	1 - 1 - 2 -	2 6 25	0.0(0)	0(0)	0	1	0-0
So Career	olo Asst		ecial Teams Tot FF	FR	ВР	BFG	ВХР

- at Cleveland (9/8), vs. New Orleans (9/15) and vs. Baltimore (9/22) Inactive.
- at N.Y. Giants (9/26) Made his third career start and Cowboys debut where he notched four tackles.

at Pittsburgh (10/6) Saw action on special teams.

vs Detroit (10/13) Recorded two tackles in his third game as a Cowboy while also contributing on special teams.

83 Jalen Brooks, WR

Games/Starts: 2024-6/0 Career-13/0

Receiving											
Rec.	Yds.	Avg.	Lg	TD							
Last Game1	15	15.Ŏ	15	0							
2024 5	77	15.4	24	0							
Career11	141	12.8	24	0							

Special Teams											
Solo	Asst -	Tot	FF	FR	BP	BFG	BXP				
Last Game											
2024 2	1 -	3									
Career 2	1 –	3									

at Cleveland (9/8) Saw action primarily on special teams but served as a reserve wide receiver. Caught one pass for 18 yards in the second quarter and made two special teams tackles.

vs. New Orleans (9/15) Served as a reserve wide receiver where he tallied one catch for 10 yards and played special teams. vs. Baltimore (9/22) Caught one pass for 24 yards and made one

special teams tackle in his 10th career game.

at N.Y. Giants (9/26) Played as a reserve wide receiver and saw action on special teams

at Pittsburgh (10/6) Saw action as a reserve wide receiver, reeling in one pass for 10 yards. vs Detroit (10/13) Caught one pass for 15 yards and a first down.

21 Caelen Carson, CB

Games/Starts: 2024-3/3 Career-3/3

Solo	Tackles Asst -	Tot	Sks/ Yds	Tkl/ Loss	QB Prs	PBU	FF-FR
Last Game	INAC	TIVE/ IN	NJURED -	SHOULDE	ΞR		
2024 14	1 –	15				2	

at Cleveland (9/8) Made his NFL debut and first career start at corner, tallying four tackles and two passes defended.

vs. New Orleans (9/15) Started his second career game at corner

where he posted four tackles.

vs. Baltimore (9/22) Notched a career-high seven tackles. at N.Y. Giants (9/26), at Pittsburgh (10/6) and vs Detroit (10/13) Inactive/Injured - Shoulder.

18 Damone Clark, LB

Games/Starts: 2024-6/2 Career-33/24

		ackles Asst –	Tot	Sks/ Yds	Tkl/ Loss	QB Prs	PBU	FF-FR
Last Game	4	5 -	9	0.5(-4)	1(-3)		1	
2024	13	11 –	24	0.5(-4)	1(-3)		1	
Career	116	73 –	189	0.5(-4)	6(-19)	9	3	2-1
	Solo	Asst		ecial Team Tot FF		ВР	BFG	ВХР
Last Game								
2024	1	0	-	1				
Career	5	1	_	6				

at Cleveland (9/8) Saw action primarily as a reserve linebacker, where he made four tackles and also contributed on special teams.

vs. New Orleans (9/15) Made his first start of the season at linebacker where he notched seven tackles.

vs. Baltimore (9/22) Tallied four tackles while also seeing action on special teams

at N.Y. Giants (9/26) Played in his 30th career game where he saw action on special teams and on defense.

at Pittsburgh (10/6) Contributed on special teams where he notched

vs Detroit (10/13) Made his second start of the season, leading the team with nine tackles and also picked up half a sack, one tackle for loss and a pass breakup.

3 Brandin Cooks, WR

Games/Starts: 2024-4/4 Career-152/139

	Receiving						Rushing				
Rec.					Att.	Yds.	Avg.	Lg	TD		
Last Game		RESE	RVE/IN	JURE	O - KNEE						
2024 9	91	10.1	21t	1	2	2	1.0	5	0		
Career 693	9,364	13.5	98t	58	57	346	6.1	28	2		

Punt Returns Kickoff Returns Yds. Avg. FC Lg TD TD Yds. Avg. Lg 3.8 15

Placed on Reserve/Injured with a knee condition on Oct. 5.

at Cleveland (9/8) Started at wide receiver where he caught four passes for 40 yards and a touchdown. Has caught a touchdown in four consecutive games dating back to Week 16 of last season at Miami (12/24/23), the longest touchdown streak of his career. vs. New Orleans (9/15) Played his 150th career game at wide receiver

where he registered two catches for 19 yards.

vs. Baltimore (9/22) Reeled in two passes for 16 yards.

at N.Y. Giants (9/26) Tallied one reception for 16 yards.

7 Trevon Diggs, CB

Games/Starts: 2024-6/6 Career-53/52

Solo	Tackles Asst –	Tot	Sks/ Yds	Tkl/ Loss	QB Prs	PBU	FF-FR
Last Game3	0 -	3					
2024 19	5 –	24				3	
Career 165	31 -	196	1.0(0)	1(-1)		53	2-1

	Inte	rception	Fumble Recoveries						
No.	Yds.	Avg.	Lq	TD	No.	Yds.	Avg.	Lq	TD
Last Game		•	•				•	·	
2024 1	1	1	1						
Career19	204	10.7	59t	2	1	17	17.0	17	0

- at Cleveland (9/8) Started at cornerback in his first game back from injury where he posted five tackles, one interception and two passes defended. Tallied his 19th career interception which is the second-most by a Cowboys player through the first 48 games of his career, trailing only Everson Walls (25). Diggs currently leads the NFL with 16 interceptions since 2021, despite not playing the final 14 games of the 2023 season due to injury
- vs. New Orleans (9/15) Made his second start of the season at corner where tallied five tackles.
- vs. Baltimore (9/22) Played in his 50th career game at corner where he registered six tackles.
- at N.Y. Giants (9/26) Made his 50th NFL start where he tallied three tackles and a pass breakup.

 at Pittsburgh (10/6) Tallied two tackles.

 vs Detroit (10/13) Registered three tackles.

23 Rico Dowdle, RB

Games/Starts: 2024-6/5

Career-42/5

Rushing Att. Yds. Ava. La TD							Receiving				
Yds.	Avg.	Lg	TD	Rec.	Yds.	Avg.	Lg	TD			
25	5.0	12	0	5	30	6.0	15	0			
246	4.2	13	0	16	13	8.2	22t	2			
631	4.1	21	2	33	275	8.3	32	4			
	Yds. 25 246	Yds. Avg. 25 5.0 246 4.2	Yds. Avg. Lg 25 5.0 12 246 4.2 13	Yds. Avg. Lg TD 25 5.0 12 0 246 4.2 13 0	Yds. Avg. Lg TD Rec. 25 5.0 12 0 5 246 4.2 13 0 16	Yds. Avg. Lg TD Rec. Yds. 25 5.0 12 0 5 30 246 4.2 13 0 16 13	Yds. Avg. Lg TD Rec. Yds. Avg. 25 5.0 12 0 5 30 6.0 246 4.2 13 0 16 13 8.2	Yds. Avg. Lg TD Rec. Yds. Avg. Lg 25 5.0 12 0 5 30 6.0 15 246 4.2 13 0 16 13 8.2 22t			

Kickoff Returns Yds.

No. **Avg.** 23.8 Career 10 238

Special Teams Solo Asst -Tot FR BP **BFG BXP** Career 4

at Cleveland (9/8) In a reserve role, registered eight carries for 26 yards and caught one pass for six yards.

vs. New Orleans (9/15) Started his first career game at running back

where he led the team in rushing yards with seven carries for 30 yards while also tallying four catches for 29 yards.

vs. Baltimore (9/22) Started his second game at running back where he led the team with eight carries for 32 yards while also notching three catches for 24 yards.

at N.Y. Giants (9/26) Made his third consecutive start at running back in his 40th career game where he led the team with 11 carries for 46 yards and also picked up one reception for 15 yards and a touchdown.

at Pittsburgh (10/6) Tallied career-highs in carries (20) and rushing yards (87) while also adding two receptions for 27 yards, including a 22-yard touchdown that gave the Cowboys the lead in the fourth quarter. Registered a career-best 114 scrimmage yards (87 rushing, 27 receiving), his second career game with 100 scrimmage yards. Averaged 4.4 yards-per-carry, the second-highest rushing average of his career (min. 10 carries). Has recorded a receiving touchdown in back-to-back games. The last Cowboys running back with a touchdown catch in consecutive contests within the same season was Robert Thomas in 2000 (at NYG, 10/15 - Ari, 10/22).

vs Detroit (10/13) Carried the ball five times for 25 yards while also

adding five receptions for 30 yards.

15 Ezekiel Elliott, RB

Games/Starts: 2024-6/1 Career-126/108

	Receiving								
Att.	Yds.	Avg.	Lg	TD	Rec.	Yds.	Avg.	Lg	TD
Last Game 8	17	2.1	6	0			_	-	
2024 38	115	3.0	9	1	6	36	6.0	15	0
Career 2,103	9,019	4.3	60t	72	362	2,685	7.4	83t	14

at Cleveland (9/8) Started his first game back in a Cowboys uniform where he recorded 10 carries for 40 yards and a touchdown while also catching two passes for nine yards. Elliott's three-yard touchdown rush was his first as a Cowboy since 2022 at Tennessee (12/29). Tallied his 69th career touchdown as a Cowboy, third in franchise history behind Tony Dorsett (72) and Emmitt Smith (153).

vs. New Orleans (9/15) Carried the ball six times for 16 yards while

also picking up two receptions for 16 yards.

vs. Baltimore (9/22) Recorded three carries for six yards and one

reception for six yards.

at N.Y. Giants (9/26) Played as a reserve running back where he notched five carries for 19 yards and one catch for five yards.

at Pittsburgh (10/6) Served as a reserve and tallied six carries for 17 yards. With 17 rushing yards, he surpassed 9,000 career rushing yards in his 125th career game.

vs Detroit (10/13) Registered eight carries for 17 yards.

85 Princeton Fant, TE

Games/Starts: 2024-1/0 Career-3/0

	Re	ceiving		
Rec.	Yds.	Avg.	Lg	TD
Last Game	PRACT	TCE SQ	UAD	
2024	0	0.0	0	0

vs. New Orleans (9/15) Elevated from the practice squad and saw action on special teams.

87 Jake Ferguson, TE

Games/Starts: 2024-5/5 **Career-38/29**

	K	eceiving		
Re	c. Yds.	Avg.	Lg	TD
Last Game	3 11	3.7	6	0
2024 25	5 240	9.6	27	0
Career118	5 1,175	10.2	40	7
		C	!-1	T

Special Teams Solo Asst -Tot FF **BFG BXP**

at Cleveland (9/8) Started at tight end, catching three passes for 15 yards before leaving the game with a knee injury. vs. New Orleans (9/15) Inactive/Injured-Knee.

vs. New Orleans (9/13) inactive/injured files.

vs. Baltimore (9/22) Led all Cowboys receivers with six receptions for a career-high 95 yards. Surpassed 1,000 career receiving yards and became the second-fastest tight end in Cowboys history (35 games) to reach the 1,000-yard mark, behind Jason Witten (26 games). at **N.Y. Giants (9/26)** Reeled in seven receptions for 49 yards. Sur-

passed 100 career receptions and became the second tight end in Cowboys history to reach the 100-catch mark in his first 36 career

games, joining Jason Witten. at Pittsburgh (10/6) Tallied six receptions for 70 yards. vs Detroit (10/13) Added three receptions for 11 yards.

80 Ryan Flournoy, WR

Games/Starts: 2024-2/0

	Receiving				Rushing				
Rec.	Yds.	Avg.	Lg	TD	Att.	Yds.	Avg.	Lg	TD
Last Game1	12	12.0	12	0			•	_	
2024 1	12	12.0	12	0					

- at Cleveland (9/8), vs. New Orleans (9/15), vs. Baltimore (9/22) and at N.Y. Giants (9/26) Inactive.
- at Pittsburgh (10/6) Made his Cowboys debut primarily playing special
- vs Detroit (10/13) Recorded his first NFL stats, catching one pass for 12 yards.

99 Chauncey Golston, DE

Games/Starts: 2024-6/2 Career-53/5

Last Game	Solo As	kles st – 2 –	Tot 5	Sks/ Yds 0.5(-4)	Tkl/ Loss 1(-4)	QB Prs	PBU	FF-FR
2024 Career		3 –	18 97	2.0(-5) 5.5(-26)	1(-4) 4(-11)	5 35	3 5	1-1
			Sn	ecial Teams	:			
	Solo	Asst		Tot FF	FR	BP	BFG	BXP
Last Game 2024 Career	2	2	_	4				1 2

- at Cleveland (9/8) Saw action in a reserve role on defense where he notched two tackles and three quarterback pressures while also contributing on special teams.
- vs. New Orleans (9/15) Served as a reserve defensive end and registered three tackles and one sack. Tallied his second career blocked extra point in the third quarter and was also the last Cowboy to block

an extra point in 2021 at Washington (12/12). vs. **Baltimore** (9/22) Played his 50th career game in a reserve role on the defensive line where he notched one tackle and saw action on special teams.

at N.Y. Giants (9/26) Saw action on defense where he registered two tackles and one quarterback pressure. Part of a defensive line that halted the Giants running game to 1.08 yards-per-carry, the sixth lowest allowed rushing average in franchise history.

at Pittsburgh (10/6) Made his first start of the season where he

notched five tackles, half a sack and three quarterback pressures.

vs Detroit (10/13) Notched his second consecutive start and registered five tackles, half a sack, one tackle for loss and one quarterback pressure.

29 C.J. Goodwin, CB

Games/Starts: 2024-6/0 Career-108/1

Special Teams												
	Solo	Asst	_ '	Tot	FF	FR	BP	BFG	BXP			
Last Game	1	0	_	1								
2024	2	0	_	2								
Career	45	14	_	59	1							
	Ta	ckles		S	ks/	TkI/	QB					
		Asst –	Tot		ds	Loss	Prs	PBU	FF-FR			
Coroor	40	1	4 5				0	0				

		Pι	ınt Retu	ırns		
	No.	Yds.	Avg.	FC	Lq	TD
?areer	Ω		-			

- at Cleveland (9/8) Contributed in a reserve role on defense and primar-
- ily contributed on special teams.

 vs. New Orleans (9/15) Played on special teams.
 vs. Baltimore (9/22) Contributed on special teams in his 105th career game where he recovered an onside kick and made one tackle.

- at N.Y. Giants (9/26) Saw action on special teams. at Pittsburgh (10/6) Contributed on special teams. vs Detroit (10/13) Saw action on special teams and made one special teams tackle.

60 Tyler Guyton, T Games/Starts: 2024-5/5 Career

Career-5/5

- at Cleveland (9/8) Made his NFL debut at left tackle and blocked for an offense that tallied 265 net yards and 102 yards on the ground. Combined with Beebe to become the second rookie offensive lineman
- duo that the Cowboys have started in the season opener.

 vs. New Orleans (9/15) Started at left tackle and blocked for an offense that registered 353 net yards with 68 on the ground.
- vs. Baltimore (9/22) Helped the offense log 412 net yards and 26 first downs. Allowed Prescott to pass for 379 yards and two touchdowns. at N.Y. Giants (9/26) Assisted an offense that netted 293 yards and
- allowed Prescott to pass for 227 yards and two touchdowns. at Pittsburgh (10/6) Suffered a knee injury in the second quarter that kept him out for the remainder of the game but contributed to an offense that recorded a season-high 445 net yards while adding 25 first downs and 109 yards on the ground.
- vs Detroit (10/13) Did not play.

Career

47 Darius Harris, LB

Games/Starts: 2024-1/0 Career-33/6

S Last Game	olo	Tack Ass	les t –	Tot	Sks/ Yds	Tkl/ Loss	QB Prs	PBU	FF-FR
2024 Career		21	_	55	1.5(-18)	2(-4)	2	2	0-2
	Sc	olo	Asst		ecial Teams Tot FF	FR	ВР	BFG	ВХР

vs Detroit (10/13) Elevated from the practice squad where made his Cowboys debut and contributed on special teams but didn't record any statistics.

3

2

52 KJ Henry, DE

Games/Starts: 2024-3/0 Career-13/3

	Tackles		Sks/	TkI/	QB		
Solo	Asst -	Tot	Yds	Loss	Prs	PBU	FF-FR
Last Game0	2 -	2	1.0(-9)				
2024 0	2 -	2	1.0(-9)				
Career14	7 –	21	2.5(-14)	4(-16)	2	2	0-0

vs Detroit (10/13) Made his Cowboys debut where he tallied two tackles and one of Dallas' three sacks while also contributing on special teams.

67 Brock Hoffman, C

Games/Starts: 2024-6/0 Career-26/2

- at Cleveland (9/8) Primarily contributed on special teams and saw limited action on offense late in the fourth quarter.
- vs. New Orleans (9/15), vs. Baltimore (9/22) and at N.Y. Giants (9/26) Saw action on special teams.
- at Pittsburgh (10/6) Contributed on special teams while also briefly stepping in at right guard when Zach Martin left the game for dehy-
- vs Detroit (10/13) Relieved Cooper Beebe at center a few minuted into the fourth guarter when Cooper Rush entered the game.

28 Malik Hooker, S

Games/Starts: 2024-6/6 Career-89/65

Solo	Tackle Asst		Tot	t	Sks/ Yds	Tkl/ Loss	QB Prs	PBU	FF	-FR
Last Game 2	3	_	5	5						
2024 19	9	_	28	3				2		
Career212	107	_	319)	0.0(0)	7(-91)	1	21	1:	2-1
	In	tero	eptio	ons			Fumble	Recove	ries	
No.	Yds.	Α	vġ.	Lq	TD	No.	Yds.	Avg.	Lq	TD
Career12	175	14	1.6	32	0	4	41	10.3	38t	1

Special Teams Solo Asst –1 0 – Career1

Malik Hooker, cont.

- at Cleveland (9/8) Posted five tackles in his 60th career start at safety. vs. New Orleans (9/15) Played his 85th career game at safety where made two tackles
- vs. Baltimore (9/22) Registered five tackles to exceed 300 career
- at N.Y. Giants (9/26) Recorded five tackles and one pass breakup.
- at Pittsburgh (10/6) Tallied six tackles, a season-high, while also adding one pass breakup.
- vs Detroit (10/13) Notched five tackles.

57 Buddy Johnson, LB

	uai	iies/ Stai	Cart						
Last Game	Solo	Tackles Asst –	Tot		Sks/ Yds	TkI/ Loss	QB Prs	PBU	FF-FR
2024 Career		0 -	2	!					
	So		al Tea : –		FF	FR	ВР	BFG	ВХР
Last Game 2024 Career		.0 1	_	1 5					

- at Cleveland (9/8), vs. New Orleans (9/15) and vs. Baltimore (9/22) Inactive.
- at N.Y. Giants (9/26) Made his season debut, playing special teams. at Pittsburgh (10/6) Notched one tackle on special teams. vs Detroit (10/13) Primarily played on special teams.

Career

93 Linval Joseph, DT

Games/Starts: 2024-6/0 Career-192/170

Solo	Tackles Asst		Tot	Sks/ Yds	Tkl/ Loss	QB Prs	PBU	FF-FR
Last Game 2 2024 4 Career 479	1 4 344		3 8 823	1.0(-14) 27.5(-198.0)	57()	1 1 182	6	1-0 9-5
No.	Inte Yds.	erce Avg	ption	s g TD	No.	Fumble I	Recoveri Avg.	es Lg TD

at Cleveland (9/8) Saw action in a reserve role on defense tallying one tackle.

16.0

80

- vs. New Orleans (9/15) Served in a reserve role for the defensive line where he made two tackles.
- vs. Baltimore (9/22) Saw action in a reserve role as a defensive tackle where he tallied one tackle.
- at N.Y. Giants (9/26) Contributed on the defensive line in his 190th career game. Part of a defensive line that halted the Giants running game to 1.08 yards-per-carry, the sixth-lowest allowed rushing average in franchise history
- at Pittsburgh (10/6) Tallied one tackle, a sack and a forced fumble, his first sack and forced fumble as a Cowboy. Marked his first sack since 2023 while playing for Buffalo at Philadelphia (11/26) and first forced fumble since 2019 while playing for Minnesota against Washington
- vs Detroit (10/13) Made three tackles and one quarterback pressure.

50 Eric Kendricks, LB

Games/Starts: 2024-5/5 Career-142/132

Solo Last Game	Tackle Asst	– To		Sks/ Yds URED -	TkI/ Loss CALF/SH	QB Prs HOULDER	PBU	F	F-FR
2024 24 Career 682				.0(-8.0) 5(-139)	1(-2) 48(-99)	4 40	2 9		1-0 6-6
No.	In Yds.	tercept Avg.		TD	No.	Fumble I Yds.	Recove Avg.	ries Lg	TD
Last Game	8 141	8.0 14.1	8 77t	0 2	6	27	4.5	24	0

Career......10 141 14.1 77t 2

- at Cleveland (9/8) Made his debut in a Cowboys uniform where he started at linebacker. Recorded eight tackles, 2.0 sacks, an interception, two quarterback pressures and one pass defended. Became the third player in franchise history to tally an interception and 2.0 sacks in the same game (Jim Jeffcoat; against NYG, 12/15/1985 and Tommy Haynes; @NYJ, 10/4/87). Kendrick's 2.0 sacks tied for the second-most in his career.
- vs. New Orleans (9/15) Started at linebacker where he led the team with eight tackles
- vs. Baltimore (9/22) Made his 130th career start where he led the team with 12 tackles. at N.Y. Giants (9/26) Led the team with 14 tackles, a season high.
- at Pittsburgh (10/6) Registered a team-leading 10 tackles while also tallying two pressures, one pass breakup and a forced fumble.
- vs Detroit (10/13) Inactive/Injured Calf/Shoulder.

94 Marshawn Kneeland, DE

Games/Starts: 2024-5/1 Career-5/1

	ckles sst -	To:	t Yo	ks/ ts NJURE	TkI/ Loss ED - KNE	QB Prs	PBU	FF-FR
2024 6					1(-5)	6	1	
Solo	Asst		pecial 1		FR	ВР	BFG	ВХР
Last Game 1	0	_	1					

Placed on Reserve/Injured with a knee injury on Oct. 9.

at Cleveland (9/8) Made his NFL debut on defense while recording four tackles, four quarterback pressures and one pass defended.

vs. New Orleans (9/15) Played in a reserve role on the defensive line where he registered one tackle and saw some action on special teams.

vs. Baltimore (9/22) Registered two tackles on defense while also contributing on special teams.
 at N.Y. Giants (9/26) Played as a reserve on the defensive line where he

tallied two tackles, one tackle for loss and two quarterback pressures while also contributing on special teams, making a tackle. Part of a defensive line that halted the Giants running game to 1.08 yards-per-

carry, the sixth lowest allowed rushing average in franchise history. at Pittsburgh (10/6) Started his first NFL game where he recorded two tackles. Suffered a knee injury in the first quarter that kept him out for

the remainder of the game.

88 CeeDee Lamb, WR

Games/Starts: 2024-5/5 **Career-71/66**

Re	eceiving			Rushing					
Yds.	Avg.	Lg	TD	Att.	Yds.	Avg.	Lg	TD	
89	12.7	27	0	1	2	2.0	2	0	
467	14.6	65t	2	8	37	4.6	12	0	
5,612	13.1	92t	34	51	355	7.0	33	3	
	Yds. 89 467	Yds. Avg. 89 12.7 467 14.6	89 12.7 27 467 14.6 65t	Yds. Avg. Lg TD 89 12.7 27 0	Yds. Avg. Lg TD Att. 89 12.7 27 0 1 467 14.6 65t 2 8	Yds. Avg. Lg TD Att. Yds. 89 12.7 27 0 1 2 467 14.6 65t 2 8 37	Yds. Avg. Lg TD Att. Yds. Avg. 89 12.7 27 0 1 2 2.0 467 14.6 65t 2 8 37 4.6	Yds. Avg. Lg TD Att. Yds. Avg. Lg 89 12.7 27 0 1 2 2.0 2 467 14.6 65t 2 8 37 4.6 12	

		Pu	nt Retu	rns			Kickoff Returns				
	No.	Yds.	Avg.	FC	Lg	TD	No.	Yds.	Avg.	Lg	TD
Career	38	311	8.2	18	27	0	1	47	47.0	47t	1

- at Cleveland (9/8) Started at wide receiver, catching five passes for 61 yards and picked up 25 more yards on the ground across three carries. His 25 rushing yards marked the third-most rushing yards in
- vs. New Orleans (9/15) Led all Cowboys receivers with four catches for 90 yards and a touchdown. With 90 receiving yards, Lamb (5,296) passed Frank Clarke (5,214) for seventh on the Cowboys all-time receiving yards list.

vs. Baltimore (9/22) Reeled in four passes for 67 yards. Extended his streak to 10-straight games, including post season, with at least four catches and 50 yards. That is the longest active streak among wide receivers in the NFL, and Michael Irvin is the only other Cowboys to

produce a streak of more than nine games (11, 1991-92). at **N.Y. Giants (9/26)** Led all Cowboys receivers with seven receptions for 98 yards and one touchdown while adding eight rushing yards on three carries. Recorded his 22nd career game with 100-plus scrimmage yards, fourth all-time among Cowboys receivers, trailing Michael Irvin (47), Tony Hill (26) and Bob Hayes (24). His 52-yard touchdown reception in the second quarter was the second-longest touchdown catch of his career. Since 2023, he has tallied three touchdown receptions from 50-plus yards, tied for the second-most over that span, trailing only Tyreek Hill (five).

CeeDee Lamb, cont.

at Pittsburgh (10/6) Notched five receptions for 62 yards. Recorded at least four receptions in 38 consecutive games, tied with Julio Jones for the second-longest such streak in NFL history. Tallied at least four receptions and 50 receiving yards in 12 straight games, the longest active stretch among NFL wide receivers and the longest streak in franchise history

vs Detroit (10/13) Led the Cowboys with seven receptions for 89 yards. He has recorded at least four receptions in 39 consecutive games, the second-longest such streak in NFL history. Only Michael Thomas (43) games) has a longer streak of four-plus receptions. Notched at least four receptions and 50 receiving yards in 13 straight games, the longest active stretch among NFL wide receivers and the longest streak in franchise history.

15 Trey Lance, QB

Games/Starts: 2024-0/0

Career-8/4

Att Career102	Com 56	Yds 797 5		ssing Yds/Att 7.8	TD 5		Sk/Yds 6/24		tng 84.5
Att Career54	. Yds.		j. L			Rec.	ceiving . Avg.	Lg	TD

at Cleveland (9/8), vs. New Orleans (9/15), vs. Baltimore (9/22), at N.Y. Giants (9/26), at Pittsburgh (10/6) and vs. Detroit (10/13) Inactive/third quarterback.

90 DeMarcus Lawrence, DE

Games/Starts: 2024-4/4 Career-141/123

Solo	Tackle Asst		Tot	Sks/ Yds	Tkl/ Loss	QB Prs	PBU	FF-FR
Last Game		R	ESER	VE/INJURE	D - FOOT			
2024 4	9	_	13	3.0(-19)	1(-2)	8	0	1-0
Career 240	166	-	406	61.5(-482)	61(-147)	330	22	21-8

	Inte	rception	าร		Fumble Recoveries					
No. Career2		Avg. 26.5		TD 1	No. 8		Avg. 3.0	-9	TD 1	

• Placed on Reserve/Injured with a foot injury on Oct. 1.

at Cleveland (9/8) Started his 120th game at defensive end where he registered three tackles, 2.0 sacks, one tackle for loss, five quarter-back pressures and a forced fumble. With his sack in the third quarter, Lawrence (59.5) passed Tony Tolbert (59.0) for 11th all-time on the Cowboys sack list.

vs. New Orleans (9/15) Started at defensive end where he tallied three

tackles and two quarterback pressures.

vs. Baltimore (9/22) Notched five tackles to exceed 400 career tackles in his 140th career game at defensive end.

at N.Y. Giants (9/26) Tallied two tackles, one sack and a quarterback

pressure. Recorded his ninth career sack against Daniel Jones, his highest sack total against any quarterback in his career. Part of a defendant sive line that halted the Giants running game to 1.08 yards-per-carry, the sixth lowest allowed rushing average in franchise history. Left the game in the third quarter with a foot injury.

55 Carl Lawson, DE

Games/Starts: 2024-4/1 Career-78/32

Solo	Tackle: Asst	_	Tot	Sks/ Yds	Tkl/ Loss	QB Prs	PBU	FF-FR
Last Game1	1	_	2			2		
2024 1	2	_	3	0.5(-1)		8		
Career 70	52	-	122	27.5(-175)	27(-150)	112	0	3-1

Fumble Recoveries Interceptions Yds. No. Avg. TD No. Yds. Avg. Lg TD Career 0

Signed to the active roster on Oct. 9.

vs. Baltimore (9/22) Elevated from the practice squad where he made his Cowboys debut in a reserve role on the defensive line.

- at N.Y. Giants (9/26) Elevated from the practice squad where he registered three quarterback pressures and contributed on special teams. Part of a defensive line that halted the Giants running game to 1.08 yards-per-carry, the sixth-lowest allowed rushing average in franchise history.
- at Pittsburgh (10/6) Elevated from the practice squad for the third time where he registered his first half sack as a Cowboy and added one tackle and three quarterback pressures.
- vs Detroit (10/13) Made his first start as a Cowboy where he registered two tackles and two quarterback pressures.

2 Jourdan Lewis, CB

Games/Starts: 2024-6/3 Career-105/54

Last Game	Solo	Tackle Asst		Tot	-	Sks/ Yds	Tkl. Loss		QB Prs	PBU		FF-FR
2024 Career	12	9 72	_	21 334	ĺ	.5(-46)	10(-20))	3	3 39		0-1 4-9
Career	No.	In Yds. 140	terce Av	٠ġ.		TD	No. 9	Fum Yds		ecove Avg. 0.9	Lį	
ourour		Spec		eam			Att.		ushii Avo	1g _	.g	TD
Career		3	0	-	3 urns		2	12	6.0		7ť	0
Career	No.	Yds.		/g.	Lg	TD						

- at Cleveland (9/8) Started his 100th career game at corner where he tallied six tackles
- vs. New Orleans (9/15) Made two tackles and notched a pass break-
- vs. Baltimore (9/22) Started at corner where he recorded two tackles. at N.Y. Giants (9/26) Registered six tackles, tying his season high and tallied pass breakup
- at Pittsburgh (10/6) Made a start at corner where he tallied one tackle, one pass breakup and a fumble recovery. vs Detroit (10/13) Recorded four tackles.

35 Marist Liufau, LB

Games/Starts: 2024-6/3 Career-6/3

Solo Last Game 0 2024 5	2 -	Tot 2	Sks/ /ds	Tkl/ Loss 1(-3)	QB Prs	PBU	FF-FR
So Last Game	lo Asst	Special - Tot	Teams FF	FR	ВР	BFG	ВХР

at Cleveland (9/8) Made his NFL debut as a reserve linebacker where he notched one tackle and a quarterback pressure. Was also a contributor on special teams where he recorded one tackle.

vs. New Orleans (9/15) Started his first career NFL game and regis-

- tered four tackles while also seeing action on special teams.

 vs. Baltimore (9/22) Recorded two tackles while also contributing on special teams
- at N.Y. Giants (9/26) Made his second NFL start where he tallied three tackles and one tackle for loss while also making a tackle on special teams.
- at Pittsburgh (10/6) Registered one tackle and one pass breakup. vs Detroit (10/13) Notched two tackles in his third NFL start while also contributing on special teams.

40 Hunter Luepke, RB

Games/Starts: 2024-6/1 Career-23/1

	R	Receiving							
Att.	Yds.	Avg.	Lg	TD	Rec.	Yds.	Avg.	Lg	TD
2024 4 Career 10	14 33	3.5 3.3	6 9	0	7 10	91 109		24 24	0

Kickoff Returns Yds. Avg. Lg 15

Special Teams										
Solo	Asst -	Tot	FF	FR	BP	BFG	BXP			
Last Game										
2024 2	3 -	5								
Career5	4 –	9								

at Cleveland (9/8) Was a contributor on offense, catching two passes for 18 yards and played special teams where he registered one tackle.

vs. New Orleans (9/15) Saw action in a reserve role on offense and

- contributed on special teams.

 vs. Baltimore (9/22) Played in his 20th career game where he caught two passes for 41 yards, a career high, and recorded one special teams tackle.
- at N.Y. Giants (9/26) Recorded two carries for eight yards while also catching two passes for 14 yards and made three tackles on special
- at Pittsburgh (10/6) Made his first career start where he tallied one reception for 18 yards and added two carries for six yards.
- vs Detroit (10/13) Saw action on offense and special teams but did not record any statistics.

70 Zack Martin, G

Games/Starts: 2024-6/6 Career-158/158

at Cleveland (9/8) Started the season opener at right guard and blocked for an offense that tallied 265 net yards and 102 yards on the ground.

vs. New Orleans (9/15) Blocked for an offense that registered 353 net

yards with 68 on the ground.

vs. Baltimore (9/22) Helped the offense log 412 net yards and 26 first downs in his 155th career game. Allowed Prescott to pass for 379 yards and two touchdowns.

at N.Y. Giants (9/26) Assisted an offense that netted 293 yards and allowed Prescott to pass for 227 yards and two touchdowns.

at Pittsburgh (10/6) Blocked for an offense that recorded a sea-

- son-high 445 net yards while adding 25 first downs and 109 yards on the ground.
- vs Detroit (10/13) Helped the offense log 251 net yards and 53 yards on the ground.

24 Israel Mukuamu, S

Games/Starts: 2024-6/0 Career-39/3

S Last Game	olo	Tackles Asst –	Tot	Sk Yd	s/ Is	Tkl/ Loss	QB Prs	PBU	FF-FR
2024 Career		4 -	21				1	2	0-1
Career	No. 1	Intere Yds.	ception Avg. 0.0		TD	No. 1	Fumble F Yds. -3	Recoveri Avg. -3.0	
	So	olo Ass		ecial T Tot	eams FF	FR	ВР	BFG	ВХР
Last Game 2024 Career			_ _ _	1 2 5					

- at Cleveland (9/8) Saw action in the season opener and served as a reserve safety while contributing on special teams.
- vs. New Orleans (9/15) Played in his 35th career game where he predominately played special teams and saw limited action at safety.

 vs. Baltimore (9/22) Contributed on special teams.

 at N.Y. Giants (9/26) Registered one tackle on special teams.

 at Pittsburgh (10/6) Primarily played on special teams.

- vs Detroit (10/13) Made one special teams tackle.

97 Osa Odighizuwa, DT

Games/Starts: 2024-6/6 Career-56/52

	Tackle	es		Sks/	Tkl/	QB		
Solo	Asst	_	Tot	Yds	Loss	Prs	PBU	FF-FR
Last Game2	2	_	4			2		
2024 9	8	_	17	0.5(-1)	1(-2)	15	1	
Career77	67	_	144	9.5(-66)	16(-46)	79	1	1-0

- at Cleveland (9/8) Started at defensive tackle where he registered three tackles and three quarterback pressures. Earned his 130th ca-
- vs. New Orleans (9/15) Made a start at defensive tackle and recorded two tackles, one tackle for loss, a quarterback pressure and his first career pass breakup.
- vs. Baltimore (9/22) Registered three tackles and two quarterback pressures.
- at N.Y. Giants (9/26) Made his 50th start where he tallied four tackles and four quarterback pressures. Part of a defensive line that halted the Giants running game to 1.08 yards-per-carry, the sixth-lowest allowed rushing average in franchise history.

at Pittsburgh (10/6) Recorded one tackle, a half sack and three quar-

terback pressurés

Career

vs Detroit (10/13) Notched four tackles and added two guarterback pressures.

27 Amani Oruwariye, CB

Games/Starts: 2024-3/2 Career-56/38

Solo	Tackle Asst	_	Tot	Sks/ Yds	Tkl/ Loss	QB Prs	PBU	FF-FR
Last Game 4 2024 10 Career 151	2	_	12	0.0(0)	1(-1) 5(-12)	0	1 3 27	0-2
			antiona	0.0(0)	- ()	hla	Dogovori	

No.		tercepti Avg.		TD	No	Fumble Recoveries No. Yds. Ava. La			
Last Game	ius.	Avy.	Ly	יוו	NO.	ius.	Avy.	Ly	TD
2024 1	0	0.0	0	0					
Career 10	73	8.1	50	0	2	0	0.0	0	0

Special Teams Tot Solo Asst -0

- at N.Y. Giants (9/26) Elevated from the practice squad where he made his Cowboys debut, finishing with three tackles, one tackle for loss, two pass breakups and a game-clinching interception. Tallied his 10th career interception and first since the 2021 season finale with Detroit.
- at Pittsburgh (10/6) Elevated from the practice squad were he made his first start for the Cowboys and recorded four tackles while playing every defensive snap.
- vs Detroit (10/13) Elevated from the practice squad for the third time this season where he started at corner and registered five tackles and a pass breakup.

13 DeMarvion Overshown, LB

Games/Starts: 2024-6/5 Career-6/5

Solo	Ass	cies st –	Tot	Yds	Loss	Prs	PBU	FF-FR
Last Game4	1	_	5			1		1-0
2024 29	14	_	43	1.0(-3)		4	2	1-0
Career 29		-		1.0(-3)		4	2	1-0
				ecial Teams				
So	olo	Asst	-	Tot FF	FR	BP	BFG	BXP
Last Game								
2024	2	2	_	4				
Coroor		2		1				

- at Cleveland (9/8) Made his NFL debut and first career start at linebacker. Recorded nine tackles, one sack and a quarterback pressure while also notching two special teams tackles. The last Cowboys player to record a sack in his NFL debut was Charles Tapper in 2017 against the N.Y. Giants (9/10).

 vs. New Orleans (9/15) Played in a reserve role at linebacker where
- he registered five tackles.
- vs. Baltimore (9/22) Made his second start at linebacker where he tallied six tackles and saw some action on special teams.

DeMarvion Overshown, cont.

at N.Y. Giants (9/26) Tallied nine tackles and one pass breakup while

also making one special teams tackle.

at Pittsburgh (10/6) Registered nine tackles, two pressures and a pass breakup while also adding a special teams tackle.

vs Detroit (10/13) Recorded five tackles, one quarterback pressure and his first cover forced five tackles. and his first career forced fumble.

11 Micah Parsons, DE

Games/Starts: 2024-4/4

Career-54/54

Solo Last Game	Tackles Asst – Tot INACT	Sks/ Yds IVE/INJURE	TkI/ Loss :D - FOOT	QB Prs	PBU	FF-FR
2024 10 Career 123	8 - 18 69 - 192		1(-4) 25(-66)	21 223	1 9	7-4
No. Career	Interception Yds. Avg.			Fumble 1 Yds. 36		ries Lg TD 36t 1

- at Cleveland (9/8) Recorded three tackles, one sack, 11 pressures and one pass breakup. With his sack, has recorded 4.0 career sacks in season openers. Tallied at least 1.0 sack in three consecutive season openers.

vs. New Orleans (9/15) Notched four tackles and three pressures.
vs. Baltimore (9/22) Registered seven tackles, a season high, and three quarterback pressures.

at N.Y. Giants (9/26) Tallied four tackles, one tackle for loss and four quarterback pressures. Part of a defensive line that halted the Giants running game to 1.08 yards-per-carry, the sixth-lowest allowed rushing average in franchise history.

at Pittsburgh (10/6) and Detroit (10/13) Inactive/Injured - Foot.

98 Jordan Phillips, DT

Career 122/62 Games/Starts: 2024-2/0

Solo Last Game	Tackles Asst – Tot RESERVE/IN	Sks/ Tkl/ Yds Loss JURED - WRIST	QB Prs	PBU	FF-FR
2024 0 Career 120	1 - 1	1.0(-183) 36(-198)	2 53	17	0-1 3-3
	Interceptions		Fumble I	Recoveri	es

Avg. Avg. **Lg** Yds. TD No. Yds. TD Career1 () 0.0 0

• Placed on Reserve/Injured with a wrist injury on Sept. 18. at Cleveland (9/8) Made his Cowboys debut where he served in a reserve role for the defense. Tallied one tackle, two pressures and a fumble recovery.

vs. New Orleans (9/15) Saw action playing as a reserve defensive tackle.

4 Dak Prescott, QB

Games/Starts: 2024-6/6 Career-120/120

Passing										
Att	Com	Yds	Pct	Yds/Att	TD	Int	Lng	Sk/Yds	Rtng	
Last Game33	17	178	51.5	5.4	0	2	27	4/26	42.2	
2024 224	142	1,602	63.4	7.2	8	6	65t	16/98	85.5	
Career4,097	2,737	31,061	66.8	7.6	210	80	92t	251/1,515	98.3	

	R	ushing				Rec	eiving		
Att.	Yds.	Avg.	Lg	TD	Rec.	Yds.	Avg.	Lg	TD
Last Game1	1	1.0	Ĩ	0			_	_	
2024 9	25	2.8	8	1					
Career 416	1.909	4.6	42	29	1	11	11.0	11t	1

- at Cleveland (9/8) Opened the season 19-of-32 (59.4) for 179 yards with one touchdown and no interceptions after signing a four-year extension prior to kickoff. Added one rush for three yards and a first down. Won back-to-back season openers for Dallas for the first time since 2012-2013.
- vs. New Orleans (9/15) Completed 27-of-39 passes (69.2) for 293 yards, one touchdown and two interceptions while also adding two rushes for 12 yards.

- vs. Baltimore (9/22) Completed 28-of-53 passes for 379 yards and two touchdowns while adding a rushing touchdown. Achieved his 27th career 300-yard passing game, second in franchise history behind Tony Romo (46 games). Surpassed 30,000 career passing yards to become the ninth quarterback in NFL history to reach the mark in his first 117 career games. Recorded his 21st career game with a rushing touchdown and a passing touchdown in the same game, most in franchise history and second-most among NFL quarterbacks since 2016 (Josh Allen, 37 games). With his two rushes, Prescott (412) passed Roger Staubach (410) for the most rush attempts by a quarterback in
- franchise history.

 at N.Y. Giants (9/26) Went 22-of-27 (81.5%) for 221 yards and two touchdowns while recording a 125.5 passer rating, his highest in a game since the 2023 Thanksgiving matchup against Washington (142.1). This marked his 62nd career game with a 100.0 passer rating, second in franchise history behind Tony Romo (67 games). Won 13 consecutive starts against the New York Giants, becoming the fourth quarterback in NFL history to register 13 consecutive wins against an opponent. With his two passing touchdowns, has thrown 29 career touchdowns against the Giants, the most against any opponent

in his career.

at Pittsburgh (10/6) Completed 29-of-42 pass attempts (69.0%) for 352 yards with two touchdowns and two interceptions. Led a 15-play, 70-yard game-winning drive to seal the Cowboys victory. Notched his 23rd career game-winning drive, fifth among NFL quarterbacks since he was drafted in 2016. Tallied his second 300-yard passing game of the season, becoming one-of-four quarterbacks to have multiple 300-yard passing games in 2024. Improved his career record in primetime games to 26-11 (.703) and is one-of-four quarterbacks with a winning percentage of .700-or-higher in primetime starts since 1970 (minimum 25 starts), joining Steve Young (.767, 23-7), Joe Montana (.733, 22-8) and Peyton Manning (.723 47-18).

vs Detroit (10/13) Went 17-of-33 (51.5%) for 178 yards with two interceptions in his 120th carroer game while also adding one rush for

terceptions in his 120th career game while also adding one rush for

one yard.

76 Asim Richards, T

Games/Starts: 2024-6/0 Career-14/0

at Cleveland (9/8) Served in a reserve role on the offensive line contributing mostly on special teams.

vs. New Orleans (9/15) Saw limited action on special teams in his 10th career game

vs. Baltimore (9/22) Contributed in a limited capacity on special teams. at N.Y. Giants (9/26) Saw minimal action on special teams. at Pittsburgh (10/6) Contributed on special teams.

vs Detroit (10/13) Relieved Tyler Smith at left tackle a few minutes into the fourth guarter when Cooper Rush entered the game.

10 Cooper Rush, QB

Games/Starts: 2024-3/0 Career-29/6

Passing											
Att	Com	Yds	Pct	Yds/Att	TD	Int	Lng	Sk/Yds	Rtng		
Last Game11	8	46	72.7	4.2	0	1	15	0/0	42.2		
2024 14	9	52	64.3	3.7	0	1	15	0/0	41.4		
Career 250	152	1,671	60.8	6.7	8	6	73t	11/76	81.3		

	Rushing					Receiving			
Att.	Yds.	Avg.	Lg	TD	Rec.	Yds.	Avg.	Lg	TD
Last Game1	2	2.0	2	0			•	•	
2024 2	1	0.5	2	0					
Career34	7	0.2	15	0					

at Cleveland (9/8) Entered the game in the fourth guarter on the final possession and took a knee to secure the Cowboys victory.

vs. New Orleans (9/15) Came into the game late in the fourth quarter on the Cowboys last possession where he completed one pass for six yards.

vs. Baltimore (9/22), at N.Y. Giants (9/26) and at Pittsburgh

(10/6) Did not play.

vs Detroit (10/13) Entered the game early in the fourth quarter where he completed 8-of-11 passes for 46 yards and an interception while also adding one rush for two yards.

86 Luke Schoonmaker, TE

Games/Starts: 2024-6/1 Career-23/1

Receiving								
c.	Yds.	Avg.	Lq	TD				
		·	Ū					
8	56	7.0	15	0				
6	121	7.6	18t	2				
	c. 8 6	c. Yds. 8 56	c. Yds. Avg. 8 56 7.0	c. Yds. Avg. Lg 8 56 7.0 15				

		Special Tea	ams					
	Solo	Asst -	Tot	FF	FR	BP	BFG	BXP
Career	2	0 -	2					

- at Cleveland (9/8) Played on offense and contributed on special teams in the season opener.
- vs. New Orleans (9/15) Made his first NFL start at tight end and tallied six receptions for 43 yards - both career highs. Also saw limited action on special teams
- vs. Baltimore (9/22) Saw action in his 20th career game at tight end, notching one reception for five yards, while also contributing on special teams.
- at N.Y. Giants (9/26) Contributed as a reserve tight end and saw action on special teams
- at Pittsburgh (10/6) Played as a reserve where he caught one pass for eight yards and saw action on special teams.
- vs Detroit (10/13) Saw action as a reserve tight end and also contributed on special teams.

44 Trent Sieg, LS

Games/Starts: 2024-6/0 Career-103/0

Special Teams										
	Solo	Asst	_	Tot	FF	FR	BP	BFG	BXP	
Last Game										
2024	2	0	_	2						
Career	5	3	_	8						

- at Cleveland (9/8) Contributed clean snaps on six punts, four field goals and three extra points while also making two special teams tackles.
- vs. New Orleans (9/15) Added clean snaps on four field goals, one PAT and one punt.
- vs. Baltimore (9/22) Tallied clean snaps in his 100th career game on four punts, two field goals and one extra point.

 at N.Y. Giants (9/26) Contributed clean snaps on three field goals, three punts and two extra points.
- at Pittsburgh (10/6) Snapped on three field goals, two extra points and one punt
- vs Detroit (10/13) Added clean snaps on three field goals and two punts.

58 Mazi Smith, DT

Games/Starts: 2024-6/6 Career-23/9

Solo	Tackle Asst	-	Tot	Sks/ Yds	Tkl/ Loss	QB Prs	PBU	FF-FR
Last Game2	1	_	3					
2024 10	5	_	15		1(-3)	1		
Career	11	_	29	1.0(-9)	3(-8)	6		

- at Cleveland (9/8) Started at defensive tackle where he contributed to a defense who allowed 54 total yards and just one first down in the first half, its lowest since 2023 against the N.Y. Giants (11/12; 27 yards).
- vs. New Orleans (9/15) Made his fifth career start at defensive tackle where he registered one stop.
- vs. Baltimore (9/22) Played in his 20th career game where he tallied three tackles
- at N.Y. Giants (9/26) Registered four tackles, a season high, while also adding one tackle for loss and a quarterback pressure. Part of a defensive line that halted the Giants running game to 1.08 yards-per-carry, the sixth-lowest allowed rushing average in franchise history. at Pittsburgh (10/6) Tallied four tackles.
- vs Detroit (10/13) Recorded three tackles.

73 Tyler Smith, G Games/Starts: 2024-6/6 Career

Career-37/37

- at Cleveland (9/8) Started at left guard and blocked for an offense that tallied 265 net yards and 102 yards on the ground.

 vs. New Orleans (9/15) Blocked for an offense that registered 353 net
- yards with 68 on the ground. **vs. Baltimore (9/22)** Helped the offense log 412 net yards and 26 first downs. Allowed Prescott to pass for 379 yards and two touchdowns.
- at N.Y. Giants (9/26) Assisted an offense that netted 293 yards and allowed Prescott to pass for 227 yards and two touchdowns. at Pittsburgh (10/6) Started at left guard but then shifted to left tackle
- when Tyler Guyton left the game with a knee injury in the second quarter and blocked for an offense that recorded a season-high 445 net yards while adding 25 first downs and 109 yards on the ground.

 vs Detroit (10/13) Started at left tackle in place of Tyler Guyton and helped the offense log 251 net yards and 53 yards on the ground.

89 Brevyn Spann-Ford, TE

Games/Starts: 2024-6/0 Career-6/0

	Receiving									
	Rec.	Yds.	Avg.	Lg	TD					
Last Game										
2024	2	20	10.0	13	Ω					

2024.

- at Cleveland (9/8) Made his NFL debut at tight end where he served as a blocker and played on special teams.
- vs. New Orleans (9/15) Contributed on offense at tight end and saw
- limited action on special teams.

 vs. Baltimore (9/22) Saw limited action on offense and special teams.

 at N.Y. Giants (9/26) Assisted on offense and special teams in a limited capacity
- at Pittsburgh (10/6) Recorded his first career receptions as a Cowboy, reeling in two receptions for 20 yards.
- vs Detroit (10/13) Saw action on offense as a reserve tight end and also contributed on special teams.

78 Terence Steele, T Games/Starts: 2024-6/6 Career-68

Career-68/63

- at Cleveland (9/8) Started the season opener at right tackle and blocked for an offense that tallied 265 net yards and 102 yards on the ground.
- vs. New Orleans (9/15) Blocked for an offense that registered 353 net
- yards with 68 on the ground.

 vs. Baltimore (9/22) Helped the offense log 412 net yards and 26 first downs in his 65th career game. Allowed Prescott to pass for 379 yards and two touchdowns.
- at N.Y. Giants (9/26) Assisted an offense that netted 293 yards and allowed Prescott to pass for 227 yards and two touchdowns.

 at Pittsburgh (10/6) Blocked for an offense that recorded a season
- high 445 net yards while adding 25 first downs and 109 yards on the
- vs Detroit (10/13) Helped the offense log 251 net yards and 53 yards on the ground.

81 John Stephens, TE

Games/Starts: 2024-0/0 Career-0/0

		Re	eceiving		
	Rec.	Yds.	Avg.	Lq	TD
Last Game		IN	ACTIVE	•	
2024					
Career					

- at Cleveland (9/8), vs. New Orleans (9/15), vs. Baltimore (9/22) Inactive/Injured Hamstring. at N.Y. Giants (9/26), at Pittsburgh (10/6) and vs Detroit (10/13)

30 Juanyeh Thomas, S

Games/Starts: 2024-5/0

Tackles

Career-21/1

Last Game	Solo	Asst -	Tot	_	ds	Loss	Prs	PBU	FF-FR
2024 Career	1	0 – 6 –	1 20				1	4	
	Sol		l Tear –		FF	FR	ВР	BFG	ВХР
Last Game 2024 Career		4 1			1 1			1	

		Punt Returns Yds. Avg. FC Lg TD					Kickoff Returns				
	No.	Yds.	Avg.	FC	Lg	TD	No.	Yds.	Avg.	Lg	TD
Last Game			_		_				_	_	
2024							6	144	24.0	33	0
Career							6	144	24.0	33	0

at Cleveland (9/8) Saw action in the season opener on defense where he made one tackle and predominately played special teams.

vs. New Orleans (9/15) Registered his first stats as a returner, returning four packets for 86 yards (21.5 avg) while also seeing limited action as a reserve safety.

vs. Baltimore (9/22) Fielded two kickoff returns for 58 yards (29.0 avg), while also registering two special teams tackles. at N.Y. Giants (9/26) Contributed on special teams, making one tackle

and forcing a fumble in his 20th career game.

at Pittsburgh (10/6) Primarily played on special teams and made two

vs Detroit (10/13) Contributed on special teams and saw limited action on defense.

18 Jalen Tolbert, WR

Games/Starts: 2024-6/6 Career-31/13

		Receiving									
	Rec.	Yds.	Avg.	Lq	TD						
Last Game	4	43	10.8	26	0						
2024	24	290	12.1	48	2						
Career	48	570	11.9	48	4						

			Special	Teams				
	Solo	Asst -	· Tot	FF	FR	BP	BFG	BXP
Career	2	0 -	- 2					

at Cleveland (9/8) Started at wide receiver where he caught one pass for 12 yards.

vs. New Orleans (9/15) Made a start at receiver where he tallied six receptions for 82 yards.
vs. Baltimore (9/22) Reeled in three receptions for 42 yards and his

first touchdown of the season on his 10th career start while also contributing on special teams.

at N.Y. Giants (9/26) Caught three passes for 24 yards. at Pittsburgh (10/6) Led all Cowboys receivers with seven receptions for 87 yards, both career-highs, in his 30th career game. Also reeled in a career-long 48-yard reception in the second quarter along with the game-winning touchdown. The touchdown pass with 20 seconds left was the fourth-latest go ahead score in team history (2015 Romo to Witten, :07, NYG, 1967 Reeves to Meredith, 10:, Was., 2007 Romo to Witten, :18, Det.) Four of his seven receptions resulted in a first down, a career-high.

vs Detroit (10/13) Reeled in four receptions for 43 yards and two first downs.

9 KaVontae Turpin, WR

Games/Starts: 2024-6/1 Career-39/1

Last Game 4 2024 13 Career 26		Receiving Avg. 6.0 9.9 10.2	Lg 12 34 34t	TD 0 1 4	Att. 1 4 18	Rus Yds. 6 3 130	6.0 0.8 7.2	Lg 6 6 46	TD 0 0 1
No. Last Game	Pu Yds. 96 478	nt Retur Avg. 19.2 10.2		t 1	No. 4 7 38	Kickoff Yds. 194 301 1,101	Return Avg. 48.5 43.0 29.0	Lg 79 79 79	TD 0 0 0
So	lo A	S _I sst –	pecial T Tot	eams FF	FR	ВР	BFG	E	ЗХР

at Cleveland (9/8) Saw action on offense but predominately served as the teams KR/PR on special teams. Returned one kickoff for 34 yards and returned five punts for 96 yards and a touchdown. His 60yard punt return for a touchdown was the first touchdown return of his career and the longest punt return of his career. It was Dallas' first punt return for a touchdown since 2017, when Ryan Switzer had an 83-yard touchdown return against Washington (11/30). The last time Dallas had a punt return for a touchdown in the season opener was in 1992 when Kelvin Martin returned a punt for a touchdown against Washington (9/7). Turpin became the fourth player in Cowboys history to record a punt return touchdown, a rushing touchdown and a receiving touchdown with the team. Only Bob Hayes, Kevin Williams and Wane McGarity have accomplished all three.

vs. New Orleans (9/15) Played in his 35th career game where he primarily served as the teams returner, tallying one kickoff return for 35 yards. Also caught two passes for four yards and registered one

carry for two yards.

vs. Baltimore (9/22) Tallied career-highs in receptions (three) and receiving yards (51) while recording his fourth career touchdown reception, first of the season.

at N.Y. Giants (9/26) Served as the team's primary returner on where he fair caught one punt and was a reserve receiver.

at Pittsburgh (10/6) Reeled in a career-best four receptions for 50 yards, the second-most of his career. Added one kickoff return for 38

vs Detroit (10/13) Made his first career start and caught four passes for 24 yards and added one rush attempt for six yards. Returned four kicks for 194 yards, the sixth-most kick return yards in a game in franchise history. The last Cowboys player with more kickoff return yards was Felix Jones in 2008 (247; vs. Phi 9/15). Returned a career-long 79-yard kick. His previous career-long kick return was 63 yards twice 2023 against the LA Rams (10/29) and 2022 at Philadelphia (10/16). Averaged 48.5 yards-per-return on kickoffs, the highest kickoff return average in franchise history (min. three kick returns).

42 Deuce Vaughn, RB

Games/Starts: 2024-4/0 Career-11/0

	R	ushing				Rec	eiving		
Att.	Yds.	Avg.	Lg	TD	Rec.	Yds.	Avg.	Lg	TD
Last Game			-IN	IACTIVE					
2024 7	20	2.9	4	0	2	14	7.0	8	0
Career 30	60	2.0	13	0	9	54	6.0	11	0
No.		t Return Avg. – F		g TD	No.	Kickoff Yds.	Return Avg.		TD
Career4	19	4.8	1 1	Ī 0			_	_	

Career4 19 at Cleveland (9/8) Registered one carry for four yards and saw action

on special teams. vs. New Orleans (9/15) Added four carries for 11 yards and one re-

ception for six yards while seeing limited action on special teams. vs. Baltimore (9/22) Played in his 10th career game where he carried the ball twice for five yards and added one reception for eight yards. at N.Y. Giants (9/26) Saw limited action on offense and special teams.

at Pittsburgh (10/6) and vs Detroit (10/13) Inactive.

41 Nick Vigil, LB

Games/Starts: 2024-5/0 Career-102/53

Solo	Tackle Asst		Tot	Sks/ Yds	Tkl/ Loss	QB Prs	PBU	FF-FR
Last Game1	1	_	2					
2024 1	2	_	3					
Career 254	173	-	427	5.0(-22)	16(-56)	10	17	2-5

	Interceptions					Fumble Recoveries				
No. Career3		Avg. 24.0			No. 5		Avg. 2.6			

Special Teams

FR

BP

BFG

BXP

	Solo	Asst	_	Tot
Last Game				
2024		0	_	2
Career		11	_	23

Signed to Dallas' active roster on Oct. 5.

- at Cleveland (9/8) Elevated from the practice squad and played on both defense and special teams, making his debut in a Cowboys uniform. Made two tackles, one on defense and the other on special
- vs. New Orleans (9/15) Elevated from the practice squad for the second time this season where he saw action on defense and special
- vs. Baltimore (9/22) Elevated from the practice squad for the third time where he played on special teams in his 100th career game and notched a special teams tackle.

at Pittsburgh (10/6) Contributed on special teams. vs Detroit (10/13) Tallied two defensive tackles and also played on special teams.

79 Matt Waletzko, T

Games/Starts: 2024-0/0

Career-3/0

at Cleveland (9/8), vs. New Orleans (9/15), vs. Baltimore (9/22), at N.Y. Giants (9/26), at Pittsburgh (10/6) and vs Detroit (10/13) Inactive.

92 Carlos Watkins, DT

Games/Starts: 2024-4/0 Career-76/37

Solo	Tackles Asst -	Tot	Sks/ Yds	Tkl/ Loss	QB Prs	PBU	FF-FR
Last Game0	1 –	1			1		
2024 0	3 -	3			1		
Career 73	73 –	146	6.0(-29)	16(-46)	13	7	1-3

	Interceptions				Fumble Recoveries				
No. Career1		Avg. 29.0	Lg 29t	TD	No. 3	Yds. 0	Avg. 0.0	Lg	TD

• Signed with Dallas on Sept. 18 vs. Baltimore (9/22) Played in his first game back in a Cowboys uniform four days later as a reserve defensive lineman.

at N.Y. Giants (9/26) Saw action as a reserve on the defensive line.

at Pittsburgh (10/6) Recorded two tackles.

vs Detroit (10/13) Tallied one tackle and one quarterback pressure.

91 Tyrus Wheat, DE

Games/Starts: 2024-4/0 Career-16/0

		ckles Isst –	Tot	Sks/ Yds	Tkl/ Loss	QB Prs	PBU	FF-FR
Last Game 2024 Career	5	1 – 4 – 4 –	3 9 11	0.5(0) 0.5(0)	1(-1) 1(-1)	2 5 5		
	Solo	Asst		ecial Team Tot FF		ВР	BFG	ВХР
Last Game 2024 Career	0	1	_	1 5		1		

- at Cleveland (9/8) Registered two tackles on defense and made one tackle on special teams.
- vs. New Orleans (9/15) Primarily played on special teams while also

- tallying two tackles on defense.

 vs. Baltimore (9/22) and at N.Y. Giants (9/26) Inactive.

 at Pittsburgh (10/6) Saw a more prominent role on the defensive line when Marshawn Kneeland exited the game early with a knee injury. Capitalized on his reps, contributing four tackles, half a sack, one tackle for loss and three quarterback pressures.
- vs Detroit (10/13) Logged three tackles and two pressures.

54 Sam Williams, DE

Games/Starts: 2024-0/0-IR Career-32/0

2024	Solo	Tackles Asst		Tot R	Sks/ Yds ESERVE/II	TkI/ Loss	QB Prs Knee	PBU	FF-FR
Career	20	19	_		8.5(-53)		37	1	2-3
					ecial Team				
Career	So	lo As 4	sst ·	<u> </u>	Tot FF 4	FR	BP	BFG	BXP

• Tore his ACL in his left knee during a training camp practice. Underwent surgery later in the summer and spent the season on Reserve/Injured.

6 Donovan Wilson, S

Gail	ies/ Start	S. 2U	24-0/	0	Caree	1-/2/4	13		
Solo Last Game3	Tackles Asst – 3 –	Tot 6	Y	ks/ ds ()(-9)	Tkl/ Loss	QB Prs	PBU	FF-I	FR
2024 13 Career 221	23 – 117 –	36	1.0)(-9) (-69)	1(-1) 8(-20)	1 17	2 12	6-	5
No. Last Game	Interd Yds.	eption Avg.	s Lg	TD	No.	umble F Yds.	Recoveri Avg.		ΓD
2024 1 Career 6	0 5	0.0	0 5	0	0 2	0	0.0 0.0	0	0
_	olo Assi		ecial [*] Tot	Teams FF	FR	ВР	BFG	вх	P
Career	10 1	_	11						

- at Cleveland (9/8) Started at safety where he recorded two tackles and a pass breakup.
- vs. New Orleans (9/15) Made his 45th career start where he tallied seven tackles one interception and a pass breakup.

 vs. Baltimore (9/22) Notched eight tackles, a season high.

 at N.Y. Giants (9/26) Registered six tackles and one quarterback pres-

- at Pittsburgh (10/6) Recorded seven tackles and one tackle for loss. vs Detroit (10/13) Tallied six tackles and his first sack of the season for nine yards. Now has 9.5 career sacks, third-most by a Cowboys safety since 1982.