

NEWS RELEASE

ONE COWBOYS WAY ★ FRISCO, TEXAS 75034 ★ P:972.497.4959 ★ WWW.DALLASCOWBOYS.COM

Preseason Game #1

DALLAS COWBOYS VS JACKSONVILLE JAGUARS SATURDAY, AUGUST 12, 2023

AT&T STADIUM - ARLINGTON, TEXAS - 4:00 P.M. (CDT)

COWBOYS AT CAMP

The Dallas Cowboys opened training camp on July 26 at the Residence Inn at River Ridge in Oxnard, Calif. The main phone number for the Cowboys Public Relations office, 972-497-4959, has been forwarded to camp.

QUICK FACTS:

Dallas Cowboys (0-0) vs. Jacksonville Jaguars (0-0)



Preseason Series Record: Series is tied 3-3

Last Preseason Meeting: Jacksonville 34, @ Dallas 14, Aug. 29, 2021

> Regular Season Series Record: Series is tied 4-4

Last Regular Season Meeting: @ Jacksonville 40, Dallas 34 (OT), Dec. 18, 2022

🖈 PRESEASON NOTABLES 🗅

A win would mark the first time Dallas opened up the preseason with a victory since 2017 against Arizona (8/3) at the Hall of Fame Game in Canton, Ohio.

For the first time since 2011, the Dallas Cowboys will open the preseason at home in the confines of AT&T Stadium. The last time Dallas played its preseason opener at home, they defeated Denver 24-23 in front of 74,045 fans at AT&T Stadium.

Overall Preseason Record: 137-151-2 AT&T Stadium Preseason Record: 12-13 Mike McCarthy Overall Preseason Record: 30-29

Practice

THIS WEEK'S SCHEDULE \star

Tues., Aug. 8 10:15 a.m. 11:00 a.m. 1:00 p.m. Wed., Aug. 9 10:00 a.m. 11:45 a.m. Thurs., Aug. 10 10:15 a.m. 11:00 a.m. 1:00 p.m. Fri., Aug. 11

Sat., Aug. 12

Players available Mock Game Players available Coach McCarthy availability Practice Players available

Coach McCarthy press conference

Team travel to Dallas

4:00 p.m. (CDT) Kickoff vs. Jacksonville Jaguars all times PDT unless specified

PUBLIC RELATIONS CONTACTS

Tad Carper	972-497-4953	tcarper@dallascowboys.net
Scott Agulnek	972-497-4956	sagulnek@dallascowboys.net
Joe Trahan	972-497-4552	jtrahan@dallascowboys.net
David Abbruzese	972-497-4355	dabbruzese@dallascowboys.net
Bronte Hermesmeye	r.972-497-4252	bhermesmeyer@dallascowboys.net
Sara Littlejohn	972-497-4803	slittlejohn@dallascowboys.net
Emily Robbins	972-497-4359	erobbins@dallascowboys.net
Whitney Faulkner	972-497-4955	wfaulkner@dallascowboys.net
Allie Christmann	972-497-4259	achristmann@dallascowboys.net

🕇 DALLAS COWBOYS OMG ★

The Dallas Cowboys website can be found at <u>www.NFLOMG.com</u>. Please follow the link and click on the Cowboys logo to access the team's page.

The Cowboys site contains the complete 2023 Media Guide, all weekly game notes and packets, player bios and rosters, Cowboys staff information and bios, weekly flip cards, a game tracker, all team and individual records and statistics, historical information, daily press releases and much more.

username: cowboysguest password: cowboys2023

🕆 COWBOYS PR ON TWITTER 🗲

The official Twitter account of the Dallas Cowboys Public Relations team (@DallasCowboysPR) will provide pertinent stats, information, transactions, game updates and more throughout the week and on gameday. Follow us for the most up-to-date info related to the Cowboys organization.

🕇 RADIO & TELEVISION 🖈

TELEVISION KTVT CBS 11

Play-by-Play: Kyle Youmans Analysts: Bill Jones and Isaiah Stanback Sideline Reporter: Hailey Sutton

TELEVISA (Spanish) Play-by-Play: Enrique Burak Analyst: Toño De Valdés Sideline Reporter: Memo Schutz

TELEXITOS (Spanish) Play-by-Play: Victor Villalba Analyst: Luis Perez Sideline Reporter: Ambar Garcia

<u>RADIO</u>

KRLD-FM - 105.3 The Fan Play-by-Play: Brad Sham Analyst: Babe Laufenberg Sideline Reporter: Kristi Scales

KMVK-FM 107.5 La Grande (Spanish) Play-by-Play: Victor Villalba Analyst: Luis Perez Sideline Reporter: Ambar Garcia

🕇 Cowboys Summer Training Camp 🚽



The Dallas Cowboys returned to Oxnard, California to open their 64th training camp in 2023 at the Residence Inn at River Ridge. The 2023 camp, presented by American Airlines, marks the 44th year that the team has prepped for the upcoming season in California and the 17th time that the Cowboys have spent all, or a portion of, its camp at the Oxnard location. Dallas came back to the west coast permanently in 2012 after training in the Alamodome in San Antonio prior to the 2011 season.

The Cowboys are one-of-seven teams who will spend camp away from their facilities - Buffalo, Carolina, Indianapolis, Kansas City, LA Rams and Pittsburgh. Excluding 2020, the 25 NFL clubs that are opting to "stay home" this summer trails only 2021 for the most such teams since 2000. Teams considered to be "staying home" hold camp at their respective practice facility, home stadium or at a site within 10 miles of their team headquarters. In 2000, only 10-of-31 (32 percent) teams stayed close to home.

Training camp in Oxnard will conclude on Tuesday, Aug. 18, as the team will depart to Seattle for a preseason contest against the Seahawks on Aug. 19. The team will return to Texas after the Seattle preseason game and wrap up the final portion of Cowboys training camp at Ford Center at The Star in Frisco, Texas, with selected practices open to the public.

r Training Camp History ★

June 3, 1960 – The newly formed Dallas Cowboys franchise announced that it will train at Pacific University in Forest Grove, Oregon. Rookies reported on July 9.

May 24, 1961 – Due to its proximity to their first exhibition game against Minnesota in Minneapolis, the Dallas Cowboys moved training camp to St. Olaf College in Northfield, Minn. Camp opened on July 9.

June 8, 1962 – The Dallas Cowboys moved their training camp site to the campus of Northern Michigan College on the shores of Lake Superior in Marquette, Mich. Rookies reported on July 13.

July 12, 1963 – Because the team played three of its first four preseason games on the west coast, the Dallas Cowboys moved training camp to California Lutheran College in Thousand Oaks, Calif. This camp, which was the first of 27 at CLC, opened on July 12.

Dec. 6, 1989 – For the first time in the 30-year history of the team, the Dallas Cowboys trained in Texas as the club announced its 1990 training camp would be held at St. Edward's University in Austin, Texas. This camp, the first of eight at St. Ed's, opened on July 22.

Feb. 17, 1998 – The Cowboys began a four-year stay at Midwestern State University in Wichita Falls, Texas, with their 1998 camp. The first camp at Midwestern State University opened on July 16. In 2001, the Cowboys split camp between Midwestern State and the Residence Inn in Oxnard, Calif., spending two weeks at each location.

May 17, 2002 – The Cowboys continued their commitment to fans in the state of Texas by announcing the 2002 training camp will take place at the Alamodome in San Antonio, Texas. The camp, which ran for four weeks, opened on July 26. The Cowboys returned to the Alamodome again in 2003.

Oct. 24, 2003 – The Cowboys announced a return to California for training camp. For the 2004-06 seasons, the Cowboys conducted their entire training camp in Oxnard, Calif., at the Residence Inn at River Ridge, using practice fields provided by The City of Oxnard. The Cowboys opened their first returned camp on July 30, 2004.

May 4, 2006 – The Dallas Cowboys announced a five-year commitment to once again call the City of San Antonio its summer home beginning in 2007. The Alamodome, which played host to Cowboys training camps in 2002 and 2003 was again the site for the team's summer practice sessions.

Summer, 2010 – The Dallas Cowboys held a split camp, spending the first portion in the Alamodome in San Antonio and the second at the Residence Inn at River Ridge in Oxnard.

July, 2012 – The Dallas Cowboys returned to Oxnard, California for all of training camp at the Residence Inn at River Ridge after spending the 2011 training camp in San Antonio at the Alamodome.

August, 2017 – After spending the first four weeks of training camp in Oxnard, California, the Dallas Cowboys returned home to hold their first ever training camp practices at their new practice facility at The Star in Frisco. Six training camp practices were held inside Ford Center and open to the public.

August, 2020 – For the first time in franchise history, the Cowboys spent all of training camp at The Star in Frisco due to COVID-19 restrictions.

July, 2021 – The Cowboys return to Oxnard, California for training camp after spending 2020 training camp in Frisco.



★ DALLAS COWBOYS DIGITAL ★



The Official Home Of The Dallas Cowboys



The Dallas Cowboys official website offers the best collection of timely articles, press conferences and videos, combined with the best spot to purchase tickets and order merchandise from the Cowboys Pro Shop. From the latest news to the latest apparel, there is no better place to visit than DallasCowboys.com.

Daily Podcasts

Talkin' Cowboys – True to its name, the "Talkin' Cowboys" podcast delivers knowledgeable, entertaining coverage of America's Team. This lineup has a blend of experience, youth and a former NFL player. Host Kyle Youmans is joined by Patrik Walker, Nick Harris and former Cowboys draft pick Isaiah Stanback for a daily dose of Cowboys coverage.

Cowboys Break – This daily show is serious about the Cowboys, without taking themselves too serious in the process. This one-hour podcast enters its 19th season, hosted by Derek Eagleton, along with Nick Eatman, Bryan Broaddus and Ambar Garcia. The crew discusses the current state of the team, including fan opinion from calls and social media, giving analysis on the day-to-day events with a mix of historical perspective.

Hangin' with the Boys – If you're looking for some guys that enjoy talking about Cowboys football but also enjoy giving each other a hard time and having fun, then this is the show for you. Join six-time Pro Bowler Nate Newton, former Cowboys receiver Jesse Holley, along with Kurt Daniels as they aren't afraid to get off-topic from time to time. And you never know who might be calling into the show.

Mick Shots – You can't find more experience on one show than this one, featuring Mickey Spagnola, who has covered the Cowboys since the 1980s. One of the players on the team back then - Everson Walls - has plenty of stories to tell and they're joined by longtime DFW media personality Bill Jones.

Players' Lounge – They joined the Cowboys together in 2010. Both undrafted and both playing safety. So why wouldn't Barry Church and Danny McCray have their own podcast? The two dissect the game like no other and have veteran media personality Newy Scruggs guiding the way and Hek'ma Harrison providing his insight as well.

Girls Talk, 'Boys Talk – One of the newest daily podcasts, GTBT covers the Cowboys like never seen before. A lineup of all females, this crew gives their opinions of the team, from anything to formations and alignments to stories from the locker room and the sidelines. A team of Hailey Sutton, lisha Morrison and Jess Navarez break down the Cowboys from every angle.





WinStar World Casino & Resort, the Casino of the Dallas Cowboys, is the presenting partner of this upcoming Saturday's Cowboys–Jaguars game. On gameday, be sure to stop out to the WinStar tent at the Miller LiteHouse for your chance to win WinStar/Cowboys prizes. WinStar will also be providing Cowboys rally towels for the first 50,000 fans available upon entry. WinStar is proud to be the Casino of the Dallas Cowboys.

$^{\prime\prime}$ Throwing it back to last summer ~

\star 2022 PRESEASON RECORD \star

	Record: 2-1	
Opponent	<u>W/L</u>	<u>Score</u>
@ Denver @ LA Chargers	L	7-17
@ LA Chargers	W	32-18
vs. Seattle	W	27-26

🕇 TURPIN TIME ★

The Dallas Cowboys signed KaVontae Turpin following his breakout season in the 2022 USFL spring football league, where he earned league MVP honors as an offensive weapon and return specialist. Turpin was one of the highlights of the 2022 preseason, returning both a kickoff and punt for a touchdown in the second preseason game at the LA Chargers.

Turpin was the only NFL player in the 2022 preseason with a kick return touchdown or punt return touchdown, solidifying a spot on the Cowboys 53-man roster.



★ GROUND GAME ★

In 2022 Malik Davis was fourth among all NFL preseason rushers with 132 yards on 31 carries (4.3 avg.). As a team, Dallas ranked seventh in the 2022 preseason in rushing yards-per-game (128.0). Davis will receive carries once again this preseason, along with

Davis will receive carries once again this preseason, along with rookie running backs Deuce Vaughn and Hunter Luepke. Vaughn, one of the most decorated players in college football in 2022, was the first player in Kansas State's program with 1,000 rushing yards and 1,000 receiving yards in a career. Luepke comes from North Dakota State, where he was a three-time All-American and rushed for 1,665 yards and 24 touchdowns while catching 38 passes for 494 yards and nine touchdowns in his four-year career at North Dakota State.



🕆 MAKING AN IMPACT 🔸

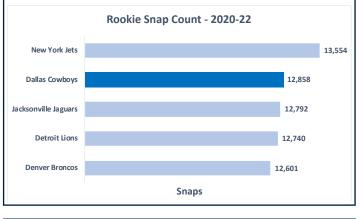
Over the last decade (2012-22), the Dallas Cowboys have relied on the draft to develop young players and finish building the roster for the upcoming season. Dallas has consistently hit on its draft picks in recent years, including two-time All-Pro linebacker Micah Parsons and two-time Pro Bowlers in CeeDee Lamb and Trevon Diggs.

The Cowboys have also been successful in the later rounds of the draft and rely on rookies to play a key role in all three phases of the game. In 2022 Dallas' rookies combined for 145 games played, 41 games started and 4,902 snaps, the sixth-most snaps among rookies in the NFL.

Most Snaps By Rookies - NFL 2022								
Team	Offense	Defense	ST	Total				
Chicago	1,281	3,354	1,811	6,446				
Seattle	2,625	2,243	773	5,641				
Houston	1,751	3,143	657	5,551				
Kansas City.	641	2,917	1,508	5,066				
Tennessee	2,072	1,693	1,150	4,915				
Dallas	2,075	1,244	1,583	4,902				
N.Y. Giants	1,758	2,387	748	4,893				
Tampa Bay	2,056	700	1,506	4,262				
N.Y. Jets	1,641	1,790	696	4,127				
Atlanta	1,557	1,804	672	4,033				

Led by 2022 first round pick Tyler Smith (1,095 snaps), Cowboys rookies played the fourth-most offensive snaps in the league (2,075). Cornerback DaRon Bland, who led the team with five interceptions in 2022, led all Dallas defensive rookies with 573 snaps.

Since Mike McCarthy arrived in 2020, Cowboys rookies have played the second-most snaps in the NFL, trailing only the N.Y. Jets.



PASS BREAKUP UNIT

Dallas' secondary in 2022 ranked eighth in the NFL in pass defense, allowing a mere 200.9 net passing yards-per-game. In the 2022 preseason, the Cowboys were the only NFL team to have three players with three-or-more pass breakups.

2022 Preseason Pass Breakup Leaders - NFL

Player	PBU	Player	PBU
Michael Jackson, Sea		Corey Ballentine, Atl	3
Nahshon Wright, Dal	4	Coby Bryant, Sea	3
Israel Mukuamu, Dal	3	Kris Boyd, Min	3
Samuel Womack, SF	3	DaRon Bland, Dal	3
Tae Hayes, Car	3	DaMarcus Fields, NO	



Since 2014, the Cowboys have seen 16 rookie free agents make the 53-man roster out of training camp, tied for 14th in the NFL in that span. Most recently in 2022, Dallas had three rookie free agents on the initial 53-man roster (Markquese Bell, Peyton Hendershot and Dennis Houston.

MIKE McCARTHY Head Coach

Baker University Head Coach: 17th Year ● NFL: 30th Year ● Cowboys: 4th Year

🖞 WINNING HEAD COACH 🛧

The Dallas Cowboys named Mike McCarthy the ninth head coach in franchise history on Jan. 5, 2020. Along with 13 years of head coaching experience and 13 additional years as an assistant coach in the NFL, McCarthy came to Dallas with a 125-77-2 regular season coaching record - all with the Green Bay Packers (2006-18).

After a 6-10 record in 2020, a 12-5 record in 2021, and a 12-5 mark in 2022, he owns the fifth-most wins (20th all-time) and sixth-highest winning percentage (.614) among qualifying active NFL coaches. His teams have qualified for the postseason 11 times, won six NFC North Division titles and one NFC East title, made four NFC Championship Game appearances and took home a Super Bowl XLV championship.

Most Regular Season Wins by Active Head Coach									
Coach	Years	Won	Loss	Tied	Pct				
Bill Belichick	1991-2022	298	152	0	.662				
Andy Reid	1999-2022	247	138	1	.641				
Mike Tomlin	2007-2022	163	93	2	.636				
Pete Carroll	1994-2022	161	112	1	.589				
Mike McCarthy	2006-2022	155	97	2	.614				
John Harbaugh	2008-2022	147	95	0	.607				
Ron Rivera	2011-2022	98	90	2	.521				

\star 2023 ASSISTANT COACHES \star

(S) Sideline; (B) Booth

OFFENSE							
Brian Schottenheimer (S)	Offensive Coordinator						
Jeff Blasko (B)	Run Game Coord./Running Backs						
Ramon Chinyoung Sr. (S)	Quality Control/Asst. Offensive Line						
Ryan Feder (B)	Offensive Asst./Game Management						
Will Harriger (B)	Quality Control/Offensive Asst.						
Evan Harrington (S)	Offensive Assistant						
Chase Haslett (B)	Assistant Tight Ends						
Robert Prince (S)	Wide Receivers						
Mike Solari (S)	Offensive Line						
Scott Tolzien (B)	Quarterbacks						
Lunda Wells (S)	Tight Ends						

DEFENSE

Dan Quinn (B)	Defensive Coordinator
Aden Durde (S)	Defensive Line
Sharrif Floyd (Ś)	Quality Control/Asst. Defensive Line
Al Harris (Š)	Defensive Backs
	Asst. Defensive Backs
Scott McCurley (S)	Linebackers
Pete Ohnegian (B)	Quality Control/Defensive Asst.
Eric Simonelli (B)	Quality Control/Analytics
	Quality Control/Asst. Linebackers
Joe Whitt Jr. (B)	Secondary/Defensive Pass Game Coord.
()	5

SPECIAL TEAMS

John Fassel (S)	Special Teams Coordinator
Rayna Stewart (B)	

STRENGTH AND CONDITIONING

)Strength and Conditioning Coordinator
Cedric Smith (S)	Asst. Strength and Conditioning
Kendall Smith (S).	Asst. Strength and Conditioning



★ TOP OF THE LINE ★

In 2022 Mike McCarthy guided the Cowboys team to key finishes in several areas:

- Takeaways (33)
- st Offe

Offensive Red Zone TD Efficiency (71.4%)

Points-Per-Game (27.5)

⊦ 10

<u>A</u>th

st

Turnover Differential - 2nd in the NFL

★ McCARTHY'S RECORD WHEN...

Below is a look at McCarthy's head coaching record under several different circumstances:

Regular season Postseason Overall	11-10	
September October November December January February	41-19 29-36-1 46-19 5-4	Post 10-10 1-0
Playing at home Playing on the road Playing at AT&T Stadium Playing in prime time	64-62 18-8	5-4 6-6 2-1 4-1
Thursday Saturday Sunday Monday Tuesday	3-1 129-77-2 10-10	3-2 7-8 1-0
Playing against the NFC East Playing against the rest of the NFC Playing against the AFC	110-65-2	5-2 5-8 1-0
Playing on grass surface Playing on artificial surface	103-57-2 52-41	8-7 3-3
Post Bye Post Bye Home Post Bye Road	4-1	
When scoring 30-plus points When team scores first When team leads at halftime	107-37-2	7-2 5-2 10-2

\star McCARTHY'S HEAD COACHING RECORD AND COACHING EXPERIENCE

		Regi	ılar S	eason				Postse	eason	Mc	Carthy		NFI	Ī
Year	Team W	Ľ	Т	Pct.	Result	W	L	Pct.	Result	Team	W	L	T	
2006	Green Bay8	8	0	.500	2nd NFC North					Arizona	3	4	Ō	
2007	Green Bay13	3	0	.813	1st NFC North	1	1	.500	NFC Championship Game	Atlanta	5	4	0	
2008	Green Bay6	10	0	.375	3rd NFC North					Baltimore	2	2	0	
2009	Green Bay11	5	0	.688	2nd NFC North	0	1	.000	Wild Card Game	Buffalo	2	2	0	
2010	Green Bay10	6	0	.625	2nd NFC North	4	0	1.000	Super Bowl XLV	Carolina	4	3	0	
2011	Green Bay15	1	0	.938	1st NFC North	0	1	.000	Divisional Game	Chicago Cincinnati	19 3	2	0	
2012	Green Bay11	5	0	.688	1st NFC North	1	1	.500	Divisional Game	Cleveland	2	1	0	ľ
2013	Green Bay8	7	1	.531	1st NFC North	0	1	.000	Wild Card Game	Dallas	5	3	0	1
2014	Green Bay12	4	0	.750	1st NFC North	1	1	.500	NFC Championship Game	Denver	2	2	Õ	
2015	Green Bay10	6	0	.625	2nd NFC North	1	1	.500	Divisional Game	Detroit	19	7	0	1
2016	Green Bay10	6	0	.625	1st NFC North	2	1	.667	NFC Championship Game	Green Bay	0	1	0	
2017	Green Bay7	9	0	.438	3rd NFC North					Houston	3	1	0	1
2018	Green Bay4	7	1	.375						Indianapolis	2	2	0	
2020	Dallas6	10	0	.375	3rd NFC East					Jacksonville	2	2	0	1
2021	Dallas12	5	0	.714	1st NFC East	0	1	.000	Wild Card Game	Kansas City LA Chargers	2 1	2	0	1
2022	Dallas12	5	0	.714	2nd NFC East	1	1	.500	Divisional Game	LA Chargers	6	3	0	1
Totals	s 155	97	2	.614		11	10	.524		Las Vegas	3	ĭ	Õ	
			-							Miami	3	1	0	
										Minnesota	18	9	2	1

1987-88 1989-91 1992 1993-94 1995-98 1999 2000-04 2005 2006-18	Position, Team Graduate Assistant, Fort Hays State Graduate Assistant, Pittsburgh Wide Receivers, Pittsburgh Offensive Quality Control, Kansas City Chiefs Quarterbacks, Kansas City Chiefs Quarterbacks, Green Bay Packers Offensive Coordinator, New Orleans Saints Offensive Coordinator, San Francisco 49ers Head Coach, Green Bay Packers	Minnesota New England New Orleans N.Y. Giants N.Y. Jets Philadelphia Pittsburgh San Francisco Seattle Tampa Bay Tennessee Washington	
		Totals	1

HEAD COACHES \star

MIKE McCARTHY (155-97-2, 17th Year, 30-20 with Dallas) The Dallas Cowboys named Mike McCarthy the ninth head coach in franchise history on Jan. 8, 2020, and he has led the franchise to back-to-back playoff appearances for the first time since 2006-07. He has also won 12 games in each of the last two seasons, the first time Dallas posted consecutive seasons with 12-plus wins since 1994-95.

McCarthy is in his 17th year as a head coach - 13 with Green Bay and fourth with Dallas - along with 13 years as an assistant coach in the NFL, including six as an offensive coordinator.

As a head coach, McCarthy has racked up a 155-97-2 regular season coaching record, and he owns the fifth-most wins (20th alltime) among active NFL coaches. His teams have qualified for the postseason 11 times, won six NFC North Division titles, one NFC East title, made four NFC Championship Game appearances and took home a Super Bowl XLV championship held at AT&T Stadium in Arlington, Texas, following the 2010 NFL season.

In 2022 McCarthy led the charges of a team that finished 12-5 for the second straight season to mark the first time in his career and the first time for Dallas since 1994-95 to record consecutive 12-plus win seasons. En route to the team's second straight playoff berth (first time since 2006-07), the Dallas offense finished third in the league in points (467, fourth in points-per-game) while the defense led the league in takeaways for the second consecutive season.

During his time in Green Bay, McCarthy was known as a prolific offensive mind and the primary play-caller for the Packers. McCarthy's offense finished fourth in the NFL in total offense and third in points-per-game through his 14-year stint with the club.

McCarthy is only the fourth head coach in NFL history to lead a single franchise to eight-or-more consecutive playoff appearances, joining Tom Landry, Chuck Noll and Bill Belichick. Those eight appearances from 2009-16 were more than the rest of the NFC North Division combined over that span (Minnesota, three; Detroit, three; Chicago, one).

McCarthy's nine playoff appearances overall are the most by a Packers coach since the NFL postseason began in 1933, and he guided the Packers to a franchise-record fourth consecutive division title in 2014. With the victory over Dallas in the 2016 playoffs, Mc-Carthy surpassed Vince Lombardi and Mike Holmgren for the most playoff victories in team history (10).

DOUG PEDERSON (51-45-1, 7th Year, 9-8 with Jac)

2

3

2

8 4

0 4 0

6 5 0

3

2 6 0

155 97

0 3

0 4 ğ

0

0

0

2

3 0

2 0

4

2 0 PCT.

0.429

0.556

0.500

0.500

0.571

0.731

0.600 0.750

0.625

0.500

0.731

0.000

0.750

0.500

0.500

1.000

0.667

0.750

0.750

0.667

0.400

0.429

0.750

0.667

0.667

0.000

0.750

0.500

0.429

0.500

0.455

0.614

The Jacksonville Jaguars hired a two-time Super Bowl champi on, naming Doug Pederson the club's head coach on Feb. 3, 2022

In his first year with Jacksonville, Pederson led the team to its first AFC South title and first playoff appearance since 2017. Oneof-three finalists for AP NFL Coach of the Year, Pederson helped second year quarterback Trevor Lawrence earn his first Pro Bowl berth while the offense recorded the most scrimmage yards in franchise history.

Pederson joined the Jaguars after spending five seasons as the head coach of the Philadelphia Eagles (2016-20), compiling a 46-39-1 record through the regular and postseason. Under Pederson's guidance, the Eagles earned a playoff berth in three consecutive seasons (2017-19) and won two NFC East titles (2017 and 2019). In 2017 Pederson led the Eagles to their first-ever Super Bowl Championship with a 41-33 victory over the Patriots in Super Bowl LII. As a former NFL quarterback, it is no surprise that Pederson

was key in the development of Carson Wentz, who threw for 16,811 yards and 113 touchdowns from 2016-20. Wentz established sev-eral single-season franchise records during his time in Philadelphia including completions (388 in 2019), completion percentage (69.6 pct. in 2018), passing yards (4,039 in 2019) and passing touch-downs (33 in 2017) under Pederson's tutelage.

In 2019 the Eagles claimed their second NFC East division title in Pederson's tenure. Philadelphia made their third straight playoff appearance, and Pederson joined Andy Reid as the only head coaches in Philadelphia history to earn three postseason berths in their first four seasons.

Prior to arriving in Philadelphia, Pederson served as the offen-sive coordinator of the Kansas City Chiefs from 2013-15, helping the team post a 31-17 regular season record over three seasons Pederson helped Alex Smith through the most productive stretch of his career with three consecutive 3,000-vard seasons.

Before joining Kansas City, Pederson coached quarterbacks in Philadelphia (2011-12). Pederson began his pro coaching career as offensive quality control coach with the Eagles from 2009-10.

A 12-year NFL veteran, Pederson played quarterback for the Green Bay Packers, Miami Dolphins, Philadelphia Eagles and Cleveland Browns after originally being drafted by the Carolina Panthers in the 1995 expansion draft. He was part of Packers teams that won Super Bowl XXXI, two NFC Championships (1996 and 1997) and six division titles.



When Dak Prescott returned from a thumb injury in Week 7, the Cowboys led the NFL in third down offense (52.3%) and offensive points-per-game (31.3) for the rest of the 2022 season (Weeks 7-18).

AVOIDING TROUBLE

Throughout his seven-year career, Dak Prescott has found a way to avoid the negative play. Prescott's 2.0% interception rate is fourth among active quarterbacks who have at least 1,500 career pass attempts:

Interception Percentage Among Active QBs Min. 1,500 Attempts

	.,		
Player	Att	INT	INT%
Aaron Rodgers	7,660	105	1.4%
Patrick Mahomes		49	1.6%
Russell Wilson	5,218	98	1.9%
Dak Prescott	3,283	65	2.0%
Derek Carr	4,958	99	2.0%
Jared Goff	3,502	70	2.0%
Kirk Cousins	4,866	105	2.2%
Case Keenum	2,180	78	2.2%
Josh Allen	2,566	60	2.3%
Matthew Stafford	7,128	169	2.4%

Prescott also has the fifth-lowest interception percentage among any quarterback through their first 97 career starts (min. 1,750 attempts):

Lowest Interception Percentage - First 97 Career Starts min. 1.750 attempts

Player	Att	INT	INT%
Patrick Mahomes	2,993	49	1.6%
Aaron Rodgers	3,209	54	1.7%
Justin Herbert	1,966	35	1.8%
Derek Carr	3,413	62	1.8%
Dak Prescott	3,283	65	2.0%

THIRD DOWN DARLING

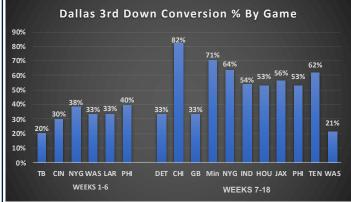
Dak Prescott's ability to make the play that extends the drive on third down should not be overlooked, as he posted a first down on 59-of-124 third down chances in 2022 - the third-highest third down conversion rate among NFL quarterbacks:

Third Down Conversion Rate - 2022 NFL QBs min. 50 third down chances

Player Att	. Conv	. 1stD Pct
Patrick Mahomes, KC 164	82	50.0%
Josh Allen, Buf	84	50.0%
Dak Prescott, Dal 124	59	47.6%
Jimmy Garoppolo, SF. 103	48	46.6%
Joe Burrow, Cin	82	45.6%

Third down chances include passing attempts, quarterback rushing attempts and sacks on third down plays this season.

When Prescott returned from a thumb injury in Week 7, the Cowboys led the NFL in third down offense, converting 52.3% of their third down chances and ranked fifth (45.5%) in the NFL spanning the entire season. Before Week 6, Dallas was 29th in the NFL with a 32.1% third down conversion rate



Dallas converted at least 50.0% of its third downs in seven consecutive games (at Min, 11/20 - at Ten, 12/29), the first time that the Cowboys went seven straight games with a 50.0% conversion rate-or-better since a seven-game streak in 2014 (at Cle, 9/7 - vs. Cin, 10/5).

Below is a breakdown of the Cowboys third down conversions by distance in 2022:

3rd & Short	3rd & Med	3rd & Long	3rd & 10+
(<4 Yds)	(4-6 Yds)	(>6 Yds)	
53-79 (67.1%)	21-51 (41.2%)	31-101 (30.7%)	16-57 (28.1%)
Rank: 4th	Rank: 19th	Rank: t-5th	Rank: 5th

DAK TO THE FUTURE

Midway through his seventh pro season, Dak Prescott ranks first in completion percentage (66.6%), second in passing touchowns (166), third in completions (2,185), attempts (3,283) and passing yards (24,943) and fifth in wins (61) in regular season team history:

Dallas Cowboys All-Time QB Chart				
WINS AS STARTER	PASSING YARDS			
Troy Aikman 94	Tony Romo 34,183			
Roger Staubach 85	Troy Aikman			
Tony Romo 78	Dak Prescott24,943			
Danny White62	Roger Staubach22,700			
Dak Prescott 61	Danny White21,959			
ATTEMPTS	PASSING TOUCHDOWNS			

ALLEMPTS	
Troy Aikman	.4,715
Tony Romo	4,335
Dak Prescott	. 3,283
Roger Staubach	2,028
	. 2,000

COMPLETIONS	COMPLETION PCT		
Troy Aikman	Dak Prescott 66.6%		
Tony Romo	Tony Romo65.3%		
Dak Prescott 2,185	Troý Aikman61.5%		
Danny White 1,761	Danny White59.7%		
Roger Staubach 1,685	Roger Staubach 57.0%		

Tony Romo 247 Dak Prescott..... 166 Troy Aikman..... 165 Danny White 155 Roger Staubach..... 153





Cooper Rush was blitzed on 31.2% of his dropbacks, and he completed 36-of-52 passes (69.2%) when the opponent sent more than five pass rushers - good for second in the NFL against the blitz (min. 30 passes against the blitz).

★ RUSH HOUR 🤿

Cooper Rush recorded an average time to throw of 2.40 seconds on his dropbacks in 2022 - per *PFF*, which tied for third among quarterbacks:

Player T. Brady, TB	Avg Release	Player	Avg Release
T. Brady, TB		K. Murray, A	Ari2.41
J. Burrow, Cin	2.35	C. Wentz, V	Vas2.41
C. Rush, Dal	2.40	T. Tagovailo	oa, Mia2.44
T. Lawrence, Jax.	2.40	A. Dalton, N	NO2.46

\star RUSHING TO A START \star

In the Week 2 win against Cincinnati (9/18), Cooper Rush posted a first quarter passer rating of 155.8, the 10th-highest in a first quarter by a Cowboys passer since 1991 (when data became available). In 2022 Rush helped the offense get off to a quick start, as his 107.4 first quarter passer rating was fifth in the NFL (min. 150 pass attempts) through his five starts:

Highest First Quarter Passer	
Player	
Brock Purdy, SF	127.6 ¯
Ryan Tannehill, Ten	122.6
Jacoby Brissett, Cle	
Jimmy Garoppolo, SF	109.6
Cooper Rush, Dal Patrick Mahomes, KC	107.4
Patrick Mahomes, KC	105.6
Jared Goff, Det	

Below is a quarter-by-quarter breakdown of Rush's passing stats in 2022:

	Att.	Comp.	Yds	TD	INT	Rating
1st Quarter	29	19	273	1	0	107.4
2nd Quarter	43	20	154	1	2	46.9
3rd Quarter	30	21	187	0	0	98.8
4th Quarter	54	30	233	3	1	81.5

🕇 WHAT A RUSH! ★

After leading the Cowboys to a win at Minnesota (10/31) in 2021, Cooper Rush was once again called upon to step in for an injured Dak Prescott in 2022.

In his five starts in 2022, Rush led the Cowboys to four straight wins before falling at Philadelphia (10/16). Including last year's win at Minnesota, Rush is now 5-1 as a starting quarterback. He was the only quarterback in franchise history to win his first five career starts and the 14th quarterback in NFL history to accomplish this feat.

In three of his six starts, Rush led Dallas on a game-winning drive, one-of-nine quarterbacks in NFL history - second in team history to Tony Romo - to lead a game-winning drive in his first six career starts:

Most Game-Winning Drives in First Six Starts - NFL History

Virgil Carter, Min 3	1968	
	987-89	
Danny Kanell, NYG 3	1997	
Daunte Culpepper, Min 3	2000	
Tony Romo, Dal	2006	
Matt Flynn, GB 3 2	2011-13	
Geno Śmith, NYJ 3	2013	
	016-17	
Cooper Rush, Dal 3 2	021-22	

Rush's seven touchdown passes are tied for the fourth-most through a Cowboys quarterback's first six career starts:

Most Passing Touchdowns By a Cowboys QB in First Six Career Starts				
Player	-			
Tony Romo	2006	10		
Danny White	1978-80	9		
Craig Morton	1965-68	8		
Cooper Rush	2021-22	7		
Dak Prescott	2016	7		
Don Meredith	1960-61	7		

With a 107.5 passer rating against Washington (10/2), Rush became the fifth quarterback in NFL history - first in franchise history - to record a passer rating of 90.0-or-higher in each of his first four career starts:

Players with 90.0 Passer Rating			
in First Four Career Starts			
Player, Team	Seasons		
Dan Marino, Mia	1983		
Mark Rypien, Was	1988		
Chad Pennington, NYJ	2002		
Gardner Minshew, Jax	2019		
Cooper Rush, Dal	2021-22		

Rush also became the first quarterback in NFL history to win each of his first four career starts (at MIN, 10/31/21 - vs. WAS, 10/2/22) and record a passer rating of 90.0-or-higher in each win.

🕇 HIDDEN GEM ★

Cooper Rush was an undrafted free agent out of Central Michigan in 2017. Prior to the loss at Philadelphia (10/16), Rush was the fifth undrafted quarterback in the Super Bowl era to win each of his first five career starts:

Undrafted Quarterbacks to Win First Five Career Starts

Super Bowl Era			
Player, Team	Seasons		
Dieter Brock, LAR	1985		
Mike Tomczak, Chi	1986		
Kurt Warner, STL	1999		
Kyle Allen, Car	2018-19		
Cooper Rush, Dal	2021-22		



Tony Pollard rushed for three 30yard touchdowns this season, tied for the most rushing touchdowns from 30 yards-or-more in a season in Cowboys history.

CAN'T TOUCH THIS

Tony Pollard led the Cowboys with 1,007 rushing yards on 510 carries (5.1 avg.) while adding 39 receptions for 371 yards. Pollard's 5.9 yards-per-touch led all NFL running backs in 2022 - min. 150 touches:

Yards-Per-Touch - NFL 2022 min 150 touches

	Yds/Touch
2 1,378	5.94
9 1,880	5.71
5 1,441	5.65
	5.57
9 1,764	5.36
	2 1,378 9 1,880 5 1,441 2 1,516

After finishing second among running backs in rushing aver-age (5.53) in 2021, Pollard continued his efficiency on the ground in 2022. Pollard finished third among running backs with 5.22 vards-per-carry:

Highest Rushing Average Among RBs - 2022				
Player, Team	Att	Yds	Avg.	
Khalil Herbert, Chi	129	731	5.67	
Aaron Jones, GB	213	1,121	5.26	
Tony Pollard, Dal	193	1,007	5.22	
Travis Etienne Jr., Jax		1,125	5.11	

Pollard had a career-high seven games with 100 scrimmage yards in 2022 and has 12 for his career. He was the first Cowboy with seven games of 100-plus scrimmage yards in a season since Ezekiel Elliott had nine in 2019.

Tony Pollard Ca	reer 100-Yard	l Scrimmage	Games
Opp, Date at Min, 11/20/22	Rush Yds	Rec Yds	Tot Yds
at Min, 11/20/22	80	109	189
vs. Chi, 10/30/22	131	16	147
vs. LAR, 12/15/19	131	12	143
at LAC, 9/19/21	109	31	140
vs. SF, 12/20/20		63	132
vs. Mia, 9/22/19	103	25	128
at GB, 11/13/22		13	128
vs. Det, 10/23/22		26	109
vs. Ind, 12/4/22		15	106
at Jax, 12/18/22		31	106
at NYG, 9/26/22		0	
vs. NYG, 10/10/21		28	103

BIG PLAY TONY

Tony Pollard recorded a 57-yard touchdown run at the LA Rams (10/9) just three weeks before outrunning the Chicago Bears defense for a 54-yard touchdown (10/30). Pollard is no stranger to explosive plays, especially on the ground. Since 2020 he has tallied five touchdown runs of 40-plus yards, tied for the most in the NFL in that span:

Most 40-Plus Yard Rushing TDs - 2020-22				
Plaver 40-Yd TD I	Player 40-Yd TD			
<i>Tony Pollard, Dal</i>	Melvin Gordon, Den3 Rashaad Penny, Sea 3 Miles Sanders, Phi3 Justin Fields, Chi3			

Pollard is also one-of-seven players with three-or-more 50vard rushes in the last two seasons:

50-Yd Rush

Most 50-Yard Rushes - 2021-22			
Player 50-Yd Rush	Player	50-Yd Ru	
Jonathan Taylor, Ind 4	D'Andre Swif	ft, Det3	
Derrick Henry, Ten 4	Dalvin Cook,	Min3	
Justin Fields, Chi 4	Kenneth Wall	ker III, Sea.3	
Tony Pollard, Dal 3			

YARDS AFTER CONTACT

Known mostly for his explosive play style, Tony Pollard also showed to be a tough back to bring down, as his 3.82 yards after contact-per-rush led the NFL in 2022, per *PFF* (min. 100 carries):

Yards After Contact Per Rush Attempt - NFL 2022

min. 100 carries			
Player Tony Pollard, Dal Rhamondre Stevenson, N	YAC/Att	Player	YAC/Att
Tony Pollard, Dal	3.82	Tyler Allgeier, Atl	3.58
Rhamondre Stevenson, N	VE.3.81	Raheem Mostert, N	lia3.52
Khalil Herbert, Chi	3.67	Nick Chubb, Cle	3.48
Derrick Henry, Ten	3.60	Josh Jacobs, LV	3.40

Dallas rushers punished opposing defenses after initial con-tact in 2022. The Cowboys totaled 1,577 yards after contact on rushes, sixth in the NFL:

Team F	Rushing Ya	ards After	Contact -	NFL 2022

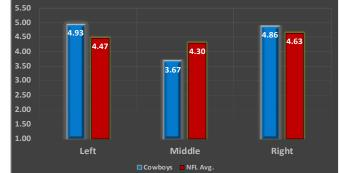
Team	YAC	Team	YAC
Chicago Atlanta Cleveland	2,007	Dallas	1,577
Atlantă	1,807	Carolina	
Cleveland	1,709	Washington	
Tennessee	1,612	N.Y. Giants	
Baltimore	1,592	Philadelphia	

JUST KEEP RUNNING

In 2022, Dallas handed the ball off to ball carriers in the backfield on 465 plays. On rushing plays where a handoff occurred in the backfield, Dallas recorded 142 runs up the middle of the line, 152 runs to the left and 171 runs to the right. The left side of the line is where they experienced the most success, averaging 4.93 yards-per-carry, the sixth-highest rushing average in the NFL when running to the left:

Dallas Cowboys Rushing By Location in 2022 (NFL rank) handoffs occur in the backfield

	Total Rush	Yards	Yards/Att
Left	152 (6)	749 (6)	4.93 (6)
Middle	142 (6)	521 (12)	3.67 (29)
	171 (3)	831 (5) ´	4.86 (10)
Dall	as Cowboys/NFL Rushi	ing Attack by D	irection
5.50			
3.30			





867

CeeDee Lamb, who was named second-team AP All-Pro, did damage when lining up in the slot, as his 867 receiving yards out of the slot led all NFL receivers in 2022.

🛧 NO SILENCING THIS LAMB 🤈

CeeDee Lamb started his Cowboys career loudly, passing Bob Hayes (46) and establishing a franchise record for the most receptions by a Cowboys rookie (74). He continued to make noise in 2021, and combined with his 107 receptions in 2022, Lamb's 260 receptions are the most by a Cowboy in his first three seasons:

Most Receptions by a Co	owboy in First Thi	ree Seasons
Player	Šeasons	Rec
CeeDee Lamb		260
Dez Bryant	2010-12	200
Herschel Walker	1986-88	189
Jason Witten		188

In 2022 against Houston (12/11), Lamb exceeded 1,000 scrimmage yards on the season, his third consecutive season with 1,000 scrimmage yards. Lamb is one-of-five Cowboys players and the only wide receiver - in franchise history to start a career with three consecutive 1,000-scrimmage yard seasons:

Player	
Emmitt Smith	
	6 Seasons (2016-21)
Tony Dorsett.	5 Seasons (1977-81)
	ker
CeeDee Lam	b* 3 Seasons (2020-22)
	*streak is active

CEEDEE'S BIG PLAYS 🕇

CeeDee Lamb caught 24 passes of 20-plus yards in 2022, tied for third in the NFL:

Player	Rec	Player	Rec
Justin Jefferson, Min	28	Travis Kelce, KC	19
Tyreek Hill, Mia	25	Mike Evans, TB	19
CeeDee Lamb, Dal	24	DeVonta Smith, Phi	18
Davante Adams, LV	24	Amari Cooper, Cle	18
A.J. Brown, Phi	23	Christian Kirk, Jax	18
Jaylen Waddle, Mia	21	DeVonta Smith, Phi	18

\star on the lamb \star

CeeDee Lamb quickly rose to the No. 1 receiver spot for the Dallas Cowboys. Lamb recorded two 100-yard receiving games as a rookie in 2020 before tallying three 100-yard games in 2021. Lamb recorded five 100-yard receiving games in 2022, giving him 10 for his career:

CeeDee Lamb Career 100-Yat Opp, Date at GB, 11/13/22	Rec Yds
at NE, 10/17/21	
at Jax, 12/18/22	
vs. NYG, 10/11/20	124
vs. Phi, 12/24/22	
at Min, 10/31/21	112
vs. Atl, 9/20/20	
vs. NYG, 11/24/22	
at TB, 9/9/21	
at Ten, 12/29/22	100

Lamb's 10 career 100-yard receiving games are the second-most 100-yard games by a Cowboys player in his first three seasons:

Most 100-Yard Receiving Games in First Three Seasons

Cowboys History					
Player	100-Yd Gms	Player	100-Yd Gms		
Bob Hayes	13	Dez Bryant.	6		
CeeDee Lam	b10	Michael Gall	up6		
Drew Pearsor	ı8				

SLOT MACHINE

CeeDee Lamb proved to be elusive when lining up as a slot receiver in 2022. Lamb's 867 yards out of the slot were first in the NFL in 2022:

NFL Reception Leaders When Lining Up in The Slot					
Player					
CeeDee Lamb, Dal	356	63	867		
Christian Kirk, Jac	470	61	823		
Justin Jefferson, Min		44	710		
Chris Godwin, TB	420	67	694		
Tyler Boyd, Cin	474	50	688		
Travis Kelce, KC	275	53	657		
Tyreek Hill, Mia	227	48	601		
Amon-Ra St. Brown, Det.	288	61	596		
Mark Andrews, Bal	288	49	594		
Jerry Jeudy, Den	241	39	504		

🖌 SLOT VS. WIDE OUT 🔸

CeeDee Lamb has been a versatile weapon in his first three seasons, splitting time at both slot receiver and on the outside. Below are Lamb's 2022 stats when lining up in the slot position compared to lining up on the outside:

	CeeDee	Lamb,	2022	
--	--------	-------	------	--

<u>Slot</u>
Routes: 356
Targets: 83
Receptions: 63
Receiving Yards: 867
TD: 3

Outside Routes: 214 Targets: 73 Receptions: 44 Receiving Yards: 492 TD: 6

THIRD DOWN PLAYMAKER

Dallas was not shy about targeting its No. 1 wideout in crucial third down situations, as CeeDee Lamb had 17 receptions on third down and long (eight yards-or-more) in 2022, most in the NFL: **Receptions on 3rd Down & Long (Eight-Plus Yds) - 2022**

receptions on ord bown a Long (Light-1 has 1 as) - 2022					
Player	Rec	1stD%	Player	Rec	1stD%
Player CeeDee Lamb T.J. Hockenson Chris Olave	17 15 13	47.8% 19.0% 42.1%	Ameer Abdullah. Five tied	13 12	21.4%

\star THE ARCHER γ

The Dallas Cowboys added a speedy, big-play threat to their offense when they traded for Brandin Cooks this past offseason. Heading into his 10th NFL season, Cooks has shown the ability to take the top off a defense at any point of the game.

Since Cooks entered the league in 2014, his 36 receptions of 40-plus yards are tied for second in the NFL:

40-Plus Yard Receptions - 2014-22				
Player	40-Yd Rec.	Player	40-Yd Rec.	
Tvreek Hill	40	Mike Evans	32	
Brandin Cooks		Davante Adams	32	
DeSean Jackson		Antonio Brown	31	
T.Y. Hilton	32	Odell Beckham Jr	[.] 31	
Stefon Diggs	32	Amari Cooper		

Cooks is also tied for the third-most receiving touchdowns of 40 yards-or-more, trailing only Tyreek Hill and DeSean Jackson, in that span:

Receiving TDs of 40-Plus Yards - 2014-22				
Player	TDs	Player	TDs	
Tyreek Hill	25	Tyler Lockett	15	
DeSean Jackson	19	Antonio Brown	13	
Brandin Cooks	15	Amari Cooper	13	
Odell Beckham Jr	15			

\star CONSISTENTLY COOKING \star

Brandin Cooks has been traded four times in his career, and the Cowboys will be his fifth team since he entered the league in 2014. Despite being traded to four different teams, Cooks' production has not stopped. He joined Brandon Marshall as the only players in NFL history to record at least 1,000 receiving yards in a season with four different teams.

In his nine-year career, Cooks has recorded six 1,000-yard seasons, tied for fourth among active players.

Most 1,000-Yard Receiving Seasons - Active Players

	sons Player	Śeasons
Mike Evans, TB	9 Amari Coo	oper, Cle6
Travis Kelce, KC		lopkins, Ten6
Julio Jones	7 A.J. Greer	n6
Brandin Cooks, Dal	6	

Cooks will also bring valuable experience to the Cowboys wide receivers room, as his 118 career games played rank fourth among wide receivers since 2014:

Games Played - Wide Receivers 2014-22

Player GP	Player	GP
Mike Evans, TB134	Julio Jones	115
DeAndre Hopkins, Ten 128	Jarvis Landry	111
Davante Adams, LV 126	T.Y. Hilton	110
Brandin Cooks, Dal 118	Amari Cooper, Cle	110

🕇 POINT MEN ★

Despite losing quarterback Dak Prescott for five games due to injury in 2022, Dallas averaged 27.5 points - the fourth-highest scoring offense in the NFL last season. Since the start of 2021, Dallas ranks second in the league among point differential:

Point Differential Leaders - NFL 2021-22

Team Pt	Dif	Team	PtDif
Buffalo+3	363	Philadelphia	+192
Dallas+2	297	Cincinnati	+180
Kansas City+2	243	New England	+176
San Francisco+2	235	Tampa Bay	+113

The Cowboys started the scoring barrage early in 2022, ranking sixth in the league in first quarter points (91):

Most First Quarter Points in 2022 - NFL

Team	Pts	Team	Pts	
Detroit	107	Kansas City	93	
Seattle	97	Dallas		
Buffalo	95	Philadelphia	89	
Cincinnati	94	Tennessee		

The Cowboys cashed in for points on 54 of their 56 trips inside the 20-yard line, good for a league-best 96.4% red zone scoring efficiency. Additionally, Dallas scored a touchdown on 40 of its 56 red zone trips in 2022, a 71.4% red zone touchdown efficiency that led the NFL:

NFL Red Zone Touchdown Efficiency - 2022

Team	RZ Drives	TD	RZ TD Eff.
Dallas	56	40	71.4%
Kansas City	72	50	69.4%
Philadelphia	59	40	67.8%
Detroit	68	45	66.2%
Cincinnati	57	37	64.9%
Tennessee	42	27	64.3%

🕇 POINTS OFF TAKEAWAYS 🤧

In 2021 Dallas led the league in takeaways (34) and snatched 119 points off those takeaways, second in the league. The Cowboys did not slow down in 2022, as they ranked third in the NFL with 110 points off a league-best 33 takeaways:

Most Points Off Takeaways - 2022 NFL Pct of Tot Pts				
Team	Takeaways	Points	Scored on TAs	
New England		114	31.3%	
Jacksonville		111	27.5%	
Dallas		110	23.6%	
San Francisco	27	94	20.9%	
Philadelphia		87	20.8%	
Cincinnatti		87	18.2%	
—				

Dallas scored 26 points off four takeaways in the fourth quarter against Indianapolis (12/4), the most points off turnovers in a guarter by any NFL team in the last 45 seasons.

🕇 DYNAMITE OFFENSE ★

The Cowboys offensive production was correlated in large part to its ability to produce big plays (20-plus yards) in 2022. Dallas racked up 67 big plays in 2022 - tied for ninth in 2022:

Big Plays (20-Plus Yards) - 2022 NFL					
Team	20+ Rush	20+ Pass	Tot 20+	20+ TD	
Kansas City	10	73	83	9	
Philadelphia	17	63	80	17	
San Francisco	19	56	75	16	
Miami	10	62	72	12	
Buffalo	20	51	71	15	
Jacksonville	15	55	70	10	
Detroit	12	56	69	8	
Seattle	18	50	68	17	
Dallas	17	50	67	12	
Las Vegas		58	67	18	
New England	10	57	67	12	

🕈 40-BURGER ★


Dallas was no stranger when it came to lighting up the scoreboard, as it finished fourth in points-per-game (27.5) in 2022 after leading the league in scoring in 2021 (31.2).

The Cowboys scored 40-plus points in four games in 2022 - all since Week 8 against Chicago - and most in the NFL: **Dallas Cowboys 40-Point Games - 2022**

Score
49-29
40-3
54-19
40-34

Dallas' four 40-point games in 2022 were the most in the NFL for the season and tied for the third-most 40-point contests in team history:

Most 40 Point Games In A Season - Cowboys History			
Year	40-Pt Gms	Year '	40-Pt Gms
1971	5	1966	4
2021	5	2022	4



6

Micah Parsons' six multi-sack games were the second-most in the NFL in 2022. He tied DeMarcus Ware for the most multi-sack games (1.5-plus sacks) in a season in franchise history.

\star THE LIONBACKER \star

Micah Parsons proved to be explosive off the edge in his rookie season with Dallas, as *Pro Football Focus* credited Parsons with 67 quarterback pressures in 2021 - ninth in the NFL.

Parsons led the NFL with 90 quarterback pressures in 2022. He pressured opposing quarterbacks on 19.3% of his pass rushes, which also led the league (min. 250 pass rushes):

Highest Quarterback Player Micah Parsons, Dal	Ps Rush		
Nick Bosa, SF		89	18.5%
Brandon Graham, Phi		48	17.1%
Trey Hendrickson, Cin	364	62	17.0%
Za'Ďarius Smith, Min	492	78	16.7%
Myles Garrett, Cle	454	73	16.1%
Haason Reddick, Phi	428	68	15.9%
Jerry Hughes, Hou	366	58	15.8%

MAKING HISTORY...AGAIN

Micah Parsons finished with 13.5 sacks in 2022 after recording 13.0 as a rookie in 2021. He is the first player in Cowboys history with double-digit sacks in each of his first two seasons. Below are Cowboys players who recorded double-digit sacks in at least one of their first two seasons:

Double-Digit Sacks in At Least One of First Two Seasons Cowboys History

Player Micah Parsons	Sacks 	Season 2022
Micah Parsons	13.0	2021
DeMarcus Ware	11.5	2006
Jim Jeffcoat	11.5	1984
Larry Cole	12.5	1969

Parsons also joined Aldon Smith and Reggie White as the only three players since 1982 with 13.0-plus sacks in both of their first two seasons.

\star THE LION IS ALWAYS HUNGRY ightarrow

Micah Parsons was on the prowl for opposing quarterbacks in his inaugural NFL season, hunting down opposing passers for 13.0 sacks on the year - tied for the third-highest sack figure by an NFL rookie since sacks became official in 1982.

Parsons was on the hunt once again in 2022, finishing seventh in the NFL with a career-high 13.5 sacks:

NFL Sack Leaders - 2022

Player, Team	Sacks	Player	Sacks
Nick Bosa, SF	18.5	Chris Jones, KC	15.5
Haason Reddick, Phi		Alex Highsmith, Pit.	14.5
Myles Garrett, Cle	16.0	Micah Parsons, Da	al 13.5
Matthew Judon, NE	15.5	2	

Parsons' career sack total is up to 26.5, the sixth-most sacks in a player's first two seasons since sacks became official in 1982:

Most Sacks In Player's First Two Seasons Since 1982

Seasons	Sacks
2011-12	33.5
	31.0
2011-12	30.0
1989-90	30.0
2005-06	27.0
2021-22	26.5
1999-00	26.0
2011-12	26.0
2002-03	24.0
	2011-12 1985-86 2011-12 1989-90 2005-06 2021-22 1999-00 2011-12

With 2.0 sacks in six contests in 2022, Parsons has nine career games with 2.0 sacks-or-more, tied with Aldon Smith for the most in a player's first two seasons since 1982:

Most Games with 2.0 Sacks Through First Two Seasons

Player/Team <i>Micah Parsons, Dal</i>	2.0-Sack Gms	Seasons 2021-22
Aldon Smith, SF	9	2011-12
Shawne Merriman, SD	8	2005-06
Reggie White, Phi		1985-86

🗧 ALWAYS WINNING ★

Micah Parsons was explosive as a pass rusher in 2022, totaling 13.5 sacks in 2022. Along with the sacks, Parsons led the league in pass rush win rate (30%):

Pass Rush Win Rate - NFL 2022

Player	Rate	Player	Rate
Micah Parsons, Dal	30%	Von Miller, Buf	23%
Haason Reddick, Phi	28%	Bradley Chubb, Den/Mia	a 23%
Myles Garrett, Cle	27%	T.J. Watt, Pit	22%
Trey Hendrickson, Cin	24%	Nick Bosa, SF	22%
Jaelan Phillips, Mia	24%	Josh Sweat, Phi	21%

*A pass rush win occurs when a defender beats his block in less than 2.5 seconds.

UNDER PRESSURE

The Cowboys front six established themselves as one of the premier pass rushing units in the league. Along with 54 sacks, Dallas led the NFL with 271 pressures, per *Pro Football Focus:*

Most QB Pressures per PFF - NFL 2022		
Team	Pressures	
Dallas		
Kansas City	255	
Jacksonville	253	
Philadelphia	251	
New England	247	
Tennessee		
Miami	240	
San Francisco		

Ν

★ CAN YOU DIGG(S) IT? 🤈

Trevon Diggs tallied an interception in three games in 2022, bringing his career total to 17. Diggs' 17 interceptions are the second-most through three career seasons in Cowboys history and tied for the fourth-most picks by any NFL player through the first three seasons since 2000:

Most Interceptions in First Three Seasons Since 2000 - NFL

Seasons	INTS
2002-04	21
2011-13	20
2015-17	19
2020-22	17
2018-20	17
2004-06	16
2004-06	16
	2002-04 2011-13 2015-17 2020-22 2018-20 2004-06

Spurred by his franchise record 11 interceptions in 2021, Diggs is tied for the league lead in interceptions (17) since he was drafted in 2020:

Interceptions - NFL 2020-22

Player, Team	INTs
Trevon Diggs, Dal	17
J.C. Jackson, LAC	17
Xavien Howard, Mia	
Justin Simmons, Den	16
Quandre Diggs, Sea	14

🛧 THE GILLY LOCK ★

The Dallas Cowboys added a lockdown corner when they traded a 2023 fifth round pick to the Colts for two-time All-Pro, six-time Pro Bowler and former 2019 NFL Defensive Player of the Year, Stephon Gilmore.

NFL Pass Defense Leaders - Active Players

Interceptions

1. Patrick Peterson (34)

- Pass Breakups 1. Darius Slay (133) 2. Stephon Gilmore (127)
- Harrison Smith (34) 3. Tashaun Gipson (32) 4. Stephon Gilmore (29)
- 3. Patrick Peterson (111) 4. Kareem Jackson (107) 5. James Bradberry (99)
- Tyrann Mathieu (29) 5. James

Entering his 12th NFL season, Gilmore has shown no signs of slowing down. In 2022 while playing for Indianapolis, he registered a forced incompletion rate of 14.6%, good for 12th among all NFL cornerbacks per *Pro Football Focus* (min. 500 coverage snaps):

Forced Incompletion Percentage - NFL 2022				
Player, Team	FI	Tgts	FI%	
Sauce Gardner, NYJ	20	74	27.0%	
Darious Williams, Jax	20	90	22.2%	
James Bradberry, Phi	21	98	21.4%	
Martin Emerson, Cle	18	89	20.2%	
Xavien Howard, Mia	16	87	18.4%	
Cameron Sutton, Det	13	71	18.3%	
Tariq Woolen, Sea	13	76	17.1%	
Jamel Dean, TB	11	68	16.2%	
Charvarious Ward, SF	15	94	16.0%	
Carlton Davis, TB	15	95	15.8%	
Patrick Peterson, Pit	12	80	15.0%	
Stephon Gilmore, Dal		82	14.6%	

FI% = Forced Incompletions/Targets

★ PICK IT OFF ★

Since Dan Quinn took over the Cowboys defense in 2021, Dallas' secondary leads the NFL with 42 interceptions over the last two seasons.

Team Interceptions - 2021-22

Team INT		INT
Dallas 42	LA Rams	35
New England 42	Houston	33
Buffalo	Pittsburgh	33
Green Bay 35	Minnesota	

🕇 NO FLY ZONE 🔸

The Dallas Cowboys were eighth in the NFL in pass defense, allowing a mere 200.9 net passing yards-per-game in 2022:

2022

Team Net Passing Yards Allow	
Team	Yds/Game
Philadelphia	179.8
New Orleans	
N.Y. Jets	
Washington	191.3
Cleveland	196.2
Green Bay	197.0
LA Chargérs	
Dallas	
Tampa Bay	
Houston	209.3

Dallas held seven of its first eight opponents under 200 net passing yards, the sixth season in club history that the Cowboys held at least seven opponents under 200 net passing yards through their first eight games - 1977 (eight), 1970, 1966, 1964 and 1961.

\star NOT SO BLAND \star

The Dallas Cowboys selected rookie cornerback DaRon Bland in the fifth round (167th overall) of the 2022 NFL Draft. Due to injuries in the Cowboys secondary, namely to veterans Jourdan Lewis and Anthony Brown, Bland was tasked with filling in as a starter at both nickel corner and outside corner.

Bland stepped up for the Dallas secondary, tying for second among NFL rookies with five interceptions:

2022 Rookie Interception Leaders - NFL

Player	INT	Player INT
Tariq Woolen, Sea	6	Kyler Gordon, Chi3
DaRon Bland, Dal	5	Devin Lloyd, Jax3
Jalen Pitre, Hou	5	Cobie Durant, LAR3
Kerby Joseph, Det	4	Aidan Hutchison, Det3
Rodney Thomas III, Ind .	4	

Bland's five interceptions were also the most by a Cowboys rookie since Derek Ross and Roy Williams each had five in 2002:

All-Time Cowboys Rookie Interception Leaders

Player, Year INT	Player INT				
Everson Walls, 1981 11	Derek Ross, 20025				
Mel Renfro, 19647	Roy Williams, 20025				
Michael Downs, 19817	DaRon Bland, 20225				
Mike Gaechter, 19625	Terence Newman, 20034				
Charlie Waters, 19705					

★ JACK OF ALL TRADES 🖈

DaRon Bland lined up all over the secondary for Dallas in 2022. Below are his snap counts when lining up in the secondary, per *PFF*:

	NCB	СВ	S	Total
Week 1 vs. TB	0	0	0	0
Week 2 vs. CIN	0	0	0	0
Week 3 at NYG	0	0	0	0
Week 4 vs. WAS	49	1	1	51
Week 5 at LAR	0	0	0	0
Week 6 at PHI	0	0	0	0
Week 7 vs. DET	7	0	0	7
Week 8 vs. CHI	43	0	1	44
Week 10 at GB	26	1	0	27
Week 11 at MIN	31	11	0	42
Week 12 vs. NYG	47	0	1	48
Week 13 vs. IND	58	0	0	58
Week 14 vs. HOU	33	12	0	45
Week 15 at JAX	48	12	1	61
Week 16 vs. PHI	29	23	0	52
Week 17 at TEN	46	10	1	57
Week 18 at WAS	17	8	0	25
Wild Card at TB	25	51	1	77
Divisional at SF	1	56	0	57
Totals	460	185	6	651

🛧 TAKEAWAYS IN BUNCHES 🕚

The Cowboys led the NFL with 33 takeaways in 2022 just one season after leading the league with 34 takeaways. Dallas was the first team to lead the NFL in takeaways in back-to-back seasons since Pittsburgh from 1972-74 (three straight seasons):

Most Takeaways in the NFL - 2022

Team Dallas	INT 16	FR 17	Takeaways 33
Philadelphia	17	10	27
New England		9	27
San Francisco		9	26
Jacksonville	13	12	25

Coupled with 34 takeaways from 2021, the Cowboys led the NFL with 67 takeaways from 2021-22, the most in a two-year span by Dallas since the 1986-87 teams tallied 74 takeaways.

The Cowboys also recorded four takeaways in three games in 2022, the most in the NFL.

🛧 I'LL TAKE THAT 🕚

In Dan Quinn's first season as the defensive play caller, Dallas tied for the league lead with a +14 turnover differential in 2021. In Quinn's second season with the Cowboys, Dallas finished second in the league with a +10 turnover differential:

2022 NF	L Turnover Di	ifferential Lea	ders
Team	Takeaways	Giveaways	Differential
San Francisco		17	+13
Dallas		23	+10
Philadelphia	27	19	+8
Detroit	22	15	+7
New England		23	+7

Dallas finished the season with a turnover margin of +10 just one season after totaling a +14 turnover margin. The Cowboys posted a turnover differential of +10-or-more in consecutive seasons for the first time since 1998-99.

🕇 NEGATIVE PLAYS ★

After ranking 24th in opponent negative plays in 2020, Dallas took down opponents behind the line of scrimmage at a high rate since Dan Quinn's arrival last season. In 2022 the Cowboys passed 2021's opponent negative plays mark (99), as they were fourth in the NFL with 115 opponent negative plays:

Орро	nent Negative Pla	ays Leaders ·	NFL 2022
Team	Opp Neg. Plys	Team	Opp Neg. Plys
Philadelphia		Houston	Opp Neg. Plys
Indianapolis			112
Kansas City	116	Miami	
Dallas	115	Tampa Bay.	

In those 115 negative plays, Dallas' opponents lost 487 yards, the third-most negative yards forced in the NFL.

🕆 THIRD-AND-I GOT THIS ★

The Cowboys held opponents to 87-of-231 on third downs in 2022, a 37.7% opponent third down conversion rate that was ninth in the NFL. When limiting opposing offenses on first and second down, the Cowboys defense gave opponents fits on thirdand-long (more than six yards), ranking third in the league.

Below is a breakdown of the Cowboys opponent third down conversions by distance in 2022:

Cow	2		
3rd & Short	3rd & Med	3rd & Long	3rd & 10+
(<4 Yds)	(4-6 Yds)	(>6 Yds)	
49-62 (60.9%)	28-65 (43.1%)	17-97 (17.5%)	9-60 (15.0%)
Rank: 19th	Rank: 17th	Rank: 3rd	Rank: 7th

\star HEAVY HITTER \star

In addition to a feisty defensive line, the Cowboys also had a physical pass rusher out of the secondary. Donovan Wilson led all NFL defensive backs with 5.0 sacks in 2022, which tied Bill Bates for the most sacks by a Cowboys defensive back in a season since 1982:

Most Sacks by Cowboys Defensive Back Single Season - Since 1982 Player, Season Sacks | Player, Season

	Player, Season Bill Bates, 1983	Sacks
Bill Bates, 19845.0	Michael Downs, 1984 Donovan Wilson, 202	13.5

Wilson's 8.5 career sacks are tied for the fourth-most all-time by a Cowboys defensive back:

Most Career Sacks by Cowboys Defensive Back Since 1982

Since 1902							
Player	Sacks	Player	Sacks				
Bill Bates	18.0	Jourdan Lewis	8.5				
Orlando Scandrick		Donovan Wilson	8.5				
Darren Woodson		Michael Downs					

\star legion of doom \star

Dallas was effective in rushing opposing passers in 2022. Most importantly, the Cowboys were successful in taking down the quarterback for big plays, as Dallas' 54 sacks tied for third in the NFL behind Philadelphia and Kansas City:

NFL Team Sack Leaders - 2022

Team	Sacks	Team	Sacks
Philadelphia	68	Baltimore	48
Kansas City	55	New Orleans	48
Dallas		N.Y. Jets	
New England	54	Seattle/Tampa Ba	ay 45

This season marked the first time since 2008 (59) where a Dallas team recorded at least 50 sacks in a season.

UNDER PRESSURE

The Cowboys front six established themselves as one of the premier pass rushing units in the league. Along with 54 sacks, Dallas led the NFL with 271 pressures, per *Pro Football Focus:*

Most QB Pressures	per <i>PFF</i> - NFL 2022
Team	Pressures
Dallas	
Kansas City	
Jacksonville	
Philadelphia	
New England	247
Tennessee	
Miami	240
San Francisco	228

\star NO POINTS FOR YOU \star

Dallas allowed touchdowns on only 18.2% of possessions in 2021 - fourth in the NFL. In 2022 Dallas showed no signs of letting up, as it finished with the second-lowest opponent touchdown rate (16.2%) in the NFL:

Lowest Oppone Team	ent Touchdown Opp Drives	Efficiency in TD Drives	n 2022 TD %
N.Y. Jets		29	15.1%
Dallas		32	16.2%
Denver		32	16.2%
San Francisco		31	16.9%
Cincinnati		30	17.0%
New Orleans		32	17.3%
Baltimore	175	31	17.7%
Washington		36	18.3%
New England		35	18.3%
Buffalo		31	18.5%



2023 DALLAS COWBOYS UNOFFICIAL DEPTH CHART

			(As of August 7, 2023)		
			OFFENSE		
/R G G T E E /R /R	88 CeeDee Lamb 77 Tyron Smith 73 Tyler Smith 63 Tyler Biadasz 70 Zack Martin 78 Terence Steele 87 Jake Ferguson 89 Peyton Hendershot 3 Brandin Cooks 13 Michael Gallup	 81 Simi Fehoko 71 Chuma Edoga 68 Matt Farniok 67 Brock Hoffman 75 Josh Ball 79 Matt Waletzko 84 Sean McKeon 86 Luke Schoonmaker 9 KaVontae Turpin 18 Jalen Tolbert 	UFFENSE 83 Jalen Brooks 64 Earl Bostick 76 Asim Richards 65 Alex Lindstrom 66 T.J. Bass 72 Alex Taylor-Prioleau 47 Seth Green 49 John Stephens 17 Dennis Houston 80 Tyron Johnson	19 Dontario Drummond <u>48 Princeton Fant</u> <u>14 Jose Barbon</u> 16 Jalen Cropper	
к В В	4 Dak Prescott 20 Tony Pollard	10 Cooper Rush 23 Rico Dowdle	15 Will Grier 34 Malik Davis	32 Ronald Jones	42 Deuce Vaughn 43 Hunter Luepke
			DEFENSE		
E T E B B B B B B	 90 DeMarcus Lawrence 95 Johnathan Hankins 97 Osa Odighizuwa 92 Dorance Armstrong 11 Micah Parsons 55 Leighton Vander Esch 21 Stephon Gilmore 7 Trevon Diggs 26 DaRon Bland 6 Donovan Wilson 27 Jayron Kearse 28 Malik Hooker 	 54 Sam Williams 58 Mazi Smith 96 Neville Gallimore 56 Dante Fowler 33 Damone Clark 14 Jabril Cox 37 Eric Scott 25 Nahshon Wright 1 Kelvin Joseph 24 Israel Mukuamu 41 Markquese Bell 30 Juanyeh Thomas 	 94 Ben Banogu 98 Quinton Bohanna 99 Chauncey Golston 93 Viliami Fehoko 35 DeMarvion Overshown 46 Malik Jefferson 29 C.J. Goodwin 40 Josh Butler 38 D'Angelo Mandell 36 Sheldrick Redwine 31 Tyler Coyle 	53 Isaiah Land 60 Isaac Alarcon 91 Tyrus Wheat 50 Devin Harper 39 Myles Brooks 2 [Jourdan Lewis]	<u>51 Durrell Johnson</u>
			SPECIALISTS		
() S I (R PR Practice S	1Brandon Aubrey5Bryan Anger44Trent Sieg5Bryan Anger9KaVontae Turpin9KaVontae Turpin	34 Malik Davis <u>42 Deuce Vaughn</u>	<u>42 Deuce Vaughn</u>		

PRONUNCIATION GUIDE

1			
	ahl-are-CONE		MA-leek
	DOOR-intz	Durrell Johnson	DUH-rell
Markquese Bell	mar-KEESE	Tyron Johnson	TIE-rin
Tyler Biadasz	bee-AH-dish	Jayron Kearse	JAY-RON
	duh-RON	Hunter Luepke	LIP-key
Quinton Bohanna	boe-HAN-ah	Sean McKeon	muh-CUE-in
Damone Clark	duh-MONE	Israel Mukuamu	MOO-kwah-moo
Jabril Cox	juh-BREEL	Osa Odighizuwa	oh-DIGGY-zoowa
Trevon Diggs	TRAY-von	DeMarvion Overshown	De-MAR-vee-on oh-ver-SHOWN
Rico Dowdle	DOWD-ill	Asim Richards	AH-sum
Dontario Drummond	don-TARE-ee-oh		SKOON-maker
Chuma Edoga	chu-MA ee-doe-GAH	Trent Sieg	SIG
Matt Farniok	FAR-nee-ack	Tyron Smith	TIE-rin
Simi Fehoko	SIM-ee FAY-hoko	Juanyeh Thomas	ONE-yay
Viliami Fehoko	villy-AH-me fuh-HO-ko	KaVontae Turpin	kuh-VON-tay
Stephon Gilmore	steph-AHN	Nahshon Wright	nuh-SHAWŃ

COACHING STAFF

HEAD COACH: Mike McCarthy

HEAD COACH: Mike McCarthy ASSISTANTS: Jeff Blasko (Running Game Coordinator/Running Backs), Ramon Chinyoung (Quality Control/Asst. Offensive Line), Aden Durde (Defensive Line), John Fassel (Special Teams Coordinator), Ryan Feder (Game Management/Off. Assistant), Sharrif Floyd (Quality Control/Asst. Defensive Line), Will Harriger (Offensive Assistant/Quality Control), Evan Harrington (Offensive Assistant), Al Harris (Defensive Backs), Chase Haslett (Assistant Tight Ends), Cannon Matthews (Assistant Defensive Backs), Scott McCurley (Linebackers), Harold Nash (Strength & Conditioning Coordinator), Pete Ohnegian (Quality Control/Defensive Assistant), Robert Prince (Wide Receivers), Dan Quinn (Defensive Coordinator), Justin Rudd (Coaching Operations Manager/Football Analytics), Brian Schottenheimer (Offensive Coordinator), Eric Simonelli (Quality Control Analytics), Cedric Smith (Assistant Strength & Conditioning), Kendall Smith (Assistant Strength & Conditioning), Mike Solari (Offensive Line), Rayna Stewart (Assistant Special Teams), Darian Thompson (Qulaity Control/Asst. Linebackers), Scott Tolzien (Quarterbacks), Lunda Wells (Tight Ends), Joe Whitt (Secondary/Defensive Pass Game Coordinator) Coordinator).

2023 DALLAS COWBOYS ALPHABETICAL ROSTER

60 5 92 75 94 14 66 41 66 43 26 98 43 39	Alarcon, Isaac Anger, Bryan Armstrong, Dorance Aubrey, Brandon Ball, Josh Banogu, Ben	DL P DE	6-6 6-3	315 214	7/27/1998	1	Monterrey Tech	Monterrey, Mexico	0	0	0	
92 75 94 14 56 41 53 26 98 54 33	Armstrong, Dorance Aubrey, Brandon Ball, Josh Banogu, Ben	DE			10/6/1988	12	California	Camarillo, Calif.	17	0	ŏ	0 0
4 4 6 1 3 6 8 8 4 3	Ball, Josh Banogu, Ben		6-3	270	6/10/1997	6	Kansas	Houston, Texas	17	5	Ō	Ó
4 4 6 1 3 6 8 8 4 3	Banogu, Ben	K	6-3 6-8	208 320	3/14/1995 5/15/1998	R 3	Notre Dame Marshall	St. Louis, Mo. Fredericksburg, Va.	0 13	0 0	0	0 0
6 1 3 26 8 4 3		DE	6-3	252	1/1/1996	5	Texas Christian	McKinney, Texas	0	0	0	0
1 3 26 98 94 33	Barbon, Jose	WR	6-0	193	4/16/2000	R	Temple	Lancaster, Pa.	Ő	0	0	Ő
13 16 18 14 13	Bass, T.J. Bell, Markguese	T S	6-4 6-2	315 218	12/31/1969 12/31/1999	R 2	Oregon Florida A&M	Deming, Wash. Bridgeton, N.J.	0 5	0 0	0 0	0 12
98 54 33	Biadasz, Tyler	С	6-4	316	11/20/1997	4	Wisconsin	Amherst, Wisc.	16	16	0	1
54 33	Bland, DaRon Bohanna, Quinton	CB DT	6-2 6-4	202 338	7/12/1999 3/16/1999	2 3	Fresno State	Modesto, Calif.	17 13	8	0	0 4
	Bostick, Earl	T	6-6	315	12/31/1998	R	Kentucky Kansas	Memphis, Tenn. Barnwell, S.C.	0	0	0	4
39	Brooks, Jalen	WR	6-1	203	5/7/2000	R	South Carolina	Harrisburg, N.C.	0	0	0	0
10	Brooks, Myles Butler, Josh	DB CB	<u>6-1</u> 6-0	200	<u>1/2/2001</u> 11/25/1996	R	Louisiana Tech Michigan State	Pflugerville, Texas Mesquite, Texas	0	0	0	0
3	Clark, Damone	LB	6-2	245	6/28/2000	2	Louisiana State	Baton Rouge, La.	10	5	Õ	0
	Cooks, Brandin	WR	5-10		9/25/1993 4/16/1998	11	Oregon State	Stockton, Čalif.	0 9	0 0	0 0	0 8
4 31	Cox, Jabril Coyle, Tyler	LB S	6-3 6-1	240 215	7/27/1998	3 1	Louisiana State Purdue	Kansas City, Mo. Windsor, Conn.	9	0	0	0
6	Cropper, Jalen	WR	5-11	180	5/3/2001	R	Fresno State	Parlier, Calif.	0	0	0	0
34	Davis, Malik Diggs, Trevon	RB CB	5-10 6-1	205 204	11/26/1998 9/20/1998	2 4	Florida Alabama	Tamp, Fla. Gaithersburg, Md.	12 17	0 17	0	0 0
23	Dowdle, Rico	RB	5-11	218	6/14/1998	4	South Carolina	Asheville, N.C.	5	0	0	Ő
9	Drummond, Dontario	WR	6-1	214	8/22/1997	1	Mississippi	Laurel, Miss.	0	0	0	0
85 71	Durden, David Edoga, Chuma	WR OL	6-1 6-4	208 315	12/26/1998 5/25/1997	R 5	West Florida Southern California	Midville, Ga. Atlanta, Ga.	0	0 0	0	0
18	Fant, Princeton	TE	6-2	250	3/11/1999	Ŕ	Tennessee	Nashville, Tenn.	Õ	Ó	ŏ	ŏ
8 1	Farniok, Matt Fehoko, Simi	C WR	6-5 6-4	316 218	9/26/1997 11/5/1997	3 3	Nebraska Stanford	Sioux Falİs, S.D. Sandy, Utah	7 5	2 0	0	0 0
93	Fehoko, Simi Fehoko, Viliami	DE	6-4	283	12/16/1999	3 R	Stanford San Jose State	East Paolo Alto, Calif.	0	0	0	0
37	Ferguson, Jake	TE	6-5	252	1/18/1999	2	Wisconsin	Madison, Wisc.	16	8	Ő	1
56 96	Fowler, Dante Gallimore, Neville	DE DT	6-3 6-2	250 315	8/3/1994 1/17/1997	8 4	Florida Oklahoma	St. Petersburg, Fla. Ottawa, Ontario	17 16	0 1	0 0	0 1
3	Gallup, Michael	ŴR	6-1	205	3/4/1996	6	Colorado State	Monroe, Ga.	14	11	0	3
21	Gilmore, Stephon	CB	6-0	190	9/19/1990	12	South Carolina	Rock Hill, SC	0	0	0	0
19 29	Golston, Chauncey Goodwin, C.J.	DE	6-5 6-3	285 195	2/10/1998 2/4/1990	3 8	lowa California (PA)	Detroit, Mich. Wheeling, W.V.	15 17	0 0	0	2 0
7	Green, Seth	CB TE	6-4	255	2/14/1998	1	Houston	Woodbury, Minn.	0	Ó	ŏ	Ó
5	Grier, Will	QB	6-1	215	4/3/1995	5	West Virginia	Charlotte, N.C.	0	0	5	11
95 50	Hankins, Johnathan Harper, Devin	DT LB	6-3 6-0	325 240	3/30/1992 5/13/1998	11 2	Ohio State Oklahoma State	Dearborn Heights, Mich. Knoxville, Tenn.	5 3	3 0	0	1
39	Hendershot, Peyton	TE	6-4	250	4/23/1999	2 2	Indiana	North Salem, Ind.	17	2	Ő	Ó
57	Hoffman, Brock	C S	6-4	315 215	7/2/1999 4/2/1996	1 7	Virginia Tech	Statesville, N.C.	0 16	0	0	0 1
28 17	Hooker, Malik Houston, Dennis	WR	<u>6-1</u> 6-1	202	4/2/1996		Ohio State Western Illinois	New Castle, Pa. San Antonio, Texas	2	<u>6</u> 0	0	0
16	Jefferson, Malik	LB	6-2	245	11/15/1996	4	Texas	Mesquite, TX	0	Ō	Ō	Ō
51 80	Johnson, Durrell Johnson, Tyron	DE WR	6-3 6-1	260 195	6/26/1998 1/8/1996	R 4	Liberty Oklahoma State	Baltimore, Md. New Orleans, La.	0 0	0 0	0 0	0 0
30	Jones, Ronald	RB	6-0	218	8/3/1997	6	Southern California	McKinney, Texas	0	0	0	0
	Joseph, Kelvin	CB	5-11	200	11/11/1999	3	Kentucky	Baton Rouge, La.	16	1	0	1
27 38	Kearse, Jayron Lamb, CeeDee	S WR	6-4 6-2	227 197	2/11/1994 4/8/1999	8 4	Clemson Oklahoma	Fort Myers, Fla. Richmond, Texas	14 17	14 17	0 0	3 0
53	Land, Isaiah	LB	6-3	245	2/5/2000	Ř	Florida A&M	Buffalo, N.Y.	0	0	Ö	Ő
0	Lawrence, DeMarcus	DE	6-3	254	4/28/1992	10	Boise State	Aiken, S.C.	17	17	0	0
5 13	Lindstrom, Alec Luepke, Hunter	C RB	6-3 6-1	300 245	7/7/1997 2/28/2000	1 R	Boston College North Dakota State	Dudley, Mass. Spencer, Wisc.	0 0	0 0	0	0
88	Mandell, D'Angelo	DB	6-0	195	12/27/1998	R	BYU	San Diego, Calif.	0	Ō	Õ	ŏ
'0 4	Martin, Zack McKeon, Sean	G TE	6-4 6-5	315 255	11/20/1990 12/28/1997	10 4	Notre Dame Michigan	Indianapolis, Ind. Dudley, Mass.	17 13	17 0	0	0 0
24	Mukuamu, Israel	IES	6-4	235	11/28/1999	3	Michigan South Carolina	Charlotte, N.C.	15	3	0	2
7	Odighizuwa, Osa	DT	6-2	294	8/13/1998	3	UCLA	Dayton, Ohio	17	17	0	0
85 1	Overshown, DeMarvion Parsons, Micah	LB LB	6-3 6-3	230 250	8/13/2000 5/26/1999	R 3	Texas Penn State	Arp, Texas Harrisburg, Pa.	0 17	0 17	0 0	0 0
20	Pollard, Tony	RB	6-0	215	4/30/1997	5	Memphis	Memphis, Tenn.	16	4	0	1
ŀ	Prescott, Dak	QB DB	6-2	228	7/29/1993	8	Mississippi State	Haughton, La.	12	12 0	0	5
86 76	Redwine, Sheldrick Richards, Asim	T	6-0 6-4	195 315	11/6/1996 10/2/2000	4 R	Miami North Carolina	Miami, FL Philadelphia, Pa.	0 0	0	0 0	0 0
0	Rush, Cooper	QB TE	6-3	224	11/21/1993	6	Central Michigan	Charlotte, Mich.	9	5	8	0
16 17	Schoonmaker, Luke Scott, Eric	TE DB	<u>6-5</u> 6-1	255 205	9/28/1998	R	Michigan Southern Mississippi	Hamden, Conn, Basehor, Kan.	0	0	0	0
4	Scott, Eric Sieg, Trent	LS	6-3	205	8/7/1998 5/19/1995	к 6	Colorado State	Basenor, Kan. Eaton, Colo.	0	0	0	0
8	Smith, Mazi	DT	6-3	328	6/16/2001	R	Michigan	Grand Rapids, Mich.	Õ	Ó	Ō	Ó
3 7	Smith, Tyler Smith, Tyron	G/T T	6-5 6-5	320 307	4/3/2001 12/12/1990	2 13	Tulsa Southern California	Fort Worth, Texas Moreno Valley, Calif.	17 4	17 4	0 0	0 0
8	Steele, Terence	T	6-6	320	6/4/1997	4	Texas Tech	Cibolo, Texas	13	13	0	0
.9	Stephens, John	TE	6-6	245	9/23/1999	R	Louisiana-Lafayette	Logansport, LA.	0	0	0	0
2 0	Taylor-Prioleau, Alex Thomas, Juanyeh	T S	6-8 6-1	320 215	4/29/1997 6/24/2000	1	South Carolina State Georgia Tech	Moncks Corner, S.C. Niceville. Fla.	0 0	0 0	0 0	0 0
8	Tolbert, Jalen	WR	6-1	200	2/27/1999	2	South Alabama	Mobile, Ala.	8	1	0	9
)	Turpin, KaVontae Vander Esch, Leighton	WR LB	5-7 6-4	155 255	8/2/1996 2/8/1996	2	TCU Boise State	Monroe, La.	17 14	0 14	0	0
55 12	Vander Esch, Leighton Vaughn, Deuce	RB	6-4 5-5	255 180	2/8/1996	6 R	Kansas State	Riggins, Idaho Round Rock, Texas	14	0	0	3 0
79	Waletzko, Matt	Т	6-8	320	12/15/1999	2	North Dakota	Cold Spring, Minn.	3	Ō	1	2 0
9 <u>1</u> 54	Wheat, Tyrus Williams, Sam	LB DE	<u>6-2</u> 6-4	<u>263</u> 262	12/8/1999	<u>R</u> 2	Mississippi State	Amite, La. Montgomery, Ala.	<u> </u>	0	0	0
04 0	Williams, Sam Wilson, Donovan	S	6-4 6-0	202	3/31/1999 2/21/1995	2 5	Mississippi Texas A&M	Shreveport, La.	15	0 17	0	2
25	Wright, Nahshon	СВ	6-4	200	9/23/1998	3 3	Oregon State	East Palo Alto, Calif.	7	2	ŏ	10
CTIVE/F	PUP Lewis, Jourdan	СВ		190	8/31/1995	7	Michigan	Detroit Mich.	6	4	1	0

2023 DALLAS COWBOYS NUMERICAL ROSTER

9 KeVniter Turjin WR 5.7 15 27 2 T CU UIPF-A22 13 Michael Gallup WR 6.1 226 22 6 Colorado State D4*21 14 Jadri Gam WR 6.1 200 22 6 Colorado State D4*21 15 Juint Gam WR 6.1 120 22 R Temple UIPF-271 15 Juint Goper WR 6.1 120 24 1 Western Illinois UIFF-271 16 Juint Coper WR 6.1 202 24 1 Western Illinois UIFF-271 17 Dennis Houtron WR 6.1 202 24 State Mathian D4*72 20 Tomy Pollard WB 6.6 213 22 State Mathian D4*72 21 State Mathian R 6.4 213 23 State Mathian D4*71 23 State Mathian R	NO.	NAME	POS	HT	WT	AGE	EXP	COLLEGE	HOW ACQ	GP	GS	DNP	IA
bar Prescrit OB 6.5 216 32 30 8 10 Disissippi State Del-16 Tereon Diggs CB 6.1 216 24 4 Alabama D2/20 Tereon Diggs CB 6.1 216 24 4 Alabama D2/20 Revious Caruer WR 5.7 152 27 5 Control State D2/21 None WR 5.7 152 27 5 Control State D2/31 Mohael Galup WR 6.3 246 5 Vest Typina WR/Caruer D2/31 Jone Toring Toring WR 6.1 216 22.8 Freeso State UPA-22 Jone Toring Toring WR 6.1 216 22.5 Mesting Timos UFA-22 Jone Toring Toring WR 6.1 216 22.5 Messing Timos UFA-22 Jone Toring Toring WR 6.1 216 22.3 South Carolina UFA-22	1				200	23	3		D2-'21	16	1	0	1
But Prescrit OB 6 228 20 8 Mississippl State 04b-16 But Andron S 6 20 24 24 24 24 Freen Diggs CB 6 20 24 4 Alabrai D22.01 O Concert Run Concert Run CD Concert Run D24.21 Concert Run D24.21 Mohed Silup WR S-7 Concert Run D24.21 Concert Run D24.21 Mohed Silup WR S-1 20 27 Concert Run D44.23 Mission Mission Mission Mission Mission Mission Mission Mission Mission Mission Mission Mission Mission Mission Mission Mission Mission Mission Mission Mission Mission Mission Mission Mission Mission Mission Mission Mission Mission Mission Mission Mis	 }	Brandon Aubrey Brandin Cooks			208	28				0 0	0 0	0	0 0
Donvan Wilson S 66 205 28 S Lexa AAM D-19 Tercon Degrim CH 6.5 224.2 29 6 Contral Michigan FA/20 0 Cooper Ruh CH 6.5 224.2 29 6 Contral Michigan FA/20 1 Mach Parane UB 6.6 200 25 8 Contral Michigan D4/21 3 Mathin Contral Michigan WB 6.6 200 25 8 Contral Michigan D4/21 4 Jose Ration WB 6.6 200 22 8 West Vigina WIChigan	í		QB	6-2	228	30	8	Mississippi State	D4b-'16	12	12	Õ	5
Free Diggs CB C-1 224 24 4 Alabama D2-20 Non-bare Lipin WB 5-2 253 29 TOU TOU DU-A02 Mehale Callup WB 5-2 253 29 3 Penn State DU-A02 Michale Callup WB 5-1 255 27 6 Calcade State DU-A02 4 Jabil Con 16 203 223 R Constant State DU-A02 5 Jaffer Coppet WR 5-1 180 220 24 Stath Alabama DU-22 9 Dortatio Dummond WR 5-1 218 25 14 Marphab Du-A17 22 9 Dortatio Dummond WR 6-1 218 2 Stath Alabama DU-22 2 1 Texpen State DU-22 24 Stath Alabama DU-22 2 Stath Alabama DU-22 2 Stath Alabama DU-22 2 Stath Alab										17	0	0	0
b Adventae Turpin WR 57 155 27 2 TCU UDFA22 3 Michael Callup WB 6-1 226 24 0 Control Michael DA1 3 Michael Callup WB 6-1 226 240 25 Louisians State DA4 21 4 Jaine Extron WB 6-1 228 R Temple UDFA-72 4 Jaine Extron WR 6-1 228 R Temple UDFA-72 7 Dennis Houston WR 6-1 220 24 State Labael UDFA-72 7 Dennis Houston WR 6-1 220 24 State Labael UDFA-72 10 Tomy Polard RB 6-0 216 25 State Labael UDFA-72 11 State Michaen RB 6-0 216 220 24 State DDFA-72 12 State Michaen RB 6-0 216 <td></td> <td></td> <td></td> <td></td> <td></td> <td></td> <td></td> <td></td> <td></td> <td>17 17</td> <td>17 17</td> <td>0</td> <td>0 0</td>										17 17	17 17	0	0 0
0 Copper Ruh OB 6-3 224 29 6 Central Michigan FA-3 Mich Proposo LH 6-3 243 243 Pens State D3-7 4 Jobe Rathon LH 6-3 243 243 Durisans State D4-7 5 Will Cirer GR 6-1 210 22 R West Vignine WIFA-73 5 Will Cirer GR 6-1 210 22 R West Vignine WIFA-71 7 Denns Houston WR 6-1 202 24 R West Vignine D6-7 20 22 3 South Carolina UIFA-7 10 Declarito Dournond WR 6-1 210 24 South Carolina UIFA-7 11 Stephon Silmore CR 6-1 190 22 3 South Carolina UIFA-7 12 Bortan Ournond CR 6-4 210 24 South Carolina UIFA-72				5-7		27				17	0	Ö	0
3 Mchael Gallup WR 6-1 200 27 6 Colorado State D4-21 5 Will Spie WR 5-1 28 S Vess Virginia WC-2-12 5 Will Spie WR 5-1 28 S Vess Virginia WC-2-12 7 Denne Houston WR 6-1 200 State UIFA-23 7 Denne Houston WR 6-1 200 State UIFA-23 9 Denne Houston WR 6-1 201 22 State UIFA-23 1 Besholo Gibree 68 6-2 214 25 State UIFA-20 1 State Ondele RS 5-11 213 22 State D3-21 1 State Ondele RS 5-11 213 Caltornia (PA) P3 1 State Ondele RS 5-12 23 Bounde A D3-21 D3 1 State Ondele RS		Cooper Rush	QB	6-3	224	29	6			9	5	8	0
44 Jose Barbon WR 6-0 192 23 R Temple UDFA-23 17 Dennis Hoaston WR 6-1 210 22 4 Westen Illinois UDFA-72 17 Dennis Hoaston WR 6-1 200 24 1 Westen Illinois UDFA-72 18 Jalein Tobert WR 6-1 210 24 1 Mesissipp UDFA-72 19 Doritorio Drumond WR 6-1 210 25 4 South Carolina UDFA-20 14 Jake Makanu S 6-4 210 23 South Carolina UDFA-20 15 Barban Bland CB 6-2 210 24 2 South Carolina UDFA-20 16 Lawork Karae S 6-1 212 3 South Carolina UDFA-20 17 Jayoon Karae S 6-1 212 3 South Carolina UDFA-21 16 South Carolina					250	24				17	17	0	0
44 Jose Barbon WR 6-0 192 23 R Temple UPCarb 23 7 Dornis Houston WR 6-1 210 22 4 Neter Virginia UPCarb 23 7 Dornis Houston WR 6-1 200 24 1 Western Illinois UPA 22 8 Jalen Tobert WR 6-1 210 24 2 Suth Alabama 053-22 9 Dortaris Dramond WR 6-1 210 Suth Carolina UPA 29 9 Dortaris Dramond RR 5-11 18 25 4 South Carolina UPA 20 13 Rico Dowlle RB 5-11 18 25 4 South Carolina Deb 21 1 64 Issael Mukamu S 6-4 210 2 4 2 Parabite Deb 21 1 7 Jayron Kase S 6-1 212 2 1 Doris 1 1 Doris 1 <td></td> <td></td> <td></td> <td></td> <td></td> <td>27</td> <td></td> <td></td> <td></td> <td>14 9</td> <td>11 0</td> <td>0</td> <td>3 8</td>						27				14 9	11 0	0	3 8
5 Will Grier 0B 6-1 215 28 5 West Virginia W(Car)21 0 Jaden Tobert WR 6-1 210 24 2 Statistic UDFA 23 0 Johen Tobert WR 6-1 210 24 2 Statistic UDFA 23 0 Tony Pollard R8 6-0 216 25 Statistic Detains D47 P23 0 Tony Pollard R8 6-0 216 23 Statistic Detains D47 P33 0 Preson State D35-21 23 Detains D45-21 D43 D45 D45 D43 D45 D45 D43 D45 D45 D44 D45 D46						23				ó	Ő	ŏ	Ő
To Dennis Houstom WR 6-1 202 24 1 Western Illinois UDFA ² B Jalein Tobert WR 6-1 202 2 Suthh Abbarna DD-72 2 B Dontanis Draf mond WR 6-1 201 25 Mississipp UFA 23 B Stephon Gilmore CB 6-2 190 32 South Carolina UFA 23 All Israel Mukamu S 6-4 210 25 4 South Carolina UFA 21 C Lacodenia S 6-4 210 24 2 Freado State FA-21 Z Jaron Kastes S 6-1 215 27 7 Otho State FA-21 Z Allok Hooker S 6-1 215 25 25 25 25 25 25 25 25 25 25 25 26 South Carolina UFA-22 28 Partica Sta				6-1	215	28	5		W(Car)-'21	Ō	Ō	5	11
18 Jehn Tolbert WR 6-1 200 24 2 South Abbarna D5:22 1 Siephon Glimore CB 6-0 19 21 South Carolina 1004.9 21 Siephon Glimore CB 6-0 19 22 12 South Carolina 1004.7 21 Rico Dowdle RB 5-11 218 2 Asouth Carolina 1004.7 23 Rico Dowdle RB 5-1 218 23 South Carolina 1004.7 24 Israel Makuanu S 6-4 217 29 8 Clempon State 205-27 25 Malk Hooker S 6-1 215 27 7 Otho State 74.7 26 Malk Hooker S 6-1 215 24 20 Louison State 74.7 27 Colo State Colo State 28 24 22 Louison State 75.72 28 Marone Colo State 28						22	<u>R</u>			0	0	0	0
19 Dontario Drummond WR 6-1 214 25 1 Mississipi UDR-22 Stephon Glid CB 6-1 21 30 5-1 South Carolina 104-19 25 Stephon Glid CB 6-1 21 South Carolina 104-70 25 Matchon Wright CB 6-4 215 22 Prepon State D3-21 25 Dafon Blad CB 6-4 215 22 Prepon State D3-21 26 C.J. Godwin CB 6-4 215 23 1 Godinoia (PA) PS(Col)+18 27 C.J. Godwin CB 6-1 215 23 1 Godinoia (PA) PS(Col)+18 28 Damone Clark B 6-1 215 23 2 Lotionia UDFA/22 29 Defactorino UDFA/23 2 Lotionian UDFA/23 29 Jacobain B 6-2 230 22 R Lotionian						24 24	2			2 8	0 1	0	0
Bit Dep Pollard RB 6-0 15 Step Pollard Pd+19 1 Step Pollard CB 6-1 100 21 Step Pollard T(md) 23 24 Iterael Muktumu Iterael Muktum						25			UDFA-'22	ŏ	Ó	ŏ	ó
33 Ricc Dowdle RB 5-11 218 25 4 South Carolina UDFA-20 55 Matchon Wright CB 6.4 215 3 South Carolina DDFA-20 56 Matchon Wright CB 6.4 210 24 3 Oregon State D2-21 25 Matchon Wright CB 6.4 220 24 3 Oregon State D2-21 26 C.J. Goodwin CB 6.4 220 27 Choostate PA-21 27 Promoke CB 6.1 151 23 1 Georga Tech UPA-22 28 Matchone CB 6.1 218 23 2 Louislan State UPA-22 28 Motek Refwrine D8 6.1 232 2.2 Relaxet MUFA/22 29 Myles Bowks D8 6.1 232 2 Florida UDFA-22 30 Dargek Andell D8 6.2 2								Memphis	D4a-'19	16	4	0	1
44 tradel Mukuamu S 6-4 215 23 3 South Carolina D6b-21 25 Nashchon Wight CB 6-4 200 24 3 Drepon State D2b-21 27 Jauron Keasse S 6-4 200 24 3 Drepon State PA-21 28 Malk Hooker S 6-1 215 27 PO Do State PA-21 29 C.J. Goodwin CB 6-3 195 3.3 B California (PA) PS(Cn)^+18 20 Juareyh Hoons S 6-1 215 2.4 California UFA/C2 2.2 21 Bonono Clark B 6-1 205 2.4 2 Florida UFA/C2 2.2 25 DeMArino Overshown B 6-1 205 2.4 R Nonthemaissispin DoBac2 3 A 26 DAngelo Mardell DB 6-1 205 2.4 R Nonthemaissispin	21				190	32			1 (Ind)-'23	0	0	0	0
66 Dafton Bland CB 6-2 202 24 2 Freino State D5b-22 38 Mailk Hooker S 6-4 227 28 Clemson FA-21 38 Mailk Hooker S 6-1 213 23 1 Georgia Tech UDFA-21 30 Jugon Phomas S 6-1 213 23 1 Georgia Tech UDFA-21 31 Tyler Coyle S 6-1 215 25 1 Purdue UDFA-21 32 Ronad Jones RB 60 218 2 Louisana State D5-22 2 33 Damone Clark LB 6-1 205 R Southern Mississippi D6-23 2 34 Mark Borderschwine DB 6-1 205 R Southern Mississippi D6-23 2 2 Price AM	23					25 23				5 15	0 3	0	2
66 Daßon Blad CB 6-2 202 24 2 Frein State D5b-22 37 Jayron Kestse S 6-4 227 29 8 Clemson FA-21 38 Maik Hooker S 6-1 215 23 1 Georgia Tech UDFA-21 10 Luaryet Phomas S 6-1 215 25 1 Purdue UDFA-21 2 Ronad Jones RB 6-0 218 26 Southern California UFA/CR 23 30 Damone Clark LB 6-0 218 22 2 Louisiana State D5-22 2 6 Sheidrick Retwine DB 6-0 195 24 R BYU DA-23 7 Eric Scott DB 6-1 205 27 R Southern Mississippi D6-2 23 10 Marke Brock DB 6-1 205 27 R Cousiana Tach D1/A 23	25		CB	6-4		24	3		D3c-'21	7	2	ŏ	10
88 Malik Hooker S 6-1 215 27 7 Ohio State FA*21 90 C.J. Goodwin CB 393 8 California (PA) PS(Cubr) 18 90 Usaweh Thomas S 6-1 215 23 1 Georgia Tech UDFA*22 91 Toto Cifes PB 6-1 216 6 Subtem UDFA*22 13 Damone Clark LB 6-2 216 24 2 Louisian State UDFA*22 14 Malk Davis RB 6-1 225 24 2 Florida UDFA*22 15 DeMarsion Overshown LB 6-1 225 24 R Southern Mississippi D6/23 10 Josh Brokic Retwinn DB 6-1 205 24 R Michiga State FA*23 10 Josh Brokic Retwinn RB 5-1 120 22 R Michiga State UDFA*23 12 Deuce Vaughn RB 5-1 120 23 R Inoriai AAM UDFA*23	26		CB			24				17	8	0	0
99 C.J. Goodwin CB 6-3 195 33 8 California (PA) PS(Cm)/18 1 Juaryen Thomas S 6-1 215 23 1 Georgia Tech UDFA/22 12 Tyle Coyle S 6-1 215 23 1 Durance Clark UDFA/22 21 Damone Clark LB 6-2 24 2 Plorida UDFA/22 24 Malk Davis RB 5-10 205 24 2 Plorida UDFA/22 25 DeMarvino Overshown LB 6-3 230 22 R Southern Mississippi D67 23 26 Southand DB 6-1 200 24 R Southern Mississippi D67 23 29 Myles Brocks DB 6-1 200 24 R Louisians Tech UDFA/23 11 Markquese Bell S 6-5 124 24 24 1 R KorassS	27						8			14	14	0	3
90 Juanyeh Thomas S 6-1 215 23 1 Georgia Tech UDFA-22 21 Tyler Coyle RB 6-0 218 25 1 Pundue UDFA-23 22 Romadi Jones RB 6-0 218 24 Cuolidana State DS-22 23 Damore Clark LB 6-0 195 Pundue DB-23 25 DeMarvico Vershown LB 6-0 195 Colidana State DS-23 36 Shedfark Retwine DB 6-1 225 24 R Evaluation DV-23 38 D'Angelo Mandell DB 6-1 200 22 R Louislana Tech UDFA'23 41 Mark Brooks DB 6-1 245 23 R North Dakota State UDFA'23 42 Deven Vaughn RB 5-5 180 21 R Kansas State UDFA'23 43 Hunter Lupkke RB 6-1 <t< td=""><td>10 29</td><td></td><td>S CB</td><td></td><td></td><td>27</td><td>/ 8</td><td></td><td></td><td>16 17</td><td>6 0</td><td>0</td><td>1</td></t<>	10 29		S CB			27	/ 8			16 17	6 0	0	1
Panala Jones RB 6-0 218 26 6 Southern California UFA(C)/23 3 Damone Clark LB 6-2 23 2 Louisians State D5C*22 44 Malik Davis RB 5-10 205 24 2 Florida UDFA/23 5 DeMaryion Divershown LB 6-1 205 25 R Southern Mississippi D45/23 87 Eric Scott DB 6-1 205 24 R BVU D46/23 80 D'Angelo Mandell DB 6-1 206 24 R BVU D0FA/23 90 Myles Brooks DB 6-1 206 26 R Michigan State D6/23 11 Markuese Bell S 5-5 18 23 2 Florida A&M UDFA/23 2 Device Vaughn RB 5-5 14 Restase D16/23 23 11 Unex Lappe RB <			S			23	1			0	0	0	0
Panala Jones RB 6-0 218 26 6 Southern California UFA(C)/23 3 Damone Clark LB 6-2 23 2 Louisians State D5C*22 44 Malik Davis RB 5-10 205 24 2 Florida UDFA/23 5 DeMaryion Divershown LB 6-1 205 25 R Southern Mississippi D45/23 87 Eric Scott DB 6-1 205 24 R BVU D46/23 80 D'Angelo Mandell DB 6-1 206 24 R BVU D0FA/23 90 Myles Brooks DB 6-1 206 26 R Michigan State D6/23 11 Markuese Bell S 5-5 18 23 2 Florida A&M UDFA/23 2 Device Vaughn RB 5-5 14 Restase D16/23 23 11 Unex Lappe RB <	31	Tyler Coyle	S	6-1	215	25	1	Purdue	UDFA-'21	1	Ō	ŏ	Ó
15 DelMarvion Overshown LB 6-3 230 22 R Texas D3*23 27 Eric Scott DB 6-1 205 25 R Miami D6*23 27 Eric Scott DB 6-1 205 25 R Southern Mississippi D6*23 28 D'Angelo Mandell DB 6-0 205 24 R Buildhigan State UDFA*23 20 Mark Builde DB 6-1 205 25 R Nath Builde UDFA*23 21 Mark Quese Bell S 6-2 21 R Kansas State D6*23 22 Deuce Vaughn RB 6-5 180 21 R Kansas State D0*23 23 Hunter Luepke RB 6-1 245 26 4 Texas FA*23 24 Frend State Frend State FA*23 Fa	32									0	0	0	0
35 DeMarvion Overshown LB 6-3 230 22 R Texas D3-23 27 Eric Scott DB 6-1 205 25 R Maini Mississippi D6-23 27 Eric Scott DB 6-1 205 25 R Southern Mississippi D6-23 28 D'Angele Mandell DB 6-0 105 24 R Bit Unitian State UDFA-23 20 Mark upses Fell S 6-2 21 R Katheling and Adv UDFA-23 21 Deuce Yaughn RB 5-5 180 21 R Kansas State D6-73 21 Huter Luepke RB 6-1 245 26 Texas FA-22 24 Trent Steg LB 6-2 257 21 Huter Unitson DFA-23 27 Self Green TE 6-4 255 21 Huter UDFA-23 27 Belf Green TE 6-4 255 27 Elberty UDFA-23 28 Mutei Unitson DE	33				245	23			U5C-'22 LIDEA-'22	10 12	5	0	0
66 Sheldrick Redwine DB 6-0 195 2.6 4 Miami FA22 2 Fire Scott DB 6-0 195 2.4 R Southern Mississippi D6a-23 88 D'Angelo Mandell DB 6-0 195 2.4 R BVU UDFA-23 90 Myles Brooks DB 6-0 186 2.6 R Multingan State FA-23 91 Josh Butler CB 6-0 186 2.6 R Multingan State FA-23 94 Mark Quest bein B 6-5 2.80 2.8 R North Dakots State FA-23 94 Intersting LB 6-2 2.45 2.6 4 Trexas FA-22 94 John Stephens TE 6-2 2.45 2.5 1 Houston FA-23 91 John Stephens TE 6-6 2.46 2.8 R Teenssee UDFA-23 91<	35					24			D3-'23	0	0	0	Ő
B D'Angelo Mandell DB 6-0 195 24 R B'U UDFA-23 90 Myles Brooks DB 6-1 202 22 R Louisina Tech DFA-23 90 Myles Brooks DB 6-1 202 22 Florida AdM DFA-23 91 Josh Buller R Kansas State DFA-23 92 Deuce Vaughn RB 5-5 18.8 22.8 R Kansas State DFA-23 94 Honet Lopple RE 6-2 245 26 4 Texas FA-22 94 John Stephens TE 6-2 245 23 R Louisiane-Lafyette DFA-23 94 John Stephens TE 6-6 240 25 2 Oklahoma State DFA-23 95 Devin Harper LB 6-0 240 25 2 Oklahoma State DFA-23 96 Lasaki Land DB 6-3 245	36		DB	6-0	195	26	4	Miami	FA-22	0	Ō	Õ	0
99 Myleš Brooks DB 6-1 200 22 R Louisiana Tech UDFA*23 41 Markquese Bell S 6-2 218 23 2 Florida A&M UDFA*23 2 Peuce Vaughn RB 5-5 180 21 R Kasas State UDFA*23 43 Hunter Luepke RB 6-1 245 23 R North Dakota State UDFA*23 44 Trent Step LE 6-2 245 25 4 Texas FA*23 45 Maik Jeffsonon LE 6-2 245 23 R Louisiana-Lafyavita UDFA*23 46 John Stephens TE 6-6 245 23 R Louisiana-Lafyavita UDFA*23 51 Duriel Johnson DE 6-6 245 23 R Louisiana-Lafyavita UDFA*23 52 Leighton Vander Esch LB 6-4 252 24 Mississippi D2*22	37								D6a-'23	0	0	0	0
										0	0	0	0 0
Markquese Bell S 6-2 218 23 2 Floridå A&M UDFA-'22 Deuce Vaughn RB 5-5 180 211 K Kasas State D06-'23 43 Hunter Luepke RB 6-1 245 23 R North Dakota State UDFA-'23 44 Trent Sieg LS 6-3 245 26 4 Texas FA-22 45 Maik Jefferson LB 6-2 245 26 4 Texas FA-22 48 Princeton Fant TE 6-6 240 25 2 Oklama-Laigette UDFA-'23 50 Dervin Harper LB 6-0 240 25 2 Mkanas Laigetta UDFA-'23 51 Duriel Johnson DE 6-3 245 23 R Florida A&M UDFA-'23 53 Isaiah Land LB 6-3 252 R Michen D1-'23 54 Leighton Vander Esch LB<										0	0	0	0
Hunter Luepke RB 6-1 245 23 R North Dakot State UDFA/23 44 Tent Sieg LS 6:3 240 28 6 Colorado State FA/23 45 Malik Jefferson LB 6:2 245 26 4 Texas FA/22 46 Malik Jefferson LE 6:4 255 25 1 Houston FA/22 48 Princeton Fant TE 6:4 250 25 R Louisiana-Largette UDFA/23 50 Dervin Harper LB 6:0 240 25 2 Oklahoma State 0:0 7:2 51 Dureil Johnson DE 6:3 260 27 8 Boits State 0:17 2:3 53 Isaiah Land LB 6:4 235 24 Risconai 0:17 2:2 54 Leighton Yander Esch LB 6:4 215 24 Risconai 0:17 2:2	41	Markquese Bell	S	6-2	218	23	2	Florida A&M	UDFA-'22	5	Ō	Õ	12
46 Malik Jefferson LB 6-2 245 26 4 Texas FA-22 48 Princeton Fant TE 6-4 255 25 1 Houston FA-22 49 John Stephens TE 6-6 245 23 R Louisiana-Lafayette UDFA-23 50 Dervin Harper LB 6-0 240 25 2 Oktahoma State 06-22 51 Durrel Johnson DE 6-3 245 23 R Florida A&M UDFA-23 53 Isaiah Land LB 6-3 245 25 R Boites State D1-18 55 Leighton Vander Esch LB 6-42 250 29 Boites State D1-178 56 Datte Fowler DE 6-3 328 22 R Michigan D1-23 50 Isaac Alarcon DL 6-6 315 24 Wisconsin D4-22 53 Tyler Biadasz C 6-43 315 32 Nuterosas D1-22 54 <td></td> <td></td> <td></td> <td></td> <td></td> <td>21</td> <td></td> <td></td> <td></td> <td>0</td> <td>0</td> <td>0</td> <td>0</td>						21				0	0	0	0
46 Malik Jefferson LB 6-2 245 26 4 Texas FA-22 48 Princeton Fant TE 6-4 255 25 1 Houston FA-22 49 John Stephens TE 6-6 245 23 R Louisiana-Lafayette UDFA-23 50 Devin Harper LB 6-0 240 25 2 Oklahoma State 06-22 51 Durrel Johnson DE 6-3 245 23 R Housiana-Lafayette UDFA-23 53 Isaiah Land LB 6-3 245 25 R Boites State D1-18 54 Sam Williams DE 6-4 255 27 6 Boise State D1-178 55 Datte Fowler DE 6-3 328 250 29 8 Florida UFA-23 56 Datte Fowler DE 6-3 328 22 R Michigan D1-23 56 Datte Fowler DE 6-3 300 26 1 Boston			RB			23				0	0	0	0 0
47 Seth Green TE 6-4 255 25 1 Houston FA-'22 48 Princeton Fant TE 6-6 245 23 R Louisian-Largette UDFA'-23 49 John Stephens TE 6-6 240 25 2 Oklahoma State D6'-22 50 Devin Harper LB 6-0 240 25 2 Oklahoma State D6'-22 51 Dainte Johnson DE 6-3 245 23 R Florida ASM UDFA'-23 54 Sami Williams DE 6-4 255 7 6 Boise State D1'-18 55 Leighton Vander Esch LB 6-4 255 7 6 Boise State D1'-23 56 Mazi Smith DT 6-3 328 22 R Michigan D1'-23 57 Hadsack T 6-6 315 24 R Kasas UDFA'-22 56 Alez Lindstrom C 6-5 316 25 3 Nebraska		Malik Jefferson	LS I B	6-2	240		4			0	0	0	0
Heat Tensor Tensor Ferrity UDFA-'23 O Devin Harper LB 6-0 240 25 2 Oklahoma State D6-'22 Sin saiah Land LB 6-3 260 25 R Liberty UDFA-'23 Sin saiah Land LB 6-3 245 23 R Florida ASM UDFA-'23 Sam Williams DE 6-4 255 27 6 Boise State D1-'18 So Dante Fowler DE 6-3 250 29 8 Florida UFA-'23 So Mazi Smith DT 6-3 252 1 Monterrey Tech IPP-'20 So Tyler Biadasz C 6-4 315 25 4 Wisconsin UDFA-'23 So Tale Biadasz C 6-4 315 53 R Oregon UDFA-'23 So Tyler Biadasz C 6-5 316 25 3 Nebraska D7-'21 So Kothoffman C 6-6	47	Seth Green	TE	6-4	255	25	1	Houston	FA-'22	ŏ	Õ	ŏ	Ō
50 Devin Harper LB 6-0 240 25 2 Oklano State D6-22 51 Durrell Johnson DE 6-3 260 25 R Liberty UDFA-23 53 Isaiah Land LB 6-3 265 R Florida A&M UDFA-23 55 Leighton Vander Esch LB 6-4 262 24 2 Mississippi D2-22 56 Dante Fowler DE 6-3 250 9 8 Florida UFA-23 56 Dante Fowler DE 6-3 250 29 8 Florida UFA-23 56 Matt Fowler DE 6-3 250 4 Wisconsin D40-20 61 Jass T 6-4 315 24 R Kansas UDFA-23 65 Alec Lindstrom C 6-5 316 25 3 Nebraska D7-21 70 Zack Martin G 6					250	24				0	0	0	0
Durrell Johnson DE 6-3 260 25 R Liberty UDFA-'23 Sal Isaih Land LB 6-3 245 23 R Florida A&M UDFA-'23 Sam Williams DE 6-4 252 24 Resispipi D2-'22 Sam Williams DE 6-4 255 7 6 Boite State D1'-'8 Sam Mazi Smith DT 6-3 328 22 R Michigan D1'-23 Sam Mazi Smith DT 6-6 315 25 4 Michigan D4'-23 Sa Laighdward T 6-6 315 24 R Kansas UDFA-'23 Sa Matt Famiok C 6-3 300 26 1 Boston D4'-20 Sam Mithan C 6-4 315 24 R Virginia Tech FA-'23 Sam Attrantio C 6-4 315 32 10 Note Canola State D7-'21 70						23				0 3	0	0	0 4
S3 Isaiah Land LB 6-3 245 23 R Florida A&M UDFA-'23 55 Leighton Vander Esch LB 6-4 262 24 2 Mississippi D2'-22 55 Leighton Vander Esch LB 6-4 255 27 6 Boisse State D1'-18 56 Darite Fowler DE 6-3 250 29 8 Florida UFA-'23 58 Mazi Smith DT 6-3 250 25 1 Monterrey Tech IPP-'20 54 Earl Bostick T 6-6 315 24 R Kansas UDFA-'23 55 Alec Lindstrom C 6-4 315 24 R Kansas UDFA-'23 56 Alec Lindstrom C 6-4 315 24 R Kansas UDFA-'23 57 Brock Hoffman C 6-4 315 25 3 Nebraska D'-21 64 Matt Famiok C 6-5 316 25 Southe California UFA-'23			DE			25	Ŕ		UDFA-'23	Ő	Ő	ŏ	0
55 Leighton Vander Esch LB 6.4 255 27 6 Bis State D1-'18 50 Darte Fowler DE 6-3 250 29 8 Florida UFA '23 58 Mazi Smith DT 6-3 250 29 8 Florida UFA '23 63 Tyler Biadasz C 6-4 316 25 4 Wisconsin D4b-'20 64 Earl Bostick T 6-6 315 24 R Kasas UDFA-'23 65 Alec Lindstrom C 6-3 315 24 R Kasas UDFA-'23 66 T.J. Bass T 6-4 315 23 Rorgon UDFA-'23 70 Zack Martin G 6-4 315 32 10 Notre Dame D1-'14 71 Chuma Edoga OL 6-4 315 22 Tusas D1-'21 71 Chack Martin G 6-8	53	Isaiah Land	LB	6-3	245	23			UDFA-'23	Ō	Ō	Õ	Ō
56 Daîte Fowler DE 6-3 250 29 8 Florida UFA'23 58 Maix Smith DT 6-3 328 22 R Michigan D1-23 60 Isaac Alarcon DL 6-6 315 25 1 Michigan D1-23 63 Tyler Biadasz C 6-4 315 24 R Kansas UDFA-23 64 Eaf Bostick T 6-6 315 24 R Kansas UDFA-23 67 Brock Hoffman C 6-4 315 24 1 Virginia Tech FA-22 66 Alts Farniok C 6-5 315 25 Nebraska D7-21 70 Zack Martin G 6-4 315 22 Nebraska D7-21 71 Chuma Edoga OL 6-4 315 22 Notre Dame D1-14 71 Cham Edoga OL 6-4 315 22 Notre Dame D1-22 72 Alex Taylor-Prioleau T 6	54				262	24	2			15	0	0	2
S8 Mazi Smith DT 6-3 328 22 R Michigan D1-23 64 Base Alarcon DL 6-6 315 25 4 Monterry Tech IPP-20 63 Tyler Biadasz C 6-6 315 25 4 Wisconsin D4b-20 64 Earl Boston College UDFA-23 6 300 26 1 Boston College UDFA-23 65 Alec Lindstrom C 6-3 300 26 1 Boston College UDFA-23 66 T.J. Bass T 6-4 315 24 1 Virginia Tech FA-22 67 Brock Hoffman C 6-4 315 22 10 Notre Dame D1-14 70 Zack Martin G 6-4 315 22 2 Tulusa D4-22 71 Chuma Edoga OL 6-4 315 22 R Marshall D4-21 72 Johs Ball T 6-8 320 22 A Tulsa D4-20 <td></td> <td></td> <td>LB</td> <td></td> <td>255</td> <td>27</td> <td></td> <td></td> <td></td> <td>14 17</td> <td>14 0</td> <td>0</td> <td>3 0</td>			LB		255	27				14 17	14 0	0	3 0
60 Isaac Alarcon DL 6-6 315 25 1 Montérrey Tech IPP-'20 64 Earl Bostick T 6-6 315 24 R Kansas UDFA-'23 64 Earl Bostick T 6-6 315 24 R Kansas UDFA-'23 65 Alec Lindstrom C 6-3 315 53 R Oregon UDFA-'23 66 T.J. Bass T 6-4 315 53 R Oregon UDFA-'23 67 Brock Hoffman C 6-4 315 32 10 Notre Dame D1-'14 70 Zack Martin G 6-4 315 22 Tussa D1-'22 71 Chuma Edoga OL 6-4 315 26 South Carolina D1-'22 72 Alex Taylor-Prioleau T 6-8 320 22 Tussa D1-'22 75 Josh Ball T 6-8 320						22				0	Ö	Ő	0
64 Earl Bostick T 6-6 315 24 R Kansas UDFA*23 65 Alec Lindstrom C 6-3 300 26 1 Boston College UDFA*22 66 T.J. Bass T 6-4 315 53 R Oregon UDFA*23 67 Brock Hoffman C 6-4 315 24 1 Virginia Tech FA*22 68 Matt Farniok C 6-4 315 32 10 Notre Dame D1*14 70 Zack Martin G 6-4 315 26 South Carolina State FA*22 71 Chuma Edoga OL 6-4 315 22 Tulsa D1*22 73 Tyler Smith G +6-4 315 22 R North Carolina D5*23 74 Tyron Smith T 6-6 320 23 North Carolina D5*21 75 Josh Ball T 6-6 320	60			6-6	315	25	1	Monterrey Tech	IPP-'20	Ō	Ō	0	0
65 Alec Lindstrom C 6-3 300 26 1 Boston College UDFA-'22 66 T. J. Bass T 6-4 315 53 R Oregon UDFA-'23 67 Brock Hoffman C 6-4 315 24 1 Virginia Tech FA-'23 68 Matt Farniok C 6-5 316 25 3 Nebraska D7-'21 70 Zack Martin G 6-4 315 22 10 Note Dame D1-'14 71 Chuma Edoga OL 6-4 315 22 10 Noth Carolina State FA-'22 72 Alex Taylor-Prioleau T 6-8 320 25 3 Marshall D4b-'21 76 Asim Richards T 6-4 315 22 R North Carolina D5-'23 77 Tyron Smith T 6-5 307 32 13 Southern California D1-'11 78 Terence Steele T 6-6 320 23 A North Dakota </td <td></td> <td></td> <td><u><u> </u></u></td> <td></td> <td></td> <td>25</td> <td></td> <td></td> <td></td> <td>16</td> <td>16</td> <td>0</td> <td>1</td>			<u><u> </u></u>			25				16	16	0	1
66 T.J. Bass T 6-4 315 53 R Oregon UDFA'23 57 Brock Hoffman C 6-4 315 24 1 Virginia Tech FA'22 58 Matt Faniok C 6-5 316 25 3 Nebraska D7'21 70 Zack Martin G 6-4 315 32 10 Notre Dame D1'14 71 Chuma Edoga OL 6-4 315 26 5 Southern California UFA'23 72 Alex Taylor-Prioleau T 6-8 320 25 3 Marshall D4b'21 75 Josh Ball T 6-4 315 22 R North Carolina D1'22 75 Josh Ball T 6-4 315 22 R North Carolina D1'11 76 Asim Richards T 6-6 320 26 4 Texas Tech UDFA'20 77 Tyron Smith T 6-6 320 23 Narthakota D5a'22			I						UDFA-23 UDFA-22	0 0	0	0 1	0 0
57 Brock Hoffman C $6-4$ 315 24 1 Virginia Tech FA-'22 58 Matt Farniok C $6-5$ 316 25 3 Nebraska $D7-'21$ 70 Zack Martin G $6-4$ 315 32 10 Notre Dame $D1-'14$ 71 Chuma Edoga OL $6-4$ 315 26 5 South Carolina $UFA-'23$ 72 Alex Taylor-Prioleau T $6-8$ 320 22 2 Tulsa $D1-'22$ 73 Tyler Smith G/T $6-5$ 320 22 2 Tulsa $D4b^-21$ 76 Asim Richards T $6-6$ 320 23 4 Texas Tech $UDFA^-20$ 77 Tyron Smith T $6-6$ 320 23 2 North Dakota $D5a^{-21}$ 78 Terence Steele T $6-6$ 232 2 No										0	Ö	ò	Ő
70Zack MartinG 64 315 32 10 Notre Dame $01-'14$ 71Chuma EdogaOL $6-4$ 315 26 5 Southern CaliforniaUFA'2372Alex Taylor-PrioleauT $6-8$ 320 22 2 Tulsa $D1-'22$ 73Tyler Smith G/T $6-5$ 320 22 2 Tulsa $D4b'21$ 74Asim RichardsT $6-4$ 315 22 RNorth Carolina $D5'23$ 77Tyron SmithT $6-4$ 315 22 RNorth Carolina $D1-'14$ 78Terence SteeleT $6-6$ 320 25 3 Marshall $D4b'21$ 78Terence SteeleT $6-6$ 320 25 4 Texas Tech $UDFA-'20$ 79Matt WaletzkoT $6-8$ 320 23 2 North Dakota $D5-'23$ 80Tyron JohnsonWR $6-1$ 203 23 R Suth Carolina $D7-'20$ 81Simi FehokoWR $6-1$ 203 23 R Suth Carolina $D7-'23$ 84Sean McKeonTE $6-5$ 255 25 4 Michigan $UDFA-'20$ 85David DurdenWR $6-1$ 208 24 RWest Florida $UDFA-'20$ 86Luke SchoonmakerTE $6-5$ 255 24 RMichigan $D2-'23$ 87Jake FergusonTE	67	Brock Hoffman		6-4	315	24	1	Virginia Tech	FA-'22	Ō	Ō	Õ	Ó
71 Chuma Edoga OL 6-4 315 26 5 Southern California UFA-'23 72 Alex Taylor-Prioleau T 6-8 320 26 1 South Carolina State FA-'23 73 Tyler Smith G/T 6-5 320 22 2 Tulsa D1-'22 75 Josh Ball T 6-8 320 25 3 Marshall D4'-21 76 Asim Richards T 6-6 320 22 R North Carolina D5'-23 77 Tyron Smith T 6-6 320 23 2 North Dakota D5a-'22 79 Matt Waletzko T 6-8 320 23 2 North Dakota D5a-'22 80 Tyron Johnson WR 6-1 195 27 4 Oklahoma State FA-'23 81 Simi Fehoko WR 6-1 203 23 R South Carolina D7-'23 82 Sean McKeon TE 6-5 255 24 R Michigan <td></td> <td></td> <td></td> <td></td> <td></td> <td></td> <td></td> <td></td> <td></td> <td>7</td> <td>2</td> <td>0</td> <td>0</td>										7	2	0	0
72Alex Taylor PrioleauT6-8320261South Carolina StateFA'22 73 Tyler SmithG/T6-5320222TulsaD1'22 75 Josh BallT6-8320253MarshallD4b'21 76 Asim RichardsT6-431522RNorth CarolinaD5'23 77 Tyron SmithT6-6320264Texas TechUDFA'20 78 Terence SteeleT6-6320264Texas TechUDFA'20 79 Matt WaletzkoT6-8320232North DakotaD5'23 80 Tyron JohnsonWR6-1195274Oklahoma StateFA'23 81 Simi FehokoWR6-120323RSouth CarolinaD5'21 83 Jalen BrooksWR6-120323RSouth CarolinaD7'23 84 Sean McKeonTE6-5255254MichiganUDFA'20 85 David DurdenWR6-120824RWest FloridaUDFA'23 86 Luke SchoonmakerTE6-525524RMichiganD2'23 87 Jake FergusonTE6-525524RMichiganD2'23 88 CeeDee LambWR6-21972424OklahomaaD1-20 89 Peyto		Zack Martin Chuma Edoga			315			Notre Dame Southern California		17 0	17 0	0 0	0 0
75 Josh Ball T 6-8 320 25 3 Marshall D4b ⁻ 21 76 Asim Richards T 6-4 315 22 R North Carolina D5'23 77 Tyron Smith T 6-6 320 26 4 Texas Tech UDFA'20 78 Terence Steele T 6-6 320 26 4 Texas Tech UDFA'20 79 Matt Waletzko T 6-8 320 23 2 North Dakota D5a ⁻ 22 30 Tyron Johnson WR 6-1 195 27 4 Oklahoma State FA'23 31 Simi Fehoko WR 6-1 203 23 R South Carolina D7'23 33 Jalen Brooks WR 6-1 203 23 R South Carolina DFA'20 34 Sean McKeon TE 6-5 255 25 4 Michigan D2'23 35 David Durden WR 6-1 208 24 R Michigan D2'20 <td>72</td> <td></td> <td>T</td> <td>6-8</td> <td>320</td> <td>26</td> <td></td> <td></td> <td>FA-'23</td> <td>0</td> <td>0 0</td> <td>Ö</td> <td>Ő</td>	72		T	6-8	320	26			FA-'23	0	0 0	Ö	Ő
77 Tyron Smith T 6-5 307 32 13 Southern California D1-'11 78 Terence Steele T 6-6 320 26 4 Texas Tech UDFA-'20 79 Matt Waletzko T 6-6 320 23 2 North Dakota D5a-'22 80 Tyron Johnson WR 6-1 195 27 4 Oklahoma State FA-'23 81 Simi Fehoko WR 6-4 218 25 3 Stanford D5'-21 83 Jalen Brooks WR 6-1 203 23 R South Carolina D7-'23 84 Sean McKeon TE 6-5 255 25 4 Michigan UDFA-'20 85 David Durden WR 6-1 208 24 R West Florida UDFA-'20 86 Luke Schoonmaker TE 6-5 252 24 2 Wisconsin D4-'22 87 Jake Ferguson TE 6-2 197 24 0klahoma D1-20 <td>73</td> <td>Tyler Smith</td> <td></td> <td>6-5</td> <td>320</td> <td>22</td> <td>2</td> <td>Tulsa</td> <td>D1-'22</td> <td>17</td> <td>17</td> <td>0</td> <td>0</td>	73	Tyler Smith		6-5	320	22	2	Tulsa	D1-'22	17	17	0	0
77 Tyron Smith T 6-5 307 32 13 Southern California D1-'11 78 Terence Steele T 6-6 320 26 4 Texas Tech UDFA-'20 79 Matt Waletzko T 6-6 320 23 2 North Dakota D5a-'22 30 Tyron Johnson WR 6-1 195 27 4 Oklahoma State FA-'23 31 Simi Fehoko WR 6-4 218 25 3 Stanford D5'-21 33 Jalen Brooks WR 6-1 203 23 R South Carolina D7-'23 34 Sean McKeon TE 6-5 255 25 4 Michigan UDFA-'20 35 David Durden WR 6-1 208 24 R Meest Florida UDFA-'20 36 Luke Schoonmaker TE 6-5 252 24 2 Wisconsin D4-'22 37 Jake Ferguson TE 6-5 250 24 2 Indiana	75		<u> </u>		320	25				13	0	4	0
78 Terence Steele T 6-6 320 26 4 Texas Tech UDFA-'20 79 Matt Waletzko T 6-8 320 23 2 North Dakota D5a'22 80 Tyron Johnson WR 6-1 195 27 4 Oklahoma State FA'23 81 Simi Fehoko WR 6-4 218 25 3 Stanford D5'21 83 Jalen Brooks WR 6-1 203 23 R South Carolina D7'23 84 Sean McKeon TE 6-5 255 25 4 Michigan UDFA'20 85 David Durden WR 6-1 208 24 R West Florida UDFA'23 86 Luke Schoonmaker TE 6-5 255 24 R Michigan D2'23 87 Jake Ferguson TE 6-5 252 24 2 Wisconsin D4'22 80 Deynon Hendershot TE 6-4 250 24 2 Indiana UDFA'	/ 6 77		I T	6-5		22				0 4	0 4	0	0 0
30 Tyron Johnson WR 6-1 195 27 4 Oklahoma State FA*23 31 Simi Fehoko WR 6-4 218 25 3 Stanford D5*21 33 Jalen Brooks WR 6-1 203 23 R South Carolina D7*23 34 Sean McKeon TE 6-5 255 25 4 Michigan UDFA*20 35 David Durden WR 6-1 208 24 R West Florida UDFA*20 36 Luke Schoonmaker TE 6-5 252 24 R Michigan D2*23 37 Jake Ferguson TE 6-5 252 24 2 Wisconsin D4*22 38 CeeDee Lamb WR 6-2 197 24 4 Oklahoma D1*20 39 Peyton Hendershot TE 6-4 250 24 2 Indiana UDFA*22 20 De			-			26				13	13	0	0
10 Tyron Johnson WR 6-1 195 27 4 Oklahoma State FA*23 31 Simi Fehoko WR 6-4 218 25 3 Stanford D5*21 33 Jalen Brooks WR 6-1 203 23 R South Carolina D7*23 34 Sean McKeon TE 6-5 255 25 4 Michigan UDFA*20 35 David Durden WR 6-1 208 24 R West Florida UDFA*20 36 Luke Schoonmaker TE 6-5 252 24 R Michigan D2*23 37 Jake Ferguson TE 6-5 252 24 2 Wisconsin D4*22 38 CeeDee Lamb WR 6-2 197 24 4 Oklahoma D1*20 39 Peyton Hendershot TE 6-4 250 24 2 Indiana UDFA*22 30 De	79	Matt Waletzko	Т	6-8	320	23	2	North Dakota	D5a-'22	3	0	ĭ	2
144 Sean McKeon TE 6-5 255 25 4 Michigan UDFA-'20 155 David Durden WR 6-1 208 24 R West Florida UDFA-'20 156 Luke Schoonmaker TE 6-5 255 24 R West Florida UDFA-'23 177 Jake Ferguson TE 6-5 252 24 R Michigan D2-'23 178 CeeDee Lamb WR 6-2 197 24 4 Oklahoma D1-20 189 Peyton Hendershot TE 6-4 250 24 2 Indiana UDFA-'22 190 DeMarcus Lawrence DE 6-3 250 24 2 Indiana UDFA-'23 104 Tyrus Wheat LB 6-2 263 23 R Mississippi State UDFA-'23 120 Dorance Armstrong DE 6-3 252 27 5 Texas Christian FA-'23 121 Wilami Fehoko DE 6-4 283 23 R <td< td=""><td></td><td></td><td></td><td></td><td>195</td><td>27</td><td></td><td></td><td>FA-'23</td><td>0</td><td>0</td><td>0</td><td>0</td></td<>					195	27			FA-'23	0	0	0	0
34 Sean McKeon TE 6-5 255 25 4 Michigan UDFA-'20 35 David Durden WR 6-1 208 24 R West Florida UDFA-'20 36 Luke Schoonmaker TE 6-5 255 24 R Michigan D2-'23 37 Jake Ferguson TE 6-5 252 24 R Michigan D4'22 38 CeeDee Lamb WR 6-2 197 24 4 Oklahoma D1-20 39 Peyton Hendershot TE 6-4 250 24 2 Indiana UDFA-'22 40 DeMarcus Lawrence DE 6-3 254 31 10 Boise State D2-'14 41 Tyrus Wheat LB 6-2 263 23 R Mississippi State UDFA-'23 42 Dorance Armstrong DE 6-3 252 27 5 Texas Christian FA'23 43 Wiliami Fehoko DE 6-4 283 25 31 11						25			D5-'21	5 0	0	0	0 0
35 David Durden WR 6-1 208 24 R West Florida UDFA-'23 36 Luke Schoonmaker TE 6-5 255 24 R Michigan D2-'23 37 Jake Ferguson TE 6-5 255 24 2 Wisconsin D4-'22 38 CeeDee Lamb WR 6-2 197 24 4 Oklahoma D1-20 39 Peyton Hendershot TE 6-4 250 24 2 Indiana UDFA-'22 300 DeMarcus Lawrence DE 6-3 254 31 10 Boise State D2-'14 31 Tyrus Wheat LB 6-2 23 R Mississippi State UDFA-'23 32 Dorance Armstrong DE 6-3 270 26 6 Kansas D4a-'18 33 Viliami Fehoko DE 6-4 283 23 R San Jose State D4''23 34	34				203 255	23 25			UDFA-'20	0 13	0	0	0
36 Luke Schoonmaker TE 6-5 255 24 R Michigan D2-'23 37 Jake Ferguson TE 6-5 252 24 2 Wisconsin D4'22 37 Jake Ferguson TE 6-5 252 24 2 Wisconsin D4'22 38 CeeDee Lamb WR 6-2 197 24 4 Oklahoma D1-20 39 Peyton Hendershot TE 6-4 250 24 2 Indiana UDFA'22 00 DeMarcus Lawrence DE 6-3 254 31 10 Boise State D2-'14 01 Tyrus Wheat LB 6-2 263 23 R Mississippi State UDFA-'23 02 Dorance Armstrong DE 6-3 270 26 6 Kansas D4'a'18 03 Viliami Fehoko DE 6-3 252 27 5 Texas Christian FA'23 04<	35	David Durden	WR	6-1	208	24	Ŕ	West Florida	UDFA-'23	0	0	Õ	0
38 CeeDee Lamb WR 6-2 197 24 4 Oklahoma D1-20 39 Peyton Hendershot TE 6-4 250 24 2 Indiana UDFA-'22 39 DeMarcus Lawrence DE 6-3 254 31 10 Boise State D2-'14 30 DeMarcus Lawrence DE 6-2 263 23 R Mississippi State D2-'14 31 Tyrus Wheat LB 6-2 263 23 R Mississippi State D4-'23 32 Dorance Armstrong DE 6-4 283 23 R San Jose State D4-'23 33 Viliami Fehoko DE 6-4 283 23 R San Jose State D4-'23 34 Ben Banogu DE 6-3 325 31 11 Ohio State T(LV)-'22 36 Neville Gallimore DT 6-2 315 26 4 Oklahoma D3-'20	36									0	0	0	0
B39 Peyton Hendershot TE 6.4 250 24 2 Indiana UDFA-'22 D0 DeMarcus Lawrence DE 6.3 254 31 10 Boise State D2.'14 D1 Tyrus Wheat LB 6.2 263 23 R Mississippi State UDFA-'23 D2 Dorance Armstrong DE 6.3 270 26 6 Kansas D4a-'18 D3 Viliami Fehoko DE 6.4 283 23 R San Jose State D4'23 D4 Ben Banogu DE 6.3 270 5 Texas Christian FA-'23 D5 Johnathan Hankins DT 6.3 325 31 11 Ohio State T(LV)-'22 D6 Neville Gallimore DT 6.2 294 24 Oklahoma D3'20 D7 Osa Odighizuwa DT 6.2 294 24 UCLA D3a-'21 D8 Quinton Bohanna										16 17	8 17	0	1 0
D0 DeMarcus Lawrence DE 6-3 254 31 10 Boise State D2-'14 D1 Tyrus Wheat LB 6-2 263 23 R Mississippi State UDFA-'23 D2 Dorance Armstrong DE 6-3 270 26 6 Kansas D4a-'18 D3 Viliami Fehoko DE 6-4 283 23 R San Jose State D4a-'18 D4 Ben Banogu DE 6-3 252 27 5 Texas Christian FA-'23 D4 Ben Banogu DE 6-3 252 27 5 Texas Christian FA-'23 D5 Johnathan Hankins DT 6-3 252 31 11 Ohio State T(V)-'22 D6 Neville Gallimore DT 6-2 315 26 4 Oklahoma D3-'20 D7 Osa Odighizuwa DT 6-2 294 24 3 UCLA D3a-'21				6-4	250				UDFA-'22	17	2	0	0
P1 Tyrus Wheat LB 6-2 263 23 R Mississippi State UDFA-'23 P2 Dorance Armstrong DE 6-3 270 26 6 Kansas D4a-'18 P3 Viliami Fehoko DE 6-4 283 23 R San Jose State D4-'23 P4 Ben Banogu DE 6-3 252 27 5 Texas Christian FA-'23 P5 Johnathan Hankins DT 6-3 325 31 11 Ohio State T(LV)-'22 P6 Neville Gallimore DT 6-2 315 26 4 Oklahoma D3-'20 P6 Neville Gallimore DT 6-2 294 24 UCLA D3a-'21 P8 Quinton Bohanna DT 6-4 338 24 3 Kentucky D6a-'21 P9 Chauncey Golston DE 6-5 285 25 3 Iowa D3b-'21	90	DeMarcus Lawrence	DE	6-3	254	31	10	Boise State	D2-'14	17	17	ŏ	Ō
33 Viliami Fehoko DE 6-4 283 23 R San Jose State D4'23 64 Ben Banogu DE 6-3 252 27 5 Texas Christian FA'23 95 Johnathan Hankins DT 6-3 252 27 5 Texas Christian FA'23 96 Neville Gallimore DT 6-3 325 31 11 Ohio State T(LV)'22 97 Osa Odighizuwa DT 6-2 294 24 3 UCLA D3a'20 98 Quinton Bohanna DT 6-4 285 25 3 lowa D3b'21 99 Chauncey Golston DE 6-5 285 25 3 lowa D3b'21	91				263	23				0	0	0	0
D4 Ben Banogu DE 6-3 252 27 5 Texas Christian FA'23 D5 Johnathan Hankins DT 6-3 325 31 11 Ohio State T(LV)-'22 D6 Neville Gallimore DT 6-2 315 26 4 Oklahoma D3-'20 07 Osa Odighizuwa DT 6-2 315 24 3 UCLA D3-'21 08 Quinton Bohanna DT 6-4 338 24 3 Kentucky D6a-'21 09 Chauncey Golston DE 6-5 285 25 3 Iowa D3b-'21	12		DE	6-3		26				17 0	5 0	0 0	0 0
95 Johnathan Hankins DT 6-3 325 31 11 Ohio State T(LV)-'22 96 Neville Gallimore DT 6-2 315 26 4 Oklahoma D3-'20 97 Osa Odighizuwa DT 6-2 294 24 3 UCLA D3a-'21 98 Quinton Bohanna DT 6-4 338 24 3 Kentucky D6a-'21 99 Chauncey Golston DE 6-5 285 25 3 Iowa D3b-'21									FA-'23	0	0	0	0
Meville Gallimore DT 6-2 315 2.6 4 Oklahoma D3*20 V7 Osa Odighizuwa DT 6-2 294 24 3 UCLA D3a*21 V8 Quinton Bohanna DT 6-4 338 24 3 Kentucky D6a*21 V9 Chauncey Golston DE 6-5 285 25 3 Iowa D3b*21	95	Johnathan Hankins	DT	6-3	325	31			T(LV)-'22	5	3	0	1
08 Quinton Bohanna DT 6-4 338 24 3 Kentucky D6a-'21 09 Chauncey Golston DE 6-5 285 25 3 Iowa D3b-'21	96	Neville Gallimore	DT	6-2	315	26	4	Oklahoma	D3-'20	16	1	0	1
	J7	Osa Odighizuwa		6-2	294	24	3			17	17	0	0
				6-4 6-5						13 15	9 0	0	4 2
			DE	0-0	200	20	3	iuwa	D0D-71	13	U	U	2
ACTIVE/PUP 2 Jourdan Lewis CB 5-10 190 27 7 Michigan D3-'17			00	5 10	100	70	7	Michigan	דו'-נח	6	4	1	0

2023 DALLAS COWBOYS POSITIONAL ROSTER

NO.	NAME	POS.	HT.	WT.	AGE	EXP.	COLLEGE	HOW ACQ.			
QUARTERBACKS (3)											
4 10	Dak Prescott Cooper Rush	QB QB QB	6-2 6-3	228 224	30 29	8	Mississippi State Central Michigan	D4b-'16 FA-'20			
15	Will Grier	QB	6-1	215 RUNNING B	28 ACKS (6)	5	West Virginia	W(Car)-'21			
20	Tony Pollard	RB RB	6-0 5-11	215 218	<u> </u>	5	Memphis South Coroline	D4a-'19			
20 23 32 34 42	Ricó Dowdle Ronald Jones Malik Davis	RB RB	6-0 5-10	218 205	26 25 26 24	6 2	South Carolina Southern California Florida	UDFA-'20 UFA(KC)-'23 UDFA-'22			
42 43	Deuce Vaughn Hunter Luepke	RB RB	5-5 6-1	180 245	24 21 23	Ř	Kansas State North Dakota State	D6b-'23 UDFA-'23			
43		ND	01	WIDE RECEI		K	North Dakota State	UDFA-23			
3 9	Brandin Cooks KaVontae Turpin	WR WR	5-10 5-7	193 155	29 27 27	11 2	Oregon State TCU	T(Hou)-'23 UDFA-'22			
13 14	Michael Gallup Jose Barbon	WR WR	6-1 6-0	155 205 193	27 23	6 R	Colorado State Temple	D3-'18 LIDEA-'23			
16 17	Jalen Cropper Dennis Houston	WR WR	5-11 6-1	180 202	22 24	R 1	Fresho State Western Illinois	UDFA-'23 UDFA-'22			
18 19	Jalen Tolbert Dontario Drummond	WR WR	6-1 6-1	200 214	23 22 24 24 25 27	2	South Alabama Mississippi Oklahoma State	D3-'22 LIDFA-'22			
80 81 83	Tyron Johnson Simi Fehoko	WR WR	6-1 6-4	195 218	27 25	4	Stanford	FA-'23 D5-'21 D7-'23			
85	Jalen Brooks David Durden	WR WR	6-1 6-1	203 208	25 23 24 24	Ř	South Carolina West Florida	UDFA-'23			
88	CeeDee Lamb	WR	6-2	197 TIGHT EI		4	Oklahoma	D1-20			
47	Seth Green	TE	6-4 6-2			1 R	Houston	FA-'22			
48 49 84	Princeton Fant John Stephens	TE TE	6-6	245	23	R 4	Tennessee Louisiana-Lafayette	FA-'22 UDFA-'23 UDFA-'23 UDFA-'20			
86 87	Sean McKeon Luke Schoonmaker Jake Ferguson	TË TE TE	6-5 6-5 6-5	255 250 245 255 255 252 252 250	25 24 23 25 24 24 24	Ř 2	Michigan Michigan Wisconsin	D2-'23 D4-'22			
87 89	Peyton Hendershot	ŤĚ	6-4		24	2	Indiana	UDFA-'22			
63	Tyler Biadasz	С	6-4	OFFENSIVE 316		4	Wisconsin	D4b-'20			
63 64 65	Earl Bostick Alec Lindstrom	T C	6-6 6-3	315 300 315	25 24 26 53 24	R 1	Kansas Boston College	D4b-'20 UDFA-'23 UDFA-'22 UDFA-'23			
66 67	T.J. Bass Brock Hoffman	T C	6-4 6-4	315	53 24	R 1	Oregon Virginia Tech	ÚDFA-'23 FA-'22			
68 70	Matt Farniok Zack Martin	C G	6-5 6-4	316 315	25 32	3 10	Neɓraska Notre Dame	FA-'22 D7-'21 D1-'14			
71 72	Chuma Edoga Alex Taylor-Prioleau	OL T	6-4 6-8	315 320	26 26	5 1	Southern California South Carolina State	UFA-'23 FA-'22 D1-'22			
71 72 73 75 76	Tyler Smith Josh Ball	G/T Ţ	6-5 6-8	320 320 320	26 26 22 25 22 32	2	Tulsa Marshall	D4b-'21			
77	Asim Richards Tyron Smith	Ţ	6-4 6-5	315 307	22 32	R 13	North Carolina Southern California	D5-'23 D1-'11			
78 79	Terence Steele Matt Waletzko	T T	6-6 6-8	320 320	26 23	4 2	Texas Tech North Dakota	UDFA-'20 D5a-'22			
51	Durrell Johnson	DE	6-3	DEFENSIVE 260		R	Liberty	UDFA-'23			
54	Sam Williams Dante Fowler	DE DE DE	6-4 6-3	260 262 250 328	25 24 29	2 8	Mississippi Florida	D2-'22 UFA '23			
56 58 60	Mazi Smith Isaac Alarcon	DT DL	6-3 6-6	328 315	29 22 25 31	Ř 1	Michigan Monterrey Tech	D1-'23 IPP-'20			
90	DeMarcus Lawrence Dorance Armstrong	DE DE	6-3 6-3	315 254 270	26	10 6	Boise State Kansas	D2-'14 D4a-'18			
92 93 94	Viliami Fehoko Ben Banogu	DE	6-4 6-3	283 252	23 27	R 5	San Jose State Texas Christian	D4-'23 FA-'23			
95 96	Johnathan Hankins Neville Gallimore	DT	6-3 6-2	325 315	31 26	11	Ohio State Oklahoma	T(IV)-'22			
96 97 98 99	Quinton Bohanna	DT DT	6-3 6-2 6-2 6-4 6-5	294 338 285	31 26 24 24 25	3	UCLA Kentucky	D3-20 D3a-21 D6a-21			
99	Chauncey Golston	DE	6-5	LINEBACH		3	lowa	D3b-'21			
11 14	Micah Parsons Jabril Cox	LB	6-3 6-3	250 240		3	Penn State Louisiana State	D1-'21 D4a-'21			
33	Damone Clark DeMarvion Overshown	LB	6-2 6-3	250 240 245 230	23	2 R	Louisiana State Texas	D5c-'22 D3-'23 FA-22			
33 35 46 50	Malik Jefferson Devin Harper	LB	6-3 6-3 6-2 6-3 6-2 6-0 6-3	245 240 245	24 25 23 22 26 25 23 27	4	Texas Oklahoma State	FA-22 D6-'22			
53 55	Isaiah Land Leighton Vander Esch	LB	6-3 6-4	245 255	23 27	R 6	Florida A&M Boise State	D6-22 UDFA-23 D1-18			
91 91	Tyrus Wheat	LB	6-4 6-2	255 263	23	Ř	Mississippi State	UDFA-'23			
1	Kelvin Joseph Donovan Wilson	СВ	5-11	DEFENSIVE E		3	Kentucky Texas A&M	D2-'21			
6 7	Donovan Wílson Trevon Diggs Stephon Gilmore	S CB CB	6-0 6-1	205 204 190	28	5 4	Alabama	D6-'19 D2-'20			
21 24	Israel Mukuamu	CB	6-0 6-4	215	23 28 24 32 23 24 24 24	12 3	South Carolina South Carolina	T(Ind)-'23 D6b-'21 D3c-'21 D5b-'22			
25 26	Nahshon Wright DaRon Bland	S CB CB	6-4 6-2	200 202 227	24	3	Oregon State Fresno State	D3C-21 D5b-'22			
21 24 25 26 27 28 29 30 31 36 37 38 39	Jayron Kearse Malik Hooker	S S CB	6-4 6-1 6-3	227 215	29	8 7 8	Clemson Ohio State California (DA)	FA-'21 FA-'21 PS(Cin) '18			
29 30 21	C.J. Goodwin Juanyeh Thomas Tyler Coyle	S S	6-3 6-1 6-1	215 195 215 215 195 205 195	33 23 25	8 1 1	California (PA) Georgia Tech Purdue	FA-'21 PS(Cin)-'18 UDFA-'22 UDFA-'21			
36	Sheldrick Redwine	DB DB	6-0 6-1	195	26	4 R	Miami	FA-22 D62'22			
38	Eric Scott D'Angelo Mandell Myles Brooks	DB DB DB	6-0 6-1	195 200	23	R	Southern Mississippi BYU Louisiana Tech	FA-22 D6a-23 UDFA-23 UDFA-23 UDFA-23			
39 40 41	Josh Butler Markguese Bell	CB S	6-0 6-2	186 218	29 27 33 25 26 25 24 22 24 22 26 23	R 2	Michigan State Florida A&M	FA-'23 FA-'22 UDFA-'22			
				SPECIALI	STS (3)						
1 5	Brandon Aubrey Bryan Anger	K P LS	6-3 6-3 6-3	208 214 240	28 34 28	R 12	Notre Dame California	FA-'23 FA-'21			
44	Trént Sieg	LS	6-3	240	28	6	Colorado State	FA-'23			

HOW THE COWBOYS WERE BUILT/CONTRACT STATUS

YEAR	DRAFT PICKS (41)	FREE AGENTS (18)	COLLEGE FREE AGENTS (26)	TRADES/WAIVERS (3)	PRACTICE SQUAD (1)
2011	T. Smith (1st)				
2014	Z. Martin (1st) D. Lawrence (2nd)				
2016	D. Prescott (4th)				
2017	J. Lewis (3rd) =				
2018	L. Vander Esch (1st) M. Gallup (3rd) D. Armstrong (4th)				C. Goodwin (PS Cin -'18)
2019	T. Pollard (4th) D. Wilson (6th)				
2020	C. Lamb (1st) T. Diggs (2nd) N. Gallimore (3rd) T. Biadasz (4th-b)	C. Rush (FA-'20)	I. Alarcon (IPP-'20) R. Dowdle (UDFA-'20) S. McKeon (UDFA-'20) T. Steele (UDFA-'20)		
2021	M. Parsons (1st) K. Joseph (2nd) O. Odighizuwa (3rd-a) C. Golston (3rd-b) N. Wright (3rd-c) J. Cox (4th-a) J. Ball (4th-b) S. Fehoko (5th) Q. Bohanna (6th-a) I. Mukuamu (6th-b) M. Farniok (7th)	B. Anger (FA-'21) M. Hooker (FA-'21) J. Kearse (FA-'21)	T. Coyle (UDFA-'21)	W. Grier (W Car -'21)	
2022	T. Smith (1st) S. Williams (2nd) J. Tolbert (3rd) J. Ferguson (4th) D. Bland (5th) D. Clark (5th) M. Waletzko (5th) D. Harper (6th)	D. Fowler (UFA '23) S. Green (FA-'22) J. Hankins (T LV -'22) B. Hoffman (FA-'22) M. Jefferson (FA-22) S. Redwine (FA-22) A. Taylor-Prioleau (FA-'22)	M. Bell (UDFA-'22) M. Davis (UDFA-'22) D. Drummond (UDFA-'22) P. Hendershot (UDFA-'22) D. Houston (UDFA-'22) A. Lindstrom (UDFA-'22) J. Thomas (UDFA-'22) K. Turpin (UDFA-'22)		
2023	M. Smith (1st) L. Schoonmaker (2nd) D. Overshown (3rd) V. Fehoko (4th) A. Richards (5th) E. Scott (6th) D. Vaughn (6th) J. Brooks (7th)	B. Aubrey (FA-'23) B. Banogu (FA-'23) J. Butler (FA-'23) C. Edoga (UFA-'23) T. Johnson (FA-'23) R. Jones (UFA KC -'23) T. Sieg (FA-'23)	J. Barbon (UDFA-'23) T. Bass (UDFA-'23) E. Bostick (UDFA-'23) M. Brooks (UDFA-'23) J. Cropper (UDFA-'23) D. Durden (UDFA-'23) P. Fant (UDFA-'23) J. Johnson (UDFA-'23) I. Land (UDFA-'23) H. Luepke (UDFA-'23) D. Mandell (UDFA-'23) J. Stephens (UDFA-'23) T. Wheat (UDFA-'23)	B. Cooks (T Hou -'23) S. Gilmore (T Ind -'23)	

Key: = Active/PUP

CONTRACT STATUS											
PLAYER	SIGNED THROUGH	PLAYER	SIGNED THROUGH	PLAYER	SIGNED THROUGH						
Isaac Alarcon		Viliami Fehoko	2026	Israel Mukuamu	2024						
Bryan Anger		Jake Ferguson	2025	Osa Odighizuwa	2024						
Dorance Armstrong		Dante Fowler		DeMarvion Overshown							
Brandon Aubrey	2023	Neville Gallimore		Micah Parsons							
Josh Ball		Michael Gallup		Tony Pollard	2023						
Ben Banogu	2023	Stephon Gilmore	2023	Dak Prescott							
Jose Barbon	2025	Chauncey Golston	2024	Sheldrick Redwine							
T.J. Bass	2025	C.J. Goodwin		Asim Richards							
	2024	Seth Green		Cooper Rush							
Tyler Biadasz	2023	Will Grier		Luke Schoonmaker							
DaRon Bland	2025	Johnathan Hankins	2023	Eric Scott							
Quinton Bohanna		Devin Harper		Trent Sieg							
Earl Bostick	2025	Peyton Hendershot		Mazi Smith							
Jalen Brooks		Brock Hoffman		Tyler Smith							
Myles Brooks	2025	Malik Hooker	2023	Tyron Smith							
Josh Butler			2024	Terence Steele							
	2025	Malik Jefferson		John Stephens							
	2024	Durrell Johnson	2025	Alex Taylor-Prioleau							
Jabril Cox	2024	Tyron Johnson		Juanyeh Thomas							
Tyler Coyle		Ronald Jones		Jalen Tolbert							
Jalen Cropper	2025	Kelvin Joseph		KaVontae Turpin							
Malik Davis	2026			Leighton Vander Esch							
	2023	CeeDee Lamb	2023	Deuce Vaughn							
Rico Dowdle		Isaiah Land		Matt Waletzko							
Dontario Drummond	2026	DeMarcus Lawrence		Tyrus Wheat							
David Durden	2025	Alec Lindstrom		Sam Williams	2025						
Chuma Edoga	2023	Hunter Luepke	2025	Donovan Wilson	2025						
Princeton Fant	2025	D'Angelo Mandell	2025	Nahshon Wright	2024						
Matt Farniok	2024		2024								
Simi Fehoko	2024	Sean McKeon	2022								

2022 DALLAS COWBOYS CONTRACT ANALYSIS

	OFFENSE	2022	2023	2024	2025	2026	2027	2028
-	Grier, Will			UFA				
QB	Prescott, Dak				UFA			
0	Rush, Cooper		UFA					
	Davis, Malik			ERFA	RFA	UFA		
B	Dowdle, Rico*		RFA	UFA				
RB	Elliott, Ezekiel						UFA	
	Pollard, Tony		UFA					
	Brown, Noah		UFA					
	Fehoko, Simi*				UFA			
~	Gallup, Michael						UFA	
WR	Hilton, T.Y.		UFA					
>	Lamb, CeeDee			OPTION	UFA			
	Tolbert, Jalen					UFA		
	Turpin, KaVontae				RFA	UFA		
	Bunting, lan*			RFA	UFA			
	Ferguson, Jake					UFA		
lμ	Hendershot, Peyton				RFA	UFA		
-	McKeon, Sean			UFA				
	Schultz, Dalton		UFA					
	Ball, Josh				UFA			
	Biadasz, Tyler			UFA				
	Farniok, Matt*				UFA			
	Martin, Zack				UFA			
	McGovern, Connor		UFA					
0	Peters, Jason		UFA					
	Smith, Tyler					OPTION	UFA	
	Smith, Tyron			UFA				
	Steele, Terence*		RFA	UFA				
L	Waletzko, Matt*					UFA		

	DEFENSE	2022	2023	2024	2025	2026	2027	2028
	Armstrong, Dorance			UFA				
	Bohanna, Quinton				UFA			
	Fowler, Dante		UFA					
	Gallimore, Neville			UFA				
Ы	Golston, Chauncey				UFA			
	Hankins, Johnathan		UFA					
	Lawrence, DeMarcus				UFA			
	Odighizuwa, Osa				UFA			
	Watkins, Carlos		UFA					
	Williams, Sam					UFA		
	Barr, Anthony		UFA					
	Bond, Devante*			UFA				
	Clark, Damone					UFA		
B	Cox, Jabril				UFA			
	Gifford, Luke		UFA					
	Harper, Devin*					UFA		
	Parsons, Micah				OPTION	UFA		
	Vander Esch, Leighton		UFA					
	Bell, Markquese				RFA	UFA		
	Bland, DaRon					UFA		
	Brown, Anthony*		UFA					
	Diggs, Trevon			UFA				
	Goodwin, C.J.		UFA					
6	Hooker, Malik			UFA				
DB	Joseph, Kelvin				UFA			
-	Kearse, Jayron			UFA				
	Lewis, Jourdan*			UFA				
	Mukuamu, Israel				UFA			
	Mullen, Trayvon		UFA					
	Wilson, Donovan		UFA					
	Wright, Nahshon				UFA			

	SPECIAL TEAMS	2022	2023	2024	2025	2026	2027	2028
	Anger, Bryan				UFA			
	Maher, Brett		UFA					
S	McQuaide, Jake*		UFA					
	Overton, Matt		UFA					

Player is under contract for season

Player will be an exclusive rights free agent

Player will be an unrestricted free agent

Player will be a restricted free agent

Player has a club option available

WHEN BUILT AND WHEN THEY GOT TO THE COWBOYS

1st Round (11)

[9] Tyron Smith (2011)
[10] Stephon Gilmore (2012-BUF)
[16] Zack Martin (2014)
[20] Brandin Cooks (2014-NO)
[3] Dante Fowler (2015-JAX)
[15] Malik Hooker (2017-IND)
[19] Leighton Vander Esch (2018)
[17] CeeDee Lamb (2020)
[12] Micah Parsons (2021)
[24] Tyler Smith (2022)
[26] Mazi Smith (2023)

2nd Round (8)

- [49] Johnathan Hankins (2013-NYG) [34] DeMarcus Lawrence (2014) [38] Ronald Jones (2018-TB) [49] Ben Banogu (2019-IND) [51] Trevon Diggs (2020) [44] Kelvin Joseph (2021) [56] Sam Williams (2022)
- [58] Luke Schoonmaker (2023)

<u>3rd Round (12)</u>

[70] Bryan Anger (2012-JAX)
[92] Jourdan Lewis (2017)=
[78] Malik Jefferson (2018-CIN)
[81] Michael Gallup (2018)
[92] Chuma Edoga (2019-NYJ)
[100] Will Grier (2019-CAR)
[82] Neville Gallimore (2020)
[75] Osa Odighizuwa (2021)
[84] Chauncey Golston (2021)
[99] Nahshon Wright (2021)
[88] Jalen Tolbert (2022)
[90] DeMarvion Overshown (2023)

4th Round (9)

[135] Dak Prescott (2016)
[116] Dorance Armstrong (2018)
[119] Sheldrick Redwine (2019-CLE)
[128] Tony Pollard (2019)
[146] Tyler Biadasz (2020)
[115] Jabril Cox (2021)
[138] Josh Ball (2021)
[129] Jake Ferguson (2022)
[129] Viliami Fehoko (2023)

5th Round (5)

[179] Simi Fehoko (2021) [155] Matt Waletzko (2022) [167] DaRon Bland (2022) [176] Damone Clark (2022) [169] Asim Richards (2023)

6th Round (6)

[213] Donovan Wilson (2019) [192] Quinton Bohanna (2021) [227] Israel Mukuamu (2021) [193] Devin Harper (2022) [178] Eric Scott (2023) [212] Deuce Vaughn (2023)

<u>7th Round (3)</u>

[244] Jayron Kearse (2016-MIN) [238] Matt Farniok (2021) [244] Jalen Brooks (2023)

Undrafted (35)

C.J. Goodwin (2014-PIT) Cooper Rush (2017) Trent Sieg (2018) Tyron Johnson (2019) Isaac Alarcon (2020) Rico Dowdle (2020) Sean McKeon (2020) Terence Steele (2020) Alex Taylor-Prioleau (2020) Tyler Coyle (2021) Markquese Bell (2022) Malik Davis (2022) Dontario Drummond (2022) Seth Green (2022) Peyton Hendershot (2022) Brock Hoffman (2022) Dennis Houston (2022) Alec Lindstrom (2022) Juanyeh Thomas (2022) KaVontae Turpin (2022) Brandon Aubrey (2023) Jose Barbon (2023) T.J. Bass (2023) Earl Bostick (2023) Myles Brooks (2023) Josh Butler (2023) Jalen Cropper (2023) David Durden (2023) Princeton Fant (2023) Durrell Johnson (2023) Isaiah Land (2023) Hunter Luepke (2023) D'Angelo Mandell (2023) John Stephens (2023) Tyrus Wheat (2023)

WHEN THEY GOT TO THE COWBOYS

WHEN BUILT AND WHEN THEY GOT TO THE COWBOYS

<u>2011 (1)</u> Tyron Smith, Round 1

<u>2014 (2)</u> Zack Martin, Round 1 DeMarcus Lawrence, Round 2

2016 (1) Dak Prescott, Round 4

2017 (1) Jourdan Lewis, Round 3=

<u>2018 (4)</u>

Leighton Vander Esch, Round 1 Michael Gallup, Round 3 Dorance Armstrong, Round 4 C.J. Goodwin, Practice Squad (CIN)

2019 (2)

Tony Pollard, Round 4 Donovan Wilson, Round 6

<u>2020 (9)</u>

CeeDee Lamb, Round 1 Trevon Diggs, Round 2 Neville Gallimore, Round 3 Tyler Biadasz, Round 4 Isaac Alarcon, UDFA Rico Dowdle, UDFA Sean McKeon, UDFA Cooper Rush, FA Terence Steele, UDFA

<u>2021 (16)</u>

Micah Parsons, Round 1 Kelvin Joseph. Round 2 Chauncey Golston, Round 3 Osa Odighizuwa, Round 3 Nahshon Wright, Round 3 Josh Ball, Round 4 Jabril Cox. Round 4 Simi Fehoko. Round 5 Quinton Bohanna, Round 6 Israel Mukuamu, Round 6 Matt Farniok, Round 7 Bryan Anger, FA Tvler Covle, UDFA Will Grier, Waivers (CAR) Malik Hooker, FA Javron Kearse, FA

<u>2022 (23)</u>

Tyler Smith, Round 1 Sam Williams. Round 2 Jalen Tolbert, Round 3 Jake Ferguson, Round 4 DaRon Bland, Round 5 Damone Clark, Round 5 Matt Waletzko, Round 5 Devin Harper, Round 6 Markguese Bell, UDFA Malik Davis, UDFA Dontario Drummond, UDFA Dante Fowler, UFA Seth Green, FA Johnathan Hankins, FA Peyton Hendershot, UDFA Brock Hoffman, FA Dennis Houston, UDFA Malik Jefferson, FA Alec Lindstrom, UDFA Sheldrick Redwine, FA Alex Taylor-Prioleau, FA Juanyeh Thomas, UDFA KaVontae Turpin, UDFA

<u>2023 (30)</u>

Mazi Smith, Round 1 Luke Schoonmaker, Round 2 DeMarvion Overshown, Round 3 Viliami Fehoko, Round 4 Asim Richards, Round 5 Eric Scott, Round 6 Deuce Vaughn, Round 6 Jalen Brooks, Round 7 Brandon Aubrey, FA Ben Banogu, FA Jose Barbon, UDFA T.J. Bass, UDFA Earl Bostick, UDFA Myles Brooks, UDFA Josh Butler, FA Brandin Cooks, Trades (HOU) Jalen Cropper, UDFA David Durden, UDFA Chuma Edoga, UFA (ATL) Princeton Fant, UDFA Stephon Gilmore, Trades (IND) Durrell Johnson, UDFA Tyron Johnson, FA Ronald Jones, UFA (KC) Isaiah Land, UDFA Hunter Luepke, UDFA D'Angelo Mandell, UDFA Trent Sieg, FA John Stephens, UDFA Tyrus Wheat, UDFA

2023 TRANSACTIONS BY DATE
Jan. 23 Signed Dontario Drummond, Brock Hoffman, Alec Lindstrom, Sheldrick Redwine and Juanyeh Thomas to the Reserve/
Futures list.
Jan. 24Signed Tyler Coyle to the Reserve/Futures list.
Jan. 25 Signed Antonio Callaway, Dennis Houston and Alex Taylor to the Reserve/Futures list.
Jan. 26 Signed Isaac Alarcon and Seth Green to the Reserve/Futures list.
Feb. 8Signed Malik Jefferson to the Reserve/Futures list.
Feb. 22Signed Tristan Vizcaino.
Feb. 24Named Jeff Blasko as Run Game Coordinator/RB coach, Ramon Chinyoung as Quality Control/Asst. OL coach, Ryan Fed-
er as Game Management/Off. Assistant, Sharrif Floyd as Quality Control/Asst. DL coach, Will Harriger as Quality Control/
Off. Assistant, Chase Haslett as Asst. Tight Ends coach, Cannon Matthews as Asst. Defensive Backs coach, Pete Ohneg-
ian as Quality Control/Def. Assistant coach. Brian Schottenheimer as Offensive Coordinator, Mike Solari as Offensive Line
coach, Darian Thompson as Quality Control/Asst. LB coach and Scott Tolzien as Quarterbacks coach.
March 6 Diagod the frenchise test on Tenu Bellard

- March 6.... Placed the franchise tag on **Tony Pollard**.
- March 14.. Re-signed Leighton Vander Esch and Donovan Wilson and acquired Stephon Gilmore in a trade with Indianapolis.
- March 15.. Released Ezekiel Elliott.
- March 17.. Re-signed C.J. Goodwin and Cooper Rush.
- March 18. Acquired Brandin Cooks in a trade with Houston.
- March 21.. Signed Rico Dowdle, Chuma Edoga and Ronald Jones.
- March 22.. Signed Dante Fowler, Takk McKinley and Trent Sieg.
- March 23.. Signed Tony Pollard to the franchise tag.
- April 4...... Signed Johnathan Hankins.
- April 27 Drafted Mazi Smith.
- April 28 Drafted Luke Schoonmaker and DeMarvion Overshown.
- April 29 Drafted Viliami Fehoko, Asim Richards, Eric Scott, Deuce Vaughn and Jalen Brooks.
- May 12......Signed Jose Barbon, T.J. Bass, Earl Bostick, Jalen Brooks, Myles Brooks, Jalen Cropper, David Durden, Princeton Fant, Viliami Fehoko, Durrell Johnson, Isaiah Land, Hunter Luepke, D'Angelo Mandell, DeMarvion Overshown, Asim Richards, Luke Schoonmaker, Eric Scott, Mazi Smith, John Stephens, Deuce Vaughn and Tyrus Wheat.
- June 5...... Waived Antonio Callway and signed Tyron Johnson.
- June 7......Signed Ben Banogu. June 9......Waived Takk McKinley.
- July 6 Signed Brandon Aubrey.
- July 25 Placed Jourdan Lewis on Active/PUP and Luke Schoonmaker on Active/NFI, signed Josh Butler. Signed Trevon Diggs to a fiveyear extension.
- August 5 ... Signed Malik Hooker to a three-year extension.
- August 7 ... Released Tristan Vizcaino and activated Luke Schoonmaker from Active/NFI.

2022 TRANSACTIONS BY PLAYER

ALARCON. Isaac - T 1/26......Signed as a Reserve/Future AUBREY, Brandon - K 7/6.....Signed BANOGU, Ben - DE 6/7.....Signed BARBON, Jose - WR 5/12......Śigned BASS, T.J. - G 5/12 Signed BLASKO, Jeff 2/24......Named Run Game Coordinator/RB Coach BOSTICK, Earl - T .. Signed 5/12 BROOKS, Jalen - WR 4/29...... Drafted in the seventh round BROOKS, Myles - CB 5/12.....Signed BUTLER, Josh - CB 7/25.....Signed CALLWAY, Antonio - WR 1/25......Signed as a Reserve/Future 6/5Released CHINYOUNG, Ramon 2/24......Named Quality Control/Asst. OL Coach COOKS, Brandin - WR 3/18......Acquired in trade with Houston COYLE, Tyler - S 1/24.....Signed as a Reserve/Future CROPPER, Jalen - WR 5/12.....Signed DIGGS, Trevon - CB 7/25...... Signed a contract extension though 2027 DOWDLE, Rico - RB 3/21.....Signed DRUMMOND, Dontario - WR 1/23......Signed as a Reserve/Future DURDEN, David - WR 5/12......Śigned EDOGA, Chuma - T 3/21......Signed ELLIOTT, Ezekiel - RB 3/15.....Released FANT, Princeton - TE 5/12.....Signed FEDER, Ryan 2/24. .. Named Game Management/Off. Assistant FEHOKO, Viliami - DE 4/29...... Drafted in the fourth round FLOYD, Sharrif 2/24......Named Quality Control/Asst. DL Coach FOWLER, Dante - DE 3/22......Signed GILMORE, Stephon - CB 3/14......Acquired in trade with Indianapolis GOODWIN, C.J. - CB 3/17.....Signed GREEN, Seth - TE 1/26.....Signed as a Reserve/Future HANKINS, Johnathan - DT 4/4.....Śigned HARRIGER, Will 2/24......Named Quality Control/Off. Assistant HASLETT, Chase 2/24.....Named Assistant Tight Ends Coach HOFFMAN, Brock - C 1/23.....Signed as a Reserve/Future HOOKER, Malik - S . Signed a contract extension through 2025 8/5 HOUSTON, Dennis - WR 1/25......Signed as a Reserve/Future JEFFERSON, Malik - LB 2/8.....Signed as a Reserve/Future JOHNSON, Durrell - DE 5/12.....Signed JOHNSON, Tyron - WR 6/5.....Signed JONES, Ronald - RB 3/21.....Sianed LAND, Isaiah - LB 5/12.....Signed

()

LEWIS, Jourdan - CB 7/25......Placed on Active/PUP LINDSTROM, Alec - C 1/23.....Signed as a Reserve/Future LUEPKE, Hunter - FB 5/12......Signed MANDELL, D'Angelo - CB 5/12.....Signed MATTHEWS, Cannon 2/24......Named Asst. Defensive Backs Coach McKINLEY, Takk - DE 3/22.....Signed 6/9.....Released **OHNEGIAN**, Pete 2/24......Named Quality Control/Def. Assistant **OVERSHOWN**, DeMarvion - LB 4/28......Drafted in the third round POLLARD, Tony - RB 3/6......Designated franchise tag player 3/23..... Signed franchise tag REDWINE, Sheldrick - DB 1/23......Signed as a Reserve/Future RICHARDS, Asim - T 4/29......Drafted in the fifth round RUSH, Cooper- QB 3/17......Signed SCHOONMAKER, Luke - TE 4/28..... Drafted in the second round 7/25.....Placed on Active/NFI 8/7.....Passed physcial SCHOTTENHEIMER, Brian 2/24......Named Offensive Coordinator SCOTT, Eric - CB 4/29......Drafted in the sixth round SIEG, Trent - LS 3/22.....Signed SMITH, Maži - DT 4/27..... Drafted in the first round SOLARI, Mike 2/24......Named Offensive Line Coach STEPHENS, John - TE 5/12.....Signed TAYLOR, Alex - T 1/25......Signed as a Reserve/Future THOMAS, Juanyeh - S 1/23......Signed as a Reserve/Future THOMPSON, Darian 2/24......Named Quality Control/Asst. LB Coach **TOLZIEN, Scott** 2/24......Named Quarterbacks Coach VANDER ESCH, Leighton - LB 3/14.....Signed VAUGHN, Deuce - RB 4/29......Drafted in the sixth round VIZCAINO, Tristan - K 2/22.....Signed 8/7.....Released WHEAT, Tyrus - LB 5/12.....Signed WILSON, Donovan - S 3/14.....Signed

۲



2022 DALLAS COWBOYS STATISTICS

L	3-19	Tampa Bay	93,797
	20-17	Cincinnati	92,944
	23-16	at N.Y. Giants	79,445
	25-10	Washington	92,946
W	22-10	at L.A. Řams	74,154
L	17-26	at Philadelphia	69,879
	24-6	Detroit	93,487
W	49-29	Chicago	93,767
L	28-31 (OT)	at Green Bay	78,433
W	40-3 [`]	at Minnesota	66,992
W	28-20	N.Y. Giants	93,568
	54-19	Indianapolis	93,086
W	27-23	Houston	93,843
L	34-40 (OT)	at Jacksonville	69,050
	40-34 `´	Philadelphia	93,754
W	27-13	at Tennessee	69,292
L	6-26	at Washington	62.814
	NFC Wild	Card Playoff Game	
W	31-14	at Tampa Bay	69,145
	NFC Divis	ional Playoff Game	
L	12-19	at San Francisco	71,888
	W W W U W W W W W W W W W W W W W	W 20-17 W 23-16 W 25-10 L 17-26 W 24-6 W 49-29 L 28-31 (OT) W 40-3 W 28-20 W 54-19 W 27-23 L 34-40 (OT) W 40-34 W 27-13 L 6-26 NFC Wild W 31-14 NFC Divis	W 20-17 Cincinnati W 23-16 at N.Y. Giants W 23-16 washington W 25-10 Washington W 22-10 at L.A. Rams L 17-26 at Philadelphia W 24-6 Detroit W 49-29 Chicago L 28-31 (OT) at Green Bay W 40-3 at Minnesota W 28-20 N.Y. Giants W 27-23 Houston L 34-40 (OT) at Jacksonville W 40-34 Philadelphia W 27-13 at Tennessea L 6-26 at Washington NFC Wild Card Playoff Game at Tampa Bay NFC Divisional Playoff Game At Tampa Bay

2022 TEAM STATISTICS

	DAL	OPP.
FIRST DOWNS	347	327
Rushing	129	119
Passing	194	174
Penalty	24	34
Third Down-Made/Att	105/231	87/231
Third Down Efficiency	45.5%	37.7%
Fourth Down-Made/Átt	10/19	12/22
Fourth Down Efficiency	52.6%	54.5%
TOTAL NET YARDS	6,034	5,613
Avg. Per Game	317.6	295.4
Total Plays	1,114	1,101
Avg. Per Play	5.4	5.1
NET YARDS RÜSHING	2,298	2,198
Avg. Per Game	120.9	115.7
Total Rushes	531	497
Avg. Per Rush	4.3	4.4
NET YARDS PÄSSING	3,736	3,415
Avg. Per Game	196.6	179.7
Sacked/Yards Lost	27/175	54/352
Gross Yards	3,911	3,767
Attempts/Completions	556/355	550/345
Pct. of Completion	63.8%	62.7%
Had Intercepted	18	16
PUNTS/AVERAGE	68/48.4	70/46.8
Net Punting Average	42.8	40.1
PUNT RETURN/AVG.	29/10.4	32/8.1
KICKOFF RETURN/AVG.	22/23.9	21/24.2
INTERCEPTION RETURN/AVG.	16/3.8	18/19.7
PENALTIES/YARDS	104/842	98/851
FUMBLES/BALL LOST	14/5	28/17
TOUCHDOWNS	55	35
Rushing	24	9
Passing	28	23
Returns	3	3
EXTRA POINTS/ATTEMPTS	50/53	28/29
TWO POINT CONVERSION/ATT.	0/2	1/5
FIELD GOALS/ATTEMPTS	29/32	34/40
AVG. TIME OF POSSESSION	26:15	33:45
FIELD GOALS/ATTEMPTS	29/32	34/40

SCORE BY PERIODS		Q1	Q2		Q3	Q4		OT	PTS
TEAM OPPONENTS		97 61	151 135		115 85	147 85		0 9	510 375
SCORING	TD	RU	PA	RT	PAT	FG	2PT	S	PTS
B. Maher	0	0	0	0	50/53	29/32	0	0	137
E. Elliott	12	12	0	0	0/0	0/0	0	0	72
T. Pollard	12	9	3	0	0/0	0/0	0	0	72
C. Lamb	9	0	9	0	0/0	0/0	0	0	54
D. Schultz	5	0	5	0	0/0	0/0	0	0	30
M. Gallup	4	0	4	0	0/0	0/0	0	0	24
N. Brown	3	0	3	0	0/0	0/0	0	0	18
P. Hendershot	3	1	2	0	0/0	0/0	0	0	18
J. Ferguson	2	0	2	0	0/0	0/0	0	0	12
M. Davis	1	1	0	0	0/0	0/0	0	0	6
M. Hooker	1	0	0	1	0/0	0/0	0	0	6
D. Lawrence	1	0	0	1	0/0	0/0	0	0	6
M. Parsons	1	0	0	1	0/0	0/0	0	0	6
D. Prescott	1	1	0	0	0/0	0/0	0	0	6
TEAM	55	24	28	3	50/53	29/32	0	0	510
OPPONENTS	35	9	23	3	28/29	34/40	1	0	375

2-Pt Conv: B. Anger 0, TM 0-2, OPP 1-5

SACKS: M. Parsons 13.5, D. Armstrong 8.5, D. Lawrence 6.0, D. Fowler 6.0, D. Wilson 5.0, O. Odighizuwa 4.0, S. Williams 4.0, J. Kearse 2.0, L. Vander Esch 1.0, C. Golston 1.0, A. Barr 1.0, J. Lewis 1.0, N. Gallimore 1.0, TM 54.0, OPP 27.0

FUM/LOST: D. Prescott 4/1, K. Turpin 3/2, C. Rush 2/0, N. Brown 1/1, D. Schultz 1/1, D. Armstrong 1/0, P. Hendershot 1/0, B. Anger 1/0, TM 14/5, OPP 28/17

PASSING	ATT	CMP	YDS	CMP%	YDS/ATT	TD	TD%	INT	INT%	LONG	SACK/LOST	RATING
D. Prescott	394	261	2,860	66.2	7.3	23	5.8	15	3.8	68t	20/126	91.1
C. Rush	162	94	1,051	58.0	6.5	5	3.1	3	1.9	46	7/49	80.0
C. Lamb	1	0	0	0.0	0.0	0	0.0	0	0.0	00	0/0	39.6
TEAM	557	355	3,911	63.7	7.0	28	5.0	18	3.2	68t	27.0/175	87.7
OPPONENTS	550	345	3,767	62.7	6.8	23	4.2	16	2.9	75t	54.0/352	84.7

RUSHING	NO.	YDS	AVG	LONG	TD 9
T. Pollard E. Elliott	193 231	1,007 876	5.2 3.8	57t 27	12
D. Prescott	45	182	4.0	25	1
M. Davis C. Lamb	38 10	161 47	4.2 4.7	23t 14	1 0
K. Turpin	3	17	5.7	11	0
C. Rush	9	6	0.7	6	0
P. Hendershot B. Anger	1	2 0	2.0 0.0	2t 0	1 0
TEAM	531	2,298	4.3	57t	24
OPPONENTS	497	2,198	4.4	36t	9
RECEIVING		NO. \	DS A	/G LONG	; TD
C. Lamb			359 12		9
D. Schultz N. Brown			577 10 555 12		5
M. Gallup		39	424 10	.9 27	4
T. Pollard		39 : 17		.5 68	t 3
E. Elliott J. Ferguson				5.4 31 5.2 30	2
P. Hendershot		11	103 9	.4 29	2
T. Hilton M. Davis		7 [·] 6	121 17 63 10		
D. Houston		0 2 3		1.0 11	0
S. Fehoko		3		.0 12	0
J. Tolbert S. McKeon		2		.0 8 .5 10	
K. Turpin		1	9 9	.0 9	0
J. Washington TEAM		0 355 3.9	0 0 911 11	0.0 0. .0 68	
OPPONENTS			767 10		
INTERCEPTIONS	NO.	YDS	AVG	LONG	TD
D. Bland	5	19	3.8	15	0
M. Hooker	3	29	9.7	26	0
T. Diggs	3	10	3.3	7 2	0 0
J. Kearse J. Lewis	1	2	2.0 0.0	2	0
D. Wilson	1	Ō	0.0	Ō	0
I. Mukuamu N. Wright	1	0	0.0 0.0	0 0	0 0
TEAM	16	60	3.8	26	0
OPPONENTS	18	354	19.7	52t	3
PUNTING	NO. 7	/DS AVG	NET T	B IN	LG B
B. Anger		291 48.4	42.8	6 27	83 0
TEAM		291 48.4	42.8	6 27	83 0
OPPONENTS	70 3,	273 46.8	40.1	6 29	63 1
PUNT RETURNS	RET	FC	YDS	AVG LON	G TD
K. Turpin	29	26	303	10.4 5	
TEAM OPPONENTS	29 32	26 23	303 258	10.4 5 8.1 2	
OFF ONENTS	32	23	230	0.1 2	0 0
KICKOFF RETURNS	NO.	YDS	AVG	LONG	TD
K. Turpin	21	508	24.2	63	0
P. Hendershot TEAM	22	18 526	18.0 23.9	18 63	0 0
OPPONENTS	21	509	24.2	34	0
FIELD GOALS	1-19	20-29	30-39	40-49	50+
B. Maher	0/0	9/9	5/5	6/7	9/11
TEAM	0/0	9/9	5/5	6/7	9/11
OPPONENTS	0/0	8/8	6/8	11/12	9/12

B. Maher: (51) (54, 50) (26, 28, 59WL, 44) (53, 45, 28, 29) (33, 40, 36) (30, 59WR) (22) () () (27, 53, 60, 50) (46WR) () (33, 53) (24, 53) (21, 44, 48, 26) (36, 45) () () () **OPP:** (44, 38, 36WL, 29, 47) (43, 50, 46) (47B, 42, 51, 51) (45) (29, 51WR) (51, 34) (40, 53) (36) (54SH, 28) (25) (57, 47) (52, 34) (43, 50, 54) (33, 48) (25, 47) (37, 29) (31WL, 52LU, 29, 22) () ()

2022 DALLAS COWBOYS DEFENSIVE STATISTICS

RNK	PLAYER	TKL	AST	TOTAL	SACKS/YDS	TFL/YDS	QBPR	FR	FF	INT/YDS	PD
1.	Wilson, Donovan	80	28	108	5.0/-35	4/-6	9	1	2	1/0	2
2.	Vander Esch, Leighton	69	31	100	1.0/-4	3/-5	3		1		1
3.	Kearse, Jayron	59	24	83	2.0/-12	5/-10	6	2	1	1/2	5
4.	Hooker, Malik	46	21	67		3/-7		1		3/29	3
5.	Lawrence, DeMarcus	49	12	61	6.0/-35	6/-9	45	2	3		3
б.	Barr, Anthony	38	23	61	1.0/-9	1/-4	6	2			1
7.	Diggs, Trevon	54	5	59				1		3/10	14
8.	Bland, DaRon	40	16	56		1/-2	2			5/19	7
9.	Parsons, Micah	34	20	54	13.5/-89	5/-10	69	3	3		3
10.	Clark, Damone	32	18	50		1/-3	1		2		
11.	Brown, Anthony	35	9	44		1/-1			1		7
12.	Odighizuwa, Osa	24	16	40	4.0/-27	5/-15	16		1		
13.	Gallimore, Neville	18	15	33	1.0/-9	1/-2	6				1
14.	Watkins, Carlos	ns, Carlos 13 17		30		2/-3	4		1		
15.	Armstrong, Dorance	15	13	28	8.5/-55	2/-6	25	2	1		
16.	Lewis, Jourdan	21	6	27	1.0/0					1/0	1
17.	Wright, Nahshon	16	6	22		1/-1				1/0	4
18.	Golston, Chauncey	13	9	22	1.0/-2	1/-2	7				1
19.	Fowler, Dante	17	3	20	6.0/-49	3/-11	29		2		2
20.	Bohanna, Quinton	6	14	20		3/-2	2				
21.	Williams, Sam	12	7	19	4.0/-26	7/-15	20	3	1		1
22.	Mukuamu, Israel	13	3	16			1			1/0	1
23.	Joseph, Kelvin	11	2	13					1		2
24.	Hankins, Johnathan	11	1	12		1/-3	2				
25.	Hill, Trysten	4	2	6		1/-4	4				
26.	Gifford, Luke	2	3	5					1		
27.	Coyle, Tyler	4	0	4							
28.	Cox, Jabril	2	2	4							
29.	Mullen, Trayvon	3	0	3							
30.	Alexander, Mackensie	1	0	1							
	Bell, Markquese	1	0	1							
32.	Basham, Tarell						1				

32. Basham, Tarell Ast=Assist, TFL=Tackle for a Loss, QBPR=Pressures, Int=Interception, FR=Fumble Recovery, FF=Forced Fumble, PD=Pass Defense

	2022 COWBOYS	SPEC	IAL	TEAMS	5					DEFE	NSIVE ST	ATS BY RANK			
RNK	PLAYER	S	Α	TOT	FF	FR	BL	PRESSURES		SACKS		TACKLES FOR LOSS	;	INTERCEPTIO	NS
1.	Gifford, Luke	8	4	12	1			PLAYER	NO	PLAYER	NO	PLAYER	NO	PLAYER	NO
2.	Goodwin, C.J.	4	5	9	1			1. M. Parsons	69	1. M. Parsons	13.5	1. S. Williams	7	1. D. Bland	5
3.	Joseph, Kelvin	6	1	7				2. D. Lawrence	45	2. D. Armstrong	8.5	2. D. Lawrence	6	2. T. Diggs	3
4.	Overton, Matt	2	3	5				3. D. Fowler		3. D. Fowler	6.0	3. J. Kearse	5	M. Hooker	3
5.	Hendershot, Peyton	3	1	4				4. D. Armstrong	25	D. Lawrence	6.0	0. Odighizuwa	5	4. J. Kearse	1
б.	Brown, Noah	2	2	4				5. S. Williams	20	5. D. Wilson	5.0	M. Parsons	5	J. Lewis	1
7.	Clark, Damone	2	1	3								1			
8.	Bland, DaRon	2	0	2				FORCED FUMBLES		FUMBLE RECOVERI	ES	PASSES DEFENSED			
	Davis, Malik	2	0	2				PLAYER	NO		NO	PLAYER	NO		
	Mukuamu, Israel	2	0	2				1. D. Lawrence	3	1. M. Parsons	3	1. T. Diggs	14		
	Ollison, Qadree	2	0	2				M. Parsons	3	S. Williams	3	2. D. Bland	7		
	Wilson, Donovan	2	0	2				3. D. Clark	2	3. D. Armstrong	2	A. Brown	7		
13.	Cox, Jabril	1	1	2				D. Fowler	2	A. Barr	2	4. J. Kearse	5		
14.	Coyle, Tyler	0	2	2				D. Wilson	2	-	2		4		
15.	Dowdle, Rico	1	0	1				D. WIISON	2	J. Kearse	2	5. N. Wright	4		
	Ferguson, Jake	1	0	1											
	Pollard, Tony	1	0	1											
	Turpin, KaVontae	1	0	1											
	Wright, Nahshon	1	0	1											
20	Makaan Saan	٥	1	1		1									

 20.
 McKeon, Sean
 0
 1
 1

 21.
 Armstrong, Dorance
 0
 0
 0
 2

DALLAS COWBOYS 2022 PRESEASON STATS

WON 2, LOST 1					
3/13		-17	at Denver		76,476
3/20	W 3	2-18	at L.A. Chargers		69,047
3/26	W 2	7-26	Seattle		81,598
		2022	TEAM STATISTICS		
				DAL	OPP.
IRST DOWNS				54	60
Rushing				19	7
Passing				29	39
Penalty				6	14
Third Do	own-Made/Att			13/42	14/41
Third Do	own Efficiency			31.0%	34.1%
Fourth D	Down-Made/Att			2/7	3/7
Fourth D	Down Efficiency			28.6%	42.9%
OTAL NET YARDS	; ;			844	948
Avg. Per	r Game			281.3	316.0
Total Pla	ays			193	198
Avg. Per	r Play			4.4	4.8
IET YARDS RÜSHI	NG			384	237
Avg. Per	r Game			128.0	79.0
Total Ru	Jshes			97	78
Avg. Per	r Rush			4.0	3.0
IET YARDS PÅSSII				460	711
Avg. Per	r Game			153.3	237.0
Sacked/	/Yards Lost			6/43	4/40
Gross Y	ards			503	751
Attempt	s/Completions			90/51	116/66
	Completion			56.7%	56.9%
Had Inte	ercepted			1	5
UNTS/AVERAGE	·			15/47.4	12/46.8
Net Pun	ting Average			38.6	36.7
UNT RETURN/AVO				4/25.3	6/12.0
ICKOFF RETURN/	AVG.			5/42.4	2/13.0
NTERCEPTION RET	TURN/AVG.			5/12.2	1/0.0
ENALTIES/YARDS	5			35/296	19/156
UMBLES/BALL LO	ST			3/0	2/2
OUCHDOWNS				8	6
Rushing				2	1
Passing				4	5
Returns				2	0
XTRA POINTS/AT				7/7	5/5
WO POINT CONVE				1/1	1/1
IELD GOALS/ATTE				3/6	6/6

SCORE BY PERIODS		Q1	Q2		Q3	Q4	ļ	OT	PTS
TEAM OPPONENTS		7 13	32 27		10 7	17 14		0 0	66 61
SCORING	TD	RU	PA	RT	PAT	FG	2PT	S	PTS
S. Fehoko	2	0	2	0	0/0	0/0	0	0	12
B. Maher	0	0	0	0	6/6	2/4	0	0	12
K. Turpin	2	0	0	2	0/0	0/0	0	0	12
M. Davis	1	1	0	0	0/0	0/0	0	0	6
R. Dowdle	1	1	0	0	0/0	0/0	0	0	6
P. Hendershot	1	0	1	0	0/0	0/0	0	0	6
B. Smith	1	0	1	0	0/0	0/0	0	0	6
L. Hajrullahu	0	0	0	0	1/1	1/2	0	0	4
J. Ferguson	0	0	0	0	0/0	0/0	1	0	2
TEAM	8	2	4	2	7/7	3/6	1	0	66
OPPONENTS	6	1	5	0	5/5	6/6	1	0	61

2-Pt Conv: J. Ferguson 1, TM 1-1, OPP 1-1

SACKS: S. Williams 1.0, T. Hill 1.0, M. Tafua 1.0, B. Bryant 1.0, TM 4.0, OPP 6.0 FUM/LOST: B. DiNucci 1/0, J. Thomas 1/0, D. Drummond 1/0, TM 3/0, OPP 2/2

	N	D.	YDS		AVG	LONG		TD
M. Davis		31	132		4.3	16		1
A. Shampklin		28	106		3.8	16		0
R. Dowdle	2	22	80		3.6	15		1
W. Grier		6	35		5.8	16		0
B. DiNucci		8	15		1.9	6		0
C. Rush		1	9		9.0	9		0
K. Turpin		1	7		7.0	7		0
TEAM OPPONENTS		97 78	384 237		4.0 3.0	<u>16</u> 27		2 1
RECEIVING		NO.	YD		AVG	LON		TD
J. Tolbert		6		14	7.3	1		0
P. Hendershot S. Fehoko		6 5		52 37	8.7 7.4	1		1 2
S. Fenoko B. Smith		5	-	37 18	7.4 19.7	4		2
J. Ferguson		7		76	10.9	2		0
M. Davis		5		27	5.4		9	0
D. Drummond		3		38	12.7	2		Ő
D. Houston		3	4	13	14.3	1	8	0
K. Turpin		3		20	6.7		8	0
T. Vasher		2		20	10.0	1		0
J. Sprinkle		2	1	16	8.0	1		0
S. McKeon		1		4	4.0		4	0
A. Shampklin R. Dowdle		1 1		0 8	0.0 8.0		0 8	0 0
TEAM		51	50		9.9	4		4
OPPONENTS		66	75		11.4	4		- 5
							_	
INTERCEPTIONS	N		YDS		AVG	LONG		TD
I. Mukuamu		2	6		3.0	6		0
M. Bell		1	30		30.0	30		0
N. Wright		1	22		22.0	22		0
		1						
J. Thomas		1	3		3.0	3		0
TEAM		1 5 1	3 61		3.0 12.2	3 30		0 0
TEAM OPPONENTS		5	3 61 0		3.0 12.2 0.0	3		0 0 0
TEAM OPPONENTS PUNTING	NO.	5 1 YDS	3 61 0 AVG	NET	3.0 12.2 0.0 TB	3 30 0 IN	LG	0 0 0 B
TEAM OPPONENTS PUNTING B. Anger	15	5 1 YDS 711	3 61 0 AVG 47.4	38.6	3.0 12.2 0.0 TB 3	3 30 0 IN 5	59	0 0 0 B 0
TEAM OPPONENTS PUNTING B. Anger TEAM	15 15	5 1 YDS 711 711	3 61 0 AVG 47.4 47.4	38.6 38.6	3.0 12.2 0.0 TB 3 3	3 30 0 IN 5 5	59 59	0 0 0 8 0 0
TEAM OPPONENTS PUNTING B. Anger	15	5 1 YDS 711	3 61 0 AVG 47.4	38.6	3.0 12.2 0.0 TB 3	3 30 0 IN 5	59	0 0 0 B 0
TEAM OPPONENTS PUNTING B. Anger TEAM	15 15	5 1 YDS 711 711	3 61 0 AVG 47.4 47.4	38.6 38.6	3.0 12.2 0.0 TB 3 3	3 30 0 IN 5 5	59 59 62	0 0 0 8 0 0
TEAM OPPONENTS PUNTING B. Anger TEAM OPPONENTS PUNT RETURNS K. Turpin	15 15 12 RET	5 1 YDS 711 711 561	3 61 0 47.4 47.4 46.8 FC 4	38.6 38.6 36.7 YDS 96	3.0 12.2 0.0 TB 3 3 1 AVG 48.0	3 30 0 IN 5 5 5 5	59 59 62 NG 86t	0 0 0 0 0 0 0 0 1
TEAM OPPONENTS PUNTING B. Anger TEAM OPPONENTS PUNT RETURNS K. Turpin D. Drummond	15 15 12 RET 2 2	5 1 YDS 711 711 561	3 61 0 47.4 47.4 46.8 FC 4 2	38.6 38.6 36.7 YDS 96 5	3.0 12.2 0.0 TB 3 3 1 AVG 48.0 2.5	3 30 0 IN 5 5 5 LOI 8	59 59 62 NG 86t 5	0 0 0 0 0 0 0 0 0 0 0 0 0 0 0
TEAM OPPONENTS PUNTING B. Anger TEAM OPPONENTS PUNT RETURNS K. Turpin D. Drummond TEAM	15 15 12 RET 2 2 4	5 1 YDS 711 711 561	3 61 0 47.4 47.4 46.8 FC 4 2 6	38.6 38.6 36.7 YDS 96 5 101	3.0 12.2 0.0 TB 3 3 1 AVG 48.0 2.5 25.3	3 30 0 IN 5 5 5 5 LOI 8	59 59 62 NG 86t 5 36t	0 0 0 0 0 0 0 0 0 0 0 0 1
TEAM OPPONENTS PUNTING B. Anger TEAM OPPONENTS PUNT RETURNS K. Turpin D. Drummond	15 15 12 RET 2 2	5 1 YDS 711 711 561	3 61 0 47.4 47.4 46.8 FC 4 2	38.6 38.6 36.7 YDS 96 5	3.0 12.2 0.0 TB 3 3 1 AVG 48.0 2.5	3 30 0 IN 5 5 5 5 LOI 8	59 59 62 NG 86t 5	0 0 0 0 0 0 0 0 0 0 0 0 0 0 0
TEAM OPPONENTS PUNTING B. Anger TEAM OPPONENTS PUNT RETURNS K. Turpin D. Drummond TEAM	15 15 12 RET 2 2 4	5 1 YDS 711 711 561	3 61 0 47.4 47.4 46.8 FC 4 2 6	38.6 38.6 36.7 YDS 96 5 101	3.0 12.2 0.0 TB 3 3 1 AVG 48.0 2.5 25.3	3 30 0 IN 5 5 5 5 LOI 8	59 59 62 NG 86t 5 36t	0 0 0 0 0 0 0 0 0 0 0 0 1
TEAM OPPONENTS PUNTING B. Anger TEAM OPPONENTS PUNT RETURNS K. Turpin D. Drummond TEAM OPPONENTS	15 15 12 RET 2 2 4 6	5 1 YDS 711 711 561	3 61 0 47.4 47.4 47.4 46.8 FC 4 2 6 3	38.6 38.6 36.7 YDS 96 5 101	3.0 12.2 0.0 TB 3 3 1 AVG 48.0 2.5 25.3 12.0	3 30 0 IN 5 5 5 5 LOI 8 8	59 59 62 NG 86t 5 36t	0 0 0 0 0 0 0 0 0 0 0 1 0
TEAM OPPONENTS PUNTING B. Anger TEAM OPPONENTS PUNT RETURNS K. Turpin D. Drummond TEAM OPPONENTS KICKOFF RETURNS	15 15 12 RET 2 2 4 6	5 1 YDS 711 711 561	3 61 0 47.4 47.4 47.4 46.8 FC 4 2 6 3 YDS	38.6 38.6 36.7 YDS 96 5 101	3.0 12.2 0.0 TB 3 3 1 AVG 48.0 2.5 25.3 12.0 AVG	3 30 0 IN 5 5 5 LOI 8 2 2 2 2 2 2 2 2 2 2 2 2 3 2 3 3 0 0 1 1 1 2 5 5 5 5 2 2 2 2 3 1 1 2 30 1 2 2 30 1 2 30 1 2 30 1 2 30 1 2 30 1 2 30 1 2 30 1 2 30 1 30 1	59 59 62 NG 86t 5 36t	0 0 0 0 0 0 0 0 0 0 0 0 1 0 1 0 1 0 1 0
TEAM OPPONENTS PUNTING B. Anger TEAM OPPONENTS PUNT RETURNS K. Turpin D. Drummond TEAM OPPONENTS KICKOFF RETURNS K. Turpin J. Thomas M. Davis	15 15 12 RET 2 2 4 6	5 1 YDS 711 711 561 0. 3 1 1	3 61 0 4VG 47.4 47.4 46.8 FC 4 2 6 3 7 VDS 145 32	38.6 38.6 36.7 YDS 96 5 101 72	3.0 12.2 0.0 TB 3 3 1 AVG 48.0 2.5 25.3 12.0 AVG 48.3 35.0 35.0 32.0	3 30 0 IN 5 5 5 5 LOI 8 2 2 2 2 2 8 1 3 5 32	59 59 62 NG 86t 5 36t	0 0 0 0 0 0 0 0 0 0 0 0 0 0 0 0 0 0 0
TEAM OPPONENTS PUNTING B. Anger TEAM OPPONENTS PUNT RETURNS K. Turpin D. Drummond TEAM OPPONENTS KICKOFF RETURNS K. Turpin J. Thomas M. Davis TEAM	15 15 12 RET 2 2 4 6	5 1 YDS 711 711 561 0. 3 1 1 5	3 61 0 AVG 47.4 47.4 46.8 FC 4 2 6 3 YDS 145 35 32 212	38.6 38.6 36.7 YDS 96 5 101 72	3.0 12.2 0.0 TB 3 3 1 AVG 48.0 2.5 25.3 12.0 AVG 48.3 35.0 22.4	3 30 0 IN 5 5 5 5 LOI 8 8 2 2 LONG 98t 35 32 98t	59 59 62 NG 86t 5 36t	0 0 0 0 0 0 0 0 0 0 0 0 1 0 1 0 1 0 0 1 0 0 1
TEAM OPPONENTS PUNTING B. Anger TEAM OPPONENTS PUNT RETURNS K. Turpin D. Drummond TEAM OPPONENTS KICKOFF RETURNS K. Turpin J. Thomas M. Davis	15 15 12 RET 2 2 4 6	5 1 YDS 711 711 561 0. 3 1 1	3 61 0 4VG 47.4 47.4 46.8 FC 4 2 6 3 FC 4 2 6 3 7 VDS 145 35 22	38.6 38.6 36.7 YDS 96 5 101 72	3.0 12.2 0.0 TB 3 3 1 AVG 48.0 2.5 25.3 12.0 AVG 48.3 35.0 35.0 32.0	3 30 0 IN 5 5 5 5 LOI 8 2 2 2 2 2 8 1 3 5 32	59 59 62 NG 86t 5 36t	0 0 0 0 0 0 0 0 0 0 0 0 0 0 0 0 0 0 0
TEAM OPPONENTS PUNTING B. Anger TEAM OPPONENTS PUNT RETURNS K. Turpin D. Drummond TEAM OPPONENTS KICKOFF RETURNS K. Turpin J. Thomas M. Davis TEAM	15 15 12 RET 2 2 4 6	5 1 YDS 711 711 561 0. 3 1 5 5 2	3 61 0 AVG 47.4 47.4 46.8 FC 4 2 6 3 YDS 145 35 32 212	38.6 38.6 36.7 YDS 96 5 101 72	3.0 12.2 0.0 TB 3 3 1 AVG 48.0 2.5 25.3 12.0 AVG 48.3 35.0 22.4	3 30 0 IN 5 5 5 5 LOI 8 8 2 2 LONG 98t 35 32 98t	59 59 62 NG 86t 5 36t	0 0 0 0 0 0 0 0 0 0 0 0 1 0 1 0 1 0 0 1 0 0 1
TEAM OPPONENTS PUNTING B. Anger TEAM OPPONENTS PUNT RETURNS K. Turpin D. Drummond TEAM OPPONENTS KICKOFF RETURNS K. Turpin J. Thomas M. Davis TEAM OPPONENTS FIELD GOALS	15 15 12 RET 2 2 4 6 No	5 1 YDS 711 711 561 0. 3 1 1 5 2 9	3 61 0 4VG 47.4 47.4 46.8 FC 4 2 6 3 7 VDS 145 35 32 212 26 20-29	38.6 38.6 36.7 YDS 96 5 101 72	3.0 12.2 0.0 TB 3 3 1 AVG 48.0 2.5 25.3 12.0 AVG 48.3 35.0 32.0 42.4 13.0	3 30 0 IN 5 5 5 5 LOI 8 2 2 98t 22 22 40-49	59 59 62 NG 86t 5 36t	0 0 0 0 0 0 0 0 0 1 1 0 0 0 0 1 1 0 0 0 0 50+
TEAM OPPONENTS PUNTING B. Anger TEAM OPPONENTS PUNT RETURNS K. Turpin D. Drummond TEAM OPPONENTS KICKOFF RETURNS K. Turpin J. Thomas M. Davis TEAM OPPONENTS	15 15 12 RET 2 2 4 6 No	5 1 YDS 711 711 561 0. 3 1 1 5 2 2 99 70	3 61 0 4VG 47.4 47.4 46.8 FC 4 2 6 3 7 VDS 145 35 32 212 26	38.6 38.6 36.7 YDS 96 5 101 72	3.0 12.2 0.0 TB 3 3 1 AVG 48.0 2.5 25.3 12.0 AVG 48.3 35.0 32.0 42.4 13.0	3 30 0 1N 5 5 5 5 100 8 2 2 98t 22	59 59 62 NG 86t 5 36t	0 0 0 0 0 0 0 0 0 0 0 0 0 0 0 0 0 0 0
TEAM OPPONENTS PUNTING B. Anger TEAM OPPONENTS PUNT RETURNS K. Turpin D. Drummond TEAM OPPONENTS KICKOFF RETURNS K. Turpin J. Thomas M. Davis TEAM OPPONENTS FIELD GOALS L. Hajrullahu	15 15 12 RET 2 2 4 6 NM	5 1 YDS 711 711 561 0. 3 1 1 5 5 2 9 9 00 00	3 61 0 4VG 47.4 47.4 46.8 FC 4 2 6 3 7 VDS 145 35 22 212 26 20-29 0/0	38.6 38.6 36.7 YDS 96 5 101 72	3.0 12.2 0.0 TB 3 3 1 AVG 48.0 2.5 25.3 12.0 AVG 48.3 35.0 32.0 42.4 13.0 0-39 1/1	3 30 0 IN 5 5 5 5 LOI 8 2 2 8 8 2 2 98t 35 32 98t 32 98t 22 98t 22 98t 0/0	59 59 62 NG 86t 5 36t	0 0 0 0 0 0 0 0 0 0 0 1 1 0 0 0 1 1 0 0 0 1 0
TEAM OPPONENTS PUNTING B. Anger TEAM OPPONENTS PUNT RETURNS K. Turpin D. Drummond TEAM OPPONENTS KICKOFF RETURNS K. Turpin J. Thomas M. Davis TEAM OPPONENTS FIELD GOALS L. Hajrullahu B. Maher	15 15 12 RET 2 2 2 4 6 NO 1-1 0, 0,	5 1 YDS 711 711 561 0 0 2 9 70 70 70 70 70 70	3 61 0 AVG 47.4 47.4 46.8 FC 4 2 6 3 YDS 145 35 32 212 26 20-29 0/0 1/1	38.6 38.6 36.7 YDS 96 5 101 72	3.0 12.2 0.0 TB 3 3 1 AVG 48.0 2.5 25.3 12.0 AVG 48.3 35.0 22.4 13.0 0-39 1/1 1/1	3 30 0 IN 5 5 5 5 LOI 8 8 2 2 2 98t 35 32 98t 22 40-49 0/0 0/0	59 59 62 NG 86t 5 36t	0 0 0 0 0 0 0 0 0 0 0 0 0 0 0 0 0 0 0

L. Hajrullahu: (56WR) (35) () B. Maher: () (61SH) (28, 35, 61WL)

OPP: (52) (22) (53, 29, 28, 28)

PASSING	ATT	СМР	YDS	CMP%	YDS/ATT	TD	TD%	INT	INT%	LONG	SACK/LOST	RATING
W. Grier	32	18	186	56.3	5.8	2	6.3	0	0.0	32	4/22	94.0
C. Rush	31	17	136	54.8	4.4	0	0.0	1	3.2	19	1/12	52.6
B. DiNucci	27	16	181	59.3	6.7	2	7.4	0	0.0	40	1/9	104.1
TEAM	90	51	503	56.7	5.6	4	4.4	1	1.1	40	6.0/43	82.8
OPPONENTS	116	66	751	56.0	6.5	5	12	5	12	12	4 0/40	72.0

DALLAS COWBOYS 2022 PRESEASON DEFENSIVE STATS

RNK	PLAYER	TKL	AST	TOTAL	SACKS/YDS	TFL/YDS	QBPR	FR	FF	INT/YDS	PD
1.	N. Wright	13	3	16						1/22	4
2.	D. Harper	10	6	16			1				
3.	M. Bell	9	1	10			1			1/30	1
4.	S. Jackson	5	5	10		2/-3		1			
5.	D. Bland	8	1	9		1/-1					3
	J. Cox	8	1	9							
7.	J. Bronson	2	7	9			2				
8.	T. Coyle	5	3	8				1			1
9.	I. Taylor-Stuart	4	3	7		1/0					
10.	K. Joseph	3	4	7							1
	S. Williams	3	4	7	1.0/-14	2/-14	1				
12.	Q. Bohanna	3	3	6							
	J. Ridgeway	3	3	6		1/-3					
14.	C. Golston	4	1	5		1/0	2				
	T. Hill	4	1	5	1.0/-10	1/-2	1	1	1		
	Q. Mosely	4	1	5							2
	J. Thomas	4	1	5						1/3	2
18.	M. Jefferson	3	2	5							
19.	I. Mukuamu	2	3	5						2/6	3
20.	C. Sam	2	2	4		1/-5					
21.	M. Tafua	2	1	3	1.0/-8	2/-9	1				2
22.	T. Basham	2	0	2		1/-4	1				
	K. Brown	2	0	2							2
	L. Gifford	2	0	2							
	C. Goodwin	2	0	2							1
26.	B. Bryant	1	1	2	1.0/-8	1/-8	1				2
	D. Fowler	1	1	2		1/-3	1				
28.	A. Faoliu	1	0	1							
	N. Gallimore	1	0	1		1/0	1				

N. Gallimore 1 0 1 Ast=Assist, TFL=Tackle for a Loss, QBPR=Pressures, Int=Interception, FR=Fumble Recovery, FF=Forced Fumble, PD=Pass Defense

	2023 COWBOYS SPECIAL TEAMS							DEFENSIVE STATS BY RANK									
RNK	PLAYER	S	A	TOT	FF	FR	BL	PRESSURES		SACKS		TACKLES FOR LOSS		INTERCEPTIONS			
1.	Coyle, Tyler	2	1	3		1		PLAYER	NO	PLAYER	NO	PLAYER	NO	PLAYER	NO		
2.	Harper, Devin	1	1	2				1. J. Bronson	2	1. B. Brvant	1.0	1. S. Jackson	2	1. I. Mukuamu	2		
3.	Houston, Dennis	1	0	1				C. Golston	2	T. Hill	1.0	M. Tafua		2. M. Bell	1		
	Jefferson, Malik	1	0	1				3. T. Basham	1	M. Tafua	1.0	S. Williams	2	J. Thomas	1		
	Roberson, Jaquarii	1	0	1				M. Bell	1	S. Williams	1.0	4. T. Basham	1	N. Wright	1		
	Thomas, Juanyeh	1	0	1				B. Bryant	1			D. Bland	1	j			
7.	Ferguson, Jake	0	1	1				b. bryant		I		D. Dialia		1			
	Smith, Brandon	0	1	1				FORCED FUMBLES		FUMBLE RECOVERIES		PASSES DEFENSED					

FORCED FUMBLES		FUMBLE RECOVERIE	S	PASSES DEFEN	ISED	
PLAYER	NO	PLAYER	NO	PLAYER	NO	
1. T. Hill	1	1. T. Hill	1	1. N. Wright	4	
		S. Jackson	1	2. D. Bland	3	
				I. Mukuamu	3	
				4. K. Brown	2	
				B. Bryant	2	

	9/11 9/18 9/18 9/18 9/18 9/18 10/26 10/26 10/26 11/20 11/20 11/20 12/18 12/18 12/18		9/11 9/18 9/18 9/26 10/26 10/20 10/20 10/20 10/20 11/13 11/20 11/22 12/18 12/21 12/24 12/24	
3rd DOWN EFFICIENCY	TAMPA BAY CINCINNATI @ N.Y. Giants WASHINGTON @ LA Rams @ Philadelphia @ Ereen Bay @ Green Bay @ Green Bay @ Green Bay @ Green Bay @ Green Bay @ Green Bay @ Minnesota N.Y. GIANTS N.V. GI	3rd DOWN EFFICIENCY	TAMPA BAY CINCINNATI @ N.Y. Giants WASHINGTON @ LA Rams @ Philadejphia DE IROIT CHICAGO @ Green Bay @ Minnesota N.Y. GIANTS Winnesota N.Y. GIANTS NIDJANAPOLIS HOUSTON WIDJACKONVIL @ Tennessee @ Tennessee @ Tennessee @ Tennessee	
9/11 TAMPA BAY 9/18 CINCINNATI 9/26 @N.Y. Giants 10/2 WASHINGTON 10/9 @LA Rams	$\begin{array}{c ccccccccccccccccccccccccccccccccccc$	9/11 TAMPA BAY 9/18 CINCINNATI 9/26 @ N.Y. Gians 10/2 WASHINGTON 10/9 @ LA Rams	9 194 0 0 1 1 1 0 0 0 0 1 1 1 0 0 0 0 0 0 0	FIRSTDOWNS
	YDS PI 347 6 254 6 237 6 237 6 237 6 337 7 333 6 311 7 371 7 371 7 371 7 371 7 371 7 371 7 309 7 327 6 309 7 327 6 317 6 327 6 327 6 327 6 327 6 327 6 327 6 327 7 327 7 327 7 327 7 327 7 327 7 327 7 327 7 317		· 	YDS PL
5/14 35.7% 6/17 35.3% 3/11 27.3% 6/17 35.3%	CTOTAL OFF. PLYS AVG 67 5.8 67 3.8 67 3.8 67 3.8 61 5.0 54 5.0 54 5.4 54 5.4 59 5.4 54 5.4 59 5.4 50 5.4 50 5.4 54 5.4 59 5.1 64 5.1 64 5.1 65 4.9 65 4.9 65 4.9 65 4.9 63 4.9 63 4.9	3/15 20.0% 3/10 30.0% 5/13 38.5% 5/15 33.3% 5/15 33.3%		FOTAL OFF. PLYS AVG
0, 0, 0, 0, 0,	RUSHING YDS AT 152 33 89 25 142 27 138 16 238 16 136 39 117 25 240 43 207 39 73 17 90 21 106 30 114 37 192 27 87 24 114 37 192 27 87 24 151 41	<u>0, 0, 0, 0,</u> 0,	~	RUSHING YDS ATT
10/16 @ Philadelph 10/23 DE TROIT 10/30 CHICAGO 11/13 @ Green Bay	AVG 3.6 5.3 5.5 5.6 5.6 5.6 5.6 5.6 5.6 4.3 5.6 5.6 4.3 5.6 4.3 5.6 4.3 5.6 4.3 5.3 4.3 5.3 5.3 4.3 5.3 5.3 5.3 5.3 5.3 5.3 5.3 5	10/16 @ Philadelph 10/23 DETROIT 10/33 CHICAGO 11/13 @ Green Bay	4.0 5.2 5.1 5.1 5.1 5.1 5.1 5.1 5.1 5.1 5.1 5.1	AVG
10/16 @ Philadelphia 10/23 DETROIT 10/30 CHICAGO 11/13 @ Green Bay		10/16 @ Philadelphia 10/23 DETROIT 10/30 CHICAGO 11/13 @ Green Bay	2	YDS SKYD
0 0 0	AASSING 27 36 37 37 37 45 45 44 44 44 22 20 30 30 30 30 30 30 30 30 30 30 30 30 30	4 0 7	4 2 3 1 3 1 3 1 3 1 3 1 3 1 3 1 3 1 3 1 3	ASSING
6/14 42.9% 3/9 33.3% 6/15 40.0% 6/13 46.2%	$\begin{array}{c ccccccccccccccccccccccccccccccccccc$	4/10 40.0% 3/9 33.3% 9/11 81.8% 5/15 33.3%	18 - 2 - 2 2 - 2 0 2 - 0 3 0 0 0	
11/2 11/2 12/4 12/1	NT BY OP 0<	11/2 11/2 12/4 0	0 0 0 7 4 ω 0 0 0 0 0 0 0 0 0 0 0 0 0 0 0 0 0 0	VT BY DAL.
11/20 @ Minnesota 11/24 N.Y. GIANTS 12/14 INDIANAPOLIS 12/11 HOUSTON	PUNTS PL PUNTS PL NO-AVG NO 3-56.7 3 5-47.2 1 5-47.2 1 5-47.2 2 6-37.2 3 4-46.8 1 3-46.8 1 3-46.8 1 3-46.8 1 3-46.8 1 3-46.8 1 3-46.8 1 3-46.8 1 4-46.8 1 3-46.8 1 3-46.7 1 3-46.7 1 3-54.7 1 3-74.56 7 7-74.56 7 7-74.56 7 7-74.56 7 7	11/20 @ Minnesota 11/24 N.Y. GIANTS 12/4 INDIANAPOLIS 12/11 HOUSTON		COWBOYS PUNTS PU NO-AVG NO
0	NAT REFURA 28 F 20 3 1 1 1 2 1 2 19 2 19 2 19 2 11 2 11 3 3 0 11 4 3 0 3 1 13 3 3 0 3 0 3 0 3 0 13 2 13 2 13 2 10 2 55 3 55 3	6	$\begin{array}{cccccccccccccccccccccccccccccccccccc$	YDS FC
1/11 9.1% 3/11 27.3% 4/13 30.8% 7/15 46.7%		12/17 70.6% 7/11 63.6% 7/13 53.8% 8/15 53.3%	4 ο - ω ο ω ο - ω - ο ω - ω - ο μ	N KO
12/18 @ 12/24 PH 12/29 @ 1/7/22 @	YPE TD N YPS TD N 0 0 5 0 0 7 0 0 7 0 0 7 0 0 10 18 0 11 0 0 2 0 0 2 0 0 6 1103 0 6 212 0 6 0 0 4 0 0 4 212 0 6 0 0 4 212 0 6 0 0 4 54 0 10 25 0 10 2 260 0 10 2 260 0 10 9 569 0 9 98	12/18 @ . 12/24 PH 12/29 @ . 1/7/22 @	0 0 0 0 0 0 0 0 0 0 0 0 0 0 0 0 0 0 0	YDS TD N
12/18 @ Jacksonville 12/24 PHILADELPHIA 12/29 @ Tennessee 1//7/22 @ Washington	PEN. FUM. NO-YDS NOLT - 25 0/0 - 35 0/0 - 16 126 1/0 - 136 1/0 - 10 1/0 - 40 3/2 - 40 3/2 - 40 3/2 - 40 3/2 - 88 2/2 - 88 2/2 - 25 1/1 - 37 2/2 - 10 3/2 - 10 3/2 - 10 3/2 - 10 3/2 - 10 1/0 - 124 2/1 - 10 3/2 - 10 1/0 - 10 1/0	12/18 @ Jacksonville 12/24 PHILADELPHIA 12/29 @ Tennessee 1/7/22 @ Washington		PEN. FUM.
8/12 8/14 7/16 3/14	Image: Construction of the state o	9/16 8/15 8/13 4/18	0 0 0 0 0 0 0 0 0 0 0 0 0 0 0 0 0 0 0	
8/12 66.7% 8/14 57.1% 7/16 43.8% 3/14 21.4%	TTP: TDR FORMG TDP TDR FORMG 1/1 1 0 1/1 1 0 2/2 2 0 2/2 3 0 4/4 3 0 4/4 3 0 4/4 3 0 4/4 3 0 4/4 1 0 2/2 2 0 1/1 1 0 2/2 2 0 1/1 1 1 0 2/2 2 0 1/1 1 1 0 2/2 2 0 2/2 3 0 4/4 3 0 4/4 3 0 4/4 1 1 0 2/2 2 0 1/1 1 1 2/3 2 4/4 3 0 4/4 1 1 2/3 2 4/2 2 2/8/2	9/16 56.3% 8/15 55.3% 8/13 61.5% 4/18 22.2%	ω ο ο ο ο ο ο ο ο ο ο ο ο ο ο ο ο ο ο	TDp TDr PAT
87 87	PAT 2-PT 11/1 0/0 11/1 0/0 11/1 0/0 11/1 0/0 11/1 0/0 11/1 0/0 11/1 0/0 12/2 0/1 2/2 0/0 2/2 0/0 2/2 0/0 2/2 0/0 11/1 0/1 11/1 0/0 2/2 0/0 2/2 0/0 2/2 0/0 2/2 0/0 11/1 0/0 2/2 0/0 2/2 0/0 11/1 0/0 2/2 0/0 2/2 0/0 11/1 0/0 0/0 2/2 0/0 11/1 0/0 0/0 11/1 0/0 0/0 12/2 0/1 11/1 0/0 0/0 12/2 0/1 11/1 0/0 0/0 12/2 0/1 11/1 0/0 0/0 12/2 0/1 11/1 0/0 0/0 0/0 11/1 0/0 0/0 0/0 11/1 0/0 0/0 0/0 11/1 0/0 0/0 0/0 11/1 0/0 0/0 0/0 0/0 0/0 11/1 0/0 0/0 0/0 0/0 0/0 0/0 0/0 0/0 0/0 0/0	105	~	RING
SEASON TOTAL 87 / 231 37.7	FG T _F 4/5 32 3/3 32 3/3 33 3/3 33 3/3 33 1/1 33 1/1 33 1/2 30 1/2 30 1/2 34 2/2 34 1/2 35 1/1 36 1/2 35 2/2 31 2/2 31 3/3 33 2/2 2/2 2/5 2/2 2/2 2/2 2/5 2/2 2/2 2/2 2/2 2/5 2/2 2/2 2/5 2/2 2/2 2/5 2/2 2/2 2/5 2/2 2/2 2/5 2/2 2/2 2/2 2/5 2/2 2/2 2/2 2/5 2/2 2/2 2/2 2/2 2/2 2/2 2/2 2/2 2/2 2/2	SEASON TOTAL 105 / 231 45.5		FG T.
TAL 37.7%	TOP. 32:42 33:48 33:48 33:48 33:48 30:30 30:30 33:14 3	45.5%	277.18 226.12 226.12 226.53 226.53 226.53 226.54 228.56 30.59 37.24 37.24 37.24 228.46 23.56 35.26 35.26 35.26 35.26 25.21 8 32.18 32.21 26.21 26.21 27.18	T.O.P.

2022 TEAM STATS



2023 NON-MEDIA GUIDE BIOS

BRANDON AUBREY 1 • Kicker

6-3 • 208 • 3/14/95 Notre Dame • FA - 23 NFL: Rookie • Rookie Games/Starts: 2022-0/0; Career-0/0 Postseason: 2022-0/0; Career-0/0



ALLAS COWBOYS DA **TRANSACTION SUMMARY:**

7/6/23: Signed with Dallas as a free agent.

2023 (USFL):

- Returned to the Birmingham Stallions for the 2023 season and converted 14-of-15 field goals and all 35 PATs.
- Led the league in kickoffs, notching 57 kicks and six touchbacks (10.5%).
- Helped lead the Stallions to their second consecutive USFL title
- 2022 (USFL): ٠
- Drafted as a placekicker by the Birmingham Stallions in the 32nd round of the 2022 USFL Draft. Led the league in kicking, making 18-of-22 field goals and 22-of-24 PATs on the season. Reponsible for Stallion kickoffs, leading the league with 55 total kicks and tallied seven touchbacks (12.7%).
- Helped the Stallions to programs first championship title.
- Earned All-USFL honors.

COLLEGE:

- Played four seasons of soccer at Notre Dame (2013-16).
- Scored 15 goals and totalled four assists in 76 appearances as a defender for the Fighting Irish. In his senior season at Notre Dame, was named NSCAA third-team All-American, NSCAA first-team All-South Region, and first-team All-ACC. Drafted in the first round of the 2017 MLS Draft (21st overall) by Toronto FC, playing for their minor league affiliate and then signed with the Philadelphia Union in 2018 to play with its minor league affiliate.

PERSONAL:

- Attended Plano, Texas, High School where he played soccer his freshman and sophomore years.
- Rated as the 24th best recruit in the class of 2013 by College Soccer News and ranked as the 43rd best player nationally in the class of 2013 according to Top Drawer Soccer.
- Graduated with a computer science degree from Notre Dame.



PRO: The Dallas Cowboys added strength to their defense when they signed Ben Banogu during the final week of the offseason program in 2023. Banogu, originally drafted by Indianapolis in the second round (49th overall) of the 2019 NFL Draft, returns home to Texas. After playing four seasons with the Colts, Banogu saw action in 50 games, tallying 13 tackles, three tackles for loss, 2.5 sacks, one pass breakup, one forced fumble, six quarterback pressures and two special team stops



TRANSACTION SUMMARY:

Signed a one-year contract with Dallas through 2023 season.

Drafted in the second round (49th overall) by Indianapolis. 2022 (Indianapolis):

- In his fourth season, saw action in 16 games, recording five tackles.
 Set a season-high against Pittsburgh (11/28), notching two tackles.

2021 (Indianapolis):

Appeared in nine games and tallied two tackles.

Recorded a season-high at Baltimore (10/11), where he totaled two tackles. •

2020 (Indianapolis):

Competed in nine games and notched four tackles and two special teams stops.
Against Miami (9/20), recorded a season-high two tackles to help propell the Colts to a 28-11 victory over the Dolphins.
2019 (Indianapolis):

- Saw action in all 16 games as a rookie, totaling 11 tackles, three tackles for loss, 2.5 sacks, one pass breakup and one forced fumble. Made his NFL debut at the LA Chargers (9/08), where he recorded one tackle, a half sack and two quarterback pressures. Against Denver (10/27), tallied one solo tackle, one sack, one pass breakup and a forced fumble.

COLLEGE:

- Played three seasons at TCU (2016-2018) and sat out the 2016 season due to the NCAA transfer rule after spending two seasons at Louisiana-Monroe (2014-2015).
- Started 40 games throughout his collegiate career, finishing with 151 tackles, 49 tackles for loss, 22.0 sacks, one pass defensed, five forced fumbles and two fumble recoveries.
- In his senior campaign, was named first-team All-Big 12 and recieved a Honorable Mention for Big 12 Defensive Lineman of the Year after starting all 13 games and recording 57 tackles, 18. tackles for loss, 8.5 sacks, two forced fumbles and two fumble recoveries. During his first season as a Horned Frog, earned 2017 First Team All-Big 12 honors and was named Big 12 Defensive Newcomer of the Year after he
- accumulated 49 total tackles, 16.5 tackles for loss, 8.5 sacks, one pass defensed and three forced fumbles. Sat out the 2016 season due to NCAA transfer rules.
- With Louisiana-Monroe, named to the 2015 All-Sun Belt Newcomer Team after he started all 13 games and recorded 45 tackles, 14.5 tackles for loss and 5.0 sacks.
- Redshirted the 2014 season at Louisiana-Monroe as a freshman.

PERSONAL:

- Attended Prosper, Texas, High School where he earned third-team all-district and third-team all-state honors during his senior season when he finished with 21 tackles for loss and 10.5 sacks.
- Selected as one of Dallas Morning News' top five Players of the Week.
- Also earned all-district and all-area honors in track and field.
- Was born in Nigeria before his family moved to McKinney, Texas.



7/26/23:

- 2023 (USFL): Signed with the Michigan Panthers prior to the 2023 USFL season, where he notched 29 tackles in 10 starts.
- CÓLLEGE: Four-year letterwinner who appeared in 43 career games with 16 starts at Michigan State, finishing with 54 tackles, 11 pass breakups, 3.5 tackles for loss and a sack.
- Recorded a career-high 25 tackles and tied for second on the team with a career-high five pass breakups while playing all 13 games as a senior in 2019. Played in six games, with five starts, and totaled 10 tackles and three breakups. Missed the last seven games of the 2018 season due to injuries. As a sophomore, played in all 13 games with four starts, recording 12 tackles and three pass breakups.
- In 2016 as a redshirt freshman, played all 12 games, primarily on special teams.

Signed with Dallas as a free agent.

Redshirted as a true freshman.

PERSONAL:

- Attended West Mesquite, Texas, High School where he was named first-team all-district as a kick returner in his senior season despite playing only five games (knee).
- Earned both his bachelor's and master's degrees in media and information from Michigan State.