

#### NEWS RELEASE

ONE COWBOYS WAY \* FRISCO, TEXAS 75034 \* P:972.497.4959 \* WWW.DALLASCOWBOYS.COM

REGULAR SEASON GAME #15 - SUNDAY, DECEMBER 22, 2024
DALLAS COWBOYS VS. TAMPA BAY BUCCANEERS
AT&T STADIUM - ARLINGTON, TEXAS - 7:20 P.M. (CST)



#### NBC SPORTS/NBC 5 DFW PxP: Mike Tirico

PxP: Mike Tirico
Analyst: Cris Collinsworth
Sideline: Melissa Stark



#### KRLD-FM 105.3 THE FAN

PxP: Brad Sham Analyst: Babe Laufenberg Sideline: Kristi Scales



#### KMVK-FM 107.5

PxP: Victor Villalba Analyst: Luis Perez Sideline: Carlos Nava



#### COMPASS MEDIA

PxP: Kevin Ray Analyst: Steve Beuerlein



PxP: Ryan Radtke Analyst: Mike Golic

## **★ COWBOYS PR ON TWITTER ★**

The official Twitter account of the Dallas Cowboys Public Relations team (@DallasCowboysPR) will provide pertinent stats, information, transactions, game updates and more throughout the week and on gamedays. Follow us for the most up-to-date info related to the Cowboys organization.



#### QUICK FACTS:

Dallas Cowboys (6-8) vs.

TAMPA BAY BUCCANEERS (8-6)



#### Regular Season Series Record:

Dallas leads the series 13-6

#### Last Meeting:

Tampa Bay 19, @ Dallas 3, Sept. 11, 2022

#### Last Meeting in Dallas:

Tampa Bay 19, Dallas 3, Sept. 11, 2022

#### **Last Cowboys Win:**

@ Dallas 27, Tampa Bay 20, Dec. 23, 2018

#### **Series Streak:**

Tampa Bay has won the last two meetings.

# Whitney Faulkner....972-497-4955..... wfaulkner@dallascowboys.net ★ BY THE NUMBERS ★

PUBLIC RELATIONS CONTACTS

Tad Carper......972-497-4953.....tcarper@dallascowboys.net

Scott Agulnek.......972-497-4956 ...... sagulnek@dallascowboys.net

Dave Abbruzese .....972-497-4355 .. dabbruzese@dallascowboys.net

Bronte Hermesmeyer. 972-497-4252.. bhermesmeyer@dallascowboys.net

Sara Littlejohn.......972-497-4803......slittlejohn@dallascowboys.net

Kalie Smith ..........972-497-4031 ......kjsmith@dallascowboys.net Emily Robbins......972-497-4359 .....erobbins@dallascowboys.net

24

Since Micah Parsons returned to Dallas' defense in Week 10, the Cowboys have notched 24 sacks, most in the NFL over the last six weeks, and generated 13 takeaways, third in the NFL.

42

In 2024 under Defensive Coordinator Mike Zimmer, the Cowboys rank third in the NFL in third down defense (34.1%) and tied for fourth in team sacks (42).

**230** 

Rico Dowdle has punished opposing defenses after initial contact with his physical run style. Since Dowdle started receiving a majority of the carries in Week 9 at Atlanta (11/3), he ranks second in the NFL with 230 yards after contact, trailing only Cincinnati's Chase Brown, per PFF.

## **★ THIS WEEK'S SCHEDULE ★**

#### Wednesday, Dec. 18

11:00 a.m. Locker room open

Coach McCarthy press conference

#### Thursday, Dec. 19

4:45 p.m.

11:15 a.m. Coach McCarthy press conference First portion of practice open to media

1:20 p.m. Locker room open

#### Friday, Dec. 20

12:30 p.m. Coach McCarthy conference call

#### Saturday, Dec. 21

No availability

Sunday, Dec. 22

7:20 p.m. Kickoff against the Tampa Bay Buccaneers

## ★ DALLAS COWBOYS OMG ★

The Dallas Cowboys website can be found at <a href="https://www.NFLOMG.com">www.NFLOMG.com</a>. Please follow the link and click on the Cowboys logo to access the team's page.

The Cowboys site contains the complete 2024 Media Guide, all weekly game notes and packets, player bios and rosters, Cowboys staff information and bios, weekly flip cards, a game tracker, all team and individual records and statistics, historical information, daily press releases and much more.

username: cowboysguest password: cowboys2024

#### TABLE OF CONTENTS ★ Dallas Cowboys media schedule ...... 1 Dallas Cowboys OMG info......1 Cowboys PR contact info......1 This Week's Uniform Matchup .......2 Mike McCarthy Facts and Figures ...... 4 Mike McCarthy coaching record ......5 Head coach bios ......5 A Championship Tradition ...... 8 Pro Bowl Numbers ......8 Individual Notes 9-18 Dak Prescott 9-11 Rico Dowdle ......14 Trevon Diggs/DaRon Bland......15 Micah Parsons......16 Positional Roster......24 How The Cowboys Were Built ......25 Non-Media Guide Bios......55-76

## ★ UNIFORM MATCHUP ★

Below is this week's uniform matchup between the Dallas Cowboys vs. Tampa Bay Buccaneers:







#### **NFC EAST STANDINGS** Home Road Div. PF Team Con. <u>PA</u> Philadelphia .. 12 2 0 7-2 3-0 369 247 Washington ..... 9 5 0 5-2 4-3 2-2 396 315 6-3 1-6 5-2 Dallas ...... 6 8 0 3-1 4-5 298 380 New York......2 12 0 2-4 1-9 0-8 0 - 5208 328

#### 2024 DALLAS COWBOYS SCHEDULE

DATE	REGULAR SEASON (TV)	KICKOFF
Sun., Sept. 8	@ Cleveland Browns (FOX)	W, 33-17
Sun., Sept. 15	NEW ORLEANS SAINTS (FOX)	L, 19-44
Sun., Sept. 22	BALTIMORE RAVENS (FOX)	L, 25-28
Thurs., Sept. 26	@ New York Giants (Prime Video)	W, 20-15
Sun., Oct. 5	@ Pittsburgh Steelers (NBC)*	W, 20-17
Sun., Oct. 13	DETROIT LIONS (FOX)	L, 9-47
Sun., Oct. 20	BYE	
Sun., Oct. 27	@ San Francisco 49ers (NBC)*	L, 24-30
Sun., Nov. 3	@ Atlanta Falcons (FOX)	L, 21-27
Sun., Nov. 10	PHILADELPHIA EAGLES (CBS)	L, 6-34
Mon., Nov. 18	HOUSTON TEXANS (ESPN)	L, 10-34
Sun., Nov. 24	@ Washington Commanders (FOX)	W, 34-26
Thurs., Nov. 28	NEW YORK GIANTS (FOX)	W, 27-20
Mon., Dec. 9	CINCINNATI BENGALS (ESPN)*	L, 20-27
Sun., Dec. 15	@ Carolina Panthers (FOX)	W, 30-14
Sun., Dec. 22	TAMPA BAY BUCCANEERS (NBC)*	7:20 p.m.
Sun., Dec. 29	@ Philadelphia Eagles (FOX)	3:25 p.m.
Jan. 4/5	WASHINGTON COMMANDERS	TBD

### Home Games in BOLD

Game times and television broadcasts are subject to change \* Select Prime Time games subject to change, Week 18 TBD

## $\star$ 2024 TEAM CAPTAINS $\star$

The Dallas Cowboys select three team captains weekly throughout the season, as chosen by the team prior to that week's game. Below are the captains from each week of the 2024 season:

#### **2024 Dallas Cowboys Captains**

Week 1 - at Cleveland OffenseDak Prescott DefenseDeMarcus Lawrence Special TeamsC.J. Goodwin
Week 3 - vs. Baltimore Offense Tyler Smith Defense Micah Parsons Special Teams Israel Mukuamu
Week 5 - at Pittsburgh Offense Jake Ferguson Defense Eric Kendricks Special Teams Buddy Johnson
Week 8 - at San Francisco Offense Terence Steele Defense Osa Odighizuwa Special Teams Juanyeh Thomas
Week 10 - vs. Philadelphia Offense Hunter Luepke Defense Malik Hooker Special Teams KaVontae Turpin
Week 12 - at Washington Offense Cooper Rush Defense Linval Joseph Special Teams Princeton Fant

Week 14 vs. Cincinnati
Offense........ Brandin Cooks
Defense....... DaRon Bland
Special Teams.. Brandon Aubrey

nce	Week 2 - vs. New Orleans Offense
	Week 4 - at N.Y. Giants OffenseZack Martin Defense Donovan Wilson Special Teams Trent Sieg
	Week 6 - vs. Detroit OffenseRico Dowdle DefenseChauncey Golston Special TeamsDamone Clark
0	Week 9 - at Atlanta OffenseJalen Tolbert DefenseDeMarvion Overshown Special TeamsNick Vigil
ia	Week 11 - vs. Houston Offense
	Week 13 - vs. N.Y. Giants Offense
	Week 15 - at Carolina OffenseLuke Schoonmaker DefenseMarist Liufau Special TeamsHunter Luepke

#### $\star$ WHAT TO WATCH FOR IN WEEK 16 $\star$

#### **MICAH PARSONS**

11

- \* With 1.0 sacks on Sunday night, Micah Parsons will reach 50.0 career sacks. He would become the sixth NFL player since 1982 with at least 50.0 sacks in his first four seasons, joining Reggie White (70.0), Derrick Thomas (58.0), J.J. Watt (57.0), DeMarcus Ware (53.5) and Dwight Freeney (51.0).
- \* Parsons currently leads the Cowboys with 8.5 sacks in 2024. If Parsons can reach 10.0 sacks on Sunday, he would become the fifth NFL player in NFL history with double-digit sacks in each of his first four seasons, joining Reggie White, Claude Humphrey, Derrick Thomas and Dwight Freeney.
- \* Per NFL's Next Gen Stats, Parsons ranks third in the NFL with a pass rush win rate of 24.9%, which occurs when a defender beats his block in less than 2.5 seconds.

**17** 

#### **BRANDON AUBREY**

 Brandon Aubrey has made 11 field goals from 50-plus yards in 2024, tied for the second-most 50-yard makes in a season in NFL history. Ka'imi Fairbarn has the record with 13 field goals from 50-plus yards in 2024.

#### **RICO DOWDLE**

23

- For the third straight game, Rico Dowdle set a career-high in rushing yards with 149 at Carolina (12/9). With a 100-yard rushing game against Tampa Bay, Dowdle would become the fifth player in Cowboys history with at least 100 rushing yards in four consecutive games, and the first since Ezekiel Elliott in 2016 (at GB, 10/16 vs. Chi, 9/25).
- With 120 rushing yards, Dowdle will reach 1,000 rushing yards in 2024.
- \* Dowdle has 392 rushing yards in his last three games, the most in a three-game span since Elliott had 394 rushing yards in 2018 (at Phi, 11/11 vs. Was, 11/22).

#### **CEEDEE LAMB**

88

 CeeDee Lamb needs 32 scrimmage yards to pass Jerry Rice (6,653) for the fourth-most scrimmage yards by an NFL wide receiver in the first five seasons of a career.

- With 131 receiving yards, Lamb will pass Jerry Rice (6,364) for the fourth-most receiving yards in a player's first five seasons in NFL history.
- With one reception on Sunday night, Lamb will pass Drew Pearson (489) for fourth on the Cowboys all-time receptions list.
- \* Lamb is just 11 receptions away from joining Michael Thomas as the only players to record 500 or more catches in their first five NFL seasons. He needs 22 more to pass Thomas (510) for the most catches through five NFL seasons.

97

#### **OSA ODIGHIZUWA**

- Osa Odighizuwa ranks third on the Cowboys with 4.0 sacks. With a sack on Sunday, Odighizuwa will set a single-season career-high in sacks.
- \* Per NFL Pro, Odighizuwa has generated 32 pressures over the past seven weeks, the most pressures among defensive tackles during that span.

#### **DALLAS COWBOYS**



- \* With a win on Monday, Head Coach Mike McCarthy (173 wins) will move past Jeff Fisher for the 13th-most regular season wins in NFL history.
- \* The Cowboys hold a 10-2 record (.833 win percentage) against the Buccaneers at home, dating back to their first matchup in 1977. This .833 win rate is the highest for Dallas at home against any NFC team and ties its 5-1 (.833) record at home against Kansas City for its best mark against any team.
- \* Dallas has recorded six sacks in three games this season, the most of any team in 2024. The only time in the last 60 years that Dallas had more games with at least six sacks within a season was in 1984 (four games).
- \* Sunday will mark the Cowboys NFL-high 82nd appearance on NBC's Sunday Night Football, well ahead of the second place Pittsburgh Steelers, who have appeared in 58 NBC SNF games. All-time, Dallas is 41-40 on Sunday Night Football.

### ★ COWBOYS & WINSTAR ★



WinStar World Casino & Resort, the Casino of the Dallas Cowboys, is the presenting partner of this upcoming Sunday's Cowboys – Buccaneers game. On gameday, be sure to stop out to the WinStar tent at the Miller LiteHouse for your chance to win WinStar / Cowboys prizes. WinStar will also be providing Cowboys rally towels for all fans and will be distributing Cowboys/WinStar foam fingers after the game upon departing the stadium. WinStar is proud to be the Casino of the Dallas Cowboys.

# MIKE McCARTHY

## **Head Coach**

Baker University
Head Coach: 18th Year • NFL: 31st Year • Cowboys: 5th Year



### $\star$ Winning Head Coach $\star$

The Dallas Cowboys named Mike McCarthy the ninth head coach in franchise history on Jan. 5, 2020. Along with 13 years of head coaching experience and 13 additional years as an assistant coach in the NFL, McCarthy came to Dallas with a 125-77-2 regular season coaching record - all with the Green Bay Packers (2006-18).

After a 48-33 record in four-plus seasons with Dallas, he owns the third-most wins (tied 13th all-time) and ninth-highest winning percentage (.611) among qualifying active NFL coaches. His teams have qualified for the postseason 12 times, won six NFC North Division titles and two NFC East titles, made four NFC Championship Game appearances and took home a Super Bowl XLV championship.

#### Most Regular Season Wins by Active Head Coach

Coach	Years	Won	Loss	Tied	Pct	
Andy Reid	. 1999-2024	271	145	1	.651	
Mike Tomlin	. 2007-2024	183	104	2	.637	
Mike McCarthy	2006-2024	173	110	2	.611	
Sean Payton	2006-2024	169	103	0	.621	
John Harbaugh	2008-2024	169	104	0	.619	

### **★ 2024 ASSISTANT COACHES ★**

#### Booth (B); Sideline (S) OFFENSE

	Offensive Coordinator
	Run Game Coord./Running Backs
	Asst. Offensive Line/Quality Control
Ryan Feder (B) Ass	t. Quarterbacks/Game Management
Evan Harrington (S)	Offensive Asst./Minority Fellowship
Chase Haslett (B)	Pass Game Specialist
Robert Prince (S)Pass	Game Coordinator/Wide Receivers
Steve Shimko (B)	Offensive Asst./Quality Control
Eric Simonelli (S)	Head Coach Asst./Quality Control
Mike Solari (S)	Offensive Line
	Quarterbacks
	Tight Ends

#### **DEFENSE**

Mike Zimmer (S)	Defensive Coordinator
Greg Ellis (B)	Asst. Defensive Line/Quality Control
	. Asst. Defensive Backs/Quality Control
Paul Guenther (S)	Defensive Run Game Coordinator
Al Harris (S)	Asst. Head Coach/Defensive Backs
	Safeties
Scott McCurley (S)	Linebackers
	Asst. Linebackers/Quality Control
	Defensive Line

#### **SPECIAL TEAMS**

John Fassel (S	3)	Special Tea	ms Coordinator
Rayna Stewart	t (S)	Asst.	Special Teams

#### STRENGTH AND CONDITIONING/OPERATIONS

Harold Nash Jr. (S)	Strength and Conditioning Coordinator
Cedric Smith (S)	Asst. Strength and Conditioning
Kendall Smith (S)	Asst. Strength and Conditioning
Braylon Tatum (S).	Markus Paul Strength and Conditioning Intern
Justin Rudd (S)	Coaching Operations Manager/Football Analytics

## **★ McCARTHY IN COWBOYS LORE ★**

Mike McCarthy led the Cowboys to double-digit wins in three consecutive seasons for the first time since 1991-96. McCarthy has stacked up wins since he arrived in Dallas in 2020, as his .593 winning percentage with Dallas is the fourth-highest among any head coach in franchise history:

Career Winning Percentage	- Co	wboys	Hea	d Coaches
Coach	W	Ĺ	Т	Win%
Barry Switzer, 1994-97		24	2	.625
Wade Phillips, 2007-10	34	22	0	.607
Tom Landry, 1960-88	.250	162	6	.607
Mike McCarthy, 2020-23	48	33	0	.593
Chan Gailey, 1998-99		14	0	.563
Jason Garrett, 2010-19		67	0	.559
Jimmy Johnson, 1989-93	44	36	0	.550
Bill Parcells, 2003-06		30	0	.531
Dave Campo, 2000-02	15	33	0	.313

## ★ McCARTHY'S RECORD WHEN... ★

Below is a look at Mike McCarthy's head coaching record under several different circumstances:

Regular season Postseason Overall	11-11	
September	45-22 35-40-1 49-22	Post
January February	6-4	10-11 1-0
Playing at home	99-41-2 73-69 27-14	5-5 6-6 2-2 4-1
Thursday. Saturday. Sunday. Monday. Tuesday.	4-1 141-88-2 11-12	3-2 7-9 1-0
Playing against the NFC EastPlaying against the rest of the NFC Playing against the AFC	115-71-2	5-2 5-9 1-0
Playing on grass surfacePlaying on artificial surface	107-62-2 66-49	8-7 3-4
Post ByePost Bye HomePost Bye Road	5-1	
When scoring 30-plus points	120-40-2	7-3 5-2 10-2

## $\star$ McCarthy's head coaching record and coaching experience $\star$

	Regular Season							Postse	ason
Year	Team W	Ľ	Т	Pct.	Result	W	L	Pct.	Result
2006	Green Bay 8	8	0	.500	2nd NFC North				
2007	Green Bay 13	3	0	.813	1st NFC North	1	1	.500	NFC Championship Game
2008	Green Bay 6	10	0	.375	3rd NFC North				
2009	Green Bay11	5	0	.688	2nd NFC North	0	1	.000	Wild Card Game
2010	Green Bay 10	6	0	.625	2nd NFC North	4	0	1.000	Super Bowl XLV
2011	Green Bay 15	1	0	.938	1st NFC North	0	1	.000	Divisional Game
2012	Green Bay11	5	0	.688	1st NFC North	1	1	.500	Divisional Game
2013	Green Bay 8	7	1	.531	1st NFC North	0	1	.000	Wild Card Game
2014	Green Bay 12	4	0	.750	1st NFC North	1	1	.500	NFC Championship Game
2015	Green Bay 10	6	0	.625	2nd NFC North	1	1	.500	Divisional Game
2016	Green Bay 10	6	0	.625	1st NFC North	2	1	.667	NFC Championship Game
2017	Green Bay 7	9	0	.438	3rd NFC North				
2018	Green Bay 4	7	1	.375					
2020	Dallas6	10	0	.375	3rd NFC East				
2021	Dallas12	5	0	.714	1st NFC East	0	1	.000	Wild Card Game
2022	Dallas12	5	0	.714	2nd NFC East	1	1	.500	Divisional Game
2023	Dallas12	5	0	.714	1st NFC East	0	1	.000	Wild Card Game
2024	Dallas6	8	0	.426					
Total	ls 173	110	2	.611		11	11	.500	

Year	Position, Team
1987-88	Graduate Assistant, Fort Hays State
1989-91	Graduate Assistant, Pittsburgh
1992	Wide Receivers, Pittsburgh
1993-94	Offensive Quality Control, Kansas City Chiefs
1995-98	Quarterbacks, Kansas City Chiefs
1999	Quarterbacks, Green Bay Packers
	Offensive Coordinator, New Orleans Saints
2005	Offensive Coordinator, San Francisco 49ers
2006-18	Head Coach, Green Bay Packers
	Head Coach, Dallas Cowboys
	•

Totals	173	110	2	0.611
Washington	8	6	0	0.571
Tennessee	2	2	0	0.500
Tampa Bay	3	4	0	0.429
Seattle	6	5	0	0.545
San Francisco	6	4	0	0.600
Pittsburgh	1	4	0	0.200
Philadelphia	9	6	0	0.600
N.Y. Jets	3	1	0	0.750
N.Y. Giants	13	3	0	0.813
New Orleans	3	5	0	0.375
New England	3	3	0	0.500
Minnesota	18	9	2	0.667
Miami	3	2	0	0.600
Las Vegas	3	1	0	0.750
LA Rams	7	3	0	0.700
LA Chargers	5	0	0	1.000
Kansas City	2	2	0	0.500
Jacksonville	2	2	0	0.500
Indianapolis	2	2	0	0.500

McCarthy vs. NFL (Reg. Season)

5 0

3 0

3 0

2

0

0

PCT

0.375

0.500

0.400

0.667

0.731

0.500

0.800

0.625

0.500

0.714

0.000

0.600

W L

5 5 0

2 3 0

6 3 0

19

3

5 3 0

2 2 0

20 8 0

0 1 0

Team

Arizona

Atlanta

Buffalo

Carolina

Chicago

Cincinnati

Cleveland

Dallas

Denver

Detroit

Green Bay

Houston

Baltimore

### $\star$ HEAD COACHES $\star$

#### MIKE McCARTHY (173-110-2, 18th Year, 48-33 with Dallas)

The Dallas Cowboys named Mike McCarthy the ninth head coach in franchise history on Jan. 8, 2020, and he has led the franchise to three consecutive playoff appearances for the first time since 1991-96. He also won 12 games in each of the last three seasons, the first time Dallas posted three consecutive 12-win seasons since 1993-95.

McCarthy is in his 18th year as a head coach - 13 with Green Bay and four with Dallas - along with 13 years as an assistant coach in the NFL, including six as an offensive coordinator.

As a head coach, McCarthy has racked up a 173-110-2 regular season coaching record, and he owns the third-most wins (tied 13th all-time) among active NFL coaches. His teams have qualified for the postseason 12 times, won six NFC North Division titles, two NFC East titles, made four NFC Championship Game appearances and took home a Super Bowl XLV championship held at AT&T Stadium in Arlington, Texas, following the 2010 NFL season.

In 2023 McCarthy led the charges of a team that finished 12-5 for the third straight season. En route to the team's third straight playoff berth, the Dallas offense led the league in points-per-game (29.9) while the Cowboys finished with a +10 turnover differential for the third consecutive season. During his time in Green Bay, McCarthy was known as a prolific offensive mind and the primary play-caller for the Packers. McCarthy's offense finished fourth in the NFL in total offense and third in points-per-game through his 14-year stint with the club.

McCarthy is only the fourth head coach in NFL history to lead a single franchise to eight-or-more consecutive playoff appearances, joining Tom Landry, Chuck Noll and Bill Belichick. Those eight appearances from 2009-16 were more than the rest of the NFC North Division combined over that span (Minnesota, three; Detroit, three; Chicago, one).

McCarthy's nine playoff appearances overall are the most by a Packers coach since the NFL postseason began in 1933, and he guided the Packers to a franchise-record fourth consecutive division title in 2014. With the victory over Dallas in the 2016 playoffs, McCarthy surpassed Vince Lombardi and Mike Holmgren for the most playoff victories in team history (10).

#### TODD BOWLES (51-64, 8th Year, 25-23 with Tampa Bay)

Todd Bowles was named the Buccaneers 13th head coach on March 30, 2022, and he is in his third season at the helm after serving as Tampa Bay's defensive coordinator for three seasons (2019-21).

In his first two seasons as head coach, Bowles led Tampa Bay to consecutive NFC South division titles, becoming the first head coach in franchise history with back-to-back division titles.

Dating back to his start as defensive coordinator in 2019, the Buccaneers claimed top-five marks in rushing defense (93.0), rush yards-per-attempt allowed (3.9), rushing touchdowns (55), quarterback hits (535), sacks (235), forced fumbles (82) and takeaways (128).

In 2023 Bowles guided one of the youngest rosters in the league to a 9-8 campaign and a NFC Divisional round appearance. Bowles claimed his first playoff victory as a head coach when Tampa Bay defeated Philadelphia 32-9 in the Wild Card Round.

Prior to Tampa Bay, Bowles spent four seasons (2015-18) as the head coach of the New York Jets. Under Bowles' guidance, the Jets defense boasted top-10 marks in rushing defense (4.0), rushing touchdowns (44) and third down defense (36.0%).

Before his first crack as a head coach, Bowles rotated through various defensive assistant positions around the NFL, including defensive coordinator in Arizona (2013-14), secondary coach in Philadelphia (2012), assistant head coach/secondary coach in Miami (2008-11) and defensive backs coach in Dallas (2005-07).

Bowles nabbed Assistant Coach of the Year honors in 2014 as Arizona's defensive coordinator. The Cardinals defense claimed top-five marks in rushing touchdowns allowed (14), scoring defense (19.5) and rushing defense (96.6).

fense (19.5) and rushing defense (96.6).

The former defensive back found his coaching start at the collegiate level, serving as the defensive coordinator at Morehouse College (1997) and Grambling State (1998-99). He then joined the NFL ranks as a coach in 2000, serving as the New York Jets defensive backs coach.

Despite going undrafted in 1986, Bowles enjoyed an eight-year playing career in the NFL, spending time with the Washington (1986-90; 1992-93) and San Francisco (1991). Bowles helped the 1987 Redskins to a Super Bowl XXII title.

### PLAYER HIGHLIGHTS VS. TB

#### CeeDee Lamb - WR

Nabbed 13 receptions for 201 yards and two touchdowns through three games played against Tampa Bay.

#### Jourdan Lewis - CB

Totaled 14 tackles and one fumble recovery in four games against the Buccaneers. Nabbed an interception in the 2021 season opener at Tampa Bay, returning it 66 yards.

#### Micah Parsons - DE

Tallied 15 tackles, 3.0 sacks, four tackles for loss and 12 quarterback pressures in three games against Tampa Bay. Recorded a postseason career-high nine quarterback pressurés in Dallas 2023 Wild Card Round victory over the Buccaneers.

#### Donovan Wilson - S

Posted 11 tackles, one interception and two quarterback pressures through three games against the Buccaneers.

### **2024 STAT COMPARISON**

(league ranking)						
	Cowboys	<b>Buccaneers</b>				
Record	6-8	8-6				
Scoring Avg. (NFL rank)	21.3 (19)	28.8 (4)				
Opp. Scoring Avg. (NFL rank)	27.1 (29t)	23.3 (19)				
Total Off. (NFL rank)	328.9 (17)	388.4 (3)				
Rushing Off. (NFL rank)	99.8 (27)	144.4 (4t)				
Passing Off. (NFL rank)	229.1 (12)	244.0 (4)				
Total Def. (NFL rank)	356.0 (26)	356.9 (27)				
Rushing Def. (NFL rank)	136.1 (29)	109.2 (11)				
Passing Def. (NFL rank)	219.9 (21)	247.7 (30)				
Kickoff Return Avg.	32.7 (2)	25.8 (26)				
Punt Return Avg.	10.4 (11)	9.1 (20)				
Turnover Margin	-5 (22t)	-2 (18t)				
Penalties	104 (4)	85 (22t)				
Penalty Yards	755 (12t)	662 (26)				

### $\star$ PRIMETIME COWBOYS $\star$

The Cowboys are 2-3 in primetime games in 2024. Since 2021. Dallas is 15-7 in primetime games, tied for the second-most primetime wins during that span:

#### Most Primetime Wins - 2021-24

Team	W	L	Win%
Kansas City	16	5	.762
Buffalo		6	.714
Dallas	15	7	.682
Baltimore	14	4	.778
Philadelphia	12	7	.632

Sunday will mark the Cowboys NFL-high 82nd appearance on NBC's Sunday Night Football, well ahead of the second place Pittsburgh Steelers, who have appeared in 58 NBC SNF games. All-time, Dallas is 41-40 on Sunday Night Football.

Forty-four of the Cowboys prior 59 NBC SNF appearances have averaged at least 20 million viewers - also an NFL-high - including 23.9 million viewers in the Week 8 matchup at San Francisco (10/27), the most watched Week 8 SNF game in NFL history.

## **DECEMBER DEFENDERS**

Since Head Coach Mike McCarthy arrived in 2020, Dallas is 14-5 in the month of December, one-of-six teams to have a winning percentage higher than .700 in December over the last five seasons:

#### Highest Win Percentage in December - 2020-24

Team	W	L	Т	Win%	Team W	L	Т	Win%
Buffalo	. 16	3	0	.842	LA Rams15	5	0	.750
Green Bay	. 14	3	0	.824	Dallas14	5	0	.737
Kansas City	. 15	4	0	.789	Cincinnati 13	7	0	.650
Tampa Bay	. 15	4	0	.789	Baltimore12	7	0	.632

#### igstar SERIES HISTORY

The Cowboys and Buccaneers have squared off 22 times, including three postseason matchups - all Cowboys wins. Dallas holds a 16-6 series advantage. Below is a look at the results for each game of the series:

		Dal				Dal	
Date	Loc.	W/L	Score	Date	Loc.	W/L	Score
10/2/77	Dal	W	23-7	11/23/06	Dal	W	38-10
9/21/80	Dal	W	28-17	10/26/08	Dal	W	13-9
1/2/82*	Dal	W	38-0	9/13/09	TB	W	34-21
11/21/82	Dal	W	14-9	12/17/11	TB	W	31-15
1/9/83**	Dal	W	30-17	9/23/12	Dal	W	16-10
10/9/83	Dal	W(OT)	27-24	11/15/15	TB	L	6-10
10/7/90	Dal	Ŵ ´	14-10	12/18/16	Dal	W	26-20
10/21/90	TB	W	17-13	12/23/18	Dal	W	27-20
12/3/00	TB	L	7-27	9/9/21	TB	L	29-31
9/9/01	Dal	L	6-10	9/11/22	Dal	L	3-19
10/26/03	TB	L	0-16	1/16/23**	TB	W	31-14
		*	NFC Divis	ional Round			

\*\*NFC Wild Card Round

#### INSIDE THE SERIES HISTORY

The first meeting between these two teams occurred in 1977 and the clubs have faced off 19 times in the regular season and thrice in the postseason since then.

#### In the 22 games of the series there has been:

- Eleven games decided by double-digits
- Three games decided by three-or-more touchdowns
- Ten games decided by less than a touchdown
- Three postseason games all Dallas wins
- An eight-game Dallas win streak to start the series
- A 38-point win by Dallas in the NFC Divisional Round(1/2/82) biggest Cowboys win
- A 20-point loss by Dallas (12/3/00) biggest Cowboys loss Two shutouts, Dallas 38, Tampa Bay 0 (1/2/82); Dallas 0, Tampa Bay 16 (10/26/03)
- One overtime game (10/9/83) a Dallas win
- Three season openers (2001, 2021, 2022) and a Thanksgiv ing Day game (2006)
- A 4-4 road record for Dallas
- Thirteen of the 22 contests played in Dallas

## SOUTHERN STATE OF MIND $\star$

Bv virtue of the NFL schedule, the Dallas Cowboys drew all four teams from the NFC South this season. Dallas is 1-2 against the NFC South in 2024, and this week's game against Tampa Bay is the fourth and final NFC South matchup for the Cowboys in 2024.

Overall, Dallas holds a 65-37 record against the NFC South Below is a look at Dallas' record against the division:

#### Dallas vs. NFC South - Reg. + Postseason

Team W	L	Т	Win%	Streak
Atlanta19	12	0	.613	L1
Carolina 12	5	0	.706	W3
New Orleans 18	14	0	.563	L1
Tampa Bay 16	6	0	.727	W1
Div. Totals65	37	0	.637	W1

#### DATING GAME

This week's game against Tampa Bay is being played on Dec. 22. In the 64-plus years of Dallas Cowboys football, there have been six Dec. 22 games, with Dallas holding a 3-3 record:

#### **HOME IS WHERE THE TDS ARE**

Dak Prescott has proven to be one of the top quarterbacks in the league when playing at home. Since he entered the league in 2016, Prescott's 140 total touchdowns (121 passing, 19 rushing) at AT&T Stadium are the most combined passing and rushing touchdowns at home during that span:

#### Passing and Rushing Touchdowns at Home - NFL Since 2016

Gms	<b>PassTD</b>	RushTD	TotTD
61	121	19	140
64	129	8	137
67	125	7	132
59	125	7	132
	124	7	131
54	101	29	130
	<b>Gms</b> 61 64 67 59 67 54	<b>61 121</b> 64 129 67 125 59 125 67 124	61 121 19 64 129 8 67 125 7 59 125 7 67 124 7

Overall, Dallas has scored 141 touchdowns in 40 games at home versus 100 touchdowns in 39 games on the road since 2020. Dallas' 141 home touchdowns are third in the NFL over that span, trailing Detroit (147) and Buffalo (146):

#### Overall Touchdowns at Home Since 2020 - NFL Team Games TD TD/G Pts/G Detroit ......41 147 3.59 29.3

Buffalo	40	146	3.65	30.3	
Dallas		141	3.53	30.4	
Green Bay	40	126	3.15	26.3	
Philadelphia	40	125	3.13	26.3	

### **HOME COOKING**

Since AT&T Stadium opened in 2009, Dallas has posted a 74-50 regular season record at home. Since Head Coach Mike Mc-Carthy arrived in 2020, the Cowboys have utilized their home field advantage, going 26-14 at AT&T Stadium, tied for the sixth-most home wins in the NFL since 2020:

#### NFL Team Home Wins Since 2020

Team	Games	W	L	Т	Win %
Buffalo	40	33	7	0	.825
Kansas City	41	32	9	0	.780
Green Bay	40	30	10	0	.750
Miami		28	13	0	.683
Pittsburgh	40	27	12	1	.688
Dallas	40	26	14	0	.650
Cleveland	41	26	15	0	.634

## $\star$ POINT MEN AT HOME $\star$

Dallas lit up the 175-foot scoreboard at AT&T Stadium in 2023, as it led the NFL with 37.4 points-per-game at home. The Cowboys scored 299 total points at home in 2023, a single-season franchise record and the fifth-most home points in a single NFL regular season.

Since Head Coach Mike McCarthy arrived in 2020, Dallas is averaging 30.4 points-per-game at home, most in the NFL during that span:

#### Points-Per-Game at Home - NFL 2020-24

Team PPG	Team	PPG
Dallas30.4	Baltimore	27.2
Buffalo30.3	Green Bav	26.3
Detroit29.3	Philadelphia	26.3



### ★ AT&T STADIUM RECORD...

The Dallas Cowboys are in their 16th regular season calling AT&T Stadium home. Dallas' first game at the venue was on Sept. 20, 2009 - a 31-33 loss to the N.Y. Giants. The club's first win

came a week later with a 21-7 decision over Carolina.

Dallas was 8-0 at AT&T Stadium in 2023, and before losing to New Orleans in Week 2 of 2024, they held a 16-game win streak at home, the second-longest home win streak in franchise history (18 from 1979-81). Dallas joined the New England Patriots as the only teams since 2000 to win at least 16 straight regular season home games. Below is a breakdown of the club's record at AT&T Stadium:

Postseaso	n			3-3		
Overall				78-56 <b>Regular</b>	Po	ost
September October November December January				17-8 17-15 21-18 18-10		-3
Playing at noon Playing at 3:30 Playing in prime t	ime.			24-11 29-26 22-16		-3 -0
Thursday Saturday Sunday Monday				2-2 59-36	2·	-0 -3
Fully closed stadi Fully open stadiu Roof open, doors Roof closed, dool	um m clos rs op	ed		51-33 12-11 2-6 10-3	3	-3
Playing against the Playin	ne NF ne NF ne AF	FC East FC (non- -C	NFC East).	31-16 26-20 18-16	1- 2-	-0 -3
Team W		Pct	y-team Team	w		Pct
Arizona	3 1 1 1	.000 .750 .500	Minnesota New Engl New Orle	a1 and1 ans2	1 1 3 5	.500 .500 .400

Team W	L	Pct	Team W	L	Pct
Arizona0	3	.000	Minnesota1	1	.500
Atlanta3	1	.750	New England1	1	.500
Baltimore1	1	.500	New Orleans2	3	.400
Buffalo1	1	.500	N.Y. Giants 11	5	.688
Carolina2	1	.667	N.Y. Jets1	1	.500
Chicago2	2	.500	Philadelphia9	7	.563
Cincinnati2	1	.667	Pittsburgh1	1	.500
Cleveland1	1	.500	San Francisco1	1	.500
Denver0	2	.000	Seattle3	2	.600
Detroit5	2	.714	Tampa Bay3	1	.750
Green Bay0 Houston2	3	.000 .667	Tennessee0 Washington 11	2	.000 .733
Indianapolis2	0	1.000	vvasiiiigtoii 11	4	.733
Jacksonville1	1	.500	Postseason		
Kansas City1	Ó	1.000	Detroit1	0	1.000
LA Chargers0	2	.000	Green Bay0	2	
LA Rams4	1	.800	Philadelphia1	ō	
Las Vegas2	1	.667	Seattle1	ŏ	1.000
Miami2	0	1.000	San Francisco0	1	.000
			•		

Dallas finished 2023 with an 8-0 record at AT&T Stadium in 2023. It marked just the fourth time in franchise history that Dallas went undefeated at home, joining the 1980, 1981 and 1969 teams.

## Undefeated Seasons at Home – Dallas Cowboys Consec. Home

Season	Wins	Wins	Record
2023	8	8	8-0
1981	8	8	8-0
1980	8	8	8-0
1969	6	4	6-0-1

Dallas' offense has averaged 386.2 yardsper-game at AT&T Stadium since 2020. most in the NFL.

The Cowboys have

intercercepted 43 passes at home since 2020, second in the NFL.

Dallas is averaging 269.3 passing yardsper-game at home since 2020, second in the NFL.

## $\star$ THE DALLAS COWBOYS - A CHAMPIONSHIP TRADITION $\star$

## SUPER BOWL CHAMPIONSHIPS

New England Patriots	6
Pittsburgh Steelers	6
DALLAS COWBOYS	
San Francisco 49ers	5
Green Bay Packers	4
New York Giants	4
Denver Broncos	3
Kansas City Chiefs	3
Oakland Raiders	
Washington Commanders	3

#### POSTSEASON GAMES

DALLAS COWBOYS.	67
Pittsburgh Steelers	64
Green Bay Packers	63
San Francisco 49ers	
New England Patriots	59
StL/LA Rams	54
Minnesota Vikings	52

## SUPER BOWL APPEARANCES

New England Patriots	11
DALLAS COWBOYS	8
Pittsburgh Steelers	8
Denver Broncos	8
San Francisco 49ers	8
Kansas City Chiefs	6
Green Bay Packers	
Miami Dolphins	
New York Giants	
Oakland Raiders	5
Washington Commanders	5

#### CONSEC. POSTSEASON APPEARANCES

New England Patriots (2009-19)11
DALLAS COWBOYS (1975-83)9
Indianapolis Colts (2002-10) 9
DALLAS COWBOYS (1966-73)8
Pittsburgh Steelers (1972-79) 8
Los Angeles Rams (1973-80) 8
San Francisco 49ers (1983-90)8

## POSTSEASON VICTORIES

38
37
37
. 36
36
26
25
25
25

## CONSECUTIVE WINNING SEASONS

DALLAS COWBOYS (1966-85)	
New England Patriots (2001-19)	.19
Oakland Raiders (1965-80)	16
San Francisco 49ers (1983-98).	16
Chicago Bears (1930-44)	15
Green Bay Packers (1934-47).	

#### POSTSEASON APPEARANCES

DALLAS COWBOYS	. 36
Green Bay Packers	36
Pittsburgh Steelers	34
New York Giants	33
Cle./StL/LA Rams	32
Minnesota Vikings	31
Philadelphia Eagles	30
Indianapolis Colts	
San Francisco 49ers	
New England Patriots	28
Chicago Bears	27

## ALL-TIME REGULAR SEASON WINNING %

DALLAS COWBOYS	0.574
Green Bay Packers	0.573
Baltimore Ravens	0.571
Kansas City Chiefs	0.553
Chicago Béars	0.553
Miami Dolphins	0.552
New England Patriots	0.551

	46 SONS OR-BE	OF ETTER	POSTS	36 SEASON RANCES	20 DIVIS TITI	SION	NI CHAM GAME		SHIP	8 NF CHAMPIC	C	5 SUPER CHAMPIO	BOWL
1965 1966 1967 1968 1969 1970 1971 1972 1973 1974 1975 1976 1977 1978 1979 1980 1981	1982 1983 1984 1985 1991 1992 1993 1994 1995 1996 1998 2003 2005 2006 2007 2008	2009 2011 2012 2013 2014 2016 2017 2018 2019 2021 2022 2023	1966 1967 1968 1969 1970 1971 1972 1973 1975 1976 1977 1978 1979 1980 1981 1982 1983	1991 1992 1993 1994 1995 1996 1998 1999 2003 2006 2007 2009 2014 2016 2018 2021 2022 2023	1966 1967 1968 1969 1970 1971 1973 1976 1977 1978 1979 1981 1985	1992 1993 1994 1995 1996 1998 2007 2009 2014 2016 2018 2021 2023	1966 1967 1970 1971 1972 1973	1975 1977 1978 1980 1981 1982	1992 1993 1994 1995	1970 1971 1975 1977 1978	1992 1993 1995	1971 1977	1992 1993 1995



## $\star$ PRO BOWL COWBOYS $\star$

Over the last decade, Dallas has selected 15 players in the NFL Draft that have gone on to make at least one Pro Bowl - the most in the NFL over that span. Baltimore has selected the second-most with 12 Pro Bowl draft picks since 2014. Since 1989 Dallas has sent 61 different players to the Pro Bowl, and of those, Dallas drafted 43.

### **COWBOYS PRO BOWL DRAFT PICKS SINCE 2014 (BY YEAR DRAFTED)**

2014: Zack Martin (9)\*

2014: DeMarcus Lawrence (4)

2015: Byron Jones (1)\*

2016: Dak Prescott (3)

2016: Ezekiel Elliott (3)\*

2016: Jaylon Smith (1)

2018: Leighton Vander Esch (1)\*

2019: Tony Pollard (1)

\*First round picks



2020: Tyler Biadasz (1)

2020: Trevon Diggs (2) 2020: CeeDee Lamb (3)\*

2021: Micah Parsons (3)\*

2022: DaRon Bland (1)

2022: Jake Ferguson (1)

2022: Tyler Smith (1)\*

## DAK PRESCOTT NOTES



## **All-Time Ranks - Cowboys QBs**

1st 2nd

- Completion Pct. (66.8%)

- Passing Touchdowns (213)

3rd 🔓

- **Passing Yards** (31,437)

- Attempts (4,159)

- Completions (2,780)

- Total Wins (76)

## ★ 30K CLUB ★

In Week Three against Baltimore (9/22), Dak Prescott surpassed 30,000 career passing yards. Prescott has the ninth-most passing yards in an NFL player's first 122 career games:

## Most Passing Yards in First 122 Career Games NFL History

Player, Team	PassYds
Matthew Stafford, Det	33,986
Dan Marino, Mia	32,004
Kurt Warner, StL	
Peyton Manning, Ind	31,976
Kirk Cousins, Was/Min	31,941
Jared Goff, LAR/Det	31,759
Matt Ryan, Atl	31,647
Aaron Rodgers, GB	31,535
Dak Prescott, Dal	
Drew Brees, NO	30,646

## **★** MOVING UP THE CHARTS ★

Dak Prescott has thrown for 300-plus yards in two games during 2024 (vs. Baltimore and at Pittsburgh). Prescott's 28 career games with at least 300 yards through the air are second in Cowboys history:

Player Tony Romo	Games
Tony Romo	46
Dak Prescott	28
Troy Aikman	13
Danny White	10

#### **★ COMPLETE CONTROL ★**

Dak Prescott's accuracy has been a staple of his nine-year tenure in the NFL. Prescott is seventh in NFL history in completion percentage (min. 1,500 pass attempts):

## Completion Percentage - NFL History min. 1.500 pass attempts

Player	Comp	Att	Comp%
Tua Tagovailoa	1,365	2,003	68.1%
Joe Burrow		2,422	68.1%
Drew Brees	7,142	10,551	67.7%
Jimmy Garoppolo	1,277	1,895	67.4%
Kyler Murray	1,786	2,665	67.0%
Kirk Cousins		5,630	66.9%
Dak Prescott		4,159	66.8%
Patrick Mahomes	2,721	4,092	66.5%

## $\star$ DAK TO THE FUTURE $\star$

Now in his ninth pro season, Dak Prescott ranks first in completion percentage (66.8%), second in passing touchowns (213), third in completions (2,780), attempts (4,159), passing yards (31,437) and fourth in wins (76) in team history:

#### **Dallas Cowboys All-Time QB Chart**

WINS AS STARTER           Troy Aikman         94           Roger Staubach         85           Tony Romo         78           Dak Prescott         76           Danny White         62	PASSING YARDS           Tony Romo         34,183           Troy Aikman         32,942           Dak Prescott         31,437           Roger Staubach         22,700           Danny White         21,959
ATTEMPTS Troy Aikman	PASSING TOUCHDOWNS           Tony Romo         247           Dak Prescott         213           Troy Aikman         165           Danny White         155           Roger Staubach         153
COMPLETIONS         Troy Aikman       2,898         Tony Romo       2,829         Dak Prescott       2,780         Danny White       1,761         Roger Staubach       1.685	COMPLETION PCT           Dak Prescott         66.8%           Tony Romo         65.3%           Troy Aikman         61.5%           Danny White         59.7%           Roger Staubach         57.0%

## $\star$ LEADING THE CHARGE $\star$

Over the last four seasons, the Cowboys are scoring 26.8 offensive points-per-game when Dak Prescott is under center, thirdmost in the NFL by any quarterback with 25-or-more starts since 2021:

#### Offensive Points-Per-Game With Starting Quarterback NFL - 2021-24

QB, Team	GS	PPG
Josh Allen, Buf		27.6
Brock Purdy, SF	34	27.1
Dak Prescott, Dal	53	26.8
Lamar Jackson, Bal	54	26.5
Jared Goff, Det	62	25.9

#### DAK PRESCOTT NOTES, CONT.

### DAK'S RECORD WHEN... \*

Since taking over as Dallas' starting quarterback in 2016, Dak Prescott has compiled a 76-46 regular season record in 122 career starts, and he is 2-5 in the postseason. Below is a look at Prescott's record under several different circumstances:

Trescott s record under several uni	Cicil Circumstance	<b>.</b> .
Playing at home:Playing on the road:	<b>Regular</b> 43-18 33-28	<b>Post</b> 1-3 1-2
Playing indoors:Playing outdoors:		1-3 1-2
Playing against the NFC East: Playing against the NFC (non-NF Playing against the AFC:		2-5
Playing on Thursday: Playing on Saturday. Playing on Sunday: Playing on Sunday night	3-0 52-37 13-9	1-1 0-4
Playing on Monday night: Playing on artificial turf:	5-1	1-0 1-3
Playing on natural grass:	18-16	1-3
Offense totals over 400 yards: Throws for over 300 yards: Throws for 200-299 yards: Attempts 30 passes-or-more	18-10 44-20	1-2 1-2 1-3 2-5
Throws only one touchdown: Throws more than one touchdow Completes 65.0%-or-more of his Averages more than 7.0 yards-pe Has more than one Big Play (25+)	n: 48-19 passes: 56-17 r-attempt 58-15	1-3 1-2 2-1 1-2 2-2
Throws no interceptions:	17-16 on: 7-16	1-1 1-2 0-2 1-1
Commits no turnovers	43-11	1-1
Against teams with winning record Against teams with .500 record: Against teams with losing record:	15-9	1-5 1-0
Has between one-five rush attem Has five-or-more rush attempts	pts 49-37 26-9	0-4 2-1
Sacked one time-or-less:	41-11 35-35	2-2 0-3
•		2-5
Team-by-		I Det
Arizona       1       2       .333       M.         Atlanta       3       2       .600       M.         Baltimore       1       1       .500       M.         Buffalo       0       2       .000       M.         Carolina       2       1       .667       M.         Chicago       2       1       .667       F.         Cincinnati       1       0       1.000       F.         Cleveland       2       1       .667       S.         Denver       0       2       .000       S.         Detroit       5       1       .833       T.         Green Bay       1       3       .250       T.	way           Alinnesota         2           Jew England         2           Jew Orleans         2           Jew Orleans         2           J.Y. Giants         13           J.Y. Jets         1           Philadelphia         9           Pittsburgh         2           Gan Francisco         2           Geattle         1           fampa Bay         2           fennessee         1           Vashington         11	L Pct 1 .667 1 .667 2 .500 2 .867 1 .500 4 .692 0 1.000 2 .500 3 .250 2 .500 1 .500 2 .846
Jacksonville	Postseason Green Bay 0A. Rams 0 Gan Francisco 0 Geattle 1 Tampa Bay 1	2 .000 1 .000 2 .000 0 1.000 0 1.000

Miami ..... 1

.500

Tampa Bay ..... 1

### $\star$ QB WINS $\star$

In his ninth season as the Dallas Cowboys quarterback, Dak Prescott has proven to be a winner, as his 76 regular season victories are fourth in team history and rank third among NFL quarterbacks since 2016:

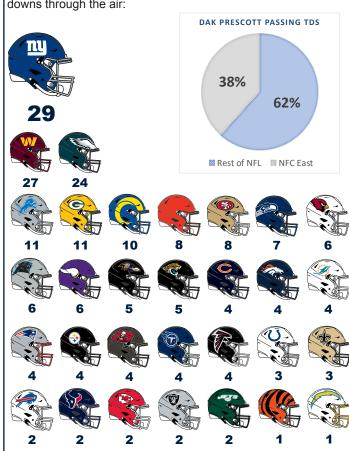
Wins by Starting I	NFL Q	B - 2016	6-24	
Player	W	L	Т	Win%
Patrick Mahomes, KC	85	23	0	.787
Tom Brady, NE/TB		31	0	.718
Jared Goff, LAR/Det	77	51	1	.601
Dak Prescott, Dal	76	46	0	.623
Russell Wilson, Sea/Den/Pit.	74	55	1	.573
Aaron Rodgers, GB/NYJ	71	45	1	.611
Kirk Cousins, Was/Min/Atl		59	2	.545

Since 2016, Prescott has the second-most wins against his division among NFL quarterbacks, going 33-8 in games he has started against the NFC East:

Player Wins	Player Wins
Patrick Mahomes, KC 34	Tom Brady, NE/TB31
Dak Prescott, Dal 33	Jared Goff, LAR/Det29

#### ★ PRESCOTT TDs BY TEAM >

Dak Prescott has thrown a touchdown pass against all 31 NFL teams in the regular season. He is the 30th quarterback in NFL history to throw at least one touchdown pass against 31-or-more opponents. Below is a team-by-team breakdown of his touchdowns through the air:



Prescott has added 14 passing touchdowns in his postseason career. Below is a team-by-team breakdown of his postseason touchdowns through the air:



0 1.000

### DAK PRESCOTT NOTES, CONT.

## ★ QB RATINGS AT 100.0 ★

In 2023 Prescott had 11 games with a 100.0 rating, most in the NFL. In 2024 Prescott has recorded a 100.0 passer rating in two contests. Overall, he has 63 career games with a 100.0 passer rating, second in team history:

100.0 QB Rating Games - Cowboys Hi				V
	Player		Player	Games
	Tony Romo	67	Roger Staubach	37
	Dak Prescott		Danny White	
	Trov Aikman	44	,	

Prescott's 63 career games with at least a 100.0 rating from 2016-24 are the second-most 100.0 rating games by a quarter-back in his first nine seasons in NFL history:

	•	
100.0 QB Rating Game	s - First Nine	Seasons
Player	Games	Seasons
Russell Wilson	74	2012-20
Dak Prescott	63	2016-24
Matt Ryan	61	2008-16
Jared Goff	57	2016-24
Patrick Mahomes	56	2018-24

## $\star$ FOURTH QUARTER WINS $\star$

Since taking over as the Dallas Cowboys starting quarterback in 2016, Dak Prescott has engineered his share of fourth quarter wins for the club. Included in his 76 regular season wins as a starter are 23 occasions in which he led the team to victory when the club was tied or trailing in the fourth quarter or overtime. Prescott's 23 wins are the second-most by a Dallas signal caller:

4th Q	uarter/OT V	Vins - Cowboys	
Quarterback	Wins	ı Quarterback	Wins
Tony Romo	24	Roger Staubach	13
Dak Prescott		Danny White	
Troy Aikman	15	l í	

Below is a look at each of Prescott's 23 games in which the game was tied or the team trailed in the fourth quarter to pull out the win and his fourth quarter/overtime stats:

Date 9/18/16 10/30/16 11/13/16 12/1/16 12/18/16 9/25/17 12/10/17 12/11/17 12/31/17 9/30/18 11/11/18 11/18/18	Opp @Was PHI* @Pit @Min TB @Ari @NYG @Phi DET @Phi @Atl	Score 20-23 23-23 29-30 7-9 20-20 14-14 10-10 17-17 0-0 23-24 20-20 19-19 23-23	Time Left 10:35 10:00 0:42 14:11 9:35 14:45 9:29 6:30 15:00 2:17 7:27 1:52 10:00	Att 65442236611465	553222353734	Yds 566 628 266 10 411 777 82 544 99 74 455	0 1 0 1 0 1 1 0 0 0 0	Int 000000000000000000000000000000000000	Final Score 27-23 29-23 35-30 17-15 26-20 28-17 30-10 20-17 6-0 26-24 27-20 22-19 29-23
12/1717 12/31/17 9/30/18 11/11/18	@Oak @Phi DET @Phi	17-17 0-0 23-24 20-20	6:30 15:00 2:17 7:27	6 6 11 4	5 3 7 3	82 54 99 74	0 1 0 0	0 0 0	20-17 6-0 26-24 27-20
12/24/22 10/16/23 11/30/23 12/30/23 <b>10/6/24</b>	Phi @LAC Sea Det <b>@Pit</b>	34-34 17-17 30-35 10-13 <b>13-17</b>	4:19 7:11 7:04 12:18 <b>4:56</b>	5 6 5 <b>7</b>	3 3 4 5 <b>5</b>	31 34 35 54 <b>48</b>	0 0 1 1 <b>1</b>	0 0 0 0	40-34 20-17 41-35 20-19 <b>20-17</b>

\*italics indicate overtime and are reflected in the stats totals

Amongst all NFL quarterbacks, Prescott is tied for the fifth-most game-winning drives from 2016-24:

ives - NFL (2016-24)
Player Drives Russell Wilson26
Russell Wilson26
Dak Prescott23
Patrick Mahomes23
5

\*Game Winning Drive = Fourth quarter drive that puts team ahead for the final time \*4th Quarter Comeback = Offense overcomes a deficit to win the game

#### ★ QBS MULTIPLE TOUCHDOWNS ★

Dak Prescott had 11 multi-passing touchdown games in 2023, tied with Jordan Love for most in the NFL and tied for second in single-season franchise history:

#### Multi-Passing Touchdown Games in a Season Cowboys History

Player, Season	Games	Playér, Season	Games
Tony Romo, 2007	12	Tony Romo, 2014	11
Dak Prescott, 2023.	11	Tony Romo, 2011	11
Dak Prescott, 2021.	11		

Prescott has four multi-touchdown games in 2024, and his 67 career games with two-or-more touchdown passes rank second in team history behind Tony Romo (79).

Prescott also recorded three-or-more touchdown passes in six games in 2023, most in the NFL. Prescott's 36 career three-touchdown games rank second in franchise history:

Three Passing Touchdown Games - Dallas Cowboys				
Player	Games	Player	Games	
Tony Romo	40	Roger Staubach	17	
Dak Prescott	36	Don Meredith	14	
Danny White	20	Troy Aikman	20	

Prescott has thrown four touchdowns in 11 career games, most in franchise history:

Four Passing Touchdown Games - Dallas Cowboys				
Player	Games	<sub>I</sub> Player	Games	
Dak Prescott Tony Romo Danny White	10	Don Meredith Troy Aikman Craig Morton	3	

## ★ MAN-TO-MAN ★

Over his eight-plus year career, Dak Prescott has been among the league's best against man coverage. Since he was drafted in 2016, Prescott is eighth in the NFL in passer rating against man coverage, per Next Gen Stats (min. 30 games played):

## Passer Rating Against Man Coverage - NFL 2016-24 min. 30 games played

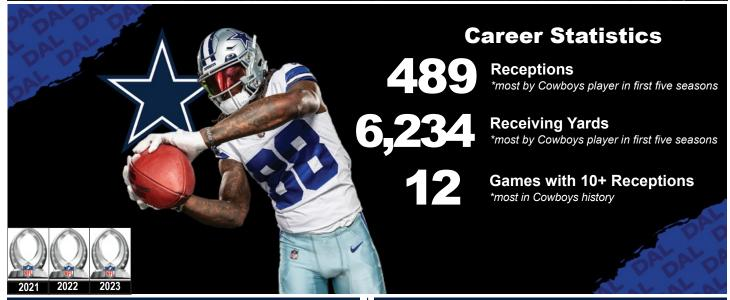
QB, Team	Comp	Att	Comp%	TD	INT	Rtng
Jared Goff, LAR/Det .	353	571	61.8%	57	3	113.8
Joe Burrow, Cin	340	582	58.4%	73	13	112.3
Tua Tagovailoa, Mia	274	448	61.2%	46	5	111.8
Brock Purdy, SF	186	308	60.4%	32	8	111.3
Kirk Cousins, Min/Atl.	353	605	58.3%	62	6	110.7
Sam Darnold, Min	149	260	57.3%	30	5	110.0
Derek Carr, NO	304	523	58.1%	51	10	108.7
Dak Prescott, Dal	328	568	57.7%	63	13	108.2

#### lacktriangle Prescott TDs by Player lacktriangle

In his ninth pro season, Dak Prescott has thrown 213 touchdown passes - second all-time in team history. Below is his individual touchdown totals:

Player	TDs	Player	TDs
CeeDee Lamb	31	Tavon Austin	3
Amari Cooper	22	Randall Cobb	3
Michael Gallup	16	Terrance Williams	3
Dalton Schultz	15	Noah Brown	2
Dez Bryant	14	Peyton Hendershot	2
Cole Beasley	12	Allén Hurns	
Ezekiel Elliott	11	Luke Schoonmaker	
Jason Witten		Malik Turner	2
Brandin Cooks	9	Corey Clement	1
Blake Jarwin	8	Gavin Escobar	1
Cedrick Wilson		James Hanna	
Brice Butler	6	Rod Smith	1
Jake Ferguson		Geoff Swaim	
Rico Dowdle	5	Devin Smith	1
Tony Pollard	4	Ventell Bryant	1
Jalen Tolbert	4	Sean McKeon	1
KaVontae Turpin		Terence Steele	
		current players	

italics indicate current pla



### NO SILENCING THIS LAMB

CeeDee Lamb was named first-team All-Pro in 2023 after a breakout season. His 135 receptions and 1,749 receiving yards both set single-season franchise records.

In 2024 Lamb is third in the NFL in both receptions (94) and receiving yards (1,089):

Receptions - NFL 2024			
Player, Team Rec	Player, Team Rec		
Ja'Marr Chase, Cin102	Brock Bowers, LV90		
Amon-Ra St. Brown, Det 95	Trey McBride, Ari89		
CeeDee Lamb, Dal94	Jaxon Smith-Njigba, Sea 85		
Malik Nabers, NYG90			

Since the start of the 2022 season, Lamb's first as the Cowboys No. 1 receiver, he leads the NFL in receptions (336) and ranks second in receiving yards (4,197) over that span.

Over his four-plus NFL seasons, Lamb has 489 receptions, the

second-most catches in a player's first five seasons in NFL history:

Most Receptions in First F	ive Seasons -	NFL History
Player, Team	Seasons	Rec
Michael Thomas, NO	2016-20	510
CeeDee Lamb, Dal	2020-24	489
Jarvis Landry, Mia	2014-18	481
Justin Jefferson, Min		474
Cooper Kupp, LAR	2017-21	433
Larry Fitzgerald, Ari		426

## $\star$ CLIMBING THE CHARTS $\star$

CeeDee Lamb has established himself as one of the best receivers in the league, as he ranks among the top pass catchers in every main receiving statistic:

#### NFL Leaders - 2024

Receptions 1. Ja'Marr Chase (102) 2. Amon-Ra St. Brown (95) 3. CeeDee Lamb (94) 4. Malik Nabers (90) Brock Bowers (90)	Receiving Yards 1. Ja'Marr Chase (1,413) 2. Justin Jefferson (1,243) 3. CeeDee Lamb (1,089) 4. Amon-Ra St. Brown (1,056) 5. Jerry Jeudy (1,052)
Targets 1. CeeDee Lamb (144) 2. Malik Nabers (140) 3. Ja'Marr Chase (138) 4. Garrett Wilson (134)	YAC (WRs + TEs) 1. Ja'Marr Chase (679) 2. CeeDee Lamb (502) 3. Brock Bowers (497) 4. Brian Thomas Jr. (444)

CeeDee Lamb is third in the NFL with 94 receptions in 2024. He joined Jarvis Landry as the only players in NFL history with at least 70 receptions in each of his first five seasons.

5. DJ Moore (440)

## igstar ON THE LAMB

CeeDee Lamb quickly rose to the No. 1 receiver spot for the Dallas Cowboys. Lamb had eight 100-yard performances in 2023. a single-season career-high, and has two 100-yard games in 2024. Lamb has 20 career games with at least 100 receiving yards, fifth in Cowboys history:

100-Yard Receiving Games - Cowboys History			
Player	100-Yd Gms	Player	100-Yd Gms
Michael Irvin	47	CeeDee Lamb.	20
Tony Hill	26	Drew Pearson	
Bob Hayes	22	Dez Bryant	18
lason Witten	21		

Below are all 20 of Lamb's 100-yard performances:

#### CeeDee Lamb Career 100-Yard Rec Games

Opp, Date vs. Det, 12/30/23	Rec Yds	Opp, Date	Rec Yds
vs. Det, 12/30/23	227	l vs. Phi, 12/24/22	120
at Phi, 11/5/23	191	at Mia, 12/24/23	118
vs. LAR, 10/29/23	158	at LAC, 10/16/23	117
vs. NYG, 11/12/23	151	at Car. 12/15/24	116
at GB, 11/13/22	150	vs. Sea, 11/30/23	116
at NE, 10/17/21	149	at Min, 10/31/21	112
at SF, 10/27/24	146	vs. Atl, 9/20/20	
vs. NYJ, 9/17/23	143	vs. NÝG, 11/24/22	106
at Jax, 12/18/22		at TB, 9/9/21	
vs. NYG, 10/11/20		at Ten, 12/29/22	

## **RACKING UP YARDS**

CeeDee Lamb ranks third in the NFL with 1,089 receiving yards. Lamb has reached the 1,000-yard mark in four of his first five seasons in the NFL, the only player in franchise history to do so. He also joined Michael Irvin as the only players in Cowboys history with at least four consecutive 1,000-yard seasons:

#### Most Consecutive Seasons with 1,000 Receiving Yards **Cowboys History**

Player	Consec. Seasons
Michael Irvin	5 (1991-96)
CeeDee Lamb	4 (2021-24)
Dez Bryant	
Terrell Ówens	3 (2006-08)

Lamb's 6,234 receiving yards are fifth in a player's first five seasons in NFL history:

Most Receiving Yards in First Five Seasons - NFL History				
Player		Player	Rec Yds	
Justin Jefferson	7,142	Julio Jones	6,201	
Torry Holt	6,784	A.J. Green	6,171	
Randy Moss	6,743	Mike Evans	6,103	
Jerry Rice		Larry Fitzgerald	5,975	
CeeDee Lamb	6,234	Michael Thomas	5,950	

5. Brock Bowers (124)

### CEEDEE LAMB NOTES, CONT.

### **★ LAMB CHOP ★**

CeeDee Lamb has also racked up yards in his career. Lamb led all wide receivers in 2023 with 1,862 scrimmage yards, tied for the fifth-most in a season by any NFL wide receiver. In 2024 he ranks third among NFL wide receivers with 1,159 yards from scrimmage:

#### Scrimmage Yards Leaders - NFL WRs 2024 Player, Team Rush Yds Rec Yds Scrm Yds Ja'Marr Chase, Cin......25 1,413 1,438 Justin Jefferson, Min ..... 1,243 1,246 CeeDee Lamb, Dal......70 Amon-Ra St. Brown, Det......6 1,089 1,159 1.062 1.056 Jerry Jeudy, Cle......0 1,052 1,052

Lamb has 6,622 career scrimmage yards, the fifth-most scrimmage yards by an NFL wide receiver in the first five seasons of a career:

## Most Scrimmage Yards in First Five Seasons NFL Wide Receivers

Player	Yds	Player	Yds
Justin Jefferson	7,173	Julio Jones	6,295
Randy Moss	6,884	A.J. Green	6,264
Torry Holt	6,839	Mike Evans	6,103
Jerry Rice	6,653	Calvin Johnson	6,039
CeeDee Lamb	6,622	Larry Fitzgerald	6,030

Lamb has recorded at least 100 scrimmage yards in four games in 2024. In his career, Lamb has 25 games with 100-plus scrimmage yards, third among Cowboys wide receivers:

Games 100-Plus Scrimmage Yards - Cowboys WRs All-Time			
Player	Games	l Player	Games
Michael Irvin	47	Bob Hayes	24
Tony Hill	26	Drew Pearson	18
CeeDee Lamb	25	Dez Bryant	18

Lamb is the fifth wide receiver in NFL history to record at least 1,000 scrimmage yards in each of his first five seasons, joining Mike Evans, A.J. Green, Justin Jefferson and Randy Moss.

## **★ YAC ATTACK ★**

CeeDee Lamb has a dynamic ability to make defenders miss after the catch. Lamb led the NFL with 680 yards after the catch in 2023, and he currently ranks second among wide receivers and tight ends with 502 yards after catch in 2024:

#### Yards After Catch in 2024 - NFL WRs and TEs

Player, Team Ja'Marr Chase, Cin		Player, Team DJ Moore, Chi	<b>YAC</b> 440
CeeDee Lamb, Dal Brock Bowers, LV	<b> 502</b> 497	Jonnu Smith, Bal Jaxon Smith-Njigba, Sea.	.425 .421
Brian Thomas Jr., Jax		Garrett Wilson, NYJ	.41

## ★ CEEDEE'S STREAK ★

Prior to the Cowboys Thanksgiving Day win over the N.Y. Giants (11/28), CeeDee Lamb recorded at least four receptions in 44 consecutive games, the longest such streak in NFL history:

Consecutive Games with Four Receptions - NFL History				
Player, Team		Player, Season		
CeeDee Lamb, Dal	44	Antonio Brown, Pit	36	
Michael Thomas, NO.		Davante Adams, GB.		
Julio Jones, Atl	38	Sterling Sharpe, GB.	34	

Lamb also recorded at least four receptions and 50 receiving yards in 15 consecutive games (vs. Was, 11/23/23 - at SF, 10/27/24), becoming the only player in Cowboys history to produce a 15-game streak of four receptions and 50-plus yards.

## ★ 10-PIECE ★

CeeDee Lamb reeled in at least 10 receptions seven times in 2023, most in the NFL and a single-season franchise record. Lamb has two games with 10-plus catches in 2024, and in his career, he has 12 games with 10-plus catches, the most in franchise history:

Games with 10-Plus Receptions - Cowboys History				
Player	Games	Player	Games	
CeeDee Lamb	12	Amari Cooper	6	
Jason Witten	11	Miles Austin	5	
Michael Irvin	7	Dez Bryant	4	

Lamb did not record 10 receptions in a game until 2022. Since 2022, he leads the NFL in games with 10-or-more receptions:

Games with 10-Plus Receptions - NFL 2022-24				
Player Games   Player Games				
CeeDee Lamb, Dal	12	Tyreek Hill, Mia.	8	
Ja'Marr Chase, Cin	9	Amon-Ra St. Bro	own, Det8	
Justin Jefferson, Min	8		•	

With two double-digit games in 2024, Lamb has 12 career contests with 10-or-more catches, tied for the second-most 10-catch games in an NFL player's first five seasons:

## Games with Double-Digit Catches in First Five Seasons NFI History

141 E 1113tory				
	s   Player	Games		
Michael Thomas, NO18	Christian McCaffrey	, Car 11		
CeeDee Lamb, Dal12	Ja'Marr Chase, Cin	í10		
Brandon Marshall, Den12	Julio Jones, Atl			

Below are Lamb's 12 career games with 10-plus receptions:

CeeDee Lamb Games Opp/Date	with 10-PI	us Receptions
		Yds
Det, 12/30/23	13	227
@SF, 10/27/24	13	146
@Wás, 1/7/24	13	98
LAR, 10/29/23	12	158
Sea, 11/30/23	12	116
@Phi, 11/5/23	11	191
NYG, 11/12/23		151
NYJ, 9/17/23	11	143
@GB, 11/13/22	11	150
@Ten, 12/29/22	11	100
Phi, 12/24/22		120
@Was, 11/24/24	10	67

## CEEDEE'S BIG PLAYS \*

CeeDee Lamb is no stranger when it comes to big plays. Since 2022, Lamb has reeled in 67 receptions of 20-plus yards, second in the NFL over that span:

#### 20-Plus Yard Reception Leaders - NFL 2022-24

Player	20-Yd Rec	Player	20-Yd Rec
Justin Jefferson, M	lin78	A.J. Brown,	Phi 59
CeeDee Lamb, Da	al67	George Pick	kens, Pit 55
Tyreek Hill, Mia	65	Mike Evans	, TB 52

## $\star$ SLOT VS. OUT WIDE $\star$

CeeDee Lamb has been a versatile weapon through five-plus NFL seasons. Head Coach Mike McCarthy moves Lamb all over the field, seeing time in both the slot and on the outside.

CeeDee Lamb	- Slot vs.	Outside 2024
<u>Slot</u>		<u>Outside</u>

Targets: 67 Targets: 77

Receptions: 41 Receiving Yards: 428
TD: 2 TD: 4

Targets: 77

Receiving: 78

Receiving: 78

Receiving: 78

Receiving: 78

Receiving: 79

Receiving: 79

Targets: 77

Receiving: 79

Targets: 77

Receiving: 79

Targets: 77

Target

#### RICO DOWDLE NOTES



### $\star$ DOWDLING AROUND $\star$

Prior to Dallas' Week 7 bye, Cowboys running back Rico Dowdle was averaging 9.8 carries-per-game. After missing the Week 8 San Francisco game due to illness, Dowdle returned against Atlanta in Week 9 and had 12 carries for 75 yards (6.3 avg.).

Dowdle's game in Atlanta was his first in a seven-game stretch as Dallas' lead back. In the last seven games, Dowdle has received 118 carries and tallied 634 yards on the ground, the second-most rushing yards in the NFL since Week 9, trailing only Saguon Barkley:

#### Rushing Yards - NFL Weeks 9-15

Player, Team	∕ds ∣	Player, Team	Yds
Saquon Barkley, Phi	922	Bijan Robinson, Atl	556
Rico Dowdle, Dal	634	Derrick Henry, Bal	528
Kyren Williams, LAR	588	Tony Pollard, Ten	488

Below are Dowdle's rushing statistics since Week 9:

Rico Dowdle Rushing Stats - 2024			
Weeks 1-8 (NFL Rank) Weeks 9-15 (NFL Rank)			
59 (39t)	Rush Attempts	118 (4)	
246 (41)	Rushing Yards	634 (2)	
4.2 (N/A)	Yards-Per-Carry	5.4 (2)	
112 (41)	Yards After Contact	230 (2)	
4 (40t)	10+ Yard Runs	9 (2)	

#### $\star$ BIG PLAY RUN PERCENTAGE $\star$

Although Rico Dowdle is tied for 12th among running backs with 23 big-play runs (10-plus yards), the Cowboys running back has produced big plays at a rate of 13.0%, ninth among NFL running backs in 2024 with at least 100 carries:

#### Big Play Run Percentage (10+ Yards) - NFL RBs min. 100 carries

11111	IIIII. 100 Carries						
Player, Team	Rush Att	10+ Runs	10+%				
Jahmyr Gibbs, Det	186	31	16.7%				
J.K. Dobbins, LAC	158	24	15.2%				
Jordan Mason, SF	153	23	15.0%				
James Conner, Ari	217	31	14.3%				
Saquon Barkley, Phi		38	13.3%				
Zach Charbonnet, Sea		14	13.3%				
Tyler Allgeier, Atl	114	15	13.2%				
Bucky Irving, TB	152	20	13.2%				
Rico Dowdle, Dal	177	23	13.0%				
Tank Bigsby, Jax		17	13.0%				

### ★ RICO'S RUN STYLE ★

Rico Dowdle has punished opposing defenses after initial contact with his physical run style. Since Dowdle started receiving a majority of the carries in Week 9 at Atlanta (11/3), he ranks second in the NFL with 230 yards after contact, trailing only Cincinnati's Chase Brown, per PFF:

Rushing Yards After Contact - Weeks 9-15, PFF				
Player, Team	YAC	Player, Team	YAC	
Chase Brown, Cin	245	Kyren Williams, LAR	211	
Rico Dowdle, Dal	230	Josh Jacobs, GB	. 210	
Saquon Barkley, Phi		Derrick Henry, Bal	. 210	
Alvin Kamara, NO	213	Jonathan Taylor, Ind	. 198	

## ★ KEEP IT // ★

Rico Dowdle tallied 25 carrries for a career-high 149 rushing yards at Carolina (12/15) in Week 15, the most rushing yards by a Cowboy since Ezekiel Elliott in 2018 (151 at Philadelphia).

Dowdle has run for 100-plus yards in three consecutive games, the longest active streak in the NFL. He is one-of-four-players in 2024 with at least three consecutive 100-yard rushing games:

Most Consecutive 1	00-Yard	Rushing Games - NFL	2024
Player, Team		Player, Team	Gms
Saguon Barkley, Phi	4	Saguon Barkley, Phi	3
Joe Mixon, Hou	4	Najee Harris, Pit	3
Rico Dowdle, Dal*			

Dowdle, an undrafted free agent in 2020, became the first undrafted player to rush for 100 yards in three straight games since Arian Foster in 2014. In the last 15 years, Dowdle is one-of-four running backs with three three consecutive 100-yard games:

#### Most Consecutive 100-Yard Rushing Games Undrafted Players - Since 2010

Player, Season	Gmś	Player, Team	Gms
Arian Foster, 2014	4	Arian Foster, 2011	3
Rico Dowdle, 2024	3	Fred Jackson, 2011	3
Benjaryus Green-Ellis 201	2 3	i i	

Below are Dowdle's games with at least 100 rushing yards:

Rico Dowdle Career 1	100-Yard Rus	shing Games
Opp, Date	Att.	Rush Yds
vs. NYG, 11/28/24 vs. Cin, 12/9/24	22	112
vs. Cin, 12/9/24	18	131
at Car, 12/15/24	25	149

\*active streak

### TREVON DIGGS/Daron Bland Notes



## \* CAN YOU DIGG(S) IT? \*

Trevon Diggs has tallied two interceptions in 2024, bringing his career total to 20. Diggs' 20 interceptions are tied for the second-most by a Cowboys player through the first 58 career games, trailing Everson Walls (25):

## Most Interceptions in First 58 Career Games Cowboys History

Player INT	Player INT
Everson Walls, 1981-84 26	Charlie Waters, 1970-74 19
Trevon Diggs, 2020-24 20	DaRon Bland, 2022-2314
Michael Downs, 1981-84 20	Two others tied14

Diggs caught his 20th career interception against Philadelphia (11/10) at 26 years and 51 days old, the second-youngest Cowboy to reach 20 interceptions in his career in franchise history (Everson Walls, 23-264 in 1983).

#### **★ NOT SO BLAND ★**

The Dallas Cowboys selected cornerback DaRon Bland in the fifth round (167th overall) of the 2022 NFL Draft. As a rookie, Bland filled in as a starter at both nickel corner and outside corner due to injuries. Bland stepped up for the Dallas secondary, tying for second among NFL rookies with five interceptions, and his five picks were the most by a Cowboys rookie since 2002 (Roy Williams and Derek Ross).

Bland was up to the task once again in 2023, as he led the NFL with nine interceptions. He also has the second-most interceptions (14) since entering the league in 2022:

Interceptions - NFL 2022-24					
	Player INT				
Kerby Joseph, Det15	Jessie Bates III, Cin/Atl13				
DaRon Bland, Dal14	Two others tied11				

## $\star$ TO THE HOUSE $\star$

DaRon Bland led the NFL with nine interceptions in 2023. Bland returned five of his interceptions for touchdowns, a single-season NFL record and the most all-time in Cowboys history:

Pick-Sixes in a Season - NFL History				
Player, Season	INT TD	Player, Season	INT TD	
DaRon Bland, 2023	5	Ken Houston, 1971.	4	
Eric Allen, 1993	4	Jim Kearney, 1972	4	

Bland also became one-of-five non-offensive players since the NFL merger to record five touchdowns in a season:

Non-Offensive TDs in a Season - NFL History					
Player, Season	Def TD	Player, Season	Def TD		
Devin Hester, 2007	8	Devin Hester, 2006	5		
DaRon Bland, 2023	5	Roy Green, 1981	5		
J.J. Watt, 2014	5	Ken Houston, 1971	5		

### **★ NO FLY ZONE ★**

Since 2021 the Cowboys are second in the league in interceptions (71), while Dallas' secondary has allowed an 83.8 passer rating, the third-lowest mark in the NFL during that span:

Passer Rating Allov	ved - Ni	-L 2021-24
Team		<b>PsRtingAg</b>
Buffalo Bills	67	80.4
New Orleans Saints	56	82.0
Dallas Cowboys	71	83.8
New England Patriots.	58	85.0
Pittsburgh Steelers	64	85.8

## **★ DYNAMIC DUO ★**

Spurred by his franchise record 11 interceptions in 2021, Diggs leads the league in interceptions (17) and is tied for third in pass breakups (49) since 2021. Standing on the opposite side of Diggs is third-year corner DaRon Bland, who is tied for the fourthmost interceptions since 2021:

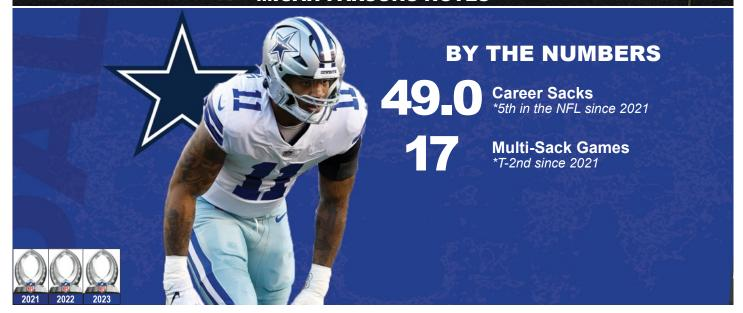
Interceptions - NFL 2021-24					
Player, Team		PBU			
Trevon Diggs, Dal	17	49			
Justin Simmons, Den/Atl	16	34			
Kerby Joseph, Det	15	29			
Xavier McKinney, NYG/GB.	15	35			
DaRon Bland, Dal	14	25			
Rasul Douglas, GB/Buf	14	45			
Jessie Bates III, Cin/Atl	14	31			

#### **★ NEXT MAN UP ★**

Due to injuries in the secondary, the Dallas Cowboys have played nine different players at cornerback in 2024. Below are the Cowboys who have lined up at corner and their snap counts:

Dallas Cowboys Cornerback Snap Counts - 2024						
Player	Exp	Snaps	Snap%	INT	PBU	
Trevon Diggs	5	685	75.4%	2	11	
Jourdan Lewis		681			4	
Caelen Carson	R	252			4	
DaRon Bland	3	242	26.6%		2	
Amani Oruwariye	5	215	23.7%	1	3	
Israel Mukuamu	4	186	20.5%	2	1	
Josh Butler	1	160	17.6%	0	5	
Andrew Booth	3	60	6.6%	0	0	
C.J. Goodwin	9	4	0.4%	0	0	

#### **MICAH PARSONS NOTES**



## $\star$ The Lion is always hungry $\star$

Micah Parsons has been a game wrecker for opposing defenses since he was drafted in 2021. Parsons' career sack total is up to 49.0, tied for the seventh-most sacks in a NFL player's first four seasons since sacks became official in 1982:

#### Most Sacks Through First Four Seasons - Since 1982 Plaver/Team Seasons Sacks Reggie White, Phi......1985-88 70.0 Derrick Thomas, KC .....1989-92 58.0 J.J. Watt, Hou ......2011-14 DeMarcus Ware, Dal ......2005-08 57.0 53.5 Dwight Freeney, Ind.....2002-05 51.0 T.J. Watt, Pit ......2017-20 Micah Parsons, Dal......2021-24 49.5 49.0 49.0 49.0

Parsons has four multi-sack game in 2024, tied with Trey Hendrickson and T.J. Watt for the second-most such games on the season, despite missing four games due to injury:

#### Most Multi-Sack Games - NFL 2024

Player, Team	Games	1	Player, Team	Games
Danielle Hunter, Hou	5	1	Trey Hendrickson,	Cin 4
Micah Parsons, Dal	4	1	Others tied	3
T.J. Watt, Pit		1		

Parsons has 17 career multi-sack games, tied for the thirdmost multi-sack games in an NFL player's first four seasons:

#### Most Multi-Sack Games Through First Four Seasons Since 1982

Player/Team	Multi-Sack Gms	Seasons
Reggie White, Phi	23	1985-88
Richard Dent, Chi	18	1983-86
Micah Parsons, Dal	17	2021-24
Aldon Smith, SF	17	2011-14
J.J. Watt, Hou	17	2011-14
Andre Tippett, NE	15	1983-85

Parsons' 17 career multi-sack games are tied with Myles Garrett for the second-most multi-sack contests since he was drafted in 2021, trailing only T.J. Watt (18 games).

## $\star$ BEWARE OF THE LION $\star$

Micah Parsons is explosive off the edge and has tallied 61 pressures in 2024, per NFL Pro. Among defenders with at least 200 pass rush snaps, Parsons is second in the NFL with a 19.8% pressure rate:

## Quarterback Pressure Rate - NFL Pro, 2024

min. 200 pass rasii shaps					
Player	Pressures	Ps Rush	Prsr%		
Danielle Hunter, Hou	86	420	20.5%		
Micah Parsons, Dal		308	19.8%		
Myles Garrett, Cle	71	364	19.5%		
Trey Hendrickson, Cin	76	394	19.3%		
Chop Robinson, Mia	48	254	18.9%		

## ★ PASS RUSH WIN RATE ★

Micah Parsons is one of the game's top pass rushers, and he led the league in pass rush win rate in 2022 (30.0%) and 2023 (35.3%), which occurs when a defender beats his block in less than 2.5 seconds.

In 2024 Parsons ranks third in the NFL with a pass rush win rate of 24.9%, per NFL's Next Gen Stats:

#### Pass Rush Win Rate - NFL 2024

	. 400 . (401. 77			
Rk	Player, Team	Wins	Plays	PRWR
1.	Danielle Hunter, Hou	71	258	27.5%
2.	Trey Hendrickson, Cin	62	246	25.2%
3.	Micah Parsons, Dal	42	169	24.9%
	Brian Burns, NYG		214	22.9%
5.	Myles Garrett, Cle	48	213	22.5%

### $\star$ SACK KING $\star$

Micah Parsons had a career-high 14.0 sacks in 2023 and became the second NFL player since 1982 with at least 12.0 sacks in each of his first three seasons, joining Hall of Famer Reggie White.

Parsons currently leads the Cowboys with 8.5 sacks in 2024. If Parsons can reach 10.0 sacks by the end of 2024, he would become the fifth NFL player in NFL history with double-digit sacks in each of his first four seasons:

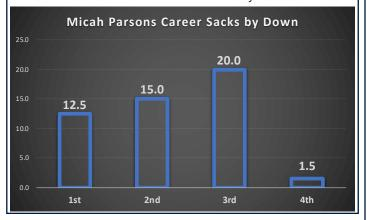
#### Players with 10.0-Plus Sacks in First Four Seasons NFL History

Player, Team	Seasons
Claude Humphrey, Atl	1968-71
Reggie White. Phi	1985-88
Derrick Thomas, KC	1989-92
Dwight Freeney, Ind	2002-05

#### **DEFENSIVE NOTES**

#### $\star$ parsons sacks by down $\star$

Micah Parsons has recorded 47.0 career sacks in the regular season. Below is a breakdown of his sacks by down:



### **★ SACK ATTACK ★**

In 2024 the Cowboys have 42 sacks, tied for fourth in the NFL, despite missing all four of their top defensive ends from Weeks 5-9 (Micah Parsons, DeMarcus Lawrence, Marshawn Kneeland and Sam Williams).

Since Micah Parsons returned to Dallas' defense in Week 10, the Dallas Cowboys have notched 24 sacks, most in the NFL over the last six weeks:

Most Sacks by Team - NFL Weeks 10-15			
Team	Šacks	ı Team	Sacks
Dallas	24	Team Miami	18
Denver	18	New Orleans	18
Green Bay	18	Philadelphia	17

Dallas has tallied five-or-more sacks in four games in 2024, one-of-six teams in the NFL with at least five sacks in four games, joining Houston, Denver, Arizona, Minnesota and the N.Y. Giants.

Since 2021, Dallas leads the NFL with 15 games with five-ormore sacks:

Most Games with Five-Plus Sacks - NFL 2021-24			
Team	Games	Team	Games
Dallas	15	N.Y. Jets	11
Philadelphia	14	LA Chargers	11
Kansas City		Minnesota	

Below are all of Dallas' 2024 sacks broken down by player:

Dallas Cowboys Sack Leaders - 2024				
Player	Sacks	l Player	Sacks	
Micah Parsons	8.5	Marist Liufau	1.5	
DeMarvion Overshown	5.0	Josh Butler	1.0	
Carl Lawson	5.0	Linval Joseph	1.0	
Osa Odighizuwa	4.0	KJ Henry	1.0	
Eric Kendricks	3.0	Jourdan Lewis		
DeMarcus Lawrence.	3.0	Damone Clark	0.5	
Chauncey Golston	3.0	Mazi Smith	0.5	
Donovan Wilson	2.5	Tyrus Wheat	0.5	

## **★ HEAVY HITTER ★**

Donovan Wilson, known for his physical style of play, has recorded 2.5 sacks in 2024, fourth among NFL defensive backs. Wilson has 11.0 career sacks, tied with Darren Woodson for third all-time by a Cowboys defensive back:

#### Most Career Sacks by Cowboys Defensive Back Since 1982

Since 1902				
Player Bill Bates	Sacks	Player	Sacks	
Bill Bates	18.0	Donovan Wilson	11.0	
Orlando Scandrick	11.5	Jourdan Lewis	9.5	
Darren Woodson	11.0	Michael Downs		

## **★ THIRD-AND-I GOT THIS ★**

In 2024 under Defensive Coordinator Mike Zimmer, the Cowboys are allowing their opponents to convert 34.1% of third downs, third in the NFL:

Opponent Third Down Conversion Percentage - NFL 2024			
Team	3DAtt	3DConv.	3DPct
Detroit	154	50	32.5%
Philadelphia	170	58	34.1%
Dallas	167	57	34.1%
Houston	183	63	34.4%
Minnesota	183	63	34.4%

Below is a breakdown of the Cowboys opponent third down conversions by distance in 2024:

Cowboys Third Down Defense in 2024				
3rd & Short	3rd & Med	3rd & Long	3rd & 10+	
(<4 Yds)	(4-6 Yds)	(>6 Yds)		
28-44 (63.6%)	19-41 (43.6%)	10-82 (12.2%)	3-45 (6.7%)	
Rank: 24th	Rank: 22nd	Rank: 1st	Rank: 1st	

### **★ TAKEAWAYS IN BUNCHES ★**

The Cowboys led the NFL in takeaways in both 2021 (34) and 2022 (33), becoming the first team to lead the NFL in takeaways in back-to-back seasons since the Pittsburgh Steelers from 1972-74 (three straight seasons).

While Dallas struggled to take the ball away in the first half of the 2024 season, the return of Micah Parsons has sparked a boost in Dallas' takeaway category. Since Week 10, the Cowboys are third in the NFL in takeaways (13):

#### Takeaways in the NFL - 2024 Weeks 10-15

Team	INT	FR	Takeaways
Houston	11	4	15
Pittsburgh	5	10	15
Dallas		5	13
Denver		4	11
Minnesota		4	11

Since 2021, the Cowboys have generated 112 takeaways, tied with the Buffalo Bills for most in the NFL over the last four seasons.

## ★ D-MO'S SHOW ★

Second-year linebacker DeMarvion Overshown, who missed all of his rookie campaign in 2023 with a knee injury, has jumped off the screen with his athleticism and speed.

Overshown ranks second on the Cowboys with 5.0 sacks in 2024, the second-most sacks by a Cowboys player in his first 13 career games since 1982 behind Parsons:

Most Sacks in First 13 Career Games - Cowboys History				
Player	Sacks	Player	Sacks	
Micah Parsons	10.0	Jimmie Jones	4.5	
DeMarvion Overshor		Six others tied	4.0	

Against the N.Y. Giants on Thanksgiving Day, Overshown recorded a pick-six and a fumble recovery, becoming the first Cowboys player since Roy Williams (at Was, 12/2/02) to achieve the feat, and the fifth Cowboy overall:

Cowboys Players with Pick-Six, Fum. Rec. in Same Game				
Player	Date, Opp	Pick-Six	FR	
DeMarvion Overshown	vs. NYG, 11/28/24	1	1	
Roy Williams	at Was, 12/29/02	1	1	
Deion Sanders	at NYG, 9/21/98	1	1	
Kevin Smith	at NYJ, 12/18/93	1	1	
Jim Jeffcoat	vs. NYG, 11/2/87	1	1	

#### SPECIAL TEAMS NOTES



## **BUTTER AUBREY** ★

Brandon Aubrey, who spent his collegiate athletic career as a soccer player at Notre Dame, led the NFL in field goals made (36 - franchise record) in his first NFL season. After Ăubrey madè a game-winning field goal at the LA Chargers in 2023, Dak Prescott called Aubrey "Butter Aubrey" in reference to his historic start and how he played "as smooth as butter."

Aubrey made his first 35 field goal attempts in 2023, an NFL record for field goals made without a miss to start a career.

Aubrey has made 32-of-38 field goal attempts in 2024 - the third-most made field goals in the NFL this season:

Most Field Goals Made - NFL 2024				
Player, Team	FGM	<b>FGA</b>		
Chris Boswell, Pit	38	41		
Ka'imi Fairbairn, Hou	33	39		
Brandon Aubrey, Dal	32	38		
Cameron Dicker, LAC		31		

### $\star$ Long Ball Brandon $\star$

Brandon Aubrey has made 11 field goals from 50-plus yards in 2024, tied for second in the NFL and tied for second in single-season NFL history. Before missing the first 50-plus yarder of his career at the N.Y. Giants (9/26), Aubrey made the most field goals from 50-or-more yards (16) to start a career in NFL history.

Aubrey's 21 makes from 50-plus yards are the second-most

50-yard makes in Cowboys history:

#### Most 50-Yard Field Goals Made in a Career - Cowboys History EUT AY EC

	JU 1	uiG
Player, Season	FGM	FGA
Dan Bailey, 2011-17	27	40
Brandon Aubrey, 2023-24	21	23
Brett Maher, 2018-22		26

Aubrey's 11 makes from 50-plus yards in 2024 are tied for second in single-season NFL history:

Most 50-Yard Field Goals in a Season - NFL History				
Player, Season 50YdFGs	Player	50YdFGs		
Ka'imi Fairbarn, 202413	Chris Boswell, 202	24 11		
Brandon Aubrey, 202411	Daniel Carlson, 20	)2211		

Against Baltimore (9/22) Aubrey nailed a 65-yard field goal, the longest made field goal in franchise history and the second-longest in NFL history:

Longest Field Goals - NFL History					
Player, Team	Opp, Date	FG Length			
Justin Tucker, Bal		66			
Brandon Aubrey, Dal	Bal, 9/22/24	65			
Matt Prater, Den	Ten. 12/8/13	64			

### $\star$ POINT PERSON $\star$

Along with precision, Brandon Aubrey racked up points thanks to touchdowns from all three phases. Aubrey's 157 kicking points led the league in 2023, set a franchise record and were the most points scored in a player's first season in NFL history. In 2024 Aubrey is third in the league with 122 points scored:

Kielder Deinte NEL 0004

Kicking Points - NFL 2024				
Player, Team	Pts	Player, Team	Pts	
Chris Boswell, Pit	144	Chase McLaughlin, TB	. 117	
Ka'imi Fairbairn, Hou	130	Wil Lutz, Den	. 116	
Brandon Aubrey, Dal	.122	Tyler Bass, Den	. 113	
Jake Bates, Det			. 112	

Aubrey has 279 career kicking points, second-most through a player's first 31 career games in NFL history:

Points Scored in First 31 Career Games - NFL History					
Player FGM	FGA	FG%	PAT	Pts	
Harrison Butker, 2017-19 66	73	90.4%	101	299	
Brandon Aubrey, 2023-24 68	76	89.5%	75	279	
Younghoe Koo, 2017-21 68	76	89.5%	64	268	

### ACCURATE AUBREY ★

Brandon Aubrey has made 68-of-76 career field goal attempts in his career. His 68 made field goals are tied with Younghoe Koo for the most by an NFL player in their first 31 career games:

Most Field Goals Made In First 31 Career	Game	s - NFL Hist	ory
Player, Seasons	FGM	FGA	
Brandon Aubrey, 2023-24	68	76	
Younghoe Koo, 2017-20	68	76	
Harrison Butker, 2017-18	66	73	
Justin Tucker, 2012-13	65	71	

Brandon Aubrey has made three career field goals from 60-plus yards, the fourth kicker in NFL history with three-or-more field goals from 60-plus yards, joining Brett Maher (4), Matt Prater (3) and Greg Zuerlein (3).

Brandon Aubrey made 10 field goals from 50-plus yards in 2023 and currently has 11 from long range in 2024. He is the first player in NFL history to have 10 field goals from 50-plus yards in multiple seasons.

#### SPECIAL TEAMS NOTES, CONT.

### $\star$ RETURN MEN $\star$

The Dallas Cowboys return team has flourished under the NFL's new kickoff rule in 2024. Dallas has returned 31 kickoffs and is averaging 33.6 yards-per-return, first in the NFL:

#### Kickoff Return Average Leaders - NFL 2024 min. 10 kick returns

Team Dallas	KR 31	KRYds 1,013	Avg. 33.6
N.Y. Jets	23	705	30.7
Houston	19	580	30.5

KaVontae Turpin and Juanyeh Thomas both returned kickoffs for a touchdown at Washington (11/24). It was just the third time in the last 15 years - first time in Cowboys history - that a team had two kickoff return touchdowns in the same game:

Multiple Kick Retu	rn TDs in Same Game ·	- Since 2010
Team	Game, Date	KRTD
Dallas Cowboys	@WAS, 11/24/24	2
	vs. NE, 1/8/23	2
Seattle Seahawks	s vs. SD, 9/26/10	2

### $\star$ BLOCK PARTY $\star$

The Cowboys were one-of-three teams in the NFL in 2023 with three blocked kicks, joining Cleveland and Pittsburgh. In 2024 Dallas has blocked one extra point.

Since John "Bones" Fassel arrived as Dallas' special teams coordinator in 2020, the Cowboys 11 blocked kicks are tied for the league lead (punts, field goals and PATs):

Blocked Kicks - NFL 2020-24						
Team		BIkFG	BlkPunt			
Dallas	3	2	6	11		
Pittsburgh	2	4	5	11		
Cleveland	2	7	0	9		
Minnesota	2	4	3	9		

#### $\star$ TURPIN TIME $\star$

Dallas Cowboys return man/wide receiver KaVontae Turpin has been one of the electric returners in the NFL with the new kickoff rule. Turpin averages 34.4 yards-per-kickoff return in 2024, best in the NFL:

#### Kickoff Return Average Leaders - NFL 2024 min. 1.25 KR/game

Player, Team	KR	KRYds	Avg.	TD
KaVontae Turpin, Dal	24	826	34.4	1
Austin Ekeler, Was		594	31.3	0
Derius Davis, LAC	18	507	28.2	0

Turpin's 34.4 kickoff return average currently ranks first in a season in Cowboys history and second since the NFL merger:

## Kickoff Return Average Leaders - Since NFL Merger min. 1.25 KR/game

1111111 1120	11119	uiiio			
Player, Team			<b>KRYds</b>	Avg.	TD
Jim Duncan, Bal 1970	14	20	707	35.4	1
KaVontae Turpin, Dal 2024	14	24	826	34.4	1
Ron Brown, LAR 1985	13	28	918	32.8	3

Turpin returned a punt 60 yards for a touchdown in Week One at Cleveland (9/8) before returning a kickoff 99 yards for a touchdown at Washington (11/24). Turpin joined Kevin Williams as the only two players in Cowboys history to record a rushing touchdown, receiving touchdown, punt return touchdown and kick return touchdown in a career.





## 2024 DALLAS COWBOYS UNOFFICIAL DEPTH CHART

		(As of Decem	nber 17, 2024)	
			ENSE	
WR	88 CeeDee Lamb	83 Jalen Brooks		
LT	60 Tyler Guyton	71 Chuma Edoga		
LG	73 Tyler Smith	66 T.J. Bass		
C	56 Cooper Beebe	67 Brock Hoffman		
RG	67 Brock Hoffman	66 T.J. Bass		
RT	78 Terence Steele	71 Chuma Edoga	79 Matt Waletzko	
TE	87 Jake Ferguson	86 Luke Schoonmaker	89 Brevyn Spann-Ford	85 Princeton Fant
WR	3 Brandin Cooks	9 KaVontae Turpin	<u> </u>	
WR	1 Jalen Tolbert	81 Jonathan Mingo	80 Ryan Flournoy	
QB	10 Cooper Rush	19 Trey Lance	<u></u>	
RB	23 Rico Dowdle	15 Ezekiel Elliott	42 Deuce Vaughn	
FB	40 Hunter Luepke		<b>3</b>	
		DEL	ENSE	
D.F.				
DE	99 Chauncey Golston	94 Marshawn Kneeland	91 Tyrus Wheat	
NT DT	58 Mazi Smith	93 Linval Joseph		
DE	97 Osa Odighizuwa 11 Micah Parsons	92 Carlos Watkins 55 Carl Lawson		
LB	35 Marist Liufau	55 Call Lawson		
LB	50 Eric Kendricks	41 Nick Vigil		
LB	18 Damone Clark	57 Buddy Johnson		
CB	7 Trevon Diggs	27 Amani Oruwariye		
NCB	2 Jourdan Lewis	24 Israel Mukuamu		
CB	26 DaRon Bland	43 Kemon Hall	29 C.J. Goodwin	
S	6 Donovan Wilson	24 Israel Mukuamu	23 0.0. 000uwiii	
S	28 Malik Hooker	30 Juanyeh Thomas		
		ODEOL	ALIOTO	
		SPECIA	ALISTS	
K	17 Brandon Aubrey			
P	5 Bryan Anger			
LS	44 Trent Sieg			
H	5 Bryan Anger	20 Juanuah Thamas	22 Dies Develle	
KR	9 KaVontae Turpin	30 Juanyeh Thomas	23 Rico Dowdle	
PR	9 KaVontae Turpin	42 Deuce Vaughn		

PRONUNCIATI	ON GUIDE
DaRon Bland	Hunter Luepke LIP-key
Damone Clark duh-MONE	Israel Mukuamu M00-kwah-moo
Trevon Diggs TRAY-von	Osa Odighizuwa oh-DIGGY-zoowa
Rico Dowdle	Amani Oruwariye oh-rue-WAR-ee-A
Chuma Edoga chu-MA ee-doe-GAH	Luke Schoonmaker SKOON-maker
Ryan Flournoy fla-NOY	Trent Sieg
Kémon Hall key-MON	Mazi Smith MAH-zee
Linval JosephLÍN-vahl	Juanyeh Thomas ONE-yay
Marist Liufau MARE-ist LEE-oo-FOW	KaVontae Turpin kuh-VON-tay

#### **COACHING STAFF**

**HEAD COACH:** Mike McCarthy

ASSISTANTS: Jeff Blasko (Running Game Coordinator/Running Backs), Ramon Chinyoung (Asst. Offensive Line/Quality Control), Greg Ellis (Asst. Defensive Line/Quality Control), John Fassel (Special Teams Coordinator), Ryan Feder (Asst. Quarterbacks/Game Management), Cristian Garcia (Asst. Defensive Backs/Quality Control), Paul Guenther (Def. Run Game Coordinator), Evan Harrington (Offensive Assistant/Minority Fellowship), Al Harris (Asst. Head Coach/Defensive Backs), Chase Haslett (Pass Game Specialist), Cannon Matthews (Safeties), Scott McCurley (Linebackers), Harold Nash (Strength & Conditioning Coordinator), Robert Prince (Pass Game Coordinator/Wide Receivers), Justin Rudd (Coaching Operations Manager/Football Analytics), Brian Schottenheimer (Offensive Coordinator), Steve Shimko (Offensive Assistant/Quality Control), Eric Simonelli (Head Coach Assistant/Quality Control), Cedric Smith (Assistant Strength & Conditioning), Kendall Smith (Assistant Strength & Conditioning), Mike Solari (Offensive Line), Rayna Stewart (Assistant Special Teams), Darian Thompson (Asst. Linebackers/Quality Control), Scott Tolzien (Quarterbacks), Lunda Wells (Tight Ends), Jeff Zgonina (Defensive Line), Mike Zimmer (Defensive Coordinator).

## 2024 DALLAS COWBOYS ALPHABETICAL ROSTER

NO	NAME	DOG	шт	WT	DOD	EVD	2011 505	HOMETOWN
NO.	NAME Anger Price	POS P	<b>HT</b> 6-3	WT 214	DOB 10/6/1988	EXP	Collifornia	HOMETOWN Camarillo, Calif.
5 17	Anger, Bryan Aubrev. Brandon	K	6-3	208	3/14/1995	13 2	California Notre Dame	St. Louis, Mo.
66	Bass, T.J.	G	6-4	315	3/31/1999	2	Oregon	Deming, Wash.
56	Beebe, Cooper	G/C	6-3	322	5/19/2001	R	Kansas State	Kansas City, Kansas
26	Bland, DaRon	CB	6-2	202	7/12/1999	3	Fresno State	Modesto, Calif.
83	Brooks, Jalen	WR	6-1	203	5/7/2000	2	South Carolina	Harrisburg, N.C.
18	Clark, Damone	LB	6-2	245	6/28/2000	3	Louisiana State	Baton Rouge, La.
3	Cooks, Brandin	WR	5-10	193	9/25/1993	11	Oregon State	Stockton, Calif.
7	Diggs, Trevon Dowdle, Rico	CB	6-1 5-11	204 218	9/20/1998 6/14/1998	5 5	Alabama South Carolina	Gaithersburg, Md. Asheville, N.C.
23 71	Edoga, Chuma	RB OL	6-4	315	5/25/1997	<u> </u>	South Carolina Southern California	Atlanta, Ga.
15	Elliott, Ezekiel	RB	6-0	226	7/22/1995	9	Ohio State	St. Louis, Mo.
85	Fant, Princeton	TE	6-2	250	3/11/1999	1	Tennessee	Nashville, Tenn.
87	Ferguson, Jake	TE	6-5	252	1/18/1999	3	Wisconsin	Madison, Wisc.
80	Flournoy, Ryan	WR	6-1	202	10/27/1999	Ř	Southeast Missouri State	Hazelcrest, III.
99	Golston, Chauncey	DE	6-5	285	2/10/1998	4	Iowa	Detroit, Mich.
29	Goodwin, C.J.	CB	6-3	195	2/4/1990	9	California (PA)	Wheeling, W.V.
60	Guyton, Tyler	T	6-7	322	6/11/2002	R	Oklahoma	Austin, TX
43	Hall, Kemon	CB	5-11	190	6/2/1997	2	North Texas	Calhoun City, Miss.
67	Hoffman, Brock Hooker, Malik	<u>C</u> S	6-4 6-1	315 215	7/2/1999	2	Virginia Tech Ohio State	Statesville, N.C.
28 57	Johnson, Buddy	S LB	6-2	240	4/2/1996 2/27/1999	8 2	Texas A&M	New Castle, Pa. Dallas, TX
93	Joseph, Linval	NT	6-4	329	10/10/1988	15	East Carolina	Christiansted, U.S. Virgin Islands
50	Kendricks, Eric	LB	6-0	232	2/29/1992	10	UCLA	Fresno, Calif.
94	Kneeland, Marshawn	DE	6-3	267	7/8/2001	R	Western Michigan	Grand Rapids, Mich.
88	Lamb, CeeDee	WR	6-2	197	4/8/1999	5	Oklahoma	Richmond, Texas
19	Lance, Trey	QB	6-4	226	5/9/2000	4	North Dakota State	Marshall, Minn.
55	Lawson, Carl	DE	6-2	265	6/29/1995	8	Auburn	Alpharetta, GA
2	Lewis, Jourdan	CB	5-10	190	8/31/1995	8	Michigan	Detroit Mich.
35	Liufau, Marist	LB	6-2	234	2/9/2001	R	Notre Dame	Kalihi, Hawaii
40	Luepke, Hunter	FB	6-1	245	2/28/2000	2	North Dakota State	Spencer, Wisc.
81	Mingo, Jonathan	WR	6-2	220	4/20/2001	2	Mississippi	Brandon, Miss.
24	Mukuamu, Israel	S	6-4	215	11/28/1999	4	South Carolina	Charlotte, N.C.
97	Odighizuwa, Osa	DT	6-2	294	8/13/1998	4	UCLA	Dayton, Ohio
27	Oruwariye, Amani	CB	6-2	202	2/9/1996	5	Penn State	Tampa, Fla.
11	Parsons, Micah	DE	6-3	250	5/26/1999	4	Penn State	Harrisburg, Pa.
10	Rush, Cooper Schoonmaker, Luke	QB TE	6-3 6-5	224 255	11/21/1993 9/28/1998	7	Central Michigan	Charlotte, Mich. Hamden, Conn,
86 44	Sieg, Trent	LS	6-3	240	5/19/1995	2 7	Michigan Colorado State	Eaton, Colo.
58	Smith, Mazi	DT	6-3	328	6/16/2001	2	Michigan	Grand Rapids, Mich.
73	Smith, Tyler	G/T	6-5	320	4/3/2001	3	Tulsa	Fort Worth, Texas
89	Spann-Ford, Brevyn	TE	6-6	260	12/27/1999	Ř	Minnesota	St. Cloud. Minn.
78	Steele, Terence	Ť	6-6	320	6/4/1997	5	Texas Tech	Cibolo, Texas
30	Thomas, Juanyeh	Š	6-1	215	6/24/2000	2	Georgia Tech	Niceville, Fla.
1	Tolbert, Jalen	WR	6-1	200	2/27/1999	3	South Alabama	Mobile, Ala.
9	Turpin, KaVontae	WR	5-7	155	8/2/1996	3	TCU	Monroe, La.
42	Vaughn, Deuce	RB	5-5	180	11/2/2001	2	Kansas State	Round Rock, Texas
41	Vigil, Nick	LB	6-2	230	8/20/1993	9	Utah State	Plain City, Utah
79	Waletzko, Matt	Ţ	6-8	320	12/15/1999	3	North Dakota	Cold Spring, Minn.
92	Watkins, Carlos	DT	6-3	305	12/5/1993	8	Clemson	Mooresboro, N.C.
91	Wheat, Tyrus	DE S	6-2 6-0	263 205	12/8/1999	2 6	Mississippi State Texas A&M	Amite, La.
6	Wilson, Donovan	5	0-0	205	2/21/1995	0	Texas A&M	Shreveport, La.
PRACTI	CE SQUAD	_						
75	Ball, Josh	T	6-8	320	5/15/1998	4	Marshall	Fredericksburg, Va.
25	Booth, Andrew	CB	6-0 5-10	200	9/28/2000	3	Clemson	Lawrenceville, Ga.
20	Cook, Dalvin	RB WR	5-10 5-11	210	8/10/1995 5/3/2001	8	Florida State	Opa-locka, FL Parlier, Calif.
16 72	Cropper, Jalen Dalton, Jalen	WR DT	5-11 6-6	180 300	8/4/1997	1 4	Fresno State North Carolina	Clemmons, N.C.
68	Daniels, Braeden	G	6-4	297	8/22/2000	2	Utah	Carrollton, Texas
34	Davis. Malik	RB	5-10	205	11/26/1998	2	Florida	Tamp, Fla.
95	Daxon, Denzel	DT	6-2	304	3/27/1999	Ŕ	Illinois	Nassau, Bahamas
37	Delaney, Dee	DB	6-1	193	2/20/1995	4	Miami	Seabrook, SC
16	Grier, Will	QB	6-1	215	4/3/1995	5	West Virginia	Charlotte, N.C.
84	Harmon, Kelvin	WR	6-2	215	12/15/1996	3	North Carolina State	Palmyra, N.J.
47	Harris, Darius	LB	6-2	238	1/17/1996	5	Middle Tennessee	Horn Lake, Miss.
59	Mogensen, Brock	LB	6-2	234	2/9/2001	R	South Dakota	Farmington, Minn.
32	Pride Jr., Troy	CB	5-11	195	1/19/1998	3	Notre Dame	Greer, S.C.
65	Shepley, Dakoda	G	6-4	290	12/27/1994	3	British Columbia	Windsor, Ontario
53	Vilain, Luiji Williama, Sath	DE	6-4	250	3/10/1998	3	Wake Forest	Ottawa, Ontario, Canada
13	Williams, Seth	WR	6-4	211	4/10/2000	2	Auburn	Cottondale, Ala.
	E/INJURED	_				_	51 . 1 . 404	B.1
14	Bell, Markquese	S	6-2	218	12/31/1999	3	Florida A&M	Bridgeton, N.J.
64	Bostick, Earl	T	6-6	315	12/31/1998	1	Kansas	Barnwell, S.C.
31	Butler, Josh	CB	6-0	186	11/25/1996	1	Michigan State	Mesquite, Texas
21	Carson, Caelen	CB	6-0	193	3/3/2002	R	Wake Forest	Waldorf, Maryland
90 70	Lawrence, DeMarcus	DE	6-3	254	4/28/1992	11	Boise State	Aiken, S.C.
70 13	Martin, Zack Overshown, DeMarvion	G LB	6-4 6-3	315 230	11/20/1990 8/13/2000	11 2	Notre Dame Texas	Indianapolis, Ind. Arp, Texas
4	Prescott, Dak	QB	6-3 6-2	230 228	7/29/1993	9	Mississippi State	Arp, Texas Haughton, La.
4 76	Richards, Asim	QБ Т	6-4	315	10/2/2000	2	North Carolina	Philadelphia, Pa.
81	Stephens, John	ΤΈ	6-6	245	9/23/1999	2	Louisiana-Lafayette	Logansport, LA.
62	Thomas, Nate	G/T	6-5	332	8/22/2001	R	Louisiana	New Orleans, La.
54	Williams, Sam	DE	6-4	262	3/31/1999	3	Mississippi	Montgomery, Ala.
	•						••	•

## 2024 DALLAS COWBOYS NUMERICAL ROSTER

NO.	NAME	POS	НТ	WT	AGE	EXP	COLLEGE	HOW ACQ	GP	GS	DNP	IA
NU. 1	Jalen Tolbert	WR	6-1	200	25	3	South Alabama	D3-'22	14	13	0 0	0
2	Jourdan Lewis	CB	5-10	190	29	8	Michigan	D3-22 D3-'17	13	10	0	1
3	Brandin Cooks	WR	5-10	193	31	11	Oregon State	T(Hou)-'23	7	6	Ŏ	Ö
5	Bryan Anger	Р	6-3	214	36	13	California	FÀ-'21 <sup>°</sup>	14	0	0	0
6	Donovan Wilson	<u>S</u>	6-0	205	29	6	Texas A&M	D6-'19	14	14	0	0
7 9	Trevon Diggs KaVontae Turpin	CB WR	6-1 5-7	204 155	26 28	5 3	Alabama TCU	D2-'20 UDFA-'22	11 14	11 1	0 0	3 0
10	Cooper Rush	QB	6-3	224	31	3 7	Central Michigan	FA-'20	10	6	4	0
11	Micah Parsons	DE	6-3	250	25	4	Penn State	D1-'21	10	10	Ö	4
15	Ezekiel Elliott	RB	6-0	226	29	9	Ohio State	FA-'24	13	2	0	1
17	Brandon Aubrey	,K	6-3	208	29	2	Notre Dame	FA-'23	14	0	0	0
18	Damone Clark	LB	6-2	245	24	3	Louisiana State	D5c-'22	12	2	0	2
19 23	Trey Lance Rico Dowdle	QB RB	6-4 5-11	226 218	24 26	4 5	North Dakota State South Carolina	T(SF)-'23 UDFA-'20	2 13	0 12	4 0	8 1
24	Israel Mukuamu	S	6-4	215	25	4	South Carolina	D6b-'21	14	0	0	0
26	DaRon Bland	CB	6-2	202	25	3	Fresno State	D5b-'22	4	4	0	3
27	Amani Oruwariye	CB	6-2	202	28	5	Penn State	FA-'24	6	3	Ö	Ö
28	Malik Hooker	S	6-1	215	28	8	Ohio State	FA-'21	14	14	0	0
29	C.J. Goodwin	CB	6-3	195	34	9	California (PA)	PS(Cin)-'18	14	0	0	0
30	Juanyeh Thomas	S	6-1	215	24	2	Georgia Tech	UDFA-'22	11	0	0	3
35 40	Marist Liufau Hunter Luepke	LB FB	6-2 6-1	234 245	23 24	R 2	Notre Dame North Dakota State	D3b-'24 UDFA-'23	14 13	6 3	0	0 1
41	Nick Vigil	LB	6-2	230	31	9	Utah State	FA-'24	13	0	0	Ó
42	Deuce Vaughn	RB	5-5	180	23	2	Kansas State	D6b-'23	6	Ö	ĭ	7
43	Kemon Hall	CB	5-11	190	27	2	North Texas	W(SF)-'24	5	0	0	0
44	Trent Sieg	LS	6-3	240	29	7	Colorado State	FA-'23	14	0	0	0
50	Eric Kendricks	LB	6-0	232	32	10	UCLA	FA-'24	13	13	0	1
55	Carl Lawson	DE	6-2	265	29	8	Auburn	FA-'24	12	3	0	0
56 57	Cooper Beebe Buddy Johnson	G/C LB	6-3 6-2	322 240	23 25	R 2	Kansas State Texas A&M	D3a-'24 FA '23	13 11	13 0	0 0	1 3
58	Mazi Smith	DT	6-3	328	23	2	Michigan	D1-'23	14	14	0	0
60	Tyler Guyton	T.	6-7	322	22	Ŕ	Oklahoma	D1-'24	12	10	1	1
66	T.J. Bass	G	6-4	315	25	2	Oregon	UDFA-'23	14	3	0	0
67	Brock Hoffman	С	6-4	315	25	2	Virginia Tech	FA-'22	14	4	0	0
71	Chuma Edoga	OL_	6-4	315	27	6	Southern California	UFA(AtI)-'23	3	2	1	0
73	Tyler Smith	G/T	6-5	320	23	3	Tulsa	D1-'22	13	13	0	1
78 79	Terence Steele Matt Waletzko	T T	6-6 6-8	320 320	27 25	5 3	Texas Tech North Dakota	UDFA-'20 D5a-'22	14 5	14 0	0 0	0 9
80	Ryan Flournoy	WR	6-1	202	25	R	Southeast Missouri State	D6-'24	8	1	0	6
81	Jonathan Mingo	WR	6-2	220	23	2	Mississippi	T(Car)-'24	5	i	Ŏ	i 1
83	Jalen Brooks	WR	6-1	203	24	2	South Carolina	D7-'23	12	1	0	2
85	Princeton Fant	TE	6-2	250	25	1	Tennessee	UDFA-'23	6	0	0	0
86	Luke Schoonmaker	TE	6-5	255	26	2	Michigan	D2-'23	14	5	0	0
87	Jake Ferguson	TE WR	6-5	252	25 25	3 5	Wisconsin	D4-'22	11 14	11 14	0 0	3 0
88 89	CeeDee Lamb Brevyn Spann-Ford	TE	6-2 6-6	<u>197</u> 	24	R	Oklahoma Minnesota	D1-20 UDFA-'24	14	0	0	0
91	Tyrus Wheat	DE	6-2	263	25	2	Mississippi State	UDFA-'23	8	0	1	5
92	Carlos Watkins	DT	6-3	305	31	8	Clemson	(PS)WAS-'24	12	Ö	0	Ö
93	Linval Joseph	NT	6-4	329	36	15	East Carolina	ÈΑ-'24	14	0	0	0
94	Marshawn Kneeland	DE	6-3	267	23	R	Western Michigan	D2-'24	8	1	0	1
97	Osa Odighizuwa	DT DE	6-2	294	26	4	UCLA	D3a-'21 D3b-'21	14 14	14 10	0 0	0 0
99	Chauncey Golston	DE	6-5	285	26	4	lowa	D3D- 21	14	10	U	U
	ICE SQUAD	WD		011	0.4	•	A b	EA 10.4	•	0	•	0
13	Seth Williams	WR QB	6-4 6-1	211	24 29	2 5	Auburn West Virginia	FA-'24	0 0	0 0	0 0	0 0
16 16	Will Grier Jalen Cropper	WR	6-1 5-11	215 180	29	ว 1	Fresno State	FA-'24 UDFA-'23	1	0	0	0
20	Dalvin Cook	RB	5-10	210	29	8	Florida State	FA-'24	2	0	0	0
25	Andrew Booth	CB	6-0	200	24	3	Clemson	T(MIN)-'24	4	11	0	7
32	Troy Pride Jr.	CB	5-11	195	26	3	Notre Dame	FA-'24	0	0	0	0
34	Malik Davis	RB	5-10	205	26	2	Florida Miami	UDFA-'22	0	0	0	0
37 47	Dee Delaney Darius Harris	DB LB	6-1 6-2	193 238	29 28	4 5	Miami Middle Tennessee	FA-'24 FA-'24	0 1	0	0 0	0 0
53	Luiji Vilain	DE	6-4	250	26 26	3	Wake Forest	FA-24 FA-'24	0	0	0	0
59	Brock Mogensen	LB	6-2	234	23	R	South Dakota	UDFA-'24	0	0	0	0
65	Dakoda Shepley	G	6-4	290	29	3	British Columbia	FA-'23	1	0	0	0
68	Braeden Daniels	G	6-4	297	24	2	Utah	FA-'24	0	0	0	0
72	Jalen Dalton	DT	6-6	300	27	4	North Carolina	FA-'24	0	0	0	0
75 84	Josh Ball Kelvin Harmon	T WR	6-8 6-2	320 215	26 28	3	Marshall North Carolina State	D4b-'21 FA-'24	0	0	0	0
84 95	Denzel Daxon	DT	6-2	304	28 25	S R	Illinois	UDFA-'24	0	0	0	0
	VE/INJURED	٥.	~ -	551	_0	••		J L1	•	•	•	Ü
RESERV 4	VE/INJURED  Dak Prescott	QB	6-2	228	31	9	Mississippi State	D4b-'16	8	8	0	1
13	DeMarvion Overshown	LB	6-3	230	24	2	Texas	D3-'23	13	12	0	Ó
14	Markquese Bell	S	6-2	218	24	3	Florida A&M	UDFA-'22	9	0	Õ	1
21	Caelen Carson	CB	6-0	193	22	Ř	Wake Forest	D5-'24	6	5	0	5
31	Josh Butler	CB	6-0	186	28	1	Michigan State	FA-'23	5	3	0	0
54	Sam Williams	DE	6-4	262	25	3	Mississippi	D2-'22	0	0	0	0
62 64	Nate Thomas Earl Bostick	G/T T	6-5 6-6	332 315	23 25	R 1	Louisiana	D7a-'24 UDFA-'23	0 0	0 0	0 0	0 0
64 70	Zack Martin	T G	6-4	315	25 34	11	Kansas Notre Dame	D1-'14	10	10	0	0 2
76 76	Asim Richards	T	6-4	315	24	2	North Carolina	D5-'23	11	10	0	0
81	John Stephens	TE	6-6	245	25	2	Louisiana-Lafayette	UDFA-'23	0	0	0	6
90	DeMarcus Lawrence	DE	6-3	254	32	11	Boise State	D2-'14	4	4	0	0

## 2024 DALLAS COWBOYS POSITIONAL ROSTER

NO.	NAME	POS.	нт.	WT.	AGE	EXP.	COLLEGE	HOW ACQ.
				QUARTE	RBACKS (2)			
10	Cooper Rush	QB	6-3	224	31	7	Central Michigan	FA-'20
19	Trey Lance	QB	6-4	226	24	4	North Dakota State	T(SF)-'23
					G BACKS (4)			
15	Ezekiel Elliott	RB	6-0	226	29	9	Ohio State	FA-'24
23	Rico Dowdle	RB	5-11	218	26	5	South Carolina	UDFA-'20
10	Hunter Luepke	FB	6-1	245	24	2	North Dakota State	UDFA-'23
12	Deuce Vaughn	RB	5-5	180	23	2	Kansas State	D6b-'23
					CEIVERS (7)			
l	Jalen Tolbert	WR	6-1	200	25	3	South Alabama	D3-'22
3	Brandin Cooks	WR	5-10	193	31	11	Oregon State	T(Hou)-'23
1	KaVontae Turpin	WR	5-7	155	28	3	TCU	UDFA-'22
30	Ryan Flournoy	WR	6-1	202	25	R	Southeast Missouri State	D6-'24
11	Jonathan Mingo	WR	6-2	220	23	2	Mississippi	T(Car)-'24
3	Jalen Brooks	WR	6-1	203	24	2	South Carolina	D7-'23
8	CeeDee Lamb	WR	6-2	197	25	5	Oklahoma	D1-20
					ENDS (4)			
35	Princeton Fant	TE	6-2	250	25	1	Tennessee	UDFA-'23
6	Luke Schoonmaker	TE	6-5	255 252	26	2	Michigan	D2-'23
37	Jake Ferguson	TE TE	6-5	252	25 24	3 R	Wisconsin	D4-'22
19	Brevyn Spann-Ford	IE	6-6			ĸ	Minnesota	UDFA-'24
		2.42			IVE LINE (8)			
6	Cooper Beebe	G/C	6-3	322	23	R	Kansas State	D3a-'24
0	Tyler Guyton	T	6-7	322	22	R	Oklahoma	D1-'24
6	T.J. Bass	G	6-4 6-4	315 315	25 25	2	Oregon	UDFA-'23
7	Brock Hoffman	C OL	6-4	315	25 27	6	Virginia Tech	FA-'22
'1 '3	Chuma Edoga	G/T	6-5	320	23	3	Southern California Tulsa	UFA(Atl)-'23 D1-'22
ა '8	Tyler Smith Terence Steele	T	6-6	320	27	5	Texas Tech	UDFA-'20
'9	Matt Waletzko	Ť	6-8	320	25	3	North Dakota	D5a-'22
	Matt Waletzko				IVE LINE (9)		North Bullota	D00 22
11	Micah Parsons	DE	6-3	250	25	4	Penn State	D1-'21
55	Carl Lawson	DE	6-2	265	29	8	Auburn	FA-'24
58	Mazi Smith	DT	6-3	328	23	2	Michigan	D1-'23
1	Tyrus Wheat	DE	6-2	263	25	2	Mississippi State	UDFA-'23
2	Carlos Watkins	DT	6-3	305	31	8	Clemson	(PS)WAS-'24
3	Linval Joseph	NT	6-4	329	36	15	East Carolina	FA-'24
4	Marshawn Kneeland	DE	6-3	267	23	R	Western Michigan	D2-'24
7	Osa Odighizuwa	DT	6-2	294	26	4	UCLA	D3a-'21
9	Chauncey Golston	DE	6-5	285	26	4	lowa	D3b-'21
	•			LINEB	ACKERS (5)			
8	Damone Clark	LB	6-2	245	24	3	Louisiana State	D5c-'22
5	Marist Liufau	LB	6-2	234	23	R	Notre Dame	D3b-'24
1	Nick Vigil	LB	6-2	230	31	9	Utah State	FA-'24
0	Eric Kendricks	LB	6-0	232	32	10	UCLA	FA-'24
	Eric Kendricks Buddy Johnson		6-0 6-2	232 240	32 25		UCLA Texas A&M	FA-'24 FA '23
		LB		240		10		
57		LB LB CB		240	25 YE BACKS (10) 29	10		
	Buddy Johnson	LB LB	6-2	240 DEFENSIV	25 YE BACKS (10) 29 29	10 2	Texas A&M	FA '23
57	Buddy Johnson  Jourdan Lewis	LB LB CB S CB	6-2 5-10 6-0 6-1	240  DEFENSIV  190  205  204	25 YE BACKS (10) 29 29 26	10 2 8	Texas A&M Michigan	FA '23 D3-'17
57	Buddy Johnson  Jourdan Lewis Donovan Wilson	LB LB CB S CB S	6-2 5-10 6-0 6-1 6-4	240  DEFENSIV  190  205  204  215	25 <b>FE BACKS (10)</b> 29 29 26 25	10 2 8 6	Texas A&M Michigan Texas A&M	FA '23 D3-'17 D6-'19
24	Jourdan Lewis Donovan Wilson Trevon Diggs Israel Mukuamu DaRon Bland	LB LB CB S CB S CB	6-2 5-10 6-0 6-1 6-4 6-2	240  DEFENSIV  190  205  204  215  202	25 ZE BACKS (10) 29 29 26 25 25	10 2 8 6 5 4	Michigan Texas A&M Alabama South Carolina Fresno State	D3-'17 D6-'19 D2-'20 D6b-'21 D5b-'22
24 26 27	Jourdan Lewis Donovan Wilson Trevon Diggs Israel Mukuamu DaRon Bland Amani Oruwariye	LB LB CB S CB S CB CB CB	6-2 5-10 6-0 6-1 6-4 6-2 6-2	240  DEFENSIV  190 205 204 215 202 202	25 YE BACKS (10) 29 29 26 25 25 28	10 2 8 6 5 4 3 5	Michigan Texas A&M Alabama South Carolina Fresno State Penn State	D3-'17 D6-'19 D2-'20 D6b-'21 D5b-'22 FA-'24
24 26 27	Jourdan Lewis Donovan Wilson Trevon Diggs Israel Mukuamu DaRon Bland Amani Oruwariye Malik Hooker	LB LB CB S CB S CB S CB S	6-2 5-10 6-0 6-1 6-4 6-2 6-2 6-1	240  DEFENSIV  190  205  204  215  202  202  215	25 YE BACKS (10) 29 29 26 25 25 28 28	10 2 8 6 5 4 3 5 8	Michigan Texas A&M Alabama South Carolina Fresno State Penn State Ohio State	D3-'17 D6-'19 D2-'20 D6b-'21 D5b-'22 FA-'24
57 2 5 7 24 26 27 28	Jourdan Lewis Donovan Wilson Trevon Diggs Israel Mukuamu DaRon Bland Amani Oruwariye Malik Hooker C.J. Goodwin	CB S CB CB S CB	6-2 5-10 6-0 6-1 6-4 6-2 6-2 6-1 6-3	240  DEFENSIVE 190 205 204 215 202 202 215 195	25 YE BACKS (10) 29 29 26 25 25 28 28 34	10 2 8 6 5 4 3 5 8	Michigan Texas A&M Alabama South Carolina Fresno State Penn State Ohio State California (PA)	D3-'17 D6-'19 D2-'20 D6b-'21 D5b-'22 FA-'24 FA-'21 PS(Cin)-'18
24 26 27 28 29	Jourdan Lewis Donovan Wilson Trevon Diggs Israel Mukuamu DaRon Bland Amani Oruwariye Malik Hooker C.J. Goodwin Juanyeh Thomas	LB LB CB S CB S CB CB CB CB CB S	6-2 5-10 6-0 6-1 6-4 6-2 6-2 6-1 6-3 6-1	240  DEFENSIVE 190 205 204 215 202 202 215 195 215	25 FE BACKS (10) 29 29 26 25 25 28 28 34 24	10 2 8 6 5 4 3 5 8 9	Michigan Texas A&M Alabama South Carolina Fresno State Penn State Ohio State California (PA) Georgia Tech	D3-'17 D6-'19 D2-'20 D6b-'21 D5b-'22 FA-'24 FA-'21 PS(Cin)-'18 UDFA-'22
50 57 2 5 7 24 26 27 28 29 30	Jourdan Lewis Donovan Wilson Trevon Diggs Israel Mukuamu DaRon Bland Amani Oruwariye Malik Hooker C.J. Goodwin	CB S CB CB S CB	6-2 5-10 6-0 6-1 6-4 6-2 6-2 6-1 6-3	240  DEFENSIVE 190 205 204 215 202 202 215 195	25 YE BACKS (10) 29 29 26 25 25 28 28 34	10 2 8 6 5 4 3 5 8	Michigan Texas A&M Alabama South Carolina Fresno State Penn State Ohio State California (PA)	D3-'17 D6-'19 D2-'20 D6b-'21 D5b-'22 FA-'24 FA-'21 PS(Cin)-'18
24 26 27 28 29	Jourdan Lewis Donovan Wilson Trevon Diggs Israel Mukuamu DaRon Bland Amani Oruwariye Malik Hooker C.J. Goodwin Juanyeh Thomas	CB S CB S CB S CB CB CB CB CB CB CB CB	6-2 5-10 6-0 6-1 6-4 6-2 6-2 6-1 6-3 6-1 5-11	240  DEFENSIVE 190 205 204 215 202 202 215 195 215 190  SPECI	25 FE BACKS (10) 29 29 26 25 25 28 28 34 24 27 ALISTS (3)	10 2 8 6 5 4 3 5 8 9 2	Michigan Texas A&M Alabama South Carolina Fresno State Penn State Ohio State California (PA) Georgia Tech	D3-'17 D6-'19 D2-'20 D6b-'21 D5b-'22 FA-'24 FA-'21 PS(Cin)-'18 UDFA-'22
22 5 7 24 26 27 28 8 29 80 13	Jourdan Lewis Donovan Wilson Trevon Diggs Israel Mukuamu DaRon Bland Amani Oruwariye Malik Hooker C.J. Goodwin Juanyeh Thomas	LB LB CB S CB S CB	6-2 5-10 6-0 6-1 6-4 6-2 6-2 6-1 6-3 6-1	240  DEFENSIV  190 205 204 215 202 202 215 195 215 190  SPECI	25 FE BACKS (10) 29 29 26 25 25 28 28 28 24 27 ALISTS (3) 36	10 2 8 6 5 4 3 5 8 9 2 2	Michigan Texas A&M Alabama South Carolina Fresno State Penn State Ohio State California (PA) Georgia Tech	D3-'17 D6-'19 D2-'20 D6b-'21 D5b-'22 FA-'24 FA-'21 PS(Cin)-'18 UDFA-'22 W(SF)-'24
2. 2. 4.4 2.6 2.7 8.8 2.9 3.0 3.3	Jourdan Lewis Donovan Wilson Trevon Diggs Israel Mukuamu DaRon Bland Amani Oruwariye Malik Hooker C.J. Goodwin Juanyeh Thomas Kemon Hall	CB S CB S CB S CB CB CB CB CB CB CB CB	6-2 5-10 6-0 6-1 6-4 6-2 6-2 6-1 6-3 6-1 5-11	240  DEFENSIVE 190 205 204 215 202 202 215 195 215 190  SPECI	25 FE BACKS (10) 29 29 26 25 25 28 28 34 24 27 ALISTS (3)	10 2 8 6 5 4 3 5 8 9 2	Michigan Texas A&M Alabama South Carolina Fresno State Penn State Ohio State California (PA) Georgia Tech North Texas	D3-'17 D6-'19 D2-'20 D6b-'21 D5b-'22 FA-'24 FA-'21 PS(Cin)-'18 UDFA-'22 W(SF)-'24

## HOW THE COWBOYS WERE BUILT/CONTRACT STATUS

YEAR	DRAFT PICKS (32)	FREE AGENTS (14)	COLLEGE FREE AGENTS (12)	TRADES/WAIVERS (4)	PRACTICE SQUAD (2)
2014	Z. Martin (1st) * D. Lawrence (2nd) *				
2016	E. Elliott (1st) D. Prescott (4th) *				
2017	J. Lewis (3rd)				
2018					C. Goodwin (PS Cin -'18)
2019	D. Wilson (6th)				
2020	C. Lamb (1st) T. Diggs (2nd)	C. Rush (FA-'20)	R. Dowdle (UDFA-'20) T. Steele (UDFA-'20)		
2021	M. Parsons (1st) O. Odighizuwa (3rd-a) C. Golston (3rd-b) I. Mukuamu (6th-b)	B. Anger (FA-'21) M. Hooker (FA-'21)			
2022	T. Smith (1st) S. Williams (2nd) * J. Tolbert (3rd) J. Ferguson (4th) D. Bland (5th) D. Clark (5th) M. Waletzko (5th)	B. Hoffman (FA-'22)	M. Bell (UDFA-'22) * J. Thomas (UDFA-'22) K. Turpin (UDFA-'22)		
2023	M. Smith (1st) L. Schoonmaker (2nd) D. Overshown (3rd) * A. Richards (5th) * D. Vaughn (6th) J. Brooks (7th)	B. Aubrey (FA-'23) J. Butler (FA-'23) * C. Edoga (UFA Atl -'23) B. Johnson (FA '23) T. Sieg (FA-'23)	T. Bass (UDFA-'23) E. Bostick (UDFA-'23) * P. Fant (UDFA-'23) H. Luepke (UDFA-'23) J. Stephens (UDFA-'23) * T. Wheat (UDFA-'23)	B. Cooks (T Hou -'23) T. Lance (T SF -'23)	
2024	T. Guyton (1st) M. Kneeland (2nd) C. Beebe (3rd-a) M. Liufau (3rd-b) C. Carson (5th) * R. Flournoy (6th) N. Thomas (7th-a) *	L. Joseph (FA-'24) E. Kendricks (FA-'24) C. Lawson (FA-'24) A. Oruwariye (FA-'24) N. Vigil (FA-'24)	B. Spann-Ford (UDFA-'24)	K. Hall (W SF -'24) J. Mingo (T Car -'24)	C. Watkins (PS WAS-'24)

**Key:** \* Reserve/Injured

		CONTRACT S	STATUS		
PLAYER	SIGNED THROUGH	PLAYER	SIGNED THROUGH	PLAYER	SIGNED THROUGH
Bryan Anger	2024	Kemon Hall	2024	Asim Richards *	2026
Brandon Aubrey	2025	Brock Hoffman	2024	Cooper Rush	2024
	2025	Malik Hooker	2026	Luke Schoonmaker	
Cooper Beebe	2027	Buddy Johnson	2025	Trent Sieg	2024
Markquese Bell *	2024	Linval Joseph		Mazi Smith	
	2025	Eric Kendricks		Tyler Smith	2025
Earl Bostick *	2025	Marshawn Kneeland	2027	Brevyn Spann-Ford	2024
Jalen Brooks	2026	CeeDee Lamb	2028	Terence Steele	2028
Josh Butler *	2024	Trey Lance	2024	John Stephens *	2025
Caelen Carson *	2027	DeMarcus Lawrence *	2024	Juanyeh Thomas	
Damone Clark	2025	Carl Lawson	2024	Nate Thomas *	
	2024	Jourdan Lewis	2024	Jalen Tolbert	
Trevon Diggs	2028	Marist Liufau	2027	KaVontae Turpin	
	2024	Hunter Luepke	2025	Deuce Vaughn	
	2024	Zack Martin *		Nick Vigil	
Ezekiel Elliott	2026	Jonathan Mingo	2026	Matt Waletzko	
	2024	Israel Mukuamu		Carlos Watkins	
Jake Ferguson	2025	Osa Odighizuwa	2024	Tyrus Wheat	2024
-	2027	Amani Oruwariye		Sam Williams *	
•	2024	DeMarvion Overshown *		Donovan Wilson	
	2024	Micah Parsons			
	2027	Dak Prescott *			

## 2024 DALLAS COWBOYS CONTRACT ANALYSIS

	OFFENSE	2024	2025	2026	2027	2028	2029	2030
_	Lance, Trey		UFA					
QB	Prescott, Dak (IR)*						UFA	
-	Rush, Cooper		UFA					
	Dowdle, Rico		UFA					
88	Elliott, Ezekiel		UFA					
2	Luepke, Hunter			RFA	UFA			
	Vaughn Deuce				UFA			
	Brooks, Jalen				UFA			
	Cooks, Brandin		UFA					
~	Flournoy, Ryan					UFA		
WR	Lamb, CeeDee						UFA	
>	Mingo, Jonathan				UFA			
	Tolbert, Jalen			UFA				
	Turpin, KaVontae		RFA	UFA				
	Fant, Princeton			ERFA	RFA	UFA		
	Ferguson, Jake			UFA				
╽╙	Schoonmaker, Luke				UFA			
Ι'	Spann-Ford, Brevyn				RFA	UFA		
	Stephens, John (IR)*			RFA	UFA			
	Bass, T.J.			RFA	UFA			
	Beebe, Cooper					UFA		
	Bostick, Earl (IR)*			ERFA	RFA	UFA		
	Edoga, Chuma		UFA					
	Guyton, Tyler					OPTION	UFA	
_	Hoffman, Brock		ERFA	RFA	UFA			
0	Martin, Zack (IR)*		UFA					
	Richards, Asim (IR)*				UFA			
	Smith, Tyler			OPTION	UFA			
	Steele, Terence						UFA	
	Thomas, Nate (IR)*					UFA		
	Waletzko, Matt			UFA				

	DEFENSE	2024	2025	2026	2027	2028	2029	2030
	Golston, Chauncey		UFA					
	Joseph, Linval		UFA					
	Kneeland, Marshawn					UFA		
	Lawrence, DeMarcus (IR)*		UFA					
	Lawson, Carl		UFA					
ᆸ	Odighizuwa, Osa		UFA					
_	Parsons, Micah		OPTION	UFA				
	Smith, Mazi				OPTION	UFA		
	Watkins, Carlos		UFA					
	Wheat, Tyrus		ERFA	RFA	UFA			
	Williams, Sam (IR)*			UFA				
	Clark, Damone			UFA				
	Johnson, Buddy			UFA				
B	Kendricks, Eric		UFA					
	Liufau, Marist					UFA		
	Overshown, DeMarvion (IR)*				UFA			
	Vigil, Nick		UFA					
	Bell, Markquese (IR)*		RFA	UFA				
	Bland, DaRon			UFA				
	Butler, Josh (IR)*			ERFA	RFA	UFA		
	Carson, Caelen (IR)*					UFA		
	Diggs, Trevon						UFA	
m	Goodwin, C.J.		UFA					
DB	Hall, Kemon			UFA				
	Hooker, Malik				UFA			
	Lewis, Jourdan		UFA					
	Mukuamu, Israel		UFA					
	Oruwariye, Amani		UFA					
	Thomas, Juanyeh		ERFA	RFA	UFA			
	Wilson, Donovan			UFA				

		SPECIAL TEAMS	2024	2025	2026	2027	2028	2029	2030
ſ		Anger, Bryan		UFA					
ı	ST	Aubrey, Brandon			RFA	UFA			
ı	•,	Sieg. Trent		UFA					

Player is under contract for season
Player will be an exclusive rights free agent
Player will be an unrestricted free agent
Player will be a restricted free agent
Player has a club option available

## WHEN BUILT AND WHEN THEY GOT TO THE COWBOYS

1st Round (10) [16] Zack Martin (2014)\* [20] Brandin Cooks (2014-N0) [4] Ezekiel Elliott (2016) [15] Malik Hooker (2017-IND) [17] CeeDee Lamb (2020) [3] Trey Lance (2021-SF) [12] Micah Parsons (2021) [24] Tyler Smith (2022)

[24] Tyler Smith (2022) [26] Mazi Smith (2023) [29] Tyler Guyton (2024)

**2nd Round (10)** [46] Linval Joseph (2010-NYG)

[34] DeMarcus Lawrence (2014)\* [45] Eric Kendricks (2015-MIN) [41] Dalvin Cook (2017-MIN)^

[51] Trevon Diggs (2020) [42] Andrew Booth (2022-MIN)^ [56] Sam Williams (2022)\*

Jonathan Mingo (2023-CAR)

Luke Schoonmaker (2023) Marshawn Kneeland (2024)

3rd Round (11)

3rd Round (11)
[70] Bryan Anger (2012-JAX)
[87] Nick Vigil (2016-CIN)
[92] Jourdan Lewis (2017)
[92] Chuma Edoga (2019-NYJ)
[100] Will Grier (2019-CAR)^
[75] Osa Odighizuwa (2021)
[84] Chauncey Golston (2021)
[88] Jalen Tolbert (2022)
[90] DeMarvion Overshown (2023)\*
[73] Cooper Beebe (2024)

Cooper Beebe (2024) [87] Marist Liufau (2024)

4th Round (8)

135] Dak Prescott (2016)\* [116] Carl Lawson (2017-CIN) [142] Carlos Watkins (2017-HOU)

1142 Carlos watchis (2077-100) 1138 Josh Ball (2021) 140] Buddy Johnson (2021-PIT) 129] Jake Ferguson (2022) 118] Braeden Daniels (2023-WAS)

5th Round (6) Amani Oruwariye (2019-DET) [155] Matt Waletzko (2022) [167] DaRon Bland (2022)

[176] Damone Clark (2022) [176] Asim Richards (2023)\*

[174] Caelen Carson (2024)\*

6th Round (6)
[206] Kelvin Harmon (2019-WAS)^
[213] Donovan Wilson (2019)
[219] Seth Williams (2021-DEN)^
[227] Israel Mukuamu (2021)
[212] Deuce Vaughn (2023)
[216] Ryan Flournoy (2024)

7th Round (2) [244] Jalen Brooks (2023) [233] Nate Thomas (2024)\*

Undrafted (28)
C.J. Goodwin (2014-PIT)
Cooper Rush (2017)
Dee Delaney (2018)^
Dakoda Shepley (2018)^
Trent Sieg (2018)
Jalen Dalton (2019)^
Kemon Hall (2019)
Darius Harris (2019)^
Rico Dowdle (2020)
Terence Steele (2020) Terence Steele (2020) Markquese Bell (2022)\* Malik Davis (2022)^

Brock Hoffman (2022) Juanyeh Thomas (2022)

Juanyen Thomas (2022) KaVontae Turpin (2022) Luiji Vilain (2022)^ Brandon Aubrey (2023) T.J. Bass (2023) Earl Bostick (2023)\* Josh Butler (2023)\*

Josh Butler (2023)\*
Jalen Cropper (2023)^
Princeton Fant (2023)
Hunter Luepke (2023)
John Stephens (2023)\*
Tyrus Wheat (2023)
Denzel Daxon (2024)^
Brock Mogensen (2024)^
Brevyn Spann-Ford (2024)

Brevyn Spann-Ford (2024)

Key: \* Reserve/Injured, ^ Practice Squad

#### WHEN THEY GOT TO THE COWBOYS

**2014 (2)** Zack Martin, Round 1\* DeMarcus Lawrence, Round 2\*

2016 (2) Ezekiel Elliott, Round 1 Dak Prescott, Round 4\*

**2017 (1)** Jourdan Lewis, Round 3

2018 (1) C.J. Goodwin, Practice Squad (CIN)

2019 (1)

Donovan Wilson, Round 6

2020 (5) CeeDee Lamb, Round 1 Trevon Diggs, Round 2 Rico Dowdle, UDFA Cooper Rush, FA Terence Steele, UDFA

2021 (7)
Micah Parsons, Round 1
Chauncey Golston, Round 3
Osa Odighizuwa, Round 3
Josh Ball, Round 4<sup>h</sup>
Israel Mukuamu, Round 6
Bryan Anger, FA
Malik Hooker, FA

2022 (12)
Tyler Smith, Round 1
Sam Williams, Round 2\*
Jalen Tolbert, Round 3
Jake Ferguson, Round 4
DaRon Bland, Round 5
Damone Clark, Round 5
Matt Waletzko, Round 5
Markquese Bell, UDFA\*
Malik Davis, UDFA^
Brock Hoffman, FA
Juanyeh Thomas, UDFA
KaVontae Turpin, UDFA KaVontae Turpin, UDFA

**2023 (21)** Mazi Smith, Round 1 Mazi Shilli, Roulid 1
Luke Schoonmaker, Round 2
DeMarvion Overshown, Round 3\*
Asim Richards, Round 5\*
Deuce Vaughn, Round 6
Jalen Brooks, Round 7
Brandon Aubrey, FA
T.J. Bass, UDFA
Earl Bostick, UDFA\*
Josh Butler, FA\*
Brandin Cooks, Trades (HOU)
Jalen Cropper, UDFA^
Chuma Edoga, UFA (ATL)
Princeton Fant, UDFA
Buddy Johnson, FA
Trey Lance, Trades (SF)
Hunter Luepke, UDFA
Dakoda Shepley, FA^
Trent Sieg, FA
John Stephens, UDFA\*
Tyrus Wheat, UDFA Luke Schoonmaker, Round 2

Tyrus Wheat, UDFA

2024 (29)
Tyler Guyton, Round 1
Marshawn Kneeland, Round 2
Cooper Beebe, Round 3
Marist Liufau, Round 3
Caelen Carson, Round 5\*
Ryan Flournoy, Round 6\*
Nate Thomas, Round 7\*
Andrew Booth, Trades (MIN)\*
Dalvin Cook, FA\*
Jalen Dalton, FA\*
Braeden Daniels, FA\*
Denzel Daxon, UDFA\*
Dee Delaney, FA\*
Will Grier, FA\*
Kemon Hall, Waivers (SF)
Kelvin Harmon, FA\*
Darius Harris, FA\*
Linval Joseph, FA
Eric Kendricks, FA
Carl Lawson, FA
Jonathan Mingo, Trades (CAR)

Carl Lawson, FA
Jonathan Mingo, Trades (CAR)
Brock Mogensen, UDFA^
Amani Oruwariye, FA
Troy Pride Jr., FA^
Brevyn Spann-Ford, UDFA
Nick Vigil, FA
Luiji Vilain, FA^
Carlos Watkins, Practice Squad (WAS)
Seth Williams, FA^

### **2024 TRANSACTIONS BY DATE**

- Jan. 15...... Signed Earl Bostick, Josh Butler, Jalen Cropper, Princeton Fant, Buddy Johnson, Durrell Johnson, Racey McMath and Sheldrick Redwine as Reserve/Future.
- Jan. 16..... Signed Dakoda Shepley as Reserve/Future.
- Jan. 17...... Signed Martavis Bryant, Snoop Conner and Malik Davis as Reserve/Future.
- March 6..... Signed Carl Davis.
- March 14... Signed Jourdan Lewis and Trent Sieg.
- March 15... Signed C.J. Goodwin and Eric Kendricks.
- March 19... Signed Rico Dowdle.
- April 11..... Signed Chuma Edoga.
- April 16 ..... Signed Royce Freeman.
- April 29 ..... Signed Damien Wilson.
- April 30 ..... Signed Tyron Billy-Johnson.
- May 8...... Released Martavis Bryant.
- May 10......Signed Cooper Beebee, Caelen Carson, Corey Crooms, Denzel Daxon, Josh DeBerry, Ryan Flournoy, Tyler Guyton, Alec Holler, Cam Johnson, Emany Johnson, Jason Johnson, Marist Liufau, Brock Mogensen, Nathaniel Peat, Justin Rogers, Brevyn Spann-Ford, Nate Thomas, Byron Vaughns and Julius Wood.
- June 11 ..... Signed Marshawn Kneeland.
- June 18..... Signed Gareon Conley and Willie Harvey.
- July 25 ...... Placed Trevon Diggs on Active/PUP.
- July 27 ..... Signed Deontay Burnett and Kelvin Harmon and released Gareon Conley.
- July 28 ..... Acquired Kemon Hall off waivers from San Francisco.
- July 30 ..... Trevon Diggs passed his physical and was removed from Active/PUP.
- Aug. 1 ...... Signed Al-Quadin Muhammad and Shaka Toney and waived/injured Corey Crooms.
- Aug. 6 ...... Waived Byron Vaughns, placed CeeDee Lamb on Reserve/Did Not Report, placed Sam Williams on Reserve/Injured and signed Darius Harris, Albert Huggins and Nick Vigil.
- Aug. 9 ...... Traded Nahshon Wright to Minnesota for Andrew Booth.
- Aug. 14 ..... Waived/Injured Shaka Toney and signed Cohl Cabral.
- Aug. 15 ..... Released Carl Davis and acquired Jordan Phillips via trade from the N.Y. Giants.
- Aug. 18 ..... Placed Earl Bostick on Reserve/Injured and signed Carl Lawson.
- Aug. 20 ..... Released **Sheldrick Redwine**.
- Aug. 26 ..... Waived Deontay Burnett, Cohl Cabral, Josh DeBerry, Willie Harvey, Alec Holler, Cam Johnson, Jason Johnson, Nathaniel Peat and Eric Scott. Waived/Injured David Durden, Viliami Fehoko and Durrell Johnson. Released Tyron Billy-Johnson, Albert Huggins and Damien Wilson. Signed CeeDee Lamb to a four-year contract extension.
- Aug. 27 ..... Waived Josh Ball, Josh Butler, Snoop Conner, Jalen Cropper, Malik Davis, Denzel Daxon, Princeton Fant, Kemon Hall, Kelvin Harmon, Emany Johnson, Racey McMath, Brock Mogensen, Justin Rogers, Julius Wood. Released Royce Freeman, Darius Harris, Carl Lawson, Dakoda Shepley and Nick Vigil. Placed DaRon Bland on Reserve/Injured Designated for Return and Nate Thomas on Reserve/Injured. Signed Linval Joseph. Signed CeeDee Lamb to a four-year contract extension and placed him on Reserve/Exempt.
- Aug. 28 .....Signed Josh Ball, Josh Butler, Jalen Cropper, Malik Davis, Denzel Daxon, Princeton Fant, Kemon Hall, Darius Harris, Kelvin Harmon, Emany Johnson, Carl Lawson, Brock Mogensen, Dakoda Shepley and Nick Vigil to the practice squad. Released Al-Quadin Muhammad.
- Aug. 29 ..... Signed Dalvin Cook, Amani Oruwariye and Phil Hoskins to the practice squad and placed Chuma Edoga on Reserve/Injured.
- Sept. 7 ..... Activated CeeDee Lamb from Reserve/Exempt.
- Sept. 9 ..... Signed **Dak Prescott** to a four-year contract extension.
- Sept. 18 .... Placed Jordan Phillips on Reserve/Injured and signed Carlos Watkins.
- Oct. 1 ....... Placed **DeMarcus Lawrence** on Reserve/Injured and signed **KJ Henry**.
- Oct. 5 ....... Placed Brandin Cooks on Reserve/Injured and signed Nick Vigil to the active roster.
- Oct. 9 .......Placed Marshawn Kneeland on Reserve/Injured, signed Carl Lawson to the active roster and signed Luiji Vilain and Seth Williams to the practice squad. Placed DaRon Bland on Reserve/Designated to Return.
- Oct. 15 ..... Released Phil Hoskins.
- Oct. 16 ..... Signed Jalen Dalton to practice squad.
- Oct. 27 ...... Placed John Stephens on Reserve/Injured and signed Amani Oruwariye to the active roster.
- Oct. 30 ..... Placed Amani Oruwariye on Reserve/Injured and activated DaRon Bland from Reserve/Designated for Return.
- Nov. 5...... Acquired Jonathan Mingo in a trade with Carolina and released Andrew Booth and Jordan Phillips.
- Nov. 7...... Signed **Andrew Booth** to the practice squad.
- Nov. 12..... Signed **Will Grier** to the practice squad and released **Emany Johnson**.
- Nov. 18...... Placed Dak Prescott on Reserve/Injured and signed Josh Butler to the active roster from the practice squad.
- Nov. 23......Placed Markquese Bell on Reserve/Injured, waived KJ Henry and activated Chuma Edoga and Marshawn Kneeland from Reserve/Designated To Return.
- Nov. 27...... Placed Caelen Carson and Asim Richards on Reserve/Injured, activated Brandin Cooks from Reserve/Designated To Return and signed Princeton Fant to the active roster from the practice squad.
- Dec. 4 ...... Signed Dee Delaney and Troy Pride to the practice squad and placed Amani Oruwariye on Reserve/Designated To Return.
- Dec. 9 .......Placed **Josh Butler** and **Zack Martin** on Reserve/Injured, activated **Amani Oruwariye** from Reserve/Designated To Return and signed **Kemon Hall** to the active roster from the practice squad.
- Dec. 11..... Signed Braeden Daniels to the practice squad.
- Dec. 14 ..... Placed **DeMarvion Overshown** on Reserve/Injured.

## **2024 TRANSACTIONS BY PLAYER**

BALL, Josh - T	DELANEY, Dee- DB	JOSEPH, Linval - NT
8/27Waived	12/4Signed to practice squad  DIGGS, Trevon - CB	8/27Signed KENDRICKS, Eric- LB
8/28Signed to practice squad  BEEBE, Cooper - G/C	7/25Placed on Active/PUP	3/15 Signed
5/10Signed	7/30Passed physical	KNEELAND, Marshawn - DE
BELL, Markquese - S	DOWDLE, Rico - RB	6/11 Signed
11/23Placed on Reserve/Injured	3/19Signed	10/9Placed on Reserve/Injured
BILLY-JOHNSON, Tyron - WR 4/30Signed	DURDEN, David - WR 8/26Waived/Injured	11/23Activated from Reserve/DTR LAMB, CeeDee - WR
8/26Released	EDOGA, Chuma - T	8/6Placed on Reserve/DNR
BLAND, DaRon - CB	4/11Signed	8/27Placed on Reserve/Exempt
8/27Placed on Reserve/Injured	8/29Placed on Reserve/Injured	9/7Activated
10/9Placed on Reserve/DTR	11/23Activated from Reserve/DTR	8/26 Signed a four-year extension
10/30Activated from Reserve/DTR BOOTH, Andrew - CB	FANT, Princeton- TE 1/15Signed as a Reserve/Future	LAWRENCE, DeMarcus - DE 10/1Placed on Reserve/Injured
8/9Acquired via trade from Minnesota	8/27Waived	LAWSON, Carl - DE
11/5Released	8/28Signed to practice squad	8/18Signed
11/7Signed to practice squad	11/27 Signed to active roster	8/27Released
BOSTICK, Earl - T	FEHOKO, Viliami - DE	8/28Signed to practice squad
1/15Signed as a Reserve/Future 8/18Placed on Reserve/Injured	8/26Waived/Injured FLOURNOY, Ryan -WR	10/9Signed to active roster <b>LEWIS, Jourdan - CB</b>
BRYANT, Martavis - WR	5/10Signed	3/14 Signed
1/17Signed as a Reserve/Future	FREEMAN, Royce - RB	LIUFAU, Marist - LB
5/8Released	4/16Signed	5/10Signed
BURNETT, Deontay - WR	8/27Released	MARTIN, Zack - G
7/27Signed 8/26Waived	GOODWIN, C.J CB 3/15Signed	12/9Placed on Reserve/Injured McMATH, Racey - WR
BUTLER, Josh - CB	GRIER, Will - QB	1/15Signed as a Reserve/Future
1/15Signed as a Reserve/Future	11/12Signed to practice squad	8/27Waived
8/27Waived	GUYTON, Tyler - T	MINGO, Jonathan - WR
8/28Signed to practice squad	5/10Signed	11/5Acquired via trade with Carolina
11/18Signed to active roster 12/9Placed on Reserve/Injured	HALL, Kemon - CB 7/28Acquired off waivers	MOGENSEN, Brock - LB 5/10Signed
CABRAL, Cohl - C	8/27Waived	8/27Waived
8/14Śigned	8/28Signed to practice squad	8/28Signed to practice squad
8/26Waived	12/9 Signed to active roster	MUHAMMAD, Al-Quadin - DE
CARSON, Caelen - CB	HARRIS, Darius - LB 8/6Signed	8/1Signed 8/28Released
5/10Signed 11/27Placed on Reserve/Injured	8/27Released	ORUWARIYE, Amani - CB
CONNER, Snoop - RB	8/28Signed to practice squad	8/29Signed to practice squad
1/17Signed as a Reserve/Future	HARMON, Kelvin - WR	10/27Signed to active roster
8/27Waived	7/27Signed	10/30Placed on Reserve/Injured
CONLEY, Gareon - CB 6/18Signed	8/27Waived 8/28Signed to practice squad	12/4 Placed on Reserve/DTR 12/9 Activated from Reserve/DTR
7/27Released	HARVEY, Willie - LB	OVERSHOWN, DeMarvion - LB
COOK, Dalvin - RB	6/18Signed	12/14Placed on Reserve/Injured
8/29 Signed top practice squad	8/26Waived	PEAT, Nathaniel - RB
COOKS, Brandin - WR	HENRY, KJ - DE	5/10Signed
10/5Placed on Reserve/Injured 11/27Activated from Reserve/DTR	10/1Signed 11/23Waived	8/26Waived PHILLIPS, Jordan - DT
CROOMS, Corey - WR	HOLLER, Alec - TE	8/15Acquired via trade from the N.Y. Giants
5/10Śigned	5/10Signed	9/18 Placed on Reserve/Injured
8/1Waived/injured	8/26Waived	10/23 Placed on Reserve/DTR
CROPPER, Jalen - WR 1/15Signed as a Reserve/Future	HOSKINS, Phil - DT 8/29Signed to practice squad	11/5Released PRESCOTT, Dak - QB
8/27Waived	10/15Released	9/9Signed a four-year extension
8/28Signed to practice squad	HUGGINS, Albert - DT	11/18Placed on Reserve/Injured
DALTON, Jalen - DT	8/6Signed	PRIDE, Troy- CB
10/16Signed to practice squad	8/26Released	12/4Signed to practice squad
DANIELS, Braeden - G 12/11Signed to practice squad	JOHNSON, Buddy - LB 1/15Signed as a Reserve/Future	REDWINE, Sheldrick - S 1/15Signed as a Reserve/Future
DAVIS, Carl - DT	JOHNSON, Cam - WR	8/20Released
3/6Signed	5/10 Signed	RICHARDS, Asim - T
8/15Released	8/26Waived	11/27Placed on Reserve/Injured
DAVIS, Malik - RB 1/17Signed as a Reserve/Future	JOHNSON, Durrell - DE	ROGERS, Justin - DT
8/27Waived	1/15Signed as a Reserve/Future 8/26Waived/Injured	5/10Signed 8/27Waived
8/28Signed to practice squad	JOHNSON, Emany - S	SCOTT, Eric - CB
DAXON, Denzel - DT	5/10Signed	8/26Waived
5/10Signed	8/27Waived	SHEPLEY, Dakoda - G
8/27Waived 8/28Signed to practice squad	8/28Signed to practice squad	1/16Signed as a Reserve/Future 8/27Released
DEBERRY, Josh- CB	JOHNSON, Jason - LB	8/28Signed to practice squad
5/10 Signed	5/10 Signed	SIEG, Trent - LS
8/26Waived	8/26Waived	3/14Signed

## 2024 TRANSACTIONS BY PLAYER, cont.

SPANN-FORD, Brevyn - TE
5/10......Signed
STEPHENS, John - TE
10/27.....Placed on Reserve/Injured
THOMAS, Nate - T
5/10......Signed
8/27......Placed on Reserve/Injured
TONEY, Shaka - DE
8/1......Signed
8/14.....Waived/Injured
VAUGHNS, Byron - LB
5/10......Signed
8/6......Waived

VIGIL, Nick - LB

8/6......Signed

8/27....Released

8/28....Signed to practice squad

10/5....Signed to active roster

VILAIN, Luiji - DE

10/9....Signed to practice squad

WATKINS, Carlos - DT

9/18....Signed

WILLIAMS, Sam - DE

8/6....Placed on Reserve/Injured

WILLIAMS, Seth - WR

10/9....Signed to practice squad

WILSON, Damien - LB
4/29.....Signed
8/26....Released
WOOD, Julius - S
5/10....Signed
8/27....Waived
WRIGHT, Nahshon - CB
8/9.....Traded to Minnesota



## **2024 DALLAS COWBOYS STATISTICS**

WON 6, LOST 8				
9/8	W	33-17	at Cleveland	67,431
9/15	L	19-44	New Orleans	93,691
9/22	L	25-28	Baltimore	93,566
9/26	W	20-15	at N.Y. Giants	80,425
10/6	W	20-17	at Pittsburgh	67,380
10/13	L	9-47	Detroit	93,644
10/27	L	24-30	at San Francisco	71,521
11/3	L	21-27	at Atlanta	72,665
11/10	L	6-34	Philadelphia	93,644
11/18	L	10-34	Houston	93,465
11/24	W	34-26	at Washington	64,955
11/28	W	27-20	N.Y. Giants	92,196
12/9	L	20-27	Cincinnati	92,587
12/15	W	30-14	at Carolina	70,570

2024 TEAM STATISTICS	DAL	OPP.
FIRST DOWNS	273	279
Rushina	79	113
Passing	161	144
Penalty	33	22
Third Down-Made/Att	66/182	57/167
Third Down Efficiency	36.3%	34.1%
Fourth Down-Made/Att	9/26	15/22
Fourth Down Efficiency	34.6%	68.2%
TOTAL NET YARDS	4,604	4,984
Avg. Per Game	328.9	356.0
Total Plays	913	860
Avg. Per Play	5.0	5.8
NET YARDS RUSHING	1,397	1,905
Avg. Per Game	99.8	136.1
Total Rushes	340	399
Ava. Per Rush	4.1	4.8
NET YARDS PASSING	3,207	3,079
Avg. Per Game	229.1	219.9
Sacked/Yards Lost	34/201	42/267
Gross Yards	3,408	3,346
Attempts/Completions	539/336	419/284
Pct. of Completion	62.3%	67.8%
Had Intercepted	12	12
PUNTS/AVERAGE	49/48.2	53/46.5
Net Punting Average	41.4	41.5
PUNT RETURN/AVG.	16/10.4	24/11.3
KICKOFF RETURN/AVG.	31/32.7	35/26.5
INTERCEPTION RETURN/AVG.	12/8.1	12/9.9
PENALTIES/YARDS	104/755	117/892
FUMBLES/BALL LOST	27/12	17/7
TOUCHDOWNS	29	44
Rushina	4	22
Passing	21	21
Returns	4	1
EXTRA POINTS/ATTEMPTS	26/26	39/42
TWO POINT CONVERSION/ATT.	1/3	1/2
FIELD GOALS/ATTEMPTS	32/38	25/27
AVG. TIME OF POSSESSION	29:01	30:59

SCORE BY PERIODS		Q1	1 Q2		Q3	Q4		OT	
TEAM OPPONENTS		42 92		98 94		64 94 91 103		0 0	
SCORING	TD	RU	PA	RT	PAT	FG	2PT	S	PTS
B. Aubrey	0	0	0	0	26/26	32/38	0	0	122
C. Lamb	6	0	6	0	0/0	0/0	1	0	38
J. Tolbert	5	0	5	0	0/0	0/0	0	0	30
R. Dowdle	4	1	3	0	0/0	0/0	0	0	24
K. Turpin	4	0	2	2	0/0	0/0	0	0	24
B. Cooks	3	0	3	0	0/0	0/0	0	0	18
E. Elliott	2	2	0	0	0/0	0/0	0	0	12
J. Brooks	1	0	1	0	0/0	0/0	0	0	6
D. Overshown	1	0	0	1	0/0	0/0	0	0	6
D. Prescott	1	1	0	0	0/0	0/0	0	0	6
L. Schoonmaker	1	0	1	0	0/0	0/0	0	0	6
J. Thomas	1	0	0	1	0/0	0/0	0	0	6
TEAM	29	4	21	4	26/26	32/38	1	0	298
OPPONENTS	44	22	21	1	39/42	25/27	1	0	380

2-Pt Conv: C. Lamb 1, TM 1-3, OPP 1-2

**SACKS:** M. Parsons 8.5, C. Lawson 5.0, D. Overshown 5.0, O. Odighizuwa 4.0, E. Kendricks 3.0, C. Golston 3.0, D. Lawrence 3.0, D. Wilson 2.5, M. Liufau 1.5, J. Butler 1.0, K. Henry 1.0, L. Joseph 1.0, J. Lewis 1.0, M. Smith 0.5, D. Clark 0.5, T. Wheat 0.5, **TM** 41.0, **OPP** 33.0

**FUM/LOST:** C. Rush 9/3, D. Prescott 4/1, J. Ferguson 3/1, K. Turpin 3/1, R. Dowdle 2/1, R. Flournoy 1/1, E. Elliott 1/1, C. Lamb 1/1, T. Guyton 1/1, A. Oruwariye 1/1, C. Beebe 1/0, **TM** 27/12, **OPP** 17/7

RUSHING	NO.	YDS	AVG	LONG	TD
R. Dowdle	177	880	5.0	27	1
E. Elliott	70	223	3.2	11	2
C. Lamb	14	70	5.0	18	0
K. Turpin	10	58	5.8	16	0
D. Prescott	13	54	4.2	22	1
D. Vaughn	11	33	3.0	7	0
H. Luepke	9	23	2.6	6	0
D. Cook	8	20	2.5	4	0
C. Rush	22	20	0.9	9	0
T. Lance	4	14	3.5	11	0
B. Cooks	2	2	1.0	5	0
TEAM	340	1,397	4.1	27	4
OPPONENTS	399	1.905	4.8	45t	22

RECEIVING	NO.	YDS	AVG	LONG	TD
C. Lamb	94	1,089	11.6	65t	6
J. Ferguson	48	424	8.8	27	0
J. Tolbert	40	462	11.6	48	5
K. Turpin	26	344	13.2	64t	2
R. Dowdle	33	205	6.2	22t	3
B. Cooks	16	144	9.0	21t	3
L. Schoonmaker	24	222	9.3	24	1
J. Brooks	11	165	15.0	41	1
E. Elliott	12	69	5.8	15	0
B. Spann-Ford	9	88	9.8	18	0
H. Luepke	11	110	10.0	24	0
J. Mingo	2	10	5.0	8	0
R. Flournoy	4	44	11.0	15	0
D. Vaughn	3	18	6.0	8	0
D. Cook	1	10	10.0	10	0
J. Thomas	1	4	4.0	4	0
T. Smith	1	0	0.0	0	0
C. Goodwin	0	0	0.0	0	0
TEAM	336	3,408	10.1	65t	21
OPPONENTS	284	3,348	11.8	86t	21

INTERCEPTIONS	N	10.	YDS		AVG	LONG		TD
M. Hooker		2	20		10.0	21		0
I. Mukuamu		2	20	10.0		15		0
E. Kendricks		2	15		7.5	8		0
T. Diggs		2	1		0.5	1		0
D. Overshown		1		23.0		23t		1
C. Golston		1	18		18.0			0
A. Oruwariye		1	0	0.0	0.0	0	0	0
D. Wilson		1	0	0.0		0		0
TEAM		12	97		8.1	23t		1
OPPONENTS		12	119		9.9	47		0
PUNTING	NO.	YDS	AVG	NET	ТВ	IN	LG	В

								_
B. Anger	49	2,363	48.2	41.4	3	19	62	0
TEAM	49	2,363	48.2	41.4	3	19	62	0
OPPONENTS	53	2,464	46.5	41.5	5	21	62	0
PUNT RETURNS	RE	т	FC YDS		AVG	LONG		TD
K. Turpin	1	15		166	11.1		60t	
A. Oruwariye		1		0	0.0	0		0

A. Oluwaliye	I I	U	U	0.0	0 0
TEAM	16	15	166	10.4 6	0t 1
OPPONENTS	24	16	272	11.3 3	1 0
KICKOFF RETURNS	NO.	YDS	AVG	LONG	TD
K. Turpin	24	826	34.4	99t	1
J. Thomas	7	187	26.7	43t	1
TEAM	31	1,013	32.7	99t	2
OPPONENTS	35	929	26.5	38	0
FIFI D COAL C	1 10	20.20	20.20	40.40	F0.

UPPUNENTS	35	929	26.5	38	U
FIELD GOALS	1-19	20-29	30-39	40-49	50+
B. Aubrey	0/0	3/3	6/8	12/14	11/13
TEAM	0/0	3/3	6/8	12/14	11/13
OPPONENTS	0/0	4/4	7/7	10/11	4/5

**B.** Aubrey: (57, 40, 50, 46) (52, 38, 48, 40) (65, 51) (60, 40, 51WR) (55, 33, 38B) (34, 47, 50) (29) (34, 57) (46, 23) (53, 40RU) (35B, 42RU, 46, 48) (23, 33) (35, 47) (52, 70SH, 45, 41)

**OPP:** (51) (26) (46WL) (52, 41, 38, 22, 42) (41) (40, 48, 33, 33) (50, 44, 41) () (39, 38) (33, 29) (41, 51SH, 51) (46, 47) (37, 29) ()

PASSING	ATT	СМР	YDS	CMP%	YDS/ATT	TD	TD%	INT	INT%	LONG	SACK/LOST	RATING
1 Accinto		J		OIIII 70	IDOJATI				1111.70		ORON, EGG 1	INATINO
D. Prescott	286	185	1,978	64.7	6.9	11	3.8	8	2.8	65t	21/112	86.0
C. Rush	245	146	1,405	59.6	5.7	10	4.1	3	1.2	64t	11/82	84.1
T. Lance	6	4	21	66.7	3.5	0	0.0	1	16.7	10	2/7	32.6
B. Anger	2	1	4	50.0	2.0	0	0.0	0	0.0	4	0/0	56.3
TEAM	539	336	3,408	62.3	6.3	21	3.9	12	2.2	65t	34.0/201	84.1
OPPONENTS	419	284	3,346	67.8	8.0	21	5.0	12	2.9	86t	42.0/267	96.6

## 2024 DALLAS COWBOYS DEFENSIVE STATISTICS

RNK	PLAYER	TKL	AST	TOTAL	SACKS/YDS	TFL/YDS	QBPR	FR	FF	INT/YDS	PD
1.	Kendricks, Eric	62	67	129	3.0/-8	2/-5	5	1	3	2/15	3
2.	Overshown, DeMarvion	55	40	95	5.0/-32	3/-8	16	1	1	1/23	4
3.	Wilson, Donovan	37	47	84	2.5/-22	2/-2	9	1	2	1/0	4
4.	Hooker, Malik	38	28	66		1/-1	1			2/20	4
5.	Lewis, Jourdan	32	26	58	1.0/-10	2/-3	1	1	1		5
6.	Diggs, Trevon	36	8	44			1			2/1	11
7.	Golston, Chauncey	19	25	44	3.0/-11	1/-4	30	1		1/18	3
8.	Odighizuwa, Osa	20	19	39	4.0/-21	2/-4	45		1		1
9.	Smith, Mazi	18	18	36	0.5/-4	3/-5	3				
10.	Parsons, Micah	14	16	30	8.5/-57	1/-4	58		1		1
11.	Liufau, Marist	16	12	28	1.5/-9	2/-6	6	1	1		2
12.	Carson, Caelen	24	3	27							4
13.	Clark, Damone	13	11	24	0.5/-4	1/-3					1
14.	Oruwariye, Amani	19	4	23		1/-1				1/0	3
15.	Bland, DaRon	11	12	23							3
16.	Butler, Josh	16	4	20	1.0/0						5
17.	Joseph, Linval	5	11	16	1.0/-14		3		1		
18.	Mukuamu, Israel	8	6	14			2			2/20	2
19.	Kneeland, Marshawn	7	7	14		1/-5	7	1			1
20.	Wheat, Tyrus	6	7	13	0.5/0	1/-1	7				
21.	Lawrence, DeMarcus	4	9	13	3.0/-20	1/-2	8		1		
22.	Watkins, Carlos	3	9	12			2				
23.	Booth, Andrew	7	2	9							
24.	Thomas, Juanyeh	4	2	6					1		1
25.	Lawson, Carl	3	3	6	5.0/-39		22		1		
26.	Vigil, Nick	2	3	5							
27.	Bell, Markquese	3	1	4							
28.	Henry, KJ	0	2	2	1.0/-9						
29.	Phillips, Jordan	0	1	1			2				

Ast=Assist, TFL=Tackle for a Loss, QBPR=Pressures, Int=Interception, FR=Fumble Recovery, FF=Forced Fumble, PD=Pass Defense

2024 COWBOYS SPECIAL TEAMS										
RNK	PLAYER	S	A	TOT	FF	FR	BL			
1.	Luepke, Hunter	3	9	12						
2.	Goodwin, C.J.	7	1	8	1					
3.	Thomas, Juanyeh	5	2	7	1					
4.	Johnson, Buddy	2	5	7						
5.	Hall, Kemon	5	1	6						
6.	Vigil, Nick	2	4	6						
7.	Brooks, Jalen	3	1	4						
	Clark, Damone	3	1	4						
9.	Liufau, Marist	2	2	4						
	Overshown, DeMarvion	2	2	4						
11.	Sieg, Trent	2	1	3						
12.	Schoonmaker, Luke	1	2	3						
13.	Bell, Markquese	2	0	2						
	Flournoy, Ryan	2	0	2						
	Mukuamu, Israel	2	0	2						
16.	Spann-Ford, Brevyn	1	1	2						
17.	Anger, Bryan	1	0	1						
	Hoffman, Brock	1	0	1						
	Kneeland, Marshawn	1	0	1						
	Richards, Asim	1	0	1						
21.	Fant, Princeton	0	1	1						
	Wheat, Tyrus	0	1	1						
23.	Golston, Chauncey	0	0	0			1			

	DEFENSIVE STATS BY RANK									
PRESSURES	SACKS	TACKLES FOR LO	ss	INTERCEPTIONS						
PLAYER	NO PLAYER	NO PLAYER	NO PLAY	'ER NO						
1. M. Parsons	58 1. M. Parsons	8.5 1. D. Overshown	3 1. T. Di	ggs 2						
2. O. Odighizuwa	45 2. C. Lawson	5.0 M. Smith	3 M. H	looker 2						
B. C. Golston	30 D. Overshown	5.0 3. E. Kendricks	2 E. Ke	endricks 2						
1. C. Lawson	22 4. O. Odighizuwa	4.0 J. Lewis	2 I. Mu	ıkuamu 2						
5. D. Overshown	16 5. C. Golston	3.0 M. Liufau	2 5. C. G	olston 1						

FORCED FUMBLES		FUMBLE RECOVERIES		PASSES DEFI	ENSED	
PLAYER	NO	PLAYER	NO	PLAYER	NO	
1. E. Kendricks	3	1. C. Golston	1	1. T. Diggs	11	
2. D. Wilson	2	E. Kendricks	1	2. J. Butler	5	
3. L. Joseph	1	M. Kneeland	1	J. Lewis	5	
D. Lawrence	1	J. Lewis	1	4. C. Carson	4	
C. Lawson	1	M. Liufau	1	M. Hooker	4	

## 2024 TEAM STATS

																			cov	VBOYS																			
		F	IRST	DOW	'NS		TOTAL O	FF.	R	USHING	3		PAS	SSING			INT	BY D	٩L.	PUNTS	PUN	NT RET	URNS	KC	RETUR	NS	PEN.		FUM.	SCORING									
		Т	R	Pa	Pe	YDS	PLYS	AVG	YDS	ATT	AVG	YDS	SK/YD	ATT	COM	-1	NO	YDS	TD	NO-AVG	NO	YDS I	FC TD	NO	YDS	TD	NO-YE	S	NO/LT	TD	TDr '	TDp T	Drt	PAT	2-PT	FG	T.O.P.		
9/8	@ Cleveland	15	7	8	0	265	60	4.4	102	25	4.1	163	3 / 16	32	19	0	2	9	0	6 - 49.0	5	96	0 1	1	34	0	11 -	85	1/0	3	1	1	1	3/3	0/0	4/4	29:06		
9/15	NEW ORLEANS	20	5	13	2	353	66	5.3	68	21	3.2	285	3 / 14	42	28	2	1	0	0	1 - 53.0	0	0	0 0	5	121	0	4 -	26	1/0	1	0	1	0	1/1	0/0	4/4	29:29		
9/22	BALTIMORE	26	2	18	6	412	70	5.9	51	16	3.2	361	3 / 18	51	28	0	0	0	0	4 - 52.3	0	0	2 0	2	58	0	6 -	44	2/1	3	1	2	0	1/1	0/2	2/2	25:15		
9/26	@ N.Y. Giants	14	5	9	0	293	51	5.7	80	23	3.5	213	1 / 8	27	22	0	1	0	0	3 - 55.0	0	0	1 0	0	0	0	11 -	89	1/0	2	0	2	0	2/2	0/0	2/3	24:23		
10/6	@ Pittsburgh	25	9	14	2	445	75	5.9	109	31	3.5	336	2 / 16	42	29	2	0	0	0	1 - 45.0	0	0	2 0	1	38	0	11 -	87	2/1	2	0	2	0	2/2	0/0	2/3	32:29		
10/13	DETROIT	16	2	10	4	251	65	3.9	53	17	3.1	198	4 / 26	44	25	3	0	0	0	2 - 46.5	0	0	0 0	4	194	0	4 -	30	2/2	0	0	0	0	0/0	0/0	3/3	25:17		
10/27	@ San Francisco	18	3	13	2	292	59	4.9	56	19	2.9	236	2 / 7	38	25	2	0	0	0	4 - 48.5	1	13	1 0	5	115	0	6 -	30	2/0	3	1	2	0	3/3	0/0	1/1	26:48		
11/3	@ Atlanta	23	9	13	1	378	74	5.1	137	21	6.5	241	3 / 7	50	31	0	0	0	0	3 - 46.3	3	37	1 0	1	28	0	9 -	55	1/0	2	0	2	0	1/1	1/1	2/2	30:40		
11/10	PHILADELPHIA	11	5	4	2	146	56	2.6	97	24	4.0	49	3 / 17	29	17	1	1	0	0	6 - 50.7	0	0	1 0	2	83	0	5 -	40	4/4	0	0	0	0	0/0	0/0	2/2	25:59		
11/18	HOUSTON	24	3	17	4	388	79	4.9	64	18	3.6	358	5 / 34	56	33	1	1	21	0	2 - 41.0	0	0	2 0	2	56	0	9 -	66	3/1	1	0	1	0	1/1	0/0	1/2	29:23		
11/24	@ Washington	19	3	12	4	332	61	5.4	91	28	3.3	241	1 / 6	32	24	0	2	23	0	6 - 39.7	1	-2	3 0	5	222	2	4 -	20	3/1	4	0	2	2	4/4	0/0	2/4	35:12		
11/28	N.Y. GIANTS	21	7	10	4	317	68	4.7	122	32	3.8	195	0 / 0	36	21	0	1	23	1	5 - 47.2	2	-3	2 0	0	0	0	6 -	48	2/0	3	1	1	1	3/3	0/0	2/2	31:36		
12/9	CINCINNATI	17	7	9	1	322	59	5.5	156	25	6.2	166	3 / 17	31	16	1	1	-1	0	4 - 49.5	2	20	0 0	0	0	0	4 -	36	1/1	2	0	2	0	2/2	0/0	2/2	26:49		
12/15	@ Carolina	24	12	11	1	410	70	5.9	211	40	5.3	199	1 / 15	29	18	0	2	22	0	2 - 56.5	2	5	0 0	3	64	0	14 -	99	2/1	3	0	3	0	3/3	0/0	3/4	33:46		
12/22	TAMPA BAY																																						
12/29	@ Philadelphia																																						
TBD	WASHINGTON																																						
	2024 Totals	273	79	161	33	4604	913	5.0	1397	340	41	3241	34 / 201	539	336	12	12	97	1	49 - 482	16	166	15 1	31	1013	2	104 - 7	55	27/12	29	4	21	4 :	26/26	1/3	32/38	29:01		

3rd DOWN EFFICIENCY

9/8 at Cleveland	4/14	28.6%
9/15 NEW ORLEANS	6/13	46.2%
9/22 BALTIMORE	7/13	53.8%
9/26 @ N.Y. Giants	3/10	30/0%
10/6 @ Pittsburgh	9/15	60.0%

10/13 DETROIT	3/13 23.1%
10/27 @ San Francisco	4/12 33.3%
11/3 @ Atlanta	3/13 23.1%
11/10 PHILADELPHIA	3/14 21.4%

11/18 HOUSTON	5/15 33.3%
11/24 @ Washington	2/11 18.2%
11/28 N.Y. GIANTS	7/15 46.7%
12/9 CINCINNATI	4/12 33.3%

12/15 @ Carolina	6/12	50.0%
12/22 TAMPA BAY		
12/29 @ Philadelphia		
TBD WASHINGTON		

**SEASON TOTAL** 66 / 182 36.3%

PPONENTS	OPPON				
		PASSING	RUSHING	TOTAL OFF.	FIRST DOWNS
_	-	FA33ING	RUSHING		FIRST DOWNS

FIR			FIRST DOWNS			TOTAL OFF.			R	USHING	3	PASSING						INT BY OPP			PUNTS PUNT RETURNS			KO RETURNS		RNS	-		FUM.				SCO	RING				
		Т	R	Pa	Pe	YDS	S PL	YS	AVG	YDS	ATT	AVG	YDS	SK/YD	ATT	COM	- 1	NO	YDS	TD	NO-AVG	NO	YDS	FC TD	NO	YDS	TD	NO-YE	os	NO/LT	TD	TDr	TDp	TDrt	PAT	2-PT	FG	T.O.P.
9/8	@ Cleveland	15	5	8	2	230	) 7	70	3.3	93	19	4.9	137	6 / 32	45	24	2	0	0	0	7 - 51.0	5	72	0 0	4	97	0	11 -	64	1/0	2	1	1	0	2/2	0/0	1/1	30:54
9/15	NEW ORLEANS	24	15	8	1	432	! - {	56	7.7	190	39	4.9	242	1 / 1	16	11	1	2	47	0	1 - 49	0	0	1 0	0	0	0	5 -	40	0/0	6	4	2	0	5/6	0/0	1/1	30:31
9/22	BALTIMORE	24	16	8	0	456	, 6	60	7.6	274	45	6.1	182	0 / 0	15	12	0	0	0	0	4 - 42.8	2	29	2 0	2	51	0	13 - 1	105	0/0	4	3	1	0	4/4	0/0	0/1	34:45
9/26	@ N.Y. Giants	16	4	12	0	303	. 6	65	4.7	26	24	1.1	277	1 / 4	40	29	1	0	0	0	1 - 44.0	1	22	1 0	4	87	0	4 -	35	1/0	0	0	0	0	0/0	0/0	5/5	35:37
10/6	@ Pittsburgh	17	6	7	4	226	; ;	57	4.0	92	26	3.5	134	3 / 16	28	16	0	2	18	0	5 - 44.4	0	0	1 0	4	101	0	8 -	50	2/1	2	0	2	0	2/2	0/0	1/1	27:31
10/13	DETROIT	27	12	14	1	492	! 6	66	7.5	184	36	5.1	308	3 / 26	27	19	0	3	47	0	0.0 - 0	1	6	0 0	3	47	0	8 -	63	1/0	5	2	3	0	5/5	0/0	4/4	34:43
10/27	@ San Francisco	19	10	9	0	469	) 6	64	7.3	223	36	6.2	246	2 / 14	26	18	0	2	0	0	4 - 43.0	2	22	2 0	2	59	0	9 -	73	1/0	3	2	1	0	3/3	0/0	3/3	33:12
11/3	@ Atlanta	17	5	12	0	310	) {	56	5.5	100	30	3.3	210	2 / 12	24	19	0	0	0	0	5 - 49.0	1	5	1 0	4	95	0	4 -	26	3/1	4	1	3	0	3/4	0/0	0/0	29:20
11/10	PHILADELPHIA	24	11	9	4	348	. 6	35	5.4	187	38	4.9	161	5 / 46	22	15	1	1	0	0	4 - 52.0	3	43	2 0	3	87	0	7 -	49	1/1	4	2	2	0	4/4	0/0	2/2	34:01
11/18	HOUSTON	21	6	13	2	391	6	60	6.5	141	25	5.6	250	1 / 7	34	23	1	1	7	0	4 - 52.5	0	0	2 0	2	26	0	9 -	69	0/0	4	3	0	1	4/4	0/0	2/2	30:37
11/24	@ Washington	19	8	11	0	411	6	67	6.1	145	25	5.8	266	4 / 8	38	25	2	0	0	0	6 - 41.2	1	19	3 0	3	101	0	8 -	78	2/1	3	1	2	0	0/2	1/1	2/3	24:48
11/28	N.Y. GIANTS	17	7	8	2	247		59	4.2	116	21	5.5	131	6 / 47	32	21	1	0	0	0	5 - 45.6	2	29	1 0	1	36	0	13 -	98	2/1	2	2	0	0	2/2	0/0	2/2	28:24
12/9	CINCINNATI	23	4	18	1	433	. 6	35	6.7	74	19	3.9	359	2 / 10	44	33	1	1	0	0	3 - 40.3	4	25	0 0	2	67	0	10 -	77	1/0	3	0	3	0	3/3	0/0	2/2	33:11
12/15	@ Carolina	16	4	7	5	235		50	4.7	60	16	3.8	175	6 / 44	28	19	2	0	0	0	4 - 47.5	2	0	0 0	3	88	0	8 -	65	2/2	2	1	1	0	2/2	0/0	2/2	26:14
12/22	TAMPA BAY																																					
12/29	@ Philadelphia																																					
TBD	WASHINGTON																																					
	2024 Totals	279	113	144	22	498	3 8	60	5.8	1905	399	4.8	3078	42 / 267	419	284	12	12	119	0	53 - 46.5	24	272	16 0	37	942	0	117 - 8	392	17/7	44	22	21	1	40/44	1/1	27/30	30:59

3rd DOWN EFFICIENCY

9/8 at Cleveland	4/14	28.6%
9/15 NEW ORLEANS	5/8	62.5%
9/22 BALTIMORE	4/9	44.4%
9/26 @ N.Y. Giants	5/16	31.3%
10/6 @ Pittsburgh	3/12	25.0%

10/13 DETROIT	4/10 40.0%
10/27 @ San Francisco	8/16 50.0%
11/3 @ Atlanta	4/13 30.8%
11/10 PHILADELPHIA	4/11 36.4%

11/18 HOUSTON	4/12 33.3%
11/24 @ Washington	4/12 33.3%
11/28 N.Y. GIANTS	3/12 25.0%
12/9 CINCINNATI	4/10 40.0%

12/15 @ Carolina	3/11	27.3%
12/22 TAMPA BAY		
12/29 @ Philadelphia		
TBD WASHINGTON		

SEASON	TOTAL
57 / 167	34.1%

## TEAM GAME-BY-GAME SCORING

					COW	BOYS					OPPO	NENTS			POINT	OVERALL
DATE	OPPONENT	W/L/T	1ST	2ND	3RD	4TH	ОТ	TOTAL	1ST	2ND	3RD	4TH	ОТ	TOTAL	DIFF	RECORD
9/8	at Cleveland	W	7	13	10	3		33	3	0	7	7		17	+16	1-0
9/15	New Orleans	L	3	13	3	0		19	14	21	6	3		44	-25	1-1
9/22	Baltimore	L	3	3	0	19		25	14	7	7	0		28	-3	1-2
9/26	at N.Y. Giants	W	7	7	3	3		20	3	6	3	3		15	+5	2-2
10/6	at Pittsburgh	W	3	3	0	14		20	3	0	7	7		17	+3	3-2
10/13	Detroit	L	3	3	3	0		9	7	20	10	10		47	-38	3-3
10/27	at San Francisco	L	0	10	0	14		24	3	3	21	3		30	-6	3-4
11/3	at Atlanta	L	3	7	3	8		21	7	7	7	6		27	-6	3-5
11/10	Philadelphia	L	3	3	0	0		6	7	7	14	6		34	-28	3-6
11/18	Houston	L	0	10	0	0		10	14	3	3	14		34	-24	3-7
11/24	at Washington	W	0	3	7	24		34	3	0	6	17		26	+8	4-7
11/28	N.Y. Giants	W	3	10	14	0		27	7	3	0	10		20	+7	5-7
12/9	Cincinnati	L	7	3	7	3		20	7	10	0	10		27	-7	5-8
12/15	at Carolina	W	0	10	14	6		30	0	7	0	7		14	+16	6-8
12/22	Tampa Bay															
12/29	at Philadelphia															
1/5	Washington															
	2024 TOTALS	6-8	42	98	64	94		298	92	94	91	103		380	-82	6-8
	AVG/GAME		3.0	7.0	4.6	6.7		21.3	6.6	6.7	6.5	7.4		27.1	-5.9	

## 2024 SNAP COUNT

	OFFENSE	9/8 @ CLE	9/15 NO	9/22 BAL	9/26 @ NYG	10/6 @ PIT	10/13 DET	10/27 @ SF	11/3 @ ATL	11/10 PHI	11/18 HOU	11/24 @ WAS	11/28 NYG	12/9 CIN	12/15 @ CAR	12/22 TB	12/29 @ PHI	TBD WAS	Total Pct. Snaps Snaps
	Total Plays-Off-Pct	63 - PCT	70 - PCT	80 - PCT	56 - PCT	76 - PCT	69 - PCT	62 - PCT	77 - PCT	60 - PCT	83 - PCT			60 - PCT	73 - PCT				971 - PCT
В	4 Dak Prescott			80 - 100.0%			51 - 73.9%	62 - 100.0%		45 75 00/	IR	IR	IR	IR	IR				501 - 51.6%
Ø	10 Cooper Rush 15 Trey Lance	1 - 1.6%	3 - 4.3%	0 - 0.0%	0 - 0.0%	0 - 0.0%	18 - 26.1%	0 - 0.0%	30 - 39.0%	45 - 75.0% 15 - 25.0%	0 - 0.0%	64 - 97.0% 2 - 3.0%	76 - 100.0% 0 - 0.0%	60 - 100.0% 0 - 0.0%	73 - 100.0% 0 - 0.0%				453 - 46.7% 17 - 1.8%
	15 Ezekiel Elliott	32 - 50.8%	28 - 40.0%	15 - 18.8%	10 - 17.9%	23 - 30.3%	28 - 40.6%	28 - 45.2%				13 - 19.7%	9 - 11.8%		14 - 19.2%				245 - 25.2%
	20 Dalvin Cook							17 - 27.4%	7 - 9.1%										24 - 2.5%
쮼	23 Rico Dowdle		30 - 42.9%	37 - 46.3%	25 - 44.6%	38 - 50.0%	19 - 27.5%		55 - 71.4%	31 - 51.7%	41 - 49.4%			46 - 76.7%	54 - 74.0%				497 - 51.2%
	40 Hunter Luepke	20 - 31.7% 2 - 3.2%	10 - 14.3% 10 - 14.3%	30 - 37.5% 5 - 6.3%	29 - 51.8% 4 - 7.1%	23 - 30.3%	22 - 31.9%	25 - 40.3%	17 - 22.1%	16 - 26.7%	16 - 19.3%	15 - 22.7%	32 - 42.1%	10 - 16.7%	23 - 31.5%				272 - 28.0% 37 - 3.8%
	42 Deuce Vaughn 1 Jalen Tolbert		60 - 85.7%			68 - 89.5%	64 - 92.8%	55 - 88.7%	0 - 0.0% 73 - 94.8%	56 - 93.3%		64 - 97.0%	55 - 72 4%	39 - 65.0%	36 - 49.3%				777 - 80.0%
	3 Brandin Cooks		57 - 81.4%		46 - 82.1%	IR	IR	IR	IR	IR	IR	IR		36 - 60.0%					329 - 33.9%
	9 KaVontae Turpin	6 - 9.5%	19 - 27.1%	18 - 22.5%	7 - 12.5%	22 - 28.9%	32 - 46.4%	14 - 22.6%	17 - 22.1%	8 - 13.3%	23 - 27.7%	14 - 21.2%	14 - 18.4%	10 - 16.7%	14 - 19.2%				218 - 22.5%
R	16 Jalen Cropper					40 40 00/	0 000/	0 000	47 00 40/	12 - 20.0%	54 05 40/	40 45 00/		4 4 70/					12 - 1.2%
>	80 Ryan Flournoy 81 Johnathan Mingo	Not on Roster	Not on Roster	Not on Roster	Not on Roster	10 - 13.2% Not on Roster	2 - 2.9% Not on Roster	2 - 3.2% Not on Roster	17 - 22.1% Not on Roster	16 - 26.7%	54 - 65.1% 24 - 28.9%	10 - 15.2% 15 - 22.7%	26 - 34.2%	1 - 1.7% 14 - 23.3%	13 - 17.8%				112 - 11.5% 92 - 9.5%
	83 Jalen Brooks	13 - 20.6%	28 - 40.0%	13 - 16.3%	8 - 14.3%	37 - 48.7%	49 - 71.0%	41 - 66.1%	56 - 72.7%	35 - 58.3%	24 - 20.976		23 - 30.3%	14 - 23.376	20 - 27.4%				342 - 35.2%
	88 CeeDee Lamb		58 - 82.9%		47 - 83.9%	66 - 86.8%	49 - 71.0%		64 - 83.1%	50 - 83.3%	66 - 79.5%		51 - 67.1%	58 - 96.7%	51 - 69.9%				793 - 81.7%
	81 John Stephens								IR	IR	IR	IR	IR	IR	IR				0 - 0.0%
ш	85 Princeton Fant	40 00 00/	0 - 0.0%	05 04 00/	40 00 00/	00 00 00/	04 00 40/	0 000	4 4 00/	44 40 00/	7 - 8.4%	0 - 0.0%	3 - 3.9%	0 - 0.0%	1 - 1.4%				0 - 0.0%
=	86 Luke Schoonmaker 87 Jake Ferguson	19 - 30.2% 39 - 61.9%	28 - 40.0%	25 - 31.3% 53 - 66.3%	19 - 33.9% 41 - 73.2%	20 - 26.3% 57 - 75.0%	21 - 30.4% 46 - 66.7%		1 - 1.3% 63 - 81.8%	11 - 18.3% 45 - 75.0%	44 - 53.0% 7 - 8.4%	43 - 65.2%	50 - 65.8%	23 - 38.3% 46 - 76.7%	28 - 38.4% 44 - 60.3%				334 - 34.4% 493 - 50.8%
	89 Brevyn Spann-Ford	19 - 30.2%	22 31.4%	9 - 11.3%	5 - 8.9%	15 - 19.7%	13 - 18.8%	19 - 30.6%	16 - 20.8%		41 - 49.4%	33 - 50.0%	32 - 42.1%	11 - 18.3%	22 - 30.1%				263 - 27.1%
	56 Cooper Beebe		70 - 100.0%	80 - 100.0%		76 - 100.0%	69 - 100.0%				83 - 100.0%		76 - 100.0%	24 - 40.0%					861 - 88.7%
	60 Tyler Guyton	63 - 100.0%	70 - 100.0%	80 - 100.0%	56 - 100.0%	23 - 30.3%	0 - 0.0%	62 - 100.0%	74 - 96.1%		60 - 72.3%	46 - 69.7%	14 - 18.4%	0 - 0.0%	58 - 79.5%				606 - 62.4%
	65 Dakoda Shepley	4 4 60/	0 44 40/	0 000/	0 5 40/	50 00 70/	00 400 00/	0 000/	0 000/	0 40.00/	17 - 20.5%	00 400 00/	0 000/	20 00 00/	9 - 12.3% 56 - 76.7%				9 - 0.9%
	66 T.J. Bass 67 Brock Hoffman	1 - 1.6% 1 - 1.6%	8 - 11.4% 0 - 0.0%	0 - 0.0% 0 - 0.0%	3 - 5.4% 0 - 0.0%	53 - 69.7% 4 - 5.3%	69 - 100.0% 18 - 26.1%	0 - 0.0% 0 - 0.0%	0 - 0.0%		17 - 20.5%	66 - 100.0% 66 - 100.0%		36 - 60.0% 60 - 100.0%					315 - 32.4% 317 32.6%
7	70 Zack Martin			80 - 100.0%				62 - 100.0%		54 - 90.0%	66 - 79.5%	00 100.070	70 100.070	IR	IR				639 - 65.8%
O	71 Chuma Edoga	IR	IR	IR	IR	IR	IR	IR	IR	IR	IR			60 - 100.0%					145 - 14.9%
	73 Tyler Smith			80 - 100.0%										60 - 100.0%					858 - 88.4%
	76 Asim Richards 78 Terence Steele	1 - 1.6%	0 - 0.0%	0 - 0.0% 80 - 100.0%	0 - 0.0%	1 - 1.3%	18 - 26.1%		3 - 3.9%		23 - 27.7%	22 - 33.3%	IR 176 100 00/	IR	IR 73 - 100.0%				128 - 13.2% 971 - 100.0%
	79 Matt Waletzko	63 - 100.0%	70 - 100.0%	00 - 100.0%	56 - 100.0%	76 - 100.0%	69 - 100.0%	62 - 100.0%	77 - 100.0%	1 - 1.7%	03 - 100.0%	0 - 0.0%	2 - 2.6%	0 - 0.0%	9 - 12.3%				12 - 1.2%
	Defense	9/8 @ CLE	9/15 NO	9/22 BAL	9/26	10/6 @ PIT	10/13	10/27	11/3	11/10 PHI	11/18 HOU	11/24	11/28 NYG	12/9	12/15	12/22 TB	12/29 @ PHI	TBD	Total Pct.
-	Total Plays-Def-Pct	76 - PCT	59 - PCT	63 - PCT	@ NYG 69 - PCT	58 - PCT	DET 68 - PCT	@ SF 68 - PCT	@ ATL 57 - PCT	68 - PCT	64 - PCT		63 - PCT	71 - PCT	@ CAR 55 - PCT	16	@ PHI	WAS	Snaps Snaps 909 - PCT
	Total Plays-Def-Pct 11 Micah Parsons	<b>76 - PCT</b> 69 - 90.8%	<b>59 - PCT</b> 44 - 74.6%	<b>63 - PCT</b> 57 - 90.5%	<b>69 - PCT</b> 57 - 82.6%		68 - PCT	<b>68 - PCT</b> 0 - 0.0%		68 - PCT		<b>70 - PCT</b> 61 - 87.1%	<b>63 - PCT</b> 60 - 95.2%	<b>71 - PCT</b> 53 - 74.6%	<b>55 - PCT</b> 46 - 83.6%	16	ш РП	WAS	<b>909 - PCT</b> 545 - 60.0%
	Total Plays-Def-Pct 11 Micah Parsons 52 KJ Henry	76 - PCT	59 - PCT	63 - PCT 57 - 90.5% Not on Roster	69 - PCT 57 - 82.6% Not on Roster	58 - PCT	<b>68 - PCT</b> 30 - 44.1%	68 - PCT 0 - 0.0% 10 - 14.7%	57 - PCT	<b>68 - PCT</b> 37 - 54.4%	<b>64 - PCT</b> 61 - 95.3%	<b>70 - PCT</b> 61 - 87.1% Not on Roster	<b>63 - PCT</b> 60 - 95.2% Not on Roster	71 - PCT 53 - 74.6% Not on Roster	<b>55 - PCT</b> 46 - 83.6% Not on Roster	16	@ PHI	WAS	909 - PCT 545 - 60.0% 40 - 4.4%
	Total Plays-Def-Pct 11 Micah Parsons 52 KJ Henry 55 Carl Lawson	<b>76 - PCT</b> 69 - 90.8% Not on Roster	59 - PCT 44 - 74.6% Not on Roster	63 - PCT 57 - 90.5% Not on Roster 8 - 12.7%	69 - PCT 57 - 82.6% Not on Roster 22 - 31.9%	58 - PCT 30 - 51.7%	68 - PCT 30 - 44.1% 24 - 35.3%	68 - PCT 0 - 0.0% 10 - 14.7% 36 - 52.9%	<b>57 - PCT</b> 36 - 63.2%	68 - PCT 37 - 54.4% 43 - 63.2%	<b>64 - PCT</b> 61 - 95.3% 15 - 23.4%	<b>70 - PCT</b> 61 - 87.1% Not on Roster 33 - 47.1%	63 - PCT 60 - 95.2% Not on Roster 33 - 52.4%	71 - PCT 53 - 74.6% Not on Roster 25 - 35.2%	55 - PCT 46 - 83.6% Not on Roster 24 - 43.6%	IB.	@ PHI	WAS	909 - PCT 545 - 60.0% 40 - 4.4% 329 - 36.2%
	Total Plays-Def-Pct 11 Micah Parsons 52 KJ Henry 55 Carl Lawson 58 Mazi Smith 90 DeMarcus Lawrence	76 - PCT 69 - 90.8% Not on Roster 23 - 30.3%	59 - PCT 44 - 74.6% Not on Roster 33 - 55.9%	63 - PCT 57 - 90.5% Not on Roster	69 - PCT 57 - 82.6% Not on Roster 22 - 31.9%	58 - PCT 30 - 51.7% 28 - 48.3% IR	68 - PCT 30 - 44.1% 24 - 35.3% 32 - 47.1% IR	68 - PCT 0 - 0.0% 10 - 14.7% 36 - 52.9% 38 - 55.9% IR	57 - PCT 36 - 63.2% 28 - 49.1% IR	68 - PCT 37 - 54.4% 43 - 63.2% 31 - 45.6% IR	64 - PCT 61 - 95.3% 15 - 23.4% 43 - 67.2% IR	<b>70 - PCT</b> 61 - 87.1% Not on Roster 33 - 47.1%	63 - PCT 60 - 95.2% Not on Roster 33 - 52.4% 23 - 36.5% IR	71 - PCT 53 - 74.6% Not on Roster	55 - PCT 46 - 83.6% Not on Roster 24 - 43.6%	15	@ PHI	WAS	909 - PCT 545 - 60.0% 40 - 4.4% 329 - 36.2% 435 - 47.9% 167 - 18.4%
	Total Plays-Def-Pct 11 Micah Parsons 52 KJ Henry 55 Carl Lawson 58 Mazi Smith 90 DeMarcus Lawrence 91 Tyrus Wheat	76 - PCT 69 - 90.8% Not on Roster 23 - 30.3% 52 - 68.4% 3 - 3.9%	59 - PCT 44 - 74.6% Not on Roster 33 - 55.9% 34 - 57.6% 10 - 16.9%	63 - PCT 57 - 90.5% Not on Roster 8 - 12.7% 46 - 73.0% 51 - 81.0%	69 - PCT 57 - 82.6% Not on Roster 22 - 31.9% 26 - 37.7% 30 - 43.5%	30 - 51.7% 28 - 48.3% IR 35 - 60.3%	68 - PCT 30 - 44.1% 24 - 35.3% 32 - 47.1% IR 41 - 60.3%	68 - PCT 0 - 0.0% 10 - 14.7% 36 - 52.9% 38 - 55.9% IR 32 - 47.1%	57 - PCT  36 - 63.2% 28 - 49.1% IR 25 - 43.9%	68 - PCT 37 - 54.4% 43 - 63.2% 31 - 45.6% IR 19 - 27.9%	64 - PCT 61 - 95.3% 15 - 23.4% 43 - 67.2% IR 0 - 0.0%	70 - PCT 61 - 87.1% Not on Roster 33 - 47.1% 34 - 48.6% IR	63 - PCT 60 - 95.2% Not on Roster 33 - 52.4% 23 - 36.5% IR 0 - 0.0%	71 - PCT 53 - 74.6% Not on Roster 25 - 35.2% 32 - 45.1% IR	55 - PCT 46 - 83.6% Not on Roster 24 - 43.6% 18 - 32.7% IR	16	<u> </u>	WAS	909 - PCT 545 - 60.0% 40 - 4.4% 329 - 36.2% 435 - 47.9% 167 - 18.4% 165 - 18.2%
	Total Plays-Def-Pct 11 Micah Parsons 52 KJ Henry 55 Carl Lawson 58 Mazi Smith 90 DeMarcus Lawrence 91 Tyrus Wheat 92 Carlos Watkins	76 - PCT 69 - 90.8% Not on Roster 23 - 30.3% 52 - 68.4% 3 - 3.9% Not on Roster	59 - PCT 44 - 74.6% Not on Roster 33 - 55.9% 34 - 57.6% 10 - 16.9% Not on Roster	63 - PCT 57 - 90.5% Not on Roster 8 - 12.7% 46 - 73.0% 51 - 81.0% 9 - 14.3%	69 - PCT 57 - 82.6% Not on Roster 22 - 31.9% 26 - 37.7% 30 - 43.5% 10 - 14.5%	30 - 51.7% 28 - 48.3% IR 35 - 60.3% 16 - 27.6%	68 - PCT 30 - 44.1% 24 - 35.3% 32 - 47.1% IR 41 - 60.3% 34 - 50.0%	68 - PCT 0 - 0.0% 10 - 14.7% 36 - 52.9% 38 - 55.9% IR 32 - 47.1% 24 - 35.3%	36 - 63.2% 28 - 49.1% IR 25 - 43.9% 16 - 28.1%	68 - PCT 37 - 54.4% 43 - 63.2% 31 - 45.6% IR 19 - 27.9% 20 - 29.4%	64 - PCT 61 - 95.3% 15 - 23.4% 43 - 67.2% IR 0 - 0.0% 10 - 15.6%	70 - PCT 61 - 87.1% Not on Roster 33 - 47.1% 34 - 48.6% IR 6 - 8.6%	63 - PCT 60 - 95.2% Not on Roster 33 - 52.4% 23 - 36.5% IR 0 - 0.0% 7 - 11.1%	71 - PCT 53 - 74.6% Not on Roster 25 - 35.2% 32 - 45.1% IR 10 - 14.1%	55 - PCT 46 - 83.6% Not on Roster 24 - 43.6% 18 - 32.7% IR 12 - 21.8%	16	<u> </u>	WAS	909 - PCT 545 - 60.0% 40 - 4.4% 329 - 36.2% 435 - 47.9% 167 - 18.4% 165 - 18.2% 174 - 19.1%
	Total Plays-Def-Pct  1 Micah Parsons 52 KJ Henry 55 Carl Lawson 58 Mazi Smith 90 DeMarcus Lawrence 91 Tyrus Wheat 92 Carlos Watkins 93 Linval Joseph	76 - PCT 69 - 90.8% Not on Roster 23 - 30.3% 52 - 68.4% 3 - 3.9% Not on Roster 13 - 17.1%	59 - PCT 44 - 74.6% Not on Roster 33 - 55.9% 34 - 57.6% 10 - 16.9% Not on Roster 24 - 40.7%	63 - PCT 57 - 90.5% Not on Roster 8 - 12.7% 46 - 73.0% 51 - 81.0% 9 - 14.3% 13 - 20.6%	69 - PCT 57 - 82.6% Not on Roster 22 - 31.9% 26 - 37.7% 30 - 43.5% 10 - 14.5% 22 - 31.9%	30 - 51.7% 28 - 48.3% IR 35 - 60.3% 16 - 27.6% 22 - 37.9%	68 - PCT 30 - 44.1% 24 - 35.3% 32 - 47.1% IR 41 - 60.3% 34 - 50.0% 29 - 42.6%	68 - PCT 0 - 0.0% 10 - 14.7% 36 - 52.9% 38 - 55.9% IR 32 - 47.1% 24 - 35.3%	57 - PCT  36 - 63.2% 28 - 49.1% IR 25 - 43.9% 16 - 28.1% 18 - 31.6%	68 - PCT 37 - 54.4% 43 - 63.2% 31 - 45.6% IR 19 - 27.9% 20 - 29.4% 15 - 22.1%	64 - PCT 61 - 95.3% 15 - 23.4% 43 - 67.2% IR 0 - 0.0% 10 - 15.6% 12 - 18.8%	70 - PCT 61 - 87.1% Not on Roster 33 - 47.1% 34 - 48.6% IR 6 - 8.6% 4 - 5.7%	63 - PCT 60 - 95.2% Not on Roster 33 - 52.4% 23 - 36.5% IR 0 - 0.0% 7 - 11.1%	71 - PCT 53 - 74.6% Not on Roster 25 - 35.2% 32 - 45.1% IR 10 - 14.1% 14 - 19.7%	55 - PCT 46 - 83.6% Not on Roster 24 - 43.6% 18 - 32.7% IR 12 - 21.8% 9 - 16.4%	16	<u> </u>	WAS	909 - PCT 545 - 60.0% 40 - 4.4% 329 - 36.2% 435 - 47.9% 167 - 18.4% 165 - 18.2% 174 - 19.1% 220 - 24.2%
	Total Plays-Def-Pct 11 Micah Parsons 52 KJ Henry 55 Carl Lawson 58 Mazi Smith 90 DeMarcus Lawrence 91 Tyrus Wheat 92 Carlos Watkins 93 Linval Joseph 94 Marshawn Kneeland 97 Osa Odighizuwa	76 - PCT 69 - 90.8% Not on Roster 23 - 30.3% 52 - 68.4% 3 - 3.9% Not on Roster 13 - 17.1% 44 - 57.9%	59 - PCT 44 - 74.6% Not on Roster 33 - 55.9% 34 - 57.6% 10 - 16.9% Not on Roster 24 - 40.7% 18 - 30.5%	63 - PCT 57 - 90.5% Not on Roster 8 - 12.7% 46 - 73.0% 51 - 81.0% 9 - 14.3%	69 - PCT 57 - 82.6% Not on Roster 22 - 31.9% 26 - 37.7% 30 - 43.5% 10 - 14.5% 22 - 31.9% 36 - 52.2%	30 - 51.7% 28 - 48.3% IR 35 - 60.3% 16 - 27.6% 22 - 37.9% 4 - 6.9%	68 - PCT 30 - 44.1% 24 - 35.3% 32 - 47.1% IR 41 - 60.3% 34 - 50.0%	68 - PCT 0 - 0.0% 10 - 14.7% 36 - 52.9% 38 - 55.9% IR 32 - 47.1% 24 - 35.3% 15 - 22.1% IR	57 - PCT  36 - 63.2% 28 - 49.1% IR  25 - 43.9% 16 - 28.1% 18 - 31.6% IR	68 - PCT 37 - 54.4% 43 - 63.2% 31 - 45.6% IR 19 - 27.9% 20 - 29.4% 15 - 22.1% IR	64 - PCT 61 - 95.3% 15 - 23.4% 43 - 67.2% IR 0 - 0.0% 10 - 15.6% 12 - 18.8% IR	70 - PCT 61 - 87.1% Not on Roster 33 - 47.1% 34 - 48.6% IR 6 - 8.6%	63 - PCT 60 - 95.2% Not on Roster 33 - 52.4% 23 - 36.5% IR 0 - 0.0% 7 - 11.1% 10 - 15.9%	71 - PCT 53 - 74.6% Not on Roster 25 - 35.2% 32 - 45.1% IR 10 - 14.1% 14 - 19.7% 23 - 32.4%	55 - PCT 46 - 83.6% Not on Roster 24 - 43.6% 18 - 32.7% IR 12 - 21.8% 9 - 16.4% 23 - 41.8%	18	<u> </u>	WAS	909 - PCT 545 - 60.0% 40 - 4.4% 329 - 36.2% 435 - 47.9% 167 - 18.4% 165 - 18.2% 174 - 19.1%
	Total Plays-Def-Pct Micah Parsons Linery Carl Lawson Mazi Smith Defarcus Lawrence Tyrus Wheat Carlos Watkins Marshawn Kneeland Marshawn Kneeland Marshawn Kneeland Marshawn Angel	76 - PCT 69 - 90.8% Not on Roster 23 - 30.3% 52 - 68.4% 3 - 3.9% Not on Roster 13 - 17.1% 44 - 57.9% 61 - 80.3% 15 - 19.7%	59 - PCT 44 - 74.6% Not on Roster 33 - 55.9% 34 - 57.6% 10 - 16.9% Not on Roster 24 - 40.7% 18 - 30.5% 40 - 67.8% 19 - 32.2%	63 - PCT 57 - 90.5% Not on Roster 8 - 12.7% 46 - 73.0% 51 - 81.0% 9 - 14.3% 13 - 20.6% 10 - 15.9% 53 - 84.1% IR	69 - PCT 57 - 82.6% Not on Roster 22 - 31.9% 26 - 37.7% 30 - 43.5% 10 - 14.5% 22 - 31.9% 36 - 52.2% 53 - 76.8% IR	30 - 51.7% 28 - 48.3% IR 35 - 60.3% 16 - 27.6% 22 - 37.9% 4 - 6.9% 42 - 72.4% IR	68 - PCT 30 - 44.1% 24 - 35.3% 32 - 47.1% IR 41 - 60.3% 34 - 50.0% 29 - 42.6% IR 40 - 58.8% IR	68 - PCT 0 - 0.0% 10 - 14.7% 36 - 52.9% 38 - 55.9% IR 32 - 47.1% 24 - 35.3% 15 - 22.1% IR 54 - 79.4% IR	57 - PCT  36 - 63.2% 28 - 49.1% IR  25 - 43.9% 16 - 28.1% 18 - 31.6% IR  42 - 73.7% IR	68 - PCT 37 - 54.4% 43 - 63.2% 31 - 45.6% IR 19 - 27.9% 20 - 29.4% 15 - 22.1% IR 47 - 69.1% Not on Roster	64 - PCT 61 - 95.3% 15 - 23.4% 43 - 67.2% IR 0 - 0.0% 10 - 15.6% 12 - 18.8% IR 57 - 89.1% Not on Roster	70 - PCT 61 - 87.1% Not on Roster 33 - 47.1% 34 - 48.6% IR 6 - 8.6% 4 - 5.7% 19 - 27.1% 64 - 91.4% Not on Roster	63 - PCT 60 - 95.2% Not on Roster 33 - 52.4% 23 - 36.5% IR 0 - 0.0% 7 - 11.1% 10 - 15.9% 57 - 90.5% Not on Roster	71 - PCT 53 - 74.6% Not on Roster 25 - 35.2% 32 - 45.1% IR 10 - 14.1% 14 - 19.7% 61 - 85.9% Not on Roster	55 - PCT 46 - 83.6% Not on Roster 24 - 43.6% 18 - 32.7% IR 12 - 21.8% 9 - 16.4% 23 - 41.8% 43 - 78.2% Not on Roster	18	<u> </u>	WAS	909 - PCT 545 - 60.0% 40 - 4.4% 329 - 36.2% 435 - 47.9% 167 - 18.4% 165 - 18.2% 174 - 19.1% 220 - 24.2% 177 - 19.5% 714 - 78.5% 34 - 3.7%
	Total Plays-Def-Pct Micah Parsons SUBJERICA STATE TOTAL STATE TOTA	76 - PCT 69 - 90.8% Not on Roster 23 - 30.3% 52 - 68.4% 3 - 3.9% Not on Roster 13 - 17.1% 44 - 57.9% 61 - 80.3% 15 - 19.7% 29 - 38.2%	59 - PCT 44 - 74.6% Not on Roster 33 - 55.9% 34 - 57.6% 10 - 16.9% Not on Roster 24 - 40.7% 18 - 30.5% 40 - 67.8% 40 - 67.8% 22.2% 28 - 47.5%	63 - PCT 57 - 90.5% Not on Roster 8 - 12.7% 46 - 73.0% 51 - 81.0% 9 - 14.3% 13 - 20.6% 10 - 15.9% 53 - 84.1% IR 11 - 17.5%	69 - PCT 57 - 82.6% Not on Roster 22 - 31.9% 26 - 37.7% 30 - 43.5% 10 - 14.5% 22 - 31.9% 36 - 52.2% 53 - 76.8% IR 25 - 36.2%	58 - PCT  30 - 51.7% 28 - 48.3% IR  35 - 60.3% 16 - 27.6% 22 - 37.9% 4 - 6.9% 42 - 72.4% IR  52 - 89.7%	68 - PCT 30 - 44.1% 24 - 35.3% 32 - 47.1% IR 41 - 60.3% 34 - 50.0% 29 - 42.6% IR 40 - 58.8% IR 45 - 66.2%	68 - PCT 0 - 0.0% 10 - 14.7% 36 - 52.9% 38 - 55.9% IR 32 - 47.1% 24 - 35.3% 15 - 22.1% IR 54 - 79.4% IR 58 - 85.3%	57 - PCT  36 - 63.2% 28 - 49.1% IR  25 - 43.9% 16 - 28.1% 18 - 31.6% IR  42 - 73.7% IR  53 - 93.0%	68 - PCT 37 - 54.4% 43 - 63.2% 31 - 45.6% IR 19 - 27.9% 20 - 29.4% 15 - 22.1% IR 47 - 69.1% Not on Roster 54 - 79.4%	64 - PCT 61 - 95.3% 15 - 23.4% 43 - 67.2% IR 0 - 0.0% 10 - 15.6% 12 - 18.8% IR 57 - 89.1% Not on Roster 61 - 95.3%	70 - PCT 61 - 87.1% Not on Roster 33 - 47.1% 34 - 48.6% IR 6 - 8.6% 4 - 5.7% 19 - 27.1% 64 - 91.4% Not on Roster 56 - 80.0%	63 - PCT 60 - 95.2% Not on Roster 33 - 52.4% 23 - 36.5% IR 0 - 0.0% 7 - 11.1% 10 - 15.9% 57 - 90.5% Not on Roster 59 - 93.7%	71 - PCT 53 - 74.6% Not on Roster 25 - 35.2% 32 - 45.1% IR 10 - 14.1% 14 - 19.7% 23 - 32.4% 61 - 85.9% Not on Roster 61 - 85.9%	55 - PCT 46 - 83.6% Not on Roster 24 - 43.6% 18 - 32.7% IR 12 - 21.8% 9 - 16.4% 23 - 41.8% 43 - 78.2% Not on Roster 49 - 89.1%	18	<u>@ FRI</u>	WAS	909 - PCT 545 - 60.0% 40 - 4.4% 329 - 36.2% 435 - 47.9% 167 - 18.4% 165 - 18.2% 174 - 19.1% 220 - 24.2% 177 - 19.5% 714 - 78.5% 34 - 3.7% 641 - 70.5%
	Total Plays-Def-Pct 11 Micah Parsons 52 KJ Henry 55 Carl Lawson 58 Mazi Smith 90 DeMarcus Lawrence 91 Tyrus Wheat 92 Carlos Watkins 93 Linval Joseph 94 Marshawn Kneeland 97 Osa Odighizuwa 98 Jordan Phillips 99 Chauncey Golston 13 DeMarvion Overshowr	76 - PCT 69 - 90.8% Not on Roster 23 - 30.3% 52 - 68.4% 3 - 3.9% Not on Roster 13 - 17.1% 61 - 80.3% 15 - 19.7% 29 - 38.2%	59 - PCT 44 - 74.6% Not on Roster 33 - 55.9% 34 - 57.6% 10 - 16.9% Not on Roster 24 - 40.7% 40 - 67.8% 19 - 32.2% 28 - 47.5% 18 - 30.5%	63 - PCT 57 - 90.5% Not on Roster 8 - 12.7% 46 - 73.0% 51 - 81.0% 9 - 14.3% 13 - 20.6% 10 - 15.9% 53 - 84.1% IR 11 - 17.5% 49 - 77.8%	69 - PCT 57 - 82.6% Not on Roster 22 - 31.9% 26 - 37.7% 30 - 43.5% 10 - 14.5% 22 - 31.9% 26 - 37.7% 30 - 43.5% II - 14.5% 27 - 31.9% 28 - 31.9% 29 - 31.9% 30 - 52.2% 53 - 76.8% IR 25 - 36.2% 59 - 85.5%	58 - PCT 30 - 51.7% 28 - 48.3% IR 35 - 60.3% 16 - 27.6% 22 - 37.9% 42 - 72.4% IR 52 - 89.7% 58 - 100.0%	68 - PCT 30 - 44.1% 24 - 35.3% 32 - 47.1% IR 41 - 60.3% 34 - 50.0% IR 40 - 58.8% IR 45 - 66.2% 63 - 92.6%	68 - PCT 0 - 0.0% 10 - 14.7% 36 - 52.9% 38 - 55.9% IR 32 - 47.1% 24 - 35.3% 15 - 22.1% IR 54 - 79.4% IR 58 - 85.3% 68 - 100.0%	57 - PCT  36 - 63.2% 28 - 49.1% IR  25 - 43.9% 16 - 28.1% 18 - 31.6% IR  42 - 73.7% IR  53 - 93.0% 56 - 98.2%	68 - PCT 37 - 54.4% 43 - 63.2% 31 - 45.6% IR 19 - 27.9% 20 - 29.4% 15 - 22.1% IR 47 - 69.1% Not on Roster 54 - 79.4% 48 - 70.6%	64 - PCT 61 - 95.3% 15 - 23.4% 43 - 67.2% IR 0 - 0.0% 10 - 15.6% 12 - 18.8% IR 57 - 89.1% Not on Roster 61 - 95.3%	70 - PCT 61 - 87.1% Not on Roster 33 - 47.1% 34 - 48.6% IR 6 - 8.6% 4 - 5.7% 19 - 27.1% 64 - 91.4% Not on Roster 56 - 80.0% 70 - 100.0%	63 - PCT 60 - 95.2% Not on Roster 33 - 52.4% 23 - 36.5% IR 0 - 0.0% 7 - 11.1% 10 - 15.9% Not on Roster 59 - 93.7% 62 - 98.4%	71 - PCT 53 - 74.6% Not on Roster 25 - 35.2% 32 - 45.1% IR 10 - 14.1% 14 - 19.7% 23 - 32.4% 61 - 85.9% Not on Roster 61 - 85.9%	55 - PCT 46 - 83.6% Not on Roster 24 - 43.6% 18 - 32.7% IR 12 - 21.8% 9 - 16.4% 43 - 78.2% Not on Roster 49 - 89.1%	18	@ FRI	WAS	909 - PCT 545 - 60.0% 40 - 4.4% 329 - 36.2% 435 - 47.9% 167 - 18.4% 165 - 18.2% 174 - 19.1% 220 - 24.2% 177 - 19.5% 34 - 3.7% 641 - 70.5%
	Total Plays-Def-Pct Micah Parsons SUBJERICA STATE TOTAL STATE TOTA	76 - PCT 69 - 90.8% Not on Roster 23 - 30.3% 52 - 68.4% Not on Roster 13 - 17.1% 44 - 57.9% 61 - 80.3% 15 - 19.7% 29 - 38.2% 14 - 57.9% 26 - 34.2%	59 - PCT 44 - 74.6% Not on Roster 33 - 55.9% 34 - 57.6% Not on Roster 24 - 40.7% 18 - 30.5% 40 - 67.8% 19 - 32.2% 28 - 47.5% 18 - 30.5% 41 - 69.5%	63 - PCT 57 - 90.5% Not on Roster 8 - 12.7% 46 - 73.0% 51 - 81.0% 9 - 14.3% 13 - 20.6% 10 - 15.9% 53 - 84.1% IR 11 - 17.5%	69 - PCT 57 - 82.6% Not on Roster 22 - 31.9% 26 - 37.7% 30 - 43.5% 10 - 14.5% 22 - 31.9% 36 - 52.2% 53 - 76.8% IR 25 - 36.2% 59 - 85.5% 5 - 7.2%	58 - PCT  30 - 51.7% 28 - 48.3% IR  35 - 60.3% 16 - 27.6% 22 - 37.9% 4 - 6.9% 42 - 72.4% IR  52 - 89.7%	68 - PCT 30 - 44.1% 24 - 35.3% 32 - 47.1% IR 41 - 60.3% 34 - 50.0% 29 - 42.6% IR 40 - 58.8% IR 45 - 66.2%	68 - PCT 0 - 0.0% 10 - 14.7% 36 - 52.9% 38 - 55.9% IR 32 - 47.1% 24 - 35.3% 15 - 22.1% IR 54 - 79.4% IR 58 - 85.3%	57 - PCT  36 - 63.2% 28 - 49.1% IR  25 - 43.9% 16 - 28.1% 18 - 31.6% IR  42 - 73.7% IR  53 - 93.0%	68 - PCT 37 - 54.4% 43 - 63.2% 31 - 45.6% IR 19 - 27.9% 20 - 29.4% 15 - 22.1% IR 47 - 69.1% Not on Roster 54 - 79.4%	64 - PCT 61 - 95.3% 15 - 23.4% 43 - 67.2% IR 0 - 0.0% 10 - 15.6% 12 - 18.8% IR 57 - 89.1% Not on Roster 61 - 95.3%	70 - PCT 61 - 87.1% Not on Roster 33 - 47.1% 34 - 48.6% IR 6 - 8.6% 4 - 5.7% 19 - 27.1% 64 - 91.4% Not on Roster 56 - 80.0%	63 - PCT 60 - 95.2% Not on Roster 33 - 52.4% 23 - 36.5% IR 0 - 0.0% 7 - 11.1% 10 - 15.9% 57 - 90.5% Not on Roster 59 - 93.7% 62 - 98.4% 1 - 1.6%	71 - PCT 53 - 74.6% Not on Roster 25 - 35.2% 32 - 45.1% IR 10 - 14.1% 14 - 19.7% 23 - 32.4% 61 - 85.9% Not on Roster 61 - 85.9%	55 - PCT 46 - 83.6% Not on Roster 24 - 43.6% 18 - 32.7% IR 12 - 21.8% 9 - 16.4% 23 - 41.8% 43 - 78.2% Not on Roster 49 - 89.1%	18	W FRI	WAS	909 - PCT 545 - 60.0% 40 - 4.4% 329 - 36.2% 435 - 47.9% 167 - 18.4% 165 - 18.2% 174 - 19.1% 220 - 24.2% 177 - 19.5% 714 - 78.5% 34 - 3.7% 641 - 70.5%
о 	Total Plays-Def-Pct  11 Micah Parsons 52 KJ Henry 55 Carl Lawson 58 Mazi Smith 90 DeMarcus Lawrence 91 Tyrus Wheat 92 Carlos Watkins 93 Linval Joseph 94 Marshawn Kneeland 97 Osa Odighizuwa 98 Jordan Phillips 99 Chauncey Golston 13 DeMarvion Overshowr 18 Damone Clark 55 Marist Liidau 41 Nick Vigil	76 - PCT 69 - 90.8% Not on Roster 23 - 30.3% 52 - 68.4% 3 - 3.9% Not on Roster 13 - 17.1% 44 - 57.9% 61 - 80.3% 15 - 19.7% 29 - 38.2% 9 - 11.8% 9 - 11.8% 25 - 32.9%	59 - PCT 44 - 74.6% Not on Roster 33 - 55.9% 34 - 57.6% 10 - 16.9% Not on Roster 24 - 40.7% 18 - 30.5% 40 - 67.8% 19 - 32.2% 28 - 47.5% 41 - 69.5% 39 - 66.1% 3 - 5.1%	63 - PCT 57 - 90.5% Not on Roster 8 - 12.7% 46 - 73.0% 51 - 81.0% 9 - 14.3% 13 - 20.6% 10 - 15.9% 53 - 84.1% 11 - 17.5% 49 - 77.8% 12 - 19.0% 29 - 46.0% 0 - 0.0%	69 - PCT 57 - 82.6% Not on Roster 22 - 31.9% 26 - 37.7% 30 - 43.5% 10 - 14.5% 22 - 31.9% 36 - 52.2% 53 - 76.8% IR 25 - 36.2% 59 - 85.5% 5 - 7.2% 27 - 39.1%	58 - PCT  30 - 51.7% 28 - 48.3% IR 35 - 60.3% 4 - 6.9% 42 - 72.4% IR 52 - 89.7% 58 - 100.0% 0 - 0.0% 24 - 41.4% 0 - 0.0%	68 - PCT 30 - 44.1% 24 - 35.3% 32 - 47.1% IR 41 - 60.3% 34 - 50.0% 29 - 42.6% IR 40 - 58.8% IR 45 - 66.2% 63 - 92.6% 55 - 80.9%	68 - PCT 0 - 0.0% 10 - 14.7% 36 - 52.9% 38 - 55.9% IR 32 - 47.1% IR 54 - 79.4% IR 58 - 85.3% 68 - 100.0% 34 - 50.0% 0 - 0.0%	57 - PCT  36 - 63.2% 28 - 49.1% IR 25 - 43.9% 16 - 28.1% 18 - 31.6% IR 42 - 73.7% IR 53 - 93.0% 5 - 88.2% 0 - 0.0% 5 - 8.8% 0 - 0.0%	68 - PCT 37 - 54.4% 43 - 63.2% 31 - 45.6% IR 19 - 27.9% 15 - 22.1% IR 47 - 69.1% Not on Roster 54 - 79.4% 48 - 70.6% 20 - 29.4% 61 - 23.5% 8 - 11.8%	64 - PCT 61 - 95.3% 15 - 23.4% 43 - 67.2% IR 0 - 0.0% 12 - 18.8% IR 57 - 89.1% Not on Roster 61 - 95.3% 64 - 100.0% 23 - 35.9% 0 - 0.0%	70 - PCT 61 - 87.1% Not on Roster 33 - 47.1% 34 - 48.6% IR 6 - 8.6% 4 - 5.7% 19 - 27.1% Not on Roster 56 - 80.0% 0 - 0.0% 17 - 24.3% 0 - 0.0%	63 - PCT 60 - 95.2% Not on Roster 33 - 52.4% 23 - 36.5% IR 0 - 0.0% 7 - 11.1% 10 - 15.9% 57 - 90.5% Not on Roster 59 - 93.7% 62 - 98.4% 1 - 1.6% 8 - 12.7% 0 - 0.0%	71 - PCT 53 - 74.6% Not on Roster 25 - 35.2% 32 - 45.1% IR 10 - 14.1% 14 - 19.7% 23 - 32.4% Not on Roster 61 - 85.9% Not on Roster 61 - 85.9% 23 - 32.4% 0 - 0.0%	55 - PCT 46 - 83.6% Not on Roster 24 - 43.6% 18 - 32.7% IR 12 - 21.8% 9 - 16.4% 23 - 41.8% Not on Roster 49 - 89.1% IR 0 - 0.0% 48 - 87.3% 0 - 0.0%	18	@ FRI	WAS	909   PCT   545   - 60.0%   40   - 4.4%   329   - 36.2%   435   - 47.9%   167   - 18.4%   165   - 18.2%   174   - 19.5%   34   - 3.7%   641   - 70.5%   160   - 17.6%   330   - 36.3%   53   - 5.8%
о 	Total Plays-Def-Pct Micah Parsons Lindra Parsons Carl Lawson Mazi Smith Defarcus Lawrence Tyrus Wheat Carlos Watkins Linval Joseph Marshawn Kneeland Chaunal Marshawn Kneeland Chaunal Marshawn Kneeland Marshawn Marshawn Marshawn Kneeland Marshawn	76 - PCT 69 - 90.8% Not on Roster 23 - 30.3% 52 - 68.4% 3 - 3.9% Not on Roster 13 - 17.1% 44 - 57.9% 61 - 80.3% 15 - 19.7% 29 - 38.2% 9 - 11.8% 9 - 11.8% 25 - 32.9%	59 - PCT 44 - 74.6% Not on Roster 33 - 55.9% 34 - 57.6% 10 - 16.9% Not on Roster 24 - 40.7% 18 - 30.5% 40 - 67.8% 19 - 32.2% 28 - 47.5% 41 - 69.5% 39 - 66.1% 3 - 5.1%	63 - PCT 57 - 90.5% Not on Roster 8 - 12.7% 46 - 73.0% 51 - 81.0% 9 - 14.3% 13 - 20.6% 10 - 15.9% 53 - 84.1% IR 11 - 17.5% 49 - 77.8% 12 - 19.0% 29 - 46.0%	69 - PCT 57 - 82.6% Not on Roster 22 - 31.9% 26 - 37.7% 30 - 43.5% 10 - 14.5% 22 - 31.9% 36 - 52.2% 53 - 76.8% IR 25 - 36.2% 59 - 85.5% 57 - 2% 27 - 39.1% 68 - 98.6%	58 - PCT  30 - 51.7% 28 - 48.3% IR 35 - 60.3% 16 - 27.6% 4 - 6.9% 4 - 6.9% 42 - 72.4% IR 52 - 89.7% 58 - 100.0% 24 - 41.4% 0 - 0.0% 258 - 100.0%	68 - PCT 30 - 44.1% 24 - 35.3% 32 - 47.1% IR 41 - 60.3% 34 - 50.0% IR 40 - 58.8% IR 45 - 66.2% 63 - 92.6% 28 - 41.2% 17 - 25.0%	68 - PCT 0 - 0.0% 10 - 14.7% 36 - 52.9% 38 - 55.9% IR 32 - 47.1% 24 - 35.3% IR 54 - 79.4% IR 58 - 85.3% 68 - 100.0% 0 - 0.0% 34 - 50.0% 0 - 0.0% 68 - 100.0%	57 - PCT  36 - 63.2% 28 - 49.1% IR  25 - 43.9% 16 - 28.1% IR 42 - 73.7% IR 53 - 93.0% 56 - 98.2% 0 - 0.0% 5 - 8.8% 0 - 0.0% 5 - 7 - 100.0%	68 - PCT 37 - 54.4% 43 - 63.2% 31 - 45.6% IR 19 - 27.9% 20 - 29.4% 15 - 22.1% Not on Roster 54 - 79.4% 48 - 70.6% 8 - 11.8% 60 - 88.2%	64 - PCT 61 - 95.3% 15 - 23.4% 43 - 67.2% IR 0 - 0.0% 10 - 15.6% 12 - 18.8% IR 57 - 89.1% Not on Roster 61 - 95.3% 64 - 100.0% 0 - 0.0% 64 - 100.0%	70 - PCT 61 - 87.1% Not on Roster 33 - 47.1% 34 - 48.6% IR 6 - 8.6% 4 - 5.7% 19 - 27.1% 64 - 91.4% 70 - 100.0% 70 - 100.0% 17 - 24.3% 0 - 0.0% 63 - 90.0%	63 - PCT 60 - 95.2% Not on Roster 33 - 52.4% 23 - 36.5% IR 0 - 0.0% 7 - 11.1% 10 - 15.9% 57 - 90.5% Not on Roster 59 - 93.7% 62 - 98.4% 8 - 12.7% 0 - 0.0%	71 - PCT 53 - 74.6% Not on Roster 25 - 35.2% 32 - 45.1% IR 10 - 14.1% 14 - 19.7% 23 - 32.4% 61 - 85.9% 50 - 70.4% 23 - 32.4% 0 - 0.0% 71 - 100.0%	55 - PCT 46 - 83.6% Not on Roster 24 - 43.6% 18 - 32.7% IR 12 - 21.8% 9 - 16.4% 23 - 41.8% 43 - 78.2% Not on Roster 49 - 89.1% IR 0 - 0.0% 48 - 87.3% 0 - 0.0% 55 - 100.0%	18	@ FRI	WAS	909   PCT   545   - 60.0%   40   - 4.4%   329   - 36.2%   435   - 47.9%   167   - 18.4%   165   - 18.2%   174   - 19.1%   220   - 24.2%   177   - 19.5%   34   - 3.7%   641   - 70.5%   330   - 36.3%   53   - 5.8%   797   - 87.7%
о 	Total Plays-Def-Pct  11 Micah Parsons 52 KJ Henry 55 Carl Lawson 58 Mazi Smith 90 DeMarcus Lawrence 91 Tyrus Wheat 92 Carlos Watkins 93 Linval Joseph 94 Marshawn Kneeland 97 Osa Odighizuwa 98 Jordan Phillips 99 Chauncey Golston 13 DeMarvion Overshowr 18 Damone Clark 35 Marist Liufau 41 Nick Vigil 50 Eric Kendricks 57 Buddy Johnson	76- PCT 69- 90.8% Not on Roster 23- 30.3% 52- 68.4% 3- 3.9% Not on Roster 13- 17.1% 44- 57.9% 61- 80.3% 15- 19.7% 26- 38.2% 9- 318.2% 51- 67.1%	59 - PCT 44 - 74.6% Not on Roster 33 - 55.9% 34 - 57.6% 10 - 16.9% Not on Roster 24 - 40.7% 18 - 30.5% 40 - 67.8% 19 - 32.2% 28 - 47.5% 41 - 69.5% 41 - 69.5% 43 - 51.9%	63 - PCT 57 - 90.5% Not on Roster 8 - 12.7% 46 - 73.0% 46 - 73.0% 13 - 20.6% 10 - 15.9% 18 - 11.75% 49 - 77.8% 12 - 19.0% 63 - 100.0%	69 - PCT 57 - 82.6% Not on Rosster 22 - 31.9% 26 - 37.7% 30 - 43.5% 10 - 14.5% 22 - 31.9% 36 - 52.2% 18 - 52.2% 18 - 76.8% 18 - 52.2% 59 - 85.5% 5 - 7.2% 27 - 39.1% 68 - 98.6% 0 - 0.0%	58 - PCT  30 - 51.7% 28 - 48.3% IR 35 - 60.3% 4 - 6.9% 4 - 6.9% 42 - 72.4% IR 52 - 89.7% 58 - 100.0% 0 - 0.0% 58 - 100.0% 0 - 0.0% 58 - 100.0% 0 - 0.0%	68 - PCT 30 - 44.1% 24 - 35.3% 32 - 47.1% IR 41 - 60.3% 34 - 50.0% 29 - 42.6% IR 40 - 58.8% IR 45 - 66.2% 63 - 92.6% 55 - 80.9% 17 - 25.0%	68 - PCT 0 - 0.0% 10 - 14.7% 36 - 52.9% 38 - 55.9% 12 - 47.1% 24 - 35.3% 15 - 22.1% IR 54 - 79.4% IR 58 - 85.3% 68 - 100.0% 0 - 0.0% 68 - 100.0% 68 - 100.0% 0 - 0.0% 68 - 100.0% 0 - 0.0% 68 - 100.0%	57 - PCT  36 - 63.2% 28 - 49.1% IR 25 - 43.9% 18 - 31.6% IR 42 - 73.7% IR 53 - 93.0% 56 - 98.2% 0 - 0.0% 57 - 100.0% 0 - 0.0%	68 - PCT 37 - 54.4% 43 - 63.2% 31 - 45.6% IR 19 - 27.9% 20 - 29.4% 15 - 22.1% IR 47 - 69.1% Not on Roster 54 - 79.4% 48 - 70.6% 20 - 29.4% 60 - 88.2% 60 - 88.2% 0 - 0.0%	64 - PCT 61 - 95.3% 15 - 23.4% 43 - 67.2% IR 0 - 0.0% 12 - 18.8% IR 57 - 89.1% Not on Roster 61 - 95.3% 64 - 100.0% 23 - 35.9% 0 - 0.0%	70 - PCT 61 - 87.1% Not on Roster 33 - 47.1% 34 - 48.6% IR 6 - 8.6% 4 - 5.7% 64 - 91.4% Not on Roster 56 - 80.0% 70 - 100.0% 0 - 0.0% 63 - 90.0% 0 - 0.0%	63 - PCT 60 - 95.2% Not on Roster 33 - 52.4% 23 - 36.5% IR 0 - 0.0% 7 - 11.1% 10 - 15.9% 57 - 90.5% Not on Roster 59 - 93.7% 62 - 98.4% 1 - 1.6% 8 - 12.7% 0 - 0.0% 63 - 100.0% 63 - 100.0% 0 - 0.0%	71 - PCT 53 - 74.6% Not on Roster 25 - 35.2% 32 - 45.1% IR 10 - 14.1% 14 - 19.7% 23 - 32.4% 61 - 85.9% Not on Roster 61 - 85.9% 50 - 70.4% 23 - 32.4% 0 - 0.0% 71 - 100.0% 71 - 100.0% 0 - 0.0%	55 - PCT 46 - 83.6% Not on Roster 24 - 43.6% 18 - 32.7% IR 12 - 21.8% 9 - 16.4% 23 - 41.8% 9 - 16.4% 13 - 78.2% Not on Roster 49 - 89.1% 0 - 0.0% 55 - 100.0% 55 - 100.0% 0 - 0.0%	18	@ FRI	WAS	909 - PCT 545 - 60.0% 40 - 4.4% 329 - 36.2% 435 - 47.9% 167 - 18.4% 165 - 18.2% 177 - 19.1% 220 - 24.2% 177 - 19.5% 714 - 78.5% 34 - 3.7% 641 - 70.5% 709 - 78.0% 160 - 17.6% 53 - 5.8% 797 - 87.7% 5 - 0.6%
о 	Total Plays-Def-Pct Micah Parsons Lindra Parsons Carl Lawson Mazi Smith Defarcus Lawrence Tyrus Wheat Carlos Watkins Linval Joseph Marshawn Kneeland Chaunal Marshawn Kneeland Chaunal Marshawn Kneeland Marshawn Marshawn Marshawn Kneeland Marshawn	76 - PCT 69 - 90.8% Not on Roster 23 - 30.3% 52 - 68.4% 3 - 3.9% Not on Roster 13 - 17.1% 44 - 57.9% 15 - 19.7% 29 - 38.2% 14 - 57.9% 26 - 34.2% 9 - 11.8% 51 - 67.1% 68 - 89.5%	59 - PCT 44 - 74.6% Not on Roster 33 - 55.9% 34 - 57.6% 10 - 16.9% Not on Roster 24 - 40.7% 18 - 30.5% 40 - 67.8% 19 - 32.2% 28 - 47.5% 41 - 69.5% 41 - 69.5% 43 - 51.9%	63 - PCT 57 - 90.5% Not on Roster 8 - 12.7% 46 - 73.0% 51 - 81.0% 9 - 14.3% 13 - 20.6% 10 - 15.9% 53 - 84.1% 11 - 17.5% 49 - 77.8% 12 - 19.0% 29 - 46.0% 0 - 0.0%	69 - PCT 57 - 82.6% Not on Roster 22 - 31.9% 26 - 37.7% 30 - 43.5% 10 - 14.5% 22 - 31.9% 36 - 52.2% 53 - 76.8% 53 - 76.8% 59 - 85.5% 5 - 7.2% 27 - 39.1% 68 - 98.6% 0 - 0.0% 51 - 73.9%	58 - PCT  30 - 51.7% 28 - 48.3% IR 35 - 60.3% 16 - 27.6% 4 - 6.9% 4 - 6.9% 42 - 72.4% IR 52 - 89.7% 58 - 100.0% 24 - 41.4% 0 - 0.0% 258 - 100.0%	68 - PCT 30 - 44.1% 24 - 35.3% 32 - 47.1% IR 41 - 60.3% 34 - 50.0% IR 40 - 58.8% IR 45 - 66.2% 63 - 92.6% 28 - 41.2% 17 - 25.0%	68 - PCT 0 - 0.0% 10 - 14.7% 36 - 52.9% 38 - 55.9% IR 32 - 47.1% 24 - 35.3% IR 54 - 79.4% IR 58 - 85.3% 68 - 100.0% 0 - 0.0% 34 - 50.0% 0 - 0.0% 68 - 100.0%	57 - PCT  36 - 63.2% 28 - 49.1% IR  25 - 43.9% 16 - 28.1% IR 42 - 73.7% IR 53 - 93.0% 56 - 98.2% 0 - 0.0% 5 - 8.8% 0 - 0.0% 5 - 7 - 100.0%	68 - PCT 37 - 54.4% 43 - 63.2% 31 - 45.6% IR 19 - 27.9% 20 - 29.4% 15 - 22.1% Not on Roster 54 - 79.4% 48 - 70.6% 8 - 11.8% 60 - 88.2%	64 - PCT 61 - 95.3% 43 - 67.2% IR 0 - 0.0% 12 - 18.8% IR 57 - 89.1% Not on Roster 61 - 95.3% 64 - 100.0% 0 - 0.0%	70 - PCT 61 - 87.1% Not on Roster 33 - 47.1% 34 - 48.6% IR 6 - 8.6% 4 - 5.7% 19 - 27.1% Not on Roster 56 - 80.0% 70 - 100.0% 0 - 0.0% 63 - 90.0% 69 - 98.6%	63 - PCT 60 - 95.2% Not on Roster 33 - 52.4% 23 - 36.5% IR 0 - 0.0% 7 - 11.1% 10 - 15.9% 57 - 90.5% Not on Roster 59 - 93.7% 62 - 98.4% 8 - 12.7% 0 - 0.0%	71 - PCT 53 - 74.6% Not on Roster 25 - 35.2% 32 - 45.1% IR 10 - 14.1% 14 - 19.7% 23 - 32.4% 61 - 85.9% Not on Roster 61 - 85.9% 50 - 70.4% 23 - 32.4% 0 - 0.0% 71 - 100.0% 71 - 100.0% 0 - 0.0%	55 - PCT 46 - 83.6% Not on Roster 24 - 43.6% 18 - 32.7% IR 12 - 21.8% 9 - 16.4% 23 - 41.8% 43 - 78.2% Not on Roster 49 - 89.1% IR 0 - 0.0% 48 - 87.3% 0 - 0.0% 55 - 100.0%	18	@ FRI	WAS	909   PCT   545   - 60.0%   40   - 4.4%   329   - 36.2%   435   - 47.9%   167   - 18.4%   165   - 18.2%   174   - 19.1%   220   - 24.2%   177   - 19.5%   34   - 3.7%   641   - 70.5%   330   - 36.3%   53   - 5.8%   797   - 87.7%
B	Total Plays-Def-Pct  11 Micah Parsons 52 KJ Henry 55 Carl Lawson 58 Mazi Smith 90 DeMarcus Lawrence 91 Tyrus Wheat 92 Carlos Watkins 93 Linval Joseph 94 Marshawn Kneeland 97 Osa Odighizuwa 98 Jordan Phillips 99 Chauncey Golston 13 DeMarvion Overshowr 18 Damone Clark 35 Marist Liufau 11 Nick Vigil 50 Eric Kendricks 57 Buddy Johnson 2 Jourdan Lewis 6 Donovan Wilson 7 Trevon Diggs	76 - PCT 69 - 90.8% Not on Roster 23 - 30.3% 52 - 68.4% 3 - 3.9% Not on Roster 13 - 17.1% 44 - 57.9% 61 - 80.3% 15 - 19.7% 29 - 38.2% 9 - 11.8% 25 - 32.9% 51 - 67.1% 68 - 89.5% 72 - 94.7%	59 - PCT 44 - 74.6% Not on Roster 33 - 55.9% 34 - 57.6% 10 - 16.9% Not on Roster 24 - 40.7% 18 - 30.5% 40 - 67.8% 19 - 32.2% 28 - 47.5% 41 - 69.5% 41 - 69.5% 43 - 57.6% 56 - 94.9%	63 - PCT 57 - 90.5% Not on Roster 8 - 12.7% 46 - 73.0% 51 - 81.0% 9 - 14.3% 13 - 20.6% 10 - 15.9% 18 - 17.5% 49 - 77.8% 12 - 19.0% 63 - 100.0% 63 - 100.0% 63 - 100.0% 63 - 98.4%	69 - PCT 57 - 82.6% Not on Roster 22 - 31.9% 26 - 37.7% 30 - 43.5% 10 - 14.5% 22 - 31.9% 36 - 52.2% 53 - 76.8% 53 - 76.8% 59 - 85.5% 5 - 7.2% 27 - 39.1% 68 - 98.6% 0 - 0.0% 51 - 73.9%	58 - PCT  30 - 51.7% 28 - 48.3% IR 35 - 60.3% 4 - 6.9% 4 - 6.9% 42 - 72.4% IR 52 - 89.7% 58 - 100.0% 0 - 0.0% 58 - 100.0% 58 - 100.0% 58 - 94.8% 55 - 94.8% 55 - 94.8%	68 - PCT 30 - 44.1% 24 - 35.3% 32 - 47.1% IR 41 - 60.3% 34 - 50.0% 29 - 42.6% IR 40 - 58.8% IR 45 - 66.2% 63 - 92.6% 55 - 80.9% 5 - 7.4% 34 - 50.0% 56 - 82.4% 56 - 82.4%	68 - PCT 0 - 0.0% 10 - 14.7% 36 - 52.9% 38 - 55.9% 32 - 47.1% 42 - 35.3% 15 - 22.1% IR 54 - 79.4% IR 54 - 79.4% 68 - 100.0% 0 - 0.0% 64 - 100.0% 65 - 95.6% 65 - 95.6% 67 - 98.5%	57 - PCT  36 - 63.2% 28 - 49.1% IR 25 - 43.9% 18 - 31.6% IR 42 - 73.7% IR 53 - 93.0% 56 - 98.2% 0 - 0.0% 57 - 100.0% 55 - 96.5% 50 - 87.7% 57 - 100.0%	68 - PCT 37 - 54.4% 43 - 63.2% 31 - 45.6% IR 19 - 27.9% 20 - 29.4% 15 - 22.1% IR 47 - 69.1% Not on Roster 54 - 79.4% 68 - 11.8% 60 - 88.2% 60 - 88.2% 60 - 88.2% 68 - 100.0% 59 - 86.8%	64 - PCT 61 - 95.3% 15 - 23.4% 43 - 67.2% IR 0 - 0.0% 12 - 18.8% IR 57 - 89.1% Not on Roster 61 - 95.3% 64 - 100.0% 64 - 100.0% 64 - 0.0% 63 - 98.4% 62 - 96.9%	70 - PCT 61 - 87.1% Not on Roster 33 - 47.1% 34 - 48.6% IR 6 - 8.6% 4 - 5.7% 19 - 27.1% 64 - 91.4% Not on Roster 56 - 80.0% 0 - 0.0% 0 - 0.0% 63 - 90.0% 0 - 0.0% 63 - 90.0% 69 - 98.6% 48 - 68.6%	63 - PCT 60 - 95.2% Not on Roster 33 - 52.4% 23 - 36.5% IR 0 - 0.0% 7 - 11.1% 10 - 15.9% 57 - 90.5% Not on Roster 59 - 93.7% 1 - 1.6% 8 - 12.7% 0 - 0.0% 63 - 100.0% 63 - 100.0% 62 - 98.4% 62 - 98.4% 62 - 98.4%	71 - PCT 53 - 74.6% Not on Roster 25 - 35.2% 32 - 45.1% IR 10 - 14.1% 14 - 19.7% 23 - 32.4% Not on Roster 61 - 85.9% Not on Roster 61 - 85.9% 0 - 0.0% 71 - 100.0% 67 - 94.4% 71 - 100.0% 67 - 94.4%	55 - PCT 46 - 83.6% Not on Roster 24 - 43.6% 18 - 32.7% IR 12 - 21.8% 9 - 16.4% 23 - 41.8% 23 - 41.8% Not on Roster 49 - 89.1% IR 0 - 0.0% 55 - 100.0% 50 - 0.0% 48 - 87.3% 50 - 90.9%	18	@ FRI	WAS	909 - PCT 545 - 60.0% 40 - 4.4% 329 - 36.2% 435 - 47.9% 167 - 18.4% 165 - 18.2% 174 - 19.1% 220 - 24.2% 177 - 19.5% 714 - 78.5% 34 - 3.7% 641 - 70.5% 709 - 78.0% 160 - 17.6% 797 - 87.7% 5 - 0.6% 681 - 74.9% 844 - 92.8% 685 - 75.4%
LB LB	Total Plays-Def-Pct  11 Micah Parsons  52 KJ Henry  55 Carl Lawson  58 Mazi Smith  90 DeMarcus Lawrence  91 Tyrus Wheat  92 Carlos Watkins  93 Linval Joseph  94 Marshawn Kneeland  97 Osa Odighizuwa  98 Jordan Phillips  99 Chauncey Golston  13 DeMarvion Overshowr  18 Damone Clark  35 Marist Liufau  14 Nick Vigil  50 Eric Kendricks  57 Buddy Johnson  2 Jourdan Lewis  6 Donovan Wilson  7 Trevon Diggs  14 Markquese Bell	76 - PCT 69 - 90.8% Not on Roster 23 - 30.3% 52 - 66.4% 3 - 3.9% Not on Roster 13 - 17.1% 44 - 57.9% 61 - 80.3% 15 - 19.7% 29 - 38.2% 9 - 11.8% 9 - 11.8% 72 - 34.2% 9 - 17.4% 68 - 89.5% 72 - 94.7% 72 - 94.7% 74 - 5.3%	59 - PCT 44 - 74.6% Not on Roster 33 - 55.9% 34 - 57.6% 10 - 16.9% Not on Roster 24 - 40.7% 18 - 30.5% 40 - 67.8% 19 - 32.2% 28 - 47.5% 39 - 66.1% 39 - 66.1% 3 - 51.6% 56 - 94.9%	63 - PCT 57 - 90.5% Not on Roster 8 - 12.7% 46 - 73.0% 51 - 81.0% 9 - 14.3% 13 - 20.6% 10 - 15.9% 53 - 84.1% 11 - 17.5% 49 - 77.8% 12 - 19.0% 63 - 100.0% 63 - 100.0% 63 - 100.0% 62 - 98.4% 1 - 1.6%	69 - PCT 57 - 82.6% Not on Roster 22 - 31.9% 26 - 37.7% 30 - 43.5% 10 - 14.5% 22 - 31.9% 36 - 52.2% 53 - 76.8% IR 25 - 36.2% 59 - 85.5% 5 - 7.2% 68 - 98.6% 0 - 0.0% 51 - 73.9% 69 - 100.0%	58 - PCT  30 - 51.7% 28 - 48.3% IR  35 - 60.3% 16 - 27.6% 22 - 37.9% 4 - 6.9% 4 - 6.9% 4 - 72.4% IR  52 - 89.7% 58 - 100.0% 0 - 0.0% 24 - 41.4% 0 - 0.0% 34 - 58.6% 0 - 0.0% 35 - 58.9%	68 - PCT 30 - 44.1% 24 - 35.3% 32 - 47.1% IR 41 - 60.3% 34 - 50.0% 29 - 42.6% IR 40 - 58.8% IR 45 - 66.2% 63 - 92.6% 55 - 80.9% 55 - 80.9% 56 - 82.4%	68 - PCT 0 - 0.0% 10 - 14.7% 36 - 52.9% 38 - 55.9% 18 - 35.3% 15 - 22.1% IR 54 - 79.4% IR 54 - 79.4% 68 - 100.0% 0 - 0.0% 34 - 50.0% 0 - 0.0% 68 - 100.0% 65 - 95.6%	57 - PCT  36 - 63.2% 28 - 49.1% IR 25 - 43.9% 16 - 28.1% IR 42 - 73.7% IR 53 - 93.0% 5 - 88.8% 0 - 0.0% 57 - 100.0% 0 - 0.0% 57 - 100.0% 57 - 100.0% 57 - 100.0% 57 - 3.5%	68 - PCT 37 - 54.4% 43 - 63.2% 31 - 45.6% IR 19 - 27.9% 20 - 29.4% Not on Roster 54 - 79.4% 48 - 70.6% 20 - 29.4% 16 - 23.5% 60 - 88.2% 0 - 0.0% 59 - 86.8% 68 - 100.0% 59 - 86.8% 3 - 4.4%	64 - PCT 61 - 95.3% 43 - 67.2% IR 0 - 0.0% 12 - 18.8% IR 57 - 89.1% Not on Roster 61 - 95.3% 64 - 100.0% 0 - 0.0% 64 - 100.0% 63 - 98.4% 62 - 96.9% 3 - 4.7%	70 - PCT 61 - 87.1% Not on Roster 33 - 47.1% 34 - 48.6% IR 6 - 8.6% 4 - 5.7% 19 - 27.1% Not on Roster 56 - 80.0% 70 - 100.0% 0 - 0.0% 63 - 90.0% 69 - 98.6%	63 - PCT 60 - 95.2% Not on Roster 33 - 52.4% 23 - 36.5% IR 0 - 0.0% 7 - 11.1% 10 - 15.9% 57 - 90.5% Not on Roster 59 - 93.7% 62 - 98.4% 1 - 1.6% 8 - 12.7% 0 - 0.0% 63 - 100.0% 62 - 98.4% IR	71 - PCT 53 - 74.6% Not on Roster 25 - 35.2% 32 - 45.1% IR 10 - 14.1% 14 - 19.7% 23 - 32.4% Not on Roster 61 - 85.9% Not on Roster 61 - 85.9% 71 - 100.0% 71 - 100.0% 71 - 100.0% 71 - 100.0% 71 - 100.0% IR	55 - PCT 46 - 83.6% Not on Roster 24 - 43.6% 18 - 32.7% IR 12 - 21.8% 9 - 16.4% 23 - 41.8% 43 - 78.2% Not on Roster 49 - 89.1% IR 0 - 0.0% 48 - 87.3% 0 - 0.0% 55 - 100.0% 0 - 0.0% 55 - 90.9%	18	@ FRI	WAS	909   PCT   545   - 60.0%   40   - 4.4%   329   - 36.2%   435   - 47.9%   167   - 18.4%   165   - 18.4%   165   - 18.2%   174   - 19.5%   34   - 3.7%   641   - 70.5%   330   - 36.3%   797   - 87.7%   641   - 74.9%   844   - 92.8%   685   - 75.4%   34   - 3.7%   641   - 74.9%   844   - 92.8%   685   - 75.4%   34   - 3.7%   34   - 3.7%   34   - 3.7%   34   - 3.7%   34   - 3.7%
0 87	Total Plays-Def-Pct  11 Micah Parsons 52 KJ Henry 55 Carl Lawson 58 Mazi Smith 90 DeMarcus Lawrence 91 Tyrus Wheat 92 Carlos Watkins 93 Linval Joseph 94 Marshawn Kneeland 97 Osa Odighizuwa 98 Jordan Phillips 99 Chauncey Golston 13 DeMarvion Overshown 18 Damone Clark 35 Marist Liufau 41 Nick Vigil 50 Eric Kendricks 57 Buddy Johnson 2 Jourdan Lewis 6 Donovan Wilson 7 Trevon Diggs 14 Markquese Bell 12 Caelen Carson	76- PCT 69- 90.8% Not on Roster 23- 30.3% 52- 68.4% 3- 3.9% Not on Roster 13- 17.1% 44- 57.9% 61- 80.3% 15- 19.7% 29- 38.2% 9- 318.2% 9- 118% 25- 32.9% 51- 67.1% 68- 89.5% 72- 94.7% 72- 94.7% 4- 5.3% 60- 78.9%	59 - PCT 44 - 74.6% Not on Roster 33 - 55.9% 34 - 57.6% 10 - 16.9% Not on Roster 24 - 40.7% 18 - 30.5% 40 - 67.8% 19 - 32.2% 41 - 69.5% 39 - 66.1% 39 - 66.1% 56 - 94.9% 55 - 93.2% 4 - 6.8% 31 - 5.5%	63 - PCT 57 - 90.5% Not on Roster 8 - 12.7% 46 - 73.0% 51 - 81.0% 9 - 14.3% 13 - 20.6% 10 - 15.9% 10 - 15.9% 49 - 77.8% 12 - 19.0% 63 - 100.0% 63 - 100.0% 62 - 98.4% 1 - 1.6% 62 - 98.4%	65 - PCT 57 - 82.6% Not on Roster 22 - 31.9% 26 - 37.7% 30 - 43.5% 10 - 14.5% 22 - 31.9% 36 - 52.2% 53 - 76.8% IR 25 - 36.2% 59 - 85.5% 5 - 7.2% 68 - 98.6% 0 - 0.0% 68 - 98.6%	58 - PCT  30 - 51.7% 28 - 48.3% IR 35 - 60.3% 16 - 27.6% 22 - 37.9% 4 - 6.9% 42 - 72.4% IR 52 - 89.7% 58 - 100.0% 0 - 0.0% 58 - 100.0% 58 - 100.0% 58 - 100.0% 69 - 0.0% 58 - 100.0% 0 - 0.0% 58 - 100.0% 0 - 0.0%	68 - PCT 30 - 44.1% 24 - 35.3% 32 - 47.1% IR 41 - 60.3% 29 - 42.6% IR 40 - 58.8% IR 45 - 66.2% 63 - 92.6% 55 - 80.9% 17 - 25.0% 5 - 7.4% 34 - 50.0% 56 - 82.4% 54 - 79.4% 14 - 20.6%	68 - PCT 0 - 0.0% 10 - 14.7% 36 - 52.9% 38 - 55.9% 18 - 35.3% 15 - 22.1% 18 - 22.1% 18 - 79.4% 18 - 85.3% 68 - 100.0% 0 - 0.0% 68 - 100.0% 0 - 0.0% 65 - 95.6% 67 - 98.5% 3 - 4.4%	57 - PCT  36 - 63.2% 28 - 49.1% IR 25 - 43.9% 16 - 28.1% 18 - 31.6% IR 42 - 73.7% IR 53 - 93.0% 56 - 98.2% 0 - 0.0% 5 - 8.8% 0 - 0.0% 57 - 100.0% 55 - 96.5% 50 - 87.7% 57 - 100.0% 2 - 3.5% 54 - 94.7%	68 - PCT 37 - 54.4% 43 - 63.2% 31 - 45.6% IR 19 - 27.9% 20 - 29.4% 15 - 22.1% IR 47 - 69.1% Not on Roster 54 - 79.4% 48 - 70.6% 20 - 29.4% 16 - 23.5% 8 - 11.8% 60 - 88.2% 0 - 0.0% 59 - 86.8% 3 - 4.4% 45 - 66.2%	64 - PCT 61 - 95.3% 15 - 23.4% 43 - 67.2% IR 0 - 0.0% 12 - 18.8% 12 - 18.8% 161 - 95.3% 64 - 100.0% 64 - 100.0% 64 - 100.0% 64 - 100.0% 63 - 98.4% 62 - 96.9% 3 - 4.7% 0 - 0.0%	70 - PCT 61 - 87.1% Not on Roster 33 - 47.1% 34 - 48.6% IR 6 - 8.6% 4 - 5.7% 64 - 91.4% Not on Roster 70 - 100.0% 0 - 0.0% 63 - 90.0% 63 - 90.0% 64 - 98.6% 65 - 80.0%	63 - PCT 60 - 95.2% Not on Roster 33 - 52.4% 23 - 36.5% IR 0 - 0.0% 7 - 11.1% 10 - 15.9% 57 - 90.5% Not on Roster 59 - 93.7% 62 - 98.4% 1 - 1.6% 63 - 100.0% 63 - 100.0% 62 - 98.4% IR IR	71 - PCT 53 - 74.6% Not on Roster 25 - 35.2% 32 - 45.1% IR 10 - 14.1% 14 - 19.7% 61 - 85.9% Not on Roster 61 - 85.9% So - 70.4% 0 - 0.0% 71 - 100.0% 71 - 100.0% 71 - 100.0% 71 - 100.0% 71 - 100.0% R IR	55 - PCT 46 - 83.6% Not on Roster 24 - 43.6% 18 - 32.7% IR 12 - 21.8% 9 - 16.4% 43 - 78.2% Not on Roster 49 - 89.1% IR 0 - 0.0% 48 - 87.3% 0 - 0.0% 48 - 87.3% 50 - 90.9% IR IR	18	@ FRI	WAS	909 - PCT 545 - 60.0% 40 - 4.4% 329 - 36.2% 435 - 47.9% 167 - 18.4% 165 - 18.2% 174 - 19.1% 220 - 24.2% 177 - 19.5% 714 - 78.5% 34 - 3.7% 641 - 70.5% 709 - 78.0% 160 - 17.6% 330 - 36.3% 53 - 5.8% 797 - 87.7% 5 - 0.6% 681 - 74.9% 684 - 72.8% 685 - 75.4% 34 - 3.7% 685 - 75.4%
0 R3	Total Plays-Def-Pct  11 Micah Parsons  52 KJ Henry  55 Carl Lawson  58 Mazi Smith  90 DeMarcus Lawrence  91 Tyrus Wheat  92 Carlos Watkins  93 Linval Joseph  94 Marshawn Kneeland  97 Osa Odighizuwa  98 Jordan Phillips  99 Chauncey Golston  13 DeMarvion Overshowr  18 Damone Clark  35 Marist Liufau  14 Nick Vigil  50 Eric Kendricks  57 Buddy Johnson  2 Jourdan Lewis  6 Donovan Wilson  7 Trevon Diggs  14 Markquese Bell	76- PCT 69- 90.8% Not on Roster 23- 30.3% 52- 68.4% 3- 3.9% Not on Roster 13- 17.1% 44- 57.9% 61- 80.3% 15- 19.7% 29- 38.2% 9- 318.2% 9- 118% 25- 32.9% 51- 67.1% 68- 89.5% 72- 94.7% 72- 94.7% 4- 5.3% 60- 78.9%	59 - PCT 44 - 74.6% Not on Roster 33 - 55.9% 34 - 57.6% 10 - 16.9% Not on Roster 24 - 40.7% 18 - 30.5% 40 - 67.8% 19 - 32.2% 28 - 47.5% 39 - 66.1% 39 - 66.1% 3 - 51.6% 56 - 94.9%	63 - PCT 57 - 90.5% Not on Roster 8 - 12.7% 46 - 73.0% 51 - 81.0% 9 - 14.3% 13 - 20.6% 10 - 15.9% 53 - 84.1% 11 - 17.5% 49 - 77.8% 12 - 19.0% 63 - 100.0% 63 - 100.0% 63 - 100.0% 62 - 98.4% 1 - 1.6%	69 - PCT 57 - 82.6% Not on Roster 22 - 31.9% 26 - 37.7% 30 - 43.5% 10 - 14.5% 22 - 31.9% 36 - 52.2% 53 - 76.8% IR 25 - 36.2% 59 - 85.5% 5 - 7.2% 68 - 98.6% 0 - 0.0% 51 - 73.9% 69 - 100.0%	58 - PCT  30 - 51.7% 28 - 48.3% IR 35 - 60.3% 4 - 6.9% 4 - 6.9% 42 - 72.4% IR 52 - 89.7% 58 - 100.0% 0 - 0.0% 58 - 100.0% 58 - 100.0% 58 - 94.8% 55 - 94.8% 55 - 94.8%	68 - PCT  30 - 44.1% 24 - 35.3% 32 - 47.1% IR 41 - 60.3% 34 - 50.0% 29 - 42.6% IR 40 - 58.8% IR 45 - 66.2% 63 - 92.6% 55 - 80.9% 5 - 7.4% 34 - 50.0% 56 - 82.4% 56 - 82.4%	68 - PCT 0 - 0.0% 10 - 14.7% 36 - 52.9% 38 - 55.9% 18 - 35.3% 15 - 22.1% 18 - 22.1% 18 - 79.4% 18 - 85.3% 68 - 100.0% 0 - 0.0% 68 - 100.0% 0 - 0.0% 65 - 95.6% 67 - 98.5% 3 - 4.4%	57 - PCT  36 - 63.2% 28 - 49.1% IR 25 - 43.9% 16 - 28.1% 18 - 31.6% IR 42 - 73.7% IR 53 - 93.0% 56 - 98.2% 0 - 0.0% 5 - 8.8% 0 - 0.0% 57 - 100.0% 55 - 96.5% 50 - 87.7% 57 - 100.0% 2 - 3.5% 54 - 94.7%	68 - PCT 37 - 54.4% 43 - 63.2% 31 - 45.6% IR 19 - 27.9% 20 - 29.4% Not on Roster 54 - 79.4% 48 - 70.6% 20 - 29.4% 16 - 23.5% 60 - 88.2% 0 - 0.0% 59 - 86.8% 68 - 100.0% 59 - 86.8% 3 - 4.4%	64 - PCT 61 - 95.3% 43 - 67.2% IR 0 - 0.0% 12 - 18.8% IR 57 - 89.1% Not on Roster 61 - 95.3% 64 - 100.0% 0 - 0.0% 64 - 100.0% 63 - 98.4% 62 - 96.9% 3 - 4.7%	70 - PCT 61 - 87.1% Not on Roster 33 - 47.1% 34 - 48.6% IR 6 - 8.6% 4 - 5.7% 19 - 27.1% 64 - 91.4% Not on Roster 56 - 80.0% 0 - 0.0% 0 - 0.0% 63 - 90.0% 0 - 0.0% 63 - 90.0% 69 - 98.6% 48 - 68.6%	63 - PCT 60 - 95.2% Not on Roster 33 - 52.4% 23 - 36.5% IR 0 - 0.0% 7 - 11.1% 10 - 15.9% 57 - 90.5% Not on Roster 59 - 93.7% 62 - 98.4% 1 - 1.6% 63 - 100.0% 63 - 100.0% 62 - 98.4% IR IR	71 - PCT 53 - 74.6% Not on Roster 25 - 35.2% 32 - 45.1% IR 10 - 14.1% 14 - 19.7% 23 - 32.4% Not on Roster 61 - 85.9% Not on Roster 61 - 85.9% 71 - 100.0% 71 - 100.0% 71 - 100.0% 71 - 100.0% 71 - 100.0% IR	55 - PCT 46 - 83.6% Not on Roster 24 - 43.6% 18 - 32.7% IR 12 - 21.8% 9 - 16.4% 23 - 41.8% 43 - 78.2% Not on Roster 49 - 89.1% IR 0 - 0.0% 48 - 87.3% 0 - 0.0% 55 - 100.0% 0 - 0.0% 55 - 90.9%	18	@ FRI	WAS	909   PCT   545   - 60.0%   40   - 4.4%   329   - 36.2%   435   - 47.9%   167   - 18.4%   165   - 18.4%   165   - 18.2%   174   - 19.5%   34   - 3.7%   641   - 70.5%   330   - 36.3%   797   - 87.7%   641   - 74.9%   844   - 92.8%   685   - 75.4%   34   - 3.7%   641   - 74.9%   844   - 92.8%   685   - 75.4%   34   - 3.7%   34   - 3.7%   34   - 3.7%   34   - 3.7%   34   - 3.7%
B LB	Total Plays-Def-Pct  11 Micah Parsons 52 KJ Henry 55 Carl Lawson 58 Mazi Smith 90 DeMarcus Lawrence 91 Tyrus Wheat 92 Carlos Watkins 93 Linval Joseph 94 Marshawn Kneeland 97 Osa Odighizuwa 98 Jordan Phillips 99 Chauncey Golston 13 DeMarvion Overshown 18 Damone Clark 35 Marist Liufau 41 Nick Vigil 50 Eric Kendricks 57 Buddy Johnson 2 Jourdan Lewis 6 Donovan Wilson 7 Trevon Diggs 14 Markquese Bell 21 Caelen Carson 24 Israel Mukuamu 25 Andrew Booth 26 DaRon Bland	76- PCT 69- 90.8% Not on Roster 23- 30.3% 52- 68.4% 3- 3.9% Not on Roster 13- 17.1% 44- 57.9% 61- 80.3% 15- 19.7% 29- 38.2% 9- 318.2% 9- 118% 25- 32.9% 51- 67.1% 68- 89.5% 72- 94.7% 72- 94.7% 4- 5.3% 60- 78.9%	59 - PCT 44 - 74.6% Not on Roster 33 - 55.9% 34 - 57.6% 10 - 16.9% Not on Roster 24 - 40.7% 18 - 30.5% 40 - 67.8% 19 - 32.2% 41 - 69.5% 39 - 66.1% 39 - 66.1% 56 - 94.9% 55 - 93.2% 4 - 6.8% 31 - 5.5%	63 - PCT 57 - 90.5% Not on Roster 8 - 12.7% 46 - 73.0% 51 - 81.0% 9 - 14.3% 13 - 20.6% 10 - 15.9% 10 - 15.9% 49 - 77.8% 12 - 19.0% 63 - 100.0% 63 - 100.0% 62 - 98.4% 1 - 1.6% 62 - 98.4%	69 - PCT 57 - 82.6% Not on Rosster 22 - 31.9% 30 - 43.5% 10 - 14.5% 22 - 31.9% 36 - 52.2% 53 - 76.8% IR 25 - 36.2% 59 - 85.5% 5 - 7.2% 27 - 39.1% 68 - 98.6% 69 - 100.0% 69 - 100.0% 68 - 98.6% 27 - 39.1% IR	58 - PCT  30 - 51.7% 28 - 48.3% 18 35 - 60.3% 4 - 6.9% 4 - 6.9% 4 - 72.4% 18 52 - 89.7% 58 - 100.0% 0 - 0.0% 58 - 100.0% 58 - 100.0% 58 - 100.0% 0 - 0.0% 34 - 58.6% 55 - 94.8% 55 - 94.8% 55 - 94.8% 56 - 100.0% 18	68 - PCT 30 - 44.1% 24 - 35.3% 32 - 47.1% IR 41 - 60.3% 29 - 42.6% IR 40 - 58.8% IR 45 - 66.2% 63 - 92.6% 55 - 80.9% 55 - 7.4% 34 - 50.0% 54 - 79.4% 14 - 20.6% 2 - 2.9% 11 - 16.2% IR	68 - PCT 0 - 0.0% 10 - 14.7% 36 - 52.9% 38 - 55.9% 31 - 47.1% 24 - 35.3% 15 - 22.1% IR 54 - 79.4% IR 58 - 85.3% 68 - 100.0% 0 - 0.0% 68 - 100.0% 68 - 100.0% 67 - 95.6% 67 - 98.5% 3 - 4.4% IR	57 - PCT  36 - 63.2% 28 - 49.1% 18 - 49.1% 16 - 28.1% 18 - 31.6% 1R  42 - 73.7% 18 - 31.6% 18  53 - 93.0% 56 - 98.2% 0 - 0.0% 57 - 100.0% 57 - 100.0% 2 - 3.5% 50 - 98.7% 51 - 3.5% 0 - 0.0% 18	68 - PCT 37 - 54.4% 43 - 63.2% 31 - 45.6% IR 19 - 27.9% 20 - 29.4% 15 - 22.1% IR 47 - 69.1% Not on Roster 54 - 79.4% 48 - 70.6% 20 - 29.4% 60 - 88.2% 60 - 88.2% 60 - 88.2% 59 - 86.8% 3 - 4.4% 45 - 66.2% 21 - 30.9%	64 - PCT 61 - 95.3% 15 - 23.4% 43 - 67.2% IR 0 - 0.0% 12 - 18.8% 12 - 18.8% 157 - 89.1% Not on Roster 61 - 95.3% 64 - 100.0% 0 - 0.0% 64 - 100.0% 64 - 100.0% 62 - 96.9% 3 - 4.7% 0 - 0.0% 88 - 59.4%	70 - PCT 61 - 87.1% Not on Roster 33 - 47.1% 34 - 48.6% IR 6 - 8.6% 4 - 5.7% 19 - 27.1% Not on Roster 56 - 80.0% 70 - 100.0% 0 - 0.0% 63 - 90.0% 63 - 90.0% 63 - 90.0% 68 - 68.6% IR 15 - 21.4% 58 - 82.9%	63 - PCT 60 - 95.2% Not on Roster 33 - 52.4% 23 - 36.5% IR 0 - 0.0% 7 - 11.1% 10 - 15.9% 57 - 90.5% Not on Roster 59 - 93.7% 62 - 98.4% 1 - 1.6% 63 - 100.0% 63 - 100.0% 62 - 98.4% IR IR IR IR IR IR IR IR IR IR	71 - PCT 53 - 74.6% Not on Roster 25 - 35.2% 32 - 45.1% IR 10 - 14.1% 14 - 19.7% 23 - 32.4% 61 - 85.9% Not on Roster 61 - 85.9% 0 - 0.0% 71 - 100.0% 71 - 100.0% 71 - 100.0% 71 - 9.9% 71 - 100.0% 71 - 100.0%	55 - PCT 46 - 83.6% Not on Roster 24 - 43.6% 18 - 32.7% 18 - 32.7% 19 - 16.4% 23 - 41.8% 23 - 41.8% 23 - 41.8% Not on Roster 49 - 89.1% 0 - 0.0% 48 - 87.3% 0 - 0.0% 48 - 87.3% 50 - 90.9% IR IR 17 - 30.9% 18 - 30.9% 22 - 40.0% 55 - 100.0%	18	@ FRI	WAS	909   PCT   545   60.0%   40   4.4%   329   36.2%   47.9%   167   18.4%   165   -18.4%   165   -18.5%   714   -19.5%   714   -78.5%   34   -3.7%   641   -7.0.5%   709   -78.0%   160   -17.6%   330   -36.3%   53   -5.8%   797   -87.7%   5   -0.6%   681   -74.9%   685   -75.4%   34   -3.7%   685   -75.4%   34   -3.7%   686   -2.2%   686   -2.2%   686   -2.7.7%   186   -2.0.5%   60   -6.6%   242   -26.6%   -26.6%   242   -26.6%
B LB D	Total Plays-Def-Pct  11 Micah Parsons 52 KJ Henry 55 Carl Lawson 58 Mazi Smith 90 DeMarcus Lawrence 91 Tyrus Wheat 92 Carlos Watkins 93 Linval Joseph 94 Marshawn Kneeland 97 Osa Odighizuwa 98 Jordan Phillips 99 Chauncey Golston 13 DeMarvion Overshowr 18 Damone Clark 55 Marist Liufau 14 Nick Vigil 150 Eric Kendricks 157 Buddy Johnson 12 Jourdan Lewis 150 Donovan Wilson 15 Trevon Diggs 14 Markquese Bell 15 Caelen Carson 16 Israel Mukuamu 17 Andrew Booth 17 DaRon Bland 18 DaRon Bland 19 DaRon Bland	76 - PCT 69 - 90.8% Not on Roster 23 - 30.3% 52 - 68.4% 3 - 3.9% Not on Roster 13 - 17.1% 44 - 57.9% 61 - 80.3% 15 - 19.7% 29 - 38.2% 9 - 11.8% 26 - 34.2% 9 - 11.8% 51 - 67.1% 68 - 89.5% 72 - 94.7% 4 - 5.3% 60 - 78.9% 16 - 21.1%	59 - PCT 44 - 74.6% Not on Roster 33 - 55.9% 34 - 57.6% 10 - 16.9% Not on Roster 24 - 40.7% 18 - 30.5% 40 - 67.8% 19 - 32.2% 28 - 47.5% 41 - 69.5% 39 - 66.1% 56 - 94.9% 34 - 57.6% 56 - 94.9% 34 - 6.8% 31 - 52.5% 3 - 5.1%	63 - PCT 57 - 90.5% Not on Roster 8 - 12.7% 46 - 73.0% 16 - 15.9% 17 - 15.9% 18 - 10.0% 9 - 14.3% 10 - 15.9% 13 - 20.6% 10 - 15.9% 14 - 17.5% 49 - 77.8% 12 - 19.0% 29 - 46.0% 63 - 100.0% 63 - 100.0% 63 - 100.0% 62 - 98.4% 0 - 0.0% 62 - 98.4% 0 - 0.0% 62 - 98.4% 0 - 0.0%	69 - PCT 57 - 82.6% Not on Roster 22 - 31.9% 26 - 37.7% 30 - 43.5% 10 - 14.5% 22 - 31.9% 36 - 52.2% 53 - 76.8% 53 - 76.8% 55 - 36.2% 59 - 85.5% 5 - 7.2% 27 - 39.1% 68 - 98.6% 0 - 0.0% 51 - 73.9% 69 - 100.0% 68 - 98.6% 2 - 2.9% 27 - 39.1% 1R 33 - 47.8%	58 - PCT  30 - 51.7% 28 - 48.3% IR 35 - 60.3% 4 - 6.9% 42 - 72.4% 42 - 72.4% 58 - 100.0% 0 - 0.0% 58 - 100.0% 0 - 0.0% 34 - 58.6% 55 - 94.8% 0 - 0.0% 3 - 5.2% 0 - 0.0% IR 58 - 100.0%	68 - PCT  30 - 44.1% 24 - 35.3% 32 - 47.1% IR  41 - 60.3% 34 - 50.0% 18 - 42.6% IR  40 - 58.8% IR  45 - 66.2% 63 - 92.6% 55 - 80.9% 28 - 41.2% 56 - 82.4% 14 - 20.6% 14 - 20.6% 11 - 16.2% IR  65 - 95.6%	68 - PCT 0 - 0.0% 10 - 14.7% 36 - 52.9% 38 - 55.9% IR 32 - 47.1% IR 54 - 79.4% IR 58 - 85.3% 68 - 100.0% 0 - 0.0% 34 - 50.0% 0 - 0.0% 68 - 100.0% 65 - 95.6% 67 - 98.5% 37 - 4.4% 15 - 22.1% IR 16 - 20.0% 17 - 20.0% 18 - 100.0% 19 - 20.0% 10 - 20.0% 10 - 30.0% 10 - 30.0% 11 - 30.0% 12 - 30.0% 13 - 30.0% 14 - 30.0% 16 - 30.0% 17 - 30.0% 18 - 30.0% 19 - 30.0% 10 - 30.0% 11 - 30.0% 12 - 30.0% 13 - 30.0% 14 - 30.0% 16 - 30.0% 17 - 30.0% 18 - 30.0% 19 - 30.0% 10 - 30.0% 10 - 30.0% 10 - 30.0% 11 - 30.0% 12 - 30.0% 13 - 30.0% 14 - 30.0% 16 - 30.0% 17 - 30.0% 18 - 30.0% 18 - 30.0% 19 - 30.0% 10 - 30.	57 - PCT  36 - 63.2% 28 - 49.1% IR 25 - 43.9% 16 - 28.1% 18 - 31.6% IR 42 - 73.7% IR 55 - 98.2% 0 - 0.0% 5 - 8.8% 0 - 0.0% 57 - 100.0% 57 - 100.0% 2 - 3.5% 54 - 94.7% 13 - 22.8% 0 - 0.0% IR IR	68 - PCT 37 - 54.4% 43 - 63.2% 31 - 45.6% IR 19 - 27.9% 15 - 22.1% IR 47 - 69.1% Not on Roster 54 - 79.4% 48 - 70.6% 20 - 29.4% 16 - 23.5% 60 - 88.2% 60 - 88.2% 68 - 10.8% 68 - 10.8% 3 - 4.4% 45 - 66.2% 21 - 30.9%	64 - PCT 61 - 95.3% 15 - 23.4% 43 - 67.2% IR 0 - 0.0% 12 - 18.8% IR 57 - 89.1% Not on Roster 61 - 95.3% 64 - 100.0% 0 - 0.0% 64 - 100.0% 0 - 0.0% 63 - 98.4% 62 - 96.9% 3 - 4.7% 0 - 0.0% IR	70 - PCT 61 - 87.1% Not on Roster 33 - 47.1% 34 - 48.6% IR 6 - 8.6% 4 - 5.7% 19 - 27.1% Not on Roster 56 - 80.0% 0 - 0.0% 63 - 90.0% 63 - 90.0% 69 - 98.6% 48 - 68.6% IR	63 - PCT 60 - 95.2% Not on Roster 33 - 52.4% 23 - 36.5% IR 0 - 0.0% 7 - 11.1% 10 - 15.9% 57 - 90.5% Not on Roster 59 - 93.7% 62 - 98.4% 1 - 1.6% 8 - 12.7% 0 - 0.0% 63 - 100.0% 62 - 98.4% IR IR 34 - 54.0% 58 - 92.1% IR	71 - PCT 53 - 74.6% Not on Roster 25 - 35.2% 32 - 45.1% IR 10 - 14.1% 14 - 19.7% 23 - 32.4% Not on Roster 61 - 85.9% Not on Roster 61 - 85.9% 0 - 0.0% 71 - 100.0% 67 - 94.4% 71 - 100.0% IR IR 7 - 9.9% 71 - 100.0% 0 - 0.0%	55 - PCT 46 - 83.6% Not on Roster 24 - 43.6% 18 - 32.7% IR 12 - 21.8% 9 - 16.4% 23 - 41.8% Not on Roster 49 - 89.1% IR 0 - 0.0% 48 - 87.3% 50 - 0.0% 55 - 100.0% 56 - 90.9% IR IR 17 - 30.9% 22 - 40.0% 55 - 100.0% 55 - 100.0% 33 - 60.0%	18	@ FRI	WAS	909   PCT   545   -60.0%   40   -4.4%   329   -36.2%   435   -47.9%   167   -18.4%   165   -18.4%   165   -18.4%   165   -18.2%   174   -19.5%   34   -3.7%   34   -3.7%   34   -3.7%   353   -36.3%   55   -5.8%   797   -87.7%   641   -70.5%   681   -74.9%   844   -92.8%   685   -75.4%   34   -3.7%   252   -2.7.7%   60   -6.6%   242   -26.6%   242   -26.6%   245   -3.7%   25.3%   60   -6.6%   242   -2.3.7%   25.3%   25.3%   60   -6.6%   242   -2.3.7%   25.3%
B LB	Total Plays-Def-Pct  11 Micah Parsons 52 KJ Henry 55 Carl Lawson 58 Mazi Smith 90 DeMarcus Lawrence 91 Tyrus Wheat 92 Carlos Watkins 93 Linval Joseph 94 Marshawn Kneeland 97 Osa Odighizuwa 98 Jordan Phillips 99 Chauncey Golston 13 DeMarvion Overshowr 18 Damone Clark 35 Marist Liufau 41 Nick Vigil 50 Eric Kendricks 57 Buddy Johnson 2 Jourdan Lewis 6 Donovan Wilson 7 Trevon Diggs 14 Markquese Bell 11 Caelen Carson 24 Israel Mukuamu 25 Andrew Booth 26 DaRon Bland 27 Amani Oruwariye 28 Malik Hooker	76 - PCT 69 - 90.8% Not on Roster 23 - 30.3% 52 - 68.4% 3 - 3.9% Not on Roster 13 - 17.1% 44 - 57.9% 61 - 80.3% 15 - 19.7% 29 - 38.2% 9 - 11.8% 25 - 32.9% 51 - 67.1% 68 - 89.5% 72 - 94.7% 72 - 94.7% 4 - 5.3% 60 - 78.9% 16 - 21.1%	59 - PCT 44 - 74.6% Not on Roster 33 - 55.9% 34 - 57.6% 10 - 16.9% Not on Roster 24 - 40.7% 18 - 30.5% 40 - 67.8% 19 - 32.2% 41 - 69.5% 39 - 66.1% 3 - 5.1% 56 - 94.9% 55 - 93.2% 4 - 6.8% 3 - 5.1% IR 54 - 91.5%	63 - PCT 57 - 90.5% Not on Roster 8 - 12.7% 46 - 73.0% 51 - 81.0% 9 - 14.3% 10 - 15.9% 10 - 15.9% 11 - 17.5% 49 - 77.8% 12 - 19.0% 63 - 100.0% 63 - 100.0% 62 - 98.4% 0 - 0.0% IR 1 - 1.6% 1 - 1.6%	65 - PCT 57 - 82.6% Not on Rosster 22 - 31.9% 26 - 37.7% 30 - 43.5% 10 - 14.5% 22 - 31.9% 36 - 52.2% 36 - 52.2% 53 - 76.8% IR 25 - 36.2% 59 - 85.5% 5 - 7.2% 68 - 98.6% 0 - 0.0% 68 - 98.6% 2 - 2.9% 2 - 2.9% 2 - 2.9% 31 - 47.8% 66 - 95.7%	58 - PCT  30 - 51.7% 28 - 48.3% IR 35 - 60.3% 16 - 27.6% 22 - 37.9% 4 - 6.9% 4 - 6.9% 4 - 6.9% 58 - 100.0% 0 - 0.0% 58 - 100.0% 0 - 0.0% 34 - 58.6% 58 - 100.0% 0 - 0.0% 3 - 52.% 0 - 0.0% 3 - 5.2% 0 - 0.0% 58 - 100.0% 58 - 100.0%	68 - PCT  30 - 44.1% 24 - 35.3% 32 - 47.1%  41 - 60.3% 29 - 42.6%  IR  40 - 58.8%  IR  40 - 58.8%  IR  45 - 66.2% 63 - 92.6% 55 - 80.9% 55 - 80.9% 55 - 7.4% 34 - 50.0% 54 - 79.4% 14 - 20.6% 11 - 16.2% 16 - 82.4% 56 - 82.4% 57 - 83.8%	68 - PCT 0 - 0.0% 10 - 14.7% 36 - 52.9% 38 - 55.9% 18 32 - 47.1% 24 - 35.3% 15 - 22.1% 18 54 - 79.4% 18 58 - 85.3% 68 - 100.0% 0 - 0.0% 68 - 100.0% 0 - 0.0% 65 - 95.6% 67 - 98.5% 3 - 4.4% 15 - 22.1% 18 18 19 10 10 10 10 10 10 10 10 10 10 10 10 10	57 - PCT  36 - 63.2% 28 - 49.1% IR 42 - 43.9% 18 - 31.6% IR 42 - 73.7% IR 53 - 93.0% 56 - 98.2% 0 - 0.0% 5 - 8.8% 0 - 0.0% 57 - 100.0% 2 - 3.5% 50 - 87.7% 57 - 100.0% 2 - 3.5% 13 - 22.8% 0 0.0% IR 55 - 96.5% IR	68 - PCT 37 - 54.4% 43 - 63.2% 31 - 45.6% IR 19 - 27.9% 20 - 29.4% 15 - 22.1% IR 47 - 69.1% Not on Roster 54 - 79.4% 48 - 70.6% 20 - 29.4% 16 - 23.5% 8 - 11.8% 60 - 88.2% 0 - 0.0% 59 - 86.8% 3 - 4.4% 21 - 30.9% IR IR	64 - PCT 61 - 95.3% 15 - 23.4% 43 - 67.2% IR 0 - 0.0% 12 - 18.8% IR 57 - 89.1% Not on Roster 61 - 95.3% 64 - 100.0% 0 - 0.0% 64 - 100.0% 0 - 0.0% 63 - 98.4% 62 - 96.9% 3 - 4.7% 0 - 0.0% 38 - 59.4% IR IR	70 - PCT 61 - 87.1% Not on Roster 33 - 47.1% 34 - 48.6% IR 6 - 8.6% 4 - 5.7% 19 - 27.1% 64 - 91.4% Not on Roster 70 - 100.0% 0 - 0.0% 0 - 0.0% 69 - 98.6% 48 - 68.6% IR 15 - 21.4% 58 - 82.9% IR	63 - PCT 60 - 95.2% Not on Roster 33 - 52.4% 23 - 36.5% IR 0 - 0.0% 7 - 11.1% 10 - 15.9% 57 - 90.5% Not on Roster 59 - 93.7% 62 - 98.4% 1 - 1.6% 63 - 100.0% 62 - 98.4% IR IR 34 - 54.0% 58 - 92.1% IR 63 - 100.0%	71 - PCT 53 - 74.6% Not on Roster 25 - 35.2% 32 - 45.1% IR 10 - 14.1% 14 - 19.7% 61 - 85.9% Not on Roster 61 - 85.9% So - 70.4% 23 - 32.4% 0 - 0.0% 71 - 100.0% 0 - 0.0% 71 - 100.0% IR IR 7 - 9.9% 71 - 100.0% 0 - 0.0% 71 - 100.0% 0 - 0.0% 71 - 100.0% 1R IR 7 - 9.9%	55 - PCT 46 - 83.6% Not on Roster 24 - 43.6% 18 - 32.7% 18 - 32.7% 19 - 16.4% 43 - 78.2% Not on Roster 49 - 89.1% 0 - 0.0% 48 - 87.3% 0 - 0.0% 48 - 87.3% 0 - 0.0% 48 - 87.3% 50 - 90.9% 18 R 19 - 89.1% 10 - 10.0% 10	18	@ FRI	WAS	909   PCT   545   60.0%   40   4.4%   329   36.2%   47.9%   167   18.4%   165   174   -1   19.1%   220   -2 4.2%   177   -1   19.5%   714   -7 8.5%   34   -3 ,7%   260   -3 6.3%   53   -5 8%   797   -8 7.7%   661   -7 4.9%   685   -7 5.4%   34   -3 ,7%   252   -2 ,7.7%   186   -2 0.5%   242   -2 6.6%   245   -2 3.7%   873   -9 6.0%   687   -9 6.0%   245   -2 3.7%   873   -9 6.0%   26.6%   27.5%   27.7%   286   -2 2.7.7%   286   -2 2.7.7%   286   -2 2.7.7%   286   -2 2.7.7%   286   -2 2.7.7%   286   -2 2.7.7%   286   -2 2.7.7%   286   -2 2.7.7%   286   -2 2.7.7%   286   -2 2.7.7%   286   -2 2.7.7%   286   -2 2.7.7%   286   -2 2.7.7%   286   -2 2.7.7%   287   -2 2.7.7%
B LB	Total Plays-Def-Pct  11 Micah Parsons 52 KJ Henry 55 Carl Lawson 58 Mazi Smith 90 DeMarcus Lawrence 91 Tyrus Wheat 92 Carlos Watkins 93 Linval Joseph 94 Marshawn Kneeland 97 Osa Odighizuwa 98 Jordan Phillips 99 Chauncey Golston 13 DeMarvion Overshowr 18 Damone Clark 35 Marist Lufau 11 Nick Vigil 50 Eric Kendricks 57 Buddy Johnson 2 Jourdan Lewis 6 Donovan Wilson 7 Trevon Diggs 14 Markquese Bell 11 Caelen Carson 12 Israel Mukuamu 125 Andrew Booth 120 DaRon Bland 121 Amani Oruwariye 13 Malik Hooker 14 Malik Hooker 15 Kallik Hooker 16 Mary Goldwin	76 - PCT 69 - 90.8% Not on Roster 23 - 30.3% 52 - 68.4% 3 - 3.9% Not on Roster 13 - 17.1% 44 - 57.9% 61 - 80.3% 15 - 19.7% 29 - 38.2% 9 - 11.8% 25 - 32.9% 51 - 67.1% 68 - 89.5% 72 - 94.7% 4 - 5.3% 60 - 78.9% 61 - 21.1%	59 - PCT 44 - 74.6% Not on Roster 33 - 55.9% 34 - 57.6% 10 - 16.9% Not on Roster 24 - 40.7% 18 - 30.5% 40 - 67.8% 41 - 69.5% 41 - 69.5% 41 - 69.5% 41 - 69.5% 42 - 47.5% 43 - 57.6% 56 - 94.9% 4 - 6.8% 3 - 51.8% 57.6% 58 - 51.8% 58 - 51.8% 58 - 51.8% 58 - 51.8% 58 - 51.8% 58 - 51.8% 58 - 51.8% 58 - 51.8% 58 - 51.8% 58 - 51.8% 58 - 51.8% 58 - 51.8%	63 - PCT 57 - 90.5% Not on Roster 8 - 12.7% 46 - 73.0% 51 - 81.0% 9 - 14.3% 13 - 20.6% 10 - 15.9% 10 - 15.9% 11 - 17.5% 49 - 77.8% 12 - 19.0% 63 - 100.0% 63 - 100.0% 62 - 98.4% 1 - 1.6% 62 - 98.4% 0 - 0.0% 63 - 100.0% 63 - 100.0% 63 - 100.0% 64 - 100.0% 65 - 100.0% 66 - 0.0% 67 - 0.0% 68 - 0.0% 68 - 0.0% 69 - 0.0% 60 - 0.0% 60 - 0.0% 60 - 0.0% 60 - 0.0% 61 - 0.0%	69 - PCT 57 - 82.6% Not on Rosster 22 - 31.9% 36 - 37.7% 30 - 43.5% 10 - 14.5% 22 - 31.9% 36 - 52.2% 18 - 53 - 76.8% 18 - 53 - 76.8% 59 - 85.5% 5 - 7.2% 68 - 98.6% 69 - 100.0% 68 - 98.6% 69 - 100.0% 68 - 98.6% 69 - 100.0% 2 - 2.9% 27 - 39.1% 18 - 39.6% 69 - 100.0% 68 - 98.6% 69 - 98.6% 69 - 98.6% 69 - 98.6% 69 - 98.6% 60 - 0.0% 61 - 73.9% 62 - 2.9% 63 - 74.8% 66 - 95.7% 66 - 95.7% 67 - 0.0%	58 - PCT  30 - 51.7% 28 - 48.3% IR 35 - 60.3% 4 - 6.9% 4 - 6.9% 4 - 72.4% IR 52 - 89.7% 58 - 100.0% 0 - 0.0% 58 - 100.0% 0 - 0.0% 34 - 58.6% 55 - 94.8% 0 - 0.0% 3 - 5.2% 0 - 0.0% 3 - 5.2% 0 - 0.0% 58 - 100.0% 58 - 100.0% 58 - 100.0% 0 - 0.0%	68 - PCT  30 - 44.1% 24 - 35.3% 32 - 47.1% IR 41 - 60.3% 34 - 50.0% 29 - 42.6% IR  40 - 58.8% IR  45 - 66.2% 63 - 92.6% 55 - 80.9% 55 - 80.9% 56 - 82.4% 14 - 20.6% 2 - 2.9% 11 - 16.2% IR  65 - 95.6% 57 - 83.8% 0 - 0.0%	68 - PCT 0 - 0.0% 10 - 14.7% 36 - 52.9% 38 - 55.9% 32 - 47.1% 24 - 35.3% 15 - 22.1% IR 54 - 79.4% IR 54 - 79.4% 68 - 100.0% 0 - 0.0% 68 - 100.0% 60 - 0.0% 65 - 95.6% 65 - 95.6% 67 - 98.5% 3 - 4.4% 15 - 22.1% IR 26 - 38.2% 67 - 98.5% 67 - 98.5% 07 - 90.5%	57 - PCT  36 - 63.2% 28 - 49.1% IR 25 - 43.9% 16 - 28.1% 18 - 31.6% IR 42 - 73.7% IR 53 - 93.0% 56 - 98.2% 0 - 0.0% 57 - 100.0% 57 - 100.0% 2 - 3.5% 50 - 87.7% 13 - 22.8% 0 - 0.0% IR	68 - PCT 37 - 54.4% 43 - 63.2% 31 - 45.6% IR 19 - 27.9% 15 - 22.1% IR 47 - 69.1% Not on Roster 54 - 79.4% 48 - 70.6% 20 - 29.4% 16 - 23.5% 60 - 88.2% 60 - 88.2% 68 - 10.8% 68 - 10.8% 3 - 4.4% 45 - 66.2% 21 - 30.9%	64 - PCT 61 - 95.3% 43 - 67.2% 18 0 - 0.0% 12 - 18.8% 18 57 - 89.1% Not on Roster 61 - 95.3% 0 - 0.0% 64 - 100.0% 63 - 98.4% 62 - 96.9% 3 - 4.7% 0 - 0.0% 38 - 59.4% 18 18 61 - 95.3% 0 - 0.0%	70 - PCT 61 - 87.1% Not on Roster 33 - 47.1% 34 - 48.6% IR 6 - 8.6% 4 - 5.7% 19 - 27.1% 64 - 91.4% Not on Roster 56 - 80.0% 70 - 100.0% 0 - 0.0% 63 - 90.0% 63 - 90.0% 48 - 68.6% IR 15 - 21.4% 58 - 82.9% IR 68 - 97.1% 0 - 0.0%	63 - PCT 60 - 95.2% Not on Roster 33 - 52.4% 23 - 36.5% IR 0 - 0.0% 7 - 11.1% 10 - 15.9% 57 - 90.5% Not on Roster 59 - 93.7% 62 - 98.4% 1 - 1.6% 8 - 12.7% 0 - 0.0% 63 - 100.0% 62 - 98.4% IR IR 34 - 54.0% 58 - 92.1% IR 63 - 100.0% 60 - 0.0% 61 - 98.4% 62 - 98.4% 62 - 98.4% 63 - 100.0% 60 - 0.0% 61 - 0.0% 62 - 0.0% 62 - 0.0% 63 - 100.0% 64 - 0.0% 65 - 0.0% 66 - 0.0% 67 - 0.0% 68 - 0.0% 69 - 0.0% 60 - 0.0%	71 - PCT 53 - 74.6% Not on Roster 25 - 35.2% 32 - 45.1% IR 10 - 14.1% 14 - 19.7% 23 - 32.4% Not on Roster 61 - 85.9% Not on Roster 61 - 85.9% 0 - 0.0% 71 - 100.0% 67 - 94.4% 71 - 100.0% IR IR 7 - 9.9% 71 - 100.0% 0 - 0.0%	55 - PCT 46 - 83.6% Not on Roster 24 - 43.6% 18 - 32.7% IR 12 - 21.8% 9 - 16.4% 23 - 41.8% Not on Roster 49 - 89.1% IR 0 - 0.0% 48 - 87.3% 50 - 0.0% 55 - 100.0% 56 - 90.9% IR IR 17 - 30.9% 22 - 40.0% 55 - 100.0% 55 - 100.0% 33 - 60.0%	18	@ FRI	WAS	909   PCT   545   60.0%   40   -4.4%   329   -3.6.2%   435   -47.9%   167   -18.4%   165   -18.4%   165   -18.2%   174   -19.1%   220   -24.2%   177   -19.5%   714   -78.5%   34   -3.7%   641   -70.5%   709   -78.0%   160   -17.6%   330   -36.3%   53   -5.8%   797   -87.7%   87.7%   344   -92.8%   685   -75.4%   344   -92.8%   685   -75.4%   344   -3.7%   252   -27.7%   186   -20.5%   60   -6.6%   215   -23.7%   873   -96.0%   4   -0.4%
B LB	Total Plays-Def-Pct  11 Micah Parsons 52 KJ Henry 55 Carl Lawson 58 Mazi Smith 90 DeMarcus Lawrence 91 Tyrus Wheat 92 Carlos Watkins 93 Linval Joseph 94 Marshawn Kneeland 97 Osa Odighizuwa 98 Jordan Phillips 99 Chauncey Golston 13 DeMarvion Overshown 18 Damone Clark 35 Marist Liufau 41 Nick Vigil 50 Eric Kendricks 57 Buddy Johnson 2 Jourdan Lewis 6 Donovan Wilson 7 Trevon Diggs 14 Markquese Beil 21 Caelen Carson 24 Israel Mukuamu 25 Andrew Booth 26 DaRon Bland 27 Amani Oruwariye 28 Malik Hooker 29 C.J. Goodwin 30 Juanyeh Thomas 31 Josh Butler	76 - PCT 69 - 90.8% Not on Roster 23 - 30.3% 52 - 68.4% 3 - 3.9% Not on Roster 13 - 17.1% 44 - 57.9% 61 - 80.3% 15 - 19.7% 29 - 38.2% 9 - 11.8% 25 - 32.9% 51 - 67.1% 68 - 89.5% 72 - 94.7% 72 - 94.7% 4 - 5.3% 60 - 78.9% 16 - 21.1%	59 - PCT 44 - 74.6% Not on Roster 33 - 55.9% 34 - 57.6% 10 - 16.9% Not on Roster 24 - 40.7% 18 - 30.5% 40 - 67.8% 19 - 32.2% 41 - 69.5% 39 - 66.1% 3 - 5.1% 56 - 94.9% 55 - 93.2% 4 - 6.8% 3 - 5.1% IR 54 - 91.5%	63 - PCT 57 - 90.5% Not on Roster 8 - 12.7% 46 - 73.0% 51 - 81.0% 9 - 14.3% 10 - 15.9% 10 - 15.9% 11 - 17.5% 49 - 77.8% 12 - 19.0% 63 - 100.0% 63 - 100.0% 62 - 98.4% 0 - 0.0% IR 1 - 1.6% 1 - 1.6%	65 - PCT 57 - 82.6% Not on Rosster 22 - 31.9% 26 - 37.7% 30 - 43.5% 10 - 14.5% 22 - 31.9% 36 - 52.2% 36 - 52.2% 53 - 76.8% IR 25 - 36.2% 59 - 85.5% 5 - 7.2% 68 - 98.6% 0 - 0.0% 68 - 98.6% 2 - 2.9% 2 - 2.9% 2 - 2.9% 31 - 47.8% 66 - 95.7%	58 - PCT  30 - 51.7% 28 - 48.3% IR 35 - 60.3% 16 - 27.6% 22 - 37.9% 4 - 6.9% 4 - 6.9% 4 - 6.9% 58 - 100.0% 0 - 0.0% 58 - 100.0% 0 - 0.0% 34 - 58.6% 58 - 100.0% 0 - 0.0% 3 - 52.% 0 - 0.0% 3 - 5.2% 0 - 0.0% 58 - 100.0% 58 - 100.0%	68 - PCT  30 - 44.1% 24 - 35.3% 32 - 47.1%  41 - 60.3% 29 - 42.6%  IR  40 - 58.8%  IR  40 - 58.8%  IR  45 - 66.2% 63 - 92.6% 55 - 80.9% 55 - 80.9% 55 - 7.4% 34 - 50.0% 54 - 79.4% 14 - 20.6% 11 - 16.2% 16 - 82.4% 56 - 82.4% 57 - 83.8%	68 - PCT 0 - 0.0% 10 - 14.7% 36 - 52.9% 38 - 55.9% 18 32 - 47.1% 24 - 35.3% 15 - 22.1% 18 54 - 79.4% 18 58 - 85.3% 68 - 100.0% 0 - 0.0% 68 - 100.0% 0 - 0.0% 65 - 95.6% 67 - 98.5% 3 - 4.4% 15 - 22.1% 18 18 19 10 10 10 10 10 10 10 10 10 10 10 10 10	57 - PCT  36 - 63.2% 28 - 49.1% IR 42 - 43.9% 18 - 31.6% IR 42 - 73.7% IR 53 - 93.0% 56 - 98.2% 0 - 0.0% 5 - 8.8% 0 - 0.0% 57 - 100.0% 2 - 3.5% 50 - 87.7% 57 - 100.0% 2 - 3.5% 13 - 22.8% 0 0.0% IR 55 - 96.5% IR	68 - PCT 37 - 54.4% 43 - 63.2% 31 - 45.6% IR 19 - 27.9% 20 - 29.4% 15 - 22.1% IR 47 - 69.1% Not on Roster 54 - 79.4% 48 - 70.6% 20 - 29.4% 16 - 23.5% 8 - 11.8% 60 - 88.2% 0 - 0.0% 59 - 86.8% 3 - 4.4% 21 - 30.9% IR IR	64 - PCT 61 - 95.3% 43 - 67.2% IR 0 - 0.0% 12 - 18.8% 12 - 18.8% 157 - 89.1% Not on Roster 61 - 95.3% 64 - 100.0% 64 - 100.0% 64 - 100.0% 62 - 96.9% 3 - 4.7% 0 - 0.0% 18 18 19.3% 1	70 - PCT 61 - 87.1% Not on Roster 33 - 47.1% 34 - 48.6% IR 6 - 8.6% 4 - 5.7% 19 - 27.1% Not on Roster 56 - 80.0% 70 - 100.0% 0 - 0.0% 63 - 90.0% 63 - 90.0% 63 - 90.0% 68 - 86.6% IR 15 - 21.4% 58 - 82.9% IR 68 - 97.1% 0 - 0.0% 24 - 34.3% 0 - 0.0%	63 - PCT 60 - 95.2% Not on Roster 33 - 52.4% 23 - 36.5% IR 0 - 0.0% 7 - 11.1% 10 - 15.9% 57 - 90.5% Not on Roster 59 - 93.7% 62 - 98.4% 1 - 1.6% 63 - 100.0% 62 - 98.4% IR IR 34 - 54.0% 58 - 92.1% IR 63 - 100.0% 62 - 98.4% 62 - 98.4% 63 - 3.00% 64 - 98.4% 65 - 98.4% 66 - 98.4% 67 - 98.4% 68 - 100.0% 69 - 90.0% 60 - 0.0% 60 - 0.0% 61 - 0.0% 62 - 98.4% 62 - 98.4% 63 - 100.0% 64 - 98.4% 65 - 92.1% 66 - 0.0% 67 - 0.0% 68 - 100.0% 69 - 0.0% 69 - 0.0% 60 - 0.0% 61 - 0.0% 62 - 0.0% 62 - 0.0% 63 - 100.0% 64 - 0.0% 65 - 0.0% 66 - 0.0% 67 - 0.0% 68 - 0.0% 69 - 0.0% 69 - 0.0% 69 - 0.0% 60 - 0.0% 60 - 0.0% 60 - 0.0% 61 - 0.0% 62 - 0.0% 63 - 0.0% 64 - 0.0% 65 - 0.0% 66 - 0.0% 67 - 0.0% 68 - 0.0% 69 - 0.0% 69 - 0.0% 60 - 0.0% 60 - 0.0% 60 - 0.0% 61 - 0.0% 62 - 0.0% 63 - 0.0% 64 - 0.0% 65 - 0.0% 66 - 0.0% 67 - 0.0% 68 - 0.0% 69 - 0.0% 69 - 0.0% 60 - 0.0%	71 - PCT 53 - 74.6% Not on Roster 25 - 35.2% 32 - 45.1% IR 10 - 14.1% 14 - 19.7% 23 - 32.4% 61 - 85.9% Not on Roster 61 - 85.9% 0 - 0.0% 71 - 100.0% 71 - 100.0% 71 - 100.0% 71 - 9.9% 71 - 100.0% 0 - 0.0% 1R IR 7 - 9.9% 71 - 100.0% 0 - 0.0% IR IR 100.0% 0 - 0.0% IR IR IR 7 - 9.9% IR	55 - PCT 46 - 83.6% Not on Roster 24 - 43.6% 18 - 32.7% 18 - 32.7% 19 - 16.4% 23 - 41.8% 23 - 41.8% 24 - 89.1% Not on Roster 49 - 89.1% 0 - 0.0% 48 - 87.3% 0 - 0.0% 48 - 87.3% 50 - 90.9% IR 17 - 30.9% 22 - 40.0% 55 - 100.0% 33 - 60.0% 33 - 60.0% 0 - 0.0%	18	@ FRI	WAS	909   PCT   545   60.0%   40   4.4%   329   36.2%   47.9%   167   18.4%   165   -18.4%   165   -18.4%   174   -19.1%   220   -24.2%   177   -19.5%   714   -78.5%   34   -3.7%   641   -70.5%   709   -78.0%   160   -17.6%   330   -36.3%   53   -5.8%   797   -87.7%   5   -0.6%   681   -74.9%   685   -75.4%   34   -3.7%   34   -3.7%   37.6%   685   -75.4%   34   -3.7%   366   -20.5%   600   -6.6%   215   -23.7%   66   -7.3%   66   -7.3%   66   -7.3%   66   -7.3%   160   -17.6%
B LB	Total Plays-Def-Pct  11 Micah Parsons  52 KJ Henry  55 Carl Lawson  58 Mazi Smith  90 DeMarcus Lawrence  91 Tyrus Wheat  92 Carlos Watkins  93 Linval Joseph  94 Marshawn Kneeland  97 Osa Odighizuwa  98 Jordan Phillips  99 Chauncey Golston  13 DeMarvion Overshown  13 DeMarvion Overshown  13 DeMarvion Overshown  14 Damone Clark  15 Marist Liufau  11 Nick Vigil  10 Eric Kendricks  57 Buddy Johnson  2 Jourdan Lewis  6 Donovan Wilson  7 Trevon Diggs  14 Markquese Bell  12 Caelen Carson  14 Israel Mukuamu  15 Andrew Booth  16 DaRon Bland  17 Amani Oruwariye  18 Malik Hooker  19 C.J. Goodwin  10 Juanyeh Thomas	76 - PCT 69 - 90.8% Not on Roster 23 - 30.3% 52 - 68.4% 3 - 3.9% Not on Roster 13 - 17.1% 44 - 57.9% 61 - 80.3% 15 - 19.7% 29 - 38.2% 9 - 11.8% 25 - 32.9% 51 - 67.1% 68 - 89.5% 72 - 94.7% 4 - 5.3% 60 - 78.9% 61 - 21.1%	59 - PCT 44 - 74.6% Not on Roster 33 - 55.9% 34 - 57.6% 10 - 16.9% Not on Roster 24 - 40.7% 18 - 30.5% 40 - 67.8% 41 - 69.5% 41 - 69.5% 41 - 69.5% 41 - 69.5% 42 - 47.5% 43 - 57.6% 56 - 94.9% 4 - 6.8% 3 - 51.8% 57.6% 58 - 51.8% 58 - 51.8% 58 - 51.8% 58 - 51.8% 58 - 51.8% 58 - 51.8% 58 - 51.8% 58 - 51.8% 58 - 51.8% 58 - 51.8% 58 - 51.8% 58 - 51.8%	63 - PCT 57 - 90.5% Not on Roster 8 - 12.7% 46 - 73.0% 51 - 81.0% 9 - 14.3% 13 - 20.6% 10 - 15.9% 10 - 15.9% 11 - 17.5% 49 - 77.8% 12 - 19.0% 63 - 100.0% 63 - 100.0% 62 - 98.4% 1 - 1.6% 62 - 98.4% 0 - 0.0% 63 - 100.0% 63 - 100.0% 63 - 100.0% 64 - 100.0% 65 - 100.0% 66 - 0.0% 67 - 0.0% 68 - 0.0% 68 - 0.0% 69 - 0.0% 60 - 0.0% 60 - 0.0% 60 - 0.0% 60 - 0.0% 61 - 0.0%	69 - PCT 57 - 82.6% Not on Rosster 22 - 31.9% 36 - 37.7% 30 - 43.5% 10 - 14.5% 22 - 31.9% 36 - 52.2% 18 - 53 - 76.8% 18 - 53 - 76.8% 59 - 85.5% 5 - 7.2% 68 - 98.6% 69 - 100.0% 68 - 98.6% 69 - 100.0% 68 - 98.6% 69 - 100.0% 2 - 2.9% 27 - 39.1% 18 - 39.6% 69 - 100.0% 68 - 98.6% 69 - 98.6% 69 - 98.6% 69 - 98.6% 69 - 98.6% 60 - 0.0% 61 - 73.9% 62 - 2.9% 63 - 74.8% 66 - 95.7% 66 - 95.7% 67 - 0.0%	58 - PCT  30 - 51.7% 28 - 48.3% IR 35 - 60.3% 4 - 6.9% 4 - 6.9% 4 - 72.4% IR 52 - 89.7% 58 - 100.0% 0 - 0.0% 58 - 100.0% 0 - 0.0% 34 - 58.6% 55 - 94.8% 0 - 0.0% 3 - 5.2% 0 - 0.0% 3 - 5.2% 0 - 0.0% 58 - 100.0% 58 - 100.0% 58 - 100.0% 0 - 0.0%	68 - PCT  30 - 44.1% 24 - 35.3% 32 - 47.1% IR 41 - 60.3% 34 - 50.0% 29 - 42.6% IR  40 - 58.8% IR  45 - 66.2% 63 - 92.6% 55 - 80.9% 55 - 80.9% 56 - 82.4% 14 - 20.6% 2 - 2.9% 11 - 16.2% IR  65 - 95.6% 57 - 83.8% 0 - 0.0%	68 - PCT 0 - 0.0% 10 - 14.7% 36 - 52.9% 38 - 55.9% 32 - 47.1% 24 - 35.3% 15 - 22.1% IR 54 - 79.4% IR 54 - 79.4% 68 - 100.0% 0 - 0.0% 68 - 100.0% 60 - 0.0% 65 - 95.6% 65 - 95.6% 67 - 98.5% 3 - 4.4% 15 - 22.1% IR 26 - 38.2% 67 - 98.5% 67 - 98.5% 07 - 90.5%	57 - PCT  36 - 63.2% 28 - 49.1% 18 - 18 25 - 43.9% 18 - 31.6% 18 - 31.6% 18 - 32.9% 0 - 0.0% 5 - 98.2% 0 - 0.0% 5 - 96.5% 50 - 87.7% 57 - 100.0% 55 - 96.5% 50 - 87.7% 54 - 94.7% 13 - 22.8% 0 - 0.0% 1R 1R 55 - 96.5% 0 - 0.0% 1R 1R 55 - 96.5% 0 - 0.0% 1R	68 - PCT 37 - 54.4% 43 - 63.2% 31 - 45.6% IR 19 - 27.9% 20 - 29.4% 15 - 22.1% Not on Roster 54 - 79.4% 48 - 70.6% 20 - 29.4% 60 - 88.2% 0 - 0.0% 59 - 86.8% 0 - 0.0% 59 - 86.8% 45 - 66.2% 21 - 30.9% IR IR 65 - 95.6% 0 - 0.0%	64 - PCT 61 - 95.3% 15 - 23.4% 43 - 67.2% IR 0 - 0.0% 12 - 18.8% IR 57 - 89.1% Not on Roster 61 - 95.3% 64 - 100.0% 0 - 0.0% 63 - 98.4% 62 - 96.9% 0 - 0.0% 38 - 59.4% IR IR IR IR IR IR IR IR IR IR IR IR IR	70 - PCT 61 - 87.1% Not on Roster 33 - 47.1% 34 - 48.6% IR 6 - 8.6% 4 - 5.7% 19 - 27.1% 64 - 91.4% Not on Roster 56 - 80.0% 70 - 100.0% 0 - 0.0% 17 - 24.3% 0 - 0.0% 63 - 90.0% 0 - 0.0% 68 - 68.6% IR 15 - 21.4% 58 - 82.9% IR 68 - 97.1% 0 - 0.0%	63 - PCT 60 - 95.2% Not on Roster 33 - 52.4% 23 - 36.5% 7 - 11.1% 10 - 15.9% 57 - 90.5% Not on Roster 59 - 93.7% 62 - 98.4% 1 - 1.6% 62 - 98.4% 1 - 1.00.0% 62 - 98.4% IR 34 - 54.0% 58 - 92.1% IR 63 - 100.0% 0 - 0.0% 62 - 98.4% 1 - 0.0% 62 - 98.4% 1 - 0.0% 62 - 98.4% 1 - 0.0% 63 - 100.0% 64 - 98.4% 1 - 0.0% 65 - 98.4% 1 - 0.0% 66 - 0.0% 67 - 0.0% 68 - 0.0% 69 - 0.0% 60 - 0.0% 60 - 0.0% 61 - 0.0% 62 - 0.0% 62 - 0.0% 63 - 0.0% 64 - 0.0% 65 - 0.0% 66 - 0.0% 67 - 0.0% 68 - 0.0% 69 - 0.0% 60 - 0.0%	71 - PCT 53 - 74.6% Not on Roster 25 - 35.2% 32 - 45.1% IR 10 - 14.1% 14 - 19.7% 61 - 85.9% Not on Roster 61 - 85.9% Not on Roster 61 - 85.9% 70 - 0.0% 71 - 100.0% 71 - 100.0% 71 - 100.0% IR 7 - 9.9% 71 - 100.0% 71 - 100.0% 71 - 100.0% 71 - 100.0% 71 - 100.0% 71 - 100.0% 71 - 100.0% 71 - 100.0% 71 - 100.0% 71 - 100.0% 71 - 100.0% 71 - 100.0% 71 - 100.0% 71 - 100.0% 71 - 100.0% 71 - 100.0% 71 - 100.0%	55 - PCT 46 - 83.6% Not on Roster 24 - 43.6% 18 - 32.7% IR 12 - 21.8% 9 - 16.4% 23 - 41.8% 43 - 78.2% Not on Roster 49 - 89.1% IR 0 - 0.0% 48 - 87.3% 0 - 0.0% 55 - 100.0% 0 - 0.9% IR IR 17 - 30.9% 22 - 40.0% 55 - 100.0% 53 - 96.4% 0 - 0.0%	18	@ FRI	WAS	909   PCT   545   60.0%   40   4.4%   329   36.2%   47.9%   167   18.4%   165   174   -1   19.1%   220   -2 4.2%   71.4   -1   19.5%   71.4   -7   19.5%   71.4   -7   19.5%   71.5   -1   7.5%   330   -3   -3   -3   -3   -3   -3   -
B LB	Total Plays-Def-Pct  11 Micah Parsons 52 KJ Henry 55 Carl Lawson 58 Mazi Smith 90 DeMarcus Lawrence 91 Tyrus Wheat 92 Carlos Watkins 93 Linval Joseph 94 Marshawn Kneeland 97 Osa Odighizuwa 98 Jordan Phillips 99 Chauncey Golston 13 DeMarvion Overshown 18 Damone Clark 35 Marist Liufau 41 Nick Vigil 50 Eric Kendricks 57 Buddy Johnson 2 Jourdan Lewis 6 Donovan Wilson 7 Trevon Diggs 14 Markquese Bell 21 Caelen Carson 24 Israel Mukuamu 25 Andrew Booth 26 DaRon Bland 27 Amani Oruwariye 28 Malik Hooker 29 C.J. Goodwin 30 Juanyeh Thomas 31 Josh Butler 43 Kemon Hall	76 - PCT 69 - 90.8% Not on Roster 23 - 30.3% 52 - 68.4% 3 - 3.9% Not on Roster 13 - 17.1% 44 - 57.9% 61 - 80.3% 15 - 19.7% 26 - 34.2% 9 - 11.8% 25 - 32.9% 51 - 67.1% 68 - 89.5% 72 - 94.7% 72 - 94.7% 4 - 5.3% 60 - 78.9% 16 - 21.1% IR 72 - 94.7% 4 - 5.3% 4 - 5.3%	59 - PCT 44 - 74.6% Not on Roster 33 - 55.9% 34 - 57.6% 10 - 16.9% Not on Roster 24 - 40.7% 18 - 30.5% 40 - 67.8% 19 - 32.2% 41 - 69.5% 41 - 69.5% 43 - 51.1% 56 - 94.9% 55 - 93.2% 4 - 6.8% 31 - 52.5% 31 - 52.5% 31 - 52.5% 31 - 53.5% 32 - 68.1% 33 - 51.1% 56 - 94.9% 56 - 94.9% 57 - 93.2% 58 - 93.2% 59 - 93.2% 50 - 93.2% 50 - 93.2% 51 - 8.8% 52 - 93.2% 53 - 5.1% 54 - 8.8% 55 - 93.2% 56 - 94.9% 57 - 8.5%	63 - PCT 57 - 90.5% Not on Roster 8 - 12.7% 46 - 73.0% 51 - 81.0% 9 - 14.3% 10 - 15.9% 10 - 15.9% 49 - 77.8% 12 - 19.0% 49 - 77.8% 12 - 19.0% 63 - 100.0% 63 - 100.0% 62 - 98.4% 0 - 0.0% IR 1 - 1.6% 0 - 0.0% 1 - 1.6% 0 - 0.0% 1 - 1.6% 0 - 0.0% 1 - 1.6% 0 - 0.0% 1 - 1.6% 0 - 0.0%	65 - PCT 57 - 82.6% Not on Roster 22 - 31.9% 30 - 43.5% 10 - 14.5% 22 - 31.9% 36 - 52.2% 10 - 14.5% 10 - 14.5% 22 - 31.9% 36 - 52.2% 18 - 25 - 36.2% 59 - 85.5% 5 - 7.2% 68 - 98.6% 0 - 0.0% 68 - 98.6% 27 - 39.1% 19 - 31.6% 10 - 31.6% 10 - 31.6% 10 - 0.0% 10 - 31.6% 10 -	58 - PCT  30 - 51.7% 28 - 48.3% IR 35 - 60.3% 16 - 27.6% 22 - 37.9% 4 - 6.9% 42 - 72.4% IR 58 - 100.0% 0 - 0.0% 58 - 100.0% 0 - 0.0% 3 - 58.6% 0 - 0.0% 3 - 5.2% 100.0% 0 - 0.0% 3 - 5.2%	68 - PCT 30 - 44.1% 24 - 35.3% 32 - 47.1% IR 41 - 60.3% 29 - 42.6% IR 40 - 58.8% 45 - 66.2% 63 - 92.6% 55 - 80.9% 17 - 25.0% 5 - 7.4% 34 - 50.0% 54 - 79.4% 14 - 20.6% 11 - 16.2% 16 - 82.4% 54 - 79.4% 11 - 16.9% 11 - 16.9% 12 - 17.6%	68 - PCT 0 - 0.0% 10 - 14.7% 36 - 52.9% 38 - 55.9% 18 - 32.1% 15 - 22.1% 18 - 36.1% 54 - 79.4% 18 - 56.1% 58 - 85.3% 68 - 100.0% 0 - 0.0% 68 - 100.0% 60 - 0.0% 61 - 98.5% 3 - 4.4% 15 - 22.1% 18 - 22.1% 18 - 22.1% 19 - 36.1% 19 - 36.1% 19 - 36.1% 10 - 0.0% 3 - 4.4%	57 - PCT  36 - 63.2% 28 - 49.1% IR 25 - 43.9% 16 - 28.1% 18 - 31.6% IR 42 - 73.7% IR 53 - 93.0% 56 - 98.2% 0 - 0.0% 5 - 8.8% 0 - 0.0% 5 - 96.5% 0 - 0.0% IR 55 - 96.5% 0 - 0.0% IR 50 - 0.0%	68 - PCT 37 - 54.4% 43 - 63.2% 31 - 45.6% 18 - 27.9% 15 - 22.1% 16 - 23.5% 48 - 70.6% 20 - 29.4% 48 - 70.6% 20 - 29.4% 48 - 70.6% 8 - 11.8% 60 - 88.2% 60 - 88.2% 60 - 88.2% 59 - 86.8% 3 - 4.4% 45 - 66.2% 21 - 30.9% 18 18 65 - 95.6% 0 - 0.0% 9 - 13.2%	64 - PCT 61 - 95.3% 15 - 23.4% 43 - 67.2% IR 0 - 0.0% 12 - 18.8% 12 - 18.8% 15 - 89.1% Not on Roster 61 - 95.3% 64 - 100.0% 63 - 98.4% 62 - 96.9% 3 - 4.7% 0 - 0.0% IR IR 61 - 95.3% 0 - 0.0% 6 - 9.4% 6 - 9.4% 0 - 0.0%	70 - PCT 61 - 87.1% Not on Roster 33 - 47.1% 34 - 48.6% IR 6 - 8.6% 4 - 5.7% 19 - 27.1% 64 - 91.4% Not on Roster 70 - 100.0% 0 - 0.0% 63 - 90.0% 0 - 0.0% 63 - 90.0% 64 - 86.6% IR 15 - 21.4% 58 - 82.9% IR 68 - 97.1% 0 - 0.0% 64 - 91.4%	63 - PCT 60 - 95.2% Not on Roster 33 - 52.4% 23 - 36.5% IR 0 - 0.0% 57 - 90.5% Not on Roster 59 - 93.7% 62 - 98.4% 1 - 1.6% 63 - 100.0% 63 - 100.0% 64 - 98.4% IR IR 34 - 54.0% 58 - 92.1% IR 63 - 100.0% 62 - 98.4% 1 - 1.6% 1 - 1.6% 2 - 98.4% 1 - 1.00.0% 1 - 1.00.0% 2 - 98.4% 1 - 1.00.0% 2 - 3.2% 2 - 3.2% 2 - 3.2% 2 - 3.2% 2 - 3.2% 2 - 3.2% 3 - 1.00.0% 3 - 1.00.0% 6 - 0.0% 6 - 0.0%	71 - PCT 53 - 74.6% Not on Roster 25 - 35.2% 32 - 45.1% IR 10 - 14.1% 14 - 19.7% 23 - 32.4% 61 - 85.9% Not on Roster 61 - 85.9% 50 - 70.4% 23 - 32.4% 0 - 0.0% 71 - 100.0% 0 - 0.0% IR IR 7 - 9.9% 71 - 100.0% 0 - 0.0% IR IR 100.0% IR IR 0 - 0.0% IR 0 - 0.0%	55 - PCT 46 - 83.6% Not on Roster 24 - 43.6% 18 - 32.7% IR 12 - 21.8% 9 - 16.4% 43 - 78.2% Not on Roster 49 - 89.1% IR 0 - 0.0% 48 - 87.3% 0 - 0.0% 48 - 87.3% 50 - 90.9% IR 17 - 30.9% 22 - 40.0% 55 - 100.0% 33 - 60.0% 53 - 96.4% 0 - 0.0% IR 0 - 0.0%	12/22	12/29	TBD	909   PCT   545   60.0%   40   4.4%   329   36.2%   47.9%   167   18.4%   165   -18.4%   165   -18.4%   174   -19.1%   220   -24.2%   177   -19.5%   714   -78.5%   34   -3.7%   641   -70.5%   709   -78.0%   160   -17.6%   330   -36.3%   53   -5.8%   797   -87.7%   5   -0.6%   681   -74.9%   685   -75.4%   34   -3.7%   34   -3.7%   37.6%   685   -75.4%   34   -3.7%   366   -20.5%   600   -6.6%   215   -23.7%   66   -7.3%   66   -7.3%   66   -7.3%   66   -7.3%   160   -17.6%
B LB	Total Plays-Def-Pct  11 Micah Parsons 52 KJ Henry 55 Carl Lawson 58 Mazi Smith 90 DeMarcus Lawrence 91 Tyrus Wheat 92 Carlos Watkins 93 Linval Joseph 94 Marshawn Kneeland 97 Osa Odighizuwa 98 Jordan Phillips 99 Chauncey Golston 13 DeMarvion Overshown 18 Damone Clark 35 Marist Liufau 41 Nick Vigil 50 Eric Kendricks 57 Buddy Johnson 2 Jourdan Lewis 6 Donovan Wilson 7 Trevon Diggs 14 Markquese Beil 21 Caelen Carson 24 Israel Mukuamu 25 Andrew Booth 26 DaRon Bland 27 Amani Oruwariye 28 Malik Hooker 29 C.J. Goodwin 30 Juanyeh Thomas 31 Josh Butler	76 - PCT 69 - 90.8% Not on Roster 23 - 30.3% 52 - 68.4% 3 - 3.9% Not on Roster 13 - 17.1% 44 - 57.9% 61 - 80.3% 15 - 19.7% 26 - 34.2% 9 - 11.8% 25 - 32.9% 61 - 68.89.5% 72 - 94.7% 72 - 94.7% 74 - 5.3% 60 - 78.9% 1R 72 - 94.7% 4 - 5.3% 4 - 5.3% 4 - 5.3%	59 - PCT 44 - 74.6% Not on Roster 33 - 55.9% 34 - 57.6% 10 - 16.9% Not on Roster 24 - 40.7% 18 - 30.5% 40 - 67.8% 19 - 32.2% 28 - 47.5% 39 - 66.1% 39 - 66.1% 3 - 5.1% 56 - 94.9% 34 - 6.8% 31 - 52.5% 41 - 6.8% 31 - 52.5% 42 - 6.8% 43 - 51.6% 55 - 33.2% 56 - 34.9% 56 - 34.9% 56 - 34.9% 57.6% 58 - 36.1% 58 - 36.1% 59 - 36.1% 50 - 36.1% 50 - 36.1% 50 - 36.1% 51 - 36.1% 51 - 36.1% 52 - 36.1% 54 - 91.5% 55 - 8.5%	63 - PCT 57 - 90.5% Not on Roster 8 - 12.7% 46 - 73.0% 16 - 15.9% 17.5% 18 - 10.0% 9 - 14.3% 13 - 20.6% 10 - 15.9% 13 - 20.6% 10 - 15.9% 14 - 17.5% 49 - 77.8% 12 - 19.0% 29 - 46.0% 63 - 100.0% 63 - 100.0% 61 - 16.6% 62 - 98.4% 0 - 0.0% 63 - 100.0% 63 - 100.0% 63 - 100.0% 63 - 100.0% 60 - 0.0%	69 - PCT 57 - 82.6% Not on Roster 22 - 31.9% 26 - 37.7% 30 - 43.5% 10 - 14.5% 22 - 31.9% 36 - 52.2% 53 - 76.8% 53 - 76.8% 55 - 36.2% 59 - 85.5% 5 - 7.2% 27 - 39.1% 68 - 98.6% 69 - 100.0% 68 - 98.6% 2 - 2.9% 27 - 39.1% 18 18 33 - 47.8% 66 - 95.7% 0 - 0.0% 31 - 43%	58 - PCT  30 - 51.7% 28 - 48.3% IR 35 - 60.3% 4 - 6.9% 42 - 72.4% 42 - 72.4% 58 - 100.0% 0 - 0.0% 58 - 100.0% 0 - 0.0% 34 - 58.6% 55 - 94.8% 56 - 100.0% 0 - 0.0% 3 - 5.2% 0 - 0.0% 3 - 5.2% 0 - 0.0% 3 - 5.2% 0 - 0.0% 3 - 5.2%	68 - PCT  30 - 44.1% 24 - 35.3% 32 - 47.1% IR  41 - 60.3% 34 - 50.0% 29 - 42.6% IR  40 - 58.8% IR  45 - 66.2% 63 - 92.6% 55 - 80.9% 28 - 41.2% 55 - 80.9% 28 - 41.2% 56 - 82.4% 14 - 20.6% 11 - 16.2% IR  65 - 95.6% 57 - 83.8% 0 - 0.0% 12 - 17.6%	68 - PCT 0 - 0.0% 10 - 14.7% 36 - 52.9% 38 - 55.9% IR 32 - 47.1% 15 - 22.1% IR 58 - 85.3% 68 - 100.0% 0 - 0.0% 34 - 50.0% 34 - 50.0% 65 - 95.6% 65 - 95.6% 67 - 98.5% 3 - 4.4% 15 - 22.1% IR 26 - 38.2% 67 - 98.5% 67 - 98.5% 3 - 4.4%	57 - PCT  36 - 63.2% 28 - 49.1% IR 25 - 43.9% 16 - 28.1% 18 - 31.6% IR 42 - 73.7% 53 - 98.2% 0 - 0.0% 5 - 8.8% 0 - 0.0% 55 - 96.5% 50 - 87.7% 50 - 87.7% 54 - 94.7% 13 - 22.8% 0 - 0.0% IR 55 - 96.5% 5 - 96.5% 5 - 96.5% 5 - 96.5% 5 - 96.5% 6 - 90.0%	68 - PCT 37 - 54.4% 43 - 63.2% 31 - 45.6% IR 19 - 27.9% 10 - 29.4% 15 - 22.1% IR 47 - 69.1% Not on Roster 54 - 79.4% 48 - 70.6% 20 - 29.4% 16 - 23.5% 60 - 88.2% 60 - 88.2% 68 - 10.8% 68 - 10.8% 68 - 10.9% 18 - 66.2% 21 - 30.9% IR 65 - 95.6% 0 - 0.0%	64 - PCT 61 - 95.3% 15 - 23.4% 43 - 67.2% IR 0 - 0.0% 12 - 18.8% IR 57 - 89.1% Not on Roster 61 - 95.3% 64 - 100.0% 0 - 0.0% 63 - 98.4% 62 - 96.9% 0 - 0.0% 38 - 59.4% IR IR IR IR IR IR IR IR IR IR IR IR IR	70 - PCT 61 - 87.1% Not on Roster 33 - 47.1% 34 - 48.6% IR 6 - 8.6% 4 - 5.7% 19 - 27.1% 64 - 91.4% Not on Roster 70 - 100.0% 0 - 0.0% 17 - 24.3% 0 - 0.0% 63 - 90.0% 0 - 0.0% 18 - 68.6% IR 15 - 21.4% 58 - 82.9% IR 68 - 97.1% 0 - 0.0% 61 - 82.9% IR 15 - 21.4% 16 - 82.9% IR 17 - 24.3% 18 - 68.6% 18 - 82.9% 18	63 - PCT 60 - 95.2% Not on Roster 33 - 52.4% 23 - 36.5% IR 0 - 0.0% 7 - 11.1% 10 - 15.9% 57 - 90.5% Not on Roster 59 - 93.7% 62 - 98.4% 1 - 1.6% 8 - 12.7% 0 - 0.0% 62 - 98.4% IR IR 34 - 54.0% 58 - 92.1% IR 63 - 100.0% 2 - 3.2% 29 - 46.0% 0 - 0.0%	71 - PCT 53 - 74.6% Not on Roster 25 - 35.2% 32 - 45.1% IR 10 - 14.1% 14 - 19.7% 23 - 32.4% 0 - 0.0% 71 - 100.0% 67 - 94.4% 71 - 100.0% 67 - 94.4% 71 - 100.0% 1R 71 - 100.0% 10 - 0.0% 71 - 100.0% 11 - 100.0% 12 - 0.0% 13 - 0.0% 14 - 0.0% 15 - 0.0% 16 - 0.0% 17 - 0.0% 18 - 0.0% 18 - 0.0% 19 - 0.0% 19 - 0.0% 10 - 0.0% 10 - 0.0% 10 - 0.0%	55 - PCT 46 - 83.6% Not on Roster 24 - 43.6% 18 - 32.7% IR 12 - 21.8% 9 - 16.4% 32 - 41.8% 43 - 78.2% Not on Roster 49 - 89.1% IR 0 - 0.0% 48 - 87.3% 0 - 0.0% 55 - 100.0% 0 - 0.0% IR 17 - 30.9% 22 - 40.0% 55 - 100.0% 53 - 96.4% 0 - 0.0% IR 0 - 0.0%				909   PCT   545   60.0%   40   -4.4%   329   -3.6.2%   435   -47.9%   167   -18.4%   165   -18.4%   165   -18.2%   174   -19.1%   220   -24.2%   177   -19.5%   714   -78.5%   34   -3.7%   641   -70.5%   709   -78.0%   160   -17.6%   330   -36.3%   53   -5.8%   797   -87.7%   87.7%   87.7%   252   -27.7%   186   -20.5%   600   -6.6%   242   -26.6%   242   -26.6%   245   -23.7%   873   -96.0%   4   -0.4%   66   -7.3%   160   -17.6%   160

## GAME-BY-GAME PLAYER PARTICIPATION

LAYERS	AT CLE 9/8	NO 9/15	9/22	AT NYG 9/26	AT PIT 10/6	DET 10/13	AT SF 10/27	AT ATL 11/3	PHI 11/10	HOU 11/18	AT WAS 11/24	NYG 11/28	CIN 12/9	AT CAR 12/15	12/22	12/29	1/5	GP	GS	DNP
ryan Anger	9/6 P	9/13 P	P	9/20 P	P	P	P	P	P	P	P	P	P	P	-	-	-	14	0	0
randon Aubrey	P	P	P	P	P	P	P	P	P	P	P	P	Р	Р	-	-	-	14	ő	0
osh Ball	PS	PS	PS	PS	PS	PS	PS	PS	PS	PS	PS	PS	PS	PS	-	-	-	0	0	0
.J. Bass	P	P	P	P	P	LG	P	P	P	P	LG	P	P	RG	-	-	-	14	3	0
ooper Beebe	C	C	C	С	C	С	C	C	C	С	С	C	С	1	-	-	-	13	13	0
arkquese Bell	P	P	Р	1	P	Р	Р	P	P	P	IR	IR	IR	IR	-	-	-	9	0	0
aRon Bland	IR	IR	IR	IR	IR	DFR	DFR	[	1	1	CB	CB	CB	CB	-	-	-	4	4	0
ndrew Booth	D	D	D	CB	P	P	D	D	PS	PS	PS	D	D	P	-	-	-	4	1	0
arl Bostick	IR	IR	IR	IR	IR	IR	IR	IR	IR	IR	IR	IR	IR	IR	-	-	-	0	0	0
alen Brooks	P	P	P	P	P	P	P	WR	P	D	P	P	D	P	-	-	-	12	1	0
osh Butler	PS	PS	PS	PS	PS	PS	PS	P	P	CB	CB	CB	IR	IR	-	-	-	5	3	0
aelen Carson	CB P	CB	CB P	P P	<i> </i>   P	<i> </i>	P	CB P	CB P	P D	D P	IR P	IR	IR P	-	-	-	6	5	0
amone Clark alvin Cook	PS	LB PS	PS	PS PS	PS	LB PS	P	P	PS	PS	PS PS	PS	D PS	PS	-	-	-	12	2	0
aiviii Cook randin Cooks	WR	WR	WR	WR	IR	IR	İR	IR	IR	IR	DFR	WR	PS	WR	[	-		7	6	0
alen Cropper	PS	PS	PS	PS	PS	PS	PS	PS	P	PS	PS	PS	PS	PS	-	-	<u> </u>	1	0	0
alen Dalton	F3	٨,	٨,	۸ ۸	۸ ۸	٨,	PS	PS	PS	PS	PS	PS	PS	PS	-			Ö	0	0
raeden Daniels		Α			Α	Α	۸ ۸	۸ ۸	۲3	۸ ۸	۸ ۸	۸ ۸	۸	PS	-	_		0	0	0
lalik Davis	PS	PS	PS	PS	PS	PS	PS	PS	PS	PS	PS	PS	PS	PS	-	_		0	0	0
enzel Daxon	PS	PS	PS	PS	PS	PS	PS	PS	PS	PS	PS	PS	PS	PS	-	_	[	0	0	0
ee Delanev	7.5	۸ .	۸ ۸	۸ .	۸ .	۸ .	۸ .	۸	۸	۸	۸	۸	PS	PS	-	-	-	0	0	0
revon Diggs	СВ	СВ	СВ	СВ	СВ	СВ	СВ	СВ	СВ	СВ	1	,	CB	l i	-	_	[	11	11	0
co Dowdle	P	RB	RB	RB	RB	RB	1	RB	RB	RB	RB	RB	RB	RB	-	_	1	13	12	0
huma Edoga	İR	IR	IR.	IR	IR	IR	İR	IR	IR	DFR	DNP	P	LT	LT	-	_	-	3	2	1
zekiel Elliott	RB	P	P	P	P	P	RB	D	P	P	P	P	P	P	-	_	-	13	2	Ö
rinceton Fant	PS	P	PS	PS	PS	PS	PS	PS	PS	P	P	P	P	P	-	-	-	6	0	0
ake Ferguson	TE	\ 'i	TE	TE	TE	TE	TE	TE	TE	ΤΈ	i 'i	i	ΤE	ΤΈ	-	-	-	11	11	0
yan Flournoy	D	Ď	D	D	P	P	P	P	P	WR	P	D	P	D		_	-	8	1	0
hauncey Golston	P	P	P	P	DE	DE	DE	DE	DE	DE	DE	DE	DE	DE	-	-	-	14	10	0
J. Goodwin	P	P	P	P	P	P	P	P	P	P	P	P	P	P	-	-	-	14	0	Ö
ill Grier	٨	^	^	,	^	^	^	٨	^	PS	PS	PS	PS	PS	-	-	-	0	0	0
vler Guyton	LT	LT	LT	LT	LT	DNP	LT	LT	1	LT	LT	LT	P	P	-	-	-	12	10	1
emon Hall	PS	PS	PS	PS	PS	PS	PS	PS	PS	P	P	P	P	P	-	-	-	5	0	Ö
elvin Harmon	PS	PS	PS	PS	PS	PS	PS	PS	PS	PS	PS	PS	PS	PS	-	-	-	ő	0	Ö
arius Harris	PS	PS	PS	PS	PS	P	PS	PS	PS	PS	PS	PS	PS	PS	-	-	-	1	Ŏ	ŏ
J Henry	٨	٨	٨	۸	D	P	P	D	D	D	۸	٨	۸	٨	-	-	-	2	0	0
rock Hoffman	P	P	Р	Р	P	P	P	P	P	P	RG	RG	RG	С	-	-	-	14	4	ŏ
alik Hooker	S	S	S	S	S	S	S	S	S	S	S	S	S	Š	-	-	-	14	14	Ŏ
nil Hoskins	PS	PS	PS	PS	PS	PS	۸	٨	٨	٨	۸	٨	٨	٨	-	-	-	0	0	0
uddy Johnson	D	D	D	P	P	P	P	P	P	P	Р	P	Р	Р			-	11	0	0
urrell Johnson	IR	IR	IR	IR	IR	IR	٨	۸	٨	۸	۸	٨	۸	۸	-	-	-	0	0	0
many Johnson	PS	PS	PS	PS	PS	PS	PS	PS	PS	۸	^	^	^	٨	-	-	-	0	0	0
inval Joseph	P	P	P	P	P	P	P	P	P	P	P	P	Р	P	-	-	-	14	0	0
ric Kendricks	LB	LB	LB	LB	LB	1	LB	LB	LB	LB	LB	LB	LB	LB	-	-	-	13	13	0
larshawn Kneeland	P	P	P	P	DE	IR	IR	IR	IR	IR	P	1	P	P	-	-	-	8	1	0
eeDee Lamb	WR	WR	WR	WR	WR	WR	WR	WR	WR	WR	WR	WR	WR	WR	-	-	-	14	14	0
rey Lance	I-QB3	I-QB3	I-QB3	I-QB3	I-QB3	I-QB3	I-QB3	I-QB3	P	DNP	P	DNP	DNP	DNP	-	-	-	2	0	4
eMarcus Lawrence	DE	DE	DE	DE	IR	IR	IR	IR	IR	IR	IR	IR	IR	IR	-	-	-	4	4	0
arl Lawson	PS	PS	Р	P	Р	DE	DE	DE	Р	P	Р	Р	Р	Р	-	-	-	12	3	0
ourdan Lewis	NCB	P	NCB	Р	NCB	P	CB	NCB	NCB	1	NCB	NCB	NCB	NCB	-	-	-	13	10	0
larist Liufau	P	LB	P	LB	P	LB	LB	P	P	LB	<u>P</u>	P	P	LB	-	-	-	14	6	0
unter Luepke	P	P	Р	P	RB	P	FB	P	P		FB	P	P	P	-	-	-	13	3	0
ack Martin	RG	RG	RG	RG	RG	RG	RG	RG	RG	RG	<u> </u>	<u>!</u>	IR	IR	-	-	-	10	10	0
onathan Mingo	^	^	^	^	^	^	^	٨	D	P	P	P	WR	P	-	-	-	5	1	0
rock Mogensen	PS	PS	PS	PS	PS	PS	PS	PS	PS	PS	PS	PS	PS	PS	-	-	-	0	0	0
rael Mukuamu	P	P	P	P	P	P	P	P	P	P	P	P	Р	P	-	-	-	14	0	0
sa Odighizuwa	DT	DT	DT	DT	DT	DT	DT	DT	DT	DT	DT	DT	DT	DT	-	-	-	14	14	0
mani Oruwariye	PS LB	PS P	PS	P	CB	CB	P	IR LB	IR LB	IR LD	IR LD	IR LB	Р	CB IR	-	-	-	6	3	0
eMarvion Overshown icah Parsons	DE	DE	LB DE	LB DE	LB /	LB	LB	LB /	LB DE	LB DE	LB DE	LB DE	LB DE	DE	-	-	1	13 10	12	0
ordan Phillips	P	P	IR	IR	IR	IR	DFR	DFR	DE A	ν Λ	DE ^	DE A	NE V	DE A	-	-	-	2	0	0
ak Prescott	QB	QB			QB				Î	IR	IR	IR	IR	IR	_	[		8		0
ak Prescott ov Pride Jr.	Λ QB	ΛR	QB	QB	Λ	QB	QB	QB	\ \ \ \	IK ^	IR ^	IR A	PS	PS	_	-		0	8	0
oy Pride Jr. sim Richards	P	P	P	P	P	P	P	P	LT	P	P	IR	IR	IR	-	_	-	11	1	0
siin Richards ooper Rush	P	P	DNP	DNP	DNP	P	DNP	P	QB	QB	QB	QB	QB	QB	-	1 -	1	10	6	4
uke Schoonmaker	P	TE	P	P	P	P	P	P	TE	- Qв Р	TE	TE	TE	P	-	-	H	14	5	0
akoda Shepley	PS	PS	PS	PS	PS	PS	PS	PS	PS	PS	PS PS	PS	PS	P	-	-	-	14	0	0
ent Sieg	P	P	P	P	P	P	P	P	P	P	P	P	P	P	-	_	1	14	0	0
azi Smith	NT	NT	NT	NT	NT	NT	NT	NT	NT	NT	NT	NT	NT	NT	-	_	1	14	14	0
der Smith	LG	LG	LG	LG	LG	LT	LG	LG	LG	LG	N I   /	LG	LG	LG	-	-	-	13	13	0
evyn Spann-Ford	P	P	P	P	P	P	P	P	P	P	P	P	P	P	-	-		14	0	0
eryn Spanii-Foru erence Steele	RT	RT	RT	RT	RT	RT	RT	RT	RT	RT	RT	RT	RT	RT	-	_	1	14	14	0
hn Stephens	K1	i ii	I I	D	D	D	IR	İR	İR	İR	IR	İR	IR	İR	-	_	1	0	0	0
ianyeh Thomas	P	P	P	P	P	P	P	P	ı,	P	P	P	Ï	i i	-	_	-	11	0	0
ate Thomas	İR	İR	İR	İR	İR	İR	İR	İR	İR	İR	İR	İR	İR	İR		_	-	0	0	0
ilen Tolbert	WR	WR	WR	WR	WR	WR	WR	WR	WR	WR	WR	WR	P	WR	-	-		14	13	0
aVontae Turpin	P	P	P	P	P	WR	P	P	P	P	P	P	P	P	-	_	-	14	1	0
euce Vaughn	P	P	P	P	D	D	DNP	P	D	P	D	D	D	D	-	_	-	6	Ö	1
ck Vigil	P	P	P	PS	P	P	P	P	P	P	P	P	P	P	-	_	1	13	0	0
att Waletzko	D	D	D	D	D	D	D	D	P	D	P	P	P	P	-	_	-	5	0	0
utt Maictero	<u>ν</u>	<i>ν</i>	P	P	P	P	P	P	P	P	P	P	P	P	-	-	<u> </u>	12	0	0
arloe Watkine	1	1 '																		
	D	D	ח	ח	0			D		13	11		11			_	-	Q	I 0	1
arlos Watkins yrus Wheat	P	P	D	D	P	P	P	P	P	P	D ID	DNP	D	D	-	-	-	8	0	1
	P IR	P IR	D IR	D IR	IR	IR PS	IR PS	IR PS	IR PS	IR PS	IR PS	IR PS	IR PS	IR PS	-	-	-	8 0 0	0 0 0	0 0

Position abbreviation indicated start, P=Played, D=Inactive, I-QB3=Inactive - QB3, I=Inactive/Injured, DNP=Did Not Play, PS=Practice Squad, IR=Reserve/Injured, A=Not on Roster, DFR=Reserve/Designated for Return, \*=With Other Team

## 2024/2023 STATISTICAL COMPARISON

COWBOYS OFFENSE	2024	2023	DIFFERENCE
Wins	6	10	-4
Losses	8	4	4
Points Scored	298	431	-133
Touchdowns	29	48	-19
Field Goals Made	32	31	1
Field Goals Attempted	38	31	7
Field Goal Percentage	84.2%	100.0%	-15.8%
Third Down Efficiency	36.3%	48.5%	-12.2%
Net Yards per Game	328.9	368.1	-39.3
NFL Rank Net Yds. per Game	16	6	10
Average Plays per Game	65.2	66.4	-1.2
Average Yards per Play	5.0	5.5	-0.5
Rushing Yards per Game	99.8	116.5	-16.7
NFL Rank Rush Yds. per Game	25	12	13
Average Yards per Rush	4.1	4.2	0.0
Rushing Attempts per Game	24.3	28.1	-3.8
Rushing Touchdowns	4	13	-9
Net Passing Yards per Game	229.1	251.6	-22.6
NFL Rank Net Pass Yds. per Game	12	6	6
/ards per Pass Attempt	6.3	7.4	-1.1
Passing Attempts	539	504	35
Passing Completions	336	348	-12
Completion Percentage	62.3%	69.0%	-6.7%
Passing Touchdowns	21	28	-7
nterceptions Thrown	12	8	4
Sacks Allowed	34	33	1
- - - - - - - -	27	10	17
Fumbles Lost	12	4	8
Penalties	104	102	2
Penalty Yards	755	872	-117
Gross Punting Average	48.2	51.4	-3.2
Net Punting Average	43.6	47.9	-4.3
Punt Return Average	10.4	5.8	4.6
Cickoff Return Average	32.7	22.7	10.0
COWBOYS DEFENSE (OPPONENT)	2024	2023	DIFFERENCE
Points Allowed	380	264	116
Total Tauchdowns Allowed	300	204	110

COWBOYS DEFENSE (OPPONENT)	2024	2023	DIFFERENCE
Points Allowed	380	264	116
Total Touchdowns Allowed	44	32	12
Field Goals Made	25	14	11
Field Goals Attempted	27	18	9
Field Goal Percentage	92.6%	77.8%	14.8%
Third Down Efficiency	34.1%	38.3%	-4.2%
Net Yards per Game	356.0	294.3	61.7
NFL Rank Net Yds. per Game	25	6	19
Average Plays per Game	61.4	59.6	1.9
Average Yards per Play	5.8	4.9	0.9
Rushing Yards per Game	136.1	117.4	18.6
NFL Rank Rush Yds. per Game	29	18	11
Average Yards per Rush	4.8	4.3	0.5
Rushing Attempts per Game	28.5	27.5	1.0
Rushing Touchdowns Allowed	22	13	9
Net Passing Yards per Game	219.9	176.9	43.1
NFL Rank Net Pass Yds. per Game	20	4	16
Yards per Pass Attempt	8.0	6.7	1.3
Passing Attempts	419	409	10
Passing Completions	284	244	40
Completion Percentage	67.8%	59.7%	8.1%
Passing Touchdowns Allowed	21	18	3
Interceptions	12	13	-1
Sacks	42	40	2
Fumbles Caused	17	17	0
Fumbles Recovered	7	8	-1
Penalties	117	89	28
Penalty Yards	892	827	65
Gross Punting Average	46.5	46.1	0.4
Net Punting Average	39.5	40.7	-1.2
Punt Return Average	11.3	9.5	1.9
Kickoff Return Average	26.5	24.2	2.3

## GAME-BY-GAME STARTERS AND INACTIVES

						2024 REGULA	R SEASON						
	OFFENSE												
DATE	OPPONENT	WR	LT	LG	С	RG	RT	TE	QB	RB	FB	WR	WR
9/8	at Cleveland	B. Cooks	T. Guyton	T. Smith	C. Beebe	Z. Martin	T. Steele	J. Ferguson	D. Prescott	E. Elliott		J. Tolbert	C. Lamb
9/15	New Orleans	B. Cooks	T. Guyton	T. Smith	C. Beebe	Z. Martin	T. Steele	L. Schoonmaker	D. Prescott	R. Dowdle		J. Tolbert	C. Lamb
9/22	Baltimore	B. Cooks	T. Guyton	T. Smith	C. Beebe	Z. Martin	T. Steele	J. Ferguson	D. Prescott	R. Dowdle		J. Tolbert	C. Lamb
9/26	at N.Y. Giants	B. Cooks	T. Guyton	T. Smith	C. Beebe	Z. Martin	T. Steele	J. Ferguson	D. Prescott	R. Dowdle		J. Tolbert	C. Lamb
10/6	at Pittsburgh	J. Tolbert	T. Guyton	T. Smith	C. Beebe	Z. Martin	T. Steele	J. Ferguson	D. Prescott	R. Dowdle	H. Luepke		C. Lamb
10/13	Detroit	J. Tolbert	T. Smith	T. Bass	C. Beebe	Z. Martin	T. Steele	J. Ferguson	D. Prescott	R. Dowdle		K. Turpin	C. Lamb
10/27	at San Francisco	J. Tolbert	T. Guyton	T. Smith	C. Beebe	Z. Martin	T. Steele	J. Ferguson	D. Prescott	E. Elliott	H. Luepke		C. Lamb
11/3	at Atlanta	J. Tolbert	T. Guyton	T. Smith	C. Beebe	Z. Martin	T. Steele	J. Ferguson	D. Prescott	R. Dowdle		J. Brooks	C. Lamb
11/10	Philadelphia	J. Tolbert	A. Richards	T. Smith	C. Beebe	Z. Martin	T. Steele	J. Ferguson	C. Rush	R. Dowdle	L. Schoonmaker		C. Lamb
11/18	Houston	R. Flournoy	T. Guyton	T. Smith	C. Beebe	Z. Martin	T. Steele	J. Ferguson	C. Rush	R. Dowdle		J. Tolbert	C. Lamb
11/24	at Washington	J. Tolbert	T. Guyton	T. Bass	C. Beebe	B. Hoffman	T. Steele	L. Schoonmaker	C. Rush	R. Dowdle	H. Luepke		C. Lamb
11/28	N.Y. Giants	B. Cooks	T. Guyton	T. Smith	C. Beebe	B. Hoffman	T. Steele	L. Schoonmaker	C. Rush	R. Dowdle		J. Tolbert	C. Lamb
12/9	Cincinnati	J. Mingo	C. Edoga	T. Smith	C. Beebe	B. Hoffman	T. Steele	J. Ferguson	C. Rush	R. Dowdle	L. Schoonmaker		C. Lamb
12/15	at Carolina	B. Cooks	C. Edoga	T. Smith	B. Hoffman	T. Bass	T. Steele	J. Ferguson	C. Rush	R. Dowdle		J. Tolbert	C. Lamb
12/22													
12/29													
1/5													

			_		20	24 REGULAR S	EASON						
	DEFENSE												
DATE	OPPONENT	DE	DT	DT	DE	LB	LB	LB	СВ	NCB	СВ	s	s
9/8	at Cleveland	M. Parsons	M. Smith	O. Odighizuwa	D. Lawrence	E. Kendricks		D. Overshown	T. Diggs	J. Lewis	C. Carson	D. Wilson	M. Hooker
9/15	New Orleans	M. Parsons	M. Smith	O. Odighizuwa	D. Lawrence	D. Clark	E. Kendricks	M. Liufau	T. Diggs		C. Carson	D. Wilson	M. Hooker
9/22	Baltimore	M. Parsons	M. Smith	O. Odighizuwa	D. Lawrence	E. Kendricks		D. Overshown	T. Diggs	J. Lewis	C. Carson	D. Wilson	M. Hooker
9/26	at N.Y. Giants	M. Parsons	M. Smith	O. Odighizuwa	D. Lawrence	M. Liufau	E. Kendricks	D. Overshown	T. Diggs		A. Booth	D. Wilson	M. Hooker
10/6	at Pittsburgh	M. Kneeland	M. Smith	O. Odighizuwa	C. Golston	E. Kendricks		D. Overshown	T. Diggs	J. Lewis	A. Oruwariye	D. Wilson	M. Hooker
10/13	Detroit	C. Golston	M. Smith	O. Odighizuwa	C. Lawson	M. Liufau	D. Clark	D. Overshown	T. Diggs		A. Oruwariye	D. Wilson	M. Hooker
10/27	at San Francisco	C. Golston	M. Smith	O. Odighizuwa	C. Lawson	M. Liufau	E. Kendricks	D. Overshown	T. Diggs		J. Lewis	D. Wilson	M. Hooker
11/3	at Atlanta	C. Golston	M. Smith	O. Odighizuwa	C. Lawson	E. Kendricks		D. Overshown	T. Diggs	J. Lewis	C. Carson	D. Wilson	M. Hooker
11/10	Philadelphia	C. Golston	M. Smith	O. Odighizuwa	M. Parsons	E. Kendricks		D. Overshown	T. Diggs	J. Lewis	C. Carson	D. Wilson	M. Hooker
11/18	Houston	C. Golston	M. Smith	O. Odighizuwa	M. Parsons	M. Liufau	E. Kendricks	D. Overshown	T. Diggs		J. Butler	D. Wilson	M. Hooker
11/24	at Washington	C. Golston	M. Smith	O. Odighizuwa	M. Parsons	E. Kendricks		D. Overshown	J. Butler	J. Lewis	D. Bland	D. Wilson	M. Hooker
11/28	N.Y. Giants	C. Golston	M. Smith	O. Odighizuwa	M. Parsons	E. Kendricks		D. Overshown	J. Butler	J. Lewis	D. Bland	D. Wilson	M. Hooker
12/9	Cincinnati	C. Golston	M. Smith	O. Odighizuwa	M. Parsons	E. Kendricks		D. Overshown	T. Diggs	J. Lewis	D. Bland	D. Wilson	M. Hooker
12/15	at Carolina	C. Golston	M. Smith	O. Odighizuwa	M. Parsons	E. Kendricks		M. Liufau	A. Oruwariye	J. Lewis	D. Bland	D. Wilson	M. Hooker
12/22													
12/29													
1/5													
Rookies	<u>underlined</u> .	-									•		

				2024 REGULAR SEAS	SON INACTIVES			
DATE	OPPONENT	1	2	3	4	5	6	7
9/8	at Cleveland	A. Booth	R. Flournoy	B. Johnson	T. Lance-*	J. Stephens-I	M. Waletzko	
9/15	New Orleans	A. Booth	J. Ferguson-I	R. Flournoy	B. Johnson	T. Lance-*	J. Stephens-I	M. Waletzko
9/22	Baltimore	A. Booth	R. Flournoy	B. Johnson	T. Lance-*	J. Stephens-I	M. Waletzko	T. Wheat
9/26	at N.Y. Giants	M. Bell-I	C. Carson-I	R. Flournoy	T. Lance-*	J. Stephens	M. Waletzko	T. Wheat
10/6	at Pittsburgh	C. Carson-I	K. Henry	T. Lance-*	M. Parsons-I	J. Stephens	D. Vaughn	M. Waletzko
10/13	Detroit	C. Carson-I	E. Kendricks-I	T. Lance-*	M. Parsons-I	J. Stephens	D. Vaughn	M. Waletzko
10/27	at San Francisco	A. Booth	C. Carson-I	R. Dowdle-I	T. Lance-*	M. Parsons-l	M. Waletzko	
11/3	at Atlanta	D. Bland-I	A. Booth	E. Elliott	K. Henry	T. Lance-*	M. Parsons-I	M. Waletzko
11/10	Philadelphia	D. Bland-I	T. Guyton-l	K. Henry	J. Mingo	D. Prescott-I	J. Thomas-I	D. Vaughn
11/18	Houston	D. Bland-I	J. Brooks	D. Clark	K. Henry	J. Lewis-l	H. Luepke-I	M. Waletzko
11/24	at Washington	C. Carson	T. Diggs-I	J. Ferguson-l	Z. Martin-l	T. Smith-I	D. Vaughn	T. Wheat
11/28	N.Y. Giants	A. Booth	T. Diggs-I	J. Ferguson-l	R. Flournoy	M. Kneeland-I	Z. Martin-l	D. Vaughn
12/9	Cincinnati	A. Booth	J. Brooks	D. Clark	J. Thomas-I	D. Vaughn	T. Wheat	
12/15	at Carolina	C. Beebe-I	T. Diggs-I	R. Flournoy	J. Thomas-I	D. Vaughn	T. Wheat	
12/22	Tampa Bay							
12/29	at Philadelphia							
1/5	Washington							

<u>Underline</u> denotes rookie, "I" denotes injury, "\*" denotes QB3

## **GAME-BY-GAME ELEVATIONS**

Date	Opponent	ELEVAT	TIONS
9/8	@ Cleveland	LB, Nick Vigil	
9/15	New Orleans	LB, Nick Vigil	TE, Princeton Fant
9/22	Baltimore	LB, Nick Vigil	DE, Carl Lawson
9/26	@ N.Y. Giants	CB, Amari Oruwariye	DE, Carl Lawson
10/6	@ Pittsburgh	CB, Amari Oruwariye	DE, Carl Lawson
10/13	Detroit	CB, Amari Oruwariye	LB, Darius Harris
10/27	@ San Francisco	RB, Dalvin Cook	
11/3	@ Atlanta	RB, Dalvin Cook	CB, Josh Butler
11/10	Philadelphia	CB, Josh Butler	WR, Jalen Cropper
11/18	Houston	TE, Princeton Fant	DB, Kemon Hall
11/24	@ Washington	TE, Princeton Fant	DB, Kemon Hall
11/28	N.Y. Giants	DB, Andrew Booth	DB, Kemon Hall
12/9	Cincinnati	CB, Andrew Booth	
12/15	@ Carolina	CB, Andrew Booth	C, Dakoda Shepley
12/22	Tampa Bay		
12/29	Philadelphia		
1/4-5/25	Washington		

## **TURNOVER CHART**

		TAKEAWAYS				
DATE	OPPONENT	TAKEAWAY	QTR.	SCORE	YD-LINE	RESULT
9/8	at Cleveland	E. Kendricks INT (D. Watson) T. Diggs INT (D. Watson)	2 4	17-3 33-10	CLV 31 DAL 22	FG Punt
9/15	New Orleans	D. Wilson INT (D. Carr)	4 4	19-41	NO 47	INT
9/22	Baltimore	None	•	.,,,,	110 17	
9/26	at N.Y. Giants	A. Oruwariye INT (D. Jones)	4	20-15	DAL 4	EOG
10/6	at Pittsburgh	J. Lewis FR (E. Kendricks FF)	4	20-17	PIT 11	EOG
10/13	Detroit	None				
10/27	at San Francisco	None				
11/3	at Atlanta	D. Wilson FR (C. Lawson FF)	2	3-7	DAL 33	Downs
11/10	Philadelphia	T. Diggs INT (J. Hurts: touchback) M. Liufau FR (M. Parsons FF)	2 2	3-7 3-7	DAL (-8) PHI 6	Punt FG
11/18	Houston	M. Hooker INT (C. Stroud)	1	0-7	DAL 12	INT
11/24	at Washington	C. Golston INT (J. Daniels) E. Kendricks FR (D. Wilson FF) I. Mukuamu INT (J. Daniels)	2 4 4	0-3 13-9 34-26	DAL 32 WAS 44 DAL 5	Punt TD EOG
11/28	N.Y. Giants	D. Overshown INT (D. Lock) D. Overshown FR (E. Kendricks FF)	2 3	13-7 13-10	NYG 23 NYG 38	TD TD
12/9	Cincinnati	M. Hooker INT (J. Burrow)	3	17-17	DAL 18	FG
12/15	at Carolina	M. Kneeland FR (M. Liufau FF) E. Kendricks INT (B. Young) C. Golston FR (O. Odighizuwa FF) I. Mukuamu INT (B. Young)	1 2 3 4	0-0 7-0 10-7 30-14	DAL 14 DAL 45 CAR 29 DAL 10	Punt FG TD EOG
12/22 12/29 1/5		, <i>v</i>				

		GIVEAWAYS				
DATE	OPPONENT	TAKEAWAY	QTR.	SCORE	YD-LINE	RESULT
9/8	at Cleveland	None				
9/15	New Orleans	D. Prescott INT (P. Adebo) D. Prescott INT (T. Mathieu)	2 4	13-28 19-41	NO 33 NO 30	TD Punt
9/22	Baltimore	C. Lamb fumble (N. Wiggins FF; M. Williams FR)	2	3-14	BLT 9	Punt
9/26	at N.Y. Giants	None				
10/6	at Pittsburgh	D. Prescott fumble (T. Watt FF; N. Herbig FR) D. Prescott INT (D. Jackson) D. Prescott INT (J. Porter Jr.)	2 2 4	3-3 6-3 13-10	PIT 20 End Zone PIT 21	Punt End of Half TD
10/13	Detroit	D. Prescott INT (B. Branch: touchback) R. Flournoy fumble (B. Branch FF; T. Arnold FR) D. Prescott INT (B. Branch) C. Rush INT (K. Joseph: touchback) K. Turpin fumble (J. Reeves-Maybin FF; M. Rodriguez FR)	1 3 4 4	3-7 9-37 9-40 9-47 9-47	DET (-8) DET 29 DET 49 DET (-5) DET 33	FG FG TD Downs EOG
10/27	at San Francisco	D. Prescott INT (J. Brown) D. Prescott INT (D. Lenoir)	1 3	0-3 10-13	SF 8 DAL 32	Punt TD
11/3	at Atlanta	None				
11/10	Philadelphia	C. Rush fumble (M. Williams FR) E. Elliott fumble (Z. Baun FF; C. DeJean FR: touchback) C. Rush fumble (B. Huff FF; Z. Baun FR) J. Ferguson fumble (Z. Baun FF; R. Blankenship FR) T. Lance INT (C. Gardner-Johnson)	1 2 3 4 4	0-0 3-7 6-28 6-31 6-34	DAL 17 PHI (-8) DAL 21 DAL 45 PHI 26	TD Fumble FG FG Punt
11/18	Houston	C. Rush INT (D. Stingley Jr.) C. Rush fumble (D. Barnett FF; D. Barnett FR)	1 4	0-7 10-27	HST 30 DAL 33	TD TD
11/24	at Washington	R. Dowdle fumble (J. Newton FF; B. Wagner FR)	1	0-3	DAL 47	Punt
11/28	N.Y. Giants	None				
12/9	Cincinnati	C. Rush INT (G. Stone) A. Oruwariye; M. Njongmeta FR*	2 4	7-7 20-20	CIN 4 CIN 43	Downs TD
12/15 12/22	at Carolina	C. Rush fumble (D. Johnson FR)	2	10-0	CAR 17	TD
12/29 1/5						
*Special T	Teams Giveaway					

	TURN	OVERS
Offense:	24 Giveaways 68 Points (8 TD, 4 FG)	Ratio
Defense:	19 Takeaways 40 Points (4 TD, 4 FG)	-6 (19 takes, 25 gives)
Special Teams:	1 Giveaway 7 Points (1 TD, 0 FG) 0 Takeaways 0 Points (0 TD, 0 FG)	Points Off Turnovers Ratio -35 (40 scored, 75 allowed)

			 	~	_
TAKEA		// 1111	 	$\alpha \Pi \Lambda$	
	MIN N V	// = 11	 MV.	1-64	
1 - 1 - 1 - 1	WW 64 T		 	1.00	и .

DATE	OPPONENT	+/- RATIO	COWBOYS Takeaways	POINTS OFF Takeaways	COWBOYS GIVEAWAYS	POINTS OFF GIVEAWAYS	POINTS OFF To ratio
9/8	at Cleveland	+2	2 (0 FUM, 2 INT)	3	0 (0 FUM, 0 INT)	0	+3
9/15	New Orleans	-1	1 (0 FUM, 1 INT)	0	2 (0 FUM, 2 INT)	7	-7
9/22	Baltimore	-1	0 (0 FUM, 0 INT)	0	1 (1 FUM, 0 INT)	0	0
9/26	at N.Y. Giants	+1	1 (0 FUM, 1 INT)	0	0 (0 FUM, 0 INT)	0	0
10/6	at Pittsburgh	-2	1 (1 FUM, 0 INT)	0	3 (1 FUM, 2 INT)	7	-7
10/13	Detroit	-5	0 (0 FUM, 0 INT)	0	5 (2 FUM, 3 INT)	13	-13
10/27	at San Francisco	-2	0 (0 FUM, 0 INT)	0	2 (0 FUM, 2 INT)	7	-7
11/3	at Atlanta	+1	1 (1 FUM, 0 INT)	0	0 (0 FUM, 0 INT)	0	0
11/10	Philadelphia	-3	2 (1 FUM, 1 INT)	3	5 (4 FUM, 1 INT)	13	-10
11/18	Houston	-1	1 (0 FUM, 1 INT)	0	2 (1 FUM, 1 INT)	13	-13
11/24	at Washington	+2	3 (1 FUM, 2 INT)	7	1 (1 FUM, 0 INT)	0	+7
11/28	N.Y. Giants	+2	2 (1 FUM, 1 INT)	14	0 (0 FUM, 0 INT)	0	+14
12/9	Cincinnati	-1	1 (0 FUM, 1 INT)	3	2 (1 FUM, 1 INT)	7	-4
12/15	at Carolina	+3	4 (2 FUM, 2 INT)	10	1 (1 FUM, 0 INT)	7	+3
12/22			,		,		
12/29							
01/05							
	TOTALS	-5	19 (7 FUM, 12 INT)	40	24 (12 FUM, 12 INT)	74	-34

## TURNOVER ANALYSIS AND FIRST DOWNS

### **FUMBLES**

<u>Player</u>	<u>Fu</u>	m-Lo	<u>st</u>
C. Lamb	1	-	1
R. Dowdle	2	-	1
J. Ferguson	3	-	1
C. Rush	9	-	3
E. Kendricks	1	-	0
A. Oruwariye	1	-	1
C. Beebe	1	-	0
T. Guyton	1	-	1
E. Elliott	1	-	1
K. Turpin	2	-	1
R. Flournoy	1	-	1
D. Prescott	4	-	1
Total	27	-	12
Opponent	15	-	6

### **PLUS/MINUS TURNOVER RATIO**

			+/-
First Quarter	2 Takeaways	6 Turnovers	-4
Second Quarter	7 Takeaways	6 Turnovers	1
First Half	9 Takeaways	12 Turnovers	-3
Third Quarter	3 Takeaways	3 Turnovers	Е
Fourth Quarter	7 Takeaways	9 Turnovers	-2
Overtime	0 Takeaways	0 Turnovers	Ε
Second Half	10 Takeaways	12 Turnovers	-2
Totals	19 Takeaways	24 Turnovers	-5

### **TAKE-AWAY BREAKDOWN**

	TA	KE-AWAYS	<u>S</u>		PC	DINTS O	FF TA	KE-AWAY	<u>'S</u>
	INTs	Fum	_ Total	TDs	FGs	Tot. Scores		Scoring Pct.	Pts./ Take-awav
Cowboys	12	7	19	4	3	7	37	0.0	1.9
Opponents	12	11	23	9	4	13	75	56.5%	3.3

FIRST DOWNS EARNED
Total First Downs (First downs on third and fourth downs)

No	Player	Rush	ing	Receiv	/ing	<u>Pa</u>	<u>ssing</u>	<u>Tota</u>	<u> </u>
4	D. Prescott	4	(1)			84	(24)	88	(25)
10	C. Rush	4	(3)			73	(26)	56	(29)
23	R. Dowdle	43	(6)	12				55	(6)
88	C. Lamb	4		50	(14)			54	(14)
1	J. Tolbert			21	(6)			21	(6)
9	K. Turpin	4	(1)	15	(10)			19	(11)
15	E. Elliott	14	(8)	3	(1)			17	(9)
87	J. Ferguson			16	(3)			16	(3)
3	B. Cooks			12	(7)			12	(7)
86	L. Schoonmake	r		10	(4)			10	(4)
40	H. Luepke	4	(4)	5	(3)				(7)
89	B. Spann-Ford			6	(1)			6	(1)
83	J. Brooks			5	(1)			5	(1)
19	T. Lance	2	(1)			1	(1)	3	(2)
80	R. Flournoy			2	(1)			2	(1)
20	D. Cook			1				1	
	Totals	79	(24)	158	(51)	158	(51)		

Note - One awarded to the passer and receiver on a pass competion

## THIRD DOWN EFFICIENCY

					С	OWBOYS						
Date	Opponent	3rd & 1	3rd & 2	3rd & 3	3rd & 4	3rd & 5	3rd & 6	3rd & 7	3rd & 8	3rd & 9	3rd & 10+	Total
9/8	at Cleveland	2/2	0/0	1/1	0/0	1/2	0/2	0/3	0/0	0/0	0 / 4	4 / 14
9/15	New Orleans	1/1	1/1	0 / 1	0 / 1	0/0	2/2	1/1	0 / 1	0/0	1 / 5	6 / 13
9/22	Baltimore	1/1	1/1	0/0	3/3	1/1	0/0	0 / 1	0/0	0 / 1	1 / 5	7 / 13
9/26	at N.Y. Giants	1/1	0/0	2/2	0/0	0/2	0/0	0 / 1	0/0	0/0	0 / 4	3 / 10
10/6	at Pittsburgh	3 / 4	0/0	0/0	1 / 2	2/3	1/2	0/0	0/0	1/1	1/3	9 / 15
10/13	Detroit	1/1	0/0	0/0	0/0	0/3	1 / 4	0/0	0 / 1	1/1	0/3	3 / 13
10/27	at San Francisco	0/0	0/0	0 / 1	2 / 4	0/2	0/0	0/1	0/0	1/1	1/3	4 / 12
11/3	at Atlanta	1 / 2	1/1	0/0	0/0	1/3	0/0	0/2	0/0	0 / 1	0 / 4	3 / 13
11/10	Philadelphia	1/1	2/2	0 / 1	0 / 1	0/1	0/1	0/1	0/2	0 / 1	0/3	3 / 14
11/18	Houston	0/0	0/0	0/0	0/0	2/2	1/1	0/0	0/2	0/3	2/7	5 / 15
11/24	at Washington	0 / 1	0 / 1	1/1	0/0	0/1	1/1	0/0	0/1	0 / 1	0 / 4	2 / 11
11/28	N.Y. Giants	1 / 2	2/2	0/0	1 / 2	1/1	1/2	0/1	0/1	0 / 1	1/3	7 / 15
12/9	Cincinnati	1/1	2/3	1/1	0/0	0/2	0/0	0/0	0/0	0/0	0/5	4 / 12
12/15	at Carolina	1 / 2	0 / 1	2/2	1 / 2	1/1	0/0	0/0	1/1	0/2	0 / 1	6 / 12
12/22	Tampa Bay											
12/29	at Philadelphia											
1/5	Washington											
	TOTALS	14 / 19	9 / 12	7 / 10	8 / 15	9 / 24	7 / 15	1 / 11	1/9	3 / 13	7 / 54	66 / 182
		73.7%	75.0%	70.0%	53.3%	37.5%	46.7%	9.1%	11.1%	23.1%	13.0%	36.3%
		3RD &	1-3: 30 / 41 =	73.2%	3RD &	4-6: 24 / 54 =	44.4%		3RD & 7-10+: 1	12 / 87 = 13.89	6	

					0	PPONENT						
Date	Opponent	3rd & 1	3rd & 2	3rd & 3	3rd & 4	3rd & 5	3rd & 6	3rd & 7	3rd & 8	3rd & 9	3rd & 10+	Total
9/8	at Cleveland	0 / 0	0 / 0	0/0	0 / 1	0/0	1 / 2	0/2	0 / 1	0 / 1	1 / 8	2/15
9/15	New Orleans	0/0	3/3	1/1	0/0	0/0	1/1	0/1	0/0	0/0	0/2	5/8
9/22	Baltimore	1 / 2	1/1	0 / 1	0/0	1/2	1/1	0/0	0/1	0/0	0/1	4/9
9/26	at N.Y. Giants	0/0	0/0	2/2	1/3	0/0	0 / 1	0/0	1/3	1/2	0/5	5/16
10/6	at Pittsburgh	1/3	2/2	0/0	0 / 1	0 / 2	0 / 1	0/0	0 / 2	0/0	0/1	3 / 12
10/13	Detroit	1/1	0/0	0/0	0/0	2/2	0 / 1	0/0	1 / 2	0/2	0/2	4/10
10/27	at San Francisco	1 / 2	3/3	1/1	0 / 1	0/0	1/3	2/2	0/0	0/0	0 / 4	8 / 16
11/3	at Atlanta	1/1	0/0	0 / 1	1/1	1/2	0 / 1	0/1	1 / 2	0 / 1	0/3	4 / 13
11/10	Philadelphia	0/0	1/1	0 / 2	0 / 1	2/2	1/1	0/0	0/0	0 / 1	0/3	4 / 11
11/18	Houston	0 / 1	0 / 1	2/3	1/1	1/1	0 / 1	0/0	0 / 1	0/0	0/3	4 / 12
11/24	at Washington	1/1	0 / 1	2/2	0 / 1	0/0	0/0	0 / 4	0/0	0/2	1/1	4 / 12
11/28	N.Y. Giants	1 / 2	0 / 1	1/1	0 / 1	0/1	1/1	0/0	0/2	0 / 1	0/2	3 / 12
12/9	Cincinnati	0 / 0	1/2	0/0	1/1	0/0	0 / 1	1 / 2	0/0	0/0	1 / 4	4 / 10
12/15	at Carolina	1/1	0/0	0 / 1	1/1	1/1	0/0	0/0	0/0	0 / 1	0/6	3 / 11
12/22	Tampa Bay											
12/29	at Philadelphia											
1/5	Washington											
	TOTALS	8 / 14	11 / 15	9 / 15	5 / 13	8 / 13	6 / 15	3 / 12	3 / 14	1 / 11	3 / 45	57 / 167
		57.1%	73.3%	60.0%	38.5%	61.5%	40.0%	25.0%	21.4%	9.1%	6.7%	34.1%
		3RD 8	1-3: 28 / 44 =	63.6%	3RD 8	4-6: 19 / 41 =	46.3%		3RD & 7-10+:	10 / 82 = 12.29	%	

## FOURTH DOWN EFFICIENCY

				COWE	BOYS					OPPO	NENT		
Date	Opponent	4th & 1	4th & 2	4th & 3	4th & 4	4th & 5+	Total	4th & 1	4th & 2	4th & 3	4th & 4	4th & 5+	Total
9/8	at Cleveland	0/0	0/0	0/0	0/0	0/0	0/0	1/1	0/0	0/0	1/2	1/2	3 / 5
9/15	New Orleans	1/1	0/0	0/0	0 / 1	0 / 1	1/3	0/0	0/0	0/0	0/0	0/0	0/0
9/22	Baltimore	0/0	0/0	0/0	0/0	0 / 1	0 / 1	0/0	0/0	0/0	0/0	0/0	0/0
9/26	at N.Y. Giants	1/1	0/0	0/0	0/0	0/0	1/1	2/2	0/0	1/1	0/0	0 / 1	3 / 4
10/6	at Pittsburgh	0/0	0/0	0/0	1/1	0/0	1/1	2/2	0/0	0/0	0/0	0/0	2/2
10/13	Detroit	0/0	0 / 1	0/0	0/0	1/3	1 / 4	0/0	1/1	0 / 1	0/0	0/0	1/2
10/27	at San Francisco	0/0	0/0	0/0	1/1	0 / 1	1 / 2	0/0	0/0	0 / 1	0/0	0/0	0 / 1
11/3	at Atlanta	0 / 1	0 / 1	0/0	0/0	1/3	1/5	0/0	0/0	1/1	1/1	0/0	2/2
11/10	Philadelphia	1/1	0/0	0/0	1/1	0/0	2/2	1/1	0/0	0/0	0/0	0/0	1/1
11/18	Houston	0/0	0 / 1	0/0	0/0	0/3	0 / 4	1/1	0/0	0 / 1	0/0	0/0	1 / 2
11/24	at Washington	0/0	0/0	0/0	0/0	0/0	0/0	0/0	0/0	0/0	0/0	0/0	0/0
11/28	N.Y. Giants	0 / 1	0/0	0/0	0/0	0/0	0 / 1	1/1	0/0	0/0	0/0	0/0	1/1
12/9	Cincinnati	1/1	0/0	0/0	0/0	0 / 1	1 / 2	0/0	0/0	0 / 1	0/0	0/0	0 / 1
12/15	at Carolina	0/0	0/0	0/0	0/0	0/0	0/0	0/0	0/0	0/0	0/0	1 / 1	1/1
12/22	Tampa Bay												
12/29	at Philadelphia												
1/5	Washington												
	TOTALS	4/6	0/3	0/0	3 / 4	2 / 13	9 / 26	8 / 8	1/1	2/6	2/3	2/4	15 / 22
		66.7%	0.0%	0.0%	75.0%	15.4%	34.6%	100.0%	100.0%	33.3%	66.7%	50.0%	68.2%

## TIME SPENT AND QB DRIVECHART

### **TIME SPENT**

		Time	Pct	Time	Pct	Time	Pct	Tot
	Opponent	Tied	Tied	Lead	Lead	Behind	Behind	Time
9/8	@ Cleveland	5:37	9.4	51:55	86.5	2:28	4.1	60:00
9/15	New Orleans	4:06	6.8	0:00	0.0	55:54	93.2	60:00
9/22	Baltimore	5:18	8.8	0:00	0.0	54:42	91.2	60:00
9/26	@ N.Y. Giants	5:53	9.8	47:12	78.7	6:55	11.5	60:00
10/6	@ Pittsburgh	16:02	26.7	26:26	44.1	17:32	29.2	60:00
10/13	Detroit	3:36	6.0	2:11	3.6	54:13	90.4	60:00
10/27	@ San Francisco	7:41	12.8	12:58	21.6	39:21	65.6	60:00
11/3	@ Atlanta	5:24	9.0	4:09	6.9	50:27	84.1	60:00
11/10	Philadelphia	7:50	13.1	0:00	0.0	52:10	86.9	60:00
11/18	Houston	2:10	3.6	0:00	0.0	57:50	96.4	60:00
11/24	@ Washington	11:07	18.5	19:40	32.8	29:13	48.7	60:00
11/28	N.Y. Giants	5:14	8.7	48:14	80.4	6:32	10.9	60:00
12/9	Cincinnati	37:22	62.3	13:31	22.5	9:07	15.2	60:00
12/15	@ Carolina	20:53	34.8	39:07	65.2	0:00	0.0	60:00
12/22	Tampa Bay							
12/29	Philadelphia							
1/4-5/25	Washington							
	Total	138:13	16.5	265:23	31.6	436:24	52.0	840:00
	Average/Game	9:5	2	18:	57	31	:10	

### **QUARTERBACK DRIVE CHART**

	Tot.			Miss	Blk		Blk					Game/	Tot	Score	Pts/
	Drives	TD	FG	FG	FG	Punt	Punt	Downs	Fum	Int	Safety	Half	Pts.	Pct	Poss
D. Prescott	80	14	20	1	1	22	0	8	3	8	0	3	158	42.5	2.0
C. Rush	75	13	12	3	1	26	0	7	6	3	0	4	127	33.3	1.7
T. Lance	4	0	0	0	0	1	0	0	2	1	0	0	0	0.0	0.0
Cowboys Tot.	159	27	32	4	2	49	0	15	11	12	0	7	285	37.1	1.8
Opp. Totals	164	43	25	2	0	53	0	6	7	12	0	15	376	41.5	2.3

## DRIVE EFFICIENCY

									C	OWBOYS											
DATE	OPPONENT	POSS	TD	PAT	2-PT	M-2PT	FG	FGA	MFG	BK-FG	PUNT	INT	FUM	SAF	DWNS	HF	GM	PTS	TD%	SCORE%	PTS/POSS
9/8	at Cleveland	14	2	3	0	0	4	4	0	0	6	0	0	0	0	1	1	26	14.3	42.9	1.9
9/15	New Orleans	10	1	1	0	0	4	4	0	0	1	2	0	0	2	0	0	19	10.0	50.0	1.9
9/22	Baltimore	11	3	1	2	0	2	2	0	0	4	0	1	0	1	0	0	25	27.3	45.5	2.3
9/26	at N.Y. Giants	9	2	2	0	0	2	3	1	0	3	0	0	0	0	0	1	20	22.2	44.4	2.2
10/6	at Pittsburgh	9	2	2	0	0	2	3	1	1	1	2	1	0	0	0	0	20	22.2	44.4	2.2
10/13	Detroit	11	0	0	0	0	3	3	0	0	2	3	2	0	1	0	0	9	0.0	27.3	0.8
10/27	at San Francisco	12	3	3	0	0	1	1	0	0	4	2	0	0	1	1	0	24	25.0	33.3	2.0
11/3	at Atlanta	11	2	2	1	1	2	2	0	0	3	0	0	0	4	0	0	21	18.2	36.4	1.9
11/10	Philadelphia	13	0	0	0	0	2	2	0	0	6	1	4	0	0	0	0	6	0.0	15.4	0.5
11/18	Houston	12	1	1	0	0	1	2	1	0	2	1	1	0	4	0	1	10	8.3	16.7	0.8
11/24	at Washington	15	2	4	0	0	2	4	2	1	6	0	1	0	0	0	0	20	13.3	40.0	1.3
11/28	N.Y. Giants	11	2	3	0	0	2	2	0	0	5	0	0	0	1	0	1	20	18.2	36.4	1.8
12/9	Cincinnati	10	2	2	0	0	2	2	0	0	4	1	1	0	1	0	0	20	20.0	40.0	2.0
12/15	at Carolina	11	3	3	0	0	3	4	1	0	2	0	1	0	0	0	1	30	27.3	54.5	2.7
12/22	Tampa Bay																				
12/29	at Philadelphia																				
1/5	Washington																				
	2024 TOTALS	159	25	27	3	1	32	38	6	2	49	12	12	0	15	2	5	270	15.7	37.1	1.7

									OP	PONENT											
DATE	OPPONENT	POSS	TD	PAT	2-PT	M-2PT	FG	FGA	MFG	BK-FG	PUNT	INT	FUM	SAF	DWNS	HF	GM	PTS	TD%	SCORE%	PTS/POSS
9/8	at Cleveland	14	2	2	0	0	1	1	0	0	7	2	0	0	2	0	0	17	14.3	21.4	1.2
9/15	New Orleans	10	6	5	0	0	1	1	0	0	1	1	0	0	0	0	1	44	60.0	70.0	4.4
9/22	Baltimore	11	4	4	0	0	0	1	1	0	4	0	0	0	0	1	1	28	36.4	36.4	2.5
9/26	at N.Y. Giants	9	0	0	0	0	5	5	0	0	1	1	0	0	1	1	0	15	0.0	55.6	1.7
10/6	at Pittsburgh	10	2	2	0	0	1	1	0	0	5	0	1	0	0	1	0	17	20.0	30.0	1.7
10/13	Detroit	12	5	5	0	0	4	4	0	0	0	0	0	0	1	1	1	47	41.7	75.0	3.9
10/27	at San Francisco	12	3	3	0	0	3	3	0	0	4	0	0	0	1	0	1	30	25.0	50.0	2.5
11/3	at Atlanta	11	4	3	1	0	0	0	0	0	5	0	1	0	0	0	1	27	36.4	36.4	2.5
11/10	Philadelphia	14	4	4	0	0	2	2	0	0	4	1	1	0	0	1	1	34	28.6	42.9	2.4
11/18	Houston	10	3	4	0	0	2	2	0	0	4	1	0	0	0	0	0	27	30.0	50.0	2.7
11/24	at Washington	16	3	1	1	1	2	3	1	0	6	2	1	0	0	1	0	26	18.8	31.3	1.6
11/28	N.Y. Giants	12	2	2	0	0	2	2	0	0	5	1	1	0	0	1	0	20	16.7	33.3	1.7
12/9	Cincinnati	12	3	3	0	0	2	2	0	0	3	1	0	0	1	1	1	27	25.0	41.7	2.3
12/15	at Carolina	10	2	2	0	0	0	0	0	0	4	2	2	0	0	0	0	14	20.0	20.0	1.4
12/22	Tampa Bay																				
12/29	at Philadelphia																				
1/5	Washington																				
	2024 TOTALS	163	43	40	2	1	25	27	2	0	53	12	7	0	6	8	7	373	26.4	41.7	2.3

## **OPENING DRIVES**

					CC	)WBOY	S						OPP0	NENT			
			FIRS	T HALI	:		SE	COND	HALF		FIRST	HALF		:	SECON	D HAL	F
DATE	OPPONENT	PLAYS	YDS	TIME	RESULT	PLAYS	LAYS YDS TIME		RESULT	PLAYS	YDS	TIME	RESULT	PLAYS	YDS	TIME	RESULT
09/08	at Browns	3	-1	2:21	Punt	3	3	0:55	Punt	6	13	3:16	FG	3	-14	2:01	Punt
09/15	Saints	13	45	6:36	FG	10	51	5:55	FG	7	80	4:10	TD	13	70	7:56	TD
09/22	Ravens	7	13	2:57	Punt	8	23	4:06	Punt	5	71	2:27	TD	5	70	3:02	TD
09/26	at Giants	3	5	1:14	Punt	8	28	3:36	FG	8	51	4:43	FG	11	77	6:18	FG
10/06	at Steelers	6	21	2:25	FG	8	50	3:06	Blocked FG, Downs	11	52	5:02	FG	6	72	3:10	TD
10/13	Lions	9	54	3:39	FG	10	39	3:47	FG	5	70	2:15	TD	5	70	2:25	TD
10/27	at 49ers	5	16	3:16	Punt	3	6	1:27	INT	7	55	4:30	FG	5	60	2:03	TD
11/03	at Falcons	7	59	3:32	FG	4	8	1:50	Downs	4	2	1:56	Punt	5	38	2:47	TD
11/10	Eagles	3	3	1:25	Punt	3	3	2:06	Punt	6	15	4:38	Punt	3	1	1:12	Punt
11/18	Texans	6	19	2:06	Downs	3	5	2:08	Punt	6	77	2:18	TD	10	65	5:47	FG
11/24	at Commanders	7	48	3:35	Blocked FG	8	80	5:13	TD	7	17	2:24	FG	10	60	5:07	TD
11/28	Giants	11	65	5:17	FG	6	38	2:03	TD	13	70	6:37	TD	3	8	1:20	FUM
12/09	Bengals	9	60	4:29	TD	8	70	4:28	TD	3	4	1:36	Punt	7	32	3:42	INT
12/15	at Panthers	5	7	3:55	Punt	5	29	2:04	TD	13	72	8:24	FUM	1	-5	0:10	FUM

## **SCORING DRIVE LENGTH**

																						DA	LLA	s																						
	<1	0 Ya	ards	, [	10	-19	Ya	rds	1	20-2	29 Y	ards		30	-39	Yar	ds	4	10-4	9 Y	ards	<b>з</b> Т	50	-59	Yar	ds	6	0-69	) Ya	rds	7	0-79	) Ya	rds	8	0-89	) Ya	rds	9	0+ Y	ard:	s		TOT	٩L	
Opponent	TD	FG		Γot	TD	E	G	To	t T	D	FC	<u> </u>	ot	TD	F	G	Tot	TE		FG		ot	TD	F	G	Tot	TD		FG	Tot	TD		FG	Tot	TD		FG	Tot	TD	F	G	Tot	TD	FG	To	υt
@ Cleveland	0	- 2	-	2	0	- :	2 .	- 2	(	) -	0	-	0	0	- 0	) -	. 0	0	-	0	-	0	0	- (	) -	0	0	-	0 .	- 0	2	-	0	- 2	0	-	0	- 0	0	- 0	) -	0	2	- 4	- 6	_
New Orleans	0	- 0	-	0	0	- (	0 .	- 0	(	) -	0	-	0	0	- 0	) -	. 0	0	- 1	3	-	0	0	- 1	-	0	0	-	0 -	- 0	1	-	0	- 0	0	-	0	- 0	0	- (	) -	0	1	- 4	- 5	
Baltimore	0	- 0	-	0	0	- (	0 .	- 0	(	) -	1	-	0	0	- 1	-	. 0	0	- 1	0	-	0	1	- (	) -	0	1	-	0 -	- 0	0	-	0	- 0	0	-	0	- 0	1	- (	) -	0	3	- 2	- 5	
@ N.Y. Giants	0	- 0	-	0	0	- (	0 .	- 0	(	) -	1	-	0	0	- 0	) -	. 0	0	- 1	1	-	0	0	- (	) -	0	0	-	0 -	- 0	2	-	0	- 0	0	-	0	- 0	0	- (	) -	0	2	- 2	- 4	
@ Pittsburgh	0	- 0	-	0	0	- (	0 .	- 0	(	) -	1	-	1	0	- 0	) -	. 0	0	- 1	0	-	0	0	- 1	-	1	0	-	0 -	- 0	1	-	0	- 1	0	-	0	- 0	1	- (	) -	1	2	- 2	- 4	_
Detroit	0	- 1	-	1	0	- (	0 .	- 0	(	) -	0	-	0	0	- 1	-	. 1	0	- 1	0	-	0	0	- 1	-	1	0	-	0 -	- 0	0	-	0	- 0	0	-	0	- 0	0	- 0	) -	0	0	- 3	- 3	
@ San Francisco	0	- 0	-	0	0	- (	0 .	- 0	(	) -	0	-	0	0	- 0	) -	. 0	0	-	1	-	1	0	- (	) -	0	1	-	0	- 1	2	-	0	- 2	0	-	0	- 0	0	- (	) -	0	3	- 1	- 4	
@ Atlanta	0	- 0	-	0	0	- (	0 .	- 0	(	) -	1	-	1	0	- 0	) -	. 0	0	-	0	-	0	0	- 1	-	1	0	-	0	- 0	1	-	0	- 1	1	-	0	- 1	0	- 0	) -	0	2	- 2	- 4	
Philadelphia	0	- 1	-	1	0	- (	0 .	- 0	(	) -	0	-	0	0	- 1	-	· 1	0	-	0	-	0	0	- (	) -	0	0	-	0 .	- 0	0	-	0	- 0	0	-	0	- 0	0	- 0	) -	0	0	- 2	- 2	_
Houston	0	- 0	-	0	0	- (	0 .	- 0	(	) -	0	-	0	0	- 1	-	. 1	0	- ا	0	-	0	0	- (	) -	0	1	-	0	- 1	0	-	0	- 0	0	-	0	- 0	0	- 0	) -	0	1	- 1	- 2	
@ Washington	0	- 0	-	0	0	- (	0 .	- 0	(	) -	1	-	1	0	- 0	) -	. 0	1	-	0	-	1	0	- 1	-	1	0	-	0 -	- 0	0	-	0	- 0	1	-	0	- 1	0	- (	) -	0	2	- 2	- 4	
N.Y. Giants	0	- 0	-	0	0	- (	0 .	- 0	(	) -	0	-	0	1	- 0	) -	. 1	0	- 1	0	-	0	0	- 1	-	1	0	-	1 -	- 1	1	-	0	- 1	0	-	0	- 0	0	- 0	) -	0	2	- 2	- 4	
Cincinnati	0	- 0	-	0	0	- (	0 .	- 0	(	) -	0	-	0	0	- 1	-	- 1	0	-	0	-	0	0	- '	-	1	1	-	0 .	- 1	1	-	0	- 1	0	-	0	- 0	0	- 0	) -	0	2	- 2	- 4	_
@ Carolina	0	- 0	-	0	0	- '	1 -	- 1	1	١ -	1	-	2	0	- 0	) -	. 0	0	- 1	1	-	1	0	- (	) -	0	0	-	0 -	- 0	2	-	0	- 2	0	-	0	- 0	0	- 0	) -	0	3	- 3	- 6	
Tampa Bay																																														
@ Philadelphia																																														
Washington																																														
TOTALS	0	- 4	-	4	0	- ;	3 .	- 3	1	_	6	-	5	1	- 5	, .	. 5	1	-	6	-	3	1	- 7	, .	6	4	-	1	- 4	13	-	0	- 10	2	-	0	- 2	2	- (		1	25	- 32	- 57	7

																				C	PP	ONE	NTS																					
	<1	0 Ya	ırds	- 1	10	-19	Yard	ds	2	0-29	Ya	rds	3	0-39	Ya	rds	- 1	40-4	49 Y	ard	s	50	-59	Yar	ds	6	0-69	) Ya	rds	7	0-79	Ya	rds	80	0-89	Yar	rds	9	0+ Y	ards	.	7	ГОТА	L
Opponent	TD	FG		ot	TD	F	3	Tot	TD		FG	Tot	TE		FG	To	t T	D	FG	<u> </u>	Γot	TD	F	G	Tot	TD		FG	Tot	TD		G	Tot	TD	E	G	Tot	TD	FC	<u>3 T</u>	Tot '	TD	FG	Tot
@ Cleveland	0	- 0	- (	0	0	- 1	-	1	0	-	0	- 0	0	-	0	- 0	_	0 -	0	-	0	0	- (	) -	0	1	-	0 .	- 1	1	-	0 .	. 1	0	-	0 -	. 0	0	- 0	-	0	2 .	. 1	- 3
New Orleans	0	- 1	- (	)	0	- 0	-	0	1	-	0	- 0	0	-	0	- 0		0 -	0	-	0	0	- (	) -	0	0	-	0 -	- 0	4	-	0 -	. 0	1	-	0 -	. 0	0	- 0	-	0	6 -	. 1	- 7
Baltimore	0	- 0	- (	)	0	- 0	-	0	0	-	0	- 0	0	-	0	- 0		0 -	0	-	0	0	- (	) -	0	0	-	0 -	- 0	3	-	0 -	. 0	1	-	0 -	. 0	0	- 0	-	0	4 -	. 0	- 4
@ N.Y. Giants	0	- 0	- (	)	0	- 0	-	0	0	-	1	- 0	0	-	0	- 0		0 -	0	-	0	0	- 3		0	0	-	0 -	- 0	0	-	1 -	. 0	0	-	0 -	. 0	0	- 0	-	0	0 -	- 5	- 5
@ Pittsburgh	0	- 0	- (	)	0	- 0	-	0	0	-	0	- 0	0	-	0	- 0		0 -	0	-	0	0	- 1	-	1	1	-	0	- 1	1	-	0 .	. 1	0	-	0 -	. 0	0	- 0	-	0	2 .	. 1	- 3
Detroit	1	- 0	- 1	1	0	- 0	-	0	0	-	0	- 0	1	-	1	- 2		0 -	- 1	-	1	0	- 2		2	1	-	0 -	- 1	2	-	0 -	- 2	0	-	0 -	. 0	0	- 0	-	0	5 -	- 4	- 9
@ San Francisco	0	- 0	- (	0	0	- 0	-	0	0	-	0	- 0	1	-	1	- 2		0 -	- 1	-	1	0	- 1	-	1	1	-	0	- 1	1	-	0 -	- 1	0	-	0 -	. 0	0	- 0	-	0	3 .	. 3	- 6
@ Atlanta	0	- 0	- (	0	0	- 0	-	0	0	-	0	- 0	1	-	0	- 1		0 -	0	-	0	1	- (	) -	1	1	-	0	- 1	1	-	0 -	- 1	0	-	0 -	. 0	0	- 0	-	0	4 -	. 0	- 4
Philadelphia	0	- 2	- 2	2	1	- 0	-	1	0	-	0	- 0	1	-	0	- 1		0 -	0	-	0	0	- (	) -	0	0	-	0	- 0	0	-	0 .	. 0	2	-	0 -	- 2	0	- 0	-	0	4 -	. 2	- 6
Houston	0	- 0	- (	)	0	- 0	-	0	1	-	0	- 1	1	-	0	- 1	- 1	0 -	0	-	0	0	- (	) -	0	1	-	1 -	- 2	1	-	1 -	- 2	0	-	0 -	. 0	0	- 0	-	0	4 -	. 2	- 6
@ Washington	0	- 0	- (	0	0	- 1	-	1	0	-	0	- 0	0	-	1	- 1	- 1	0 -	0	-	0	0	- (	) -	0	2	-	0	- 2	0	-	0 -	. 0	1	-	0 -	. 1	0	- 0	-	0	3 .	. 2	- 5
N.Y. Giants	0	- 1	_ ^	1	0	- 0	-	0	0	-	0	- 0	0	-	0	- 0		0 -	- 1	-	1	0	- (	) -	0	0	-	0	- 0	1	-	0 -	- 1	1	-	0 -	. 1	0	- 0	-	0	2 .	. 2	- 4
Cincinnati	0	- 0	- (	)	0	- (	-	0	0	-	0	- 0	0	-	1	- 1		0 -	0	-	0	1	- 1	-	2	1	-	0 .	- 1	1	-	0 .	- 1	0	-	0 -	. 0	0	- 0	-	0	3 .	. 2	- 5
@ Carolina	0	- 0	- (	)	0	- 0	-	0	0	-	0	- 0	0	-	0	- 0		0 -	0	-	0	0	- (	) -	0	0	-	0 -	- 0	1	-	0 -	- 1	1	-	0 -	- 1	0	- 0	-	0	2 .	. 0	- 2
Tampa Bay																																												
@ Philadelphia																																												
Washington																																												
TOTALS	1	- 4	- 4	4	1	- 2	-	3	2	-	1	- 1	5	-	4	- 9		0 -	- 3	-	3	2	- 8	٠ -	7	9	-	1	- 10	17	-	2 .	· 11	7	-	0 -	- 5	0	- 0	-	0	44 -	- 25	- 69

## **INSIDE THE 20**

								COW	BOYS									
Date	Opponent	Pos	TD	PAT	2-Pt.	Miss PAT	FG	FGA	Blk/ MFG	INT	Fum	Dwns	Half	Drive End Game	s Pts	TD%	Score Pct.	Pts/Poss
9/8	at Cleveland	1	1	1	0	0	0	0	0	0	0	0 0	0	0	7	100.0	100.0	7.0
9/15	New Orleans	3	0	0	0	0	2	2	0	0	0	1	0	0	6	0.0	66.7	2.0
9/22	Baltimore	4	3	1	0	0	0	0	0	0	1	0	0	0	19	75.0	75.0	4.8
9/26	at N.Y. Giants	1	1	1	0	0	0	0	0	0	0	0	0	0	7	100.0	100.0	7.0
10/6	at Pittsburgh	4	1	1	0	0	1	1	0	1	1	0	0	0	10	25.0	50.0	2.5
10/13	Detroit	3	0	0	0	0	1	1	0	2	0	0	0	0	3	0.0	33.3	1.0
10/27	at San Francisco	3	2	2	0	0	1	1	0	0	0	0	0	0	17	66.7	100.0	5.7
11/3	at Atlanta	3	2	1	1	0	1	1	0	0	0	0	0	0	18	66.7	100.0	6.0
11/10	Philadelphia	2	0	0	0	0	1	1	0	0	1	0	0	0	3	0.0	50.0	1.5
11/18	Houston	1	0	0	0	0	0	0	0	0	0	1	0	0	0	0.0	0.0	0.0
11/24	at Washington	3	2	2	0	0	0	1	1	0	0	0	0	0	14	66.7	66.7	4.7
11/28	N.Y. Giants	4	2	2	0	0	2	2	0	0	0	0	0	0	20	50.0	100.0	5.0
12/9	Cincinnati	4	2	2	0	0	1	1	0	1	0	0	0	0	17	50.0	75.0	4.3
12/15	at Carolina	4	3	3	0	0	0	0	0	0	1	0	0	0	21	75.0	75.0	5.3
12/22	Tampa Bay																	
12/29	at Philadelphia																	
1/5	Washington																	
	TOTALS	40	19	16	1	0	10	11	1	4	4	2	0	0	162	47.5	72.5	4.1
								ODDO	MENT									
						Miss		OPP0	Blk/					Drive End			Caara	
Date	Opponent	Pos	TD	PAT	2-Pt.	Miss PAT	FG	FGA	MFG	INT	Fum	Dwns	Half	Game	s Pts	TD%	Score	Pts/Poss
9/8	at Cleveland	2	2	2	0	0	0	0	0	0	0	0	0	0	14	100.0	100.0	7.0
9/0	New Orleans	5	4	3	0	1	1	1	0	0	0	0	0	0	30	80.0	100.0	6.0
9/22	Baltimore	3	3	3	0	0	0	0	0	0	0	0	0	0	21	100.0	100.0	7.0
9/26	at N.Y. Giants	2	0	0	0	0	2	2	0	0	0	0	0	0	6	0.0	100.0	3.0
10/6	at Pittsburgh	2	2	2	0	0	0	0	0	0	0	0	0	0	14	100.0	100.0	7.0
10/0	Detroit	5	3	3	0	0	2	2	0	0	0	0	0	0	27	60.0	100.0	5.4
10/13	at San Francisco	4	3	3	0	0	0	0	0	0	0	0	0	1	21	75.0	75.0	5.3
11/3	at Atlanta	3	3	2	0	0	0	0	0	0	0	0	0	0	20	100.0	100.0	6.7
11/10	Philadelphia	5	4	4	0	0	0	0	0	1	0	0	0	0	28	80.0	80.0	5.6
11/18	Houston	4	2	2	0	0	2	2	0	0	0	0	0	0	20	50.0	100.0	5.0
11/24	at Washington	2	2	0	1	1	0	0	0	0	0	0	0	0	14	100.0	100.0	7.0
11/28	N.Y. Giants	2	2	2	0	0	0	0	0	0	0	0	0	0	14	100.0	100.0	7.0
12/9	Cincinnati	4	2	2	0	0	2	2	0	0	0	0	0	0	20	50.0	100.0	5.0
1210	at Carolina	2	1	1	0	0	0	0	0	0	1	0	0	0	7	50.0	50.0	3.5
12/15			•		-			-	-			•	•	•	•	00.0		0.0
12/15 12/22																		
12/22	Tampa Bay																	
, .																		

# GOAL TO GO

								COW	BOYS									
						Miss			Blk/					Orive End			Score	
Date	Opponent	Pos	TD	PAT	2-Pt.	PAT	FG	FGA	MFG	INT	Fum	Dwns	Half	Game	Pts	TD%		Pts/Poss
9/8	at Cleveland	1	1	1	0	0	0	0	0	0	0	0	0	0	7	100.0	100.0	7.0
9/15	New Orleans	0	0	0	0	0	0	0	0	0	0	0	0	0	0	0.0	0.0	0.0
9/22	Baltimore	2	1	0	0	0	0	0	0	0	1	0	0	0	6	50.0	50.0	3.0
9/26	at N.Y. Giants	1	1	1	0	0	0	0	0	0	0	0	0	0	7	100.0	100.0	7.0
10/6	at Pittsburgh	1	1	1	0	0	0	0	0	0	0	0	0	0	7	100.0	100.0	7.0
10/13	Detroit	1	0	0	0	0	0	0	0	1	0	0	0	0	0	0.0	0.0	0.0
10/27	at San Francisco	2	2	2	0	0	0	0	0	0	0	0	0	0	14	100.0	100.0	7.0
11/3	at Atlanta	2	2	1	1	0	0	0	0	0	0	0	0	0	15	100.0	100.0	7.5
11/10	Philadelphia	2	0	0	0	0	1	1	0	0	1	0	0	0	3	0.0	50.0	1.5
11/18	Houston	0	0	0	0	0	0	0	0	0	0	0	0	0	0	0.0	0.0	0.0
11/24	at Washington	1	1	1	0	0	0	0	0	0	0	0	0	0	7	100.0	100.0	7.0
11/28	N.Y. Giants	2	2	2	0	0	0	0	0	0	0	0	0	0	14	100.0	100.0	7.0
12/9	Cincinnati	1	1	1	0	0	0	0	0	0	0	0	0	0	7	100.0	100.0	7.0
12/15	at Carolina	0	0	0	0	0	0	0	0	0	0	0	0	0	0	0.0	0.0	0.0
12/22	Tampa Bay																	
12/29	at Philadelphia																	
1/5	Washington																	
	TOTALS	16	12	10	1	0	1	1	0	1	2	0	0	0	87	75.0	81.3	5.4
								UDDU	NENT									
						Miss		0110	Blk/					Orive End	•		Score	
Date	Opponent	Pos	TD	PAT	2-Pt.	PAT	FG	F0.4			_	_					000.0	
9/8	at Cleveland						FG	FGA	MFG	INT	Fum	Dwns	Half	Game	Pts	TD%	Pct.	Pts/Poss
		2	2								Fum 0	<b>Dwns</b>			<b>Pts</b> 14			Pts/Poss 7.0
	New Orleans	2	2	2	0	0	0	0 0	0	0	0	0	0 0	0	14	100.0	100.0	7.0
9/15	New Orleans Baltimore	3	3	2 2	0	0		0		0	0	0	0		14 20	100.0 100.0	100.0 100.0	7.0 6.7
9/15 9/22	Baltimore			2	0	0	0	0	0	0	0	0	0	0	14	100.0 100.0 100.0	100.0	7.0 6.7 7.0
9/15 9/22 9/26	Baltimore at N.Y. Giants	3 2	3 2	2 2 2	0 0 0	0 1 0	0 0 0	0 0	0 0 0	0 0 0	0 0 0	0 0 0	0 0 0	0 0 0	14 20 14 3	100.0 100.0 100.0 0.0	100.0 100.0 100.0 100.0	7.0 6.7 7.0 3.0
9/15 9/22 9/26 10/6	Baltimore at N.Y. Giants at Pittsburgh	3 2 1	3 2 0	2 2 2 0	0 0 0 0	0 1 0 0	0 0 0 1	0 0 0 0	0 0 0 0	0 0 0 0	0 0 0 0	0 0 0 0	0 0 0 0	0 0 0 0	14 20 14	100.0 100.0 100.0	100.0 100.0 100.0	7.0 6.7 7.0
9/15 9/22 9/26 10/6 10/13	Baltimore at N.Y. Giants at Pittsburgh Detroit	3 2 1	3 2 0 1 2	2 2 2 0 1 2	0 0 0 0 0	0 1 0 0 0	0 0 0 1	0 0 0 1	0 0 0 0	0 0 0 0	0 0 0 0 0	0 0 0 0	0 0 0 0	0 0 0 0	14 20 14 3 7 17	100.0 100.0 100.0 0.0 100.0 66.7	100.0 100.0 100.0 100.0 100.0 100.0	7.0 6.7 7.0 3.0 7.0 5.7
9/15 9/22 9/26 10/6 10/13 10/27	Baltimore at N.Y. Giants at Pittsburgh Detroit at San Francisco	3 2 1 1 3 4	3 2 0 1 2 3	2 2 2 0 1 2 3	0 0 0 0 0	0 1 0 0 0	0 0 0 1 0 1 0	0 0 0 1 0 1	0 0 0 0 0	0 0 0 0 0	0 0 0 0 0	0 0 0 0 0	0 0 0 0 0	0 0 0 0 0 0	14 20 14 3 7 17 21	100.0 100.0 100.0 0.0 100.0 66.7 75.0	100.0 100.0 100.0 100.0 100.0 100.0 75.0	7.0 6.7 7.0 3.0 7.0 5.7 5.3
9/15 9/22 9/26 10/6 10/13 10/27 11/3	Baltimore at N.Y. Giants at Pittsburgh Detroit at San Francisco at Atlanta	3 2 1 1 3 4 2	3 2 0 1 2 3 2	2 2 2 0 1 2 3 2	0 0 0 0 0 0 0	0 1 0 0 0 0 0	0 0 0 1 0 1 0	0 0 0 1 0 1 0	0 0 0 0 0 0 0	0 0 0 0 0 0	0 0 0 0 0 0	0 0 0 0 0 0	0 0 0 0 0 0	0 0 0 0 0 0 0	14 20 14 3 7 17 21 14	100.0 100.0 100.0 0.0 100.0 66.7 75.0 100.0	100.0 100.0 100.0 100.0 100.0 100.0 75.0 100.0	7.0 6.7 7.0 3.0 7.0 5.7 5.3 7.0
9/15 9/22 9/26 10/6 10/13 10/27 11/3 11/10	Baltimore at N.Y. Giants at Pittsburgh Detroit at San Francisco at Atlanta Philadelphia	3 2 1 1 3 4	3 2 0 1 2 3	2 2 2 0 1 2 3	0 0 0 0 0	0 1 0 0 0	0 0 0 1 0 1 0	0 0 0 1 0 1	0 0 0 0 0	0 0 0 0 0	0 0 0 0 0	0 0 0 0 0	0 0 0 0 0	0 0 0 0 0 0	14 20 14 3 7 17 21	100.0 100.0 100.0 0.0 100.0 66.7 75.0 100.0	100.0 100.0 100.0 100.0 100.0 100.0 75.0	7.0 6.7 7.0 3.0 7.0 5.7 5.3 7.0
9/15 9/22 9/26 10/6 10/13 10/27 11/3 11/10 11/18	Baltimore at N.Y. Giants at Pittsburgh Detroit at San Francisco at Atlanta Philadelphia Houston	3 2 1 1 3 4 2	3 2 0 1 2 3 2	2 2 2 0 1 2 3 2	0 0 0 0 0 0 0 0	0 1 0 0 0 0 0 0	0 0 0 1 0 1 0 0	0 0 0 1 0 1 0 1 0	0 0 0 0 0 0 0 0	0 0 0 0 0 0 0 0	0 0 0 0 0 0 0 0	0 0 0 0 0 0 0 0	0 0 0 0 0 0 0	0 0 0 0 0 0 1 0	14 20 14 3 7 17 21 14 21	100.0 100.0 100.0 0.0 100.0 66.7 75.0 100.0 100.0	100.0 100.0 100.0 100.0 100.0 100.0 75.0 100.0 100.0	7.0 6.7 7.0 3.0 7.0 5.7 5.3 7.0 7.0
9/15 9/22 9/26 10/6 10/13 10/27 11/3 11/10 11/18 11/24	Baltimore at N.Y. Giants at Pittsburgh Detroit at San Francisco at Atlanta Philadelphia Houston at Washington	3 2 1 1 3 4 2 3 2	3 2 0 1 2 3 2 3 2	2 2 2 0 1 2 3 2 3 2	0 0 0 0 0 0 0 0 0	0 1 0 0 0 0 0 0 0	0 0 0 1 0 1 0 0 0	0 0 0 1 0 1 0 0 0	0 0 0 0 0 0 0 0	0 0 0 0 0 0 0 0 0	0 0 0 0 0 0 0 0	0 0 0 0 0 0 0 0	0 0 0 0 0 0 0	0 0 0 0 0 0 1 0	14 20 14 3 7 17 21 14 21	100.0 100.0 100.0 0.0 100.0 66.7 75.0 100.0 100.0 100.0	100.0 100.0 100.0 100.0 100.0 100.0 75.0 100.0 100.0 100.0	7.0 6.7 7.0 3.0 7.0 5.7 5.3 7.0 7.0 7.0 8.0
9/15 9/22 9/26 10/6 10/13 10/27 11/3 11/10 11/18 11/24 11/28	Baltimore at N.Y. Giants at Pittsburgh Detroit at San Francisco at Atlanta Philadelphia Houston at Washington N.Y. Giants	3 2 1 1 3 4 2	3 2 0 1 2 3 2 3 2	2 2 2 0 1 2 3 2 3 2	0 0 0 0 0 0 0 0 0 0	0 1 0 0 0 0 0 0 0 0	0 0 0 1 0 1 0 0 0 0	0 0 0 1 0 1 0 0 0 0	0 0 0 0 0 0 0 0	0 0 0 0 0 0 0 0 0	0 0 0 0 0 0 0 0 0	0 0 0 0 0 0 0 0 0	0 0 0 0 0 0 0 0	0 0 0 0 0 0 1 0	14 20 14 3 7 17 21 14 21 14 8 14	100.0 100.0 100.0 0.0 100.0 66.7 75.0 100.0 100.0 100.0 100.0	100.0 100.0 100.0 100.0 100.0 100.0 75.0 100.0 100.0 100.0 100.0	7.0 6.7 7.0 3.0 7.0 5.7 5.3 7.0 7.0 7.0 8.0 7.0
9/15 9/22 9/26 10/6 10/13 10/27 11/3 11/10 11/18 11/24 11/28 12/9	Baltimore at N.Y. Giants at Pittsburgh Detroit at San Francisco at Atlanta Philadelphia Houston at Washington N.Y. Giants Cincinnati	3 2 1 1 3 4 2 3 2 1 2	3 2 0 1 2 3 2 3 2 1 2	2 2 2 0 1 2 3 2 0 2 0 2	0 0 0 0 0 0 0 0 0 0	0 1 0 0 0 0 0 0 0 0 0	0 0 0 1 0 1 0 0 0 0 0	0 0 0 1 1 0 1 0 0 0	0 0 0 0 0 0 0 0 0	0 0 0 0 0 0 0 0 0 0	0 0 0 0 0 0 0 0 0 0	0 0 0 0 0 0 0 0 0 0	0 0 0 0 0 0 0 0 0	0 0 0 0 0 0 1 0 0 0 0 0	14 20 14 3 7 17 21 14 21 14 8 14 7	100.0 100.0 100.0 0.0 100.0 66.7 75.0 100.0 100.0 100.0 100.0	100.0 100.0 100.0 100.0 100.0 75.0 100.0 100.0 100.0 100.0 100.0	7.0 6.7 7.0 3.0 7.0 5.7 5.3 7.0 7.0 7.0 8.0 7.0
9/15 9/22 9/26 10/6 10/13 10/27 11/3 11/10 11/18 11/24 11/28 12/9 12/15	Baltimore at N.Y. Giants at Pittsburgh Detroit at San Francisco at Atlanta Philadelphia Houston at Washington N.Y. Giants Cincinnati at Carolina	3 2 1 1 3 4 2 3 2 1 2	3 2 0 1 2 3 2 3 2 1 2	2 2 2 0 1 2 3 2 0 2	0 0 0 0 0 0 0 0 0 0	0 1 0 0 0 0 0 0 0 0	0 0 0 1 0 1 0 0 0 0	0 0 0 1 0 1 0 0 0 0	0 0 0 0 0 0 0 0 0	0 0 0 0 0 0 0 0 0	0 0 0 0 0 0 0 0 0	0 0 0 0 0 0 0 0 0	0 0 0 0 0 0 0 0	0 0 0 0 0 0 1 0 0 0	14 20 14 3 7 17 21 14 21 14 8 14	100.0 100.0 100.0 0.0 100.0 66.7 75.0 100.0 100.0 100.0 100.0	100.0 100.0 100.0 100.0 100.0 100.0 75.0 100.0 100.0 100.0 100.0	7.0 6.7 7.0 3.0 7.0 5.7 5.3 7.0 7.0 7.0 8.0 7.0
9/15 9/22 9/26 10/6 10/13 10/27 11/3 11/10 11/18 11/24 11/28 12/9 12/15 12/22	Baltimore at N.Y. Giants at Pittsburgh Detroit at San Francisco at Atlanta Philadelphia Houston at Washington N.Y. Giants Cincinnati at Carolina Tampa Bay	3 2 1 1 3 4 2 3 2 1 2	3 2 0 1 2 3 2 3 2 1 2	2 2 2 0 1 2 3 2 0 2 0 2	0 0 0 0 0 0 0 0 0 0	0 1 0 0 0 0 0 0 0 0 0	0 0 0 1 0 1 0 0 0 0 0	0 0 0 1 1 0 1 0 0 0	0 0 0 0 0 0 0 0 0	0 0 0 0 0 0 0 0 0 0	0 0 0 0 0 0 0 0 0 0	0 0 0 0 0 0 0 0 0 0	0 0 0 0 0 0 0 0 0	0 0 0 0 0 0 1 0 0 0 0 0	14 20 14 3 7 17 21 14 21 14 8 14 7	100.0 100.0 100.0 0.0 100.0 66.7 75.0 100.0 100.0 100.0 100.0	100.0 100.0 100.0 100.0 100.0 75.0 100.0 100.0 100.0 100.0 100.0	7.0 6.7 7.0 3.0 7.0 5.7 5.3 7.0 7.0 7.0 8.0 7.0
9/15 9/22 9/26 10/6 10/13 10/27 11/3 11/10 11/18 11/24 11/28 12/9 12/15	Baltimore at N.Y. Giants at Pittsburgh Detroit at San Francisco at Atlanta Philadelphia Houston at Washington N.Y. Giants Cincinnati at Carolina	3 2 1 1 3 4 2 3 2 1 2	3 2 0 1 2 3 2 3 2 1 2	2 2 2 0 1 2 3 2 0 2 0 2	0 0 0 0 0 0 0 0 0 0	0 1 0 0 0 0 0 0 0 0 0	0 0 0 1 0 1 0 0 0 0 0	0 0 0 1 1 0 1 0 0 0	0 0 0 0 0 0 0 0 0	0 0 0 0 0 0 0 0 0 0	0 0 0 0 0 0 0 0 0 0	0 0 0 0 0 0 0 0 0 0	0 0 0 0 0 0 0 0 0	0 0 0 0 0 0 1 0 0 0 0 0	14 20 14 3 7 17 21 14 21 14 8 14 7	100.0 100.0 100.0 0.0 100.0 66.7 75.0 100.0 100.0 100.0 100.0	100.0 100.0 100.0 100.0 100.0 75.0 100.0 100.0 100.0 100.0 100.0	7.0 6.7 7.0 3.0 7.0 5.7 5.3 7.0 7.0 7.0 8.0 7.0

# THE LAST TIME...

BY COWBOYS		BY OPPONENT
	PASSING	
502 yards, Dak Prescott vs. Cleveland, 10/4/20	500 Passing Yards	* Never Has Happened *
404 yards, Dak Prescott vs. N.Y. Giants, 11/12/23	400 Passing Yards	434 yards, Philip Rivers vs. L.A. Chargers, 11/23/17
354 yards, Cooper Rush vs. Houston, 11/18/24	300 Passing Yards	369 yards, Joe Burrow vs. Cincinnati, 12/9/24
55 att., Cooper Rush vs. Houston, 11/18/24	50+ Pass Attempts	50 att., Tom Brady @ Tampa Bay, 9/9/21
55 att., Cooper Rush vs. Houston, 11/18/24	40+ Pass Attempts	44 att., Joe Burrow vs. Cincinnati, 12/9/24
42 comp, Dak Prescott @ Tampa Bay, 9/9/21	40+ Pass Completions	41 comp, Kirk Cousins vs. Washington, 11/24/16
32 comp, Cooper Rush vs. Houston, 11/18/24	30+ Pass Completions	33 comp, Joe Burrow vs. Cincinnati, 12/9/24
32 comp, Cooper Rush vs. Houston, 11/18/24	25+ Pass Completions	33 comp, Joe Burrow vs. Cincinnati, 12/9/24
64 yards, Cooper Rush vs. Houston, 11/18/24	Pass Play of 50-or-more Yards	83 yards, Bryce Young @ Carolina, 12/15/24
* Never Has Happened *	Six Touchdown Passes	6 tds, Y.A. Tittle @ N.Y. Giants, 12/16/62
5 tds, Dak Prescott: (14, 24, 2, 9, 8) @ Philadelphia, 1/8/22	Five Touchdown Passes	5 tds, Russell Wilson: (43, 1, 1, 1, 29) @ Seattle, 9/27/20
4 tds, Dak Prescott: (3, 4, 6, 5) @ Washington, 1/7/24	Four Touchdown Passes	4 tds, Brock Purdy: (19, 38, 10, 1) @ San Francisco, 10/8/23
3 tds, Cooper Rush: (14, 11, 17) @ Carolina, 12/15/24	Three Touchdown Passes	3 tds, Joe Burrow: (5, 19, 40) vs. Cincinnati, 12/9/24
5 ints, Tony Romo vs. Chicago, 10/1/12	Five Interceptions Thrown	5 ints, Dan Marino vs. Miami, 11/25/99
4 ints, Tony Romo vs. N.Y. Giants, 10/28/12	Four Interceptions Thrown	4 ints, Taysom Hill @ New Orleans, 12/2/21
3 ints, Dak Prescott @ San Francisco, 10/8/23	Three Interceptions Thrown	3 ints, Zach Wilson vs. N.Y. Jets, 9/17/23
2 ints, Dak Prescott @ San Francisco, 10/27/24	Two Interceptions Thrown	2 ints, Bryce Young @ Carolina, 12/15/24
Cooper Rush @ Carolina, 12/15/24	100-Plus Passer Rating	Joe Burrow vs. Cincinnati, 12/9/24
	RUSHING	
253 yards, DeMarco Murray vs. St. Louis, 10/23/11	200 Rushing Yards	200 yards, Alfred Morris @ Washington, 12/30/12
151 yards, Ezekiel Elliott @ Philadelphia, 11/11/18	150 Rushing Yards	151 yards, Derrick Henry vs. Baltimore, 9/22/24
149 yards, Rico Dowdle @ Carolina, 12/15/24	100 Rushing Yards	109 yards, Joe Mixon vs. Houston, 11/18/24
131 yards/117 yards, Tony Pollard/Ezekiel Elliott vs. L.A. Rams, 12/15/19	Two 100-Yard Rushers	139 yards/108 yards, Le'Ron McClain/Willis McGahee vs. Baltimore, 12/20/08
4 tds, Emmitt Smith @ N.Y. Giants, 9/4/95	Four Rushing Touchdowns	4 tds, Aaron Jones: (18, 3, 5, 1) vs. Green Bay, 10/6/19
3 tds, Tony Pollard: (18, 7, 54) vs. Chicago, 10/30/22	Three Rushing Touchdowns	3 tds, Joe Mixon: (45, 1, 1) vs. Houston, 11/18/24
2 tds, Tony Pollard: (2, 1) @ N.Y. Giants, 9/10/23	Two Rushing Touchdowns	2 tds, Jalen Hurts: (1,8) vs. Philadelphia, 11/10/24
2 tds/2 tds, Tony Dorsett (9, 33)/Robert Newhouse (14, 3) @ N.Y. Giants, 11/9/80	Two Players with Two Rushing Touchdowns	* Never Has Happened *
CeeDee Lamb: (14)/Rico Dowdle: (1)/Dak Prescott: (10) vs. N.Y. Giants, 11/12/23	Three Players with one Rushing Touchdown	James Cook: (24)/Josh Allen: (1)/Latavius Murray: (2) @ Buffalo, 12/17/23
33 att., Ezekiel Elliott @ Washington, 10/29/17	30+ Rushing Attempts	32 att., Chris Carson @ Seattle, 9/23/18
91 yards, DeMarco Murray vs. St. Louis, 10/23/11	Run of 75+ Yards	82 yards, Le'Ron McClain vs. Baltimore, 12/20/08
54 yards, Tony Pollard vs. Chicago, 10/30/22	Run of 50-74 Yards	69 yards, Kenyan Drake vs. Arizona, 10/19/20
354 yards, Dallas 37, Seattle 13 @ Baltimore, 12/6/81	300 Rushing Yards (Team)	307 yards vs. Cleveland, 10/4/20
211 yards @ Carolina, 12/15/24	200 Rushing Yards (Team)	223 yards @ San Francisco, 10/27/24
	RECEIVING	
227 yards, CeeDee Lamb vs. Detroit, 12/30/23	200 Receiving Yards	329 yards, Calvin Johnson @ Detroit, 10/27/13
227 yards, CeeDee Lamb vs. Detroit, 12/30/23	150 Receiving Yards	177 yards, Ja'Marr Chase vs. Cincinnati, 12/9/24
116 yards, CeeDee Lamb @ Carolina, 12/15/24	100 Receiving Yards	110 yards, Jalen Coker @ Carolina, 12/15/24
173 yards/151 yards, Brandin Cooks/CeeDee Lamb vs. N.Y. Giants, 11/12/23	Two 100-Yard Receivers	113 yards/103 yards, DeVonta Smith/A.J. Brown vs. Philadelphia, 12/24/22
4 tds, Terrell Owens: (4, 31, 46, 52) vs. Washington, 11/18/07	Four Touchdown Receptions	4 tds, Harold Jackson @ LA Rams, 10/14/73
3 tds, Michael Gallup: (4, 32, 45) vs. Washington, 12/29/19	Three Touchdown Receptions	3 tds, DK Metcalf: (73, 1, 3) vs. Seattle, 11/30/23
2 tds, CeeDee Lamb: (7, 20) @ San Francisco, 10/27/24	Two Touchdown Receptions	2 tds, Ja'Marr Chase: (5, 40) vs. Cincinnati, 12/9/24
Cedrick Wilson: (14, 24)/Dalton Schultz: (2, 9) @ Philadelphia, 1/8/22	Two Players with Two Touchdown Receptions	Jerry Rice/Terrell Owens vs. San Francisco, 9/24/00
10 , CeeDee Lamb @ Washington, 11/24/24	10+ Receptions	14 , Ja'Marr Chase vs. Cincinnati, 12/9/24
92 yards, CeeDee Lamb vs. Detroit, 12/30/23	70-Yard Reception	83 yards, Jalen Coker @ Carolina, 12/15/24
64 yards, KaVontae Turpin vs. Houston, 11/18/24	60-Yard Reception	63 yards, Jameson Williams vs. Detroit, 12/30/23
55 yards, CeeDee Lamb @ N.Y. Giants, 9/26/24	50-Yard Reception	52 yards, Sam LaPorta vs. Detroit, 10/13/24

# THE LAST TIME...

	COMBINED YARDS	
149 yards/116 yards, Rico Dowdle/CeeDee Lamb @ Carolina, 12/15/24	100-Yard Rusher and 100-Yard Receiver	103 yards/109 yards, Travis Etienne Jr./Zay Jones @ Jacksonville, 12/18/22
227 yards/345 yards, CeeDee Lamb/Dak Prescott vs. Detroit, 12/30/23	100-Yard Receiver and 300-Yard Passer	177 yards/369 yards, Ja'Marr Chase/Joe Burrow vs. Cincinnati, 12/9/24
110 yards/302 yards, Ezekiel Elliott/Dak Prescott vs. N.Y. Giants, 10/10/21	100-Yard Rusher and 300-Yard Passer	103 yards/318 yards, Travis Etienne Jr./Trevor Lawrence @ Jacksonville, 12/18/22
105 yards/377 yards/121 yards, Ezekiel Elliott/Andy Dalton Michael Gallup vs. Philadelphia, 12/27/20	100-Yard Rusher, 300-Yard Passer, 100-Yard Receiver	103 yards/318 yards/109 yards, Travis Etienne Jr./Trevor Lawrence Zay Jones @ Jacksonville, 12/18/22
105 yards/121/121 yards, Ezekiel Elliott/Michael Gallup/Amari Cooper vs. Philadelphia, 12/27/20	100-Yard Rusher, Two 100-Yard Receivers	102 yards/118/129 yards, Michael Turner/Roddy White/Julio Jones @ Atlanta, 11/4/12
173/151 yards/404 yards, Brandin Cooks/CeeDee Lamb/Dak Prescott vs. N.Y. Giants, 11/12/23	Two 100-Yard Receivers, 300-Yard Passer	113/103 yards/355 yards, DeVonta Smith/A.J. Brown/Gardner Minshew vs. Philadelphia, 12/24/22
	DEFENSE	
3 ints, Terence Newman @ Washington, 12/14/03	Three-Interception Game	3 ints, Adrian Wilson @ Arizona, 10/20/02
2 ints, DaRon Bland vs. New England, 10/1/23	Two-Interception Game	2 ints, Brian Branch vs. Detroit, 10/13/24
Dexter Coakley: (46, 12)/Deion Sanders: (0, 0) vs. Miami, 11/25/99	Two Players With Two Interceptions	* Never Has Happened *
23 yards, DeMarvion Overshown vs. N.Y. Giants, 11/28/24	Interception Returned for Touchdown	29 yards, Kendall Fuller @ Washington, 1/8/23
* Never Has Happened *	Two Fumble Recoveries	2 fr, Vonn Bell @ New Orleans, 9/29/19
11 yards, Leighton Vander Esch vs. New England, 10/1/23	Fumble Returned for Touchdown	53 yards, Rodney McLeod @ Philadelphia, 11/1/20
5 to vs. Philadelphia, 11/10/24	Forced 5+ Turnovers	5 to vs. Indianapolis, 12/4/22
4 to @ San Francisco, 10/8/23	Forced Four Turnovers	4 to @ Carolina, 12/15/24
4 to @ Carolina, 12/15/24	Forced Three+ Turnovers	5 to vs. Philadelphia, 11/10/24
1 to @ Carolina, 12/15/24	At Least One Turnover	4 to @ Carolina, 12/15/24
4.0 sk, DeMarcus Ware @ Philadelphia, 10/30/11	Four-Sack Game	4.0 sk, Phillip Daniels @ Washington, 12/18/05
3.0 sk, DeMarcus Lawrence @ N.Y. Giants, 9/26/22	Three-Sack Game	3.0 sk, Aidan Hutchinson vs. Detroit, 12/30/23
2.0 sk, Micah Parsons @ Carolina, 12/15/24	Two-Sack Game	2.0 sk, Danielle Hunter vs. Houston, 11/18/24
Sam Williams vs. L.A. Rams, 10/29/23	Safety Scored	@ Philadelphia, 11/1/20
@ N.Y. Giants, 9/10/23	Shutout	@ Indianapolis, 12/16/18
45 yards vs. Arizona, 1/2/22	Less Than 50 Rushing Yards	26 yards @ N.Y. Giants, 9/26/24
60 yards @ Carolina, 12/15/24	Less Than 100 Rushing Yards	91 yards @ Washington, 11/24/24
49 yards vs. Philadelphia, 11/10/24	Less Than 50 Net Passing Yards	46 yards @ Atlanta, 11/11/01
49 yards vs. Philadelphia, 11/10/24	Less Than 100 Net Passing Yards	85 yards @ Buffalo, 12/17/23
49 yards vs. Philadelphia, 11/10/24	Less Than 150 Net Passing Yards	131 yards vs. N.Y. Giants, 11/28/24
136 yards vs. Seattle, 12/24/17	Less Than 150 Net Offensive Yards	146 yards vs. Philadelphia, 11/10/24
180 yards @ Washington, 1/7/24	Less Than 200 Net Offensive Yards	146 yards vs. Philadelphia, 11/10/24

# THE LAST TIME...

	SPECIAL TEAMS	
43 yards/99 yards, Juanyeh Thomas/KaVontae Turpin @ Washington, 11/24/24	Kickoff Returned for Touchdown	100 yards, Dwayne Harris @ N.Y. Giants, 10/25/15
60 yards, KaVontae Turpin @ Cleveland, 9/8/24	Punt Returned for Touchdown	98 yards, Damaris Johnson vs. Philadelphia, 12/2/12
Juanyeh Thomas @ N.Y. Giants, 9/10/23	Blocked Field Goal Returned for Touchdown	55 yards, William White; Eddit Murray, kicker @ Detroit, 10/27/91
Corey Clement vs. Washington, 12/26/21	<b>Blocked Punt Returned for Touchdown</b>	Doug Baldwin @ Seattle, 10/12/14
35 yards, Brandon Aubrey @ Washington, 11/24/24	Field Goal Blocked	45 yards, Graham Gano @ N.Y. Giants, 9/10/23
Blake Grupe [Chauncey Golston blocked] vs. New Orleans, 9/15/24	PAT Blocked	Brett Maher [Grover Stewart blocked] vs. Indianapolis 12/4/22
Chris Jones @ New England, 11/24/19	Punt Blocked	Tress Way @ Washington, 1/7/24
Brandon Aubrey vs. Washington, 11/23/23	Missed PAT	Austin Seibert/Austin Seibert @ Washington, 11/24/24
@ Washington, 1/7/24	No Punts	vs. Detroit, 10/13/24
10 punts, Bryan Anger @ Washington, 1/8/23	10+ Punts	10 punts, Brad Maynard vs. Chicago, 11/25/04
C.J. Goodwin vs. Baltimore, 9/22/24	Successful Onside Kick	Michael Thomas vs. N.Y. Giants, 9/16/18
5 fg, Dan Bailey: (41, 27, 32, 41, 23, 40) vs. Washington, 9/26/11	Six Field Goals	7 fg, Greg Zuerlein: (49, 44, 44, 30, 28, 43, 33) vs. L.A. Rams 10/1/17
5 fg, Brandon Aubrey: (35, 21, 55, 26, 30) vs. N.Y. Jets, 9/17/23	Five Field Goals	5 fg, Greg Joseph: (52, 41, 38, 22, 42) @ N.Y. Giants, 9/26/24
4 fg, Brandon Aubrey: (52, 38, 48, 40) vs. New Orleans, 9/15/24	Four Field Goals	4 fg, Jake Bates: (40, 48, 33, 33) vs. Detroit, 10/13/24
60 yards, Brandon Aubrey @ N.Y. Giants, 9/26/24	60+ Yard Field Goal	62 yards, Matt Prater @ Arizona, 9/24/23
52 yards, Brandon Aubrey @ Carolina, 12/15/24	50+ Yard Field Goal	51 yards, Austin Seibert @ Washington, 11/24/24
20 yards, KaVontae Turpin vs. Cincinnati, 12/9/24	20-Yard Punt Return	22 yards, Ihmir Smith-Marsette vs. N.Y. Giants, 11/28/24
	TEAM/MISCELLANEOUS	
40 yards vs. N.Y. Giants, 11/12/23	600 Net Offensive Yards	625 yards @ New Orleans, 11/10/13
667 yards @ New England, 10/17/21	500 Net Offensive Yards	503 yards @ Jacksonville, 12/18/22
10 yards @ Carolina, 12/15/24	400 Net Offensive Yards	433 yards vs. Cincinnati, 12/9/24
0 N.Y. Giants, 9/10/23	Touchdown on Offense, Defense and Special Teams	@ N.Y. Giants, 10/25/1
Cooper Rush @ Atlanta, 11/3/24	Two-Point Conversion Made	Jayden Daniels @ Washington, 11/24/2
Dak Prescott/Dak Prescott vs. Baltimore, 9/22/24	Two-Point Conversion Failed	Bradley Pinion @ Atlanta, 11/3/24
Dallas 51, Seattle 7 vs. Seattle, 11/27/80	50 Points Scored	vs. Denver, 10/6/1
vs. Seattle, 11/30/23	40 Points Scored	vs. Detroit, 10/13/24
© New England, 10/17/21	Overtime Win	@ Jacksonville, 12/18/2:
rs. Washington, 12/26/21	20 First Quarter Points	vs. Atlanta, 9/20/2
rs. N.Y. Giants, 11/12/23	20 Second Quarter Points	vs. Detroit, 10/13/2
rs. Denver, 11/7/21	No Points Scored in First Half	vs. N.Y. Giants, 11/12/2
vs. Carolina, 10/3/21	20 Third Quarter Points	@ San Francisco, 10/27/2
© Washington, 11/24/24	20 Fourth Quarter Points	vs. Washington, 11/26/2
24 (Q4) @ Washington, 11/24/24	20+ Points in One Quarter	21 (Q3) @ San Francisco, 10/27/24
81 (second half) @ Washington, 11/24/24	30 Points in One Half	35 (first half) vs. New Orleans, 9/15/24
10, 10, 7, 14 Points) vs. Seattle, 11/30/23	Scored a Touchdown in Each Quarter	(7, 7, 7, 6 Points) @ Atlanta, 11/3/2
© Washington, 1/7/24	Won by 20+ Points	vs. Houston, 11/18/2
s. Philadelphia, 1/3/10	Shutout at Home	* Never Has Happened
D N.Y. Giants, 9/10/23	Shutout on the Road	@ Indianapolis, 12/16/18
) pen vs. Arizona, 10/30/05	No Penalties	0 pen @ Philadelphia, 11/11/18
4 pen @ Carolina, 12/15/24	10+ Penalties	10 pen vs. Cincinnati, 12/9/24
to vs. N.Y. Giants, 11/28/24	No Turnovers	0 to @ San Francisco, 10/27/2-
td @ Washington, 11/24/24	Four-Touchdown Game	4 td vs. Houston, 11/18/2
t td @ Carolina, 12/15/24	Three-Touchdown Game	3 td vs. Cincinnati, 12/9/2
s. Philadelphia, 11/10/24	No Touchdowns	@ N.Y. Giants, 9/26/2
12:15 TOP vs. N.Y. Jets, 9/17/23	40:00 Time of Possession (non-overtime)	ى N.Y. Glants, 9/20/24 41:12 TOP vs. Denver, 11/7/2
·	, ,	•
vs. N.Y. Giants, 11/28/24	No Sacks/No Interceptions Allowed	vs. Baltimore, 9/22/24
4 tds, Terrell Owens vs. Washington, 11/18/07	Four Touchdowns by a Player	4 tds, Alvin Kamara vs. New Orleans, 9/15/24
3 tds, Jake Ferguson vs. Green Bay, 1/14/24	Three Touchdowns by a Player	3 tds, Joe Mixon vs. Houston, 11/18/2

## LONGEST/SHORTEST

	LONGEST DRIVE	
Most Plays (Cowboys)	16 plays at Pittsburgh (10/6)	90 yards, 8:32, Touchdown
Most Plays (Opponent)	15 plays at Cleveland (9/8)	64 yards, 6:53, Touchdown
	15 plays at N.Y. Giants (9/26)	52 yards, 8:10, Field Goal
Most Yards (Cowboys)	91 yards vs. Baltimore (9/22)	11 plays, 2:33, Touchdown
Most Yards (Opponent)	88 yards vs. Baltimore (9/22)	8 plays, 2:42, Touchdown
Most Time (Cowboys)	8:32 at Pittsburgh (10/6)	16 plays, 90 yards, Touchdown
Most Time (Opponent)	8:10 at N.Y. Giants (9/26)	15 plays, 52 yards, Field Goal

	LONGEST TOUCHDOWN DRIVE	
Most Plays (Cowboys)	16 plays at Pittsburgh (10/6)	90 yards, 8:32
Most Plays (Opponent)	15 plays at Cleveland (9/8)	64 yards, 6:53
Most Yards (Cowboys)	91 yards vs. Baltimore (9/22)	11 plays, 2:33
Most Yards (Opponent)	88 yards vs. Baltimore (9/22)	8 plays, 2:42
Most Time (Cowboys)	8:32 at Pittsburgh (10/6)	16 plays, 90 yards
Most Time (Opponent)	7:56 vs. New Orleans (9/15)	13 plays, 70 yards

	LONGEST FIELD GOAL DRIVE	
Most Plays (Cowboys)	14 plays vs. New Orleans (9/15)	41 yards, 7:26
Most Plays (Opponent)	15 plays at N.Y. Giants (9/26)	52 yards, 8:10
Most Yards (Cowboys)	65 yards vs. N.Y. Giants (11/28)	11 plays, 5:17
Most Yards (Opponent)	77 yards at N.Y. Giants (9/26)	11 plays, 6:18
	77 yards vs. Houston (11/18)	9 plays, 5:41
Most Time (Cowboys)	7:26 vs. New Orleans (9/15)	14 plays, 41 yards
Most Time (Opponent)	8:10 at N.Y. Giants (9/26)	15 plays, 52 yards

	SHORTEST TOUCHDOWN DRIVE	
Fewest Plays (Cowboys)	0 plays at Washington (11/24)	0 yards, 0:13
	0 plays at Washington (11/24)	0 yards, 0:07
Fewest Plays (Opponent)	1 plays vs. New Orleans (9/15)	70 yards, 0:09
	1 plays vs. Detroit (10/13)	4 yards, 0:04
	1 plays at Washington (11/24)	86 yards, 0:12
	1 plays at Carolina (12/15)	83 yards, 0:11
Fewest Yards (Cowboys)	0 yards at Washington (11/24)	0 plays, 0:13
	0 yards at Washington (11/24)	0 plays, 0:07
Fewest Yards (Opponent)	4 yards vs. Detroit (10/13)	1 plays, 0:04
Shortest Time (Cowboys)	0:07 at Washington (11/24)	0 plays, 0 yards
Shortest Time (Opponent)	0:04 vs. Detroit (10/13)	1 plays, 4 yards

	SHORTEST FIELD GOAL DRIVE	
Fewest Plays (Cowboys)	3 plays vs. Baltimore (9/22)	37 yards, 0:23
	3 plays at Washington (11/24)	58 yards, 0:42
Fewest Plays (Opponent)	4 plays vs. New Orleans (9/15)	5 yards, 2:38
	4 plays vs. Philadelphia (11/10)	0 yards, 1:13
	4 plays vs. Philadelphia (11/10)	9 yards, 2:10
	4 plays vs. N.Y. Giants (11/28)	1 yards, 1:51
Fewest Yards (Cowboys)	1 yards at Cleveland (9/8)	4 plays, 0:55
	1 yards vs. Detroit (10/13)	4 plays, 0:28
	1 yards vs. Philadelphia (11/10)	4 plays, 0:20
Fewest Yards (Opponent)	0 yards vs. Philadelphia (11/10)	4 plays, 1:13
Shortest Time (Cowboys)	0:20 vs. Philadelphia (11/10)	4 plays, 1 yards
Shortest Time (Opponent)	1:09 at Washington (11/24)	6 plays, 37 yards





ONE COWBOYS WAY \star FRISCO, TEXAS 75034 🖈 P:972.497.4959 🖈 WWW.DALLASCOWBOYS.COM

## 2024 NON-MEDIA GUIDE BIOS



PRO: The Dallas Cowboys added a four-time Pro Bowl running back in Dalvin Cook prior to the regular season. Cook spent six seasons in Minnesota (five with Mike Zimmer) and rushed for 5,993 yards and 47 touchdowns on 1,282 carries (4.7 avg.) while adding 221 receptions for 1,794 yards. With Ezekiel Elliott's three Pro Bowls and Cook's four career nods, the Cowboys position group can now claim the most Pro Bowl honors of any running back 2019 2020 room in the NFL (seven). Cook started the season on the practice squad in Dallas while ramping up his conditioning and knowledge of the offense due to missing training camp and preseason TRANSACTION SUMMARY:

Signed to Dallas' practice squad. Released by the N.Y. Jets and signed to Baltimore's practice squad (1/5/24).

Released by Minnesota and signed with a one-year contract with the N.Y. Jets (8/16).

8/29/24: 1/3/24: 6/9/23: 9/12/20: 10/5/17: Signed a five-year extension with Minnesota through 2025.

Placed on Reserve/Injured with a knee injury

Drafted in the second round (41st overall) by Minnesota. **4/28/17**:

Signed with the N.Y. Jets as a free agent during training camp and finished with 214 rushing yards on 67 carries in 16 games played. Released ahead of the playoffs and signed to Baltimore's practice squad where he played in one game.

In his lone game with the Ravens, rushed for 23 yards on eight carries in the Divisional Round win over Houston (1/20/24).

2022 (Minnesota):

Started all 17 games and was named to his fourth consecutive Pro Bowl, recording 1,173 rushing yards and eight touchdowns on 264 Carries. Added 39 receptions for 295 yards and two touchdowns.

Went over 100 rushing yards twice - against Arizona (111 yards; 10/30) and at Buffalo (119 yards; 11/13).

Carried the ball at least 20 times in five games and had over 100 scrimmage yards in five contests.

Tallied 17 carries for 96 yards (5.6 avg.) with a touchdown in the win against Detroit (9/25).

Recorded a season-high 119 rushing yards on 14 carries (8.5) at Buffalo, including a career-long 81-yard touchdown run.

2021 (Minnesota):

Started all 13 games he played and led the NFC in rushing with 1,159 yards, his third consecutive season reaching the 1,000-yard mark, while garnering his third straight Pro Bowl nod.

Recorded his first 100-yard rushing day of the season at Arizona (9/19), gaining 131 yards on 22 carries.

In the overtime win at Carolina (10/17), rushed for 140 yards and a touchdown on 29 carries.

Tallied a season-best 64 receiving yards on six catches with 39 rushing yards - 103 scrimmage yards - at San Francisco (11/28).

Had his second career 200-yard rushing game with 205 yards against Pittsburgh (12/9), the most rushing yards in a game in the NFL during 2021. Also scored two touchdowns, his first multi-touchdown game of the season.

2020 (Minnesota):

Was named to his second Pro Bowl while starting 14 games, leading the team in rushing (1,557 yards), rushing touchdowns (16) and His 1,557 rushing yards and 16 rushing touchdowns both ranked second in the NFL, while his 111.2 rushing yards-per-game were second in Vikings history behind only Adrian Peterson's 2012 season (131.1).

Had eight games with 100-plus rushing yards, second in the NFL in 2020 behind Derrick Henry (10).

Had two rushing touchdowns in the season opener against Green Bay (9/13), along with 50 rushing yards on 12 carries.

Against Tennessee (9/27), finished with 181 rushing yards on 22 carries (8.2). Combined with Justin Jefferson for 374 scrimmage yards,

third among Vikings duos for a single game.

Totaled 130 rushing yards and two touchdowns on 27 carries the next week at Houston (10/4).

In the win at Green Bay (11/1), ran for 163 yards and three touchdowns on 30 carries and added two receptions for 63 yards, including a career-long 50-yard touchdown reception. With the performance, became only the fifth player in the Super Bowl era with 200-plus scrimmage yards (226), three-plus rushing touchdowns (three) and a receiving touchdown in a single game.

Rushed for 206 yards and two touchdowns on 22 carries (9.4) against Detroit (11/8), his first career 200-yard rushing game.

Set a career-high in carries (32) and rushed for 120 yards against Jacksonville (12/6). **2019 (Minnesota):** 

Named to his first Pro Bowl as a starter, finishing the season with 1,135 rushing yards (10th in the NFL), 13 rushing touchdowns (fourth) and 1,654 scrimmage yards (seventh)

Earned FedEx Ground Player of the Week, rushing for 154 yards at Green Bay (9/15), including a career-long 75-yard touchdown.

Became the first Vikings player to open a season with three straight 100-yard rushing games after he tallied 110 yards on 16 carries with a touchdown against Oakland (9/22).

Recorded 218 scrimmage yards (132 rushing, 86 receiving) at the N.Y. Giants (10/6).

Finished with 142 rushing yards and two rushing touchdowns on 25 carries at Detroit (10/20) to earn FedEx Ground Player of the Week.

- Named NFC Offensive Player of the Week, totaling 183 scrimmage yards (97 rushing, 86 receiving) and one score at Dallas (11/10). Rushed 28 times for 94 yards and two touchdowns in the Wild Card win at New Orleans (1/5/20).

  2018 (Minnesota):

- Finished with 615 rushing yards and two touchdowns on 133 carries while adding 40 catches for 305 yards and a pair of scores in his second season with the Vikings.
- Totaled 95 scrimmage yards in his first regular season game back from a torn ACL suffered in 2017, rushing 16 times for 40 yards while grabbing six receptions for 55 yards against San Francisco (9/9).

  Scored his first touchdown of the season and his first receiving touchdown of his career against Green Bay (11/25).

- Named NFC Offensive Player of the Week, totaling a season-high 136 rushing yards with two touchdowns against Miami (12/16).

  2017 (Minnesota):

  Played in only four games, missing the final 12 due to a torn ACL suffered against Detroit (10/1). Carried the ball 74 times for 354 yards and two touchdowns with 11 catches for 90 yards before the injury.

  Notched 127 rushing yards on 22 carries (5.8) in his first career game against New Orleans (9/11), the most rushing yards by any Vigings player in their received debut.
- kings player in their rookie debut.
- Had 288 rushing yards through the first three games, the most by a Vikings rookie running back through three games. Totaled 169 scrimmage yards (97 rushing, 72 receiving) and his first career touchdown against Tampa Bay (9/24).

### COLLEGE:

- Played three seasons (2014-16) at Florida State and left as the program's leader in rushing yards (4,464) and rushing touchdowns (46) and ranked second in school history with 5,399 all-purpose yards.

  Posted 100-plus rushing yards in 21 career games.

  Earned first-team All-ACC and first-team All-America as a junior in 2016, recording a career-high and school record 1,765 rushing yards
- with 19 touchdowns.
- Totaled 1,691 rushing yards with 19 touchdowns on the ground as a sophomore and was the recipient of the Jim Brown Award given to the nation's top running back. Added 24 receptions for 244 yards and one touchdown while leading the nation with 168.2 scrimmage
- yards-per-game. Also named a team captain during his second season at FSU.

  Set a Florida State freshman record with 1,008 yards and eight rushing scores on just 170 carries (5.9) as a true freshman for the Seminoles. Became the first freshman in program history to reach the 1,000-yard plateau.

  PERSONAL:
- Attended Miami, Fla., Central High School, where he rushed for 4,267 yards and 64 touchdowns during his prep career while leading Central High School to a 52-5 overall record.
- In the Class 6A state championship game, rushed for 223 yards and four touchdowns to lead Miami Central to a state title.
- Rushed for 1,940 yards and 24 touchdowns on just 177 carries (11.0 avg.) as a senior. Also recorded three interceptions on defense. Two-time first-team Class 6A all-state selection and named Mr. Florida in 2013.
- Also ran track at Central High School.
- Majored in social science at Florida State.

			COC	K'S NFL	<b>TOTALS</b>					
	1		RUSHIN	G			R	ECEIVING		
Year Team GP-0	S No	Yds	Avg	Long	TD	No	Yds	Avg	Long	TD
2017 Minnesota 4-4	74	354	4.8	33	2	11	90	8.2	36	0
2018 Minnesota11-1	0 133	615	4.6	70	2	40	305	7.6	27	2
2019 Minnesota 14-1	4 250	1,135	4.5	75t	13	53	519	9.8	31	0
2020 Minnesota 14-1	4 312	1,557	5.0	70t	16	44	361	8.2	50t	1
2021 Minnesota 13-1	3 249	1,159	4.7	66t	6	34	224	6.6	24t	0
2022 Minnesota 17-1	7 264	1,173	4.4	81t	8	39	295	7.6	64t	2
2023 N.Y. Jets15-0	67	214	3.2	14t	0	15	78	5.2	15t	0
Baltimore0-0	)   0	0	0.0	0	0	0	0	0.0	0	0
Totals88-7	3 1,349	6,207	4.6	81t	47	236	1,872	7.9	64t	5
Playoffs										
2017 Minnesota 0-0	)	R	ESERVE/INJ	URED-Knee			RES	SERVE/INJUR	ED-Knee	
2019 Minnesota2-2	2 37	112	3.0	22	2	9	44	4.9	19	0
2022 Minnesota 1-1	15	60	4.0	11	0	6	10	1.7	6	0
2023 Baltimore1-0	8	23	2.9	19	0	0	0	0.0	0	0
Totals4-3	60	195	3.3	22	2	15	54	3.6	19	0

### SINGLE-GAME HIGHS

Carries – 32 vs. Jacksonville, 12/6/20 Playoffs – 28 at New Orleans, 1/5/20 Rushing Yards – 206 vs. Detroit, 11/8/20 Playoffs – 94 at New Orleans, 1/5/20

Rushing Average – 9.4 vs. Detroit, 11/8/20

Playoffs - 4.0 vs. N.Y. Giants, 1/15/23 Long Rush – 81t at Buffalo, 11/13/22

Playoffs – 22 at New Orleans, 1/5/20

Rushing Touchdowns – 3 at Green Bay, 11/1/20

Playoffs – 2 at New Orleans, 1/5/20

Receptions – 8 at New England, 12/2/18 Playoffs – 6 at San Francisco, 1/11/20 Receiving Yards – 95 vs. Indianapolis, 12/17/22 Playoffs – 36 at New Orleans, 1/5/20 Long Reception – 64t vs. Indianapolis, 12/17/22 Playoffs – 19 at New Orleans, 1/5/20

COOK'S 100-YARD	RUSHING GAMES
(21 t	otal)
206 vs. Detroit, 11/18/20 (34 att.)	130 at Houston, 10/4/20 (31 att.)
205 vs. Pittsburgh, 11/8/20 (36 att.)	127 vs. New Orleans, 9/11/17 (29 att.)
181 vs. Tennessee, 9/27/20 (30 att.)	120 vs. Jacksonville, 12/6/20 (27 att.)
163 at Green Bay, 11/1/20 (28 att.)	119 at Buffalo, 11/13/22 (33 att.)
154 at Green Bay, 9/15/19 (16 att.)	115 vs. Dallas, 11/22/20 (28 att.)
142 at Detroit, 10/20/19 (42 att.)	111 vs. Atlanta, 9/8/19 (28 att.)
140 at Carolina, 10/17/21(34 att).	111 vs. Arizona, 9/22/19 (34 att.)
136 vs. Miami, 12/16/18 (41 att.)	110 vs. Oakland, 11/7/21 (34 att.)
132 at N.Y. Giants, 10/6/19 (28 att.)	110 at Baltimore, 12/13/20 (31 att.)
132 vs. Chicago, 12/20/20 (27 att.)	102 at Tampa Bay, 10/24/19 (14 att.)
131 at Arizona, 9/19/21 (33 att.)	

# COOK'S CAREER GAME-BY-GAME RECEIVING

2017 (Minnesota)	2020 (Minnesota), cont.
Game No Yds Avg Long TD	Game No Yds Avg Long TD
W-NO 9/11 22 127 5.8 33 0	W-Car 11/29 18 61 3.4 14 0
L-@ PIT 9/17 12 64 5.3 25 0 W-TB 9/24 27 97 3.6 26 1	W-Jac 12/6
W-TB 9/24	L-@ TB 12/13 22 102 4.6 14 1 L-Chi 12/20 24 132 5.5 20 1
W-@ Chi 10/9 RESERVE/INJURED-Knee	L-@ NO 12/25 15 73 4.9 15t 1
W-GB 10/15 RESERVE/INJURED-Knee	W-@ Det 1/3/21 INACTIVE/PERSONAL
W-Bal 10/22 RESERVE/INJURED-Knee W-@ Cle 10/29 RESERVE/INJURED-Knee	Totals 312 1,557 5.0 70t 16
W-@ Was 11/12 RESERVE/INJURED-Knee	2021 (Minnesota)
W-LAR 11/19 RESERVE/INJURED-Knee	Game No Yds Avg Long TD
W-@ Det 11/23 RESERVE/INJURED-Knee	L-@ Cin 9/12 20 61 3.1 17 1
W-@ Atl 12/3 RESERVE/INJURED-Knee L-@ Car 12/10 RESERVE/INJURED-Knee	L-@ Ari 9/19 22 131 6.0 16 0 W-Sea 9/26 INACTIVE/INJURED-Ankle
W-Cin 12/17 RESERVE/INJURED-Knee	L-Cle 10/3 9 34 3.8 13 0
W-@ GB 12/23 RESERVE/INJURED-Knee	W-Det 10/10 INACTIVE/INJURED-Ankle
W-Chi 12/31	W-@ Car 10/17 29 140 4.8 23 1 L-Dal 10/31 18 78 4.3 19 0
10tals	L-@ Bal 11/7 17 110 6.5 66 0
Playoffs	W-@ LAC 11/14 24 94 3.96 12 1
W-NO 1/14/18 RESERVE/INJURED-Knee	W-GB 11/21 22 86 3.9 13 1
L-@ Phi 1/21/18 RESERVE/INJURED-Knee Totals	L-@ SF 11/28 10 39 3.9 30 0 L-@ Det 12/5 INACTIVE/INJURED-Shoulder
	W-Pit 12/9
2018 (Minnesota)	W-@ Chi 12/20 28 89 3.2 10 0
Game         No         Yds         Avg         Long         TD           W-SF 9/9	L-LĀR 12/26 INACTIVE/INJURED-Covid L-@, GB 1/2/22 9 13 1.4 6 0
T-@ GB 9/16 10 38 3.8 9 0	W-Chi 1/9/22 14 79 5.6 29 0
L-Buf 9/23 INACTIVE/INJURED-Hamstring	Totals
L-@ LAR 9/27 10 20 2.0 9 0 W-@ Phi 10/7 INACTIVE/INJURED-Hamstring	2022 (Minnesota)
W-Ari 10/14 INACTIVE/INJURED-Hamstring	Game No Yds Avg Long TD
W-@ NYJ 10/21 INACTIVE/INJURED-Hamstring	W-GB 9/11 20 90 4.5 16 0
L-NO 10/28 INACTIVE/INJURED-Hamstring	L-@ Phi 9/19 6 17 2.8 6 0
W-Det 11/4	W-Det 9/25
W-GB 11/25 10 29 2.9 9 0	W-Chi 10/9 18 94 5.2 15 2
L-@ NE 12/2 9 84 9.3 32 0	W-@ Mia 10/16 13 77 5.9 53t 1
L-@ Sea12/10 13 55 4.2 13 0 W-Mia 12/16 19 136 7.2 26 2	W-Āri 10/30
W-@ Det 12/23 16 73 4.6 18 0	W-@ Buf 11/13 14 119 8.5 81t 1
L-Chi 12/30 11 39 3.5 10 0	L-Dal 11/20 11 72 6.5 17 0
Totals 133 615 4.6 70 2	W-NE 11/24 22 42 1.9 6 0
2019 (Minnesota)	W-NYJ 12/4 20
Game No Yds Avg Long TD	W-Ind 12/17 17 95 5.6 40 0
W-Atl 9/8	W-NYG 12/24 14 64 4.6 18 0
L-@ GB 9/15 20 154 7.7 75t 1 W-Oak 9/22 16 110 6.9 25 1	L-@ GB 1/1/23 9 27 3.0 9 0 W-@ Chi 1/8/23 11 37 3.4 15 0
L-@ Chi 9/29 14 35 2.5 9 1	Totals264 1,173 4.4 81t 8
W-@ NYG 10/6 21 132 6.3 41 0	
W-Phi 10/13 16 41 2.6 14 1 W-@ Det 10/20 25 142 5.7 23 2	Playoffs
	NYG 1/15/23
	L-NYG 1/15/23 15 60 4.0 11 0
L-@ KC 11/3 21 71 3.4 12 0	2023 (N.Y. Jets)
L-@ KC 11/3 21 71 3.4 12 0 W-@ Dal 11/10 26 97 3.7 23 1	2023 (N.Y. Jets) Game No Yds Avg Long TD
L-@ KC 11/3 21 71 3.4 12 0	2023 (N.Y. Jets)  Game No Yds Avg Long TD  W-Buf 9/11
L-@ KC 11/3	<b>2023 (N.Y. Jets) Game</b> W-Buf 9/11
L-@ KC 11/3	2023 (N.Y. Jets)       Game     No     Yds     Avg     Long     TD       W-Buf 9/11     13     33     2.5     10     0       L-@ Dal 9/17     4     7     1.8     6     0       L-NE 9/24     8     18     2.3     5     0       L-KC 10/1     5     16     3.2     5     0
L-@ KC 11/3	2023 (N.Y. Jets)       Game     No     Yds     Avg     Long     TD       W-Buf 9/11     13     33     2.5     10     0       L-@ Dal 9/17     4     7     1.8     6     0       L-NE 9/24     8     18     2.3     5     0       L-KC 10/1     5     16     3.2     5     0       W-@ Den 10/8     6     23     3.8     9     0       W-Phi 10/15     3     12     4.0     8     0
L-@ KC 11/3	2023 (N.Y. Jets)       Game     No     Yds     Avg     Long     TD       W-Buf 9/11
L-@ KC 11/3	2023 (N.Y. Jets)       Game     No     Yds     Avg     Long     TD       W-Buf 9/11     13     33     2.5     10     0       L-@ Dal 9/17     4     7     1.8     6     0       L-NE 9/24     8     18     2.3     5     0       L-KC 10/1     5     16     3.2     5     0       W-@ Den 10/8     6     23     3.8     9     0       W-Phi 10/15     3     12     4.0     8     0       W-@NYG 10/29     2     5     2.5     4     0       L-LAC 11/6     2     7     3.5     4     0
L-@ KC 11/3	2023 (N.Y. Jets)       Game     No     Yds     Avg     Long     TD       W-Buf 9/11     13     33     2.5     10     0       L-@ Dal 9/17     4     7     1.8     6     0       L-NE 9/24     8     18     2.3     5     0       L-KC 10/1     5     16     3.2     5     0       W-@ Den 10/8     6     23     3.8     9     0       W-Phi 10/15     3     12     4.0     8     0       W-@NYG 10/29     2     5     2.5     4     0       L-LAC 11/6     2     7     3.5     4     0       L-@ LV 11/12     4     26     6.5     10     0
L-@ KC 11/3	2023 (N.Y. Jets)           Game         No         Yds         Avg         Long         TD           W-Buf 9/11         13         33         2.5         10         0           L-@ Dal 9/17         4         7         1.8         6         0           L-NE 9/24         8         18         2.3         5         0           L-KC 10/1         5         16         3.2         5         0           W-@ Den 10/8         6         23         3.8         9         0           W-Phi 10/15         3         12         4.0         8         0           W-@NYG 10/29         2         5         2.5         4         0           L-AC 11/6         2         7         3.5         4         0           L-@ LV 11/12         4         26         6.5         10         0           L-@ Buf 11/19         2         13         6.5         10         0           L-Mia 11/24         1         2         2.0         2         0
L-@ KC 11/3	2023 (N.Y. Jets)       Game     No     Yds     Avg     Long     TD       W-Buf 9/11     13     33     2.5     10     0       L-@ Dal 9/17     4     7     1.8     6     0       L-NE 9/24     8     18     2.3     5     0       L-KC 10/1     5     16     3.2     5     0       W-@ Den 10/8     6     23     3.8     9     0       W-Phi 10/15     3     12     4.0     8     0       W-@NYG 10/29     2     5     2.5     4     0       L-AC 11/6     2     7     3.5     4     0       L-@ LV 11/12     4     26     6.5     10     0       L-@ Buf 11/19     2     13     6.5     10     0       L-Mia 11/24     1     2     2.0     2     0       L-Atl 12/3     9     35     3.9     14     0
L-@ KC 11/3	Come   No   Yds   Avg   Long   TD
L-@ KC 11/3	2023 (N.Y. Jets)           Game         No         Yds         Avg         Long         TD           W-Buf 9/11         13         33         2.5         10         0           L-@ Dal 9/17         4         7         1.8         6         0           L-NE 9/24         8         18         2.3         5         0           L-KC 10/1         5         16         3.2         5         0           W-@ Den 10/8         6         23         3.8         9         0           W-Phi 10/15         3         12         4.0         8         0           W-QnyG 10/29         2         5         2.5         4         0           L-LAC 11/6         2         7         3.5         4         0           L-@ LV 11/12         4         26         6.5         10         0           L-@ Buf 11/19         2         13         6.5         10         0           L-Mia 11/24         1         2         2.0         2         0           L-Mia 12/3         9         35         3.9         14         0           W-Hou 12/10         7         13
L-@ KC 11/3	2023 (N.Y. Jets)           Game         No         Yds         Avg         Long         TD           W-Buf 9/11         13         33         2.5         10         0           L-@ Dal 9/17         4         7         1.8         6         0           L-NE 9/24         8         18         2.3         5         0           L-KC 10/1         5         16         3.2         5         0           W-@ Den 10/8         6         23         3.8         9         0           W-Phi 10/15         3         12         4.0         8         0           W-Phi 10/15         3         12         4.0         8         0           W-Phi 10/15         3         12         4.0         8         0           W-Phi 10/15         3         12         4.0         8         0           W-WONYG 10/29         2         5         2.5         4         0           L-@ L-AC 11/6         2         7         3.5         4         0           L-@ Buf 11/19         2         13         6.5         10         0           L-Mia 11/24         1         2
L-@ KC 11/3	2023 (N.Y. Jets)           Game         No         Yds         Avg         Long         TD           W-Buf 9/11         13         33         2.5         10         0           L-Wed Dal 9/17         4         7         1.8         6         0           L-NE 9/24         8         18         2.3         5         0           L-KC 10/1         5         16         3.2         5         0           W-@ Den 10/8         6         23         3.8         9         0           W-Phi 10/15         3         12         4.0         8         0           W-Phi 10/15         3         12         4.0         8         0           W-Phi 10/15         3         12         4.0         8         0           W-Phi 10/15         3         12         4.0         8         0           W-@NYG 10/29         2         5         2.5         4         0           L-Q LY 11/16         2         7         3.5         4         0           L-Q LY 11/19         2         13         6.5         10         0           L-Q Buf 11/19         2         13
L-@ KC 11/3	2023 (N.Y. Jets)           Game         No         Yds         Avg         Long         TD           W-Buf 9/11         13         33         2.5         10         0           L-@ Dal 9/17         4         7         1.8         6         0           L-NE 9/24         8         18         2.3         5         0           L-KC 10/1         5         16         3.2         5         0           W-@ Den 10/8         6         23         3.8         9         0           W-Phi 10/15         3         12         4.0         8         0           W-Phi 10/15         3         12         4.0         8         0           W-Phi 10/15         3         12         4.0         8         0           W-Phi 10/15         3         12         4.0         8         0           W-WONYG 10/29         2         5         2.5         4         0           L-@ L-AC 11/6         2         7         3.5         4         0           L-@ Buf 11/19         2         13         6.5         10         0           L-Mia 11/24         1         2
L-@ KC 11/3	2023 (N.Y. Jets)           Game         No         Yds         Avg         Long         TD           W-Buf 9/11         13         33         2.5         10         0           L-@ Dal 9/17         4         7         1.8         6         0           L-NE 9/24         8         18         2.3         5         0           L-KC 10/1         5         16         3.2         5         0           W-@ Den 10/8         6         23         3.8         9         0           W-Phi 10/15         3         12         4.0         8         0           W-Phi 10/15         3         12         4.0         8         0           W-Phi 10/15         3         12         4.0         8         0           W-Poil 10/15         3         12         4.0         8         0           W-Q@NYG 10/29         2         5         2.5         4         0           L-AC 11/6         2         7         3.5         4         0           L-@ LV 11/12         4         26         6.5         10         0           L-@ Buf 11/19         2         13
L-@ KC 11/3	Come
L-@ KC 11/3	2023 (N.Y. Jets)         Game       No       Yds       Avg       Long       TD         W-Buf 9/11       13       33       2.5       10       0         L-@ Dal 9/17       4       7       1.8       6       0         L-NE 9/24       8       18       2.3       5       0         L-KC 10/1       5       16       3.2       5       0         W-@ Den 10/8       6       23       3.8       9       0         W-Phi 10/15       3       12       4.0       8       0         W-Phi 10/15       3       12       4.0       8       0         W-Phi 10/15       3       12       4.0       8       0         W-Phi 10/15       3       12       4.0       8       0         W-Q@NYG 10/29       2       5       2.5       4       0         L-AC 11/6       2       7       3.5       4       0         L-@ LV 11/12       4       26       6.5       10       0         L-@ Buf 11/19       2       13       6.5       10       0         L-Mia 11/24       1       2       2.0
L-@ KC 11/3	2023 (N.Y. Jets)         Game       No       Yds       Avg       Long       TD         W-Buf 9/11       13       33       2.5       10       0         L-@ Dal 9/17       4       7       1.8       6       0         L-NE 9/24       8       18       2.3       5       0         L-KC 10/1       5       16       3.2       5       0         W-@ Den 10/8       6       23       3.8       9       0         W-Phi 10/15       3       12       4.0       8       0         W-Phi 10/15       3       12       4.0       8       0         W-Phi 10/15       3       12       4.0       8       0         W-PWFi 10/15       3       12       4.0       8       0         W-Q@NYG 10/29       2       5       2.5       4       0         L-AC 11/6       2       7       3.5       4       0         L-DE L-AC 11/16       2       7       3.5       4       0         L-Mia 11/24       1       2       2.0       2       0         L-Mia 11/24       1       2       2.0       <
L-@ KC 11/3	Come



PRO: The Dallas Cowboys signed Jalen Dalton to their practice squad midway through the 2024 season. Dalton, originally signed as an undrafted free agent with Chicago in 2019, comes to Dallas to help provide a cog in the middle of the defensive line. Dalton has played in seven NFL games - all coming in 2022 with the Falcons - and has battled injuries throughout his pro career, which has limited his playing time. He has tallied 13 tackles, and a tackle for loss in his career.

TRANSACTION SUMMARY:

10/16/24: Signed to Dallas' practice squad.

Released, claimed off waivers by Carolina (6/8) and released (6/13).

6/7/23: 10/18/22: 5/3/22: Signed to Atlanta's practice squad and activated (11/5) Released, signed with Atlanta (6/16) and released (8/30).

8/24/21: 8/30/20: 1/6/20: Placed on Reserve/Injured with a triceps injury.

Placed on Reserve/Injured with an undisclosed injury. Signed a Futures contract with New Orleans.

8/31/19: Released by Chicago and signed to New Orleans' practice squad (12/18).

5/5/19: Signed with Chicago as an undrafted free agent.

2024 (Dallas):

 Signed to Dallas' practice squad in October after being out of football in 2023 **2023** (Atlanta/Carolina):

• Released by Atlanta prior to training camp, claimed off waivers by Carolina, released a week later and spent the season out of football. 2022 (New Orleans/Atlanta):

· Released by New Orleans during the offseason, signed with Atlanta and went to training camp with the Falcons before being released

prior to the regular season.
Signed to the Falcons practice squad and was elevated for two games before signing to the active roster for the remained of the year to appear in a total of seven games and register 13 tackles with a tackle for loss.

Made his NFL debut against Carolina (10/30), tallying a tackle in the overtime victory.

• Registered a career-best three tackles and a tackle for loss on Christmas Eve at Baltimore (12/24).

Spent the season on Reserve/Injured with a triceps injury.

 2020 (New Orleans):

2020 (New Orleans):

Signed a Futures contract with New Orleans but spent the season on Reserve/Injured with an undisclosed injury.

2019 (Chicago/New Orleans):

Signed with Chicago as an undrafted free agent, released at the end of training camp and joined the New Orleans practice squad near the end of the year.

COLLEGE:

· Played in 38 games with five starts over four seasons at North Carolina and recorded 93 tackles, 15 tackles for loss, 6.5 sacks seven pass breakups, one forced fumble and a fumble recovery.

Appeared in seven games along the defensive line as a senior in 2018, posting 23 tackles, 3.5 sacks, 4.5 tackles for loss, a pressure, a forced fumble and a pass breakup.

Appeared in nine games and made three starts in his 2017 junior season, registering 28 tackles, 3.0 sacks and ranked second on the team with eight tackles for loss. Added three pass breakups and three pressures.

Played in all 13 games and made two starts in 2016, finishing with 27 tackles, 1.5 tackles for loss, a blocked kick, a pass breakup, a fumble recovery and a pressure.

Appeared in nine games as a true freshman in 2015 and tallied 15 tackles, two quarterback hurries, a tackle for loss and two pass breakups.

### PERSONAL:

- Attended West Forsyth High School in Winston-Salem, N.C., where he earned first-team all-state honors by the Associated Press and was the top-ranked player in North Carolina by Rivals.com.
- Selected to play in the Shrine Bowl of the Carolinas and the Under Armour All-America Game.

Majored in sociology at North Carolina.

					DALT	ON	'S NI	FL T	OTA	LS								
				DEFENS Sks-	SE Tkl/	QB				INT	ERCEP	TIONS			FUI	MBLES I	REC	
Year Team GP-GS	ST	ΑT	TT	Yds	Ls		PBU	FF	No	Yds	Avg	Lg	TD	No	Yds	Avg	Lg	TD
2019 New Orleans 0-0				PRACTICE :	SQUAD					PRA(	CTICĔ S				PR	ACTIČE		)
2020 New Orleans 0-0				RESERVE/II	NJURED					RESE	ERVE/IN	JUREI	)		RE	SERVE/	INJURE	D
2021 New Orleans 0-0			R	ESERVE/INJ	URED-Ti	riceps	;		RE	SERVE	/INJURE	ED-Tric	eps		RESEF	RVE/INJU	JRED-T	riceps
2022 Atlanta 7-0	8	5 –	13	0.0(0)	1(-1)	o'	0	0	0	0	0.0	0	.0	0	0	0.0	0	O'
2023				OUT OF FO	otàaíl					OUT (	OF FOO	TBALL			OU	T OF FC	OTBAL	L
2024 Dallas 0-0				PRACTICE :	SQUAD					PRAC	TICE SO	QUAD			PR	ACTICE	SQUA	)
Totals 7-0	8	5 -	13	0.0(0)	1(-1)	0	0	0	0	0	0.0	0	0	0	0	0.0	0	0



PRO: The Dallas Cowboys signed Braeden Daniels to their practice squad in Week 15 of the 2024 season, looking to add depth to the offensive line after Zack Martin's season-ending ankle surgery. Daniels was originally drafted in the fourth round (118th overall) by Washington in the 2023 NFL Draft. He is yet to make his NFL debut after missing his rookie season with a shoulder injury. Daniels will be counted on to add numbers to the offensive line room.

### TRANSACTION SUMMARY:

Released by Philadelphia and signed to Dallas' practice squad (12/12). 11/4/24:

10/1/24: Released by the LA Chargers and signed to Philadelphia's practice squud (10/30). Released by Houston and signed to the LA Chargers practice squad (9/26). 9/17/24:

8/27/24: Waived by Washington and signed to Houston's practice squad (8/29).

8/28/23:

5/19/23:

Placed on Reserve/Injured with a shoulder injury.

Drafted in the fourth round (118th overall) by Washington.

2024 (Washington/Houston/LA Chargers/Philadelphia/Dallas):

- · Went to training camp with Washington before being released at the roster cutdown date and signed to Houston's practice squad until his release in September.
- Spent brief stints in Los Angeles and Philadelphia before being released in November and signed to Dallas' practice squad in December. **2023 (Washington):**

Drafted by Washington in the fourth round, but missed his rookie season with a shoulder injury.

COLLEGE:

- Played in 49 games with 43 starts through five seasons at Utah, rotating between left guard and left and right tackle.
- Started all 14 games at left tackle in 2022, helping the Utes to 11th in the FBS in rushing yards-per-game (217.6). Named All-Pac 12 first-
- In 2021 earned starts in all 14 games, including three at left guard and 11 at right tackle, on his way to an All-Pac 12 second-team selection.
- Saw action in all five games with one start in the COVID-19 shortened 2020 season.
- In 2019 started all 14 games at left guard.
- · Saw action in two games as a true freshman, redshirting later in the season.

### **PERSONAL:**

- Attended Hebron High School in Carrollton, Texas, where he helped claim Area and Bi-District Championships on his way to a first-team all-district selection as a senior in 2016.
- Rated a three-star prospect by 247Sports and Rivals.
- Competed in track and field, nabbing top-three marks in the area and district in the shot put in 2017.
- Studied business administration at Utah.

### **DANIELS' NFL TOTALS**

GAMES/STARTS (regular season, playoffs): 2023 (0/0-Was); 2024 (0/0). Totals (0/0, 0/0).



**PRO:** The Dallas Cowboys signed an experienced veteran in Dee Delaney in hopes to bolster a secondary suffering from injuries. Delaney hails to the Cowboys after spending a three year stint with Tampa Bay. There, he played in 49 games with five starts to accumulate three interceptions, 71 tackles and seven passes defended. Prior to Tampa Bay, he spent time with Washington, the NY Jets, Miami and Jacksonville.

### TRANSACTION SUMMARY:

12/4/24: Signed to Dallas' practice squad.

Signed a one-year contract with Buffalo then released (9/2).

5/16/24: 5/16/24: 4/17/23: 5/25/21: 3/23/20: 12/24/19: 7/30/10-Signed a one-year contract with Tampa Bay. Signed a two-year contract with Tampa Bay. Released by Washington.
Signed with Washington then released.

/30/19: /1/19: 2/8/18: Signed with N.Y. Jets then waived (8/27).
Signed a futures deal with Miami then released (5/1). Waived and signed to Miami's practice squad (12/11).

Released by Jacksonville and claimed off waivers by Miami (12/4).

12/3/18: 9/1/18: Waived and signed to Jacksonville's practice squad (9/2). 4/30/18: Signed with Jacksonville as an undrafted free agent.

### 2024 (Buffalo/Dallas):

Signed a one-year contract with Buffalo in free agency, then released at the end of training camp (9/2) and signed to Dallas' practice squad late in the season (12/4).

2023 (Tampa Bay):

- Saw action in all 17 regular season games, posting two starts, and both postseason contests where he tallied 25 tackles, two interceptions and five passes defended in his last season with Tampa Bay.
- Recorded three tackles, one pass defended and posted an interception in back-to-back games against Philadelphia (9/25) and at New
- Started his first game of the season at Indianapolis (11/26) where he tallied two tackles and one pass defensed.
- Logged a season-high four tackles and recorded his second start of the season against Carolina (12/3).

Tied a season-high four tackles at Green Bay (12/17).

### 2022 (Tampa Bay):

- Ended the campaign having played 17 games with one start where he notched 23 tackles with two tackles for loss and four special teams tackles.
- Saw action on special teams at New Orleans (9/18), recording one tackle.
- Made his first start of the season at Pittsburgh (10/16), tallying five tackles and his first career tackle for loss.
- Recorded three tackles against Baltimore (10/27)
- Notched one defensive tackle at Cleveland (11/27) and added two special teams tackles. Registered three tackles at San Francisco (12/11) and again against Cincinnati (12/18)
- Played 47 defensive snaps at Atlanta (1/8/23), logging a career-high eight tackles and one tackle for loss.

### 2021 (Tampa Bay):

- Played in 15 games with two starts where he accumulated 14 tackles, one interception, two pass breakups and three special teams tackles.
- Made his Buccaneers debut against Dallas (9/9), tying for the team lead with 28 special teams snaps. Tallied two special teams tackles against Atlanta (9/19) while also adding one tackle on defense.
- Notched four tackles at the LA Rams (9/26).
- Made his first career start against Chicago (10/24), recording five tackles and his first career interception.
- Recorded one special teams tackle in the Wild Card Round against Philadelphia (1/16/22) and saw action on special teams in the Divisional Round against the LA Rams (1/23/22).

### 2020:

Spent the year out of football at his alma mater, Whale Branch Early College High School as an assistant defensive backs coach. **2019 (Miami/N.Y. Jets/Washington):** 

- Signed a futures deal with Miami but was released in May then signed with the NY Jets during training camp (7/30) and was released at the roster cut down date (8/27).
- Signed with Washington towards the end of the regular season where he appeared in two games.

### 2018 (Jacksonville/Miami):

- Signed with Jacksonville as an undrafted free agent and appeared in two games for the Jaguars, contributing on special teams.
- Acquired by Miami off waivers late in the season (12/4), then was released and signed to its practice squad (12/11) where he would spend the rest of the season.

### COLLEGE:

- · During his final collegiate season at Miami in 2017, saw action in 10 games with six starts and made 39 tackles, one interception, one pass defended and notched one fumble recovery.
- In his final season with Citadel College, he notched 35 tackles, six interceptions, eight pass breakups, and one fumble recovery while also recording one punt return for four yards.
- Started all 13 games in his sophomore season where he recorded 46 tackles, one tackle for loss, five interceptions, eight pass breakups, two forced fumbles, a fumble recovery and one blocked kick.
- Appeared in 12 games, making 11 starts, as a redshirt freshman and tallied 51 tackles, three tackles for loss, two interceptions and three pass breakups while also returning three kickoffs for 59 yards.
- Worked with the Bulldogs' scout team while redshirting

### Dee Delaney, cont.

- PERSONAL:
  Competed in football, basketball and track at Whale Branch Early College High School in Seabrook, SC.
  He and his wife, Aujena, have a daughter, Madison and a son, Maverick.
  Earned a degree in business administration and management from The Citadel and a masters degree from Miami in liberal arts.

					DELA	NEY	"S N	IFL 1	TOT/	LS								
				DEFENS Sks-	SE Tkl/	QB				IN <sup>-</sup>	TERCEP	TIONS	;		FU	MBLES	REC	
Year Team GP-GS	ST	ΑT	TT	Yds	Ls		PBU	FF	No	Yds	Avg	Lg	TD	No	Yds	Avg	Lg	TD
2018 Jacksonville 2-0	0	0 -	0	0.0(0)	0(0)	0	0	0	0	0	0.0	Õ	0	0	0	0.0	0	0
2019 Washington 1-0	0	0 -	0	0.0(0)	0(0)	0	0	0	0	0	0.0	0	0	0	0	0.0	0	0
2020		OUT OF FOOTBALL OUT OF FOOTE										TBALL			OL	JT OF FO	OTBA	LL
2021 Tampa Bay 15-2	11	3 –	14	0.0(0)	0(0)	0	2	0	1	26	26.0	26	0	0	0	0.0	0	0
2022 Tampa Bay 17-1	21	4 –	25	0.0(0)	0(0)	0	0	0	0	0	0.0	0	0	0	0	0.0	0	0
2023 Tampa Bay 17-2	17	7 –	24	0.0(0)	0(0)	0	5	0	2	4	2.0	4	0	0	0	0.0	0	0
2024 Dallas 0-0				PRACTICÉ :	SQUÀÓ					PRA(	CTICE SO	QUAD			PR	ACTICE	SQUA	D
Totals52-5	49	14-	63	0.0(0)	0(0)	0	7	0	3	30	10.0	26	0	0	0.0	0	0	0
Playoffs		_	_	(-)			_	_		_		_	_				_	
2021 Tampa Bay 2-0	0	0 –	0	0.0(0)	0(0)	0	0	0	0	0	0.0	0	0	0	0	0.0	0	0
2022 Tampa Bay 1-0	0	0 –	0	0.0(0)	0(0)	0	0	0	0	0	0.0	0	0	0	0	0.0	0	0
2023 Tampa Bay 2-0	0	0 –	0	0.0(0)	0(0)	0	0	0	0	0	0.0	0	0	0	0	0.0	0	0
Totals 5-0	0	0 -	0	0.0(0)	0(0)	0	0	0	0	0	0.0	0	0	0	0	0.0	0	0

ADDITIONAL STATISTICS
Special Teams Tackles – 2021 (2-1-3), 2022 (4-0-4). Totals: 6-1-7.
Playoffs – 2021 (1-0-1), 2023 (0-1-1). Totals: 1-1-2.



PRO: The Dallas Cowboys re-signed Will Grier to the practice squad in Week 11 after Dak Prescott's hamstring injury landed him on Reserve/ Injured. Grier returns to Dallas after playing for four teams over the past two seasons. The former Heisman Trophy Finalist out of West Virginia was originally drafted in the third round of the 2019 NFL Draft by the Carolina Panthers. Grier started two games in his rookie season before not seeing any action in 2020. In his previous two-season stint with Dallas, Grier saw time as the club's third quarterback and was active for five games in 2022 as the primary backup, but did not make any game appearances.

TRANSACTION SUMMARY:

11/12/24: 8/26/24:

Signed to Dallas' practice squad. Released by Philadelphia and signed to its practice squad (8/28).

4/1/24: Signed one-year contract with Philadelphia.

12/18/23: Signed with the LA Chargers.

9/22/23: Signed with New England, released (11/25) and signed to its practice squad (11/29).

Released by Dallas and signed to Cincinnati's practice squad (8/30). Placed on Reserve/Injured with a knee injury. 8/29/23:

1/10/22: Waived by Carolina and claimed by Dallas (9/1) 8/31/21: 5/9/19:

79/19: Drafted in the third round (100th overall) by Carolina.

2024 (LA Chargers/Philadelphia/Dallas):
Signed one-year contract with Philadelphia but was released after training camp and signed to the Eagles practice squad. Released by Philadelphia adelphia and signed back with Dallas' practice squad in November.

2023 (Dallas/Cincinnati/New England/LA Chargers):

Remained with Dallas through the offseason and training camp before being released on the roster cut down date and then signing to Cincinnati's practice squad. Signed to New England's active roster at the end of September.

Released by New England (11/25) and signed to its practice squad (11/29) before signing to the LA Chargers active roster (12/18), where he finished the season.

2022 (Dallas):

Started the season on the practice squad, signed to the active roster after Week 1 to serve as the backup to Cooper Rush for five games, but did not see any game action and spent the final 11 weeks as a gameday inactive.

With Prescott (thumb) injured in Week 1, was active but did not play in the games against Cincinnati (9/18), at the N.Y. Giants (9/26), against Washington (10/2), at the LA Rams (10/9) and at Philadelphia (10/16).

2021 (Dallas):

Was a gameday inactive for 16 contests and active for one but did not play.

With Prescott (20/8) injured for the game at Minacest (10/21), attick but did not play.

With Prescott (calf) injured for the game at Minnesota (10/31), active but did not play. Suffered a knee injury prior to the finale at Philadelphia (1/8/22) that landed him on Reserve/Injured.

Suffered a knee injury prior to the finale at Prilladelphila (170722) that landed films.
 Did not appear in any games and was inactive for nine of the final eleven contests.
 2019 (Carolna):

Played and started the final two games, completing 28-of-52 passes for 228 yards and four interceptions. Made his NFL debut at Indianapolis (12/22), completing 27-of-44 passes for 224 yards and three interceptions.

COLLEGE:

Three-year starter at West Virginia where he was a Heisman Trophy Finalist in 2018, was named Maxwell Award Finalist, Johnny Unitas Gold Arm Award Top-5 Finalist and Manning Award Finalist.

As a senior led the NCAA in passing yards-per-game (305.6) and ranked fifth in the nation in career pas efficiency (165.1). He also ranked second in the country in touchdown passes (37) and third in passing yards (3,864), along with a career-best 67.0% completion rate. In 2017 started the first eleven games before a hand injury ended his season. Despite the injury, finished with All-Big 12 second-team honors after throwing for 3,490 yards and 34 touchdowns.

Sat out the 2016 season due to NCAA transfer requirements.

Played in six games as a true freshman at Florida in 2015. In his six appearances, completed 65.9% of his passes for 1,204 yards, 10 touchdowns and just three interceptions.

PERSONAL:

Played quarterback under his father, Chad Grier, at Davidson Day School in Davidson, N.C

Threw for 4,989 yards as a senior and led the nation with 77 touchdowns, along with 1,251 rushing yards and 13 scores on the ground, earning 2013 Parade National Player of the Year and Maxwell Player of the Year.

Graduated with his bachelor's degree in multidisciplinary studies from West Virginia. Has two daughters, Eloise and Adeline, with his wife, Jeanne.

			(	GRIER	'S NF	L TOTA	LS						
					PASS	ING							
Year Team GP-GS	<b>Att</b> 52	<b>Cmp</b> 28	Pct	Yc	ls	Yds/Att	ΤD	TD%	Int	<u>Int</u> %	Long	Sacks	<b>Rating</b> 33.2
2019 Carolina2-2 2020 Carolina0-0	52	28	53.8 0.0	22	<u>28</u>	4.4 0.0	Ü	0.0 0.0	4	7.7 0.0	28	6	0.0
2021 Dallas0-0	l n	0	0.0		0	0.0	Ů	0.0	0	0.0	Ů	0	0.0
2022 Dallas0-0	Ŏ	ŏ	0.0		Ŏ	0.0	ŏ	0.0	ŏ	0.0	ŏ	Ŏ	0.0
2023 Cincinnati0-0		·	0.0			PRA	CTICE S		•	0.0	·	•	0.0
2024 Philadelphia0-0							CTICE S						
Totals2-2	52	28	53.8	22	28	4.4	0	0.0	4	7.7	28	6	33.2
		F	RUSHING										
Year Team	No	Yds	Avg	Long	TD								
2019 Carolina	7	22	3.1	11	0								
2020 Carolina 2021 Dallas	0	Ü	0.0 0.0	0	Ŭ								
2021 Dallas	l n	Û	0.0	0	Ô								
2023 Cincinnati		PR	ACTIČE S	SQUĂD	U								
2024 Philadelphia		PR	ACTICE S										
Totals	7	22	3.1	11	0								
					8								



PRO: Midway through training camp in 2024, the Dallas Cowboys claimed cornerback Kemon Hall off waivers from San Francisco. Hall has played for five NFL teams since he entered the league in 2019. Playing primarily on special teams, Hall has recorded seven special teams stops, a fumble recovery and one defensive tackle. The most productive year of his career came in 2022 with the LA Chargers, when he played in 16 games and finished with six special teams tackles. Hall provides depth to a talented cornerback group in 2024 and looks to make an impact on special teams while competing for a roster spot throughout the remainder of camp.

TRANSACTION SUMMARY:

7/27/24: 2/13/24: 11/28/23: 3/22/23 Waived and claimed off waivers by Dallas (7/28). Signed a Futures contract with San Francisco. Signed to San Francisco's practice squad.

Signed a one-year contract with the LA Chargers and released (8/23).

8/30/22: 9/3/21: 1/4/21: Released and signed to the LA Chargers practice squad (8/31).

Waived and signed to the LA Chargers active roster (9/7).

Signed a Futures contract with Dallas, waived (5/5) and claimed off waivers by the LA Chargers (5/6). 9/6/20: 1/12/20: 9/1/19: Signed to New Orleans' practice squad, waived (9/19) and signed to Dallas' practice squad (12/23). Signed a Futures contract with Minnesota, waived (8/3), signed with New Orleans (8/25) and waived (9/5). Signed to the LA Chargers practice squad, waived (9/10) and signed to Minnesota's practice squad (12/31). 5/10/19:

Signed with the LA Chargers as an undrafted free agent and waived (8/31).

2023 (LA Chargers/San Francisco):

 Went to training camp with the LA Chargers before being released in the middle of camp. Signed to San Francisco's practice squad midway through the season but saw no game action.

2022 (LA Chargers):

- Started the season on the Chargers practice squad before signing to the active roster in Week 14.
- Appeared in two games, posting one special teams tackle, before going on Reserve/Injured (hamstring).

  2021 (LA Chargers):

- Played in 16 games, mainly on special teams, and finished with one tackle on defense along with six special teams tackles and a fumble
- Recorded a career-best two special teams stops against Las Vegas (10/4) and Cleveland (10/10).
- Against Denver (1/2/22), recovered a muffed punt that led to a Chargers touchdown on the ensuing offensive drive.

  2020 (Minnesota/New Orleans/Dallas):

Started training camp with the Minnesota Vikings before his release at the start of camp. Spent the rest of the season on the practice squads in New Orleans and Dallas.

2019 (LA Chargers/Minnesota):

- Signed with the LA Chargers as an undrafted free agent and spent the season on the practice squads for the Chargers and Vikings. COLLEGE:
- After starting his career at Itawamba Community College in Fulton, Miss., played two seasons at North Texas (2017-18) where he finished with 120 tackles, two tackles for loss, six interceptions, 28 pass breakups and a forced fumble.
- As a senior, earned first-team All-Conference USA and tallied 48 tackles, five interceptions, two of which he brought back for touchdowns, and 14 pass breakups in 11 starts for the Mean Green.
- In 2017 as a junior, finished with 72 tackles, one for loss, an interception, a team-high eight pass breakups and a forced fumble while starting all 14 games.
- As a sophomore at Itawamba Community College, played nine games with two interceptions and 45 tackles.

### **PERSONAL:**

- · Four-year letterman at Calhoun City, Miss. High School, where he played cornerback, wide receiver and punter.
- Earned a degree in integrated studies from North Texas.

						НА	LL'S	NFL	_ TO	TAL	S								
					DEFENS Sks-	E Tkl/	QB				INT	ERCEP	TIONS	6		FU	MBLES	REC	
Year Team	GP-GS	ST	ΑT	TT	Yds	Ls		PBU	FF	No	Yds	Avg	Lg	TD	No	Yds	Avg	Lg	TD
2021 LA Chargers	16-0	1	0 –	1	0.0(0)	0(0)	1	0	0	0	0	0.0	Õ	0	1	0	0.0	0	0
2022 LA Chargers	2-0	0	0 -	0	0.0(0)	0(0)	0	0	0	0	0	0.0	0	0	0	0	0.0	0	0
Totals	18-0	1	0 –	1	0.0(0)	0(0)	1	0	0	0	0	0.0	0	0	1	0	0.0	0	0

ADDITIONAL STATISTICS

Special Teams Tackles – 2021 (1-0-1), 2022 (6-0-6). Totals: 7-0-7.



PRO: The Dallas Cowboys added versatile linebacker Darius Harris to their defensive core midway through training camp in 2024, bringing in a player with multiplicity and a Super Bowl pedigree. Harris signed with Kansas City as an undrafted free agent in 2019 and played in 33 career games with six starts for the Chiefs since entering the league. He has compiled 55 tackles, two tackles for loss, 1.5 sacks, two pass breakups and two fumble recoveries in his career, adding three special teams tackles.



TRANSACTION SUMMARY:

Signed with Dallas.

8/6/24: 10/31/23: 8/1/23: 2/2/22: Signed to Kansas City's active roster, released (12/16) and signed to Kansas City's practice squad (12/19).

Signed with Las Vegas, released (8/16) and signed to Las Vegas' practice squad (10/24).

Re-signed with Kansas City.

10/9/21: 9/30/20: Released and signed to Kansas City's practice squad (10/12).

Signed to Kansas City's active roster.

3/20: Reinstated, released (9/5) and signed to Kansas City's practice squad (9/6).

Signed with Kansas City as an undrafted free agent and placed on Reserve/Did Not Report (8/31). 2023 (Las Vegas/Kansas City): ′4/19:

Signed with Las Vegas during training camp, released and then signed to Las Vegas' practice squad. Signed to Kansas City's active roster midway through the season and played in five games for the Chiefs, but did not record any stats.

2022 (Kansas City):

- Played in all 17 games with four starts, recording career-bests across the board with 41 tackles, two tackles for loss, 1.5 sacks, a fumble recovery and two special teams tackles.
- Started at Indianapolis (9/25) his first of four-consecutive starts and set a career high with 13 tackles and a tackle for loss.
- Started again against Las Vegas (10/10), registering 10 tackles and his first career sack.
- Had six tackles, a tackle for loss, a fumble recovery and a pass breakup against Buffalo (10/16).
- Tallied three special teams tackles in the postseason, including a special teams stop at Philadelphia (12/12/23) in Super Bowl LVII.

  2021 (Kansas City):
- Saw action in seven games while fluctuating between the Chiefs practice squad and active roster, recording a special teams tackle.
   2020 (Kansas City):
- Played in four games, starting two, and finished with 14 tackles, a fumble recovery and a pass breakup. Made his NFL debut at Miami (12/13), but did not record any stats.
- Started his first career game against Átlanta (12/27), finishing with four tackles and a fumble recovery, then recorded his first double-digit tackle game in the regular season finale against the LA Chargers (1/3/1), tallying 10 takedowns.
- Played in all three postseason games but did not record any stats.

2019 (Kansas City):

Signed with Kansas City as an undrafted free agent and was placed on the Reserve/Did Not Report list following training camp, causing him to miss the entire season.

### **COLLEGE:**

- Appeared in 53 games with 31 starts at Middle Tennessee State, recording 278 tackles, 11.5 sacks, 13 passes defensed, four forced fumbles, three fumble recoveries and one interception.
- Earned first-team All-C-USA honors as a senior in 2018, ranking second on the team with a career-best 96 tackles, including 11 tackles for loss, 5.0 sacks, five quarterback pressures and four pass breakups
- Played in all 13 games and had 10 starts to finish with 64 tackles fifth on the team and added 7.5 tackles for loss, 4.5 sacks, six breakups, a hurry and fumble return for a touchdown in 2017 as a junior.
- Appeared in all 13 games in 2016 and had seven starts, registering 74 tackles, eight tackles for loss and two fumble recoveries. Named to Conference USA All-Freshman team in 2015, tallying 44 tackles and an interception after redshirting in 2014.

### PERSONAL:

Played quarterback and defensive back for Horn Lake, Miss., High School.

					HAF	RRIS	'NF	L TC	TAL	.S								
				DEFENS	SE Tkl/	QB				INT	ERCEP	TIONS	<b>;</b>		FUI	MBLES	REC	
Year Team GP-GS	ST	ΑT	TT	Yds	Ls	Prs	PBU	FF	No	Yds	Avg	Lg	TD	No	Yds	Avg	Lg	TD
2019 Kansas City0-0				RESERVE/	DNR					RESE	RVE/DN	IR T			RE	SERVE/	DNR	
2020 Kansas City 4-2	11	3 –	14	0.0(0)	0(0)	0	1	0	0	0	0.0	0	0	1	0	0.0	0	0
2021 Kansas City7-0	0	0 –	0	0.0(0)	0(0)	0	0	0	0	0	0.0	0	0	0	0	0.0	0	0
2022 Kansas City 17-4	23	18 –	41	1.5(-18)	2(-4)	2	1	0	0	0	0.0	0	0	1	0	0.0	0	0
2023 Kansas City 5-0	0	0 –	0	0.0(0)	0(0)	0	0	0	0	0	0.0	0	0	0	0	0.0	0	0
Totals33-6	34	21 –	55	1.5(-18)	2(-4)	2	2	0	0	0	0.0	0	0	2	0	0.0	0	0
Playoffs																		
2020 Kansas City3-0	0	0 -	0	0.0(0)	0(0)	0	0	0	0	0	0.0	0	0	0	0	0.0	0	0
2022 Kansas City3-0	1	1 –	2	0.0(0)	0(0) 0(0)	0	0	0	0	0	0.0	0	0	0	0	0.0	0	0
2023 Kansas City 1-0	0	0 -	0	0.0(0)	0(0)	0	0	0	0	0	0.0	0	0	0	0	0.0	0	0
Totals7-0	1	1 –	2	0.0(0)	0(0)	0	0	0	0	0	0.0	0	0	0	0	0.0	0	0

**ADDITIONAL STATISTICS** 

Special Teams Tackles - 2021 (1-0-1); 2022 (0-2-2). Totals: 1-2-3.

Playoffs - 2023 (3-0-3)



**PRO:** The Dallas Cowboys signed wide receiver Kelvin Harmon at the beginning of 2024 training camp. Harmon was originally drafted in the sixth round (206th overall) by Washington in the 2019 NFL Draft. After a productive rookie season where he appeared in 16 games and played valuable snaps on both offense and special teams, Harmon suffered an ACL tear prior to the 2020 season and was placed on the Reserve/Non-Football Injury list for the rest of the year. His last NFL action was in 2022 training camp with Washington, and he joins Dallas in 2024 with a chance to compete for a roster spot in a talented wide receivers room.

TRANSACTION SUMMARY:

Signed with Dallas as a free agent.

/28/24: /10/22: Signed a Futures contract with Washington and waived (8/23).

9/29/21: 2/10/21: Signed to Washington's practice squad, waived (10/19) and re-signed to Washington's practice squad (10/20).

Reinstated from Reserve/NFI and waived (8/15).

9/5/20: Placed on Reserve/NFI (knee)

4/27/19: Drafted in the sixth round (206th overall) by Washington.

### 2022 (Washington):

Signed a Futures contract with Washington and was waived during the second cutdown date at training camp.

### 2021 (Washington):

Began training camp with Washington before being released at the first cutdown date. Spent the rest of the season on Washington's practice squad.

### 2020 (Washington):

Suffered a torn ACL injury while training in June and was placed on Reserve/Non-Football Injury at the start of training camp, where he remained for the season.

- **2019 (Washington):**As a rookie, appeared in 16 games and tallied 30 receptions for 365 yards while also contributing on special teams.
- Made his NFL debut at Philadelphia (9/8), catching two passes for 31 yards.
  Had a career day against the N.Y. Jets (11/17), posting 53 receiving yards on a career-best five catches.
  Tallied a career-high 86 receiving yards on seven catches against the N.Y. Giants (12/22).

  COLLEGE:

- Played three seasons at NC State (2016-18), where he appeared in 38 games and totaled 177 receptions for 2,665 yards and 16 touchdowns
- Posted back-to-back seasons (2017-18) with 1,000 receiving yards.
- As a junior in 2018, recorded 81 receptions for 1,186 yards and seven touchdowns, earning first-team All-ACC honors and was named a Biletnikoff Award candidate.
- In 2017 as a sophomore, once again named a Biletnikoff Award candidate after amassing 1,017 receiving yards on 69 receptions with four touchdowns in 13 games played. Became the first NC State receiver to eclipse 1,000 receiving yards since 2003.
- As a true freshman, led the team in touchdown receptions (five) and was named to the Athlon Sports All-ACC Freshman squad.

### **PERSONAL:**

- Attended Palmyra, N.J., High School, where he played both wide receiver and safety. In his career, collected 2,764 receiving yards on 165 receptions with 36 touchdowns.
- During his senior year, led the state of New Jersey with 1,111 receiving yards on 66 receptions and 14 touchdowns. Also tallied 38 tackles, 2.0 sacks and an interception at safety.
- Majored in parks, recreation and tourism management at NC State.
- Originally born in Liberia, came to the United States when he was four years old.

				HARM	ION'S NF	L TOTA	LS				
				RECEIVII	NG				RUSHING		
Year Team	GP-GS	No	Yds	Avg	Long	TD	No	Yds	Avg	Long	TD
2019 Washington	16-8	30	365	12.2	30	0	0	0	0.0	Õ	0
2020 Washington	0-0		F	RESERVE/NFI-	-Knee			RESE	RVE/NFI-Knee		
2021 Washington	0-0		F	RACTICE SQ	UAD			PRAC	TICE SQUAD		
Totals	16-8	30	365	12.2	30	0	0	0	0.0	0	0



PRO: The Dallas Cowboys were looking to strengthen the defensive line when they signed 15-year NFL veteran Linval Joseph at the conclusion of training camp. Joseph, a former 2010 NFL Draft second round pick (46th overall), joins the Cowboys after spending the 2023 season with Buffalo where he appeared in seven games, notching seven tackles, 1.0 sacks, one quarterback pressure and one tackle for loss. Throughout his time in the NFL, Joseph has played for five different teams where he collected a Super Bowl title (XLVI) as well as two Pro Bowl selections. He has played in 186 games with 170 starts to accumulate 816 tackles, 26.5 sacks, six passes defended, 181 quarterback pressures, 57 tackles for loss, eight forced fumbles and six fumble recoveries.

TRANSACTION SUMMARY:

Signed with Dallas.

11/2/23: 11/16/22: Signed a one-year contract with Buffalo. Signed a one-year deal with Philadelphia.

3/13/20: Released by Minnesota and signed a two year contract with the LA Chargers (3/18).

8/5/17: 3/12/14: Signed a four-year extension with Minnesota. Signed a five-year contract with Minnesota.

Drafted by the New York Giants in the second round (46th overall).

2024 (Dallas): /31/10:

Signed with the Cowboys at the conclusion of training camp

2023 (Buffalo):

- Signed a one year deal with Buffalo in Week 9 of the regular season where he appeared in seven games, notching 12 tackles, 1.0 sacks, one quarterback pressure and a tackle for loss.
- Appeared in his first game a Bill at Cincinnati (11/5), three days after signing to the roster, and registered two tackles.

Posted three tackles and a quarterback pressure at LA Chargers (12/23). **2022 (Philadelphia):** 

Signed a one year deal with Philadelphia in Week 11 of the regular season.

- Started in all eight of the final games as an Eagle where he tallied 20 tackles, 0.5 sacks and one quarterback pressure.
- Appeared in his first game four days after joining Philadelphia, where he registered four tackles, 0.5 sack and a quarterback pressure at Indiana (11/20).

Posted five tackles, a season high, at Dallas (12/24).

2021 (LA Chargers):

Accumulated 12 starts in 14 games in his final season in Los Angeles where he tallied 57 tackles, 1.0 sacks, two quarterback pressures and three tackles for loss.

Registered eight tackles, his second-highest of the season, at Kansas City (9/26).

Tallied four tackles, 1.0 sacks for ten yards, a quarterback pressure and one tackle for loss at Baltimore (10/17).

Recorded a season-high nine tackles at Philadelphia (11/7

- 2020 (LA Chargers):
  Quickly became a defensive leader and force in the interior of the Bolts' defensive front where he started all 16 games to total 62 tackles (his most since 2017), two quarterback pressures and three tackles for loss.
- Led all Chargers defensive linemen with his 62 tackles to help bolster the Bolts' defense to finish top-10 in total defense.

Recorded five tackles while knocking down Tom Brady for his first QB hit of the season at Tampa Bay (10/4).

Played in his 150th career game where he recorded four tackles at Miami (11/15).

Tallied a season-high seven tackles against New England (12/6) and matching that mark three weeks later against Denver (12/27).

2019 (Minnesota):

Registered 44 tackles, 3.0 sacks, six tackles for loss and a forced fumble in the 13 games he played in his final season as a Viking.

Posted four tackles, two tackles for loss, and an eight yard sack against Atlanta (9/8).

Recorded his second sack in as many weeks while finishing with six tackles and two tackles for loss at Green Bay (9/15). Tallied three tackles and his third sack of the season against Washington (10/24).

2018 (Minnesota):

Started all 15 games that he appeared in to finish the season with 77 tackles, five tackles for loss, 1.0 sacks, one forced fumble, one fumble recovery and a touchdown.

Recorded seven tackles and a crucial forced fumble on a goal-line stand against San Francisco (9/9).

Scored his first career touchdown when he recovered a Carson Wentz fumble and returned it for 64 yards to score against Philadelphia (10/7) while also registering five tackles, his first sack of the season and a quarterback pressure. Joseph's touchdown was the third-longest fumble recovery touchdown by a defensive line in Vikings history

In his 125th career game, led the team with 10 tackles at Seattle (12/10) which topped a season high set the week before.

2017 (Minnesota):

Set a career high with 58 solo tackles while starting all 16 games for the number one ranked scoring and yardage defense in the NFL while also earning his second Pro Bowl nod.

Posted three tackles and two quarterback pressures against Tampa (9/24) in his 100th career game.

Led the team with 11 tackles and notched his first sack of the season along with a quarterback pressure against Detroit (10/1).

Started his 100th career NFL game while posting four tackles against the LA Rams (11/19)

- Tallied a team high 10 tackles and 1.0 sacks, a tackle for loss and two quarterback pressures at Carolina (12/10).
- Led the defensive line with nine tackles, four quarterback pressures and one tackle for loss against New Orleans in the Divisional Round Playoff win (1/14/18).

2016 (Minnesota):

- Earned his first career Pro Bowl bid and became the first Vikings defensive tackle to record 100 tackles in a season since Henry Thomas (100) in 1991.
- Accumulated 100 tackles, seven tackles for loss, 4.0 sacks, 36 quarterback pressures and three forced fumbles for the NFL's thirdranked defense (314.9 yards-per-game).
- Notched eight tackles, 1.0 sack, a career-high tying three tackles for loss and five quarterback pressures against Green Bay (9/18).

### Linval Joseph, cont.

- Registered five tackles, one quarterback pressure and a blocked field goal at Jacksonville (12/11).
- Totaled a career-high 15 tackles against Indianapolis (12/18).
- Recorded seven tackles, one tackle for loss, 1.0 sacks, two quarterback pressures and one forced fumble that was returned 20 yards for a touchdown by teammate, Everson Griffen against Chicago (1/1/17). **2015 (Minnesota):**

- Played a big role a Minnesota defense ranked fifth amongst NFL scoring defenses that allowed 18.9 points per-game and ranked 13th in total defense.
- Notched 12 starts in 12 games to tally 71 tackles, 0.5 sack, two passes defended, eight tackles for loss, 26 quarterback pressures and one forced fumble.
- Named NFC Defensive Player of the Week for his performance against St. Louis (11/8) for the first time in his career.
- Collected a pair of nine tackle games at Oakland (11/15) and against Green Bay (11/22). **2014 (Minnesota):**

- Started all 16 games in his first season as a Viking where he finished second along the defensive line with 73 tackles while also tallying 3.0 sacks, one pass breakup, seven tackles for loss and 27 quarterback pressures. In his Vikings debut against St. Louis (9/7), he posted sic tackles, 1.0 sacks and four quarterback pressures.
- Helped Minnesota's defense become the most improved in 2014, allowing 7.1 fewer offensive points per game than in 2013.

### 2013 (NY Giants):

- Started 15 games in his final season as a Giant where he tallied 75 tackles, 3.0 sacks, one forced fumble and a fumble recovery.
- Notched a career-high 10 tackles at Carolina (9/22).
- Posted seven tackles and 1.0 sacks against Seattle (12/15

### 2012 (NY Giants):

- Started all 16 games to finish fifth on the team with 72 tackles as well as gaining 4.0 sacks, one forced fumble and two fumble recover-
- Posted a career best 2.0 sacks at Dallas (10/28).

### 2011 (NY Giants):

- Transitioned into a starting role in season two, clocking 15 starts across 16 games to accumulate 49 tackles, 2.0 sacks and thre pass breakups.
- Claimed first career seack against Miami (10/30).
- Notched a career high nine tackles against Green Bay (12/4).
- Opened all four playoff games in route to the Super Bowl XLVI title where he tallied three tackles in each of the first three contests.

### 2010 (NY Giants):

- Saw action in six games as a rookie, making his NFL debut against Chicago (10/3).
- Had a season-best five stops at Green Bay (12/26).

### **COLLEGE:**

- Started 27 of his 41 career games at ECU, opening nine at nose tackles and 18 at defensive end.
- Earned First-Team All-Conference USA as a senior and Honorable Mention All-Conference USA as a junior.

### PERSONAL:

- Twice named Class AAA All-State and lettered four times in football.
- Earned state title in weightlifting as a junior.
- Competed in shot put and discus as a team advanced to state meet.
- Holds the school record in the shot put and discus.
- Born in the U.S. Virgin Islands and moved with his family to Florida when he was 10 years old.
- He has two daughters, Elani and Lilah.

### JOSEPH'S NFL TOTALS

	DEFENS Sks-	SE Tkl/ QB		INTI	ERCEP	TIONS			FU	MBLES	REC	
Year Team GP-GS	ST AT TT Yds	Ls Prs PBU FF	No	Yds	Avg	Lg	TD	No	Yds	Avg	Lg	TD
2010 NY Giants 6-0	8 3 - 11 0.0(0)	1() 0 0 0	0	0	0.0	0	0	0	0	0.0	0	0
2011 NY Giants 16-15	34 15 - 49 2.0(15.0)	4() 5 4 0	Ö	Õ	0.0	Õ	Õ	0	Õ	0.0	Õ	Õ
2012 NY Giants 16-16	39 33 - 72 4.0(17.0)	5() 7 0 1	Ö	Ö	0.0	Õ	Õ	2	16	8.0	16	Ö
2013 NY Giants 15-15	51 24 - 75 3.0(26.0)	8() 8 0 1	Ö	Ö	0.0	Õ	Õ	1 1	0	0.0	0	Ö
2014 Minnesota 16-16	44 29 - 73 3.0(23.0)	5() 27 1 0	Ö	Ö	0.0	Õ	Õ	0	Õ	0.0	Õ	Ö
2015 Minnesota 12-12	43 28 - 71 0.5(4.0)	7() 26 1 1	0	Ō	0.0	Ō	Ō	0	Ō	0.0	Ö	Ō
2016 Minnesota 16-16	48 52 - 100 4.0(21.5)	5() 36 0 3	0	Ō	0.0	Ō	Ō	0	Ō	0.0	Ō	Ō
2017 Minnesota 16-16	58 35 - 93 3.5(23.5)	5() 38 0 0	Ö	Ö	0.0	Ō	Ö	1	Ö	0.0	Ö	Ö
2018 Minnesota 15-15	47 30 - 77 1.0(15.0)	4() 22 0 1	0	0	0.0	0	0	1	64	64.0	64	0
2019 Minnesota 13-13	26 18 – 44 3.0(23.0)	6() 6 0 1	0	0	0.0	0	0	0	0	0.0	0	0
2020 LA Chargers 16-16	33 29 - 62 0.0(0)	3() 2 0 0	0	0	0.0	0	0	0	0	0.0	0	0
2021 LA Chargers 14-12	30 27 - 57 1.0(10.0)	3() 2 0 0	0	0	0.0	0	0	0	0	0.0	0	0
2022 Philadelphia 8-8	8 12 - 20 0.5(3.0)	0(0) 1 0 0	0	0	0.0	0	0	0	0	0.0	0	0
2023 Buffalo 7-0	7 5 – 12 1.0(3.0)	1() 1 0 0	0	0	0.0	0	0	0	0	0.0	0	0
Totals 186-170	476 340 - 816 26.5(-184.0)	57() 181 6 8	0	0	0.0	0	0	5	80	16.0	64	0
Playoffs												
2011 NY Giants 4-4	5 5 - 10 0.0(0)	0(0) 2 1 0	0	0	0.0	0	0	0	0	0.0	0	0
2015 Minnesota 1-1	2 1 – 3 0.0(0)	0(0) 0 0 0 2(3) 1 0 0	0	0	0.0	0	0	0	0	0.0	0	0
2017 Minnesota 2-2	6 3 – 9 0.0(0)	2(3) 1 0 0	0	0	0.0	0	0	0	0	0.0	0	0
2019 Minnesota2-2	5 5 – 10 0.0(0)	0(0) 0 0 0	0	0	0.0	0	0	0	0	0.0	0	0
2022 Philadelphia 3-3	0 1 – 1 0.0(0)	0(0) 0 0 0	0	0	0.0	0	0	1	0	0.0	0	0
2023 Buffalo 2-0	0 3 - 3 0.0(0)	0(0) 0 0 0	0	0	0.0	0	0	0	0	0.0	0	0
Totals14-12	18 18 - 36 0.0(0)	2(3) 3 1 0	0	0	0.0	0	0	1	0	0.0	0	0



PRO: The Dallas Cowboys signed Carl Lawson toward the end of training camp, adding a veteran pass rusher who has 119 tackles and 27.0 career sacks. Lawson burst onto the scene as a rookie after the Cincinnati Bengals selected him in the fourth round (116th overall) of the 2017 NFL Draft. While playing under then Bengals Defensive Coordinator Paul Guenther, Lawson led all NFL rookies with 8.5 sacks. After four total years at Cincinnati, Lawson signed a three-year contract with the N.Y. Jets as an unrestricted free agent, where injuries limited playing time in two of the three seasons he resided in New York. In every season in which Lawson has played at least eight games, he has recorded 5.0-or-more sacks, and he will add talent and experience to a young Cowboys edge group in 2024.

TRANSACTION SUMMARY:

Signed with Dallas.

8/19/21: 3/17/21: Placed on Reserve/Injured with an Achilles' tendon injury. Signed a three-year contract with the N.Y. Jets through 2023.

11/5/18:

Placed on Reserve/Injured with a knee injury.

Drafted in the fourth round (116th overall) by Cincinnati.

2023 (N.Y. Jets): 5/7/17:

- After missing most of the preseason and training camp due to a back injury, played in six games and was inactive for the other 11 con-
- Tallied five tackles in his final season with the N.Y. Jets.

2022 (N.Y. Jets):

- Started all 17 games as part of a defense that finished fourth in total defense (311.1 yards-per-game) and part of a pass rush that produced a 30.6% pressure rate, seventh in the NFL.
- Finished second on the team with 51 quarterback pressures, along with 33 tackles, 7.0 sacks, a single-season career-high nine tackles for loss, one forced fumble and a fumble recovery.
- Recorded a sack in back-to-back games at Pittsburgh (10/2) and against Miami (10/9).
- Had a career-high seven quarterback hits against Miami (10/9).
- Notched a season-high four tackles, a sack and two tackles for loss at Seattle (1/1/23). **2021 (N.Y. Jets):**

Missed the season after being placed on Reserve/Injured during training camp with an Achilles' injury. **2020 (Cincinnati):** 

- Appeared in all 16 games, with 11 starts, and registered a career-best 36 tackles and two forced fumbles to go with 5.5 sacks and 32 quarterback hits, the second-most in the league.
- In the season-opener against the LA Chargers (9/13), finished with four tackles and a sack.
- Recorded his only multi-sack game of the season with 2.0 sacks, eight tackles and a forced fumble at Philadelphia (9/27). Against Pittsburgh (12/21), tallied two tackles, a sack and tied a season-high six quarterback hits.

2019 (Cincinnati):

- Played in 12 games with two starts and registered 23 tackles, 5.0 sacks and 22 quarterback hits. Appeared in the first two games of the season but missed Weeks 3-4 due to a hamstring injury.
- Made his first start of the season at Baltimore (10/13) where he accumulated three tackles and a sack.
- Tallied a season-high five tackles, a sack and two quarterback hits at Cleveland (12/8).
- Had 2.0 sacks with four quarterback hits against Cleveland (12/29) **2018 (Cincinnati):**

Limited to seven games before being placed on Reserve/Injured due to a torn ACL in Week 8. In those seven games, had six tackles, a sack and eight quarterback hits.

2017 (Cincinnati):

- Played in all 16 games and led all NFL rookies with 8.5 sacks (single-season career-high) and 21 quarterback hits.
- Became the first player drafted in the fourth round-or-later to lead all rookies in sacks since 2006 (Mark Anderson, Chicago).
- In his third career game, recorded a career-high 2.5 sacks, a season-high four tackles, three quarterback hits and two tackles for loss at Green Bay (9/24).
- Made his first career start in Week 4 at Cleveland (10/1).
- Notched his second career multi-sack game with 1.5 sacks against Cleveland (11/26).

**COLLEGE:** 

- Played in 33 career games, with 20 starts, in four years at Auburn (2013-16), totaling 67 tackles, 24 tackles for loss and 14.0 sacks. Was a two-time team captain (2015 and 2016).
  As a junior in 2016, started all 13 games and notched 30 tackles, 13 tackles for loss and 9.0 sacks en route to first-team All-SEC honors.
- In 2015 had a sack, two tackles for loss and four tackles in the season opener against Louisville, but a hip injury caused him to miss the next six games and limited him the rest of the season.
- Redshirted in 2014 after missing the season with a torn ACL.
- As a true freshman, played in all 14 games for an Auburn team that won the SEC and played in the National Championship against Florida State. Finished his freshman campaign with 20 tackles, 4.0 sacks, seven tackles for loss and two forced fumbles.

**PERSONAL:** 

- Attended Milton High School in Alpharetta, Ga., where he was considered one of the top high school prospects in the country.
- Recorded 78 tackles as a senior, including 44 tackles for loss and 27.0 sacks.
- Played in the 2013 Under Armour All-America Game.
- Also participated in wrestling and track at Milton High School.
- Majored in communications at Auburn.

				LAWS	ON'S	S NF	L T	OTA	LS								
			DEFENS	SE Tkl/	QB				INT	TERCEP	TIONS	3		FU	MBLES	REC	
Year Team GP-GS	ST	AT TT	Sks- Yds	Ls	Prs	PBU	FF	No	Yds	Avg	Lg	TD	No	Yds	Avg	Lg	TD
2017 Cincinnati16-1	10	6 – 16	8.5(-57)	8(-43)	21	0	0	0	0	0.0	Ō	0	0	0	0.0	0	0
2018 Cincinnati7-0	4	2 – 6	? – 6 1.Ò(-7) `O(O) 8 0							0.0	0	0	0	0	0.0	0	0
2019 Cincinnati12-2	17	6 – 23								0.0	0	0	0	0	0.0	0	0
2020 Cincinnati16-11	18	18 – 36	5.5(-31)	4(-19)	32	0	2	0	0	0.0	0	0	0	0	0.0	0	0
2021 N.Y. Jets0-0		RESE	:RVE/INJUŔE	ED-Achillé	S				RESE	RVE/IN	JURE	)		RESE	RVE/IN.	<b>JURED</b>	
2022 N.Y. Jets17-17	18	15 – 33	7.0(-43)	9(-48)	24	0	1	0	0	0.0	0	0	1	0	0.0	0	0
2023 N.Y. Jets6-0	2	3 – 5	0.Ò(0)	Ò(0)	0	0	0	0	0	0.0	0	0	0	0	0.0	0	0
Totals74-31	69	50 - 119	27.0(-174)	27(-150)	107	0	3	0	0	0.0	0	0	1	0	0.0	0	0



PRO: Looking for a spark in Week Nine, the Dallas Cowboys picked up Jonathan Mingo from Carolina at the trade deadline in exchange for draft pick compensation. Mingo was originally drafted in the second round (39th overall) by Carolina in the 2023 NFL Draft. He made an immediate impact, appearing in 15 games with 14 starts during his rookie season and caught 43 passes for 418 yards. Mingo has totaled 55 receptions for 539 yards through 24 career games and will be counted on to contribue in 2024 and the future for Dallas.

### TRANSACTION SUMMARY:

Traded to Dallas from Carolina for draft pick compensation. 11/5/24: 4/28/23: Drafted in the second round (39th overall) by Carolina.

### 2024 (Carolina/Dallas):

• Tallied 121 yards on 12 receptions through nine appearances and five starts with Carolina prior to his trade to Dallas (11/5).

### 2023 (Carolina):

- Saw action in 15 games and 14 starts, tallying 43 receptions for 418 yards.
- Made his NFL debut and first NFL start at Atlanta (9/10), nabbing two receptions for 17 yards.
- Set a career-high against Tampa Bay (12/3), amassing 69 yards receiving.

### COLLEGE:

- Played four seasons at Mississippi, appearing in 41 games and totaling 112 receptions for 1,758 yards and 12 touchdowns.
  In 2022 recorded 51 receptions for 861 yards and five touchdowns on his way to second-team All-SEC honors.
- Posted 346 yards and three touchdowns on 22 catches through his first six starts in 2021 before missing seven games due to injury.
- Nabbed 27 catches for 379 yards and three touchdowns during his sophomore season in 2020, appearing in 10 games with eight starts.
- Started all 12 games as a true freshman in 2019, grabbing 12 catches for 172 yards and one touchdown.

### **PERSONAL:**

- Attended Brandon, Miss., High School, where he totaled 2,492 receiving yards and 23 touchdowns. Tallied 1,451 yards and 14 touchdowns as a senior on the way to a 13-2 campaign and 6A South State title game.
- Majored in Exercise Science at Mississippi.

				MIN	GO'S NFI	_ TOTAL	.S				
				RECEIVI	NG				RUSHING		
Year Team	GP-GS	No	Yds	Avg	Long	TD	No	Yds	Avq	Long	TD
2023 Carolina	15-14	43	418	9. <b>7</b>	40	0	0	0	0.0	0	0
2024 Carolina	9-5	12	121	10.1	35	0	2	5	2.5	3	0
Totals	24-19	55	539	9.8	40	0	2	5	2.5	3	0



PRO: The Dallas Cowboys added cornerback Amani Oruwariye to fill out their practice squad with a veteran defender who can help at multiple positions in the secondary. Oruwariye was originally a fifth round (146th overall) draft pick by Detroit in the 2019 NFL Draft and played in 53 games with 36 starts across four seasons with the Lions, accumulating 171 tackles, nine interceptions, 24 pass breakups and four tackles for loss. He spent 2023 on the practice squad of the N.Y. Giants and Jacksonville, but did not appear in any games.

TRANSACTION SUMMARY:

/27/24: /9/24: Released by Jacksonville and signed to Dallas' practice squad (8/29).

Signed a Fútures contract with Jacksonville.

10/10/23: 8/29/23: 3/23/23: Released by New York and signed with Jacksonville's practice squad (10/16). Released and signed to the N.Y. Giants practice squad (8/30).

Signed a one-year deal with the N.Y. Giants.

/27/19:

Drafted in the fifth round (146th overall) by Detroit. 2023 (N.Y. Giants/Jacksonville):

- Signed with the N.Y. Giants as an unrestricted free agent but was released after training camp and signed to the Giants practice squad.
- Released by the Giants midway through the year and signed to Jacksonville's practice squad. Did not see any game action for either the N.Y. Giants or Jacksonville.

### 2022 (Detroit):

Appeared in 14 games with five starts, tallying 43 tackles, three breakups a tackle for loss and a fumble recovery. Started the season opener against Philadelphia (9/11), making four tackles and a pass breakup.

Made nine tackles and a tackle for loss at Minnesota (9/25), then had five tackles in back-to-back weeks against Seattle (10/2) and at Dallas (10/23), adding a fumble recovery against the Cowboys.

2021 (Detroit):

Started all 14 games played and produced a career-high six interceptions - the third-most in the NFL - and finished as one-of-three players to log at least 50 tackles, 10 pass defenses and six interceptions on the season.

Totaled 57 tackles, two tackles for loss, six picks, 11 pass breakups and a fumble recovery.

Recorded his first interception of the year against Baltimore (9/26), then added another the next week at Chicago (10/3). Made a season-best nine tackles with a tackle for loss at Minnesota (10/10).

Picked off a pass against Cincinnati (10/17).

Finished the year with interceptions in three of his last five games - at Cleveland (11/21), against Chicago (11/25) and against Arizona (12/19) - before a thumb injury landed him on Reserve/Injured and ended his season prematurely.

2020 (Detroit):

- Started 15-of-16 games played and posted 53 tackles, seven pass breakups and one interception.

  Added pass breakups in three-consecutive games, logging two at Arizona (9/27), one against New Orleans (10/4) and two at Jacksonville (10/18).
- Made his lone interception of the season at Carolina (11/22) to go along with a season-high five tackles.

  2019 (Detroit):

Finished his rookie year starting two-of-nine games played with 18 tackles, two interceptions, and three pass defenses as part of a defense that had the third-most passes defensed (42) by cornerbacks in the NFL.

Made his NFL debut against Kansas City (9/29) but did not record any stats

- Registered his first career interception at Washington (11/24) to go along with his first two pass breakups. Started his first career game against Chicago (11/28) and added six tackles and a takedown on special teams.

Finished the year with four tackles and an interception against Green Bay (12/29). **COLLEGE:** 

- Played 48 games with 13 starts at Penn State, totaling 106 tackles, two tackles for loss, 30 pass breakups and eight interceptions in his caréer.
- Started all 13 games as a senior in 2018 and earned first-team All-Big Ten honors, finishing with 51 tackles, two tackles for loss a forced fumble, 15 pass breakups and three interceptions.

Played in 11 games in 2017 and added 28 tackles, 12 breakups and a career-best four interceptions.

Saw time in 11 games in 2016 and tallied 22 tackles with two passes defensed and a pick-six interception.

Played in all 13 games as a freshman in 2015, adding five tackles and a pass breakup.

### PERSONAL:

- A three-year letterman at Gaither High School in Tampa, Fla., recorded 47 tackles, two tackles for loss, four interceptions and nine pass breakups as a senior to earn first-team all-district honors. Also blocked four kicks as a senior.
- As a junior, totaled 43 tackles, three interceptions and three blocked kicks to help Gaither win the 2012 Class 7-A District Championship.

Earned his degree in telecommunications from Penn State.

ORUWARIYE'S NFL TOTALS																		
	DEFENSE							INTERCEPTIONS					FUMBLES REC					
Year Team GP-GS	ST	AT	тт	Sks- Yds	Tkl/ Ls	QB Prs	PBU	FF	No	Yds	Ava	Lg	TD	No	Yds	Ava	Lg	TD
2019 Detroit9-2	17	1-	18	0.0(0)	0(0)	0	3	0	2	0	0.0	0	0	0	0	0.0	0	0
2020 Detroit 16-15	45	8 –	53	0.0(0)	1(-6)	0	7	0	1	0	0.0	0	0	0	0	0.0	0	0
2021 Detroit 14-14	44	13 –	57	0.0(0)	2(-4)	0	11	0	6	73	12.2	50	0	1	0	0.0	0	0
2022 Detroit14-5	35	8 –	43	0.0(0)	1(-1)	0	3	0	0	0	0.0	0	0	1	0	0.0	0	0
2023 N.Y. Giants	PRAĊŤICE SQÚAD								PRACTICE SQUAD					PRACTICE SQUAD				
Jacksonville	PRACTICE SQUAD								PRACTICE SQUAD					PRACTICE SQUAD				
Totals53-36	141	30 –	171	0.0(0)	4(-11)	0	24	0	9	73	8.1	50	0	2	0	0.0	0	0

ADDITIONAL STATISTICS



PRO: The Dallas Cowboys signed Troy Pride to their practice squad in the latter half of the 2024 season, looking to add depth to an injury-ridden secondary. Pride was originally drafted in the fourth round (113th overall) by Carolina in the 2020 NFL Draft. He made an immediate impact, appearing in 14 games with eight starts and totaled 41 tackles and two passes defensed in his rookie season. Pride has eight starts and 15 games played in his career and comes to Dallas looking for any opportunity to contribut

TRANSACTION SUMMARY:

10/24/24: Released by Houston and signed to Dallas' practice squad (12/4).

Released and signed to Houston's practice squad (9/11).

Signed a Futures contract with Houston.

8/27/24: 1/22/24: 12/20/23: Released by Las Vegas and signed to Houston's practice squad (12/27). 8/29/23: Released by New Orleans and signed to Las Vegas' practice squad (9/13).

Signed a Futures contract with New Orleans.

1/11/23: 5/16/22: 8/17/21: Waived by Carolina.

Placed on Reserve/Injured with a knee injury.

Drafted in the fourth round (113th overall) by Carolina.

2024 (Houston/Dallas): 4/25/20:

 Went to training camp with Houston before being released at the cutdown date and signed to the practice squad until his release in O ctober. Signed with Dallas' practice squad in December

2023 (Las Vegas/Houston): Signed a Futures contract with New Orleans and attended training camp with the Saints before being released at the roster cutdown date and signed to Las Vegas' practice squad.

Saw action against Green Bay.

Released by Las Vegas and signed to Houston's practice squad.

2022 (Carolina):

• Missed the 2022 season due to prolonged recovery from torn ACL in 2021 and waived by Carolina.

2021 (Carolina):

· Missed the 2021 season after suffering a torn ACL in a preseason game

#### 2020 (Carolina):

Saw action in 14 games with eight starts, tallying 41 tackles and two passes defensed. Made his NFL debut and first NFL start against Las Vegas (9/13), recording seven tackles.

#### COLLEGE:

• Played in 45 games with four starts through four seasons at Notre Dame, amassing 121 tackles, four interceptions, one forced fumble and two fumble recoveries.

In 2019 appeared in all 13 games, posting 40 tackles and one interception.

Saw action in 12 games as a junior in 2018, tallying 47 tackles, two interceptions, one forced fumble and one fumble recovery.

In 2017 played in 12 games and started four, recording 22 tackles and one interception.

Appeared in nine games for the Irish as a true freshman in 2016, totaling 12 tackles and one fumble recovery.

#### **PERSONAL:**

• Attended Greer, S.C. Senior High School, where he helped claim four consecutive Region II-AAA titles and was the No.4-ranked player in South Carolina by 247Sports.

Tallied 41 receptions for 848 yards and 13 touchdowns with another 183 rushing yards and three rushing touchdowns on offense and three interceptions on defense as a senior in 2015 on his way to an American Family Insurance All-USA South Carolina Football firstteam selection.

· Named the 2015 Region II-AAA Player of the Year.

Competed in the 60-meter, 100-meter and 200-meter dashes for Notre Dame track, earning two consecutive All-ACC second-team selections (2016-17).

Majored in Film, Telévision and Theatre at Notre Dame.

PRIDE'S NFL TOTALS																			
	DEFENSE Sks- Tkl/ QB							INT	ERCEP	TIONS	;		FU	MBLES	REC				
Year Team	GP-GS	ST	ΑT	TT	Yds	Ls		PBU	FF	No	Yds	Avg	Lg	TD	No	Yds	Avg	Lg	TD
2020 Carolina	14-8	11	15-	26	0.0(0)	1(0)	0	0	0	0	0	0.0	Ŏ	0	0	0	0.0	0	0
2021 Carolina	0-0				RESERVÉ/IN	NJUŘÉD	)				RES	ERVE/IN	<b>JUREI</b>	)		RE	SERVE/	<b>INJURE</b>	Đ.
2022					OUT OF FO	OTBALL					OUT (	OF FOO	TBALL			OL	JT OF FO	OTBA	_L
2023 Las Vegas	1-0	0	0 -	0	0.0(0)	0(0)	0	0	0	0	0	0.0	0	0	0	0	0.0	0	0
2024 Houston	0-0	) PRACTICÉ SQUÀD PRACTICE SQUAD PRACTICE SQUAD																	
Totals	15-8	11	15-	26	0.0(0)	1(0)	0	0	0	0	0	0.0	0	0	0	0	0.0	0	0



**PRO:** Midway through training camp in 2024, the Dallas Cowboys signed seasoned NFL veteran Nick Vigil to a one-year deal. Vigil, a former 2016 third round pick by Cincinnati, hails to Dallas from Minnesota. He boasts 253 career tackles, 5.0 sacks, three interceptions, 17 pass breakups, 10 pressures, two forced fumbles and five fumble recoveries across 97 games, clocking 53 starts. Last season with Minnesota, Vigil spent time on both the Vikings practice squad and active roster where he appeared in eight games. Vigil provides seasoned experience to a young linebacker room.

TRANSACTION SUMMARY:

8/7/24: Signed with Dallas.
12/29/23: Signed to Minnesota's practice squad (12/29).
8/31/23: Signed to Minnesota's practice squad and wait Signed a one-year deal with the N.Y. Jets and Signed to Minnesota's practice squad and waived (12/23) Signed a one-year deal with the N.Y. Jets and released (8/28).

Placed on Reserve/Injured with a hamstring injury.

10/8/22: 3/22/22: Signed a one-year contract with Arizona. 4/6/21: Signed a one-year contract with Minnesota. 3/24/20: Signed a one-year contract with the LA Chargo.
12/22/17: Placed on Reserve/Injured with a back injury.
5/10/16: Drafted in the third round (87th overall) by Cincinnati.
2023 (N.Y. Jets/Minnesota):

Signed with the N.Y. Jets midway through training camp, but was released at the roster cutdown date (8/28). Signed with Minnesota's practice squad and played in eight games, contributing two special teams tackles.

Made his season debut at Green Bay (10/29) after being elevated from the practice squad and recorded his first stat of the year with an assisted tackle on special teams.

#### 2022 (Arizona):

· Appeared in four games with two starts, posting 13 tackles, one pass breakup and one tackle for loss before going on Reserved/Injured with a hamstring injury.

#### 2021 (Minnesota):

- · Appeared in 16 games with 12 starts to accumulate 83 tackles, a sack, three quarterback pressures and one pick-six.
- Intercepted Kyler Murray for his first career touchdown at Arizona (9/19).
- Played every defensive snap and recorded 15 tackles, the second-most of his career, at Detroit (12/5).
   2020 (LA Chargers):

- Appeared in 15 games, including two starts, to record 42 tackles, 2.0 sacks, one pass breakup, one forced fumble and two fumble
- Had a career-high 2.0 sacks at Las Vegas (12/17) and again against Denver (12/27)
- Notched a season-best nine tackles in a pair of games against New England (12/6) and at Las Vegas (12/17).
- Recorded a fumble recovery at Miami (11/15) and returned it for 44 yards, his second fumble recovery of the season and fourth over the past two seasons.

#### 2019 (Cincinnati):

- · Started all 16 games, finishing with 111 tackles, a half-sack, three tackles for loss, one interception, five pass breakups, one forced fumble and two fumble recoveries.
- Kicked off a three-game stretch with 10-plus tackles, totaling 11 stops at Pittsburgh (9/30), and finished with 13 tackles each against Arizona (10/6) and at Baltimore (10/13).
- Returned an interception for 34 yards a posted four tackles and two passes defended at Cleveland (12/8).

#### 2018 (Cincinnati):

- Played in 11 games with 10 starts at linebacker where he finished third on the team with 84 tackles while also logging three pass breakups and a fumble recovery.
- Recorded three games with 11-or-more tackles, at Indianapolis (11; 9/9), at Carolina (12; 9/23) and at Pittsburgh (17; 12/30).
- His 17 tackles at Pittsburgh were the most by a Bengal since Vontaze Burfict's 18 in 2013.

#### 2017 (Cincinnati)):

- Started 11 games and recorded 77 tackles, a sack, five passes breakups and one interception.
- Notched first career interception against Baltimore (9/10).
- Had a season-high 11 tackles at Cleveland, including a sack (10/1).
- Placed on Reserve/Injured (12/22) due to a back injury.

#### 2016 (Cincinnati):

- Appeared in 16 games as a rookie where he logged 14 tackles on defense and seven on special teams.
- Finished third on the team in special teams snaps with 306
- Tallied his first two tackles on defense against Buffalo (11/20).
- Clocked a season-high 37 defensive snaps and six tackles against Baltimore (1/1/17). **COLLEGE:**

- Started 30 of his 40 career games at Utah State where he totaled 324 tackles and 15.5 sacks.
- Used as a situational running back in his final two seasons where he accumulated 169 yards on 47 carries (3.6) and four touchdowns.
- Helped the Aggies to the Mountain West Conference title in 2013 while also taking victories in the Poinsettia Bowl (2013) and New Mexico Bowl (2014).
- Earned First-Team All-MWC honors his sophomore and junior seasons

#### PERSONAL:

Earned three letters in football at Fremont High School in Plain City, Utah, and was a standout at running back and strong safety during his varsity tenure.

VIGIL'S NFL TOTALS																		
	DEFENSE Sks- Tkl/ QB								IN	TERCEF	PTIONS	3		FU	MBLES	REC		
Year Team GP-GS	ST	ΑT	TT	Yds	Ls	Prs	PBU	FF	No	Yds	Avg	Lg	TD	No	Yds	Avg	Lg	TD
2016 Cincinnati16-0	11	3 –	14	0.0(0)	0(0)	0	1	0	0	0	0.0	0	0	0	0	0.0	0	0
2017 Cincinnati11-11	43	34 –	77	1.0(-7)	3(-12)	2	5	0	1	0	0.0	0	0	0	0	0.0	0	0
2018 Cincinnati11-10	62	22 -	84	0.0(0)	Š(-6)	1	3	0	0	0	0.0	0	0	1	0	0.0	0	0
2019 Cincinnati16-16	60	51 –	111	1.0(0)	2(-6)	4	5	1	1	34	34.0	34	0	2	13	13.0	13	0
2020 LA Chargers15-2	26	16 –	42	2.0(-3)	2(-7)	0	1	1	0	0	0.0	0	0	2	0	0.0	0	0
2021 Minnesota16-12	44	39 –	83	1.0(-12)	3(-7)	3	1	0	1	38	38.0	38t	1	0	0	0.0	0	0
2022 Arizona4-2	7	6 –	13	0.0(0)	1(-6)	0	1	0	0	0	0.0	0	0	0	0	0.0	0	0
2023 Minnesota8-0	0	0 -	0	0.0(0)	0(0)	0	0	0	0	0	0.0	0	0	0	0	0.0	0	0
2021 Minnesota16-12 2022 Arizona4-2		39 – 6 –		1.0(-12) 0.0(0)	3(-7) 1(-6)	3 0 0	1 1 0	0 0 0	1 0 0	38 0 0	38.0	38t 0 0	1 0 0	0 0 0	0 0 0	0.0	0 0	0 0 0

2 | 3

72

24.0

38t

5

13

2.6

13



PRO: The Dallas Cowboys signed Luiji Vilain to the practice squad with hopes of adding depth to their defensive front. Vilain, a former undrafted free agent signed with Minnesota after the 2022 NFL draft where he made the 53 man roster out of training camp and saw action in three games, recording two tackles and four special teams tackles. He spent the first few weeks of the 2023 season on Minnesota's practice squad before signing to Carolina's 53-man roster. Vilain appeared in one game for the Panthers before being placed on Reserve/Injured for the remainder of the 2023 season. He spent time this season with Carolina and Cleveland and hails to Dallas hungry for an opportunity.

TRANSACTION SUMMARY:

9/25/24: Released by Cleveland and signed to Dallas' practice squad (10/9). 8/27/24: Released by Carolina and signed to Cleveland's practice squad (9/11).

11/7/23: Placed on Reserve/Injured with a knee injury.

8/29/23: Released by Minnesota and signed to their practice squad (8/30), then signed to Carolina's active roster (10/24).

Signed with Minnesota as an undrafted free agent.

2024 (Carolina/Cleveland/Dallas): 5/1/22:

Went to camp with Carolina, was released at the end and signed with Cleveland's practice squad. Released by Cleveland and signed to the Cowboys practice squad.

#### 2023 (Minnesota/Carolina):

- Appeared in one game for Minnesota before being poached off the practice squad and signed to Carolina's active roster.
- Elevated to the Viking's active roster from the practice squad against San Francisco (10/23), where he saw action on special teams.
- Signed to Carolina's active roster and saw action a week later against Indianapolis (11/5).
- Placed on Reserve/Injured (11/7) for the remainder of the season with a knee injury.

#### 2022 (Minnesota):

- Signed with Minnesota as an undrafted free agent following the 2022 NFL Draft and appeared in three games for the Vikings.
  Made his NFL debut at Miami (10/16) where he notched one special teams tackle.
- Played in his second game against Indianapolis (12/17), primarily on special teams, where he tallied one tackle.
- Saw action in the regular season finale at Chicago (1/8/23) where he recorded two defensive tackles and two special teams tackles.

#### COLLEGE:

- · Appeared in 12 games throughout four seasons at Michigan before transferring to Wake Forest in 2021.
- Finished his graduate season at Wake Forest with a team-high 9.0 sacks while also adding 22 tackles, 10 tackles for loss, two forced fumbles, one fumble recovery, two quarterback pressures and a pass breakup.
- Recorded 45 tackles, 8.0 sacks and recovered a fumble in the end-zone for a touchdown in his final season at Michigan in 2020.
- Registered 60 tackles, 15.5 tackles for loss, 4.5 sacks, three forced fumbles and one fumble recovery as a junior.
- · Did not see action as a freshman or sophomore at Michigan.

#### PERSONAL:

- Attended Episcopal High School in Virginia where he led the team to an 8-1 record in 2016.
- Registered 45 tackles and 8.0 sacks in his senior season and selected to the 2017 Under Armour All-American Game.
- Made 60 tackles including 15.5 tackles for loss, 45 sacks and three forced fumbles as a junior.
- Moved to the United States from Toronto, Ontario, Canada prior to his junior season.
- Earned a bachelor's degree in General Studies from Michigan.

VILAIN'S NFL TOTALS																			
DEFENSE Sks- Tkl/ QB								INT	ERCEP	TIONS	3		FU	MBLES	REC				
Year Team	GP-GS	ST	AT	TT	Yds	Ls	Prs	PBU	FF	No	Yds	Avg	Lg	TD	No	Yds	Avg	Lg	TD
2022 Minnesota	3-0	1	1 –	2	0.0(0)	0(0)	0	0	0	0	0	0.0	0	0	0	0	0.0	0	0
2023 Minnesota	1-0	0	0 -	0	0.0(0)	0(0)	0	0	0	0	0	0.0	0	0	0	0	0.0	0	0
Carolina	1-0	0	0 -	0	0.0(0)	0(0)	0	0	0	0	0	0.0	0	0	0	0	0.0	0	0
Totale	5.0	- 1	-1	2	0.0(0)	0(0)	Λ	Λ	Λ	Λ	Λ.	0.0	Λ	Λ	Λ	Λ.	0.0	Λ.	

#### ADDITIONAL STATISTICS

**Special Teams Tackles** – 2022 (2-0-2). **Totals: 2-0-2**.



PRO: In an effort to bolster the interior of their defensive line, the Dallas Cowboys signed Carlos Watkins off Washington's practice squad in Week 3 of the 2024 season, reuniting with the veteran defensive tackle who played two seasons with the Cowboys previously. Watkins originally arrived in Dallas in 2021 after playing the first four seasons of his career with Houston following his selection by the Texans in the fourth round (142nd overall) in 2017. Watkins stepped into the defensive line rotation and started 18 of the 27 games he played over two years in Dallas, setting career-bests in tackles (32) and tackles for loss (four) while intercepting his first career pass for a 29-yard touchdown return in 2021. For his career, Watkins has played in 72 games with 37 career starts, and he has logged 143 tackles, 6.0 sacks, 16 tackles for losses, 12 hurries, seven breakups, three fumble recoveries and an interception in that span

TRANSACTION SUMMARY:

9/18/24: Signed to Dallas' active roster.

8/14/24: Signed with the LA Rams, released (8/25) and signed to Washington's practice squad (8/28).

4/4/23: Signed a one-year contract with Arizona.

10/22/22: Signed to Dallas' active roster.

3/24/22: Signed a one-year extension with Dallas, released (8/30) and signed to Dallas' practice squad (8/31).

3/22/21 Signed with Dallas as an unrestricted free agent through 2021.

4/29/17: Drafted in the fourth round (142nd overall) by Houston

#### 2024 (LA Rams/Washington):

- Went to camp with the LA Rams, was released at the end and signed with Washington's practice squad, where he was elevated for one game before signing with the Cowboys active roster.
- Elevated for the Commanders game against the N.Y. Giants (9/15), but did not record any stats.

#### 2023 (Arizona):

- Made one start and played in two games for the Cardinals before going on Reserve/Injured with a biceps injury, tallying seven tackles, a tackle for loss, a sack and a pass deflection.
- Played in the season opener at Washington (9/10) and recorded five tackles, a sack and a tackle for loss.
- Started against the N.Y. Giants (9/17), making two tackles and registering a pass deflection before a biceps injury ended his season prematurely. 2022:
- Returned to Dallas and started four-of-12 games for the Cowboys, tallying 30 tackles, two tackles for loss, four pressures and a forced fumble.
- Began the season on the practice squad, seeing his first action as an elevation at the LA Rams (10/9) and adding a pressure.
- Signed to the active roster prior to the game against Detroit (10/23), registering three tackles.
- Had a season-best five takedowns in the game against Houston (12/11), then logged his first start of the season the following week at Jacksonville (12/18), tallying three tackles and a pressure.
- Started both postseason contests, tallying two tackles, a pressure and a pass breakup across both games.

#### 2021:

- Started a career-high 14 games, seeing action in 15, and a set a personal-best with 32 tackles and four tackles for loss while adding a sack, two hurries, one breakup and an interception he returned 29 yards for a touchdown.
- Started his Cowboys debut at Tampa Bay (9/9) and had a tackle.

  Missed games against Philadelphia (9/27) and Carolina (10/3) with a knee injury but returned against the N.Y. Giants (10/10) to the tune of three tackles and a hurry.
- Logged his 25th career start, playing in his 50th career game, logging three tackles with one for a loss at Kansas City (11/21).
- Selected as the defensive captain on Thanksgiving Day against Las Vegas (11/25), then had two tackles and intercepted his first career pass that he returned 29 yards for his first career touchdown at New Orleans (12/2).
- With two tackles against Washington (12/26), topped 100 for his career.
- Logged a pressure in his first career postseason start in the Wild Card game against San Francisco (1/16/22).

#### 2020 (Houston):

- Played in all 16 games for the first time in his career starting 11 and finished with 27 tackles, 2.0 sacks, two tackles for losses, two hurries, three breakups and a fumble recovery.
- Posted a sack at Pittsburgh (9/27) and had a season-high four stops at Chicago (12/13).
- Added his second sack of the season with a season-high tying four tackles against Tennessee (1/3/21).

#### Carlos Watkins, cont.

#### 2019 (Houston):

- Played in 10 games with one start and notched 23 tackles, one sack, two hurries, a breakup and a fumble recovery.
- Had two stops and a breakup in the opener at New Orleans (9/9), then recovered his first career fumble in the game against Carolina (9/29).
- Notched his sack at Jacksonville (11/3), then had a career-best six tackles in the finale against Tennessee (12/29) in which he started.
- Made his postseason debut in the Wild Card Game against Buffalo (1/4/20) but did not have any stats.

#### 2018 (Houston):

- Played in just four games inactive for 12 and logged three tackles, one sack and a hurry.
- All of his stats came in the season finale against Jacksonville (12/30)

#### 2017 (Houston):

- Played in 12 games with six starts as a rookie to finish with 21 tackles, three for losses, and a breakup. Made his NFL debut and logged his first career tackle against Tennessee (10/1).
- Earned his first career start and finished against Indianapolis (11/5) with three stops and his first tackle for a loss.

#### COLLEGE:

- In five seasons at Clemson (2012-16), tallied 191 tackles, 26 for losses, and 14.0 sacks in 53 games with 30 starts.
- As a senior in 2016, notched 82 tackles, 13.5 for loss, 10.5 sacks tops by a school tackle while starting all 15 games.
- Registered 69 tackles, eight for losses, and 3.5 sacks, starting 14-of-15 games played as a junior in 2015.
- In 2014 as a redshirt sophomore, had 13 tackles, two for losses, and four pressures in 11 games.
- Posted 11 tackles, 1.5 for loss, and a pressure in three games, missing the remainder of the season following a car accident as a sophomore in 2013 and received a redshirt.
- As a freshman in 2012, notched 16 tackles, one for a loss, and three pressures in nine games.

  PERSONAL:

- Ranked as the seventh defensive lineman in the nation out of Chase High School in Forest City, N.C., logging 15.0 sacks, five forced fumbles and an interception as a senior.
- Averaged over 21 points and 10 rebounds-per-game for Chase's basketball team.
- Earned his degree in sociology at Clemson.

#### **COMMUNITY:**

- WrestleMania 38 School Pep Rally.Annual Team Holiday Hospital Visits.

WATKINS' NFL TOTALS																		
		DEFENSE Sks- Tkl/ QB							IN	TERCEP	TIONS	1		FU	MBLES	REC		
Year Team         GP-GS           2017 Houston         12-6           2018 Houston         4-0           2019 Houston         10-1           2020 Houston         16-11           2021 Dallas         15-14           2022 Dallas         12-4	9 2 10 17 18 13	<b>AT</b> 12 - 1 - 13 - 10 - 14 - 17 -	TT 21 3 23 27 32 30	Yds 0.0(0) 1.0(-2) 1.0(-3) 2.0(-10) 1.0(-8) 0.0(0)	Ls 3(-9) 1(-2) 1(-3) 4(-13) 4(-10) 2(-3)	Prs 0 1 2 2 2 4	PBU 1 0 1 3 1 0	<b>FF</b> 0 0 0 0 0 1	No 0 0 0 0 1	Yds 0 0 0 0 0 29 0	Avg 0.0 0.0 0.0 0.0 29.0 0.0	<b>Lg</b> 0 0 0 0 29t 0	TD 0 0 0 0 1	No 0 0 1 1 1 0	Yds 0 0 0 0 0	Avg 0.0 0.0 0.0 0.0 0.0 0.0	<b>Lg</b> 0 0 0 0 0	TD 0 0 0 0 0
2023 Arizona2-1 Totals71-37	73	3 – <b>70 –</b>	7 143	1.0(-6) <b>6.0(-29)</b>	1(-6) <b>16(-46)</b>	1 12	1 7	0 1	0 1	0 <b>29</b>	0.0 <b>29.0</b>	0 <b>29t</b>	0 1	<b>3</b>	<b>0 0</b>	0.0 <b>0.0</b>	0 <b>0</b>	0 <b>0</b>
Playoffs         2018 Houston	0 0 0 2	0 - 0 - 0 - 0 -	0 0 0 2	0.0(0) 0.0(0) 0.0(0) 0.0(0)	0(0) 0(0) 0(0) 0(0)	0 0 0 1	0 0 1 1	0 0 0	0 0 0 0	0 0 0 0	0.0 0.0 0.0 0.0	0 0 0 0	0 0 0 0	0 0 0 0	0 0 0 0	0.0 0.0 0.0 0.0	0 0 0 0	0 0 0 0
Totals4-3	2	U —	2	0.0(0)	0(0)	1	2	0	0	0	0.0	0	0	0	U	0.0	0	U



PRO: The Dallas Cowboys signed Seth Williams to the practice squad during Week Six of the 2024 season. Williams was originally drafted in the sixth round (219th overall) by Denver in the 2021 NFL Draft. He saw his first NFL action at the tail end of his rookie season, appearing in the final two games for the Broncos and starting in the penultimate game. Williams comes to Dallas searching for any opportunity to contribute.

TRANSACTION SUMMARY:

Signed to Dallas' practice squad as a free agent. 10/9/24:

1/9/24: Signed a Futures contract with Jacksonville and released (8/25).

1/23/23: Signed a Futures contract with Jacksonville, released (8/29) and signed to the practice squad (8/30).

8/30/22: Released by Denver and signed with Jacksonville's practice squad (9/2).

8/31/21: Released by Denver and signed to the practice squad (9/1).

Drafted in the sixth round (219th overall) by Denver. 5/13/21:

#### 2024 (Jacksonville/Dallas):

- Signed a Futures contract with Jacksonville and released at the end of training camp (8/25).
- Signed to Dallas' practice squad as a free agent.

#### 2023 (Jacksonville):

Signed a Futures contract with Jacksonville and later released (8/29) and signed to the Jaguars practice squad (8/30).
 2022 (Denver/Jacksonville):

- Remained with Denver through the offseason and training camp before being released on the roster cut down date (8/30).
- Signed to Jacksonville's practice squad (9/2) where he remained for the season.

#### 2021 (Denver):

- · Played in two games, starting one as a rookie and contributed one catch for 34 yards
- Made his NFL debut and first NFL start at the LA Chargers (1/2/22) grabbing one reception for 34 yards.
- Saw action in the regular season finale against Kansas City (1/8/22), seeing limited snaps on offense and special teams. **COLLEGE:**

- Played three seasons at Auburn, where he appeared in 36 games and tallied 132 receptions for 2,124 yards and 17 touchdowns.
- Holds top-five slots in receiving yardage and touchdown receptions through Tiger program history.
- Recorded 47 catches for 760 yards and four touchdowns through 11 games in his junior season at Auburn, on his way to a second-team All-SEC nod.
- In 2019 as a sophomore, saw action in 12 games and seven starts, including a 121-yard performance against Georgia. Totaled 59 recpetions for 830 yards and eight touchdowns through the season.
- Appeared in 13 games with nine starts as a true freshman in 2018, totaling 534 yards on 26 catches for five touchdowns on the way to SEC all-freshman honors.

#### **PERSONAL:**

- Attended Bryant High School in Tuscaloosa, Ala., where he contributed as a receiver and safety to an Alabama Class 6A state playoff berth.
- Rated a four-star prospect by ESPN and 247Sports, the No. 10 athlete nationally and the No. 5 player in Alabama.
- Earned all-state honors in basketball and state medals in the long jump and high jump.
- Studied liberal arts at Auburn.

	WILLIAMS' NFL TOTALS											
	RECEIVING RUSHING											
Year Team	GP-GS	No	Yds	Avg	Long	TD	No	Yds	Avg	Long	TD	
2021 Denver	2-1	1	34	34.0	34	0	0	0	0.0	Õ	0	
2022 Denver	0-0		F	PRACTICE SQ	UAD			PRAC	TICE SQUAD			
2023 Jacksonville	0-0		F	PRACTICE SQ	UAD			PRAC	TICE SQUAD			
Totals	2-1	1	34	34.0	34	0	0	0	0.0	0	0	





ONE COWBOYS WAY 🖈 FRISCO, TEXAS 75034 🖈 P:972.497.4959 🖈 WWW.DALLASCOWBOYS.COM

## 2024 PLAYER BIO UPDATES

### 5 Bryan Anger, P

Games/Starts: 2024-14/0 Career-207/0

			P	unting					
No	Yd	s Avg	TB	In20	Lg	Blk	Ret	RetYds	Net
Last Game2	110	3 56.5	0	1	57	0	0	0	56.5
<b>2024</b> 49	2,360	3 48.2	3	19	62	0	24	272	41.4
<b>Career</b> 877	41,152	2 46.9	64	319	83	5	403	3,384	41.4
			_						
				ial Tea					
	Solo	Asst -	To	t I	FF	FR	BP	BFG	BXP
Last Game									
2024		-		1					
Career		-	18	5					

at Cleveland (9/8) Had six punts for a gross average of 49.0 and net average of 37.0.

vs. New Orleans (9/15) Played in his 195th career game where he punted once for 53 yards.

vs. Baltimore (9/22) Had four punts for 209 yards with a gross average of 52.3 yards and net average of 45.0 yards

at N.Y. Giants (9/26) Punted three times for 165 yards with a gross average of 55.0 yards and net average of 41.0 yards at Pittsburgh (10/6) Recorded one punt for 45 yards.

vs. Detroit (10/13) Notched two punts for 93 yards for a net average of 43.5 vards.

at San Francisco (10/27) Tallied four punts for 194 yards with a gross average of 48.5 yards and a net average for 43.0 yards in his 200th career game.

at Atlanta (11/3) Punted three times for 139 yards for a net average

vs. Philadelphia (11/10) Recorded six punts for 304 yards, accumulating a net average of 43.5 yards and made one special teams tackle. vs. Houston (11/18) Tallied two punts for 82 yards and a net average of 41.0 yards

at Washington (11/24) Punted six times for 238 yards with a net average of 36.5 yards and three punts inside the 20-yard line.

vs. N.Y. Giants (11/28) Notched five punts for 236 yards with two touchbacks and two punts inside the 20-yard line.
vs. Cincinnati (12/9) Recorded four punts for 198 yards with a net

average of 43.3 yards.

at Carolina (12/15) Tallied two punts for 113 yards, with one downed inside the 20, for a net average of 56.5 yards.

## 17 Brandon Aubrey, K

Career-31/0 Games/Starts: 2024-14/0

		Scoring	g		Kickoffs Opp Avg.						
Last Game	PAT	<b>FG</b> 3-4	Lng 52	<b>Pts</b> 12	No	<b>TB</b>	<b>TB%</b> 57.1%	Ret 3	Ret 29.3		
2024	26-26	32-38	65	122	71	34	47.9%	35	26.5		
Career		68-76	65	279	180	133	73.9%	43	26.2		
Field Goals Last Game 2024		<b>20-29</b> 0-0 3-3	3	<b>30-39</b> 0-0 6-8	<b>40-49</b> 2-2 12-14	1	-2	<b>Total</b> 3-4 32-38	<b>Pct</b> 75.0 84.2		
Totals		12-12	1	9-23	16-18			58-76	89.5		

at Cleveland (9/8) Opened the season as perfect, nailing four field goals (57, 40, 50, 46). Improved his career record to 12-of-12 for field goals from 50 yards-or-more. His 57-yard field goal was the longest made field goal in a Cowboys season opener.

vs. New Orleans (9/15) Made four field goals (52, 38, 48, 40). His eight field goals in 2024 are tied for the most through two games in franchise history (Richie Cunningham, 1997).
vs. Baltimore (9/22) Connected on two field goals (65, 51). Made 10 field goals in 2024 - the third-most through three games in franchise history, trailing only Richie Cunningham (13, 1997) and Rafael Septien (11, 1981). His 65-yard field goal in the first quarter was the longest make field goal in franchise history and the second-longest make in made field goal in franchise history and the second-longest make in NFL history behind Justin Tucker and the eighth kicker in NFL history with multiple made field goals of at least 60 yards. Made 15 straight field goals of 50-or-more yards, the most in NFL history to open a

at N.Y. Giants (9/26) Made two-of-three field goals, including a 60-yard field goal, his second consecutive game with a field goal of 60 or more yards. Became the second player in NFL history to make multiple field goals from 60-plus yards in the same season, joining former Cowboy Brett Maher (2019). Is the fourth kicker in NFL history with three made field goals of at least 60 yards in a career. His 60-yard field goal was the longest in Cowboys vs. Giants series history. The previous long

was also at MetLife stadium in 2021 by Greg Zuerlein (57 yards). at Pittsburgh (10/6) Went two-of-three on field goals, including a 55-yarder. Has made a field goal from 50-plus yards in seven consec-

utive games, an NFL record.

vs. Detroit (10/13) Responsible for all nine of the team's points, nailing three field goals from 34, 47 and 50 yards. Aubrey has made 17 field goals in 2024, tied with Dan Bailey (2011) for the second-most made field goals through six games in team instory. Has made a field goal from 50 blur and a field goal from 50 blur and 50 from 50-plus yards in eight consecutive games, an NFL record. The previous record was five, held by Dustin Hopkins (9/18/23-10/22/23) and Justin Tucker (12/27/15-9/25/16).

at San Francisco (10/27) Nailed one 29-yard field goal and three extra

at Atlanta (11/3) Connected on two field goals from 34 and 57 yards and one extra point. The 57-yard field goal was his 19th career field goal from 50-plus yards, tying Brett Maher for the second-most 50-yard field goal makes in franchise history. Only Dan Bailey (27) has more 50-plus yard makes. Has nine made field goals from 50-or-more yards in 2024, just two shy of the NFL record set by Daniel Carlson (11) in 2022

vs. Philadelphia (11/10) Accumulated all six of the teams' points when he made two field goals from 46 and 23 yards.
vs. Houston (11/18) Made one-of-two field goals, including a 53-yard

field goal in the second quarter. It was Aubrey's 20th career field goal of 50-or-more yards, making him the first kicker in NFL history to make 10 field goals from 50-plus yards in consecutive seasons. His 20 makes from 50-plus yards surpassed Brett Maher for the second-most 50-yard field goals in franchise history. Only Dan Bailey (27) has more field goals from 50-or-more yards.

at Washington (11/24) Finished two-of-four on field goals with makes of 46 and 48 yards while also adding four PATs.

vs. N.Y. Giants (11/28) Connected on two field goals from 23 and 33 yards out while also adding three PATs.

vs. Cincinnati (12/9) Made both field goals from 35 and 47 yards out

while also connecting on two PATs in his 30th career game. at Carolina (12/15) Made three-of-four field goals with makes from 52, 45 and 41 yards out. His miss was a 70-yard attempt that missed short and wide left. Has 11 field goals from 50-plus yards in 2024, a single-season franchise record and tied for the second-most in a season in NFL history.

#### 66 T.J. Bass, G

Games/Starts: 2024-14/3 Career-31/5

at Cleveland (9/8) Served as a reserve for the offensive line and pre-dominately played special teams.

vs. New Orleans (9/15) Saw action in a reserve role on the offensive

line and played special teams.

vs. Baltimore (9/22) Played in his 20th career game and saw action on special teams

at N.Y. Giants (9/26) Saw action on special teams and served as a reserve at right guard for Zach Martin during a series.

at Pittsburgh (10/6) Stepped in at left guard when Tyler Guyton was injured in the second quarter and Tyler Smith was pushed out to tackle. Blocked for an offense that recorded a season-high 445 net yards

while adding 25 first downs and 109 yards on the ground.

vs. **Detroit** (10/13) Made his first start of the season at left guard and helped the offense log 251 net yards, including 53 yards on the

at San Francisco (10/27) Contributed on special teams. at Atlanta (11/3) Saw limited action on special teams.

vs. Philadelphia (11/10) Played on offense and special teams in a limited capacity

vs. Houston (11/18) Contributed as a reserve offensive lineman stepping in for Zach Martin when he got injured in the second half.

at Washington (11/24) Made his second start of the season at left guard in place of an injured Tyler Smith. Blocked for an offense that amassed 332 net yards with 91 yards on the ground and 19 first

 vs. N.Y. Giants (11/28) Saw action on special teams.
 vs. Cincinnati (12/9) Stepped in at right guard when Brock Hoffman moved over to center because Cooper Beebe left the game with a concussion in the second quarter. Contributed to an offense that recorded

322 total yards with a season-high 156 yards on the ground. **at Carolina (12/15)** Made his fifth career start at right guard in place of Brock Hoffman who slid over to center because Cooper Beebe was out with a concussion. Blocked for an offense that generated 410 net yards with a season-high 211 yards on the ground, three touchdowns and 24 first downs.

### 56 Cooper Beebe, C

Games/Starts: 2024-13/13 **Career-13/13** 

at Cleveland (9/8) Made his NFL debut at center and blocked for an offense that tallied 265 net yards and 102 yards on the ground. Beebe, combined with Guyton, became the second rookie offensive lineman duo that the Cowboys have started in the season opener.

vs. New Orleans (9/15) Started at center and blocked for an offense that registered 353 net yards with 68 on the ground.
vs. Baltimore (9/22) Helped the offense log 412 net yards and 26 first

downs. Allowed Prescott to pass for 379 yards and two touchdowns.

at N.Y. Giants (9/26) Assisted an offense that netted 293 yards and allowed Prescott to pass for 227 yards and two touchdowns.

- at Pittsburgh (10/6) Blocked for an offense that recorded a season-high 445 net yards while adding 25 first downs and 109 yards on the ground.
- vs. Detroit (10/13) Helped the offense log 251 net yards and 53 yards on the ground.
- at San Francisco (10/27) Blocked for an offense that generated 292
- net yards with 56 yards on the ground and three touchdowns. **at Atlanta (11/3)** Assisted an offense that netted 378 total yards with a season-high 137 yards on the ground. **vs. Philadelphia (11/10)** Blocked for an offense that recorded 146 net
- yards with 97 yards on the ground.

  vs. Houston (11/18) Helped the offense log 388 net yards with 79 yards on the ground and 24 first downs in his 10th career game.
- at Washington (11/24) Blocked for an offense that amassed 332 net yards with 91 yards on the ground and 19 first downs.

  vs. N.Y. Giants (11/28) Assisted an offense that recorded 317 yards
- with 122 yards on the ground and allowed Cooper Rush to pass for 195 yards and one touchdown without being sacked.
- vs. Cincinnati (12/9) Contributed to an offense that recorded 322 total yards with a season-high 156 yards on the ground before leaving the game at the end of the second quarter with a concussion.
- at Carolina (12/15) Inactive/Injured Concussion.

#### 14 Markquese Bell, S

Games/Starts: 2024-9/0-IR Career-31/8

Solo Last Game		<b>Sks/</b> <b>t Yds</b> ERVE/INJUF	TkI/ Loss RED - Sh	QB Prs oulder	PBU	FF-FR
<b>2024</b>			3(-9)	1	4	2-0
Sol		pecial Team		ВР	BFG	ВХР
Last Game2024	2 0 -	2	•••	5.	2. u	J/II
Career	2 0 -	2				

 Suffered a shoulder injury against Houston and placed on Reserve/Injured on Nov. 23

at Cleveland (9/8) Saw action primarily on special teams, making two special teams tackles, but also served in reserve role at safety.

vs. New Orleans (9/15) Predominately played on special teams but

saw limited action as a reserve safety.

vs. Baltimore (9/22) Played in his 25th career game on special teams and one snap at safety before being ruled out with an ankle injury early in the second half.

at N.Y. Giants (9/26) Inactive/Injured with an ankle injury.
at Pittsburgh (10/6) Contributed on special teams.
vs. Detroit (10/13) Recorded his first defensive stats of the season, making two tackles while also contributing on special teams.

at San Francisco (10/27) Played primarily on special teams and saw limited snaps on defense where he made a tackle.

at Atlanta (11/3) Contributed on special teams and saw limited action on defense as a reserve

vs. Philadelphia (11/10) Saw action on special teams while also registering a few snaps on defense where he made one tackle in his 30th career game

vs. Houston (11/18) Contributed as a defensive reserve and played on special teams.

## 26 DaRon Bland, CB

Games/Starts: 2024-4/4 **Career-38/27** Tackles TLI/ ΛD

	Solo	Asst -	Tot	Yds	Loss	Prs	PBU	FF-FR
Last Game 2024 Career	11	12 – 47 –			4(-7)	4	2 24	
Career	<b>No.</b> 14	Yds.	<b>ception</b> <b>Avg.</b> 16.3	ns <b>Lg TD</b> 63t 5		Fumble Yds.	Recovei Avg.	
Career	So	olo Ass .2 0		ecial Team Tot Fi		ВР	BFG	ВХР

• Suffered a stress fracture in his left foot at the conclusion of training camp. Underwent surgery later in the summer and placed on Reserve Injured (Designated to Return).

Returned to practice on Oct. 9 and added to the active roster on Oct. 30.
 at Atlanta (11/3), vs. Philadelphia (11/10) and vs. Houston (11/18) Inactive/Injured - Foot.

at Washington (11/24) Made his season debut and started his first game back from injury where he recorded seven tackles.

vs. N.Y. Giants (11/28) Tied for the team lead in tackles with 10 while

also adding one pass breakup.

vs. Cincinnati (12/9) Recorded six tackles and one pass breakup.

at Carolina (12/15) Played 100% of defensive snaps at corner but did

not record any statistics.

25 Andrew Bo	ooth, CB
Games/Starts: 2024-4/1	Career-27/3

Solo Last Game	Tackles	<b>Tot</b> 3 9 28	<b>Sks/ Yds</b> 0.0(0)	Tkl/ Loss	QB Prs	PBU 1	<b>FF-FR</b>
	olo Asst	Spec	cial Teams	- (-)	ВР	BFG	ВХР

0 -

Career .....1

Andrew Booth, cont.

- Released from the active roster on Nov. 5 and added to the practice squad on Nov. 7
- at Cleveland (9/8), vs. New Orleans (9/15) and vs. Baltimore (9/22) Inactive
- at N.Y. Giants (9/26) Made his third career start and Cowboys debut where he notchéd four tackles.

at Pittsburgh (10/6) Saw action on special teams. vs Detroit (10/13) Recorded two tackles in his third game as a Cowboy

- while also contributing on special teams.

  at San Francisco (10/27) and at Atlanta (11/3) Inactive.

  vs. N.Y. Giants (11/28) and vs. Cincinnati (12/9) Elevated from the practice squad the day before the game but was a healthy inactive.
- at Carolina (12/15) Elevated from the practice squad where he contributed as a reserve corner, notching three tackles while also seeing action on special teams.

#### 83 Jalen Brooks, WR

Games/Starts: 2024-11/1 Career-18/1

Receiving											
Rec.	Yds.	Avg.	Lg	TD							
Last Game1	17	17.0	17t	1							
<b>2024</b> 11	165	15.0	41	1							
Career17	229	13.5	41	1							

Special Teams									
So	lo	Asst	_	Tot	FF	FR	BP	BFG	BXP
Last Game	1	0	_	1					
2024	3	1	_	4					
Career	3	1	_	4					

- at Cleveland (9/8) Saw action primarily on special teams but served as a reserve wide receiver. Caught one pass for 18 yards in the second quarter and made two special teams tackles.
- vs. New Orleans (9/15) Served as a reserve wide receiver where he tallied one catch for 10 yards and played special teams.
  vs. Baltimore (9/22) Caught one pass for 24 yards and made one
- special teams tackle in his 10th career game.
- at N.Y. Giants (9/26) Played as a reserve wide receiver and saw action on special teams

- at Pittsburgh (10/6) Reeled in one pass for 10 yards as a reserve. vs. Detroit (10/13) Caught one pass for 15 yards and a first down. at San Francisco (10/27) Saw action as a reserve wide receiver but
- did not record any statistics while also contributing on special teams. at Atlanta (11/3) Started his first NFL game where he caught two passes for 26 yards and played on special teams in his 15th career game. vs. Philadelphia (11/10) Recorded one catch for four yards as a re-
- serve receiver while also contributing on special teams.

vs. Houston (11/18) Inactive.

- at Washington (11/24) Hauled in a 41-yard pass to set up a Brandon Aubrey field goal at the end of the first half. The 41-yard catch was a career long. Also contributed on special teams.

  vs. N.Y. Giants (11/28) Played as a reserve receiver where he caught

one pass for zero yards and also contributed on special teams.

vs. Cincinnati (12/9) Inactive.

at Carolina (12/15) Caught his first career touchdown pass, a 17-yard score from Cooper Rush in the third quarter, and also contributed on special teams where he made one tackle.

#### 31 Josh Butler, CB

Games/Starts: 2024-5/3-IR Career-5/3

Solo	Tackles Asst - Tot	Sks/ Yds	Tkl/ Loss	QB Prs	PBU	FF-FR
Last Game	RESE	RVE/INJURE	ED - Knee			
<b>2024</b> 16	4 - 20	1.0(0)			5	

• Signed to the active roster on Nov. 18.

Placed on Reserve/Injured with a knee injury on Dec. 12/9.

at Atlanta (11/3) Elevated from the practice squad where he made his NFL debut and contributed on special teams.

vs. Philadelphia (11/10) Elevated from the practice squad for the second straight week where he contributed as a reserve on defense, making his first career tackle, and saw action on special teams. vs. Houston (11/18) Made his first NFL start where he recorded a

career-high five tackles and his first pass breakup.

at Washington (11/24) Made his second consecutive start where he

registered a career-high 11 tackles, his first career sack, and a career-high three pass breakups. Tied the most pass breakups in a game by an undrafted Cowboys player since 1994. His three pass breakups were the most in a game by any Cowboy in 2024.

vs. N.Y. Giants (11/28) Started his third consecutive game where he recorded three tackles and a pass breakup before leaving the game at the end of the second quarter with a knee injury.

### 21 Caelen Carson, CB

Games/Starts: 2024-6/5-IR

Career-6/5

Solo	Tackles Asst –	Tot	Sks/ Yds	Tkl/ Loss	QB Prs	PBU	FF-FR
Last Game	RI	ESER\	/E/INJURE	D - Should	der		
<b>2024</b> 24	3 -	27				4	

Placed on Reserve/Injured with a shoulder injury on Nov. 27.

at Cleveland (9/8) Made his NFL debut and first career start at corner,

tallying four tackles and two passes defended.

vs. New Orleans (9/15) Started his second career game at corner where he posted four tackles.

vs. Baltimore (9/22) Notched a career-high seven tackles. at N.Y. Giants (9/26), at Pittsburgh (10/6), vs. Detroit (10/13) and at San Francisco (10/27) Inactive/Injured - Shoulder.

at Atlanta (11/3) Started his first game back from injury where he tied a career-high with seven tackles.

vs. Philadelphia (11/10) Made his fifth start of the season where he logged five tackles and fallied two pass breakups.

vs. Houston (11/18) Saw action on special teams. at Washington (11/24) Inactive.

## 18 Damone Clark, LB

	Gaille	53/ JI	ıaı tə	. 201	24-12	/ =	Cai	CCI-33	/ 24	
Last Game	Solo			Tot		ks/ ds	Tkl/ Loss	QB Prs	PBU	FF-FF
2024 Career		11 73	_	24 189	0.5	5(-4) 5(-4)	1(-3) 6(-19)	9	1 3	2-1
		olo	Asst		pecial 1 Tot	Teams FF	FR	ВР	BFG	ВХР
Last Game 2024 Career		.3	1 2	_	4 9					

at Cleveland (9/8) Saw action primarily as a reserve linebacker, where he made four tackles and also contributed on special teams.

vs. New Orleans (9/15) Made his first start of the season at linebacker where he notched seven tackles.

vs. Baltimore (9/22) Tallied four tackles while also seeing action on special teams

at N.Y. Giants (9/26) Played in his 30th career game where he saw

action on special teams and on defense.

at Pittsburgh (10/6) Contributed on special teams where he notched one tackle

vs. Detroit (10/13) Made his second start of the season, leading the team with nine tackles and also picked up a half sack, one tackle for loss and a pass breakup

at San Francisco (10/27) Saw action on special teams. at Atlanta (11/3) Contributed on special teams where he made a tackle in his 35th career game

vs. Philadelphia (11/10) Relieved DeMarvion Overshown at linebacker in the middle of the third quarter when he left the game with a knee injury and also contributed on special teams, making one tackle.

vs. Houston (11/18) Inactive. at Washington (11/24) Contributed on special teams, where he made one tackle.

vs. N.Y. Giants (11/28) Saw action on special teams. vs. Cincinnati (12/9) Inactive. at Carolina (12/15) Contributed on special teams.

#### 20 Dalvin Cook, RB

Games/Starts: 2024-2/0 Career-90/73

	Rushing					Rec	eiving		
Att.	Yds.	Avg.	Lg	TD	Rec.	Yds.	Avg.	Lg	TD
Last Game		PI	RAČTI	CE SQL	JAD		_	-	
<b>2024</b> 8	20	2.5	4	0	1	10	10.0	10	0
Career 1,357	6,227	4.6	81t	47	237	1,882	7.9	64t	5

at San Francisco (10/27) Elevated from the practice squad where he made his Cowboys debut, tallying six carries for 12 yards and added one reception for 10 yards.

Dalvin Cook, cont.

at Atlanta (11/3) Elevated from the practice squad for the second straight week where he recorded two carries for eight yards.

## 3 Brandin Cooks, WR

Games/Starts: 2024-7/6 Career-155/141

	Receiving					Rushing			
	Yds.	Avg.	Lg	TD	Att.	Yds.	Avg.	Lg	TD
Last Game3	34	11.3	18	0					
<b>2024</b> 16	144	9.0	21t	3	2	2	1.0	5	0
<b>Career</b> 700	9,417	13.5	98t	60	57	346	6.1	28	2

**Kickoff Returns Punt Returns** Lg TD Yds. Avg. FC Avg. TD No. No. Yds. Career .....13 15 12 12.0

Placed on Reserve/Injured with a knee condition on Oct. 5.

Designated for return on Nov. 20.

at Cleveland (9/8) Started at wide receiver where he caught four passes for 40 yards and a touchdown. Has caught a touchdown in four consecutive games dating back to Week 16 of last season at Miami (12/24/23), the longest touchdown streak of his career. vs. New Orleans (9/15) Played his 150th career game at wide receiver

where he registered two catches for 19 yards.

vs. Baltimore (9/22) Reeled in two passes for 16 yards.

at N.Y. Giants (9/26) Tallied one reception for 16 yards.

vs. N.Y. Giants (11/28) Caught three passes for 16 yards and a touchdown - his second in 2024 - during his first game since the Week Four matchup at the N.Y. Giants (9/26).

vs. Cincinnati (12/9) Caught one pass for three yards and a touchdown. at Carolina (12/15) Tallied three receptions for 34 yards and reached 700 career receptions. He is the 10th active player with at least 700 receptions.

## 16 Jalen Cropper, WR

Games/Starts: 2024-1/0 Career-1/0

Receiving Rec. Yds. Avg. Lg TI ...... PRACTICE SQUAD Last Game..... 2024.....

vs. Philadelphia (11/10) Elevated from the practice squad, making his NFL debut where he contributed as a reserve wide receiver and on special teams.

# 7 Trevon Diggs, CB

Games/Starts: 2024-11/11 Career-58/57

Solo	Tackles Asst –	Sks/ Tot Yds	Tkl/ Loss	QB Prs	PBU	FF-FR
Last Game	INA	CTIVE/INJURE	D - Knee			
<b>2024</b> 36	8 –	44		1	11	
Career182	34 - 2	16 1.0(0)	1(-1)	1	61	2-1

No.	Inte Yds.	rceptior Avg.		TD	Fu No.	ımble F Yds.	Recovei Avg.		TD
<b>2024</b> 2 <b>Career</b> 20	1 204	0.5 10.2	1 59t	0	1	17	17.0	17	0

at Cleveland (9/8) Started at cornerback in his first game back from injury where he posted five tackles, one interception and two passes defended. Tallied his 19th career interception which is the second-most by a Cowboys player through the first 48 games of his career, trailing only Everson Walls (25). Diggs currently leads the NFL with 16 interceptions since 2021, despite not playing the final 14 games of the

2023 season due to injury.

vs. New Orleans (9/15) Made his second start of the season at corner

where tallied five tackles.

vs. Baltimore (9/22) Played in his 50th career game at corner where he registered six tackles.

at N.Y. Giants (9/26) Made his 50th NFL start where he tallied three tackles and a pass breakup.
at Pittsburgh (10/6) Tallied two tackles.

vs Detroit (10/13) Registered three tackles.

at San Francisco (10/27) Notched five tackles, his first career quarterback pressure and one pass breakup.

at Atlanta (11/3) Made three tackles and tallied two pass breakups.

vs. Philadelphia (11/10) His end zone interception was his first interception since week one at Cleveland (9/8). It marked his 20th career interception, and he has an NFL-leading 17 interceptions since the start of the 2021 season. The interception was the first red zone takeaway for Dallas since Jourdan Lewis forced and recovered a fumble at Dan Francisco (10/8) in 2023. This was the third him in his career that he picked off Jalen Hurts, tied for the most interceptions against a single quarterback in his career - Carson Wentz.

vs. Houston (11/18) Tallied six tackles and one pass breakup.

at Washington (11/24) and vs. N.Y. Giants (11/28) Inactive/Injured

Groin/Knee

vs. Cincinnati (12/9) Made six tackles and added three pass breakups. at Carolina (12/15) Inactive/Injured - Knee.

#### 23 Rico Dowdle, RB

Games/Starts: 2024-13/12 **Career-49/12** 

	1	Rushing			Receiving				
Att.	Yds.	Avg.	Lg	TD	Rec.	Yds.	Avg.	Lg	TD
<b>Last Game</b> 25	149	6.0	12	0					
<b>2024</b> 177	880	5.0	27	1	33	205	6.2	22t	3
<b>Career</b> 273	1,265	4.6	27	3	50	349	7.0	32	5
	Kick	off Retu	rns						
No.	Yds.			TD					
Career 10	238	23.8	64	0					

**Special Teams** Asst -**BFG BXP** BP Solo Tot **Career** ......4

at Cleveland (9/8) In a reserve role, registered eight carries for 26

yards and caught one pass for six yards.

vs. New Orleans (9/15) Started his first career game at running back where he led the team in rushing yards with seven carries for 30 yards

while also tallying four catches for 29 yards.

vs. Baltimore (9/22) Started his second game at running back where he led the team with eight carries for 32 yards while also notching

three catches for 24 yards.

at N.Y. Giants (9/26) Made his third consecutive start at running back in his 40th career game where he led the team with 11 carries for 46 yards and also picked up one reception for 15 yards and a touchdown.

at Pittsburgh (10/6) Tallied career-highs in carries (20) and rushing yards (87) while also adding two receptions for 27 yards, including a 22-yard touchdown that gave the Cowboys the lead in the fourth quarter. Registered a then career-best 114 scrimmage yards (87 rushing, 27 receiving), his second career game with 100 scrimmage yards. Has recorded a receiving touchdown in back-to-back games. The last Cowboys running back with a touchdown catch in consecutive contests within the same season was Robert Thomas in 2000 (at NYG, 10/15 - Ari, 10/22)

vs. Detroit (10/13) Carried the ball five times for 25 yards while also

adding five receptions for 30 yards.

at San Francisco (10/27) Inactive due to illness.

at Atlanta (11/3) Led the Cowboys with 12 carries for 75 yards, averaging a season-high 6.3 yards-per-attempt - second-best in his career (6.6 vs. NYG (11/12/23). Recorded his third touchdown reception in 2024, becoming the fourth running back in franchise history - first since Frankit Smith in 1996, with three touchdown catches in the first since Emmitt Smith in 1996 - with three touchdown catches in the first eight games of a season. Finished the game with a career-high 32 receiving yards and tied a career-best with five receptions.

vs. Philadelphia (11/10) Recorded 12 carries for 53 yards as the

Cowboys leading rusher while also picking up three receptions for

three vards.

vs. Houston (11/18) Tallied 10 carries for 28 yards and added two

receptions for six yards. **at Washington (11/24)** Led all Cowboys rushers with 19 attempts for

86 yards while adding three receptions for 12 yards.

vs. N.Y. Giants (11/28) Led all Cowboys running backs with 22 carries for 112 yards and one touchdown. Eclipsed 100 rushing yards for the for 112 yards and one touchdown. Eclipsed 100 rushing yards for the first time in his career. He is the first Cowboys running back with a 100-yard rushing game since Tony Pollard at Arizona (9/24/23). Achieved a career-high 123 scrimmage yards (112 rushing, 11 receiving), his fourth game with 100-plus scrimmage yards in 2024. Averaged 5.1 yards-per-carry, his second-highest rushing average of the season behind a 6.2 rushing suggest at Atlanta (11/2) hind a 6.3 rushing average at Atlanta (11/3).

Rico Dowdle, cont.

vs. Cincinnati (12/9) Registered 18 carries for a career-high 131 yards. His 7.2 yards-per-carry were also a career-high and the highest yards. His 7.2 yards-per-carry were also a career-high and the highest rushing average by a Cowboy with at least 15 carries since Ezekiel Elliott in 2018 (7.9; at Philadelphia, 11/11). Tallied back-to-back 100-yard rushing games. The last Cowboys running back with 100 yards in consecutive games was Tony Pollard in 2022 (against Chicago, 10/30 and at Green Bay, 11/13). Achieved a career-high 141 scrimmage yards (131 rushing, 10 receiving), his fourth game with 100-plus scrimmage yards in 2024.

at Carolina (12/15) Notched 25 carries for a career-high 149 yards, the most rushing yards by a Cowboy since Ezekiel Elliott had 151 rushing yards in 2018 at Philadelphia (11/11). Dowdle has rushed over 100 yards in three consecutive games. The last Cowboys with 100 yards in three consecutive games. The last cowboys with 100 rushing yards in three straight games was Ezekiel Elliott in 2019 (at NYG, 10/13 - at NYJ, 11/4). He is the first undrafted player with three straight games of 100-plus rushing yards since Arian Foster in 2014. Dowdle reached 1,000 scrimmage yards in 2024. It is his first career season with 1,000 scrimmage yards.

### 71 Chuma Edoga, OL

**Games/Starts: 2024-3/2** Career-45/21

- Placed on Reserve/Injured with a toe injury on Aug. 29.
- Returned to practice on Nov. 23

- at Washington (11/24) Did not play. vs. N.Y. Giants (11/28) Stepped in at left tackle for the remainder of the game when Tyler Guyton got injured at the end of the first quarter. Assisted an offense that recorded 317 yards with 122 yards on the ground and allowed Cooper Rush to pass for 195 yards and one touch-
- down without being sacked.

  vs. Cincinnati (12/9) Made his first start of the season at left tackle where he contributed to an offense that recorded 322 total yards with
- a season-high 156 yards on the ground.

  at Carolina (12/15) Started the game at left tackle before leaving the game in the middle of the second quarter with an ankle injury, then returned to the game at right guard in place of T.J. Bass, who left the game in the fourth quarter with a thigh injury. Blocked for an offense that generated 410 net yards with a season-high 211 yards on the ground, three touchdowns and 24 first downs.

## 15 Ezekiel Elliott, RB

Games/Starts: 2024-13/2 Career-133/109

	Rushing					Receiving			
Att.	Yds.	Avg.	Lg	TD	Rec.	Yds.	Avg.	Lg	TD
<b>Last Game</b> 9	30	3.3	5	0	1	11	11.0	11	0
<b>2024</b> 70	223	3.2	11	2	12	69	5.8	15	0
<b>Career</b> 2,135	9,127	4.3	60t	73	368	2,718	7.4	83t	14

- at Cleveland (9/8) Started his first game back in a Cowboys uniform where he recorded 10 carries for 40 yards and a touchdown while also catching two passes for nine yards. Elliott's three-yard touchdown rush was his first as a Cowboy since 2022 at Tennessee (12/29). Tallied his 69th career touchdown as a Cowboy, third in franchise history behind Tony Dorsett (72) and Emmitt Smith (153).
- vs. New Orleans (9/15) Carried the ball six times for 16 yards while also picking up two receptions for 16 yards.
- vs. Baltimore (9/22) Recorded three carries for six yards and one reception for six yards.

  at N.Y. Giants (9/26) Played as a reserve running back where he
- notched five carries for 19 yards and one catch for five yards.
- at Pittsburgh (10/6) Served as a reserve and tallied six carries for 17 yards. With 17 rushing yards, he surpassed 9,000 career rushing yards in his 125th career game.

  vs. **Detroit (10/13)** Registered eight carries for 17 yards.

  at San Francisco (10/27) Made his second start of the season where

he led the team in rushing, notching 10 carries for 34 yards and one touchdown. With his rushing touchdown, he tallied his 70th rushing touchdown as a Cowboy, third in franchise history behind Tony Dorsett (72) and Emmitt Smith (153). Also added one reception for four yards.

- at Atlanta (11/3) Inactive.

  vs. Philadelphia (11/10) Recorded six carries for 22 yards.

  vs. Houston (11/18) Tallied one carry for eight yards and three receptions for 16 yards.
- at Washington (11/24) Notched three carries for six yards.
  vs. N.Y. Giants (11/28) Recorded one carry for four yards.
  vs. Cincinnati (12/9) Registered two carries for four yards and added one reception for two yards.

at Carolina (12/15) Tallied nine carries for 30 yards and added one reception for 11 yards.

#### 85 Princeton Fant, TE

Games/Starts: 2024-6/0 Career-8/0

	Receiving								
Rec.	Yds.	Avg.	Lg	TD					
Last Game2024	0	0.0	0	0					
<b>Career</b> 0	0	0.0	0	U					

Signed to the active roster on Nov. 27.

- vs. New Orleans (9/15) Elevated from the practice squad and saw action on special teams.
- vs. Houston (11/18) Elevated from the practice squad for the second time where he saw action on special teams and played as a reserve tight end.
- at Washington (11/24) Elevated from the practice squad for the third time this season where he saw action on special teams in his fifth
- career game. vs. N.Y. Giants (11/28) Saw action on special teams while also playing
- a few snaps as a reserve tight end. vs. Cincinnati (12/9) Contributed on special teams.

Receiving

at Carolina (12/15) Saw action on special teams.

#### 87 Jake Ferguson, TE

Games/Starts: 2024-11/11 Career-44/35

	nccciviliy								
Re	ec.	Yds.	Avg.	Lg	TD				
Last Game	.2	23	11.5	19	0				
<b>2024</b> 4	.8	424	8.8	27	0				
Career13	8 1,	359	9.8	40	7				

Special Teams											
Solo	Asst -	Tot	FF	FR	BP	BFG	BXP				
Career1	0 -	1									

at Cleveland (9/8) Started at tight end, catching three passes for 15 yards before leaving the game with a knee injury.

vs. New Orleans (9/15) Inactive/Injured-Knee.

- vs. Baltimore (9/22) Led all Cowboys receivers with six receptions for a career-high 95 yards. Surpassed 1,000 career receiving yards and became the second-fastest tight end in Cowboys history (35 games) to reach the 1,000-yard mark, behind Jason Witten (26 games). at N.Y. Giants (9/26) Reeled in seven receptions for 49 yards. Sur-
- passed 100 career receptions and became the second tight end in Cowboys history to reach the 100-catch mark in his first 36 career

- games, joining Jason Witten.

  at Pittsburgh (10/6) Tallied six receptions for 70 yards.

  vs. Detroit (10/13) Added three receptions for 11 yards.

  at San Francisco (10/27) Made his 30th career start where he caught six passes for 23 yards.
- at Atlanta (11/3) Led all Cowboys receivers with seven receptions for 71 yards in his 40th career game. vs. Philadelphia (11/10) Recorded four receptions for 24 yards.
- vs. Houston (11/18) Caught one pass for 11 yards before being ruled out in the first half with a concussion.

  at Washington (11/24) and vs. N.Y. Giants (11/28) Inactive/Injured
- Concussion
- vs. Cincinnati (12/9) Registered three catches for 32 yards in his first game back from injury.
- at Carolina (12/15) Tallied two catches for 23 yards.

#### 80 Ryan Flournoy, WR Games/Starts: 2024-8/1 Career-8/1

Receiving Rec. Yds. Avg. INACTIVE Last Game..... **2024**.....4 11.0 15

**Special Teams** Solo Asst -Tot **BFG BXP** Last Game..... 0 -

at Cleveland (9/8), vs. New Orleans (9/15), vs. Baltimore (9/22) and at N.Y. Giants (9/26) Inactive.

Ryan Flournoy, cont.

- at Pittsburgh (10/6) Made his Cowboys debut primarily playing special
- vs. Detroit (10/13) Recorded his first NFL stats, catching one pass for 12 yards.
- at San Francisco (10/27) Primarily saw action on special teams where he made his first career special teams tackle and played limited snaps on offense

at Atlanta (11/3) Served as a reserve receiver where he caught one pass for 13 yards and saw action on special teams.

vs. Philadelphia (11/10) Saw action on special teams, making one special teams tackle, and also served as a reserve wide receiver in

his fifth NFL game.

vs. Houston (11/18) Started his first NFL game and recorded two catches for 19 yards.

at Washington (11/24) Contributed as a reserve wide receiver and

saw action on special teams. vs. N.Y. Giants (11/28) Inactive.

vs. Cincinnati (12/9) Saw action on special teams while also contributing as a reserve on offense for one snap.

at Carolina (12/15) Inactive.

#### 99 Chauncey Golston, DE Games/Starts: 2024-14/10 Career-61/13 Career-61/13

Solo	Tackles Asst -	Tot	Sks/ Yds	Tkl/ Loss	QB Prs	PBU	FF-FR
Last Game3	1 -	- 4	1.0(-6)		2		0-1
<b>2024</b> 19	25 -	44	3.0(-11)	1(-4)	30	3	0-1
Career62	61 -	123	6.5(-32)	4(-11)	57	5	1-2

No.	tercepti Ava.		TD	No.		Recove		TD
Last Game	3	-5					-9	
20241 Career1	18.0	18 18	0	1	6	6.0	6	0

Special Teams												
Solo	Asst -	Tot	FF	FR	BP	BFG	BXP					
<b>2024</b>	2 -	4					1 2					

at Cleveland (9/8) Saw action in a reserve role on defense where he notched two tackles and three quarterback pressures while also con-

tributing on special teams.

vs. New Orleans (9/15) Served as a reserve defensive end and registered three tackles and one sack. Tallied his second career blocked extra point in the third quarter and was also the last Cowboy to block an extra point in 2021 at Washington (12/12).

vs. Baltimore (9/22) Played his 50th career game in a reserve role on the defensive line where he notched one tackle and saw action on special teams

at N.Y. Giants (9/26) Saw action on defense where he registered two tackles and one quarterback pressure. Part of a defensive line that halted the Giants running game to 1.08 yards-per-carry, the sixth lowest allowed rushing average in franchise history.

at Pittsburgh (10/6) Made his first start of the season where he notched five tackles, a half sack and three quarterback pressures.

vs. Detroit (10/13) Notched his second consecutive start and registered five tackles, a half sack, one tackle for loss and one quarterback pressure.

at San Francisco (10/27) Registered five tackles and three quarter-back pressures in his third start of the season.

at Atlanta (11/3) Tallied five tackles and added one pressure.

vs. Philadelphia (11/10) Notched four tackles and logged five quarterback pressures

vs. Houston (11/18) Recorded three tackles and two pressures.

at Washington (11/24) Logged one tackle, three pressures, two pass breakups and made his first career interception. The last Cowboys defensive lineman with an interception was DeMarcus Lawrence's 40yard pick-six in 2021 against Washington (12/26).

vs. N.Y. Giants (11/28) Tallied two tackles, four pressures and a pass

breakup.

pressures and recovered a fumble.

vs. Cincinnati (12/9) Registered two tackles and added two pressures

in his 60th career game. at Carolina (12/15) Notched four tackles, one sack, two guarterback

## 29 C.J. Goodwin, CB

Games/Starts: 2024-14/0 Career-116/1

Last Game	Sol				Teams FF	FR	ВР	BFG	ВХР
2024 Career	7	7 2	- -	9 65	1 2				
Career	Solo	Tackles Asst – 4 –	<b>Tot</b> 15		ks/ ds	Tkl/ Loss	QB Prs 2	<b>PBU</b> 2	FF-FR
Career	<b>No.</b> 0	Punt R Yds. Av 73 -		FC I	L <b>g TD</b> 73 0				

at Cleveland (9/8) Contributed in a reserve role on defense and primarily contributed on special teams.

vs. New Orleans (9/15) Played on special teams. vs. Baltimore (9/22) Contributed on special teams in his 105th career game where he recovered an onside kick and made one tackle.

at N.Y. Giants (9/26) Saw action on special teams. at Pittsburgh (10/6) Contributed on special teams. vs. Detroit (10/13) Saw action on special teams and made one special teams tackle.

at San Francisco (10/27) Contributed on special teams, recording one tackle.

at Atlanta (11/3) Played on special teams where he made one tackle in his 110th career game.

vs. Philadelphia (11/10) Saw action on special teams, making two tackles.

vs. Houston (11/18) Contributed on multiple phases of special teams. at Washington (11/24) Was a key contributor on special teams.

vs. N.Y. Giants (11/28) Saw action on special teams, making one

tackle and forcing a fumble.

vs. Cincinnati (12/9) Registered two special teams tackles in his 115th career game before exiting the game with a hamstring injury. at Carolina (12/15) Contributed on special teams.

# 60 Tyler Guyton, T Games/Starts: 2024-12/10 Career-12/10

at Cleveland (9/8) Made his NFL debut at left tackle and blocked for an offense that tallied 265 net yards and 102 yards on the ground. Combined with Beebe to become the second rookie offensive lineman duo that the Cowboys have started in the season opener.

vs. New Orleans (9/15) Started at left tackle and blocked for an offense that registered 353 net yards with 68 on the ground.
vs. Baltimore (9/22) Helped the offense log 412 net yards and 26 first downs. Allowed Prescott to pass for 379 yards and two touchdowns.

at N.Y. Giants (9/26) Assisted an offense that netted 293 yards and allowed Prescott to pass for 227 yards and two touchdowns.

at Pittsburgh (10/6) Suffered a knee injury in the second quarter that kept him out for the remainder of the game but contributed to an offense that recorded a season-high 445 net yards while adding 25 first downs and 109 yards on the ground.

downs and 109 yards on the ground.

vs. Detroit (10/13) Did not play.

at San Francisco (10/27) Blocked for an offense that generated 292 net yards with 56 yards on the ground and three touchdowns.

at Atlanta (11/3) Assisted an offense that netted 378 total yards with a season high 137 yards on the ground.

vs. Philadelphia (11/10) Inactive/Injured - Shoulder.

vs. Houston (11/18) Helped the offense log 388 net yards with 79 yards on the ground and 24 first downs. Left in the fourth quarter due to a shoulder injury. ťo a shoulder injury.

at Washington (11/24) Blocked for an offense that amassed 332 net

yards with 91 yards on the ground and 19 first downs. vs. N.Y. Giants (11/28) Started his 10th career NFL game at left tackle where he assisted an offense that recorded 317 yards with 122 yards on the ground and allowed Cooper Rush to pass for 195 yards and one touchdown without being sacked. Left the game at the end of the first quarter with an ankle injury.

vs. Cincinnati (12/9) Played four snaps of special teams on the field

goal unit.

at Carolina (12/15) Subbed at left tackle for Chuma Edoga (ankle) in the second quarter. Blocked for an offense that generated 410 net yards with a season-high 211 yards on the ground, three touchdowns and 24 first downs.

### 43 Kemon Hall, CB

Games/Starts: 2024-5/0 Career-23/0

FF-FR
0-1

**Special Teams** Tot FR BP **BFG BXP** Solo Asst -Last Game.....2 0 6 2024..... Career .....12 13

Signed to the active roster on Dec. 10.

vs. Houston (11/18) Elevated from the practice squad where he played on special teams, making one tackle.

at Washington (11/24) Elevated from the practice squad for the second straight week and contributed on special teams in his 20th career

vs. N.Y. Giants (11/28) Elevated from the practice squad for the third time this season where he saw action on special teams and made one

vs. Cincinnati (12/9) Contributed on special teams where he made two special teams tackle.

at Carolina (12/15) Saw action on special teams where he made two special teams tackles.

## 47 Darius Harris, LB

**Games/Starts: 2024-1/0** 

Career-33/6

Solo Last Game	Tacki Ass		<b>Tot</b>	Sks/ Yds Ractice S	TkI/ Loss Squad	QB Prs	PBU	FF-FR
<b>2024</b> 34	21	-	55	1.5(-18)	2(-4)	2	2	0-2
Sc	olo	Asst		ecial Teams Tot FF	FR	ВР	BFG	ВХР

vs. Detroit (10/13) Elevated from the practice squad where made his Cowboys debut and contributed on special teams but didn't record any statistics.

## 67 Brock Hoffman, C

Games/Starts: 2024-14/4

Career-34/6

- at Cleveland (9/8) Primarily contributed on special teams and saw limited action on offense late in the fourth quarter.
- vs. New Orleans (9/15), vs. Baltimore (9/22) and at N.Y. Giants (9/26) Saw action on special teams.
- at Pittsburgh (10/6) Contributed on special teams while also briefly stepping in at right guard when Zach Martin left the game for dehydration.
- vs. Detroit (10/13) Relieved Cooper Beebe at center a few minuted into the fourth quarter when Cooper Rush entered the game.
- at San Francisco (10/27) and at Atlanta (11/3) Saw action on special teams
- vs. Philadelphia (11/10) Contributed on special teams and saw action as a reserve offensive lineman.
- vs. Houston (11/18) Played on special teams in his 30th career game while also stepping in at left guard when Tyler Smith left the game with an injury in the fourth quarter.
- at Washington (11/24) Made his first start of the season at right guard in place of an injured Zack Martin. Blocked for an offense that amassed
- 332 net yards with 91 yards on the ground and 19 first downs. vs. N.Y. Giants (11/28) Started his second consecutive game at right guard in place of an injured Zack Martin where he assisted an offense that recorded 317 yards with 122 yards on the ground and allowed Cooper Rush to pass for 195 yards and one touchdown without being sacked.
- vs. Cincinnati (12/9) Started the game at right guard but slid over to center when Cooper Beebe exited the game at the end of the second quarter because of a concussion. Contributed to an offense that recorded 322 total yards with a season-high 156 yards on the ground.

at Carolina (12/15) Started at center in place of Cooper Beebe, who was out with a concussion. Blocked for an offense that generated 410 net yards with a season-high 211 yards on the ground, three touchdowns and 24 first downs. Contributed on the special teams field goal unit where he made one tackle.

## 28 Malik Hooker, S

Solo	Tackle Asst		ot	Sks/ Yds	Tkl/ Loss	QB Prs	PBU	FF	-FR
<b>Last Game</b> 2	0	_	2						
<b>2024</b> 38	28	_	66		1(-1)	1	4		
Career231	126	- 3	57	0.0(0)	8(-92)	2	23	13	2-1
	In			(-)	-(/	_	Recove		
No.	In Yds.	tercep	tions	TD	No.	_	Recove	ries	TD
No.		tercep		- (-)	-(- )	Fumble	Recove Avg.		TD
		tercep	tions	- (-)	-(- )	Fumble	_	ries	TD
Last Game	Yds.	tercep Avg.	tions	- (-)	-(- )	Fumble	_	ries	<b>TD</b>

**Special Teams** 

Solo **Asst** – Tot Career .....1

at Cleveland (9/8) Posted five tackles in his 60th career start at safety. vs. New Orleans (9/15) Played his 85th career game at safety where made two tackles

vs. Baltimore (9/22) Registered five tackles to exceed 300 career tackles

at N.Y. Giants (9/26) Recorded five tackles and one pass breakup.

at Pittsburgh (10/6) Tallied six tackles, a season-high, while also adding one pass breakup.

vs. Detroit (10/13) Notched five tackles.

at San Francisco (10/27) Recorded six tackles in his 90th career game.

at Atlanta (11/3) Made three tackles.

vs. Philadelphia (11/10) Registered four tackles and his first quarterback pressure of the season.

vs. Houston (11/18) Intercepted his first pass of the season, 13th of his career, while also logging a season-high eight tackles, one tackle for loss and a pass breakup. His last interception was in 2023 against the N.Y. Jets (9/17).

at Washington (11/24) Tallied four tackles.
vs. N.Y. Giants (11/28) Recorded four tackles.
vs. Cincinnati (12/9) Logged seven tackles, one pass breakup and his second interception of the season.

at Carolina (12/15) Notched two tackles.

## 57 Buddy Johnson, LB

Games/Starts: 2024-10/0 Career-16/0

Sol	Tackle o Asst		Tot	Sks/ Yds	Tkl/ Loss	QB Prs	PBU	FF-FR
<b>Last Game</b>		-	2					

**Special Teams** Solo Asst -Tot **BXP** Last Game..... **2024**......2 5 -6 - 11

at Cleveland (9/8), vs. New Orleans (9/15) and vs. Baltimore (9/22) Inactive. at N.Y. Giants (9/26) Made his season debut, playing special teams.

at Pittsburgh (10/6) Notched one tackle on special teams.

vs. Detroit (10/13) Primarily played on special teams.

at San Francisco (10/27) Saw action on special teams where he made one tackle.

at Atlanta (11/3) Contributed on special teams and tallied three tack-

vs. Philadelphia (11/10) Played on all phases of special teams.

vs. Houston (11/18) Saw action on all four phases of special teams, assisting on one tackle

at Washington (11/24) Contributed on special teams where he made one tackle.

vs. N.Y. Giants (11/28) Played on special teams in his 15th career game.

vs. Cincinnati (12/9) Contributed on special teams.

at Carolina (12/15) Saw action on special teams.

### 93 Linval Joseph, DT

Games/Starts: 2024-14/0 Career-200/170

Solo	Tackle Asst		Tot	Sks/ Yds	Tkl/ Loss	QB Prs	PBU	FF-FR
Last Game0	1	_	1					
<b>2024</b> 5						2		1-0
<b>Career</b> 480	351	-	831	27.5(-198)	57()	183	6	9-5

		Interceptions					Fumble Recoveries			
	No.	Yds.	Avġ.	Lg	TD	No.	Yds.	Avg.	Lg	TD
Career						5	80	16.0	64	0

- at Cleveland (9/8) Saw action in a reserve role on defense tallying one tackle.
- vs. New Orleans (9/15) Served in a reserve role for the defensive line where he made two tackles.
- vs. Baltimore (9/22) Saw action in a reserve role as a defensive tackle where he tallied one tackle.
- at N.Y. Giants (9/26) Contributed on the defensive line in his 190th career game. Part of a defensive line that halted the Giants running game to 1.08 yards-per-carry, the sixth-lowest allowed rushing average in franchise history
- at Pittsburgh (10/6) Tallied one tackle, a sack and a forced fumble, his first sack and forced fumble as a Cowboy. Marked his first sack since 2023 while playing for Buffalo at Philadelphia (11/26) and first forced fumble since 2019 while playing for Minnesota against Washington (10/24).
- vs Detroit (10/13) Made three tackles and one quarterback pressure.

- at San Francisco (10/27) Recorded three tackles.
  at Atlanta (11/3) Registered one tackle.
  vs. Philadelphia (11/10) Played as a reserve and logged two tackles.
  vs. Houston (11/18) and at Washington (11/24) Saw action as a reserve defensive lineman.
- vs. N.Y. Giants (11/28) Notched one tackle and a pressure.
  vs. Cincinnati (12/9) Saw action as a reserve on defense.
  at Carolina (12/15) Played in his 200th career game and made one
- tackle to become the sixth active defensive lineman to play in 200 career games, joining Calais Campbell (257), Jerry Hughes (224), Cameron Jordan (222), Cameron Heyward (207) and Brandon Graham (206).

## 50 Eric Kendricks, LB

Games/Starts: 2024-13/13 Career-145/140

Solo	Tackles Asst -	Tot	Sks/ Yds	Tkl/ Loss	QB Prs	PBU	FF-FR
Last Game2	5 -	7					
<b>2024</b> 60	62 -	122	3.0(-10)	2(-5)	5	2	3-1
<b>Career</b> 718	440 -	1,158 2 <sup>-</sup>	1.5(-141)	49(-102)	41	9	8-7

	In		Fumble Recoveries						
No.	Yds.	Avg.	Lg	TD	No.	Yds.	Avg.	Lg	TD
Last Game1	7	7.Ŏ	7	0			-	_	
<b>2024</b> 2	15	7.5	8	0	1	0	0.0	0	0
Career11	148	13.5	77t	2	7	27	3.9	24	0

- at Cleveland (9/8) Made his debut in a Cowboys uniform where he started at linebacker. Recorded eight tackles, 2.0 sacks, an interception, one quarterback pressures and one pass defended. Became the third player in franchise history to tally an interception and 2.0 sacks in the same game (Jim Jeffcoat; against NYG, 12/15/1985 and Tommy Haynes; @NYJ, 10/4/87). Kendrick's 2.0 sacks tied for the second-most in his career.
- vs. New Orleans (9/15) Started at linebacker where he led the team with eight tackles
- vs. Baltimore (9/22) Made his 130th career start where he led the team with 12 tackles
- at N.Y. Giants (9/26) Led the team with 14 tackles, a season high. at Pittsburgh (10/6) Registered a team-leading 10 tackles while also tallying two pressures, one pass breakup and a forced fumble.
- vs Detroit (10/13) Inactive/Injured Calf/Shoulder.
  at San Francisco (10/27) Led the team with nine tackles.
- at Atlanta (11/3) Led the defense with 10 tackles while also registering
- one quarterback pressure and a forced fumble.

  vs. Philadelphia (11/10) Recorded eight tackles.

  vs. Houston (11/18) Led the team with nine tackles.

- at Washington (11/24) Led the team with twelve tackles while also adding one quarterback pressure and a fumble recovery. Kendricks achieved 100 tackles on the season, marking his ninth consecutive season to top 100 tackles, the second longest active streak in the NFL
- behind only Bobby Wagner (12).

  vs. N.Y. Giants (11/28) Tied the team lead with 10 tackles, also recorded a sack and a forced fumble. It was the first time in his career where he recorded a full sack and a forced fumble in the same game.
- vs. Cincinnati (12/9) Led the team with 12 tackles and added a tackle
- at Carolina (12/15) Led the team with seven tackles and added one interception and a pass breakup. His two interceptions in 2024 are the most in a season by a Cowboys linebacker since Leighton Vander Esch had two interceptions in 2018.

## 94 Marshawn Kneeland, DE

Games/Starts: 2024-8/1 Career-8/1

1 1 0	Solo	Tackles Asst –	Tot	Sks/ Yds	Tkl/ Loss	QB Prs	PBU	FF-FR
Last Game 2024		7 –	14		1(-5)	7	1	0-1 0-1
	Sol	o Asst		ial Teams ot FF	FR	ВР	BFG	ВХР
Last Game				_				

• Placed on Reserve/Injured with a knee injury on Oct. 9.

Returned to the active roster on No. 23.

at Cleveland (9/8) Made his NFL debut on defense while recording four tackles, four quarterback pressures and one pass defended.

vs. New Orleans (9/15) Played in a reserve role on the defensive line where he registered one tackle and saw some action on special teams.

vs. Baltimore (9/22) Registered two tackles on defense while also

contributing on special teams.

at N.Y. Giants (9/26) Played as a reserve on the defensive line where he tallied two tackles, one tackle for loss and two quarterback pressures while also contributing on special teams, making a tackle. Part of a defensive line that halted the Giants running game to 1.08 yards-per-

carry, the sixth lowest allowed rushing average in franchise history. at Pittsburgh (10/6) Started his first NFL game where he recorded two tackles. Suffered a knee injury in the first quarter that kept him out for

the remainder of the game. **at Washington (11/24)** Saw action in his first game back from injury as a reserve defensive end.

vs. N.Y. Giants (11/28) Inactive/Injured - Knee.
vs. Cincinnati (12/9) Played as a reserve on the defensive line where he recorded three tackles and also contributed on special teams.

at Carolina (12/15) Saw action as a reserve defensive end where he tallied one préssure, a fumble recovery and contributed on special teams.

## 88 CeeDee Lamb, WR

Games/Starts: 2024-14/14 Career-80/75

	Re	eceiving		Rushing					
Rec	. Yds.	Avg.	Lg	TD	Att.	Yds.	Avg.	Lg	TD
<b>Last Game</b> 9	116	12.9	28	1			•	-	
<b>2024</b> 94	1,089	11.6	65t	6	14	70	5.0	18	0
<b>Career</b> 489	6,234	12.7	92t	38	57	388	6.8	33	3

**Kickoff Returns Punt Returns** Yds. Lg TD No. Avg. FC No. Yds. Avg. Lg TD **Career**.....38 311 8.2 18 27 0 47 47.0

- at Cleveland (9/8) Started at wide receiver, catching five passes for 61 yards and picked up 25 more yards on the ground across three carries. His 25 rushing yards marked the third-most rushing yards in his career.
- vs. New Orleans (9/15) Led all Cowboys receivers with four catches for 90 yards and a touchdown. With 90 receiving yards, Lamb (5,296) passed Frank Clarke (5,214) for seventh on the Cowboys all-time receiving yards list
- vs. Baltimore (9/22) Reeled in four passes for 67 yards. Extended his streak to 10-straight games, including post season, with at least four catches and 50 yards. That is the longest active streak among wide receivers in the NFL, and Michael Irvin is the only other Cowboys to produce a streak of more than nine games (11, 1991-92).

CeeDee Lamb, cont.

at N.Y. Giants (9/26) Led all Cowboys receivers with seven receptions for 98 yards and one touchdown while adding eight rushing yards on three carries. Recorded his 22nd career game with 100-plus scrimmage yards, fourth all-time among Cowboys receivers, trailing Michael Irvin (47), Tony Hill (26) and Bob Hayes (24). His 52-yard touchdown reception in the second quarter was the second-longest touchdown catch of his career. Since 2023, he has tallied three touchdown receptions from 50-plus yards, tied for the second-most over that span, trailing only Tyreek Hill (five).

at Pittsburgh (10/6) Notched five receptions for 62 yards. Tallied at least four receptions and 50 receiving yards in 12 straight games, the longest active stretch among NFL wide receivers and the longest streak

in franchise histor

vs. Detroit (10/13) Led the Cowboys with seven receptions for 89 yards. Notched at least four receptions and 50 receiving yards in 13 straight games, the longest active stretch among NFL wide receivers

and the longest streak in franchise history. **at San Francisco (10/27)** Led the Cowboys with 13 receptions for 146 yards and two touchdowns. Has recorded 10-or-more receptions in 11 career games, tied with Jason Witten for the most in franchise history. Now has 440 career receptions, most in the NFL since he was drafted in 2020 and third-most in a player's first five seasons in NFL history. Achieved four career games with at least 10 receptions and two receiving touchdowns, most in Cowboys history. Recorded his first 100-yard receiving performance in 2024, and his 19 career games with 100 receiving yards are tied with Drew Pearson for fifth in Cowboys history. With a 20-yard reception Lamb has recorded a in Cowboys history. With a 29-yard reception, Lamb has recorded a reception of 25 plus yards in seven straight games, the only Cowboy in the last 30 years with a 25-yard catch in seven consecutive games. Registered 146 scrimmage yards, bringing his career total to 6,113 scrimmage yards. He is the 10th receiver in NFL history to reach the mark in his first 73 career games.

at Atlanta (11/3) Caught eight passes for 47 yards while also adding two rushes for 15 yards.

vs. Philadelphia (11/10) Recorded six catches for 21 yards while also

adding one rush for three yards.

vs. Houston (11/18) Led all Cowboys receivers with eight receptions

for 93 yards (11.6 avg) and added one rush for a team long 13 yards. at Washington (11/24) Led Cowboys receivers with 10 receptions for 67 yards. Notched at least four receptions in 44 consecutive games, surpassing Michael Thomas for the longest such streak in NFL history. Has recorded 10-or-more receptions in 12 career games, surpassing Jason Witten for the most 10-catch games in franchise history. Tallied five receptions in the first quarter, a career-best for receptions in the opening quarter. vs. N.Y. Giants (11/28) Tallied two receptions for 39 yards, reaching

6,000 career receiving yards. Lamb is the fastest player in Cowboys history to reach 6,000 career receiving yards (78 games played).

vs. Cincinnati (12/9) Led all Cowboys receivers with six receptions for 93 yards and a touchdown, his fifth in 2024. Eclipsed 1,000 scrimmage yards, becoming the fifth wide receiver in NFL history to open a career with at least 1,000 scrimmage yards in each of his first five seasons, joining Mike Evans, A.J. Green, Justin Jefferson and Randy Moss. With his six catches, passed Tony Hill (479) for sixth in reception in franchise history

at Carolina (12/15) Registered nine receptions for 116 yards and one touchdown, surpassing 1,000 receiving yards in 2024. Lamb became the first player in Cowboys history to record 1,000 receiving yards in four of his first five seasons. With his receiving touchdown, he tied Terrell Owens (38) for the ninth-most touchdown receptions in franchise history. This marked Lamb's second 100-yard receiving performance in 2024, and his 20 career games with 100-plus receiving yards rank fifth in Cowboys history. With nine receptions, Lamb (489) passed Jarvis Landry (481) for the second-most receptions in a players first five seasons in NFL history. Lamb now has 489 career receptions, tying Drew Pearson for fourth on the Cowboys all-time reception list. Notched eight receptions for 105 yards in the first half. His eight receptions tied the second-most in a half in his career, trailing his nine first half receptions in 2023 against the LA Rams (10/29).

# 15 Trey Lance, QB Games/Starts: 2024-2/0 Career-

Career-10/4

Att Last Game	Com				Int	Lng	Sk/Yds	R	tng
<b>2024</b> 6 <b>Career</b> 108	4 60		66.7 55.6	3.5 7.6	1 4	10 76t	2/7 8/31		2.6 9.9
Att.		Rushi Av		TD	Rec.		ceiving . Avg.	Lg	TD
<b>2024</b>		3. 4.		0					

at Cleveland (9/8), vs. New Orleans (9/15), vs. Baltimore (9/22), at N.Y. Giants (9/26), at Pittsburgh (10/6), vs. Detroit (10/13), at San Francisco (10/27) and at Atlanta (11/3) Inactive/Third Quarterback.

vs. Philadelphia (11/10) Saw action in his first NFL regular season game since 2022. Completed four-of-six passes for 21 yards and one

interception in the fourth quarter.

vs. Houston (11/18) Did not play. at Washington (11/24) Appeared in a goal-line series where he tallied

one attempt for negative three yards in his 10th career game.

vs. N.Y. Giants (11/28), vs. Cincinnati (12/9) and at Carolina (12/15) Did not play.

# 90 DeMarcus Lawrence, DE

Games/Starts: 2024-4/4 Career-141/123

	Tackle	es		Sks/	Tkl/	QB		
Solo	Asst	-	Tot	Yds	Loss	Prs	PBU	FF-FR
Last Game		R	ESER	VE/INJURE	D - Foot			
<b>2024</b> 4	9	_	13	3.0(-20)	1(-2)	8	0	1-0
Career240	166	_	406	61.5(-483)	61(-147)	330	22	21-8

	Inte	rception	18		Fumble Recoveries				
No.	Yds.	Avg.	Lg	TD	No.	Yds.	Avg.	Lg	TD
<b>Career</b> 2	53	26.5	40t	1	8	24	3.0	19t	1

Placed on Reserve/Injured with a foot injury on Oct. 1.

at Cleveland (9/8) Started his 120th game at defensive end where he registered three tackles, 2.0 sacks, one tackle for loss, five quarter-back pressures and a forced fumble. With his sack in the third quarter, Lawrence (59.5) passed Tony Tolbert (59.0) for 11th all-time on the Cowboys sack list

vs. New Orleans (9/15) Started at defensive end where he tallied three

tackles and two quarterback pressures.

vs. Baltimore (9/22) Notched five tackles to exceed 400 career tack-

les in his 140th career game at defensive end.

at N.Y. Giants (9/26) Tallied two tackles, one sack and a quarterback pressure. Recorded his ninth career sack against Daniel Jones, his highest sack total against any quarterback in his career. Part of a defensive line that halted the Giants running game to 1.08 yards-per-carry, the sixth lowest allowed rushing average in franchise history. Left the game in the third quarter with a foot injury.

## 55 Carl Lawson, DE

Games/Starts: 2024-12/3 Career-86/34

	Tackl	es		Sks/	Tkl/	QB		
Solo	Asst	_	Tot	Yds	Loss	Prs	PBU	FF-FR
Last Game				1.0(-12)		3		
<b>2024</b> 3						24		
<b>Career</b> 72	53	-	125	32.0(-213)	27(-150)	128	0	3-1

		Inte	rception	18		F	umble F	Recover	ries	
	No.	Yds.	Ävg.	Lg	TD	No.	Yds.	Avg.	Lg	TD
Career			-	_		1	Ω	Õ	0	Ω

• Signed to the active roster on Oct. 9. vs. Baltimore (9/22) Elevated from the practice squad where he made his Cowboys debut in a reserve role on the defensive line.

Carl Lawson, cont.

at N.Y. Giants (9/26) Elevated from the practice squad where he registered three pressures and contributed on special teams. Part of a defensive line that halted the Giants running game to 1.08 yards-percarry, the sixth-lowest allowed rushing average in franchise history. at Pittsburgh (10/6) Elevated from the practice squad for the third

time where he registered his first half sack as a Cowboy and added

one tackle and three quarterback pressures.

vs. Detroit (10/13) Made his first start as a Cowboy where he registered two tackles and two quarterback pressures.

at San Francisco (10/27) Notched his second start of the season and

recorded three tackles and three quarterback pressures.

at Atlanta (11/3) Started his third consecutive game where he recorded 2.0 sacks and a forced fumble. It marked his fifth career multi-sack game and his first since 2020 while playing for Cincinnati (at Philadelphia, 9/27)

vs. Philadelphia (11/10) Saw action as a reserve with Micah Parsons back from injury where he notched a half sack and two quarterback pressures. Recorded a half sack in the first half to reach 30.0 career sacks. The last time he recorded a sack stat in consecutive games was 2022 while with the N.Y. Jets (at Denver, 10/23 and vs. New England, 10/30).

vs. Houston (11/18) Contributed as a reserve defensive end where he

recorded one pressure and played on special teams.

at Washington (11/24) Played as a reserve defensive end and saw

limited action on special teams.

vs. N.Y. Giants (11/28) Saw action as a reserve defensive end where he notched 1.0 sack and a season-high six pressures while also contributing on special teams.

vs. Cincinnati (12/9) Contributed as a reserve, recording one pressure

and saw action on special teams.

at Carolina (12/15) Recorded one sack and three quarterback pres-

## 2 Jourdan Lewis, CB

Games/Starts: 2024-13/10 Career-112/61

Solo	Tackle Asst		Tot	Sks/ Yds	Tkl/ Loss	QB Prs	PBU	FF-FR
Last Game1	1	_	2	1.0(-10)			1	
<b>2024</b> 32	26	_	58	1.0(-10)	2(-3)	1	5	1-1
Career282	89	-	371	9.5(-56)	12(-23)	4	41	5-9

No.	Int Yds.	tercepti Avg.		TD	No.		e Recove Avg.		TD
<b>2024</b> 9	140	15.6	66	0	1 9	0 87	0.0 10.9	0 63t	0

	Sp	ecial Te	eam	S		Rushing				
	Solo	Asst	-	Tot	Att.	Yds.	Avg.	Lg	TD	
Career	3	0	-	3	2	12	6.0	7t	0	

#### **Kickoff Returns** TD **Avg.** 19.0 Yds.

at Cleveland (9/8) Started his 100th career game at corner where he tallied six tackles

vs. New Orleans (9/15) Made two tackles and added a pass breakup. vs. Baltimore (9/22) Started at corner where he recorded two tackles. at N.Y. Giants (9/26) Registered six tackles, tying his season high and

tallied pass breakup

No.

at Pittsburgh (10/6) Made a start at corner where he tallied one tackle, one pass breakup and a fumble recovery.

vs. Detroit (10/13) Recorded four tackles

at San Francisco (10/27) Tallied his 55th career start where he notched six tackles.

at Atlanta (11/3) Recorded six tackles and one tackle for loss in his fifth start of the season

vs. Philadelphia (11/10) Logged six tackles.
vs. Houston (11/18) Inactive/Injured - Neck.
at Washington (11/24) Registered seven tackles, one quarterback pressures, one pass breakup and a forced fumble.

vs. N.Y. Giants (11/28) Played his 110th career game where he recorded three tackles and one tackle for loss.

vs. Cincinnati (12/9) Logged seven tackles.

at Carolina (12/15) Recorded two tackles, one sack and one pass breakup.

#### 35 Marist Liufau, LB

Games/Starts: 2024-14/6 Career-14/6

<b>Solo Last Game</b> 2 <b>2024</b> 16	Tackles Asst – 4 – 12 –	<b>Tot</b> 6 28	<b>Sks/ Yds</b> 1.5(-10)	<b>Tkl/ Loss</b> 1(-3) 2(-6)	QB Prs 1 6	<b>PBU</b> 2	<b>FF-FR</b> 1-0 1-1
So Last Game2024	lo Asst		ecial Teams Tot FF	FR	ВР	BFG	ВХР

at Cleveland (9/8) Made his NFL debut as a reserve linebacker where he notched one tackle and a quarterback pressure. Was also a contributor on special teams where he recorded one tackle.

vs. New Orleans (9/15) Started his first career NFL game and registered four tackles while also seeing action on special teams.

vs. Baltimore (9/22) Recorded two tackles while also contributing on special teams

at N.Y. Giants (9/26) Made his second NFL start where he tallied three tackles and one tackle for loss while also making a tackle on special teams

at Pittsburgh (10/6) Registered one tackle and one pass breakup.

vs. Detroit (10/13) Notched two tackles in his third NFL start while also contributing on special teams.

at San Francisco (10/27) Recorded two tackles in his fourth career

at Atlanta (11/3) Tallied one quarterback pressure and one pass breakup on defense while also contributing on special teams.

vs. Philadelphia (11/10) Played as a reserve where he logged four tackles, one quarterback pressure and his first career fumble recovery while also contributing on special teams.

vs. Houston (11/18) Logged three tackles in his fifth NFL start. at Washington (11/24) Contributed as a reserve linebacker and also saw action on special teams where he made a tackle.

vs. N.Y. Giants (11/28) Saw action as a reserve linebacker where he recorded two pressures and played on special teams. vs. Cincinnati (12/9) Stepped in at linebacker when DeMarvion Over-

shown left the game with a knee injury in the fourth quarter and registered 1.5 sacks, his first career sacks.

at Carolina (12/15) Made his sixth start of the season and forced a fumble in the first quarter, his first career forced fumble. Is the fifth Cowboys rookie since 1999 with a sack, forced fumble and a fumble recovery in his first season, joining Sam Williams (2022), Maliek Collins (2016), Victor Butler (2009) and Roy Williams (2002).

## 40 Hunter Luepke, RB

Games/Starts: 2024-13/3 Career-30/3

	R	ushing	Receiving						
Att.	Yds.	Avg.	Lg	TD	Rec.	Yds.	Avg.	Lg	TD
Last Game		•	_				-	•	
<b>2024</b> 9	23	2.6	6	0	11	110	10.0	24	0
Career 15	42	2.8	9	1	14	128	9.1	24	0

**Kickoff Returns** No. Yds. Avg. Lg Career ......2 15

Special Teams Solo FR BP **BFG BXP** Asst Tot **Last Game**.....0 **2024**......3 10 16

at Cleveland (9/8) Was a contributor on offense, catching two passes for 18 yards and played special teams where he registered one tackle.

vs. New Orleans (9/15) Saw action in a reserve role on offense and

contributed on special teams.

vs. Baltimore (9/22) Played in his 20th career game where he caught two passes for 41 yards, a career high, and recorded one special teams tackle.

at N.Y. Giants (9/26) Recorded two carries for eight yards, caught two passes for 14 yards and made three tackles on special teams.

at Pittsburgh (10/6) Made his first career start where he tallied one reception for 18 yards and added two carries for six yards.

vs. Detroit (10/13) Saw action on offense and special teams...

at San Francisco (10/27) Made his second career start where he had one attempt for zero yards and also made one special teams tackle.

Hunter Luepke, cont.

- at Atlanta (11/3) Notched one rush for five yards and added two receptions for four yards while also making two tackles on special teams.
- vs. Philadelphia (11/10) Played as a reserve on offense while also

contributing on special teams, making one tackle.

vs. Houston (11/18) Inactive/Injured - Calf.

at Washington (11/24) Made his third career start where he caught one pass for 10 yards and made one special teams tackle.

vs. N.Y. Giants (11/28) Recorded three carries for four yards while

also contributing on special teams. vs. Cincinnati (12/9) Tallied one reception for five yards and contribut-

ed on special teams, making one tackle. at Carolina (12/15) Logged one special teams tackle while also contributing as a reserve on offense.

#### 70 Zack Martin, G

Games/Starts: 2024-10/10-IR

Career-162/162

- Placed on Reserve/Injured with an ankle injury on Dec. 9.
- at Cleveland (9/8) Started the season opener at right guard and blocked for an offense that tallied 265 net yards and 102 yards on the ground.

vs. New Orleans (9/15) Blocked for an offense that registered 353 net yards with 68 on the ground.

vs. Baltimore (9/22) Helped the offense log 412 net yards and 26 first downs in his 155th career game. Allowed Prescott to pass for 379 yards and two touchdowns.

at N.Y. Giants (9/26) Assisted an offense that netted 293 yards and allowed Prescott to pass for 227 yards and two touchdowns. at Pittsburgh (10/6) Blocked for an offense that recorded a sea-

son-high 445 net yards while adding 25 first downs and 109 yards on the ground.

vs. Detroit (10/13) Helped the offense log 251 net yards and 53 yards on the ground.

- at San Francisco (10/27) Blocked for an offense that generated 292 net yards with 56 yards on the ground and three touchdowns.
- at Atlanta (11/3) Started his 160th game and assisted an offense that netted 378 total yards with a season high 137 yards on the ground. vs. Philadelphia (11/10) Blocked for an offense that recorded 146 net

yards with 97 yards on the ground.

vs. Houston (11/18) Helped the offense log 388 net yards with 79 yards on the ground and 24 first downs. Left the game in the fourth quarter with an ankle injury

at Washington (11/24) and vs. N.Y. Giants (11/28) Inactive/Injured - Ankle/Shoulder.

## 81 Jonathan Mingo, WR

Games/Starts: 2024-14/6 Career-29/20

	Re	eceiving			Rushing				
	Yds.	Avg.	Lg	TD	Att.	Yds.	Avg.	Lg	TD
<b>Last Game</b> 14	131	9.4	35	Ο	2	5	25	3	Ο
Career57	549	9.6			2		2.5		

Special Teams											
	Solo	Asst	_	Tot	FF	FR	BP	BFG	BXP		
Career	7	0	_	7							

• Acquired by Dallas in a trade with Carolina Nov. 5. **vs. Houston (11/18)** Made his Cowboys debut where he played on

offense but did not record any statistics.

at Washington (11/24) Recorded his first catch as a Cowboy, reeling in one reception for eight yards.

vs. N.Y. Giants (11/28) Caught one pass for two yards.

vs. Cincinnati (12/9) Made his first start as a Cowboys but did not

at Carolina (12/15) Played as a reserve on offense and contributed on special teams.

## 24 Israel Mukuamu, S

Games/Starts: 2024-14/0 Career-47/3

Solo           Last Game	<b>Tackles Asst –</b> 1 – 6 – 10 –	. 3		ks/ ds	Tkl/ Loss	QB Prs	<b>PBU</b> 1 2 4	<b>FF-FI</b>	
No. Last Game	Inter Yds. 15 20 20	rception Avg. 15.0 10.0 6.7	15 15 15 15	<b>TD</b> 0 0 0	<b>No.</b>		Recover Avg.		
Last Game	2 0	st – .	pecial 1 Tot 2 5	Teams FF	FR	ВР	BFG	ВХР	,

at Cleveland (9/8) Saw action in the season opener and served as a reserve safety while contributing on special teams.

vs. New Orleans (9/15) Played in his 35th career game where he predominately played special teams and saw limited action at safety.

vs. Baltimore (9/22) Contributed on special teams. at N.Y. Giants (9/26) Registered one tackle on special teams. at Pittsburgh (10/6) Primarily played on special teams.

vs. Detroit (10/13) Made one special teams tackle.

at San Francisco (10/27) Contributed on special teams and also served as a reserve on defense where he made one tackle and notched a quarterback pressure in his 40th career game.

at Atlanta (11/3) Served as a reserve for the defense, recording one pressure, while also contributing on special teams.

vs. Philadelphia (11/10) Saw action as a reserve on defense, logging one tackle, while also contributing on special teams.

vs. Houston (11/18) Played as a reserve on defense and made four

tackles while also seeing action on special teams. at Washington (11/24) Sealed the Cowboys victory with a game clinching interception at the end of the fourth quarter. It marked his second career interception and first since 2022 against Houston (12/22). Also tallied one tackle and one pass breakup while also contributing on special teams.

vs. N.Y. Giants (11/28) Tallied a season-high four tackles stepping in at corner when Josh Butler left the game with a knee injury. Also contributed on special teams.

vs. Cincinnati (12/9) Contributed on special teams and saw action as a reserve on defense.

at Carolina (12/15) Logged three tackles, an interception and a pass breakup. Notched his second interception of the season when he picked off Bryce Young in the fourth quarter.

#### 97 Osa Odighizuwa, DT Games/Starts: 2024-13/13 Career-63/59

	Tackl	es		Sks/	TkI/	QB		
Solo	Asst	t —	Tot	Yds	Loss	Prs	PBU	FF-FR
Last Game2	1	_	3	1.0(-5)		4		1-0
<b>2024</b> 20	19	_	39	4.0(-21)	2(-4)	45	1	1-0
Career88	78	_	166	13.0(-86)	17(-48)	109	1	2-0

at Cleveland (9/8) Started at defensive tackle where he registered three tackles and three quarterback pressures. Earned his 130th career tackle.

vs. New Orleans (9/15) Made a start at defensive tackle and recorded two tackles, one tackle for loss, a quarterback pressure and his first career pass breakup

vs. Baltimore (9/22) Registered three tackles and two quarterback

at N.Y. Giants (9/26) Made his 50th start where he tallied four tackles and four quarterback pressures. Part of a defensive line that halted the Giants running game to 1.08 yards-per-carry, the sixth-lowest allowed rushing average in franchise history. at Pittsburgh (10/6) Recorded one tackle, a half sack and three quar-

terback pressure

vs. Detroit (10/13) Notched four tackles and added two quarterback pressures.

Osa Odighizuwa, cont.

- at San Francisco (10/27) Tallied two tackles and one pressure. at Atlanta (11/3) Registered three tackles and added three quarter-
- vs. Philadelphia (11/10) Logged one tackle, a half sack and four quarterback pressures
- vs. Houston (11/18) Recorded one tackle, one sack and three pres-
- at Washington (11/24) Notched four tackles, one tackle for loss and a season-high five quarterback pressures.
- vs. N.Y. Giants (11/28) Tallied four tackles, one sack and four quar-
- terback pressures.

  vs. Cincinnati (12/9) Logged three tackles and six pressures.

  at Carolina (12/15) Registered three tackles, one sack, four pressures and one forced fumble. With the sack in the second half, he tied a career-high with 4.0 sacks that he recorded in 2022.

## 27 Amani Oruwariye, CB

Games/Starts: 2024-6/3-	Care

/3	ł	:
	/3	/3

<b>Solo Last Game</b> 3 <b>2024</b> 19	Tackles Asst - 0 - 4 -	- To	3	Sks/ Yds	Tkl/ Loss	QB Prs	PBU	F	F-FR
<b>Career</b> 160	34 -			0.0(0)	5(-12)	0	27		0-2
No.	Inte Yds.	rception		TD	No.	Fumble Yds.	Recove Avg.	ries Lg	TD
Last Game1	0	0.0	0	0					

0.0

0 0

#### **Special Teams**

8.1 50 0

**Solo Asst – Tot**.....2 0 – 2 **Career** ......2

**Career** .....10

- Signed to the active roster from the practice squad on Oct. 26.
- Placed on Reserve/Injured with a back injury on Oct. 30.
- Activated from Reserve/Injured on Dec. 9

73

- at N.Y. Giants (9/26) Elevated from the practice squad where he made his Cowboys debut, finishing with three tackles, one tackle for loss, two pass breakups and a game-clinching interception. Tallied his 10th career interception and first since the 2021 season finale with Detroit.
- at Pittsburgh (10/6) Elevated from the practice squad were he made his first start for the Cowboys and recorded four tackles while playing every defensive snap.
- vs. Detroit (10/13) Elevated from the practice squad for the third time this season where he started at corner and registered five tackles and a pass breakup.
- at San Francisco (10/27) Recorded eight tackles, a season-high, be-
- fore leaving the game with a back injury.

  vs. Cincinnati (12/9) Played in his first game back from injury where he saw action on special teams.

  at Carolina (12/15) Notched three tackles.

## 13 DeMarvion Overshown, LB

Games/Starts: 2024-13/12-IR **Career-13/12** 

Last Game 2024 Career		Tackle Asst 40 40	- To RESI - 9	ERVE 15	<b>Sks/ Yds</b> E/INJURE 5.0(-32) 5.0(-32)	<b>TkI/ Loss</b> D - Knee 3(-8) 3(-8)	<b>QB Prs</b> 16 16	<b>PBU</b> 4 4		<b>FR</b> 1-1 1-1
Last Game 2024 Career	<b>No.</b> 1 1	Int Yds. 23 23	23.0 23.0 23.0			<b>No.</b> 1 1	Fumble Yds.	<b>Recove Avg.</b> 0.0 0.0 0.0	ries Lg 0	<b>TD</b> 0 0

Special Teams												
	Solo	Asst -	Tot	FF	FR	BP	BFG	BXP				
Last Game												

2 -

• Placed on Reserve/Injured with a knee injury on Dec. 14. at Cleveland (9/8) Made his NFL debut and first career start at linebacker. Recorded nine tackles, one sack and a quarterback pressure while also notching two special teams tackles. The last Cowboys player to record a sack in his NFL debut was Charles Tapper in 2017 against the N.Y. Giants (9/10).

- vs. New Orleans (9/15) Played in a reserve role at linebacker where
- he registered five tackles.

  vs. Baltimore (9/22) Made his second start at linebacker where he tallied six tackles and saw some action on special teams.
- at N.Y. Giants (9/26) Tallied nine tackles and one pass breakup while also making one special teams tackle.
- at Pittsburgh (10/6) Registered nine tackles, two pressures and a pass breakup while also adding a special teams tackle.

  vs. Detroit (10/13) Recorded five tackles, one quarterback pressure
- and his first career forced fumble.
- at San Francisco (10/27) Made eight tackles and also added one sack and a quarterback pressure.
- at Atlanta (11/3) Logged seven tackles, three tackles for loss and one
- quarterback pressure.

  vs. Philadelphia (11/10) Registered a career-high 10 tackles, 2.0 sacks and two quarterback pressures before leaving in the middle of the third quarter due to a knee injury. Tallied a career-high 2.0 sacks in the first half against Philadelphia, his first career multi-sack game. He is the 12th Cowboys player since 1982 with a 2.0-sack game in his first nine career contests. The last was Sam Williams in 2022 (vs. Detroit 10/23).
- vs. Houston (11/18) Tallied six tackles and two quarterback pressures. at Washington (11/24) Logged four tackles, one sack and three quarterback pressures. Boasts 5.0 sacks on the season, the second-most terback pressures. sacks in the first 11 career games since 1982, trailing only Micah Parsons (8.0 sacks).
- vs. N.Y. Giants (11/28) Tied the team lead with 10 tackles while also adding a pick-six, one pass breakup and a fumble recovery. Picked off Drew Lock in the second quarter and returned it 23 yards for a touchdown, his first career interception and touchdown. The touchdown was down, his first career interception and touchdown. The touchdown was Dallas' first defensive score since DaRon Bland's Thanksgiving pick-six against Washington last season (11/23). Became the first Cowboys player since Roy Williams (12/2/02 at Was) to record a pick-six and a fumble recovery in the same game, and the fifth Cowboy to ever achieve the feat, joining Deion Sanders (9/21/98 at NYG), Kevin Smith (12/18/93 at NYJ) and Jim Jeffcoat (11/2/87 vs NYG). He is only the second player in NFL history to register both a pick-six and a fumble recovery on Thanksgiving Day, joining Charles Woodson (11/26/09 at Det)
- vs. Cincinnati (12/9) Registered seven tackles, three quarterback pressures and added one pass breakup before exiting the game in the fourth quarter with a knee injury.

## 11 Micah Parsons, DE

Games/Starts: 2024-10/10 Career-60/60

	Tackle	es		Sks/	Tkl/	QB		
Solo	Asst	_	Tot	Yds	Loss	Prs	PBU	FF-FR
Last Game1	1	_	2	2.0(-11)		5		
<b>2024</b> 13	15	-	28	8.5(-57)	1(-4)	58	1	1-0
<b>Career</b> 126	76	-	202	49.0(-382)	25(-66)	260	9	8-4

Interceptions **Fumble Recoveries** TD Yds. Avg. Lg TD Yds. Avg. Lg 36

- at Cleveland (9/8) Recorded three tackles, one sack, 11 pressures and one pass breakup. With his sack, has recorded 4.0 career sacks in season openers. Tallied at least 1.0 sack in three consecutive season openers.
- vs. New Orleans (9/15) Notched four tackles and three pressures.

vs. Baltimore (9/22) Registered seven tackles, a season high, and

three quarterback pressures.

at N.Y. Giants (9/26) Tallied four tackles, one tackle for loss and four quarterback pressures. Part of a defensive line that halted the Giants running game to 1.08 yards-per-carry, the sixth-lowest allowed rushing average in franchise history.

at Pittsburgh (10/6), vs. Detroit (10/13), at San Francisco

(10/27) and at Atlanta (11/3) Inactive/Injured - Foot.

vs. Philadelphia (11/10) Logged 2.0 sacks, five quarterback pressures and a forced fumble. Recorded his 14th career multi-sack game, tied for the fourth-most multi-sack games through a players first 54 career games in NFL history, trailing only Reggie White (21 games), Aldon Smith (17) and Richard Dent (15). Marked his first game with at least 2.0 sacks since a 2.5-sack performance in 2023 at Carolina (11/19).

vs. Houston (11/18) Notched two tackles and seven pressures.
at Washington (11/24) Recorded six tackles, 2.0 sacks and four pressures. Tallied his 15th career multi-sack game, which surpassed Randy White for the fourth-most multi-sack games by a Cowboy since 1982, tabling De March (28, 28) impleffed (10) and Cord Ellie trailing DeMarcus Ware (28 games), Jim Jeffcoat (19) and Greg Ellis (19).

Micah Parsons, cont.

vs. N.Y. Giants (11/28) Registered 1.5 sacks against the Giants, his third multi-sack game in his last four contests. He leads Dallas with 6.5 sacks this season. Recorded at least 1.0 sacks in each of his first four Thanksgiving games, becoming the fifth Cowboys player since 1982 with a sack in four consecutive Thanksgiving appearances, joining Greg Ellis (2004-08), Ed "Too Tall" Jones (1982-85), Tony Tolbert (1990-93) and Randy White (1982-85). Tallied his 16th career game with at least 1.5 sacks surpassing Andre Tippett for the fifth-most multi-sack games in the first four seasons of a career.

vs. Cincinnati (12/9) Recorded 11 quarterback pressures.

at Carolina (12/15) Tallied two tackles, 2.0 sacks and five quarterback pressures in his 60th career game. This marked his fourth multisack game in 2024, tied with Trey Hendrickson for the second-most in the NFL in 2024. Only Danielle Hunter, with five, has more. Recorded his 17th career multi-sack game, tied with Myles Garrett for the second-most multi-sack games since Parsons was drafted in 2021. Only T.J. Watt (18 games) has more during that span. Parsons' 17 career multi-sack games are tied with Aldon Smith and J.J. Watt for the third-most multi-sack games in an NFL player's first four season. Only Reggie White (23 games) and Richard Dent (18 games) have more. Parsons has 5.5 career sacks against Carolina, the most against any non-divisional opponent he has faced in his career.

#### 4 Dak Prescott, QB

Games/Starts: 2024-8/8-IR Career-122/122

**Passing** Yds Pct Yds/Att TD Int Lng Att Com Sk/Yds Rtng Last Game .... RESERVE/INJURED - Hamstring **2024**......286 185 1,978 64.7 6.9 11 86.0 **Career**......4,159 2,780 31,437 66.8 7.6 213 82 92t 256/1,529 98.1

Att.		ushing Ava.	Rec.		eiving Ava.	Ια	TD		
Last Game	ius.	Avg.	-y	TD	1100.	i uo.	Avg.	-y	10
<b>2024</b> 13	54	4.2	22	1					
<b>Career</b> 420	1,938	4.6	42	29	1	11	11.0	11t	1

- Had season ending surgery on his hamstring and placed on Reserve/ Injured on Nov. 18
- at Cleveland (9/8) Opened the season 19-of-32 (59.4) for 179 yards with one touchdown and no interceptions after signing a four-year extension prior to kickoff. Added one rush for three yards and a first down. Won back-to-back season openers for Dallas for the first time

vs. New Orleans (9/15) Completed 27-of-39 passes (69.2) for 293 yards, one touchdown and two interceptions while also adding two

rushes for 12 yards

- vs. Baltimore (9/22) Completed 28-of-53 passes for 379 yards and two touchdowns while adding a rushing touchdown. Achieved his 27th career 300-yard passing game, second in franchise history behind Tony Romo (46 games). Surpassed 30,000 career passing yards to become the ninth quarterback in NFL history to reach the mark in his first 117 career games. Recorded his 21st career game with a rushing touchdown and a passing touchdown in the same game, most in franchise history and second-most among NFL quarterbacks since 2016 (Josh Allen, 37 games). With his two rushes, Prescott (412) passed Roger Staubach (410) for the most rush attempts by a quarterback in franchise history
- at N.Y. Giants (9/26) Went 22-of-27 (81.5%) for 221 yards and two touchdowns while recording a 125.5 passer rating, his highest in a game since the 2023 Thanksgiving matchup against Washington (142.1). This marked his 62nd career game with a 100.0 passer rating, second in franchise history behind Tony Romo (67 games). Won 13 consecutive starts against the New York Giants, becoming the fourth quarterback in NFL history to register 13 consecutive wins against an opponent. With his two passing touchdowns, has thrown 29 career touchdowns against the Giants, the most against any opponent
- at Pittsburgh (10/6) Completed 29-of-42 pass attempts (69.0%) for 352 yards with two touchdowns and two interceptions. Led a 15-play, 70-yard game-winning drive to seal the Cowboys victory. Notched his 23rd career game-winning drive, fifth among NFL quarterbacks since he was drafted in 2016. Tallied his second 300-yard passing game of the season, becoming one-of-four quarterbacks to have multiple 300-yard passing games in 2024. Improved his career record in primetime games to 26-11 (.703) and is one-of-four quarterbacks with a winning percentage of .700-or-higher in primetime starts since 1970 (minimum 25 starts), joining Steve Young (.767, 23-7), Joe Montana (.733, 22-8) and Peyton Manning (.723 47-18).

vs Detroit (10/13) Went 17-of-33 (51.5%) for 178 yards with two interceptions in his 120th career game while also adding one rush for one yard.

at San Francisco (10/27) Completed 25-of-38 pass attempts for 243

yards with two touchdowns and two interceptions. at Atlanta (11/3) Finished 18-of-24 (75.0%) for 133 yards and a touchdown while rushing three times for a season-high 30 yards. Prescott's 22-yard run in the second quarter tied the fifth-longest of his career and the longest since a 22-yard rush in 2023 at Miami (12/24). He finished with a 101.6 passer rating, his 63rd career game with a 100.0 rating-or-better, second in team history behind Tony Romo (67 games). Left the game in the fourth quarter with a hamstring injury. vs. Philadelphia (11/10) Inactive/Injured - Hamstring.

# 76 Asim Richards, T Games/Starts: 2024-11/1 Career-19/1

- Placed on Reserve/Injured with a high-ankle sprain on Nov. 27.
- at Cleveland (9/8) Served in a reserve role on the offensive line contributing mostly on special teams.

  vs. New Orleans (9/15) Saw limited action on special teams in his 10th
- career game.

- vs. Baltimore (9/22) Contributed in a limited capacity on special teams. at N.Y. Giants (9/26) Saw minimal action on special teams. at Pittsburgh (10/6) Contributed on special teams. vs Detroit (10/13) Relieved Tyler Smith at left tackle a few minutes into the fourth quarter when Cooper Rush entered the game.
- at San Francisco (10/27) Saw limited action on special teams. at Atlanta (11/3) Played on special teams and saw limited action as a reserve táckle.
- vs. Philadelphia (11/10) Made his first NFL start at left tackle in place of an injured Tyler Guyton where he blocked for an offense that recorded 146 net yards with 97 yards on the ground.
- vs. Houston (11/18) Stepped in when Tyler Guyton left the game with a shoulder injury early in the fourth quarter and also contributed on special teams.
- at Washington (11/24) Stepped in for Tyler Guyton on 22 snaps in the second half where he helped block for an offense that amassed 332 net yards with 91 yards on the ground and 19 first downs.

#### 10 Cooper Rush, QB

Games/Starts: 2024-10/6 Career-36/12

Passing										
Att	Com	Yds	Pct	Yds/Att	TD	Int	Lng	Sk/Yds	Rtng	
Last Game29	18	214	62.1	7.4	3	0	28	1/15	119.0	
<b>2024</b> 245	146	1,405	59.6	5.7	10	3	64t	11/82	84.1	
Career481	289	3,024	60.1	6.3	18	8	73t	22/158	83.9	

	R	ushing				Rece	eiving			
Att.	Yds.	Avg.	Lg	TD	Rec.	Yds.	Avg.	Lg	TD	
Last Game 4	5	1.3	9	0			·	•		
<b>2024</b> 22	20	0.9	9	0						
Career 54	26	0.5	15	0						

- at Cleveland (9/8) Entered the game in the fourth quarter on the final possession and took a knee to secure the Cowboys victory.
- vs. New Orleans (9/15) Came into the game late in the fourth quarter on the Cowboys last possession where he completed one pass for six yards.
- vs. Baltimore (9/22), at N.Y. Giants (9/26) and at Pittsburgh
- (10/6) Did not play.

  vs Detroit (10/13) Entered the game early in the fourth quarter where he completed 8-of-11 passes for 46 yards and an interception while also adding one rush for two yards. at San Francisco (10/27) Did not play.

- at Atlanta (11/3) Came in for Dak Prescott (hamstring) in the fourth quarter and completed 13-of-25 passes (52.0) and one touchdown while also adding one rush for four yards in his 30th career game.
- vs. Philadelphia (11/10) Started his first NFL game since 2022 where he completed 13-of-23 passes for 45 yards and no interceptions. vs. Houston (11/18) Made his second consecutive start where he set
- career-bests in passing yards (354) and pass attempts (55) while also throwing one touchdown and one interception. His 64-yard touchdown to KaVontae Turpin was the second-longest completion of his career, trailing only a 73-yard touchdown throw to Cedrick Wilson in 2021 at Minnesota (10/31).

Cooper Rush, cont. **at Washington (11/24)** Completed 24-of-32 passes for 247 yards and two touchdowns while also recording a career-high 117.6 passer rating (min. of 10 pass attempts). Tallied a career-high 75.0% completion percentage (min. 10 attempts). Rush now has 13 career passing touchdowns, passing Jason Carrett for 15th in Cowboys history. touchdowns, passing Jason Garrett for 15th in Cowboys history. vs. N.Y. Giants (11/28) Made his 10th career start where he com-

pleted 21-of-36 passes for 195 yards and one touchdown with no

interceptions

vs. Cincinnati (12/9) Completed 16-of-31 passes for 183 yards with two touchdowns and one interception while adding two rushes for five

at Carolina (12/15) Finished 18-of-29 (62.1%) for 214 yards with three touchdowns and no interceptions to achieve a career-high 119.0 passer rating. Recorded his first career three-touchdown game.

### 86 Luke Schoonmaker, TE

Games/Starts: 2024-14/5 Career-31/5

Receiving Rec. Yds. Lg Avg.

<b>2024</b>	24 2		9.3 9.0	24 24	1 3				
	Solo	Special Asst			FF	FR	ВР	BFG	ВХР
Last Game	0	1	_	1					
2024	1	2	_	3					
Career	3	2	_	5					

at Cleveland (9/8) Played on offense and contributed on special teams in the season opener.

vs. New Orleans (9/15) Made his first NFL start at tight end and tallied six receptions for 43 yards - both career highs. Also saw limited action on special teams.

vs. Baltimore (9/22) Saw action in his 20th career game at tight end, notching one reception for five yards, while also contributing on special teams.

at N.Y. Giants (9/26) Contributed as a reserve tight end and saw action on special teams

at Pittsburgh (10/6) Played as a reserve where he caught one pass for

eight yards and saw action on special teams. vs. Detroit (10/13) Saw action as a reserve tight end and also contributed on special teams.

at San Francisco (10/27) Contributed on special teams. at Atlanta (11/3) Played on special teams.

vs. Philadelphia (11/10) Made his second career start and also contributed on special teams.

vs. Houston (11/18) Tied a career-best six receptions for a career-high

at Washington (11/24) Made his third career start where he caught three passes for 55 yards and one touchdown while also making one special teams tackle

vs. N.Y. Giants (11/28) Led the team in receptions (five) for 33 yards in his second consecutive start at tight end.

vs. Cincinnati (12/9) Started his fifth career game at tight end where he reeled in two catches for 22 yards and made one special teams tackle

at Carolina (12/15) Played as a reserve on offense while also contributing on special teams where he made one tackle.

## 65 Dakoda Shepley, G

Career-14/0 Games/Starts: 2024-1/0

at Carolina (12/15) Elevated from the practice squad where he contributed on the field goal unit for special teams and played a series on offense.

## 44 Trent Sieg, LS

Games/Starts: 2024-13/0 Career-111/0 Coopiel Teams

Special lealis											
	Solo	Asst	_	Tot	FF	FR	BP	BFG	BXP		
Last Game											
2024	2	1	_	3							
Career	5	4	_	9							

at Cleveland (9/8) Contributed clean snaps on six punts, four field goals and three extra points while also making two special teams tack-

vs. New Orleans (9/15) Added clean snaps on four field goals, one PAT and one punt.

vs. Baltimore (9/22) Tallied clean snaps in his 100th career game on

four punts, two field goals and one extra point.

at N.Y. Giants (9/26) Contributed clean snaps on three field goals, three punts and two extra points.

at Pittsburgh (10/6) Snapped on three field goals, two extra points and one punt.

vs. Detroit (10/13) Added clean snaps on three field goals and two

at San Francisco (10/27) Contributed cleans snaps on four punts, three extra points and one field goal.
at Atlanta (11/3) Tallied clean snaps on three punts, two field goals,

one extra point in his 105th career game.

vs. Philadelphia (11/10) Snapped for six punts and two field goals.

vs. Houston (11/18) Added clean snaps for two punts, two field goals and one extra point

at Washington (11/24) Contributed snaps on six punts, four field goals and two extra points.

vs. N.Y. Giants (11/28) Tallied clean snaps on five punts, two field goals and three PATs

vs. Cincinnati (12/9) Added clean snaps on four punts, two field goals and two PATs

at Carolina (12/15) Contributed clean snaps on four field goals, two punts and three PATs.

## 58 Mazi Smith, DT

Games/Starts: 2024-14/14 Career-31/17

	Tackles		Sks/	Tkl/	QB		
Solo	Asst -	Tot	Yds	Loss	Prs	PBU	FF-FR
Last Game1	0 -	1					
<b>2024</b> 18	18 –	35	0.5(-4)	3(-5)	4		
<b>Career</b> 26	24 -	50	1.5(-13)	5(-10)	9		

at Cleveland (9/8) Started at defensive tackle where he contributed to a defense who allowed 54 total yards and just one first down in the first half, its lowest since 2023 against the N.Y. Giants (11/12; 27 yards).

vs. New Orleans (9/15) Made his fifth career start at defensive tackle where he registered one stop.

vs. Baltimore (9/22) Played in his 20th career game where he tallied three tackles.

at N.Y. Giants (9/26) Registered four tackles while also adding one tackle for loss and a quarterback pressure. Part of a defensive line that halted the Giants running game to 1.08 yards-per-carry, the sixth-lowest allowed rushing average in franchise history. at Pittsburgh (10/6) Tallied four tackles. vs. Detroit (10/13) Recorded three tackles.

at San Francisco (10/27) Made three tackles and added a quarterback pressure

at Atlanta (11/3) Started on the defensive line in his 25th career game. vs. Philadelphia (11/10) Logged four tackles, one tackle for loss and

a quarterback pressure.

vs. Houston (11/18) Registered a season-high five tackles.

at Washington (11/24) Tallied four tackles, one tackle for loss and a quarterback pressure

vs. N.Y. Giants (11/28) Recorded two tackles and a half sack. vs. Cincinnati (12/9) Notched two tackles in his 30th career game. at Carolina (12/15) Logged one tackle.

# 73 Tyler Smith, G Games/Starts: 2024-13/13 Caree

Career-44/44

at Cleveland (9/8) Started at left guard and blocked for an offense that tallied 265 net yards and 102 yards on the ground.

vs. **New Orleans (9/15)** Blocked for an offense that registered 353 net

vs. New Orleans (9/15) blocked for all offense that registered 353 flet yards with 68 on the ground.

vs. Baltimore (9/22) Helped the offense log 412 net yards and 26 first downs. Allowed Prescott to pass for 379 yards and two touchdowns.

at N.Y. Giants (9/26) Assisted an offense that netted 293 yards and allowed Prescott to pass for 227 yards and two touchdowns.

at Pittsburgh (10/6) Started at left guard but then shifted to left tackle when Tyler Guyton left the game with a knee injury in the second quarter and blocked for an offense that recorded a season-kinh 445 net ter and blocked for an offense that recorded a season-high 445 net yards while adding 25 first downs and 109 yards on the ground.

Tyler Smith, cont.

- vs. Detroit (10/13) Started at left tackle in place of Tyler Guyton and helped the offense log 251 net yards and 53 yards on the ground. at San Francisco (10/27) Blocked for an offense that generated 292
- net yards with 56 yards on the ground and three touchdowns. at Atlanta (11/3) Assisted an offense that netted 378 total yards with

a season high 137 yards on the ground. vs. Philadelphia (11/10) Blocked for an offense that recorded 146 net

yards with 97 yards on the ground.

vs. Houston (11/18) Helped the offense log 388 net yards with 79 yards on the ground and 24 first downs.

at Washington (11/24) Inactive/Injured - Ankle/Knee.

vs. N.Y. Giants (11/28) Assisted an offense that recorded 317 yards with 122 yards on the ground and allowed Cooper Bush to pass for

with 122 yards on the ground and allowed Cooper Rush to pass for 195 yards and one touchdown without being sacked.

vs. Cincinnati (12/9) Contributed to an offense that recorded 322 total yards with a season-high 156 yards on the ground.

at Carolina (12/15) Blocked for an offense that generated 410 net yards with a season-high 211 yards on the ground, three touchdowns and 24 first downs.

## 89 Brevyn Spann-Ford, TE

Games/Starts: 2024-14/0 Career-14/0

	Re	eceiving	1					
Rec.	Yds.	Avg.	Lg	TD				
Last Game1	2	2.0	2	0				
<b>2024</b> 9	88	9.8	18	0				
	Spec	cial Tea	ms					
Sol		st -		FF	FR	BP	BFG	BXP
Last Game								
2024	l :	1 –	2					

at Cleveland (9/8) Made his NFL debut at tight end where he served as

a blocker and played on special teams.

vs. New Orleans (9/15) Contributed on offense at tight end and saw

limited action on special teams.

vs. Baltimore (9/22) Saw limited action on offense and special teams.

at N.Y. Giants (9/26) Assisted on offense and special teams in a lim-

at Pittsburgh (10/6) Recorded his first career receptions as a Cowboy, reeling in two receptions for 20 yards.

vs. Detroit (10/13) Saw action on offense as a reserve tight end and also contributed on special teams. at San Francisco (10/27) Contributed as a reserve tight end on of-

fense and also saw action on special teams.

at Atlanta (11/3) Played as a reserve tight end and also saw action on special teams

vs. Philadelphia (11/10) Saw action as a reserve and also contributed on special teams

vs. Houston (11/18) Reeled in a career-best four receptions for a career-high 42 yards and four first downs. at Washington (11/24) Caught two passes for 24 yards as a reserve

tight end.

vs. N.Y. Giants (11/28) Played as a reserve on offense while also contributing on special teams where he made one tackle.

vs. Cincinnati (12/9) Saw action as a reserve on offense and also

contributed on special teams where he made one tackle. at Carolina (12/15) Contributed as a reserve on offense, catching one pass for two yards while also seeing action on special teams.

## 78 Terence Steele, T

Games/Starts: 2024-14/14 Career-76/71

at Cleveland (9/8) Started the season opener at right tackle and blocked for an offense that tallied 265 net yards and 102 yards on the ground.

vs. New Orleans (9/15) Blocked for an offense that registered 353 net yards with 68 on the ground.
vs. Baltimore (9/22) Helped the offense log 412 net yards and 26 first downs in his obtdowns. Allowed Prescott to pass for 379 yards and two touchdowns.

at N.Y. Giants (9/26) Assisted an offense that netted 293 yards and

allowed Prescott to pass for 227 yards and two touchdowns. **at Pittsburgh (10/6)** Blocked for an offense that recorded a season high 445 net yards while adding 25 first downs and 109 yards on the

vs. Detroit (10/13) Helped the offense log 251 net yards and 53 yards on the ground.

at San Francisco (10/27) Blocked for an offense that generated 292 net yards with 56 yards on the ground and three touchdowns.

at Atlanta (11/3) Assisted an offense that netted 378 total yards with a season high 137 yards on the ground in his 70th career game.

vs. Philadelphia (11/10) Blocked for an offense that recorded 146 net

yards with 97 yards on the ground.

vs. Houston (11/18) Helped the offense log 388 net yards with 79 yards on the ground and 24 first downs.

at Washington (11/24) Blocked for an offense that amassed 332 net

yards with 91 yards on the ground and 19 first downs.

vs. N.Y. Giants (11/28) Assisted an offense that recorded 317 yards with 122 yards on the ground and allowed Cooper Rush to pass for 195 yards and one touchdown without being sacked.

vs. Cincinnati (12/9) Contributed to an offense that recorded 322 total yards with a season-high 156 yards on the ground.

at Carolina (12/15) Blocked for an offense that generated 410 net yards with a season-high 211 yards on the ground, three touchdowns and 24 first downs.

## 81 John Stephens, TE

Games/Starts: 2024-0/0-IR Career-0/0

		Re	ceiving		
	Rec.	Yds.	Avg.	Lg	TD
ast Game		RESERV	E/INJUF	RED - k	<nee< th=""></nee<>
2024					
Career					

Solo

I - - 4 C - - - -

2024.....

Career .....

Asst -

 Tore the ACL in his left knee during practice and was placed on Reserve/ Injured for the rest of the season on Oct. 26.

at Cleveland (9/8), vs. New Orleans (9/15), vs. Baltimore (9/22) Inactive/Injured - Hamstring

at N.Y. Giants (9/26), at Pittsburgh (10/6) and vs. Detroit (10/13) Inactive.

#### 30 Juanyeh Thomas, S Games/Starts: 2024-11/0 Career-27/1

Tackles Sks/ TkI/ ΩR Solo Asst -Tot Yds Loss Prs **PBU** FF-FR INACTIVE/INJURED - Knee Last Game..... 2 **2024**......4 6 Career .....17 8 25 5 **Special Teams** 

No.		 eturns g. FC	Lg	TD	No.	 Returns Avg. Lo	j TD
2024 Career	5	- 1		1		1	

Tot

FF

FR

RP

187

187

**RFG** 

26.7 43t

**BXP** 

at Cleveland (9/8) Saw action in the season opener on defense where

he made one tackle and predominately played special teams.

vs. New Orleans (9/15) Registered his first stats as a returner, returning four kickoffs for 86 yards (21.5 avg) while also seeing limited action as a reserve safety.

vs. Baltimore (9/22) Fielded two kickoff returns for 58 yards (29.0

avg), while also registering two special teams tackles. at N.Y. Giants (9/26) Contributed on special teams, making one tackle and forcing a fumble in his 20th career game.

at Pittsburgh (10/6) Primarily played on special teams and made two tackles.

vs. Detroit (10/13) Contributed on special teams and saw limited action on defense.

at San Francisco (10/27) Played on special teams, making two tackles and saw limited snaps on defense.

at Atlanta (11/3) Saw action on special teams before leaving the game in the fourth quarter after he was evaluated for a concussion after a

vs. Philadelphia (11/10) Inactive/Injured - Concussion.

vs. Houston (11/18) Recorded two defensive tackles and a pass break-

up while also contributing on special teams. **at Washington (11/24)** Tallied three tackles and one special teams tackle while also returning an onside kick in the fourth quarter for a 43yard touchdown. Marked his first career kick return for a touchdown. The last Cowboys player to return an onside kick for a touchdown was CeeDee Lamb in 2020 (vs. SF, 12/20). Juanyeh Thomas, cont.

- vs. N.Y. Giants (11/28) Saw action as a reserve on defense and contributed on special teams before suffering a knee injury early in the second quarter
- vs. Cincinnati (12/9) and at Carolina (12/15) Inactive/Injured Knee.

## 18 Jalen Tolbert, WR

Games/Starts: 2024-14/13 Career-39/20

	Receiving									
Rec.	Yds.	Avg.	Lg	TD						
Last Game1	11	11.Ŏ	11	1						
<b>2024</b> 40	462	11.6	48	5						
Career64	742	11.6	48	7						

**Special Teams** Solo Asst -Tot FR **BXP** Career 2 0 -

at Cleveland (9/8) Started at wide receiver where he caught one pass for 12 yards.

vs. New Orleans (9/15) Made a start at receiver where he tallied six receptions for 82 yards.
vs. Baltimore (9/22) Reeled in three receptions for 42 yards and his

first touchdown of the season on his 10th career start while also contributing on special teams.

at N.Y. Giants (9/26) Caught three passes for 24 yards.

- at Pittsburgh (10/6) Led all Cowboys receivers with seven receptions for 87 yards, both career-highs, in his 30th career game. Also reeled in a career-long 48-yard reception in the second quarter along with the game-winning touchdown. The touchdown pass with 20 seconds left was the fourth-latest go ahead score in team history (2015 Romo to Witten, :07, NYG, 1967 Reeves to Meredith, 10:, Was., 2007 Romo to Witten, :18, Det.) Four of his seven receptions resulted in a first down, a career-high.

  vs. Detroit (10/13) Reeled in four receptions for 43 yards and two first

- at San Francisco (10/27) Caught three passes for 44 yards. at Atlanta (11/3) Recorded three receptions for 19 yards and one

- vs. Philadelphia (11/10) Logged three receptions for 14 yards. vs. Houston (11/18) Tallied two catches for 21 yards. at Washington (11/24) Caught two passes for 22 yards and a touch-

- vs. N.Y. Giants (11/28) Recorded two catches for 41 yards. vs. Cincinnati (12/9) Played as a reserve on offense. at Carolina (12/15) Registered one catch for 11 yards and a touchdown in his 20th career start.

# 9 KaVontae Turpin, WR Games/Starts: 2024-14/1 Career-47/

Career-47/1

Rec.		eceiving Avg.	Lg	TD	Att.	Rus Yds. 27	shing Avg. 13.5	<b>Lg</b>	<b>TD</b>
<b>2024</b>	344 480	13.2 12.3	64t 64t	2 5	10 24	58 185	5.8 7.7	16 46	0
No.	Yds.		FC Lg	TD	No.	Yds.	Return Avg.	Lg	TD
<b>Last Game</b> 2 <b>2024</b> 15 <b>Career</b> 57	5 166 548		0 3 15 60t 33 60t		3 24 55	64 826 1,626	21.3 34.4 29.6	24 99t 99t	0 1 1
So		Sp sst –	ecial To	eams FF	FR	ВР	BFG	B)	(P

at Cleveland (9/8) Saw action on offense but predominately served as the teams KR/PR on special teams. Returned one kickoff for 34 yards and returned five punts for 96 yards and a touchdown. His 60yard punt return for a touchdown was the first touchdown return of his career and the longest punt return of his career. It was Dallas' first punt return for a touchdown since 2017, when Ryan Switzer had an 83-yard touchdown return against Washington (11/30). The last time Dallas had a punt return for a touchdown in the season opener was in 1992 when Kelvin Martin returned a punt for a touchdown against Washington (9/7). Turpin became the fourth player in Cowboys history to record a punt return touchdown, a rushing touchdown and a receiving touchdown with the team. Only Bob Hayes, Kevin Williams and Wane McGarity have accomplished all three.

vs. New Orleans (9/15) Played in his 35th career game where he primarily served as the teams returner, tallying one kickoff return for 35 yards. Also caught two passes for four yards and registered one

carry for two yards.

vs. Baltimore (9/22) Tallied career-highs in receptions (three) and receiving yards (51) while recording his fourth career touchdown recep-

tion, first of the season.

at N.Y. Giants (9/26) Served as the team's primary returner on where

he fair caught one punt and was a reserve receiver. at Pittsburgh (10/6) Reeled in a career-best four receptions for 50 yards, the second-most of his career. Added one kickoff return for 38

vs. Detroit (10/13) Made his first career start and caught four passes for 24 yards and added one rush attempt for six yards. Returned four kicks for 194 yards, the sixth-most kick return yards in a game in franchise history. The last Cowboys player with more kickoff return yards was Felix Jones in 2008 (247; vs. Phi 9/15). Returned a career-long 79-yard kick. His previous career-long kick return was 63 yards twice - 2023 against the LA Rams (10/29) and 2022 at Philadelphia (10/16). Averaged 48.5 yards-per-return on kickoffs, the highest kickoff return average in francisco (10/27) Caught one pass for 16 yards and tallied

one rush for 11 yards on offense while adding one punt return for 13 vards and five kickoff returns for 115 yards on special teams.

at Atlanta (11/3) Recorded three receptions for 36 yards while also notching three punt returns for 37 yards and one kick return for 28 yards on special teams

vs. Philadelphia (11/10) Served as the team's returner, returning two

kickoffs for 83 yards.

vs. Houston (11/18) Reeled in three receptions for a career-high 86 receiving yards. Caught a career-long 64-yard touchdown in the second quarter. His previous long was 34 yards against Washington. Also added two kick returns for 56 yards.

at Washington (11/24) Returned a 99-yard kickoff for a touchdown in the fourth quarter, his first career kickoff return touchdown. He is the second player in franchise history to record a rushing touchdown, receiving touchdown, punt return touchdown and kickoff return touchdown in a career, joining Kevin Williams. Turpin's 99-yard kick return for a touchdown was the team's first since Tony Pollard had a 100-yard kickoff return score in 2021 against Las Vegas (11/25) on Thanksgiv-

vs. N.Y. Giants (11/28) Recorded four catches for a team-leading 53

yards.

vs. Cincinnati (12/9) Tallied one catch for 16 yards and added two

rushes for 15 yards while also adding one punt return for 20 yards. at Carolina (12/15) Registered two carries for 27 yards while also adding three kickoff returns for 64 yards and two punt returns for five yards.

## 42 Deuce Vaughn, RB

Games/Starts: 2024-6/0 Career-13/0

	R	ushing			Receiving				
Att.	Yds.	Avg.	Lg	TD	Rec.	Yds.	Avg.	Lg	TD
Last Game			ĪN.	ACTIVE					
<b>2024</b> 11	33	3.0	7	0	3	18	6.0	8	0
<b>Career</b> 34	73	2.1	13	0	10	58	5.8	11	0
No.	Yds.	t Return Avg. F		g TD	No.	Kickoff Yds.	Return Avg.		TD
Career4	19	4.8	1 1	1 ()					

at Cleveland (9/8) Registered one carry for four yards and saw action

vs. New Orleans (9/15) Added four carries for 11 yards and one reception for six yards while seeing limited action on special teams. vs. Baltimore (9/22) Played in his 10th career game where he carried

the ball twice for five yards and added one reception for eight yards.

at N.Y. Giants (9/26) Saw limited action on offense and special teams. at Pittsburgh (10/6) and vs. Detroit (10/13) Inactive. at San Francisco (10/27) Did not play. at Atlanta (11/3) Saw limited snaps on special teams. vs. Philadelphia (11/10) Inactive. vs. Houston (11/18) Tallied four carries for 13 yards and added one

catch for four yards. at Washington (11/24), vs. N.Y. Giants (11/28), vs. Cincinnati (12/9) and at Carolina (12/15) Inactive.

### 41 Nick Vigil, LB

Games/Starts: 2024-13/0

Career-110/53

FR

BP

**BFG** 

**BXP** 

	fackles Asst –	Tot	Sks/ Yds	Tki/ Loss	QB Prs	PBU	FF-FR
<b>Last Game</b>			5.0(-22)	16(-56)	10	17	2-5

Interceptions **Fumble Recoveries** Avg. Avg. No. Yds. TD No. Yds. TD 24.0 13 Career ......3

**Special Teams** 

Solo Asst -Tot Last Game..... **2024**......2 15 -Career .....12 27

Signed to Dallas' active roster from the practice squad on Oct. 5.

- at Cleveland (9/8) Elevated from the practice squad and played on both defense and special teams, making his debut in a Cowboys uniform. Made two tackles, one on defense and the other on special
- vs. New Orleans (9/15) Elevated from the practice squad for the second time this season where he saw action on defense and special
- vs. Baltimore (9/22) Elevated from the practice squad for the third time where he played on special teams in his 100th career game and notched a special teams tackle.

at Pittsburgh (10/6) Contributed on special teams.
vs Detroit (10/13) Tallied two defensive tackles and also played on special teams.

- at San Francisco (10/27) Contributed on special teams. at Atlanta (11/3) Played on special teams where he tallied two tackles. vs. Philadelphia (11/10) Saw action as a reserve linebacker where he tallied two tackles and contributed on special teams.
- vs. Houston (11/18) Played on multiple phases of special teams where he recorded one tackle
- at Washington (11/24) Contributed on special teams where he assisted on one tackle.

vs. N.Y. Giants (11/28) Saw action on special teams.
vs. Cincinnati (12/9) Was a key contributor on special teams.
at Carolina (12/15) Contributed on special teams in his 110th career game.

## 79 Matt Waletzko, T

Games/Starts: 2024-5/0

Career-9/0

at Cleveland (9/8), vs. New Orleans (9/15), vs. Baltimore (9/22), at N.Y. Giants (9/26), at Pittsburgh (10/6), vs. Detroit (10/13), at San Francisco (10/27) and at Atlanta (11/3) Inactive. vs. Philadelphia (11/10) Played one offensive snap as a reserve. vs. Houston (11/18) Inactive.

Career .....1

at Washington (11/24) Played one special teams snap as a reserve.
vs. N.Y. Giants (11/28) Played two offensive snaps as a reserve and added protection on the field goal unit for special teams.

vs. Cincinnati (12/9) Contributed on the field goal unit for special

at Carolina (12/15) Saw action on field goal unit for special teams and played a series on the offensive line in the fourth quarter.

## 92 Carlos Watkins, DT

Games/Starts: 2024-13/0 Career-84/37

	olo	Tackle Asst	Tot	SI Yo	(s/ Is	Tkl/ Loss	QB Prs	PBU	FF-FR
<b>Last Game</b>	.3		12 155	6.0(	-29)	16(-46)	2 14	7	1-3
	No.	In Yds.	eptior Avg.	ns Lg	TD	No.	Fumble F	Recover Avg.	ies Lg TD

Signed with Dallas on Sept. 18

- vs. Baltimore (9/22) Played in his first game back in a Cowboys uniform four days later as a reserve defensive lineman.
- at N.Y. Giants (9/26) Saw action as a reserve on the defensive line. at Pittsburgh (10/6) Recorded two tackles.

vs Detroit (10/13) Tallied one tackle and one quarterback pressure. at San Francisco (10/27) Made two tackles. at Atlanta (11/3) Played as a reserve and made one tackle.

- vs. Philadelphia (11/10) Logged a season-high four tackles on de-
- vs. Houston (11/18) Recorded two tackles as a reserve in his 80th career game
- at Washington (11/24) Played as a reserve defensive lineman and saw action on special teams
- vs. N.Y. Giants (11/28) Saw action as a reserve on defense where
- he logged one quarterback pressures and assisted on special teams. vs. Cincinnati (12/9) Played as a reserve defensive end and contributed on special teams
- at Carolina (12/15) Contributed as a reserve on the defensive line and also played on special teams.

# 91 Tyrus Wheat, DE Games/Starts: 2024-8/0 Career-2

Solo	Tackles Asst –	Tot	Sks/ Yds	TkI/ Loss	QB Prs	PBU	FF-FR
<b>2024</b>	7 – 7 –	13	0.5(0) 0.5(0)	1(-1) 1(-1)	7 7		
S	olo Asst		ecial Teams Tot FF	FR	ВР	BFG	ВХР
Last Game2024		_	1				
Career		_	5		1		

at Cleveland (9/8) Registered two tackles on defense and made one tackle on special teams

vs. New Orleans (9/15) Primarily played on special teams while also

tallying two tackles on defense.

vs. Baltimore (9/22) and at N.Y. Giants (9/26) Inactive.

at Pittsburgh (10/6) Saw a more prominent role on the defensive line when Marshawn Kneeland exited the game early with a knee injury. Capitalized on his reps, contributing four tackles, a half sack, one tackle for loss and three quarterback pressures.

- vs Detroit (10/13) Logged three tackles and two pressures. at San Francisco (10/27) Made two tackles and tallied a quarterback pressure.
- at Atlanta (11/3) Served as a reserve on the defensive line where he made one tackle and added one quarterback pressure.
- vs. Philadelphia (11/10) Played as a reserve defensive end and recorded one tackle
- vs. Houston (11/18) Saw limited action on special teams in his 20th career game.

at Washington (11/24) Inactive.
vs. N.Y. Giants (11/28) Did not play.
vs. Cincinnati (12/9) and at Carolina (12/15) Inactive.

## 54 Sam Williams, DE

Games/Starts: 2024-0/0-IR Career-32/0

Solo 2024	Tackles Asst –	<b>Tot</b>	Sks/ Yds	TkI/ Loss D - Knee	QB Prs	PBU	FF-FR
<b>Career</b> 20					37	1	2-3
Sol Career			al Teams FF	FR	<b>BP</b>	BFG	ВХР

• Tore the ACL in his left knee during a training camp practice. Underwent surgery later in the summer and spent the season on Reserve/Injured.

### 6 Donovan Wilson, S

Games/Starts: 2024-14/14

Career-	2n	/57
Cal CCI -	OU	/3/

BP

BFG

**BXP** 

Solo	Tackles Asst -		SI Yo	cs/ Is	Tkl/ Loss	QB Prs	PBU	FI	F-FR
Last Game5 202437 Career245	47 -				2(-2) 9(-21)	9 25	4 14		2-1 8-6
	Into	ception	10		E-	umble F			
No.	Yds.	Avg.	Lg	TD	No.	Yds.	Recovei Avg.	Lg	TD

at Cleveland (9/8) Started at safety where he recorded two tackles and a pass breakup.

**Special Teams** 

Tot

vs. New Orleans (9/15) Made his 45th career start where he tallied seven tackles one interception and a pass breakup.

Asst –

Solo

Career .....10

vs. Baltimore (9/22) Notched eight tackles, a season high. at N.Y. Giants (9/26) Registered six tackles and one quarterback pressure.

at Pittsburgh (10/6) Recorded seven tackles and one tackle for loss.

vs Detroit (10/13) Tallied six tackles and his first sack of the season for nine yards. Now has 9.5 career sacks, third-most by a Cowboys safety since 1982.

at San Francisco (10/27) Notched six tackles and added one quarter-back pressure in his 50th career start.

at Atlanta (11/3) Registered eight tackles, one tackle for loss, one quarterback pressure and a fumble recovery. The fumble recovery was recovered off a Carl Lawson strip sack, marking Wilson's sixth career fumble recovery

vs. Philadelphia (11/10) Logged four tackles and one quarterback pressure in his 75th career game.
 vs. Houston (11/18) Recorded six tackles, two quarterback pressures

and one pass breakup

at Washington (11/24) Tallied five tackles and two quarterback pressures while also adding one forced fumble that was recovered by Eric Kendricks. It marked his seventh career forced fumble, tied for fifth all-time among Cowboys defensive backs. vs. N.Y. Giants (11/28) Recorded five tackles, one sack and a pass

breakup. Registered the sack in the second quarter and now has 10.5

career sacks, fourth all-time by a Cowboys defensive back.

vs. Cincinnati (12/9) Registered eight tackles, a half sack, one pressure and a forced fumble. Achieved 11.0 career sacks, tied with Darren Woodson for third all-time by a Cowboys defensive back.

at Carolina (12/15) Logged six tackles in his 80th career game.