



WEEK 15 CANAGE RECEIVED TO THE SECOND SECON

LOS ANGELES **CHARGERS** @ LAS VEGAS **RAIDERS**THURS. DEC. 17, 2020 | 5:20 PM PT



GAME RELEASE

714.540.7100 **→** chargers.com **→** @chargers



Josh.Rupprecht@chargers.nfl.com

Jennifer.Rojas@chargers.nfl.com 🗲

Jamaal.LaFrance@chargers.nfl.com

Brock.Anderson@chargers.nfl.com

Danny.Markino@chargers.nfl.com

Lauren.Meyer@chargers.nfl.com

Lauren.Meyer@chargers.nfl.com

Ana.Spanos@chargers.nfl.com

The Los Angeles Chargers take on the Raiders on Thursday Night Football for the eighth time, kicking off at 5:20 p.m. PT from Allegiant Stadium. Joe Buck, Troy Aikman, Erin Andrews and Kristina Pink have the call on FOX while Matt "Money" Smith, Daniel Jeremiah and Shannon Farren will broadcast on the Chargers Radio Network airwaves on ALT FM-98.7. Adrian Garcia-Marquez and Francisco Pinto will present the game in Spanish on Que Buena FM 105.5/94.3.

Thursday marks the 122nd matchup in the series between the Chargers and Raiders. The Raiders are winners of the last three contests and hold a 62-54-2 record in the series. The Bolts are 27-32-1 all-time when they travel to play the Raiders. Seven of the last 10 matchups have been one-score games.

Los Angeles' win last week improved its all-time record in the Royal Blue Color Rush uniforms to 4-1. In 99 career games, Keenan Allen has hauled in 623 receptions, good for the most through the first 100 games of a career. Justin Herbert continued his Offensive Rookie of the Year-worthy campaign by registering his first gamewinning drive and tossing a pair of touchdowns in the Week 14 win. He now has 25 passing scores on the season, the fourth-most by a rookie in history, while his 3,467 yards through the air rank No. 10 all-time among rookies.

Las Vegas quarterback Derek Carr has led the team to a 7-6 record this year and is on pace to set a career-high mark with a 102.1 passer rating this season. Josh Jacobs ranks third in the AFC with 831 rushing yards, while Darren Waller is 16 receptions shy of being the sixth tight end in NFL history to post 100 catches in a season.

The Chargers close out the 2020 home slate in Week 16 against Denver. It will be the first time Los Angeles hosts the Broncos in its home finale. Kickoff from SoFi Stadium on Sunday, Dec. 27 is at 1:05 p.m. PT.

BY THE NUMBERS

- 3 After picking off his third pass of the season last week, Michael Davis is the first undrafted Bolt to intercept three passes in a season since 2008 (Stephen Cooper).
- 623 Keenan Allen reached 623 career receptions in his 99th game played last week. setting an NFL record for catches through the first 100 games of a career.
- With 25 touchdown passes on the year, Justin Herbert is just the fourth rookie in history to reach that mark. He is three passing scores from setting the alltime rookie record of 27 set by Baker Mayfield in 2018.

TELEVISION: FOX

Play-by-play: Joe Buck Analyst: Troy Aikman

Sidelines: Erin Andrews & Kristina Pink

CHARGERS RADIO: ALT FM-98.7

Play-by-play: Matt "Money" Smith Analyst: Daniel Jeremiah Sideline: Shannon Farren

NATIONAL RADIO: WESTWOOD ONE

Play-by-play: Ryan Radtke Analyst: Kurt Warner

SPANISH RADIO: QUE BUENA FM-105.5/94.3

Play-by-play: Adrian Garcia-Marquez Analyst: Francisco Pinto

CHARGERS MOBILE APP: Official team news, full game stats, live local Chargers games on the Chargers mobile app. For more details, visit Chargers.com/app.

*Geographic and device restrictions apply. Local & primetime games only. Data charges may apply.

REGULAR SEASON (4-9)

Wk	Date	Opponent	TV	Time*/Res.
1	Sun., Sept. 13	at Cincinnati	CBS	W, 16-13
2	Sun., Sept. 20	KANSAS CITY	CBS	L, 23-20 (OT)
3	Sun., Sept. 27	CAROLINA	CBS	L, 21-16
4	Sun., Oct. 4	at Tampa Bay	CBS	L, 38-31
5	Mon., Oct. 12	at New Orleans	ESPN	I L, 30-27 (OT)
6	_	BYE	_	_
7	Sun., Oct. 25	JACKSONVILLE	CBS	W, 39-29
8	Sun., Nov. 1	at Denver	CBS	L, 31-30
9	Sun., Nov. 8	LAS VEGAS	FOX	L, 31-26
10	Sun., Nov. 15	at Miami	CBS	L, 29-21
11	Sun., Nov. 22	N.Y. JETS	CBS	W, 34-28
12	Sun., Nov. 29	at Buffalo	CBS	L, 27-17
13	Sun., Dec. 6	NEW ENGLAND	CBS	L, 45-0
14	Sun., Dec. 13	ATLANTA	FOX	W, 20-17
15	Thurs., Dec. 17	at Las Vegas	FOX	5:20 p.m.
16	Sun., Dec. 27	DENVER	CBS	1:05 p.m.
17	Sun., Jan. 3	at Kansas City	CBS	10:00 a.m.
			*A	ll Times Pacific

HOME GAMES IN CAPS

2020 AFC WEST STANDINGS

Team	W	L	T	Pct.	PF	PA
Kansas City	12	1	0	.923	403	281
Las Vegas	7	6	0	.538	350	391
Denver	5	8	0	.385	257	347
L.A. Chargers	4	9	0	.308	297	362

Content Page	Content Page
	Michael Badgley Notes29
Raiders Series History3	Other Player Notes 30
The Matchup5	Career Stats vs. Raiders 32
Connections	2020 Statistics39
Tom Telesco8	2020 Game Summaries 41
Anthony Lynn10	Rosters & Transactions48
Team Notes11	Media Information 53
Justin Herbert Notes14	Supplemental Stats54
Keenan Allen Notes20	Chargers Records 71
Austin Ekeler Notes23	League Stats86
Joey Bosa Notes25	Last Week's Game Book 174
saac Rochell Notes28	Feature Stories 191

BREAKING DOWN THE 2020 SCHEDULE

	SERIES BREAKDOWN	2020 RECORD	NOTES
	ALL-TIME: 21-14-0 HOME: 11-7-0 AWAY: 10-7-0 LAST: W, 16-13 — 2020 at Bengals	OVERALL: 2-10-1 HOME: 2-4-0 AWAY: 0-6-1 2019 POSTSEASON: N/A	The game will mark the first time that Chargers have played in Cincinnati since 2015. The Chargers are 20-14 against the Bengals, including 9-7 on the road. The Bolts clinched the 2009 AFC West title with a 27-24 Week 15 win over Cincinnati.
	ALL-TIME: 55-64-1 HOME: 31-28-1 AWAY: 24-36-0 LAST: L, 23-20 (OT) — 2020 vs. Chiefs	OVERALL: 12-1-0 HOME: 5-1-0 AWAY: 7-0-0 2019 POSTSEASON: World Champions	The Chargers have won nine of the past 16 home games against the Chiefs, with an all-time regular-season home record of 31-27-1. Los Angeles looks to win at Kansas City for the second time in three years. Six of the past 10 games at Arrowhead Stadium have been decided by seven or fewer points.
	ALL-TIME: 1-6-0 HOME: 0-4-0 AWAY: 1-2-0 LAST: L, 21-16 — 2020 vs. Panthers	OVERALL: 4-9-0 HOME: 2-6-0 AWAY: 2-3-0 2019 POSTSEASON: N/A	Los Angeles hosts the Panthers for just the fourth time in history. In a road game in 2016, Hunter Henry caught his sixth touchdown of the season, making him the fourth tight end since 1990 to have six receiving scores in the first 12 games of a career.
	ALL-TIME: 8-4-0 HOME: 3-2-0 AWAY: 5-2-0 LAST: L, 38-31 — 2020 at Buccaneers	OVERALL: 8-5-0 HOME: 4-3-0 AWAY: 4-2-0 2019 POSTSEASON: N/A	With a regular-season record of 8-3 (.727) against the Buccaneers, the Bolts face off against the team they have the best winning percentage against. Los Angeles holds a 5-1 record in Tampa. The Chargers are 5-0 when scoring 25-plus points in the series.
	ALL-TIME: 7-6-0 HOME: 3-3-0 AWAY: 4-3-0 LAST: L, 30-27 (OT) — 2020 at Saints	OVERALL: 10-3-0 HOME: 5-1-0 AWAY: 5-2-0 2019 POSTSEASON: NFC Wild Card	The Chargers face the Saints for the 13th time in history, boasting a 7-5 all-time advantage. The October matchup is just the third between the teams in New Orleans since 1997. It marks the first-ever matchup between the teams on <i>Monday Night Football</i> .
	ALL-TIME: 9-3-0 HOME: 5-0-0 AWAY: 4-3-0 LAST: W, 29-39 — 2020 vs. Jaguars	OVERALL: 1-12-0 HOME: 1-6-0 AWAY: 0-6-0 2019 POSTSEASON: N/A	The Bolts have won eight of the 11 previous matchups in the series, including all four home games. Los Angeles won last year in Jacksonville by 35 points behind a record-setting performance from Austin Ekeler.
The state of the s	ALL-TIME: 52-68-1 HOME: 34-26-0 AWAY: 18-42-1 LAST: L, 31-30 — 2020 at Broncos	OVERALL: 5-8-0 HOME: 2-4-0 AWAY: 3-4-0 2019 POSTSEASON: N/A	The Bolts look to win in Denver for two out of three seasons for the first time since 2013. Eight of the last 10 matchups in the Mile High City have been decided by one score. The Chargers have posted 20-plus points in 10 of the past 14 home contests against the Broncos, including three of the last four.
RAIDERS	ALL-TIME: 54-65-2 HOME: 27-33-1 AWAY: 27-32-1 LAST: L, 31-26 — 2020 vs. Raiders	OVERALL: 7-6-0 HOME: 2-4-0 AWAY: 5-2-0 2019 POSTSEASON: N/A	The Chargers have won 12 of the past 17 home contests against the Raiders. Los Angeles had a 16-point home win in Week 5 of the 2018 season. 2020 will be the second-straight year the Bolts matchup with the Raiders on <i>Thursday Night Football</i> and will mark the eighth such game between the teams.
	ALL-TIME: 14-17-0 HOME: 10-8-0 AWAY: 4-9-0 LAST: L, 29-21 — 2020 at Dolphins	OVERALL: 7-6-0 HOME: 4-3-0 AWAY: 3-3-0 2019 POSTSEASON: N/A	Los Angeles plays in Miami for the second time in as many seasons. Last year, Los Angeles won 30-10 in September, the largest win for the Bolts in Miami and the largest in the series since a 25-point home win in 1993.
NEW YORK JETS	ALL-TIME: 23-12-1 HOME: 14-6-0 AWAY: 9-6-1 LAST: W, 34-28 — 2020 vs. Jets	OVERALL: 0-13-0 HOME: 0-7-0 AWAY: 0-6-0 2019 POSTSEASON: N/A	For the first time since 2014, Los Angeles will host the New York Jets. In that bout, the Chargers posted the only shutout in series history, 31-0. The Bolts have an all-time series record of 22-12-1, including wins in the last three matchups and five of the last six.
	ALL-TIME: 24-11-2 HOME: 13-5-1 AWAY: 11-6-1 LAST: L, 27-17 — 2020 at Bills	OVERALL: 10-3-0 HOME: 6-1-0 AWAY: 4-2-0 2019 POSTSEASON: AFC Wild Card	Winners of four-straight games against the Bills, Los Angeles visits Buffalo for the second time in three seasons. Over that four-game streak, the Chargers have picked off 10 Bills pass attempts. The Bolts are 11-5-1 in Buffalo, winning the 2018 matchup, 31-20.
100	ALL-TIME: 14-23-2 HOME: 6-11-1 AWAY: 8-12-1 LAST: L, 45-0 — 2020 vs. Patriots	OVERALL: 6-7-0 HOME: 4-2-0 AWAY: 2-5-0 2019 POSTSEASON: AFC Wild Card	The Week 13 matchup will be the Chargers' first home game against New England since 2014. The former AFL foes have split the last four Chargers home games in the series. The Bolts defeated the Patriots for the 1963 AFL title in a 41-point rout.
7	ALL-TIME: 3-8-0 HOME: 1-6-0 AWAY: 2-2-0 LAST: W, 20-17 — 2020 vs. Falcons	OVERALL: 4-9-0 HOME: 2-5-0 AWAY: 2-4-0 2019 POSTSEASON: N/A	Los Angeles faces off with the Falcons for the 11th time and the seventh time in California. In the most recent matchup in 2016, the Bolts went on the road to defeat the eventual NFC Champions by three points in overtime. Seven of the 10 games in series history were decided by one score.

CHARGERS-RAIDERS SERIES HISTORY

SERIES BREAKDOWN

All-Time Series Record54	-66-2
Regular Season Series Record54	-65-2
Chargers All-Time at Raiders27	7-32-1
Last Time at Raiders	26-24
Current Streak	ames
Last Meeting	31-26
Longest Chargers Win Streak 13 games (2003	3-09)
Longest Raiders Win Streak 10 games (197	2-77)
HC Anthony Lynn vs. L.V	. 4-3
Lynn All-Time vs. L.V.*	14-13
Most Career GP vs. L.V CB Chris Harris Ji	r. (17)
*Both as a Player and Coach (including years as assis	tant)

TEAM SUPERLATIVES AGAINST RAIDERS

Most Points Scored
Fewest Points Allowed 0 — Last: Sept. 11, 2006 at Oak.
Average Points Scored
Average Points Allowed
Most Points (Combined) 81 — Oct. 21, 1984 vs. Rai.^
Fewest Points (Combined) 6 − Oct. 5, 1975 vs. Oak.
Largest Margin of Victory 44 — Sept. 17, 1961 vs. Oak.
Most Total Net Yards 593 — Nov. 10, 1985 vs. Rai.^
Fewest Total Net Yards Allowed 58 — Sept. 22, 1961 at Oak.
Most Net Passing Yards 426 — Nov. 10, 1985 vs. Rai.^
Fewest Net Passing Yards Allowed 0 − Dec. 28, 2003 vs. Oak.
Most Rushing Yards 263 — Last: Dec. 28, 2003 vs. Oak.
Fewest Rushing Yards Allowed 2 — Oct. 22, 1961 at Oak.
Most Takeaways
Fewest Giveaways 0 — Last: Dec. 22, 2019 vs. Oak.
Most Team Penalties
Fewest Team Penalties 1 — Last: Dec. 4, 2005 vs. Oak.

MOST RECENT SINGLE-GAME HIGHS

Category	Date	Opp./Loc.	. Player	No.
Completions	Oct. 25, 2015	vs. Oak.	P.Rivers	38
Comp. Pct.*	Oct. 31, 2004	vs. Oak.	D.Brees	88.0
Passing Yards	Nov. 10, 1985	vs. Rai.^	D.Fouts	436
Passing TDs	Nov. 22, 1981	at Oak.	D.Fouts	6
Passer Rating*	Oct. 31, 2004	vs. Oak.	D.Brees	153.1
Rushing Yards	Dec. 28, 2003	vs. Oak.	L.Tomlinson	243
Rushing TDs	Oct. 14, 2007	vs. Oak.	L.Tomlinson	4
Receptions	Nov. 22, 1981	at Oak.	K.Winslow	13
Receiving Yards	Oct. 10, 2010	at Oak.	M.Floyd	213
Receiving TDs	Nov. 22, 1981	at Oak.	K.Winslow	5
Scrim. Yards	Dec. 28, 2003	vs. Oak.	L.Tomlinson	260
Scrim. TDs	Nov. 22, 1981	at Oak.	K.Winslow	5
Tackles	Nov. 7, 2019	at Oak.	D.Tranquill	14
Sacks	Dec. 30, 2007	at Oak.	J.Tucker	3.0
Interceptions	Nov. 27, 1995	vs. Oak.	D.Harper	3
FGs Made	Oct. 5, 1997	at Oak.	G.Davis	6
Net Punt Avg.**	Oct. 15, 2017	at Oak.	D.Kaser	55.8
		**	in. 20 Pass Att Min. Three (3)	Punts
		^L.	A. Raiders (198	32-94)

ALL-TIME GAMES AGAINST RAIDERS

Date	Opponent	Result	Venue
			L.A. Memorial Coliseum
			Candlestick Park
			Balboa Stadium
Oct. 22, 1961	. at Oakland	. W, 41-10	Candlestick Park
Sept. 30, 1962	. at Oakland	. W, 42-33	Frank Youell Field
Dec. 2, 1962	. vs. Oakland \ldots	. W, 31-21	Balboa Stadium
Oct. 27, 1963	. vs. Oakland \ldots	. L, 34-33	Balboa Stadium
Dec. 8, 1963	. at Oakland	. L, 41-27	Frank Youell Field
			Balboa Stadium
			Frank Youell Field
Sept. 19, 1965	. at Oakland	. W, 17-6	Frank Youell Field
			Balboa Stadium
Sept. 25, 1966	. at Oakland	. W, 29-20 O	akAlameda Co. Coliseum
Nov. 13, 1966	. vs. Oakland \ldots	. L, 41-19	Balboa Stadium
Oct. 29, 1967	. at Oakland	. L, 51-10 Oa	akAlameda Co. Coliseum
Dec. 3, 1967	. vs. Oakland \ldots	. L, 41-21	San Diego Stadium
Oct. 13, 1968	. at Oakland	. W, 23-14 O	akAlameda Co. Coliseum
Dec. 15, 1968	. vs. Oakland \ldots	. L, 34-27	San Diego Stadium
Oct. 26, 1969	. vs. Oakland \ldots	. L, 24-12	San Diego Stadium
			akAlameda Co. Coliseum
			San Diego Stadium
			akAlameda Co. Coliseum
Sept. 26, 1971	. vs. Oakland \ldots	. L, 34-0	San Diego Stadium
Nov. 21, 1971	. at Oakland	. L, 34-33 O	akAlameda Co. Coliseum
			akAlameda Co. Coliseum
			San Diego Stadium
			San Diego Stadium
			kAlameda Co. Coliseum
Oct. 13, 1974	. vs. Oakland \ldots	. L, 14-10	San Diego Stadium
Nov. 17, 1974	. at Oakland	. L, 17-10 Oa	akAlameda Co. Coliseum
Oct. 5, 1975	.vs. Oakland	. L, 6-0	San Diego Stadium
Oct. 26, 1975	. at Oakland	. L, 25-0 Oa	akAlameda Co. Coliseum
Oct. 10, 1976	. vs. Oakland \ldots	. L, 27-17	San Diego Stadium
Dec. 12, 1976	. at Oakland	. L, 24-0 Oa	akAlameda Co. Coliseum
Sept. 18, 1977	. at Oakland	. L, 24-0 Oa	akAlameda Co. Coliseum
Nov. 20, 1977	. vs. Oakland \ldots	. W, 12-7	San Diego Stadium
Sept. 10, 1978	.vs. Oakland	. L, 21-20	San Diego Stadium
Oct. 29, 1978	. at Oakland	. W, 27-23 0	akAlameda Co. Coliseum
Sept. 9, 1979	.vs. Oakland	. W, 30-10	San Diego Stadium
Oct. 25, 1979	. at Oakland	. L, 45-22 0	akAlameda Co. Coliseum

CHARGERS-RAIDERS SERIES HISTORY

ALL-TIME GAMES AGAINST RAIDERS

Opponent Venue **Date** Result Sept. 14, 1980 . . . vs. Oakland W, 30-24 (OT) . . Jack Murphy Stadium Oct. 12, 1980 at Oakland L, 38-24 . . Oak.-Alameda Co. Coliseum Jan. 11, 1981 vs. Oakland** L, 34-27 Jack Murphy Stadium Nov. 22, 1981.... at Oakland W, 55-21.. Oak.-Alameda Co. Coliseum Dec. 21, 1981 vs. Oakland W, 23-10 Jack Murphy Stadium Nov. 22, 1982 . . . at Los Angeles. . . L, 28-24 . . . L.A. Memorial Coliseum Jan. 2, 1983 vs. Los Angeles . . L, 41-34 Jack Murphy Stadium Dec. 1, 1983 vs. Los Angeles . . L, 42-10 Jack Murphy Stadium Dec. 18, 1983.... at Los Angeles... L, 30-14....L.A. Memorial Coliseum Sept. 24, 1984. . . at Los Angeles. . . L, 33-30 . . . L.A. Memorial Coliseum Oct. 21, 1984 vs. Los Angeles . . L, 44-37 Jack Murphy Stadium Oct. 28, 1985. . . . at Los Angeles. . . L, 34-21. . . . L.A. Memorial Coliseum Nov. 10, 1985. . . . vs. Los Angeles . . W, 40-34 (OT). . Jack Murphy Stadium Sept. 28, 1986. . . at Los Angeles. . . L, 17-13 L.A. Memorial Coliseum Nov. 20, 1986 . . . vs. Los Angeles . . L, 37-31 (OT) . . Jack Murphy Stadium Oct. 18, 1987 at Los Angeles. . . W, 23-17 . . . L.A. Memorial Coliseum Nov. 15, 1987 vs. Los Angeles . . W, 16-14 Jack Murphy Stadium Sept. 4, 1988. . . . at Los Angeles. . . L, 24-13. . . . L.A. Memorial Coliseum Nov. 6, 1988 vs. Los Angeles . . L, 13-3 Jack Murphy Stadium Sept. 10, 1989 . . . at Los Angeles. . . L, 40-14 . . . L.A. Memorial Coliseum Nov. 12, 1989 vs. Los Angeles . . W, 14-12 Jack Murphy Stadium Oct. 21, 1990....vs. Los Angeles...L, 24-9..... Jack Murphy Stadium Dec. 30, 1990 . . . at Los Angeles. . . L, 17-12 L.A. Memorial Coliseum Oct. 6. 1991 at Los Angeles. . . W, 21-13. . . . L.A. Memorial Coliseum Dec. 1, 1991 vs. Los Angeles . . L, 9-7 Jack Murphy Stadium Nov. 29, 1992 . . . vs. Los Angeles . . W, 27-3 Jack Murphy Stadium Dec. 20, 1992 . . . at Los Angeles. . . W, 36-14 . . . L.A. Memorial Coliseum Oct. 31, 1993 at Los Angeles. . . W, 30-23. . . L.A. Memorial Coliseum Nov. 21, 1993.... vs. Los Angeles .. L, 12-7..... Jack Murphy Stadium Sept. 25, 1994. . . at Los Angeles. . . W, 26-24. . . L.A. Memorial Coliseum Dec. 5, 1994 vs. Los Angeles . . L, 24-17 Jack Murphy Stadium Sept. 3, 1995.... at Oakland L, 17-7... Oak.-Alameda Co. Coliseum Nov. 27, 1995. . . . vs. Oakland W, 12-6 Jack Murphy Stadium Sept. 22, 1996...at Oakland W, 40-34.. Oak.-Alameda Co. Coliseum Oct. 21, 1996 vs. Oakland L, 23-14 Jack Murphy Stadium Oct. 5, 1997..... at Oakland W, 25-10.. Oak.-Alameda Co. Coliseum Nov. 16, 1997....vs. Oakland L, 38-13...... Qualcomm Stadium Oct. 11, 1998 at Oakland L, 7-6 . . Network Associates Coliseum Dec. 20, 1998 . . . vs. Oakland L, 17-10 Qualcomm Stadium Nov. 14, 1999. . . . at Oakland L, 28-9. . Network Associates Coliseum Dec. 26, 1999 . . . vs. Oakland W, 23-20. Qualcomm Stadium

ALL-TIME GAMES AGAINST RAIDERS

Date	Opponent	Result	Venue
Sept. 3, 2000	. at Oakland	. L, 9-6 Network Associates	Coliseum
Oct. 29, 2000	. vs. Oakland	. L, 15-13 Qualcomm	Stadium
Nov. 18, 2001	. at Oakland	L, 34-24Network Associate	s Coliseum
Dec. 15, 2001	.vs. Oakland	. L, 13-6 Qualcomm	Stadium
Oct. 20, 2002	. at Oakland	. W, 27-21 (OT) Network Asso	. Coliseum
Dec. 8, 2002	.vs. Oakland	. L, 27-7 Qualcomm	Stadium
Sept. 28, 2003.	. at Oakland	. L, 34-31 (OT) Network Asso	. Coliseum
Dec. 28, 2003	. vs. Oakland	. W, 21-14 Qualcomm	Stadium
Oct. 31, 2004	. vs. Oakland	. W, 42-14 Qualcomm	Stadium
Nov. 21, 2004	. at Oakland	. W, 23-17 McAfee	Coliseum
Oct. 16, 2005	. at Oakland	. W, 27-14 McAfee	Coliseum
Dec. 4, 2005	.vs. Oakland	. W, 34-10 Qualcomm	Stadium
Sept. 11, 2006	. at Oakland	. W, 27-0 McAfee	Coliseum
Nov. 26, 2006	. vs. Oakland	. W, 21-14 Qualcomm	Stadium
Oct. 14, 2007	. vs. Oakland	. W, 28-14 Qualcomm	Stadium
Dec. 30, 2007	. at Oakland	. W, 30-17 McAfee	Coliseum
Sept. 28, 2008.	. at Oakland	. W, 28-18 OakAlameda Co	. Coliseum
Dec. 4, 2008	. vs. Oakland	. W, 34-7 Qualcomm	Stadium
Sept. 14, 2009 .	. at Oakland	. W, 24-20 OakAlameda Co	. Coliseum
Nov. 1, 2009	. vs. Oakland	. W, 24-16 Qualcomm	Stadium
Oct. 10, 2010	. at Oakland	. L, 35-27 OakAlameda Co	. Coliseum
Dec. 5, 2010	.vs. Oakland	. L, 28-13 Qualcomm	Stadium
Nov. 10, 2011	.vs. Oakland	. L, 24-17 Qualcomm	Stadium
Jan. 1, 2012	. at Oakland	. W, 38-26O.co	Coliseum
Sept. 10, 2012	. at Oakland	. W, 22-14 O.co	Coliseum
		. W, 24-21 Qualcomm	
Oct. 6, 2013	. at Oakland	. L, 27-17 O.co	Coliseum
Dec. 22, 2013	. vs. Oakland	. W, 26-13 Qualcomm	Stadium
		. W, 31-28 O.co	
		. W, 13-6 Qualcomm	
		. L, 37-29 Qualcomm	
		. L, 23-20 (OT)O.co	
Oct. 9, 2016	. at Oakland	. L, 34-31 OakAlameda Co	. Coliseum
•		. L, 19-16 Qualcomm	
		. W, 17-16 OakAlameda Co	
		. W, 30-10 StubHı	
		. W, 26-10 StubHı	
		. W, 20-6 OakAlameda Co	
		. L, 26-24 Ring Central	
		. L, 24-17Dignity Health Sp	
Nov. 8, 2020	. vs. Las Vegas	. L, 31-26 SoF	i Stadium

Known as Oakland Raiders (1960-81 and 1995-2019) and Los Angeles Raiders (1982-94)

*Ties were not counted in winning percentage until the 1972 season. Ties prior to 1972 are not calculated into the series winning percentage. **AFC Championship

THE MATCHUP

AT THE HELM



ANTHONY LYNN

Chargers Head Coach

 Overall Record:
 31-33 (.484)

 Reg. Season Record:
 30-32 (.484)

 Postseason Record:
 1-1 (.500)

 Record vs. Raiders:
 4-3 (.571)

 Road Record (Reg.):
 13-17 (.433)

Hometown: Celina, Texas College: Texas Tech / UNLV (18)

Anthony Lynn was named the 16th head coach in franchise history on Jan. 13, 2017, becoming the first African-American head coach in team annals. Lynn joined the Chargers after spending the 2015-16 seasons with the Buffalo Bills as the assistant head coach, running backs coach, the positions of offensive coordinator and interim head coach. 2020 marks Lynn's fourth season as head coach of the Chargers.

The 2019 season was highlighted by record-setting performances and recognition. Keenan Allen and Melvin Ingram III each went to their third-straight Pro Bowl while Joey Bosa went to his second in three seasons. On offense, Allen set a team record for catches in a season (104) and the unit touted a pair of 1,000-yard receivers (Allen and Mike Williams) while Austin Ekeler finished the year with 92 catches for 993 yards and eight touchdowns. Lynn has compiled a 30-31 regular-season record through four-plus seasons with the Chargers.

A native of Celina, Texas, Lynn was an All-Southwest Conference RB at Texas Tech. He signed with the N.Y. Giants as an undrafted free agent in 1992. Lynn signed with Denver in 1993, then in 1995 joined the San Francisco 49ers before returning to Denver in 1997, winning back-to-back Super Bowls (XXXII and XXXIII) with the Broncos. Lynn hung up his cleats after the '99 season, having played in 83 career games.

Lynn is married to Stacey Bell Lynn. He has two children, son, D'Anton, and daughter, Danielle. Stacey was a news anchor at WNBC in New York City. D'Anton played collegiately at Penn State and professionally with the N.Y. Jets and the Hamilton Tiger-Cats of the CFL. D'Anton is currently the defensive backs coach of the Houston Texans. Danielle is a Process Improvement Specialist at Southwest Hospital in Dallas and serves as the COO of The Lynn Family Foundation.



JON GRUDEN

Raiders Head Coach

Overall Record:	118-112 (.513)
Reg. Season Record:	113-108 (.511)
Postseason Record:	5-4 (.556)
Record vs. Chargers:	10-5 (.667)
Home Record (Reg.):	65-45 (.591)

Hometown: Sandusky, Ohio College: Dayton (*85)

Jon Gruden returned as head coach of the Raiders on Jan. 9, 2018. Gruden, who was first introduced as head coach of the Raiders over 20 years ago, served four seasons with the Raiders from 1998-2001.

Prior to his return to coaching, Gruden spending nearly a decade in broadcasting, including color analyst duties on the Monday Night Football franchise from 2009-2017. Gruden compiled a 95-81 (.540) regular season mark in 11 seasons as a head coach with the Raiders and the Tampa Bay Buccaneers (2002-08), and a 5-4 record (.556) in postseason contests, which includes a victory in Super Bowl XXXVII.

The youngest head coach in the NFL at age 34 upon his initial hire by Raiders in 1998, Gruden posted a 38-26 record (.594) and led the Silver and Black to back-to-back AFC West titles ('00, '01). He guided the Raiders to an AFC Championship Game appearance in 2000. Gruden was a seven-year NFL assistant, helping his teams qualify for the playoffs five times. Gruden spent three seasons (1995-97) as offensive coordinator for the Philadelphia Eagles. Before joining Philadelphia, Gruden worked for three years at Green Bay from 1992-94.

Born August 17, 1963 in Sandusky, Ohio, Gruden attended South Bend (Ind.) Clay High School and the University of Dayton, graduating in 1985 with a degree in communications. Gruden and his wife, Cindy, have three sons, Deuce, Michael and Jayson. Deuce is an Asst. Strength & Conditioning Coach for the Raiders.

2020 TEAM RANKINGS





4-9 4th (AFC West) 7-6 2nd (AFC West)

OFFENSE (NFL RANK)

DEFENSE (NFL RANK)

27.8 (27th)
337.1 (9th) Net Yds. Per Game 384.2 (25th)
120.0 (21st) Net Rushing Yds. Per Game 128.1 (25th)
217.1 (7th) Net Passing Yds. Per Game 256.1 (24th)
5.51 (15th) Scrimmage Yds. Per Play 5.95 (27th)
9/157 Interceptions/ Return Yds 10/156
23/-132 (T-22nd)
11/6Opp. Fumbles/Lost
43.03% (23rd) Third Down Pct50.00% (T-29th)
59.09% (11th)
15 (T-22nd)

-1 (T-19th) TURNOVER MARGIN -5 (T-24th)

SPECIAL TEAMS (NFL RANK)

44.6 (21st) Punts-Avg. Yds. (Gross) 44.0	(28th)
33.8 (32nd)Punts-Avg. Yds. (Net)41.0	(16th)
5.3 (29th)	4 (7th)
15.7 (31st) Punt Returns-Avg. Per Allowed 8.4	(17th)
21.5 (17th) Kickoff Returns-Avg. Per 19.8	(28th)
27.7 (28th) Kickoff Returns-Avg. Per Allowed 23.9	(23rd)
19/26 (T-26th)Field Goals Made/Attempted26/20	6 (7th)

PENALTIES (NFL RANK)

72/622 (T-11th)..... Penalties Against/Yds.... 74/636 (T-14th)

THE MATCHUP

WITHIN STRIKING DISTANCE

WR Keenan Allen

- Will appear in his 100th career game on Thursday. Every reception would build on his NFL-record 623 catches through the first 100 games of a career.
- Needs one reception to reach 100 on the year, which would mark his third 100-catch season to become the 13th player in NFL history with three or more 100-reception campaigns.
- Needs six receptions to reach 105 on the year and break his own single-season team record (104 in 2019).
- Needs 25 yards to reach 1,000 for the season, giving him four consecutive 1,000-yard seasons and five for his career.
 - It would be the longest streak by a Charger in over 50 years and tie for the second-longest active streak.
- Needs a touchdown reception to set a single-season career high with nine.

DE Joey Bosa

- Needs two sacks to reach 49.5 for his career and pass DE Melvin Ingram III for No. 4 in team history since the sack became an official statistic in 1982.
- Needs 2.5 sacks to reach 50.0 for his career and at 25 years, 159 days old on game day would become the second-youngest player in NFL history to eclipse that mark.

RB Austin Ekeler

- Needs 11 receptions to become the fourth undrafted running back since the 1970 NFL-AFL merger with 210 catches in the first six seasons of a career (Ekeler is in his fourth season).
- Needs one receiving TD to become the youngest undrafted RB in the common draft era (since 1967) to reach 15 career receiving scores — at 25 years, 214 days.
 - He would become just the fourth RB in the Super Bowl era to accomplish the feat before turning 26

 Christian McCaffrey (23 years, 170 days), Chuck Foreman (25 years, 42 days) and Joe Cribbs (25 years, 312 days).
- Needs two receiving TDs to pass LaDainian Tomlinson (15) for the most TD catches by a RB in Chargers history.

WR Jalen Guyton

 Needs a touchdown catch of 70-plus yards to reach three for the season, which would tie Hall of Fame WR Lance Alworth (1968) for the most in a single season in team history.

TE Hunter Henry

- Needs one catch to reach a career-high 56 on the year.
- Needs 105 receiving yards to set a single-season career high with 653 on the year.

QB Justin Herbert

- Needs 233 passing yards to become the third player in NFL history to eclipse 3,700 yards through their first 13 career starts, joining Patrick Mahomes (4,207) and Andrew Luck (3,792).
- Needs 300 passing yards to set the all-time rookie record with seven such performances on the year.
- Needs two touchdown passes to tie Baker Mayfield (27 in 2018) for the most by a rookie in NFL history.
 - The two-touchdown performance would be his ninth of the season, tying for the most multitouchdown games by a rookie in history.
- Needs three touchdowns to total 28 on the season, which would be the most by a rookie quarterback in NFL history.
 - The three touchdowns would mark his sixth threetouchdown game of the season, joining Dan Fouts and Philip Rivers as the only player in team history to have six or more such performances in a season.
- Needs one rushing touchdown to reach four on the year, tying for the most in a single season by a Chargers guarterback.

2020 INDIVIDUAL LEADERS





4-9 4th (AFC West) 7-6 2nd (AFC West)

PASSING YARDS

Taylor	208	Carr 3,343 Jones 29 Peterman 25
	RUSHING	YARDS
Ekeler	407	Jacobs 831
Kelley	346	Booker384

RECEIVING YARDS

Allen975	Waller 817
Williams572	Agholor635
Henry548	Renfrow594
Guyton377	Ruggs 414

POINTS SCORED

Badgley 85	Carlson
Allen50	Jacobs54
Williams 24	Two Tied42

INTERCEPTIONS

Davis 3	Heath3
Jenkins 2	Abram 2
Four Tied1	Mullen 2
	Three Tied 1

SACKS

Bosa7.5	Crosby 6.0
Nwosu 4.5	Morrow 2.0
Tillery 3.0	Ferrell 2.0
Rochell 1.5	Nassib 1.5

TACKLES (SOLO)

Murray Jr	88 (54)	Kwiatkoski	71 (48)
Jenkins	77 (54)	Abram	70 (52)
White	75 (48)	Morrow	66 (53)
Adderley	57 (48)	Jovner	55 (44)

KICKOFF RETURNS (AVG.)

Adderley	7 (27.6)	Richard	10 (24.0)
Reed	21 (20.7)	Ruggs	7 (20.1)
Johnson	6 (18.5)		

PUNT RETURNS (AVG.): FAIR CATCH

Hill Jr	Renfrow16 (10.4); 9
---------	---------------------

FIELD GOALS

PUNTS (GROSS/NET AVG.)

CHARGERS-RAIDERS CONNECTIONS

COLLEGE CONNECTIONS

	00	ELLOE COMMEDITIONS	
	LAC LAC LV LV LV	Seth Ryan (Off. QC) WR Mike Williams WR Hunter Renfrow DE Clelin Ferrell CB Trayvon Mullen G John Simpson	2013-16 2014-16 2014-18 2015-18 2016-18 2016-18
DIESTE	LAC	DE Joey Bosa	2013-15
	LAC	WR KJ Hill Jr.	2015-19
	LV	LB Raekwon McMillan	2014-16
	LV	CB Damon Arnette	2016-19
	LV	Taver Johnson (Asst. DBs	3) 2018
Ucla	LAC LAC LAC LAC LV LV	Chris Caminiti (Sr. Coaching Asst.) Rip Scherer (Sr. Coaching Asst.) Tyler Judkins (Asst. S&C) C/G Scott Quessenberry T Kolton Miller OL Andre James	2013-18 2013-17 2012-17 2013-17 2014-17 2015-18
STATE	LAC	LB Nick Vigil	2012-15
	LV	CB Nevin Lawson	2010-13
	LV	S Dallin Leavitt	2015-17
LSU	LAC	WR Tyron Johnson	2015
	LV	DE Arden Key	2015-17
	LV	TE Foster Moreau	2015-18
\mathcal{A}	LAC	LS Cole Mazza	2013-16
	LV	RB Josh Jacobs	2016-18
ş	LAC	LB Uchenna Nwosu	2014-17
	LV	WR Nelson Agholor	2012-14
Z	LAC	DT Justin Jones	2014-17
	LV	P AJ Cole	2015-18
Y	LAC	CB Michael Davis	2013-16
	LV	S Dallin Leavitt	2013-14
	LAC	T Sam Tevi	2013-16
	LV	RB Devontae Booker	2014-15
H	LAC	LB Emeke Egbule	2015-18
	BUF	DT Ed Oliver	2015-18
-	LAC LV	TE Hunter Henry Taver Johnson (Asst. DBs)	2013-15 2012-13
TOTEN	LAC	T Storm Norton	2012-16
	LV	Austin King (Off. QC)	2012-13
		ARFA RONDS	

AREA BONDS

Chargers **RB Austin Ekeler** and Raiders **LS Trent Sieg** were prep teammates at Eaton H.S. in Eaton, Colo.

Raiders **QB Derek Carr** and Chargers **LS Cole Mazza** are both Bakersfield, Calif., natives.

Chargers **DE Joey Bosa**, along with Raiders **CB Damon Arnette**, **S Lamarcus Joyner** and **T Sam Young**, all attended St. Thomas Aquinas H.S. in Fort Lauderdale, Fla.

NOTEWORTHY RONDS

Chargers **Defensive Coordinator Gus Bradley** served on Raiders **Head Coach Jon Gruden**'s coaching staff of the Tampa Bay Buccaneers from 2006-08. **Bradley** tutored the LBs for **Gruden**'s Bucs. Two years prior to **Bradley**'s arrival, **Asst. Special Teams Coach Keith Burns** played LB for Gruden and the Tampa Bay defense.

Gruden also served as an Offensive Assistant for the Green Bay Packers from 1992-94, prior to his first head coaching stint. **Gruden** assisted an offensive unit for the Packers whose starting C through 1993 was current Chargers **OL Coach James Campen**.

Chargers **WR Coach Phil McGeoghan** prepped coached **WR Zay Jones** in Jones' final season at East Carolina in 2016. **Jones** was then selected by the Buffalo Bills in the second round of the 2017 NFL Draft, where he was then tutored again by McGeoghan.

Chargers **Asst. DL Coach La'Roi Glover** appeared in two games as a DT for the Raiders in 1996. In 2015, **Alex G. Spanos Coaching Fellow Tevin McDonald** logged four game appearances in the Raiders' secondary.

Raiders Asst. Head Coach / Special Teams Coordinator Rich Bisaccia served as the Chargers' special teams coordinator from 2011-12, handling assistant head coach responsibilities in 2012. Asst. Special Teams Coach Byron Storer also was a member of the Bolts' coaching staff prior to joining the Raiders, as he served as Asst. Special Teams coach in 2011 under Bisaccia, before transitioning to Asst. LBs Coach in 2012.

Raiders **WR Tyrell Williams** was a member of the Chargers from 2015-18. Las Vegas **Offensive Quality Control Coach Cameron Clemmons** was also an undrafted free agent signing by the Chargers in 2015.

Chargers **QBs Coach Pep Hamilton** held the role of offensive coordinator at Stanford University from 2011-12, having Raiders **Quality Control - Offense Nick Holz** serve as his QBs coach through 2011. **Hamilton** and **Holz** were integral in the development of Andrew Luck, who went on to finish as the runner-up in Heisman Trophy voting twice.

Raiders late **Owner Al Davis** entered the NFL coaching ranks in 1960, serving as an offensive coach for the Los Angeles Chargers in the franchise's inaugural AFL season. **Davis** assisted the Chargers offensive backs from 1960-62, before taking over as Head Coach of the Oakland Raiders in 1963.

NOTARI E PRO CONNECTIONS

Def. Coordinator Gus Bradley (2006-08) Asst. ST Coach Keith Burns (2004) TEs Coach Alfredo Roberts (2009-11) Head Coach Jon Gruden (2002-08)
Asst. HC / STC Rich Bisaccia (2002-10)
DL Coach Rod Marinelli (2002-05)
Quality Control - Offense Tim Berbenich (2006-11)
Asst. Special Teams Byron Storer (2007-09)
Off. Coordinator Greg Olson (2008-11)

QB Tyrod Taylor (2015-17) WRs Coach Phil McGeoghan (2017)



QB Nathan Peterman (2017-18) WR Zay Jones (2017-19)

QBs Coach Pep Hamilton (2013-15) TEs Coach Alfredo Roberts (2012-15)



G/T Denzelle Good (2015-17) QC - Offense Tim Berbenich (2013-17)

Head Coach Anthony Lynn (2005-06) Asst. DL La'Roi Glover (2002-05)



TE Jason Witten (2003-17, '19)

QBs Coach Pep Hamilton (2016)



RBs Coach Kirby Wilson (2016-17) DE Carl Nassib (2016-17)

Def. Coordinator Gus Bradley (2013-16)



T Sam Young (2013-15) Off. Coordinator Greg Olson (2015-16) G Patrick Omameh (2016-17)

OL Coach James Campen (2004-18) T Bryan Bulaga (2010-19) CB Casey Hayward (2012-15)



WRs Coach Edgar Bennett (2005-17)

LB Nick Vigil (2016-19)



LBs Coach Dave Lippincott (2008-17)

Defensive Coord. Gus Bradley (2009-12)



OL Coach Tom Cable (2011-17)



DT Johnathan Hankins (2013-16)

Underlined indicates coaching or administrative roles.

Italicized indicates coaches who were players at the time.

DT Linval Joseph (2010-13)

TOM TELESCO



IN-SEASON RECOGNITION

Telesco has acquired 10 players since 2013 to win AFC Player of the Week recognition and one to win AFC Player of the Month. **Joey Bosa** twice earned NFL Defensive Rookie of the Month in 2016 (October and December) en route to winning conensus Defensive Rookie of the Year honors.

This season, **Casey Hayward Jr.** kicked off the year by winning AFC Defensive Player of the Week for his Week 1 performance at Cincinnati — 12 solo tackles and two passes defensed, becoming the first NFL defensive back since at least 2000 to have more than 10 solo tackles and multiple breakups on Kickoff Weekend.

Justin Herbert was named the NFL Offensive Rookie of the Month for October and November, tossing 10-plus touchdowns in both months. He posting a 122.2 passer rating in October — the best by a rookie in the month in NFL history (min. 50 attemps).

CHARGERS TO WIN AFC PLAYER OF THE WEEK/MONTH OR NFL ROOKIE OF THE MONTH, ACQUIRED SINCE 2013

<u>Year</u>	Player	Phase	Month/Week
2016	P Drew Kaser	Special Teams	Week 6 vs. Den.
	LB Denzel Perryman	Defense	Week 7 at Atl.
	DE Joey Bosa	NFL Def. Rookie	October
	RB Melvin Gordon III	Offense	Week 9 vs. Ten.
	DE Joey Bosa	NFL Def. Rookie	December
2017	RB Melvin Gordon III	Offense	Week 5 at NYG
	WR Travis Benjamin	Special Teams	Week 7 vs. Den.
	CB Casey Hayward Jr.	Defense	November
2018	CB Desmond King II	Defense	Week 9 at Sea.
	CB Desmond King II	Special Teams	Week 13 at Pit.
	K Michael Badgley	Special Teams	Week 14 vs. Cin.
	WR Mike Williams	Offense	Week 15 at K.C.
2019	P Ty Long	Special Teams	Week 1 vs. Ind.
	DE Joey Bosa	Defense	Week 8 at Chi.
2020	CB Casey Hayward Jr.	Defense	Week 1 at Cin.
	QB Justin Herbert	NFL Off. Rookie	October
	QB Justin Herbert	NFL Off. Rookie	November

TELESCO'S PRO BOWLERS

Throughout his tenure with the Chargers, **Telesco** has acquired or extended 11 players that went on to earn Pro Bowl nods, including five players that were acquired via draft pick.

BOLTS PRO BOWLERS ACQUIRED OR EXTENDED, SINCE 2013

<u>Year</u>	Player	Transaction	Pro Bowls
2013	WR Keenan Allen	Drafted (3-76)	3
2014	S Adrian Phillips	UDFA	1
	CB Jason Verrett	Drafted (1-25)	1
2015	RB Melvin Gordon III	Drafted (1-15)	2
	QB Philip Rivers	Extended	3
2016	DE Joey Bosa	Drafted (1-3)	2
	CB Casey Hayward Jr.	UFA (G.B.)	2
2017	DE Melvin Ingram III	Extension	3
	T Russell Okung	UFA (Den.)	1
2018	S Derwin James Jr.	Drafted (1-17)	1
	C Mike Pouncey	FA	1
Totals	11 Players		20

TELESCO'S DRAFT SUPERLATIVES

Selections made by **Telesco** have garnered league-wide recognition. He has drafted eight players that were named All-Rookie by the *Professional Football Writers of America*.

A pair of picks by Telesco earned *PFWA* Rookie of the Year honors — **Keenan Allen** for offense in 2013 and **Joey Bosa** for defense in 2016. A pair of recent picks were each named an All-Pro from *The Associated Press* in 2018: **Derwin James Jr.** (1st-team S, 2nd-team DB) and **Desmond King II** (1st-team DB, 2nd-team PR).

Below is a look at Telesco's draft picks that have made a Pro Bowl or been recognized by the *PFWA* as All-AFC or All-Rookie:

BOLTS DRAFT PICK SUPERLATIVES WITH TEAM, SINCE 2013 Drafted Player Pro Bowls All-AFC All-Rookie

Dratted	Player	Pro Bowis	All-AFC	<u> Ali-Rookie</u>
2013	Keenan Allen	3	1	1
	D.J. Fluker	0	0	1
2014	Jason Verrett	1	0	0
2015	Melvin Gordon III	2	0	0
2016	Joey Bosa	2	2	1
	Jatavis Brown	0	0	1
	Hunter Henry	0	0	1
2017	Dan Feeney	0	0	1
2018	Derwin James Jr.	1	1	1
2019	Drue Tranquill	0	0	1

TOM TELESCO DRAFT HISTORY



Chargers General Manager Tom Telesco has drafted 52 players since joining the team in 2013. Those draft picks have combined to play 1,682 games and make 903 starts in the regular season (43 games played with 26 starts in the postseason) for the Bolts.

2020 CHARGERS DRAFT SELECTIONS

			Reg. S	eason	Posts	eason
Pos.	Player	Drafted	GP	GS	GP	GS
QB	Justin Herbert	1-6	12	12	0	0
LB	Kenneth Murray Jr.	1-23	13	13	0	0
RB	Joshua Kelley	4-112	12	0	0	0
WR	Joe Reed	5-151	9	0	0	0
S	Alohi Gilman	6-186	12	0	0	0
WR	KJ Hill Jr.	7-220	12	0	0	0
TOTA	LS		70	25	0	0

2019 CHARGERS DRAFT SELECTIONS

			Reg. S	eason	Posts	eason
Pos.	Player	Drafted	GP	GS	GP	GS
DT	Jerry Tillery	1-28	28	11	0	0
S	Nasir Adderley	2-60	17	12	0	0
T	Trey Pipkins III	3-91	25	7	0	0
LB	Drue Tranquill	4-130	16	4	0	0
QB	Easton Stick	5-166	1	0	0	0
LB	Emeke Egbule	6-200	27	0	0	0
DT	Cortez Broughton	7-242	8	0	0	0
TOTA	LS		122	34	0	0

2018 CHARGERS DRAFT SELECTIONS

			Reg. S	eason	Posts	eason
Pos.	Player	Drafted	GP	GS	GP	GS
S	Derwin James Jr.	1-17	21	21	2	2
DE	Uchenna Nwosu	2-48	44	10	2	0
DT	Justin Jones	3-84	37	21	2	2
LB	Kyzir White	4-119	29	19	0	0
C/G	Scott Quessenberry	5-155	44	9	2	0
WR	Dylan Cantrell	6-191	0	0	0	0
RB	Justin Jackson	7-251	27	5	2	0
TOTA	LS		202	85	10	4

2017 CHARGERS DRAFT SELECTIONS

			Reg.	Season	Posts	eason
Pos.	Player	Drafted	GP	GS	GP	GS
WR	Mike Williams	1-7	53	30	2	2
G	Forrest Lamp	2-38	22	15	0	0
C/G	Dan Feeney	3-71	60	54	2	2
S	Rayshawn Jenkins	4-113	59	30	2	2
DB	Desmond King II	5-151	53	23	2	2
T	Sam Tevi	6-190	56	42	2	2
DE	Isaac Rochell	7-225	48	6	2	0
TOTA	LS		351	200	12	10

2016 CHARGERS DRAFT SELECTIONS

			Reg. S	Season	Posts (eason
Pos.	Player	Drafted	GP	GS	GP	GS
DE	Joey Bosa	1-3	62	59	2	2
TE	Hunter Henry	2-35	54	48	1	1
С	Max Tuerk	3-66	0	0	0	0
LB	Joshua Perry	4-102	15	1	0	0
LB	Jatavis Brown	5-175	56	23	0	0
Р	Drew Kaser	6-179	36	0	0	0
FB	Derek Watt	6-198	64	13	2	0
G	Donavon Clark	7-224	0	0	0	0
TOTA	LS		287	144	5	3

2015 CHARGERS DRAFT SELECTIONS

			Reg. S	eason	Posts (eason
Pos.	Player	Drafted	GP	GS	GP	GS
RB	Melvin Gordon III	1-15	67	63	2	2
LB	Denzel Perryman	2-48	67	49	0	0
CB	Craig Mager	3-83	24	10	0	0
LB	Kyle Emanuel	5-153	63	32	2	0
DE	Darius Philon	6-192	54	19	2	0
TOTA	LS		275	173	6	2

2014 CHARGERS DRAFT SELECTIONS

			Reg. S	eason	Posts	eason
Pos.	Player	Drafted	GP	GS	GP	GS
СВ	Jason Verrett	1-25	25	21	0	0
LB	Jeremiah Attaochu	2-50	38	13	0	0
G	Chris Watt	3-89	17	8	0	0
DT	Ryan Carrethers	5-165	24	3	0	0
RB	Marion Grice	6-201	0	0	0	0
WR	Tevin Reese	7-240	0	0	0	0
TOTA	LS		104	45	0	0

2013 CHARGERS DRAFT SELECTIONS

			Reg. S	eason	Posts	eason
Pos.	Player	Drafted	GP	GS	GP	GS
Т	D.J. Fluker	1-11	59	59	2	2
LB	Manti Te'o	2-38	38	34	2	2
WR	Keenan Allen	3-76	99	94	4	3
CB	Steve Williams	5-145	31	4	0	0
LB	Tourek Williams	6-179	44	6	2	0
QB	Brad Sorensen	7-221	0	0	0	0
TOTA	LS		271	197	10	7

*Current Chargers

ANTHONY LYNN

A BEAST IN THE EAST

Since taking over as head coach in 2017, **Anthony Lynn's** squad has played 13 regular-season games in Eastern Time or London — tied for the most of any club that resides in Pacific Time Zone.

The Bolts have a 9-6 record in the East or London in the regular season since 2017, trailing Seattle (12 wins) and the L.A. Rams (11 wins) over that span among Pacific Time Zone teams.

HEAD COACH WINS IN EASTERN TIME ZONE AND LONDON, PACIFIC TIME ZONE TEAMS, REGULAR SEASON, SINCE 2017

Rank	Coach (Team)	Wins	Losses	Ties	Pct.
1.	Pete Carroll (Sea.)	12	2	0	.857
2.	Sean McVay (LAR)	11	3	0	.786
3.	Anthony Lynn (LAC)	9	6	0	.600
4.	Kyle Shanahan (S.F.)	6	5	0	.545
5.	Jon Gruden (Oak./L.V.)	5	7	0	.417

TAKIN' CARE OF BUSINESS

Since hiring **Anthony Lynn** as head coach in 2017, the Bolts are 20-3 in games with a positive turnover margin. The .870 winning percentage ranks No. 8 in the NFL over that span. The team's offense has also been among the NFL's best since 2017.

BEST WIN PCT., POSITIVE TURNOVER MARGIN, SINCE 2017

Rank	Team	W	L	T	Pct.
1.	Philadelphia	21	1	0	.955
2.	Baltimore	24	2	0	.923
	Minnesota	24	2	0	.923
4.	Kansas City	29	3	0	.906
5.	Buffalo	23	3	0	.885
6.	L.A. Rams	22	3	0	.880
7.	Seattle	28	4	0	.875
8.	L.A. Chargers	20	3	0	.870

TOTAL NET YARDS PER GAME, SINCE 2017

<u>Rank</u>	Team	Total Net Yards/Game
1.	Kansas City	401.0
2.	L.A. Rams	386.6
3.	Tampa Bay	385.0
4.	New Orleans	379.0
5.	Atlanta	375.6
6.	L.A. Chargers	374.5
7.	New England	370.4

NET PASSING YARDS PER GAME, SINCE 2017

Rank	Team	Net Passing Yards/Game
1.	Tampa Bay	290.6
2.	Kansas City	289.9
3.	Atlanta	276.3
4.	L.A. Chargers	269.9
5.	L.A. Rams	266.0



AROUND THE WORLD IN 80 DAYS

Since the 2017 season, **Anthony Lynn's** Chargers have ranked among the league's most-traveled teams andare the only NFL team to travel at least once around the world in every season from 2017-20.

MOST MILES TRAVELED, SINGLE SEASON, REG. AND POSTSEASON COMBINED, 2017-19

Rank	Team	Year	E.C./London Record	Miles
1.	Seattle	2018	3-0	41,236
2.	L.A. Chargers	2018	5-1	40,605
3.	Oakland	2019	2-1	40,188

In 2020, Chargers are scheduled to travel 25,387 miles for road contests. It marks the fourth-straight season that Lynn has coached the Charges to travel more than the distance around the world (approximately 25,000 miles).

SCHEDULED MILES TO TRAVEL, 2020 SEASON

Rk.	Team	Head Coach	Miles To Travel
1.	Seattle Seahawks	Pete Carroll	28,878
2.	San Francisco 49ers	Kyle Shanahan	25,485
3.	Los Angeles Chargers	Anthony Lynn	25,387
4.	New England Patriots	Bill Belichick	24,560
5.	Miami Dolphins	Brian Flores	24,528

ANTHONY LYNN COACHING RECORD

Category	W	L	Т	Pct.
Regular-season record as NFL head coach	30	32	0	0.483
Postseason record as NFL head coach	1	1	0	0.500
Overall record as NFL head coach	31	<i>33</i>	0	0.484
Regular-season record as NFL coordinator	7	6	0	0.539
Postseason record as NFL coordinator	_	_	_	_
Overall record as NFL coordinator	7	6	0	0.539
Regular-season record as NFL assistant coach	128	130	0	0.496
Postseason record as NFL assistant coach	4	4	0	0.500
Overall record as NFL assistant coach	132	134	0	0.496
Regular-season record as NFL coach	165	168	0	0.496
Postseason record as NFL coach	5	5	0	0.500
Overall record as NFL coach	170	173	0	0.496

TEAM NOTES

GUS BRADLEY

Gus Bradley enters his eighth NFL season as a defensive coordinator. He has orchestrated defenses to finish inside the top-10 three times in total defense, once in rushing, four times in passing and four times in scoring defense. Bradley turned around the unit in his first season from the 29th scoring defense to rank No. 3 in the NFL.

Bradley has orchestrated defenses to success by coaching seven Pro Bowlers and four All-Pros, including safety **Derwin James Jr.** to each as a rookie in 2018.

GUS BRADLEY AS A DEFENSIVE COORDINATOR

<u>Year</u>	Team	Total	Rush	Pass	Scoring
2009	Sea.	356.4 (24)	111.0 (15)	245.4 (30)	24.4 (T-25)
2010	Sea.	368.6 (27)	118.9 (21)	249.6 (27)	25.4 (25)
2011	Sea.	332.2 (9)	112.3 (15)	219.9 (11)	19.7 (7)
2012	Sea.	306.2 (4)	103.1 (10)	203.1 (6)	15.3 (1)
2017	LAC	328.4 (15)	131.1 (31)	197.3 (3)	17.0 (3)
2018	LAC	333.7 (9)	105.8 (9)	227.9 (9)	20.6 (8)
2019	LAC	313.1 (6)	112.8 (18)	200.3 (5)	21.6 (14)
2020	LAC	338.6 (9)	124.2 (21)	214.4 (7)	28.8 (27)

HONOR ROLL

With a historic performance in Week 1, **Casey Hayward Jr.** was named the AFC Defensive Player of the Week.

Justin Herbert was named the NFL Offensive Rookie of the Month honors for October and November — the third Charger to earn the recognition in history — and was voted by fans as the FedEx Air NFL Player of the Week for his performance in the Week 11 win against the Jets. Fans voted Herbert as the Pepsi Zero Sugar Rookie of the Week seven times.

CHARGERS AWARDS, 2020 SEASON

0.0.00000000000000000000000000000000000				
Player	Awards			
CB Casey Hayward Jr.	AFC Def. Player of the Week (W1 at Cin.)			
QB Justin Herbert	10 Awards			

NFL Offensive Rookie of the Month (October)
NFL Offensive Rookie of the Month (November)
FedEx Air NFL Player of the Week (W11 vs. NYJ)
Pepsi Zero Sugar Rookie of the Week (W2 vs. K.C.)
Pepsi Zero Sugar Rookie of the Week (W4 at T.B.)
Pepsi Zero Sugar Rookie of the Week (W5 at N.O.)
Pepsi Zero Sugar Rookie of the Week (W7 vs. Jax.)
Pepsi Zero Sugar Rookie of the Week (W8 at Den.)
Pepsi Zero Sugar Rookie of the Week (W9 vs. L.V.)
Pepsi Zero Sugar Rookie of the Week (W11 vs. NYJ)

SHANE STEICHEN

Shane Steichen took over as the offensive coordinator last season for the final nine weeks. Over that eight-game span, the Chargers offense became more balanced in its play calling, improving in total offense, rushing offense and scoring offense while staying ranked No. 6 in passing offense.

SHANE STEICHEN AS AN OFFENSIVE COORDINATOR

<u>Year</u>	Team	Total	Rush	Pass	Scoring
2019	LAC*	384.3 (5)	112.1 (17)	272.1 (6)	22.5 (T-16)
2020	LAC	386.2 (8)	113.3 (16)	272.9 (4)	23.1 (22)
		*Servec	d as offensive	coordinato	r Weeks 9-17

BLOCKING BOLTS



In Week 3, the Chargers blocked an extra point attempt for the second-straight week. Los Angeles became the first team to block multiple extra points over the first three games of a season in over 30 years (Miami and Seattle each accomplished the feat in 1985). The two blocked PATs tie for the most by a Chargers team in a season since 1991 (two in 2001).

THREE-AND-OUTS


The Los Angeles defense is one of the best in the NFL this season at forcing three-and-outs, doing so 21.4 percent of the time. That mark ranks fifth in the league and No. 2 in the AFC.

DEFENSIVE THREE-AND-OUT PERCENTAGE, NFL, 2020

Rank	Team	Def. 3 & Outs	Def. 3 & Out Pct.
1.	Pittsburgh	42	27.6
2.	L.A. Rams	41	27.5
3.	New Orleans	31	21.5
4.	Philadelphia	34	21.5
5.	L.A. Chargers	31	21.4

TEAM NOTES

WELCOME TO LA



16 players on Los Angeles' active roster are new this season.

HOW NEW CHARGERS W	ERE ACQUIRED
How Acquired	New Players
Draft Selections	6
Undrafted Free Agents	1
Veteran Free Agents	8
Trades	1
Waiver Claims	0
Totals	16

NEW CHARGERS ON THE ACTIVE ROSTER

Pos.	Player	Exp.	How Acq.
S	Jahleel Addae	8	Free Agent
RB	Kalen Ballage	3	Free Agent
Т	Bryan Bulaga	11	UFA (Green Bay)
S	Alohi Gilman	R	Draft Selection (6-186)
CB	Chris Harris Jr.	10	UFA (Denver)
QB	Justin Herbert	R	Draft Selection (1-6)
WR	KJ Hill Jr.	R	Draft Selection (7-220)
DT	Linval Joseph	11	Free Agent
RB	Joshua Kelley	R	Draft Selection (4-112)
LB	Kenneth Murray Jr.	R	Draft Selection (1-23)
FB	Gabe Nabers	R	Undrafted Free Agent
T	Storm Norton	1	Free Agent
TE	Donald Parham Jr.	1	Free Agent
WR	Joe Reed	R	Draft Selection (5-151)
G	Trai Turner	7	Trade (Carolina)
LB	Nick Vigil	5	UFA (Cincinnati)

NEW UNIFORM RECORD

In April, Los Angeles unveiled new, sleek uniforms to make the best uniform in sports even better — marking a new era of Chargers football as the team moves into SoFi Stadium. Below is the record for the uniform colors as well as uniform and pant combinations.

CHARGERS RECORD BY UNIFORM AND COMBOS

Uniform/Combo	Wins	Losses	Ties	Pct.
Powder Uniform	2	3	0	.400
White Pants Combo	2	1	0	.667
Gold Pants Combo	0	2	0	.000
White Uniform	1	4	0	.200
White Pants Combo	0	2	0	.000
Gold Pants Combo	1	2	0	.333
Navy Blue Color Rush	0	2	0	.000
Royal Blue Color Rush	1	0	0	1.000

DIAMONDS IN THE ROUGH

In each season from 2008-20, at least one undrafted rookie has made the Chargers active roster for the Week 1 game. Six of those players appeared in all 16 regular-season contests for the Bolts. 11 made a start for the Chargers and eight started multiple times as a rookie.

UNDRAF	FED ROOKIES ON KICKOFF	WEEKEND ROSTEI	R, SINCE 2008
<u>Season</u>	Player	College GI	as Rookie*
2020	FB Gabe Nabers**	Florida State	13 (5 starts)
2019	DE Chris Peace	Virginia	1
	S Roderic Teamer	Tulane	7 (6 starts)
2018	LB Emmanuel Ellerbee***	Rice	3
	CB Brandon Facyson	Virginia Tech	15
	WR JJ Jones	West Georgia	3
	RB Detrez Newsome	Western Carolina	9
2017	TE Sean Culkin	Missouri	1
	RB Austin Ekeler	Western State Co	olorado 16
	LB Nigel Harris	South Florida	5 (1 start)
	K Younghoe Koo	Georgia Souther	n 4
	LB James Onwualu	Notre Dame	9
2016	RB Kenneth Farrow	Houston	13 (2 starts)
	S Dexter McCoil	Tulsa	16 (2 starts)
	C/G Spencer Pulley	Vanderbilt	16
2015	LB Nick Dzubnar	Cal Poly-San Luis	Obispo 16
	WR Tyrell Williams	Western Oregon	7
2014	CB Chris Davis	Auburn	12 (1 start)
	RB Branden Oliver	Buffalo	14 (7 starts)
	DT Tenny Palepoi	Utah	16
2013	S Jahleel Addae	Central Michigan	16 (2 starts)
	DT Kwame Geathers	Georgia	7
2012	G Mike Harris	UCLA	15 (9 starts)
2011	LB Darryl Gamble	Georgia	5
2010	LB Brandon Lang	Troy	10
2009	S C.J. Spillman	Marshall	5 (1 start)
2008	RB Mike Tolbert	Coastal Carolina	13 (7 starts)

*Number of games played as rookie for Chargers

**Part of 55-man active roster for Week 1 (2020 COVID exception)

***Claimed off waivers from Seattle following final cuts

CAREER FIRSTS THIS SEASON

The Bolts' young players have contributed early in their careers. Below is a look at some accomplished career firsts by the group:

CHARGERS			
LAV DUEDE	MADEED	EID& I&	
CHARGERS	CHREEK	FIRSIS	

Player	First Career Notes
S Nasir Adderley	Interception Week 5 at New Orleans
3 Masii Adderies	Returned 39 yards
LB Asmar Bilal	Game Played Week 1 at Cincinnati
	Came Dlayed Week I at Chichinati
RB Darius Bradwell	Game Played Week 2 vs. Kansas City Game Played Week 3 vs. Carolina
CB Tevaughn Campbell	Game Played week 5 vs. Carolina
	Forced Fumble Week 7 vs. Jacksonville
	INT/Ret. TDWeek 11 vs. N.Y. Jets
	Returned 6 yards
	Start Week 9 vs. Las Vegas
LB Cole Christiansen	Game Played Week 1 vs. N.Y. Jets
NT Breiden Fehoko	Game Played Week 12 at Buffalo
S Alohi Gilman	Game Played Week 1 at Cincinnati
WR Jalen Guyton	Start Week 1 at Cincinnati
	Reception Week 1 at Cin. — 16 yards
	from QB Tyrod Taylor
	Receiving TD Week 2 vs. KC - 14 yards
	from QB Justin Herbert
RB Joshua Kelley	Game Played Week 1 at Cincinnati
	Rushing TD Week 1 at Cin. — 5 yards
	ReceptionWeek 2 vs. K.C. — 35 yards
	from QB Justin Herbert
QB Justin Herbert	Game Played Week 2 vs. Kansas City
	Start Week 2 vs. Kansas City
	Completion Week 2 vs. KC — 35 yards
	to RB Joshua Kelley
	Passing TD Week 2 vs. KC — 14 yards
	to WR Jalen Guyton
	Rushing TDWeek 2 vs. KC — 4 yards Game Played Week 1 at Cincinnati
WR KJ Hill Jr.	Game Played Week 1 at Cincinnati
	Reception Week 3 vs. Car. — 15 yards
	from QB Justin Herbert
	Punt Return Week 3 vs. Car. — 10 yards
WR Tyron Johnson	Game Played Week 4 at Tampa Bay
•	Rec./Rec. TD Week 4 at T.B 53 yards
	from QB Justin Herbert
DE Jessie Lemonier	Game Played Week 3 vs. Carolina
LB Kenneth Murray Jr.	Game Played Week 1 at Cincinnati
•	Start Week 1 at Cincinnati
	Tackle Week 1 at Cincinnati
	of Bengals RB Joe Mixon
	Sack Week 13 vs. New England
	of Patriots QB Cam Newton (-4 yards)
FB Gabe Nabers	Game Played Week 1 at Cincinnati
	Start Week 2 vs. Kansas City
	Reception Week 4 at T.B. — 5 yards
	from QB Justin Herbert
	Receiving TD Week 8 at Den 2 yards
	from QB Justin Herbert
TE Donald Parham Jr.	Game Played Week 4 at Tampa Bay
	Rec./Rec. TD Week 4 at T.B 16 yards
	from QB Justin Herbert
	StartWeek 8 at Denver
WR Joe Reed	Game Played Week 1 at Cincinnati
	Kickoff Return Week 1 at Cincinnati
	Rushing TDWeek 7 vs. Jax. — 7 yards
G/T Tyree St. Louis	Game Played Week 1 at Cincinnati
-,	Start Week 1 at Cincinnati
QB Easton Stick	Game Played Week 7 vs. Jacksonville
	Completion Week 7 vs. Jax. — 4 yards
	to WR Mike Williams
	to TTIC TIME TIMENIS

TELEVISION RATINGS BEFORE THE BYE

In the first five weeks of the 2020 season, three Chargers games were one of the 10 most watched television programs for their respective weeks — including quarterback Justin Herbert's career debut in the team's opening of SoFi Stadium ranking as the most-watched program for the week of Sept. 14-20.

Los Angeles' SoFi Stadium debut on Sept. 20 was not only the most-watched program of that week, but the No. 9 mostwatched brodcast of any television program in the country from the start of the 2020 NFL season through the team's bye week.

MOST-WATCHED TV TELECASTS, SEPT. 13-OCT. 18

<u>Rank</u>	Date	Program	Network	Viewership
1.	Sept. 29	1st Pres. Debate	16 Networks	73.1 M
2.	Oct. 7	V.P. Debate	18 Networks	57.9 M
3.	Sept. 13	T.B. at N.O.	FOX	26.3 M
4.	Sept. 27	Dal. at Sea.	FOX	23.2 M
5.	Oct. 11	NYG at Dal.	CBS	23.0 M
6.	Oct. 18	G.B. at T.B.	FOX	22.3 M
7.	Sept. 10	Hou. at K.C.	NBC	20.6 M
8.	Sept. 13	Dal. at LAR	NBC	19.0 M
9.	Sept. 20	K.C. at LAC	CBS	19.0 M
10.	Oct. 4	Buf. at L.V.	CBS	18.7 M

MOST-WATCHED TV TELECASTS, SEPT. 14-SEPT. 20

<u>Rank</u>	<u>Date</u>	Program	<u>Network</u>	<u>Viewership</u>
1.	Sept. 20	K.C. at LAC	CBS	19.0 M
2.	Sept. 20	N.E. at Sea.	NBC	17.8 M
3.	Sept. 20	Atl. at Dal.	FOX	17.2 M

MOST-WATCHED TV TELECASTS, SEPT. 28-OCT. 4

<u>Rank</u>	Date	Program	Network	<u>Viewership</u>
1.	Sept. 29	1st Pres. Debate	16 Networks	73.1 M
2.	Oct. 4	Buf. at L.V.	CBS	18.6 M
3.	Oct. 4	Cle. at Dal.	FOX	16.8 M
4.	Oct. 4	Phi. at S.F.	NBC	15.1 M
5.	Sept. 28	K.C. at Bal.	ESPN	14.7 M
6.	Oct. 4	60 Minutes	CBS	10.8 M
7.	Oct. 4	LAC at T.B.	CBS	9.9 M

The Bolts' Monday Night Football game in Week 5 at New Orleans garnered an audience of nearly 10.7 million. The game was the highest-rated sporting event in Los Angeles that day, topping the first game of the NLCS between the Dodgers and Braves.

MOST-WATCHED TV TELECASTS, OCT. 12-OCT. 18

Rank	Date	Program	Network	Viewership
1.	Oct. 18	G.B. at T.B.	FOX	22.3 M
2.	Oct. 18	Cle. at Pit.	CBS	16.7 M
3.	Oct. 15	Biden Town Hall	ABC	14.2 M
4.	Oct. 15	Trump Town Hall	3 Networks	13.5 M
5.	Oct. 18	LAR at S.F.	NBC	12.6 M
6.	Oct. 18	Chi. at Car.	FOX	12.1 M
7.	Oct. 12	LAC at N.O.	ESPN	11.2 M

AMONG THE LEAGUE LEADERS

With 3,467 passing yards through the first 12 starts of his career, **Justin Herbert** is averaging 288.9 passing yards per game. The average ranks fourth in the NFL and No. 3 in the AFC this season among qualified passers.

Herbert is not just leading rookies in passing touchdowns this season, but ranks tied for ninth in the NFL. He also has completed a league-high seven passes for 50-plus yards, good for the most by a rookie since at least 1991. An NFL-best four of those seven passes of 50-plus yards went for touchdowns.

PASSING YARDS/GAME, QUALIFIED PASSERS, NFL, 2020

Rank	Team	Player	Passing Yards/Game
1.	Dal.	QB Dak Prescott	371.2
2.	K.C.	QB Patrick Mahomes	323.7
3.	Hou.	QB Deshaun Watson	289.3
4.	LAC	QB Justin Herbert	288.9
5.	G.B.	QB Aaron Rodgers	283.5

PASSING TOUCHDOWNS, NFL, 2020

<u>Rank</u>	Team	Player	Passing TDs
1.	G.B.	QB Aaron Rodgers	39
2.	Sea.	QB Russell Wilson	36
3.	K.C.	QB Patrick Mahomes	33
4.	T.B.	QB Tom Brady	30
5.	Pit.	QB Ben Roethlisberger	29
6.	Buf.	QB Josh Allen	28
	Ten.	QB Ryan Tannehill	28
8.	Min.	QB Kirk Cousins	27
9.	LAC	QB Justin Herbert	25
	Hou.	QB Deshaun Watson	25

COMPLETIONS OF 50-PLUS YARDS, NFL, 2020

Rank	Team	Player	Completions
1.	LAC	QB Justin Herbert	7
2.	Sea.	QB Russell Wilson	6
	Ten.	QB Ryan Tannehill	6
4.	Ari.	QB Kyler Murray	5

THREADING THE NEEDLE ON THIRD DOWN

Justin Herbert leads the NFL this season with 13 passing scores on third down. He's one of four quarterbacks to have at least 10, joining three former Super Bowl MVPs.

Herbert's 13 touchdown passes on third down are the most by a qualified rookie passer in the last 40 seasons.

THIRD DOWN PASSING TOUCHDOWNS, NFL, 2020

Rank	Team	Player	Passing Touchdowns
1.	LAC	QB Justin Herbert	13
2.	T.B.	QB Tom Brady	11
3.	G.B.	QB Aaron Rodgers	10
	K.C.	QB Patrick Mahomes	10

HOT OUT OF THE GATE

Justin Herbert kicked off his career with a pair of historic streaks. The rookie tossed a touchdown pass in each of the first 10 games of his career, just one leess than the all-time record. Herbert's streak of games with 250-plus passing yards to start a career ended at seven contests, ranking second in NFL history to Patrick Mahomes' 10-game streak.

PLAYERS WITH A PASSING TOUCHDOWN, CONSECUTIVE GAMES TO START CAREER, NFL HISTORY

Rank	Team	Player	Consecutive Games
1.	Was.	QB Mark Rypien	11
2.	LAC	QB Justin Herbert	10
3.	Den.	QB Jay Cutler	9

PLAYERS WITH 250 PASSING YARDS, CONSECUTIVE GAMES TO START CAREER, NFL HISTORY

<u>Rank</u>	Team	Player	Consecutive Games
1.	K.C.	QB Patrick Mahomes	10
2.	LAC	QB Justin Herbert	7
3.	_	Seven Other Players	2



A ROOKIE CAMPAIGN FOR THE AGES

AWARDS

- NFL Offensive Rookie of the Month (October)
- NFL Offensive Rookie of the Month (November)
- FedEx NFL Air Player of the Week Week 11 vs. NYJ (fan vote)
- Seven-time Pepsi Zero Sugar Rookie of the Week (voted by fans)

DECODOS

- Threw multiple touchdown passes in seven consecutive games, setting the all-time rookie mark.
- Eclipsed 300 passing yards six times, tying for the most by a rookie in NFL history.
- Tossed three-plus touchdowns five times, setting the all-time record for a rookie quarterback.
- Recorded the first win in pro football history by a rookie quarterback while posting 300 passing yards, three touchdown passes, a rushing score and no interceptions.
- Threw the most touchdowns by a rookie in *Monday Night Football* history.
- Tied for the most 300-yard passing performances in a player's first two career games.
- Tied for the longest streak of games with three-plus touchdown passes by a rookie quarterback in NFL history (four).
- Became the first player since at least 1970 to register over 1,500 passing yards and a 100-plus passer rating through the first five games of a career.
- Threw the most touchdowns in a single half by a rookie in Monday Night Football history.
- Set marks for the most passing attempts, completions, passing yards and touchdown passes by a rookie quarterback in Chargers history.
- Recorded the most single-game rushing yards by a quarterback in team annals (66 in Week 7 vs. Jax.).

ACCOMPLISHMENTS

- Ranks No. 4 among rookie quarterbacks in NFL history with 25 touchdown passes on the season.
- With 3,467 passing yards on the season, ranks 10th among rookie quarterbacks in NFL history.
- Became the first quarterback to throw a touchdown and run for a score in the first half of a debut since 1954.
- Threw for 277 yards in the first half of Week 11, the most by any rookie quarterback in a first half over the last 40 seasons.
- Joined Patrick Mahomes as the only players to eclipse 3,000 passing yards in the first 10 starts of a career.
- Threw a touchdown pass in each of his 10 games this season, the second-longest streak to open an career in NFL history.
- Became the second player in NFL history to top 250 passing yards in each of the first seven games of a career (Mahomes).
- Threw multiple touchowns in eight games on the year, tying for the second-most by a rookie guarterback in NFL history.
- With 300 passing yards and a rushing score, became the third quarterback in NFL history to do so in a debut.
- Threw for the fourth-most passing yards in a debut since the 1970 NFL-AFL merger.

EFFICIENCY AT ITS FINEST

With a 94.7 passer rating this season, **Justin Herbert** has the No. 7 rating by a rookie quarterback in NFL history (min. 200 att.).

Herbert's 66.3 completion percentage is the third-best and his 288.9 passing yards per game ranks No. 1 in NFL history among rookie QBs with at least 100 passing attempts.

PASSER RATING, ROOKIE QBs, MIN. 200 ATT., NFL HISTORY


Rank	Year	Team	Player	Passer Rating
1.	2016	Dal.	Dak Prescott*	104.9
2.	2017	Hou.	Deshaun Watson	103.0
3.	2012	Was.	Robert Griffin III*	102.4
4.	2012	Sea.	Russell Wilson	100.0
5.	2004	Pit.	Ben Roethlisberge	r* 98.1
6.	1983	Mia.	Dan Marino	96.0
7.	2020	LAC	Justin Herbert	94.7
8.	2018	Cle.	Baker Mayfield	93.7

COMPLETION PCT., ROOKIE QBs, MIN. 200 ATT., NFL HISTORY


Rank	Year	Team	Player	Comp. Pct.
1.	2016	Dal.	Dak Prescott*	67.8
2.	2004	Pit.	Ben Roethlisberger*	66.4
3.	2020	LAC	Justin Herbert	66.3
4.	2012	Was.	Robert Griffin III*	65.6
5.	2020	Cin.	Joe Burrow	65.3

PASSING YARDS/GAME, ROOKIE QBs, MIN. 100 ATT., NFL HISTORY

Rank	Year	Team	Player	Passing	Yds/Game
1.	2020	LAC	Justin Herbe	ert	288.9
2.	2012	Ind.	Andrew Luc	k	273.4
3.	2020	Cin.	Joe Burrow		268.8
4.	2018	Cle.	Baker Mayfie	eld	266.1
5.	2011	Car.	Cam Newtor	1*	253.2
			*Won AP Offens	ive Rooki	e of the Year



A NOVEMBER TO REMEMBER



Justin Herbert continued his historic rookie campaign with a November to remember, setting rookie records for the month with 11 passing touchdowns, 1,473 passing yards and three performances of 300-plus yards.

The Oregon product completed three passes for 50-plus yards while also throwing six of his touchdowns on third down — both of which led all AFC quarterbacks over the month.

Herbert's two NFL Offensive Rookie of the Month awards made him the first quarterback to win the accolade multiple times in a season since Robert Griffin III in 2012. He also became the first passer to do so in consecutive months since 2010 when Sam Bradford won in October and November. Both Griffin and Bradford went on to win Offensive Rookie of the Year honors from *The Associated Press* in each of their respective seasons.

PASSING TDs, ROOKIE QBs, NOVEMBER, NFL HISTORY

<u>Rank</u>	Year	<u>Team</u>	Player	Passing TDs
1.	2020	LAC	Justin Herbert	11
2.	1998	Ind.	Peyton Manning	10
3.	_	_	Four Other Players	9

PASSING YARDS/GAME, ROOKIE QBs, MIN. 50 ATT., NOVEMBER, NFL HISTORY

Rank	Year	Team	Player P	assing Yds/Game
1.	2012	Ind.	Andrew Luck	308.5
2.	2020	LAC	Justin Herbert	294.6
3.	2006	Ari.	Matt Leinart	284.7

COMPLETIONS OF 50-PLUS YARDS, NOVEMBER, AFC, 2020

Rank	Team	Player	Completions
1.	LAC	QB Justin Herbert	3
2.	Hou.	QB Deshaun Watson	2
	Ten.	QB Ryan Tannehill	2

THIRD DOWN PASSING TDs, NOVEMBER, AFC, 2020

Rank	Team	Player	Passing TDs
1.	LAC	QB Justin Herbert	6
2.	Mia.	QB Tua Tagovailoa	4
3.	L.V.	QB Derek Carr	3

THE ROOK FINDS THE END ZONE

Justin Herbert has tossed 25 touchdowns on the year, good for No. 4 by a rookie quarterback in NFL history. He also has thrown a rookie-record five games with three-plus touchdowns this season.

Four of those games were in a row, joining Deshaun Watson as the only rookie quarterbacks in NFL history with three or more consecutive games of three-plus touchdown passes.

Herbert had a seven-game streak with multiple touchdown passes, good for the longest by a rookie quarterback in NFL history and tied for the third-best in team history. He now has eight multi-touchdown games on the season, tied for the second-most by a rookie in history.

PASSING TOUCHDOWNS, ROOKIE QBs, NFL HISTORY

<u>Rank</u>	Year	Team	Player	Passing TDs
1.	2018	Cle.	Baker Mayfield	27
2.	2012	Sea.	Russell Wilson	26
	1998	Ind.	Peyton Manning	26
4.	2020	LAC	Justin Herbert	25

GAMES WITH MULTIPLE PASSING TOUCHDOWNS, ROOKIE QUARTERBACKS, NFL HISTORY

Rank	Year	Team	Player	Games
1.	2018	Cle.	Baker Mayfield	9
2.	2020	LAC	Justin Herbert	8
	2019	Ari.	Kyler Murray*	8
	2013	T.B.	Mike Glennon	8
	2012	Ind.	Andrew Luck	8
	2012	Sea.	Russell Wilson	8
			*Won AP Offensive Rook	cie of the Year

HFRRFRT MAKES MNF HISTORY



In his first prime time appearance, **Justin Herbert** posted 264 passing yards and four touchdowns on 20-of-34 passing (58.8 pct.) for a 122.7 passer rating. His four touchdown passes were the most by a rookie in *Monday Night Football* history.

Herbert threw for three touchdowns and a 134.3 passer rating in the first half — good for the most touchdown passes and the second-best passer rating in the first half in *Monday Night Football* history.

MOST SINGLE-GAME TOUCHDOWN PASSES, ROOKIE QBs, MONDAY NIGHT FOOTBALL HISTORY

Rank	Season	Team	Player	Passing TD
1.	2020	LAC	Justin Herbert	4
2.	2016	Dal.	Dak Prescott	3
	2013	NYJ	Geno Smith	3
	1983	Mia.	Dan Marino	3

A BIG-TIME ROOKIE

With 3,467 passing yards on the season, **Justin Herbert** ranks No. 10 in NFL history among rookie quarterbacks He is 533 yards from being the fourth rookie to reach 4,000 passing yards and 908 yards from ranking No. 1 all-time.

Herbert has tossed for 300-plus yards in six games this season, which is tied for the most by a rookie quarterback in history. His next such performance would give him the all-time rookie record.

PASSING YARDS, ROOKIE QBs, NFL HISTORY

Rank	Year	Team	Player	Passing Yards
1.	2012	Ind.	Andrew Luck	4,374
2.	2011	Car.	Cam Newton*	4,051
3.	2015	T.B.	Jameis Winston	4,042
4.	2016	Phi.	Carson Wentz	3,782
5.	1998	Ind.	Peyton Manning	3,739
6.	2018	Cle.	Baker Mayfield	3,725
7.	2019	Ari.	Kyler Murray*	3,722
8.	2016	Dal.	Dak Prescott*	3,667
9.	2010	StL	Sam Bradford*	3,512
10.	2020	LAC	Justin Herbert	3,467

GAMES WITH 300-PLUS PASSING YARDS, ROOKIE QUARTERBACKS, NFL HISTORY

Rank	Year	Team	Player	Games	
1.	2020	LAC	Justin Herbert	6	
	2012	Ind.	Andrew Luck	6	
3.	2020	Cin.	Joe Burrow	5	
	2019	Ari.	Kyler Murray*	5	
	2019	NYG	Daniel Jones	5	
			*Won AP Offensive Rookie of the Year		

A FAN FAVORITE


Justin Herbert has been voted by fans as the Pepsi Zero Sugar NFL Rookie of the Week seven times, tying for the second-most since the award's inception in 2002.

Pepsi has been the sponsor of the award throughout its history, with the award having different names over time. **Keenan Allen** won the Pepsi NEXT NFL Rookie of the Week four times in 2013 and was voted by fans as the Pepsi NEXT Rookie of the Year.

PEPSI NFL ROOKIE OF THE WEEK AWARDS, SINGLE SEASON, FAN VOTE, SINCE 2002

Rank	Year	Team	Player	No.
1.	2004	Pit.	Ben Roethlisberger*	9
2.	2020	LAC	Justin Herbert	7
	2019	Jax.	Gardner Minshew II	7
	2018	Cle.	Baker Mayfield	7
	2017	N.O.	Alvin Kamara*	7
	2012	Was.	Robert Griffin III	7
	*Won fan vote for Pepsi NFL Rookie of the Year			

MR. OCTOBER



Justin Herbert posted a historic month for a rookie quarterback, earning him recognition as the NFL's Offensive Rookie of the Month for October. Herbert recorded a 122.2 passer rating — the best in NFL history during October by a rookie with at least 50 passing attempts in the month.

He tossed at least three touchdowns in each game of October, totaling 10 touchdowns to one interception. The 10 touchdowns made the Oregon product just the third rookie in NFL history to toss double-digit scores during October.

Herbert's 122.2 passer rating and 9.8 touchdown percentage led all NFL quarterbacks in October, while his 8.8 passing yards per attempt ranked No. 2 in the month (min. 50 attempts).

PASSER RATING, ROOKIE QBs, MIN. 50 ATT., OCTOBER, NFL HISTORY

<u>Rank</u>	Year	<u>Team</u>	Player I	<u>Passer Rating</u>
1.	2020	LAC	Justin Herbert	122.2
2.	2004	Pit.	Ben Roethlisberger	* 116.7
3.	2017	Hou.	Deshaun Watson	116.0

PASSING YARDS/ATTEMPT, ROOKIE QBs, MIN. 50 ATT., OCTOBER, NFL HISTORY

Rank	Year	Team	Player	Passing Yds/Att.
1.	1970	Buf.	Dennis Shaw*	10.0
2.	2017	Hou.	Deshaun Watso	on 9.4
3.	2020	LAC	Justin Herbert	8.8
			*Won AP Offensive	Rookie of the Year

PASSER RATING, QUAL. PASSERS, OCTOBER, NFL, 2020

<u>Rank</u>	Team	Player	Passer Rating
1.	LAC	QB Justin Herbert	122.2
2.	Ten.	QB Ryan Tannehill	119.1
3.	Hou.	QB Deshaun Watson	118.5

PASSING TD PCT., QUAL. PASSERS, OCTOBER, NFL, 2020

Rank	Team	Player	Passing TD Pct.
1.	LAC	QB Justin Herbert	9.8
2.	Ten.	QB Ryan Tannehill	9.1
3.	Cle.	QB Baker Mayfield	8.8

WHAT A START TO A CAREER

Justin Herbert topped 300 passing yards and threw a touchdown for the second-straight game in Week 3. The performance made Herbert just the third quarterback in NFL history to throw for 300-plus yards in each of his first two career games. The other two (Cam Newton and Kyler Murray) won Offensive Rookie of the Year honors from *The Associated Press*.

PLAYERS WITH 300-PLUS PASSING YARDS, FIRST TWO CAREER GAMES, NFL HISTORY

Season	Team	Player	Pass Yds	300-Yd Games
2020	LAC	Justin Herbert	641	2
2019	Ari.	Kyler Murray*	657	2
2011	Car.	Cam Newton*	854	2

*Won AP Offensive Rookie of the Year

In his NFL debut in Week 2, Herbert made the first start of his career leading the team on an eight-play, 79-yard game-opening drive capped by his own four-yard touchdown run. Herbert's scoring run made him the first quarterback since at least the 1970 merger to start in an NFL debut and run in a touchdown on the team's opening drive.

Later in the half, Herbert found wide receiver **Jalen Guyton** for a 14-yard score. With that score, Herbert became the first player since Giants quarterback Bob Clatterbuck to have a rushing score and a passing touchdown in the first half of an NFL debut.

PLAYERS WITH RUSHING AND PASSING TD, FIRST HALF, NFL DEBUT, SINCE 1954

Year	Team	Player	Rush TD	Pass TD
2020	LAC	Justin Herbert	1	1
1954	NVG	Rob Clatterbuck	1	1

Herbert finished the day with 311 yards, a touchdown and an interception on 22-of-33 passing (66.7 pct.) for a 94.4 passer rating. His 311 yards were the fourth-most by a quarterback in an NFL debut since the 1970 merger. With the rushing score, Herbert became the just the third player to throw for 300-plus yards and rush for a touchdown in a debut in NFL history.

PLAYERS WITH 300 PASSING YARDS AND A RUSHING TD, NFL DEBUT, NFL HISTORY

<u>Year</u>	Team	Player	Passing Yds	Rush TD
2020	LAC	Justin Herbert	311	1
2011	Car.	Cam Newton*	422	1
1950	Cle.	Otto Graham	346	1

MOST PASSING YARDS IN AN NFL DEBUT, SINCE 1970

Rank	Season	Team	Player	Passing Yds
1.	2011	Car.	Cam Newton*	422
2.	1987	Was.	Ed Rubbert	334
3.	2012	Was.	Robert Griffin III*	320
4.	2020	LAC	Justin Herbert	311
5.	2005	StL	Ryan Fitzpatrick	310
			*Won AP Offensive Roo	okie of the Year

ROOKIE SENSATION

Justin Herbert tossed three touchdowns and 347 yards while adding a rushing score in Week 7. He recorded the first win in history by a rookie quarterback while posting 300 passing yards, three touchdown passes, a rushing score and no interceptions.

ROOKIE QBs WITH 300 PASSING YDS, THREE PASSING TDS AND A RUSHING TD, SINGLE GAMES, PRO FOOTBALL HISTORY

Season (Wk)	Team	Player	INTs	Result
2020 (7)	LAC	Justin Herbert	0	W, 39-29
2020 (7)	Cin.	Joe Burrow	1	L, 37-34
1969 (2)	Cin.	Greg Cook	1	W, 34-20



TARGET ACOUIRED

Justin Herbert has thrown touchdowns to eight players, including seven with multiple scores. The first of his career went to **Jalen Guyton**, who caught the first touchdown of his career on the play.

HERBERT'S CAREER TOUCHDOWN PASSES BY RECEIVER

Receiver	Touchdown Passes
WR Keenan Allen	8
WR Mike Williams	4
WR Jalen Guyton	
TE Hunter Henry	
WR Tyron Johnson	
FB Gabe Nabers	
TE Donald Parham Jr	
TE Virgil Green	<u></u>
Total (Eight Receivers)	25

HERBERT'BIG DAYS IN TEAM HISTORY

Justin Herbert is closing in on the team marks for games with 300-plus yards or three-plus touchdowns. He is just two performances shy in each from tying the single-season team record.

GAMES WITH 300-PLUS PASSING YARDS, SINGLE SEASON, CHARGERS HISTORY

Rank	Season	Player	Games
1.	2019	QB Philip Rivers	8
	2015	QB Philip Rivers	8
	1980	QB Dan Fouts	8
4.	1985	QB Dan Fouts	7
	1981	QB Dan Fouts	7
6.	2020	QB Justin Herbert	6
	2017	QB Philip Rivers	6
	2016	QB Philip Rivers	6
	2011	QB Philip Rivers	6
	2010	QB Philip Rivers	6
	1979	QB Philip Rivers	6

GAMES WITH THREE-PLUS PASSING TOUCHDOWNS, SINGLE SEASON, CHARGERS HISTORY

Rank	Season	Player	Games
1.	2014	QB Philip Rivers	7
	2008	QB Philip Rivers	7
3.	2013	QB Philip Rivers	6
	1980	QB Dan Fouts	6
5.	2020	QB Justin Herbert	5
	2015	QB Philip Rivers	5
	1985	QB Dan Fouts	5
	1981	QB Dan Fouts	5

HERBERT'S BIG DAYS

Six times this year, **Justin Herbert** topped 300 passing yards, tying for the most by a rookie in NFL history. His five games with three-plus touchdown passes are also tops in league annals by a rookie.

300-YARD PASSING OUTPUTS — 6

<u>Date</u>	Opp.	Cmp-Att	Yards	TD	Rating
Sept. 20, 2020	vs. K.C.	22-33	311	1	94.4
Sept. 27, 2020	vs. Car.	35-49	330	1	88.0
Oct. 25, 2020	vs. Jax.	27-43	347	3	111.3
Nov. 8, 2020	vs. L.V.	28-42	326	2	105.9
Nov. 22, 2020	vs. NYJ	37-49	366	3	116.5
Nov. 29, 2020	at Buf.	31-52	316	1	75.5

THREE-TOUCHDOWN PASSING OUTPUTS - 5

Date	Opp.	Cmp-Att	Yards	TD	Rating
Oct. 4, 2020	at T.B.	20-25	290	3	137.9
Oct. 12, 2020	at N.O.	20-34	264	4	122.7
Oct. 25, 2020	vs. Jax.	27-43	347	3	111.3
Nov. 1, 2020	at Den.	29-43	278	3	89.1
Nov. 22, 2020	vs. NYJ	37-49	366	3	116.5

ON THE MOVE

With 66 rushing yards in the Week 7 win, **Justin Herbert** set the single-game rushing record for a quarterback in Chargers history. His 31-yard run in the first quarter was the longest by a Bolts passer since 1988.

RUSHING YARDS BY A QUARTERBACK, SINGLE GAME, CHARGERS HISTORY

Rank	Season	Player	Rushing Yards
1.	2020	Justin Herbert	66
2.	1962	John Hadl	60
3.	1969	Marty Domres	58

KEENAN ALLEN



ON A TEAR

With prolific seasons each of the last three years, **Keenan Allen** earned three-straight Pro Bowl nods as one the top receivers in football. He has topped 95 receptions in each of those seasons, becoming just the the fourth player in NFL history to do so in four-straight years.

CONSECUTIVE SEASONS WITH 95-PLUS RECEPTIONS, NFL HISTORY

Rank	Team	Player	No. of Seasons
1.	Pit.	WR Antonio Brown	6 (2013-18)
2.	LAC	WR Keenan Allen	4 (2017-Present)
	Ind.	WR Marvin Harrison	4 (1999-2002)
	S.F.	WR Jerry Rice	4 (1993-96)

Allen also topped 1,000 yards in each of those four campaigns, the longest streak by a Charger in 50 years (Lance Alworth had seven consecutive from 1963-69). Since 2017, he ranks No. 3 in the NFL in receptions and fifth in receiving yards.

RECEPTIONS LEADERS, NFL, SINCE 2017

<u>Rank</u>	Team/s	Player	<u>Receptions</u>
1.	N.O.	WR Michael Thomas	418
2.	Hou./Ari.	WR DeAndre Hopkins	409
3.	LAC	WR Keenan Allen	402
4.	K.C.	TE Travis Kelce	373
5.	G.B.	WR Davante Adams	359

RECEIVING YARDS LEADERS, NFL, SINCE 2017

Rank	Team/s	Player	Receiving Yards
1.	Atl.	WR Julio Jones	5,286
2.	Hou./Ari.	WR DeAndre Hopkin	s 5,270
3.	K.C.	TE Travis Kelce	4,853
4.	N.O.	WR Michael Thomas	4,813
5.	LAC	WR Keenan Allen	4,763

A HISTORIC TRACK RECORD

Keenan Allen hauled in nine passes in his 99th career game in the Week 14 win against Atlanta, setting an all-time record for the most catches through the first 100 games of a career. The reception total from the 100th game of his career will add to his record-setting mark. Allen had 556 catches in his first 90 career games, good for the third-most in NFL history.

RECEPTIONS, FIRST 100 CAREER GAMES, NFL HISTORY

<u>Rank</u>	Team/s	Player	GP	Rec.
1.	LAC	WR Keenan Allen	99	623
2.	Pit.	WR Antonio Brown	100	622
3.	Atl.	WR Julio Jones	100	619
4.	Ari./Bal.	WR Anquan Boldin	100	614
5.	Ind.	WR Marvin Harrison	100	591

RECEPTIONS, FIRST 90 CAREER GAMES, NFL HISTORY

Rank	Team/s	Player	Receptions
1.	Atl.	WR Julio Jones	563
2.	Ari.	WR Anquan Boldin	558
3.	LAC	WR Keenan Allen	556
4.	Pit.	WR Antonio Brown	554
5.	Mia./Cle.	WR Jarvis Landry	530

With a team-record 16 receptions in the Week 11 win against the New York Jets, Allen tied as the fastest player in NFL history to reach 600 career receptions with Antonio Brown (96 games).

Allen not only made team history with a record-setting 16 catches in the Bolts' Week 11 win, he also set an NFL record by registering his sixth career game of 13-plus receptions. Allen also became the fifth player in NFL history with multiple performances of 15 or more catches.

FEWEST GAMES TO 600 RECEPTIONS, NFL HISTORY

Rank	Team/s	Player	Games
1.	LAC	WR Keenan Allen	96
	Pit.	WR Antonio Brown	96
3.	Atl.	WR Julio Jones	97
4.	Ari./Bal.	WR Anquan Boldin	98

MOST GAMES WITH 13-PLUS RECEPTIONS, NFL HISTORY

Rank	Team	Player	Games
1.	LAC	WR Keenan Allen	6
2.	N.E.	WR Wes Welker	5
	Pit.	WR Antonio Brown	5

MOST GAMES WITH 15-PLUS RECEPTIONS, NFL HISTORY

Rank	Team	Player	Games
1.	LAC	WR Keenan Allen	2
	Dal.	TE Jason Witten	2
	Den.	WR Brandon Marshall	2
	N.E.	WR Wes Welker	2
	Pit.	WR Antonio Brown	2

KEENAN ALLEN

TOP OF THE CHARTS

After leading the AFC in catches in 2019, **Keenan Allen** ranks second the NFL in receptions and No. 3 in receiving first downs this year. He also ranks among the AFC's best in receiving yards.

RECEPTIONS LEADERS, NFL, 2020

Rank	Team	Player	Receptions
1.	Buf.	WR Stefon Diggs	100
2.	LAC	WR Keenan Allen	99
3.	Ari.	WR DeAndre Hopkins	94
4.	G.B.	WR Davante Adams	91
5.	K.C.	TE Travis Kelce	90

RECEIVING FIRST DOWN LEADERS, NFL, 2020

Rank	Team	Player	Rec. First Downs
1.	K.C.	TE Travis Kelce	67
2.	Ari.	WR DeAndre Hopkin	ns 64
3.	LAC	WR Keenan Allen	60
	G.B.	WR Davante Adams	58
5.	Sea.	WR DK Metcalf	55

RECEIVING YARDS LEADERS, AFC, 2020

Rank	Team	Player	Receiving Yards
1.	K.C.	TE Travis Kelce	1,250
2.	Buf.	WR Stefon Diggs	1,167
3.	K.C.	WR Tyreek Hill	1,158
4.	LAC	WR Keenan Allen	975
5.	Hou.	WR Will Fuller V	879

TRIPLE-THREAT

From Weeks 11-13 in 2017, **Keenan Allen** became the first player in NFL history to post a streak of three-consecutive games with 10-plus receptions, 100-plus receiving yards and at least one TD catch.

KEENAN ALLEN RECEIVING STATS, WEEK 11-13, 2017

<u>Week</u>	Date	Opp.	Rec.	Yds	Avg.	Lg	TD
11	Nov. 19, 2017	vs. Buf.	12	159	13.3	29	2
12	Nov. 23, 2017	at Dal.	11	172	15.6	42t	1
13	Dec. 3, 2017	vs. Cle.	10	105	10.5	26	1

Allen capped off the season with an INT in the road finale at the New York Jets. The pick made him the first player in NFL history to have 90-plus catches and an INT in the same season. Allen also joined Hall of Fame wide receivers Don Hutson (1942) and Randy Moss (2009) as the third player in league annals to register 1,000-plus receiving yards and an INT in the same season.

PLAYERS WITH 1,000 RECEIVING YARDS AND AN INT, SINGLE SEASON, NFL HISTORY

Year	Team	Player	Rec.	Rec. Yds	<u>INTs</u>
2017	LAC	Keenan Allen	102	1,393	1
2009	N.E.	Randy Moss*	83	1,264	1
1942	G.B.	Don Hutson*	74	1,211	7
			*	F46-1111-11-	£ =====

*Pro Football Hall of Famer

THIRD-DOWN PHENOM

Keenan Allen has been the NFL's top receiver on third down since 2017, totaling 117 catches for 1,561 yards and moving the chains on 97 of those receptions — all of which are NFL highs. He ranks tied for No. 2 over that span with 12 touchdown grabs on third down.

Nothing has changed this season as Allen leads the NFL in receptions, touchdown catches and first downs.

THIRD DOWN RECEPTIONS, NFL, SINCE 2017

Rank	Team/s	Player	Receptions
1.	LAC	WR Keenan Allen	117
2.	N.O.	WR Michael Thomas	99
3.	Hou./Ari.	WR DeAndre Hopkins	96
4.	Atl.	WR Julio Jones	92

THIRD DOWN RECEIVING YARDS, NFL, SINCE 2017

Rank	Team	Player	Receiving Yards
1.	LAC	WR Keenan Allen	1,561
2.	LAR	WR Cooper Kupp	1,399
3.	G.B.	WR Davante Adams	1,298

RECEIVING FIRST DOWNS, THIRD DOWN, NFL, SINCE 2017

<u>Rank</u>	Team/s	Player	Rec. First Downs
1.	LAC	WR Keenan Allen	97
2.	Hou./Ari.	WR DeAndre Hopkin	s 78
3.	Atl.	WR Julio Jones	75

THIRD DOWN RECEPTIONS, NFL, 2020

Rank	Team	Player	Receptions
1.	LAC	WR Keenan Allen	32
2.	Pit.	WR JuJu Smith-Schuster	26
3.	Car.	WR Curtis Samuel	25

THIRD DOWN RECEIVING YARDS, NFL, 2020

Rank	Team	Player	Receiving Yards
1.	LAC	WR Keenan Allen	336
2.	G.B.	WR Davante Adams	327
3.	LAR	WR Cooper Kupp	319

RECEIVING FIRST DOWNS, THIRD DOWN, NFL, 2020

Rank	Team	Player R	ec. First Downs
1.	LAC	WR Keenan Allen	27
2.	G.B.	WR Davante Adams	19
	L.V.	TE Darren Waller	19
	Pit.	WR JuJu Smith-Schust	er 19

RECEIVING TOUCHDOWNS, THIRD DOWN, NFL, 2020

Rank	Team	Player	Receiving TDs
1.	LAC	WR Keenan Allen	6
2.	Atl.	WR Calvin Ridley	4
	G.B.	WR Davante Adams	4
	K.C.	WR Tyreek Hill	4
	T.B.	WR Mike Evans	4

RUNNING TO THE HEAD OF THE CLASS

Despite missing time in his career due to injury, Keenan Allen's production through his career has him among the 2013 draft class' top producers. Allen ranks inside the top-five among fellow 2013 draftees in receptions, receiving yards, touchdown catches and receiving yards per game - with only Arizona wide receiver DeAndre Hopkins topping him in catches.

KEENAN ALLEN RANKINGS, NFL, 2013 DRAFTEES

Category	No.	2013 Draft Class Rank
Receptions	623	2nd
Receiving Yards	7,380	3rd
Receiving Touchdowns	42	3rd
Receiving Yards/Game	74.5	2nd
10-Catch Games	13	1st
100-Yard Games	27	2nd
100-Catch Seasons	2	2nd
1,000-Yard Seasons	4	T-2nd

KEENAN KEEPS CLIMBING

Keenan Allen's first catch of Week 10 made him the franchise leader in receptions among wide receivers, passing Hall of Famer **Charlie Joiner** in the process. Allen now ranks No. 2 in team annals behind tight end Antonio Gates with 605 career receptions. Four of the top six pass catchers in team annals are in the Pro Football Hall of Fame. Gates, the NFL-record holder for most touchdown catches by a tight end, will be eligible for enshrinement in 2023.

In Week 5, Allen also moved to fifth on the team's receiving yards list. The wide receiver moved into sole possession of No. 2 on the team's all-time 100-yard receiving performances after posting 125 yards in Week 7. Allen leads all Chargers in history with 12 performances of 10-plus receptions.

CAREER RECEPTIONS, CHARGERS HISTORY

Rank	Years	Player	Receptions
1.	2003-18	TE Antonio Gates	955
2.	2013-Present	WR Keenan Allen	623
3.	1976-86	WR Charlie Joiner*	586
4.	1979-87	TE Kellen Winslow*	541
5.	2001-09	RB LaDainian Tomlinson*	530
6.	1962-70	WR Lance Alworth*	493
		*Pro Football I	Hall of Famer

CAREER RECEIVING YARDS, CHARGERS HISTORY

Rank	Years	Player	Receiving Yards
1.	2003-18	TE Antonio Gates	11,841
2.	1962-70	WR Lance Alworth	9,584
3.	1976-86	WR Charlie Joiner	9,203
4.	1966-76	WR Gary Garrison	7,533
5.	2013-Present	WR Keenan Allen	7,380
6.	1979-87	TE Kellen Winslow	6.741

KEEPING IT 100

Keenan Allen registered his fourth 100-yard performance of the year in Week 11 against the New York Jets. In the victory, he recorded his ninth career game with 10-plus catches, 100-plus yards and a touchdown reception. Allen's seven 100-yard games in 2017 were the most by a Charger since 1980.

He registered a 100-yard receiving game in his second career postseason game as a rookie, becoming the first Chargers rookie to top 100 receiving yards in a postseason contest.

REGULAR-SEASON 100-YARD RECEIVING GAMES — 27

Date	Opp.	Rec.	Yds	Avg.	Lg	TD
Oct. 6, 2013	at Oak.	6	115	19.2	30	1
Oct. 14, 2013	vs. Ind.	9	107	11.9	22t	1
Nov. 3, 2013	at Was.	8	128	16.0	22	1
Nov. 24, 2013	at K.C.	9	124	13.8	29	0
Dec. 1, 2013	vs. Cin.	8	106	13.3	22	0
Sept. 28, 2014	vs. Jax.	10	135	13.5	24	0
Nov. 23, 2014	vs. StL	6	104	17.3	35	1
Nov. 30, 2014	at Bal.	11	121	11.0	23t	2
Sept. 13, 2015	vs. Det.	15	166	11.1	21	0
Sept. 27, 2015	at Min.	12	133	11.1	34t	2
Oct. 18, 2015	at G.B.	14	157	11.2	38	0
Sept. 17, 2017	vs. Mia.	9	100	11.1	24	0
Oct. 1, 2017	vs. Phi.	5	138	27.6	50	0
Nov. 19, 2017	vs. Buf.	12	159	13.3	29	2
Nov. 23, 2017	at Dal.	11	172	15.6	42t	1
Dec. 3, 2017	vs. Cle.	10	105	10.5	26	1
Dec. 10, 2017	vs. Was.	6	111	18.5	51	0
Dec. 31, 2017	vs. Oak.	9	133	14.8	28	1
Sept. 9, 2018	vs. K.C.	8	108	13.5	23	1
Nov. 4, 2018	at Sea.	6	124	20.7	54	0
Dec. 2, 2018	at Pit.	14	148	10.6	21	1
Sept. 8, 2019	vs. Ind.	8	123	15.4	28t	1
Sept. 22, 2019	vs. Hou.	13	183	14.1	34	2
Sept. 27, 2020	vs. Car.	13	132	10.2	22	1
Oct. 25, 2020	vs. Jax.	10	125	12.5	27	0
Nov. 8, 2020	vs. L.V.	9	103	11.4	27t	1
Nov. 22, 2020	vs. NYJ	16	145	9.1	21	1

POSTSEASON 100-YARD RECEIVING GAMES - 1

Date	Opp.	Rec.	<u>Yas</u>	AVG.	Lg	TD
Jan. 12, 2014*	at Den.	6	142	23.7	49	2
				* 4 =	0 0 :: .: -	:1

'AFC Divisional

AUSTIN EKELER

EKELER EFFICIENT AS EVER

Austin Ekeler's 93 rushing yards in Week 2 gave him over 1,500 career rushing yards. Ekeler hit the milestone on his 473rd career offensive touch, the third-fewest amount of touches that it's taken an NFL RB to hit the accolade since the 1970 NFL-AFL merger.

NFL RBs TO REACH 1,500 RUSHING YARDS AND 1,500 RECEIVING YARDS, FEWEST TOUCHES, SINCE 1970

Rank	Team	Player	Touches
1.	N.O.	Alvin Kamara	470
2.	Dal.	Herschel Walker	471
3.	LAC	Austin Ekeler	473

By eclipsing the mark in his 48th career game, Ekeler broke Arian Foster's record for the fewest games played by an undrafted running back to reach 1,500 career rushing yards and 1,500 career receiving yards since the merger.

UNDRAFTED RBs TO REACH 1,500 RUSHING YARDS AND 1,500 RECEIVING YARDS, FEWEST GAMES, NFL, SINCE 1970

Rank	Team	Player	<u>Games</u>
1.	LAC	Austin Ekeler	48
2.	Hou.	Arian Foster	50

UNBELIEVABLY UNDRAFTED

In Week 2, **Austin Ekeler's** 55 receiving yards brought him past Bo Roberson (1,695) for the most by an undrafted running back through the first four seasons of a career in pro football history. A week later, he caught 11 passes to move by Arian Foster (167) for the most receptions by an undrafted running back through the first four seasons of a career in pro football history.

RECEIVING YARDS THROUGH FIRST FOUR SEASONS, UNDRAFTED RBs, PRO FOOTBALL HISTORY

Rank	Years	Player	Receiving Yards
1.	2017-20	Austin Ekeler	2,004
2.	1961-64	Bo Roberson	1,695
3.	2009-12	Arian Foster	1,531

RECEPTIONS THROUGH FIRST FOUR SEASONS, UNDRAFTED RBs, PRO FOOTBALL HISTORY

Rank	Years	Player	Receptions
1.	2017-20	Austin Ekeler	199
2.	2009-12	Arian Foster	167
3.	2000-03	Jamel White	166

TOUCHDOWN CATCHES THROUGH FIRST FOUR SEASONS, UNDRAFTED RBs, PRO FOOTBALL HISTORY

Rank	Years	Player	Receiving TDs
1.	1965-68	Dan Reeves	16
2.	2017-20	Austin Ekeler	14

AN OLD HEAD ON YOUNG SHOULDERS

Austin Ekeler needs just one more touchdown catch to become the youngest undrafted running back in the common draft era (since 1967) to reach 15 career receiving TDs. With four more, he would have the most by an undrafted running back in the common draft era.

YOUNGEST TO REACH 15 CAREER RECEIVING TDS, UNDRAFTED RBS, COMMON DRAFT ERA (SINCE 1967)

Rank	Season	Player	Age (Years-Days)
1.	2015	Danny Woodhead	30-330
2.	2007	Mike Sellers	32-79
_	2020	Austin Ekeler	25-214*

*Age as of Dec. 17, 2020

RECEIVING TDS. UNDRAFTED RBs. NFL. SINCE 1967

<u>Rank</u>	Team/s	Player	Receiving TDs
1.	NYJ/N.E./S.D./Bal.	Danny Woodhead	17
2.	Cle./Was.	Mike Sellers	16
3.	LAC	Austin Ekeler	14
	Hou./Mia.	Arian Foster	14



RACKING UP THE BIG DAYS THROUGH THE AIR

With three games of 100-plus receiving yards, Austin Ekeler is tied for the second-most by an undrafted running back in the common draft era (since 1967). He is three shy of having the most by an undrafted runner and tying for the second-most by any back over that span.

GAMES WITH 100-PLUS RECEIVING YARDS, UNDRAFTED RBs, NFL, SINCE 1967

Rank	Team	Player	Games
1.	K.C.	Priest Holmes	5
2.	LAC	Austin Ekeler	3
	Hou.	Arian Foster	3

AUSTIN EKELER

100 MILES AND RUNNIN'

In the team's 45-10 win over Jacksonville last season, **Austin Ekeler** recorded the 35th 100-yard rushing and 100-yard receiving performance in league annals on just 12 offensive touches — the fewest in a 100/100 performance in NFL history.

Ekeler's effort was the fourth such performance by an undrafted running back in the common draft era (since 1967) and the third in team history (second by a Charger in the regular season.)

PLAYERS WITH 100 RUSHING YARDS AND 100 RECEIVING YARDS, SINGLE GAMES, MAX. 15 TOUCHES, NFL HISTORY

<u>Year</u>	Team	Player	Rush Yds	Rec. Yds	Touches
2019	LAC	Austin Ekeler	101	112	12
1986	Dal.	Herschel Walker	122	170	15
1954	ChiC*	Ollie Matson	115	161	15
				*Chicago	Cardinals

PLAYERS WITH 100 RUSHING YARDS AND 100 RECEIVING YARDS, SINGLE GAMES, CHARGERS HISTORY

<u>Year</u>	Player	Rush Att	Rush Yds	Rec.	Rec. Yds
2019	Austin Ekeler	8	101	4	112
1985	Lionel James	12	127	5	118
1963	Keith Lincoln*	13	206	7	123

*Only postseason 100/100 performance in pro football history

KEEPING IT 100

Austin Ekeler entered the 2020 season as the lead back after producing his first 100-yard rushing performance and three games with 100-plus receiving yards — all coming in 2019 — to set a team record for career 100-yard receiving games by a running back.

100-YARD RUSHING OUTPUTS - 1

Date	Орр.	Att	Yds	Avg.	Lg	TD
Dec. 8, 2019	at Jax.	8	101	12.6	35	0

100-YARD RECEIVING OUTPUTS - 3

Date	Opp.	Rec.	Yds	Avg.	Lg	TD
Oct. 20, 2019	at Ten.	7	118	16.9	41t	1
Nov. 18, 2019	vs. K.C.	8	108	13.5	37	0
Dec. 8, 2019	at Jax.	4	112	28.0	84t	1



JOEY BOSA



NOT YOUR AVERAGE JOEY

Since entering the NFL in 2016, **Joey Bosa** has been an absolute force, recording the fourth-best sacks-per-game over that span (min. 50 games played). With 62 career games played, Bosa is one of three players in the top five that has played in less than 65 games since the start of 2016.

SACKS PER GAME, MIN. 50 GAMES PLAYED, SINCE 2016

Rank	Team	Player	GP	Sacks/Game
1.	Ari.	OLB Chandler Jones	69	0.88
2.	LAR	DT Aaron Donald	75	0.86
3.	Pit.	LB T.J. Watt	60	0.78
4.	LAC	DE Joey Bosa	62	0.77
5.	Min.	DE Danielle Hunter	64	0.76

Bosa has also been one of the top-producing pass rushers since entering the NFL in sack totals. His 47.5 career sacks rank No. 7 over that span and lead all players to enter the NFL since 2016.

SACKS LEADERS, NFL, SINCE 2016

Rank	Team	Player	Sacks
1.	LAR	DT Aaron Donald	64.5
2.	Ari.	OLB Chandler Jones	61.0
3.	N.O.	DE Cameron Jordan	54.5
4.	Oak./Chi.	LB Khalil Mack	50.0
5.	Min.	DE Danielle Hunter	48.5
6.	Was.	DE Ryan Kerrigan	48.0
7.	LAC	DE Joey Bosa	47.5
8.	Pit.	LB T.J. Watt	46.5

YOUNG AND RESTLESS

Joey Bosa is on pace to reach 50 career sacks this season. Minnesota's Danielle Hunter set the record for the youngest player to reach 50 career sacks last season at 25 years, 40 days. If Bosa records 2.5 sacks by Dec. 24, he will be the second-youngest player in NFL history to eclipse 50 career sacks.

YOUNGEST PLAYERS TO REACH 50 SACKS, NFL HISTORY

Rank	Team	Player	Age (Years-Days)
1.	Vikings	DE Danielle Hunter	25-40
2.	Rams	DE Robert Quinn	25-167
3.	Texans	DE J.J. Watt	25-260
4.	Chiefs	LB Derrick Thomas	25-291
_	Chargers	DE Joey Bosa	25-159*

*Age as of Dec. 17, 2020

APPLYING PRESSURE

Joey Bosa has been one of the top pass-rushers since entering the NFL in 2016 — ranking No. 4 in the NFL over that span with 202 QB pressures. It's a similar story in 2020, as Bosa ranks second among NFL defensive players with 39 pressures. Sportradar defines QB pressures as the sum of sacks, hits and hurries.

QUARTERBACK PRESSURES, NFL, SINCE 2016

Rank	Team/s	Player	QB Pressures
1.	LAR	DT Aaron Donald	260
2.	Oak./Chi.	LB Khalil Mack	239
3.	N.O.	DE Cameron Jordan	205
4.	LAC	DE Joey Bosa	202
5.	Ari.	OLB Chandler Jones	193

QUARTERBACK PRESSURES, NFL, 2020

Rank	Team	Player	QB Pressures
1.	Pit.	LB T.J. Watt	52
2.	LAC	DE Joey Bosa	39
3.	K.C.	DT Chris Jones	37
4.	LAR	DT Aaron Donald	35
5.	T.B.	OLB Shaquil Barrett	34

JOEY BOSA

HURRY UP

Since defensive end **Joey Bosa** was drafted in 2016, he and defensive end **Melvin Ingram III** have been the most effective pass-rushing duo in the NFL, ranking No. 3 and 4 in QB hurries over that span. Bosa is just one shy of reaching 100 for his career.

QUARTERBACK HURRIES, NFL, SINCE 2016

Rank	Team/s	Player	QB Hurries
1.	Oak./Chi.	LB Khalil Mack	144
2.	LAR	DT Aaron Donald	116
3.	LAC	DE Melvin Ingram III	101
4.	LAC	DE Joey Bosa	99
	N.O.	DE Cameron Jordan	99

A CAREER-BEST PERFORMANCE

In Week 12 at Buffalo, **Joey Bosa** set numerous single-game career highs — nine tackles (eight solo), three sacks, six tackles for loss, five quarterback hits, a fumble recovery and a pass defensed. He became just the second player to post three sacks, five tackles for loss, five QB hits and recover a fumble since tackles for loss became a stat in 2008.

PLAYERS WITH THREE SACKS, FIVE QB HITS, FIVE TFLS, FUMBLE RECOVERY, SINGLE GAMES, SINCE 2008

Season	Team	Player	Game
2020	LAC	DE Joey Bosa	Nov. 29 at Buf.
2018	LAR	DT Aaron Donald	Oct. 21 at S.F.

HIT 'FM IIP

After posting five quarterback hits in Weeks 11 and 12, **Joey Bosa** reached 105 through 60 career games, the third-most through a player's first 60 games since the stat began being tracked in 2006. The back-to-back games made Bosa the first player to have two-straight performances since 2015.

QUARTERBACK HITS, FIRST 60 GAMES, NFL, SINCE 2006

Rank	Team/s	Player	QB Hits
1.	Hou.	DE J.J. Watt	144
2.	Pit.	LB T.J. Watt	109
3.	LAC	DE Joey Bosa	105
4.	LAR	DT Aaron Donald	104

ONE OF A KIND

With 8.5 sacks in his first eight games of 2017, **Joey Bosa** brought his career total to 19.0 sacks over his first 20 career games. That topped the previous NFL record of 18.5 set by former 49ers LB Aldon Smith in 2012.

SACKS, FIRST 20 CAREER GAMES, NFL HISTORY

Rank	Team	Player	Sacks
1.	Chargers	DE Joey Bosa	19.0
2.	49ers	LB Aldon Smith	18.5
3.	Packers	LB Clay Matthews	17.0

ART ROONEY SPORTSMANSHIP NOMINER



Joey Bosa is the team's nomination for the 2020 Art Rooney Sportsmanship Award. Now in his fifth season, the defensive end has talked repeatedly this year about his leadership style and desire to set an example for the younger players on the team.

But his sportsmanship goes beyond the Chargers locker room. Postgame, Bosa can be found working with players from other teams, helping them with moves or answering questions they may have.

"It's great," Bosa said. "A lot of times, I'll get younger players after the games coming over to me. I talked to Isaac (Rochell) and guys like Jerry (Tillery) all the time that it's still very surreal to me that people look up to me for advice ... It means a lot to me any time an o-lineman even, or a young guy on another team wants to come up to me after a game and ask questions. That's just what I try to do. I try to make it more personal and work one-on-one with guys to help them as much as I can."

Created in 2014 in honor of the late founding owner of the Pittsburgh Steelers and Pro Football Hall of Famer Art Rooney Sr., the award is presented each year to an NFL player who best demonstrates the qualities of on-field sportsmanship, including fair play, respect for the game and opponents, and integrity in competition.

JOEY BOSA

BOSA'S SACKS BY QUARTERBACK

In Week 12 at Buffalo, **Joey Bosa** set a single-game career high with three sacks. The career-best performance brought Bosa to 47.5 for his career. Below is a look at his career regular-season sacks by quarterback:

BOSA'S REGULAR-SEASON CAREER SACKS BY QB (47.5)

Sacks	Player Player	Most Recent Sack
6.0	Derek Carr	Dec. 22, 2019 vs. Oak.
3.5	Trevor Siemian	Oct. 22, 2017 vs. Den.
2.5	Gardner Minshew II	Oct. 25, 2020 vs. Jax.
	Josh Rosen	Sept. 29, 2019 at Mia.
2.0	Josh Allen	Nov. 29, 2020 at Buf.
	Robert Griffin III	Dec. 24, 2016 at Cle.
	Eli Manning	Oct. 8, 2015 at NYG
	Matt Ryan	Oct. 23, 2016 at Atl.
	Alex Smith	Sept. 24, 2017 vs. K.C.
	Ryan Tannehill	Oct. 20, 2019 at Ten.
	Mitchell Trubisky	Oct. 27, 2019 at Chi.
1.5	Aaron Rodgers	Nov. 3, 2019 vs. G.B.
1.0	Matt Barkley	Nov. 29, 2020 at Buf.
	Blake Bortles	Nov. 12, 2017 at Jax.
	Tom Brady	Oct. 29, 2017 at N.E.
	Drew Brees	Oct. 12, 2020 at N.O.
	Teddy Bridgewater	Sept. 27, 2020 vs. Car.
	Jacoby Brissett	Sept. 8, 2019 vs. Ind.
	Joe Burrow	Sept. 13, 2020 at Cin.
	Jeff Driskel	Dec. 9, 2018 vs. Cin.
	Joe Flacco	Oct. 6, 2019 vs. Den.
	Case Keenum	Dec. 30, 2017 at Den.
	DeShone Kizer	Dec. 3, 2017 vs. Cle.
	Patrick Mahomes	Sept. 20, 2020 vs. K.C.
	Cam Newton	Dec. 11, 2016 at Car.
	Ben Roethlisberger	Dec. 2, 2018 at Pit.
	Tyrod Taylor	Nov. 19, 2017 vs. Buf.
	Jameis Winston	Dec. 4, 2016 vs. T.B.
0.5	Lamar Jackson	Dec. 22, 2018 vs. Bal.
	Brock Osweiler	Nov. 27, 2016 at Hou.
	Deshaun Watson	Sept. 22, 2019 vs. Hou.

BOSA BRINGS THE HEAT

Defensive end **Joey Bosa** continues to climb the team's all-time sacks list, getting inside the top five last with last week's three-sack performance. Bosa has 7.5 sacks on the season and is just 2.5 shy of reaching 50 for his career.

CAREER SACKS LEADERS, CHARGERS HISTORY SINCE 1982

Rank	Years	Player	Sacks
1.	1986-95	DE Leslie O'Neal	105.5
2.	2004-12	LB Shaun Phillips	69.5
3.	1984-90	DE Lee Williams	65.5
4.	2012-Present	DE Melvin Ingram III	49.0
5.	2016-Present	DE Joey Bosa	47.5
6.	1990-2002	LB Junior Seau	47.0



ISAAC ROCHELL

WALTER PAYTON MAN OF THE YEAR NOMINEE



Isaac Rochell is the Los Angeles Chargers' nominee for the 2020 Walter Payton Man of the Year Award. Presented by Nationwide, the award recognizes a player's excellence both on and off the field.

"I have these goals while I'm in the NFL, 1A and 1B," Rochell said. "1A is to be here and have a great career, and 1B is definitely making a massive impact in the community. Because of the way that I was raised and the kind hearts that both my parents have and my family has, I learned to have that same type of compassion for people. I'm just so thankful for it."

"We are very proud of what Isaac has accomplished in his four years in the NFL, both on and off the field," said John Spanos, Chargers president of football operations. "While remaining completely dedicated to his craft as a player along the defensive line, and having played in every single game since the start of the 2018 season, he's also remained dedicated to making a positive impact in the community.

"From his 'See You on Sunday' campaign, to all the great



charitable work his company, Local Human, has been a part of, it is clear Isaac is making a difference. We know this is just the beginning for Isaac, not only as a player but as a philanthropist as well. This is why we are so excited and proud to be able to recognize Isaac Rochell as our 2020 Los Angeles Chargers Walter Payton Man of the Year."

Rochell earned the team's nomination for his dedication to supporting the Chargers' community efforts as well as philanthropic work he does on his own.

He's participated in team events like Bikes for Kids and has visited veterans in the VA hospital while also representing the initials of a fallen hero from the nonprofit organization TAPS (Tragedy Assistance Program For Survivors) during Salute to Service month in November. Rochell has also participated in My Cause My Cleats each year with the team.

But in a year like 2020, he took serving the community to new heights. Whether it was providing \$5,000 worth of groceries for roughly 45 families before Thanksgiving, funding meals to those affected by the COVID-19 pandemic, taking it upon himself to sponsor wishes through local Make-A-Wish chapters, or rallying his teammates to support the continual call for social justice, Rochell led the charge to do work that goes beyond the stat line.

He's continued efforts through Local Human, his apparel brand with intention. For every Local Human item sold, 100% of the revenue generated is donated to The Do Good Foundation. This year specifically, Rochell and Local Human have surprised local teachers with gift cards and cash donations, as well as created limited edition shirts with the phrase "More than a Post, More than a Protest, More than a Movement, More than a Trend" in support of social justice and voter registration.

As a nominee, Rochell will wear a Walter Payton NFL Man of the Year helmet decal through the end of the season in recognition of his accomplishments.

As for the award, all 32 team nominees will be highlighted and recognized for their important work leading up to Super Bowl LV. The 2020 Walter Payton NFL Man of the Year will be announced during NFL Honors.

Per the NFL, all 32 nominees will receive a \$40,000 donation in their name to their charity of choice. Rochell's will go to The Do Good Foundation. The winner of the Walter Payton NFL Man of the Year award will receive a \$250,000 donation to the charity of their choice. All donations are courtesy of the NFL Foundation and Nationwide.



PRODUCTIVE LATE PICK

Defensive end **Isaac Rochell** has been one of the most productive defenders selected in the seventh round since entering the NFL in 2017. Among all players selected in the seventh round since the 2017 NFL Draft, Rochell's 8.5 sacks rank as the second most. He is also one of just four seventh-round selections since 2017 with an interception — and the only defensive lineman.

SACKS LEADERS, SEVENTH ROUND PICKS SINCE 2017, NFL

Rank	Team/s	Player	Sacks
1.	Ari./Min.	DE Ifeadi Odenigbo	10.5
2.	LAC	DE Isaac Rochell	8.5
3.	Bal./Mia.	DE Zach Sieler	3.5

MICHAEL BADGLEY

MONEY RANGER



With a 59-yard field goal to close out the first half in a 2018 win over Cincinnati, **Michael Badgley** set a record for the longest field goal in team history.

LONGEST MADE FIELD GOAL, CHARGERS HISTORY

Rank	Date	Opp.	Player	Distance
1.	Dec. 9, 2018	vs. Cin.	Michael Badgley	59
2.	Dec. 21, 2008	at T.B.	Nate Kaeding	57
3.	Nov. 29, 2009	vs. K.C.	Nate Kaeding	55

SETTING THE RECORD STRAIGHT

Michael Badgley brought consistency to the Bolts' kicking game in 2018. In his 10 games played as a rookie, he made 15-of-16 field goals (93.8 pct.) and 27-of-28 extra points (96.4 pct.) for 72 total points scored. His 93.8 field goal percentage set a single-season mark for the best in Chargers history (min. 15 made field goals).

HIGHEST FG PCT., SINGLE SEASON, MIN. 15 MADE FGS, CHARGERS HISTORY

Year	Player	GP	Made FG	Pct.
2018	Michael Badgley	10	15	93.8
2013	Nick Novak	16	34	91.9
2009	Nate Kaeding	16	32	91.4
1990	John Carney	12	19	90.5
2012	Nick Novak	13	18	90.0

BAUGLEY'S KICKS BY VENUE

REGULAR-SEASON KICKING BY VENUE

Stadium*	GP	FGM	FGA	Pct.	1-19	20-29	30-39	40-49	50+	Lg	XPM	XPA	Pts
Arrowhead Stadium	2	0	0	_	0-0	0-0	0-0	0-0	0-0	_	6	6	6
Bills Stadium	1	1	1	100.0	0	1-1	0	0	0	27	0	1	3
Dignity Health Sports Park	7	15	16	93.8	0-0	2-2	6-6	6-7	1-1	59	15	16	60
Empower Field at Mile High	3	5	6	83.3	0-0	0-0	2-2	2-2	1-2	52	8	8	23
Estadio Azteca	1	3	4	75.0	0-0	2-2	0-0	1-2	0-0	49	0	0	9
FirstEnergy Stadium	1	1	1	100.0	0-0	0-0	0-0	1-1	0-0	44	5	5	8
Hard Rock Stadium	1	0	0	0.0	0	0	0	0	0	_	3	3	3
Heinz Field	1	1	2	50.0	0-0	1-1	0-0	0-0	0-1	29	2	2	5
Mercedes-Benz Superdome	1	0	1	0.0	0-0	0-0	0-0	0-0	0-1	_	3	4	3
Paul Brown Stadium	1	3	4	75.0	0-0	2-2	0-0	1-1	0-1	43	1	1	10
Raymond James Stadium	1	1	2	50.0	0-0	0-0	0-0	0-1	1-1	53	4	4	7
RingCentral Coliseum	2	3	3	100.0	0-0	2-2	0-0	1-1	0-0	41	5	5	14
SoFi Stadium	7	11	15	73.3	0-0	3-3	3-3	5-8	0-1	45	14	15	47
TIAA Bank Field	1	1	1	100.0	0-0	0-0	0-0	1-1	0-0	40	6	6	9
Wembley Stadium	1	2	2	100.0	0-0	2-2	0-0	0-0	0-0	29	2	2	8
Totals	31	47	56	81.0	0-0	15-15	11-11	18-24	3-8	59	74	78	215

POSTSEASON KICKING BY VENUE

Stadium*	GP	FGM	FGA	Pct.	1-19	20-29	30-39	40-49	50+	Lg	XPM	XPA	Pts
Gillette Stadium	1	0	0	_	0-0	0-0	0-0	0-0	0-0	_	2	2	2
M&T Bank Stadium	1	5	6	83.3	0-0	1-1	1-1	2-3	1-1	53	0	0	15
Totals	2	5	6	83.3	0-0	1-1	1-1	2-3	1-1	53	2	2	17

^{*}Current or most recent name of venue when operational

OTHER PLAYER NOTES

WILLIAMS ABOVE AVERAGE

Since entering the NFL in 2017, wide receiver **Mike Williams** has 139 catches for 2,332 yards for a career receiving average of 16.8 yards. His career average is the second-best in the NFL since 2017 among players with at least 100 catches. Williams' 20.4 average last season is still the best over that span (min. 40 receptions).

RECEIVING AVG. LEADERS, MIN. 100 REC., NFL, SINCE 2017

Rank	Team	Player	Receiving Avg.
1.	Ten.	WR A.J. Brown	18.3
2.	LAC	WR Mike Williams	16.8
3.	Det.	WR Kenny Golladay	16.8

RECEIVING AVERAGE LEADERS, SINGLE SEASON, MIN. 40 RECEPTIONS, NFL, SINCE 2017

Rank	Season	Team	Player	Rec. Avg.
1.	2019	LAC	WR Mike Williams	20.4
2.	2019	Ten.	WR A.J. Brown	20.2
3.	2018	T.B.	WR DeSean Jackson	18.9

HENRY CLOSING IN ON CAREER-BEST

Hunter Henry is one of the most complete tight ends in football, serving as an effective blocker and putting forth a career year in the passing game. He has tied a single-season career high with 55 receptions this year, ranking No. 4 among tight ends.

RECEPTIONS LEADERS, TIGHT ENDS, NFL, 2020

Rank	Team	Player	Receptions
1.	K.C.	Travis Kelce	90
2.	L.V.	Darren Waller	84
3.	Det.	T.J. Hockenson	58
4.	LAC	Hunter Henry	55

MURRAY AMONG ROOKIE TACKLE LEADERS

Kenneth Murray Jr. tied for a team-best seven tackles (four solo) in Sunday's win. He ranks No. 2 among rookie tacklers this season and is on pace to tie the team rookie tackle record.

ROOKIE TACKLE LEADERS, NFL, 2020

Rank	Team	Player	Total Tackles
1.	Car.	S Jeremy Chinn	94
2.	LAC	LB Kenneth Murray Jr.	88
3.	Bal.	LB Patrick Queen	83
4.	T.B.	S Antoine Winfield Jr.	78
5.	Was.	S Kamren Curl	69

CHARGERS ROOKIE TACKLE LEADERS, FIRST 13 CAREER GAMES, SINCE 2000

Rank	Season	Player	Total Tackles
1.	2020	LB Kenneth Murray Jr.	88
	2018	S Derwin James Jr.	88
3.	2016	LB Jatavis Brown	76
4.	2013	LB Manti Te'o	61

RIINNING DOWN A DREAM



Joshua Kelley ended the Week 1 win with 60 rushing yards and a TD on 12 carries (5.0 avg.). The fourth-round rookie and L.A. County native became just the sixth Charger in the Super Bowl Era (since 1966) to have a rushing score in his NFL debut, and the first since Hall of Fame LaDainian Tomlinson did so in 2001.

CHARGERS RBs WITH RUSHING TD IN NFL DEBUT, SUPER BOWL ERA (SINCE 1966)

<u>Date</u>	Opponent	Player	Rush TDs
Sept. 13, 2020	at Cincinnati	Joshua Kelley	1
Sept. 9, 2001	vs. Washington	LaDainian Tomlinso	n 2
Sept. 10, 1989	at L.A. Raiders	Marion Butts	2
Sept. 8, 1985	at Buffalo	Curtis Adams	1
Sept. 7, 1981	at Cleveland	James Brooks	1
Sept. 15, 1974	at Houston	Glen Bonner	1

DIAL IT UP DEEP

This season, wide receiver **Tyron Johnson** has 12 catches for 276 yards (23.0 avg.) and two touchdowns. Four of his receptions have gone for 50-plus yards, the most in the NFL season. Teammate **Jalen Guyton** is tied for fourth with two on the year.

RECEPTIONS OF 50-PLUS YARDS, NFL, 2020

Rank	Team	Player	Receptions
1.	LAC	WR Tyron Johnson	4
2.	Car.	WR D.J. Moore	3
	Sea.	WR DK Metcalf	3
4.	LAC	WR Jalen Guyton	2
	_	13 Other Players	2

OTHER PLAYER NOTES

SHOWCASE LOCKDOWN



In Week 1, **Casey Hayward Jr.** posted 12 tackles (all solo) and two passes defensed. The performance made him the first defensive back since at least 2000 to have more than 10 solo tackles and two passes defensed on Kickoff Weekend. The Vanderbilt product broke up a would-be touchdown pass to A.J. Green in the third quarter and his last tackle prevented a touchdown, preserving Los Angeles' three-point victory.

The performance earned Hayward AFC Defensive Player of the Week recognition — his first career player of the week award. He previously was named AFC Defensive Player of the Month for November in 2017 for the Bolts.

DBs WITH 10 TACKLES AND MULTIPLE PASSES DEFENSED, KICKOFF WEEKEND, SINCE 2000

<u>Year</u>	Team	Player	Solo Tackles	PDs
2020	LAC	CB Casey Hayward Jr.	12	2
2011	N.E.	S Devin McCourty	10	2
2004	Phi.	S Michael Lewis	10	2

HIT THE LONG BOMB

Jalen Guyton caught rookie quarterback Justin Herbert's first career touchdown pass. The two have built a rapport, combining for three scores. Guyton hauled in two scores of 70-plus yards, tied for the second most in a season in team annals.

RECEIVING TOUCHDOWNS OF 70-PLUS YARDS, SINGLE SEASON, CHARGERS HISTORY

Rank	Season	Player	No.
1.	1968	WR Lance Alworth	3
2.	2020	WR Jalen Guyton	2
	2017	WR Tyrell Williams	2
	2000	WR Jeff Graham	2
	1964	WR Lance Alworth	2
	1963	WR Lance Alworth	2
	1961	WR Dave Kocourek	2

RECORD-SETTING RECEIVING SCORES

A pair of Chargers made their NFL debuts at Tampa Bayand each caught a touchdown on their first career reception. Wide receiver **Tyron Johnson** hauled in a 53-yard score in the first quarter. It marked the longest-ever receiving score by a Charger in an NFL debut. A quarter later, tight end **Donald Parahm Jr.** registered a 19-yard score to cap off a 97-yard drive.

The two became the third pair of teammates in the last 40 seasons to post receiving scores on their first career catch in the same game — and the only set of undrafted teammates to do so over that span.

Three weeks later vs. Jacksonville, **Parham** registered the second catch of his career on a 22-yard score — becoming the first Charger to have touchdowns on each of the first two catches of a career since wide receiver John Jefferson in 1978.

DUAL-THREAT OB

With a pair of stellar seasons in a row **Tyrod Taylor** was just the sixth quarterback in NFL history with back-to-back seasons of 3,000 passing yards and 500 rushing yards.

His 2016 season became just the second season in NFL history to eclipse 3,000 passing yards and 500 rushing yards while registering an INT rate of less than 1.5 percent.

CONSECUTIVE SEASONS WITH 3,000 PASSING YARDS AND 500 RUSHING YARDS, NFL HISTORY

Rank	Team	Player Co	nsecutive Seasons
1.	Carolina	Cam Newton	5 (2011-15)
2.	Seattle	Russell Wilson	3 (2013-15)
	Philadelphia	Randall Cunningh	am 3 (1988-90)
4.	Buffalo	Tyrod Taylor	2 (2015-16)
	Arizona	Kyler Murray	2 (2019-Present)
	San Francisco	Colin Kaepernick	2 (2013-14)
	Philadelphia	Michael Vick	2 (2010-11)

Eliminating turnovers is a cornerstone of Taylor's game. Among NFL quarterbacks in history with at least 1,000 pass attempts, his 1.4 INT percentage ranks third only to Aaron Rodgers and Patrick Mahomes.

INTERCEPTION RATE, MIN. 1,000 ATTEMPTS, NFL HISTORY Rank Team/s Player GS INT Pct.

1.	G.B.	Aaron Rodgers	187	1.4
2.	Bal./Buf./Cle./LAC	Tyrod Taylor	47	1.4
3.	K.C.	Patrick Mahomes	44	1.4
4.	Dal.	Dak Prescott	69	1.7
	1. 2. 3. 4.	2. Bal./Buf./Cle./LAC 3. K.C.	 Bal./Buf./Cle./LAC Tyrod Taylor K.C. Patrick Mahomes 	 2. Bal./Buf./Cle./LAC Tyrod Taylor 3. K.C. Patrick Mahomes 44

36							JAI	ILEEL	. ADD	AE								S
REGULAR	SEASON D	EFENSE																
Date	Opp.	Res.	GP/GS	Tot	Solo	Asst	Sks	Yds	TFL	QBH	INT	Yds	Lg	TD	PD	FF	FR	Yds
10/06/13	at Oak.	L	1/0	2	2	0	0.0	10	0	0	0	0	_	0	0	0	0	0
12/22/13	Oak.	W	1/0	2	2	0	0.0	6	0	0	0	0	_	0	0	0	0	0
10/12/14	at Oak.	W	1/1	2	1	1	0.0	0	0	0	0	0	_	0	0	0	0	0
10/25/15	Oak.	L	1/1	6	5	1	0.0	0	0	0	0	0	_	0	0	0	0	0
12/24/15	at Oak.	L (OT)	1/1	4	4	0	1.0	12	1	1	0	0	_	0	0	0	0	0
12/18/16	Oak.	L	1/1	8	8	0	0.0	0	0	0	0	0	_	0	0	0	0	0
10/15/17	at Oak.	W	1/1	4	3	1	0.0	0	0	0	0	0	_	0	1	0	0	0
12/31/17	Oak.	W	1/1	4	2	2	0.0	0	0	0	0	0	_	0	0	0	0	0
10/07/18	Oak.	W	1/1	4	4	0	0.0	0	0	0	0	0	_	0	0	0	1	0
11/11/18	at Oak.	W	1/1	6	4	2	0.0	0	0	0	0	0	_	0	0	0	0	0
10/27/19	Oak.	W	1/0	1	0	1	0.0	0	0	0	0	0	_	0	0	0	0	0
11/08/20	L.V.	L	1/0	0	0	0	0.0	0	0	0	0	0	-	0	0	0	0	0
Totals		7-5	12/9	43	35	8	1.0	12	1	1	0	0	_	0	1	0	1	0

24 NASIR ADDERLEY																	S	
REGULAR :	SEASON I Opp.	DEFENSE Res.	GP/GS	Tot	Solo	Asst	Sks	Yds	TFL	QBH	INT	Yds	Lq	TD	PD	FF	FR	Yds
11/08/20	L.V.	L	1/1	5	5	0	0.0	0	0	0	0	0		0	1	0	0	0
Totals		0-1	1/1	5	5	0	0.0	0	0	0	0	0	-	0	1	0	0	0

13	13 KEENAN ALLEN								
REGULAR	SEASON R	ECEIVIN	G						
Date	Орр.	Res.	GP/GS	Rec.	Yds	Avg.	Lg	TD	
11/06/13	at Oak.	L	1/1	6	115	19.2	30	1	
12/22/13	Oak.	W	1/1	3	26	8.7	18	1	
10/12/14	at Oak.	W	1/1	3	27	9.0	19	0	
11/16/14	Oak.	W	1/1	8	63	7.9	13	0	
10/25/15	Oak.	L	1/1	9	89	9.9	18	0	
10/15/17	at Oak.	W	1/1	5	45	9.0	28	0	
12/31/17	Oak.	W	1/1	9	133	14.8	28	1	
10/07/18	Oak.	W	1/1	8	90	11.3	19	0	
11/11/18	at Oak.	W	1/1	6	57	9.5	18	1	
11/07/19	at Oak.	L	1/1	8	68	8.5	26	0	
12/22/19	Oak.	L	1/1	5	71	14.2	20	0	
11/08/20	L.V.	L	1/1	9	103	11.4	27t	1	
Totals		7-5	12/12	79	887	11.2	30	5	

4 MICHAEL BADGLEY													
REGULAR SEASON KICKING													
Date	Opp.	Res.	GP	FGM	FGA	Pct.	Lg	XPM	Pts				
11/11/18	at Oak.	W	1	2	2	100.0	41	2	8				
11/07/19	at Oak.	L	1	1	1	100.0	27	3	4				
12/22/19	Oak.	L	1	1	1	100.0	27	2	3				
11/08/20	L.V.	L	1	2	3	66.7	45	2	8				
Totals		1-3	4	6	7	85.7	45	9	23				

82		STE	PHEN /	ANDER	RSON			TE
REGULAR	SEASON R	ECEIVIN	G					
Date	Opp.	Res.	GP/GS	Rec.	Yds	Avg.	Lg	TD
11/21/16	at Oak.	L	1/0	1	14	14.0	14	0
11/08/20	L.V.	L	1/0	0	0	_	_	0
Totals		0-2	2/0	1	14	14.0	14	0
POSTSEAS	ON RECEIV	/ING						
Date	Opp.	Res.	GP/GS	Rec.	Yds	Avg.	Lg	TD
01/07/17	Oak.	W	1/0	0	0	_	_	0
Totals		1-0	1/0	0	0	_	_	0



31							KALE	N BAL	LAGE						RB
REGULAR :	SEASON (Opp.	OFFENSE Res.	GP/GS	Att	Yds	Avg.	Lg	TD	Rec.	Yds	Avg.	Lg	TD	Scrim. Yds	Scrim. TD
11/08/20	L.V.	L	1/0	15	69	4.6	14	1	2	15	7.5	11	0	84	1
Totals		0-1	1/0	15	69	4.6	14	1	2	15	7.5	11	0	84	1

97							J	OEY	BOSA									DE
REGULAR	SEASON D	EFENSE																
Date	Opp.	Res.	GP/GS	Tot	Solo	Asst	Sks	Yds	TFL	QBH	INT	Yds	Lg	TD	PD	FF	FR	Yds
10/09/16	at Oak.	L	1/0	5	4	1	2.0	16	3	2	0	0	_	0	0	0	0	0
12/18/16	Oak.	L	1/1	4	3	1	1.0	6	1	1	0	0	_	0	0	0	0	0
10/15/17	at Oak.	W	1/1	3	2	1	1.0	6	0	0	0	0	_	0	0	1	0	0
12/31/17	Oak.	W	1/1	5	2	3	1.0	6	1	2	0	0	_	0	0	0	1	0
11/07/19	at Oak.	L	1/1	2	1	1	0.0	0	1	2	0	0	_	0	0	0	0	0
12/22/19	Oak.	L	1/1	4	4	0	1.0	9	2	3	0	0	-	0	0	0	0	0
Totals		2-4	6/5	23	16	7	6.0	43	8	10	0	0	_	0	0	1	1	0

37						T	EVAU	GHN	CAME	BELL								CB
REGULAR :	SEASON D	DEFENSE Res.	GP/GS	Tot	Solo	Asst	Sks	Yds	TFL	QBH	INT	Yds	Lg	TD	PD	FF	FR	Yds
11/08/20	L.V.	L	1/1	2	1	1	0.0	0	0	0	0	0		0	0	0	0	0
Totals		0-1	1/1	2	1	1	0.0	0	0	0	0	0	_	0	0	0	0	0

43							MIC	CHAE	L DAV	IS								CB
REGULAR	SEASON D	EFENSE																
Date	Opp.	Res.	GP/GS	Tot	Solo	Asst	Sks	Yds	TFL	QBH	INT	Yds	Lg	TD	PD	FF	FR	Yds
10/15/17	at Oak.	W	1/0	0	0	0	0.0	0	0	0	0	0	_	0	0	0	0	0
12/31/17	Oak.	W	1/0	0	0	0	0.0	0	0	0	0	0	_	0	0	0	0	0
10/07/18	Oak.	W	1/0	1	0	1	0.0	0	0	0	0	0	_	0	0	0	0	0
11/11/18	at Oak.	W	1/1	4	3	1	0.0	0	0	0	0	0	_	0	1	0	0	0
11/07/19	at Oak.	L	1/1	4	4	0	0.0	0	0	0	0	0	_	0	1	0	0	0
12/22/19	Oak.	L	1/1	5	4	1	0.0	0	0	0	0	0	_	0	0	0	0	0
11/08/20	L.V.	L	1/1	4	4	0	0.0	0	0	0	0	0	_	0	1	0	0	0
Totals		4-3	7/4	18	15	3	0.0	0	0	0	0	0	_	0	3	0	0	0

51							EM	EKE I	EGBU	LE								LB
REGULAR	SEASON D	EFENSE																
Date	Opp.	Res.	GP/GS	Tot	Solo	Asst	Sks	Yds	TFL	QBH	INT	Yds	Lg	TD	PD	FF	FR	Yds
11/07/19	at Oak.	L	1/0	0	0	0	0.0	0	0	0	0	0	_	0	0	0	0	0
12/22/19	Oak.	L	1/0	0	0	0	0.0	0	0	0	0	0	_	0	0	0	0	0
11/08/20	L.V.	L	1/0	0	0	0	0.0	0	0	0	0	0	_	0	0	0	0	0
Totals		0-3	3/0	0	0	0	0.0	0	0	0	0	0	_	0	0	0	0	0

30							AUST	IN EK	ELER						RB
REGULAR	SEASON O	FFENSE	l												
Date	Opp.	Res.	GP/GS	Att	Yds	Avg.	Lg	TD	Rec.	Yds	Avg.	Lg	TD	Scrim. Yds	Scrim. TD
10/15/17	at Oak.	W	1/0	1	1	1.0	1	0	1	8	8.0	8	0	9	0
12/31/17	Oak.	W	1/0	0	0	_	_	0	0	0	_	_	0	0	0
10/07/18	Oak.	W	1/0	6	15	4.6	12	0	1	44	44.0	44t	1	59	1
11/11/18	at Oak.	W	1/0	3	19	4.6	9	0	0	0	_	_	0	19	0
11/07/19	at Oak.	L	1/1	6	19	4.6	10	0	2	29	14.5	23	1	48	1
12/22/19	Oak.	L	1/1	4	11	2.8	5	0	5	58	11.6	17	0	69	0
Totals		4-2	6/2	20	65	3,3	12	0	9	139	15.4	44t	2	204	2

28							BRAN	DON	FACY	SON								CB
REGULAR	SEASON D	EFENSE																
Date	Орр.	Res.	GP/GS	Tot	Solo	Asst	Sks	Yds	TFL	QBH	INT	Yds	Lg	TD	PD	FF	FR	Yds
10/07/18	Oak.	W	1/0	0	0	0	0.0	0	0	0	0	0	_	0	0	0	0	0
11/11/18	at Oak.	W	1/0	0	0	0	0.0	0	0	0	0	0	_	0	0	0	0	0
11/07/19	at Oak.	L	1/0	0	0	0	0.0	0	0	0	0	0	_	0	0	0	0	0
12/22/19	Oak.	L	1/0	0	0	0	0.0	0	0	0	0	0	_	0	0	0	0	0
Totals		2-2	4/0	0	0	0	0.0	0	0	0	0	0	_	0	0	0	0	0

32							AL	OHI G	ILMA	N								S
REGULAR :	SEASON I Opp.	DEFENSE Res.	GP/GS	Tot	Solo	Asst	Sks	Yds	TFL	QBH	INT	Yds	Lg	TD	PD	FF	FR	Yds
11/08/20	L.V.	L	1/0	0	0	0	0.0	0	0	0	0	0	_	0	0	0	0	0
Totals		0-1	1/0	0	0	0	0,0	0	0	0	0	0	_	0	0	0	0	0

15		J	ALEN (GUYTO	N		V	VR
REGULAR :	SEASON F Opp.	RECEIVIN Res.	IG GP/GS	Rec.	Yds	Avg.	Lg	TD
12/22/19	Oak.	L	1/0	0	0	_	_	0
11/08/20	L.V.	L	1/1	1	9	9.0	9	0
Totals		0-2	2/1	1	9	9.0	9	0

86		H	IUNTER	HENF	RY			TE
REGULAR S	SEASON RI	ECEIVIN	IG					
Date	Opp.	Res.	GP/GS	Rec.	Yds	Avg.	Lg	TD
10/09/16	at Oak.	L	1/1	3	74	24.7	59	1
12/18/16	Oak.	L	1/0	3	37	12.3	20	1
10/15/17	at Oak.	W	1/1	5	90	18.0	34	0
11/07/19	at Oak.	L	1/1	4	30	7.5	13	1
12/22/19	Oak.	L	1/1	5	45	9.0	17	0
11/08/20	L.V.	L	1/1	4	33	8.3	11	0
Totals		1-5	6/5	24	309	12.9	59	3

25							CHR	IS HA	RRIS	JR.								CB
REGULAR S	SEASON D	EFENSE																
Date	Opp.	Res.	GP/GS	Tot	Solo	Asst	Sks	Yds	TFL	QBH	INT	Yds	Lg	TD	PD	FF	FR	Yds
09/12/11	Oak.	L	1/0	0	0	0	0.0	0	0	0	0	0	_	0	0	0	0	0
11/06/11	at Oak.	W	1/1	10	8	2	0.0	0	0	0	1	15	15	0	1	0	0	0
09/30/12	Oak.	W	1/0	3	3	0	1.0	11	1	1	0	0	_	0	0	0	0	0
12/06/12	at Oak.	W	1/1	1	1	0	0.0	0	0	0	0	0	_	0	0	0	0	0
09/23/13	Oak.	W	1/1	5	4	1	0.0	0	1	0	0	0	_	0	0	0	0	0
12/29/13	at Oak.	W	1/1	2	2	0	0.0	0	0	0	0	0	_	0	0	0	0	0
11/09/14	at Oak.	W	1/1	4	4	0	0.0	0	1	0	0	0	_	0	1	0	1	0
12/28/14	Oak.	W	1/1	2	1	1	0.0	0	0	0	0	0	_	0	1	0	0	0
10/11/15	at Oak.	W	1/1	4	3	1	0.0	0	0	0	1	74	74t	1	2	0	0	0
12/13/15	Oak.	L	1/1	4	4	0	0.0	0	0	0	0	0	_	0	1	0	0	0
11/06/16	atOak.	L	1/1	6	6	0	0.0	0	0	0	0	0	_	0	0	0	0	0
01/01/17	Oak.	W	1/0	1	1	0	0.0	0	0	0	0	0	_	0	0	0	0	0
10/01/17	Oak.	W	1/1	35	3	2	0.0	0	0	0	0	0	_	0	1	0	0	0
11/26/17	at Oak.	L	1/1	3	2	1	0.0	0	0	0	0	0	_	0	0	0	0	0
09/16/18	Oak.	W	1/1	3	3	0	0.0	0	0	0	0	0	_	0	0	0	0	0
09/09/19	at Oak.	L	1/1	4	2	2	0.0	0	1	0	0	0	_	0	0	0	0	0
12/29/19	Oak.	W	1/1	2	2	0	0.0	0	0	0	0	0	_	0	0	0	0	0
Totals		12-5	17/14	59	49	10	1.0	11	4	1	2	89	74t	1	7	0	1	0

26						(ASEY	/ HAY	WAR	D JR.								CB
REGULAR	SEASON D	EFENSE																
Date	Opp.	Res.	GP/GS	Tot	Solo	Asst	Sks	Yds	TFL	QBH	INT	Yds	Lg	TD	PD	FF	FR	Yds
12/20/15	at Oak.	W	1/1	4	4	0	0.0	0	0	0	0	0	_	0	1	0	0	0
10/09/16	at Oak.	L	1/1	8	8	0	0.0	0	0	0	0	0	_	0	0	0	0	0
12/18/16	Oak.	L	1/1	1	1	0	0.0	0	0	0	0	0	_	0	1	0	0	0
10/15/17	at Oak.	W	1/1	3	2	1	0.0	0	0	0	0	0	_	0	0	0	0	0
12/31/17	Oak.	W	1/1	0	0	0	0.0	0	0	0	0	0	_	0	2	0	0	0
10/07/18	Oak.	W	1/1	1	1	0	0.0	0	0	0	0	0	_	0	0	0	0	0
11/11/18	at Oak.	W	1/1	2	2	0	0.0	0	0	0	0	0	_	0	1	0	0	0
11/07/19	at Oak.	L	1/1	2	1	1	0.0	0	0	0	0	0	_	0	0	0	0	0
12/22/19	Oak.	L	1/1	3	3	0	0.0	0	0	0	0	0	_	0	0	0	0	0
11/08/20	L.V.	L	1/1	1	1	0	0.0	0	0	0	0	0	_	0	0	0	0	0
Totals		5-5	10/10	25	23	2	0.0	0	0	0	0	0	-	0	5	0	0	0

10							JUS	STIN H	IERBER	RT					QB
REGULAR	SEASON I	PASSING													
Date	Opp.	Res.	GP/GS	Cmp	Att	Po	ct.	Yds	Y/A	TD	INT	Lg	Sacks	Yds Lost	Rating
11/08/20	L.V.	L	1/1	28	42	66	6.7	326	7.76	2	0	50	2	14	105.9
Totals		0-1	1/1	28	42	66	6.7	326	7.76	2	0	50	2	14	105.9
REGULAR	SEASON I	RUSHING													
Date	Opp.	Res.	GP/GS	Att	Yds	Avg.	Lg	TD							
11/08/20	L.V.	L	1/1	5	24	4.8	11	0							
Totals		0-1	1/1	5	24	4.8	11	0							

84			KJ	HILL		WF			
REGULAR	SEASON F	RECEIVIN	G						
Date	Opp.	Res.	GP/GS	Rec.	Y	ds	Avg.	Lg	TD
11/08/20 L.V.		L	1/0	0	0		_		
Totals		0-1	1/0	0	0		-	-	0
REGULAR	SEASON F	OUNT RET	TURNING						
Date	Opp.	Res.	GP	PR	Yds	Avg.	Lg	FC	TD
11/08/20	L.V.	L	1/0	2	0	0.0	0	1	0
Totals		0-1	1/0	2	0	0.0	0	1	0



46	46 MALIK JEFFERSON																LB	
REGULAR	GULAR SEASON DEFENSE																	
Date	Opp.	Res.	GP/GS	Tot	Solo	Asst	Sks	Yds	TFL	QBH	INT	Yds	Lg	TD	PD	FF	FR	Yds
12/16/18	Oak.	W	1/0	0	0	0	0.0	0	0	0	0	0	-	0	0	0	0	0
11/08/20	L.V.	L	1/0	0	0	0	0.0	0	0	0	0	0	_	0	0	0	0	0
Totals		1-1	2/0	0	0	0	0.0	0	0	0	0	0	_	0	0	0	0	0

23							RAYS	HAWI	V JEN	KINS								S
REGULAR	REGULAR SEASON DEFENSE																	
Date	Opp.	Res.	GP/GS	Tot	Solo	Asst	Sks	Yds	TFL	QBH	INT	Yds	Lg	TD	PD	FF	FR	Yds
10/15/17	at Oak.	W	1/0	0	0	0	0.0	0	0	0	0	0	_	0	0	0	0	0
12/31/17	Oak.	W	1/0	0	0	0	0.0	0	0	0	0	0	_	0	0	0	0	0
10/07/18	Oak.	W	1/0	0	0	0	0.0	0	0	0	0	0	_	0	0	0	0	0
11/11/18	at Oak.	W	1/0	0	0	0	0.0	0	0	0	0	0	_	0	0	0	0	0
11/07/19	at Oak.	L	1/1	4	1	3	0.0	0	0	0	0	0	_	0	0	0	0	0
12/22/19	Oak.	L	1/1	2	2	0	0.0	0	0	0	0	0	_	0	0	0	0	0
11/08/20	L.V.	L	1/1	6	4	2	0.0	0	0	0	0	0	_	0	0	0	0	0
Totals		2-5	7/3	12	7	5	0.0	0	0	0	0	0	_	0	0	0	0	0

83 TYRON JOHNSON											
REGULAR	SEASON F	RECEIVIN	IG								
Date	Opp.	Res.	GP/GS	Rec.	Yds	Avg.	Lg	TD			
11/08/20	L.V.	L	1/0	1	50	50.0	50	0			
Totals		0-1	1/0	1	50	50.0	50	0			

93							JU	STIN	JONE	S								DT
REGULAR	EGULAR SEASON DEFENSE																	
Date	Opp.	Res.	GP/GS	Tot	Solo	Asst	Sks	Yds	TFL	QBH	INT	Yds	Lg	TD	PD	FF	FR	Yds
10/07/18	Oak.	W	1/0	1	1	0	0.0	0	0	0	0	0	_	0	0	0	0	0
11/11/18	at Oak.	W	1/0	2	0	2	0.5	3.5	0	1	0	0	_	0	0	0	0	0
12/22/19	Oak.	L	1/1	2	2	0	0.0	0	1	0	0	0	_	0	0	0	0	0
11/08/20	L.V.	L	1/1	4	1	3	0.0	0	0	1	0	0	_	0	0	0	0	0
Totals		2-2	4/2	9	4	5	0.5	3.5	1	2	0	0	_	0	0	0	0	0

CHARGERS CAREER NUMBERS AGAINST RAIDERS

95							LIN	VAL .	JOSEI	PH								DT
REGULAR	SEASON D	EFENSE																
Date	Opp.	Res.	GP/GS	Tot	Solo	Asst	Sks	Yds	TFL	QBH	INT	Yds	Lg	TD	PD	FF	FR	Yds
11/10/13	Oak.	W	1/1	6	5	1	0.0	0	0	0	0	0	_	0	0	0	0	0
11/15/15	at Oak.	W	1/1	7	4	3	0.0	0	0	0	0	0	_	0	0	1	0	0
09/22/19	Oak.	W	1/1	2	2	0	0.0	0	0	1	0	0	_	0	0	0	0	0
11/08/20	L.V.	L	1/1	3	2	1	0.0	0	0	0	0	0	_	0	0	0	0	0
Totals		3-1	4/4	18	13	5	0.0	0	0	1	0	0	_	0	0	1	0	0

27						,	JOSH	UA KE	LLEY						RB
REGULAR :	SEASON (Opp.	OFFENSE Res.	GP/GS	Att	Yds	Avg.	Lg	TD	Rec.	Yds	Avg.	Lg	TD	Scrim. Yds	Scrim. TD
11/08/20	L.V.	L	1/0	9	28	3.1	9	0	5	31	6.2	12	0	59	0
Totals		0-1	1/0	9	28	3.1	9	0	5	31	6.2	12	0	59	0

1			T	Y LON	IG					P
REGULAR	SEASON P	UNTING	i							
Date	Opp.	Res.	GP	Punt	Blk	Yds.	Avg.	Lg	TB	120
11/07/19	at Oak.	L	1	3	0	130	43.3	54	0	0
12/22/19	Oak.	L	1	6	0	285	47.5	57	0	2
11/08/20	L.V.	L	1	3	0	146	48.7	58	0	1
Totals		0-3	3	12	0	561	46.8	58	0	3

56						K	ENNE	TH M	URRA	Y JR.								LB
REGULAR :	SEASON D	DEFENSE Res.	GP/GS	Tot	Solo	Asst	Sks	Yds	TFL	QBH	INT	Yds	Lg	TD	PD	FF	FR	Yds
11/08/20	L.V.	L	1/1	4	2	2	0.0	0	0	0	0	0		0	0	0	0	0
Totals		0-1	1/1	4	2	2	0.0	0	0	0	0	0	-	0	0	0	0	0

40							GAB	E NAB	ERS						FB
REGULAR	SEASON (Opp.	OFFENSE Res.	GP/GS	Att	Yds	Avg.	Lg	TD	Rec.	Yds	Avg.	Lg	TD	Scrim. Yds	Scrim. TD
11/08/20	L.V.	L	1/0	0	0	_		0	1	4	4.0	4t	1	4	1
Totals		0-1	1/0	0	0	-	-	0	1	4	4.0	4t	1	4	1

42							UCH	ENNA	NWC	SU								DE
REGULAR	SEASON D	EFENSE																
Date	Opp.	Res.	GP/GS	Tot	Solo	Asst	Sks	Yds	TFL	QBH	INT	Yds	Lg	TD	PD	FF	FR	Yds
10/07/18	Oak.	W	1/0	0	0	0	0.0	0	0	1	0	0	_	0	0	0	0	0
11/11/18	at Oak.	W	1/0	2	1	1	0.5	3.5	0	3	0	0	_	0	0	0	0	0
11/07/19	at Oak.	L	1/0	1	1	0	1.0	8	1	1	0	0	_	0	0	0	0	0
12/22/19	Oak.	L	1/0	0	0	0	0.0	0	0	0	0	0	_	0	0	0	0	0
11/08/20	L.V.	L	1/0	0	0	0	0.0	0	0	0	0	0	_	0	0	0	0	0
Totals		2-3	5/0	3	2	1	1.5	11.5	1	5	0	0	_	0	0	0	0	0

89		DON	ALD PA	ARHAN	/ JR.			TE
REGULAR:	SEASON I Opp.	RECEIVIN Res.	G GP/GS	Rec.	Yds	Avg.	Lg	TD
11/08/20	L.V.	L	1/0	0	0	_ Avg.	<u></u>	0
Totals		0-1	1/0	0	0	_	_	0

CHARGERS CAREER NUMBERS AGAINST RAIDERS

52							DENZ	EL PE	RRYI	MAN								LB
REGULAR	SEASON D	EFENSE																
Date	Opp.	Res.	GP/GS	Tot	Solo	Asst	Sks	Yds	TFL	QBH	INT	Yds	Lg	TD	PD	FF	FR	Yds
10/25/15	Oak.	L	1/1	3	3	0	0.0	0	0	0	0	0	_	0	0	0	0	0
12/24/15	at Oak.	L (OT)	1/1	11	10	1	1.0	9	1	1	0	0	_	0	0	0	0	0
12/18/16	Oak.	L	1/1	4	3	1	0.0	0	1	0	0	0	_	0	0	0	0	0
12/31/17	Oak.	W	1/0	3	2	1	0.0	0	0	0	0	0	_	0	0	0	0	0
10/07/18	Oak.	W	1/1	7	4	3	0.0	0	0	0	0	0	_	0	0	0	0	0
11/11/18	at Oak.	W	1/1	0	0	0	0.0	0	0	0	0	0	_	0	0	0	0	0
12/22/19	Oak.	L	1/1	7	4	3	0.0	0	0	0	0	0	_	0	0	0	0	0
11/08/20	L.V.	L	1/0	3	1	2	0.0	0	0	0	0	0	_	0	0	0	0	0
Totals		3-5	8/6	38	27	11	1.0	9	2	1	0	0	_	0	0	0	0	0

35						1	ROYN	/AINE	POPE						RB
REGULAR	SEASON O	FFENSE Res.	GP/GS	Att	Yds	Avg.	Lg	TD	Rec.	Yds	Avg.	La	TD	Scrim. Yds	Scrim. TD
		KC3i			ius	Avg	Lg		Reci			Ly	- 10	ocrinii ius	SCHIII ID
11/07/19	at Oak.	L	1/0	0	0	_	_	0	0	0	_	_	0	0	0
12/22/19	Oak.	L	1/0	0	0	_	_	0	0	0	-	_	0	0	0
Totals		0-2	2/0	0	0	_		0	0	0	_	_	0	0	0

12							J	IOE RE	ED						WR
REGULAR	SEASON (OFFENSE	ŀ												
Date	Opp.	Res.	GP/GS	Att	Yds	Avg.	Lg	TD	Rec.	Yds	Avg.	Lg	TD	Scrim. Yds	Scrim. TD
11/08/20	L.V.	L	1/0	2	7	3.5	8	0	0	0	-	_	0	7	0
Totals		0-1	1/0	2	7	3.5	8	0	0	0	-	-	0	7	0
REGULAR	SEASON I	KICK RET	URNING												
Date	Opp.	Res.	GP	KR	Yds	Avg.	Lg	TD							
11/08/20	L.V.	L	1	3	70	23.3	32	0							
Totals		0-1	1	3	70	23.3	32	0							

98							ISA	AC R	OCHE	LL								DE
REGULAR	SEASON D	EFENSE																
Date	Opp.	Res.	GP/GS	Tot	Solo	Asst	Sks	Yds	TFL	QBH	INT	Yds	Lg	TD	PD	FF	FR	Yds
12/31/17	Oak.	W	1/0	1	1	0	0.0	0	1	0	0	0	_	0	0	0	0	0
10/07/18	Oak.	W	1/0	1	1	0	1.0	6	1	1	0	0	_	0	0	0	0	0
11/11/18	at Oak.	W	1/0	2	1	1	1.5	13	1	2	0	0	_	0	0	0	0	0
11/07/19	at Oak.	L	1/0	1	1	0	0.0	0	0	0	0	0	_	0	0	0	0	0
12/22/19	Oak.	L	1/0	0	0	0	0.0	0	0	0	0	0	_	0	0	0	0	0
11/08/20	L.V.	L	1/0	1	1	0	0.0	0	0	0	0	0	_	0	0	0	0	0
Totals		3-3	6/0	6	5	1	2.5	19	3	3	0	0	_	0	0	0	0	0

71							DAN	AION	SQUA	RE								NT
REGULAR	SEASON D	EFENSE																
Date	Opp.	Res.	GP/GS	Tot	Solo	Asst	Sks	Yds	TFL	QBH	INT	Yds	Lg	TD	PD	FF	FR	Yds
11/03/13	at Oak.	W	1/0	1	1	0	0.0	0	1	0	0	0	_	0	1	0	0	0
12/24/15	at Oak.	L (OT)	1/0	1	0	0	0.0	0	0	0	0	0	_	0	0	0	0	0
12/18/16	Oak.	L	1/1	3	2	1	0.0	0	0	0	0	0	_	0	0	0	0	0
10/15/17	at Oak.	W	1/0	0	0	0	0.0	0	0	0	0	0	_	0	0	0	0	0
12/31/17	Oak.	W	1/0	0	0	0	0.0	0	0	0	0	0	_	0	0	0	0	0
10/07/18	Oak.	W	1/1	1	0	1	0.0	0	0	0	0	0	_	0	0	0	0	0
11/11/18	at Oak.	W	1/1	3	0	3	0.0	0	0	0	0	0	_	0	0	0	0	0
11/07/19	at Oak.	L	1/1	3	2	1	0.0	0	0	0	0	0	_	0	0	0	0	0
12/22/19	Oak.	L	1/0	1	1	0	0.0	0	0	0	0	0	_	0	0	0	0	0
11/08/20	L.V.	L	1/0	1	0	1	0.0	0	0	0	0	0	_	0	0	0	0	0
Totals		5-5	10/4	14	6	8	0.0	0	0	0	0	0	_	0	1	0	0	0

CHARGERS CAREER NUMBERS AGAINST RAIDERS

5							TY	'ROD '	TAYLOR	<u> </u>					QB
REGULAR	SEASON PA	ASSING													
Date	Opp.	Res.	GP/GS	Cmp	Att	P	ct.	Yds	Y/A	TD	INT	Lg	Sacks	Yds Lost	Rating
11/11/12	Oak.	W	1/0	0	1	0	.0	0	0.0	0	0	_	0	0	39.6
12/04/16	at Oak.	L	1/1	18	35	51	1.4	191	5.46	0	1	22	4	21	55.8
10/29/17	Oak.	W	1/1	20	27	74	4.1	165	6.11	1	0	36	0	0	101.6
12/22/19	Oak.	L	1/0	0	0	0	.0	0	_	0	0	_	0	0	0.0
11/08/20	L.V.	L	1/0	0	0	0	.0	0	_	0	0	_	0	0	0.0
Totals		2-3	5/2	38	63	6	0.3	356	5.65	1	1	36	4	21	74.6
REGULAR	SEASON R	USHING													
Date	Орр.	Res.	GP/GS	Att	Yds	Avg.	Lg	TD							
11/11/12	Oak.	W	1/0	0	0	_	_	0							
12/04/16	at Oak.	L	1/1	3	30	10.0	12t	1							
10/29/17	Oak.	W	1/1	6	1	0.2	5	1							
12/22/19	Oak.	L	1/0	2	-2	-1.0	-1	0							
11/11/12	L.V.	L	1/0	0	0	_	_	0							
Totals		2-3	5/2	11	29	2.6	12t	2							

99							JE	RRY T	ILLE	RY								DT
REGULAR	SEASON D	EFENSE																
Date	Opp.	Res.	GP/GS	Tot	Solo	Asst	Sks	Yds	TFL	QBH	INT	Yds	Lg	TD	PD	FF	FR	Yds
11/07/19	at Oak.	L	1/0	2	0	2	0.0	0	0	0	0	0	_	0	0	0	0	0
12/22/19	Oak.	L	1/0	1	0	1	0.5	3.5	0	1	0	0	_	0	0	0	0	0
11/08/20	L.V.	L	1/1	1	1	0	1.0	5	0	0	0	0	_	0	1	1	1	0
Totals		0-3	3/1	4	1	3	1.5	8.5	0	1	0	0	_	0	1	1	1	0

59								VICK V	VIGIL									LB
REGULAR	SEASON D	EFENSE																
Date	Opp.	Res.	GP/GS	Tot	Solo	Asst	Sks	Yds	TFL	QBH	INT	Yds	Lg	TD	PD	FF	FR	Yds
12/16/18	Oak.	W	1/1	5	6	1	0.0	0	0	0	0	0	_	0	0	0	0	0
11/17/19	at Oak.	L	1/1	12	6	6	0.0	0	0	0	0	0	_	0	0	0	1	6
11/08/20	L.V.	L	1/0	0	0	0	0.0	0	0	0	0	0	_	0	0	0	0	0
Totals		1-2	3/2	17	10	7	0.0	0	0	0	0	0	_	0	0	0	0	6

44							K۱	ZIR V	WHIT	E								LB
REGULAR	SEASON D	EFENSE																
Date	Opp.	Res.	GP/GS	Tot	Solo	Asst	Sks	Yds	TFL	QBH	INT	Yds	Lg	TD	PD	FF	FR	Yds
11/07/19	at Oak.	L	1/1	1	1	0	0.0	0	0	0	0	0	_	0	0	0	0	0
12/22/19	Oak.	L	1/0	6	4	2	0.0	0	0	0	0	0	_	0	0	0	0	0
11/08/20	L.V.	L	1/1	5	3	2	0.0	0	0	0	0	0	_	0	1	0	0	0
Totals		0-3	3/2	12	8	4	0.0	0	0	0	0	0	_	0	1	0	0	0

81		M	IKE W	ILLIAI	MS		V	VR
REGULAR	SEASON R	ECEIVIN	IG					
Date	Opp.	Res.	GP/GS	Rec.	Yds	Avg.	Lg	TD
10/15/17	at Oak.	W	1/0	1	15	15.0	15	0
12/31/17	Oak.	W	1/1	1	8	8.0	8	0
10/07/18	Oak.	W	1/1	3	45	15.0	26	0
11/11/18	at Oak.	W	1/0	0	0	_	_	0
11/07/19	at Oak.	L	1/1	2	55	27.5	45	0
12/22/19	Oak.	L	1/1	3	51	17.0	23	0
11/08/20	L.V.	L	1/1	5	81	16.2	23	0
Totals		4-3	7/5	15	255	17.0	45	0

2020 LOS ANGELES CHARGERS OFFENSIVE STATISTICS

Won 4, Lost 9)								Rushing A.Ekeler			No. 86	Yds 407	Avg 4.7	Long 15	TD 1
0/12/2020	W	16 - 1	2		at Cinci	anati Da	naolo		J.Kelley			109	346	3.2	33	2
9/13/2020 9/20/2020	L VV	20 - 2	-			nnati Be City Ch			K.Ballage			63	229	3.6	17	1
9/27/2020	Ĺ	16 - 2				Panthe			J.Jackson			48	194	4.0	36	0
10/4/2020	Ĺ	31 - 3				a Bay B		neers	J.Herbert			41	185	4.5	31	3
10/1/2020	Ĺ	27 - 3				Orleans			T.Pope			15	76	5.1	26	0
10/25/2020	w	39 - 2				ville Jag		•	J.Reed			5	29	5.8	8	1
11/1/2020	L	30 - 3				er Brond	•		T.Johnson			3	17	5.7	7	0
11/8/2020	L	26 - 3	31			as Raid			T.Taylor			6	7	1.2	4	0
11/15/2020	L	21 - 2	29	á	at Miam	i Dolphi	ns		G.Nabers			2	7	3.5	4	0
11/22/2020	W	34 - 2	28	1	New Yo	rk Jets			M.Williams			1	1	1.0	1	0
11/29/2020	L	17 - 2			at Buffa				E.Stick			1	-2	-2.0	-2	0
12/6/2020	L	0 - 45				gland P	atriots	;	J.Guyton			1 1	-4 -28	-4.0 -28.0	-4 -28	0
12/13/2020	W	20 - 1	1	,		Falcons			T.Long Team			382	1464	-20.0 3.8	36	8
					Los An		Oppo	onent	Opponents			341	1560	4.6	55t	13
Total First Do					Cna	rgers 301		256								
Rushing	WIIS					92		87	Receiving			No.	Yds		Long	TD
Passing						182		145	K.Allen			99 55	975 548	9.8 10.0	28 33	8 3
Penalty						27		24	H.Henry A.Ekeler			41	328	8.0	28	0
3rd Down: Mad	de/Att				8	6/193	7	1/165	M.Williams			36	572	15.9	64t	4
3rd Down Pct.						4.6%		3.0%	J.Kelley			23	148	6.4	35	0
4th Down: Mad	de/Att					11/23		4/8	J.Guyton			21	377	18.0	72t	3
4th Down Pct.					4	7.8%	5	0.0%	J.Jackson			18	141	7.8	34	0
Possession A	wg.				;	31:39	2	28:21	K.Ballage			18	87	4.8	16	0
Total Net Yard	ds					4979		4382	T.Johnson			12	276	23.0	55	2
Avg. Per Game	е					383.0	;	337.1	T.Pope			8	42	5.3	11	0
Total Plays						941		795	D.Parham			5	75	15.0	22t	2
Avg. Per Play						5.3		5.5	K.Hill			4	34	8.5	15	0
Net Yards Rus	_					1464		1560	G.Nabers			4	20	5.0	9	2
Avg. Per Game	е					112.6 382		120.0 341	V.Green			3	50	16.7	26t	1
Total Rushes Net Yards Pas	eeina					3515		2822	S.Anderson			1	6	6.0	6	0
Avg. Per Game	-					270.4		217.1	J.Reed Team			0 348	0 3679	0.0 10.6	0 72t	0 25
Sacked/Yards						8/164		3/132	Opponents			273	2954	10.8	54t	26
Gross Yards						3679		2954								
Attempts/Comp	pletions				53	1/348	43	1/273	Interceptions			No.	Yds	_	Long	TD
Completion Po	t.				6	5.5%	6	3.3%	M.Davis			3	86	28.7	78t	1
Had Intercepte						10		9	R.Jenkins N.Adderley			2 1	23 39	11.5 39.0	23 39	0
Punts/Averag					52	2/44.6	54	/48.4	T.Campbell			1	6	6.0	6t	1
Net Punting A					7	33.8 2/622	7	43 7/687	J.Addae			1	3	3.0	3	0
Penalties/Yard Fumbles/Ball						14/6	- /	11/6	M.Ingram			1	0	0.0	0	0
Touchdowns	LUSI					35		42	Team			9	157	17.4	78t	2
Rushing						8		13	Opponents			10	146	14.6	66	0
Passing						25		26	Punting	No	Yds	Avg	Net	TB I	n Lg	В
Returns						2		3	T.Long		2318	47.3	33.8		9 63	3
Score By Peri	iods		Q1	Q2	Q3	Q4	ОТ	Pts	Team		2318	44.6	33.8	3	9 63	3
Team			56	109		57	0	297	Opponents	54	2612	48.4	43.0	10 2	5 70	0
Opponents			74	97		93	6	362	Punt Returns		R	et FC	Yds	Δνα	Long	TD
Scoring	TD	Ru	Pa	Rt	PAT	FG	2Pt	Pts	K.Hill			11 9		6.6	30	0
M.Badgley	0	0	0	0	28/31	19/26	0	85	D.King			6 4		2.8	7	0
K.Allen	8	0	8	0	0/0	0/0	1	50	Team		1	7 13	90	5.3	30	0
M.Williams H.Henry	4	0 0	4 3	0	0/0 0/0	0/0 0/0	0	24 18	Opponents		3	32 7	502	15.7	70t	1
J.Herbert	3	3	0	0	0/0	0/0	0	18	Kickoff Returns			No.	Yds	Δνα	Long	TD
J.Guyton	3	0	3	0	0/0	0/0	0	18	J.Reed			21	435	20.7	46	0
T.Johnson	2	0	2	0	0/0	0/0	0	12	N.Adderlev			7	193	27.6	76	0
D.Parham	2	0	2	0	0/0	0/0	0	12	T.Johnson (6	111	18.5	26	0
J.Kelley	2	2	0	0	0/0	0/0	0	12	T.Pope			1	14	14.0	14	0
G.Nabers	2	0	2	0	0/0	0/0	0	12	Team			35	753	21.5	76	0
V.Green	1	0	1	0	0/0	0/0	0	6	Opponents			23	636	27.7	44	0
J.Reed	1	1	0	0	0/0	0/0	0	6	Field Goals		1-19	20-29	30-	39 40-	49	50+
M.Davis	1	0	0	1	0/0	0/0	0	6	M.Badgley		0/ 0	6/6			11	2/5
A.Ekeler	1 1	1 1	0	0	0/0 0/0	0/0 0/0	0	6 6	Team		0/ 0	6/ 6			11	2/5
K.Ballage T.Campbell	1	0	0	1	0/0	0/0	0	6	Opponents		0/ 0	4/ 4	8	/9 6	8 /8	5/ 5
Team	35	8	25	2	28/31	19/26	1	297	Fumbles Lost: K	.Alle	n 2. J.K	ellev 2. k	(.Hill Jr	1. J.Herh	ert 1 Ta	otal:
Opponents	42	13	26	3		23/26	3	362	6		, , ,	, _, .	011	,		
2-Pt. Conversi									Opponent Fumb	le R	ecoverie	s: N.Vig	il 2, J.B	osa 1, T.F	ope 1,	
Sacks: J.Bosa									J.Tillery 1, N.Ade	derle	y 1 Tot a	al: 6				
D.Perryman 1.	.υ, R.Je	nkins 1	.0, J.J	ones	1.0, K.N	≀urray 1	.0,									

D.Square 1.0, D.King 1.0, K.White 0.5 Team: 23.0, Opponents: 28.0

Cmp% 66.3% Rating 94.7 Passing Att Cmp Yds Yds/Att TD TD% Int% Long Sack Lost Int J.Herbert 499 331 3467 7.0 25 5.0% 10 2.0% 72t 26/ 163 T.Taylor 30 16 208 53.3% 6.9 0 0.0% 0 0.0% 37 2/ 1 75.4 100.0% 0 0.0% 0.0% E.Stick 1 4 4.0 0 4 0/ 0 83.3 1 0.0% **4.7%** 0.0% K.Allen 0 0.0% 0.0 0 1 0 0 Ω 0/ 0 39.6 164 1.9% Team 531 348 3679 65.5% 6.9 25 10 72t 28/ 93.4 6.0% Opponents 431 273 2954 63.3% 6.8 26 9 2.1% 54t 23/ 132 94.8

2020 LOS ANGELES CHARGERS DEFENSIVE STATISTICS

Official Press Box Totals — Confirmed by league review.

!	— Tackles	_							— Fu	ımbles —
Player Solo	Assisted	Total	Sacks	Yards '	Tackles for Loss	QB Hits	Interceptions	Passes Def.	Forced	Recoveries
Kenneth Murray Jr 54	34	88	1.0	4.0	4	1	0	3	0	0
Rayshawn Jenkins54	23	77	1.0	6.0	4	1	2	4	0	0
Kyzir White48	27	75	0.5	4.5	4	3	0	3	0	0
Nasir Adderley48	9	57	0.0	0.0	0	1	1	3	0	1
Michael Davis38	10	48	0.0	0.0	1	0	3	11	0	0
Linval Joseph28	18	46	0.0	0.0	2	2	0	0	0	0
Joey Bosa27	8	35	7.5	48.0	15	27	0	1	0	1
Casey Hayward Jr30	5	35	0.0	0.0	0	0	0	7	0	0
Denzel Perryman 16	18	34	1.0	9.0	1	2	0	1	1	0
Nick Vigil 18	10	28	0.0	0.0	2	0	0	1	1	2
Jerry Tillery 16	10	26	3.0	24.0	2	10	0	2	2	1
Uchenna Nwosu14	11	25	4.5	26.0	4	10	0	2	0	0
Justin Jones12	11	23	1.0	5.0	4	3	0	0	0	0
Desmond King II 18	5	23	1.0	0.0	0	1	0	0	0	0
Chris Harris Jr15	7	22	0.0	0.0	1	0	0	1	0	0
Isaac Rochell	5	16	1.5	4.5	0	2	0	0	0	0
Damion Square 6	10	16	1.0	1.0	1	1	0	0	0	0
Tevaughn Campbell 10	4	14	0.0	0.0	0	1	1	2	0	0
Melvin Ingram III5	5	10	0.0	0.0	0	4	1	2	0	0
Jahleel Addae 6	1	7	0.0	0.0	0	0	1	1	0	0
Brandon Facyson6	1	7	0.0	0.0	0	0	0	0	1	0
Emeke Egbule 0	2	2	0.0	0.0	0	1	0	0	0	0
Cortez Broughton0	1	1	0.0	0.0	0	0	0	1	0	0
Drue Tranquill 1	0	1	0.0	0.0	0	0	0	0	0	0
Totals 481	235	716	23.0	132.0	45	70	9	45	5	5
Defensive Backs 225	65	290	2.0	6.0	6	4	8	29	1	1
Defensive Linemen 119	<i>7</i> 9	198	16.0	95.5	28	59	1	8	2	2
Linebackers 137	91	228	5.0	30.5	11	7	0	8	2	2

SPECIAL TEAMS TACKLES	
Player Total Tackles	
Brandon Facyson 7	
Nick Vigil7	
Stephen Anderson5	
Emeke Egbule4	
Malik Jefferson4	
Gabe Nabers 4	
Jahleel Addae3	
Alohi Gilman	
Justin Jackson 3	
Rayshawn Jenkins 3	
Ty Long	
Cole Mazza	
Uchenna Nwosu 3	
Joe Reed	
B.J. Bello 2	
Tevaugh Campbell 2	
Isaac Rochell2	
Cole Christiansen1	
Michael Davis	
Jalen Guyton	
Tyron Johnson	
Joshua Kelley	
Desmond King II1	
Totals	_

WEEK 1 AT CINCINNATI



T.Taylor

CHARGERS 16 BENGALS 13



CMP ATT YDS TD INT RT 23 36 193 0 1 66.1

Sunday, Sept. 13, 2020

Paul Brown Stadium — Cincinnati, Ohio

GAME STATISTICS

TEAM	1	2	3	4	ОТ	F
L.A. Chargers	0	6	0	10	-	16
Cincinnati	7	0	6	0	-	13

SCORING SUMMARY

Team	Q	Time	Play
Bengals	1	2:24	J.Burrow 23 yd. run (R.Bullock kick) (5-44, 1:35)
Chargers	2	7:10	M.Badgley 24 yd. Field Goal (11-74, 4:08)
Chargers	2	0:00	M.Badgley 43 yd. Field Goal (6-61, 0:33)
Bengals	3	9:12	R.Bullock 50 yd. Field Goal (7-29, 2:28)
Bengals	3	1:32	R.Bullock 43 yd. Field Goal (11-43, 6:08)
Chargers	4	12:23	J.Kelley 5 yd. run (M.Badgley kick) (10:55, 4:09)
Chargers	4	8:56	M.Badgley 22 yd. Field Goal (8-21, 3:18)

TEAM STATISTICS

	LAC	CIN
FIRST DOWNS:		
TOTAL NET YARDS:	525	252
NET RUSHING YARDS:		88
NET PASSING YARDS:		164
PENALTIES/YARDS:		10-101
3RD DOWN EFFICIENCY (%):	. 6-8 (75.0%)	4/15 (26.6%)
SCORING DRIVES (%):	. 7-11 (63.6%)	.2-12 (16.7%)
PUNTS/NET AVERAGE:	2-51.1	2-46.0
SACKS/YARDS:	4/32	1/10
FUMBLES/LOST:	2/0	0/0
POINTS OFF TURNOVERS:		0
AVG. DRIVE START:	OWN 44	OWN 22
TIME OF POSSESSION:	29:23	30:37

INDIVIDUAL TOP PERFORMERS



PASSING CMP ATT YDS TD INT RT 16 30 208 0 0 75.4

J.Burrow

					RUSI	HING					
	ATT	YDS	AVG	LG	TD		ATT	YDS	AVG	LG	TD
A.Ekeler	19	84	4.4	13	0	J.Mixon	19	69	3.6	14	0
J.Kelley	6	70	11.6	26	1	J.Burrow	8	46	5.8	23t	1
	REC	YDS	AVG	LG	TD		REC	YDS	AVG	LG	TD
H.Henry	5	73	14.6	33	0	A.Green	5	51	10.2	14	0
M.Williams	4	69	17.3	37	0	C.Uzomah	4	45	11.3	19	0
K.Allen	4	37	9.3	13	0	T.Boyd	4	33	8.3	11	0
J.Guyton	1	16	16.0	16	0	G.Bernard	4	21	5.3	10	0

TACKLES (SOLO) - LAC: C.Hayward Jr. 12 (12), K.Murray Jr. 8 (4), J.Bosa 5 (5); CIN: G.Pratt 12 (7), S.Hubbard 9 (3), J.Bynes 8 (4).

SACKS - LAC: J.Bosa 1.0, Nwosu 1.0, Tillery 1.0; **CIN:** J.Bynes 1.0, C.Lawson 1.0.

INTERCEPTIONS - LAC: M.Ingram 1-0-0; CIN: None.

STADTEDS

	SIAR	EKS	
WR K.Allen	DEJ.Bosa	WR A.Green	LDE C.Dunlap
LT S.Tevi	DTJ.Jones	LOT J.Williams	NTD.Reader
LG F.Lamp	NT L.Joseph	LG M.Jordan	DT M.Daniels
C D.Feeney	DEM.Ingram	C T.Hopkins	RDE S.Hubbard
RG T.St. Louis	LBK.Murray Jr.	RG X.Su'a-Filo	LBJ.Bynes
RT B.Bulaga	LBD.Tranquill	ROT B.Hart	LBG.Pratt
TE H.Henry	CB C.Harris	TE C.Uzomah	NCB M.Alexander
WR M.Williams	CBM.Davis	WR T.Boyd	CB D.Phillips
WR J.Guyton	S D.King II	WR J.Ross III	SW.Jackson III
QB T.Taylor	S R.Jenkins	QB J.Burrow	SV.Bell
RB A.Ekeler	CBC.Hayward	HB J.Mixon	CB J.Bates III

WEEK 2 vs. KANSAS CITY



CHIEFS 23 CHARGERS 20



Sunday, Sept. 20, 2020 SoFi Stadium — Inglewood, Calif.

GAME STATISTICS

TEAM	1	2	3	4	ОТ	F
Kansas City	0	6	3	11	3	23
L.A. Chargers	7	7	3	3	0	20

SCORING SUMMARY

Team	Q	Time	Play
Chargers	1	11:23	J.Herbert 4 yd. run (M.Badgley kick) (8-79, 3:37)
Chiefs	2	8:51	T.Kelce 10 yd. pass from P.Mahomes
			(kick blocked) (10-73, 4:36)
Chargers	2	2:30	J.Guyton 14 yd. pass from J.Herbert
			(M.Badgley kick) (11-71, 6:21)
Chargers	3	8:07	M.Badgley 41 yd. Field Goal (12-57, 4:50)
Chiefs	3	3:11	H.Butker 58 yd. Field Goal (9-35, 4:56)
Chiefs	4	12:48	T.Hill 54 yd. pass from P.Mahomes
			(P.Mahomes-M.Hardman pass) (6-95, 2:31)
Chargers	4	2:27	M.Badgley 23 yd. Field Goal (17-82, 10:21)
Chiefs	4	0:00	H.Butker 30 yd. Field Goal (12-63, 2:27)
Chiefs	ОТ	1:55	H.Butker 58 yd. Field Goal (13-39, 5:52)

TEAM STATISTICS

	KC	LAC
FIRST DOWNS:	23	28
TOTAL NET YARDS:		479
NET RUSHING YARDS:		183
NET PASSING YARDS:	289	296
PENALTIES/YARDS:	11-90	6-40
3RD DOWN EFFICIENCY (%):	7/15 (46.6%)6	/13 (46.2%)
SCORING DRIVES (%):	5-10 (50.0%) 4	-10 (40.0%)
PUNTS/NET AVERAGE:	5-39.6	3-38.3
SACKS/YARDS:	1/13	2/15
FUMBLES/LOST:	0/0	1/0
POINTS OFF TURNOVERS:		0
AVG. DRIVE START:	OWN 22	OWN 22
TIME OF POSSESSION:	28:38	39:27

INDIVIDUAL TOP PERFORMERS



J.Herbert	22	33	311	1	1	94.4	P.Mahomes	27	47	302	2	0 9	90.9
RUSHING													

	ATT	YDS	AVG	LG	TD	ATT	YDS	AVG	LG	TD
.Ekeler	16	93	5.8	13	0	P.Mahomes 6	54	9.0	21	0
.Kelley	23	64	2.8	7	0	C.Edwards-Helaire 10	38	3.8	17	0

RECEIVING											
	REC	YDS	AVG	LG	TD		REC	YDS	AVG	LG	TD
K.Allen	7	96	13.7	28	0	T.Hill	5	99	19.8	54t	1

A.Ekeler	4	55	13.8		ŏ	C.Edwards-Helaire	6	32	5.3		ö
TACKLES (SOLO) – L/	AC: K.	Murr	ay Jr.	10 (4), K.Wh	ite 9	9 (5),	C.Har	ris J	r. 8
(4); KC: D.Wilson 12 (7), A.Hitchens 9 (7), B.Niemann 5 (5).											

SACKS - LAC: J.Bosa 1.0; KC: T.Charlton 1.0, M.Danna 2.0.

INTERCEPTIONS - LAC: None; KC: Sneed (1).

STARTERS

WR K.Allen	DEJ.Bosa	WR T.Hill	LDE.T.Kpassagnon
LT S.Tevi	DTJ.Jones	LT E.Fisher	LDT C.Jones
LG F.Lamp	NT L.Joseph	LG K.Osemele	RDT D.Nnadi
C D.Feeney	DE M.Ingram III	C A.Reiter	RDE F.Clark
RG T.Turner	LB K.Murray Jr.	RG A.Wylie	LB A.Hitchens
RT B.Bulaga	LBK.White	RT M.Schwartz	LBD.Wilson
TE H.Henry	CB C.Harris	TE T.Kelce	LBB.Niemann
TE V.Green	RCBM.Davis	WR S.Watkins	CB R.Fenton
FB G.Nabers	S R.Jenkins	WR M.Hardman	CBL.Sneed
QB J.Herbert	S N.Adderley	QB P.Mahomes	FSJ.Thornhill
RB A.Ekeler	LCB C.Havward	RB C.Edwards-Helaire	SS T.Mathieu

WEEK 3 vs. CAROLINA



PANTHERS 21 CHARGERS 16



Sunday, Sept. 27, 2020 SoFi Stadium – Inglewood, Calif.

GAME STATISTICS

TEAM	1	2	3	4	ОТ	F
Carolina	6	12	0	3	-	21
L.A. Chargers	0	7	3	6	-	16

SCORING SUMMARY

Team	Q	Time	Play
Panthers	1	9:20	J.Slye 29 yd. Field Goal (6-37, 3:07)
Panthers	1	4:28	J.Slye 24 yd. Field Goal (7-29, 3:15)
Chargers	2	14:14	A.Ekeler 12 yd. run (M.Badgley kick) (10-75, 5:14)
Panthers	2	8:11	J.Slye 30 yd. Field Goal (10-59, 6:03)
Panthers	2	2:58	M.Davis 13 yd. pass from T.Bridgewater
			(kick blocked) (8-57, 3:57)
Panthers	2	0:00	J.Slye 22 yd. Field Goal (2-4, 0:08)
Chargers	3	1:12	M.Badgley 41 yd. Field Goal (8-62, 5:14)
Panthers	4	10:58	J.Slye 31 yd. Field Goal (8-62, 5:14)
Chargers	4	4:33	K.Allen 14 yd. pass from J.Herbert
•			(pass failed) (16-75, 6:25)

TEAM STATISTICS

	CAR	LAC
FIRST DOWNS:		26
TOTAL NET YARDS:	302	436
NET RUSHING YARDS:	81	
NET PASSING YARDS:		319
PENALTIES/YARDS:	3-30	8-60
3RD DOWN EFFICIENCY (%):	3-12 (25.0%)	. 10/15 (66.7%)
SCORING DRIVES (%):	6-10 (60.0%)	3-10 (30.0%)
PUNTS/NET AVERAGE:	4-44.8	
SACKS/YARDS:	2/11	2/11
FUMBLES/LOST:	0/0	4/3
POINTS OFF TURNOVERS:		0
AVG. DRIVE START:	OWN 38	OWN 25
TIME OF POSSESSION:		31:12

INDIVIDUAL TOP PERFORMERS



		ŀ	PASSING	
VDC	-	INIT	DT	

	CMP	AII	כעז	עו	INI	K I	CMP	AII	בעז	עו	IN	L KI
J.Herbert	35	49	330	1	1	88.0	T.Bridgewater 22	28	235	1	0	113.5

RUSHING

	AII	YDS	AVG	LG	ID		AII	YDS	AVG	LG	ID
A.Ekeler J.Kelley						M.Davis R.Bonnafon		46 16			

RECEIVING

	REC	YDS	AVG	LG	TD		REC	YDS	AVG	LG	TD
K.Allen	13	132	10.2	22	1	D.Moore	2	65	32.5	38	0
A.Ekeler	11	84	7.6	28	0	R.Anderson	5	55	11.0	18	0
H.Henry	5	50	10.0	16	0	M.Davis	8	45	5.6	13t	1
J.Guyton	2	23	11.5	16	0	C.Samuel	4	45	11.3	24	0

TACKLES (SOLO) - LAC: K.White 11 (8), N.Adderley 9 (7), R.Jenkins 9 (3); **CAR:** S.Thompson 13 (8), J.Chinn 12 (6), J.Burris 8 (7).

SACKS - LAC: J.Bosa 1.0, R.Jenkins 1.0; CAR: B.Burns 1.0, M.Haynes 1.0.

INTERCEPTIONS - LAC: None; CAR: D.Jackson 1-66-0.

STARTERS

	91711	-1/0	
WR K.Allen	DEJ.Bosa	WR D.Moore	DEB.Burns
LT S.Tevi	DTJ.Tillery	LT G.Little	DT D.Brown
LG F.Lamp	NT L.Joseph	LG C.Reed	DTZ.Kerr
C D.Feeney	DEU.Nwosu	C M.Paradis	DE S.Weatherly
RG T.St. Louis	LB K.Murray Jr.	RG J.Miller	LB S.Thompson
RT B.Bulaga	LBK.White	RT T.Moton	LBT.Whitehead
TE H.Henry	RCBM.Davis	TE I.Thomas	LB J.Chinn
WR M.Williams	CB C.Harris	WR R.Anderson	CB D.Jackson
WR J.Guyton	S N.Adderley	WR C.Samuel	SS J.Burris
QB J.Herbert	S R.Jenkins	QB T.Bridgewater	FST.Boston
RB A.Ekeler	LCB C.Hayward	RB M.Davis	CB R.Douglas

WEEK 4 AT TAMPA BAY



BUCCANEERS 38 CHARGERS 31



Sunday, Oct. 4, 2020

Raymond James Stadium – Tampa, Fla.

GAME STATISTICS

TEAM	1	2	3	4	ОТ	F
L.A. Chargers	14	10	7	0	-	31
Tampa Bay	7	7	14	10	_	38

SCORING SUMMARY

Team	Q	Time	Play
Buccaneers	s 1	10:00	C.Brate 3 yd. pass from T.Brady (R.Succop) (10-75, 5:00)
Chargers	1	8:14	T.Johnson 53 yd. pass from J.Herbert
			(M.Badgley kick) (4-75, 1:46)
Chargers	1	3:55	M.Davis 78 yd. INT return (M.Badgley kick)
Chargers	2	8:50	D.Parham Jr. 19 yd. pass from J.Herbert
			(M.Badgley kick) (13-97, 6:15)
Chargers	2	1:37	M.Badgley 53 yd. Field Goal (8-31, 3:17)
Buccaneers	s 2	0:22	M.Evans 6 yd. pass from T.Brady (R.Succop) (3-6, 0:16)
Buccaneers	s 3	8:22	O.Howard 28 yd. pass from T.Brady (R.Succop) (8-69, 4:28)
Buccaneers	s 3	0:52	S.Miller 19 yd. pass from T.Brady (R.Succop kick) (2-63, 0:48)
Chargers	3	0:00	J.Guyton 72 yd. pass from J.Herbert
			(M.Badgley kick) (3-75, 0:52)

TEAM STATISTICS

	LAC	
FIRST DOWNS:		28
TOTAL NET YARDS:		484
NET RUSHING YARDS:	46	115
NET PASSING YARDS:		369
PENALTIES/YARDS:	7-60	8-90
3RD DOWN EFFICIENCY (%):		
SCORING DRIVES (%):	4-11 (36.4%) 7-1	12 (58.3%)
PUNTS/NET AVERAGE:	3-44.3	3-53.7
SACKS/YARDS:	0/0	2/12
FUMBLES/LOST:		ó/O
POINTS OFF TURNOVERS:		7
AVG. DRIVE START:	OWN 22	. OWN 35
TIME OF POSSESSION:		34:55

INDIVIDUAL TOP PERFORMERS

PASSING CMP ATT YDS TD INT RT

J.Herbert	20	25	290	0 3	- 1	137.:	1.brauy		30	40	305	, 5	1	117.0
RUSHING														
						ĸυ	3111110							
	A'	TT '	YDS	AVG	LO	i TI	1		A1	rt y	YDS	AVG	LG	TD

	ALL	נעו	MVG	LG	עו		ALL	נעו	AVG	LG	עו
J.Herbert	5	14	2.8	5	0	R.Jones	20	111	5.6	23	0
A.Ekeler	2	12	6.0	10	0	K.Vaughn	3	4	1.3	3	0

RECEIVING

	KEC	בעז	AVG	LG	עו		KEC	בעז	AVG	LG	עו
J.Guyton	1	72	72.0	72t	1	M.Evans	7	122	17.4	48	1
K.Allen	8	62	7.8	17	0	S.Miller	5	83	16.6	44	1
T.Johnson	1	53	53.0	53t	1	O.Howard	3	50	16.7	28t	1
H.Henry	2	39	19.5	29	0	J.Watson	4	40	10.0	15	0

TACKLES (SOLO) - LAC: K.White 10 (8), K.Murray 10 (6), M.Davis 6 (4); **TB:** L.David 11 (10), S.Barrett 7 (5), J.Whitehead 4 (4).

SACKS - LAC: None; TB: S.Barrett 1.0, J.Whitehead 1.0.

INTERCEPTIONS - LAC: M.Davis 1-78-1; TB: C.Davis 1-3-0.

STARTERS

SIARIERS											
WR K.Allen	DEJ.Bosa	WR M.Evans	DL N.Suh								
LT S.Tevi	DTJ.Tillery	LT D.Smith	NT V.Vea								
LG F.Lamp	NT L.Joseph	LG A.Marpet	DLW.Gholston								
C D.Feeney	DEU.Nwosu	C R.Jensen	OLBJ.Pierre-Paul								
RG R.Groy	LB K.Murray Jr.	RG A.Cappa	ILBD.White								
RT T.Pipkins III	LBK.White	RT T.Wirfs	ILBL.David								
TE H.Henry	LCBM.Davis	TE R.Gronkowski	OLBS.Barrett								
TE V.Green	CB D. King II	WR S.Miller	CB C.Davis								
WR J.Guyton	S N.Adderley	WR J.Watson	S A.Winfield Jr.								
QB J.Herbert	S R.Jenkins	QB T.Brady	S J.Whitehead								
RB A.Ekeler	RCBC.Hayward	RB R.Jones	CBS.Murphy-Bunting								

CMP ATT YDS TD INT RT

WEEK 5 AT NEW ORLEANS



SAINTS 30 CHARGERS 27



CMD ATT VDS TO INT DT

Monday, Oct. 12, 2020

Mercedes-Benz Superdome – New Orleans, La.

GAME STATISTICS

TEAM	1	2	3	4	ОТ	F
L.A. Chargers	6	14	0	7	0	27
New Orleans	3	7	3	14	3	30

SCORING SUMMARY

Q	Time	Play
1	6:26	K.Allen 17 yd. pass from J.Herbert
		(kick failed, wr) (9-80, 4:33)
1	0:00	W.Lutz 48 yd. Field Goal (5-18, 2:41)
2	11:01	M.Williams 4 yd. pass from J.Herbert (M.Badgley) (7-75, 3:59)
2	4:25	H.Henry 3 yd. pass from J.Herbert (M.Badgley) (3-1, 1:23)
2	0:14	D.Brees 1 yd. run (W.Lutz) (8-51, 1:45)
3	4:52	W.Lutz 53 yd. Field Goal (7-40, 3:25)
4	11:21	J.Cook 41 yd. pass from D.Brees (W.Lutz) (10-89, 5:02)
4	3:40	M.Williams 64 yd. pass from J.Herbert
		(M.Badgley) (4-78, 2:02)
4	0:52	T.Hill 9 yd. run (W.Lutz) (8-73, 2:48)
OT	5:08	W.Lutz 36 yd. Field Goal (9-48, 4:52)
	1 1 2 2 2 3 4 4	1 6:26 1 0:00 2 11:01 2 4:25 2 0:14 3 4:52 4 11:21 4 3:40 4 0:52

TEAM STATISTICS

LAC	NO
	23
350	408
	95
239	313
1-10	5-60
8/17 (47.1%)	. 5/15 (33.3%)
5-14 (35.7%)	. 6-13 (46.2%)
7-48.4	
2/12	3/25
1/0	1/0
	0
OWN 25	OWN 29
	35:01

INDIVIDUAL TOP PERFORMERS



PASSING

J.Herbert	20	34	264	4	0	122.7	D.Brees	33	47	325	1	1	87.6
						DUS	HING						

RUSHING

	ALL	בעז	AVG	LG	עו		ALL	כעז	AVG	LG	עו
J.Jackson	15	71	4.7	36	0	A.Kamara	11	45	4.1	10	0
J.Kelley	11	29	2.6	9	0	L.Murray	8	34	4.3	8	0

RECEIVING

	REC	YDS	AVG	LG	TD		REC	YDS	AVG	LG	TD
M.Williams	5	109	21.8	64t	2	E.Sanders	12	122	10.2	19	1
H.Henry	1	49	49.0	49	0	A.Kamara	8	74	9.3	28	1
A.Ekeler	2	29	14.5	17t	1	J.Cook	2	52	26.0	41t	1

TACKLES (SOLO) - LAC: K.White 15 (10), R.Jenkins 9 (7), M.Davis 7 (6); **NO:** C.Jordan 10 (5), D.Davis 10 (2), M.Lattimore 6 (4).

SACKS - LAC: J.Bosa 1.0, U.Nwosu 1.0; **NO:** T.Hendrickson 1.5, S.Rankins 1.0, C.Jordan 0.5.

INTERCEPTIONS - LAC: N.Adderlev 1-39-0: NO: None.

STARTERS

WR K.Allen	DEI.Rochell	WR M.Callaway	RDE.T.Hendrickson
LT S.Tevi	DTJ.Tillery	LT T.Armstead	DTM.Brown
LG F.Lamp	NT L.Joseph	LG A.Peat	DTD.Onyemata
C D.Feeney	DEU.Nwosu	C E.McCoy	LDE C.Jordan
RG R.Groy	LB K.Murray Jr.		WILL D.Davis
RT T.Pipkins III	LBK.White	RT R.Ramczyk	MLBA.Anzalone
TE H.Henry	CB D.King II		SAM Z.Baun
WR J.Guyton	LCBM.Davis	WR L.Murray	SS M.Jenkins
FB G.Nabers	S R.Jenkins		FS M.Williams
QB J.Herbert	S N.Adderley		LCB P.Robinson
RB A.Ekeler	RCBC.Hayward	RB A.Kamara	RCBM.Lattimore

WEEK 7 vs. JACKSONVILLE



CHARGERS 39 JAGUARS 29



Sunday, Oct. 25, 2020 SoFi Stadium – Inglewood, Calif.

GAME STATISTICS

TEAM	1	2	3	4	ОТ	F
Jacksonville	0	15	14	0	-	29
L.A. Chargers	9	7	20	3	-	39

SCORING SUMMARY

Q	Time	Play
1	10:15	M.Badgley 35 yd. Field Goal (9-77, 3:48)
1	0:05	J.Reed 7 vd. run (kick failed, wl) (11-71, 5:39)
2	10:34	D.Parham Jr. 22 yd. pass from J.Herbert
		(M.Badgley kick) (6-62, 2:59)
2	7:46	J.Robinson 4 yd. run (J.Robinson run) (6-78, 2:48)
2	0:11	J.Robinson 9 yd. pass from G.Minshew II
		(pass failed) (11-67, 3:41)
3	13:21	D.Thomas 16 yd. blocked punt ret. (J.Lambo kick)
3	5:25	V.Green 26 yd. pass from J.Herbert (run failed) (6-47, 2:56)
3	2:54	C.Conley 28 yd. pass from G.Minshew II
		(G.Minshew II-B.Ellefson pass) (6-74, 2:31)
3	1:56	J.Guyton 70 yd. pass from J.Herbert (M.Badgley kick)
		(2-80, 0:58)
3	0:05	J.Herbert 5 yd. run (M.Badgley kick) (4-19, 1:42)
4	6:26	M.Badgley 35 yd. Field Goal (11-73, 4:36)
	1 1 2 2 2 2 3 3 3 3	1 10:15 1 0:05 2 10:34 2 7:46 2 0:11 3 13:21 3 5:25 3 2:54 3 1:56 3 0:05

TEAM STATISTICS

	JAX	LAC
FIRST DOWNS:		29
TOTAL NET YARDS:		
NET RUSHING YARDS:	140	135
NET PASSING YARDS:		
PENALTIES/YARDS:		
3RD DOWN EFFICIENCY (%):		
SCORING DRIVES (%):		
PUNTS/NET AVERAGE:	5-45.4	4-34.5
SACKS/YARDS:		5/19
FUMBLES/LOST:		
POINTS OFF TURNOVERS:		
AVG. DRIVE START:		
TIME OF POSSESSION:		
11112 01 1 0002001011111111111111111111		5-1.51

INDIVIDUAL TOP PERFORMERS



PASSING

	CMP	AII	צעז	עו	INI	K I	CMP	' Al I	105	עו	INI	- KI
J.Herbert	27	43	347	3	0	111.3	G.Minshew II 14	27	173	2	0	96.7

RUSHING

	AII	בעז	AVG	LG	עו		AII	TUS	AVG	LG	עו
						J.Robinson					
J.Kelley	12	29	2.4	9	0	G.Minshew II	4	21	5.3	10	0

RECEIVING

REC	YDS	AVG	LG	TD		REC	YDS	AVG	LG	TD
10	125	12.5	27	0	L.Shenault Jr.	3	44	14.7	36	0
2	84	42.0	70t	1	J.O'Shaugnhessy	3	32	10.7	22	0
5	43	8.6	43	0	C.Conley	1	28	28.0	28t	1
1	26	26.0	26t	1	D.Chark Jr.	1	26	26.0	26	0
		10 125 2 84 5 43	10 125 12.5 2 84 42.0 5 43 8.6	2 84 42.0 70t 5 43 8.6 43	10 125 12.5 27 0 2 84 42.0 70t 1 5 43 8.6 43 0	10 125 12.5 27 0 L.Shenault Jr. 2 84 42.0 70t 1 J.O'Shaugnhessy 5 43 8.6 43 0 C.Conley	10 125 12.5 27 0 L.Shenault Jr. 3 2 84 42.0 70t 1 J.O'Shaugnhessy 3 5 43 8.6 43 0 C.Conley 1	10 125 12.5 27 0 L.Shenault Jr. 3 44 2 84 42.0 70t 1 J.O'Shaugnhessy 3 32 5 43 8.6 43 0 C.Conley 1 28	10 125 12.5 27 0 L.Shenault Jr. 3 44 14.7 2 84 42.0 70t 1 J.O'Shaugnhessy 3 32 10.7 5 43 8.6 43 0 C.Conley 1 28 28.0	10 125 12.5 27 0 L.Shenault Jr. 3 44 14.7 36 2 84 42.0 70t 1 J.O'Shaugnhessy 3 32 10.7 22 5 43 8.6 43 0 C.Conley 1 28 28.0 28t

TACKLES (SOLO) - LAC: R.Jenkins 8 (7), K.White 7 (2), K. Murray Jr. 5 (3); **JAX:** J.Schobert 9 (3), J.Jones 8 (6), C.Henderson 8 (5).

SACKS - LAC: U.Nwosu 1.5, D.King II 1.0, D.Square 1.0, J. Bosa 0.5, I.Rochell 0.5, K.White 0.5; **JAX:** T.Bryan 0.5, D. Smoot 0.5.

INTERCEPTIONS - LAC: None; JAX: None.

STARTERS

1		SIARIERS											
	WR M.Williams	DEJ.Bosa	WR D.Chark Jr.	DE D.Hamilton									
	LT S.Tevi	DTJ.Jones	LT C.Robinson	DT T.Bryan									
	LG F.Lamp	NT L.Joseph	LG A.Norwell	DTD.Costin									
	C D.Feeney	DEM.Ingram	C B.Linder	DEA.Gotsis									
	RG R.Groy	LB K.Murray Jr.	RG T.Shatley	WLBD.Allen									
	RT T.Pipkins III	LBK.White	RT J.Taylor	MLBJ.Schobert									
	TE H.Henry	LB D.Perryman	TE J.O'Shaughnessy	SLBK.Correa									
	TE V.Green	LCBM.Davis	WR L.Shenault Jr.	RCBS.Jones IV									
	FB G.Nabers	S N.Adderley	FB B.Miller	SS J.Jones									
	QB J.Herbert	S R.Jenkins	QB G.Minshew II	FSB.Watson									
	RB J.Jackson	RCBC.Hayward	RB J.Robinson	LCB C.Henderson									

WEEK 8 AT DENVER



BRONCOS 31 CHARGERS 30



CMP ATT YDS TD INT RT

Sunday, Nov. 1, 2020

Empower Field at Mile High — Denver, Colo.

GAME STATISTICS

TEAM	1	2	3	4	ОТ	F
L.A. Chargers	0	14	10	6	-	30
Denver	3	0	7	21	-	31

SCORING SUMMARY

Team	Q	Time	Play
Broncos	1	10:02	
Chargers	2	1:48	K.Allen 9 yd. pass from J.Herbert (M.Badgley kick) (9-80, 4:05)
Chargers	2	0:15	G.Nabers 2 yd. pass from J.Herbert (M.Badgley kick) (6-80, 0:56)
		10:13	M.Williams 24 yd. pass from J.Herbert (M.Badgley kick) (10-75, 4:47)
Chargers Broncos Broncos	3	7:33	M.Badgley 52 yd. Field Goal (8-40, 1:46)
Broncos	3	6:05	P.Lindsay 55 yd. run (B.McManus kick) (5-75, 1:28)
Broncos	4	11:42	A.Okwuegbunam 9 yd. pass from D.Lock (B.McManus kick) (9-80, 4:54)
Chargers	4	7:57	M.Badgley 47 yd. Field Goal (8-46, 3:45)
Broncos	4	7:30	D.Hamilton 40 yd. pass from D.Lock (B.McManus kick) (2-75, 0:27)
Chargers	4	2:30	M.Badgley 33 yd. Field Goal (12-60, 5:00)
Broncos	4	0:00	K.Hamler 1 yd. pass from D.Lock (B.McManus kick) (14-81, 2:30)

TEAM STATISTICS

	LAC	DEN
FIRST DOWNS:	28	17
TOTAL NET YARDS:	485	351
NET RUSHING YARDS:		108
NET PASSING YARDS:	275	243
PENALTIES/YARDS:	6-67	8-70
3RD DOWN EFFICIENCY (%):		
SCORING DRIVES (%):		
PUNTS/NET AVERAGE:		
SACKS/YARDS:		
FUMBLES/LOST:		
POINTS OFF TURNOVERS:		
AVG. DRIVE START:	OWN 29	. OWN 29
TIME OF POSSESSION:	35:53	24:07

INDIVIDUAL TOP PERFORMERS



PASSING CMP ATT YDS TD INT RT

J.Herbert	29	45 4	2/8	3	2	89.1	D.LOCK	20	41	248	5 3	1	94.4
RUSHING													
	AT1	T YD	S A	VG	LG	TD		A ¹	TT '	YDS	AVG	LG	TD
J.Jackson	11	89	5.	.2	22	0	P.Lindsay	6		83	13.8	55t	1
T.Pope	10	67	6.	.7	26	0	M.Gordon	8		26	3.3	10	0

10 67 6.7 26 0 M.Gordon 8 26 3. RECEIVING

TACKLES (SOLO) - LAC: R.Jenkins 7 (6), N.Adderley 7 (5), K.White 5 (3); **DEN:** K.Jackson 12 (8), J.Jewell 10 (6), A.Johnson 10 (5),

SACKS - LAC: J.Tillery 1.0, I.Rochell 1.0; DEN: B.Chubb 1.0, M.Reed 1.0.

INTERCEPTIONS - LAC: R.Jenkins 1-23-0; DEN: J.Simmons 1-46-0, B.Callahan 1-0-0.

STARTERS

WR K.Allen	DEJ.Bosa	WR D.Hamilton	DES.Harris
LT S.Tevi	DTJ.Tillery	LT G.Bolles	NTD.Williams
LG F.Lamp	NT L.Joseph	LG D.Risner	OLB D.Jones
C D.Feeney		C L.Cushenberry	OLB M.Reed
RG C.Toner		RG A.Schlottmann	WLB B.Chubb
RT B.Bulaga	LBK.White	RT D.Dotson	ILB A.Johnson
TE H.Henry	LB D.Perryman		ILB J.Jewell
WR M.Williams	LCBM.Davis		LCB A.Bouye
TE D.Parham	S R.Jenkins	TE N.Vannett	SS K.Jackson
QB J.Herbert	S N.Adderley		FSJ.Simmons
RB J.Jackson	RCBC.Hayward	RB M.Gordon	RCBB.Callahan

WEEK 9 vs. LAS VEGAS



RAIDERS 31 CHARGERS 26



Sunday, Nov. 1, 2020 SoFi Stadium – Inglewood, Calif.

GAME STATISTICS

TEAM	1	2	3	4	ОТ	F
Las Vegas	7	7	14	3	-	31
L.A. Chargers	0	17	3	6	-	26

SCORING SUMMARY

Team	Q	Time	Play
Raiders	1	4:42	D.Booker 23 yd. run (D.Carlson kick) (7-62, 3:33)
Chargers	2	13:24	K.Ballage 5 yd. run (M.Badgley kick) (13-81, 6:18)
Raiders	2	5:34	J.Jacobs 14 yd. run (D.Carlson kick) (6-44, 3:23)
Chargers	2	0:19	K.Allen 27 yd. pass from J.Herbert
			(M.Badgley kick) (10-75, 5:15)
Chargers	2	0:05	M.Badgley 45 yd. Field Goal (1-0, 0:03)
Raiders	3	13:18	N.Agholor 45 yd. pass from D.Carr
	_		(D.Carlson kick) (4-55, 1:42)
Raiders	3	7:49	D.Waller 2 yd. pass from D.Carr
			(D.Carlson kick) (8-75, 3:39)
Chargers	3	4:19	M.Badgley 29 yd. Field Goal (9-62, 3:30)
Chargers	4	9:04	G.Nabers 4 yd. pass from J.Herbert
			(run failed) (12-82, 5:47)
Raiders	4	4:37	D.Carlson 31 yd. Field Goal (6-18, 3:30)

TEAM STATISTICS

	LV	LAC
FIRST DOWNS:	16	36
TOTAL NET YARDS:		
NET RUSHING YARDS:		128
NET PASSING YARDS:	160	312
PENALTIES/YARDS:	2-10	5-45
3RD DOWN EFFICIENCY (%): 5-	10 (50.0%) 7-	15 (46.7%)
SCORING DRIVES (%):	-11 (45.5%)5-1	0 (50.0%)
PUNTS/NET AVERAGE:	4-37.5	3-48.7
SACKS/YARDS:	2/14	1/5
FUMBLES/LOST:		
POINTS OFF TURNOVERS:		3
AVG. DRIVE START:	OWN 35	. OWN 29
TIME OF POSSESSION:	25:16	34:44

INDIVIDUAL TOP PERFORMERS



PASSING

	CMP	ATT	YDS	TD	INT	RT		CMP	ATT	YDS	TD	IN.	T RT
J.Herbert	27	43	347	3	0	111.3	D.Carr	13	23	165	2	0	108.1

RUSHING

	AII	YDS	AVG	LG	ID		AII	YDS	AVG	LG	ID
K.Ballage	9	66	7.3	31	1	D.Booker	8	68	8.5	23t	1
J.Kelley	12	29	2.4	9	0	J.Jacobs	14	65	4.6	14t	1

RECEIVING

	REC	YDS	AVG	LG	TD		REC	YDS	AVG	LG	TD
K.Allen	9	103	11.4	27t	1	H.Renfrow	2	60	30.0	53	0
M.Williams	5	81	16.2	23	0	N.Agholor	2	55	27.5	45t	1
T.Johnson	1	50	50.0	50	0	D.Waller	5	22	4.4	8	1
H.Henry	4	33	8.3	11	0	J.Richard	1	19	19.0	19	0

TACKLES (SOLO) - LAC: R.Jenkins 6 (4), N.Adderley 5 (5), M.Ingram 5 (3); **LV:** N.Kwiatkoski 13 (10), L.Joyner 12 (6), C.Littleton 8 (5).

SACKS - LAC: J.Tillery 1.0; LV: M.Crosby 1.0, C.Nassib 1.0.

INTERCEPTIONS - LAC: None; LV: None.

STARTER

ı		JIAK	IERS	
ı	WR K.Allen	DEJ.Tilley	WR H.Ruggs	DE C.Ferrell
ı	LT S.Tevi	DTJ.Jones	LT B.Parker	DT J.Hankins
ı	LG F.Lamp	NT L.Joseph	LG D.Good	DTM.Collins
ı	C D.Feeney	DEM.Ingram	C R.Hudson	DEM.Crosby
ı	RG C.Toner	LB K.Murray Jr.	RG G.Jackson	MLBN.Kwitkosk
ı	RT B.Bulaga	LBK.White	RT S.Young	WLB C.Littleton
ı	TE H.Henry	CB T.Campbell	TE D.Waller	LCBT.Mullen
ı	WR M.Williams	LCBM.Davis	WR N.Agholor	RCB N.Lawson
ı	WR J.Guyton	S N.Adderley	WR H.Renfrow	SL.Joyner
ı	QB J.Herbert	S R.Jenkins	QB D.Carr	FSE.Harris
ı	RB J.Jackson	RCBC.Hayward	RB J.Jacobs	SS J.Abram



DOLPHINS 29 CHARGERS 21



MIA

Sunday, Nov. 15, 2020

Hard Rock Stadium - Miami Gardens, Fla.

GAME STATISTICS

TEAM	1	2	3	4	ОТ	F
L.A. Chargers	0	7	7	7	-	21
Miami	14	3	3	9	-	29

SCORING SUMMARY

Team	Q	Time	Play
Dolphins	1	12:54	S.Ahmed 1 yd. run (J.Sanders kick) (1-1, 0:04)
Dolphins	1	0:58	J.Grant 3 yd. pass from T.Tagovailoa
			(J.Sanders kick) (13-88, 7:04)
Chargers	2	4:25	J.Herbert 1 yd. run (M.Badgley kick) (11-37, 5:51)
Dolphins	2	0:24	J.Sanders 50 yd. Field Goal (5-15, 0:42)
Chargers	3	7:02	H.Henry 2 yd. pass from J.Herbert
			(M.Badgley kick) (11-68, 6:38)
Dolphins	3	2:30	J.Sanders 35 yd. Field Goal (8-58, 4:32)
Dolphins	4	11:38	D.Smythe 2 yd. pass from T.Tagovailoa
			(pass failed) (5-32, 2:32)
Dolphins	4	3:59	J.Sanders 49 yd. Field Goal (7-14, 2:38)
Chargers	4	1:57	K.Allen 13 yd. pass from J.Herbert
			(M.Badgley kick) (8-69, 2:02)

TEAM STATISTICS

	LAC	MIA
FIRST DOWNS:		17
TOTAL NET YARDS:	273	280
NET RUSHING YARDS:		111
NET PASSING YARDS:		
PENALTIES/YARDS:		
3RD DOWN EFFICIENCY (%):		
SCORING DRIVES (%):		
PUNTS/NET AVERAGE:		
SACKS/YARDS:		
FUMBLES/LOST:	0/0	2/1
POINTS OFF TURNOVERS:		
AVG. DRIVE START:		
TIME OF POSSESSION:		
THILL OF POSSESSION		

INDIVIDUAL TOP PERFORMERS



PASSING

	CMP	AII	נעז	עו	INI	R I	CMP	AII	בעז	עו	INI	ΚI
J.Herbert	20	32	187	2	1	86.3	T.Tagovailoa 15	25	169	2	0 10	5.9

RUSHING

	AII	YDS	AVG	LG	ID		AII	YDS	AVG	LG	ID
K.Ballage J.Kelley						S.Ahmed P.Laird		85 19			1 0

RECEIVING

	REC	YDS	AVG	LG	TD		REC	YDS	AVG	LG	ΙD
K.Allen	3	39	13.0	15	1	J.Grant	4	43	10.8	15	1
M.Williams	2	38	19.0	28	0	M.Gesicki	2	40	20.0	23	0
K.Ballage	5	34	6.8	16	0	D.Parker	2	31	15.5	23	0
H.Henry	4	30	7.5	17	1	M.Perry	2	21	10.5	13	0

TACKLES (SOLO) - LAC: N.Adderley 8 (8), K.White 6 (3), M.Davis 5 (5); MIA: R.Davis 7 (4), E.Roberts 7 (1), E.Rowe 6 (4).

SACKS - LAC: None; MIA: N.Needham 1-13, E.Ogbah 1-0.

INTERCEPTIONS - LAC: None; MIA: X.Howard 1-28-0.

STARTERS

	91711	. =:	
WR K.Allen	DTJ.Jones	TE A.Shaheen	DEZ.Seiler
LT S.Tevi	DTJ.Tillery	LT A.Jackson	NT R.Davis
LG F.Lamp	NT L.Joseph	LG E.Flowers	DE E.Ogbah
C D.Feeney	NT D.Square	C T.Karras	LBS.Lawson
RG T.Turner	DEI.Rochell	RG J.Davis	LB E.Roberts
RT B.Bulaga	DEU.Nwosu	RT R.Hunt	LB K.Van Noy
TE H.Henry	DEM.Ingram	OL J.Davenport	CBBy.Jones
WR M.Williams	LBK.Murray	OL S.Kindley	S Br.Jones
TE D.Parham	LBK.White	TE D.Smythe	S E.Rowe
QB J.Herbert	S R.Jenkins	QB T.Tagovailoa	SB.McCain
RB K.Ballage	S N.Adderley	RB S.Ahmed	CBX.Howard



CHARGERS 34 JETS 28



Sunday, Nov. 22, 2020 SoFi Stadium — Inglewood, Calif.

GAME STATISTICS

TEAM	1	2	3	4	ОТ	F
N.Y. Jets	6	0	13	9	-	28
L.A. Chargers	7	17	7	3	-	34

SCORING SUMMARY

Team	Q	Time	Plav
Jets	1	9:05	L.Perine 5 yd. run (kick failed, wl) (4-29, 1:59)
Chargers	1	3:20	T.Campbell 6 yd. INT return (M.Badgley kick)
Chargers	2	14:17	M.Williams 39 yd. pass from J.Herbert
Chargora	2	10:01	(M.Badgley kick) (5-57, 1:48)
Chargers	2	10.01	H.Henry 2 yd. pass from J.Herbert (M.Badgley kick) (7-72, 2:59)
Chargers	2	0:00	M.Badgley 44 yd. Field Goal (7-60, 1:16)
Jets	3	11:27	B.Perriman 49 yd. pass from J.Flacco
0000	•	,	(S.Ficken kick) (7-74, 3:33)
Chargers	3	5:33	K.Allen 13 yd. pass from J.Herbert
			(M.Badgley kick) (12-75, 5:54)
Jets	3	0:22	F.Gore Tyd. run (kick failed, wr) (10-75, 5:11)
Chargers	4	6:42	M.Badgley 23 yd. Field Goal (16-70, 8:40)
Jets	4	4:00	C.Herndon 6 yd. pass from J.Flacco
CI		0.01	(S.Ficken kick) (9-75, 2:42)
Chargers	4	0:01	T.Long OB in end zone (F.Luvu) for a Safety

TEAM STATISTICS

	NYJ	LAC
FIRST DOWNS:	20	28
TOTAL NET YARDS:	292	376
NET RUSHING YARDS:	96	29
NET PASSING YARDS:	196	347
PENALTIES/YARDS:		9-78
PENALTIES/YARDS: 3RD DOWN EFFICIENCY (%): SCORING DRIVES (%):	5-11 (45.5%)9	-15 (60.0%)
SCORING DRIVES (%):	5-10 (50.0%)	5-11 (45.5%)
DUNTS/NET AVERAGE:	4-410	3-36.7
SACKS/YARDS:	3/19	1/9
SACKS/YARDS: FUMBLES/LOST:		
POINTS OFF TURNOVERS:	7	0
AVG. DRIVE START:	OWN 28	OWN 26
TIME OF POSSESSION:	23.32	36.28

INDIVIDUAL TOP PERFORMERS

PASSING

J.Herbert	37	49	366	3	0	116.5	J.Flacco	15	30	205	2	1	80.6
						RUS	HING						

K.Ballage J.Kelley F.Gore L.Perine

RECEIVING

	REC	YDS	AVG	LG	TD		REC	YDS	AVG	LG	TD
K.Allen	16	145	9.1	21	1	D.Mims	3	71	23.7	27	0
M.Williams	4	72	18.0	39t	1	B.Perriman	2	54	27.0	49t	1
T.Johnson	1	54	54.0	54	0	C.Herndon	2	32	16.0	26	1
H.Henry	4	48	12.0	22	1	T.Johnson	4	17	4.3	12	0

TACKLES (SOLO) - LAC: R.Jenkins 7 (5), K.Murray Jr. 7 (4), L.Joseph 4 (4); **NYJ:** A.Davis 12 (8), N.Hewitt 11 (9), H.Langi 11 (8).

SACKS - LAC: D.Perryman 1-9; **NYJ:** A.Maulet 1-3, H.Anderson 0.5-4.5, Q.Williams 0.5-4.5, J.Jenkins 0.5-3.5, N.Shepherd 0.5-3.5.

INTERCEPTIONS - LAC: T.Campbell 1-6-1; NYJ: None.

	SIAR	IERS	
WR K.Allen	DEJ.Bosa	WR B.Perriman	DLJ.Franklin-Myers
LT S.Tevi	DTJ.Jones	LT M.Becton	DL F.Fatukasi
LG F.Lamp	NT L.Joseph	LG A.Lewis	DL Q.Williams
C D.Feeney	DE M.Ingram III	C C.McGovern	ILBN.Hewitt
RG T.Turner	LB D.Perryman	RG G.Van Roten	LB H.Langi
RT B.Bulaga	LB K.Murray Jr.	RT G.Fant	LBF.Luvu
TE H.Henry	LCBM.Davis	TE R.Griffin	OLB J.Jenkins
TE S.Anderson	CB T.Campbell	WR J.Crowder	CBL.Jackson
TE D.Parham	S R.Jenkins	WR D.Mims	CB B.Hall
QB J.Herbert	S N.Adderley	QB J.Flacco	S A.Davis
RB K.Ballage	RCBC.Hayward	RB F.Gore	S M.Maye

WEEK 12 AT BUFFALO



BILLS 27 CHARGERS 17



Sunday, Nov. 29, 2020 Bills Stadium - Orchard Park, N.Y.

GAME STATISTICS

TEAM	1	2	3	4	ОТ	F
L.A. Chargers	6	0	8	3	-	17
Buffalo	7	10	7	3	-	27

SCORING SUMMARY

Team	Q	Time	Play
Bills	1	12:26	D.Knox 2 yd. pass from J.Allen
			(T.Bass kick) (4-63, 1:59)
Chargers	1	6:31	K.Allen 5 yd. pass from J.Herbert
			(kick failed, wl) (13-79, 5:55)
Bills	2	9:44	G.Davis 20 yd. pass from C.Beasley
			(T.Bass kick) (7-76, 4:21)
Bills	2	2:16	T.Bass 45 yd. Field Goal (12-60, 5:15)
Bills	3	9:02	J.Allen 3 yd. run (T.Bass kick) (12-57, 5:58)
Chargers	3	4:51	J.Kelley 1 yd. run (Herbert-Allen pass) (10-67, 4:11)
Chargers	4	10:16	M.Badgley 27 yd. Field Goal (7-36, 3:50)
Bills	4	3:26	T.Bass 43 yd. Field Goal (6-40, 1:51)

TEAM STATISTICS

	LAC	BUF
FIRST DOWNS:	24	23
TOTAL NET YARDS:	367	332
NET RUSHING YARDS:	76	172
NET PASSING YARDS:		160
PENALTIES/YARDS:	5-91	9-85
3RD DOWN EFFICIENCY (%):		
SCORING DRIVES (%):	3-12 (25.0%)	. 5-12 (41.7%)
PUNTS/NET AVERAGE:	6-47.7	3-56.0
SACKS/YARDS:	3/17	3/25
FUMBLES/LOST:	2/0	2/2
POINTS OFF TURNOVERS:		3
AVG. DRIVE START:	OWN 26	OWN 30
TIME OF POSSESSION:	30:04	29:56

INDIVIDUAL TOP PERFORMERS



						PAS	SING						
	CMP	ATT	YDS	TD	INT	RT		CMP	ATT	YDS	TD	INT	RT
.Herbert	31	52	316	1	1	75.5	J.Allen	18	24	157	1	1	88.4

					RUSI	HING					
	ATT	YDS	AVG	LG	TD		ATT	YDS	AVG	LG	TD
A.Ekeler	14	44	3.1	15	0	D.Singletary	11	82	7.5	24	(
J.Kelley	7	35	5.0	35	1	Z.Moss	9	59	6.6	31	C

RECEIVING													
	REC	YDS	AVG	LG	TD		REC	YDS	AVG	LG	TD		
A.Ekeler	11	85	7.7	14	0	G.Davis	3	79	26.3	44	1		
H.Henry	7	67	9.6	15	0	S.Diggs	7	39	5.6	9	0		
T.Johnson	2	63	31.5	55	0	C.Beasley	2	25	12.5	14	0		
K.Allen	4	40	10.0	15	1	D.Singletary	3	20	6.7	14	0		
TACK! FC	/COL 01		A 6- D	1 1	.: 11	(O) ID 0	/7\ NI	17::1	0 (0)				

TACKLES (SOLO) - LAC: R.Jenkins 11 (8), J.Bosa 8 (7), N.Vigil 8 (6); **BUF:** A.Klein 14 (10), T.Edmunds 11 (3), J.Poyer 9 (7).

SACKS - LAC: J.Bosa 3-17; **BUF:** A.Klein 1.5-14, E.Oliver 1-7, J.Hughes 0.5-4.

INTERCEPTIONS - LAC: M.Davis 1-0-0: BUF: T.White 1-0-0.

61	ГΛ	D	ΓE	DG

JIAKIEKS								
WR K.Allen	DEJ.Bosa	WR S.Diggs	LDE J. Hughes					
LT S.Tevi	DTJ.Jones	LT D.Dawkins	LDT V.Butler					
LG F.Lamp	NT L.Joseph	LG J.Feliciano	RDTE.Oliver					
C D.Feeney	DEJ.Tillery	C M.Morse	RDE M.Addison					
RG T.Turner	LB K.Murray Jr.	RG B.Winters	MLBT.Edmunds					
RT T.Pipkins III	LB D.Perryman	RT D.Williams	WLBA.Klein					
TE H.Henry	CB C.Harris Jr.	TE D.Knox	NCB T.Johnson					
WR M.Williams	RCB T.Campbell	WR C.Beasley	RCB T.White					
WR J.Guyton	S R.Jenkins	WR G.Davis	SS J.Poyer					
QB J.Herbert	S N.Adderley	QB J.Allen	FS M.Hyde					
RB A.Ekeler	LCBM.Davis	RB D.Singletary	DB L.Wallace					



PATRIOTS 45 CHARGERS 0



Sunday, Dec. 6, 2020 SoFi Stadium — Inglewood, Calif.

GAME STATISTICS

TEAM	1	2	3	4	ОТ	F
New England	7	21	7	10	-	45
L.A. Chargers	0	0	0	0	-	0

SCORING SUMMARY

Team	Q	Time	Play
Patriots	1	7:50	C.Newton 1 yd. run (N.Folk kick) (13-75, 7:10)
Patriots	2	14:02	G.Olszewski 70 yd. punt return (N.Folk kick)
Patriots	2	0:51	C.Newton 2 yd. run (N.Folk kick) (16-54, 5:41)
Patriots	2	0:00	D.McCourty 44 yd. return of blocked field goal
			(N.Folk kick)
Patriots	3	8:44	N.Harry 5 yd. pass from C.Newton
			(N.Folk kick) (7-32, 3:38)
Patriots	4	11:21	N.Folk 32 yd. Field Goal (4-3, 2:04)
Patriots	4	6:50	G.Olszewski 38 yd. pass from J.Stidham
			(N.Folk kick) (4-61, 1:23)

TEAM STATISTICS

	NE	LAC
FIRST DOWNS:	22	17
TOTAL NET YARDS:		258
NET RUSHING YARDS:		70
NET PASSING YARDS:		188
PENALTIES/YARDS:	3-15	5-30
3RD DOWN EFFICIENCY (%):		
SCORING DRIVES (%):	5-10 (50.0%)	0-11 (0.0%)
PUNTS/NET AVERAGE:	4-49.3	4-51.5
SACKS/YARDS:	3/21	1/4
FUMBLES/LOST:	2/0	0/0
POINTS OFF TURNOVERS:		0
AVG. DRIVE START:	OWN 46	OWN 18
TIME OF POSSESSION:		26:19

INDIVIDUAL TOP PERFORMERS

	*/
--	----

PASSING CMP ATT YDS TD INT RT

J.Herbert	26	53	209	0	2	43.7	C.Newton	12	19	69	1	0	87.4
RUSHING													

A.Ekeler K.Ballage D.Harris C.Newton

RECEIVING

TD	K	C YDS	AVG	LG	TD
0	G.Olszewski 1	38	38.0	38t	1
0	S.Michel 1	23	23.0	23	0
0	D.Byrd 2	16	8.0	9	0
0	N.Harry 2	15	7.5	10	1
	0	0 G.Olszewski 1 0 S.Michel 1 0 D.Byrd 2	0 G.Olszewski 1 38 0 S.Michel 1 23 0 D.Byrd 2 16	0 G.Olszewski 1 38 38.0 0 S.Michel 1 23 23.0 0 D.Byrd 2 16 8.0	0 G.Olszewski 1 38 38.0 38t 0 S.Michel 1 23 23.0 23 0 D.Byrd 2 16 8.0 9

TACKLES (SOLO) - LAC: K.Murray Jr. 14 (12), N.Vigil 8 (3), L.Joseph 7 (5); NE: A.Phillips 12 (7), J.Bentley 6 (5), K.Dugger 5 (3).

SACKS - LAC: K.Murray Jr. 1-4; **NE:** A.Butler 1-9, L.Guy 1-9, D.Wise 1-3.

INTERCEPTIONS - LAC: None; NE: J.Jackson 1-3-0, C.Winovich 1-0-0.

STAR	ΤE	R
------	----	---

SIARIERS							
WR K.Allen	DEJ.Bosa	WR N.Harry	LE A.Jennings				
LT S.Norton	DTJ.Jones	LT J.Eluemunor	DLL.Guy				
LG F.Lamp	NT L.Joseph	LG J.Thuney	DL B.Cowart				
C D.Feeney	DEJ.Tillery	C D.Andrews	DL D.Wise				
RG T.Turner	LB K.Murray Jr.	RG S.Mason	REJ.Simon				
RT B.Bulaga	LB N.Vigil	RT M.Onwenu	LBJ.Bentley				
TE H.Henry	CB C.Harris Jr.	TE R.Izzo	LB K.Dugger				
WR M.Williams	RCBC.Hayward Jr.	WR D.Byrd	RCB S.Gilmore				
RB G.Nabers	S R.Jenkins	RB D.Harris	LCB J.Jackson				
QB J.Herbert	S N.Adderley	QB C.Newton	SA.Phillips				
RB A Fkeler	LCB M Davis	RB I Meyers	S D McCourty				

CMP ATT YDS TD INT RT

WEEK 14 vs. ATLANTA



CHARGERS 20 FALCONS 17



Sunday, Dec. 13, 2020 SoFi Stadium – Inglewood, Calif.

GAME STATISTICS

TEAM	1	2	3	4	ОТ	F	
Atlanta	7	10	0	0	-	17	
L.A. Chargers	7	3	7	3	_	20	

SCORING SUMMARY

Team	Q	Time	Play
Chargers	1	3:57	K.Allen 10 yd. pass from J.Herbert
	_		(M.Badgley kick) (15-83, 9:33)
Falcons	1	0:21	C.Ridley 39 yd. pass from R.Gage
			(Y.Koo kick) (7-75, 3:36)
Falcons	2	9:47	Y.Koo 45 yd. Field Goal (8-40, 3:46)
Chargers	2	8:13	M.Badgley 35 yd. Field Goal (4-6, 1:34)
Falcons	2	4:51	L.Treadwell 9 yd. pass from M.Ryan
			(Y.Koo kick) (8-75, 3:22)
Chargers	3	1:10	Ty. Johnson 12 yd. pass from J. Herbert
-			(M.Badgley kick) (13-80, 8:21)
Chargers	4	0:00	M.Badgley 43 yd. Field Goal (6-49, 0:30)

TEAM STATISTICS

	ATL	LAC
FIRST DOWNS:		23
TOTAL NET YARDS:		345
NET RUSHING YARDS:	70	105
NET PASSING YARDS:	249	240
PENALTIES/YARDS:		6-40
3RD DOWN EFFICIENCY (%):		
SCORING DRIVES (%):	3-8 (37.5%)	4-9 (44.4%)
PUNTS/NET AVERAGE:	2-42.5	3-50.3
SACKS/YARDS:	1/3	2/14
FUMBLES/LOST:	0/0	
POINTS OFF TURNOVERS:		10
AVG. DRIVE START:	OWN 29	OWN 28
TIME OF POSSESSION:		34:15

INDIVIDUAL TOP PERFORMERS



	CMP	AII	נעז	עו	IN	I KI		CMP	AII	בעז	עו	INI	- KI
J.Herbert	36	44	243	2	1	95.4	M.Ryan	21	32	224	1	3	57.3

				ı	RUS	HING					
	ATT	YDS	AVG	LG	TD		ATT	YDS	AVG	LG	TD
A.Ekeler	15	79	5.3	13	0	I.Smith	11	42	3.8	8	0
K.Ballage	7	14	2.0	5	0	T.Gurley	6	19	3.2	8	0

				R	ECE	IVING					
	REC	YDS	AVG	LG	TD		REC	YDS	AVG	LG	TD
A.Ekeler	9	67	7.4	16	0	C.Ridley	8	124	15.5	39t	1
K.Allen	9	52	5.8	10t	1	R.Gage	5	82	16.4	35	0
T.Johnson	6	55	9.2	25	1	T.Gurley	2	12	6.0	8	0
H.Henry	6	41	6.8	15	0	B.Hill	1	12	12.0	12	0

TACKLES (SOLO) - LAC: K.White 7 (5), K.Murray Jr. 7 (4), C.Hayward Jr. 5 (5); ATL: A.Terrell 13 (13), F.Oluokun 10 (8), T.Davison 7 (5).

SACKS - LAC: U.Nwosu 1-9, J.Jones 1-5; ATL: F.Oluokun 1-3.

INTERCEPTIONS - LAC: M.Davis 1-8-0, J.Addae 1-3-0, R.Jenkins 1-0-0; ATL: B.Wreh-Wilson 1-0-0.

STARTERS

WR K.Allen	DEJ.Bosa	WR B.Powell	DES.Means
LT S.Tevi	DTJ.Jones	LT J.Matthews	DTG.Jarrett
LG F.Lamp	NT L.Joseph	LG J.McCray	DT T.Davison
C D.Feeney	DEI.Rochell	C A.Mack	DED.Fowler
RG T.Turner	LB K.Murray Jr.	RG C.Lindstrom	LB D.Jones
RT B.Bulaga	LBK.White	RT M.Gono	LB F.Oluokun
TE H.Henry	CB C.Harris Jr.	TE L.Stocker	DB D.Dennard
WR M.Williams	RCB T.Campbell	WR R.Gage	CBA.Terrell
FB G.Nabers	S R.Jenkins	WR C.Ridley	S S.Neasman
QB J.Herbert	S N.Adderley	QB M.Ryan	SK.Neal
RB A.Ekeler	LCBM.Davis	RB T.Gurley	CBI.Oliver

2020 LOS ANGELES CHARGERS NUMERICAL ROSTER

ACTIV	E ROSTER								
No.	Name	Pos.	Ht.	Wt.	Age	Exp.	College	Hometown	How Acq.
1	Ty Long Easton Stick	P QB	6-2 6-1	205	27	2	Alabama-Birmingham North Dakota State	Roswell, Ga. Omaha, Neb.	FA-'19 D5-'19
2 4	Michael Badgley	K	5-10	224 183	25 25 31	2 3	Miami	Summit, N.J.	FA-'18
4 5	Tyrod Taylor	QB	6-1	215		10	Virginia Tech	Hampton, Va.	UFA (Cle)-'19
10 12	Justin Herbert Joe Reed	QB WR	6-6 6-0	236 224	22 22	R R	Oregon Virginia	Eugene, Ore. Charlotte Court House, Va.	D1a-'20 D5-'20
12 13 15	Keenan Allen	WR	6-2	211	28	8	California	Greensboro, N.C.	D3-'13
15	Jalen Guyton	WR	6-1 6-0	212 200	23	1 3	North Texas	Allen, Texas	FA-'19
22 23 24 25 26 27	Justin Jackson Rayshawn Jenkins	RB S	6-0 6-1	200	24 26	3 4	Northwestern Miami	Carol Stream, III. St. Petersburg, Fla.	D7-'18 D4-'17
24	Nasir Adderley	S	6-0	206	23	2	Delaware	Philadelphia, Pa.	D2-'19
25 26	Chris Harris Jr. Casey Hayward Jr.	CB CB	5-10 5-11	199 192	31 31	10 9	Kansas Vanderbilt	Bixby, Okla. Perry, Ga.	UFA (Den)-'20 UFA (GB)-'16
27	Joshua Kelley	RB	5-11	212	23	R	UCLA	Lancaster, Calif.	D4-'20
28	Brandon Facyson	CB RB	6-2 5-10	197 200	26	3 4	Virginia Tech	Newnan, Ga.	FA-'18
30 31	Austin Ekeler Kalen Ballage	RB	6-2	231	25 24	3	Western State Colorado Arizona State	Eaton, Colo. Falcon, Colo.	FA-'17 FA-'20
28 30 31 32 35 36 37 40	Alohi Gilman	S	5-10	201	23	R 3	Notre Dame	Laie, Hawaii	D6-'20
35 36	Troymaine Pope Jahleel Addae	RB S	5-8 5-10	205 195	27 30	3 8	Jacksonville State Central Michigan	Anniston, Ala. Valrico, Fla.	FA-'18 FA-'20
37	Tevaughn Campbell	CB	6-0	200	27	1	Regina	Toronto, Ontario, Canada	FA-'19
40 42	Gabe Nabers Uchenna Nwosu	FB DE	6-3 6-2	235 251	23 23	R 3	Florida State Southern California	Hahira, Ga. Carson, Calif.	FA-'20 D2-'18
43	Michael Davis	CB	6-2	196	25	4	Brigham Young	Glendale, Calif.	FA-'17
43 44	Kyzir White	LB	6-2	216	24	4 3	West Virginia	Macungié, Pa.	D4-'18
45 46	Cole Mazza Malik Jefferson	LS LB	6-1 6-2	247 240	25 24	2	Alabama Texas	Bakersfield, Calif. Mesquite, Texas	FA-'19 FA-'19
46 51 52	Emeke Egbule	LB	6-2	245	24	3 2	Houston	Houston, Texas	D6-'19
52	Denzel Perryman	LB	5-11	240	28	6	Miami	Coral Gables, Fla.	D2-'15
56 59 61	Kenneth Murray Jr. Nick Vigil	LB LB	6-2 6-2	241 235	22 27	R 5 3	Oklahoma Utah State	Houston, Texas Plain City, Utah	D1b-'20 UFA (Cin)-'20
61	Scott Quessenberry	C/G	6-3	310	25	3	UCLA	La Costa, Calif.	D5-'18
64 66	Cole Toner Dan Feeney	C/G C/G	6-6 6-4	310 310	26 26	3 4	Harvard Indiana	Greenwood, Ind. Orland Park, III.	FA-'17 D3-'17
69	Sam Tevi	T	6-5	315	26	4	Utah	Euless, Texas	D6-'17
70	Trai Turner	G	6-3	315	27	7	Louisiana State Alabama	New Orleans, La.	T (Car)-'20
71 73	Damion Square Tyree St. Louis	NT G/T	6-2 6-5	293 315	31 23	8 1	Miami	Houston, Texas Tampa, Fla.	W (KC)-'14 FA-'19
74 75	Storm Norton	T [']	6-7	317	26	1	Toledo	Toledo, Ohio	FA-'20
75 76	Bryan Bulaga Forrest Lamp	T G	6-5 6-4	314 309	31 26	11 4	lowa Western Kentucky	Barrington, III. Venice, Fla.	UFA (GB)-'20 D2-'17
81	Mike Williams	WR	6-4	218	26	4 3	Clemson	Santee, S.C.	D1-'17
82	Stephen Anderson	TE	6-3	230	27	3	California	San Jose, Calif.	FA-'19 FA-'19
83 84	Tyron Johnson KJ Hill Jr.	WR WR	6-1 6-0	193 196	24 23	I R	Oklahoma State Ohio State	New Orleans, La. Little Rock, Ark.	D7-'20
86	Hunter Henry	TE	6-5	250	26	R 5	Arkansas	Little Rock, Ark.	D2-'16
89 91	Donald Parham Jr. Cortez Broughton	TE DT	6-8 6-2	237 293	23 24	1	Stetson Cincinnati	Lakeland, Fla. Warner Robins, Ga.	FA-'20 D7-'19
93	Justin Jones	DT	6-3	309	24	2 3	North Carolina State	Austell, Ga.	D3-'18
95	Linval Joseph	DT	6-4	329	32	11	East Carolina	Christiansted, U.S. Virgin Islands	FA-'20
97 98	Joey Bosa Isaac Rochell	DE DE	6-5 6-4	280 280	25 25	5 3	Ohio State Notre Dame	Fort Lauderdale, Fla. McDonough, Ga.	D1-'16 D7-'17
99	Jerry Tillery	DT	6-6	295	24	2	Notre Dame	Shreveport, La.	D1-'19
DDAGT	FIGE COLLAD								
No.	FICE SQUAD Name	Pos.	Ht.	Wt.	Age	Exp.	College	Hometown	How Acq.
- 8	Lachlan Edwards	P P	6-4	209	28	5	Sam Houston State	Hastings, Victoria, Australia	FA-'20
11	Jason Moore Jr.	WR	6-3	215	25	2	Findlay	Oberlin, Ohio	FA-'19
20 34	Jaylen Watkins Darius Bradwell	S RB	5-11 6-0	194 235	29 23	6 P	Florida Tulane	Fort Myers, Fla. Tallahassee, Fla.	FA-'20 FΔ-'20
34 38	John Brannon	CB	6-0	190	23 22	R R	Western Carolina	Charlotte, Ń.C.	FA-'20 FA-'20
39 48 50	Donte Vaughn	CB	6-2	210	23 25 23 26 23 25	R	Notre Dame	Memphis, Tenn.	FA-'20 FA-'20 FA-'20
50	Matt Sokol Cole Christiansen	TE LB	6-5 6-1	249 230	23	1 R	Michigan State Army	Rochester, Mich. Suffolk, Va.	FA- 20 FA-'20
58	B.J. Bello	LB	6-3	229	26	3	Illinois State	New Lenox, III.	FA-'20
58 63 67	Nate Gilliam Ryan Hunter	G G	6-4 6-3	310 316	23 25	R 1	Wake Forest Bowling Green	Knoxville, Tenn. North Bay, Ontario, Canada	FA-'20 FA-'20
77 87	TJ Smith	DT	6-3	300	23	R	Arkansas	Moultrie, Ga.	FA-'20
87 90	John Hurst Jessie Lemonier	WR DE	6-2 6-2	190 240	23 24 23	R R	West Georgia Liberty	Milton, Ga. Miami, Fla.	FA-'20 FA-'20
92	Joe Gaziano	DE	6-4	280	23	R	Northwestern	Scituate, Mass.	FA-'20
96	Breiden Fehoko	NT	6-3	300	24	R	Louisiana State	Honolulu, Hawaii	FA-'20
DECED	RVE/INJURED								
No.	Name	Pos.	Ht.	Wt.	Age	Exp.	College	Hometown	How Acq.
33	Derwin James Jr.	S	6-2	215	24	3	Florida State	Haines City, Fla.	D1-'18
49	Drue Tranquill	LB	6-2	234	25	2	Notre Dame	Fort Wayne, Ind.	D4-'19
33 49 53 54	Mike Pouncey Melvin Ingram III	C DE	6-5 6-2	298 247	31 31	10 9	Florida South Carolina	Lakeland, Fĺa. Rockingham, N.C.	FA-'18 D1-'12
88	Virgil Green	TE	6-5	255	32	10	Nevada	Tulare, Calif.	UFA (Den)-'18
RESER	RVE/COVID-19								
No.	Name	Pos.	Ht.	Wt.	Age	Exp.	College	Hometown	How Acq.
72 79	Ryan Groy Trey Pipkins III	G T	6-5 6-6	320 307	30 24	7 2	Wisconsin Sioux Falls	Middleton, Wis. Apple Valley, Minn.	FA-'19 D3-'19
		•	0-0	307	44	4	JIOUA I diis	Apple valley, Pillill.	מן -נע
PRACT No.	FICE SQUAD; INJURED Name	Pos.	Ht.	Wt.	Ago	Exp.	College	Hometown	How Acq.
80	Jeff Cotton	WR	6-2	206	Age 23	R R	Idaho	Tuscon, Ariz.	FA-'20
	JJ., OOLO,	****	Ü 2	200	-5		.adiio	1000011, 7 1121	17, 20

2020 LOS ANGELES CHARGERS ALPHA ROSTER

ACTIV	E ROSTER								
No.	Name	Pos.	Ht.	Wt.	DOB	Exp.	College	Hometown	How Acq.
36	Addae, Jahleel	S	5-10	195	1/24/90	8	Central Michigan	Valrico, Fla.	FA-'20
24 13	Adderley, Nasir Allen, Keenan	S WR	6-0 6-2	206 211	5/31/97 4/27/92	2 8	Delaware California	Philadelphia, Pa. Greensboro, N.C.	D2-'19 D3-'13
82	Anderson, Stephen	TE	6-3	230	1/30/93	3	California	San Jose, Calif.	FA-'19
4 31	Badgley, Michael Ballage, Kalen	K RB	5-10 6-2	183 231	7/28/95 12/22/95	3	Miami Arizona State	Summit, N.J. Falcon, Colo.	FA-'18 FA-'20
97	Bosa, Joey	DE	6-5	280	7/11/95	3 5	Ohio State	Fort Lauderdale, Fla.	D1-'16
91 75 37	Broughton, Cortez	DΤ	6-2	293	9/2/96	2	Cincinnati	Warner Robins, Ga.	D7-'19
75 37	Bulaga, Bryan Campbell, Tevaughn	T CB	6-5 6-0	314 200	3/21/89 6/14/93	11 1	lowa Regina	Barrington, III. Toronto, Ontario, Canada	UFA (GB)-'20 FA-'19
43 51 30 28	Davis, Michael	CB	6-2	196	1/6/95	4	Brigham Young	Glendale, Calif.	FA-'17
51 30	Egbule, Emeke Ekeler, Austin	LB RB	6-2 5-10	245 200	10/13/96 5/17/95	2	Houston Western State Colorado	Houston, Texas Eaton, Colo.	D6-'19 FA-'17
28	Facyson, Brandon	CB	6-2	197	9/8/94	3	Virginia Tech	Newnan, Ga.	FA-'18
66	Feeney, Dan	Ç/G	6-4 5-10	310	5/29/94 9/17/97	4	Indiana	Orland Park, III.	D3-'17 D6-'20
66 32 15 25 26 86	Gilman, Alohi Guvton, Jalen	S WR	5-10 6-1	201 212	6/7/97	R 1	Notre Dame North Texas	Laie, Hawaii Allen, Texas	FA-'19
25	Harris Jr., Chris	CB	5-10	199	6/18/89	10	Kansas	Bixby, Okla.	UFA (Den)-'20
26 86	Hayward Jr., Casey Henry, Hunter	CB TE	5-11 6-5	192 250	9/9/89 12/7/94	9 5	Vanderbilt Arkansas	Perry, Ga. Little Rock, Ark.	UFA (GB)-'16 D2-'16
10	Herbert, Justin	QB	6-6	236	3/10/98	R	Oregon	Eugene, Ore.	D1a-'20
84 22	Hill Jr., KJ Jackson, Justin	WR RB	6-0 6-0	196 200	9/15/97 4/22/96	R 3	Ohio State Northwestern	Little Rock, Ark. Carol Stream, III.	D7-'20 D7-'18
46	Jefferson, Malik	LB	6-2	240	11/15/96	3	Texas	Mesquite. Texas	FA-'19
46 23 83	Jenkins, Ŕayshawn	S	6-1	220	1/25/94	4	Miami	St. Petersburg, Fla.	D4-'17
83 93	Johnson, Tyron Jones, Justin	WR DT	6-1 6-3	193 309	1/8/96 8/28/96	1 3	Oklahoma State North Carolina State	New Orleans, La. Austell, Ga.	FA-'19 D3-'18
93 95 27	Joseph, Linval	ĎΤ	6-4	329	10/10/88	11	East Carolina	Christiansted, U.S. Virgin Islands	FA-'20
27 76	Kelley, Joshua	RB G	5-11 6-4	212 309	11/20/97	R 4	UCLA	Lancaster, Calif. Venice, Fla.	D4-'20 D2-'17
1	Lamp, Forrest Long, Ty	P	6-4 6-2	205	2/20/94 4/6/93	2	Western Kentucky Alabama-Birmingham	Roswell, Ga.	FA-'19
45	Mazza, Cole	LS	6-1	247	2/14/95	2	Alabama	Bakersfield, Calif.	FA-'19
56 40	Murray Jr., Kenneth Nabers, Gabe	LB FB	6-2 6-3	241 235	11/16/98 11/5/97	R R	Oklahoma Florida State	Houston, Téxas Hahira, Ga.	D1b-'20 FA-'20
74	Norton, Storm	Т	6-7	317	5/16/94	1	Toledo	Toledo, Ohio	FA-'20
42 89 52	Nwosu, Uchenna Parham Jr., Donald	DE TE	6-2 6-8	251 237	12/28/96 8/16/97	3 1	Southern California Stetson	Carson, Calif. Lakeland, Fla.	D2-'18 FA-'20
52	Perryman, Denzel	ĹB	5-11	240	12/5/92	6	Miami	Coral Gables, Fla.	D2-'15
35 61 12	Pope, Troymaine	RB C/C	5-8	205	11/29/93	3 3	Jacksonville State	Anniston, Ala.	FA-'18
12	Quessenberry, Scott Reed, Joe	C/G WR	6-3 6-0	310 224	3/23/95 1/4/98	S R	UCLA Virginia	La Costa, Calif. Charlotte Court House, Va.	D5-'18 D5-'20
98 71	Rochell, Isaac	DE	6-4	280	4/22/95 2/6/89	3	Notre Dame	McDonough, Ga.	D7-'17
71 73	Square, Damion St. Louis, Tyree	NT G/T	6-2 6-5	293 315	2/6/89 8/5/97	8 1	Alabama Miami	Houston, Texas Tampa, Fla.	W (KC)-'14 FA-'19
2 5	Stick, Easton	QB	6-1	224	9/15/95	2	North Dakota State	Omaha, Neb.	D5-'19
5	Taylor, Tyrod	QВ	6-1	215	8/3/89	10	Virginia Tech	Hampton, Va.	UFA (Cle)-'19
69 99	Tevi, Sam Tillery, Jerry	T DT	6-5 6-6	315 295	11/15/94 10/8/96	4	Utah Notre Dame	Euless, Texas Shreveport, La.	D6-'17 D1-'19
99 64	Toner, Cole	C/G	6-6	310	3/13/94	2 3	Harvard	Greenwood, Ind.	FA-'17
70 59	Turner, Trai Vigil, Nick	G LB	6-3 6-2	315 235	6/14/93 8/20/93	7 5	Louisiana State Utah State	New Orleans, La. Plain City, Utah	T (Car)-'20 UFA (Cin)-'20
44	White, Kyzir	ĽΒ	6-2	216	3/24/96	3	West Virginia	Macungie, Pa.	D4-'18
81	Williams, Mike	WR	6-4	218	10/4/94	4	Clemson	Santee, S.C.	D1-'17
DDACT	TICE SQUAD								
No.	Name	Pos.	Ht.	Wt.	DOB	Exp.	College	Hometown	How Acq.
58	Bello, B.J.	LB	6-3	229	10/31/94	3	Illinois State	New Lenox, III.	FA-'20
34	Bradwell, Darius	RB CB	6-0 6-0	235 190	5/15/97	R	Tulane	Tallahassee, Fla.	FA-'20
38 50	Brannon, John Christiansen, Cole	LB	6-0 6-1	230	3/10/98 7/30/97	R R	Western Carolina Army	Charlotte, N.C. Suffolk, Va.	FA-'20 FA-'20
8	Edwards, Lachlan	Р	6-4	209	7/30/97 4/27/92	R 5	Sam Houston State	Hastings, Victoria, Australia	FA-'20 FA-'20
96 92 63	Fehoko, Breiden Gaziano, Joe	NT DE	6-3 6-4	300 280	10/15/96 9/27/96	R R	Louisiana State Northwestern	Honolulu, Hawaii Scituate, Mass.	FA-'20 FA-'20
63	Gilliam, Nate	G	6-4	310	7/6/97	Ř	Wake Forest	Knoxville, Tenn.	FA-'20
67 87	Hunter, Ryan Hurst, John	G WR	6-3 6-2	316 190	7/6/97 4/1/95 11/2/96	1 R	Bowling Green	North Bay, Ontario, Canada Milton, Ga.	FA-'20 FA-'20
90	Lemonier, Jessie	DE	6-2	240	1/31/97	R	West Georgia Liberty	Miami. Fla.	FA-'20
11	Moore Jr., Jason Smith, TJ	WR	6-3	215	6/23/95 4/19/97	2	Findlay	Oberlin, Ohio	FA-'19
77 48	Smith, IJ Sokol, Matt	DT TE	6-3 6-5	300 249	4/19/97 11/9/95	R 1	Arkansas Michigan State	Moultrie, Ga. Rochester, Mich.	FA-'20 FA-'20
39	Vaughn, Donte	CB	6-2	210	11/9/95 10/12/97 11/27/91	R	Notre Dame	Memphis, Tenn.	FA-'20
20	Watkins, Jaylen	S	5-11	194	11/27/91	6	Florida	Fort Myers, Fla.	FA-'20
RESER	VE/INJURED								
No.	Name	Pos.	Ht.	Wt.	DOB	Exp.	College	Hometown	How Acq.
88 54 33 53	Green, Virgil	TE	6-5	255	8/3/88	10	Nevada South Constinu	Tulare, Calif.	UFA (Den)-'18
54 33	Ingram III, Melvin James Jr., Derwin	DE S	6-2 6-2	247 215	4/26/89 8/3/96	9 3	South Carolina Florida State	Rockingham, N.C. Haines City, Fla.	D1-'12 D1-'18
53	Pouncey, Mike	S C	6-5	298	8/3/96 7/24/89	10	Florida	Lakeland, Fla.	FA-'18
49	Tranquill, Drue	LB	6-2	234	8/15/95	2	Notre Dame	Fort Wayne, Ind.	D4-'19
RESER	VE/COVID-19								
No.	Name	Pos.	Ht.	Wt.	DOB	Ехр.	College	Hometown	How Acq.
72 79	Groy, Ryan Pipkins III, Trey	G T	6-5 6-6	320 307	9/30/90 9/5/96	7 2	Wisconsin Sioux Falls	Middleton, Wis. Apple Valley, Minn.	FA-'19 D3-'19
					-, -, -,	-			20 13
RESER No.	VE/INJURED; DESIGI Name	NATED FO	R RETURN Ht.	Wt.	DOB	Exp.	College	Hometown	How Acq.
80	Cotton, Jeff	WR	6-2	206	4/17/97	R	Idaho	Tuscon, Ariz.	FA-'20

2020 LOS ANGELES CHARGERS POSITION ROSTER

ston Stick rod Taylor stin Herbert BACKS (6) ame stin Jackson shua Kelley stin Ekeler len Ballage spymaine Pope be Nabers SEIVERS (6) ame e Reed enan Allen len Guyton ke Williams ron Johnson Hill Jr. DS (3) ame
BACKS (6) ame stin Jackson shua Kelley stin Ekeler len Ballage symaine Pope be Nabers EEIVERS (6) ame e Reed enan Allen len Guyton ke Williams ron Johnson Hill Jr. DS (3) ame
BACKS (6) ame stin Jackson shua Kelley stin Ekeler len Ballage symaine Pope be Nabers EEIVERS (6) ame e Reed enan Allen len Guyton ke Williams ron Johnson Hill Jr. DS (3) ame
BACKS (6) ame stin Jackson shua Kelley stin Ekeler len Ballage bymaine Pope be Nabers EEIVERS (6) ame e Reed enan Allen len Guyton ke Williams ron Johnson Hill Jr. DS (3) ame
stin Jackson shua Kelley stin Ekeler len Ballage opymaine Pope be Nabers SEIVERS (6) ame e Reed enan Allen len Guyton ker Williams ron Johnson Hill Jr. DS (3) ame
stin Jackson shua Kelley stin Ekeler len Ballage opymaine Pope be Nabers SEIVERS (6) ame e Reed enan Allen len Guyton ke Williams ron Johnson Hill Jr. DS (3) ame
shua Kelley stin Ekeler len Ballage opymaine Pope be Nabers EEIVERS (6) ame e Reed enan Allen len Guyton ke Williams ron Johnson Hill Jr. DS (3) ame
estin Ekeler len Ballage bymaine Pope be Nabers EEIVERS (6) ame e Reed enan Allen en Guyton ke Williams ron Johnson Hill Jr. DS (3)
len Ballage symaine Pope be Nabers EEIVERS (6) arme e Reed enan Allen len Guyton kee Williams ron Johnson Hill Jr. DS (3) arme
pymaine Pope be Nabers EEIVERS (6) The period of the per
EEIVERS (6) THE STATE OF THE S
e Reed enan Allen en Guyton ke Williams ron Johnson Hill Jr. DS (3)
e Reed enan Allen en Guyton ke Williams ron Johnson Hill Jr. DS (3)
enan Allen len Guyton ke Williams ron Johnson Hill Jr. DS (3)
len Guyton ke Williams ron Johnson Hill Jr. DS (3)
ke Williams ron Johnson Hill Jr. DS (3) ame
ron Johnson Hill Jr. DS (3) ame
Hill Jr. DS (3) ame
DS (3) ame
ame
nter Henry
nald Parham Jr.
/E LINEMEN (9)
ame
ott Quessenberry
le Toner
n Feeney
m_Tevi
ni Turner
ree St. Louis orm Norton
yan Bulaga
rrest Lamp
/E LINEMEN (8)
ame
henna Nwosu
mion Square
rtez Broughton
stin Jones
ıval_Joseph
ey Bosa
ac Rochell rry Tillery
rry rillery
(ERS (6)
ame
zir White Ilik Jefferson
neke Egbule
nzel Perryman
nneth Murray Jr.
nneth Murray Jr. ck Vigil
ck Vigil
ck Vigil /E BACKS (9)
ZE BACKS (9) Ame yshawn Jenkins sir Adderley
ZE BACKS (9) TE BACKS (9) THE THE THE THE THE THE THE TH
/E BACKS (9) Ime yshawn Jenkins sir Adderley ris Harris Jr. sey Hayward Jr.
/E BACKS (9) ame yshawn Jenkins sir Adderley ris Harris Jr. sey Hayward Jr. andon Facyson
TE BACKS (9) TE BACKS (9) THE
re BACKS (9) me yshawn Jenkins sir Adderley ris Harris Jr. sey Hayward Jr. andon Facyson ohi Gilman hleel Addae
TE BACKS (9) TE BACKS (9) THE
re BACKS (9) TE BACKS (9) THE THE THE THE THE THE THE TH
rE BACKS (9) Ime yshawn Jenkins sir Adderley ris Harris Jr. sey Hayward Jr. andon Facyson ohi Gilman hleel Addae vaughn Campbell
re BACKS (9) ame yshawn Jenkins sir Adderley ris Harris Jr. sey Hayward Jr. andon Facyson ohi Gilman hielel Addae vaughn Campbell chael Davis
ck

Depth Chart is unofficial and compiled by Chargers Communications

OFFENSE

			• • • • • • • • • • • • • • • • • • • •			
WR LT LG C RG RT TE WR QB FB	13 69 76 66 70 75 86 81 10 40	Keenan Allen Sam Tevi Forrest Lamp Dan Feeney Trai Turner Bryan Bulaga Hunter Henry Mike Williams Justin Herbert Gabe Nabers	15 74 61 61 64 74 82 12 5	Jalen Guyton Storm Norton Scott Quessenberry Scott Quessenberry Cole Toner Storm Norton Stephen Anderson Joe Reed Tyrod Taylor	84 64 64 73 73 89 83 2	Cole Toner Cole Toner Tyree St. Louis Tyree St. Louis Donald Parham Jr. Tyron Johnson Easton Stick
RB	30	Austin Ekeler	22	Justin Jackson	31	Kalen Ballage
			<u>27</u>	Joshua Kelley	35	Troymaine Pope
			DEF	ENSE		
DE	97	Joey Bosa	98	Isaac Rochell		
DT NT	93 95	Justin Jones	99 <i>7</i> 1	Jerry Tillery	91	Cortez Broughton
DE	95 42	Linval Joseph Uchenna Nwosu	99	Damion Square Jerry Tillery		
LB	44	Kyzir White	59	Nick Vigil		
LB	52	Denzel Perryman	46	Malik Jefferson		
LB	56	Kenneth Murray Jr.	51	Emeke Egbule		
LCB	43	Michael Davis	28	Brandon Facyson	37	Tevaughn Campbell
S	23	Rayshawn Jenkins	36	Jahleel Addae		
S	24	Nasir Adderley	<u>32</u>	Alohi Gilman		
RCB	26	Casey Hayward Jr.	25	Chris Harris Jr.		
			SPECIA	ALISTS		
			J J.			
K	4	Michael Badgley	1	Ty Long		
P KO	1 1	Ty Long Tv Lona	4	Michael Badglev		

4	Michael Baugley	ı	ry Long
1	Ty Long		
1	Ty Long	4	Michael Badgley
1	Ty Long	5	Tyrod Taylor
45	Cole Mazza		
12	Joe Reed	83	Tyron Johnson
84	KJ Hill Jr.	<u>12</u>	Joe Reed
	12	1 Ty Long 1 Ty Long 1 Ty Long 1 Ty Long 45 Cole Mazza 12 Joe Reed	1 Ty Long 1 Ty Long 4 1 Ty Long 5 45 Cole Mazza 12 Joe Reed 83

24 Nasir Adderley

NOTE: Rookies are underlined

Head Coach: Anthony Lynn

Defensive Coordinator: Gus Bradley Offensive Coordinator: Shane Steichen

Assistant Special Teams: Keith Burns Senior Coaching Assistant: Chris Caminiti Offensive Line: James Campen

Assistant Offensive Line: David Diaz-Infante Assistant Defensive Line: La'Roi Glover

Quarterbacks: Pep Hamilton

Assistant Defensive Backs: Addison Lynch Alex G. Spanos Coaching Fellow: Tevin McDonald

Wide Receivers: Phil McGeoghan

Defensive Backs: Ron Milus **Quality Control/Defense:** Ryan Milus Running Backs: Mark Ridgley **Tight Ends:** Alfredo Roberts **Quality Control/Offense:** Seth Ryan **Senior Coaching Assistant:** Rip Scherer Assistant Tight Ends: Dan Shamash **Defensive Line: Giff Smith** Linebackers: Richard Smith Senior Analyst: George Stewart

Head Strength and Conditioning: John Lott **Assistant Strength:** Jonathan Brooks **Assistant Strength:** Tyler Judkins

Jahleel Addae jah-LEEL uh-DIE
Nasir Adderley nah-SEER ADD-er-lee
Michael BadgleyBADGE-lee
Kalen Ballage bull-AHGE
Cortez Broughton BROUGHT-un
Bryan Bulaga buh-LAH-guh
Tevaughn Campbell tuh-VAUGHN
Emeke Egbuleeh-MEH-keh egg-BOO-leh
Austin Ekeler ECK-ler
Alohi Gilmanuh-LOW-hee
Cole Mazza
Phil McGeoghan mc-GAY-ghin
Uchenna Nwosu oo-CHEN-uh noo-WOE-sue
Donald Parham Jr par-HAM
Scott Quessenberry QWES-sin-bear-ee
Isaac Rochell ROW-shell
Shane Steichen STY-kin
Sam Tevi TEH-vee
Kyzir Whitekie-ZEER

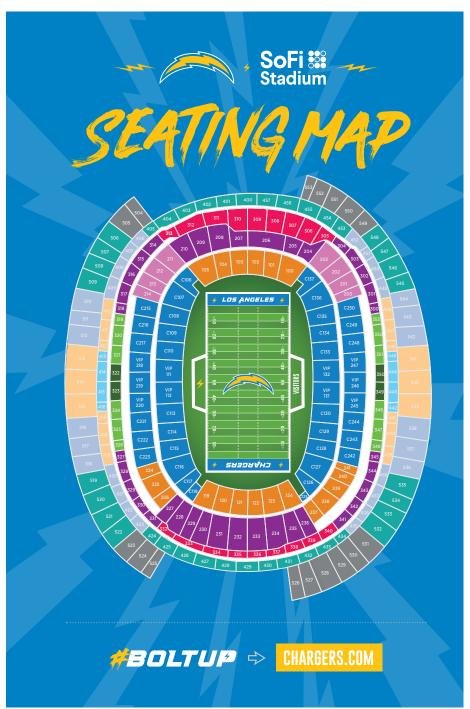
2020 TRANSACTIONS BY

- March 13 Designated TE Hunter Henry as franchise player (non-exclusive). Released LB Thomas Davis Sr., and NT Brandon Mebane.
- Signed RB Austin Ekeler to contract March 16 extension. Extended qualifying offer to CB Michael Davis, Extended exclusive rights tenders to DE Isaac Rochell and T Trent Scott
- Traded T Russell Okung to Carolina for G March 18 Trai Turner.
- March 30
- Signed WR Darius Jennings. Signed T Bryan Bulaga, CB Chris Harris Jr., March 31 DT Linval Joseph and LB Nick Vigil.
- April 9 Re-signed CB Michael Davis.
- Signed T Storm Norton and TE Donald April 14 Parham Jr.
- TE Hunter Henry signed non-exclusive April 16 franchise tag.
- April 21 Re-signed DE Isaac Rochell and T Trent Scott.
- Traded 2020 second-round (No. 37) and April 27 third-round (No. 71) selections to New England for 2020 first-round (No. 23) selection.
- April 30 Signed LB Asmar Bilal, RB Darius Bradwell, CB John Brannon, LB Cole Christiansen, WR Jeff Cotton, G Josh Dunlop, NT Breiden Fehoko, DE Joe Gaziano, G Nate Gilliam, FB Bobby Holly, DE Jessie Lemonier, CB Kevin McGill, FB Gabe Nabers, T Ryan Roberts, WR Dalton Schoen, DT TJ Smith and CB Donte Vaughn.
- Signed LB Romeo Finley and TE Jared May 4 Rice.
- May 5 Signed RB Derrick Gore.
- May 20 Signed G Ryan Groy.
- Signed NT Damion Square. June 2
- Signed S Alohi Gilman, QB Justin Herbert, WR KJ Hill, RB Joshua Kelley and WR Joe July 26 Reed.
- July 30 Signed LB Kenneth Murray Jr.
- Signed DE Joey Bosa to contract extension. Waived DT P.J. Johnson, G Koda Aug. 1 Martin, WR Andre Patton, TE Jared Rice, S Roderic Teamer and TE Andrew Vollert.
- Signed WR Keenan Allen to contract extension. Placed S Derwin James Jr., on Reserve/Injured. Released G Ryan Groy, WR Darius Jennings and C/G Cole Sept. 5 Toner. Waived LB Asmar Bilal, RB Darius Bradwell, CB John Brannon, LB Cole Christiansen, WR Jeff Cotton, G Josh Dunlop, NT Breiden Fehoko, LB Romeo Finley, DE Joe Gaziano, G Nate Gilliam, RB Derrick Gore, FB Bobby Holly, LB Malik Jefferson, WR Tyron Johnson, DE Jessie Lemonier, CB Kevin McGill, DB Quenton Meeks, FB Gabe Nabers, T Ryan Roberts, WR Dalton Schoen, T Trent Scott, DT TJ Smith and CB Donte Vaughn.
- Signed LB Asmar Bilal, RB Darius Bradwell, Sept. 6 CB John Brannon, LB Cole Christiansen, WR Jeff Cotton, NT Breiden Fehoko, G Nate Gilliam, G Ryan Groy, WR Tyron Johnson, DE Jessie Lemonier, DB Quenton Meeks, FB Gabe Nabers, DT TJ Smith, C/G Cole Toner and CB Donte Vaughn to practice squad.
- Sept. 12 Activated G Ryan Groy and FB Gabe Nabers from practice squad.
- Reverted G Ryan Groy and FB Gabe Nabers to practice squad. Sept. 14
- Signed LB Asmar Bilal to active roster. Sept. 15 Placed LB Drue Tranquill on Reserve/ Injured.
- Signed LB Malik Jefferson to practice Sept. 16 squad.
- Signed FB Gabe Nabers to active roster. Sept. 17 Placed C Mike Pouncey on Reserve/ Injured.
- Signed RB Troymaine Pope to practice Sept. 18 squad.
- Activated RB Darius Bradwell from Sept. 19 practice squad.

- Sept. 21 Reverted RB Darius Bradwell to practice sauad.
- Sept. 22 Released DE Joe Gaziano from practice sauad.
- Signed S Jahleel Addae to practice squad. Signed G Ryan Groy, LB Malik Jefferson and DE Jessie Lemonier to active roster. Sept. 24 Sept. 26 Placed LB Asmar Bilal, DE Melvin Ingram III and DT Justin Jones on Reserve/Injured. Activated S Jahleel Addae and RB Darius Bradwell from practice squad.
- Reverted S Jahleel Addae and RB Darius Sept. 28 Bradwell to practice squad.
- Signed S Jahleel Addae to active roster. Placed CB Chris Harris Jr. on Reserve/ Sept. 29 Injured. Signed DE Joe Gaziano to practice squad.
- Signed LB B.J. Bello to practice squad. Sept. 30 Oct. 1 Signed G Ryan Hunter to practice squad. Oct. 3 Activated WR Tyron Johnson and C/G
- Cole Toner from practice squad.
- Oct. 5 Reverted WR Tyron Johnson and C/G Cole Toner to practice squad.
- Signed DT Lee Autry to practice squad. Oct. 8 Oct. 9 Signed WR Tyron Johnson to active roster. Placed RB Austin Ekeler on Reserve/ Injured. Signed RB Kalen Ballage to practice squad.
- Oct. 12 Activated DE Joe Gaziano and Troymaine Pope from practice squad.
- Oct. 13 Reverted DE Joe Gaziano and Troymaine Pope to practice squad.
- Transitioned DE Melvin Ingram III and Oct. 19 DT Justin Jones to Reserve/Injured; Designated for Return.
- Activated DE Melvin Ingram III and DT Oct. 24 Justin Jones from Reserve/Injured; Designated for Return. Waived DE Jessie Lemonier and WR Jason Moore Jr. Activated RB Troymaine Pope from practice squad.
- Oct. 26 Reverted RB Troymaine Pope to practice squad.
- Signed DE Jason Lemonier and WR Jason Oct. 27 Moore Jr., to the practice squad. Released DT Lee Autry from practice squad.
- Placed TE Virgil Green on Reserve/Injured. Oct. 29 Placed G Ryan Groy on Reserve/Injured and Reserve/COVID-19.
- Oct. 30 Placed T Trey Pipkins III on Reserve/ COVID-19.
- Signed RB Troymaine Pope and C/G Oct. 31 Cole Toner to active roster. Activated T Trey Pipkins III from Reserve/COVID-19. Activated WR Jason Moore Jr. from practice squad. Signed TE Matt Sokol to practice squad.
- Nov. 2 Traded DB Desmond King II to Tennessee for 2021 sixth-round selection. Reverted WR Jason Moore Jr. to practice squad.
- Signed DE Jessie Lemonier to active Nov. 7 roster. Placed CB Brandon Facyson on Reserve/COVID-19. Activated RB Kalen Ballage and DB Quenton Meeks from practice squad. Signed S Jaylen Watkins to practice squad.
- Nov. 9 Reverted RB Kalen Ballage and DB Quenton Meeks to practice squad.
- Signed RB Kalen Ballage to active roster. Nov. 14 Placed RB Justin Jackson on Reserve/ Injured. Activated DB Quenton Meeks from practice squad.
- Nov. 16 Reverted DB Quenton Meeks to practice squad. Signed RB Derrick Gore and WR
- John Hurst to practice squad.
 Transitioned LB Asmar Bilal and CB Chris Nov. 18 Harris Jr. to Reserve/Injured; Designated for Return.
- Placed LB Kyzir White on Reserve/ Nov. 21 COVID-19. Activated LB B.J. Bello, LB Cole Christiansen and S Jaylen Watkins from practice squad.
- Reverted LB B.J. Bello, LB Cole Christiansen and S Jaylen Watkins to Nov. 23 practice squad.

- Nov. 25 Activated CB Brandon Facyson from Reserve/COVID-19 and given exempt status by Commissioner. Transitioned RB Austin Ekeler to Reserve/Injured; Designated for Return.
- Released DB Quenton Meeks from practice Nov. 26 squad.
- Activated CB Chris Harris Jr. from Reserve/ Nov. 27 Injured; Designated for Return. Activated CB Brandon Facyson from exempt status. Placed DE Melvin Ingram III on Reserve/ Injured.
- Nov. 28 Activated Austin Ekeler from Reserve/ Injured; Designated for Return. Waived DE Jessie Lemonier. Activated LB B.J. Bello, LB Cole Christiansen and NT Breiden Fehoko from practice squad.
- Reverted LB B.J. Bello, LB Cole Christiansen and NT Breiden Fehoko to Nov. 30 practice squad.
- Dec. 2 Signed P Lachlan Edwards and DE Jessie Lemonier to practice squad. Placed WR Jeff Cotton on Practice Squad; Injured.
- Signed K JJ Molson to practice squad. Dec. 4 Released RB Derrick Gore from practice sauad.
- Activated Asmar Bilal from Reserve/ Dec. 5 Injured; Designated for Return. Activated LB Cole Christiansen and NT Breiden Fehoko from practice squad.
- Dec. 7 Reverted LB Cole Christiansen and NT Breiden Fehoko to practice squad. Released P Lachlan Edwards and K JJ Molson from practice squad.
- Dec. 8 Placed T Trey Pipkins III on Reserve/ COVID-19.
- Dec. 9 Transitioned RB Justin Jackson to Reserve/ Injured; Designated for Return. Activated LB Kyzir White from Reserve/COVID-19 and given exempt status by Commissioner. Signed WR Manasseh Bailey to practice squad. Restored DT TJ Smith to practice
- squad from Practice Squad; Injured.
 Activated RB Justin Jackson from
 Reserve/Injured; Designated for Return.
 Activated LB Kyzir White from exempt Dec. 12 status. Activated LB B.J. Bello from practice squad. Waived LB Asmar Bilal. Signed P Lachlan Edwards to practice squad. Released WR Manasseh Bailey from practice squad.
- Reverted LB B.J. Bello to practice squad. Dec. 14

MEDIA INFORMATION



GAME-DAY MEDIA PARKING: Media attending Chargers home games have been assigned reserved areas to park at SoFi Stadium. Please refer to the map on the back of your assigned parking permit. Media must park in the assigned area and display parking permits at all times. As a reminder, parking is limited and is being provided as a courtesy.

MEDIA ENTRANCE: All credentialed media must enter through SE Media Gate and are subject to search procedures. Please be prepared to open all cases and bags for inspection by stadium security personnel. All items will be inspected and tagged for security purposes. Please make sure bags are identifiable and limit carry-in items to only what is necessary. Remove any security tags from prior games.

PRESS WILL CALL

Press Will Call is located at the SE Media Gate between entries 10 & 11.

PRESS BOX

The press box is located on Level 7 in the SW corner of the stadium. The press box is equipped with wireless internet. Contact the Chargers' communications staff for additional support.

CHARGERS.COM AND CHARGERS.COM/MEDIA

Chargers.com features the latest news on the Los Angeles Chargers, including player features. The site also includes player bios, rosters, the depth chart, transactions and more. It is the quickest and easiest way to find the latest information on the Los Angeles Chargers.

Chargers.com/media is available to assist media with coverage leading up to each game of the 2020 season. The media site contains a digital copy of the 2020 Los Angeles Chargers Media Guide, game releases, news releases, credential request forms and transcripts. Credential requests must be submitted by the sports director, sports editor or photo editor to be considered. The site is password protected and can be accessed with chargersmedia.

	LOS ANGELES CHARGERS COMMUNICATION OF THE PROPERTY OF THE PROP	ATIONS CONTA	CTS
NAME	TITLE	CELL PHONE	EMAIL
Josh Rupprecht	Vice President, Communications	310.694.6122	Josh.Rupprecht@chargers.nfl.com
Jennifer Rojas	Senior Manager, Corporate Communications & Alumni Affairs	858.229.1958	Jennifer.Rojas@chargers.nfl.com
Jamaal LaFrance	Senior Manager, Communications	858.353.3556	Jamaal.LaFrance@chargers.nfl.com
Brock Anderson	Coordinator, Football Communications	720.472.0465	Brock.Anderson@chargers.nfl.com
Danny Markino	Coordinator, Football Communications	330.806.3950	Danny.Markino@chargers.nfl.com
Lauren Meyer	Coordinator, Corporate Communications & Alumni Affairs	760.519.4494	Lauren.Meyer@chargers.nfl.com
Ana Spanos	Coordinator, Corporate Communications & Alumni Affairs	209.990.2700	Ana.Spanos@chargers.nfl.com



ALL-TIME SERIES HISTORY

		R	EGULAR S	SEASON				PRESEASON					
Franchise W	L	т	Pct.	PF	PA	w	L	Pct.	PF	PA	w	L	т
Arizona Cardinals ¹ 10	4	0	.714	367	277	0	0	_			14	11	0
Atlanta Falcons 3	8	0	.273	150	230	0	0	_			4	2	0
Baltimore Ravens5	7	0	.417	236	253	1	0	1.000	23	17	0	0	0
Buffalo Bills 24	11	2	.686	916	636	1	2	.333	27	57	0	1	0
Carolina Panthers1	6	0	.143	109	168	0	0	_			0	0	0
Chicago Bears 6	7	0	.462	249	220	0	0	_			4	3	0
Cincinnati Bengals21	14	0	.600	830	756	1	1	.500	34	37	0	0	0
Cleveland Browns ² 17	9	1	.648	650	512	0	0	_			1	0	1
Dallas Cowboys 5	6	0	.455	261	256	0	0	_			9	7	0
Denver Broncos 52	68	1	.433	2,603	2,577	0	1	.000	17	24	5	2	0
Detroit Lions 7	5	0	.583	254	263	0	0	_			0	1	0
Green Bay Packers 2	10	0	.167	212	353	0	0	_			2	1	1
Houston Texans5	2	0	.714	184	127	0	0	_			1	0	0
Indianapolis Colts ³ 17	10	0	.630	646	473	2	1	.667	71	76	2	2	0
Jacksonville Jaguars9	3	0	.750	375	217	0	0	_			0	0	0
Kansas City Chiefs ⁴ 55	64	1	.462	2,421	2,664	1	0	1.000	17	0	5	2	0
Las Vegas Raiders ⁵ 54	65	2	.454	2,622	2,644	0	1	.000	27	34	7	7	0
Los Angeles Rams ⁶ 5	7	0	.417	313	325	0	0	_			19	18	0
Miami Dolphins14	17	0	.452	696	685	2	2	.500	76	124	3	1	0
Minnesota Vikings 6	7	0	.462	310	318	0	0	_			3	11	1_
New England Patriots ⁷	23	2	.378	747	949	1	3	.250	112	96	5	2	0
New Orleans Saints 7	6	0	.538	350	264	0	0	_			4	5	0
New York Giants 7	5	0	.583	319	281	0	0	_			5	3	0
New York Jets ⁸	12	1	.657	1,030	733	0	2	.000	31	37	4	2	1_
Philadelphia Eagles 7	5	0	.583	235	242	0	0	_			3	1	0
Pittsburgh Steelers 8	23	0	.258	575	797	2	1	.667	72	76	1	2	0
San Francisco 49ers 8	6	0	.571	323	374	0	1	.000	26	49	22	26	0
Seattle Seahawks25	26	0	.490	1,067	1,066	0	0				5	12	0
Tampa Bay Buccaneers 8	4	0	.667	331	250	0	0	_			0	0	0
Tennessee Titans ⁹ 27	15	1	.643	1,108	944	1	3	.250	50	57	7	3	0
Washington Football Team ¹⁰ 4	7	0	.364	239	268	0	0				1	0	0
ALL-TIME TOTALS 456	462	11	.497	20,728	20,122	12	18	.400	583	684	136	125	4

Note: Prior to 1972, tie games were not included in winning percentage.

^{1–}Known as St. Louis Cardinals (1960-87) and Phoenix Cardinals (1988-93)

^{2–}Did not play from 1996-98 after relocation to Baltimore, but rejoined as an expansion franchise in 1999

³⁻Known as Baltimore Colts (1960-83)

^{4–}Known as Dallas Texans (1960-62)

^{5–}Known Los Angeles Rams (1960-94 and 2016-present) and St. Louis Rams (1995-2015)

⁶⁻Known as Boston Patriots (1960-70)

⁷⁻Known as Titans of New York (1960-62)

⁸⁻Known as Oakland Raiders (1960-81 and 1995-present) and Los Angeles Raiders (1982-94)

⁹⁻Known as Houston Oilers (1960-96) and Tennessee Oilers (1997-98)

¹⁰⁻Known as Washington Redskins (1960-2019)

CHARGERS RECORD WHEN

	-2	020 Seaso	n — .	- 20	17-Presen	-	- 20	00-Prese	nt —
	Home	Road	Overall	Home	Road	Overall	Home	Road	Overa
Overall	3-4	1-5	4-9	15-16	15-15	30-31	94-73	72-94	166-16
On Grass	0-0	0-3	0-3	12-12	9-11	21-23	91-69	51-66	142-13
On Artificial Surfaces	3-4	1-2	4-6	3-4	6-4	9-8	3-4	21-28	24-3
In Indoor Stadiums	0-0	0-1	0-1	0-0	1-2	1-2	0-0	7-11	7-
In Open-Air Stadiums	3-4	1-4	4-8	15-16	14-13	29-29	94-73	65-83	159-15
When Winning the Coin Toss	3-3	1-3	4-6	10-9	6-6	16-15	56-31	36-44	92-7
When Losing the Coin Toss	0-1	0-2	0-3	6-7	9-9	15-16	39-41	36-50	75-9
When Receiving the Opening Kick	1-2	0-3	1-5	7-11	9-10	16-21	48-38	33-49	81-8
vs. Division Opponents*	0-2	0-1	0-3	3-8	4-6	7-14	33-31	25-38	58-6
vs. AFC (since 1970 NFL-AFL merger)	2-3	1-3	3-6	10-13	11-11	21-24	69-56	55-69	124-12
vs. NFC (since 1970 NFL-AFL merger)	1-1	0-2	1-3	5-3	4-4	9-7	25-17	17-25	42-4
In August/September**	0-2	1-0	1-2	2-6	3-3	5-9	20-17	14-21	34-3
In October	1-0	0-2	1-2	4-3	4-4	8-7	23-14	16-29	39-4
In November	1-1	0-3	1-4	4-3	3-5	7-8	22-19	17-23	39-4
In December	1-1	0-0	1-1	5-4	5-3	10-7	27-22	23-20	50-4
In January	0-0	0-0	0-0	0-0	0-0	0-0	2-1	2-1	4-
During Day Games	3-4	1-4	4-8	15-13	13-11	28-24	78-58	60-81	138-13
During Night Games	0-0	0-1	0-1	0-3	2-4	2-7	16-15	12-13	28-2
Outdoor Games with a Temperature < 40° F	0-0	0-0	0-0	0-0	1-1	1-1	0-0	12-12	12-1
Outdoor Games with a Temperature > 40° F	0-0	1-1	1-1	2-4	3-1	5-5	11-11	5-5	15-1
Outdoor Games with a Temperature > 80° F	0-0	0-0	0-0	0-0	2-1	2-1	4-1	3-3	7-
On Thursday On Friday	0-0	0-0	0-0	0-0	2-1 0-0	0-0	4-1 0-0	3-3 1-0	/- 1-
•									
On Saturday	0-0	0-0 0-2	0-0 0-2	0-1 1-0	0-1 6-6	0-2 7-6	0-3	1-4 36-45	1- 37-4
On Sunday/Early Games (Before 3 p.m. ET)	0-0						1-0		
On Sunday/Late Afternoon Games (3-6 p.m. ET)	3-4	1-2	4-6	14-13	6-5	20-18	77-57	24-33	101-9
On Sunday/Night Games (After 6 p.m. ET)	0-0	0-0	0-0	0-1	1-0	1-1	8-5	3-4	11-
On Monday	0-0	0-1	0-1	0-1	0-2	0-3	4-7	4-5	8-1
When Scoring First	2-1	0-1	2-2	11-4	7-3	18-7	70-30	40-26	110-5
When Opponent Scores First	1-3	1-4	2-7	4-12	8-12	12-24	24-43	32-68	56-1
In Overtime Games	0-1	0-1	0-2	1-1	0-2	1-3	4-5	5-11	9-1
When Leading after First Quarter	2-1	0-2	2-3	10-4	4-4	14-8	66-20	31-21	97-4
When Leading at Halftime	2-2	0-3	2-5	13-5	10-5	23-10	72-22	48-26	120-4
When Leading after Third Quarter	2-1	0-3	2-4	14-3	10-4	24-7	81-17	48-25	129-4
When Trailing after First Quarter	0-3	1-3	1-6	2-12	7-10	9-22	12-43	24-49	36-9
When Trailing at Halftime	0-2	1-2	1-4	0-11	5-9	5-20	12-45	20-63	32-10
When Trailing after Third Quarter	0-3	1-2	1-5	0-13	5-9	5-22	9-55	18-63	27-11
When Tied at Halftime	0-0	0-0	0-0	1-0	0-1	1-1	9-6	4-6	13-1
When Tied after the Third Quarter	1-0	0-0	1-0	1-0	0-2	1-2	4-1	6-6	10-
When Chargers had 100-yard Rusher	0-0	0-0	0-0	1-0	4-2	5-2	32-4	32-10	64-1
When Chargers had 100-yard Receiver	2-2	0-1	2-3	9-9	5-3	14-12	39-24	25-27	64-5
When Chargers had 300-yard Passer	2-3	0-1	2-4	8-11	4-2	12-13	26-22	20-23	46-4
When Opponent had 100-yard Rusher	1-0	0-1	1-1	5-4	2-4	7-8	7-16	12-26	19-4
When Opponent had 100-yard Receiver	1-0	0-2	1-2	4-2	1-4	5-6	28-23	14-36	42-5
When Opponent had 300-yard Passer	0-1	0-2	0-3	0-2	0-5	0-7	19-12	7-30	26-4
With a Positive Turnover Margin	2-0	1-2	3-2	9-0	11-3	20-3	60-9	46-17	106-2
With a Negative Turnover Margin	0-3	0-2	0-5	1-12	1-7	2-19	14-49	15-57	29-10
With an Even Turnover Margin	0-3 1-1	0-2 0-1	1-2	1-12 5-4	3-5	8-9	18-15	11-20	29-10
With a +3 or higher Turnover Margin	0-0	0-0	0-0	2-0	1-0	3-0	14-1	12-1	29-3
With a +1 Turnover Margin	1-0	1-1	2-1	4-0	3-1 7-2	7-1	27-2	13-5	40-
With a +1 Turnover Margin	1-0	0-1	1-1	3-0	7-2	10-2	19-7	21-11	40-1
With a -1 Turnover Margin	0-1	0-2	0-3	0-3	0-5	0-8	11-18	9-26	20-4
With a -2 Turnover Margin	0-1	0-0	0-1	1-5	1-0	2-5	3-14	5-15	8-2
With a -3 or lower Turnover Margin	0-1	0-0	0-1	0-4	0-2	0-6	2-16	1-16	3-3
When Recording 0 Takeaways	0-3	0-0	0-3	3-9	2-3	5-12	9-27	9-30	18-5
When Recording 1 Takeaway	2-1	0-4	2-5	5-6	4-7	9-13	30-27	25-34	55-6
When Recording 2-plus Takeaways	1-0	1-1	2-1	7-1	9-5	16-6	55-19	38-30	93-4
When Recording O Giveaways	1-0	1-1	2-1	9-2	8-1	17-3	36-7	34-7	70-1
When Recording 1 Giveaway	2-2	0-2	2-4	5-4	5-5	10-9	33-15	18-27	51-4
When Recording 2-plus Giveaways	0-2	0-2	0-4	1-10	2-9	3-19	24-52	22-58	45-1
When Recording 0 Interceptions	1-3	0-1	1-4	5-11	3-4	8-15	23-41	17-44	40-8
When Recording 1 Interception	1-0	1-4	2-4	7-4	8-9	15-13	34-23	33-40	67-6
When Recording 2-plus Interceptions	1-0	0-0	1-0	3-0	4-2	7-2	37-8	22-10	59-1
When Throwing 0 Interceptions	2-1	1-1	3-2	10-5	9-3	19-8	51-16	43-22	94-3
When Throwing 1 Interception	1-2	0-3	1-5	5-3	4-8	9-11	30-25	20-39	50-6
When Throwing 2-plus Interceptions	0-1	0-1	0-2	0-8	2-4	2-12	13-32	9-33	22-6
When Recovering 0 Fumbles	2-3	0-3	2-6	9-12	9-11	18-23	42-46	37-59	79-10
	2-3 1-1	1-2	2-3	5-12 5-4	9-11 4-4	9-8	44-22	25-28	69-5
When Pecovering 1 Flimble	1-1								
-	0.0	0.0	\cap	1 ^	2 0				
When Recovering 1 Fumble When Recovering 2-plus Fumbles	0-0	0-0	0-0	1-0	2-0	3-0	8-5	10-7	
•	0-0 2-2 1-1	0-0 1-4 0-1	0-0 3-6 1-2	1-0 12-7 3-7	2-0 13-8 1-6	25-15 4-13	56-35 31-25	52-37 15-38	18-1 108-7 46-6

Note: Home and Road indicate status as home or road team even in neutral site and international games.

*All games against divisional opponents from AFL West and AFC West (with exception of 1982 strike-shortened year): Cincinnati Bengals (1968-69), Dallas Texans (1960-62), Denver Broncos (1960-present), Kansas City Chiefs (1963-present), Los Angeles Raiders (1982-94), Oakland Raiders (1960-81 and 1995-present), Seattle Seahawks (1977-2001) and Tampa Bay Buccaneers (1976).

**Had one August regular-season game in team history, a 41-7 road loss to the New England Patriots on Aug. 31, 1997.

Regular season games only

RUSHING

200 Yards Rushing, Individual

CHARGERS - LaDainian Tomlinson, Dec. 28, 2003, vs. Oakland (243 yards) OPPONENT - Adrian Peterson, Nov. 4, 2007, at Minnesota (296 yards)

100 Yards Rushing, Individual

CHARGERS — Austin Ekeler, Dec. 8, 2019, at Jacksonville (101 yards)
OPPONENT — James Robinson, Oct. 25, 2020, vs. Jacksonville (119 va James Robinson, Oct. 25, 2020, vs. Jacksonville (119 yards)

100 Yards Rushing, One Half, Individual
CHARGERS — Melvin Gordon, Oct. 29, 2017, at New England (113 yards in first half) CHARGERS -OPPONENT -Marlon Mack, Sept. 8, 2019, vs. Colts (153 yards in second half)

Two 100-Yard Rushers

CHARGERS — Darren Sproles (122 yards) and LaDainian Tomlinson (116 yards), Dec. 16, 2007, vs. Detroit

OPPONENT -Frank Gore (158 yards) and Colin Kaepernick (151 yards), Dec. 20, 2014, at San Francisco

Four Touchdowns Rushing, Individual

CHARGERS - LaDainian Tomlinson, Oct. 14, 2007, vs. Oakland (3, 27, 13, 41 yards)

OPPONENT -Never

Three Touchdowns Rushing, Individual

CHARGERS — Melvin Gordon, Oct. 15, 2018, at Cleveland (4, 10, 11 yards) OPPONENT – Darrel Young, Nov. 3, 2013, at Washington (1, 1, 4 yards)

Two Touchdowns Rushing, Individual

CHARGERS — OPPONENT — Melvin Gordon, Dec. 22, 2019, vs. Oakland (1, 1 yards) Mike Boone, Dec. 15, 2019, vs. Minnesota (8, 2 yards)

500 Yards Passing, Individual

CHARGERS -OPPONENT -Philip Rivers, Oct. 18, 2015, at Green Bay (503 yards)

Never

400 Yards Passing, Individual

CHARGERS – Philip Rivers, Nov. 18, 2018, vs. Denver (401 yards)
OPPONENT – Michael Vick, Sept. 15, 2013, at Philadelphia (428 yards)

300 Yards Passing, Individual

CHARGERS — OPPONENT — Justin Herbert, Nov. 29, 2020, at Buffalo (316 yards) Tom Brady, Oct. 4, 2020, at Tampa Bay (369 yards)

Six Touchdown Passes, Individual

CHARGERS — Dan Fouts, Nov. 22, 1981, at Oakland (12, 15, 29, 4, 5, 6 yards)

OPPONENT -Never

Five Touchdown Passes, Individual

CHARGERS — Drew Brees, Oct. 31, 2004, vs. Oakland (17, 13, 23, 5, 1 yards)
OPPONENT — Tom Brady, Oct. 4, 2020, at Tampa Bay (3, 6, 28, 19, 9 yards)

Four Touchdown Passes, Individual

CHARGERS - Justin Herbert, Oct. 12, 2020, at New Orleans (17, 4, 3, 64 yards)

OPPONENT - Patrick Mahomes, Sept. 9, 2018, vs. Kansas City (58, 1, 36, 1

vards)

Three Touchdown Passes, Individual

CHARGERS – Justin Herbert, Nov. 22, 2020, vs. N.Y. Jets (39, 2, 13 yards)
OPPONENT – Drew Lock, Nov. 1, 2020, at Denver (9. 40. 1 vards)

Drew Lock, Nov. 1, 2020, at Denver (9, 40, 1 yards)

Six Interceptions Thrown, Individual

CHARGERS — Ed Luther, Oct. 31, 1983, vs. Washington OPPONENT — Peyton Manning, Nov. 11, 2007, vs. Indiar

Peyton Manning, Nov. 11, 2007, vs. Indianapolis

Five Interceptions Thrown, Individual

CHARGERS - Craig Whelihan, Dec. 13, 1998, at Seattle OPPONENT -Nathan Peterman, Nov. 19, 2017, vs. Buffalo

Four Interceptions Thrown, Individual

CHARGERS — Philip Rivers, Nov. 18, 2019, vs. Kansas City
OPPONENT — Nathan Peterman, Nov. 19, 2017, vs. Buffalo Nathan Peterman, Nov. 19, 2017, vs. Buffalo

RECEIVING

10 or More Receptions, Individual

CHARGERS - Keenan Allen, Nov. 22, 2020, vs. N.Y. Jets (16 receptions) OPPONENT -Robert Woods, Sept. 23, 2018, at L.A. Rams (10 receptions)

200 Yards Receiving, Individual

CHARGERS — Malcom Floyd, Oct. 10, 2010, at Oakland (213 yards)
OPPONENT — Chad Johnson, Nov. 12, 2006, at Cincinnati (260 yards)

100 Yards Receiving, Individual

CHARGERS – Keenan Allen, Nov. 22, 2020, vs. N.Y. Jets (145 yards)
OPPONENT – Calvin Ridley, Dec. 13, 2020, vs. Atlanta (124 yards) Keenan Allen, Nov. 22, 2020, vs. N.Y. Jets (145 yards)

100 Yards Receiving, One Half, Individual

CHARGERS — Keenan Allen, Nov. 22, 2020, vs. N.Y. Jets (108 yards in 1st half)
OPPONENT — Antonio Brown, Dec. 2, 2018. at Pit. (117 vards in 1st half) Antonio Brown, Dec. 2, 2018, at Pit. (117 yards in 1st half)

Two 100-Yard Receivers

CHARGERS - Keenan Allen (108 yards) and Melvin Gordon (102 yards), Sept. 9, 2018, vs. Kansas City

Emmanuel Sanders (120 yards) and OPPONENT -

Demaryius Thomas (105 yards), Oct. 23, 2014, at Denver

Five Touchdown Receptions, Individual

CHARGERS — Kellen Winslow, Nov. 22, 1981, at Oakland (15, 29, 4, 5, 3 yards)
OPPONENT — Never

Four Touchdown Receptions, Individual
CHARGERS — Kellen Winslow, Nov. 22, 1981, at Oakland (15, 29, 4, 5, 3 yards) CHARGERS -OPPONENT -Daryl Turner, Sept. 15, 1985, vs. Seattle (34, 15, 30, 7 yards)

Three Touchdown Receptions, Individual

CHARGERS — Danny Woodhead, Dec. 20, 2015, vs. Miami (20, 9, 9 yards) OPPONENT – Emmanuel Sanders, Oct. 23, 2014, at Denver (2, 31, 3 yards)

Two Touchdown Receptions, Individual

CHARGERS — Mike Williams, Oct. 12, 2020, at New Orleans (4, 64 yards)
OPPONENT — Courtland Sutton, Dec. 1, 2019, at Denver (26, 5 yards)

COMBINATION

100 Yards Rushing and Receiving, Individual

Austin Ekeler, Dec. 8, 2019, at Jacksonville CHARGERS -(101 yards rushing, 112 yards receiving) Essex Johnson, Sept. 30, 1973, vs. Cincinnati OPPONENT -

(121 yards rushing, 116 yards receiving)

300-Yard Passer, 100-Yard Rusher and 100-Yard Receiver

CHARGERS - Philip Rivers (314 yards passing), Austin Ekeler (101 yards rushing) and Austin Ekeler (112 yards receiving), Dec. 8, 2019, at Jacksonville

OPPONENT - Tom Brady (369 yards passing), Ronald Jones II (111 yards rushing) and Mike Evans (122 yards receiving),

Oct. 4, 2020, at Tampa Bay

INTERCEPTIONS

Four Interceptions, Individual

Never

CHARGERS — OPPONENT — Kwamie Lassiter, Dec., 17, 1998, at Arizona

Three Interceptions, Individual

CHARGERS — Antonio Cromartie, Nov. 11, 2007, vs. Indianapolis
OPPONENT — Kwamie Lassiter, Dec., 17, 1998, at Arizona Kwamie Lassiter, Dec., 17, 1998, at Arizona

Two Interceptions, Individual

CHARGERS — Desmond King, Oct 15, 2018, at Cleveland OPPONENT — Erik Harris, Nov. 7, 2019, at Oakland

Interception Returned for Touchdown

CHARGERS — Tevaughn Campbell, Nov. 22, 2020, vs. N.Y. Jets

(6 yards; Joe Flacco, passer) OPPONENT - Erik Harris, Nov. 7, 2019, at Oakland

(56 yards; Philip Rivers, passer)

SACKS

Five Sacks, Individual

CHARGERS — Leslie O'Neal, Nov. 16, 1986, vs. Dallas OPPONENT — Never

Four-and-One-Half Sacks, Individual
CHARGERS — Leslie O'Neal, Nov. 16, 1986, vs. Dallas
OPPONENT — Hugh Douglas, Oct. 18, 1998, vs. Philadelphia

Four Sacks, Individual

CHARGERS — Antwan Barnes, Dec. 18, 2011, vs. Baltimore
OPPONENT — Justin Houston, Dec. 28, 2014, at Kansas Cit Justin Houston, Dec. 28, 2014, at Kansas City

Three-and-One-Half Sacks, Individual

CHARGERS — Kendall Reyes, Dec. 23, 2012, at New York Jets
OPPONENT — Justin Houston. Dec. 28, 2014, at Kansas City Justin Houston, Dec. 28, 2014, at Kansas City

Three Sacks, Individual

CHARGERS – Joey Bosa, Nov. 29, 2020, at Buffalo OPPONENT – Dee Ford, Dec. 13, 2015, at Kansas City

Two-and-One-Half Sacks, Individual

CHARGERS — Joey Bosa, Nov. 29, 2020, at Buffalo OPPONENT — Clelin Ferrell, Nov. 7, 2019, at Oakland

Two Sacks, Individual

CHARGERS - Joey Bosa, Nov. 29, 2020, at Buffalo OPPONENT — Derek Wolfe, Dec. 1, 2019, at Denver

TOUCHDOWNS

Five Touchdowns, Individual

CHARGERS - Kellen Winslow, Nov. 22, 1981, at Oakland (15-, 29-, 4-, 5-, 3-yard receptions)

OPPONENT - Never

Four Touchdowns, Individual

CHARGERS -Danny Woodhead, Dec. 20, 2015, vs. Miami (2-yard run; 20-, 9-, 9-yard receptions) Harvey Williams, Nov. 16, 1997, vs. Oakland OPPONENT -

(1-, 1-yard runs; 8-, 32-yard receptions)

Three Touchdowns, Individual

CHARGERS - Austin Ekeler, Sept. 8, 2019, vs. Colts (1-, 55-yard receptions; 7-yard run)

OPPONENT - Tyreek Hill, Sept. 9, 2018, vs. Kansas City

(91-yard punt return; 58-, 1-yard receptions)

FIELD GOALS/PATs

Six Field Goals Made, Individual

CHARGERS - Greg Davis, Oct. 5, 1997, at Oakland (30, 22, 38, 43, 33, 33 yards) OPPONENT - Phil Dawson, Nov. 5, 2006, vs. Cleveland (37, 20, 42, 30, 36, 35 yards)

Five Field Goals Made, Individual

CHARGERS — Nate Kaeding, Sept. 10, 2012, at Oakland (23, 28, 19, 41, 45 yards)
OPPONENT — Joey Slye, Sept. 27, 2020, vs. Carolina (29, 24, 30, 22, 31 yards)

Four Field Goals Made, Individual

CHARGERS — Michael Badgley, Nov. 3, 2019, vs. G.B. (29, 40, 34, 43 yards)
OPPONENT — Dan Bailey, Dec. 15, 2019, vs. Minnesota (26, 44, 38, 27 yards)

50-Yard Field Goal, Individual

CHARGERS – Michael Badgley, Nov. 1, 2020, at Denver (52 yards)
OPPONENT – Jason Sanders, Nov. 15, 2020, at Miami (50 yards)

Blocked Field-Goal Attempt

CHARGERS - Darrell Stuckey, Nov. 23, 2014, vs. St. Louis (46-yard Greg Zuerlein attempt) OPPONENT - Cody Davis, Dec. 6, 2020, vs. New England (58-yard Michael Badgley attempt)

Two-Point Conversion

CHARGERS -Keenan Allen (Herbert), Nov. 29, 2020, at Buffalp

OPPONENT -Mecole Hardman (Mahomes), Sept. 20, 2020, vs. Kansas City

Point After Touchdown Missed

CHARGERS Michael Badgley, Nov. 29, 2020, at Buffalo

(First attempt, wide left)

Sam Ficken, Nov. 22, 2020, vs. N.Y. Jets OPPONENT -

(Twice, first and third att.)

Blocked Point After Touchdown

CHARGERS - Isaac Rochell, Sept. 27, 2020, vs. Carolina (J.Slye, first attempt)

OPPONENT -Denico Autry, Dec. 31, 2017, vs. Oakland (Nick Rose, third attempt)

PUNTING

80-Yard Punt

CHARGERS -OPPONENT -Dustin Colquitt, Dec. 2, 2007, at Kansas City (81 yards)

70-Yard Punt

CHARGERS -Mike Scifres, Sept. 21, 2014, at Buffalo (72 yards) OPPONENT -Kevin Huber, Sept. 13, 2020, at Cincinnati (70 yards)

60-Yard Punt

CHARGERS -Ty Long, Oct. 4, 2020, at Tampa Bay (61 yards) OPPONENT -Jake Bailey, Dec. 6, 2020, vs. New England (65 yards)

Blocked Punt

CHARGERS — OPPONENT — Jeremiah Attaochu, Sept. 8, 2014, at Arizona (Drew Butler, punter) Henry Anderson, Nov. 22, 2020, vs. N.Y. Jets (Ty Long, punter)

10 or More Punts, Individual

CHARGERS - Drew Kaser, Nov. 12, 2017, at Jacksonville (10 punts for 485 yds) OPPONENT - Chad Stanley, Sept. 15, 2002, vs. Houston (10 punts for 406 yds)

No Punts

CHARGERS – Sept. 29, 2019, at Miami Dolphins OPPONENT – Nov. 7, 1976, vs. Baltimore Colts

Never

OTHER SPECIAL TEAMS

Kickoff Returned for Touchdown

CHARGERS — Michael Spurlock, Dec. 30, 2012, vs. Oakland (99 yards)
OPPONENT — Percy Harvin, Sept. 11, 2011, vs. Minnesota (103 yards)

Punt Returned for Touchdown

CHARGERS – Desmond King, Oct. 6, 2019, vs. Broncos (68 yards)
OPPONENT – Gunner Olszewski, Dec. 6, 2020, vs. New England (70 yards)

Blocked Punt Returned for Touchdown

CHARGERS - Jacob Hester, Oct. 25, 2009, at Kansas City (Recovered in end zone after Hester blocked Dustin Colquitt punt)

OPPONENT - Daniel Thomas, Oct. 25, 2020, vs. Jacksonville (Recovered own

blocked Ty Long punt, returned recovery 16 yards for TD)

Recovered Own Onside Kick Attempt

CHARGERS – Darrell Stuckey, Nov. 18, 2012, at Denver (Nick Novak, kicker)
OPPONENT – Jonathan Grimes, Nov. 27, 2016. at Houston (Nick Novak, kicker) Jonathan Grimes, Nov. 27, 2016, at Houston (Nick Novak, kicker)

OTHER DEFENSE

Shutout Posted

CHARGERS -Oct. 22, 2017, vs. Denver Broncos (21-0, Chargers win) OPPONENT - Dec. 6, 2020, vs. New England (45-0, New England win)

Fumble Returned for Touchdown

CHARGERS – Kyle Emanuel, Dec. 30, 2018, at Denver (18 yards)
OPPONENT – Ifeadi Odenigbo, Dec. 15, 2019, vs. Minnesota (56 Ifeadi Odenigbo, Dec. 15, 2019, vs. Minnesota (56 yards)

Safety Scored

CHARGERS - Oct. 13, 2016, vs. Denver (Penalty on Russell Okung in end zone) OPPONENT - Nov. 22, 2020, vs. N.Y. Jets (Ty Long ran OB, back of end zone)

MISCELLANEOUS

No Penalties

CHARGERS - Oct. 9, 2011, at Denver OPPONENT - Dec. 4, 2005, vs. Oakland

Game Without Touchdown

CHARGERS — Dec. 6, 2020, vs. New England OPPONENT — Oct. 22, 2017, vs. Denver

50 Points, Game

54, Nov. 19, 2017, vs. Buffalo CHARGERS -OPPONENT -57, Oct. 1, 2000, at St. Louis

40 Points, Game

CHARGERS -OPPONENT -45, Nov. 25, 2018, vs. Arizona 45, Nov. 6, 2011, vs. Green Bay

600 Yards Total Offense, Game

CHARGERS — 661, Dec. 20, 1982, vs. Cincinnati OPPONENT — 614, Oct. 1, 2000 at St. Louis

500 Yards Total Offense, Game

CHARGERS — 525, Dec. 8, 2019, at Jacksonville OPPONENT — 521, Sep. 23, 2018, at Rams

STANDINGS || CAPTAINS || TIME SPENT

				202	O NF	L SI	TANDII	VGS			
AFC Ea	st										
Team	W	L	T	Pct.	PF	PA	Home	Road	Div	AFC	NFC
Buf.	10	3	0	.769	359	321	6-1	4-2	4-0	7-2	3-1
Mia.	8	5	0	.615	330	245	4-3	4-2	2-2	5-4	3-1
N.E.	6	7	0	.462	277	279	4-2	2-5	2-1	5-4	1-3
NYJ	0	13	0	.000	183	393	0-7	0-6	0-5	0-10	0-3
AFC No	orth										
Team	W	L	T	Pct.	PF	PA	Home	Road	Div	AFC	NFC
x-Pit.	11	2	0	.846	349	237	6-1	5-1	4-0	8-1	3-1
Cle.	9	3	0	.750	306	321	5-1	4-2	2-2	6-3	3-0
Bal.	7	5	0	.583	316	231	3-3	4-2	2-2	4-5	3-0
Cin.	2	10	1	.192	244	338	2-4	0-6-1	0-4	2-7	0-3-1
AFC So	outh										
Team	W	L	T	Pct.	PF	PA	Home	Road	Div	AFC	NFC
Ten.	9	4	0	.692	390	336	4-3	5-1	4-1	7-4	2-0
Ind.	9	4	0	.692	372	300	4-2	5-2	2-2	5-4	4-0
Hou.	4	9	0	.308	295	359	2-4	2-5	2-2	3-6	1-3
Jax.	1	12	0	.077	261	383	1-6	0-6	1-4	1-9	0-3
AFC W	est										
Team	W	L	T	Pct.	PF	PA	Home	Road	Div	AFC	NFC
y-K.C.	12	1	0	.923	403	281	5-1	7-0	4-1	10-1	2-0
Ĺ.V.	7	6	0	.538	350	391	2-4	5-2	3-1	5-4	2-2
Den.	5	8	0	.385	257	347	2-4	3-4	1-3	4-5	1-3
LAC	4	9	0	.308	297	362	3-4	1-5	0-3	3-6	1-3
NFC Ea	st										
Team	W	L	Т	Pct.	PF	PA	Home	Road	Div	NFC	AFC
Was.	6	- 7	0	.462	287	275	3-3	3-4	3-2	4-5	2-2
NYG	5	8	Ö	.385	238	291	2-4	3-4	3-2	4-7	1-1
Phi.	4	8	1	.346	277	328	3-3-1	1-5	2-2		0-3-1
Dal.	4	9	0	.308		400	2-4	2-5	1-3	3-6	1-2
NFC No	orth										
Team	W	L	т	Pct.	PF	PA	Home	Road	Div	NFC	AFC
y-G.B.	10	3	0	.769	410	323	5-1	5-2	4-1	8-2	2-1
	_	_	_								

Det. 5 8 0 .385 310 389 **NFC South**

Min.

Chi.

Team	W	L	Т	Pct.	PF	PA	Home	Road	Div	NFC	AFC
x-N.O.	10	3	0	.769	369	265	5-1	5-2	5-0	8-2	2-1
T.B.	8	5	0	.615	370	294	4-3	4-2	2-2	5-4	3-1
Atl.	4	9	0	.308	328	322	2-5	2-4	1-3	2-8	2-1
Car.	4	9	0	.308	307	332	2-5	2-4	1-4	3-6	1-3

3-4

3-4

1-5

3-3 3-1

3-3 1-3

4-3 1-4

4-5

5-5

2-2

1-2

1-2

NFC West

Team	W	L	T	Pct.	PF	PA	Home	Road	Div	NFC	AFC
LAR	9	4	0	.692	325	246	5-1	4-3	2-2	8-2	1-2
Sea.	9	4	0	.692	393	324	6-1	3-3	2-2	6-3	3-1
Ari.	7	6	0	.538	358	303	3-3	4-3	2-2	5-4	2-2
S.F.	5	8	0	.385	300	311	1-6	4-2	2-2	3-6	2-2

^{*}Clinched Division, First-Round Bye and Home-Field Advantage

6 7 0 .462 333 355

6 7 0 .462 282 291

TEAM CAPTAINS

CB Casey Hayward Jr., TE Hunter Henry, DE Melvin Ingram III, C Mike Pouncey and QB Tyrod Taylor were named season-long captains prior to Week 1. After Pouncey was placed on injured reserve on Sept. 17, P Ty Long was selected as a replacement. An additional player is named as an honorary captain by the coaching staff for select games. Below is a list of honorary captains for each game in 2020:

Date		Opponent	Honorary Captain(s)
Sept. 13	at	Cincinnati	WR Keenan Allen
Sept. 20		Kansas City	S Rayshawn Jenkins
Sept. 27		Carolina	TE Hunter Henry
Oct. 4	at	Tampa Bay	NT Linval Joseph
Oct. 12	at	New Orleans	S Rayshawn Jenkins
Oct. 25		Jacksonville	DT Linval Joseph
Nov. 1	at	Denver	None
Nov. 8		Las Vegas	None
Nov. 15	at	Miami	LB Nick Vigil
Nov. 22		N.Y. Jets	None
Nov. 29	at	Buffalo	None
Dec. 6		New England	None
Dec. 13		Atlanta	None
Dec. 17	at	Las Vegas	
Dec. 27		Denver	
Jan. 3	at	Kansas City	

			Time with	Chargers
Date		Opponent Res.	Leading	Trailing
Sept. 13	at	CincinnatiW, 16-13	8:56	35:01
Sept. 20		Kansas City L, 23-20 (OT	56:23	0:00
Sept. 27		Carolina L, 21-16	6:03	48:17
Oct. 4	at	Tampa Bay L, 38-31	36:58	13:43
Oct. 12	at	New Orleans L, 30-27 (OT) 42:53	0:51
Oct. 25		Jacksonville W, 39-29	44:30	8:54
Nov. 1	at	Denver L, 31-30	31:48	23:14
Nov. 8		Las Vegas L, 31-26	1:47	39:51
Nov. 15	at	Miami L, 29-21	0:00	57:54
Nov. 22		N.Y. Jets W, 34-28	48:20	5:45
Nov. 29	at	Buffalo L, 27-17	0:00	57:26
Dec. 6		New EnglandL, 45-0	0:00	52:50
Dec. 13		Atlanta W, 20-17	3:36	20:15
Dec. 17	at	Las Vegas		
Dec. 27		Denver		
Jan. 3	at	Kansas City		
Season T	otal		. 4:41:14	6:04:01
Season A	vera	ge	<i>21:3</i> 8	28:00

z—Clinched Division and First-Round Bye

y-Clinched Division

x—Clinched Playoff Berth

WEEKLY RANKINGS

2020 WEEKLY NFL RANKINGS

			Offense	•		Defense	
Week	Орр.	Total	Rush	Pass	Total	Rush	Pass
1	at Cin	18	5	23	8	16	5
2	KC	7	6	12	14	18	12
3	Car	6	6	8	8	11	9
4	at TB	6	12	7	19	T-14	25
5	at NO	12	11	11	19	11	28
6	BYE	9	12	8	22	9	29
7	Jax	4	13	5	19	14	23
8	at Den	2	8	6	18	12	T-21
9	LV	2	8	5	14	15	16
10	at Mia	4	9	7	12	16	16
11	NYJ	3	T-10	3	11	15	12
12	at Buf	3	T-11	2	12	18	10
13	NE	7	15	4	9	23	5
14	Atl	8	16	4	9	21	7
15	at LV						
16	Den						
17	at KC						
_	ers in 2019	10	<i>2</i> 8	6	6	18	5
_	ers in 2018	11	15	10	9	9	9
_	ers in 2017	4	24	1	15	31	3
_	ers in 2016	14	<i>2</i> 6	8	16	10	20
_	ers in 2015	9	31	4	20	<i>27</i>	T-14
_	ers in 2014	18	<i>30</i>	10	9	<i>2</i> 6	4
_	ers in 2013	5	13	4	23	12	29
_	ers in 2012	<i>31</i>	<i>27</i>	24	9	6	18
_	ers in 2011	6	16	6	16	20	13
_	ers in 2010	1	15	2	1	4	1
_	ers in 2009	10	31	5	16	20	11
_	ers in 2008	11	20	7	25	11	31
_	ers in 2007	20	7	26	14	16	14
_	ers in 2006	4	2	16	10	7	13
_	ers in 2005	10	9	12	13	1	28
_	ers in 2004	10	6	16	18	3	31
_	ers in 2003	14	6	19	27	T-25	21
Charge	ers in 2002	16	8	22	<i>30</i>	11	<i>32</i>

2020 REGULAR-SEASON RANKINGS

LOS ANGELES CHARGERS (Team)	
Category	AFC
Turnover Margin (-1)	T-10
Points Scored (22.8)	10
Points Allowed (27.8)	13
Total Offense (383.0)	3
Rushing (112.6)	8
Passing (270.4)	3
Total Defense (337.1)9	3
vs. Rush (120.0)	8
vs. Pass (217.7)7	2
Third-Down Offense (44.56%)	4
Third-Down Defense (43.03%)	_ 11
Red-Zone Offense (57.14%)	T-8
Red-Zone Defense (59.09%)	5
LOS ANGELES CHARGERS (Individual)	
Category	AFC
Dassing	
Passing Pating: Justin Herbert (94.7) 19	
Rating: Justin Herbert (94.7)	10
Rating: Justin Herbert (94.7)	10
Rating: Justin Herbert (94.7)	10
Rating: Justin Herbert (94.7)	10 5 T-5
Rating: Justin Herbert (94.7)	10
Rating: Justin Herbert (94.7)	10 5 T-5
Rating: Justin Herbert (94.7)	10 5 T-5 18 21
Rating: Justin Herbert (94.7)	10 5 T-5 18 21
Rating: Justin Herbert (94.7)	10 5 T-5 18 21 T-17
Rating: Justin Herbert (94.7)	10 5 T-5 18 21 T-17
Rating: Justin Herbert (94.7). 19 Yards: Justin Herbert (3,467). 11 Touchdowns: Justin Herbert (25) T-9 Rushing Attempts: Joshua Kelley (109) T-35 Yards: Austin Ekeler (407) 42 Touchdowns: Justin Herbert (3) T-43 Receiving Receptions: Keenan Allen (99) 2 Yards: Keenan Allen (975) 12	10 5 T-5 18 21 T-17
Rating: Justin Herbert (94.7). 19 Yards: Justin Herbert (3,467). .11 Touchdowns: Justin Herbert (25) T-9 Rushing	10 5 T-5 18 21 T-17
Rating: Justin Herbert (94.7). 19 Yards: Justin Herbert (3,467). 11 Touchdowns: Justin Herbert (25) T-9 Rushing T-35 Attempts: Joshua Kelley (109) T-35 Yards: Austin Ekeler (407) 42 Touchdowns: Justin Herbert (3) T-43 Receiving Receptions: Keenan Allen (99) 2 Yards: Keenan Allen (975) 12 Touchdowns: Keenan Allen (8) T-9 Defense	10 5 T-5 18 21 T-17 2 4 T-4
Rating: Justin Herbert (94.7). 19 Yards: Justin Herbert (3,467). 11 Touchdowns: Justin Herbert (25) T-9 Rushing T-35 Attempts: Joshua Kelley (109) T-35 Yards: Austin Ekeler (407) 42 Touchdowns: Justin Herbert (3) T-43 Receiving Receptions: Keenan Allen (99) 2 Yards: Keenan Allen (975) 12 Touchdowns: Keenan Allen (8) T-9 Defense Total Tackles: Kenneth Murray Jr. (88) T-32	10 5 T-5 18 21 T-17 2 4 T-4
Rating: Justin Herbert (94.7). 19 Yards: Justin Herbert (3,467). 11 Touchdowns: Justin Herbert (25) T-9 Rushing T-35 Attempts: Joshua Kelley (109) T-35 Yards: Austin Ekeler (407) 42 Touchdowns: Justin Herbert (3) T-43 Receiving Receptions: Keenan Allen (99) 2 Yards: Keenan Allen (975) 12 Touchdowns: Keenan Allen (8) T-9 Defense Total Tackles: Kenneth Murray Jr. (88) T-32 Solo Tackles: Jenkins / Murray Jr. (54) T-43	10 5 T-5 18 21 T-17 2 4 T-4 T-14 T-24
Rating: Justin Herbert (94.7). 19 Yards: Justin Herbert (3,467). 11 Touchdowns: Justin Herbert (25) T-9 Rushing T-35 Attempts: Joshua Kelley (109) T-35 Yards: Austin Ekeler (407) 42 Touchdowns: Justin Herbert (3) T-43 Receiving Receptions: Keenan Allen (99) 2 Yards: Keenan Allen (975) 12 Touchdowns: Keenan Allen (8) T-9 Defense Total Tackles: Kenneth Murray Jr. (88) T-32 Solo Tackles: Jenkins / Murray Jr. (54) T-43 INTs: Michael Davis (3) T-12	10 5 T-5 18 21 T-17 2 4 T-4 T-14 T-24 T-7

GAME-BY-GAME STARTERS

	CCCN	ICIL	CTA	DT	ERS
U	rren	431 V	SIA	ĸı	EKS

			WR	WR	TE	LT	LG	С	RG	RT	QB	RB	FB	3WR	2TE
Sept. 13	at	Cin	K.Allen	M.Williams	H.Henry	S.Tevi	F.Lamp	D.Feeney	T.St. Louis	B.Bulaga	T.Taylor	A.Ekeler	_	J.Guyton	_
Sept. 20		KC	K.Allen	_	H.Henry	S.Tevi	F.Lamp	D.Feeney	T.Turner	B.Bulaga	J.Herbert	A.Ekeler	G.Nabers	_	V.Green
Sept. 27		Car	K.Allen	M.Williams	H.Henry	S.Tevi	F.Lamp	D.Feeney	T.St. Louis	B.Bulaga	J.Herbert	A.Ekeler	_	J.Guyton	_
Oct. 4	at	TB	K.Allen	J.Guyton	H.Henry	S.Tevi	F.Lamp	D.Feeney	R.Groy	T.Pipkins III	J.Herbert	A.Ekeler	_	-	V.Green
Oct. 12	at	NO	K.Allen	_	H.Henry	S.Tevi	F.Lamp	D.Feeney	R.Groy	T.Pipkins III	J.Herbert	J.Jackson	G.Nabers	J.Guyton	_
Oct. 25		Jax	M.Willia	ms —	H.Henry	S.Tevi	F.Lamp	D.Feeney	R.Groy	T.Pipkins III	J.Herbert	J.Jackson	G.Nabers	-	V.Green
Nov. 1	at	Den	K.Allen	M.Williams	H.Henry	S.Tevi	F.Lamp	D.Feeney	C.Toner	B.Bulaga	J.Herbert	J.Jackson	_	-	D.Parham
Nov. 8		LV	K.Allen	M.Williams	H.Henry	S.Tevi	F.Lamp	D.Feeney	C.Toner	B.Bulaga	J.Herbert	J.Jackson	_	J.Guyton	_
Nov. 15	at	Mia	K.Allen	M.Williams	H.Henry	S.Tevi	F.Lamp	D.Feeney	T.Turner	B.Bulaga	J.Herbert	K.Ballage	_	-	D.Parham
Nov. 22		NYJ	M.Willia	ms —	H.Henry	S.Tevi	F.Lamp	D.Feeney	T.Turner	B.Bulaga	J.Herbert	K.Ballage	S.Anderson (3	STE) —	D.Parham
Nov. 29	at	Buf	K.Allen	M.Williams	H.Henry	S.Tevi	F.Lamp	D.Feeney	T.Turner	T.Pipkins III	J.Herbert	A.Ekeler	_	J.Guyton	_
Dec. 6		NE	K.Allen	M.Williams	H.Henry	S.Norto	n F.Lamp	D.Feeney	T.Turner	B.Bulaga	J.Herbert	A.Ekeler	G.Nabers	-	_
Dec. 13		Atl	K.Allen	M.Williams	H.Henry	S.Tevi	F.Lamp	D.Feeney	T.Turner	B.Bulaga	J.Herbert	A.Ekeler	G.Nabers	-	_
Dec. 17	at	LV													
Dec. 27		Den													
Jan. 3	at	KC													

DEFENSIVE STARTERS

Jan. 3 at KC

			DE	NT	DT	DE	LB	LB	LB	LCB	RCB	S	S	3CB	<u>3S</u>
Sept. 13	at	Cin	J.Bosa	L.Joseph	J.Jones	M.Ingram	D.Tranquill	K.Murray Jr.	_	M.Davis	C.Hayward	R.Jenkins	D.King II	C.Harris Jr.	_
Sept. 20		KC	J.Bosa	L.Joseph	J.Jones	M.Ingram	K.White	K.Murray Jr.	_	C.Hayward	M.Davis	R.Jenkins	N.Adderley	C.Harris Jr.	_
Sept. 27		Car	J.Bosa	L.Joseph	J.Tillery	U.Nwosu	K.White	K.Murray Jr.	_	M.Davis	C.Hayward	R.Jenkins	N.Adderley	C.Harris Jr.	_
Oct. 4	at	TB	J.Bosa	L.Joseph	J.Tillery	U.Nwosu	K.White	K.Murray Jr.	_	M.Davis	C.Hayward	R.Jenkins	N.Adderley	D.King II	_
Oct. 12	at	NO	I.Rochel	l L.Joseph	J.Tillery	U.Nwosu	K.White	K.Murray Jr.	_	M.Davis	C.Hayward	R.Jenkins	N.Adderley	D.King II	_
Oct. 25		Jax	J.Bosa	L.Joseph	J.Jones	M.Ingram	D.Perryman	K.Murray Jr.	K.White	M.Davis	C.Hayward	R.Jenkins	N.Adderley	_	-
Nov. 1	at	Den	J.Bosa	L.Joseph	J.Tillery	M.Ingram	D.Perryman	K.Murray Jr.	K.White	M.Davis	C.Hayward	R.Jenkins	N.Adderley	_	-
Nov. 8		LV	J.Tillery	L.Joseph	J.Jones	M.Ingram	K.White	K.Murray Jr.	_	M.Davis	C.Hayward	R.Jenkins	N.Adderley	T.Campbell	-
Nov. 15	at	Mia	J.Tillery	L.Joseph	J.Jones	M.Ingram	D.Square (NT)	K.Murray Jr.	K.White	U.Nwosu (DE)	J.Tillery (DT)	R.Jenkins	N.Adderley	I.Rochell (DE)) —
Nov. 22		NYJ	J.Bosa	L.Joseph	J.Jones	M.Ingram	D.Perryman	K.Murray Jr.	_	M.Davis	C.Hayward	R.Jenkins	N.Adderley	T.Campbell	_
Nov. 29	at	Buf	J.Bosa	L.Joseph	J.Jones	J.Tillery	D.Perryman	K.Murray Jr.	_	M.Davis	T.Campbell	R.Jenkins	N.Adderley	C.Harris Jr.	_
Dec. 6		NE	J.Bosa	L.Joseph	J.Jones	J.Tillery	N.Vigil	K.Murray Jr.	_	M.Davis	C.Hayward	R.Jenkins	N.Adderley	C.Harris Jr.	_
Dec. 13		Atl	J.Bosa	L.Joseph	J.Jones	I.Rochell	K.White	K.Murray Jr.	_	M.Davis	C.Hayward	R.Jenkins	N.Adderley	C.Harris Jr.	_
Dec. 17	at	LV													
Dec. 27		Den													

WEEKLY INACTIVES

Sept. 20 Sept. 27 Sept. 27 Sept. 27 Carolina: Carolina: Tyrod Taylor, Jason Moore, Justin Jackson, Nick Vigil, Trai Turner, Storm Norton, Donald Parham Jr. Cot. 4 Tampa Bay: Cot. 12 Tyrod Taylor, Joe Reed, Jahleel Addae, Trai Turner, Storm Norton, Bryan Bulaga, Mike Williams. Cot. 25 Nov. 1 Nov. 8 Nov. 15 Nov. 22 Nov. 29 Nov. 20 Nov. 21 Nov. 21 Nov. 21 Nov. 22 Nov. 29 Nov	Sept. 13	at	Cincinnati:	Jason Moore, Tevaughn Campbell, Mike Pouncey, Trai Turner, Storm Norton, Donald Parham Jr., Cortez Broughton.
Oct. 4 at Oct. 12 at Oct. 25 New Orleans: Jacksonville: Tyrod Taylor, Joe Reed, Jahleel Addae, Trai Turner, Storm Norton, Bryan Bulaga, Mike Williams. Oct. 25 Nov. 1 at Denver: Las Vegas: Nov. 15 Nov. 22 Nov. 29 at Dec. 13 Dec. 17 at Oct. 25 New England: Atlanta: Las Vegas: Las Vegas: Las Vegas: Las Vegas: Atlanta: Las Vegas: Las Vegas: Las Vegas: Atlanta: Las Vegas: Las Vegas: Las Vegas: Atlanta: Las Vegas: Las V	Sept. 20		Kansas City:	Jason Moore, Justin Jackson, Tevaughn Campbell, Storm Norton, Donald Parham Jr., Cortez Broughton.
Oct. 12 at Oct. 25	Sept. 27		Carolina:	Tyrod Taylor, Jason Moore, Justin Jackson, Nick Vigil, Trai Turner, Storm Norton, Donald Parham Jr.
Oct. 25 Nov. 1 Nov. 1 Nov. 8 Nov. 15 Nov. 22 Nov. 29 Nov. 29 Nov. 29 Nov. 29 At Dence: Nov. 29 At Buffalo: Dec. 6 Dec. 13 Dec. 17 At Las Vegas: Atlanta: Las Vegas: Atlanta: Las Vegas: Atlanta: Las Vegas: Nov. 29 Atlanta: Las Vegas: Dec. 17 Atlanta: Las Vegas: Dec. 17 Atlanta: Dec. 17 Atlanta: Dec. 17 Atlanta: Dec. 18 Dec. 18 Dec. 18 Dec. 18 Dec. 18 Dec. 18 Dec. 19 Dec. 25 Jacksonville: Tyrod Taylor, Alohi Gilman, Trai Turner, Storm Norton, Bryan Bulaga, KJ Hill Jr., Cortez Broughton. Tyrod Taylor, Alohi Gilman, Trai Turner, Storm Norton, Tyron Johnson, Cortez Broughton. Tyrod Taylor, Alohi Gilman, Trai Turner, Storm Norton, Tyron Johnson, Cortez Broughton. Tyrod Taylor, Alohi Gilman, Trai Turner, Storm Norton, Tyron Johnson, Cortez Broughton. Las Vegas: Tyrod Taylor, Alohi Gilman, Trai Turner, Storm Norton, Tyron Johnson, Cortez Broughton. Desaton Stick, Tryee St. Louis, Storm Norton, Jessie Lemonier, Joey Bosa. Easton Stick, Tyree St. Louis, Storm Norton, Jessie Lemonier, Cortez Broughton. Easton Stick, Casey Hayward Jr., Kalen Ballage, Uchenna Nwosu, Tyree St. Louis, Storm Norton, Cortez Broughton. Easton Stick, Joe Reed, Troymaine Pope, Denzel Perryman, Tyree St. Louis. Las Vegas:	Oct. 4	at	Tampa Bay:	Tyrod Taylor, Joe Reed, Jahleel Addae, Trai Turner, Storm Norton, Bryan Bulaga, Mike Williams.
Nov. 1 at Denver: Tyrod Taylor, Desmond King II, Trai Turner, Storm Norton, Tyron Johnson, Cortez Broughton. Nov. 8 Nov. 15 at Nov. 22 Nov. 29 at Dec. 6 Dec. 6 Dec. 13 Dec. 17 Atlanta: Denver: Tyrod Taylor, Desmond King II, Trai Turner, Storm Norton, Jesse Lemonier, Joey Bosa. Easton Stick, Tryee St. Louis, Storm Norton, Jessie Lemonier, Cortez Broughton. Easton Stick, Emeke Egbule, Tyree St. Louis, Storm Norton, Jessie Lemonier, Cortez Broughton. Easton Stick, Casey Hayward Jr., Kalen Ballage, Uchenna Nwosu, Tyree St. Louis, Storm Norton, Cortez Broughton. Easton Stick, Joe Reed, Troymaine Pope, Denzel Perryman, Sam Tevi, Tyree St. Louis. Las Vegas: Tyrod Taylor, Desmond King II, Trai Turner, Storm Norton, Jesse Lemonier, Joey Bosa. Easton Stick, Tyree St. Louis, Storm Norton, Jessie Lemonier, Cortez Broughton. Easton Stick, Casey Hayward Jr., Kalen Ballage, Uchenna Nwosu, Tyree St. Louis, Cortez Broughton. Easton Stick, Joe Reed, Troymaine Pope, Denzel Perryman, Tyree St. Louis. Las Vegas:	Oct. 12	at	New Orleans:	Tyrod Taylor, Jason Moore, Joe Reed, Jahleel Addae, Trai Turner, Bryan Bulaga, Joe Gaziano.
Nov. 8 Nov. 15 Nov. 22 Nov. 29 Nov. 29 Nov. 29 Nov. 29 Nov. 29 At Buffalo: Dec. 6 Dec. 13 Dec. 17 Nov. 8 Las Vegas: Easton Stick, Troymaine Pope, Trai Turner, Storm Norton, Jesse Lemonier, Joey Bosa. Easton Stick, Troymaine Pope, Trai Turner, Storm Norton, Jesse Lemonier, Joey Bosa. N.Y. Jets: Easton Stick, Troymaine Pope, St. Louis, Storm Norton, Jesse Lemonier, Joey Bosa. Easton Stick, Troymaine Pope, St. Louis, Storm Norton, Jesse Lemonier, Joey Bosa. N.Y. Jets: Easton Stick, Troymaine Pope, St. Louis, Storm Norton, Jesse Lemonier, Joey Bosa. N.Y. Jets: Easton Stick, Troymaine Pope, Denzel Lemonier, Joey Bosa. N.Y. Jets: Easton Stick, Troymaine Pope, Denzel Perryman, Tyree St. Louis, Storm Norton, Jesse Lemonier, Joey Bosa. N.Y. Jets: Easton Stick, Troymaine Pope, Denzel Perryman, Tyree St. Louis, Storm Norton, Jesse Lemonier, Joey Bosa. N.Y. Jets: Easton Stick, Troymaine Pope, Denzel Perryman, Tyree St. Louis, Storm Norton, Jesse Lemonier, Joey Bosa. N.Y. Jets: Easton Stick, Troymaine Pope, Denzel Perryman, Tyree St. Louis, Storm Norton, Jesse Lemonier, Joey Bosa. N.Y. Jets: Easton Stick, Jeeke Egbule, Tyree St. Louis, Storm Norton, Jesse Lemonier, Joey Bosa. N.Y. Jets: Easton Stick, Troymaine Pope, Denzel Perryman, Tyree St. Louis, Storm Norton, Jesse Lemonier, Joey Bosa. N.Y. Jets: Easton Stick, Jeeke Egbule, Tyree St. Louis, Storm Norton, Jesse Lemonier, Joey Bosa. N.Y. Jets: Easton Stick, Jeeke Egbule, Tyree St. Louis, Storm Norton, Jesse Lemonier, Joey Bosa. N.Y. Jets: Easton Stick, Jeeke Egbule, Tyree St. Louis, Storm Norton, Jesse Lemonier, Joey Bosa. N.Y. Jets: Easton Stick, Jeeke Egbule, Tyree St. Louis, Storm Norton, Jesse Lemonier, Joey Bosa. N.Y. Jets: Easton Stick, Jeeke Egbule, Tyree St. Louis, Storm Norton, Jesse Lemonier, Joey Bosa. N.Y. Jets: Easton Stick, Jeeke Egbule, Tyree St. Louis, Storm Norton, Jesse Lemonier, Joey Bosa. N.Y. Jets: Easton Stick, Jeeke Egbule, Tyree St. Louis, Storm Norton, Jesse Lemonier, Joey Bosa. N.Y. Jets: Easton Stick, Jeeke Egbule, Tyree St. L	Oct. 25		Jacksonville:	Tyrod Taylor, Alohi Gilman, Trai Turner, Storm Norton, Bryan Bulaga, KJ Hill Jr., Cortez Broughton.
Nov. 15 at Miami: Easton Stick, Tyree St. Louis, Storm Norton, Jessie Lemonier, Joey Bosa. Nov. 22 Nov. 29 at Buffalo: Buffalo: New England: Atlanta: Dec. 13 Dec. 17 at Miami: Easton Stick, Tyree St. Louis, Storm Norton, Jessie Lemonier, Joey Bosa. N.Y. Jets: Easton Stick, Emeke Egbule, Tyree St. Louis, Storm Norton, Jessie Lemonier, Cortez Broughton. Easton Stick, Casey Hayward Jr., Kalen Ballage, Uchenna Nwosu, Tyree St. Louis, Storm Norton, Cortez Broughton. Easton Stick, Joe Reed, Troymaine Pope, Denzel Perryman, Tyree St. Louis. Las Vegas:	Nov. 1	at	Denver:	Tyrod Taylor, Desmond King II, Trai Turner, Storm Norton, Tyron Johnson, Cortez Broughton.
Nov. 22 Nov. 29 at Dec. 6 Dec. 13 Dec. 17 NY. Jets: Easton Stick, Emeke Egbule, Tyree St. Louis, Storm Norton, Jessie Lemonier, Cortez Broughton. Buffalo: Easton Stick, Casey Hayward Jr., Kalen Ballage, Uchenna Nwosu, Tyree St. Louis, Storm Norton, Cortez Broughton. Cortez Broughton. Dec. 17 Atlanta: Easton Stick, Joe Reed, Joshua Kelley, Troymaine Pope, Denzel Perryman, Tyree St. Louis. Las Vegas:	Nov. 8		Las Vegas:	Easton Stick, Troymaine Pope, Trai Turner, Storm Norton, Jesse Lemonier, Joey Bosa.
Nov. 29 at Buffalo: Easton Stick, Casey Hayward Jr., Kalen Ballage, Uchenna Nwosu, Tyree St. Louis, Storm Norton, Cortez Broughton. Dec. 13	Nov. 15	at	Miami:	Easton Stick, Tyree St. Louis, Storm Norton, Jessie Lemonier, Joey Bosa.
Dec. 6 New England: Easton Stick, Joe Reed, Troymaine Pope, Denzel Perryman, Sam Tevi, Tyree St. Louis, Cortez Broughton. Dec. 13 Atlanta: Easton Stick, Joe Reed, Joshua Kelley, Troymaine Pope, Denzel Perryman, Tyree St. Louis. Dec. 17 at Las Vegas:	Nov. 22		N.Y. Jets:	Easton Stick, Emeke Egbule, Tyree St. Louis, Storm Norton, Jessie Lemonier, Cortez Broughton.
Dec. 13 Atlanta: Easton Stick, Joe Reed, Joshua Kelley, Troymaine Pope, Denzel Perryman, Tyree St. Louis. Dec. 17 at Las Vegas:	Nov. 29	at	Buffalo:	Easton Stick, Casey Hayward Jr., Kalen Ballage, Uchenna Nwosu, Tyree St. Louis, Storm Norton, Cortez Broughton.
Dec. 17 at Las Vegas:	Dec. 6		New England:	Easton Stick, Joe Reed, Troymaine Pope, Denzel Perryman, Sam Tevi, Tyree St. Louis, Cortez Broughton.
	Dec. 13		Atlanta:	Easton Stick, Joe Reed, Joshua Kelley, Troymaine Pope, Denzel Perryman, Tyree St. Louis.
Dec 27 Denver	Dec. 17	at	Las Vegas:	
DOG 27 DOG YOU	Dec. 27		Denver:	
Jan. 3 at Kansas City:	Jan. 3	at	Kansas City:	

SEASON TOTALS

No.	Name	No.	Name	No.	Name	No.
10	Donald Parham Jr.	3	Alohi Gilman	1	Mike Williams	1
7	Troymaine Pope	3	Casey Hayward Jr.	1		
7	Jahleel Addae	2	KJ Hill Jr.	1		
6	Joey Bosa	2	Tyron Johnson	1		
6	Tevaughn Campbell	2	Joshua Kelley	1		
6	Justin Jackson	2	Desmond King II	1		
4	Denzel Perryman	2	Uchenna Nwosu	1		
4	Kalen Ballage	1	Mike Pouncev	1		
3	Emeke Eabule	1	Sam Tevi	1		
3	Joe Gaziano	1	Nick Vigil	1		
	10 7 7 6 6 6 4	10 Donald Parham Jr. 7 Troymaine Pope 7 Jahleel Addae 6 Joey Bosa 6 Tevaughn Campbell 6 Justin Jackson 4 Denzel Perryman 4 Kalen Ballage 3 Emeke Egbule	10 Donald Parham Jr. 3 7 Troymaine Pope 3 7 Jahleel Addae 2 6 Joey Bosa 2 6 Tevaughn Campbell 2 6 Justin Jackson 2 4 Denzel Perryman 2 4 Kalen Ballage 1 3 Emeke Egbule 1	10 Donald Parham Jr. 3 Alohi Gilman 7 Troymaine Pope 3 Casey Hayward Jr. 7 Jahleel Addae 2 KJ Hill Jr. 6 Joey Bosa 2 Tyron Johnson 6 Tevaughn Campbell 2 Joshua Kelley 6 Justin Jackson 2 Desmond King II 4 Denzel Perryman 2 Uchenna Nwosu 4 Kalen Ballage 1 Mike Pouncey 3 Emeke Egbule 1 Sam Tevi	10 Donald Parham Jr. 3 Alohi Gilman 1 7 Troymaine Pope 3 Casey Hayward Jr. 1 7 Jahleel Addae 2 KJ Hill Jr. 1 6 Joey Bosa 2 Tyron Johnson 1 6 Tevaughn Campbell 2 Joshua Kelley 1 6 Justin Jackson 2 Desmond King II 1 4 Denzel Perryman 2 Uchenna Nwosu 1 4 Kalen Ballage 1 Mike Pouncey 1 3 Emeke Egbule 1 Sam Tevi 1	Donald Parham Jr. 3 Alohi Gilman 1 Mike Williams 7 Troymaine Pope 3 Casey Hayward Jr. 1 7 Jahleel Addae 2 KJ Hill Jr. 1 6 Joey Bosa 2 Tyron Johnson 1 6 Tevaughn Campbell 2 Joshua Kelley 1 6 Justin Jackson 2 Desmond King II 1 4 Denzel Perryman 2 Uchenna Nwosu 1 4 Kalen Ballage 1 Mike Pouncey 1 3 Emeke Egbule 1 Sam Tevi 1

CHARGERS AND OPPONENT WEEKLY LEADERS

REGULAR-SEASON WEEKLY LEADERS, LOS ANGELES CHARGERS

			Scoring	Pass Yds.	· Carries	Rush Yds.	! Catches	- 1	Rec. Yds.	- 1	Tackles (S	olo)	Sacks	
Sept. 13	at	Indianapolis:	M.Badgley 10	T.Taylor	208 A.Ekeler	19 A.Ekeler	84 H.Henry	5 ¦	H.Henry	73	C.Hayward Jr.	12 (12)	3 tied with	1.0
Sept. 20		Kansas City:	M.Badgley 8	J.Herbert	311 J.Kelley	23 ! A.Ekeler	93! K.Allen	7 !	K.Allen	96 !	K.Murray Jr.	10 (4)	J.Bosa	1.0
Sept. 27		Carolina:	2 tied with 6	J.Herbert	330 A.Ekeler	12 A.Ekeler	59 K.Allen	13	K.Allen	132	K.White	11 (8)	2 tied with	1.0
Oct. 4	at	Tampa Bay:	M.Badgley 7	J.Herbert	290 ! J.Kelley	9	14! K.Allen	8 !	J.Guyton	72 !	K.White	10 (8)	None	_
Oct. 12	at	New Orleans:	M.Williams 12	J.Herbert	264 J.Jackson	15 J.Jackson	71 Williams/Jack	son 5	M.Williams	109	K.White	15 (10)	2 tied with	1.0
Oct. 25		Jacksonville:	M.Badgley 9	J.Herbert	347 ! J.Kelley	12	66! K.Allen	10 !	K.Allen	125 !	R.Jenkins	8 (7)	U.Nwosu	1.5
Nov. 1	at	Denver:	M.Badgley 12	J.Herbert	278 J.Jackson	17 J.Jackson	89 K.Allen	9	M.Williams	99	R.Jenkins	7 (6)	2 tied with	1.0
Nov. 8		Las Vegas:	M.Badgley 8	J.Herbert	326 ! K.Ballage	15 ! K.Ballage	69! K.Allen	9 !	K.Allen	103 !	R.Jenkins	6 (4)	J.Tillery	1.0
Nov. 15	at	Miami:	3 tied with 6	J.Herbert	187 K.Ballage	18 K.Ballage	68 K.Ballage	5 ;	K.Allen	39	N.Adderley	8 (8)	None	_
Nov. 22		N.Y. Jets:	M.Badgley 10	J.Herbert	366 ! K.Ballage	16 ! K.Ballage	44 K.Allen	16 !	K.Allen	145 !	R.Jenkins	7 (5)	D.Perrymar	า 1.0
Nov. 29	at	Buffalo:	K.Allen 8	J.Herbert	316 A.Ekeler	14 A.Ekeler	44 A.Ekeler	11 ;	A.Ekeler	85	R.Jenkins	11 (8)	J.Bosa	3.0
Dec. 6		New England:	None -	J.Herbert	209 ! A.Ekeler	8 A.Ekeler	36 K.Allen	5 !	K.Allen	48 !	K.Murray Jr.	14 (12)	K.Murray Jr.	1.0
Dec. 13		Atlanta:	M.Badgley 8	J.Herbert	243 A.Ekeler	15 A.Ekeler	79 Allen/Eke	ler 9	A.Ekeler	67	K.White	7 (5)	2 tied with	1.0
Dec. 17	at	Las Vegas:		!			!	. !					!	
Dec. 27		Denver:			- 1	i	i	- ;			! !			
Jan. 3	at	Kansas City:		!			!	. !			!		!	
											l		1	

REGULAR-SEASON WEEKLY LEADERS, OPPONENT

			Scoring Pass Yo	ls. Carries	' Rush Yd	ls. Catche	s Rec. Yds.	· Tackle	s (Solo)	Sacks	
Sept. 13	at	Indianapolis:	R.Bullock 7 J.Burrov	v 193 J.Mixon	19 J.Mixon	69 A.Green	5 A.Green	51 G.Pratt	12 (7)	2 tied with	1.0
Sept. 20		Kansas City:	H.Butker 9 P.Mahom	es 302 ! C.Edwards-Hela	aire 10 ! P.Mahom	es 54! T.Kelce		99 ! D.Wilso		2 tied with	
Sept. 27		Carolina:	J.Slye 15 T.Bridgew	ater 235 M.Davis	13 M.Davis	46 M.Davis	8 D.Moore	65 S.Thom	pson 13 (8)	2 tied with	1.0
Oct. 4	at	Tampa Bay:	R.Succop 8 T.Brady	369 ! R.Jones	20 ! R.Jones	111 M.Evans	7 ! M.Evans	22 ! L.David	11 (10) !	2 tied with	1.0
Oct. 12	at	New Orleans:	W.Lutz 12 D.Brees	325 A.Kamara	11 A.Kamar	a 45 E.Sande	rs 12 E.Sanders	22 C.Jorda	n 10 (5)	Hendrickson	1.5
Oct. 25		Jacksonville:	J.Robinson 14 G.Minshe	w II 173 ¦ J.Robinson	n 22 J.Robins	on 119¦ J.Robins	son 4 ! L.Shenault Jr	44 ! J.Schob	ert 9 (3) !	2 tied with	0.5
Nov. 1	at	Denver:	B.McManus 7 i D.Lock	248 M.Gordon	8 P.Lindsay	/ 83 i N.Fant	7 D.Hamilton	82 K.Jacks	on 12 (8)	2 tied with	1.0
Nov. 8		Las Vegas:	D.Carlson 7 D.Carr	165 J.Jacobs	14 D.Booker	r 68¦ D.Wallei	r 5 ! H.Renfrow	60 ! N.Kwiatk	oski 13 (10) ¦	2 tied with	1.0
Nov. 15	at	Miami:	J.Sanders 11 i T.Tagova	iloa 169 i S.Ahmed	21 S.Ahmed	l 85 i J.Grant	4 i J.Grant	43 i R.Davis	7 (4)	2 tied with	1.0
Nov. 22		N.Y. Jets:	4 tied with 6 J.Flacco	205 F.Gore	15 F.Gore	61¦ T.Johns	on 4 D.Mims	71 A.Davis	12 (8)	M.Maye	1.0
Nov. 29	at	Buffalo:	T.Bass 9 i J.Allen	156 i D.Singletar	ry 11 D.Singlet	ary 82 i S.Diggs	7 i G.Davis	79 i A.Klein	14 (10) i	A.Klein	1.5
Dec. 6		New England:	G.Olszewski 12 C.Newto	n 69 D.Harris	16 D.Harris	80¦ 3 tied w	rith 2 G.Olszewski	38 A.Phillip	os 12 (7)	2 tied with	1.0
Dec. 13		Atlanta:	2 tied with 6 M.Ryan	224 i I.Smith	11 i I.Smith	42 C.Ridley	/ 8 i C.Ridley	24 i A.Terrel	l 13 (13) i	F.Oluokun	1.0
Dec. 17	at	Las Vegas:		-		:					
Dec. 27		Denver:	i	i	i	i	i	i	i		
Jan. 3	at	Kansas City:	 		-	:					

REGULAR-SEASON PLAYER PARTICIPATION

2020 Season	1	2	3	4	5	7	8	9	10	11	12	13	14	15	16	17	Sea	son To	tals
<u>Player</u> Addae, Jahleel	at CIN	KC	CAR SUB	at TB INA	at NO INA	JAX SUB	at DEN SUB	LV SUB	at MIA SUB	NYJ SUB	at BUF SUB	NE SUB	ATL SUB	at LV	DEN	at KC		S DNI	P INA 2
Adderley, Nasir	SUB	S	S	S	S	S	S	S	S	S	S	S	S				13 1	2 0	0
Allen, Keenan Anderson, Stephen	WR SUB	WR SUB	WR SUB	WR SUB	WR SUB	SUB SUB	WR SUB	WR SUB	WR SUB	WR 3TE	WR SUB	WR SUB	WR SUB				13	2 0	0
Autry, Lee Badgley, Michael	SUB	SUB	SUB	SUB	PS SUB	PS SUB	SUB					0 0	0						
Ballage, Kalen Bello, B.J.	_	_	_	– PS	PS PS	PS PS	PS PS	SUB PS	RB PS	RB SUB	INA SUB	SUB PS	SUB SUB					2 0	1 0
Bilal, Asmar	PS DE	SUB DE	IR DE	IR DE	IR SUB	IR DE	IR DE	IR INA	IR INA	IR DE	IR DE	SUB DE	DE				2 (Ŏ 2
Bosa, Joey Bradwell, Darius	PS	SUB	SUB	PS				2 (0	0									
Brannon, John Broughton, Cortez	PS INA	PS INA	PS SUB	PS SUB	PS SUB	PS INA	PS INA	PS SUB	PS SUB	PS INA	PS INA	PS INA	PS SUB				6 (0	0 7
Bulaga, Bryan Campbell, Tevaughi	RT n INA	RT INA	RT SUB	INA SUB	INA SUB	INA SUB	RT SUB	RT CB	RT SUB	RT CB	DNP RCB	RT SUB	RT SUB					9 1	3 2
Christiansen, Cole Cotton, Jeff	PS PS	SUB PS	SUB PS	SUB PS/INJ	PS PS/INJ					0 0	0								
Davis, Michael	LCB	RCB	LCB	LCB	LCB	LCB	LCB	LCB	SUB	LCB	LCB	LCB PS	LCB PS				13 1	2 0	0
Edwards, Lachlan Egbule, Emeke	SUB	INA	SUB	SUB	SUB				12 (o o	1								
Ekeler, Austin Facyson, Brandon	RB SUB	RB SUB	RB SUB	RB SUB	IR SUB	IR SUB	IR SUB	IR COVID		IR COVID	RB SUB	RB SUB	RB SUB				10 (7 0	0
Feeney, Dan Fehoko, Breiden	C PS	C SUB	C SUB	C PS					3 0	0									
Gaziano, Joe Gilliam, Nate	PS PS	PS PS	PS PS	PS PS	INA PS	PS PS					0 0	1 0							
Gilman, Alohi Gore, Derrick	SUB	SUB	SUB	SUB	SUB	INA	SUB	SUB	SUB	SUB	SUB PS	SUB	SUB				12 (0 0	1
Green, Virgil	SUB	2TE PS	SUB SUB	2TE RG	SUB RG	2TE RG	IR COVID	IR COVID	IR COVID	IR COVID	IR	IR COVID	IR COVID				6	3 0	Ŏ
Groy, Ryan Guyton, Jalen	DNP WR	SUB	WR	WR	WR	SUB	SUB	WR	SUB	SUB	WR	SUB	SUB				13 (0	Ó
Harris Jr., Chris Hayward Jr., Casey		CB LCB	CB RCB	IR RCB	IR RCB	IR RCB	IR RCB	IR RCB	IR SUB	IR RCB	CB INA	CB RCB	CB RCB				12 1	5 0 1 0	0 1
Henry, Hunter Herbert, Justin	TE DNP	TE QB					3 0 2 1	0											
Hill Jr., KJ Hunter, Ryan	SUB	SUB	SUB	SUB PS	SUB PS	INA PS	SUB PS					0 0	1 0						
Hurst, John Ingram III, Melvin	_ DE	_ DE	– IR	IR	IR	DE	DE	DE	DE	PS DE	PS IR	PS IR	PS IR				0 (0 0	Ŏ
Jackson, Justin	SUB	INA	INA	SUB	RB	RB	RB	RB	IR	IR	IR	IR	SUB				7 4	4 0	2
James Jr., Derwin Jefferson, Malik	IR —	IR PS	IR SUB				11 (0 0	0										
Jenkins, Rayshawn Jones, Justin	S DT	S DT	S IR	S IR	S IR	S DT	S SUB	S DT	S DT	S DT	S DT	S DT	S DT				10 9	3 0	0
Johnson Jr., Tyron Joseph, Linval	PS NT	PS NT	PS NT	SUB NT	SUB NT	SUB NT	INA NT	SUB NT	SUB NT	SUB NT	SUB NT	SUB NT	SUB NT					0 3 0	1
Kelley, Joshua King II, Desmond	SUB S	SUB SUB	SUB SUB	SUB CB	SUB CB	SUB SUB	SUB INA	SUB	SUB	SUB	SUB	SUB	INA —					0 0	1 1
Lamp, Forrest Lemonier, Jesse	LG PS	LG PS	LG SUB	LG SUB	LG SUB	LG	LG PS	LG INA	LG INA	LG INA	LG —	LG PS	L G PS				13 1	3 0	Ŏ 3
Long, Ty	SUB SUB	SUB	SUB	SUB	SUB SUB	SUB SUB	SUB SUB				13 (0						
Mazza, Cole Meeks, Quenton	PS	SUB	SUB	PS	_	_	_				2 (0	Ó						
Molson, JJ Moore Jr., Jason	INA	INA	INA	SUB	INA	_	SUB	PS	PS	PS	PS	PS PS	PS				2 (0 0	0 4
Murray Jr., Kenneth Nabers, Gabe	SUB	LB FB	LB SUB	LB SUB	LB FB	LB FB	LB SUB	LB SUB	LB SUB	LB SUB	LB SUB	LB FB	LB FB					3 O	0
Norton, Storm Nwosu, Uchenna	INA SUB	INA SUB	INA DE	INA DE	SUB DE	INA SUB	INA SUB	INA SUB	INA DE	INA SUB	INA INA	LT SUB	SUB SUB				3 12 4	1 0	10 1
Parham Jr., Donald Perryman, Denzel		INA SUB	INA SUB	SUB SUB	SUB SUB	SUB LB	2TE LB	SUB SUB	2TE SUB	2TE LB	SUB LB	SUB	SUB				10 :	3 0	3 2
Pipkins III, Trey Pope, Troymaine	SUB	SUB PS	SUB PS	RT PS	RT SUB	RT SUB	SUB SUB	SUB	SUB SUB	SUB SUB	RT SUB	SUB	COVID				12 4	4 0	0 3
Pouncey Mike	INA	IR				0 (o o	1											
Quessenberry, Scot Reed, Joe	SUB	SUB SUB	SUB SUB	SUB	SUB INA	SUB	SUB SUB	SUB	SUB SUB	SUB	SUB SUB	SUB	SUB				9 (0	0
Rochell, Isaac Square, Damion	SUB SUB	SUB SUB	SUB SUB	SUB SUB	DE SŲB	SUB SUB	SUB SUB	SUB SUB	DE NT	SUB SUB	SUB SUB	SUB SŲB	DE SUB				13 (3 0	0
Smith, TJ Sokol, Matt	PS —	PS —	PS —	PS —	PS/INJ —	PS/INJ	PS/INJ PS	PS/INJ PS	PS/INJ PS	PS/INJ PS	PS/INJ PS	PS/INJ PS	PS PS					0 0	0
St. Louis, Tyree Stick, Easton	RG DNP	SUB DNP	RG DNP	SUB DNP	DNP DNP	DNP SUB	DNP DNP	DNP INA	INA INA	INA INA	INA	INA INA	INA INA					2 4	5
Taylor, Tyrod Tevi, Sam	QB	DNP LT	INA LT	INA LT	INA LT	INA LT	INA LT	SUB	DNP LT	DNP LT	DNP LT	DNP INA	DNP LT				2	i 6 2 0	5 1
Tillery, Jerry	SUB	SUB	DT	DT	DT	SUB	DT	DE	DT SUB	SUB	DE	DE	SUB				13 8	3 0	0
Toner, Cole Tranquill, Drue	PS LB	PS IR	PS IR	DNP IR	PS IR	PS IR	RG IR	RG IR	IR	SUB	SUB IR	SUB IR	SUB IR				1 1	2 1	0
Turner, Trai Vaughn, Donte	INA PS	RG PS	INA PS	INA PS	INA PS	INA PS	INA PS	INA PS	RG PS	RG PS	RG PS	RG PS	RG PS				0 (5 0	7 0
Vigil, Nick Watkins, Jaylen	SUB —	SUB —	INA —	SUB —	SUB —	SUB —	SUB —	SUB PS	SUB PS	SUB SUB	SUB PS	L B PS	SUB PS					Ö	1 0
White, Kyzir Williams, Mike	SUB WR	LB SUB	LB WR	LB INA	LB SUB	LB WR	LB WR	LB WR	LB WR	COVID SUB	COVID WR	COVID WR	LB WR					9 0	0 1

STARTERS FOR EACH GAME IN BOLD:

DNP — Did Not Play, DNR — Reserve/Did Not Report, E/CP — Exempt/Commissioner Permission, INA — Inactive, IR — Reserve/Injured, IR/DFR — Reserve Injured; Designated for Return, COVID — Reserve/COVID-19, NF/IL — Non-Football Illness List, PS — Practice Squad, PS/INJ — Practice Squad; Injured List, PUP — Reserve/Physically Unable to Perform, SUB — Substitute, SUS — Reserve/Suspended, 2RB — Started as Second Running Back, 2TE — Started as Second Tight End, 3TE — Started as Third Tight End, CB — Started as Additional Cornerback, 3S — Started as Third Safety, 3WR — Started as Third Wide Receiver.

REGULAR SEASON SINGLE-GAME HIGHS

INDIVIDUAL

<u>Passing</u>

Longest Scoring Pass — 72, J.Herbert to J.Guyton, Oct. 4 at T.B. **Longest Non-Scoring Pass** — 54, J.Herbert to T.Johnson,

Nov. 22 vs. New York Jets

Most Passing Attempts — 53, J.Herbert, Dec. 6 vs. New England Most Completions — 37, J.Herbert, Nov. 22 vs. N.Y. Jets Most Passing Yards — 366, J.Herbert, Nov. 22 vs. N.Y. Jets Most Passing Touchdowns — 4, J.Herbert, Oct. 12 at New Orleans Highest Completion Percentage (min. 20 att.) — 81.8, J.Herbert, Dec. 13 vs. Atlanta

Highest Passer Rating (min. 20 att.) — 137.9, J.Herbert, Oct. 4 at Tampa Bay

Rushing

Longest Scoring Run — 12, A.Ekeler, Sept. 27 vs. Carolina
Longest Non-Scoring Run — 36, J.Jackson, Oct. 12 at New Orleans
Most Rushing Attempts — 23, J.Kelley, Sept. 20 vs. Kansas City
Most Rushing Yards — 93, A.Ekeler, Sept. 20 vs. Kansas City
Most Rushing Touchdowns — 1, last: J.Kelley, Nov. 29 at Buffalo

Receiving

Most Receptions — 16, K.Allen, Nov. 22 vs. N.Y. Jets Most Receiving Yards — 145, K.Allen, Nov. 22 vs. N.Y. Jets Most Receiving Touchdowns — 2, M.Williams, Oct. 12 at N.O.

Total Offense

Most Total Yards from Scrimmage — 189, A.Ekeler, Sept. 20 vs. K.C. **Most Touchdowns** — 2, M.Williams, Oct. 12 at New Orleans

Special Teams

Longest Punt — 63, T.Long, Sept. 13 at Cincinnati Longest Field Goal — 53, M.Badgley, Oct. 4 at Tampa Bay Most Attempted Field Goals — 4, M.Badgley, Sept. 13 at Cincinnati Most Made Field Goals — 3, last: M.Badgley, Nov. 1 at Denver

Returns

Longest Kickoff Return — 76, M.Adderley, Dec. 13 vs. Atlanta Longest Punt Return — 30, K.Hill Jr., Nov. 1 at Denver Longest Interception Return — 78, M.Davis, Oct. 4 at Tampa Bay Longest Fumble Return — 44, N.Vigil, Nov. 15 at Miami

Defense

Most Interceptions — 1, last: Addae/Davis/Jenkins, Dec. 13 vs. Atl. Most Tackles — 14, K.Murray Jr., Dec. 6 vs. New England Most Solo Tackles — 12, last: K.Murray Jr., Dec. 6 vs. New England Most Sacks — 3.0, J.Bosa, Nov. 29, 2020 Most Passes Defensed — 2, last: M.Davis, Dec. 13 vs. Atlanta

TEAM

Most, Offense

First Downs — 29, Oct. 25 vs. Jacksonville
Rushing Attempts — 44, Sept. 20 vs. Kansas City
Rushing Yards — 210, Nov. 1 at Denver
Rushing Touchdowns — 2, Oct. 25 vs. Jacksonville
Passing Attempts — 53, Dec. 6 vs. New England
Completions — 37, Nov. 22 vs. N.Y. Jets
Net Passing Yards — 366, Nov. 22 vs. N.Y. Jets
Touchdowns Thrown — 4, Oct. 12 at New Orleans
Offensive Plays — 84, Nov. 1 at Denver
Total Offense — 485, Nov. 1 at Denver
Time of Possession — 39:27, Sept. 20 vs. Kansas City

Most, Turnovers

Turnovers — 4, Sept. 27 vs. Carolina **Interceptions Thrown** — 2, last: Dec. 6 vs. New England **Fumbles** — 4, Sept. 27 vs. Carolina **Fumbles Lost** — 3, Sept. 27 vs. Carolina

Longest Scoring Drives

Plays — 17, Sept. 20 vs. Kansas City Yards — 97, Oct. 4 at Tampa Bay Time — 10:21, Sept. 20 vs. Kansas City

Shortest Scoring Drives

Plays — 1, Nov. 8 vs. Las Vegas Yards — 1, Last: Nov. 8 vs. Las Vegas Time — 0:03, Nov. 8 vs. Las Vegas

Fewest, Defense

First Downs Allowed — 14, Sept. 27 vs. Carolina
Rushing Attempts Allowed — 16, Nov. 1 at Denver
Rushing Yards Allowed — 70, Dec. 13 vs. Atlanta
Passing Attempts Allowed — 22, Dec. 6 vs. New England
Completions Allowed — 13, Nov. 8 vs. Las Vegas
Net Passing Yards Allowed — 126, Dec. 6 vs. New England
Total Plays Allowed — 50, Nov. 8 vs. Las Vegas
Total Yards Allowed — 280, Nov. 15 at Miami

Most, Defense

Takeaways — 3, last: Dec. 13 vs. Atlanta Interceptions — 2, Dec. 13 vs. Atlanta Fumbles Forced — 2, Nov. 29 at Buffalo Fumbles Recovered — 1, last: Nov. 29 at Buffalo Passes Defensed — 6, Nov. 1 at Denver Sacks — 5, Oct. 25 vs. Jacksonville

GAME-BY-GAME PASSES DEFENSED

Sept. 13	at	Cincinnati:	Casey Hayward Jr. (2), Melvin Ingram III (1).
Sept. 20		Kansas City:	Michael Davis (2), Chris Harris Jr. (1), Melvin Ingram III (1), Kenneth Murray Jr. (1).
Sept. 27		Carolina:	Casey Hayward Jr. (1).
Oct. 4	at	Tampa Bay:	Michael Davis (1), Uchenna Nwosu (2), Denzel Perryman (1), Kyzir White (1).
Oct. 12	at	New Orleans:	Nasir Adderley (1), Cortez Broughton (1), Casey Hayward Jr. (1), Kenneth Murray Jr. (1).
Oct. 25		Jacksonville:	Kenneth Murray Jr. (1).
Oct. 1	at	Denver:	Casey Hayward Jr. (2), Rayshawn Jenkins (2), Michael Davis (1), Kyzir White (1).
Nov. 8		Las Vegas:	Nasir Adderley (1), Michael Davis (1), Jerry Tillery (1), Kyzir White (1).
Nov. 15	at	Miami:	Michael Davis (2).
Nov. 22		N.Y. Jets:	Tevaughn Campbell (2), Michael Davis (1), Rayshawn Jenkins (1), Jerry Tillery (1).
Nov. 29	at	Buffalo:	Joey Bosa (1), Michael Davis (1), Nick Vigil.
Dec. 6		New England:	Nasir Adderley (1).
Dec. 13		Atlanta:	Michael Davis (2), Jahleel Addae (1), Casey Hayward Jr. (1), Rayshawn Jenkins (1).
Dec. 17	at	Las Vegas:	
Dec. 27		Denver:	
Jan. 3	at	Kansas City:	

SEASON TOTALS	(45)		
Name	No.	Name	No.
Michael Davis	11	Jahleel Addae	1
Casey Hayward Jr.	7	Joey Bosa	1
Rayshawn Jenkins	4	Cortez Broughton	1
Nasir Adderley	3	Chris Harris Jr.	1
Kenneth Murray Jr.	3	Denzel Perryman	1
Kyzir White	3	Nick Vigil	1
Tevaughn Campbell	2	_	
Melvin Ingram III	2		
Uchenna Nwosu	2		
Jerry Tillery	2		

GAME-BY-GAME SACKS

Sept. 13	at	Cincinnati:	Joey Bosa (1.0), Uchenna Nwosu (1.0), Jerry Tillery (1.0).
Sept. 20		Kansas City:	Joey Bosa (1.0).
Sept. 27		Carolina:	Joey Bosa (1.0), Rayshawn Jenkins (1.0).
Oct. 4	at	Tampa Bay:	None.
Oct. 12	at	New Orleans:	Joey Bosa (1.0), Uchenna Nwosu (1.0).
Oct. 25		Jacksonville:	Uchenna Nwosu (1.5), Desmond King (1.0), Damion Square (1.0), Joey Bosa (0.5), Isaac Rochell (0.5), Kyzir White (0.5).
Oct. 1	at	Denver:	Isaac Rochell (1.0), Jerry Tillery (1.0).
Nov. 8		Las Vegas:	Jerry Tillery (1.0).
Nov. 15	at	Miami:	None.
Nov. 22		N.Y. Jets:	Denzel Perryman (1.0).
Nov. 29	at	Buffalo:	Joey Bosa (3.0).
Dec. 6		New England:	Kenneth Murray Jr. (1.0).
Dec. 13		Atlanta:	Justin Jones (1.0), Uchenna Nwosu (1.0)
Dec. 17	at	Las Vegas:	
Dec. 27		Denver:	
Jan. 3	at	Kansas City:	

SEASON TOTALS (23.0 – 132)

Name	No.	Name	No.
Joey Bosa	7.5	Kyzir White	0.5
Uchenna Nwosu	4.5		
Jerry Tillery	3.0		
Isaac Rochell	1.5		
Rayshawn Jenkins	1.0		
Justin Jones	1.0		
Desmong King II	1.0		
Kenneth Murray Jr.	1.0		
Denzel Perryman	1.0		
Damion Square	1.0		

36 S JAH	LEEL ADDAE		4 K MICHAEL	BADGLEY	
DEFENSIVE			KICKING		
Category No.	. Орр.	Date	Category No.	Opp.	Date
Total Tackles11	vs. Phi.	Oct. 1, 2017	Most FG Made 4*	vs. G.B.	Nov. 3, 2019
Solo Tackles	vs. Atl.	Oct. 6, 2019	Longest FG Made59	vs. Cin.	Dec. 9, 2018
INTs1*	vs. Atl.	Dec. 13, 2020	Most XP Made6*	at Jax.	Dec. 8, 2019
Passes Defensed2*	vs. Cle.	Dec. 3, 2017	Points Scored	vs. G.B.	Nov. 3, 2019
24 S NAS	IR ADDERLEY		31 RB KALEN	BALLAGE	
DEFENSIVE			RUSHING		
Category No.	o. Opp.	Date	Category No.	Opp.	Date
Total Tackles 8*	at Mia.	Nov. 15, 2020	Rushing Attempts 20	at Ind.	Nov. 10, 2019
Solo Tackles8	at Mia.	Nov. 15, 2020	Rushing Yards123	at Min.	Dec. 16, 2018
INTs1	at N.O.	Oct. 12, 2020	Rushing TDs1*	vs. L.V.	Nov. 8, 2020
Passes Defensed 1*	vs. N.E.	Dec. 6, 2020	Rushing Long	at Min.	Dec. 16, 2018
Fumbles Recovered 1	at Buf.	Nov. 29, 2020	PECELVINIC		
KICKOFF RETURN			RECEIVING Category No.	Opp.	Date
Category No.	o. Opp.	Date	Receptions7	vs. NYJ	Nov. 22, 2020
Returns 4	vs. N.E.	Dec. 6, 2020	Receiving Yards	at Ind.	Sept. 27, 2020
Return Yards109		Dec. 13, 2020	Receiving Long31	vs. Jax.	Dec. 23, 2018
Longest Return76		Dec. 13, 2020		voi vaxi	200. 20, 20.0
13 I WR KI	ENAN ALLEN		SCRIMMAGE	0	Data
20 1111 112			Category No. Touches	Opp. at Ind.	Nov. 10, 2010
RECEIVING			Scrimmage Yards121	at ma. at Min.	Nov. 10, 2019 Dec. 16, 2018
<u>Category</u> No	o. Opp.	Date	Scrimmage TDs1*	vs. L.V.	Nov. 8, 2020
Receptions 16	vs. NYJ	Nov. 22, 2020		V3. L.V.	1404. 6, 2020
Receiving Yards		Sept. 22, 2019	97 DE JOE	Y ROSA	
Receiving TDs2*	vs. Hou.	Sept. 22, 2019	07 BE 00E	I DOUN	
Receiving Long54	at Sea.	Nov. 4, 2018	DEFENSIVE	0	Data
RUSHING			Category No. Total Tackles 8*	Opp. at Buf.	Nov. 20, 2020
Category No.	o. Opp.	Date	Solo Tackles7*	at Buf. at Buf.	Nov. 29, 2020 Nov. 29, 2020
Rushing Attempts 4	at Cle.	Oct. 14, 2018	Tackles for Loss6	at Bui. at Buf.	Nov. 29, 2020
Rushing Yards41	at Cle.	Oct. 14, 2018	Sacks3.0	at Buf.	Nov. 29, 2020
Rushing Long	at Sea.	Nov. 4, 2018	Passes Defensed 1*	at Buf.	Nov. 29, 2020
		,, _,,	Forced Fumbles1	at Ten.	Oct. 20, 2019
SCRIMMAGE			Fumbles Recovered 1	at Buf.	Nov. 29, 2020
Category No.	. Opp.	Date	ON LINE CONTENT		•
Touches16	vs. NYJ	Nov. 22, 2020	AT I DE COKIET	BROUGHTON	
Scrimmage Yards186	vs. Hou.	Sept. 22, 2019			
Scrimmage TDs2*	vs. Hou.	Sept. 22, 2019	DEFENSIVE Category No.	Opp.	Date
92 TE STEP	HEN ANDERSON		Total Tackles4	at Ten.	Oct. 20, 2019
	IILN ANDLNOON		Solo Tackles	at Ten.	Oct. 20, 2019
RECEIVING Category No	o. Opp.	Date	37 I CB TEVAUGH	N CAMPBEL	
Receptions5	at Ten.	Dec. 3, 2017	OT OF TETROOF	II ONIIII DEL	
Receiving Yards	at Ten.	Dec. 3, 2017	DEFENSIVE		
Receiving TDs1*	at Ten.	Dec. 3, 2017	<u>Category</u> No.	Орр.	<u>Date</u>
Receiving Long45	vs. K.C.	Oct. 8, 2017	Total Tackles 4	at T.B.	Oct. 4, 2020
			Solo Tackles3*	at Buf.	Nov. 29, 2020
			INTs1	vs. NYJ	Nov. 22, 2020
			Passes Defensed 2	vs. NYJ	Nov. 22, 2020
			Forced Fumbles1	vs. Jax.	Oct. 25, 2020

43 CB MICH	HAEL DAVIS		86 TE HUNT	ER HENRY	
DEFENSIVE			RECEIVING		
Category No.	Opp.	Date	Category No.	Opp.	Date
Total Tackles9*	vs. Ind.	Sept. 8, 2019	Receptions 8	vs. Pit.	Sept. 30, 2019
Solo Tackles	at Chi.	Oct. 27, 2019	Receiving Yards 100	vs. Pit.	Sept. 30, 2019
INTs1*	vs. Atl.	Dec. 13, 2020	Receiving TDs2	vs. Pit.	Sept. 30, 2019
Passes Defensed 2*	vs. Atl.	Dec. 13, 2020	Receiving Long59	at Oak.	Sept. 9, 2016
30 RB AUS	TIN EKELER		10 QB JUSTI	N HERBERT	
RUSHING			PASSING		
Category No.	Opp.	Date	<u>Category</u> No.	Opp.	Date
Rushing Attempts 19	at Cin.	Sept. 13, 2020	Completions37	vs. NYJ	Nov. 22, 2020
Rushing Yards101	at Jax.	Dec. 8, 2019	Attempts 53	vs. N.E.	Dec. 6, 2020
Rushing TDs1*	vs. Car.	Sept. 27, 2020	Comp. Pct.** 81.8	vs. Atl.	Dec. 13, 2020
Rushing Long 41	at Den.	Dec. 30, 2018	Yards	vs. NYJ	Nov. 22, 2020
			TDs4	at N.O.	Oct. 12, 2020
RECEIVING			Longest Comp	at T.B.	Oct. 4, 2020
Category No.	Opp.	Date	Passer Rating** 137.9	at T.B.	Oct. 4, 2020
Receptions	vs. Den.	Sept. 6, 2019			**Min. 20 Att.
Receiving Yards	at Ten.	Oct. 20, 2019	RUSHING		
Receiving TDs2	vs. Ind.	Sept. 8, 2019	Category No.	Орр.	<u> Date</u>
Receiving Long84	at Jax.	Dec. 8, 2019	Rushing Attempts5	at T.B.	Oct. 4, 2020
			Rushing Yards66	vs. Jax.	Oct. 25, 2020
SCRIMMAGE			Rushing TDs1*	vs. Jax.	Oct. 20, 2020
<u>Category</u> No.	Орр.	<u>Date</u>	Rushing Long31	vs. Jax.	Oct. 25, 2020
Touches25	at Buf.	Nov. 29, 2020	0.4 14/0 7	HILL ID	
Scrimmage Yards213	at Jax.	Dec. 8, 2019	84 WR KJ	MILL JK.	
Scrimmage TDs3	vs. Ind.	Sept. 8, 2019	RECEIVING		
28 I CR RRAND	ON FACYSON		Category No.	Орр.	Date
EO OD DITAILE	on Thoroun		Receptions 1*	vs. N.E.	Dec. 6, 2020
DEFENSIVE			Receiving Yards15	vs. Car.	Sept. 27, 2020
Category No.	Opp.	Date	Receiving Long 15	vs. Car.	Sept. 27, 2020
Total Tackles9*	at Den.	Dec. 1, 2019			
Solo Tackles	vs. Ind.	Sept. 8, 2019	PUNT RETURN		
Passes Defensed 1	vs. Hou.	Sept. 22, 2019	Category No.	Орр.	<u>Date</u>
Forced Fumbles1	at N.O.	Oct. 12, 2020	Returns 3	at Den.	Nov. 1, 2020
Fumbles Recovered1	at Den.	Dec. 30, 2018	Return Yards 38	at Den.	Nov. 1, 2020
TELMIN IAL	CH CHYTON		Longest Return 30	at Den.	Nov. 1, 2020
15 WR JAL	EN GUTTUN		54 DE MELV	IN INGRAM	
RECEIVING			DEFENSIVE		
<u>Category</u> No.	Орр.	<u>Date</u>		0	Data
Receptions 4	at Mia.	Nov. 15, 2020	Total Tackles9	Opp.	Date
Receiving Yards72	at T.B.	Oct. 4, 2020	Solo Tackles	at Atl. at Oak.	Oct. 23, 2016
Receiving TDs1*	vs. Jax.	Oct. 25, 2020	Tackles for Loss3*	vs. K.C.	Nov. 7, 2019 Sept. 24, 2017
Receiving Long 72t	at T.B.	Oct. 4, 2020	Sacks	vs. K.C. vs. K.C.	Sept. 24, 2017 Sept. 24, 2017
00 00 04057	HAWMADD IT		INTs	at Cin.	Sept. 13, 2020
26 CB CASEY	HAT WAKU JI		Passes Defensed 2*	vs. K.C.^	Nov. 18, 2019
DEFENSIVE		_	Forced Fumbles2	vs. R.C. vs. Oak.	Dec. 18, 2016
DEFENSIVE	A	Bala	Fumbles Recovered2	vs. Bal.	Dec. 22, 2018
Category No. Total Tackles	Opp.	Date			ca in Mexico City
Solo Tackles	at Cin. at Cin.	Sept. 13, 2020 Sept. 13, 2020			
INTs	vs. Buf.	Nov. 19, 2017			
INT TD	at Den.	Oct. 30, 2016			
Passes Defensed5	vs. Phi.	Oct. 30, 2016 Oct. 1, 2017			
rasses Detelised	vs. PIII.	OCI. 1, 2017	I		

22 1	RB JUSTIN	JACKSON		93 DE JU	ISTIN JONES	
RUSHING				DEFENSIVE		
Category	No.	Opp.	Date	<u>Category</u> No.	o. Opp.	
Rushing Attempts		at Den.	Nov. 1, 2020	Total Tackles8	vs. Pit.	Oct. 13,
Rushing Yards		at Den.	Nov. 1, 2020	Solo Tackles	vs. Den.	Oct. 6,
Rushing TDs	1*	at K.C.	Dec. 13, 2018	Tackles for Loss2	at Den.	Nov. 1, 2
Rushing Long		at Det.	Sept. 15, 2019	Sacks0.!	5 at Oak.	Nov. 11,
			• ,	QB Pressures2	vs. Den.	Oct. 6,
RECEIVING		•	B	05 NE 111	IVAL JOSEPH	
Category		Opp.	<u>Date</u>	OO DE EII	WAL SOULI II	
Receptions		vs. Bal.	Dec. 22, 2018	DEFENSIVE		
Receiving Yards		vs. Bal.	Dec. 22, 2018	<u>Category</u> No	o. Opp.	
Receiving Long	34	at Den.	Nov. 1, 2020	Total Tackles13	vs. Ind.	Dec. 18,
				Solo Tackles	vs. G.B.	Nov. 22,
SCRIMMAGE				Tackles for Loss	vs. G.B. vs. St.L	Nov. 22,
Category		Орр.	<u>Date</u>	Sacks		Oct. 28,
ouches		at Den.	Nov. 1, 2020	QB Pressures	at Dal. at Dak.	Sept. 8,
Scrimmage Yards		at Den.	Nov. 1, 2020	GD FIESSUIES	at Dak.	Jept. o,
Scrimmage TDs	1*	at K.C.	Dec. 13, 2018	27 RR JID	SHUA KELLEY	
46 I I	R MALIK	JEFFERSON			MON RELEET	
10 5	D MINEIN C	JEI I EROOM		RUSHING		
DEFENSIVE				<u>Category</u> No.		
ategory	No.	Opp.	Date	Rushing Attempts23		Sept. 20, 2
Total Tackles		vs. N.O.	Nov. 11, 2018	Rushing Yards 64		Sept. 20, 2
Solo Tackles		vs. N.O.	Nov. 11, 2018	Rushing TDs1*	at Buf.	Nov. 29, 2
23 \$	RAYSHAW	VN JENKINS	·	Rushing Long26	at Cin.	Sept. 13, 2
•	initi oliitii	III OLIIIIII	•	RECEIVING	_	
DEFENSIVE				<u>Category</u> No		
<u>Category</u>	No.	Орр.	<u>Date</u>	Receptions5*	vs. L.V.	Nov. 8,
Total Tackles		at Buf.	Nov. 29, 2020	Receiving Yards49		Sept. 20, 2
Solo Tackles		at Buf.	Nov. 29, 2020	Receiving Long 35	vs. K.C.	Sept. 20, 2
Sacks		vs. Car.	Sept. 27, 2020			
NTs		vs. Atl.	Dec. 13, 2020	SCRIMMAGE		
Tackles for Loss		at Buf.	Nov. 29, 2020	<u>Category</u> No.). Opp.	
Passes Defensed	1*	vs. Atl.	Dec. 13, 2020	Touches25	vs. K.C.	Sept. 20, 2
00.11				Scrimmage Yards 113	vs. K.C.	Sept. 20, 2
83 \	NR TYRON	JOHNSON		Scrimmage TDs1*	at Buf.	Nov. 29, 2
RECEIVING				110.	TY LONG	
Category	No.	Opp.	Date	4 11	LUITU	
Receptions		at Buf.	Nov. 29, 2020	PUNTING		
Receiving Yards		at Buf.	Nov. 29, 2020	Category No.	o. Opp.	ı
Receiving TDs		at T.B.	Oct. 4, 2020	Longest Punt 63		Sept. 13, 2
Receiving Long		at Buf.	Nov. 29, 2020	Most Punts	at N.O.	Oct. 12, 2
		31 - 4 11	, 20, 2020	Best Net Avg51.		Dec. 8,
KICK RETURN				Most In20	vs. Den.	Oct. 6,
ategory	No.	Opp.	Date			
Returns	4	at N.O.	Oct. 12, 2020	56 LB KENNE	TH MURRAY J	R.
Return Yards	70	at N.O.	Oct. 12, 2020			
		vs. N.E.	Dec. 6, 2020	DEFENSIVE		-
ongest Return				<u>Category</u> No		
ongest Return				Tatal Tackies 14	vs. N.E.	Dec. 6, 2
ongest Return				Total Tackles14		
Longest Return				Solo Tackles12	vs. N.E.	Dec. 6, 2
Longest Return						Dec. 6, 2 Dec. 6, 2 Oct. 25, 2

40.15	n oans	HADEDO		0.5	I nn Thouas	AUNE DODE	
40 1	R RARF	NABERS		35	RB TROYM	AINE PUPE	
RUSHING				RUSHING			
Category	No.	Opp.	Date	Category	No.	Opp.	Date
Rushing Attempts	1	at T.B.	Oct. 4, 2020	Rushing Attempts	10*	at Den.	Nov. 1, 2020
Rushing Yards	4	at T.B.	Oct. 4, 2020	Rushing Yards	67	at Den.	Nov. 1, 2020
Rushing Long		at T.B.	Oct. 4, 2020	Rushing Long		at Den.	Nov. 1, 2020
RECEIVING				RECEIVING			
Category	No.	Opp.	Date	Category	No.	Opp.	Dat
Receptions		at L.V.	Nov. 8, 2020	Receptions		at Den.	Nov. 1, 202
Receiving Yards	5	at T.B.	Oct. 4, 2020	Receiving Yards		at Den.	Nov. 1, 202
Receiving TDs		vs. L.V.	Nov. 8, 2020	Receiving TDs		at Mia.	Sept. 29, 201
Receiving Long		at T.B.	Oct. 4, 2020	Receiving Long		at Mia.	Sept. 29, 201
SCRIMMAGE				SCRIMMAGE			
Category	No.	Opp.	Date	Category	No.	Opp.	Dat
Touches	2	at T.B.	Oct. 4, 2020	Touches		at Den.	Nov. 1, 202
Scrimmage Yards		at T.B.	Oct. 4, 2020	Scrimmage Yards		at Den.	Nov. 1, 202
				Scrimmage TDs		at Mia.	Sept. 29, 201
42 DE	UCHEN	NA NWOSU			12 WR J0	E REED	
DEFENSIVE				RUSHING			
Category	<u>No.</u>	Орр.	<u>Date</u>		No	0	Dad
Total Tackles		vs. Den.	Oct. 6, 2019	Category	No.	Орр.	Dat 25 200
Solo Tackles		at Ten.	Oct. 20, 2019	Rushing Attempts		vs. Jax.	Oct. 25, 202
Tackles for Loss		at Ten.	Oct. 20, 2019	Rushing Yards		vs. Jax.	Oct. 25, 202
Sacks		vs. Jax.	Oct. 25, 2020	Rushing Long		vs. L.V.	Nov. 8, 202
Passes Defensed	2	at T.B.	Oct. 4, 2020	Rushing TDs		vs. Jax.	Oct. 25, 202
89 TE D	ONALD	PARHAM JR		KICK RETURN			_
•				Category	No.	Орр.	Dat
RECEIVING		_		Returns		at Buf.	Nov. 29, 202
Category	No.	Орр.	<u>Date</u>	Return Yards		vs. K.C.	Sept. 20, 202
Receptions		at Mia.	Nov. 15, 2020	Longest Return	46	at Cin.	Sept. 13, 202
Receiving Yards		vs. Jax.	Oct. 25, 2020	0	OLDETOVAC	DOCUELL	
Receiving TDs		vs. Jax.	Oct. 25, 2020	9	8 DE ISAAC	KULHELL	
Receiving Long	22t	vs. Jax.	Oct. 25, 2020	DEFENSIVE			
52 LIRI	NENZEL	PERRYMAN		Category	No.	Opp.	Dat
OF LED I	JENIELE.	- Little I WIMI		Total Tackles	5*	at N.O.	Oct. 12, 202
DEFENSIVE				Solo Tackles		at Buf.	Sept. 16, 201
Category	No.	Opp.	Date	Tackles for Loss		at Mia.	Sept. 29, 201
Total Tackles		at Oak.	Dec. 24, 2015	Sacks		at Oak.	Nov. 11, 201
Solo Tackles		at Oak.	Dec. 24, 2015	Passes Defensed		at Jax.	Dec. 8, 201
Tackles for Loss		at Cle.	Dec. 24, 2016				,
Sacks		vs. NYJ	Nov. 22, 2020	7	I I DT DAMIO	N COULDE	
INTs		at Den.	Dec. 1, 2019	1.	L DI DAMIO	II OQUANL	
Passes Defensed		at T.B.	Oct. 4, 2020	DEFENSIVE			
Forced Fumbles		vs. Cin.	Sept. 13, 2020	Category	No.	Opp.	Date
		131 01111	20pti 10, 2020	Jule Joi J	1101	Ahhi	<u> </u>

Total Tackles.....5*

Solo Tackles5

Tackles for Loss 2

Passes Defensed 1

Fumble Recoveries 1*

Dec. 3, 2017

vs. Cle.

Fumble Recoveries 1

at Chi.

at Chi.

at Cle.

at Cle.

at Chi.

vs. Den.

Oct. 27, 2019

Oct. 27, 2019

Dec. 24, 2016

Dec. 24, 2016

Oct. 27, 2019 Oct. 22, 2017

2 QB	EASTU	N STICK	
PASSING			
Category	No.	Opp.	Date
Completions	.1	vs. Jax.	Oct. 25, 2020
Attempts	. 4	vs. Jax.	Oct. 25, 2020
Yards	. 4	vs. Jax.	Oct. 25, 2020
Longest Comp	. 4	vs. Jax.	Oct. 25, 2020

5 | QB TYROD TAYLOR

PASSING			
Category	No.	Opp.	Date
Completions	29	at NYJ	Nov. 2, 2017
Attempts	42	vs. NYG	Oct. 4, 2015
Comp. Pct.**	91.7	vs. Mia.	Nov. 8, 2015
Yards	329	vs. Mia.	Dec. 24, 2016
TDs	3	vs. Mia.	Dec. 24, 2016
Longest Comp	84	vs. NYJ	Sept. 15, 2016
Passer Rating**	146.5	vs. Mia.	Nov. 8, 2015
			**Min. 20 Att.

RUSHING

Category	No.	Opp.	<u>Date</u>
Rushing Attempts	.14	vs. Dal.	Dec. 27, 2015
Rushing Yards	.79	at Was.	Dec. 20, 2015
Rushing TDs	.1*	vs. Pit.	Sept. 9, 2018
Rushing Long	.49	vs. Ari.	Sept. 25, 2016

99 | DT JERRY TILLERY

DEFENSIVE

Category	No.	Opp.	<u>Date</u>
Total Tackles	6	vs. N.E.	Dec. 6, 2020
Solo Tackles	3*	vs. Atl.	Dec. 13, 2020
Tackles for Loss	1*	at Cin.	Sept. 13, 2020
Sacks	1.0	at Cin.	Sept. 13, 2020
Passes Defensed	1*	vs. NYJ	Nov. 22, 2020
Forced Fumbles	1*	vs. N.E.	Dec. 6, 2020
Fumble Recoveries	.1	vs. L.V.	Nov. 8, 2020

59 | LB NICK VIGIL

DEFENSIVE

Category	No.	Opp.	Date
Total Tackles	17	at Pit.	Dec. 30, 2018
Solo Tackles	12	at Pit.	Dec. 30, 2018
Tackles for Loss	3	at Cle.	Oct. 1, 2017
Sacks	1.0	vs. Bal	Nov. 10, 2019
INT	1*	at Cle.	Dec. 8, 2019
Passes Defensed	2	at Cle.	Dec. 8, 2019
Forced Fumbles	1*	at Buf.	Nov. 29, 2020
Fumbles Recovered	1*	at Mia.	Nov. 15, 2020

44 | LB KYZIR WHITE

DEFENSIVE

Category No.	. Opp.	Date
Total Tackles15	at N.O.	Oct. 12, 2020
Solo Tackles10	at N.O.	Oct. 12, 2020
Tackles for Loss1*	at Mia.	Nov. 15, 2020
Sacks0.5	vs. Jax.	Oct. 25, 2020
INT	vs. Den.	Oct. 6, 2019
Passes Defensed 2	at Buf.	Sept. 16, 2018

81 I WR MIKE WILLIAMS

RECEIVING

Category	No.	Opp.	Date
Receptions	7	at K.C.	Dec. 13, 2018
Receiving Yards	117	at Den.	Dec. 1, 2019
Receiving TDs	2*	at N.O.	Oct. 12, 2020
Receiving Long	64t	at N.O.	Oct. 12, 2020

RUSHING

Category	No.	Opp.	Date
Rushing Attempts	.1*	vs. G.B.	Nov. 3, 2019
Rushing Yards		at K.C.	Dec. 13, 2018
Rushing TDs	.1	at K.C.	Dec. 13, 2018
Rushing Long	.19t	at K.C.	Dec. 13, 2018

SCRIMMAGE

Category No.	. Opp.	Date
Touches	at K.C.	Dec. 13, 2018
Scrimmage Yards117	at Den.	Dec. 1, 2019
Scrimmage TDs 3	at K.C.	Dec. 13, 2018



POINTS

Most. Career

- 1,076 John Carney, 1990-00
- LaDainian Tomlinson, 2001-09 918
- 889 Nate Kaeding, 2004-12

Most. Season

- 186 LaDainian Tomlinson, 2006
- Nate Kaeding, 2009 146
- 144 Nick Novak, 2013

Most, Season, Rookie

- 114 Nate Kaeding, 2004
- Josh Lambo, 2015 106
- Dennis Partee, 1968
- 94 Herb Travenio, 1965

Most, Game

- 30 Kellen Winslow at Oakland Nov. 22, 1981
- 24 (9x) Last: D. Woodhead vs. Miami Dec. 20, 2015
- Greg Davis at Oakland Oct. 5, 1997

TOUCHDOWNS

Most Seasons Leading League

- 3 Lance Alworth, 1964, 1965, 1966
- 1 LaDainian Tomlinson, 2006

Most. Career

- 153 LaDainian Tomlinson, 2001-09
- 116 Antonio Gates, 2003-18
- 83 Lance Alworth, 1962-70

Most. Season

- 31 LaDainian Tomlinson, 2006
- 20 LaDainian Tomlinson, 2005
- 19 Chuck Muncie, 1981

Most, Game

- 5 Kellen Winslow at Oakland Nov. 22, 1981 (9x) Last: D. Woodhead vs. Miami Dec. 20, 2015
- (44x) Last: A.Ekeler vs. Ind. Sept. 8, 2019

Most Consecutive Games

- 18 LaDainian Tomlinson, 2004-05 (NFL Record)
- LaDainian Tomlinson, 2006 10
- Antonio Gates, 2009-10 Natrone Means, 1993-94 Lance Alworth, 1963

POINTS AFTER TOUCHDOWN

Most, Career

- 349 Nate Kaeding, 2004-12
- 328 Rolf Benirschke, 1977-86
- 293 John Carney, 1990-00

Most, Season

- 58 Nate Kaeding, 2006
- Rolf Benirschke, 1981
- 54 Nate Kaeding, 2004

Most, Game

- (6x) Last: N. Kaeding vs. Den. Dec. 28, 2008
- 6 (30x) Last: M. Badgley at. Jax. Dec. 8, 2019
- (53x) Last: M. Badgley at Clev. Oct. 15, 2018

Most Consecutive

- 250 Nate Kaeding, 2004-09
- 128 Nick Novak, 2011-14
- Rolf Benirschke, 1983-86

Most Attempts, Career

- 352 Rolf Benirschke, 1977-86
- Nate Kaeding, 2004-12
- 298 John Carney, 1990-00

Most Attempts, Season

- 61 Rolf Benirschke, 1981
- Nate Kaeding, 2006 58
- Nate Kaeding, 2004 Bob Thomas, 1985

Most Attempts, Game

- 8 Rolf Benirschke at Oakland Nov. 22, 1981
- (6x) Last: N. Kaeding vs. Den. Dec. 28, 2008
- 6 (38x) Last: M. Badgley at. Jax. Dec. 8, 2019

TWO-POINT CONVERSIONS

Most, Career

- 3 Ronnie Harmon, 1990-95
- Ladarius Green, 2012-15 Legedu Naanee, 2007-10 Dave Kocourek, 1960-65
 - Antonio Gates, 2003-18 Melvin Gordon, 2015-18

Most. Season

- 3 Ronnie Harmon, 1994
- Melvin Gordon, 2018 Antonio Gates, 2018
- (30x) Last: Keenan Allen, 2020

Most. Game

- 2 Ladarius Green vs. Oakland Oct. 25, 2015
- (33x) Last: Keenan Allen at Buffalo Nov. 29, 2020

FIELD GOALS

Most. Career

- 261 John Carney, 1990-00
- 180 Nate Kaeding, 2004-12
- 146 Rolf Benirschke, 1977-86

Most. Season

- Nick Novak, 2013 34
 - John Carney, 1994
- 32 Nate Kaeding, 2009

31 John Carney, 1993, 1999

Most. Game

- 6 (3x) Last: G. Davis at Oakland Oct. 5, 1997
- (11x) Last: N. Kaeding at Oak. Sept. 10, 2012 5
- (35x) Last: M. Badgley vs. GB Nov. 3, 2019

Most, Game, No Misses

- 6 (3x) Last: G. Davis at Oakland Oct. 5, 1997
- (10x) Last: N. Kaeding at Oak. Sept. 10, 2012
- (25x) Last: M. Badgley vs. GB Nov. 3, 2019

Highest Percentage, Career (min. 100 att.)

- .870 Nate Kaeding, 2004-12 (180 of 207)
- .846 Nick Novak, 2011-14, 17 (110 of 130)
- John Carney, 1990-00 (261 of 320) .816

Highest Percentage, Season (min. 14 att.)

- Michael Badgley, 2018 (15 of 16) .938
- .919 Nick Novak, 2013 (34 of 37)
- .914 Nate Kaeding, 2009 (32 of 35)

Most Consecutive

- 32 Nick Novak, 2013-14
- 29 John Carney, 1992-93
- 22 Nate Kaeding, 2009-10

Most Attempts, Career

- John Carney, 1990-00 320
- Rolf Benirschke, 1977-86
- 207 Nate Kaeding, 2004-12

Most Attempts, Season

- 40 John Carney, 1993
- 38 John Carney, 1994
- 37 Nick Novak, 2013

Most Attempts. Game

- Dick Van Raaphorst at N.Y. Jets Oct. 8, 1966
- 6 (6x) Last: Steve Christie vs. Den. Dec. 1, 2002
- 5 (25x) Last: N. Novak vs. Buffalo Nov. 19, 2017

Longest

- 59 Michael Badgley vs. Cincinnati Dec. 9, 2018
- 57 Nate Kaeding at Tampa Bay Dec. 21, 2008 55 Nate Kaeding vs. Kansas City Nov. 29, 2009

RUSHING YARDS

Most Seasons Leading League

- 2 LaDainian Tomlinson, 2006, 2007
- Dick Post, 1968

Paul Lowe, 1965

Most. Career

- 12,490 LaDainian Tomlinson, 2001-09
- 4,972 Paul Lowe, 1960-68
- 4.297 Marion Butts, 1989-93

Most, Season

- 1,815 LaDainian Tomlinson, 2006
- 1.683 LaDainian Tomlinson, 2002
- 1,645 LaDainian Tomlinson, 2003

Most. Game

- 243 LaDainian Tomlinson vs. Oakl. Dec. 28, 2003
- 220 LaDainian Tomlinson vs. Denver Dec. 1, 2002
- LaDainian Tomlinson vs. N.E. Sept. 29, 2002 Gary Anderson vs. Kansas City, Dec. 18, 1988

Longest Run

- 87t Melvin Gordon at New England Oct. 29, 2017
- Paul Lowe at Dallas Sept. 10, 1961 86t
- Keith Lincoln at Oakland, Sept. 30, 1962 L. Tomlinson vs. Kansas City Dec. 17, 2006

RUSHING TOUCHDOWNS

Most Seasons Leading League

LaDainian Tomlinson, 2004, 2006, 2007

Most. Career

- 138 LaDainian Tomlinson, 2001-09
- Chuck Muncie, 1980-84
- 38 Paul Lowe, 1960-67

Most, Season

- LaDainian Tomlinson, 2006 28
- Chuck Muncie, 1981 19
- LaDainian Tomlinson, 2005 18

Most. Game

- 4 LaDainian Tomlinson vs. Oak., Oct. 14, 2007 L. Tomlinson at Cincinnati, Nov. 12, 2006
 - L. Tomlinson at San Francisco, Oct. 15, 2006 Chuck Muncie vs. Denver, Nov. 29, 1981
- Clarence Williams vs. Buffalo, Sept. 16, 1979
- (22x), Last: M. Gordon at Clev. Oct. 15, 2018 2 (116x), Last: M. Gordon vs. Oak. Dec. 22, 2019

RUSHING AVERAGE

- Highest, Career (minimum 500 att.)
- 4.90 Paul Lowe, 1960-68
- 4.71 Keith Lincoln, 1961-66, 68

4.43 Dick Post, 1967-70 Highest, Season (minimum 100 att.)

- 6.45 Keith Lincoln, 1963
- 6.29 Paul Lowe, 1960

5.71 Paul Lowe, 1963

- Highest, Game (minimum 10 att.) Michael Turner at Denver Oct. 7, 2007
 - Keith Lincoln at Oakland Sept. 30, 1962

Keith Lincoln at Kansas City Oct. 20, 1963 **RUSHING ATTEMPTS**

Most Seasons Leading League

1 Paul Lowe, 1965

Most, Career

2.880 LaDainian Tomlinson, 2001-09 1,059 Melvin Gordon, 2015-19

1,031 Marion Butts, 1989-93

372 LaDainian Tomlinson, 2002 348 LaDainian Tomlinson, 2006

343 Natrone Means, 1994

Most. Season

- Most. Game 39 LaDainian Tomlinson at Oakland Oct. 20, 2002 Marion Butts at Kansas City Dec. 17, 1989
 - (3x) Last: L. Tomlinson at Oak. Nov. 21, 2004 L. Tomlinson vs. Washington, Sept. 9, 2001
 - Gary Brown at Oakland, Oct. 5, 1997

PASS ATTEMPTS

Most Seasons Leading League

1 Philip Rivers, 2015

Most, Career

7,591 Philip Rivers, 2004-19

5,604 Dan Fouts, 1973-87

3,640 John Hadl, 1962-72

Most, Season

661 Philip Rivers, 2015

609 Dan Fouts, 1981

591 Philip Rivers, 2019

Most, Game

Philip Rivers at Green Bay Oct. 18, 2015

Philip Rivers vs. Oakland Oct. 25, 2015

Mark Herrmann at Kansas City Dec. 22, 1985

Dan Fouts vs. Miami Nov. 18 1984 (OT)

PASS COMPLETIONS

Most Seasons Leading League

1 Philip Rivers, 2015

Most, Career

4,908 Philip Rivers, 2004-19

3,297 Dan Fouts, 1973-1987

1,824 John Hadl, 1962-1972

Most, Season

437 Philip Rivers, 2015

390 Philip Rivers, 2019

Philip Rivers, 2014

Most, Game

Philip Rivers at Green Bay Oct. 18, 2015

Philip Rivers vs. Oakland Oct. 25, 2015

Justin Herbert vs. N.Y. Jets Nov. 22, 2020 Mark Herrmann at Kansas City Dec. 22, 1985 Dan Fouts vs. Miami Nov. 18, 1984 (OT)

Most Consecutive

Philip Rivers vs. Arizona Nov. 25, 2018

Philip Rivers vs. Detroit Sept. 13, 2015 and at Cincinnati Sept. 20, 2015

Philip Rivers vs. Detroit Sept. 13, 2015 20

COMPLETION PERCENTAGE

Most Seasons Leading League

Philip Rivers, 2013

Highest, Career (minimum 500 att.)

.647 Philip Rivers, 2004-19

Drew Brees, 2001-05 .622

Dan Fouts, 1973-87

Highest, Season (minimum 140 att.)

.695 Philip Rivers, 2013

Philip Rivers, 2018 .683

Justin Herbert, 2020 .669

Highest, Game (minimum 20 att.)

Philip Rivers vs. Ariz. Nov. 25, 2018 (28 of 29) .966

.900 Philip Rivers vs. K.C. Nov. 1, 2012 (18 of 20)

Drew Brees vs. Oak. Oct. 31, 2004 (22 of 25)

PASSING YARDS

Most Seasons Leading League

4 Dan Fouts, 1979, 1980, 1981, 1982

John Hadl, 1965, 1968, 1971

Philip Rivers, 2010

Most, Career

59,271 Philip Rivers, 2004-19

43,040 Dan Fouts, 1973-87

26,938 John Hadl, 1962-72

Most, Season

4,802 Dan Fouts, 1981

4,792 Philip Rivers, 2015

4,715 Dan Fouts, 1980

Most, Game

503 Philip Rivers at Green Bay Oct. 18, 2015

Philip Rivers at Seattle Sept. 26, 2010 Dan Fouts at San Francisco Dec. 11, 1982 Dan Fouts vs. New York Giants Oct. 19, 1980

Most Games 300 Yards or More, Career

Philip Rivers, 2004-19

Dan Fouts, 1973-87 51

John Hadl, 1962-72

Most Games 300 Yards or More, Season

Philip Rivers, 2015, 2019 Dan Fouts, 1980

Dan Fouts, 1981, 1985

Justin Herbert, 2020

Philip Rivers, 2017, 2016, 2012, 2011, 2010 Dan Fouts, 1979

Most Consecutive Games, 300 Yards or More

5 Philip Rivers, 2015

Dan Fouts, 1980-81, 1979

Philip Rivers, 2017, 2016, 2010-11 Dan Fouts, 1985, 1980 John Hadl, 1967

Most Games 400 Yards or More, Career

11 Philip Rivers, 2004-18

Dan Fouts, 1973-87

Jim Harbaugh, 1999-00

Longest Completion

99t Stan Humphries at Seattle Sept. 18, 1994

Jack Kemp at Denver Nov. 12, 1961

Ed Luther vs. Chicago Dec. 3, 1984

TOUCHDOWN PASSES

Most Seasons Leading League

2 John Hadl, 1968, 1971

Dan Fouts, 1981, 1982 Philip Rivers, 2008 (tied with Drew Brees)

Most, Career

397 Philip Rivers, 2004-19

Dan Fouts, 1973-87

201 John Hadl, 1962-72

Most, Season

Philip Rivers, 2008 34

33 Philip Rivers, 2016

Dan Fouts, 1981

Philip Rivers, 2013, 2018 32 Most, Game

6 Dan Fouts at Oakland Nov. 22, 1981

(4x), Last: Drew Brees vs. Oak. Oct. 31, 2004

(29x), Last: Justin Herbert at N.O. Oct. 12, 2020

Most Consecutive Games

28 Philip Rivers, 2012-14

Philip Rivers, 2017-18 27

23 Philip Rivers, 2009-10

INTERCEPTIONS THROWN

Most Seasons Leading League

1 Philip Rivers, 2016 John Hadl, 1968

Most, Career

242 Dan Fouts, 1973-87

John Hadl, 1962-72

198 Philip Rivers, 2004-19

Most, Season

John Hadl, 1968 32

John Hadl, 1972 26

25 John Hadl, 1971 Jack Kemp, 1960

Most, Game

Ed Luther vs. Washington Oct. 31, 1983 John Hadl vs. Kansas City Dec. 8, 1968

(9x), Last: C. Whelihan at Sea. Dec. 13, 1998

(33x), Last: Philip Rivers vs. KC. Nov. 18, 2019

Fewest, Season (minimum 150 att.)

3 Ed Luther, 1984 (151 att.)

Doug Flutie, 2003 (167 att.) John Friesz, 1993 (238 att.)

Stan Humphries, 1997 (225 att.)

Most Consecutive Attempts, None Intercepted

Drew Brees, Oct. 17-Dec. 5, 2004

Philip Rivers, Nov. 27-Dec. 24, 2011

Dan Fouts, Sept. 27-Oct. 25, 1981 Lowest Percentage, Season (minimum 150 att.)

Philip Rivers, 2017 John Friesz, 1993

Drew Brees, 2004 .018 Philip Rivers, 2009 .019

PASSER RATING

Most Seasons Leading League

1 Philip Rivers, 2008

Highest, Career (minimum 500 att.)

95.1 Philip Rivers, 2004-19

Drew Brees, 2001-05 84.9

80.2 Dan Fouts, 1973-87

Highest, Season (minimum 300 att.)

105.5 Philip Rivers, 2013, 2008, 2018

104.8 Drew Brees, 2004

104.4 Philip Rivers, 2009

Highest, Game (minimum 20 att.)

157.1 Dan Fouts at Cleveland Sept. 7, 1981

Philip Rivers at Jacksonville Dec. 8, 2019

153.1 Drew Brees vs. Oakland Oct. 31, 2004

RECEIVING YARDS

Most Seasons Leading League

3 Lance Alworth, 1965, 1966, 1969

Most, Career

11,841 Antonio Gates, 2003-18

9,584 Lance Alworth, 1962-70

9,203 Charlie Joiner, 1976-86

Most, Season

1,602 Lance Alworth, 1965

1,393 Keenan Allen, 2017

Lance Alworth, 1966 1,383

Most, Game

260 Wes Chandler vs. Cincinnati Dec. 20, 1982

Wes Chandler vs. Seattle Sept. 15, 1985 Lance Alworth at Kansas City Oct. 20, 1963

Average per Catch, Career (minimum 250 rec.)

Lance Alworth, 1962-70

18.6 Gary Garrison, 1966-76

Vincent Jackson, 2005-11 Average per Catch, Season (minimum 35 rec.)

23.2 Lance Alworth, 1965

22.9 Gary Garrison, 1970

21.2 Gary Garrison, 1968, 1971

Longest Reception

99t Tony Martin at Seattle Sept. 18, 1994

Keith Lincoln at Denver Nov. 12, 1961 Bobby Duckworth at Chicago Dec. 3, 1984

RECEPTIONS Most Seasons Leading League

3 Lance Alworth, 1966, 1968, 1969

2 Kellen Winslow, 1980, 1981

Most, Career Antonio Gates, 2003-18 955

Keenan Allen, 2013-20 623

586 Charlie Joiner, 1976-86 Most, Season

104 Keenan Allen, 2019

Keenan Allen, 2017

100

LaDainian Tomlinson, 2003 Most, Game

Keenan Allen vs. N.Y. Jets Nov. 22, 2020 16 15 Austin Ekeler vs. Denver Oct. 6, 2019 Keenan Allen vs. Detroit Sept. 13, 2015

Kellen Winslow at Green Bay Oct. 7, 1984 Keenan Allen at Pittsburgh Dec. 2, 2018 Keenan Allen at Green Bay Oct. 18, 2015 David Boston at Jacksonville Oct. 5, 2003

Kellen Winslow vs. Kansas City Dec. 11, 1983 **Most Consecutive Games With a Catch**

96 Lance Alworth, 1962-69

Antonio Gates, 2003-08 80 Charlie Joiner, 1978-84

RECEIVING TOUCHDOWNS

Most Seasons Leading League

3 Lance Alworth, 1964, 1965, 1966

Most, Career

- 116 Antonio Gates, 2003-18
- Lance Alworth, 1962-70
- 58 Gary Garrison, 1966-76

Most, Season

- 14 Tony Martin, 1996 Lance Alworth, 1965
- (5x), Last: Antonio Gates, 2004
- Antonio Gates, 2014 Gary Garrison, 1970

Most, Game

- K. Winslow at Oakland Nov. 22, 1981 5
- Lance Alworth at Denver Dec. 1, 1968
- (14x) Last: D. Woodhead vs. Mia. Dec. 20, 2015

Most Consecutive Games

- Antonio Gates, 2009-10 Lance Alworth, 1963
- John Jefferson, 1980 Lance Alworth, 1964, 1967
- Keenan Allen, 2020, 2018 Lance Alworth, 1965-66

SCRIMMAGE YARDS

Most, Career

- 16,445 LaDainian Tomlinson, 2001-09
- 11,841 Antonio Gates, 2003-18
- 9,721 Lance Alworth, 1962-70

Most, Season

- 2,370 LaDainian Tomlinson, 2003
- LaDainian Tomlinson, 2006 2,323
- 2,172 LaDainian Tomlinson, 2002

Most, Game

- LaDainian Tomlinson vs. Denver Dec. 1, 2002 271
- 261 Melvin Gordon vs. Tennessee Nov. 6, 2016
- LaDainian Tomlinson vs. Oakland Dec. 28, 2003 Wes Chandler vs. Cincinnati Dec. 20, 1982

INTERCEPTIONS BY

Most Seasons Leading League

1 Casey Hayward, 2016 Antonio Cromartie, 2007

Most, Career

- Gill Byrd, 1983-92 42
- 29 Dick Harris, 1960-65
- 26 Rodney Harrison, 1994-02

Most, Season

- 10 Antonio Cromartie, 2007
- Charlie McNeil, 1961
- 8 (4x) Last: Ryan McNeil, 2001

Most, Game

- A. Cromartie vs. Indianapolis Nov. 11, 2007 Dwayne Harper vs. Oakland Nov. 27, 1995 Pete Shaw at Cincinnati Nov. 2, 1980 Clarence Duren at Miami Oct. 30, 1977 Chris Fletcher at Denver Nov. 30, 1975 Joe Beauchamp vs. Denver Sept. 24, 1972 Leslie Duncan at Oakland Sept. 25, 1966 Bud Whitehead at Buffalo Oct. 10, 1965 Dick Harris at Buffalo Nov. 17, 1963 Charlie McNeil vs. Houston Sept. 24, 1961 C. McNeil vs. New York Titans Dec. 18, 1960
- 2 (85x) Last: D. King at Browns Oct. 15, 2018

Most Consecutive Games

- 5 Charlie McNeil, 1961
- (4x) Last: Greg Jackson, 1998
- (18x) Last: Stephen Cooper, 2008

INTERCEPTION RETURN YARDS

Most Seasons Leading League

1 Charlie McNeil, 1961

Most, Career

- 546 Gill Byrd, 1983-92
- Charlie McNeil, 1960-64 502
- Kenny Graham, 1964-69 477

Most, Season

- 349 Charlie McNeil, 1961
- Stanley Richard, 1994 224
- Vencie Glenn, 1987 166

Most, Game

- Charlie McNeil vs. Houston, Sept. 24, 1961 177
- 106 Woodrow Lowe vs. Pittsburgh, Nov. 18, 1979 Vencie Glenn vs. Denver, Nov. 29, 1987 103

Longest Return

- Vencie Glenn vs. Denver, Nov. 29, 1987 103t
- Donald Frank at L.A. Raiders, Oct. 31, 1993
- 100t Leslie Duncan vs. Kansas City, Oct. 15, 1967

INTERCEPTION RETURN TOUCHDOWNS

Most, Career

- Kenny Graham, 1964-69 Dick Harris, 1960-65
- Woodrow Lowe, 1976-86
- Eric Weddle, 2007-15 Joe Beauchamp, 1966-75

Most, Season

- Dick Harris, 1961 3
- (9x) Last: Demorrio Williams, 2012
- (76x) Last: Tevaughn Campbell, 2020

Most, Game

1 (97x) Last: Tevaughn Campbell vs. N.Y. Jets Nov. 22, 2020

SACKS

Most Seasons Leading League

1 Shawne Merriman, 2006

Most, Career

- 105.5 Leslie O'Neal, 1986-95
- 69.5 Shaun Phillips, 2004-12
- 67.0 Gary Johnson, 1975-84

Most, Season

- 17.5 Gary Johnson, 1980
- 17.0 S. Merriman, 2006 Leslie O'Neal, 1992 Steve DeLong, 1969
- 15.5 Fred Dean, 1978

Most, Game (since 1982)

- Leslie O'Neal vs. Dallas Nov. 16, 1986
- (5x) Last: A. Barnes vs. Balt. Dec. 18, 2011
- (3x) Last: Kendall Reyes at N.Y.J. Dec. 23, 2012 3.5

PUNTS

Most, Career

- 771 Darren Bennett, 1995-03
- Mike Scifres, 2003-15 756
- Dennis Partee, 1968-75 519

Most, Season

- 95 Darren Bennett, 1998
- 92 Darren Bennett, 2000
- Darren Bennett, 1997, 1999 89

Most, Game

- 11 (5x), Last: D. Bennett at Oak. Oct. 11, 1998
- (10x) Last: D. Kaser at Jax Nov. 12, 2017
- (14x), Last: D. Kaser at NYJ Dec. 24, 2017

PUNT YARDS

Most, Career

- 34,152 Mike Scifres, 2003-15
- 33,776 Darren Bennett, 1995-03
- 21,417 Dennis Partee, 1968-75

Most, Season

- 4,248 Darren Bennett, 2000
- 4,174 Darren Bennett, 1998
- 3,972 Darren Bennett, 1997

Most, Game

- 522 Darren Bennett at Oakland Oct. 11, 1998
- Mike Scifres at Denver Nov. 18, 2012 493
- 492 Dennis Partee at Kansas City Nov. 10, 1974

Longest Punt

- Paul Maguire vs. Dallas Nov. 19, 1961 82
- 73 Dennis Partee at Denver Oct. 17, 1971
 - Mike Scifres at Buffalo, Sept. 21, 2014

PUNTING AVERAGE

Highest, Career (minimum 100 att.)

- 47.4 Drew Kaser, 2016-18
- Mike Scifres, 2003-15 45.2

Darren Bennett, 1995-03 Highest, Season (minimum 50 att.)

- 48.3 Mike Scifres, 2012
- Drew Kaser, 2017 48.1
- Mike Scifres, 2010 467

Highest, Game (minimum 4 att.)

- Mike Scifres at St. Louis Oct. 17, 2010 Darren Bennett at Pittsburgh Oct. 1, 1995
- Drew Kaser at Denver Oct. 30, 2016 57.0 Mike Scifres vs. Kansas City Oct. 19, 2014
- Darren Bennett at Kansas City Sept. 17, 2000 56.7 Darren Bennett at Denver Oct. 6, 1996

PUNT RETURN YARDS

Most Seasons Leading League

1 Leslie "Speedy" Duncan, 1965

Most, Career

- 2,388 Mike Fuller, 1975-80
- 1,651 Leslie "Speedy" Duncan, 1964-70
- 1,407 Darrien Gordon, 1983-96

Most, Season

- 537 Darrien Gordon, 1996
- Eric Metcalf, 1997
- Darrien Gordon, 1994 475

Most, Game

- 168 Eric Metcalf at Cincinnati Nov. 2, 1997
- Mike Fuller at Buffalo Nov. 21, 1976 Andre Coleman at Phil. Sept. 17, 1995

133 **Longest Return**

- 95t L. Duncan vs. New York Jets, Nov. 24, 1968
- 90t Darrien Gordon at L.A. Raiders, Sept. 25, 1994
- A. Coleman at Philadelphia, Sept. 17, 1995 Mike Fuller at New Orleans, Oct. 9, 1977

PUNT RETURN AVERAGE

Most Seasons Leading League

2 Leslie "Speedy" Duncan, 1965, 1966

Highest, Career (minimum 50 ret.)

- 13.7 Darrien Gordon, 1993-96 Leslie "Speedy" Duncan, 1964-70
- Mike Fuller, 1975-80 11.3

14.9

- Highest, Season (minimum 20 ret.) 15.5 Leslie "Speedy" Duncan, 1965 Darrien Gordon, 1996
 - Desmond King, 2018 13.2 (4x), Last: Darrien Gordon, 1994

PUNT RETURN TOUCHDOWNS

Most, Career

- 4 Leslie "Speedy" Duncan, 1964-70
- 3 Eric Metcalf, 1997 Darrien Gordon, 1993-96
- 2 (5x) Last: Desmond King, 2017-19

Most, Season

- 3 Eric Metcalf, 1997
- 2 (3x) Last: Darrien Gordon, 1994
- 1 (19x) Last: Desmond King, 2019

Most, Game

- 2 Eric Metcalf at Cincinnati, Nov. 2, 1997
- 1 (25x) Last: D. King vs. Denver, Oct. 6, 2019

PUNT RETURNS

Most Seasons Leading League

1 Leslie Duncan, 1965

Most, Career

- 212 Mike Fuller, 1975-80
- 138 Leslie "Speedy" Duncan, 1964-70
- 124 Lionel James, 1984-88

Most, Season

- 46 Mike Fuller, 1979
- 45 Eric Metcalf, 1997
- 39 Mike Fuller, 1978

Most, Game

- 8 (4x) Last: Leon Johnson at Det. Dec. 7, 2003
- 7 (4x) Last: Mike Fuller at Hou. Dec. 17, 1978
- 6 (9x) Last: J. Herndon vs. Miami Dec. 20, 2015

Most Fair Catches, Season

- 25 Travis Benjamin, 2017
- 24 Kenny Graham, 1969
- 19 Chris Penn, 1999
- Darrien Gordon, 1994

Most Fair Catches, Game

- 6 Phil McConkey at Kansas City Dec. 17, 1989
- 5 Jeff Graham at Oakland Sept. 3, 2000 Kenny Graham vs. Cincinnati Oct. 4, 1969 Travis Benjamin vs. Denver Oct. 22, 2017

KICKOFF RETURN YARDS

Most, Career

- 6,469 Darren Sproles, 2005-10
- 3,997 Ronney Jenkins, 2000-02
- 3,914 Andre Coleman, 1994-96

Most, Season

- 1,541 Ronney Jenkins, 2001
- 1,531 Ronney Jenkins, 2000
- 1,528 Darren Sproles, 2005

Most, Game

- 250 Ronney Jenkins, at Oakland Nov. 18, 2001
- 221 Ronney Jenkins vs. N.O. Sept. 10, 2000
- 215 Richard Goodman at Oakland Jan. 1, 2012

Longest Return

- 105t Richard Goodman at Oakland Jan. 1, 2012103t Darren Sproles at Denver Sept. 14, 2008
 - Keith Lincoln vs. N.Y. Titans Sept. 16, 1962
- 99t Micheal Spurlock vs. Oakland Dec. 30, 2012

KICKOFF RETURN AVERAGE

Highest, Career (minimum 75 ret.)

- 25.3 Leslie "Speedy" Duncan, 1964-70
- 25.1 Darren Sproles, 2005-10
- 24.2 Ronney Jenkins, 2000-02

Highest, Season (minimum 10 ret.)

- 29.7 Antonio Cromartie, 2006
- 28.4 Keith Lincoln, 1962
- 28.0 Leslie "Speedy" Duncan, 1969

KICKOFF RETURN TOUCHDOWNS

Most, Career

- 4 Andre Coleman, 1994-96
- 3 Ronney Jenkins, 2000-02
- 2 Darren Sproles, 2005-08 Anthony Miller, 1988-93

Most, Season

- 2 (3x) Last: Ronney Jenkins, 2001
- 1 (13x) Last: Micheal Spurlock, 2012

Most. Game

1 (19x) Last: M. Spurlock vs. Oak. Dec. 30, 2012

KICKOFF RETURNS

Most, Career

- 258 Darren Sproles, 2005-10
- 166 Andre Coleman, 1994-96
- 165 Ronney Jenkins, 2000-02

Most, Season

- 67 Ronney Jenkins, 2000
- 63 Darren Sproles, 2005
- 62 Andre Coleman, 1995

Most, Game

- 8 (5x) Last: D. Sproles at N.O. (at London) Oct. 26, 2008
- 7 (13x) Last: D. Sproles vs. Denver Oct. 19, 2009
- 6 (36x) Last: R. Goodman at Oakland Jan. 1, 2012

COMBINED KICKOFF AND PUNT RETURN YARDS

Most, Career

- 7,404 Darren Sproles, 2005-10
- 5,037 Leslie "Speedy" Duncan, 1964-70
- 4,240 Andre Coleman, 1994-96

Most, Season

- 1,737 Andre Coleman, 1995
- 1,636 Darren Sproles, 2005
- 1,625 Darren Sproles, 2008

COMBINED KICKOFF AND PUNT RETURNS

Most, Career

- 372 Darren Sproles, 2005-10
- 289 Mike Fuller, 1975-80
- 272 Leslie "Speedy" Duncan, 1964-70

Most, Season

- 90 Andre Coleman, 1995
- 81 Darren Sproles, 2005
- 30 Darren Sproles, 2009

SERVICE

Most Seasons, Active Player

- 17 David Binn, 1994-10
- 16 Philip Rivers, 2004-19
- Antonio Gates, 2003-18
- 15 Dan Fouts, 1973-87
- Russ Washington, 1968-82 14 Don Macek, 1976-89
- Doug Wilkerson, 1971-84

Most Games

- 256 David Binn, 1994-10
- 236 Antonio Gates, 2003-18
- 228 Philip Rivers, 2004-19
- 200 Junior Seau, 1990-02
 - Russ Washington, 1968-82

Most Consecutive Games

- 225 Philip Rivers, 2005-19
- 179 David Binn, 1994-10
- 178 Russ Washington, 1968-80

Most Consecutive Starts

- 224 Philip Rivers, 2006-19
- 148 Russ Washington, 1970-80
- 148 Russ Washington, 1970-140 Walt Sweeney, 1964-73

† indicates 9-game strike season

GAMES WON

Most, Season

- 14 2006
- 2009 13
- 1961, 1979, 2004, 2018 12

Fewest, Season

- 1 2000
- 2 1973, 1975
- 4 1962, 1972, 1986, 1991, 1997, 2003, 2015

Most Consecutive

- 15 Nov. 27, 1960-Dec. 3, 1961
- Oct. 25, 2009-Jan. 3, 2010
 - Oct. 29, 2006-Sept. 9, 2007
- 8 (4x) Last: Oct. 24-Dec. 19, 2004

Most Consecutive at Home

- 10 Nov. 5, 1978-Nov. 25, 1979
- Sept. 17, 2006-Sept. 9, 2007 Nov. 27, 1960-Dec. 9, 1961
- 8 Oct. 4, 1992-Sept. 19, 1993

Most Consecutive on Road

- 11 Oct. 2, 1960-Nov. 12, 1961
- Oct. 25, 2009-Dec. 25, 2009 Nov. 4, 1979-Sept. 28, 1980 Oct. 14, 2018 -Dec. 30, 2018
- Jan. 2, 1994-Oct. 16, 1994

Most Consecutive at Start of Season

- 11 1961
- 1994 6
- 4 1966, 1980, 2002

GAMES LOST

Most, Season

- 15 2000
- 1975, 1986, 1991, 1997, 2003, 2015
- 1973, 1998, 2001, 2016, 2019 11

Fewest, Season

- 2 1961, 1965, 2006
- 2009, 1963, 1982[†]
- 4 1960, 1979, 2004

Most Consecutive

- 11 Sept. 3, 2000-Nov. 19, 2000 Sept. 21, 1975-Nov. 30, 1975
- (3x) Last: Dec. 8, 2002-Oct. 5, 2003
- 8 (5x) Last: Dec. 4, 2016-Sept. 24, 2017

Most Consecutive at Home

- 7 Nov. 13, 2016-Oct 1, 2017
- 6 (3x) Last: Nov. 13, 2016-Sept. 24, 2017
- 5 (6x) Last: Nov. 13, 2016-Sept. 17, 2017

Most Consecutive on Road

- 11 Oct. 6, 1985-Oct. 26, 1986
- 8 (3x) Last: Sept. 3, 2000-Dec. 17, 2000
- Nov. 10, 2002-Oct. 5, 2003
- Sept. 20, 1998-Dec. 27, 1998

Most Consecutive on Road Without Victory (Ties incl.)

14 Nov. 22, 1970-Nov. 19, 1972

POINTS

Most, Season

- 492 2006
- 478 1981
- 467 1985

Most, Game

- 58 vs. Denver, Dec. 22, 1963
- 55 at Oakland, Nov. 22, 1981
 - vs. Denver, Oct. 20, 1968
- 54 vs. Buffalo, Nov. 19, 2017

Most Game, Both Teams

- 98 vs. Pittsburgh, Dec. 8, 1985
- 93 vs. N.Y. Titans, Dec. 18, 1960
- 90 at Cincinnati, Nov. 12, 2006

Most, Half

- 42 Nov. 12, 2006 at Cincinnati (second half)
- Nov. 5, 1961 vs. N.Y. Titans (second half)
- Nov. 19, 2017 vs. Buffalo (first half)

Most. Quarter

28 vs. Arizona Nov. 25, 2018 (second quarter) at Kansas City Nov. 15, 1964 (second quarter) vs. N.Y. Titans Nov. 5, 1961 (third quarter) vs. Houston Sept, 24, 1961 (second quarter)

Most, Quarter, Both Teams

38 at Denver Sept. 14, 2008 (second quarter) at Kansas City Oct. 19, 1986 (second quarter) at Denver Oct. 6, 1963 (second quarter) at Boston Oct. 7, 1961 (second quarter)

Fewest, Season

- 188 1973
- 189 1975
- 212 1974

Fewest, Game

0 (29x) Last: vs. New England Dec. 6, 2020

Most Consecutive Games Not Shutout

- 241 Nov. 7, 1999-Oct. 23, 2014
- 114 Oct. 4, 1992-Oct. 24, 1999
- 105 Sept. 7, 1962-Oct. 26, 1969
- 98 Nov. 16, 2014-Nov. 29, 2020

TOUCHDOWNS

Most, Season

- 61 1981
- 60 1985
- 59 2006

Most. Game

- 8 vs. Pittsburgh Dec. 8, 1985 at Oakland Nov. 22, 1981
- (8x) Last: vs. Denver Dec. 28, 2008
- 6 (37x) Last: at Jacksonville Dec. 8, 2019

Fewest, Season

- 22 1973, 1975
- 23 1998
- 25 1977, 1999

POINTS AFTER TOUCHDOWN

Most, Season

- 58 2006
- 55 1981
- 54 2004

Most, Game

- (7x) Last: vs. Denver Dec. 28, 2008
- (30x) Last: at Jacksonville Dec. 8, 2019
- (52x) Last: at Cleveland Oct. 15, 2018

Fewest, Season

- 19 1973, 1998
- 1975 20
- 21 1977

TWO-POINT CONVERSIONS

Most, Season

- 6 2018
- 1994
- 1962, 1963, 1968, 1998, 2003, 2008, 2010, 2 2015

Most, Game - (since 1994)

- (2x) Last: Antonio Gates and Melvin Gordon vs. K.C. Sept. 9, 2018
- (20x) Last: Keenan Allen at Buffalo Nov. 29, 2020

Most Attempts, Season

- 8 2018
- 7 1994
- 2008
- 1995, 1998, 2000, 2020

Most Attempts, Game - (since 1994)

- 3 (2x) Last: vs. Kansas City Sept. 9, 2018
- 2 (5x) Last: vs. Kansas City Sept. 9, 2018
 - (39x) Last: vs Kansas City Nov. 18, 2019

FIELD GOALS

Most, Season

- 34 1994, 2013
- 32 2009
- 1993, 1999

Most. Game

- (3x) Last: at Oakland Oct. 5, 1997
- (11x) Last: at Oakland Sept. 10, 2012
- (36x) Last: vs. Green Bay Nov. 3, 2019

Most Attempts, Season

- 43 2001
- 40 1993
- 38 1994

Most Attempts, Game

- at N.Y. Jets Oct. 8, 1966
- (6x) Last: vs. Buffalo Nov. 19, 2017
- (27x) Last: vs. Green Bay, Nov. 3, 2019

Most, Game, Both Teams

- 9 vs. Kansas City Sept. 29, 1996
- at Indianapolis Nov. 3, 1996 vs. New England Nov. 9, 1975
- (15x) Last: at Atlanta Oct. 23, 2016

Most Attempts, Game, Both Teams

- (4x) Last: vs. Seattle Dec. 12, 1999 10
- (3x) Last: vs. Denver Dec. 1, 2002
- 8 (22x) Last: at Atlanta Oct. 23, 2016

Fewest Made, Season

- 6 1974
- 10 1976
- 12 1964, 1970, 1973, 1975

Fewest Attempts, Season

- 16 1974
- 19 1970
- 1962, 1976, 1988, 2003 20

FIRST DOWNS

Most, Season

- 380 1985
- 379 1981

374 1984

- Most. Game
 - 35 at Kansas City Oct. 19, 1986 vs. Miami Nov. 18, 1984 (OT)
 - vs. Cincinnati Dec. 20, 1982 at Philadelphia Sept. 15, 2013

vs. Oakland Oct. 31, 2004

- Most, Game, Both Teams
 - 62 vs. Seattle Sept. 15, 1985 58 vs. Seattle Dec. 29, 2002 (OT) at Cincinnati Sept. 22, 1985
 - vs. Miami Nov. 18, 1984 (OT) at New England, Sept. 18, 2011

at San Francisco Dec. 11, 1982

- Fewest, Season
 - 198 1973, 1975
 - 208 1961

217 1962

- **Fewest. Game**
 - 3 at Denver Nov. 30, 1975 at Denver Nov. 16, 2003
 - vs. Oakland Oct. 5, 1970 vs. Pittsburgh Dec. 24, 2000

at Seattle Nov. 22, 1987

- Most by Rushing, Season
 - 137 2006
 - 131 2004 127 1965, 1981
- Most by Rushing, Game
 - 19 vs. Oakland Nov. 27, 1960
 - 18 vs. Houston Oct. 3, 1965 (3x) Last: vs. Denver, Dec. 28, 2008 17
- **Fewest by Rushing, Game** 0 vs. Oakland Dec. 5, 2010
 - at Oakland Nov. 14, 1999 (17x) Last: at Indianapolis Sept. 25, 2016

2 (51x) Last: at Chicago Oct. 27, 2019 Most by Passing, Season

- 259 1985
- 244 1980
- 240 1984

Most by Passing, Game	Fewest Yards, Game	Fewest Touchdowns, Season
27 vs. Seattle Sept. 15, 1985	2 vs. Boston Dec. 17, 1961	7 1975
26 at Green Bay Oct. 18, 2015	3 vs. Dallas Texans Nov. 19, 1961	9 1973
23 vs. Cincinnati Dec. 20, 1982 vs. N.Y. Giants Oct. 19, 1980	11 vs. Buffalo Nov. 20, 1960 Most Touchdowns, Season	11 1977, 1988, 1998 Most Touchdowns, Game
Fewest by Passing, Season	32 2006	7 at Oakland Nov. 22, 1981
89 1975	26 1981	5 (9x) Last: vs. Oakland Oct. 31, 2004
93 1973	25 1979	4 (31x) Last: at New Orleans Oct. 12, 2020
110 1961	Fewest Touchdowns, Season	Most Had Intercepted, Season
Fewest by Passing, Game	4 2012, 2015	34 1962, 1998
0 at Kansas City Sept. 20, 1998 1 at Denver Nov. 30, 1975 (OT)	5 1997 6 2014	33 1968, 1983, 1986 30 1964, 1973, 1978, 1985, 2000
2 (3x) Last: at Denver Nov. 16, 2003	Most Touchdowns, Game	Most Had Intercepted, Game
Most by Penalty, Season	5 (4x) Last: vs. Denver Dec. 28, 2008	7 at Seattle Dec. 13, 1998
39 2013, 2019	4 (22x) Last: at Tennessee Dec. 25, 2009	vs. Kansas City Dec. 8, 1968
37 2004, 2014	3 (47x) Last: at Cleveland Oct. 15, 2018	6 (6x) Last: vs. Green Bay Oct. 24, 1999
36 2016	BUGUING AVERAGE	5 (14x) Last: at Denver Dec. 27, 1987
Most by Penalty, Game	RUSHING AVERAGE	Fewest Had Intercepted, Season 8 2004
7 (3x) Last: vs. Tennessee Nov. 13, 2016 6 (5x) Last: at Baltimore Nov. 30, 2014	Highest, Season 5.6 1963	9 2006
5 (21x) Last: vs. N.Y. Jets Nov. 22, 2020	5.1 2003	10 2009
Fewest by Penalty, Season	4.9 2006	
11 1975	Highest, Game	SACKED ATTEMPTING TO PASS
12 1964	8.52 vs. N.Y. Jets Dec. 24, 1967	Most Times, Season
13 1968	8.44 vs. Denver Dec. 22, 1963	57 1970
NET YARDS GAINED	8.26 vs. Cleveland Nov. 5, 2006	53 2000 51 1997
Most, Season	PASSING	Fewest Times, Season
6,744 1981	Most Attempts, Season	11 1967
6,535 1985	667 2015	12 1982 [†]
6,410 1980	662 1984	18 1968, 2017
Most, Game	635 1983	Most Times Sacked Opponent, Season
661 vs. Cincinnati Dec. 20, 1982	Most Attempts, Game	62 1986
593 vs. L.A. Raiders Nov. 10, 1985 581 vs. Denver Oct. 20, 1968	65 at Green Bay Oct. 18, 2015 at Kansas City Oct. 19, 1986	61 2006 60 1980
Most, Game, Both Teams	58 vs. Oakland Oct. 25, 2015	Most Times Sacked Opponent, Game
1,102 vs. Cincinnati Dec. 20, 1982	at Kansas City Dec. 22, 1985	11 at New York Jets Dec. 23, 2012
1,057 vs. Denver Oct. 20, 1968	56 vs. Miami Nov. 18, 1984, (OT)	vs. Dallas Nov. 16, 1986
1,050 at Philadelphia Sept. 15, 2013	Fewest Attempts, Season	10 vs. Green Bay Sept. 24, 1978
Fewest, Season	337 1975	9 (5x) Last: at Cleveland Dec. 24, 2016
3,411 1975 7,622 1077	338 1982 [†]	PUNTS
3,622 1973 3,953 1970	349 1974 Fewest Attempts, Game	Most, Season
Fewest, Game	6 at Cleveland Dec. 19, 2004	95 1998
70 at Denver Nov. 2, 1969	10 vs. Kansas City Dec. 18, 1988	92 2000
93 vs. Oakland Oct. 5, 1975	11 (2x) Last: vs. Houston Oct. 28, 2007	90 1997
96 at Denver Nov. 16, 2003	Most Completions, Season	Most, Game
Most Total Offensive Plays, Season	442 2015	11 (5x) Last: at Oakland Oct. 11, 1998
1,154 1984 1,135 1980	401 1984 386 1985	10 (11x) Last: at Jacksonville Nov. 12, 2017 9 (12x) Last: at New York Jets Dec. 24, 2017
1,129 1981	Most Completions, Game	Fewest, Season
Fewest Total Offensive Plays, Season	43 at Green Bay Oct. 18, 2015	23 1982 [†]
617 1982 [†]	38 vs. Oakland Oct. 25, 2015	45 1972
753 1963	37 (4x) Last: vs. N.Y. Jets Nov. 22, 2020	47 2011
759 1964	Fewest Completions, Game	Fewest, Game
RUSHING	1 at Kansas City Sept. 20, 1998 3 vs. Oakland Oct. 5, 1975	0 (7x) Last: at Miami Sept. 29, 2019 1 (35x) Last: vs. Kansas City, Jan. 1, 2017
Most Attempts, Season	4 at Cleveland Dec. 19, 2004	2 (79x) Last: vs. Minnesota, Dec. 15, 2019
590 1978	vs. Kansas City Nov. 2, 1986	Fewest, Game, Both Teams
525 2004	Most Net Yards Gained, Season	1 (2x) Last: at Oakland Jan. 1, 2012
522 2006	4,870 1985	2 (7x) Last: vs. Kansas City Jan. 1, 2017
Most Attempts, Game	4,739 1981	3 (16x) Last: at Rams, Sept. 23, 2018
58 vs. Oakland, Nov. 20, 1977 53 (4x) Last: vs. Detroit Dec. 16, 2007	4,661 1983 Most Net Yards Gained, Game	PUNT YARDS
51 at Kansas City Sept. 12, 1983	494 vs. Seattle Sept. 15, 1985	Most, Season
Fewest Attempts, Season	488 at Green Bay Oct. 18, 2015	4,248 2000
267 1982 [†]	486 vs. Cincinnati Dec. 20, 1982	4,174 1998
351 2000	Fewest Net Yards Gained, Season	3,972 1997
361 1966	1,610 1975	Most, Game
Most Yards, Season 2,578 2006	1,808 1973 2,244 1977	522 at Oakland Oct. 11, 1998 493 at Denver Nov. 18, 2012
2,257 1990	Fewest Net Yards Gained, Game	493 at Deriver Nov. 18, 2012 492 at Kansas City Nov. 10, 1974
2,248 1991	-22 vs. Oakland Oct. 5, 1975	Fewest, Season
Most Yards, Game	-19 at Kansas City Sept. 20, 1998	868 1982 [†]
289 vs. Denver Dec. 28, 2008	7 at Washington Sept. 16, 1973	1,813 1972
287 vs. N.Y. Jets Oct. 13, 1963	Most Touchdowns, Season	2,234 2011
274 vs. Detroit Dec. 16, 2007	37 1985 34 1981 2008	Highest Average, Season
	34 1981, 2008 33 2016	48.1 2017 47.5 2011
	20 20:0	47.0 2019

Lowest Average, Season	KICKOFF RETURN YARDS	Most Lost, Season
36.3 1978	Most, Season	22 1980, 1981, 1983
36.5 1979	1,804 2003	21 1973, 1978
36.8 1975	1,792 2000	20 1972, 1987, 2000
PUNT RETURNS	1,716 2001 Most, Game	Most Lost, Game
Most, Season	269 at Oakland Nov. 18, 2001	6 vs. Green Bay Sept. 24, 1978 4 (10x) Last: at Baltimore Dec. 10, 2000
57 1978	242 vs. Atlanta Oct. 21, 1973	3 (40x) Last: at Indianapolis Sept. 25, 2016
52 1979	232 vs. Kansas City Dec. 13, 1964	Most Own Recovered, Season
49 2003	Fewest, Season	25 1985
Most, Game	474 2017	21 1979
8 (4x) Last: at Detroit Dec. 7, 2003	508 2016	20 1972, 1973, 1975, 1983
7 (7x) Last: at Houston Dec. 7, 1978	577 2014	Most Own Recovered, Game
6 (13x) Last: vs. Miami Dec. 20, 2015	Highest Average, Season	5 (5x) Last: vs. Oakland Dec. 26, 1999
Fewest, Season	26.0 2001	4 (7x) Last: vs. Seattle Sept. 14, 2014
12 1982 [†]	25.6 2011	3 (42x) Last: at Denver Jan. 3, 2016
20 2015	25.5 2007	Fewest Own Recovered, Season
21 1966 Most Fair Catches, Season	Lowest Average, Season	4 1963, 2013
Most Fair Catches, Season 32 1969	16.5 1961 17.5 1986	7 1989, 2009 8 1965, 1967, 1968, 1993, 2002, 2003, 2016
26 2015, 2017	18.0 1992	Most Opponents Recovered, Season
25 1991, 1999	10.0 1332	22 1986
Most Fair Catches, Game	KICKOFF RETURN TOUCHDOWNS	18 1973, 1979, 1980, 1981, 2007
6 at Kansas City Dec. 17, 1989	Most, Season	17 1960, 1961, 1963, 1983, 1984
vs. Chicago Dec. 4, 1978	2 1988, 1994, 1995, 2001	Fewest Opponents Recovered, Season
5 (3x) Last: at Oakland Sept. 3, 2000	1 1962, 1985, 1989, 1991, 1997, 2000, 2004,	3 2019
4 (11x) Last: at New York Jets Dec. 24, 2017	2007, 2008, 2011, 2012	4 2011
Fewest Fair Catches, Season	Most, Game	5 1963
0 1960, 1961, 1962, 1963, 1964, 1965, 1975	1 (19x) Last: vs. Oakland Dec. 30, 2012	
1 1976		POINTS ALLOWED
3 1977	PENALTIES	Most, Season
BUILD BETURN VARRO	Most Seasons Leading League	462 1983
PUNT RETURN YARDS	3 1962, 1964, 1965	441 2003
Most, Season 590 1978	Most, Season 137 1998	440 2000 Most Cama
559 1996	129 1997	Most, Game 57 at St. Louis Oct. 1, 2000
542 1998	128 1981	52 at Pittsburgh Nov. 25, 1984
Most, Game	Most, Game	51 at Oakland Oct. 29, 1967
168 at Cincinnati Nov. 2, 1997	19 at Kansas City Nov. 16, 1997	Most, Quarter
151 vs. Kansas City Sept. 20, 1965	16 vs. Baltimore Nov. 15, 1998	31 at Oakland Dec. 8, 1963 (4Q)
139 vs. Titans of New York Nov. 5, 1961	15 at Indianapolis Nov. 3, 1997	30 at St. Louis Nov. 20, 1983 (2Q)
Fewest, Season	Fewest, Season	28 (5x) Last: at Minnesota Nov. 28, 1999 (2Q)
84 2015	63 1969	Fewest, Season
118 2019	64 1982 [†]	205 1977
138 1982 [†]	68 1966	219 1961
Highest Average, Season	Fewest, Game	221 1982 [†]
15.5 1961	0 (5x) Last: at Denver Oct. 9, 2011	Fewest, Game
14.7 1996	1 (28x) Last: vs. Buffalo Nov. 19, 2017	0 (18x) Last: vs. Denver Oct. 22, 2017
13.4 1965	2 (39x) Last: at Oakland Dec. 22, 2019	3 (16x) Last: at Denver Nov. 22, 20096 (19x) Last: at Dallas Nov. 23, 2017
Lowest Average, Season 4.2 2015	Most Yards, Season 1,229 1998	6 (19%) Edst. at Dalids NOV. 23, 2017
5.4 2019	1,101 1997	FIRST DOWNS ALLOWED
5.6 1970	1,039 1988	Most, Season
3.3	Most Yards, Game	365 1981
PUNT RETURN TOUCHDOWNS	148 vs. N.Y. Jets Oct. 13, 1963	364 1985
Most, Season	146 vs. Baltimore Nov. 15, 1998	347 1983
3 1997	at Kansas City Nov. 16, 1997	Most, Game
2 1965, 1973, 1990, 1994	138 at Seattle Nov. 16, 1981	34 (3x) Last: at Denver Sept. 14, 2008
1 (16x) Last: 2019		33 (2x) Last: at Rams, Sept. 23, 2018
Most, Game	FUMBLES Most Soason	32 at Pittsburgh Oct. 4, 2009
2 at Cincinnati Nov. 2, 1997 1 (25x) Last: vs. Denver Oct. 26, 2019	Most, Season	Fewest, Season
1 (25x) Last: vs. Denver Oct. 26, 2019	44 1985 42 1983	190 1965 196 1982 [†]
KICKOFF RETURNS	40 1972, 1973, 1980	224 1962
Most, Season	Most, Game	Fewest, Game
84 2003	9 vs. Green Bay Sept. 24, 1978	5 vs. Kansas City Dec. 12, 2010
83 2000	7 vs. Cincinnati Sept. 30, 1973	at Tampa Bay Sept. 19, 1976
75 1997	6 (5x) Last: vs. Pittsburgh Dec. 13, 1987	6 (2x) Last: at Oakland Oct. 11, 1998
Most, Game	Most by Opponent, Game	7 (5x) Last: vs. Houston Sept. 15, 2002
9 (7x) Last: vs. New York Jets Nov. 3, 2002	9 at Kansas City Nov. 15, 1964	Most by Rushing, Season
8 (15x) Last: at N.O. (at London) Oct. 26, 2008	7 (3x) Last: vs. Washington Sept. 9, 2001	154 1975
7 (51x) Last: at Seattle Sept. 26, 2010	6 (6x) Last: vs. Arizona Dec. 9, 1995	143 1971
Most, Game, Both Teams	Most, Game, Both Teams	137 1983
17 vs. Pittsburgh Dec. 8, 1985	11 (3x) Last: vs. Kansas City Oct. 13, 1985	Most by Rushing, Game
16 vs. New York Titans Dec. 18, 1960 15 (3x) Last: at New York Giants Oct. 2, 1983	10 (5x) Last: vs. Seattle Nov. 25, 1990 9 (7x) Last: vs. Washington Sept. 9, 2001	19 (3x), Last: at Seattle Nov. 22, 1987 17 vs. Houston Sept. 23, 1962
13 (3A) Last. at New YOR Gidill's Oct. 2, 1383	Fewest, Season	16 vs. New England Oct. 16, 1977
	13 1993	vs. Kansas City Dec. 18, 1966
	14 2009, 2013	
	16 1963, 2002, 2014	

Fewest by Rushing, Season	Most Yards, Game	Most Touchdowns, Game
54 1965	378 at Minnesota Nov. 4, 2007	5 (8x) Last: at Tampa Bay, Oct. 4, 2020
65 1982	355 at San Francisco Dec. 20, 2014	4 (30x) Last: vs. Kansas City Sept. 9, 2018
71 1969	328 at Denver Nov. 30, 1975	3 (108x) Last: at Denver, Nov. 1, 2020
Fewest by Rushing, Game	Fewest Yards, Season	Fewest Touchdowns, Season
0 (5x) Last: at Indianapolis Nov. 28, 2010	961 1982 [†]	10 1982 [†]
1 (23x) Last: vs. Green Bay Nov. 3, 2019	1,094 1965	11 1979
2 (42x) Last: vs. Cleveland Oct. 4, 2015	1,140 1998	13 1966, 1970, 1974
Most by Passing, Season	Fewest Yards, Game	
218 1985	2 at Oakland (at San. Fran.) Oct. 22, 1961	INTERCEPTIONS BY
216 1981	11 at Carolina Dec. 17, 2000	Most, Season
213 2008	13 at Oakland Oct. 5, 1997	49 1961 (NFL Record)
Most by Passing, Game	Most Touchdowns, Season	31 1969 30 1964 2007
24 at Denver Nov. 19, 2000 23 at New England Sept. 18, 2011	26 1983 25 1071 1091 1095	30 1964, 2007
22 (4x) Last: vs. Philadelphia Nov. 15, 2009	25 1971, 1981, 1985 23 1973, 1984	Most, Game 6 (6x) Last: vs. Indianapolis Nov. 11, 2007
Fewest by Passing, Season	Fewest Touchdowns, Season	5 (9x) Last: vs. Buffalo Nov. 19, 2017
105 1977	7 1961, 1965	4 (30x) Last: at Indianapolis Nov. 28, 2010
114 1971	8 1999, 2011	Most, Game, Both Teams
116 1965	10 (12x) Last: 2012	10 at Seattle Dec. 13, 1998
Fewest by Passing, Game	Most Touchdowns Allowed, Game	9 (2x) Last: at Denver Sept. 21, 1980
1 (3x) Last: vs. Oakland Dec. 28, 2003	5 vs. Atlanta Oct. 21, 1973	8 (11x) Last: vs. Indianapolis Nov. 11, 2007
2 (6x) Last: at Cleveland Dec. 19, 2004	at Houston Sept. 18, 1960	Fewest, Season
3 (12x) Last: vs. Minnesota, Sept. 11, 2011	4 (11x) Last: at Washington Nov. 3, 2013	7 2014
Most by Penalty, Season	3 (47x) Last: vs. Denver Nov. 18, 2018	9 1970
41 2000, 2004, 2014		10 2005
35 1981, 1997, 1998	PASSING ALLOWED	Most Yards Returned, Season
33 2017	Most Attempts, Season	929 1961 (NFL Record)
Most by Penalty, Game	636 1996	562 1979
7 vs. Cleveland, Nov. 5, 2006	607 2002, 2004	499 1984
6 (9x) Last: vs. Kansas City Sept. 24, 2017	605 2008	Most Yards Returned, Game
5 (22x) Last: vs. N.Y. Jets Nov. 22, 2020	Most Attempts, Game	194 vs. Houston Sept. 24, 1961
Fewest by Penalty, Season 12 1982 [†]	61 vs. St. Louis Sept. 20, 1987 58 (2x) Last: vs. Tennessee Oct. 3, 2004	174 vs. Denver Oct. 29, 1961 171 vs. Pittsburgh Nov. 18, 1979
13 1969, 1992	57 (2x) Last: vs. Tellilessee Oct. 3, 2004 57 (2x) Last: at Oakland Sept. 22, 1996	Fewest Yards Returned, Season
14 1976	Fewest Attempts, Season	65 2014
11 1070	330 1977	90 1970
NET YARDS ALLOWED	341 1973	123 1999
Most, Season	342 1982 [†]	Most Touchdowns by Returns, Season
6,265 1985	Fewest Attempts, Game	9 1961 (NFL Record)
6,136 1981	7 at Detroit Nov. 6, 1977	5 2012
6,034 2002	12 (2x) Last: at Denver Dec. 10, 1972	4 1984, 2000
Most, Game	13 (4x) Last: at Cincinnati Oct. 4, 1987	Most Touchdowns by Returns, Game
614 at St. Louis Oct. 1, 2000	Most Completions, Season	2 at Indianapolis Nov. 28, 2010
591 vs. Seattle Dec. 29, 2002	411 2008	vs. Denver Oct. 29, 1961
553 at Oakland Sept. 22, 1996	375 2002	1 (92x) Last: vs. N.Y. Jets Nov. 22, 2020
Fewest, Season	372 2004	Most Consecutive Games
3,253 1982 [†]	Most Completions, Game	46 1960-63 (NFL Record)
3,268 1965 7,652 1077	40 vs. Cincinnati Dec. 20, 1982	PUNT RETURNS
3,652 1977 Fewest, Game	39 vs. Tennessee Oct. 3, 2004 37 Kansas City Oct. 9, 1994	Most by Opponents, Season
58 at Oakland (at San. Fran.) Oct. 22, 1961	Fewest Completions, Season	56 1988
67 vs. Kansas City Dec. 12, 2010	170 1966	51 1996, 2000
99 vs. Indianapolis Nov. 1, 1992	172 1977	49 1998
751 Halanapons 11011 IJ 1552	177 1973	Fewest by Opponents, Season
RUSHING ALLOWED	Fewest Completions, Game	7 1982†
Most Attempts, Season	3 at Tampa Bay Sept. 19, 1976	16 1968
606 1975	5 (5x) Last: at Cincinnati Oct. 4, 1987	17 1960, 1972
559 1973	6 (6x) Last: vs. Oakland Dec. 28, 2003	Most Yards by Opponents, Season
552 1983	Most Net Yards, Season	722 2000
Most Attempts, Game	4,311 1981	612 1996
61 at Chicago Oct. 25, 1981 (OT)	4,295 2002	601 1976
60 at Denver Nov. 30, 1975	4,293 1985	Most Yards by Opponent, Game
59 at Oakland Sept. 18, 1977	Most Net Yards, Game	160 at Kansas City, Sept. 13, 2010
Fewest Attempts, Season	453 at St. Louis Nov. 10, 2002	150 at Denver Dec. 27, 1987
230 1982 [†]	451 at St. Louis Oct. 1, 2000	145 vs. New England Dec. 6, 2020
306 1965 355 2004	443 at Denver Nov. 19, 2000	KICKOFF RETURNS
Fewest Attempts, Game	Fewest Net Yards, Season 1,725 1977	Most by Opponent, Season
9 vs. Detroit Dec. 16, 2007	2,155 1966	90 2006
vs. Miami Sept. 7, 1986	2,174 1965	88 1981
10 (2x) Last: vs. Tennessee Sept. 16, 2012	Fewest Net Yards, Game	87 2009
11 (6x) Last: vs. Green Bay Nov. 3, 2019	-13 at Cincinnati Oct. 4, 1987	Fewest by Opponent, Season
Most Yards, Season	-4 at Tampa Bay Sept. 19, 1976	21 2016
2,442 1975	0 vs. Oakland Dec. 28, 2003	32 2015
2,403 1966	vs. Cincinnati Dec. 6, 1970	35 1973, 2019
2,296 1971	Most Touchdowns, Season	Most by Opponent, Game
	36 2003	10 (4x) Last: vs. Detroit Dec. 16, 2007
	33 2000	9 (7x) Last: at Indianapolis Nov. 28, 2010
	31 1997	8 (25x) Last: at Kansas City Nov. 24, 2013

	RUSHING YARDS			PASS ATTEMPTS			QUARTERBACK SACKS	
1.	LaDainian Tomlinson, 2001-09		1.	Philip Rivers, 2004-19		1.	Leslie O'Neal, 1986, 1988-95105.	
2.	Paul Lowe, 1960-68		2.	Dan Fouts, 1973-87		2.	Shaun Phillips, 2004-1269.	
3.	Marion Butts, 1989-93		3.	John Hadl, 1962-72	.,.	3.	Gary Johnson, 1975-8467.0	
4.	Melvin Gordon, 2015-19		4.	Stan Humphries, 1992-97		4.	Lee Williams, 1984-9065.	
5.	Ryan Mathews, 2010-14		5.	Drew Brees, 2001-05		5.	Fred Dean, 1975-8153.	
6.	Natrone Means, 1993-95, 98-99		6.	Jack Kemp, 1960-62		6.	Melvin Ingram, 2012-20 49.0	
7.	Chuck Muncie, 1980-84		7.	John Friesz, 1990-93		7.	Joey Bosa, 2016-2047.	
8.	Don Woods, 1974-80		8.	Doug Flutie, 2001-04	/5/	8.	Junior Seau, 1990-0247.0	
9.	Keith Lincoln, 1961-66, 68		9.	Jim Harbaugh, 1999-00		9.	Raylee Johnson, 1993-0346.0	
10.	Dick Post, 1967-70	2,519	10.	Billy Joe Tolliver, 1989-90	595	10.	Shawne Merriman, 2005-09	
	RUSHING TOUCHDOWNS			PASS COMPLETIONS			Leroy Jones, 1976-63 43.	5
1.	LaDainian Tomlinson, 2001-09	178	1.	Philip Rivers, 2004-19	4 908		INTERCEPTIONS	
2.	Chuck Muncie, 1980-84		2.	Dan Fouts, 1973-87	7 297	1.	Gill Byrd, 1983-9242	2
3.	Paul Lowe, 1960-68		3.	John Hadl, 1962-72		2.	Dick Harris. 1960-6529	
4.	Melvin Gordon, 2015-19		4.	Stan Humphries, 1992-97	,	3.	Rodney Harrison, 1994-0220	
5.	Natrone Means, 1993-95, 98-99		5.	Drew Brees, 2001-05		4.	Kenny Graham, 1964-692	
6.	Marion Butts, 1989-93		6.	Doug Flutie, 2001-04		5.	Mike Williams, 1975-8224	
7.	Ryan Mathews, 2010-14		7.	John Friesz, 1990-93		6.	Joe Beauchamp, 1966-752	
8.	Mike Tolbert, 2008-11		8.	Jack Kemp, 1960-62		7.	Quentin Jammer, 2002-122	
9.	Tim Spencer, 1985-90		9.	Jim Harbaugh, 1999-00	372		Woodrowe Lowe, 1976-862	
10.	Hank Bauer, 1977-82		10.	Justin Herbert, 2020			Bob Howard, 1967-742	
	Rod Bernstine, 1987-92	17		,			Leslie "Speedy" Duncan, 1964-692	1
	Dick Post, 1967-70			PASSES INTERCEPTED				
	Clarence Williams, 1977-81	17	1.	Dan Fouts, 1973-87	242		INTERCEPTION RETURN YARDS	
			2.	John Hadl, 1962-72		1.	Gill Byrd, 1983-92546	
	RUSHING ATTEMPTS		3.	Philip Rivers, 2004-19		2.	Charlie McNeil, 1960-64 502	
1.	LaDainian Tomlinson, 2001-09		4.	Stan Humphries, 1992-97		3.	Kenny Graham, 1964-6947	
2.	Melvin Gordon, 2015-19		5.	Drew Brees, 2001-05		4.	Joe Beauchamp, 1966-75433	
3.	Marion Butts, 1989-93		6.	Jack Kemp, 1960-62		5.	Dick Harris, 1960-65 413	
4.	Paul Lowe, 1960-68		7.	Ryan Leaf, 1998-00		6.	Rodney Harrison, 1994-0234	
5.	Natrone Means, 1993-95, 98-99		8.	Tobin Rote, 1963-64		7.	Woodrowe Lowe, 1976-86 34	
6.	Ryan Mathews, 2010-14		9.	Craig Whelihan, 1995-98		8.	Darren Carrington, 1991-9433	
7.	Chuck Muncie, 1980-84		10.	Jim Harbaugh, 1999-00		9.	Leslie Duncan, 1964-6932	
8.	Don Woods, 1974-80			Billy Joe Tolliver, 1989-90	24	10.	Glen Edwards, 1978-81309	9
9.	Keith Lincoln, 1961-66, 68			DECENTING VARIA			INTERACEDIAN RETURN TAHAHRAWAI	
10.	Mike Garrett, 1970-73	5/2		RECEIVING YARDS	11 0 41		INTERCEPTION RETURN TOUCHDOWNS	_
	TOTAL VARRE FROM SCRIMMACE		1. 2.	Antonio Gates, 2003-18	,	ı.	Kenny Graham, 1964-69	
1	TOTAL YARDS FROM SCRIMMAGE LaDainian Tomlinson, 2001-09	16 445	2. 3.	Lance Alworth, 1962-70 Charlie Joiner, 1976-86		3.	Dick Harris, 1960-65	
1. 2.	Antonio Gates, 2003-18		3. 4.	Gary Garrison, 1966-76			Eric Weddle, 2007-13	
2. 3.	Lance Alworth, 1962-70		5.	Keenan Allen, 2013-20		4.	Joe Beauchamp, 1966-75	
3. 4.	Charlie Joiner, 1976-86		6.	Kellen Winslow, 1979-87		6.	Desmond King, 2017-20	
5.	Gary Garrison, 1966-76		7.	Wes Chandler, 1981-87	,	0.	Shaun Phillips, 2004-12	
6.	Keenan Allen, 2013-20		8.	Anthony Miller, 1988-93			Demorrio Williams, 2012	
7.	Kellen Winslow, 1979-87		9.	Malcom Floyd, 2004-15			Antonio Cromartie, 2006-09	
8.	Wes Chandler, 1981-87		10.	Vincent Jackson, 2005-11			Clinton Hart, 2004-09	
9.	Melvin Gordon, 2015-19	,		7 1100111 00010011, 2000 1111111111111111	1,70		(10) others with 2 each	2
10.	Paul Lowe, 1960-68			RECEIVING TOUCHDOWNS			(.0, 0	-
		0,0	1.	Antonio Gates, 2003-18	116		TOUCHDOWNS SCORED	
	PASSING YARDS		2.	Lance Alworth, 1962-70		1.	LaDainian Tomlinson, 2001-0915	3
1.	Philip Rivers, 2004-19	59,271	3.	Gary Garrison, 1966-76	58	2.	Antonio Gates, 2003-18110	6
2.	Dan Fouts, 1973-87	43,040	4.	Charlie Joiner, 1976-86	47	3.	Lance Alworth, 1962-708	3
3.	John Hadl, 1962-72	26,938	5.	Kellen Winslow, 1979-87	45	4.	Gary Garrison, 1966-7658	8
4.	Stan Humphries, 1992-97	. 16,085	6.	Keenan Allen, 2013-20	42	5.	Melvin Gordon, 2015-194	7
5.	Drew Brees, 2001-05	12,348		Wes Chandler, 1981-87	41		Charlie Joiner, 1976-864	
6.	Jack Kemp, 1960-62		8.	Vincent Jackson, 2005-11		7.	Paul Lowe, 1960-6840	
7.	Doug Flutie, 2001-04			Anthony Miller, 1988-93		8.	Kellen Winslow, 1979-874	
8.	John Friesz, 1990-93		10.	John Jefferson, 1978-80	36		Chuck Muncie, 1980-844	
9.	Jim Harbaugh, 1999-00					10.	Keenan Allen, 2013-204	3
10.	Billy Joe Tolliver, 1989-90	3,671	_	RECEPTIONS				
	TOUGHBOURS		1.	Antonio Gates, 2003-18			POINTS SCORED	_
	TOUCHDOWN PASSES	707	2.	Keenan Allen, 2013-20		1.	John Carney, 1990-001,076	
1.	Philip Rivers, 2004-19		3.	Charlie Joiner, 1976-86		2.	LaDainian Tomlinson, 2001-09	
2.	Dan Fouts, 1973-87		4.	Kellen Winslow, 1979-87		3. 4.	Nate Kaeding, 2004-12889	
3. 4.	John Hadl, 1962-72		5. 6.	LaDainian Tomlinson, 2001-09		4. 5.	Rolf Benirschke, 1977-86766 Antonio Gates, 2003-18700	
4. 5.	Stan Humphries, 1992-97 Drew Brees, 2001-05		б. 7.	Lance Alworth, 1962-70Gary Garrison, 1966-76		5. 6.	Lance Alworth, 1962-70500	
5. 6.	Jack Kemp, 1960-62		7. 8.	Ronnie Harmon, 1990-95		o. 7.	Nick Novak, 2011-14459	
7.	Tobin Rote, 1963-64		9.	Anthony Miller, 1988-93		7. 8.	Dennis Partee, 1968-75	
/. 8.	Justin Herbert, 2020		9. 10.	Wes Chandler, 1981-87		o. 9.	Gary Garrison, 1966-76	
٥.	Doug Flutie, 2001-04		10.	7700 0110110101, 1001 07		10.	Melvin Gordon, 2015-19286	
10.	Billy Joe Tolliver, 1989-90							-
	,							

	FIELD GOALS		KICKOFF RETURNS		MOST SEASONS	
1.	John Carney, 1990-00261	1.		1.	David Binn, 1994-10	17
2.	Nate Kaeding, 2004-12180	2.		2.		
3.	Rolf Benirschke, 1977-86146	3.	Ronney Jenkins, 2000-02165		Antonio Gates, 2003-18	
4.	Nick Novak, 2011-14, 17110	4.	Leslie "Speedy" Duncan, 1964-70 134	3.	Dan Fouts, 1973-87	
5.	Dennis Partee, 1968-7571	5.	Kenny Bynum, 1997-00107		Russ Washington, 1968-82	
6.	Josh Lambo, 2015-1652	6.	James Brooks, 1981-83105	6.	• ,	
7.	George Blair, 1961-6450	7.	Lionel James, 1984-8899		Don Macek, 1976-89	
8.	Michael Badgley, 2018-2047	8.	Nate Lewis, 1990-9392	8.	Mike Scifres, 2003-15	13
9.	Steve Christie, 2001-0342	9.	Artie Owens, 1976-7988		Junior Seau, 1990-02	
10.	Ray Wersching, 1973-7632	10.	Tim Dwight, 2001-0480	10.	Jamal Williams, 1998-09	12
	FIELD GOAL ATTEMPTS		PUNT RETURN YARDS		MOST GAMES PLAYED	
1.	John Carney, 1990-00320	1.	Mike Fuller, 1975-802,388	1.	David Binn, 1994-10	256
2.	Rolf Benirschke, 1977-86208	2.	Leslie "Speedy" Duncan, 1964-701,651	2.	Antonio Gates, 2003-18	236
3.	Nate Kaeding, 2004-12207	3.	Darrien Gordon, 1993-94, 961,407	3.	Philip Rivers, 2004-19	
4.	Nick Novak, 2011-14, 17	4.	Lionel James, 1984-881,193	4.	Junior Seau, 1990-02	200
5.	Dennis Partee, 1968-75121	5.	Darren Sproles, 2005-10935		Russ Washington, 1968-82	200
6.	George Blair, 1961-6480	6.	Eric Parker, 2002-06 881	6.	Mike Scifres, 2003-15	195
7.	Ray Wersching, 1973-7668	7.	James Brooks, 1981-83565		Doug Wilkerson, 1971-84	195
8.	Josh Lambo, 2015-1664	8.	Tim Dwight, 2001-04508	8.	Dan Fouts, 1973-87	181
9.	Dick Van Raaphorst, 1966-6761	9.	Eric Metcalf, 1997 489	9.	Quentin Jammer, 2002-12	172
10.	Michael Badgley, 2018-2058	10.	Desmond King, 2017-20 455	10.	Charlie Joiner, 1976-86	164
					Woodrow Lowe, 1976-86	164
	KICKOFF RETURN YARDS		PUNT RETURN TOUCHDOWNS			
1.	Darren Sproles, 2005-106,469	1.	Leslie "Speedy" Duncan, 1964-704			
	Ronney Jenkins, 2000-023,997	2.	Eric Metcalf, 1997 3			
3.	Andre Coleman, 1994-96		Darrien Gordon, 1993-94, 96			
4.	Leslie "Speedy" Duncan, 1964-70 3,386	4.				
5.	James Brooks, 1981-832,305		Darren Sproles, 2005-102			
6.	Kenny Bynum, 1997-002,182		Lionel James, 1984-882			
7.	Lionel James, 1984-882,094		Mike Fuller, 1975-802			
8.	Nate Lewis, 1990-932,047		Ron Smith, 19732			
9.	Artie Owens, 1976-791,998	9.	Travis Benjamin, 2017-181			
10.	Tim Dwight, 2001-041,876		Micheal Spurlock, 20121			
			Tim Dwight, 2001-041			
	KICKOFF RETURN TOUCHDOWNS		(4) others with 1 each			
	Andre Coleman, 1994-964					
	Ronney Jenkins, 2000-023		PUNT RETURNS			
3	Darren Sproles 2005-10 2	1	Mike Fuller 1975-80 212			

4. 5.

7.

Micheal Spurlock, 2012.....1

Tim Dwight, 2001-04 1
Richard Goodman, 2010-11 1
Rodney Harrison, 1994-02 1

Nate Lewis, 1990-93......1
Jamie Holland, 1987-89......1

Gary Anderson, 1985-88...... 1 9. Keith Lincoln, 1960-66......1 10.

SINGLE-SEASON TOP-10

	RUSHING YARDS			PASS ATTEMPTS			QUARTERBACK SACKS (since 1982)	
1.	LaDainian Tomlinson, 2006	1 815	1.	Philip Rivers, 2015	661	1.	Shawne Merriman, 2006	17 O
2.	LaDainian Tomlinson, 2002		2.	Dan Fouts, 1981			Leslie O'Neal, 1992	
3.	LaDainian Tomlinson, 2003		3.	Philip Rivers, 2019		3.	Lee Williams, 1986	
4.	LaDainian Tomlinson, 2007		4.	Dan Fouts, 1980		4.	Lee Williams, 1989	
5.	LaDainian Tomlinson, 2005		5.	Philip Rivers, 2011		5.	Leslie O'Neal, 1990	
6.	Natrone Means, 1994		6.	Philip Rivers, 2016		6.	Marcellus Wiley, 2001	
7.	LaDainian Tomlinson, 2004		7.	Philip Rivers, 2017	575	7.	Shawne Merriman, 2007	12.5
8.	Ryan Mathews, 2013		8.	Philip Rivers, 2014	570	/.	Leslie O'Neal, 1995	
9.	LaDainian Tomlinson, 2001		9.	Philip Rivers, 2013	5/O		Leslie O'Neal, 1994	
			10.	Philip Rivers, 2010				
10.	Marion Butts, 1990	1,225	10.	Philip Rivers, 2010	541		Leslie O'Neal, 1989	
	DUCUING TOUGUDOWNG			DACC COMPLETIONS			Leslie O'Neal, 1986	
	RUSHING TOUCHDOWNS	00		PASS COMPLETIONS	477		Joey Bosa, 2017	12.5
1.	LaDainian Tomlinson, 2006		1.	Philip Rivers, 2015				
2.	Chuck Muncie, 1981		2.	Philip Rivers, 2019			INTERCEPTIONS	
3.	LaDainian Tomlinson, 2005		3.	Philip Rivers, 2014		1.	Antonio Cromartie, 2007	
4.	LaDainian Tomlinson, 2004		4.	Philip Rivers, 2013		2.	Charlie McNeil, 1961	
5.	LaDainian Tomlinson, 2007		5.	Philip Rivers, 2011		3.	Ryan McNeil, 2001	
6.	LaDainian Tomlinson, 2002		6.	Dan Fouts, 1981			Dick Harris, 1963	
7.	LaDainian Tomlinson, 2003	13		Philip Rivers, 2017	360		Claude Gibson, 1962	8
8.	LaDainian Tomlinson, 2009	12	8.	Philip Rivers, 2010	357		Bob Zeman, 1961	8
	Natrone Means, 1994	12	9.	Philip Rivers, 2016	349	7.	Casey Hayward, 2016	7
	Chuck Muncie, 1983		10.	Dan Fouts, 1980	348		Darren Carrington, 1993	7
	Clarence Williams, 1979			, , , , , , , , , , , , , , , , , , , ,			Eric Weddle, 2011	7
				PASSES INTERCEPTED			Gill Byrd, 1990	
	RUSHING ATTEMPTS		1.	John Hadl, 1968	32		(8) others with 7 each	
1.	LaDainian Tomlinson, 2002	372	2.	John Hadl, 1972			(b) others with 7 cach	
2.	LaDainian Tomlinson, 2006		3.	John Hadl, 1971			INTERCEPTION RETURN YARDS	
	Natrone Means, 1994		٥.			1		740
3.			-	Jack Kemp, 1960		1.	Charlie McNeil, 1961	
4.	LaDainian Tomlinson, 2005		5.	Dan Fouts, 1980		2.	Stanley Richard, 1994	
	LaDainian Tomlinson, 2004			Dan Fouts, 1979		3.	Vencie Glenn, 1987	
	LaDainian Tomlinson, 2001			John Hadl, 1962		4.	Gill Byrd, 1984	
7.	LaDainian Tomlinson, 2007		8.	Dan Fouts, 1986		5.	Jeff Dale, 1986	
8.	LaDainian Tomlinson, 2003			John Hadl, 1967		6.	Darren Carrington, 1992	
9.	Earnest Jackson, 1984	296		Jack Kemp, 1961	22	7.	Bob Laraba, 1961	151
10.	LaDainian Tomlinson, 2008	292				8.	Woodrow Lowe, 1979	150
				RECEIVING YARDS		9.	Antonio Cromartie, 2007	144
	TOTAL YARDS FROM SCRIMMAGE		1.	Lance Alworth, 1965	1.602	10.	Dick Harris, 1961	
1.	LaDainian Tomlinson, 2003	2.370	2.	Keenan Allen, 2017			, , , , , , , , , , , , , , , , , , , ,	
2.	LaDainian Tomlinson, 2006		3.	Lance Alworth, 1966			INTERCEPTION RETURN TOUCHDOWNS	
3.	LaDainian Tomlinson, 2002		4.	John Jefferson, 1980		1.	Dick Harris, 1961	3
4.	LaDainian Tomlinson, 2007		5.	Lance Alworth, 1968		2.	Demorrio Williams, 2012	
5.	LaDainian Tominson, 2005		6.	Kellen Winslow, 1980		۷.	Clinton Hart, 2005	
6.	LaDainian Tominison, 2004		7.	Anthony Miller, 1989			Stanley Richard, 1994	
				Lance Alworth, 1964				
7.	LaDainian Tomlinson, 2001		8.				Gill Byrd, 1984	
8.	Lance Alworth, 1965		9.	Tony Martin, 1995			Woodrow Lowe, 1979	
9.	Natrone Means, 1994		10.	Lance Alworth, 1963	1,205		Kenny Graham, 1969	
10.	Melvin Gordon, 2017	1,581					Joe Beauchamp, 1968	
				RECEIVING TOUCHDOWNS			Bob Laraba, 1961	
	PASSING YARDS		1.	Tony Martin, 1996			Charlie McNeil, 1961	2
1.	Dan Fouts, 1981			Lance Alworth, 1965	14			
2.	Philip Rivers, 2015	4,792	3.	Antonio Gates, 2004			TOUCHDOWNS SCORED	
3.	Dan Fouts, 1980	4,715		John Jefferson, 1980		1.	LaDainian Tomlinson, 2006	
4.	Philip Rivers, 2010			John Jefferson, 1978	13	2.	LaDainian Tomlinson, 2005	20
5.	Philip Rivers, 2011	4,624		Lance Alworth, 1966	13	3.	Chuck Muncie, 1981	
6.	Philip Rivers, 2019	4,615		Lance Alworth, 1964		4.	LaDainian Tomlinson, 2007	
7.	Philip Rivers, 2017	4.515	8.	Antonio Gates, 2014			LaDainian Tomlinson, 2004	
8.	Philip Rivers, 2013	4.478		Gary Garrison, 1970		6.	LaDainian Tomlinson, 2003	
9.	Philip Rivers, 2016	4 386	10.	Lance Alworth, 1963		7.	LaDainian Tomlinson, 2002	
10.	Philip Rivers, 2018	4 308					Lance Alworth, 1964	
		,500		RECEPTIONS		9.	Tony Martin, 1996	
	TOUCHDOWN PASSES		1.	Keenan Allen, 2019	104	٥.	Lance Alworth, 1965	
1	Philip Rivers, 2008	7/	2.	Keenan Allen, 2017			Lance Alworth, 1303	14
1.							POINTS SCORED	
2.	Philip Rivers, 2016		3.	LaDainian Tomlinson, 2003		1		100
	Dan Fouts, 1981		4.	Keenan Allen, 2020		1.	LaDainian Tomlinson, 2006	
4.	Philip Rivers, 2013		5.	Keenan Allen, 2018	9/	2.	Nate Kaeding, 2009	
_	Philip Rivers, 2018		6.	Austin Ekeler, 2019		3.	Nick Novak, 2013	
6.	Philip Rivers, 2014		7.	Tony Martin, 1995		4.	Nate Kaeding, 2006	
7.	Philip Rivers, 2010		8.	Antonio Gates, 2005		5.	John Carney, 1994	
	Dan Fouts, 1980			Kellen Winslow, 1980		6.	Nate Kaeding, 2008	
9.	Philip Rivers, 2015		10.	Kellen Winslow, 1983		7.	John Carney, 1993	
10.	Philip Rivers, 2009	28		Kellen Winslow, 1981	88	8.	Nick Novak, 2011	
	Philip Rivers, 2017					9.	Josh Lambo, 2016	120
							LaDainian Tomlinson, 2005	
							•	

PUNT RETURN TOUCHDOWNS FIELD GOALS **KICKOFF RETURN TOUCHDOWNS** Nick Novak, 201334 John Carney, 199434 1. Ronney Jenkins, 2001......2 Andre Coleman, 1995......2 Nate Kaeding, 2009......32 Andre Coleman, 1994...... 2 John Carney, 199931 4. Leslie "Speedy" Duncan, 1965......2 John Carney, 199331 Desmond King, 2019......1 John Carney, 199629 Darren Sproles, 2007, 2008......1 Desmond King, 20181 Tim Dwight, 2004.....1 Ronney Jenkins, 2000......1 Nick Novak, 201127 Travis Benjamin, 20171 Nate Kaeding, 200827 Micheal Spurlock, 2012......1 Josh Lambo, 2016......26 Rodney Harrison, 1997......1 Darren Sproles, 2007, 2009.....1 Tim Dwight, 2001......1 Darrien Gordon, 1996......1 Josh Lambo, 201526 Nate Lewis, 1991.....1 (3) others with 26 each (6) others with 1 each (11) others with 1 each **FIELD GOAL ATTEMPTS KICKOFF RETURNS** John Carney, 1993 40 Ronney Jenkins, 2000......67 **PUNT RETURNS** Mike Fuller, 197946 Eric Metcalf, 199745 3. 3. Ronney Jenkins, 2001......58 John Carney, 199936 Mike Fuller, 1978.....39 5. Nate Kaeding, 2009......35 Darren Sproles, 2008......53 Darrien Gordon, 1994......36 7. 8. 9. Josh Lambo, 2015......32 Leon Johnson, 200350 (4) others with 32 each Lionel James, 1987......32 **PUNT RETURN YARDS** KICKOFF RETURN YARDS Darrien Gordon, 1996......537 Eric Metcalf, 1997 489 Darrien Gordon, 1994 475 Leslie "Speedy" Duncan, 1965 464 Ronney Jenkins, 2001......1,541 Ronney Jenkins, 2000......1,531 Mike Fuller, 1979448 Mike Fuller, 1978...... 436 Darren Sproles, 2008......1,376 Mike Fuller, 1976 436 6. Mike Fuller, 1975......410 9. Lionel James, 1987......400

RUNS FROM SCRIMMAGE

- 87t Melvin Gordon at N.E. Oct. 29, 2017
- 87t Paul Lowe at Dallas Sept. 10, 1961
- 86t Keith Lincoln at Oakland Sept. 30, 1962
- 85t LaDainian Tomlinson vs. K.C. Dec. 17, 2006
- 83t Michael Turner at Ind. Dec. 18, 2005
- 80t Brad Hubbert vs. N.Y. Jets Dec. 24, 1967
- 76 LaDainian Tomlinson vs. Den. Dec. 1, 2002
- 76t Keith Lincoln at Kansas City Oct. 20, 1963 74t - Michael Turner at Denver Oct. 7, 2007
- 73t LaDainian Tomlinson vs. Minn. Nov. 9, 2003 Chuck Muncie at Seattle, Nov. 16, 1981

PASS COMPLETIONS

- 99t Humphries to Martin at Sea. Sept. 18, 1994
- 91t Kemp to Lincoln at Denver Nov. 12, 1961
- 88t Luther to Duckworth vs. Chi. Dec. 3, 1984
- 85t Hadl to Alworth at Boston Oct. 17, 1965
- Rote to Alworth at Denver Oct. 6, 1963
- Rivers to Ekeler at Jacksonville, Dec. 8, 2019 Hadl to Garrison at N.Y. Jets Oct. 5, 1968
- 83t Leaf to Graham at Denver Nov. 19, 2000
- 82t Rote to Alworth vs. N.Y. Jets Dec. 6, 1964
- 81t Rivers to Sproles vs. Balt. Sept. 20, 2009 Fouts to Joiner vs. Houston Oct. 17, 1976

FIELD GOALS

- Michael Badgley vs. Cincinnati Dec. 9, 2018
- 57 Nate Kaeding at Tampa Bay Dec. 21, 2008
- 55 N. Kaeding vs. Kansas City Nov. 29, 2009
- Josh Lambo vs. Pittsburgh Oct. 12, 2015 Nate Kaeding at Baltimore Oct. 1, 2006 John Carney at Kansas City Sept. 17, 2000 John Carney vs. Buffalo Sept. 6, 1998 John Carney vs. Seattle Nov. 10, 1991
- 53 Michael Badgley at Tampa Bay Oct. 4, 2020 Nick Novak vs. Denver Nov. 27, 2011 Nate Kaeding at Atlanta Oct. 17, 2004 Steve Christie at Buffalo Dec. 15, 2002 John Carney vs. Seattle Sept. 1, 1996 John Carney at N.Y. Jets Nov. 24, 1991 (2) others with 53-yard field goals each

PUNTS

- 82 Paul Maguire vs. Dallas Nov. 19, 1961
- Dennis Partee at Denver Oct. 17, 1971
- Mike Scifres at Buffalo Sept. 21, 2014
- Mike Scifres vs. Oakland Nov. 10, 2011 Mike Scifres at Baltimore Oct. 1, 2006 Mike Scifres vs. Oakland Dec. 4, 2005 Maury Buford at Denver Sept. 12, 1982 John Hadl at Denver Nov. 8, 1964
- Mike Scifres vs. Baltimore Nov. 25, 2007
- 69 (2x) Last: Drew Kaser vs. Den. Oct. 22, 2017

INTERCEPTION RETURNS

- 103t Vencie Glenn vs. Denver Nov. 29, 1987 102t - Donald Frank at L.A. Raiders Oct. 31, 1993
- 100t Leslie Duncan vs. Kansas City Oct. 15, 1967
- 99t Shaun Gayle at N.Y. Giants Dec. 23, 1995 Stanley Richard at Denver Sept. 4, 1994 Gill Byrd at Kansas City Oct. 4, 1984
- 90t Jahleel Addae vs. Kansas City Jan. 1, 2017
- Desmond King at Dallas Nov. 23, 2017 86 - Trevor Williams vs. San Fran. Sept. 30, 2018
- 83t Willie Clark at Oakland Sept. 22, 1996
- 80t Quentin Jammer vs. Denver Oct. 15, 2012 Coy Bacon at Denver Nov. 11, 1973

KICKOFF RETURNS

- 105t Richard Goodman at Oakland Jan. 1, 2012
- 103t Darren Sproles at Denver Sept. 14, 2008 Keith Lincoln vs. N.Y. Titans Sept. 16, 1962
- 99t Micheal Spurlock vs. Oakland Dec. 30, 2012
- 98t Andre Coleman vs. San Fran. Jan. 29, 1995 Gary Anderson at Denver, Nov. 17, 1985
- 95t Nate Lewis vs. New Orleans, Nov. 17, 1991
- 94t Jamie Holland vs. Kansas City Dec. 18, 1988
- 93t Ronney Jenkins at Oakland Nov. 18, 2001 R. Jenkins vs. New Orleans Sept. 10, 2000 Anthony Miller at L.A. Rams, Nov. 20, 1988

PUNT RETURNS

- 95t Leslie Duncan vs. N.Y. Jets Nov. 24, 1968
- 90t Darrien Gordon at L.A. Raiders Sept. 25, 1994
- 88t Andre Coleman at Philadelphia Sept. 17, 1995 Mike Fuller at New Orleans Oct. 9, 1977
- 85t Eric Metcalf at Cincinnati Nov. 2, 1997
- 84t Tim Dwight vs. Washington Sept. 9, 2001
- Ron Smith vs. New Orleans Nov. 18, 1973 83t - Eric Metcalf vs. Denver Nov. 30, 1997
- 82t Paul Lowe at Boston Oct. 7, 1961
- 81t Darrien Gordon vs. K.C. Sept. 29, 1996
- Lionel James vs. St. Louis, Sept. 20, 1987 Leslie Duncan vs. Buffalo, Sept. 4, 1966

FUMBLE RETURNS

- 86t Eric Weddle vs. Atlanta Nov. 30, 2008
- 82t Donnie Edwards at St. Louis Nov. 10, 2002
- 81t Vencie Glenn vs. N.Y. Giants Oct. 22, 1989
- 79t Marlon McCree vs. St. Louis Oct. 29, 2006
- 78t Paul Bradford at San. Fran. Nov. 23, 1997 75t - Keith Browner (25 vds.) lateral to Sam Seale
- (50 yds.) at L.A. Rams Nov. 20, 1988
- 61t Caraun Reid at Indianapolis Sept. 25, 2016
- 58t Rick Redman vs. Miami Oct. 2, 1966
- 53t Darrell Stuckey vs. New England Dec. 7, 2014
- 53 Henry Rolling at. L.A. Raiders Oct. 6, 1991

BLOCKED PUNT RETURNS

- 35t Bob Zeman at Boston Oct. 7, 1961
- 21t Derrie Nelson vs. Dallas Nov. 13, 1983
- 19 Pete Lazetich vs. Denver Sept. 24, 1972
- 5 Gene Selawski at Oak. (at S.F.) Oct. 22, 1961
 - Wayne Davis at Denver Nov. 17, 1985
- 3 - Steve Heiden at Carolina Dec. 17, 2000
- 0s - Carlos Polk at Arizona Sept. 22, 2002 Jacob Hester at Kansas City Oct. 25, 2009
- Darryll Lewis vs. Indianapolis Sept. 26, 1999
- Corey Lynch at Oakland Sept. 10, 2012

BLOCKED FIELD GOAL RETURNS

- 72t Leslie Duncan vs. Denver Nov. 23, 1967
- 35 Tom Day vs. Kansas City Oct. 15, 1967
- 28 Jim Tolbert vs. St. Louis Nov. 15, 1971
- 27 Kenny Graham at Kansas City Nov. 15, 1964
- 25 Jeff Staggs vs. Houston, Oct. 25, 1970

MISSED FIELD GOAL RETURNS

109t - Antonio Cromartie at Minnesota, Nov. 4, 2007 (NFL Record)

OPPONENT 10 LONGEST

RUNS FROM SCRIMMAGE

90t — Colin Kaepernick at S.F., Dec. 20, 2014 89t — Kenny King (at Oakland) Oct. 12, 1980

84t — Damien Williams (at K.C.) Dec. 29, 2019

81 - Billy Sims (Detroit) Sept. 30, 1984

77 — Napoleon Kaufman (at Oak.) Sept. 22, 1996

74t — Jack Spikes (at Dallas Texans) Sept. 10, 1961

71t — Corey Dillon (at Cincinnati) Nov. 2, 1997 69t — Kareem Hunt (K.C.) Sept. 24, 2017

69t - Herman Heard (at K.C.) Oct. 14, 1984

68 - Henry Bell (at Denver) Oct. 16, 1960

PASS COMPLETIONS

99t — Green to Boerigter (at K.C.) Dec. 22, 2002 98t — Lee to Dewyeall (at Houston) Nov. 25, 1962

96t - Montana to Rice (San Fran.) Nov. 27, 1988

93t — Morton to Watson (at Denver) Sept. 27, 1981

90t - DeBerg to Birden (at K.C.) Nov. 18. 1990 Davidson to Dorsey (Oakland) Dec. 2, 1962

89t — O'Donnell to Stone (at Pit.) Sept. 1, 1991

87t — Namath to Maynard (N.Y. Jets) Nov. 24, 1968 Tripacko to Frazier (at Denver) Nov. 12, 1961 Carr to Cooper (Oakland) Dec. 31, 2017

84t — Campbell to Kelly (Washington) Jan. 3, 2010 (4) other completions of 84t yards

INTERCEPTION RETURNS

102t – Louis Breeden (Cincinnati) Nov. 8, 1981
 99t – Janoris Jenkins (St. Louis) Nov. 23, 2014
 Kevin Ross (Kansas City) Sept. 6, 1992

96t — Ray Griffin (at Cincinnati) Nov. 11, 1979 Bashaud Breeland (Washington) Dec. 10, 2017

91t — Chad Greenway (at Minnesota) Sept. 27, 2015

Fred Williamson (at Oakland) Sept. 27, 2015

90t — Leroy Butler (at Green Bay) Sept. 15, 1996 Deion Sanders (San Fran.) Dec. 11, 1994

87t — Mark McMillian (Kansas City) Dec. 14, 1997

83t — Leonard Johnson (at Tampa Bay) Nov. 11, 2012

FUMBLE RETURNS

68 - A.J. Duhe (Miami) Oct. 15, 1978

65t - Tony Carter (Denver) Oct. 15, 2012

64t — Tyvon Branch (at Oakland) Oct. 10, 2010

63t — Joey Browner (at Minnesota) Sept. 2, 1984 63 — Rob Ninkovich (New England) Oct. 24, 2010

62 — Carlton Gray (at Seattle) Oct. 27, 1996

59t — George Atkinson (at Oakland) Nov. 25, 1973

56t — Ifeadi Odenigbo (Minnesota) Dec. 15, 2019

55t - Robert Lyles (at Houston) Dec. 6, 1987

54t — Mike Montgomery (Dallas) Nov. 5, 1972

KICKOFF RETURNS

104t— Mecole Hardman (at. K.C.) Dec. 29, 2019 Ira Mathews (at Oakland) Oct. 25, 1979

103t - Percy Harvin (vs. Minnesota) Sept. 11, 2011

101t - Leon Washington (at Seattle) Sept. 26, 2010 Brian Mitchell (at Washington) Dec. 6, 1998

99t — Leon Washington (at Seattle) Sept. 26, 2010 Byron Hanspard (Atlanta) Dec. 7, 1997

98t - Will Blackwell (Pittsburgh) Dec. 24, 2000

97t — Cassius Vaughn (at Denver) Jan. 2, 2011 Tim Brown at (L.A. Raiders) Sept. 4, 1988

PUNT RETURNS

95t - Tyreek Hill (Kansas City) Jan. 1, 2017

94t - Dexter McCluster (at Kansas City) Sept. 13, 2010

92t - Rick Upchurch (at Denver) Oct. 3, 1976

91t - Tyreek Hill (Kansas City) Sept. 9, 2018

86t - Tamarick Vanover (at Kansas City) Oct. 9, 1995

82t — George Atkinson (at Oakland) Oct. 13, 1968

82 — Ray Buchanan (at Indianapolis) Nov. 3, 1996

81 - Dennis Northcutt (Cleveland) Nov. 5, 2006

80t - Phillip Buchanon (Oakland) Dec. 28, 2003

79t - Lemar Parrish (Cincinnati) Dec. 6, 1970

BLOCKED PUNT RETURNS

37t - Frank Warren (New Orleans) Nov. 17, 1991

29t — Adam Hayward (at Tampa Bay) Nov. 11, 2012

16 - Randy McClanahan (at Oakland) Sept. 18, 1977

15 - Walt Landers (Green Bay) Sept. 24, 1978

14 - Glen Cadrez (Kansas City) Oct. 13, 2002

9 — Tyrone Braxton (Denver) Oct. 2, 1988

5t - Hiram Eugene (at Oakland) Oct. 10, 2010

2t - Jerry Robinson (L.A. Raiders) Nov. 20, 1986

Os — Nick Schommer (Tennessee) Oct. 31, 2010 Rock Cartwright (at Oakland) Oct. 10, 2010

BLOCKED FIELD GOAL RETURNS

66 - Tommy Casanova (at Cincinnati) Sept. 22, 1974

65t - Matt Ware (at Philadelphia) Oct. 23, 2005

60 - Louis Wright (at Denver) Nov. 17, 1985

54t — Doug Evans (at Carolina) Dec. 17, 2000

44t - Devin McCourty (New England) Dec. 6, 2020

42t — Ray McElroy (Indianapolis) Oct. 26, 1997 28 — John Barmlett (Denver) Nov. 27, 1966

Charlie West (Minnesota) Dec. 5, 1971

Mike Statton (Buffalo) Oct. 1, 1967

Daniel Thomas (Jacksonville) Oct. 25, 2020
 Fletcher Smith (Kansas City) Oct. 15, 1967

FIELD GOALS

Harrison Butker (at Kansas City) Sept. 20, 2020
 Harrison Butker (at Kansas City) Sept. 20, 2020
 Dan Miller (Baltimore Colts) Dec. 26, 1982

56 — Sebastian Janikowski (at Oakland) Oct. 9, 2016

- Jason Elam (Denver) Nov. 7, 1999

Gary Anderson (at Pittsburgh) Nov. 25, 1984

54 — Mason Crosby (Green Bay) Nov. 3, 2019
Cody Parkey (Miami) Sept. 17, 2017
Neil Rackers (at Cincinnati) Sept. 8, 2002
Jason Elam (Denver) (3x) Last: Dec. 1, 2002
Rian Lindell (Seattle) Dec. 30, 2001
Sebastian Janikowski (Oakland) Oct. 29, 2000
Kevin Butler (Chicago) Nov. 14, 1993
John Kasay (at Seattle) Nov. 10, 1991
Norm Johnson (at Seattle) Oct. 6, 1986
Raul Allegre at (Indianapolis) Nov. 4, 1984

PUNTS

81 - Dustin Colquitt (at Kansas City) Dec. 2, 2007

79 - Drew Butler (at Pittsburgh) Dec. 9, 2012

77 - Greg Montgomery (Houston) Sept. 19, 1993

75 - Kevin Huber (Cincinnati) Dec. 1, 2013

74 - Bob Grupp (at Kansas City) Nov. 4, 1979

73 - Shane Lechler (Oakland) Sept. 28, 2003

Ryan Plackemeier (at Seattle) Dec. 24, 2006
 Chris Gardocki (Indianapolis) Oct. 26, 1997
 Bob Scarpitto (at Denver) Oct. 22, 1967
 Jerrel Wilson (Kansas City) Sept. 29, 1963



```
LOS ANGELES CHARGERS / WEEK 14 / THROUGH SUNDAY, DECEMBER 13, 2020
                                                                  No. Yds
                                                                           Avg Long TD
WON 4, LOST 9
                                          * RUSHING
                                          Ekeler
09/13 W 16-13
                at Cincinnati
                                                                  86 407
                                                                            4.7 15
                                                                                     1
09/20 L 20-23 OT Kansas City
                                          Kelley
                                                                  109
                                                                      346
                                                                            3.2
                                                                                33
09/27 L 16-21 Carolina
                                          Ballage
                                                   LG
                                                                      242
                                                                  66
                                                                                17
                                                                            3.7
                                                                                     1
                                   6,383 Ballage
10/04 L 31-38
               at Tampa Bay
                                                   TM
                                                                  63
                                                                      229
                                                                            3.6
                                                                                17
10/12 L 27-30 OT at New Orleans
                                    749 Jackson
                                                                  48
                                                                      194
                                                                            4.0
10/25 W 39-29 Jacksonville
                                          Herbert
                                                                  41
                                                                      185
                                                                            4.5
                                                                                     3
               at Denver
11/01 L 30-31
                                    5,231 Pope
                                                                  15
                                                                       76
                                                                            5.1
11/08 L 26-31
               Las Vegas
                                          Reed
                                                                   5
                                                                       29
                                                                            5.8
                                                                                     1
11/15 L 21-29
               at Miami
                                   12,751 Johnson
                                                                   3
                                                                       17
                                                                            5.7
                                                                                     0
11/22 W 34-28
               N.Y. Jets
                                                                  2
                                          Nabers
                                                                            3.5
11/29 L 17-27
               at Buffalo
                                          Taylor
                                                                   6
                                                                            1.2
12/06 t. 0-45
               New England
                                          Williams
                                                                  1
                                                                       1
                                                                           1.0
                                                                                 1
                                                                                     0
12/13 W 20-17
               Atlanta
                                          Stick
                                                                   1
                                                                       -2
                                                                          -2.0
                                                                                -2
12/17
               at Las Vegas
                                          Guyton
                                                                   1
                                                                       -4
                                                                          -4.0
                                                                                -4
                                                                                     0
                                          Long
12/27
               Denver
                                                                     -28 -28.0 -28
01/03
               at Kansas City
                                          TEAM
                                                                 382 1464
                                                                           3.8 36
                                                                                     8
                                          OPPONENTS
                    LA-C
                                                                 341 1560
                               Opp.
                                                                            4.6 55t 13
                     301
                               256
TOTAL FIRST DOWNS
                                          * RECEIVING
                                                                 No. Yds
                                                                           Avg Long TD
                         92
                                   87
                                                                  99 975
 Rushing
                                          Allen
                                                                            9.8 28
  Passing
                        182
                                  145
                                          Henry
                                                                  55 548
                                                                          10.0 33
                                                                  41
                                                                      328
 Penalty
                         27
                                   24
                                          Ekeler
                                                                           8.0 28
                                                                                     0
  3rd Down: Made/Att 86/193
                               71/165
                                          Williams
                                                                  36 572
                                                                           15.9 64t
                                                                           5.7 21
  3rd Down Pct.
                      44.6 43.0
                                          Ballage
                                                     LG
                                                                  27 154
                                                                                     0
                      11/23
  4th Down: Made/Att
                                  4/8
                                          Ballage
                                                     TM
                                                                  18
                                                                       87
  4th Down Pct.
                                 50.0
                      47.8
                                          Kelley
                                                                  23 148
                                                                           6.4 35
                      31:39
                               28:21
POSSESSION AVG.
                                          Guyton
                                                                      377
                                                                           18.0
                                                                                72t.
                                                                  2.1
                                4382
                     4979
383.0
TOTAL NET YARDS
                                          Jackson
                                                                  1.8
                                                                      141
                                                                           7.8
                                                                                     0
 Avg. Per Game
                                 337.1
                                          Johnson
                                                                  12 276
                                                                           23.0 55
                       941
 Total Plays
Avg. Per Play
                                  795
                                          Pope
                                                                  8
                                                                       42
                                                                            5.3
                                                                                11
                                                                  5
                                   5.5
                                          Parham
                                                                       75
                                                                          15.0 22t
                         5.3
                                                                                     2
NET YARDS RUSHING
                                 1560
                       1464
                                          Hill
                                                                  4
                                                                       34
                                                                           8.5 15
                                                                                     0
                               120.0
 Avg. Per Game
Total Rushes
                       112.6
                                          Nabers
                                                                  4
                                                                       20
                                                                           5.0
                                                                                 9
                                                                                     2
                       382
                                 341
                                          Green
                                                                  3
                                                                       50 16.7 26t
NET YARDS PASSING
                       3515
                                 2822
                                          Anderson
                                                                   1
                                                                        6
                                                                           6.0
                                                                                 6
                                                                                     0
                                                                 348 3679 10.6 72t 25
                       270.4
                                 217.1
 Avg. Per Game
                                          TEAM

        Sacked/Yards Lost
        28/164
        23/132

        Gross Yards
        3679
        2954

                                          OPPONENTS
                                                                 273 2954 10.8 54t 26
 Gross Yards
Att./Completions
                                          * INTERCEPTIONS
                                                                No. Yds
                                                                           Avg Long TD
                    531/348 431/273
                                          M. Davis
                                                                 3 86 28.7
                                                                               78t. 1
                  65.5 63.3 Jenkins
10 9 Adderley
  Completion Pct.
                                                                      23 11.5
                                                                                23
                                                                                     0
                                                                  2
                     10
52/44.6 54/48.4
52/33.8 54/43.0
                                                                      39
                                                                          39.0
 Had Intercepted
                                                                  1
                                                                                39
                                                                                     0
PUNTS/AVERAGE
NET PUNTING AVG.
                                                                     6
                                                                               6t 1
                                          Campbell
                                                                 1
                                                                         6.0
                                          Addae
                                                                       3
                                                                           3.0
                                                                                     0
PENALTIES/YARDS
                     72/622
                               77/687
                                          Ingram
                                                                  1
                                                                      0
                                                                         0.0
                               11/6
FUMBLES/BALL LOST
                      14/6
                                          TEAM
                                                                  9
                                                                    157 17.4
                                                                                78t.
                                                                                     2
                                42
                                          OPPONENTS
                                                                 10 146 14.6
TOUCHDOWNS
                        35
                                                                                66
 Rushing
                         8
                                   13
                                          * PUNTING
                                                           No. Yds Avg Net TB In Lg B
                                          Long
  Passing
                         25
                                   26
                                                           49 2318 47.3 33.8 3 9 63 3
                                                            52 2318 44.6 33.8
                         2
                                   3
                                          TEAM
 Returns
* SCORE BY PERIODS
                    Q1 Q2 Q3 Q4 OT PTS OPPONENTS
56 109 75 57 0 297 * PUNT RETURNS
                                                            54 2612 48.4 43.0 10 25 70 0
                                                          Ret FC Yds Avg Long TD
TEAM
                    74 97 92 93 6 362 Hill
                                                                      73 6.6 30 0
OPPONENTS
                                                               11 9
                                                                 6 4
* SCORING
             TD-Ru-Pa-Rt K-PAT FG S PTS King
                                                                       17
                                                                            2.8
                                                                17 13 90 5.3
              0 0 0 0 28/31 19/26 0 85 TEAM
Badgley
                                                                32 7 502 15.7 70t 1
Allen
              8 0 8 0
                               0 50 OPPONENTS
Williams
              4 0 4 0
                                    0 24 * KICKOFF RETURNS
                                                                 No. Yds Avg Long TD
                                                                21 435 20.7 46
7 193 27.6 76
                                   0 18 Reed
Guyton
              3 0 3 0
Henry
                                   0 18 Adderley
                                                                     193 27.6
                                                                                     0
              3 3 0 0
                                                                 6 111 18.5 26
Herbert
                                   0 18 Johnson
                                                                                    Ω
                                                                     14 14.0
              2 0 2
Johnson
                       0
                                   0 12 Pope
                                                                  1
                                                                                     0
Kelley
               2 2 0
                       0
                                   0 12 TEAM
                                                                 35 753 21.5
                                                                                76
                                                                                     0
                                   0 12 OPPONENTS
Nabers
                                                                 23 636 27.7
Parham
               2 0
                    2.
                       0
                                   0 12 * FIELD GOALS
                                                           1-19 20-29 30-39 40-49 50+
                                   0 6 Badgley
                                                           0/0 6/6 4/4 7/11 2/5
Ballage LG
                 1 0
              1
                       0
                                   0 6 TEAM
Ballage TM
              1 1 0 0
                                                            0/ 0 6/ 6 4/ 4 7/11 2/ 5
Campbell
              1 0
                    0
                                   0
                                        6 OPPONENTS
                                                            0/0 4/4 8/9
                                   0
M. Davis
              1 0 0 1
                                        6 Badgley: (24G,43G,50N,22G)(41G,23G)(41G)(53G,
                                        6 47N) (50N) (35G, 48N, 35G) (52G, 47G, 33G) (48N, 45G, 29G)
Ekeler
              1 1 0 0
                                    0
                                        6 ()(44G,23G)(27G)(46N,58B)(35G,43G)
Green
              1 0 1 0
                                    0
              1 1 0 0
                                    0
                                        6 OPP: (50G, 43G, 31N) (58G, 30G, 58G) (29G, 24G, 30G, 22G,
             35 8 25 2 28/31 19/26 0 297 31G)(44N,26G)(48G,53G,36G)()(35G)(31G)(50G,35G,
OPPONENTS
             42 13 26 3 33/37 23/26 1 362 47N,49G)()(45G,43G)(32G)(45G)
2-Pt Conv: Allen, TM 1-4, OPP 3-5 SACKS: Bosa 7.5, Nwosu 4.5, Tillery 3, Rochell 1.5, Jenkins 1, Jones 1, King TM 1, Murray 1,
Perryman 1, Square 1, White 0.5, TM 23, OPP 28 FUM/LOST: Herbert 6/1, Allen 3/2, Kelley 2/2, Ballage(TM) 1/0, Ballage(LG) 1/0,
Ekeler 1/0, Hill 1/1
* PASSING
                        Att Cmp Yds Cmp% Yds/Att TD
                                                      TD% Int Int% Long Sack/Lost Rating
                        499 331 3467 66.3 6.95 25
                                                      5.0 10 2.0 72t 26/ 163
Herbert
                                                                                 94.7
                                      53.3 6.93 0
20 0.00 0
                                 208
                                                                                  75.4
Taylor
                         30
                             16
                                                      0.0 0
                                                               0.0 37
                                                                         2/ 1
Allen
                          1
                               0
                                   0
                                                      0.0 0
                                                              0.0 ---
                                                                         0/
                                                                             0
                                                                                  39.6
                                   4 100.0 4.00 0 0.0 0
                                                             0.0 4
                                                                         0/ 0
Stick
TEAM
                        531
                             348 3679 65.5 6.93 25
                                                      4.7 10
                                                              1.9
                                                                   72t 28/ 164
                                                                                 93.4
```

6.0 9

431 273 2954 63.3 6.85 26

OPPONENTS

2.1 54t 23/ 132

94.8

```
LAS VEGAS RAIDERS / WEEK 14 / THROUGH SUNDAY, DECEMBER 13, 2020
                                  at Carolina
    WON 7, LOST 6
                                                                                        * RUSHING
                                                                                                                                      No. Yds
                                                                                                                                                         Avg Long TD
    09/13 W 34-30
                                                                                       Jacobs
                                                                                                                                     219 831
                                                                                                                                                         3.8 24

        U9/13 W 34-30
        at Carolina
        Jacobs

        09/21 W 34-24
        New Orleans
        Booker

        09/27 L 20-36
        at New England
        Carr

        10/04 L 23-30
        Buffalo
        Richard

        10/11 W 40-32
        at Kansas City
        13,311 Ruggs III

        10/25 L 20-45
        Tampa Bay
        Riddick

        11/01 W 16-6
        at Cleveland
        10,972 Peterman

        11/15 W 37-16
        at L.A. Chargers
        Ingold

                                                                                                                                       79
                                                                                                                                              384
                                                                                                                                                         4.9.43
                                                                                                                                       35 141
                                                                                                                                                          4.0 18
                                                                                                                                                                             2
                                                                                                                                     20 104
                                                                                                                                                         5.2 20t 1
                                                                                                                           7 42 6.0 12 0

5 19 3.8 11 0

1 9 9.0 9 0

2 2 1.0 3 0

1 1 1.0 1 0

369 1533 4.2 43 15

352 1665 4.7 62t 21

No. Yds Avg Long TD

84 817 9.7 38t 7
                                  at L.A. Chargers Ingold
   11/08 W 31-26 at L.A. Chargers
11/15 W 37-12 Denver Heath
11/22 L 31-35 Kansas City TEAM
11/29 L 6-43 at Atlanta 9,124 OPPONENTS
12/06 W 31-28 at N.Y. Jets * RECEIVING*
12/13 L 27-44 Indianapolis Waller
L.A. Chargers Renfrow
47 594 12.6 53
   . Jones
Richard
TEAM
                              39 15 24 0 38/39 26/28 0 350
    OPPONENTS
                             46 21 22 3 37/41 24/26 0 391
    2-Pt Conv: TM 0-0, OPP 3-5
    SACKS: Crosby 6, Ferrell 2, Morrow 2,
    Nassib 1.5, Kwiatkoski 1, Lawson 1,
    McKinley LG 1, Smith 1, Hurst 0.5, TM 15,
    ODD 21
    FUM/LOST: Carr 11/8, Jacobs 2/2,
    Renfrow 2/1, Booker 1/0, Nixon 1/0,
    Richard 1/0, Ruggs III 1/1, Waller 1/1
                                                 Att Cmp Yds Cmp* Yds/Att TD TD* Int Int* Long Sack/Lost Rating
440 300 3343 68.2 7.60 24 5.5 7 1.6 72t 19/113 102.1
5 3 25 60.0 5.00 0 0.0 0 0.0 12 2/ 16 72.9
1 1 29 100.0 29.00 0 0.0 0 0.0 29 0/ 0 118.8
446 304 3397 68.2 7.62 24 5.4 7 1.6 72t 21/129 102.0
472 297 3412 62.9 7.23 22 4.7 10 2.1 75t 15/ 83 91.3
    * PASSING
    Carr
    Peterman
    Z. Jones
    TEAM
    OPPONENTS
```

National Football League / WEEK 14 / THROUGH SUNDAY, DECEMBER 13, 2020
TEAM RANKINGS
American Football Conference

Am	erıcaı	n Foot	Conference			
	Of	Det	fense			
1	Total	Rush	Pass	Total	Rush	Pass
Balt.	9	*1	15	4	4	5
Buff.	5	11	2	10	7	9
Cin.	15	14	11	11	14	10
Cleve.	7	3	13	8	3	13
Denver	13	6	12	6	13	4
Hou.	8	16	4	15	16	11
Ind.	4	7	5	2	1	6
Jax	10	12	9	16	15	14
K.C.	*1	9	*1	7	12	7
L.V.	6	5	6	12	11	12
L.AC	3	8	3	3	8	2
Miami	14	13	10	9	9	8
N.E.	12	4	14	5	10	3
Jets	16	10	16	14	5	16
Pitt.	11	15	7	1	2	1
Tenn.	2	2	8	13	6	15

Pitt.	11	15	7	1	2	1		
Tenn.	2	2	8	13	6	15		
Na	tional	LFoot	ball	Conference				
	Total	Rush	Pass	Total	Rush	Pass		
Ariz.	2	1	11	8	12	7		
Atl.	8	13	2	15	8	15		
Car.	11	11	9	11	10	12		
Chi.	14	15	13	9	11	9		
Dallas	6	9	4T	13	16	5		
Det.	12	16	4T	16	15	14		
G.B.	1	6	1	6	9	8		
Rams	3	4	7	*1	3	*1		
Minn.	5	2	10	12	13	13		
N.O.	7	3	12	2	2	3		
Giants	16	8	16	7	5	10		
Phil.	13	5	15	10	14	6		
S.F.	9	10	8	4	6	4		
Sea.	4	7	3	14	4	16		
T.B.	10	14	6	5	*1	11		
Wash.	15	12	14	3	7	2		

T.B.	10	14	6	5	*1	11			
Wash.	15	12	14	3	7	2			
Nat	cional	LFoot	ball	League					
	Off	ense		Det	Defense				
	Cotal		Pass	Total		Pass			
Ariz.	4	4	18	13	18	11			
Atl.	14	25	6	28	11	30			
Balt.	21	*1	31	10	13	13			
Buff.	10	22	3	20	19T	19			
Car.	19	20	15	21	15	22			
Chi.	28	28	24	14	17	16			
Cin.	29	29	23	24	28	21			
Cleve.	16	3	27	18	8	26			
Dallas	11	18	9Т	23	32	6			
Denver	25	13	26	16	27	10			
Det.	20	30	9Т	29	29	27			
G.B.	2	10	2	8	12	12			
Hou.	18	32	5	31	31	23			
Ind.	9	15	8	6	5	14			
Jax	22	23	20	32	30	28			
K.C.	*1	17	*1	17	26	15			
L.V.	13	12	14	25	25	24			
L.AC	8	16	4	9	21	7			
Rams	5	8	12	*1	3	*1			
Miami	27	27	22	19	22	18			
Minn.	7	6	17	22	19T	25			
N.E.	24	5	29	11	23	8			
N.O.	12	7	21	2	2	4			
Giants	31	14	30	12	7	17			
Jets	32	21	32	30	14	31			
Phil.	26	9	28	15	24	9			
Pitt.	23	31	16	3	6	2			
S.F.	15	19	13	5	9	5			
Sea.	6	11	7	27	4	32			
T.B.	17	26	11	7	*1	20			
Tenn.	3	2	19	26	16	29			
Wash.	30	24	25	4	10	3			

T = Tied for position
* = League Leader

WEEK 14 / THROUGH SUNDAY, DECEMBER 13, 2020

OFFENSE	LA-C	L.V.	Buff.	Denv.	Car.	G.B.	Chi.	Minn.
GAMES (Won-Lost)	4-9	7-6	10-3	5-8	4-9	10-3	6-7	6-7
FIRST DOWNS	301	287	313	242	279	294	263	301
Rushing	92	95	98	73	86	90	63	114
Passing	182	165	183	136	164	181	178	163
Penalty	27	27	32	33	29	23	22	24
YDS GAINED (tot)	4979	4801	4880	4272	4628	5169	4158	5013
Avg per Game	383.0	369.3	375.4	328.6	356.0	397.6	319.8	385.6
RUSHING (net)	1464	1533	1333	1523	1402	1610	1212	1910
Avg per Game	112.6	117.9	102.5	117.2	107.8	123.8	93.2	146.9
Rushes	382	369	331	354	325	360	287	392
Yards per Rush	3.8	4.2	4.0	4.3	4.3	4.5	4.2	4.9
PASSING (net)	3515	3268	3547	2749	3226	3559	2946	3103
Avg per Game	270.4	251.4	272.8	211.5	248.2	273.8	226.6	238.7
Passes Att.	531	446	478	436	450	448	515	400
Completed	348	304	328	248	315	312	330	270
Pct Completed	65.5	68.2	68.6	56.9	70.0	69.6	64.1	67.5
Yards Gained	3679	3397	3695	2938	3403	3685	3206	3298
Sacked	28	21	25	25	26	14	33	31
Yards Lost	164	129	148	189	177	126	260	195
Had intercepted	10	7	9	21	10	4	13	12
Yards Opp Ret	146	195	133	327	14	70	95	177
Opp TDs on Int	0	2	0	2	0	1	0	1
PUNTS	52	34	34	53	33	39	59	47
Avg Yards	44.6	44.0	49.8	46.4	46.2 16	44.4 9	45.7	43.2
PUNT RETURNS	17	16 10.4	22 11.5	14 12 E	5.6	4.6	21 7.8	14
Avg Return Returned for TD	5.3	0	0	13.5 1	0	0	0	3.5 0
KICKOFF RETURNS	35	21	30	21	24	27	41	28
Avg Return	21.5	19.8	27.1	20.5	25.5	18.9	24.4	20.9
Returned for TD	0	0	0	0	0	0	1	0
PENALTIES	72	74	88	64	84	75	79	74
Yards Penalized	622	636	823	565	646	604	685	590
FUMBLES BY	14	20	15	20	7	9	16	17
Fumbles Lost	6	13	10	8	3	5	5	10
Opp Fumbles	11	8	18	11	18	11	14	16
Opp Fum Lost	6	5	9	3	13	5	7	6
POSS. TIME (avg)	31:39	31:13	31:20	28:32	30:47	33:02	29:23	30:05
TOUCHDOWNS	35	39	41	28	33	52	31	42
Rushing	8	15	10	9	16	11	6	15
Passing	25	24	30	18	15	39	23	27
Returns	2	0	1	1	2	2	2	0
EXTRA-PT KICKS	28/31	38/39	38/40	21/24	29/31	47/50	27/28	27/31
2-PT CONVERSIONS	1/4	0/0	0/1	1/4	1/2	2/2	2/3	8/11
FIELD GOALS/FGA	19/26	26/28	25/31	22/24	26/33	15/15	21/23	12/18
POINTS SCORED	297	350	359	257	307	410	282	333
DEEDMAD	T 3 G	T 17	D., 66	D	G	a 5	Chi.	Minn.
DEFENSE	LA-C 362	L.V. 391	Buff. 321	Denv. 347	Car. 332	G.B. 323	291	355
POINTS ALLOWED OPP FIRST DOWNS	256	312	294	266	300	323 276	274	286
Rushing	87	97	106	89	88	94	87	93
Passing	145	182	166	157	182	155	155	172
Penalty	24	33	22	20	30	27	32	21
OPP YARDS GAINED	4382	4994	4730	4572	4737	4364	4517	4895
Avg per Game	337.1		363.8					376.5
OPP RUSHING(net)	1560	1665	1559	1703	1477	1426	1501	1559
Avg per Game	120.0	128.1	119.9	131.0	113.6	109.7	115.5	119.9
Rushes	341	352	342	367	332	312	375	363
Yards per Rush	4.6	4.7	4.6	4.6	4.4	4.6	4.0	4.3
OPP PASSING(net)	2822	3329	3171	2869	3260	2938	3016	3336
Avg per Game	217.1	256.1	243.9	220.7	250.8	226.0	232.0	256.6
Passes Att.	431	472	461	456	477	433	451	461
Completed	273	297	304	301	330	281	283	302
Pct Completed	63.3	62.9	65.9	66.0	69.2	64.9	62.7	65.5
Sacked	23	15	31	36	19	35	30	21
Yards Lost	132	83	172	237	129	224	201	117
INTERCEPTED BY	9	10	12	8	5	8	7	11
Yards Returned	157	156	129	110	110	55	65	47
Returned for TD	2	0	1	0	0	1	0	0
OPP PUNT RETURNS	32	10	13	23	14	14	24	28
Avg return OPP KICKOFF RET	15.7 23	8.4 29	9.3 26	8.6 15	11.4	19.4 34	12.0 31	10.0 18
Avg return	23 27.7	23.9	17.8	27.9	20.3	24.1	19.9	23.2
OPP TOUCHDOWNS	42	46	37	36	38	38	31	38
Rushing	13	21	16	36 17	38 14	13	9	8
Passing	26	22	21	16	23	22	20	26
Returns		3	0	3	1	3	2	4
KECULIIS	3		U	J				

WEEK 14 / THROUGH SUNDAY, DECEMBER 13, 2020

NAMES Won-Lost 5-8	OFFENSE	Det.	Tenn.	Hou.	Ind.	Jax	Balt.	N.E.	Miami
TIRST DOWNS	GAMES (Won-Lost)								
Rushing	FIRST DOWNS								
Passing	Rushing	72	109	65	97	69	108	123	74
December 1970 5128 6294 4397 4398 4099 4328 4204 4209 4209 4209 4209 4209 4209 4208 4204 4208 420	Passing	185	167	174	172	169	105	131	167
Avg per Game	Penalty	33	34	16	31	23	14	26	33
NUMBRING (net) 1174	YDS GAINED (tot)	4570	5128	4634	4897	4389	4059	4328	4204
Avg per Game 90.3 1515.8 86.2 131.0 102.2 169.0 147.5 95.2 March Santal (not) 31.9 4.9 3.9 4.0 4.7 5.2 4.5 3.6 Accompleted 3.9 4.0 4.7 5.2 4.5 3.6 3.6 3.6 3077 5513 3428 3061 2031 241.0 298.2 225.5 169.3 185.4 228.2 288.2 2000 206.2 266.2 297 311 115 198 255 288 256.1 257.2 228.2 288 256.2 270 231.3 135.3 148 312.3 248 266.7 362.7 218.9 257.6 132.3 237.2 28.2 28.2 276.2 28.5	Avg per Game	351.5	394.5	356.5	376.7	337.6	338.3	332.9	323.4
Number 303 315 289 371 282 392 347 341 342 342 345 3	RUSHING (net)	1174	2051	1121	1469	1328	2028	1918	1238
Yards per Rush 3.9 4.9 3.9 4.0 4.7 5.2 4.5 3.6 3.6 3.5 3428 3061 2031 24.10 2966 297 235.5 169.3 318.5 4 228.2 28.2 28.2 28.2 29.2 235.5 169.3 316.5 4 228.2 28.2 29.2 235.5 169.3 316.5 4 228.2 28.2 29.2 235.5 169.3 316.5 4 228.2 28.2 20.2 <	Avg per Game	90.3	157.8	86.2	113.0	102.2	169.0	147.5	95.2
NASSING (net) 3396 3977 3513 3428 3061 2031 2410 2966 2479 parses Att. 482 405 432 462 508 314 361 439 248 2	Rushes	303	415	289	371	282	392	427	341
Avg per Game 261.2 236.7 270.2 263.7 235.5 169.3 185.4 228.2 PRASSES Att. 482 405 452 452 6462 508 314 361 439 Completed 306 266 297 311 315 198 235 288 PCT Completed 63.5 65.7 68.8 67.3 62.0 63.1 65.1 65.1 65.7 SACKed 37 20 40 15 32 27 28 28 28 287 SACKED 37 20 40 15 32 27 28 28 28 28 28 28 28 28 28 28 28 28 28	Yards per Rush	3.9	4.9	3.9	4.0	4.7	5.2	4.5	3.6
Passes Att. 482 405 425 462 508 314 361 439 Completed 306 266 297 311 315 199 235 288 Pct Completed 63.5 65.7 68.8 67.3 62.0 63.1 65.1 65.6 72 Arads Gained 3645 3216 3261 3761 3524 3257 2189 2576 3123 Sacked 37 20 40 15 322 77 28 3123 Sacked 37 20 40 15 32 77 28 3123 Sacked 37 20 40 15 32 77 28 3123 Sacked 37 20 40 15 32 77 28 3123 Sacked 37 20 40 15 32 77 28 3123 Sacked 37 20 40 15 32 77 28 3123 Sacked 37 20 40 15 32 77 28 3123 Sacked 37 20 40 15 32 77 28 3123 Sacked 37 20 40 15 32 77 28 3123 Sacked 37 20 40 15 32 77 28 3123 Sacked 37 20 40 15 32 27 28 3123 Sacked 37 20 40 15 32 27 28 3123 Sacked 37 20 40 15 32 3123 Sacked 37 20 104 93 128 58 256 55 50 42 40 32 4	PASSING (net)	3396	3077	3513	3428	3061	2031	2410	2966
Completed	Avg per Game	261.2	236.7	270.2	263.7	235.5	169.3	185.4	228.2
Pet Completed	Passes Att.	482	405	432	462	508	314	361	439
Yards (Sained) 3645 3216 3761 3524 3257 2189 2576 3123 Yards Lost 249 139 248 96 196 158 166 157 Had intercepted 85 62 104 93 128 58 256 55 Opp TDs on Int 3 0 0 0 12 9 14 9 14 9 WORTS 48 44 48 38 49 45 40 55 Avg Yards 49.5 45.2 46.1 45.8 47.6 45.1 48.8 44.5 Avg Return 9.8 9.0 8.2 8.5 11.8 8.3 17.6 11.2 ICKORF RETURNS 25 29 25 36 22 17 24 9 Avg Return 23.0 19.3 19.8 19.9 29.3 24.5 19.2 Returned for TD 0 1 <th< td=""><td>Completed</td><td>306</td><td>266</td><td>297</td><td>311</td><td>315</td><td>198</td><td>235</td><td>288</td></th<>	Completed	306	266	297	311	315	198	235	288
Sacked 37	Pct Completed	63.5	65.7	68.8	67.3	62.0	63.1	65.1	65.6
Yards Lost	Yards Gained	3645	3216	3761	3524	3257	2189	2576	3123
Had intercepted	Sacked	37	20	40	15	32	27	28	28
Yards Opp Ret	Yards Lost	249	139	248	96	196	158	166	157
Yards Opp Ret	Had intercepted	10	5	6	9	14	9	14	9
NUMBLES 48	Yards Opp Ret	85	62	104	93	128	58	256	55
NUMBLES 48									
Avg Yards Avg Yards	PUNTS								
NUMER SETURNS									44.5
Avg Return 9.8 9.0 8.2 8.5 11.8 8.3 17.6 11.2 Returned for TD 0 0 0 0 1 0 0 1 1 0 1 1 1 1 1 1 1 1 1	PUNT RETURNS								
RETURNED FOR RETURNS 25 29 25 36 22 17 24 9 21 17 24 9 21 20 21 17 24 9 21 20 20 20 20 20 20 20 20 20 20 20 20 20									11.2
CLICKOFF RETURNS 25 29 25 36 22 17 24 9 Ang Return 23.0 19.3 19.8 26.8 19.9 29.3 24.5 18.9 Returned for TD 0 1 0 1 0 1 0 0 PENALITIES 74 74 63 80 87 76 50 60 CHANLATIES 74 74 63 80 87 76 50 60 CHANLATIES 74 74 63 80 87 76 50 60 CHANLATIES 74 74 63 80 87 76 50 60 CHANLATIES 74 74 63 80 87 76 50 60 CHANLATIES 74 74 63 80 87 76 50 60 CHANLATIES 74 74 74 63 80 87 76 50 60 CHANLATIES 74 74 74 63 80 87 76 50 60 CHANLATIES 74 74 74 63 80 87 76 50 60 CHANLATIES 74 74 74 63 80 87 76 50 60 CHANLATIES 74 74 74 63 80 87 76 50 60 CHANLATIES 74 74 74 63 80 87 76 78 78 CHANLATIES 74 74 74 63 80 87 76 78 78 CHANLATIES 74 74 74 63 80 87 76 78 78 CHANLATIES 74 74 74 63 83 83 77 76 74 60 CHANLATIES 74 74 74 74 74 74 75 77 75 71 74 74 CHANLATIES 75 75 77 75 71 74 74 74 74 74 74 74	-								
Avg Return Returned for TD Ret									
Returned for TD									
Personage Pers	-								
Yards Penalized 659 696 505 766 835 738 442 499 100 15	PENALTIES								
Fumbles By 8									
Fumbles Lost									
Opp Fumbles 14 17 9 14 9 24 10 16 Opp Fum Lost 5 6 5 7 5 11 4 9 OSOS. TIME (awg) 28:09 28:40 27:03 30:51 27:43 30:31 30:19 30:34 OUCHDOWNS 36 49 34 41 31 36 31 34 Rushing 13 18 8 15 9 14 19 10 Passing 23 28 25 20 19 18 8 21 Returns 0 3 1 6 3 4 4 3 SETT KICKS 33/34 39/41 29/31 35/37 18/22 35/35 26/28 30/30 PIT CONVERSIONS 2/2 3/6 17/25 20/24 27/30 17/24 21/23 21/23 30/32 PIT CONVERSIONS 30 38 336									
Opp Fum Lost 5 6 5 7 5 11 4 9 ODSS. TIME (avg) 28:09 28:40 27:03 30:51 27:43 30:31 30:19 30:34 OUCHDOWNS 36 49 34 41 31 36 31 34 Rushing 13 18 8 15 9 14 19 10 Passing 23 28 25 20 19 18 8 21 Returns 0 3 1 6 3 4 4 3 CETEAL TON FERSIONS 2/2 3/6 1/3 2/4 3/9 1/1 1/3 3/4 PISTINS TONINS 310 390 295 372 261 316 277 330 PEFENSE Det. Tenn. Hou. Ind. Jax Balt. N.E. Miami POINTS SLOWED 389 336 359 300 <									
NO. TIME (avg) 28:09 28:40 27:03 30:51 27:43 30:31 30:19 30:34 30:00 30:00 30:34 30:10 30:34 30:30 30:31 34 34 31 36 31 34 34 31 36 31 34 34 34 31 36 31 34 34 34 35 33:31 34 34 35 33:31 34 34 34 35 33:31 34 34 35 33:31 34 34 35 33:31 34 34 35 33:31 34 34 35 33:31 34 34 35 33:31 34 34 35 33:31 34 34 35 33:31 34 34 35 33:31 34 34 35 33:31 35 36 33 34 39:41 29:31 35:37 18:22 35:35 26:28 30:30 20:DPT KICKS 33:34 39:41 29:31 35:37 18:22 35:35 26:28 30:30 20:DPT CONVERSIONS 2/2 3/6 17:25 20:24 27:30 17:42 21:23 21:23 30:32 20:DPT SECRED 310 390 295 372 261 316 277 330 36:DPT FIRST DOWNS 326 311 315 263 317 263 261 271 33:DPT FIRST DOWNS 326 311 315 263 317 263 261 271 33:DPT FIRST DOWNS 326 311 315 263 317 263 261 271 32:DPT FIRST DOWNS 326 311 315 263 317 263 261 271 32:DPT FIRST DOWNS 326 311 315 263 317 36:25 32:DPT FIRST DOWNS 326 311 315 263 317 36:25 32:DPT FIRST DOWNS 326 311 315 263 317 36:25 32:DPT FIRST DOWNS 326 311 315 263 317 36:25 36:23 30:25 36:23 30:25 36:23 30:25 36:23 30:25 36:23 30:25 36:23 30:25 36:23 30:25 36:23 30:25 36:23 30:25 36:23 30:25 36:23 36:25									
COUCHDOWNS 36 49 34 41 31 36 31 34 34 31 36 31 34 31 36 31 34 31 36 31 34 31 36 31 34 31 36 31 31									
Rushing 13 18 8 8 15 9 14 19 10 Passing 23 28 25 20 19 18 8 21 Returns 0 3 1 6 3 4 4 3 EXTRA-PT KICKS 33/34 39/41 29/31 35/37 18/22 35/35 26/28 30/30 E-PT CONVERSIONS 2/2 3/6 1/3 2/4 3/9 1/1 1/3 3/4 FIELD GOALS/FGA 19/26 17/25 20/24 27/30 17/24 21/23 21/23 30/32 FOINTS SCORED 310 390 295 372 261 316 277 330 FIELD GOALS/FGA 19/26 310 390 295 372 261 316 277 330 FIELD GOALS/FGA 19/26 310 390 295 372 261 316 277 330 FIELD GOALS/FGA 19/26 311 315 263 317 263 261 271 FIRST DOWNS 326 311 315 263 317 263 261 271 FRUSHING 104 87 111 83 109 70 98 97 FRASSING 194 198 184 153 170 167 144 151 AVR PEALLY 28 26 20 27 38 26 19 23 FIELD FROM 15/57 5037 5286 4252 5446 4052 4453 4710 AVR PER Game 396.7 387.5 406.6 327.1 418.9 337.7 342.5 362.3 FRESHING (net) 1727 1480 1980 1290 1892 1339 1612 1563 AVR PUSHING (net) 1727 1480 1980 1290 1892 1339 1612 1563 AVR POP PARSING 10 132.8 113.8 152.3 99.2 145.5 111.6 124.0 120.2 Rushes 392 346 396 338 410 301 366 341 Yards per Rush 4.4 4.3 5.0 3.8 4.6 4.4 4.4 4.6 FARSHING (net) 3430 3557 3306 2962 3554 2713 2841 3147 AVR per Game 263.8 273.6 254.3 227.8 273.4 226.1 218.5 242.1 PASSES ALL. 448 527 447 430 444 457 394 446 COMPLETED GOALS ALL AND 15 16 18 14 31 28 16 28 19 34 FOR COMPLETED BY 7 12 3 15 9 7 15 16 AVR GARREN CENTRE 154 19 266 181 61 140 140 FRETERICEPTED BY 7 12 3 15 9 7 15 16 AVR GARREN CENTRE 154 19 266 181 61 140 140 FRETERICEPTED BY 7 12 3 15 9 7 15 16 AVR GARREN CENTRE 14 12 7 31 40 22 22 25 21 AVR GRETTER 14 12 7 31 40 22 22 25 21 AVR GRETTER 14 12 7 31 40 22 22 25 21 AVR GRETTER 14 27 31 40 22 22 25 21 AVR GRETTER 14 27 31 40 22 22 25 21 AVR GRETTER 14 27 31 40 22 22 25 21 AVR GRETTER 24 43 35 44 28 31 31 FRESHRING 21 133 17 15 16 8 8 12 14 FRESHRING 21 133 17 15 16 8 8 12 14 FRESHRING 21 133 17 15 16 8 8 12 14 FRESHRING 21 133 17 15 16 8 8 12 144 FRESHRING 21 133 17 15 16 8 8 12 144 FRESHRING 21 133 17 15 16 8 8 12 144 FRESHRING 21 133 17 15 16 8 8 12 144									
Passing 23 28 25 20 19 18 8 21 Returns 0 3 1 6 3 4 4 3 3									
Returns 0 3 1 6 3 1 6 3 4 4 3 3 (XTRA-PT KICKS 33/34 39/41 29/31 35/37 18/22 35/35 26/28 30/30 2-PT CONVERSIONS 2/2 3/6 1/3 2/4 3/9 1/1 1/3 3/4 5/ELD GOALS/FGA 19/26 17/25 20/24 27/30 17/24 21/23 21/23 30/32 20/ENTS SCORED 310 390 295 372 261 316 277 330 30/32 20/ENTS SCORED 310 390 295 372 261 316 277 330 30/32 20/ENTS SCORED 389 336 359 300 383 231 279 245 30/ENTS ALLOWED 389 336 359 300 383 231 279 245 30/ENTS ALLOWED 389 336 359 300 383 231 279 245 30/ENTS RUSHING 104 87 111 83 109 70 98 97 245 30/ENTS ALLOWED 389 386 311 315 263 317 263 261 271 30/ENTS ALLOWED 389 386 311 315 263 317 263 261 271 30/ENTS ALLOWED 389 386 311 315 263 317 263 261 271 30/ENTS ALLOWED 389 389 386 389 380 389 380 389 380 389 389 389 389 389 389 389 389 389 389									
EXTRA-PT KICKS 33/34 39/41 29/31 35/37 18/22 35/35 26/28 30/30 2-PT CONVERSIONS 2/2 3/6 1/3 2/4 3/9 1/1 1/3 3/4	-								
## PIPT CONVERSIONS 2/2 3/6 1/3 2/4 3/9 1/1 1/3 3/4 PIPT CONVERSIONS 19/26 17/25 20/24 27/30 17/24 21/23 21/23 30/32 POINTS SCORED 310 390 295 372 261 316 277 330 POINTS SCORED 310 390 295 372 261 316 277 330 PEFENSE Det. Tenn. Hou. Ind. Jax Balt. N.E. Miami POINTS ALLOWED 389 336 315 363 317 263 261 271 RUSHING 104 87 111 83 109 70 98 97 PASSING 194 198 184 153 170 167 144 151 Penalty 28 26 20 27 38 26 19 23 POP YARDS GAINED 5157 5037 5286 4252 5446 4052 4453 4710 Avg per Game 396.7 387.5 406.6 327.1 418.9 337.7 342.5 362.3 Avg per Game 132.8 113.8 152.3 99.2 145.5 111.6 124.0 120.2 Rushes 392 346 396 338 410 301 366 341 Avg per Game 263.8 273.6 254.3 2972.8 273.4 226.1 218.5 242.1 Avg per Game 263.8 273.6 254.3 227.8 273.4 226.1 218.5 242.1 Avg per Game 263.8 273.6 254.3 227.8 273.4 226.1 218.5 242.1 Avg per Game 263.8 273.6 254.3 227.8 273.4 226.1 218.5 242.1 Avg per Game 263.8 273.6 254.3 227.8 273.4 226.1 218.5 242.1 Avg per Game 263.8 273.6 254.3 227.8 273.4 226.1 218.5 242.1 Avg per Game 263.8 273.6 254.3 227.8 273.4 226.1 218.5 242.1 Avg per Game 263.8 273.6 254.3 227.8 273.4 226.1 218.5 242.1 Avg per Game 263.8 273.6 254.3 227.8 273.4 226.1 218.5 242.1 Avg return 20.8 21.4 20.8 21.7 19.0 22.0 21.1 Avg return 5.4 9.4 6.4 7.8 6.4 4.7 5.8 8.5 Avg return 20.8 21.4 20.8 21.7 19.0 22.0 21.1 16.2 Avg return 20.8 21.4 20.8 21.7 19.0 22.0 21.1 16.2 Avg return 20.8 21.4 20.8 21.7 19.0 22.0 21.1 16.2 Avg return 20.8 21.4 20.8 21.7 19.0 22.0 21.1 16.2 Avg return 20.8 21.4 20.8 21.7 19.0 22.0 21.1 16.2 Av									
FIELD GOALS/FGA 19/26 17/25 20/24 27/30 17/24 21/23 21/23 30/32 20/21 310 390 295 372 261 316 277 330 30/32 20/21 316 277 330 30/32 20/21 316 277 330 30/32 20/21 316 277 330 30/32 20/21 316 277 330 30/32 20/21 316 277 330 30/22 21 21 3 30/32 20/21 21 3 299 245 372 261 316 271 271 27 31 40 292 21 271 271 27 27 31 40/21 271 27 27 31 40/21 271 27 27 31 40/21 271 27 27 31 40/21 271 27 27 31 40/21 271 27 27 31 2841 3147 27 31 40/21 271 27 27 31 40/21 271 27 27 31 2841 3147 27 31 40/21 271 27 27 31 2841 3147 27 27 31 2841 3147 27 31 40/21 271 27 31 40/21 271 27 27 31 2841 3147 27 27 31 2841 3147 27 27 31 2841 3147 27 31 2841 3147 27 31 2841 3147 27 31 2841 3147 31 2841 3147 31 2841 3147 31 2841 3147 31 32 31 32 31 32 31 32 31 32 31 32 31 32 31 32 31 31 31 31 31 31 31 31 31 31 31 31 31							,		
Detail									
Det. Tenn. Hou. Ind. Jax Balt. N.E. Miami DOINTS ALLOWED 389 336 359 300 383 231 279 245 2									
NOINTS ALLOWED 389 336 359 300 383 231 279 245	021112 2001122	320	370	2,5	3.2	201	310	2	330
Note	DEFENSE	Det.	Tenn.	Hou.	Ind.	Jax	Balt.	N.E.	Miami
OPP FIRST DOWNS 326 311 315 263 317 263 261 271 Rushing 104 87 111 83 109 70 98 97 Passing 194 198 184 153 170 167 144 151 Penalty 28 26 20 27 38 26 19 23 DPP YARDS GAINED 5157 5037 5286 4252 5446 4052 4453 4710 Avg per Game 396.7 387.5 406.6 327.1 418.9 337.7 342.5 362.3 DPP RUSHING(net) 1727 1480 1980 1290 1892 1339 1612 1563 Avg per Game 132.8 113.8 152.3 99.2 145.5 111.6 124.0 120.2 Rushes 392 346 396 338 410 301 366 341 Yards per Rush 4.4	POINTS ALLOWED								
Rushing 104 87 111 83 109 70 98 97 Passing 194 198 184 153 170 167 144 151 Penalty 28 26 20 27 38 26 19 23 PYARDS GAINED 5157 5037 5286 4252 5446 4052 4453 4710 Avg per Game 396.7 387.5 406.6 327.1 418.9 337.7 342.5 362.3 PP RUSHING(net) 1727 1480 1980 1290 1892 1339 1612 1563 Avg per Game 132.8 113.8 152.3 99.2 145.5 111.6 124.0 120.2 Rushes 392 346 396 338 410 301 366 341 Yards per Rush 4.4 4.3 55.0 3.8 4.6 4.4 4.4 4.6 PP PASSING(net) 3430 3557 3306 2962 3554 2713 2841 3147 Avg per Game 263.8 273.6 254.3 227.8 273.4 226.1 218.5 242.1 Passes Att. 448 527 447 430 444 457 394 446 Completed 303 346 308 276 310 299 260 281 Pct Completed 67.6 65.7 68.9 64.2 69.8 65.4 66.0 63.0 Sacked 18 14 31 28 16 28 19 34 Yards Lost 154 113 204 190 89 214 126 293 INTERCEPTED BY 7 12 3 15 9 7 15 16 Yards Returned 65 184 19 266 181 61 140 140 PP PLY RETURNS 14 18 17 18 17 15 8 16 Avg return 5.4 9.4 6.4 7.8 6.4 4.7 5.8 8.5 PP RICKOFF RET 41 27 31 40 22 22 25 21 Avg return 20.8 21.4 20.8 21.7 19.0 22.0 21.1 16.2 PRISSING 21 13 17 15 16 8 12 14 Passing 21 13 17 15 16 8 12 14 Passing 21 13 17 15 16 8 12 14 Passing 21 13 17 15 16 8 12 14									
Passing 194 198 184 153 170 167 144 151 Penalty 28 26 20 27 38 26 19 23 DPP YARDS GAINED 5157 5037 5286 4252 5446 4052 4453 4710 Avg per Game 396.7 387.5 406.6 327.1 418.9 337.7 342.5 362.3 DPP XBRING(net) 1727 1480 1980 1290 1892 1339 1612 1563 Avg per Game 132.8 113.8 152.3 99.2 145.5 111.6 124.0 120.2 Rushes 392 346 396 338 410 301 366 341 Yards per Rush 4.4 4.3 5.0 3.8 4.6 4.4 4.4 4.6 DPP PASSING(net) 3430 3557 3306 2962 3554 2713 2841 3147 Avg per Game 263.8 273.6 254.3 227.8 273.4 226.1 218.5 242.1 Passes Att. 448 527 447 430 444 457 394 446 Completed 303 346 308 276 310 299 260 281 Pct Completed 67.6 65.7 68.9 64.2 69.8 65.4 66.0 63.0 Sacked 18 14 31 28 16 28 19 34 Yards Lost 154 113 204 190 89 214 126 293 ENTERCEPTED BY 7 12 3 15 9 7 15 16 Yards Returned 65 184 19 266 181 61 140 140 Returned for TD 0 0 0 1 4 1 0 1 0 DPP PUNT RETURNS 14 18 17 18 17 15 8 16 Avg return 5.4 9.4 6.4 7.8 6.4 4.7 5.8 8.5 DPP KICKOFF RET 41 27 31 40 22 22 25 21 Avg return 20.8 21.4 20.8 21.7 19.0 22.0 21.1 16.2 DPP TOUCHDOWNS 50 42 43 35 44 28 31 31 Rushing 21 13 17 15 16 8 12 14 Passing 26 28 25 17 28 17 17 16									
Penalty 28 26 20 27 38 26 19 23 PPP YARDS GAINED 5157 5037 5286 4252 5446 4052 4453 4710 Avg per Game 396.7 387.5 406.6 327.1 418.9 337.7 342.5 362.3 PPP RUSHING(net) 1727 1480 1980 1290 1892 1339 1612 1563 Avg per Game 132.8 113.8 152.3 99.2 145.5 111.6 124.0 120.2 Rushes 392 346 396 338 410 301 366 341 Yards per Rush 4.4 4.3 5.0 3.8 4.6 4.4 4.4 4.6 PPP PASSING(net) 3430 3557 3306 2962 3554 2713 2841 3147 Avg per Game 263.8 273.6 254.3 227.8 273.4 226.1 218.5 242.1 Passes Att. 448 527 447 430 444 457 394 446 Completed 303 346 308 276 310 299 260 281 Pct Completed 67.6 65.7 68.9 64.2 69.8 65.4 66.0 63.0 Sacked 18 14 31 28 16 28 19 34 Yards Lost 154 113 204 190 89 214 126 293 ENTERCEPTED BY 7 12 3 15 9 7 15 16 Returned for TD 0 0 1 4 1 0 1 0 PPP PUNT RETURNS 14 18 17 18 17 15 8 16 Avg return 5.4 9.4 6.4 7.8 6.4 4.7 5.8 8.5 PPK KICKOFF RET 41 27 31 40 22 22 25 21 Avg return 20.8 21.4 20.8 21.7 19.0 22.0 22.1 1 16.2 Passing 26 28 25 17 28 17 18 17 17 16	-								
OPP YARDS GAINED 5157 5037 5286 4252 5446 4052 4453 4710 Avg per Game 396.7 387.5 406.6 327.1 418.9 337.7 342.5 362.3 APP RUSHING(net) 1727 1480 1980 1290 1892 1339 1612 1563 Avg per Game 132.8 113.8 152.3 99.2 145.5 111.6 124.0 120.2 Rushes 392 346 396 338 410 301 366 341 Yards per Rush 4.4 4.3 5.0 3.8 4.6 4.4 4.4 4.6 APP PASSING(net) 3430 3557 3306 2962 3554 2713 2841 3147 Avg per Game 263.8 273.6 254.3 227.8 273.4 226.1 218.5 242.1 Passes Att. 448 527 447 430 444 457 394 446	-								
Avg per Game 396.7 387.5 406.6 327.1 418.9 337.7 342.5 362.3 3PP RUSHING(net) 1727 1480 1980 1290 1892 1339 1612 1563 Avg per Game 132.8 113.8 152.3 99.2 145.5 111.6 124.0 120.2 Rushes 392 346 396 338 410 301 366 341 Yards per Rush 4.4 4.3 5.0 3.8 4.6 4.4 4.4 4.6 3P PASSING(net) 3430 3557 3306 2962 3554 2713 2841 3147 Avg per Game 263.8 273.6 254.3 227.8 273.4 226.1 218.5 242.1 Passes Att. 448 527 447 430 444 457 394 446 Completed 303 346 308 276 310 299 260 281 Pct Completed 67.6 65.7 68.9 64.2 69.8 65.4 66.0 63.0 Sacked 18 14 31 28 16 28 19 34 Yards Lost 154 113 204 190 89 214 126 293 INTERCEPTED BY 7 12 3 15 9 7 15 16 Yards Returned 65 184 19 266 181 61 140 140 Returned for TD 0 0 1 4 1 0 10 DPP PUNT RETURNS 14 18 17 18 17 15 8 16 Avg return 5.4 9.4 6.4 7.8 6.4 4.7 5.8 8.5 DPP KICKOFF RET 41 27 31 40 22 22 25 21 Avg return 20.8 21.4 20.8 21.7 19.0 22.0 21.1 16.2 DPP TOUCHDOWNS 50 42 43 35 44 28 31 31 Rushing 21 13 17 15 16 8 12 14 Passing 26 28 25 17 28 17 17 17 16	-								
OPP RUSHING(net) 1727 1480 1980 1290 1892 1339 1612 1563 Avg per Game 132.8 113.8 152.3 99.2 145.5 111.6 124.0 120.2 Rushes 392 346 396 338 410 301 366 341 Yards per Rush 4.4 4.3 5.0 3.8 4.6 4.4 4.4 4.6 OPP PASSING(net) 3430 3557 3306 2962 3554 2713 2841 3147 Avg per Game 263.8 273.6 254.3 227.8 273.4 226.1 218.5 242.1 Passes Att. 448 527 447 430 444 457 394 446 Completed 303 346 308 276 310 299 260 281 Pct Completed 67.6 65.7 68.9 64.2 69.8 65.4 66.0 63.0 Sacked									
Avg per Game 132.8 113.8 152.3 99.2 145.5 111.6 124.0 120.2 Rushes 392 346 396 338 410 301 366 341 Yards per Rush 4.4 4.3 5.0 3.8 4.6 4.4 4.4 4.6 DP PASSING(net) 3430 3557 3306 2962 3554 2713 2841 3147 Avg per Game 263.8 273.6 254.3 227.8 273.4 226.1 218.5 242.1 Passes Att. 448 527 447 430 444 457 394 446 Completed 303 346 308 276 310 299 260 281 Pct Completed 67.6 65.7 68.9 64.2 69.8 65.4 66.0 63.0 Sacked 18 14 31 28 16 28 19 34 Yards Lost 154 113 204 190 89 214 126 293 ENTERCEPTED BY 7 12 3 15 9 7 15 16 Yards Returned 65 184 19 266 181 61 140 140 Returned for TD 0 0 1 4 1 0 1 0 10 DP PUNT RETURNS 14 18 17 18 17 15 8 16 Avg return 5.4 9.4 6.4 7.8 6.4 4.7 5.8 8.5 DP KICKOFF RET 41 27 31 40 22 22 25 21 Avg return 20.8 21.4 20.8 21.7 19.0 22.0 21.1 16.2 DP TOUCHDOWNS 50 42 43 35 44 28 31 31 Rushing 21 13 17 15 16 8 12 14 Passing 26 28 25 17 28 17 17 16									
Rushes 392 346 396 338 410 301 366 341 Yards per Rush 4.4 4.3 5.0 3.8 4.6 4.4 4.4 4.6 PP PASSING(net) 3430 3557 3306 2962 3554 2713 2841 3147 Avg per Game 263.8 273.6 254.3 227.8 273.4 226.1 218.5 242.1 Passes Att. 448 527 447 430 444 457 394 446 Completed 303 346 308 276 310 299 260 281 Pct Completed 67.6 65.7 68.9 64.2 69.8 65.4 66.0 63.0 Sacked 18 14 31 28 16 28 19 34 Yards Lost 154 113 204 190 89 214 126 293 ENTERCEPTED BY 7 12 3 15 9 7 15 16 Yards Returned 65 184 19 266 181 61 140 140 Returned for TD 0 0 1 4 1 0 1 0 10 PP PUNT RETURNS 14 18 17 18 17 15 8 16 Avg return 5.4 9.4 6.4 7.8 6.4 4.7 5.8 8.5 PP KICKOFF RET 41 27 31 40 22 22 25 21 Avg return 20.8 21.4 20.8 21.7 19.0 22.0 21.1 16.2 PP TOUCHDOWNS 50 42 43 35 44 28 31 31 Rushing 21 13 17 15 16 8 12 14 Passing 26 28 25 17 28 17 17 16									
Yards per Rush 4.4 4.3 5.0 3.8 4.6 4.4 4.4 4.6 OPP PASSING(net) 3430 3557 3306 2962 3554 2713 2841 3147 Avg per Game 263.8 273.6 254.3 227.8 273.4 226.1 218.5 242.1 Passes Att. 448 527 447 430 444 457 394 446 Completed 303 346 308 276 310 299 260 281 Pct Completed 67.6 65.7 68.9 64.2 69.8 65.4 66.0 63.0 Sacked 18 14 31 28 16 28 19 34 Yards Lost 154 113 204 190 89 214 126 293 INTERCEPTED BY 7 12 3 15 9 7 15 16 Returned for TD 0 0 1 4 1 0 1 0 IPP PUNT RETURNS 14 18 17 18 17 15 8 16 Avg return 5.4 9.4 6.4 7.8	J 1								
OPP PASSING(net) 3430 3557 3306 2962 3554 2713 2841 3147 Avg per Game 263.8 273.6 254.3 227.8 273.4 226.1 218.5 242.1 Passes Att. 448 527 447 430 444 457 394 446 Completed 303 346 308 276 310 299 260 281 Pct Completed 67.6 65.7 68.9 64.2 69.8 65.4 66.0 63.0 Sacked 18 14 31 28 16 28 19 34 Yards Lost 154 113 204 190 89 214 126 293 INTERCEPTED BY 7 12 3 15 9 7 15 16 Yards Returned 65 184 19 266 181 61 140 140 Returned for TD 0 0 1 4 1 0 1 0 IPP PUNT RETURNS 14 18 17 18 17 15 8 16 Avg return 5.4 9.4 6.4 7.8 6.4									4.6
Avg per Game 263.8 273.6 254.3 227.8 273.4 226.1 218.5 242.1 Passes Att. 448 527 447 430 444 457 394 446 Completed 303 346 308 276 310 299 260 281 Pct Completed 67.6 65.7 68.9 64.2 69.8 65.4 66.0 63.0 Sacked 18 14 31 28 16 28 19 34 Yards Lost 154 113 204 190 89 214 126 293 ENTERCEPTED BY 7 12 3 15 9 7 15 16 Yards Returned 65 184 19 266 181 61 140 140 Returned for TD 0 0 1 4 1 0 1 0 0 1 0 0 P PUNT RETURNS 14 18 17 18 17 15 8 16 Avg return 5.4 9.4 6.4 7.8 6.4 4.7 5.8 8.5 DPP KICKOFF RET 41 27 31 40 22 22 25 21 Avg return 20.8 21.4 20.8 21.7 19.0 22.0 21.1 16.2 DPP TOUCHDOWNS 50 42 43 35 44 28 31 31 Rushing 21 13 17 15 16 8 12 14 Passing 26 28 25 17 28 17 17 16	_								
Passes Att. 448 527 447 430 444 457 394 446 Completed 303 346 308 276 310 299 260 281 Pct Completed 67.6 65.7 68.9 64.2 69.8 65.4 66.0 63.0 Sacked 18 14 31 28 16 28 19 34 Yards Lost 154 113 204 190 89 214 126 293 ENTERCEPTED BY 7 12 3 15 9 7 15 16 Yards Returned 65 184 19 266 181 61 140 140 Returned for TD 0 0 1 4 1 0 1 0 1 0 Returned for TD 0 0 1 4 1 0 1 0 1 0 0 1 0 0 1 0 0 1 0 0 1 0 0 0 1 0	, ,								
Completed 303 346 308 276 310 299 260 281 Pct Completed 67.6 65.7 68.9 64.2 69.8 65.4 66.0 63.0 Sacked 18 14 31 28 16 28 19 34 Yards Lost 154 113 204 190 89 214 126 293 INTERCEPTED BY 7 12 3 15 9 7 15 16 Yards Returned 65 184 19 266 181 61 140 140 Returned for TD 0 0 1 4 1 0 1 0 1 0 1 0 1 0 1 0 1 0 1 0 1 0 1 0 1 0 1 0 1 0 1 0 1 0 0 1 0 1									
Pct Completed 67.6 65.7 68.9 64.2 69.8 65.4 66.0 63.0 Sacked 18 14 31 28 16 28 19 34 Yards Lost 154 113 204 190 89 214 126 293 INTERCEPTED BY 7 12 3 15 9 7 15 16 Yards Returned 65 184 19 266 181 61 140 140 Returned for TD 0 0 1 4 1 0 1									
Sacked 18 14 31 28 16 28 19 34 Yards Lost 154 113 204 190 89 214 126 293 INTERCEPTED BY 7 12 3 15 9 7 15 16 Yards Returned 65 184 19 266 181 61 140 140 Returned for TD 0 0 1 4 1 0 1 0 1 0 1 0 1 0 1 0 1 0 1 0 1 0 1 0 1 0 1 0 1 0 1 0 1 0 1 0 1 0 1 0 1 0 1 1 0 1 0 1 0 1 0 1 0 1 0 1 0 1 0 1 0	_								
Yards Lost 154 113 204 190 89 214 126 293 INTERCEPTED BY 7 12 3 15 9 7 15 16 Yards Returned 65 184 19 266 181 61 140 140 Returned for TD 0 0 1 4 1 0 1 0 PPUNT RETURNS 14 18 17 18 17 15 8 16 Avg return 5.4 9.4 6.4 7.8 6.4 4.7 5.8 8.5 PE KICKOFF RET 41 27 31 40 22 22 25 21 Avg return 20.8 21.4 20.8 21.7 19.0 22.0 21.1 16.2 PP TOUCHDOWNS 50 42 43 35 44 28 31 31 Rushing 21 13 17 15 16	_								
NTERCEPTED BY 7 12 3 15 9 7 15 16 Yards Returned 65 184 19 266 181 61 140 140 Returned for TD 0 0 1 4 1 0 1 0 PP PUNT RETURNS 14 18 17 18 17 15 8 16 Avg return 5.4 9.4 6.4 7.8 6.4 4.7 5.8 8.5 PP KICKOFF RET 41 27 31 40 22 22 25 21 Avg return 20.8 21.4 20.8 21.7 19.0 22.0 21.1 16.2 PP TOUCHDOWNS 50 42 43 35 44 28 31 31 Rushing 21 13 17 15 16 8 12 14 Passing 26 28 25 17 28 17 17 16									
Yards Returned 65 184 19 266 181 61 140 140 Returned for TD 0 0 1 4 1 0 0 1 0 1 0 1 0 0 1 0 1 0 1 0 1 0 0 1 0 0 1 0 0 0 0 0 0 0 0 0 0 0 0 0 0 0									
Returned for TD 0 0 1 4 1 0 1 0 PPP PUNT RETURNS 14 18 17 18 17 15 8 16 Avg return 5.4 9.4 6.4 7.8 6.4 4.7 5.8 8.5 PPP KICKOFF RET 41 27 31 40 22 22 25 21 Avg return 20.8 21.4 20.8 21.7 19.0 22.0 21.1 16.2 PPP TOUCHDOWNS 50 42 43 35 44 28 31 31 Rushing 21 13 17 15 16 8 12 14 Passing 26 28 25 17 28 17 17 16									
OPP PUNT RETURNS 14 18 17 18 17 15 8 16 Avg return 5.4 9.4 6.4 7.8 6.4 4.7 5.8 8.5 OPP KICKOFF RET 41 27 31 40 22 22 25 21 Avg return 20.8 21.4 20.8 21.7 19.0 22.0 21.1 16.2 OPP TOUCHDOWNS 50 42 43 35 44 28 31 31 Rushing 21 13 17 15 16 8 12 14 Passing 26 28 25 17 28 17 17 16									
Avg return 5.4 9.4 6.4 7.8 6.4 4.7 5.8 8.5 DPP KICKOFF RET 41 27 31 40 22 22 25 21 Avg return 20.8 21.4 20.8 21.7 19.0 22.0 21.1 16.2 DPP TOUCHDOWNS 50 42 43 35 44 28 31 31 Rushing 21 13 17 15 16 8 12 14 Passing 26 28 25 17 28 17 17 16									
OPP KICKOFF RET 41 27 31 40 22 22 25 21 Avg return 20.8 21.4 20.8 21.7 19.0 22.0 21.1 16.2 OPP TOUCHDOWNS 50 42 43 35 44 28 31 31 Rushing 21 13 17 15 16 8 12 14 Passing 26 28 25 17 28 17 17 16									
Avg return 20.8 21.4 20.8 21.7 19.0 22.0 21.1 16.2 PP TOUCHDOWNS 50 42 43 35 44 28 31 31 Rushing 21 13 17 15 16 8 12 14 Passing 26 28 25 17 28 17 17 16	-								
DPP TOUCHDOWNS 50 42 43 35 44 28 31 31 Rushing 21 13 17 15 16 8 12 14 Passing 26 28 25 17 28 17 17 16									
Rushing 21 13 17 15 16 8 12 14 Passing 26 28 25 17 28 17 17 16	-								
Passing 26 28 25 17 28 17 17 16									
-	-	21	⊥3	Τ./	15	16	8	12	⊥4
keturns		0.0	0.0	0.5	1 🗆	0.0	1 🗆	1 🗆	1 /
	-								

WEEK 14 / THROUGH SUNDAY, DECEMBER 13, 2020

OFFENSE	S.F.	Dal.	Sea.	Wash.	T.B.	Atl.	NY-J	LA-R
GAMES (Won-Lost)	5-8	4-9	9-4	6-7	8-5	4-9	0-13	9-4
FIRST DOWNS	283	308	304	260	279	295	213	295
Rushing	79	97	88	86	66	74	76	108
Passing	177	190	189	150	177	188	110	170
Penalty YDS GAINED (tot)	27 4738	21 4838	27 5038	24 4089	36 4656	33 4774	27 3507	17 5062
Avg per Game	364.5	372.2	387.5	314.5	358.2	367.2	269.8	389.4
RUSHING (net)	1426	1442	1574	1316	1263	1278	1348	1676
Avg per Game	109.7	110.9	121.1	101.2	97.2	98.3	103.7	128.9
Rushes	347	347	334	334	303	347	316	395
Yards per Rush PASSING (net)	4.1 3312	4.2 3396	4.7 3464	3.9 2773	4.2 3393	3.7 3496	4.3 2159	4.2 3386
Avg per Game	254.8	261.2	266.5	213.3	261.0	268.9	166.1	260.5
Passes Att.	468	528	468	467	498	500	401	475
Completed	307	342	330	303	322	318	230	324
Pct Completed	65.6	64.8	70.5	64.9	64.7	63.6	57.4	68.2
Yards Gained Sacked	3546 31	3669 34	3718 41	3048 40	3496 16	3699 33	2424 36	3509 17
Yards Lost	234	273	254	275	103	203	265	123
Had intercepted	15	11	12	10	11	11	12	11
Yards Opp Ret	279	72	199	148	244	40	104	74
Opp TDs on Int	2	2	1	0	2	0	3	1
PUNTS	53	34	47	60	47	45	65	55
Avg Yards PUNT RETURNS	46.9 18	44.1 24	49.3 16	48.5 26	45.6 20	41.6 16	44.7 6	46.0 28
Avg Return	9.1	9.8	9.0	6.0	6.2	9.3	7.8	5.7
Returned for TD	0	0	0	0	0	0	0	0
KICKOFF RETURNS	20	29	25	27	18	18	35	17
Avg Return	20.2	25.8	22.7	20.7	21.4	19.8	19.7	20.2
Returned for TD	0 75	0	0 71	0	0	0	0	0
PENALTIES Yards Penalized	75 640	80 660	71 551	71 574	72 617	69 615	85 803	56 529
FUMBLES BY	16	19	13	19	10	8	7	17
Fumbles Lost	10	13	5	9	5	4	5	10
Opp Fumbles	20	13	15	17	15	20	17	14
Opp Fum Lost	7	9	7	5	7	9	7	8
POSS. TIME (avg) TOUCHDOWNS	31:19	28:07 32	30:21 48	30:05 32	28:19 43	30:30	26:41 19	32:00 40
Rushing	17	10	12	17	12	12	7	19
Passing	18	20	36	12	30	20	11	18
Returns	1	2	0	3	1	1	1	3
EXTRA-PT KICKS	31/32	23/26	43/46	27/28	38/41	26/30	14/17	35/39
2-PT CONVERSIONS FIELD GOALS/FGA	1/4 17/19	4/6 25/31	1/2 18/18	0/4 22/29	0/2 24/26	1/3 34/35	1/2 17/23	1/1 16/22
POINTS SCORED	300	298	393	287	370	328	183	325
DEFENSE	S.F.	Dal.	Sea.	Wash.	T.B.	Atl.	NY-J	LA-R
POINTS ALLOWED	311	400	324	275	294	322	393	246
OPP FIRST DOWNS Rushing	255 81	285 118	313 83	238 77	259 66	289 77	319 81	233 77
Passing	144	140	208	139	172	186	199	139
Penalty	30	27	22	22	21	26	39	17
OPP YARDS GAINED	4109	4912	5074	4075	4294	5078	5195	3716
Avg per Game	316.1	377.8	390.3	313.5	330.3	390.6	399.6	285.8
OPP RUSHING(net) Avg per Game	1375 105.8	2115 162.7	1241 95.5	1393 107.2	1052 80.9	1415 108.8	1467 112.8	1224 94.2
Rushes	354	417	319	338	304	319	379	315
Yards per Rush	3.9	5.1	3.9	4.1	3.5	4.4	3.9	3.9
OPP PASSING(net)	2734	2797	3833	2682	3242	3663	3728	2492
Avg per Game	210.3	215.2	294.8	206.3	249.4	281.8	286.8	191.7
Passes Att. Completed	417 270	406 264	539 363	441 280	493 342	494 344	487 346	458 286
Pct Completed	64.7	65.0	67.3	63.5	69.4	69.6	71.0	62.4
Sacked	23	24	36	40	40	25	21	42
Yards Lost	143	133	176	274	296	188	112	285
INTERCEPTED BY	11	5	11	12	14	9	9	13
Yards Returned Returned for TD	123 1	79 0	61 0	124 2	169 1	143 1	114 1	182 2
OPP PUNT RETURNS	19	10	19	29	20	17	30	19
Avg return	7.5	5.5	8.1	5.9	7.7	5.3	11.1	13.9
OPP KICKOFF RET	26	22	31	7	10	37	19	22
Avg return	23.8	21.0	22.0	28.3	37.2	23.5	25.7	28.7
OPP TOUCHDOWNS	33 8	48 17	38 16	30 10	35	38	45 14	28
Rushing Passing	8 21	17 28	16 21	10 19	9 24	12 26	14 28	10 14
Returns	4	3	1	1	2	0	3	4

WEEK 14 / THROUGH SUNDAY, DECEMBER 13, 2020

OFFENSE	Phil.	Ariz.	K.C.	N.O.	Clev.	NY-G	Pitt.	Cin.
GAMES (Won-Lost)	4-8-1	7-6	12-1	10-3	9-3	5-8	11-2	2-10-1
FIRST DOWNS	270	320	322	296	254	237	266	268
Rushing	93	119	84	114	99	77	67	71
Passing	142	173	212	164	136	139	169	176
Penalty	35	28	26	18	19	21	30	21
YDS GAINED (tot)	4239	5063	5579	4808	4371	3901	4362	4151
Avg per Game	326.1		429.2	369.8	364.3	300.1	335.5	319.3
RUSHING (net)	1641	1966	1452	1785	1893	1515	1158	1200
Avg per Game	126.2	151.2	111.7	137.3	157.8	116.5	89.1	92.3
Rushes	316	404	324	402	388	338	316	318
Yards per Rush	5.2	4.9	4.5	4.4	4.9	4.5	3.7	3.8
PASSING (net)	2598	3097	4127	3023	2478	2386	3204	2951
Avg per Game	199.8	238.2	317.5	232.5	206.5	183.5	246.5	227.0
Passes Att.	482	461	506	428	341	419	525	509
Completed	276	309	347	312	214	261	348	330
Pct Completed	57.3	67.0	68.6	72.9	62.8	62.3	66.3	64.8
Yards Gained	2929	3231	4255	3191	2568	2634	3301	3285
Sacked	53	21	19	26	17	41	11	46
Yards Lost	331	134	128	168	90	248	97	334
Had intercepted	16	10	5	5	7	10	170	9
Yards Opp Ret	122	145	84	84	110	52	170	23
Opp TDs on Int	1	1	0	0	1	0	1	0
PUNTS	58	45	40	49	37	56	62	56 47 4
Avg Yards	48.2	44.0	46.2	42.6	44.4	44.2	44.2	47.4
PUNT RETURNS	21	21	18	33	18	16 10 7	30	18
Avg Return	9.4	6.3	8.8	10.2	4.8	10.7	10.4	10.1
Returned for TD	1	0	1	0	0	0	0	0
KICKOFF RETURNS	23	21	18	26 25 1	25	27	22	28
Avg Return	21.6	21.7	25.5	25.1	22.1	21.4	23.2	25.2
Returned for TD	0	0	1	0	0 76	0	0	1
PENALTIES	80	94	89 755	80	76	68 530	69 507	73 505
Yards Penalized	628	727	755	843	665	529	597	595
FUMBLES BY	23	16	13	25	12	17	18	20
Fumbles Lost	7 16	5 14	7	9 10	6 21	10	5 17	13
Opp Fumbles	16	14	12	10	21	24	17	7
Opp Fum Lost	9	8	5	7	10	10	8	3
POSS. TIME (avg)		29:05	30:05	32:22	30:40	29:18	31:31	31:12
TOUCHDOWNS	34 12	43	48 11	44	36 12	23	42	26
Rushing	12	20	11	21	12	12	10	9 16
Passing	18	23	33	22	22	9	29	16
Returns	19/20	0	4	1	2 33/35	2 18/19	3	1
EXTRA-PT KICKS	18/20 7/14	40/41	40/46	44/44		- ,	34/38	25/26
2-PT CONVERSIONS FIELD GOALS/FGA	13/18	0/2 20/26	2/2 23/25	0/0 20/25	1/1 17/20	2/4 26/27	2/4 19/20	0/0 21/26
POINTS SCORED	277	358	403	368	306	26/27	349	21/26
LOIMID SCOKED	Z 1 1	220	403	200	300	∠36	349	444
DEFENSE	Phil.	Ariz.	K.C.	N.O.	Clev.	NY-G	Pitt.	Cin.
POINTS ALLOWED	328	303	281	265	321	291	237	338
OPP FIRST DOWNS	276	294	286	244	277	278	226	284
Rushing	81	95	96	59	88	84	69	94
Passing	169	166	159	143	171	173	134	167
Penalty	26	33	31	42	18	21	23	23
OPP YARDS GAINED					10			
	4523	4478	4665	3879	4335	4458	3940	4970
Avg per Game	4523 347.9	4478 344.5	4665 358.8	3879 298.4				4970
Avg per Game OPP RUSHING(net)					4335	4458	3940	4970
	347.9	344.5	358.8	298.4	4335 361.3	4458 342.9	3940 303.1	4970 382.3
OPP RUSHING(net)	347.9 1655	344.5 1554	358.8 1669	298.4 1159	4335 361.3 1252	4458 342.9 1319	3940 303.1 1312	4970 382.3 1712
OPP RUSHING(net) Avg per Game	347.9 1655 127.3	344.5 1554 119.5	358.8 1669 128.4	298.4 1159 89.2	4335 361.3 1252 104.3	4458 342.9 1319 101.5	3940 303.1 1312 100.9	4970 382.3 1712 131.7 369
OPP RUSHING(net) Avg per Game Rushes	347.9 1655 127.3 390	344.5 1554 119.5 347	358.8 1669 128.4 358	298.4 1159 89.2 312	4335 361.3 1252 104.3 305	4458 342.9 1319 101.5 335	3940 303.1 1312 100.9 314	4970 382.3 1712 131.7 369
OPP RUSHING(net) Avg per Game Rushes Yards per Rush	347.9 1655 127.3 390 4.2	344.5 1554 119.5 347 4.5	358.8 1669 128.4 358 4.7	298.4 1159 89.2 312 3.7	4335 361.3 1252 104.3 305 4.1	4458 342.9 1319 101.5 335 3.9	3940 303.1 1312 100.9 314 4.2	4970 382.3 1712 131.7 369 4.6
OPP RUSHING(net) Avg per Game Rushes Yards per Rush OPP PASSING(net)	347.9 1655 127.3 390 4.2 2868	344.5 1554 119.5 347 4.5 2924	358.8 1669 128.4 358 4.7 2996	298.4 1159 89.2 312 3.7 2720	4335 361.3 1252 104.3 305 4.1 3083	4458 342.9 1319 101.5 335 3.9 3139	3940 303.1 1312 100.9 314 4.2 2628	4970 382.3 1712 131.7 369 4.6 3258
OPP RUSHING(net) Avg per Game Rushes Yards per Rush OPP PASSING(net) Avg per Game	347.9 1655 127.3 390 4.2 2868 220.6	344.5 1554 119.5 347 4.5 2924 224.9	358.8 1669 128.4 358 4.7 2996 230.5	298.4 1159 89.2 312 3.7 2720 209.2	4335 361.3 1252 104.3 305 4.1 3083 256.9	4458 342.9 1319 101.5 335 3.9 3139 241.5	3940 303.1 1312 100.9 314 4.2 2628 202.2	4970 382.3 1712 131.7 369 4.6 3258 250.6
OPP RUSHING(net) Avg per Game Rushes Yards per Rush OPP PASSING(net) Avg per Game Passes Att.	347.9 1655 127.3 390 4.2 2868 220.6 431	344.5 1554 119.5 347 4.5 2924 224.9 466	358.8 1669 128.4 358 4.7 2996 230.5 457	298.4 1159 89.2 312 3.7 2720 209.2 432	4335 361.3 1252 104.3 305 4.1 3083 256.9 455	4458 342.9 1319 101.5 335 3.9 3139 241.5 469	3940 303.1 1312 100.9 314 4.2 2628 202.2 452	4970 382.3 1712 131.7 369 4.6 3258 250.6 451
OPP RUSHING(net) Avg per Game Rushes Yards per Rush OPP PASSING(net) Avg per Game Passes Att. Completed	347.9 1655 127.3 390 4.2 2868 220.6 431 292	344.5 1554 119.5 347 4.5 2924 224.9 466 306	358.8 1669 128.4 358 4.7 2996 230.5 457 285	298.4 1159 89.2 312 3.7 2720 209.2 432 262	4335 361.3 1252 104.3 305 4.1 3083 256.9 455 297	4458 342.9 1319 101.5 335 3.9 3139 241.5 469 315	3940 303.1 1312 100.9 314 4.2 2628 202.2 452 253	4970 382.3 1712 131.7 369 4.6 3258 250.6 451 285
OPP RUSHING(net) Avg per Game Rushes Yards per Rush OPP PASSING(net) Avg per Game Passes Att. Completed Pct Completed	347.9 1655 127.3 390 4.2 2868 220.6 431 292 67.7	344.5 1554 119.5 347 4.5 2924 224.9 466 306 65.7	358.8 1669 128.4 358 4.7 2996 230.5 457 285 62.4	298.4 1159 89.2 312 3.7 2720 209.2 432 262 60.6	4335 361.3 1252 104.3 305 4.1 3083 256.9 455 297 65.3	4458 342.9 1319 101.5 335 3.9 3139 241.5 469 315 67.2	3940 303.1 1312 100.9 314 4.2 2628 202.2 452 253 56.0	4970 382.3 1712 131.7 369 4.6 3258 250.6 451 285 63.2
OPP RUSHING(net) Avg per Game Rushes Yards per Rush OPP PASSING(net) Avg per Game Passes Att. Completed Pct Completed Sacked	347.9 1655 127.3 390 4.2 2868 220.6 431 292 67.7 43	344.5 1554 119.5 347 4.5 2924 224.9 466 306 65.7 37	358.8 1669 128.4 358 4.7 2996 230.5 457 285 62.4 24	298.4 1159 89.2 312 3.7 2720 209.2 432 262 60.6 36	4335 361.3 1252 104.3 305 4.1 3083 256.9 455 297 65.3 30	4458 342.9 1319 101.5 335 3.9 3139 241.5 469 315 67.2 33	3940 303.1 1312 100.9 314 4.2 2628 202.2 452 253 56.0 45	4970 382.3 1712 131.7 369 4.6 3258 250.6 451 285 63.2 15
OPP RUSHING(net) Avg per Game Rushes Yards per Rush OPP PASSING(net) Avg per Game Passes Att. Completed Pct Completed Sacked Yards Lost	347.9 1655 127.3 390 4.2 2868 220.6 431 292 67.7 43 283	344.5 1554 119.5 347 4.5 2924 224.9 466 306 65.7 37 274	358.8 1669 128.4 358 4.7 2996 230.5 457 285 62.4 24	298.4 1159 89.2 312 3.7 2720 209.2 432 262 60.6 36 223	4335 361.3 1252 104.3 305 4.1 3083 256.9 455 297 65.3 30 209	4458 342.9 1319 101.5 335 3.9 3139 241.5 469 315 67.2 33 267	3940 303.1 1312 100.9 314 4.2 2628 202.2 452 253 56.0 45 311	4970 382.3 1712 131.7 369 4.6 3258 250.6 451 285 63.2 15 69
OPP RUSHING(net) Avg per Game Rushes Yards per Rush OPP PASSING(net) Avg per Game Passes Att. Completed Pct Completed Sacked Yards Lost INTERCEPTED BY	347.9 1655 127.3 390 4.2 2868 220.6 431 292 67.7 43 283 4	344.5 1554 119.5 347 4.5 2924 224.9 466 306 65.7 37 274	358.8 1669 128.4 358 4.7 2996 230.5 457 285 62.4 24 136 15	298.4 1159 89.2 312 3.7 2720 209.2 432 262 60.6 36 223 13	4335 361.3 1252 104.3 305 4.1 3083 256.9 455 297 65.3 30 209 10	4458 342.9 1319 101.5 335 3.9 3139 241.5 469 315 67.2 33 267 10	3940 303.1 1312 100.9 314 4.2 2628 202.2 452 253 56.0 45 311	4970 382.3 1712 131.7 369 4.6 3258 250.6 451 285 63.2 15 69 9
OPP RUSHING(net) Avg per Game Rushes Yards per Rush OPP PASSING(net) Avg per Game Passes Att. Completed Pct Completed Sacked Yards Lost INTERCEPTED BY Yards Returned	347.9 1655 127.3 390 4.2 2868 220.6 431 292 67.7 43 283 4 63	344.5 1554 119.5 347 4.5 2924 224.9 466 306 65.7 37 274 10 123	358.8 1669 128.4 358 4.7 2996 230.5 457 285 62.4 24 136 15 256	298.4 1159 89.2 312 3.7 2720 209.2 432 262 60.6 36 223 13 106	4335 361.3 1252 104.3 305 4.1 3083 256.9 455 297 65.3 30 209 10 184	4458 342.9 1319 101.5 335 3.9 3139 241.5 469 315 67.2 33 267 10 101	3940 303.1 1312 100.9 314 4.2 2628 202.2 452 253 56.0 45 311 17 172	4970 382.3 1712 131.7 369 4.6 3258 250.6 451 285 63.2 15 69 9 63
OPP RUSHING(net) Avg per Game Rushes Yards per Rush OPP PASSING(net) Avg per Game Passes Att. Completed Pct Completed Sacked Yards Lost INTERCEPTED BY Yards Returned Returned for TD	347.9 1655 127.3 390 4.2 2868 220.6 431 292 67.7 43 283 4 63	344.5 1554 119.5 347 4.5 2924 224.9 466 306 65.7 37 274 10 123 0	358.8 1669 128.4 358 4.7 2996 230.5 457 285 62.4 24 136 15 256 2	298.4 1159 89.2 312 3.7 2720 209.2 432 262 60.6 36 223 13 106 1	4335 361.3 1252 104.3 305 4.1 3083 256.9 455 297 65.3 30 209 10 184 2	4458 342.9 1319 101.5 335 3.9 3139 241.5 469 315 67.2 33 267 10 101 1	3940 303.1 1312 100.9 314 4.2 2628 202.2 452 253 56.0 45 311 17 172 3	4970 382.3 1712 131.7 369 4.6 3258 250.6 451 285 63.2 15 69 9 63 0
OPP RUSHING(net) Avg per Game Rushes Yards per Rush OPP PASSING(net) Avg per Game Passes Att. Completed Pct Completed Sacked Yards Lost INTERCEPTED BY Yards Returned Returned for TD OPP PUNT RETURNS	347.9 1655 127.3 390 4.2 2868 220.6 431 292 67.7 43 283 4 63 1 37	344.5 1554 119.5 347 4.5 2924 224.9 466 306 65.7 37 274 10 123 0 21	358.8 1669 128.4 358 4.7 2996 230.5 457 285 62.4 24 136 15 256 2	298.4 1159 89.2 312 3.7 2720 209.2 432 262 60.6 36 223 13 106 1	4335 361.3 1252 104.3 305 4.1 3083 256.9 455 297 65.3 30 209 10 184 2 20	4458 342.9 1319 101.5 335 3.9 3139 241.5 469 315 67.2 33 267 10 101 1 21	3940 303.1 1312 100.9 314 4.2 2628 202.2 452 253 56.0 45 311 17 172 3 25	4970 382.3 1712 131.7 369 4.6 3258 250.6 451 285 63.2 15 69 9 63 0 24
OPP RUSHING(net) Avg per Game Rushes Yards per Rush OPP PASSING(net) Avg per Game Passes Att. Completed Pct Completed Sacked Yards Lost INTERCEPTED BY Yards Returned Returned for TD OPP PUNT RETURNS Avg return	347.9 1655 127.3 390 4.2 2868 220.6 431 292 67.7 43 283 4 63 1 37 6.7	344.5 1554 119.5 347 4.5 2924 224.9 466 306 65.7 37 274 10 123 0 21 9.4	358.8 1669 128.4 358 4.7 2996 230.5 457 285 62.4 24 136 15 256 2 13 7.2	298.4 1159 89.2 312 3.7 2720 209.2 432 262 60.6 36 223 13 106 1 14 3.8	4335 361.3 1252 104.3 305 4.1 3083 256.9 455 297 65.3 30 209 10 184 2 20 9.7	4458 342.9 1319 101.5 335 3.9 3139 241.5 469 315 67.2 33 267 10 101 1 21 9.1	3940 303.1 1312 100.9 314 4.2 2628 202.2 452 253 56.0 45 311 17 172 3 25 9.4	4970 382.3 1712 131.7 369 4.6 3258 250.6 451 285 63.2 15 69 9 63 0 24 5.9
OPP RUSHING(net) Avg per Game Rushes Yards per Rush OPP PASSING(net) Avg per Game Passes Att. Completed Pct Completed Sacked Yards Lost INTERCEPTED BY Yards Returned Returned for TD OPP PUNT RETURNS Avg return OPP KICKOFF RET	347.9 1655 127.3 390 4.2 2868 220.6 431 292 67.7 43 283 4 63 1 37 6.7 24	344.5 1554 119.5 347 4.5 2924 224.9 466 306 65.7 37 274 10 123 0 21 9.4 34	358.8 1669 128.4 358 4.7 2996 230.5 457 285 62.4 24 136 15 256 2 13 7.2	298.4 1159 89.2 312 3.7 2720 209.2 432 262 60.6 36 223 13 106 1 14 3.8 21	4335 361.3 1252 104.3 305 4.1 3083 256.9 455 297 65.3 30 209 10 184 2 20 9.7 29	4458 342.9 1319 101.5 335 3.9 3139 241.5 469 315 67.2 33 267 10 101 1 21 9.1 34	3940 303.1 1312 100.9 314 4.2 2628 202.2 452 253 56.0 45 311 17 172 3 25 9.4 31	4970 382.3 1712 131.7 369 4.6 3258 250.6 451 285 63.2 15 69 9 63 0 24 5.9 15
OPP RUSHING(net) Avg per Game Rushes Yards per Rush OPP PASSING(net) Avg per Game Passes Att. Completed Pct Completed Sacked Yards Lost INTERCEPTED BY Yards Returned Returned for TD OPP PUNT RETURNS Avg return OPP KICKOFF RET Avg return	347.9 1655 127.3 390 4.2 2868 220.6 431 292 67.7 43 283 4 63 1 37 6.7 24 22.5	344.5 1554 119.5 347 4.5 2924 224.9 466 306 65.7 37 274 10 123 0 21 9.4 34 19.8	358.8 1669 128.4 358 4.7 2996 230.5 457 285 62.4 24 136 15 256 2 13 7.2 20 24.5	298.4 1159 89.2 312 3.7 2720 209.2 432 262 60.6 36 223 13 106 1 14 3.8 21 17.0	4335 361.3 1252 104.3 305 4.1 3083 256.9 455 297 65.3 30 209 10 184 2 20 9.7 29 26.4	4458 342.9 1319 101.5 335 3.9 3139 241.5 469 315 67.2 33 267 10 101 1 21 9.1 34 23.0	3940 303.1 1312 100.9 314 4.2 2628 202.2 452 253 56.0 45 311 17 172 3 25 9.4 31 22.1	4970 382.3 1712 131.7 369 4.6 3258 250.6 451 285 63.2 15 69 9 63 0 24 5.9 15 23.3
OPP RUSHING(net) Avg per Game Rushes Yards per Rush OPP PASSING(net) Avg per Game Passes Att. Completed Pct Completed Sacked Yards Lost INTERCEPTED BY Yards Returned Returned for TD OPP PUNT RETURNS Avg return OPP KICKOFF RET Avg return OPP TOUCHDOWNS	347.9 1655 127.3 390 4.2 2868 220.6 431 292 67.7 43 283 4 63 1 37 6.7 24 22.5 38	344.5 1554 119.5 347 4.5 2924 224.9 466 306 65.7 37 274 10 123 0 21 9.4 34 19.8	358.8 1669 128.4 358 4.7 2996 230.5 457 285 62.4 24 136 15 256 2 13 7.2 20 24.5 33	298.4 1159 89.2 312 3.7 2720 209.2 432 262 60.6 36 223 13 106 1 14 3.8 21 17.0 29	4335 361.3 1252 104.3 305 4.1 3083 256.9 455 297 65.3 30 209 10 184 2 20 9.7 29 26.4 39	4458 342.9 1319 101.5 335 3.9 3139 241.5 469 315 67.2 33 267 10 101 1 21 9.1 34 23.0 31	3940 303.1 1312 100.9 314 4.2 2628 202.2 452 253 56.0 45 311 17 172 3 25 9.4 31 22.1	4970 382.3 1712 131.7 369 4.6 3258 250.6 451 285 63.2 15 69 9 63 0 24 5.9 15 23.3

WEEK 14 / THROUGH SUNDAY, DECEMBER 13, 2020

WEEK 14 / IHROUGH	SUNDAI, I
OFFENSE	NFL/Avg
GAMES (Won-Lost)	
FIRST DOWNS	279.6
Rushing	88.3
Passing	165.1
Penalty	26.2
YDS GAINED (tot)	4602.7
Avg per Game	355.8
RUSHING (net)	1507.7
Avg per Game	116.5
Rushes	348.4
Yards per Rush	4.3
PASSING (net)	3094.9
Avg per Game	239.2
Passes Att.	455.7
Completed	298.3
Pct Completed	65.4
Yards Gained	3284.2
Sacked	28.5
Yards Lost	189.3
Had intercepted	10.2
Yards Opp Ret	123.4
Opp TDs on Int	0.9
PUNTS	47.7
Avg Yards	45.8
PUNT RETURNS	19.3
Avg Return	8.8
Returned for TD	0.2
KICKOFF RETURNS	24.8
Avg Return	22.5
Returned for TD	0.2
PENALTIES	74.4
Yards Penalized	645.0
FUMBLES BY	14.8
Fumbles Lost	7.0
Opp Fumbles	14.8
Opp Fum Lost	7.0
POSS. TIME (avg)	30:00
TOUCHDOWNS	36.6
Rushing	12.8
Passing	21.9
Returns	21.9
EXTRA POINTS(tot)	93%
	49%
Kicks Made/2Pt	
FIELD GOALS/FGA	21/25
POINTS SCORED	317.9
	/-
DEFENSE POINTS ALLOWED	NFL/Avg
	317.9
OPP FIRST DOWNS	279.6
Rushing	88.3
Passing	165.1
Penalty	26.2
OPP YARDS GAINED	4602.7
Avg per Game	355.8
OPP RUSHING(net)	1507.7
Avg per Game	116.5
Rushes	348.4
Yards per Rush	4.3
OPP PASSING(net)	3094.9
Avg per Game	239.2
Passes Att.	455.7
Completed	298.3
Pct Completed	65.4
Sacked	28.5
Yards Lost	189.3
INTERCEPTED BY	10.2
Yards Returned	123.4
Returned for TD	0.9
OPP PUNT RETURNS	19.3
Avg return	8.8
OPP KICKOFF RET	24.8
Avg return	22.5
OPP TOUCHDOWNS	36.6
Rushing	12.8
Passing	21.9
Returns	2.0

AFC / TEAM/OFFENSE RANK

 $\text{Tm} \quad \text{(A)} \quad \text{(B)} \quad \text{(C)} \quad \text{(D)} \quad \text{(E)} \quad \text{(F)} \quad \text{(G)} \quad \text{(H)} \quad \text{(I)} \quad \text{(J)} \quad \text{(K)} \quad \text{(L)} \quad \text{(M)} \quad \text{(N)} \quad \text{(O)} \quad \text{(P)} \quad \text{(Q)}$ 1 10 BAL 9 1 15 13 13 13 14 6 12 6t. BUF 5 CIN 15 15 CLE 7 7 11 DEN 13 12 12 12 3 16 3 16 HOU 8 IND 4 1₁ 4 9 1 JAC 10 9 12 10 KC 6 13 16 LV 9 12 16 10 LAC 3 11 8 13 3 9 4 4 12 15 MIA 14 13 13 16 13 14 10 15 12 7 NE 12 10 2. бt NYJ 16 16 10 16 16 14 14 16 16 14 14 14 11 15 16 13 7 11 5 1 11 6 11 7 8 3 2 5 3 9 4 9 7 15 13 PIT 11 14 15 15 TEN 2 9 15

AFC / OPPONENT/DEFENSE RANK

 $\text{Tm} \quad \text{(A) (B) (C) (D) (E) (F) (G) (H) (I) (J) (K) (L) (M) (N) (O) (P) (Q) (R) (S) }$ BAL 4 2 4 5 2 15 4 1 8 13 13 BUF 10 5 10 10 11 CIN 11 13 14 10 14 13t 3 10 14 CLE 8 12 16 14 14 9t 9 DEN 6 3 13 13 3 14 3 10 16 10 14 13 HOU 15 15 16 16 11 13 4 14 4t 4 4 11 IND 2 11 13 15 4t JAC 16 16 15 6t. 15 KC. 13t. 6 12 12 LV 12 LAC 3 6t 16 15 16 12 12 MIA 9 11 9 10 1 4 NE 5 10 10 15 13 12 16 14 6t 15 13 NYJ 14 12 2 16 6t 16 9t 2 PIT 1 1 2 9 10 1 12 5 15 10 TEN 13 9 6 7 16 12 16 11 13 6 15 14 8 13

- (A) Total Yards per Game
- (B) Yards per Play
- (C) Rushing Yards per Game
- (D) Rushing Yards per Attempt
- (E) Passing Net Yards per Game
- (F) Passing Net Yards per Play
- (G) Passing, Percent Had Intercepted
- (H) Sacks per Pass Play
- (I) First Downs per Game
- (J) Third Down Efficiency
- (K) Fourth Down Efficiency
- (L) Punt Return Average
- (M) Kickoff Return Average
- (N) Gross Punting Average
- (O) Net Punting Average
- (P) Points per Game (Q) Field Goal Percentage

Combined Offense/Defense Rank

- (R) Points per Game Differential
- (S) Net Yards per Game Differential

NFC / TEAM/OFFENSE RANK

 $\label{eq:thm:matrix} \text{Tm} \quad \text{(A) (B) (C) (D) (E) (F) (G) (H) (I) (J) (K) (L) (M) (N) (O) (P) (Q) }$ ARI 2 5 3 11 11 6 4 1 7 2 10 7 13 14 5 ATL 8 11 13 2 9 7 16 6t. 8 6 15 16 13 3 2 CAR 11 4 11 8 9 5 9 5 11t. 9 9 14 6 9 10 10 13 14 12 CHI 14 14 15 10 7 14 16 14 9 8 12 14 6 8 1 DAL 6 12 4t. 12 12 4 9 12 4 2 10 12 12 8 DET 12 10 16 15 4t 10 3 11 9 8 13 3 5 9 1 GB 1 1 6 6 1 1 LAR 3 6 4 9 7 3 1 1 10 3 1 8 4 15 16 10 16 1 1t 3 10 6t 3 10t 13 13 7 10 8 2 2 2 10 2 14 12 4 6 6 16 11 14 MIN 5 15 16 NO 7 8 3 7 12 6 2 6 5 2 5 2 3 NYG 16 15 8 5 16 15 11 15 16 13 1 1 1 9 PHI 13 13 5 1 15 16 16 16 13 14 15 5 8 15 8 4 9 11 11 16 4 4 15 15 SF 9 9 10 13 8 7 15 10 10 11 16 7 14 5 11 7 1 s 4 s 6 3 4 13 14 3 12 6 8 8 2 11t 5 3 7 7 14 6 10 2 SEA 4 10t 8 3 2 1 ± TB 10 7 14 11 6 8 8 2 11t 5 7 11 10 9 WAS 15 16 12 14 14 13 5 13 15 15 3 12 12 3 6 3 5 13 12

NFC / OPPONENT/DEFENSE RANK

Tm (A) (B) (C) (D) (E) (F) (G) (H) (I) (J) (K) (L) (M) (N) (O) (P) (Q) (R) (S) ARI 8 7 12 14 ATL 15 16 8 12 7 4 7 7 13 15 15 11 13 12 7 7 13 11 12t 11 2 11 7 13t 6 . 9 9 4 2 11 10 10 5 8 13 CAR 11 12 10 13 12 12 15 16 14 16 15 13 13 16 4 2 4 12 11 3 7 7 CHI 9 8 11 9 9 13 10 6 5 14 14 5 4t 4 9 14 DAL 13 14 16 DET 16 15 15 14 11 10 12 15 16 6 12 5 1 16 5 11 15 5 4 2 16 10 16 10 11 14 16 16 14 9 3 1 1 15 11 15 16 7t 8 7 16 13 GB 6 10 9 15 8 10 10 6 11 10 3 LAR 1 4 2 1 1 3 15 15 15 16 7 1 3 1 1 1 MIN 12 13 13 10 13 14 6 14 11 3 16 12 10 6 13 14 12 11 3 7 3 1 4 2 2 2 3 8 1 13 2 6 2 NO 2 1 3 1 NYG 7 9 5 6 10 8 8 8 9 12 12t 10 9 14 9 4t 9 14 15 6 14 5 6 9 6 3 4 16 1 7t 5 12 4 12 3 8 15 PHI 10 5 16 7t 6 2 6 8 9 12 13 12 7 12 16 7 15 SF 4 2 11 1.0 7 5 4 5 16 13 9 9 15 13 SEA 14 11 6 9 . 8 16 6 5 1 11 6 2 5 5 10 10 8 2 2 4 3 2 4 1 TB 5 4 1 WAS 3 3 7 8 6 3 1 4 WAS 3 3 13t 7 8 5 14 8 14

- (A) Total Yards per Game
- (B) Yards per Play
- (C) Rushing Yards per Game
- (D) Rushing Yards per Attempt
- (E) Passing Net Yards per Game
- (F) Passing Net Yards per Play
- (F) Passing Net Yards per Play
- (G) Passing, Percent Had Intercepted
- (H) Sacks per Pass Play
- (I) First Downs per Game
- (J) Third Down Efficiency
- (K) Fourth Down Efficiency
- (L) Punt Return Average
- (M) Kickoff Return Average
- (N) Gross Punting Average(O) Net Punting Average
- (P) Points per Game
- (Q) Field Goal Percentage

Combined Offense/Defense Rank

- (R) Points per Game Differential
- (S) Net Yards per Game Differential

NFL / TEAM/OFFENSE RANK

 $\text{Tm} \quad \text{(A)} \quad \text{(B)} \quad \text{(C)} \quad \text{(D)} \quad \text{(E)} \quad \text{(F)} \quad \text{(G)} \quad \text{(H)} \quad \text{(I)} \quad \text{(J)} \quad \text{(K)} \quad \text{(L)} \quad \text{(M)} \quad \text{(N)} \quad \text{(O)} \quad \text{(P)} \quad \text{(Q)}$ BAL 21 18 BUF 10 2.2 19t. CIN 29 CLE 16 DEN 25 2.4 2.7 2.2 19t 21 26 13 HOU 18 IND 9 2.4 2.4 11 19 3 15 JAC 22 12t 18 5t 11 KC LV 13 11 12 LAC 8 7t 26t 21 25 MIA 27 2.7 NE 24 22 24 17 26t 11t NYJ 32 2.7 32 25 PIT 23 24t 8 TEN 3 5 16 ARI 4 12 6 24 18 18 ATL 14 11t 10 CAR 19 15 12 18t 20 5t 12 2.2 CHI 28 24 28 24t 23 10 16 28 28 25 32 11t 21 18 9t 22 22 12 2.7 DAL 11 2.0 19+ DET 20 9t 17 22 14 26t 2 10 10 31 GB 2 2 2 2 13 1t 5 11t 6 LAR 5 13 8 12 10 19t 27 MIN 7 7t 13 14 32 NO 12 15 12t 9 NYG 31 2.7 26t. 29 PHI 26 2.2 SF 6 11 2.7 19t. 17 SEA 6 2.4 1t TB 17 14 26 19 11 15 19 3 18t 11 15 25 19 17 WAS 30 30 24 25 27 16 25 27 30 8 26

Team/Offense Rank

- (A) Total Yards per Game
- (B) Yards per Play
- (C) Rushing Yards per Game
- (D) Rushing Yards per Attempt
- (E) Passing Net Yards per Game
- (F) Passing Net Yards per Play
- (G) Passing, Percent Had Intercepted
- (H) Sacks per Pass Play
- (I) First Downs per Game
- (J) Third Down Efficiency
- (K) Fourth Down Efficiency
- (L) Punt Return Average
- (M) Kickoff Return Average
- (N) Gross Punting Average
- (O) Net Punting Average
- (P) Points per Game
- (Q) Field Goal Percentage

NFL / OPPONENT/DEFENSE RANK

 $\text{Tm} \quad \text{(A)} \quad \text{(B)} \quad \text{(C)} \quad \text{(D)} \quad \text{(E)} \quad \text{(F)} \quad \text{(G)} \quad \text{(H)} \quad \text{(I)} \quad \text{(J)} \quad \text{(K)} \quad \text{(L)} \quad \text{(M)} \quad \text{(N)} \quad \text{(O)} \quad \text{(P)} \quad \text{(Q)} \quad \text{(R)} \quad \text{(S)}$ BAL 10 8t 2 6 13 BUF 20 20 21 18 19t 22 22t. 18 CIN 24 2.7 2.8 27t 7 2.2 18t. 29 CLE 18 32 25 15t 19 2.7 5t. 19 DEN 16 12 29 9t 9 HOU 31 30 31 IND 6 15 13 JAC 32 9t 11t 31 KC 17 16 26 22 19t 20 27t 12 3 1 LV 25 28 25 31 27 29t 31 17 30t 22 LAC 9 12t 31 MIA 19 23 22 2.0 3 10 11 11 18 2. NE 11 21 23 11 19 13t 16 11t 32 NYJ 30 26 14 3.0 2.2 12t 27 PIT 3 15t 2 TEN 26 20 16 27 12 21 24 23t 22 ARI 13 9 18 21 11 22t 16 24t 11 ATL 28 27t 28 CAR 21 22 15 30t 21 CHI 14 10 17 15 12 26 29 9t 9 17 29t 8t 5 32 21 DAL 23 25 32 19 18 1.0 DET 29 28 18 GB 8 17 12 23 12 7 13t 12 15 32 17 18t 5 LAR 1 5t 30 3 17 MIN 22 24 19t 15 25 19t 5 NO 13t 3 NYG 12 23t 20 9t 20 PHI 15 4 11 13t. SF SEA 27 19 2.7 11 15 2.3 TB 7 7 15 14 32 7 19 4 8 WAS 4 4 10 11 30 16 30 6 24t 14

Opponent/Defense Rank

- (A) Total Yards per Game
- (B) Yards per Play
- (C) Rushing Yards per Game
- (D) Rushing Yards per Attempt
- (E) Passing Net Yards per Game
- (F) Passing Net Yards per Play
- (G) Passing, Percent Had Intercepted
- (H) Sacks per Pass Play
- (I) First Downs per Game
- (J) Third Down Efficiency
- (K) Fourth Down Efficiency
- (L) Punt Return Average
- (M) Kickoff Return Average
- (N) Gross Punting Average
- (0) Net Punting Average
- (P) Points per Game
- (Q) Field Goal Percentage
- Combined Offense/Defense Rank
- (R) Points per Game Differential
- (S) Net Yards per Game Differential

AFC / TOTAL OFFENSE

Rank	Team	Total	Rushing	Passing	Total	Rushing	Passing
1)	Kansas City	5579	1452	4127	429.2	111.7	317.5
2)	Tennessee	5128	2051	3077	394.5	157.8	236.7
3)	L.A. Chargers	4979	1464	3515	383.0	112.6	270.4
4)	Indianapolis	4897	1469	3428	376.7	113.0	263.7
5)	Buffalo	4880	1333	3547	375.4	102.5	272.8
6)	Las Vegas	4801	1533	3268	369.3	117.9	251.4
7)	Cleveland	4371	1893	2478	364.3	157.8	206.5
8)	Houston	4634	1121	3513	356.5	86.2	270.2
9)	Baltimore	4059	2028	2031	338.3	169.0	169.3
10)	Jacksonville	4389	1328	3061	337.6	102.2	235.5
11)	Pittsburgh	4362	1158	3204	335.5	89.1	246.5
12)	New England	4328	1918	2410	332.9	147.5	185.4
13)	Denver	4272	1523	2749	328.6	117.2	211.5
14)	Miami	4204	1238	2966	323.4	95.2	228.2
15)	Cincinnati	4151	1200	2951	319.3	92.3	227.0
16)	N.Y. Jets	3507	1348	2159	269.8	103.7	166.1

AFC / TOTAL DEFENSE

Rank	Team	Total	Rushing	Passing	Total	Rushing	Passing
1)	Pittsburgh	3940	1312	2628	303.1	100.9	202.2
2)	Indianapolis	4252	1290	2962	327.1	99.2	227.8
3)	L.A. Chargers	4382	1560	2822	337.1	120.0	217.1
4)	Baltimore	4052	1339	2713	337.7	111.6	226.1
5)	New England	4453	1612	2841	342.5	124.0	218.5
6)	Denver	4572	1703	2869	351.7	131.0	220.7
7)	Kansas City	4665	1669	2996	358.8	128.4	230.5
8)	Cleveland	4335	1252	3083	361.3	104.3	256.9
9)	Miami	4710	1563	3147	362.3	120.2	242.1
10)	Buffalo	4730	1559	3171	363.8	119.9	243.9
11)	Cincinnati	4970	1712	3258	382.3	131.7	250.6
12)	Las Vegas	4994	1665	3329	384.2	128.1	256.1
13)	Tennessee	5037	1480	3557	387.5	113.8	273.6
14)	N.Y. Jets	5195	1467	3728	399.6	112.8	286.8
15)	Houston	5286	1980	3306	406.6	152.3	254.3
16)	Jacksonville	5446	1892	3554	418.9	145.5	273.4

NFC / TOTAL OFFENSE

Rank	Team	Total	Rushing	Passing	Total	Rushing	Passing
1)	Green Bay	5169	1610	3559	397.6	123.8	273.8
2)	Arizona	5063	1966	3097	389.5	151.2	238.2
3)	L.A. Rams	5062	1676	3386	389.4	128.9	260.5
4)	Seattle	5038	1574	3464	387.5	121.1	266.5
5)	Minnesota	5013	1910	3103	385.6	146.9	238.7
6)	Dallas	4838	1442	3396	372.2	110.9	261.2
7)	New Orleans	4808	1785	3023	369.8	137.3	232.5
8)	Atlanta	4774	1278	3496	367.2	98.3	268.9
9)	San Francisco	4738	1426	3312	364.5	109.7	254.8
10)	Tampa Bay	4656	1263	3393	358.2	97.2	261.0
11)	Carolina	4628	1402	3226	356.0	107.8	248.2
12)	Detroit	4570	1174	3396	351.5	90.3	261.2
13)	Philadelphia	4239	1641	2598	326.1	126.2	199.8
14)	Chicago	4158	1212	2946	319.8	93.2	226.6
15)	Washington	4089	1316	2773	314.5	101.2	213.3
16)	N.Y. Giants	3901	1515	2386	300.1	116.5	183.5

NFC / TOTAL DEFENSE

Team	Total	Rushing	Passing	Total	Rushing	Passing
L.A. Rams	3716	1224	2492	285.8	94.2	191.7
New Orleans	3879	1159	2720	298.4	89.2	209.2
Washington	4075	1393	2682	313.5	107.2	206.3
San Francisco	4109	1375	2734	316.1	105.8	210.3
Tampa Bay	4294	1052	3242	330.3	80.9	249.4
Green Bay	4364	1426	2938	335.7	109.7	226.0
N.Y. Giants	4458	1319	3139	342.9	101.5	241.5
Arizona	4478	1554	2924	344.5	119.5	224.9
Chicago	4517	1501	3016	347.5	115.5	232.0
Philadelphia	4523	1655	2868	347.9	127.3	220.6
Carolina	4737	1477	3260	364.4	113.6	250.8
Minnesota	4895	1559	3336	376.5	119.9	256.6
Dallas	4912	2115	2797	377.8	162.7	215.2
Seattle	5074	1241	3833	390.3	95.5	294.8
Atlanta	5078	1415	3663	390.6	108.8	281.8
Detroit	5157	1727	3430	396.7	132.8	263.8
	L.A. Rams New Orleans Washington San Francisco Tampa Bay Green Bay N.Y. Giants Arizona Chicago Philadelphia Carolina Minnesota Dallas Seattle Atlanta	L.A. Rams 3716 New Orleans 3879 Washington 4075 San Francisco 4109 Tampa Bay 4294 Green Bay 4364 N.Y. Giants 4458 Arizona 4478 Chicago 4517 Philadelphia 4523 Carolina 4737 Minnesota 4895 Dallas 4912 Seattle 5074 Atlanta 5078	L.A. Rams 3716 1224 New Orleans 3879 1159 Washington 4075 1393 San Francisco 4109 1375 Tampa Bay 4294 1052 Green Bay 4364 1426 N.Y. Giants 4458 1319 Arizona 4478 Chicago 4517 1551 Chicago 4517 1501 Philadelphia 4523 1655 Carolina 4737 1477 Minnesota 4895 1559 Dallas 4912 2115 Seattle 5074 1241 Atlanta 5078 1415	L.A. Rams 3716 1224 2492 New Orleans 3879 1159 2720 Washington 4075 1393 2682 San Francisco 4109 1375 2734 Tampa Bay 4294 1052 3242 Green Bay 4364 1426 2938 N.Y. Giants 4458 1319 3139 Arizona 4478 1554 2924 Chicago 4517 1501 3016 Philadelphia 4523 1655 2868 Carolina 4737 1477 3260 Minnesota 4895 1559 3336 Dallas 4912 2115 2797 Seattle 5074 1241 3833 Atlanta 5078 1415 3663	L.A. Rams 3716 1224 2492 285.8 New Orleans 3879 1159 2720 298.4 Washington 4075 1393 2682 313.5 San Francisco 4109 1375 2734 316.1 Tampa Bay 4294 1052 3242 330.3 Green Bay 4364 1426 2938 335.7 N.Y. Giants 4458 1319 3139 342.9 Arizona 4478 1554 2924 344.5 Chicago 4517 1501 3016 347.5 Philadelphia 4523 1655 2868 347.9 Carolina 4737 1477 3260 364.4 Minnesota 4895 1559 3336 376.5 Dallas 4912 2115 2797 377.8 Seattle 5074 1241 3833 390.3 Atlanta 5078 1415 3663 390.6	L.A. Rams 3716 1224 2492 285.8 94.2 New Orleans 3879 1159 2720 298.4 89.2 Washington 4075 1393 2682 313.5 107.2 San Francisco 4109 1375 2734 316.1 105.8 Tampa Bay 4294 1052 3242 330.3 80.9 Green Bay 4364 1426 2938 335.7 109.7 N.Y. Giants 4458 1319 3139 342.9 101.5 Arizona 4478 1554 2924 344.5 119.5 Chicago 4517 1501 3016 347.5 115.5 Chicago 4517 1501 3016 347.5 115.5 Chicago 4517 1501 3016 347.5 115.5 Carolina 4737 1477 3260 364.4 113.6 Minnesota 4895 1559 3336 376.5 119.9 Dallas 4912 2115 2797 377.8 162.7 Seattle 5074 1241 3833 390.3 95.5 Atlanta 5078 1415 3663 390.6 108.8

NFL / TOTAL OFFENSE

Rank	Team	Total	Rushing	Passing	Total	Rushing	Passing
1)	Kansas City	5579	1452	4127	429.2	111.7	317.5
2)	Green Bay	5169	1610	3559	397.6	123.8	273.8
3)	Tennessee	5128	2051	3077	394.5	157.8	236.7
4)	Arizona	5063	1966	3097	389.5	151.2	238.2
5)	L.A. Rams	5062	1676	3386	389.4	128.9	260.5
6)	Seattle	5038	1574	3464	387.5	121.1	266.5
7)	Minnesota	5013	1910	3103	385.6	146.9	238.7
8)	L.A. Chargers	4979	1464	3515	383.0	112.6	270.4
9)	Indianapolis	4897	1469	3428	376.7	113.0	263.7
10)	Buffalo	4880	1333	3547	375.4	102.5	272.8
11)	Dallas	4838	1442	3396	372.2	110.9	261.2
12)	New Orleans	4808	1785	3023	369.8	137.3	232.5
13)	Las Vegas	4801	1533	3268	369.3	117.9	251.4
14)	Atlanta	4774	1278	3496	367.2	98.3	268.9
15)	San Francisco	4738	1426	3312	364.5	109.7	254.8
16)	Cleveland	4371	1893	2478	364.3	157.8	206.5
17)	Tampa Bay	4656	1263	3393	358.2	97.2	261.0
18)	Houston	4634	1121	3513	356.5	86.2	270.2
19)	Carolina	4628	1402	3226	356.0	107.8	248.2
20)	Detroit	4570	1174	3396	351.5	90.3	261.2
21)	Baltimore	4059	2028	2031	338.3	169.0	169.3
22)	Jacksonville	4389	1328	3061	337.6	102.2	235.5
23)	Pittsburgh	4362	1158	3204	335.5	89.1	246.5
24)	New England	4328	1918	2410	332.9	147.5	185.4
25)	Denver	4272	1523	2749	328.6	117.2	211.5
26)	Philadelphia	4239	1641	2598	326.1	126.2	199.8
27)	Miami	4204	1238	2966	323.4	95.2	228.2
28)	Chicago	4158	1212	2946	319.8	93.2	226.6
29)	Cincinnati	4151	1200	2951	319.3	92.3	227.0
30)	Washington	4089	1316	2773	314.5	101.2	213.3
31)	N.Y. Giants	3901	1515	2386	300.1	116.5	183.5
32)	N.Y. Jets	3507	1348	2159	269.8	103.7	166.1

NFL / TOTAL DEFENSE

Rank	Team	Total	Rushing	Passing	Total	Rushing	Passing
1)	L.A. Rams	3716	1224	2492	285.8	94.2	191.7
2)	New Orleans	3879	1159	2720	298.4	89.2	209.2
3)	Pittsburgh	3940	1312	2628	303.1	100.9	202.2
4)	Washington	4075	1393	2682	313.5	107.2	206.3
5)	San Francisco	4109	1375	2734	316.1	105.8	210.3
6)	Indianapolis	4252	1290	2962	327.1	99.2	227.8
7)	Tampa Bay	4294	1052	3242	330.3	80.9	249.4
8)	Green Bay	4364	1426	2938	335.7	109.7	226.0
9)	L.A. Chargers	4382	1560	2822	337.1	120.0	217.1
10)	Baltimore	4052	1339	2713	337.7	111.6	226.1
11)	New England	4453	1612	2841	342.5	124.0	218.5
12)	N.Y. Giants	4458	1319	3139	342.9	101.5	241.5
13)	Arizona	4478	1554	2924	344.5	119.5	224.9
14)	Chicago	4517	1501	3016	347.5	115.5	232.0
15)	Philadelphia	4523	1655	2868	347.9	127.3	220.6
16)	Denver	4572	1703	2869	351.7	131.0	220.7
17)	Kansas City	4665	1669	2996	358.8	128.4	230.5
18)	Cleveland	4335	1252	3083	361.3	104.3	256.9
19)	Miami	4710	1563	3147	362.3	120.2	242.1
20)	Buffalo	4730	1559	3171	363.8	119.9	243.9
21)	Carolina	4737	1477	3260	364.4	113.6	250.8
22)	Minnesota	4895	1559	3336	376.5	119.9	256.6
23)	Dallas	4912	2115	2797	377.8	162.7	215.2
24)	Cincinnati	4970	1712	3258	382.3	131.7	250.6
25)	Las Vegas	4994	1665	3329	384.2	128.1	256.1
26)	Tennessee	5037	1480	3557	387.5	113.8	273.6
27)	Seattle	5074	1241	3833	390.3	95.5	294.8
28)	Atlanta	5078	1415	3663	390.6	108.8	281.8
29)	Detroit	5157	1727	3430	396.7	132.8	263.8
30)	N.Y. Jets	5195	1467	3728	399.6	112.8	286.8
31)	Houston	5286	1980	3306	406.6	152.3	254.3
32)	Jacksonville	5446	1892	3554	418.9	145.5	273.4

AFC / TAKEAWAYS, GIVEAWAYS

		TAR	CEAW	AYS	G:	LVEAV	VAYS	1	vet
Rank	Team	Int E	um	Total	Int	Fum	Total	Ι	Diff
1)	Pittsburgh	17	8	25	9	5	14	=	+11
2t)	Indianapolis	15	7	22	9	3	12	=	+10
2t)	Miami	16	9	25	9	6	15	=	+10
4)	Tennessee	12	6	18	5	4	9	=	+9
5)	Kansas City	15	5	20	5	7	12	=	+8
6)	Cleveland	10	10	20	7	6	13	=	+7
7)	Baltimore	7	11	18	9	6	15	=	+3
8)	Buffalo	12	9	21	9	10	19	=	+2
9)	New England	15	4	19	14	4	18	=	+1
10t)	L.A. Chargers	9	6	15	10	6	16	=	-1
10t)	N.Y. Jets	9	7	16	12	5	17	=	-1
12)	Las Vegas	10	5	15	7	13	20	=	-5
13)	Houston	3	5	8	6	8	14	=	-6
14)	Jacksonville	9	5	14	14	7	21	=	-7
15)	Cincinnati	9	3	12	9	13	22	=	-10
16)	Denver	8	3	11	21	8	29	=	-18
	Totals	176	103	279	155	111	266	=	+13

NFC / TAKEAWAYS, GIVEAWAYS

	• -	TAKEAWAYS			G:	Net			
Rank	Team	Int E	um :	rotal	Int	Fum	Total	Dif	£
1)	New Orleans	13	7	20	5	9	14	= +	6
2t)	Carolina	5	13	18	10	3	13	= +	5
2t)	Tampa Bay	14	7	21	11	5	16	= +	5
4)	Green Bay	8	5	13	4	5	9	= +	4
5t)	Arizona	10	8	18	10	5	15	= +	3
5t)	Atlanta	9	9	18	11	4	15	= +	3
7)	Seattle	11	7	18	12	5	17	= +	1
8t)	L.A. Rams	13	8	21	11	10	21	=	0
8t)	N.Y. Giants	10	10	20	10	10	20	=	0
10t)	Detroit	7	5	12	10	4	14	= -	2
10t)	Washington	12	5	17	10	9	19	= -	2
12)	Chicago	7	7	14	13	5	18	= -	4
13)	Minnesota	11	6	17	12	10	22	= -	5
14)	San Francisco	11	7	18	15	10	25	= -	7
15t)	Dallas	5	9	14	11	13	24	= -1	0
15t)	Philadelphia	4	9	13	16	7	23	= -1	0
	Totals	150	122	272	171	114	285	= -1	3

NET.	/ TAKEAWAYS, GIV	TAWAVC							
NEL ,	/ IAREAWAID, GIV		KEAW	AYS	G	IVEAV	NAYS	1	T et
Rank	Team	Int 1	Fum :	Total	Int	Fum	Total	Ι	oiff
1)	Pittsburgh	17	8	25	9	5	14	=	+11
2t)	Indianapolis	15	7	22	9	3	12	=	+10
2t)	Miami	16	9	25	9	6	15	=	+10
4)	Tennessee	12	6	18	5	4	9	=	+9
5)	Kansas City	15	5	20	5	7	12	=	+8
6)	Cleveland	10	10	20	7	6	13	=	+7
7)	New Orleans	13	7	20	5	9	14	=	+6
8t)	Carolina	5	13	18	10	3	13	=	+5
8t)	Tampa Bay	14	7	21	11	5	16	=	+5
10)	Green Bay	8	5	13	4	5	9	=	+4
11t)	Baltimore	7	11	18	9	6	15	=	+3
11t)	Arizona	10	8	18	10	5	15	=	+3
11t)	Atlanta	9	9	18	11	4	15	=	+3
14)	Buffalo	12	9	21	9	10	19	=	+2
15t)	New England	15	4	19	14	4	18	=	+1
15t)	Seattle	11	7	18	12	5	17	=	+1
17t)	L.A. Rams	13	8	21	11	10	21	=	0
17t)	N.Y. Giants	10	10	20	10	10	20	=	0
19t)	L.A. Chargers	9	6	15	10	6	16	=	-1
19t)	N.Y. Jets	9	7	16	12	5	17	=	-1
21t)	Detroit	7	5	12	10	4	14	=	-2
21t)	Washington	12	5	17	10	9	19	=	-2
23)	Chicago	7	7	14	13	5	18	=	-4
24t)	Las Vegas	10	5	15	7	13	20	=	-5
24t)	Minnesota	11	6	17	12	10	22	=	-5
26)	Houston	3	5	8	6	8	14	=	-6
27t)	Jacksonville	9	5	14	14	7	21	=	-7
27t)	San Francisco	11	7	18	15	10	25	=	-7
29t)	Cincinnati	9	3	12	9	13	22	=	-10
29t)	Dallas	5	9	14	11	13	24	=	-10
29t)	Philadelphia	4	9	13	16	7	23	=	-10
32)	Denver	8	3	11	21	8	29	=	-18
	Totals	326	225	551	326	225	551	=	0

AFC / TEAM/OFFENSE INSIDE THE 20

Rank	Team	Poss	Pts	TD	TD%	FG	Score	Score%
1)	Tennessee	52	281	38	73.1	6	44	84.6
2)	Cleveland	40	219	28	70.0	8	36	90.0
3)	Pittsburgh	45	231	29	64.4	10	39	86.7
4)	Miami	49	247	29	59.2	14	43	87.8
5)	Jacksonville	39	181	23	59.0	9	32	82.1
6)	Buffalo	53	257	31	58.5	14	45	84.9
7)	Houston	38	187	22	57.9	12	34	89.5
8t)	Indianapolis	49	240	28	57.1	15	43	87.8
8t)	Kansas City	49	243	28	57.1	17	45	91.8
8t)	L.A. Chargers	42	200	24	57.1	12	36	85.7
8t)	Las Vegas	49	249	28	57.1	18	46	93.9
12)	Baltimore	40	185	22	55.0	10	32	80.0
13)	Denver	33	146	18	54.5	8	26	78.8
14)	New England	44	194	23	52.3	12	35	79.5
15)	Cincinnati	39	172	20	51.3	11	31	79.5
16)	N.Y. Jets	30	112	12	40.0	10	22	73.3

AFC / OPPONENTS/DEFENSE INSIDE THE 20

Rank	Team	Poss	Pts	TD	TD%	FG	Score	Score%
1)	Denver	49	227	24	49.0	21	45	91.8
2)	Pittsburgh	35	157	19	54.3	8	27	77.1
3)	N.Y. Jets	52	239	30	57.7	10	40	76.9
4)	Miami	38	171	22	57.9	6	28	73.7
5)	L.A. Chargers	44	219	26	59.1	14	40	90.9
6)	Jacksonville	48	239	29	60.4	13	42	87.5
7)	Cleveland	49	246	30	61.2	12	42	85.7
8)	Baltimore	34	174	21	61.8	9	30	88.2
9)	Houston	50	252	31	62.0	12	43	86.0
10)	Buffalo	51	262	32	62.7	12	44	86.3
11)	Indianapolis	43	215	27	62.8	8	35	81.4
12)	New England	38	200	24	63.2	11	35	92.1
13)	Cincinnati	49	259	31	63.3	15	46	93.9
14)	Las Vegas	55	293	36	65.5	15	51	92.7
15)	Tennessee	51	276	36	70.6	10	46	90.2
16)	Kansas City	36	203	27	75.0	6	33	91.7

NFC / TEAM/OFFENSE INSIDE THE 20

Rank	Team	Poss	Pts	TD	TD%	FG	Score	Score%
1)	Green Bay	48	279	37	77.1	7	44	91.7
2)	Seattle	47	263	35	74.5	7	42	89.4
3)	Minnesota	44	242	32	72.7	6	38	86.4
4)	Tampa Bay	48	273	34	70.8	13	47	97.9
5)	Arizona	48	263	33	68.8	11	44	91.7
6)	San Francisco	44	228	30	68.2	7	37	84.1
7)	New Orleans	53	288	36	67.9	12	48	90.6
8)	L.A. Rams	48	250	31	64.6	12	43	89.6
9)	Detroit	47	244	30	63.8	11	41	87.2
10)	Philadelphia	36	171	22	61.1	6	28	77.8
11)	Chicago	39	200	23	59.0	13	36	92.3
12)	Washington	41	192	23	56.1	11	34	82.9
13)	Carolina	45	217	25	55.6	15	40	88.9
14t)	Dallas	42	185	21	50.0	13	34	81.0
14t)	N.Y. Giants	34	154	17	50.0	12	29	85.3
16)	Atlanta	47	210	23	48.9	18	41	87.2

NFC / OPPONENTS/DEFENSE INSIDE THE 20

Rank	Team	Poss	Pts	TD	TD%	FG	Score	Score%
1t)	N.Y. Giants	46	206	23	50.0	17	40	87.0
1t)	Washington	36	164	18	50.0	13	31	86.1
3t)	Chicago	44	205	23	52.3	16	39	88.6
3t)	Minnesota	44	201	23	52.3	14	37	84.1
5)	Arizona	45	205	24	53.3	13	37	82.2
6)	San Francisco	34	172	19	55.9	13	32	94.1
7)	L.A. Rams	37	177	22	59.5	8	30	81.1
8t)	Carolina	47	249	29	61.7	16	45	95.7
8t)	Dallas	47	238	29	61.7	12	41	87.2
10)	Tampa Bay	42	207	26	61.9	9	35	83.3
11)	Seattle	48	234	31	64.6	8	39	81.3
12t)	New Orleans	36	188	24	66.7	7	31	86.1
12t)	Philadelphia	39	197	26	66.7	6	32	82.1
14)	Green Bay	40	228	27	67.5	12	39	97.5
15)	Atlanta	44	229	30	68.2	7	37	84.1
16)	Detroit	51	271	36	70.6	7	43	84.3

NFL / TEAM/OFFENSE INSIDE THE 20

Rank	Team	Poss	Pts	TD	TD%	FG	Score	Score%
1)	Green Bay	48	279	37	77.1	7	44	91.7
2)	Seattle	47	263	35	74.5	7	42	89.4
3)	Tennessee	52	281	38	73.1	6	44	84.6
4)	Minnesota	44	242	32	72.7	6	38	86.4
5)	Tampa Bay	48	273	34	70.8	13	47	97.9
6)	Cleveland	40	219	28	70.0	8	36	90.0
7)	Arizona	48	263	33	68.8	11	44	91.7
8)	San Francisco	44	228	30	68.2	7	37	84.1
9)	New Orleans	53	288	36	67.9	12	48	90.6
10)	L.A. Rams	48	250	31	64.6	12	43	89.6
11)	Pittsburgh	45	231	29	64.4	10	39	86.7
12)	Detroit	47	244	30	63.8	11	41	87.2
13)	Philadelphia	36	171	22	61.1	6	28	77.8
14)	Miami	49	247	29	59.2	14	43	87.8
15t)	Chicago	39	200	23	59.0	13	36	92.3
15t)	Jacksonville	39	181	23	59.0	9	32	82.1
17)	Buffalo	53	257	31	58.5	14	45	84.9
18)	Houston	38	187	22	57.9	12	34	89.5
19t)	Indianapolis	49	240	28	57.1	15	43	87.8
19t)	Kansas City	49	243	28	57.1	17	45	91.8
19t)	L.A. Chargers	42	200	24	57.1	12	36	85.7
19t)	Las Vegas	49	249	28	57.1	18	46	93.9
23)	Washington	41	192	23	56.1	11	34	82.9
24)	Carolina	45	217	25	55.6	15	40	88.9
25)	Baltimore	40	185	22	55.0	10	32	80.0
26)	Denver	33	146	18	54.5	8	26	78.8
27)	New England	44	194	23	52.3	12	35	79.5
28)	Cincinnati	39	172	20	51.3	11	31	79.5
29t)	Dallas	42	185	21	50.0	13	34	81.0
29t)	N.Y. Giants	34	154	17	50.0	12	29	85.3
31)	Atlanta	47	210	23	48.9	18	41	87.2
32)	N.Y. Jets	30	112	12	40.0	10	22	73.3

NFL / OPPONENTS/DEFENSE INSIDE THE 20

Rank	Team	Poss	Pts	TD	TD%	FG	Score	Score%
1)	Denver	49	227	24	49.0	21	45	91.8
2t)	N.Y. Giants	46	206	23	50.0	17	40	87.0
2t)	Washington	36	164	18	50.0	13	31	86.1
4t)	Chicago	44	205	23	52.3	16	39	88.6
4t)	Minnesota	44	201	23	52.3	14	37	84.1
6)	Arizona	45	205	24	53.3	13	37	82.2
7)	Pittsburgh	35	157	19	54.3	8	27	77.1
8)	San Francisco	34	172	19	55.9	13	32	94.1
9)	N.Y. Jets	52	239	30	57.7	10	40	76.9
10)	Miami	38	171	22	57.9	6	28	73.7
11)	L.A. Chargers	44	219	26	59.1	14	40	90.9
12)	L.A. Rams	37	177	22	59.5	8	30	81.1
13)	Jacksonville	48	239	29	60.4	13	42	87.5
14)	Cleveland	49	246	30	61.2	12	42	85.7
15t)	Carolina	47	249	29	61.7	16	45	95.7
15t)	Dallas	47	238	29	61.7	12	41	87.2
17)	Baltimore	34	174	21	61.8	9	30	88.2
18)	Tampa Bay	42	207	26	61.9	9	35	83.3
19)	Houston	50	252	31	62.0	12	43	86.0
20)	Buffalo	51	262	32	62.7	12	44	86.3
21)	Indianapolis	43	215	27	62.8	8	35	81.4
22)	New England	38	200	24	63.2	11	35	92.1
23)	Cincinnati	49	259	31	63.3	15	46	93.9
24)	Seattle	48	234	31	64.6	8	39	81.3
25)	Las Vegas	55	293	36	65.5	15	51	92.7
26t)	New Orleans	36	188	24	66.7	7	31	86.1
26t)	Philadelphia	39	197	26	66.7	6	32	82.1
28)	Green Bay	40	228	27	67.5	12	39	97.5
29)	Atlanta	44	229	30	68.2	7	37	84.1
	Detroit	51	271	36	70.6	7	43	84.3
30t)	Tennessee	51	276	36	70.6	10	46	90.2
32)	Kansas City	36	203	27	75.0	6	33	91.7

AFC / OFFENSE/TEAMS: FIRST DOWNS, THIRD DOWNS, FOURTH DOWNS

		FIRST DOWNS				TH	IRD DO	WNS	FOU	FOURTH DOWNS			
Rank	Team	Total	Rush	Pass	Pen	Made	Att	Pct	Made	Att	Pct		
1)	Kansas City	322	84	212	26	75	154	48.7	8	13	61.5		
2)	Buffalo	313	98	183	32	75	152	49.3	5	6	83.3		
3)	Tennessee	310	109	167	34	63	150	42.0	10	14	71.4		
4)	L.A. Chargers	301	92	182	27	86	193	44.6	11	23	47.8		
5)	Indianapolis	300	97	172	31	64	163	39.3	15	24	62.5		
6)	Las Vegas	287	95	165	27	81	162	50.0	9	13	69.2		
7)	New England	280	123	131	26	64	153	41.8	9	16	56.3		
8)	Cleveland	254	99	136	19	62	144	43.1	6	18	33.3		
9)	Miami	274	74	167	33	63	161	39.1	4	5	80.0		
10)	Cincinnati	268	71	176	21	66	177	37.3	18	25	72.0		
11)	Pittsburgh	266	67	169	30	81	186	43.5	7	14	50.0		
12)	Jacksonville	261	69	169	23	69	168	41.1	6	21	28.6		
13)	Houston	255	65	174	16	66	157	42.0	7	13	53.8		
14)	Baltimore	227	108	105	14	68	156	43.6	9	14	64.3		
15)	Denver	242	73	136	33	62	165	37.6	2	12	16.7		
16)	N.Y. Jets	213	76	110	27	53	161	32.9	5	16	31.3		
	Totals	4373	1400	2554	419	1098	2602	42.2	131	247	53.0		

AFC / DEFENSE/OPPONENTS: FIRST DOWNS, THIRD DOWNS, FOURTH DOWNS

		FIRST DOWNS				TH	ERD DO	WNS	FOURTH DOWNS			
Rank	Team	Total	Rush	Pass	Pen	Made	Att	Pct	Made	Att	Pct	
1)	Pittsburgh	226	69	134	23	68	183	37.2	5	17	29.4	
2)	L.A. Chargers	256	87	145	24	71	165	43.0	4	8	50.0	
3)	New England	261	98	144	19	61	152	40.1	4	11	36.4	
4)	Indianapolis	263	83	153	27	69	162	42.6	5	9	55.6	
5)	Denver	266	89	157	20	71	181	39.2	4	10	40.0	
6)	Miami	271	97	151	23	52	157	33.1	11	23	47.8	
7)	Cincinnati	284	94	167	23	72	168	42.9	8	12	66.7	
8)	Baltimore	263	70	167	26	53	148	35.8	12	27	44.4	
9)	Kansas City	286	96	159	31	67	158	42.4	12	18	66.7	
10)	Buffalo	294	106	166	22	63	151	41.7	10	17	58.8	
11)	Cleveland	277	88	171	18	64	148	43.2	19	22	86.4	
12)	Tennessee	311	87	198	26	95	182	52.2	13	22	59.1	
13)	Las Vegas	312	97	182	33	81	162	50.0	12	14	85.7	
14)	Houston	315	111	184	20	77	168	45.8	9	17	52.9	
15)	Jacksonville	317	109	170	38	69	164	42.1	9	14	64.3	
16)	N.Y. Jets	319	81	199	39	76	164	46.3	5	10	50.0	
	Totals	4521	1462	2647	412	1109	2613	42.4	142	251	56.6	

NFC / OFFENSE/TEAMS: FIRST DOWNS, THIRD DOWNS, FOURTH DOWNS

		FIRST DOWNS				TH	IRD DO	WNS	FOU	FOURTH DOWNS			
Rank	Team	Total	Rush	Pass	Pen	Made	Att	Pct	Made	Att	Pct		
1)	Arizona	320	119	173	28	71	167	42.5	12	17	70.6		
2)	Dallas	308	97	190	21	69	170	40.6	16	30	53.3		
3)	Seattle	304	88	189	27	59	148	39.9	7	13	53.8		
4)	Minnesota	301	114	163	24	63	148	42.6	10	17	58.8		
5)	New Orleans	296	114	164	18	81	174	46.6	8	13	61.5		
6t)	Atlanta	295	74	188	33	78	180	43.3	12	21	57.1		
6t)	L.A. Rams	295	108	170	17	81	181	44.8	7	13	53.8		
8)	Green Bay	294	90	181	23	76	153	49.7	12	19	63.2		
9)	Detroit	290	72	185	33	66	160	41.3	9	17	52.9		
10)	San Francisco	283	79	177	27	63	158	39.9	4	13	30.8		
11t)	Carolina	279	86	164	29	65	159	40.9	10	18	55.6		
11t)	Tampa Bay	279	66	177	36	69	160	43.1	7	12	58.3		
13)	Philadelphia	270	93	142	35	64	171	37.4	10	27	37.0		
14)	Chicago	263	63	178	22	53	166	31.9	10	20	50.0		
15)	Washington	260	86	150	24	65	178	36.5	10	15	66.7		
16)	N.Y. Giants	237	77	139	21	66	170	38.8	13	17	76.5		
	Totals	4574	1426	2730	418	1089	2643	41.2	157	282	55.7		

NFC / DEFENSE/OPPONENTS: FIRST DOWNS, THIRD DOWNS, FOURTH DOWNS

		FIRST DOWNS				TH	ERD DO	WNS	FOURTH DOWNS		
Rank	Team	Total	Rush	Pass	Pen	Made	Att	Pct	Made	Att	Pct
1)	L.A. Rams	233	77	139	17	57	166	34.3	8	20	40.0
2)	Washington	238	77	139	22	65	175	37.1	6	19	31.6
3)	New Orleans	244	59	143	42	66	171	38.6	13	24	54.2
4)	San Francisco	255	81	144	30	57	157	36.3	8	13	61.5
5)	Tampa Bay	259	66	172	21	68	166	41.0	11	19	57.9
6)	Chicago	274	87	155	32	67	180	37.2	13	20	65.0
7t)	Green Bay	276	94	155	27	58	147	39.5	8	15	53.3
7t)	Philadelphia	276	81	169	26	65	173	37.6	6	16	37.5
9)	N.Y. Giants	278	84	173	21	68	163	41.7	10	16	62.5
10)	Dallas	285	118	140	27	85	170	50.0	8	18	44.4
11)	Minnesota	286	93	172	21	57	154	37.0	15	22	68.2
12)	Atlanta	289	77	186	26	65	161	40.4	9	21	42.9
13)	Arizona	294	95	166	33	66	160	41.3	10	16	62.5
14)	Carolina	300	88	182	30	80	158	50.6	4	6	66.7
15)	Seattle	313	83	208	22	80	172	46.5	9	19	47.4
16)	Detroit	326	104	194	28	74	159	46.5	8	14	57.1
	Totals	4426	1364	2637	425	1078	2632	41.0	146	278	52.5

NFL / OFFENSE/TEAMS: FIRST DOWNS, THIRD DOWNS, FOURTH DOWNS

		FIRST DOWNS				TH	IRD DO	WNS	FOU	FOURTH DOWNS			
Rank	Team	Total	Rush	Pass	Pen	Made	Att	Pct	Made	Att	Pct		
1)	Kansas City	322	84	212	26	75	154	48.7	8	13	61.5		
2)	Arizona	320	119	173	28	71	167	42.5	12	17	70.6		
3)	Buffalo	313	98	183	32	75	152	49.3	5	6	83.3		
4)	Tennessee	310	109	167	34	63	150	42.0	10	14	71.4		
5)	Dallas	308	97	190	21	69	170	40.6	16	30	53.3		
6)	Seattle	304	88	189	27	59	148	39.9	7	13	53.8		
7t)	L.A. Chargers	301	92	182	27	86	193	44.6	11	23	47.8		
7t)	Minnesota	301	114	163	24	63	148	42.6	10	17	58.8		
9)	Indianapolis	300	97	172	31	64	163	39.3	15	24	62.5		
10)	New Orleans	296	114	164	18	81	174	46.6	8	13	61.5		
11t)	Atlanta	295	74	188	33	78	180	43.3	12	21	57.1		
11t)	L.A. Rams	295	108	170	17	81	181	44.8	7	13	53.8		
13)	Green Bay	294	90	181	23	76	153	49.7	12	19	63.2		
14)	Detroit	290	72	185	33	66	160	41.3	9	17	52.9		
15)	Las Vegas	287	95	165	27	81	162	50.0	9	13	69.2		
16)	San Francisco	283	79	177	27	63	158	39.9	4	13	30.8		
17)	New England	280	123	131	26	64	153	41.8	9	16	56.3		
18t)	Carolina	279	86	164	29	65	159	40.9	10	18	55.6		
18t)	Tampa Bay	279	66	177	36	69	160	43.1	7	12	58.3		
20)	Cleveland	254	99	136	19	62	144	43.1	6	18	33.3		
21)	Miami	274	74	167	33	63	161	39.1	4	5	80.0		
22)	Philadelphia	270	93	142	35	64	171	37.4	10	27	37.0		
23)	Cincinnati	268	71	176	21	66	177	37.3	18	25	72.0		
24)	Pittsburgh	266	67	169	30	81	186	43.5	7	14	50.0		
25)	Chicago	263	63	178	22	53	166	31.9	10	20	50.0		
26)	Jacksonville	261	69	169	23	69	168	41.1	6	21	28.6		
27)	Washington	260	86	150	24	65	178	36.5	10	15	66.7		
28)	Houston	255	65	174	16	66	157	42.0	7	13	53.8		
29)	Baltimore	227	108	105	14	68	156	43.6	9	14	64.3		
30)	Denver	242	73	136	33	62	165	37.6	2	12	16.7		
31)	N.Y. Giants	237	77	139	21	66	170	38.8	13	17	76.5		
32)	N.Y. Jets	213	76	110	27	53	161	32.9	5	16	31.3		
	Totals	8947	2826	5284	837	2187	5245	41.7	288	529	54.4		

NFL / DEFENSE/OPPONENTS: FIRST DOWNS, THIRD DOWNS, FOURTH DOWNS

		FIRST DO			S THIRD			RD DOWNS I			FOURTH DOWNS		
Rank	Team	Total	Rush	Pass	Pen	Made	Att	Pct	Made	Att	Pct		
1)	Pittsburgh	226	69	134	23	68	183	37.2	5	17	29.4		
2)	L.A. Rams	233	77	139	17	57	166	34.3	8	20	40.0		
3)	Washington	238	77	139	22	65	175	37.1	6	19	31.6		
4)	New Orleans	244	59	143	42	66	171	38.6	13	24	54.2		
5)	San Francisco	255	81	144	30	57	157	36.3	8	13	61.5		
6)	L.A. Chargers	256	87	145	24	71	165	43.0	4	8	50.0		
7)	Tampa Bay	259	66	172	21	68	166	41.0	11	19	57.9		
8)	New England	261	98	144	19	61	152	40.1	4	11	36.4		
9)	Indianapolis	263	83	153	27	69	162	42.6	5	9	55.6		
10)	Denver	266	89	157	20	71	181	39.2	4	10	40.0		
11)	Miami	271	97	151	23	52	157	33.1	11	23	47.8		
12)	Chicago	274	87	155	32	67	180	37.2	13	20	65.0		
13t)	Green Bay	276	94	155	27	58	147	39.5	8	15	53.3		
13t)	Philadelphia	276	81	169	26	65	173	37.6	6	16	37.5		
15)	N.Y. Giants	278	84	173	21	68	163	41.7	10	16	62.5		
16)	Cincinnati	284	94	167	23	72	168	42.9	8	12	66.7		
17)	Baltimore	263	70	167	26	53	148	35.8	12	27	44.4		
18)	Dallas	285	118	140	27	85	170	50.0	8	18	44.4		
19t)	Kansas City	286	96	159	31	67	158	42.4	12	18	66.7		
19t)	Minnesota	286	93	172	21	57	154	37.0	15	22	68.2		
21)	Atlanta	289	77	186	26	65	161	40.4	9	21	42.9		
22t)	Buffalo	294	106	166	22	63	151	41.7	10	17	58.8		
22t)	Arizona	294	95	166	33	66	160	41.3	10	16	62.5		
24)	Carolina	300	88	182	30	80	158	50.6	4	6	66.7		
25)	Cleveland	277	88	171	18	64	148	43.2	19	22	86.4		
26)	Tennessee	311	87	198	26	95	182	52.2	13	22	59.1		
27)	Las Vegas	312	97	182	33	81	162	50.0	12	14	85.7		
28)	Seattle	313	83	208	22	80	172	46.5	9	19	47.4		
29)	Houston	315	111	184	20	77	168	45.8	9	17	52.9		
30)	Jacksonville	317	109	170	38	69	164	42.1	9	14	64.3		
31)	N.Y. Jets	319	81	199	39	76	164	46.3	5	10	50.0		
32)	Detroit	326	104	194	28	74	159	46.5	8	14	57.1		
	Totals	8947	2826	5284	837	2187	5245	41.7	288	529	54.4		

AFC / FIRST-DOWN PLAYS BY TEAMS

Rank	Team	Yds/Play	Plays	Yards
1)	Cleveland	6.44	342	2201
2)	Tennessee	6.38	392	2501
3)	Kansas City	6.19	396	2450
4)	Houston	6.18	345	2133
5)	Buffalo	6.17	398	2456
6)	Jacksonville	5.81	367	2131
7)	Miami	5.80	376	2181
8)	Indianapolis	5.59	386	2156
9)	Baltimore	5.28	318	1680
10)	New England	5.01	368	1843
11)	Las Vegas	4.91	378	1857
12)	N.Y. Jets	4.89	329	1609
13)	Pittsburgh	4.86	369	1793
14)	Denver	4.81	359	1727
15)	L.A. Chargers	4.77	405	1931
16)	Cincinnati	4.23	379	1603
	TOTAL	5.46	5907	32252

AFC / FIRST-DOWN PLAYS BY OPPONENTS

Rank	Team	Yds/Play	Plays	Yards
1)	Pittsburgh	4.67	347	1619
2)	Las Vegas	4.92	384	1890
3)	Indianapolis	5.07	357	1810
4)	Kansas City	5.07	378	1918
5)	Baltimore	5.16	352	1816
6)	Denver	5.18	383	1984
7)	Cleveland	5.39	357	1924
8)	L.A. Chargers	5.40	355	1916
9)	Tennessee	5.76	393	2262
10)	Cincinnati	5.77	384	2215
11)	New England	5.87	353	2073
12)	N.Y. Jets	5.99	409	2451
13)	Buffalo	6.19	384	2377
14)	Houston	6.25	404	2527
15)	Miami	6.34	374	2372
16)	Jacksonville	6.56	406	2664
	TOTAL	5.62	6020	33818

NFC / FIRST-DOWN PLAYS BY TEAMS

Rank	Team	Yds/Play	Plays	Yards
1)	Minnesota	6.73	391	2633
2)	Seattle	6.13	395	2423
3)	L.A. Rams	6.12	404	2471
4)	New Orleans	6.02	387	2329
5)	Green Bay	6.01	371	2231
6)	Arizona	5.93	413	2451
7)	Atlanta	5.82	393	2286
8)	Detroit	5.75	377	2166
9)	Carolina	5.65	362	2044
10)	San Francisco	5.56	383	2129
11)	Dallas	5.46	411	2246
12)	Chicago	5.45	368	2005
13)	Tampa Bay	5.35	367	1964
14)	N.Y. Giants	5.05	347	1752
15)	Washington	4.96	374	1854
16)	Philadelphia	4.75	373	1773
	TOTAL	5.68	6116	34757

NFC / FIRST-DOWN PLAYS BY OPPONENTS

Rank	Team	Yds/Play	Plays	Yards
1)	L.A. Rams	4.95	355	1757
2)	N.Y. Giants	5.00	374	1870
3)	New Orleans	5.01	335	1679
4)	Tampa Bay	5.19	369	1916
5)	Chicago	5.28	381	2011
6)	Arizona	5.30	389	2060
7)	San Francisco	5.32	363	1930
8)	Carolina	5.53	382	2111
9)	Seattle	5.53	415	2297
10)	Philadelphia	5.62	385	2162
11)	Washington	5.62	354	1989
12)	Atlanta	5.73	381	2182
13)	Minnesota	5.77	380	2194
14)	Dallas	5.82	378	2200
15)	Green Bay	5.99	358	2144
16)	Detroit	6.66	404	2689
	TOTAL	5.53	6003	33191

NFL / FIRST-DOWN PLAYS BY TEAMS

Rank	Team	Yds/Play	Plays	Yards
1)	Minnesota	6.73	3 9 1	2633
2)	Cleveland	6.44	342	2201
3)	Tennessee	6.38	392	2501
4)	Kansas City	6.19	396	2450
5)	Houston	6.18	345	2133
6)	Buffalo	6.17	398	2456
7)	Seattle	6.13	395	2423
8)	L.A. Rams	6.12	404	2471
9)	New Orleans	6.02	387	2329
10)	Green Bay	6.01	371	2231
11)	Arizona	5.93	413	2451
12)	Atlanta	5.82	393	2286
13)	Jacksonville	5.81	367	2131
14)	Miami	5.80	376	2181
15)	Detroit	5.75	377	2166
16)	Carolina	5.65	362	2044
17)	Indianapolis	5.59	386	2156
18)	San Francisco	5.56	383	2129
19)	Dallas	5.46	411	2246
20)	Chicago	5.45	368	2005
21)	Tampa Bay	5.35	367	1964
22)	Baltimore	5.28	318	1680
23)	N.Y. Giants	5.05	347	1752
24)	New England	5.01	368	1843
25)	Washington	4.96	374	1854
26)	Las Vegas	4.91	378	1857
27)	N.Y. Jets	4.89	329	1609
28)	Pittsburgh	4.86	369	1793
29)	Denver	4.81	359	1727
30)	L.A. Chargers	4.77	405	1931
31)	Philadelphia	4.75	373	1773
32)	Cincinnati	4.23	379	1603
	TOTAL	5.57	12023	67009

NFL / FIRST-DOWN PLAYS BY OPPONENTS

Rank	Team	Yds/Play	Plays	Yards
1)	Pittsburgh	4.67	347	1619
2)	Las Vegas	4.92	384	1890
3)	L.A. Rams	4.95	355	1757
4)	N.Y. Giants	5.00	374	1870
5)	New Orleans	5.01	335	1679
6)	Indianapolis	5.07	357	1810
7)	Kansas City	5.07	378	1918
8)	Baltimore	5.16	352	1816
9)	Denver	5.18	383	1984
10)	Tampa Bay	5.19	369	1916
11)	Chicago	5.28	381	2011
12)	Arizona	5.30	389	2060
13)	San Francisco	5.32	363	1930
	Cleveland	5.39	357	1924
15)	L.A. Chargers	5.40	355	1916
,	Carolina	5.53	382	2111
17)	Seattle	5.53	415	2297
18)	Philadelphia	5.62	385	2162
19)	Washington	5.62	354	1989
20)	Atlanta	5.73	381	2182
21)	Tennessee	5.76	393	2262
22)	Cincinnati	5.77	384	2215
23)	Minnesota	5.77	380	2194
24)	Dallas	5.82	378	2200
25)	New England	5.87	353	2073
26)	Green Bay	5.99	358	2144
27)	N.Y. Jets	5.99	409	2451
28)	Buffalo	6.19	384	2377
29)	Houston	6.25	404	2527
30)	Miami	6.34	374	2372
31)	Jacksonville	6.56	406	2664
32)	Detroit	6.66	404	2689
	TOTAL	5.57	12023	67009

AFC / KICKOFFS (Receiving Team)

Rank	Team	TotKO	AdjKO	TB	TB%	ΕZ	EZ%	OB	120	Avg.Start
1)	Baltimore	51	48	31	64.6	37	72.5	0	3	27.9
2)	Cincinnati	78	77	48	62.3	59	75.6	1	5	27.1
3)	Indianapolis	68	65	30	46.2	53	77.9	0	3	26.7
4)	Buffalo	69	59	32	54.2	49	71.0	0	5	26.7
5)	Cleveland	68	64	39	60.9	46	67.6	0	5	25.9
6)	Kansas City	65	60	45	75.0	53	81.5	0	5	25.4
7)	Tennessee	70	69	40	58.0	45	64.3	0	8	25.4
8)	New England	65	64	39	60.9	55	84.6	1	7	25.0
9)	Las Vegas	81	78	58	74.4	65	80.2	1	6	25.0
10)	Pittsburgh	56	53	31	58.5	42	75.0	0	7	24.7
11)	Miami	52	50	42	84.0	45	86.5	0	2	24.7
12)	N.Y. Jets	82	80	46	57.5	60	73.2	1	14	24.7
13)	Jacksonville	80	77	58	75.3	65	81.3	0	6	24.6
14)	Houston	71	69	44	63.8	53	74.6	1	6	24.4
15)	L.A. Chargers	74	74	38	51.4	53	71.6	1	15	24.4
16)	Denver	79	79	58	73.4	69	87.3	0	9	23.7
	Totals	1109	1066	679	63.7	849	79.6	6	106	25.3

AFC / KICKOFFS (Kicking Team)

Rank	Team	TotKO	AdjKO	TB	TB%	EZ	EZ%	OB	I20	Avg.Start
1)	Buffalo	76	76	50	65.8	56	73.7	0	11	23.6
2)	New England	62	61	36	59.0	46	74.2	0	7	23.9
3)	Miami	75	71	51	71.8	61	81.3	1	9	24.0
4)	Baltimore	68	68	46	67.6	54	79.4	0	9	24.3
5)	Houston	68	66	36	54.5	46	67.6	0	6	24.4
6)	Pittsburgh	73	73	41	56.2	55	75.3	1	10	24.8
7)	Tennessee	76	72	47	65.3	56	73.7	0	7	24.9
8)	Las Vegas	76	74	45	60.8	60	78.9	0	8	24.9
9)	Indianapolis	80	78	40	51.3	55	68.8	0	10	25.2
10)	N.Y. Jets	49	48	29	60.4	38	77.6	0	4	25.4
11)	Cincinnati	60	59	43	72.9	48	80.0	1	3	25.6
12)	Jacksonville	62	58	34	58.6	42	67.7	2	5	25.7
13)	Kansas City	81	81	59	72.8	67	82.7	2	4	26.2
14)	Denver	63	59	45	76.3	53	84.1	0	5	26.3
15)	L.A. Chargers	66	62	42	67.7	54	81.8	0	3	26.3
16)	Cleveland	64	64	34	53.1	45	70.3	1	3	27.2
	Totals	1099	1070	678	63.4	836	78.1	8	104	25.1

Note: Average team drive start DOES NOT include onside kicks or kickoffs at the end of a half unless either kickoff is returned for a touchdown. All other kickoffs (returned kickoffs, fair catches, touchback and kickoffs out of bounds) are included. Kickoffs resulting in the kicking team retaining possession are not included.

ADJ KO: Adjusted kickoffs are used to compute the Avg. Team Drive Start. 120: The number of drives that start inside (not including) the 20 yd line.

NFC / KICKOFFS (Receiving Team)

Rank	Team	TotKO	AdjKO	TB	TB%	ΕZ	EZ%	ОВ	I20	Avg.Start
1)	Chicago	70	69	28	40.6	50	71.4	1	10	26.8
2)	New Orleans	63	62	35	56.5	49	77.8	1	4	25.8
3)	Dallas	79	78	50	64.1	65	82.3	0	8	25.8
4)	Seattle	73	68	43	63.2	52	71.2	0	6	25.6
5)	Green Bay	69	62	37	59.7	42	60.9	2	2	25.6
6)	Carolina	73	69	47	68.1	61	83.6	1	8	25.5
7)	L.A. Rams	54	52	34	65.4	40	74.1	1	2	25.3
8)	Tampa Bay	65	62	45	72.6	53	81.5	0	3	25.3
9)	Minnesota	81	80	52	65.0	61	75.3	1	3	25.2
10)	Detroit	77	76	51	67.1	67	87.0	0	5	25.1
11)	N.Y. Giants	69	66	40	60.6	52	75.4	1	5	25.0
12)	San Francisco	70	69	50	72.5	56	80.0	0	5	24.7
13)	Washington	65	65	38	58.5	44	67.7	0	9	24.6
14)	Philadelphia	73	70	46	65.7	53	72.6	1	7	24.6
15)	Arizona	64	64	43	67.2	53	82.8	0	5	24.6
16)	Atlanta	66	61	43	70.5	52	78.8	0	8	23.8
	Totals	1111	1073	682	63.6	850	79.2	9	90	25.2

NFC / KICKOFFS (Kicking Team)

Rank	Team	TotKO	AdjKO	TB	TB%	EZ	EZ%	OB	I20	Avg.Start
1)	Arizona	74	69	38	55.1	54	73.0	1	13	23.5
2)	New Orleans	75	69	52	75.4	63	84.0	1	10	23.6
3)	Carolina	70	67	61	91.0	65	92.9	0	2	24.5
4)	Seattle	77	72	43	59.7	57	74.0	0	11	24.5
5)	Chicago	66	62	32	51.6	41	62.1	0	8	24.7
6)	Detroit	64	63	21	33.3	36	56.3	2	11	25.0
7)	Atlanta	77	73	37	50.7	59	76.6	1	7	25.4
8)	Philadelphia	62	59	35	59.3	46	74.2	0	2	25.5
9)	Dallas	71	67	46	68.7	54	76.1	0	0	25.7
10)	Green Bay	80	78	46	59.0	65	81.3	0	6	25.9
11)	Washington	65	62	55	88.7	57	87.7	0	2	25.9
12)	San Francisco	65	60	35	58.3	49	75.4	0	4	25.9
13)	L.A. Rams	68	68	45	66.2	57	83.8	1	5	26.4
14)	Minnesota	66	62	44	71.0	49	74.2	0	4	26.5
15)	Tampa Bay	79	78	67	85.9	75	94.9	1	1	26.7
16)	N.Y. Giants	62	60	26	43.3	36	58.1	0	6	26.9
	Totals	1121	1069	683	63.9	863	80.7	7	92	25.4

Note: Average team drive start DOES NOT include onside kicks or kickoffs at the end of a half unless either kickoff is returned for a touchdown. All other kickoffs (returned kickoffs, fair catches, touchback and kickoffs out of bounds) are included. Kickoffs resulting in the kicking team retaining possession are not included.

ADJ KO: Adjusted kickoffs are used to compute the Avg. Team Drive Start. I20: The number of drives that start inside (not including) the 20 yd line.

NFL / KICKOFFS (Receiving Team)

Rank	Team	TotKO	AdjKO	тв	TB%	EZ	EZ%	ОВ	120	Avg.Start
1)	Baltimore	51	48	31	64.6	37	72.5	0	3	27.9
2)	Cincinnati	78	77	48	62.3	59	75.6	1	5	27.1
3)	Chicago	70	69	28	40.6	50	71.4	1	10	26.8
4)	Indianapolis	68	65	30	46.2	53	77.9	0	3	26.7
5)	Buffalo	69	59	32	54.2	49	71.0	0	5	26.7
6)	Cleveland	68	64	39	60.9	46	67.6	0	5	25.9
7)	New Orleans	63	62	35	56.5	49	77.8	1	4	25.8
8)	Dallas	79	78	50	64.1	65	82.3	0	8	25.8
9)	Seattle	73	68	43	63.2	52	71.2	0	6	25.6
10)	Green Bay	69	62	37	59.7	42	60.9	2	2	25.6
11)	Carolina	73	69	47	68.1	61	83.6	1	8	25.5
12)	Kansas City	65	60	45	75.0	53	81.5	0	5	25.4
13)	Tennessee	70	69	40	58.0	45	64.3	0	8	25.4
14)	L.A. Rams	54	52	34	65.4	40	74.1	1	2	25.3
15)	Tampa Bay	65	62	45	72.6	53	81.5	0	3	25.3
16)	Minnesota	81	80	52	65.0	61	75.3	1	3	25.2
17)	Detroit	77	76	51	67.1	67	87.0	0	5	25.1
18)	New England	65	64	39	60.9	55	84.6	1	7	25.0
19)	Las Vegas	81	78	58	74.4	65	80.2	1	6	25.0
20)	N.Y. Giants	69	66	40	60.6	52	75.4	1	5	25.0
21)	Pittsburgh	56	53	31	58.5	42	75.0	0	7	24.7
22)	San Francisco	70	69	50	72.5	56	80.0	0	5	24.7
23)	Miami	52	50	42	84.0	45	86.5	0	2	24.7
24)	N.Y. Jets	82	80	46	57.5	60	73.2	1	14	24.7
25)	Washington	65	65	38	58.5	44	67.7	0	9	24.6
26)	Philadelphia	73	70	46	65.7	53	72.6	1	7	24.6
27)	Arizona	64	64	43	67.2	53	82.8	0	5	24.6
28)	Jacksonville	80	77	58	75.3	65	81.3	0	6	24.6
29)	Houston	71	69	44	63.8	53	74.6	1	6	24.4
30)	L.A. Chargers	74	74	38	51.4	53	71.6	1	15	24.4
31)	Atlanta	66	61	43	70.5	52	78.8	0	8	23.8
32)	Denver	79	79	58	73.4	69	87.3	0	9	23.7
	Totals	2220	21391	361	63.61	699	79.4	15	196	25.3

Note: Average opponent drive start DOES NOT include onside kicks or kickoffs at the end of a half unless either kickoff is returned for a touchdown. All other kickoffs (returned kickoffs, fair catches, touchback and kickoffs out of bounds) are included. Kickoffs resulting in the kicking team retaining possession are not included.

ADJ KO: Adjusted kickoffs are used to compute the Avg. Team Drive Start. I20: The number of drives that start inside (not including) the 20 yd line.

NFL / KICKOFFS (Kicking Team)

Rank	Team	TotKO	AdjKO	тв	TB%	EZ	EZ%	ОВ	120	Avg.Start
1)	Arizona	74	69	38	55.1	54	73.0	1	13	23.5
2)	New Orleans	75	69	52	75.4	63	84.0	1	10	23.6
3)	Buffalo	76	76	50	65.8	56	73.7	0	11	23.6
4)	New England	62	61	36	59.0	46	74.2	0	7	23.9
5)	Miami	75	71	51	71.8	61	81.3	1	9	24.0
6)	Baltimore	68	68	46	67.6	54	79.4	0	9	24.3
7)	Houston	68	66	36	54.5	46	67.6	0	6	24.4
8)	Carolina	70	67	61	91.0	65	92.9	0	2	24.5
9)	Seattle	77	72	43	59.7	57	74.0	0	11	24.5
10)	Chicago	66	62	32	51.6	41	62.1	0	8	24.7
11)	Pittsburgh	73	73	41	56.2	55	75.3	1	10	24.8
12)	Tennessee	76	72	47	65.3	56	73.7	0	7	24.9
13)	Las Vegas	76	74	45	60.8	60	78.9	0	8	24.9
14)	Detroit	64	63	21	33.3	36	56.3	2	11	25.0
15)	Indianapolis	80	78	40	51.3	55	68.8	0	10	25.2
16)	Atlanta	77	73	37	50.7	59	76.6	1	7	25.4
17)	N.Y. Jets	49	48	29	60.4	38	77.6	0	4	25.4
18)	Philadelphia	62	59	35	59.3	46	74.2	0	2	25.5
19)	Cincinnati	60	59	43	72.9	48	80.0	1	3	25.6
20)	Dallas	71	67	46	68.7	54	76.1	0	0	25.7
21)	Jacksonville	62	58	34	58.6	42	67.7	2	5	25.7
22)	Green Bay	80	78	46	59.0	65	81.3	0	6	25.9
23)	Washington	65	62	55	88.7	57	87.7	0	2	25.9
24)	San Francisco	65	60	35	58.3	49	75.4	0	4	25.9
25)	Kansas City	81	81	59	72.8	67	82.7	2	4	26.2
26)	Denver	63	59	45	76.3	53	84.1	0	5	26.3
27)	L.A. Chargers	66	62	42	67.7	54	81.8	0	3	26.3
28)	L.A. Rams	68	68	45	66.2	57	83.8	1	5	26.4
29)	Minnesota	66	62	44	71.0	49	74.2	0	4	26.5
30)	Tampa Bay	79	78	67	85.9	75	94.9	1	1	26.7
31)	N.Y. Giants	62	60	26	43.3	36	58.1	0	6	26.9
32)	Cleveland	64	64	34	53.1	45	70.3	1	3	27.2
	Totals	2220	21391	361	63.61	.699	79.4	15	196	25.3

Note: Average team drive start DOES NOT include onside kicks or kickoffs at the end of a half unless either kickoff is returned for a touchdown. All other kickoffs (returned kickoffs, fair catches, touchback and kickoffs out of bounds) are included. Kickoffs resulting in the kicking team retaining possession are not included.

ADJ KO: Adjusted kickoffs are used to compute the Avg. Team Drive Start. I20: The number of drives that start inside (not including) the 20 yd line.

```
AFC / SINGLE-GAME HIGHS / PLAYERS
Most Points-- 24, Claypool, Pitt. vs. Phil., 10/11, (4 td, 0 fg, 0 xp, 0 2pt)
Passing Yards-- 462, Mahomes, K.C. at T.B., 11/29, (37-49, 462, 3 td, 0 int)
Longest Pass-- 84, Roethlisberger, Pitt. vs. Denv., 9/20, (to Claypool, Chase, td)
Passing Touchdowns -- 5, Mayfield, Clev. at Cin., 10/25, (22-28, 297, 5 td, 1 int)
Passing Touchdowns-- 5, Mahomes, K.C. vs. NY-J, 11/1, (31-42, 416, 5 td, 0 int)
Rushing Yards-- 215, Henry, Tenn. at Jax , 12/13, (26-215, 2 td)
Rushing Attempts-- 31, Henry, Tenn. at Denv., 9/14, (31-116, 0 td)
Rushing Attempts-- 31, Jacobs, L.V. at Clev., 11/1, (31-129, 0 td)
Longest Rush -- 94, Henry, Tenn. vs. Hou., 10/18 (OT), td
Longest Rush-- 65, Gordon, Denv. at K.C., 12/6
Receptions-- 16, Allen, LA-C vs. NY-J, 11/22, (16-145, 1 td)
Receiving Yards -- 269, T. Hill, K.C. at T.B., 11/29, (13-269, 3 td)
Kickoff Return Yards-- 212, Rodgers, Ind. at Clev., 10/11, (5-212, 1 td)
Kickoff Returns-- 6, Roberts, Buff. at Tenn., 10/13, (6-138, 0 td)
Kickoff Returns-- 6, Olszewski, N.E. vs. S.F., 10/25, (6-155, 0 td)
Longest Kickoff Return-- 103, B. Wilson, Cin. vs. NY-G, 11/29, td
Punt Return Yards-- 145, Olszewski, N.E. at LA-C, 12/6, (3-145, 1 fc, 1 td)
Punt Returns-- 6, Grant, Miami vs. NY-J, 10/18, (6-83, 1 fc, 0 td)
Longest Punt Return-- 91, Cole, Jax at G.B., 11/15, td
Interceptions-- 2, (8 times in Non-Overtime Games)
Longest Interception Return -- 78, M. Davis, LA-C at T.B., 10/4, td
Sacks-- 3.0, (5 times in Non-Overtime Games)
Scrimmage Yards-- 269, T. Hill, K.C. at T.B., 11/29, (Rush 0-0, Rec 13-269)
Longest Punt -- 72, Bojorquez, Buff. vs. LA-R, 9/27
Punts-- 10, Mann, NY-J at Miami, 10/18, (10-462, 46.2)
Field Goals Made-- 6, (3 times in Non-Overtime Games)
Longest Field Goal-- 59, Lambo, Jax vs. Hou., 11/8
Longest Field Goal-- 59, Boswell, Pitt. at Dal., 11/8
NFC / SINGLE-GAME HIGHS / PLAYERS
Most Points-- 24, Cook, Minn. at G.B., 11/1, (4 td, 0 fg, 0 xp, 0 2pt)
```

```
Passing Yards -- 502, Prescott, Dal. vs. Clev., 10/4, (41-58, 502, 4 td, 1 int)
Longest Pass -- 80, K. Murray, Ariz. at Dal., 10/19, (to Kirk, Christian, td)
Passing Touchdowns-- 5, (3 times in Non-Overtime Games)
Rushing Yards-- 206, Cook, Minn. vs. Det., 11/8, (22-206, 2 td)
Rushing Attempts-- 32, Cook, Minn. vs. Jax , 12/6 (OT), (32-120, 0 td)
Rushing Attempts-- 30, Cook, Minn. at G.B., 11/1, (30-163, 3 td)
Rushing Attempts-- 30, Cook, Minn. at Chi., 11/16, (30-96, 0 td)
Longest Rush -- 98, Jones, T.B. at Car., 11/15, td
Receptions-- 15, Lockett, Sea. at Ariz., 10/25 (OT), (15-200, 3 td)
Receptions-- 15, Kittle, S.F. vs. Phil., 10/4, (15-183, 1 td)
Receiving Yards-- 200, Lockett, Sea. at Ariz., 10/25 (OT), (15-200, 3 td) Receiving Yards-- 196, D. Adams, G.B. at Hou., 10/25, (13-196, 2 td)
Kickoff Return Yards-- 151, Cannon, Car. vs. T.B., 11/15, (3-151, 0 td)
Kickoff Returns-- 7, Shepherd, G.B. at Ind., 11/22 (OT), (7-138, 0 td)
Kickoff Returns-- 5, (3 times in Non-Overtime Games)
Longest Kickoff Return -- 104, Patterson, Chi. vs. Minn., 11/16, td
Punt Return Yards-- 77, Kirk, Ariz. at NY-G, 12/13, (6-77, 0 fc, 0 td)
Punt Returns -- 6, Callaway, N.O. vs. LA-C, 10/12 (OT), (6-69, 1 fc, 0 td)
Punt Returns-- 6, Dw. Harris, Chi. at Tenn., 11/8, (6-64, 0 fc, 0 td)
Punt Returns -- 6, Kirk, Ariz. at NY-G, 12/13, (6-77, 0 fc, 0 td)
Longest Punt Return-- 73, Goodwin, Dal. vs. Pitt., 11/8, Wilson, Ced (0) lateral to Goodwin, C.J. (73) Longest Punt Return-- 73, Reagor, Phil. at G.B., 12/6, td
Interceptions -- 2, (6 times in Non-Overtime Games)
Longest Interception Return-- 90, Baker, Ariz. vs. Sea., 10/25 (OT)
Longest Interception Return -- 79, Young, LA-R vs. N.E., 12/10, td
Sacks-- 5.0, Reddick, Ariz. at NY-G, 12/13
Scrimmage Yards-- 252, Cook, Minn. vs. Det., 11/8, (Rush 22-206, Rec 2-46)
Longest Punt -- 71, Dixon, NY-G vs. Phil., 11/15
Punts-- 10, Way, Wash. vs. LA-R, 10/11, (10-511, 51.1)
Field Goals Made-- 5, Slye, Car. at LA-C, 9/27, (5-5, 31 lg)
Field Goals Made-- 5, Koo, Atl. vs. L.V., 11/29, (5-5, 54 lg)
Longest Field Goal-- 61, Myers, Sea. at LA-R, 11/15
```

NFL / SINGLE-GAME HIGHS / PLAYERS

```
Most Points-- 24, Claypool, Pitt. vs. Phil., 10/11, (4 td, 0 fg, 0 xp, 0 2pt)
Most Points -- 24, Cook, Minn. at G.B., 11/1, (4 td, 0 fg, 0 xp, 0 2pt)
Passing Yards-- 502, Prescott, Dal. vs. Clev., 10/4, (41-58, 502, 4 td, 1 int)
Longest Pass -- 84, Roethlisberger, Pitt. vs. Denv., 9/20, (to Claypool, Chase, td)
Passing Touchdowns -- 5, (5 times in Non-Overtime Games)
Rushing Yards-- 215, Henry, Tenn. at Jax , 12/13, (26-215, 2 td)
Rushing Attempts -- 32, Cook, Minn. vs. Jax , 12/6 (OT), (32-120, 0 td)
Rushing Attempts-- 31, Henry, Tenn. at Denv., 9/14, (31-116, 0 td)
Rushing Attempts-- 31, Jacobs, L.V. at Clev., 11/1, (31-129, 0 td)
Longest Rush-- 98, Jones, T.B. at Car., 11/15, td
Receptions -- 16, Allen, LA-C vs. NY-J, 11/22, (16-145, 1 td)
Receiving Yards-- 269, T. Hill, K.C. at T.B., 11/29, (13-269, 3 td)
Kickoff Return Yards-- 212, Rodgers, Ind. at Clev., 10/11, (5-212, 1 td)
Kickoff Returns-- 7, Shepherd, G.B. at Ind., 11/22 (OT), (7-138, 0 td)
Kickoff Returns-- 6, Roberts, Buff. at Tenn., 10/13, (6-138, 0 td)
Kickoff Returns -- 6, Olszewski, N.E. vs. S.F., 10/25, (6-155, 0 td)
Longest Kickoff Return-- 104, Patterson, Chi. vs. Minn., 11/16, td
Punt Return Yards-- 145, Olszewski, N.E. at LA-C, 12/6, (3-145, 1 fc, 1 td)
Punt Returns-- 6, Callaway, N.O. vs. LA-C, 10/12 (OT), (6-69, 1 fc, 0 td)
Punt Returns-- 6, (3 times in Non-Overtime Games)
Longest Punt Return-- 91, Cole, Jax at G.B., 11/15, td
Interceptions-- 2, (14 times in Non-Overtime Games)
Longest Interception Return-- 90, Baker, Ariz. vs. Sea., 10/25 (OT)
Longest Interception Return-- 79, Young, LA-R vs. N.E., 12/10, td
Sacks-- 5.0, Reddick, Ariz. at NY-G, 12/13
Scrimmage Yards-- 269, T. Hill, K.C. at T.B., 11/29, (Rush 0-0, Rec 13-269)
Longest Punt -- 72, Bojorquez, Buff. vs. LA-R, 9/27
Punts-- 10, Way, Wash. vs. LA-R, 10/11, (10-511, 51.1)
Punts-- 10, Mann, NY-J at Miami, 10/18, (10-462, 46.2)
Field Goals Made-- 6, (3 times in Non-Overtime Games)
Longest Field Goal-- 61, Myers, Sea. at LA-R, 11/15
```

300-Yard Passing Games

```
502, Prescott, DAL vs. CLE 10/04 (41-58, 4 TD)
472, Prescott, DAL at SEA 09/27 (37-57, 3 TD)
462, Mahomes, KC at TB 11/29 (37-49, 3 TD)
450, Prescott, DAL vs. ATL 09/20 (34-47, 1 TD)
450, Ryan, ATL vs. SEA 09/13 (37-54, 2 TD)
416, Mahomes, KC vs. NYJ 11/01 (31-42, 5 TD)
415, J. Allen, BUF at MIA 09/20 (24-35, 4 TD)
415, J. Allen, BUF vs. SEA 11/08 (31-38, 3 TD)
406, Burrow, CIN vs. CLE 10/25 (35-47, 3 TD)
402, Stafford, DET at CHI 12/06 (27-42, 3 TD)
397, Newton, NE at SEA 09/20 (30-44, 1 TD)
393, Mahomes, KC at MIA 12/13 (24-34, 2 TD)
390, Wilson, SEA at BUF 11/08 (28-41, 2 TD)
390, Smith, WAS at DET 11/15 (38-55, 0 TD)
389, Tannehill, TEN vs. CLE 12/06 (29-45, 3 TD)
388, Wilson, SEA at ARI 10/25 (ot) (33-50, 3 TD)
385, Mahomes, KC at BAL 09/28 (31-42, 4 TD)
381, Carr, LV at NYJ 12/06 (28-47, 3 TD)
380, K. Murray, ARI at NYJ 10/11 (27-37, 1 TD)
376, Goff, LAR at TB 11/23 (39-51, 3 TD)
375, J. Allen, BUF at SF 12/07 (32-40, 4 TD)
372, Mahomes, KC vs. CAR 11/08 (30-45, 4 TD)
371, Ryan, ATL at MIN 10/18 (30-40, 4 TD)
371, Rivers, IND vs. CIN 10/18 (29-44, 3 TD)
369, Brady, TB vs. LAC 10/04 (30-46, 5 TD)
369, Brady, TB at LV 10/25 (33-45, 4 TD)
367, Bridgewater, CAR at TB 09/20 (33-42, 0 TD)
366, Tannehill, TEN vs. HOU 10/18 (ot) (30-41, 4 TD)
366, Herbert, LAC vs. NYJ 11/22 (37-49, 3 TD)
365, Newton, NE at HOU 11/22 (26-40, 1 TD)
364, Rodgers, GB at MIN 09/13 (32-44, 4 TD)
363, Rivers, IND at JAX 09/13 (36-46, 1 TD)
360, K. Murray, ARI vs. SEA 10/25 (ot) (34-48, 3 TD)
360, Wilson, SEA at MIA 10/04 (24-34, 2 TD)
359, Wentz, PHI vs. NYG 10/22 (25-43, 2 TD)
359, Watson, HOU vs. JAX 10/11 (25-35, 3 TD)
355, Goff, LAR at MIA 11/01 (35-61, 1 TD)
351, Goff, LAR at ARI 12/06 (37-47, 1 TD)
351, Minshew, JAX at CIN 10/04 (27-40, 2 TD)
350, Fitzpatrick, MIA at SF 10/11 (22-28, 3 TD)
348, Mahomes, KC at LV 11/22 (34-45, 2 TD)
347, Herbert, LAC vs. JAX 10/25 (27-43, 3 TD)
347, Carr, LV at KC 10/11 (22-31, 3 TD)
345, Brady, TB vs. KC 11/29 (27-41, 3 TD)
344, Watson, HOU vs. NE 11/22 (28-37, 2 TD)
343, Mullens, SF at NYG 09/27 (25-36, 1 TD)
343, Cousins, MIN vs. ATL 10/18 (24-36, 3 TD)
341, Brady, TB at CAR 11/15 (28-39, 3 TD)
341, Watson, HOU vs. IND 12/06 (26-38, 0 TD)
340, Mahomes, KC vs. LV 10/11 (22-43, 2 TD)
340, Stafford, DET at ATL 10/25 (25-36, 1 TD)
339, Minshew, JAX at TEN 09/20 (30-45, 3 TD)
338, Ryan, ATL vs. DET 10/25 (31-42, 1 TD)
336, Stafford, DET vs. IND 11/01 (24-42, 3 TD)
335, Foles, CHI at TEN 11/08 (36-52, 2 TD)
335, Watson, HOU at TEN 10/18 (ot) (28-37, 4 TD)
334, Mayfield, CLE at TEN 12/06 (25-33, 4 TD)
333, Roethlisberger, PIT vs. CIN 11/15 (27-46, 4 TD)
330, Herbert, LAC vs. CAR 09/27 (35-49, 1 TD)
328, Fitzpatrick, MIA vs. BUF 09/20 (31-47, 2 TD)
327, Rodgers, GB vs. ATL 10/05 (27-33, 4 TD)
326, Herbert, LAC vs. LV 11/08 (28-42, 2 TD)
325, Brees, NO vs. LAC 10/12 (ot) (33-47, 1 TD)
325, Smith, WAS vs. NYG 11/08 (24-32, 1 TD)
325, Rodgers, GB vs. JAX 11/15 (24-34, 2 TD)
322, Wilson, SEA at ATL 09/13 (31-35, 4 TD)
321, Tannehill, TEN at MIN 09/27 (23-37, 0 TD)
321, Goff, LAR at BUF 09/27 (23-32, 2 TD)
318, Watson, HOU at DET 11/26 (17-25, 4 TD)
318, Mahomes, KC vs. DEN 12/06 (25-40, 1 TD)
316, Mullens, SF vs. BUF 12/07 (26-39, 3 TD)
316, Burrow, CIN at CLE 09/17 (37-61, 3 TD)
316, Herbert, LAC at BUF 11/29 (31-52, 1 TD)
316, Carr, LV vs. IND 12/13 (31-45, 2 TD)
316, Tagovailoa, MIA vs. KC 12/13 (28-48, 2 TD)
315, Fitzpatrick, MIA vs. SEA 10/04 (29-45, 0 TD)
```

```
315, Wilson, SEA vs. DAL 09/27 (27-40, 5 TD)
```

- 314, Haskins, WAS vs. BAL 10/04 (32-45, 0 TD)
- 314, Cousins, MIN vs. DAL 11/22 (22-30, 3 TD)
- 313, Burrow, CIN at IND 10/18 (25-39, 0 TD)
- 313, Bridgewater, CAR at ATL 10/11 (27-36, 2 TD)
- 313, Lock, DEN at ATL 11/08 (25-48, 2 TD)
- 312, Burrow, CIN at PHI 09/27 (ot) (31-44, 2 TD)
- 312, J. Allen, BUF vs. NYJ 09/13 (33-46, 2 TD)
- 312, Brees, NO at LV 09/21 (26-38, 1 TD)
- 311, Carr, LV vs. BUF 10/04 (32-44, 2 TD)
- 311, Rodgers, GB at IND 11/22 (ot) (27-38, 3 TD)
- 311, Roethlisberger, PIT vs. DEN 09/20 (29-41, 2 TD) 311, Herbert, LAC vs. KC 09/20 (ot) (22-33, 1 TD)
- 311, J. Allen, BUF vs. LAR 09/27 (24-33, 4 TD)
- 310, Bridgewater, CAR at KC 11/08 (36-49, 2 TD)
- 309, Goff, LAR at WAS 10/11 (21-30, 2 TD)
- 309, Watson, HOU vs. GB 10/25 (29-39, 2 TD)
- 308, Rivers, IND at TEN 11/12 (29-39, 1 TD) 307, Cousins, MIN vs. CAR 11/29 (34-45, 3 TD)
- 307, J. Allen, BUF at NYJ 10/25 (30-43, 0 TD)
- 306, Roethlisberger, PIT at DAL 11/08 (29-42, 3 TD)
- 305, Cousins, MIN vs. JAX 12/06 (ot) (28-43, 3 TD)
- 305, Rodgers, GB at SF 11/05 (25-31, 4 TD)
- 305, Roethlisberger, PIT vs. WAS 12/07 (33-53, 2 TD)
- 304, Luton, JAX vs. HOU 11/08 (26-38, 1 TD)
- 302, Goff, LAR vs. SEA 11/15 (27-37, 0 TD)
- 302, Mahomes, KC at LAC 09/20 (ot) (27-47, 2 TD)
- 301, Minshew, JAX at HOU 10/11 (31-49, 2 TD) 300, Burrow, CIN vs. JAX 10/04 (25-36, 1 TD)
- 300, Watson, HOU vs. MIN 10/04 (20-33, 2 TD)

100-Yard Receiving Games

269, T. Hill, KC at TB 11/29 (13 rec., 3 TD) 200, Lockett, SEA at ARI 10/25 (ot) (15 rec., 3 TD) 200, Waller, LV at NYJ 12/06 (13 rec., 2 TD) 196, D. Adams, GB at HOU 10/25 (13 rec., 2 TD) 184, James, SF vs. GB 11/05 (9 rec., 1 TD) 183, Kittle, SF vs. PHI 10/04 (15 rec., 1 TD) 182, C. Davis, TEN vs. CLE 12/06 (11 rec., 1 TD) 179, Edelman, NE at SEA 09/20 (8 rec., 0 TD) 177, Metcalf, SEA at PHI 11/30 (10 rec., 0 TD) 175, Jefferson, MIN vs. TEN 09/27 (7 rec., 1 TD) 173, D. Adams, GB at SF 11/05 (10 rec., 1 TD) 171, Fuller, HOU at DET 11/26 (6 rec., 2 TD) 169, Meyers, NE at NYJ 11/09 (12 rec., 0 TD) 166, Jefferson, MIN vs. ATL 10/18 (9 rec., 2 TD) 161, Metcalf, SEA vs. SF 11/01 (12 rec., 2 TD) 161, Cooks, HOU vs. JAX 10/11 (8 rec., 1 TD) 159, Kelce, KC vs. CAR 11/08 (10 rec., 0 TD) 157, J. Jones, ATL vs. SEA 09/13 (9 rec., 0 TD) 156, D. Adams, GB at MIN 09/13 (14 rec., 2 TD) 153, Diggs, BUF at MIA 09/20 (8 rec., 1 TD) 153, A. Brown, TEN vs. PIT 10/25 (6 rec., 1 TD) 152, Fulgham, PHI at PIT 10/11 (10 rec., 1 TD) 151, Hopkins, ARI at SF 09/13 (14 rec., 0 TD) 149, Valdes-Scantling, GB vs. JAX 11/15 (4 rec., 1 TD) 146, Chark, JAX vs. HOU 11/08 (7 rec., 1 TD) 146, Lazard, GB at NO 09/27 (6 rec., 1 TD) 145, Kupp, LAR at TB 11/23 (11 rec., 0 TD) 145, Allen, LAC vs. NYJ 11/22 (16 rec., 1 TD) 143, Landry, CLE at JAX 11/29 (8 rec., 1 TD) 143, Cole, JAX vs. DET 10/18 (6 rec., 0 TD) 141, Coutee, HOU vs. IND 12/06 (8 rec., 0 TD) 139, Kamara, NO vs. GB 09/27 (13 rec., 2 TD) 138, Gallup, DAL at SEA 09/27 (6 rec., 1 TD) 137, J. Jones, ATL at MIN 10/18 (8 rec., 2 TD) 137, J. Jones, ATL at CAR 10/29 (7 rec., 0 TD) 137, Hopkins, ARI vs. DET 09/27 (10 rec., 0 TD) 136, Ridley, ATL vs. CAR 10/11 (8 rec., 0 TD) 136, Kelce, KC vs. DEN 12/06 (8 rec., 1 TD) 136, Kelce, KC at MIA 12/13 (8 rec., 1 TD) 136, Hopkins, ARI at NYG 12/13 (9 rec., 0 TD) 135, Jefferson, MIN at CHI 11/16 (8 rec., 0 TD) 134, Cooper, DAL vs. CLE 10/04 (12 rec., 1 TD) 133, Samuel, SF at LAR 11/29 (11 rec., 0 TD) 132, Byrd, NE at HOU 11/22 (6 rec., 1 TD) 132, Allen, LAC vs. CAR 09/27 (13 rec., 1 TD) 131, Hopkins, ARI at NYJ 10/11 (6 rec., 1 TD) 130, Woods, LAR at TB 11/23 (12 rec., 1 TD) 130, Gesicki, MIA vs. BUF 09/20 (8 rec., 1 TD) 130, Beasley, BUF at SF 12/07 (9 rec., 1 TD) 130, Ridley, ATL vs. SEA 09/13 (9 rec., 2 TD) 130, Diggs, BUF vs. PIT 12/13 (10 rec., 1 TD) 129, Engram, NYG at CIN 11/29 (6 rec., 0 TD) 129, D. Slayton, NYG at DAL 10/11 (8 rec., 0 TD) 128, C. Davis, TEN at CIN 11/01 (8 rec., 1 TD) 127, Hopkins, ARI vs. BUF 11/15 (7 rec., 1 TD) 127, Moore, CAR vs. DET 11/22 (7 rec., 0 TD) 127, Kelce, KC at LV 11/22 (8 rec., 1 TD) 125, Jeudy, DEN at ATL 11/08 (7 rec., 1 TD) 125, Higgins, CIN at IND 10/18 (6 rec., 0 TD) 125, Boyd, CIN at PHI 09/27 (ot) (10 rec., 0 TD) 125, McLaurin, WAS at ARI 09/20 (7 rec., 1 TD) 125, Allen, LAC vs. JAX 10/25 (10 rec., 0 TD) 124, Ridley, ATL at LAC 12/13 (8 rec., 1 TD) 124, Lamb, DAL vs. NYG 10/11 (8 rec., 0 TD) 123, Robinson, CHI vs. HOU 12/13 (9 rec., 1 TD) 123, Kirk, ARI vs. MIA 11/08 (5 rec., 1 TD) 123, Fuller, HOU at TEN 10/18 (ot) (6 rec., 1 TD) 123, Robinson, CHI at ATL 09/27 (10 rec., 1 TD) 123, Thielen, MIN vs. DAL 11/22 (8 rec., 2 TD) 122, Sanders, NO vs. LAC 10/12 (ot) (12 rec., 0 TD) 122, M. Evans, TB vs. LAC 10/04 (7 rec., 1 TD) 121, D. Adams, GB vs. PHI 12/06 (10 rec., 2 TD) 121, Jefferson, MIN vs. JAX 12/06 (ot) (9 rec., 1 TD) 120, Moore, CAR at TB 09/20 (8 rec., 0 TD) 119, Aiyuk, SF vs. WAS 12/13 (10 rec., 0 TD) 119, Patrick, DEN vs. MIA 11/22 (5 rec., 0 TD) 119, Parker, MIA at NYJ 11/29 (8 rec., 0 TD) 118, Ruggs III, LV at KC 10/11 (2 rec., 1 TD)

```
118, Diggs, BUF vs. SEA 11/08 (9 rec., 0 TD)
118, Raymond, TEN at MIN 09/27 (3 rec., 0 TD)
118, McLaurin, WAS vs. BAL 10/04 (10 rec., 0 TD)
116, Crowder, NYJ vs. ARI 10/11 (8 rec., 1 TD)
116, D. Johnson, PIT vs. CIN 11/15 (6 rec., 1 TD)
116, M. Jones, DET at CHI 12/06 (8 rec., 1 TD)
115, D. Adams, GB at DET 12/13 (7 rec., 1 TD)
115, Diggs, BUF at LV 10/04 (6 rec., 0 TD)
115, Aiyuk, SF at NE 10/25 (6 rec., 0 TD)
115, Higgins, CIN at PIT 11/15 (7 rec., 1 TD)
115, Crowder, NYJ at BUF 09/13 (7 rec., 1 TD)
115, McLaurin, WAS vs. NYG 11/08 (7 rec., 1 TD)
114, Anderson, CAR vs. LV 09/13 (6 rec., 1 TD)
114, Gage, ATL vs. SEA 09/13 (9 rec., 0 TD)
114, Golladay, DET at ATL 10/25 (6 rec., 0 TD)
114, Thielen, MIN at HOU 10/04 (8 rec., 1 TD)
113, Hall, DET vs. IND 11/01 (4 rec., 0 TD)
113, T. Hill, KC vs. CAR 11/08 (9 rec., 2 TD)
113, Patrick, DEN at NYJ 10/01 (6 rec., 1 TD)
113, Firkser, TEN vs. HOU 10/18 (ot) (8 rec., 1 TD)
113, C. Davis, TEN at BAL 11/22 (ot) (5 rec., 0 TD)
112, Cooper, DAL vs. WAS 11/26 (6 rec., 1 TD)
112, Fuller, HOU at KC 09/10 (8 rec., 0 TD)
112, Anderson, CAR at ATL 10/11 (8 rec., 0 TD)
112, A. Brown, TEN at JAX 12/13 (7 rec., 1 TD)
112, Beasley, BUF at NYJ 10/25 (11 rec., 0 TD)
111, Alie-Cox, IND vs. MIN 09/20 (5 rec., 0 TD)
111, D. Johnson, PIT at JAX 11/22 (12 rec., 0 TD)
110, Kupp, LAR at MIA 11/01 (11 rec., 0 TD)
110, Thielen, MIN vs. GB 09/13 (6 rec., 2 TD)
110, Claypool, PIT vs. PHI 10/11 (7 rec., 3 TD)
110, Parker, MIA vs. SEA 10/04 (10 rec., 0 TD)
110, C. Sims, WAS vs. NYG 11/08 (3 rec., 0 TD)
110, Hilton, IND at HOU 12/06 (8 rec., 1 TD)
110, Ridley, ATL vs. CHI 09/27 (5 rec., 0 TD)
110, Higgins, CLE at CIN 10/25 (6 rec., 0 TD)
110, Metcalf, SEA vs. DAL 09/27 (4 rec., 1 TD)
109, Kelce, KC vs. NYJ 11/01 (8 rec., 1 TD)
109, Ridley, ATL at DAL 09/20 (7 rec., 2 TD)
109, Beasley, BUF at ARI 11/15 (11 rec., 1 TD)
109, Williams, LAC at NO 10/12 (ot) (5 rec., 2 TD)
109, S. Miller, TB at LV 10/25 (6 rec., 1 TD)
109, Anderson, CAR at TB 09/20 (9 rec., 0 TD)
109, Kittle, SF vs. LAR 10/18 (7 rec., 1 TD)
108, Johnson, IND vs. CIN 10/18 (5 rec., 0 TD)
108, Fuller, HOU vs. MIN 10/04 (6 rec., 1 TD)
108, Ridley, ATL vs. NO 12/06 (5 rec., 0 TD)
108, Metcalf, SEA at BUF 11/08 (7 rec., 1 TD)
108, Kelce, KC vs. LV 10/11 (8 rec., 1 TD)
107, Kupp, LAR at BUF 09/27 (9 rec., 1 TD)
107, C. Wilson, DAL at SEA 09/27 (5 rec., 2 TD)
107, Agholor, LV vs. TB 10/25 (5 rec., 1 TD)
106, Metcalf, SEA at MIA 10/04 (4 rec., 0 TD)
106, Diggs, BUF at TEN 10/13 (10 rec., 0 TD)
106, D. Adams, GB at IND 11/22 (ot) (7 rec., 1 TD)
106, Gronkowski, TB vs. KC 11/29 (6 rec., 0 TD)
106, Lamb, DAL vs. ATL 09/20 (6 rec., 0 TD)
106, Williams, MIA at SF 10/11 (4 rec., 1 TD)
106, Snead, BAL vs. PIT 11/01 (5 rec., 0 TD)
105, Waller, LV vs. NO 09/21 (12 rec., 1 TD)
105, Samuel, CAR at KC 11/08 (9 rec., 1 TD)
105, Golladay, DET at JAX 10/18 (4 rec., 0 TD)
105, Woods, LAR vs. DAL 09/13 (6 rec., 0 TD)
105, Thomas, NO at ATL 12/06 (9 rec., 0 TD)
104, M. Evans, TB vs. CAR 09/20 (7 rec., 1 TD)
104, Crowder, NYJ vs. DEN 10/01 (7 rec., 0 TD)
104, Thomas, NO vs. ATL 11/22 (9 rec., 0 TD)
103, Zaccheaus, ATL vs. DEN 11/08 (4 rec., 1 TD)
103, Jefferson, MIN at HOU 10/04 (4 rec., 0 TD)
103, Allen, LAC vs. LV 11/08 (9 rec., 1 TD)
103, Hopkins, ARI vs. SEA 10/25 (ot) (10 rec., 1 TD)
102, T. Hill, KC at LV 11/22 (11 rec., 1 TD)
102, D. Slayton, NYG vs. PIT 09/14 (6 rec., 2 TD)
101, Robinson, CHI vs. IND 10/04 (7 rec., 1 TD)
101, Goedert, PHI at WAS 09/13 (8 rec., 1 TD)
101, A. Brown, TEN vs. CHI 11/08 (4 rec., 1 TD)
101, Boyd, CIN vs. CLE 10/25 (11 rec., 1 TD)
101, M. Brown, BAL vs. CLE 09/13 (5 rec., 0 TD)
101, Hansen, HOU vs. IND 12/06 (5 rec., 0 TD)
101, Pittman, IND at TEN 11/12 (7 rec., 0 TD)
101, Perriman, NYJ vs. NE 11/09 (5 rec., 2 TD)
101, C. Davis, TEN at DEN 09/14 (7 rec., 0 TD)
```

- 101, Patrick, DEN at NE 10/18 (4 rec., 0 TD)
 100, Fuller, HOU at JAX 11/08 (5 rec., 1 TD)
 100, Lockett, SEA vs. DAL 09/27 (9 rec., 3 TD)
 100, Agholor, LV vs. IND 12/13 (5 rec., 1 TD)
 100, Beasley, BUF vs. LAR 09/27 (6 rec., 0 TD)
 100, Cooper, DAL vs. ATL 09/20 (6 rec., 0 TD)

100-Yard Rushing Games

```
215, Henry, TEN at JAX 12/13 (26 att., 2 TD)
212, Henry, TEN vs. HOU 10/18 (ot) (22 att., 2 TD)
206, Cook, MIN vs. DET 11/08 (22 att., 2 TD)
192, Jones, TB at CAR 11/15 (23 att., 1 TD)
181, Cook, MIN vs. TEN 09/27 (22 att., 1 TD)
178, Henry, TEN at IND 11/29 (27 att., 3 TD)
171, Akers, LAR vs. NE 12/10 (29 att., 0 TD)
168, A. Jones, GB vs. DET 09/20 (18 att., 2 TD)
164, Drake, ARI at DAL 10/19 (20 att., 2 TD)
163, Cook, MIN at GB 11/01 (30 att., 3 TD)
161, Edwards-Helaire, KC at BUF 10/19 (26 att., 0 TD)
151, Mixon, CIN vs. JAX 10/04 (25 att., 2 TD)
150, Taylor, IND at LV 12/13 (20 att., 2 TD)
144, Chubb, CLE at JAX 11/29 (19 att., 1 TD)
138, Edwards-Helaire, KC vs. HOU 09/10 (25 att., 1 TD)
135, Gallman, NYG at SEA 12/06 (16 att., 0 TD)
133, Henry, TEN at BAL 11/22 (ot) (28 att., 1 TD)
131, Gordon, DEN at KC 12/06 (15 att., 0 TD)
130, Cook, MIN at HOU 10/04 (27 att., 2 TD)
130, A. Jones, GB vs. PHI 12/06 (15 att., 1 TD)
129, Jacobs, LV at CLE 11/01 (31 att., 0 TD)
128, J. Robinson, JAX vs. CLE 11/29 (22 att., 1 TD)
128, A. Gibson, WAS vs. DAL 10/25 (20 att., 1 TD)
126, Chubb, CLE vs. HOU 11/15 (19 att., 1 TD)
124, Chubb, CLE vs. CIN 09/17 (22 att., 2 TD)
124, Murray, NO at DEN 11/29 (19 att., 2 TD)
121, Gurley, ATL vs. CAR 10/11 (14 att., 1 TD)
121, Harris, NE vs. BAL 11/15 (22 att., 0 TD)
120, Cook, MIN vs. JAX 12/06 (ot) (32 att., 0 TD)
119, Henry, TEN at MIN 09/27 (26 att., 2 TD)
119, J. Robinson, JAX at LAC 10/25 (22 att., 1 TD)
118, Sanders, PHI vs. BAL 10/18 (9 att., 0 TD)
117, Michel, NE vs. LV 09/27 (9 att., 0 TD)
116, Swift, DET at JAX 10/18 (14 att., 2 TD)
116, Henry, TEN at DEN 09/14 (31 att., 0 TD)
115, A. Gibson, WAS at DAL 11/26 (20 att., 3 TD)
115, Cook, MIN vs. DAL 11/22 (27 att., 1 TD)
115, Sanders, PHI vs. NO 12/13 (14 att., 2 TD)
114, Henderson, LAR at BUF 09/27 (20 att., 1 TD)
114, Chubb, CLE vs. PHI 11/22 (20 att., 0 TD)
113, Dobbins, BAL vs. PIT 11/01 (15 att., 0 TD)
113, Jones, TB vs. GB 10/18 (23 att., 2 TD)
113, Snell, PIT at NYG 09/14 (19 att., 0 TD)
113, Montgomery, CHI vs. HOU 12/13 (11 att., 1 TD)
112, Henry, TEN at CIN 11/01 (18 att., 1 TD)
112, Wilson, SF at NE 10/25 (17 att., 3 TD)
112, Jacobs, LV vs. DEN 11/15 (21 att., 2 TD)
112, Mattison, MIN at SEA 10/11 (20 att., 0 TD)
111, Jones, TB vs. LAC 10/04 (20 att., 0 TD)
109, Conner, PIT vs. HOU 09/27 (18 att., 1 TD)
109, J. Robinson, JAX at GB 11/15 (23 att., 0 TD)
108, Jackson, BAL at PHI 10/18 (9 att., 1 TD)
108, Chubb, CLE vs. WAS 09/27 (19 att., 2 TD)
107, Gordon, DEN at NYJ 10/01 (23 att., 2 TD)
106, K. Murray, ARI vs. MIA 11/08 (11 att., 1 TD)
106, Jones, TB at CHI 10/08 (17 att., 0 TD)
106, Hurts, PHI vs. NO 12/13 (18 att., 0 TD)
106, Conner, PIT vs. DEN 09/20 (16 att., 1 TD)
104, Johnson, NYJ vs. LV 12/06 (22 att., 1 TD)
104, Hunt, CLE vs. HOU 11/15 (19 att., 0 TD)
103, Elliott, DAL at MIN 11/22 (21 att., 0 TD)
103, Fournette, TB vs. CAR 09/20 (12 att., 2 TD)
103, Henry, TEN vs. IND 11/12 (19 att., 0 TD)
103, Montgomery, CHI at GB 11/29 (11 att., 0 TD)
102, Cook, MIN at TB 12/13 (22 att., 1 TD)
102, J. Robinson, JAX at TEN 09/20 (16 att., 1 TD)
102, Harris, NE at BUF 11/01 (16 att., 1 TD)
101, Conner, PIT vs. CLE 10/18 (20 att., 1 TD)
101, Taylor, IND vs. MIN 09/20 (26 att., 1 TD)
101, Lindsay, DEN at NE 10/18 (23 att., 0 TD)
101, Edwards, BAL vs. DAL 12/08 (7 att., 0 TD)
100, Harris, NE at KC 10/05 (17 att., 0 TD)
100, Drake, ARI vs. BUF 11/15 (16 att., 0 TD)
```

WEEK 14 / THROUGH SUNDAY, DECEMBER 13, 2020

AFC /	LEADING	PASSERS
-------	---------	---------

			Pct		Avg	Pct	Pct	Rating
Player, Team	Att	Comp	Comp	Yds	Gain TD	TD Long Int	Int	Points
Mahomes, K.C.	497	340	68.4	4208	8.47 33	6.6 75t 5	1.0	112.3
Watson, Hou.	431	297	68.9	3761	8.73 25	5.8 77t 6	1.4	109.4
Tannehill, Ten.	403	265	65.8	3209	7.96 28	6.9 73t 5	1.2	108.0
J. Allen, Buf.	471	323	68.6	3641	7.73 28	5.9 49 9	1.9	103.3
Carr, L.V.	440	300	68.2	3343	7.60 24	5.5 72t 7	1.6	102.1
Mayfield, Cle.	327	205	62.7	2442	7.47 21	6.4 75t 7	2.1	97.9
Rivers, Ind.	454	309	68.1	3507	7.72 20	4.4 55 9	2.0	97.4
*Tagovailoa, Mia.	184	114	62.0	1214	6.60 9	4.9 35 1	0.5	95.2
Roethlisberger, Pit.	521	345	66.2	3292	6.32 29	5.6 84t 9	1.7	94.9
*Herbert, LA-C	499	331	66.3	3467	6.95 25	5.0 72t 10	2.0	94.7
Jackson, Bal.	293	187	63.8	2055	7.01 17	5.8 47 7	2.4	93.9
Minshew, Jac.	298	194	65.1	2033	6.82 14	4.7 51 5	1.7	93.4
Fitzpatrick, Mia.	254	174	68.5	1909	7.52 12	4.7 70 8	3.1	93.1
*Burrow, Cin.	404	264	65.3	2688	6.65 13	3.2 67 5	1.2	89.8
Newton, N.E.	301	199	66.1	2172	7.22 5	1.7 50 10	3.3	78.9
Lock, Den.	323	185	57.3	2198	6.80 13	4.0 61 13	4.0	74.8
Darnold, NY-J	267	156	58.4	1560	5.84 5	1.9 69t 9	3.4	67.3

AFC / LEADING PASSERS, RANKS

			Pct		Avg		Pct		Pct	Rating
Player, Team	Att	Comp	Comp	Yds	Gain	TD	TD	Long Int	Int	Points
Mahomes, K.C.	3	2	4	1	2	1	2	2t	2	1
Watson, Hou.	7	7	1	2	1	5t	6	6	5	2
Tannehill, Ten.	9	8	10	8	3	3t	1	2t	4	3
J. Allen, Buf.	4	4	2	3	4	3t	4	11t	9	4
Carr, L.V.	6	6	5	6	6	7	8	7t	6	5
Mayfield, Cle.	10	10	14	10	8	8	3	7t	12	6
Rivers, Ind.	5	5	6	4	5	9	13	11t	10	7
*Tagovailoa, Mia.	17	17	15	17	15 1	L5	10	1	1	8
Roethlisberger, Pit.	1	1	8	7	16	2	7	11t	8	9
*Herbert, LA-C	2	3	7	5	11	5t	9	15t	11	10
Jackson, Bal.	14	13	13	13	10 1	LO	5	7t	13	11
Minshew, Jac.	13	12	12	14	12 1	L1	12	2t	7	12
Fitzpatrick, Mia.	16	15	3	15	7 1	L4	11	10	14	13
*Burrow, Cin.	8	9	11	9	14 1	L2t	15	2t	3	14
Newton, N.E.	12	11	9	12	9 1	L7t	17	15t	15	15
Lock, Den.	11	14	17	11	13 1	L2t	14	17	17	16
Darnold, NY-J	15	16	16	16	17 1	L7t	16	11t	16	17

WEEK 14 / THROUGH SUNDAY, DECEMBER 13, 2020

AFC / FOURTH-QUARTER PASSING LEADERS												
Rank	Player, Team	Att	Comp	Comp%	Yards	YPA	TD	TD%	Int	Int%	Rating	
1)	Mahomes, K.C.	106	74	69.8	886	8.36	10	9.4	2	1.9	118.7	
2)	*Tagovailoa, Mia.	41	30	73.2	303	7.39	3	7.3	0	0.0	118.2	
3)	Watson, Hou.	119	80	67.2	1076	9.04	10	8.4	2	1.7	116.8	
4)	Roethlisberger, Pit.	119	89	74.8	791	6.65	10	8.4	3	2.5	109.6	
5)	J. Allen, Buf.	109	76	69.7	999	9.17	7	6.4	3	2.8	108.3	
6)	Tannehill, Ten.	113	77	68.1	732	6.48	8	7.1	1	0.9	105.8	
7)	*Burrow, Cin.	106	74	69.8	738	6.96	6	5.7	2	1.9	100.3	
8)	Jackson, Bal.	53	33	62.3	350	6.60	2	3.8	0	0.0	94.1	
9)	Carr, L.V.	105	69	65.7	632	6.02	6	5.7	3	2.9	89.1	
10)	Minshew, Jac.	118	70	59.3	745	6.31	6	5.1	2	1.7	87.7	
11)	Mayfield, Cle.	54	29	53.7	390	7.22	4	7.4	2	3.7	86.2	
12)	Rivers, Ind.	109	73	67.0	772	7.08	3	2.8	3	2.8	85.1	
13)	Newton, N.E.	87	56	64.4	598	6.87	1	1.1	1	1.1	83.4	
14)	*Herbert, LA-C	141	95	67.4	885	6.28	4	2.8	4	2.8	82.0	
15)	Lock, Den.	101	56	55.4	724	7.17	7	6.9	7	6.9	72.4	
16)	Fitzpatrick, Mia.	65	42	64.6	396	6.09	2	3.1	4	6.2	65.9	
17)	Darnold, NY-J	64	36	56.3	304	4.75	1	1.6	2	3.1	60.9	
18)	Flacco, NY-J	48	22	45.8	230	4.79	1	2.1	1	2.1	58.5	
19)	Stidham, N.E.	33	18	54.5	212	6.42	2	6.1	3	9.1	56.6	
20)	*Luton, Jac.	37	21	56.8	186	5.03	0	0.0	2	5.4	47.8	

AFC / T	'HIRD-DOWN	PASSING	LEADERS
---------	------------	---------	---------

			_								
Rank	Player, Team	Att	Comp	Comp%	Yards	YPA	TD	TD%	Int	Int%	Rating
1)	Mahomes, K.C.	105	68	64.8	974	9.28	10	9.5	0	0.0	126.4
2)	Minshew, Jac.	67	46	68.7	507	7.57	6	9.0	1	1.5	114.5
3)	Carr, L.V.	120	80	66.7	1136	9.47	7	5.8	2	1.7	109.6
4)	*Herbert, LA-C	131	84	64.1	954	7.28	13	9.9	6	4.6	99.9
5)	J. Allen, Buf.	94	62	66.0	713	7.59	5	5.3	2	2.1	97.5
6)	Jackson, Bal.	83	50	60.2	582	7.01	6	7.2	3	3.6	90.5
7)	Watson, Hou.	102	59	57.8	846	8.29	4	3.9	2	2.0	89.7
8)	Roethlisberger, Pit.	144	91	63.2	944	6.56	7	4.9	3	2.1	89.6
9)	Rivers, Ind.	114	73	64.0	887	7.78	6	5.3	5	4.4	87.1
10)	Tannehill, Ten.	102	54	52.9	542	5.31	5	4.9	1	1.0	80.6
11)	*Burrow, Cin.	91	55	60.4	639	7.02	2	2.2	3	3.3	75.3
12)	Newton, N.E.	67	45	67.2	400	5.97	2	3.0	3	4.5	74.2
13)	Mayfield, Cle.	97	52	53.6	562	5.79	5	5.2	4	4.1	70.9
14)	Lock, Den.	87	49	56.3	572	6.57	2	2.3	4	4.6	64.9
15)	Darnold, NY-J	82	42	51.2	478	5.83	3	3.7	4	4.9	60.9

AFC / LEADING RUSHERS

AFC	/ LEADING RUSHERS					
Rank	Player, Team	Att	Yards	Avg	Long	TD
1)	Henry, Ten.	297	1532	5.2	94t	14
2)	*J. Robinson, Jac.	224	1035	4.6	47	7
3)	Jacobs, L.V.	219	831	3.8	24	9
4)	Chubb, Cle.	133	799		59	7
5)	*Taylor, Ind.	168	759	4.5	62t	6
6)	Gordon, Den.	162	753	4.6	65	6
7)	Hunt, Cle.	171	739			4
8)	*Edwards-Helaire, K.C.	167	724	4.3	31	4
9)	Harris, N.E.	137	691	5.0	41	2
	Jackson, Bal. (QB)	116	669		50t	
	Conner, Pit.	155	663	4.3	59	5
12)		135	576			1
	Gore, NY-J	150	546			1
	Edwards, Bal.	101	487			4
	Gaskin, Mia.	121	477			
	Lindsay, Den.	107				
	Da. Johnson, Hou.	113		4.0		4
	*Dobbins, Bal.	83	451			4
	Newton, N.E. (QB)	113	451			11
	Mixon, Cin.	119	428			3
	Ekeler, LA-C	86		4.7		1
	Booker, L.V.	79		4.9		3
	Watson, Hou. (QB)	76		4.9		3
	J. Allen, Buf. (QB)	93	350			6
	*Kelley, LA-C	109	346			2
	*Moss, Buf.	84	335			3
	Wilkins, Ind.	84	308			1
,	Hines, Ind.	74	276			3
	Burkhead, N.E.	67		4.1		3
	Snell, Pit.	84		3.3		3
		80		3.3		2
	Bernard, Cin.	63	261			2
,	<pre>Ingram, Bal. Mahomes, K.C. (QB)</pre>	52	250			2
		66				1
,	Ballage, NY-J-LA-C	60	242			1
	Bell, NY-J-K.C.	77	236			1
	Du. Johnson, Hou.		235			
	Michel, N.E.	43	230			1
	McNichols, Ten.	47	204			1
	*Perine, NY-J	55	202		20	2
40)	Jackson, LA-C	48	194		36	0
	*Herbert, LA-C (QB)	41	185			3
	Johnson, DetNY-J	38		4.7		1
	Darnold, NY-J (QB)	24	176			
	Breida, Mia.	47	168			0
45)	*Ahmed, Mia.	40	166			1
46)	Tannehill, Ten. (QB)	30		5.1		2
	Fitzpatrick, Mia. (QB)	30		5.0		2
48)	Minshew, Jac. (QB)	27		5.3		
49t)	*Burrow, Cin. (QB) D. Johnson, Cle.	37 29	142 142			3

WEEK 14 / THROUGH SUNDAY, DECEMBER 13, 2020

AFC /	THIRD-	AND-ONE	RUSHING	LEADERS
Rank I	laver	Team		Δ+

Rank	Player, Team	Att	FD	Pct
1t)	Snell, Pit.	8	8	100.0
1t)	Bernard, Cin.	4	4	100.0
1t)	*Burrow, Cin.	4	4	100.0
1t)	Yeldon, Buf.	4	4	100.0
1t)	Chubb, Cle.	3	3	100.0
6)	Newton, N.E.	12	11	91.7
7)	Edwards, Bal.	9	8	88.9
8)	Hunt, Cle.	7	6	85.7
9)	Henry, Ten.	13	10	76.9
10t)	Ballage, NY-J-LA-C	7	5	71.4
10t)	Da. Johnson, Hou.	7	5	71.4
10t)	*Moss, Buf.	7	5	71.4
13)	Conner, Pit.	6	4	66.7
14)	*J. Robinson, Jac.	8	5	62.5
15)	*Kelley, LA-C	10	6	60.0
16)	Jacobs, L.V.	7	4	57.1
17)	J. Allen, Buf.	10	5	50.0

WEEK 14 / THROUGH SUNDAY, DECEMBER 13, 2020

AFC / LEADERS IN RECEPTIONS					
Rank Player, Team	Rec	Yards	Avg	Long	TD
1) Diggs, Buf.	100	1167	11.7	49	5
2) Allen, LA-C	99	975	9.8	28	8
3) Kelce, K.C. (TE)	90	1250	13.9	45	9
4) Waller, L.V. (TE)	84	817	9.7	38t	7
5) Smith-Schuster, Pit.	79	655	8.3	31t	7
6) Boyd, Cin.	78	840	10.8	72t	4
7) T. Hill, K.C.	77		15.0	75t	
8) Beasley, Buf.	71		11.8	35	4
9) D. Johnson, Pit.	69		10.1	46	5
10) *Higgins, Cin.	58		13.4	67	5
11) Cooks, Hou.	57		13.8	57t	3
12t) C. Davis, Ten.	56		14.9	50	4
12t) C. Bavis, Ten. 12t) Parker, Mia.	56		12.1	28	4
	55		10.0	33	3
15) Landry, Cle.	54		12.5	32	2
16) Fuller, Hou.	53		16.6		
17t) A. Brown, Ten.	51		16.4	73t	9
17t) Ebron, Pit. (TE)	51		10.0	27	4
17t) Hines, Ind. (RB)	51		7.9	29t	
20) *Claypool, Pit.	50		13.3	84t	
21t) Renfrow, L.V.	47		12.6	53	2
21t) Cole, Jac.	47		12.1	51	5
23t) Hilton, Ind.	46		13.1	50	4
23t) *J. Robinson, Jac. (RB)	46	326	7.1	28	2
25) Chark, Jac.	45	591	13.1	73t	4
26t) Gesicki, Mia. (TE)	44	602	13.7	70	6
26t) Fant, Den. (TE)	44	492	11.2	37	2
28) Patrick, Den.	43	643	15.0	61	6
29t) Byrd, N.E.	42	566	13.5	42t	1
29t) Crowder, NY-J	42	510	12.1	69t	5
29t) Meyers, N.E.	42	505	12.0	33	0
29t) *Shenault, Jac.	42	441	10.5	36	2
33t) M. Brown, Bal.	41	555	13.5	70t	4
33t) Green, Cin.	41	419	10.2	22	2
33t) Ekeler, LA-C (RB)	41	328	8.0	28	0
36) *Jeudy, Den.	40	636	15.9	48t	2
37) Bernard, Cin. (RB)	39	275	7.1	42	2
38t) Agholor, L.V.	38		16.7	59t	7
38t) Andrews, Bal. (TE)	38		11.9	31t	6
38t) Cobb, Hou.	38		11.6	34	3
38t) White, N.E. (RB)	38		7.1	34	0
42t) Williams, LA-C	36		15.9	64t	4
42t) Sample, Cin. (TE)	36		8.9	23	0
44t) Robinson, K.C.	35		10.1	28	2
44t) Firkser, Ten. (TE)	35		9.7	45	1
44t) *Edwards-Helaire, K.C. (RB)	35	293		26	1
47) Pascal, Ind.	34		13.1	36	2
48t) Hardman, K.C.	33		14.8		
	33		12.7	49t	
48t) *Pittman, Ind.	32		11.2	63	7
50t) J. Smith, Ten. (TE)				35	
50t) Gaskin, Mia. (RB)	32 32	249 231		35 34	0
50t) Singletary, Buf. (RB)	32	∠3⊥	1.2	34	U

WEEK 14 / THROUGH SUNDAY, DECEMBER 13, 2020

AFC / RECEIVING YARDAGE LEADERS

AFC .	/ RECEIVING YARDAGE LEADERS					
	Player, Team	Yards				
1)	Kelce, K.C. (TE)	1250		13.9		9
2)	Diggs, Buf.		100	11.7	49	5
3)	T. Hill, K.C.	1158	77	15.0	75t	
4)	Allen, LA-C	975	99	9.8	28	8
5)	Fuller, Hou.	879	53	16.6	77t	8
б)	Boyd, Cin.	840		10.8		4
7)	Beasley, Buf.	838		11.8		4
8)	A. Brown, Ten.	837		16.4		9
9)	C. Davis, Ten.	835		14.9		4
	Waller, L.V. (TE)	817		9.7		
	Cooks, Hou.	784		13.8		
	*Higgins, Cin.	778		13.4		5
13)	D. Johnson, Pit.	694		10.1		5
	Parker, Mia.	677		12.1		4
15)	Landry, Cle.	676	54	12.5	32	2
16)	*Claypool, Pit.	664	50	13.3	84t	8
17)	Smith-Schuster, Pit.	655	79	8.3	31t	7
18)	Patrick, Den.	643	43	15.0	61	6
19)	*Jeudy, Den.	636		15.9		2
20)	Agholor, L.V.	635	38	16.7	59t	7
21)	Hilton, Ind.	604		13.1		4
22)	Gesicki, Mia. (TE)	602	44	13.7	70	6
23)	Renfrow, L.V.	594		12.6		2
24)	Chark, Jac.	591	45	13.1	73t	4
25)	Williams, LA-C	572	36	15.9	64t	4
26)	Cole, Jac.	571	47	12.1	51	5
27)	Byrd, N.E.	566	42	13.5	42t	1
28)	M. Brown, Bal.	555		13.5		4
29)	Henry, LA-C (TE)	548	55	10.0	33	3
30)	Ebron, Pit. (TE)	511		10.0		4
31)	Crowder, NY-J	510	42	12.1	69t	5
32)	Meyers, N.E.	505	42	12.0	33	0
33)	Fant, Den. (TE)	492	44	11.2	37	2
34)	Hardman, K.C.	489	33	14.8	49t	3
35)	Andrews, Bal. (TE)	454	38	11.9	31t	6
36)	Pascal, Ind.	445	34	13.1	36	2
37t)	Cobb, Hou.	441		11.6		3
37t)	*Davis, Buf.	441	28	15.8	44	6
37t)	*Shenault, Jac.	441	42	10.5	36	2
40)	Green, Cin.	419	41	10.2	22	2
41)	*Pittman, Ind.	418	33	12.7	45t	1
42)	*Ruggs III, L.V.	414	23	18.0	72t	2
43)	Hines, Ind. (RB)	401	51	7.9	29t	4
	Higgins, Cle.	400	25	16.0	43	3
	Perriman, NY-J	400	26	15.4	50t	3
46)	Brown, Buf.	386	29	13.3		
47)		379	28	13.5	34	3
	Guyton, LA-C	377	21	18.0	72t	3
	*Hamler, Den.	377		13.0		3
	Washington, Pit.	372	28	13.3	50t	5
	· .					

WEEK 14 / THROUGH SUNDAY, DECEMBER 13, 2020

AFC / THIRD-DOWN RECEIVING LEAD	ERS				
Rank Player, Team	Rec	Yards	Avg L	ong I	.D
1) Allen, LA-C	32	336		28	6
2) Smith-Schuster, Pit.	26	212		21	3
3) Waller, L.V. (TE)	24	281			0
4) Diggs, Buf.	22	232			1
5) Kelce, K.C. (TE)	20	316			2
6) Boyd, Cin.	19 17	264			3 2
7) *Claypool, Pit. 8t) T. Hill, K.C.	16	267 251	15.7 15.7		4
8t) D. Johnson, Pit.	16	154		20	1
10t) Renfrow, L.V.	15	246			1
10t) Crowder, NY-J	15	199			3
10t) Ebron, Pit. (TE)	15	153			1
10t) Henry, LA-C (TE)	15	133			2
10t) Firkser, Ten. (TE)	15	108			0
15t) Williams, LA-C	14	268	19.1	64t	2
15t) Hilton, Ind.	14	168	12.0	21t	2
15t) Meyers, N.E.	14	120	8.6	19	0
18t) Patrick, Den.	13	215	16.5	40	2
18t) Andrews, Bal. (TE)	13	198			3
18t) Green, Cin.	13	143			1
18t) Beasley, Buf.	13	141			1
18t) Fant, Den. (TE)	13	140			0
18t) Landry, Cle.	13	138			0
18t) *Shenault, Jac.	13	129 113	9.9 8.7		0
18t) Eifert, Jac. (TE)	13 12				1 2
26t) Fuller, Hou. 26t) *Pittman, Ind.	12		16.3 12.1		0
28t) Agholor, L.V.	11		18.2		2
28t) *Jeudy, Den.	11		15.8		1
28t) Cole, Jac.	11				3
28t) Parker, Mia.	11	122			2
28t) Snead, Bal.	11	108	9.8		1
28t) White, N.E. (RB)	11	57	5.2	10	0
34t) *Higgins, Cin.	10	177	17.7	67	0
34t) A. Brown, Ten.	10	154	15.4	40t	2
34t) Cooks, Hou.	10	122			0
34t) M. Brown, Bal.	10	116			1
34t) Berrios, NY-J	10	114			0
34t) C. Davis, Ten.	10	113			1
34t) *Hamler, Den.	10	103			0
34t) Bernard, Cin. (RB)	10	92 167			0
42t) Brown, Buf.	9 9		18.6 14.4		1 0
42t) Byrd, N.E. 42t) Grant, Mia.	9		8.0		1
42t) Ekeler, LA-C (RB)	9	67	7.4		0
42t) Thompson, Jac. (RB)	9		7.1		1
47t) Guyton, LA-C	8	156	19.5	72t	2
47t) Cobb, Hou.	8	129	16.1	34	2
47t) Hines, Ind. (RB)	8	46	5.8	9	1
50t) Chark, Jac.	7	155	22.1	73t	1
50t) Pascal, Ind.	7	155	22.1	36	1
50t) Hardman, K.C.	7	136	19.4	49t	1
50t) *Mims, NY-J	7	122	17.4	30	0
50t) Higgins, Cle.	7	116	16.6	21	0
50t) Perriman, NY-J	7	110	15.7	37	0
50t) Washington, Pit.	7	96	13.7	27	0
50t) Conley, Jac. 50t) Akins, Hou. (TE)	7 7	89 92	12.7 11.9	28t	1
50t) Akins, Hou. (TE) 50t) Humphries, Ten.	7	83 81	11.9	25 19	0 1
50t) Homoper, Cle. (TE)	7	76	10.9	17	0
50t) Alie-Cox, Ind. (TE)	7	70	10.1	14	1
50t) Richard, L.V. (RB)	7	65	9.3	19	0
50t) Sample, Cin. (TE)	7	59	8.4	18	0
50t) Darre. Williams, K.C. (RB)	7	52	7.4	15	0
50t) Hunt, Cle. (RB)	7	45	6.4	13	2
50t) Burkhead, N.E. (RB)	7	33	4.7	19	1

WEEK 14 / THROUGH SUNDAY, DECEMBER 13, 2020

	/ LEADING SCORERS, NONKICKER: Player, Team		Rush	Rec	Ret	X2	Pts
1)	T. Hill, K.C. (WR)	16	2	14	0	0	96
2)	Henry, Ten. (RB)	14	14	0	0	0	84
3)	Newton, N.E. (QB)	11	11	0	0	0	66
4t)	A. Brown, Ten. (WR)	10	0	9	1	0	60
4t)	*Clarmool Dit (ND)	10	2	8	0	0	60
,	*Claypool, Pit. (WR)		7	2	0		
6)	*J. Robinson, Jac. (RB)	9				1	56
7t)	Jacobs, L.V. (RB)	9	9	0	0	0	54
7t)	Kelce, K.C. (TE)	9	0	9	0	0	54
9)	Allen, LA-C (WR)	8	0	8	0	1	50
	Fuller, Hou. (WR)	8	0	8	0	0	48
10t)		8	4	4	0	0	48
10t)	J. Smith, Ten. (TE)	8	1	7	0	0	48
	Hines, Ind. (RB)	7	3	4	0	1	44
13t)	Smith-Schuster, Pit. (WR)	7	0	7	0	1	44
15t)	Agholor, L.V. (WR)	7	0	7	0	0	42
15t)	J. Allen, Buf. (QB)	7	6	1	0	0	42
15t)	Chubb, Cle. (RB)	7	7	0	0	0	42
15t)	Gordon, Den. (RB)	7	6	1	0	0	42
15t)	*Taylor, Ind. (RB)	7	6	1	0	0	42
	Waller, L.V. (TE)	7	0	7	0	0	42
	Andrews, Bal. (TE)	6	0	6	0	0	36
	Burkhead, N.E. (RB)	6	3	3	0	0	36
	Cole, Jac. (WR)	6	0	5	1	0	36
21t)		6	0	6	0	0	36
	Gesicki, Mia. (TE)	6	0	6	0	0	36
	Patrick, Den. (WR)	6	0	6	0	0	36
	Burton, Ind. (TE)	5	2	3	0	0	30
	Conner, Pit. (RB)	5	5	0	0	0	30
	Crowder, NY-J (WR)	5	0	5	0	0	30
	Diggs, Buf. (WR)	5	0	5	0	0	30
27t)		5	4	1	0	0	30
,	*Higgins, Cin. (WR)	5	0	5	0	0	30
		5					
	Da. Johnson, Hou. (RB)		4	1	0	0	30
	D. Johnson, Pit. (WR)	5	0	5	0	0	30
	Washington, Pit. (WR)	5	0	5	0	0	30
36)	Williams, Mia. (WR)	4	0	4	0	2	28
	*Dobbins, Bal. (RB)	4	4	0	0	1	26
	Ebron, Pit. (TE)	4	0	4	0	1	26
	Hardman, K.C. (WR)	4	0	3	1	1	26
	Beasley, Buf. (WR)	4	0	4	0	0	24
	Beckham, Cle. (WR)	4	1	3	0	0	24
40t)	Bernard, Cin. (RB)	4	2	2	0	0	24
40t)	Boyd, Cin. (WR)	4	0	4	0	0	24
40t)	M. Brown, Bal. (WR)	4	0	4	0	0	24
40t)	Chark, Jac. (WR)	4	0	4	0	0	24
40t)	C. Davis, Ten. (WR)	4	0	4	0	0	24
40t)	Edwards, Bal. (RB)	4	4	0	0	0	24
40t)	Hilton, Ind. (WR)	4	0	4	0	0	24
	Jackson, Bal. (QB)	4	4	0	0	0	24
	Mixon, Cin. (RB)	4	3	1	0	0	24
40t)		4	3	1	0	0	24
,	Parker, Mia. (WR)	4	0	4	0	0	24
	Williams, LA-C (WR)	4	0	4	0	0	24
/		-	Ü	-	•	•	

AFC .	/ LEADING SCORERS, KICKERS					
Rank	Player, Team	PAT	FG	Pct	Long	Pts
1)	Sanders, Mia.	30/30	30/32	.938	56	120
2t)	*Blankenship, Ind.	35/37	27/30	.900	44	116
2t)	Carlson, L.V.	38/39	26/28	.929	54	116
4)	*Bass, Buf.	38/40	25/31	.806	58	113
5)	Butker, K.C.	40/46	23/25	.920	58	109
6)	Tucker, Bal.	35/35	21/23	.913	55	98
7)	Gostkowski, Ten.	39/41	17/25	.680	55	90
8t)	Fairbairn, Hou.	29/31	20/24	.833	54	89
8t)	Folk, N.E.	26/28	21/23	.913	51	89
10t)	Bullock, Cin.	24/25	21/26	.808	55	87
10t)	McManus, Den.	21/24	22/24	.917	58	87
12)	Boswell, Pit.	32/36	18/19	.947	59	86
13)	Badgley, LA-C	28/31	19/26	.731	53	85
14)	Parkey, Cle.	33/34	17/19	.895	46	84
15)	*Sloman, LA-R-Ten.	18/21	8/11	.727	42	42
16)	Ficken, NY-J	8/10	9/10	.900	54	35

15)	*Sloman, LA-R-Ten.	18/21	8/11	. 727	42	42
16)	Ficken, NY-J	8/10	9/10	.900	54	35
17)	Castillo, NY-J	6/ 7	8/13	615	55	30
18)	Rosas, Jac.	3/3	7/10	.700	54	24
19)	Lambo, Jac.	8/10	5/51	.000	59	23
20)	McLaughlin, MinJac.	3/4	4/5	.800	52	15
21)	Wright, Pit.	2/ 2	1/ 1 1	.000	37	5
001	_		- / 0			

AFC / TOUCHBACKS ON KICKOFFS

ALC /	TOUCHDACKS ON KICKOFFS	
Rank	Player, Team	TB
1)	Butker, K.C.	59
2)	Sanders, Mia.	51
3)	*Bass, Buf.	50
4)	Gostkowski, Ten.	47
5)	Tucker, Bal.	46
6t)	Carlson, L.V.	45
6t)	McManus, Den.	45
8)	Bullock, Cin.	43
9)	Long, LA-C	42
10)	Boswell, Pit.	40
11t)	Bailey, N.E.	36
11t)	Fairbairn, Hou.	36
13)	Parkey, Cle.	34
14)	Sanchez, Ind.	29
15)	Cooke, Jac.	25
16)	*Sloman, LA-R-Ten.	22
17)	*Mann, NY-J	16
18)	Ficken, NY-J	13
19)	*Blankenship, Ind.	11
20)	Rosas, Jac.	7
21)	Lambo, Jac.	2
22)	Wright, Pit.	1

WEEK 14 / THROUGH SUNDAY, DECEMBER 13, 2020

AFC / MOST YARDS FROM SCRIMMAGE

AFC	/ MOSI TARDS FROM SCRIMMAGE		maka 1		D	- la d	_	D = = -		
- 1	p1	1	Total	_		shing	-		eivi	_
	Player, Team		Att+Rec	_	Yards		_	Yards		Avg
1)	Henry, Ten. (RB)	1641	314		1532		5.2	109	17	6.4
2)	*J. Robinson, Jac. (RB)	1361	270	5.0	1035		4.6	326	46	7.1
3)	T. Hill, K.C. (WR)	1280		14.4	122		10.2	1158		15.0
4)	Kelce, K.C. (TE)	1250		13.9	0	0		1250		13.9
5)	Diggs, Buf. (WR)	1168		11.6	1	1	1.0			11.7
6)	*Taylor, Ind. (RB)	1045	199	5.3		168	4.5	286	31	9.2
7)	Jacobs, L.V. (RB)	1031	249			219	3.8	200	30	6.7
8)	*Edwards-Helaire, K.C. (RB)		202	5.0		167	4.3	293	35	8.4
9)	Allen, LA-C (WR)	975	99	9.8	0	0		975	99	9.8
10)	Hunt, Cle. (RB)	914	196	4.7		171	4.3	175	25	7.0
11)	Fuller, Hou. (WR)	879		16.3	0	1	0.0	879		16.6
12)	Boyd, Cin. (WR)	878		10.7	38	4	9.5	840		10.8
	Chubb, Cle. (RB)	874	140	6.2		133	6.0	75		10.7
	Gordon, Den. (RB)	874	186	4.7		162	4.6	121	24	5.0
15)	Beasley, Buf. (WR)	838	71	11.8	0	0		838	71	11.8
16)	A. Brown, Ten. (WR)	837	51	16.4	0	0		837	51	16.4
17)	C. Davis, Ten. (WR)	835	56	14.9	0	0		835	56	14.9
18)	Waller, L.V. (TE)	817	84	9.7	0	0		817	84	9.7
19)	Conner, Pit. (RB)	808	180	4.5	663	155	4.3	145	25	5.8
20)	Singletary, Buf. (RB)	807	167	4.8	576	135	4.3	231	32	7.2
21)	*Higgins, Cin. (WR)	806	63	12.8	28	5	5.6	778	58	13.4
22)	Cooks, Hou. (WR)	784	57	13.8	0	0		784	57	13.8
23)	Harris, N.E. (RB)	743	142	5.2	691	137	5.0	52	5	10.4
24)	Ekeler, LA-C (RB)	735	127	5.8	407	86	4.7	328	41	8.0
25)	Gaskin, Mia. (RB)	726	153	4.7	477	121	3.9	249	32	7.8
26)	D. Johnson, Pit. (WR)	707		10.0	13	2	6.5	694		10.1
27)	*Claypool, Pit. (WR)	686		11.6	22	9	2.4	664		13.3
28)	Landry, Cle. (WR)	683		12.0	7	3	2.3	676		12.5
	Hines, Ind. (RB)	677	125	5.4	276	74	3.7	401	51	7.9
	Parker, Mia. (WR)	677		12.1	0	0		677		12.1
31)	Jackson, Bal. (QB)	669	116	5.8		116	5.8	0	0	
32)	Smith-Schuster, Pit. (WR)	655	79		0	0		655	79	8.3
33)	Patrick, Den. (WR)	643		15.0	0	0		643		15.0
34)	*Jeudy, Den. (WR)	636		15.9	0	0		636		15.9
35)	Agholor, L.V. (WR)	635		16.7	0	0		635		16.7
36)	Gore, NY-J (RB)	624	164	3.8		150	3.6	78	14	5.6
37)	Da. Johnson, Hou. (RB)	613	129			113	4.0	161		10.1
38)	Hilton, Ind. (WR)	604		13.1	0	0		604		13.1
39)	Gesicki, Mia. (TE)	602		13.7	0	0		602		13.7
40)	Renfrow, L.V. (WR)	594		12.6	0	0		594		12.6
41)	Chark, Jac. (WR)	591		13.1	0	0		591		13.1
,										
42)	Byrd, N.E. (WR)	577		13.4	11		11.0	566		13.5
	Cole, Jac. (WR)	573		11.9	2	1	2.0	571		12.1
	Williams, LA-C (WR)	573		15.5	1	1	1.0	572		15.9
45)	Mixon, Cin. (RB)	566	140	4.0		119	3.6	138	21	6.6
46)	M. Brown, Bal. (WR)	556		13.2	1	1	1.0	555		13.5
47)	*Dobbins, Bal. (RB)	554		5.5	451	83	5.4	103	17	6.1
48)	Henry, LA-C (TE)	548		10.0	0	0		548		10.0
49)	Bernard, Cin. (RB)	536	119	4.5	261	80	3.3	275	39	7.1
50)	*Shenault, Jac. (WR)	533	57	9.4	92	15	6.1	441	42	10.5

WEEK 14 / THROUGH SUNDAY, DECEMBER 13, 2020

AFC /	/ LEADE	RS IN	FIRST	DOWNS	
Rank	Player	, Tear	n		
1)	Henry,	Ten.	(RB)		
0 \	7	77 (7	/ mm \		

AFC	/ LEADERS IN FIRST DOWNS			
	Player, Team	Rush	Rec	Tot
1)	Henry, Ten. (RB)	75	4	79
2)	Kelce, K.C. (TE)	0	67	67
3)	*J. Robinson, Jac. (RB)	51	14	65
4)	Allen, LA-C (WR)	0	60	60
5)	*Taylor, Ind. (RB)	46	12	58
6t.)	T. Hill, K.C. (WR)	5	50	55
6t)	Jacobs, L.V. (RB)	48	7	55
8)	Diggs, Buf. (WR)	0	53	53
9t)	Hunt, Cle. (RB)	38	13	51
9t)	Hunt, Cle. (RB) Waller, L.V. (TE)	0	51	51
	*Edwards-Helaire, K.C. (RB)	36	12	48
	Beasley, Buf. (WR)	0	47	47
	Newton, N.E. (QB)	46	1	47
14)	*Higgins, Cin. (WR)	1	44	45
15t)	Boyd, Cin. (WR)	1	43	44
	Conner, Pit. (RB)	37	7	44
	Chubb, Cle. (RB)	39	4	43
	C. Davis, Ten. (WR)	0	43	43
	Singletary, Buf. (RB)	36	6	42
	A. Brown, Ten. (WR)	0	39	39
	Gordon, Den. (RB)	34	5	39
	Hines, Ind. (RB)	18	21	39
	Parker, Mia. (WR)	0	39	39
	Fuller, Hou. (WR)	0	38	38
24t)	D. Johnson, Pit. (WR)	0	38	38
24t)	Landry, Cle. (WR)	2	36	38
27t)	Ekeler, LA-C (RB)	22	15	37
27t)	Smith-Schuster, Pit. (WR)	0	37	37
29t)	*Claypool, Pit. (WR)	4	32	36
29t)	Cooks, Hou. (WR)	0	36	36
29t)	Jackson, Bal. (QB)	36	0	36
29t)	Da. Johnson, Hou. (RB)	26	10	36
33)		34	1	35
34t)	Harris, N.E. (RB)	30	4	34
34t)	Hilton, Ind. (WR)	0	34	34
36)	*Shenault, Jac. (WR)	6	27	33
37)	Gesicki, Mia. (TE)	0	32	32
	Chark, Jac. (WR)	0	31	31
38t)	*Jeudy, Den. (WR)	0	31	31
	Gaskin, Mia. (RB)	23	7	30
	Henry, LA-C (TE)	0	30	30
	Agholor, L.V. (WR)	0	29	29
	Burkhead, N.E. (RB)	18	11	29
	Byrd, N.E. (WR)	1	28	29
	Cole, Jac. (WR)	0	29	29
	Edwards, Bal. (RB)	28	1	29
	Gore, NY-J (RB)	28	1	29
	Green, Cin. (WR)	0	29	
	Renfrow, L.V. (WR)	0	29	29
	Bernard, Cin. (RB)	16	12	28
50t)	*Kelley, LA-C (RB)	19	9	28

AFC / LEADING PUNTERS

										Opp	Ret	In	Net
Rank	Player, Team	No	Yards	Lg	Avg	TB	Blk	Dwn	OB	Ret	Yds	20	Avg
1)	Bojorquez, Buf.	34	1692	72	49.8	6	0	3	6	13	121	13	42.7
2)	Bailey, N.E.	40	1951	71	48.8	3	0	10	4	8	46	23	46.1
3)	Cooke, Jac.	49	2334	67	47.6	5	0	13	6	17	108	18	43.4
4)	Huber, Cin.	56	2652	70	47.4	6	0	12	2	24	141	17	42.7
5)	Long, LA-C	49	2318	63	47.3	3	3	3	4	32	502	9	33.8
6)	Martin, Den.	52	2457	69	47.3	3	1	3	11	23	198	15	41.5
7)	Anger, Hou.	47	2188	67	46.6	5	0	4	4	17	108	14	42.1
8)	*T. Townsend, K.C.	40	1849	67	46.2	6	0	3	6	13	93	14	40.9
9)	Koch, Bal.	45	2028	59	45.1	1	0	5	7	15	71	20	43.0
10)	Berry, Pit.	42	1878	62	44.7	2	0	4	6	14	158	17	40.0
11)	*Mann, NY-J	65	2904	60	44.7	5	0	7	8	30	332	13	38.0
12)	Haack, Mia.	55	2449	63	44.5	2	0	12	4	16	136	22	41.3
13)	Gillan, Cle.	37	1643	59	44.4	1	0	3	3	20	193	11	38.6
14)	Cole, L.V.	34	1497	63	44.0	1	0	5	5	10	84	16	41.0

AFC / LEADING PUNTERS, NET AVERAGE

· ·										Opp	Ret	In	Net
Rank	Player, Team	No	Yards	Lg	Avg	TB	Blk	Dwn	OB	Ret	Yds	20	Avg
1)	Bailey, N.E.	40	1951	71	48.8	3	0	10	4	8	46	23	46.1
2)	Cooke, Jac.	49	2334	67	47.6	5	0	13	6	17	108	18	43.4
3)	Koch, Bal.	45	2028	59	45.1	1	0	5	7	15	71	20	43.0
4)	Huber, Cin.	56	2652	70	47.4	6	0	12	2	24	141	17	42.7
5)	Bojorquez, Buf.	34	1692	72	49.8	6	0	3	6	13	121	13	42.7
6)	Anger, Hou.	47	2188	67	46.6	5	0	4	4	17	108	14	42.1
7)	Martin, Den.	52	2457	69	47.3	3	1	3	11	23	198	15	41.5
8)	Haack, Mia.	55	2449	63	44.5	2	0	12	4	16	136	22	41.3
9)	Cole, L.V.	34	1497	63	44.0	1	0	5	5	10	84	16	41.0
10)	*T. Townsend, K.C.	40	1849	67	46.2	6	0	3	6	13	93	14	40.9
11)	Berry, Pit.	42	1878	62	44.7	2	0	4	6	14	158	17	40.0
12)	Gillan, Cle.	37	1643	59	44.4	1	0	3	3	20	193	11	38.6
13)	*Mann, NY-J	65	2904	60	44.7	5	0	7	8	30	332	13	38.0
14)	Long, LA-C	49	2318	63	47.3	3	3	3	4	32	502	9	33.8

AFC / PUNT RETURN LEADERS

Rank	Player, Team	Ret	FC	Yards	Avg	Long	TD
1)	Roberts, Buf.	22	12	254	11.5	38	0
2)	Grant, Mia.	28	7	323	11.5	88t	1
3)	McCloud, Pit.	23	16	263	11.4	57	0
4)	Erickson, Cin.	18	15	182	10.1	29	0
5)	Raymond, Ten.	23	10	208	9.0	40	0
6)	Hines, Ind.	22	8	184	8.4	21	0
7)	*Proche, Bal.	21	16	175	8.3	17	0
5) 6)	Raymond, Ten. Hines, Ind.	23 22	10	208 184	9.0 8.4	40 21	(

AFC / KICKOFF RETURN LEADERS

		-				
Rank	Player, Team	Ret	Yards	Avg	Long	TD
1)	*Rodgers, Ind.	23	673	29.3	101t	1
2)	*Duvernay, Bal.	16	468	29.3	93t	1
3)	Roberts, Buf.	28	810	28.9	60	0
4)	B. Wilson, Cin.	21	571	27.2	103t	1
5)	Olszewski, N.E.	17	397	23.4	33	0
6)	McCloud, Pit.	21	487	23.2	49	0
7)	*Peoples-Jones, Cle.	17	368	21.6	33	0
8)	*Reed, LA-C	21	435	20.7	46	0

WEEK 14 / THROUGH SUNDAY, DECEMBER 13, 2020

AFC / LEADERS IN INTERCEPTIONS

AFC / LEADERS IN INTERCEPTIONS					
Rank Player, Team		Yards			
1) X. Howard, Mia.	9	71			0
2) J. Jackson, N.E.	7	58		30	0
3) Mathieu, K.C.	6		11.7		1
4t) Simmons, Den.	4		20.8		0
4t) Fitzpatrick, Pit.	4		19.3		1
4t) K. Moore, Ind.	4		11.3		1
7t) Butler, Ten.	3	108	36.0	68	0
7t) Heath, L.V.	3		29.7		0
7t) M. Davis, LA-C	3	86	28.7	78t	1
7t) Sorensen, K.C.	3	67	22.3	50t	1
7t) Desir, NY-J-Bal.	3	58	19.3	35t	1
7t) White, Buf.	3	28	9.3	28	0
7t) Peters, Bal.	3	17	5.7	12	0
7t) Bates, Cin.	3	12	4.0	12	0
7t) Hooker, Ten.	3	9	3.0	6	0
16t) Willis, Ind.	2	93	46.5	50t	1
16t) D. McCourty, N.E.	2	62	31.0	43t	1
16t) Carrie, Ind.	2	47	23.5	47t	1
16t) Schobert, Jac.	2	45	22.5	43t	1
16t) X. Rhodes, Ind.	2	44	22.0	44t	1
16t) *Sneed, K.C.	2	39	19.5	39	0
l6t) Haden, Pit.	2	38	19.0	24	1
16t) Bowser, Bal.	2	36	18.0	25	0
16t) Abram, L.V.	2	29	14.5	24	0
16t) Breeland, K.C.	2	29	14.5	29	0
16t) Rowe, Mia.	2	26	13.0	22	0
16t) Jenkins, LA-C	2	23	11.5	23	0
16t) *Blackmon, Ind.	2	19	9.5	15	0
16t) Poole, NY-J	2	15	7.5	13	0
16t) Poyer, Buf.	2	14			0
16t) Te. Edmunds, Pit.	2	11		7	0
16t) Hilton, Pit.	2	8		8	0
16t) Goodson, Cle.	2	7		7	0
16t) Phillips, N.E.	2	5	2.5	5	0
16t) Nelson, Pit.	2	3	1.5	3	0
16t) S. Jones, Jac.	2	1		1	0
16t) Needham, Mia.	2	1		1	0
16t) Callahan, Den.	2	0	0.0	0	0
16t) Maye, NY-J	2	0	0.0	0	0
16t) Mullen, L.V.	2	0		0	0
16t) Wallace, Buf.	2	0	0.0	0	0
16t) Ward, Cle.	2	0		0	0
16t) *L. Wilson, Cin.	2	0	0.0	0	0
IOC, H. WIISOII, CIII.	2	U	0.0	U	U

AFC	/ LEADERS IN SACKS	
Rank	Player, Team	Sacks
	T. Watt, Pit. (LB)	12.0
2)	Garrett, Cle. (DE)	10.5
3±)	Dupree. Pit. (LB)	8.0
3±)	Ogbah Mia (DE)	8.0
3+1	Tuitt Dit (DE)	8.0
5t) 6+1	Poga IA-C (DE)	7.5
6+ \	Garrett, Cle. (DE) Dupree, Pit. (LB) Ogbah, Mia. (DE) Tuitt, Pit. (DE) Bosa, LA-C (DE) Chubb, Den. (LB) Houston, Ind. (DE) Jones, K.C. (DT) Reed, Den. (LB) Autry, Ind. (DE)	7.5
6L)	CHUDD, Dell. (LB)	
6L)	Houston, Ind. (DE)	7.5
9t)	Jones, K.C. (DT)	6.5
9t)	Reed, Den. (LB)	6.5
	- · · · · · · · · · · · · · · · · · · ·	6.0
	Crosby, L.V. (DE)	6.0
	Ngakoue, MinBal. (DE)	
11t)	Van Noy, Mia. (LB)	6.0
11t)	Williams, NY-J (DT)	6.0
16t)	Baker, Mia. (LB)	5.0
16t)	Clark, K.C. (DE)	5.0
16t)	Clark, K.C. (DE) Klein, Buf. (LB)	5.0
16t)	Vernon, Cle. (DE)	5.0
	Watt, Hou. (DE)	5.0
	Buckner, Ind. (DT)	4.5
21±)	Hughes, Buf. (DE)	4.5
21t)	Landry, Ten. (LB)	4.5
21t)	Hughes, Buf. (DE) Landry, Ten. (LB) Lawson, Cin. (DE)	4.5
21t)	Nwosu, LA-C (LB)	4.5
	Smoot, Jac. (DE)	4.5
21+)	Walker, Den. (DE)	4.5
22+1	Addison, Buf. (DE)	4.0
201)	Campbell, Bal. (DE)	4.0
	D. Jones, Den. (DE)	4.0
	Judon, Bal. (LB)	4.0
	Lawson, Mia. (LB)	4.0
201)	Manadilua Han (LB)	4.0
201)	Mercilus, Hou. (LB)	3.5
	Clayborn, Cle. (DE)	3.5
34L)	Lewis, Ind. (DE) Richardson, Cle. (DT)	
		3.5
	Winovich, N.E. (DE)	3.5
	Attaochu, Den. (LB)	3.0
	Cunningham, Hou. (LB)	3.0
38t)	Heyward, Pit. (DE)	3.0
	Hilton, Pit. (DB)	3.0
	J. Martin, Hou. (LB)	3.0
38t)	Simmons, Ten. (DE)	3.0
38t)	Tillery, LA-C (DT)	3.0
38t)	Williams, Pit. (LB)	3.0
46t)	J. Allen, Jac. (DE)	2.5
46t)	*Danna, K.C. (DE)	2.5
46t)	Elliott, Bal. (DB)	2.5
46t)	S. Harris, Den. (DE)	2.5
46t)	Humphrey, Bal. (DB)	2.5
	Milano, Buf. (LB)	2.5
46t)	Sieler, Mia. (DE)	2.5
46t)	Van Ginkel, Mia. (LB)	2.5
46t)	Wise, N.E. (DE)	2.5

1) 2) 3t) 3t) 3t) 3t) 7t) 7t) 7t)	Player, Team Lock, Den. *Burrow, Cin. Clark, Bal. *Herbert, LA-C	TotR	0 a 0 +	_	_
2) 3t) 3t) 3t) 3t) 7t) 7t) 7t)	*Burrow, Cin. Clark, Bal.				DefRec
3t) 3t) 3t) 3t) 7t) 7t) 7t)	Clark, Bal.		5 4	5 4	0
3t) 3t) 3t) 7t) 7t) 7t) 7t)			3	1	0 2
3t) 3t) 7t) 7t) 7t) 7t)			3	3	0
3t) 7t) 7t) 7t) 7t)			3	1	2
7t) 7t) 7t) 7t)	Jackson, Bal.		3	3	0
7t) 7t) 7t)	Bell, Cin.		2	0	2
7t)	Conner, Pit.		2	2	0
	Je. Davis, Mia.		2	2	0
	Fort, Bal.		2	0	2
7t)	Garrett, Cle.		2	0	2
	Harris, N.E.		2	2	0
	Hunt, Cle.		2	2	0
	*Igbinoghene, Mia.		2	1	1
	Ingram, Bal.		2	2	0
	Jack, Jac.		2	0	2
	Joseph, Cle.		2 2	0 0	2 2
	Leonard, Ind. Levine, Bal.		2	0	2
	Mahomes, K.C.		2	2	0
	Mayfield, Cle.		2	2	0
	Newton, N.E.		2	2	0
	Niemann, K.C.		2	0	2
,	Norman, Buf.		2	0	2
	Peters, Bal.		2	0	2
	*Queen, Bal.		2	0	2
	Roethlisberger, Pit.		2	2	0
7t)	Simmons, Ten.		2	0	2
	Smith-Schuster, Pit.		2	2	0
7t)	Snell, Pit. Tannehill, Ten.		2	1	1
			2	2	0
	Van Noy, Mia.		2	0	2
	Vigil, LA-C		2	0	2
	Watson, Hou.		2	2	0
	White, Buf.		2	0	2
7t)	Williams, Pit.		2	0	2
	Harris, N.E. Hunt, Cle. Ingram, Bal. Mahomes, K.C. Mayfield, Cle. Newton, N.E. Roethlisberger, Pit.	3 3 2 2 2 2 2 2 2 2 2 2 2 2 2 2 2 2 2 2		0.0 0.0 0.0 0.0 0.0 0.0	0 0 0 0 0 0 0 0 0 0 0 0 0 0 0 0 0 0 0
t) t)	Smith-Schuster, Pit. Tannehill, Ten.	2	0		0 0
t) t) t)				0.0	0 0
5t) 5t) 5t) 5t)	Tannehill, Ten.	2	0	0.0	0 0 0 0
5t) 5t) 5t) 5t) 5t)	Tannehill, Ten. Watson, Hou. / DEFENSIVE FUMBLE RECOVE	2 2 RIES	0	0.0	0 0 0 0 0 0
5t) 5t) 5t) 5t) 5t) AFC /	Tannehill, Ten. Watson, Hou. / DEFENSIVE FUMBLE RECOVE Player, Team	2 2 ERIES Ret	0 0 Yards	0.0 0.0	0 0 0 0 0 0
5t) 5t) 5t) 5t) 5t) 5t) AFC / Rank	Tannehill, Ten. Watson, Hou. / DEFENSIVE FUMBLE RECOVE Player, Team Clark, Bal.	2 2 ERIES Ret 2	0 0 Yards 66	0.0 0.0 Avg 33.0	0 0 0 0 0 0 5 TD 65t 1
5t) 5t) 5t) 5t) 5t) 6t) AFC / Rank 1t)	Tannehill, Ten. Watson, Hou. / DEFENSIVE FUMBLE RECOVE Player, Team Clark, Bal. Bell, Cin.	2 2 2 2 Ret 2 2	0 0 Yards 66 65	0.0 0.0 Avg 33.0 32.5	0 0 0 0 0 0 0 0 Long TD 65t 1 37 0
5t) 5t) 5t) 5t) 5t) AFC / Rank 1t) 1t)	Tannehill, Ten. Watson, Hou. / DEFENSIVE FUMBLE RECOVE Player, Team Clark, Bal. Bell, Cin. *Queen, Bal.	2 2 2 2 Ret 2 2 2	0 0 Yards 66 65 53	0.0 0.0 Avg 33.0 32.5 26.5	0 0 0 0 0 0 0 0 Long TD 65t 1 37 0 53t 1
5t) 5t) 5t) 5t) 6t) 6t) 6t) 6t) 6t) 6t) 6t) 6t) 6t) 6	Tannehill, Ten. Watson, Hou. / DEFENSIVE FUMBLE RECOVE Player, Team Clark, Bal. Bell, Cin. *Queen, Bal. Vigil, LA-C	2 2 2 2 Ret 2 2 2 2	0 0 Yards 66 65 53 44	0.0 0.0 Avg 33.0 32.5 26.5 22.0	0 0 0 0 0 0 0 0 0 Long TD 65t 1 37 0 53t 1 44 0
5t) 5t) 5t) 5t) 6t) 6t) 6t) 6t) 6t) 6t) 6t) 6t) 6t) 6	Tannehill, Ten. Watson, Hou. / DEFENSIVE FUMBLE RECOVE Player, Team Clark, Bal. Bell, Cin. *Queen, Bal. Vigil, LA-C Van Noy, Mia.	2 2 2 Ret 2 2 2 2 2 2	0 0 Yards 66 65 53 44 28	0.0 0.0 Avg 33.0 32.5 26.5 22.0 14.0	0 0 0 0 0 0 0 0 0 Long TD 65t 1 37 0 53t 1 44 0 28 0
5t) 5t) 5t) 5t) 5t) 6t) 6t) 6t) 6t) 6t) 6t) 6t) 6t) 6t) 6	Tannehill, Ten. Watson, Hou. / DEFENSIVE FUMBLE RECOVE Player, Team Clark, Bal. Bell, Cin. *Queen, Bal. Vigil, LA-C Van Noy, Mia. Fort, Bal.	2 2 2 2 Ret 2 2 2 2	0 0 Yards 66 65 53 44 28	0.0 0.0 Avg 33.0 32.5 26.5 22.0 14.0 12.0	0 0 0 0 0 0 0 0 0 Long TD 65t 1 37 0 53t 1 44 0
AFC /ARANK 1t 1t 1t 1t 1t 1t 1t 1	Tannehill, Ten. Watson, Hou. / DEFENSIVE FUMBLE RECOVE Player, Team Clark, Bal. Bell, Cin. *Queen, Bal. Vigil, LA-C Van Noy, Mia.	2 2 2 Ret 2 2 2 2 2 2 2	0 0 Yards 66 65 53 44 28 24	Avg 33.0 32.5 26.5 22.0 14.0 8.0	0 0 0 0 0 0 0 0 0 Long TD 65t 1 37 0 53t 1 44 0 28 0 22t 1
5t) 5t) 5t) 5t) 5t) 6t) 6t) 6t) 6t) 6t) 6t) 6t) 6t) 6t) 6	Tannehill, Ten. Watson, Hou. / DEFENSIVE FUMBLE RECOVE Player, Team Clark, Bal. Bell, Cin. *Queen, Bal. Vigil, LA-C Van Noy, Mia. Fort, Bal. Jack, Jac.	2 2 2 Ret 2 2 2 2 2 2 2 2 2	0 0 Yards 66 65 53 44 28 24 16	Avg 33.0 32.5 26.5 22.0 14.0 8.0 3.5	0 0 0 0 0 0 0 0 0 0 0 53t 1 44 0 28 0 22t 1 16 0
5t) 5t) 5t) 5t) 5t) 6t) 6t) 6t) 6t) 6t) 6t) 6t) 6t) 6t) 6	Tannehill, Ten. Watson, Hou. / DEFENSIVE FUMBLE RECOVE Player, Team Clark, Bal. Bell, Cin. *Queen, Bal. Vigil, LA-C Van Noy, Mia. Fort, Bal. Jack, Jac. Norman, Buf.	2 2 2 Ret 2 2 2 2 2 2 2 2 2 2	0 0 Yards 66 65 53 44 28 24 16	Avg 33.0 32.5 26.5 22.0 14.0 12.0 8.0 3.5 1.5	0 0 0 0 0 0 0 0 0 0 0 0 0 0 0 65t 1 37 0 53t 1 44 0 28 0 22t 1 16 0 7 0
AFC / AFC / Rank Lt) Lt) Lt) Lt) Lt) Lt) Lt) Lt) Lt) Lt)	Tannehill, Ten. Watson, Hou. / DEFENSIVE FUMBLE RECOVE Player, Team Clark, Bal. Bell, Cin. *Queen, Bal. Vigil, LA-C Van Noy, Mia. Fort, Bal. Jack, Jac. Norman, Buf. Leonard, Ind.	2 2 2 Ret 2 2 2 2 2 2 2 2 2 2 2 2 2 2 2 2 2 2 2	0 0 9 9 9 9 9 9 9 9 9 9 9 9 9 9 9 9 9 9	Avg 33.0 32.5 26.5 22.0 14.0 8.0 3.5 1.5 0.5	0 0 0 0 0 0 0 0 0 0 0 0 0 0 0 0 0 0 0
55t) 55t) 55t) 55t) 65t) 65t) 65t) 61t) 61t) 61t) 61t) 61t) 61t) 61t) 61	Tannehill, Ten. Watson, Hou. / DEFENSIVE FUMBLE RECOVE Player, Team Clark, Bal. Bell, Cin. *Queen, Bal. Vigil, LA-C Van Noy, Mia. Fort, Bal. Jack, Jac. Norman, Buf. Leonard, Ind. Levine, Bal. Garrett, Cle. J. Jackson, N.E.	2 2 RETES Ret 2 2 2 2 2 2 2 2 2 2 2 2 2 2 2 2 2 2 2	0 0 0 Yards 66 65 53 44 28 24 16 7 3 1 0	Avg 33.0 32.5 26.5 22.0 14.0 12.0 8.0 3.5 1.5 0.0	0 0 0 0 0 0 0 0 Long TD 65t 1 37 0 53t 1 44 0 28 0 22t 1 16 0 7 0 3 0 1 0 0 0
55t) 55t) 55t) 55t) 65t) 68t) 68t) 68t) 68t) 68t) 68t) 68t) 68	Tannehill, Ten. Watson, Hou. / DEFENSIVE FUMBLE RECOVE Player, Team Clark, Bal. Bell, Cin. *Queen, Bal. Vigil, LA-C Van Noy, Mia. Fort, Bal. Jack, Jac. Norman, Buf. Leonard, Ind. Levine, Bal. Garrett, Cle. J. Jackson, N.E. Joseph, Cle.	2 2 RETES Ret 2 2 2 2 2 2 2 2 2 2 2 2 2 2 2 2 2 2 2	7 Yards 66 65 53 44 16 7 3 1 0 0 0 0	Avg 33.0 32.5 22.0 14.0 12.0 8.0 3.5 1.5 0.0 0.0	0 0 0 0 0 0 0 0 0 0 0 0 0 0 65t 1 37 0 53t 1 44 0 28 0 22t 1 16 0 7 0 3 0 1 0 0 0 0 0
55t) 55t) 75t) 75t) 75t) 75t) 75t) 75t)	Tannehill, Ten. Watson, Hou. / DEFENSIVE FUMBLE RECOVE Player, Team Clark, Bal. Bell, Cin. *Queen, Bal. Vigil, LA-C Van Noy, Mia. Fort, Bal. Jack, Jac. Norman, Buf. Leonard, Ind. Levine, Bal. Garrett, Cle. J. Jackson, N.E. Joseph, Cle. Niemann, K.C.	2 2 RETES Ret 2 2 2 2 2 2 2 2 2 2 2 2 2 2 2 2 2 2 2	9 Yards 66 65 53 44 28 24 16 7 3 1 0 0 0 0 0	Avg 33.0 32.5 22.0 14.0 12.0 8.0 3.5 0.5 0.0 0.0	0 0 0 0 0 0 0 0 65t 1 37 0 53t 1 44 0 28 0 22t 1 16 0 7 0 3 0 1 0 0 0 0 0
5t) 5t) 5t) 6t) 6t) 6t) 6t) 6t) 6t) 6t) 6t) 6t) 6	Tannehill, Ten. Watson, Hou. / DEFENSIVE FUMBLE RECOVE Player, Team Clark, Bal. Bell, Cin. *Queen, Bal. Vigil, LA-C Van Noy, Mia. Fort, Bal. Jack, Jac. Norman, Buf. Leonard, Ind. Levine, Bal. Garrett, Cle. J. Jackson, N.E. Joseph, Cle. Niemann, K.C. Simmons, Ten.	RIES Ret 2 2 2 2 2 2 2 2 2 2 2 2 2 2 2 2 2 2 2	9 Yards 66 65 53 44 16 7 3 1 0 0 0 0 0 0 0	Avg 33.0 32.5 26.5 22.0 14.0 12.0 8.0 3.5 1.5 0.0 0.0 0.0	0 0 0 0 0 0 0 0 65t 1 37 0 53t 1 44 0 28 0 22t 1 16 0 7 0 3 0 1 0 0 0 0 0 0 0
5t) 5t) 5t) 5t) 6t) 6t) 6t) 6t) 6t) 6t) 6t) 6t) 6t) 6	Tannehill, Ten. Watson, Hou. / DEFENSIVE FUMBLE RECOVE Player, Team Clark, Bal. Bell, Cin. *Queen, Bal. Vigil, LA-C Van Noy, Mia. Fort, Bal. Jack, Jac. Norman, Buf. Leonard, Ind. Levine, Bal. Garrett, Cle. J. Jackson, N.E. Joseph, Cle. Niemann, K.C.	2 2 RETES Ret 2 2 2 2 2 2 2 2 2 2 2 2 2 2 2 2 2 2 2	0 0 0 Yards 66 65 53 44 28 24 16 7 3 1 0 0 0 0	Avg 33.0 32.5 26.5 22.0 14.0 12.0 8.0 3.5 1.5 0.0 0.0 0.0	0 0 0 0 0 0 0 0 65t 1 37 0 53t 1 44 0 28 0 22t 1 16 0 7 0 3 0 1 0 0 0 0 0

NFC / LEADING PASSERS

			Pct		Avg	Pct	Pct Rating
Player, Team	Att	Comp	Comp	Yds	Gain TD	TD Long Int	Int Points
Rodgers, G.B.	448	312	69.6	3685	8.23 39	8.7 78t 4	0.9 119.7
Brees, N.O.	298	219	73.5	2196	7.37 18	6.0 52t 3	1.0 110.0
Wilson, Sea.	463	326	70.4	3685	7.96 36	7.8 62 12	2.6 109.0
Cousins, Min.	400	270	67.5	3298	8.24 27	6.8 71t 12	3.0 102.7
Prescott, Dal.	222	151	68.0	1856	8.36 9	4.1 58 4	1.8 99.6
Brady, T.B.	497	322	64.8	3496	7.03 30	6.0 50 11	2.2 96.3
Bridgewater, Car.	406	287	70.7	3102	7.64 14	3.4 75t 8	2.0 96.1
Stafford, Det.	462	295	63.9	3522	7.62 22	4.8 73 9	1.9 94.8
K. Murray, Ariz	461	309	67.0	3231	7.01 23	5.0 80t 10	2.2 94.7
Trubisky, Chi.	199	127	63.8	1336	6.71 13	6.5 35 5	2.5 94.5
Goff, LA-R	475	324	68.2	3509	7.39 18	3.8 56t 11	2.3 92.7
Ryan, Atl.	498	317	63.7	3660	7.35 19	3.8 63 11	2.2 89.3
Mullens, S.F.	290	190	65.5	2218	7.65 10	3.4 49 10	3.4 85.7
Dalton, Dal.	223	146	65.5	1340	6.01 9	4.0 54t 6	2.7 83.9
Foles, Chi.	311	202	65.0	1852	5.95 10	3.2 50 8	2.6 81.0
Smith, Was.	220	146	66.4	1420	6.45 4	1.8 68t 6	2.7 79.0
Jones, NY-G	382	239	62.6	2462	6.45 8	2.1 53 9	2.4 78.2
Wentz, Phi.	437	251	57.4	2620	6.00 16	3.7 59 15	3.4 72.8

NFC / LEADING PASSERS, RANKS

			Pct		Avg	Pct		Pct	Rating
Player, Team	Att	Comp	Comp	Yds	Gain TD	TD Lon	g Int	Int	Points
Rodgers, G.B.	7	5	4	1t	3 1	1	2t	1	1
Brees, N.O.	13	12	1	13	9 8t	5	1	2	2
Wilson, Sea.	4	1	3	1t	4 2	2	16t	13	3
Cousins, Min.	10	9	7	7	2 4	3	16t	16	4
Prescott, Dal.	16	15	6	14	1 15t	9	2t	3	5
Brady, T.B.	2	3	13	6	11 3	6	13t	8	6
Bridgewater, Car.	9	8	2	9	6 11	14t	7t	5	7
Stafford, Det.	5	7	14	4	7 6	8	9t	4	8
K. Murray, Ariz	6	6	8	8	12 5	7	11t	6	9
Trubisky, Chi.	18	18	15	18	13 12	4	4	11	10
Goff, LA-R	3	2	5	5	8 8t	12	13t	9	11
Ryan, Atl.	1	4	16	3	10 7	11	13t	7	12
Mullens, S.F.	14	14	10	12	5 13t	14t	11t	18	13
Dalton, Dal.	15	16t	11	17	16 15t	10	5t	14	14
Foles, Chi.	12	13	12	15	18 13t	16	7t	12	15
Smith, Was.	17	16t	9	16	14 19t	18	5t	15	16
Jones, NY-G	11	11	17	11	15 17	17	9t	10	17
Wentz, Phi.	8	10	18	10	17 10	13	18	17	18

WEEK 14 / THROUGH SUNDAY, DECEMBER 13, 2020

	Player, Team	Att	Comp	Comp%	Yards	YPA	TD	TD%	Int	Int%	Rating
L)	Cousins, Min.	108	74	68.5	894	8.28	11	10.2	1	0.9	123.8
2)	Brees, N.O.	64	50	78.1	503	7.86	4	6.3	0	0.0	120.2
3)	Brady, T.B.	108	72	66.7	847	7.84	9	8.3	1	0.9	114.2
4)	Trubisky, Chi.	56	37	66.1	339	6.05	6	10.7	1	1.8	110.6
5)	Goff, LA-R	92	63	68.5	739	8.03	6	6.5	1	1.1	109.8
ნ)	Rodgers, G.B.	93	64	68.8	706	7.59	5	5.4	0	0.0	109.0
7)	Mullens, S.F.	118	82	69.5	997	8.45	6	5.1	3	2.5	101.6
8)	Prescott, Dal.	88	57	64.8	631	7.17	4	4.5	2	2.3	91.6
9)	Dalton, Dal.	71	48	67.6	431	6.07	4	5.6	2	2.8	90.8
10)	Wilson, Sea.	119	73	61.3	915	7.69	8	6.7	5	4.2	90.1
11)	Bridgewater, Car.	118	85	72.0	1013	8.58	1	0.8	3	2.5	90.1
12)	Foles, Chi.	123	77	62.6	697	5.67	7	5.7	2	1.6	90.1
13)	K. Murray, Ariz	96	58	60.4	656	6.83	6	6.3	3	3.1	88.7
14)	Stafford, Det.	147	90	61.2	1032	7.02	5	3.4	3	2.0	85.2
15)	Haskins, Was.	36	22	61.1	286	7.94	1	2.8	1	2.8	83.8
16)	Wentz, Phi.	130	70	53.8	725	5.58	8	6.2	4	3.1	77.9
17)	Ryan, Atl.	140	86	61.4	1026	7.33	5	3.6	6	4.3	77.9
18)	Smith, Was.	66	39	59.1	424	6.42	2	3.0	2	3.0	75.6
19)	Jones, NY-G	119	69	58.0	663	5.57	3	2.5	2	1.7	75.0
	/ MATER DOING DESCRIPT										
NTT-C											
NFC Rank			_	Comp%	Yards	YPA	TD	TD%	Int	Int%	Rating
Rank	Player, Team		_	Comp% 76.0	Yards 549	YPA 7.32	TD 5	TD% 6.7	Int 1		Rating
Rank 1)		Att	Comp				5			1.3	_
Rank 1) 2)	Player, Team Brees, N.O. Rodgers, G.B.	Att 75	Comp 57	76.0	549	7.32	5 10	6.7	1	1.3 2.5	112.6
	Player, Team Brees, N.O.	Att 75 119	Comp 57 76	76.0 63.9	549 1122	7.32 9.43	5 10	6.7 8.4	1	1.3 2.5 0.0	112.6 112.1
Rank 1) 2) 3) 4)	Player, Team Brees, N.O. Rodgers, G.B. Brady, T.B. Cousins, Min.	Att 75 119 133	Comp 57 76 81	76.0 63.9 60.9	549 1122 869	7.32 9.43 6.53	5 10 11	6.7 8.4 8.3	1 3 0	1.3 2.5 0.0	112.6 112.1 107.6
Rank 1) 2) 3) 4)	Player, Team Brees, N.O. Rodgers, G.B. Brady, T.B. Cousins, Min. Ryan, Atl.	Att 75 119 133 96 118	Comp 57 76 81 64	76.0 63.9 60.9 66.7 62.7	549 1122 869 790 839	7.32 9.43 6.53 8.23	5 10 11 6	6.7 8.4 8.3 6.3 5.9	1 3 0 2	1.3 2.5 0.0 2.1	112.6 112.1 107.6 104.1
Rank 1) 2) 3) 4) 5)	Player, Team Brees, N.O. Rodgers, G.B. Brady, T.B. Cousins, Min. Ryan, Atl. Jones, NY-G	Att 75 119 133 96	Comp 57 76 81 64 74	76.0 63.9 60.9 66.7	549 1122 869 790	7.32 9.43 6.53 8.23 7.11	5 10 11 6 7	6.7 8.4 8.3 6.3	1 3 0 2 2	1.3 2.5 0.0 2.1 1.7	112.6 112.1 107.6 104.1 96.7
Rank 1) 2) 3) 4) 5) 6)	Player, Team Brees, N.O. Rodgers, G.B. Brady, T.B. Cousins, Min. Ryan, Atl. Jones, NY-G Stafford, Det.	Att 75 119 133 96 118 110	Comp 57 76 81 64 74 75	76.0 63.9 60.9 66.7 62.7 68.2 61.6	549 1122 869 790 839 808 1004	7.32 9.43 6.53 8.23 7.11 7.35 8.96	5 10 11 6 7 4	6.7 8.4 8.3 6.3 5.9 3.6	1 3 0 2 2 2	1.3 2.5 0.0 2.1 1.7 1.8 2.7	112.6 112.1 107.6 104.1 96.7 94.1
Rank 1) 2) 3) 4) 5) 6) 7)	Player, Team Brees, N.O. Rodgers, G.B. Brady, T.B. Cousins, Min. Ryan, Atl. Jones, NY-G Stafford, Det. Goff, LA-R	Att 75 119 133 96 118 110 112	Comp 57 76 81 64 74 75 69	76.0 63.9 60.9 66.7 62.7 68.2 61.6 65.9	549 1122 869 790 839 808 1004 1015	7.32 9.43 6.53 8.23 7.11 7.35 8.96 8.25	5 10 11 6 7 4 4 5	6.7 8.4 8.3 6.3 5.9 3.6 3.6 4.1	1 3 0 2 2 2 2 3 4	1.3 2.5 0.0 2.1 1.7 1.8 2.7 3.3	112.6 112.1 107.6 104.1 96.7 94.1 91.5 91.3
Rank 1) 2) 3) 4) 5) 6) 7) 8)	Player, Team Brees, N.O. Rodgers, G.B. Brady, T.B. Cousins, Min. Ryan, Atl. Jones, NY-G Stafford, Det.	Att 75 119 133 96 118 110	Comp 57 76 81 64 74 75 69	76.0 63.9 60.9 66.7 62.7 68.2 61.6	549 1122 869 790 839 808 1004	7.32 9.43 6.53 8.23 7.11 7.35 8.96	5 10 11 6 7 4 4	6.7 8.4 8.3 6.3 5.9 3.6 3.6	1 3 0 2 2 2 2 3	1.3 2.5 0.0 2.1 1.7 1.8 2.7	112.6 112.1 107.6 104.1 96.7 94.1 91.5
Rank 1) 2) 3) 4) 5) 6) 7) 8) 9)	Player, Team Brees, N.O. Rodgers, G.B. Brady, T.B. Cousins, Min. Ryan, Atl. Jones, NY-G Stafford, Det. Goff, LA-R Bridgewater, Car. Mullens, S.F.	Att 75 119 133 96 118 110 112 123 100	Comp 57 76 81 64 74 75 69 81	76.0 63.9 60.9 66.7 62.7 68.2 61.6 65.9 69.0 58.3	549 1122 869 790 839 808 1004 1015 781	7.32 9.43 6.53 8.23 7.11 7.35 8.96 8.25 7.81	5 10 11 6 7 4 4 5	6.7 8.4 8.3 6.3 5.9 3.6 4.1 2.0	1 3 0 2 2 2 2 3 4 3	1.3 2.5 0.0 2.1 1.7 1.8 2.7 3.3 3.0	112.6 112.1 107.6 104.1 96.7 94.1 91.5 91.3 86.3 78.3
Rank 1) 2) 3) 4) 5) 6) 7) 8) 9) 10)	Player, Team Brees, N.O. Rodgers, G.B. Brady, T.B. Cousins, Min. Ryan, Atl. Jones, NY-G Stafford, Det. Goff, LA-R Bridgewater, Car. Mullens, S.F. Wentz, Phi.	Att 75 119 133 96 118 110 112 123 100	Comp 57 76 81 64 74 75 69 81 69 42	76.0 63.9 60.9 66.7 62.7 68.2 61.6 65.9 69.0	549 1122 869 790 839 808 1004 1015 781 477	7.32 9.43 6.53 8.23 7.11 7.35 8.96 8.25 7.81 6.63	5 10 11 6 7 4 4 5 2 5	6.7 8.4 8.3 6.3 5.9 3.6 4.1 2.0 6.9	1 3 0 2 2 2 2 3 4 3 4	1.3 2.5 0.0 2.1 1.7 1.8 2.7 3.3 3.0 5.6 2.0	112.6 112.1 107.6 104.1 96.7 94.1 91.5 91.3 86.3
Rank 1) 2) 3) 4) 5) 6) 7) 8) 9)	Player, Team Brees, N.O. Rodgers, G.B. Brady, T.B. Cousins, Min. Ryan, Atl. Jones, NY-G Stafford, Det. Goff, LA-R Bridgewater, Car. Mullens, S.F.	Att 75 119 133 96 118 110 112 123 100 72 98	Comp 57 76 81 64 74 75 69 81 69 42 54	76.0 63.9 60.9 66.7 62.7 68.2 61.6 65.9 69.0 58.3 55.1	549 1122 869 790 839 808 1004 1015 781 477 628	7.32 9.43 6.53 8.23 7.11 7.35 8.96 8.25 7.81 6.63 6.41	5 10 11 6 7 4 4 5 2 5 3	6.7 8.4 8.3 6.3 5.9 3.6 4.1 2.0 6.9 3.1	1 3 0 2 2 2 3 4 3 4 2	1.3 2.5 0.0 2.1 1.7 1.8 2.7 3.3 3.0 5.6	112.1 107.6 104.1 96.7 94.1 91.5 91.3 86.3 78.3 76.4

WEEK 14 / THROUGH SUNDAY, DECEMBER 13, 2020

NFC	/ LEADING RUSHERS					
	Player, Team	Att	Yards	Avg	Long	TD
1)	Cook, Min.	273			70t	
2)	Jones, T.B.	180	900	5.0	98t	6
3)	Drake, Ariz	201	848	4.2	69t	9
4)	Elliott, Dal.	211	832			5
5)	A. Jones, G.B.	160	823	5.1	77t	7
6)	Montgomery, Chi.	170	760	4.5	80t	4
7)	Sanders, Phi.	132	746			5
8)	Kamara, N.O.	154	723	4.7	49	10
9)	K. Murray, Ariz (QB)	115	712		48	10
10)	*A. Gibson, Was.	141	659	4.7	40	11
11)	Gurley, Atl.	181	645	3.6	35t	9
12)	Murray, N.O.	130	581	4.5	36t	4
13)		125	564	4.5	40	5
14)	Gallman, NY-G	121	561	4.6	60	6
15)	Davis, Car.	137	555	4.1	25	5
16)	*Akers, LA-R	109	528	4.8	61	2
17)	Peterson, Det.	139	508	3.7	27	6
18)	Carson, Sea.	99	505	5.1	29t	5
19)	J. Williams, G.B.	113	473	4.2	25	2
20)	Mostert, S.F.	90	453	5.0	80t	2
21)	Wilson, Sea. (QB)	69	423	6.1	34	1
22)		83	404	4.9	32	1
23)	Jones, NY-G (QB)	55	403	7.3	80	1
24)	T. Hill, N.O. (QB)	73	395	5.4	43	5
25)	Brown, LA-R	90	368	4.1	19	5
26)	*Swift, Det.	77	355	4.6	54	5
27)	Pollard, Dal.	75	339	4.5	42t	2
28)	Mattison, Min.	74	338	4.6	25	1
29)	Hill, Atl.	79	337	4.3	35t	1
30)	McKinnon, S.F.	80	315	3.9	55	5
31)	McKissic, Was.	66	299	4.5	17	1
32)	Hyde, Sea.	77	293	3.8	24t	3
33)	Scott, Phi.	63	292	4.6	56t	1
34)	Wilson, S.F.	68	281	4.1	18	5
35)	, , , , ,	52	276			5
36)	Fournette, T.B.	69	271	3.9	46t	3
37)	Bridgewater, Car. (QB)	40	239	6.0	18t	4
38)	Barber, Was.	85	233	2.7	15	3
39)	McCaffrey, Car.	59	225	3.8	15	5
40)	Patterson, Chi. (WR)	59	211			1
41)	I. Smith, Atl.	44	189	4.3	24	1
42)	*Hurts, Phi. (QB)	35	188	5.4	24	0
43)	Morris, NY-G	40	183	4.6	20	1
44)	K. Johnson, Det.	52		3.5		2
45)	Freeman, NY-G	54		3.2		1
46)	*Hasty, S.F.	39	148		20	1
47)	Samuel, Car. (WR)	29		4.8		2
48)	Cousins, Min. (QB)	24		5.4		0
49)	Trubisky, Chi. (QB)	19		6.8		0
50)	Woods, LA-R (WR)	21	114	5.4	25	2

WEEK 14 / THROUGH SUNDAY, DECEMBER 13, 2020

NFC /	THIRD-AND-ONE RUSHING LE	EADERS		
Rank	Player, Team	Att	FD	Pct
1t)	Jones, T.B.	7	7	100.0
1t)	Barber, Was.	5	5	100.0
1t)	Murray, N.O.	5	5	100.0
1t)	Kamara, N.O.	4	4	100.0
1t)	Montgomery, Chi.	4	4	100.0
6)	J. Williams, G.B.	9	8	88.9
7t)	Brown, LA-R	7	6	85.7
7t)	Wentz, Phi.	7	6	85.7
9t)	Drake, Ariz	10	8	80.0
9t)	Gurley, Atl.	5	4	80.0
11)	Elliott, Dal.	13	10	76.9
12)	T. Hill, N.O.	8	6	75.0
13)	Cook, Min.	12	8	66.7

WEEK 14 / THROUGH SUNDAY, DECEMBER 13, 2020

NFC	/	LEADERS	IN	RECEPTIONS
-----	---	---------	----	------------

NFC	/ LEADERS IN RECEPTIONS					
Rank	Player, Team	Rec	Yards	Avg	Long	TD
1)	Hopkins, Ariz	94	1155	12.3	60	5
2)	D. Adams, G.B.	91	1144	12.6	56t	14
3)	Robinson, Chi.	86	1027	11.9	42	6
4)	Anderson, Car.	83	996	12.0	75t	2
5)	Lockett, Sea.	81	886	10.9	47t	8
6)	Cooper, Dal.	80	942	11.8	58	5
7)	Kupp, LA-R	79	869	11.0	55t	3
8)	Kamara, N.O. (RB)	77	869 699 796	9.1	52t	4
9)	Woods, LA-R	76	796	10.5	56t	5
10)	McLaurin, Was.	73		13.7		3
11)	Metcalf, Sea.	69	1180	17.1	62	10
12)	Ridley, Atl.	67	1029	15.4	63	8
13)	*Jefferson, Min.	65	1078	16.6	71t	7
14t)	*Lamb, Dal.	61	742	12.2	43t	4
14t)	Samuel, Car.	61	585	9.6	35	3
16)	Thielen, Min.	60	760	12.7	51	12
17t)	Hockenson, Det. (TE)	58	657	11.3	51	6
17t)	McKissic, Was. (RB)	58	426	7.3	26	0
19)	Davis, Car. (RB)	57	371	6.5	23	2
20)	M. Jones, Det.	55	667	12.1	27t	6
21)	Gage, Atl.	54	604	11.2	35	2
22t)	J. Jones, Atl.	51	771	15.1	44	3
22t)	M. Evans, T.B.	51	669	13.1	50	11
22t)	Godwin, T.B.	51	587	11.5	44	3
22t)	Schultz, Dal. (TE)	51	510	10.0	28	3
26t)	Moore, Car.	50	924	18.5	74t	4
26t)	*Aiyuk, S.F.	50		13.2	49	4
26t)	Engram, NY-G (TE)	50	526	10.5	53	1
29)	L. Thomas, Was. (TE)	49	469	9.6	30	5
30t)	Gallup, Dal.	46	647	14.1	52	2
30t)	Tonyan, G.B. (TE)	46	533	11.6	45	9
30t)	Ward, Phi.	46	371	8.1	32t	4
30t)	Edmonds, Ariz (RB)	46		7.5	30	3
34t)	Shepard, NY-G	45	416	9.2	29	1
34t)	Fitzgerald, Ariz	45	346	7.7	18	0
34t)	Elliott, Dal. (RB)	45	285	6.3	19t	2
37t)	Sanders, N.O.	44	504	11.5	44	4
37t)	A. Miller, Chi.	44	449	10.2	34	2
39)	Hurst, Atl. (TE)	43	475	11.0	42t	3
	D. Slayton, NY-G	42	629	15.0	41t	3
40t)	*Mooney, Chi.	42	450	10.7	50	3
	Graham, Chi. (TE)	42	357	8.5	29	6
40t)	Montgomery, Chi. (RB)	42	333	7.9	28t	2
44t)	Reynolds, LA-R	40	515	12.9	40t	2
44t)	Thomas, N.O.	40	438	11.0	24	0
	Bourne, S.F.	39	489	12.5	25	1
	Goedert, Phi. (TE)	39	447	11.5	41	3
	Kirk, Ariz	38		13.5		6
48t)	Gronkowski, T.B. (TE)	38	507	13.3	48	5
	A. Jones, G.B. (RB)	38	285	7.5	30	2

WEEK 14 / THROUGH SUNDAY, DECEMBER 13, 2020

NFC / RECEIVING YARDAGE LEADERS

	/ RECEIVING YARDAGE LEADERS					
Rank	Player, Team	Yards	Rec	Avg	Long	TD
1)	Metcalf, Sea.	1180	69	17.1	62	10
2)	Hopkins, Ariz	1155	94	12.3	60	5
3)	D. Adams, G.B.	1144		12.6		14
4)	*Jefferson, Min.	1078	65	16.6	71t	7
5)	Ridley, Atl.	1029	67	15.4	63	8
6)	Robinson, Chi.	1027	86	11.9	42	6
7)	McLaurin, Was.	1001	73	13.7	68t	3
8)	Anderson, Car.	996	83	12.0	75t	2
9)	Cooper, Dal.	942	80	11.8	58	5
10)	Moore, Car.	924	50	18.5	74t	4
11)	Lockett, Sea.	886	81	10.9	47t	8
12)	Kupp, LA-R	869	79	11.0	55t	3
13)	Woods, LA-R	796	76	10.5	56t	5
14)	J. Jones, Atl.	771	51	15.1	44	3
15)	Thielen, Min.	760	60	12.7	51	12
16)	*Lamb, Dal.	742	61	12.2	43t	4
17)	Kamara, N.O. (RB)	699	77	9.1	52t	4
18)	M. Evans, T.B.	669	51	13.1	50	11
19)	M. Jones, Det.	667	55	12.1	27t	6
20)	*Aiyuk, S.F.	660	50	13.2	49	4
21)	Hockenson, Det. (TE)	657	58	11.3	51	6
22)	Gallup, Dal.	647	46	14.1	52	2
23)	D. Slayton, NY-G	629		15.0		3
24)	Gage, Atl.	604		11.2		2
25)	Valdes-Scantling, G.B.	603	31	19.5	78t	5
26)	Godwin, T.B.	587		11.5		3
27)	Samuel, Car.	585	61	9.6	35	3
28)	Amendola, Det.	539	37	14.6	50	0
29)	Tonyan, G.B. (TE)	533	46	11.6	45	9
30)	Engram, NY-G (TE)	526	50	10.5	53	1
31)	Reynolds, LA-R	515	40	12.9	40t	2
32)	Kirk, Ariz	512	38	13.5	80t	6
33)	Schultz, Dal. (TE)	510	51	10.0	28	3
34)	Gronkowski, T.B. (TE)	507	38	13.3	48	5
35)	Sanders, N.O.	504	44	11.5	44	4
36)	Bourne, S.F.	489	39	12.5	25	1
37)	Hurst, Atl. (TE)	475	43	11.0	42t	3
38)	Kittle, S.F. (TE)	474	37	12.8	44t	2
39)	L. Thomas, Was. (TE)	469	49	9.6	30	5
40)	Fulgham, Phi.	467	33	14.2	42t	4
41)	S. Miller, T.B.	462	28	16.5	48t	3
42)	*Mooney, Chi.	450	42	10.7	50	3
43)	A. Miller, Chi.	449	44	10.2	34	2
44)	Goedert, Phi. (TE)	447	39	11.5	41	3
45)	Thomas, N.O.	438	40	11.0	24	0
46)	McKissic, Was. (RB)	426	58	7.3	26	0
47)	Smith, N.O.	423	33	12.8	31	4
48)	Shepard, NY-G	416	45	9.2	29	1
49)	Samuel, S.F.	391	33	11.8	35	1
50)	Higbee, LA-R (TE)	379	34	11.1	39	4

WEEK 14 / THROUGH SUNDAY, DECEMBER 13, 2020

NFC	/ THIRD-DOWN RECEIVING LEAD	ERS				
Rank	Player, Team	Rec	Yards	Avg L	ong I	'D
1)	Samuel, Car.	25	282	11.3	24	1
2)	D. Adams, G.B.	24	327	13.6	49	4
3)	*Lamb, Dal.	21	244	11.6	37	1
4t)	Kupp, LA-R	20	319	16.0	55t	1
4t)	Ridley, Atl.	20	290	14.5	39t	4
4t)	Hopkins, Ariz	20	262	13.1	60	3
7t)	Engram, NY-G (TE)	19	228	12.0	53	0
7t)	Gage, Atl.	19	219	11.5	27	0
9t)	*Jefferson, Min.	17	302	17.8	54	1
9t)	Tate, NY-G	17	205	12.1	39	0
9t)	Hockenson, Det. (TE)	17	188	11.1	35	0
9t)	Kamara, N.O. (RB)	17	113	6.6	21	1
	Woods, LA-R	16	166	10.4	31	2
13t)	McKissic, Was. (RB)	16	133	8.3	26	0
	Anderson, Car.	15	162	10.8	41t	1
15t)	Lockett, Sea.	15	144	9.6	21	0
17t)	M. Jones, Det.	14	212	15.1	27t	2
	Metcalf, Sea.	14	207	14.8	52	1
17t)	Godwin, T.B.	14	195	13.9	44	1
	Smith, N.O.	14	189	13.5	29	1
17t)	Thielen, Min.	14	155	11.1	35	3
17t)	Ward, Phi.	14	130		29t	1
17t)	Shepard, NY-G	14	112	8.0	24	1
17t)	L. Thomas, Was. (TE)	14	109	7.8	15t	2
25t)	Moore, Car.	13	220		57t	1
25t)	McLaurin, Was.	13	164	12.6	33	0
25t)	Cook, N.O. (TE)	13	149	11.5	41t	3
25t)	A. Miller, Chi.	13	136	10.5	28t	1
25t)	M. Evans, T.B.	13	122	9.4	22	4
	Amendola, Det.	12	243	20.3	50	0
30t)	Tonyan, G.B. (TE)	12	162	13.5	25t	3
30t)	Bourne, S.F.	12	134	11.2	20	0
30t)	Robinson, Chi.	12	127	10.6	23	0
30t)	Thomas, N.O.	12	109	9.1	22	0
30t)	Fitzgerald, Ariz	12	82	6.8	11	0
36t)	*Aiyuk, S.F.	11	124	11.3	35	3
	Sanders, N.O.	11	120	10.9	25	1
36t)	Cooper, Dal.	11	117	10.6	32	1
36t)	Edmonds, Ariz (RB)	11	76	6.9	18	1
40t)	Valdes-Scantling, G.B.	10	227	22.7	47	1
40t)	Cook, Min. (RB)	10	130	13.0	50t	1
40t)	Reynolds, LA-R	10	122	12.2	21	0
40t)	Fulgham, Phi.	10	117	11.7	31	2
	Everett, LA-R (TE)	10	113	11.3	23	0
	Reed, S.F. (TE)	10	75	7.5	18t	3
40t)	D. Lewis, NY-G (RB)	10	73	7.3	17	1
47t)	Brown, LA-R (RB)	9	87	9.7	30	0
47t)	Brown, T.B.	9	80	8.9	25	0
47t)	Gallup, Dal.	9	76	8.4	20	0
47t)	Patterson, Chi.	9	51	5.7	9	0

WEEK 14 / THROUGH SUNDAY, DECEMBER 13, 2020

NFC	/ LEADING SCORERS, NONKI	CKERS					
Rank	Player, Team	TD	Rush	Rec	Ret	X2	Pts
1)	Cook, Min. (RB)	15	14	1	0	3	96
2t)	D. Adams, G.B. (WR)	14	0	14	0	0	84
2t)	Kamara, N.O. (RB)	14	10	4	0	0	84
4)	Thielen, Min. (WR)	12	0	12	0	1	74
5t)	M. Evans, T.B. (WR)	11	0	11	0	0	66
5t)	*A. Gibson, Was. (RB)	11	11	0	0	0	66
7t)	Metcalf, Sea. (WR)	10	0	10	0	0	60
7t)	K. Murray, Ariz (QB)	10	10	0	0	0	60
9t)	Carson, Sea. (RB)	9	5	4	0	0	54
9t)	Drake, Ariz (RB)	9	9	0	0	0	54
9t)	Gurley, Atl. (RB)	9	9	0	0	0	54
9t)	A. Jones, G.B. (RB)	9	7	2	0	0	54
9t)	Tonyan, G.B. (TE)	9	0	9	0	0	54
14)	Ridley, Atl. (WR)	8	0	8	0	1	50
15)	Lockett, Sea. (WR)	8	0	8	0	0	48
16)	*Jefferson, Min. (WR)	7	0	7	0	2	46
17)	Elliott, Dal. (RB)	7	5	2	0	1	44
18t)	Davis, Car. (RB)	7	5	2	0	0	42
	Jones, T.B. (RB)	7	6	1	0	0	42
	*Swift, Det. (RB)	7	5	2	0	0	42
	Woods, LA-R (WR)	7	2	5	0	0	42
	Hockenson, Det. (TE)	6	0	6	0	1	38
	Montgomery, Chi. (RB)	6	4	2	0	1	38
	*Aiyuk, S.F. (WR)	6	2	4	0	0	36
	Cook, N.O. (TE)	6	0	6	0	0	36
	Gallman, NY-G (RB)	6	6	0	0	0	36
	Graham, Chi. (TE)	6	0	6	0	0	36
	Henderson, LA-R (RB)	6	5	1	0	0	36
	T. Hill, N.O. (QB)	6	5	1	0	0	36
	M. Jones, Det. (WR)	6	0	6	0	0	36
	Kirk, Ariz (WR)	6	0	6	0	0	36
	McCaffrey, Car. (RB)	6	5	1	0	0	36
	McKinnon, S.F. (RB)	6	5	1	0	0	36
	Dav. Moore, Sea. (WR)	6	0	6	0	0	36
	Peterson, Det. (RB)	6	6	0	0	0	36
	Robinson, Chi. (WR)	6	0	6	0	0	36
	Wilson, S.F. (RB)	6	5	1	0	0	36
38)	Sanders, Phi. (RB)	5	5	0	0	2	34
39)	Cooper, Dal. (WR)	5	0	5	0	1	32
,	Brown, LA-R (RB)	5	5	0	0	0	30
	Gronkowski, T.B. (TE)	5	0	5	0	0	30
	Hopkins, Ariz (WR)	5	0	5	0	0	30
	Samuel, Car. (WR)	5	2	3	0	0	30
	L. Thomas, Was. (TE)	5	0	5	0	0	30
	Valdes-Scantling, G.B.		0	5	0	0	30
	Wentz, Phi. (QB)	5	5	0	0	0	30
	Higbee, LA-R (TE)	4	0	4	0	1	26
	*Lamb, Dal. (WR)	4	0	4	0	1	26
	Prescott, Dal. (QB)	4	3	1	0	1	26
	Ward, Phi. (WR)	4	0	4	0	1	26
/	,	-	-	_	-	_	

NFC / LEADING SCORERS, KICKERS					
Rank Player, Team	PAT	FG	Pct	Long	Pts
1) Koo, Atl.	25/28	33/34	.971	54	124
2) Succop, T.B.	38/41	24/26	.923	50	110
3) Slye, Car.	29/31	26/33	.788	56	107
4) Lutz, N.O.	44/44	20/25	.800	53	104
5) Zuerlein, Dal.	23/26	25/31	.806	59	98
6) Myers, Sea.	43/46	18/18	1.000	61	97
7) Gano, NY-G	18/19	26/27	.963	55	96
8) Hopkins, Was.	27/28	22/29	.759	51	93
9) Crosby, G.B.	47/50	15/15	1.000	57	92
10t) Prater, Det.	33/34	19/26	.731	59	90
10t) Santos, Chi.	27/28	21/23	.913	55	90
12) Z. Gonzalez, Ariz	38/39	16/22	.727	56	86
13) Gould, S.F.	31/32	17/19	.895	52	82
14) D. Bailey, Min.	27/31	12/18	.667	53	63
15) Elliott, Phi.	18/20	13/18	.722	54	57
16) Gay, IndLA-R	13/13	6/8	.750	48	31
17) Nugent, Ariz	2/ 2	4/ 4	1.000	37	14
18) Forbath, CarChiLA-R	4/5	2/ 3	.667	23	10
19) Fry, Atl.	1/ 2	1/ 1	1.000	23	4

NFC / TOUCHBACKS ON KICKOFFS

-11-0 /	1000112110112 011 1120110112	
Rank	Player, Team	TB
1)	Pinion, T.B.	67
2)	Slye, Car.	61
3)	Hopkins, Was.	55
4)	Lutz, N.O.	52
5)	Zuerlein, Dal.	46
6)	D. Bailey, Min.	44
7)	Myers, Sea.	43
8)	Crosby, G.B.	42
9)	Z. Gonzalez, Ariz	36
10)	Elliott, Phi.	35
11)	Wishnowsky, S.F.	34
12)	Santos, Chi.	32
13)	Gano, NY-G	26
14)	Koo, Atl.	23
15)	Gay, IndLA-R	19
16)	Fox, Det.	16
17)	*Hofrichter, Atl.	12
18)	Prater, Det.	5
19t)	Forbath, CarChiLA-R	4
19t)	J. Scott, G.B.	4
21t)	Fry, Atl.	2
21t)	Nugent, Ariz	2
23)	Gould, S.F.	1

WEEK 14 / THROUGH SUNDAY, DECEMBER 13, 2020

NFC / MOST YARDS FROM SCRIMMAGE

NFC .	/ MOST YARDS FROM SCRIMMAC	} E	m - + - 1					D		
- 1	n1	1	Total	_		shing	-		eivi	_
	Player, Team		Att+Rec		Yards		_	Yards		Avg
1)	Cook, Min. (RB)	1674	310		1352		5.0	322	37	8.7
2)	Kamara, N.O. (RB)	1422	231	6.2		154	4.7	699	77	9.1
3)	Metcalf, Sea. (WR)	1180		17.1	0	0		1180		17.1
4)	Hopkins, Ariz (WR)	1155		12.3	0	0		1155		12.3
5)	D. Adams, G.B. (WR)	1144		12.6	0	0		1144		12.6
6)	Elliott, Dal. (RB)	1117		4.4		211	3.9	285	45	6.3
7)	A. Jones, G.B. (RB)	1108	198	5.6		160	5.1	285	38	7.5
8)	Montgomery, Chi. (RB)	1093	212			170	4.5	333	42	7.9
9)	*Jefferson, Min. (WR)	1080		16.4	2	1	2.0	1078		16.6
10)	Jones, T.B. (RB)	1065	208	5.1		180	5.0	165	28	5.9
11)	Ridley, Atl. (WR)	1043		14.9	14	3	4.7	1029		15.4
12)	McLaurin, Was. (WR)	1031		13.7	30		15.0	1001		13.7
13)	Robinson, Chi. (WR)	1026		11.8	-1		-1.0	1027		11.9
14)	Anderson, Car. (WR)	1012		11.8	16	3	5.3	996		12.0
15)	Cooper, Dal. (WR)	963		11.5	21	4	5.3	942		11.8
16)	Drake, Ariz (RB)	951	219	4.3		201	4.2	103	18	5.7
17)	Moore, Car. (WR)	945		18.5	21		21.0	924		18.5
18)	Davis, Car. (RB)	926	194	4.8		137	4.1	371	57	6.5
19)	Woods, LA-R (WR)	910	97		114	21	5.4	796		10.5
20)	Kupp, LA-R (WR)	902		10.9	33	4	8.3	869		11.0
21)	*A. Gibson, Was. (RB)	892	173	5.2		141	4.7	233	32	7.3
22)	Sanders, Phi. (RB)	890	155	5.7		132	5.7	144	23	6.3
23)	Lockett, Sea. (WR)	886		10.9	0	0		886		10.9
24)	*Lamb, Dal. (WR)	802		11.6	60	8	7.5	742		12.2
25)	Thielen, Min. (WR)	775		12.3	15	3	5.0	760		12.7
26)	J. Jones, Atl. (WR)	771	51	15.1	0	0		771	51	15.1
27)	Edmonds, Ariz (RB)	751	129	5.8	404	83	4.9	347	46	7.5
28)	Gurley, Atl. (RB)	743	200	3.7	645	181	3.6	98	19	5.2
29)	Carson, Sea. (RB)	737	129	5.7	505	99	5.1	232	30	7.7
30)	McKissic, Was. (RB)	725	124	5.8	299	66	4.5	426	58	7.3
31)	Samuel, Car. (WR)	724	90	8.0	139	29	4.8	585	61	9.6
32)	*Aiyuk, S.F. (WR)	721	55	13.1	61	5	12.2	660	50	13.2
33)	Henderson, LA-R (RB)	718	140	5.1	564	125	4.5	154	15	10.3
34)	K. Murray, Ariz (QB)	712	115	6.2	712	115	6.2	0	0	
35)	Murray, N.O. (RB)	707	148			130	4.5	126	18	7.0
36)	J. Williams, G.B. (RB)	695	142	4.9	473	113	4.2	222	29	7.7
37)	M. Evans, T.B. (WR)	669	51	13.1	0	0		669	51	13.1
38)	M. Jones, Det. (WR)	667	55	12.1	0	0		667	55	12.1
39)	Hockenson, Det. (TE)	657	58	11.3	0	0		657	58	11.3
40)	*Swift, Det. (RB)	656	112	5.9	355	77	4.6	301	35	8.6
41)	Gallman, NY-G (RB)	649	140	4.6	561	121	4.6	88	19	4.6
42)	Gallup, Dal. (WR)	647	46	14.1	0	0		647	46	14.1
43)	D. Slayton, NY-G (WR)	628	44	14.3	-1	2	-0.5	629	42	15.0
44)	Valdes-Scantling, G.B. (V	VR) 612	34	18.0	9	3	3.0	603	31	19.5
45t)	Mostert, S.F. (RB)	609	106	5.7	453	90	5.0	156	16	9.8
	Peterson, Det. (RB)	609	151	4.0	508	139	3.7	101	12	8.4
47)	Gage, Atl. (WR)	602		10.9	-2		-2.0	604	54	11.2
48)	*Akers, LA-R (RB)	600	115	5.2		109	4.8	72		12.0
49)	Godwin, T.B. (WR)	587		11.5	0	0		587		11.5
50)	Engram, NY-G (TE)	547	55	9.9	21	5	4.2	526		10.5
	÷ , , ,									

WEEK 14 / THROUGH SUNDAY, DECEMBER 13, 2020

NFC .	/ LEADERS IN FIRST DOWNS			
Rank	Player, Team	Rush	Rec	Tot
1)	Cook, Min. (RB)	77	16	93
2)	Kamara, N.O. (RB)	47	31	78
	Elliott, Dal. (RB)	55	17	72
4)	Hopkins, Ariz (WR)	0	64	64
5t)	Hopkins, Ariz (WR) D. Adams, G.B. (WR)	0	58	58
5t)	Montgomery, Chi. (RB)	39	19	58
7t)	Drake, Ariz (RB)	51	4	55
7t)	Montgomery, Chi. (RB) Drake, Ariz (RB) Metcalf, Sea. (WR)	0		55
9t)	A. Jones, G.B. (RB) Robinson, Chi. (WR)	41	13	54
9t)	Robinson, Chi. (WR)	0	54	54
11)	Ridley, Atl. (WR)	1	50	51
12)	Cooper, Dal. (WR)	1	49	50
13t)	Davis, Car. (RB)	31	17	48
13t)	McLaurin, Was. (WR)	2	46	48
15)	Lockett, Sea. (WR)	0	47	47
	Jones, T.B. (RB)	44		46
16t)	K. Murray, Ariz (QB)	46	0	46
16t)	Woods, LA-R (WR)	8	38	46
19t)	Anderson, Car. (WR)	1	44	45
19t)	Henderson, LA-R (RB)	37		45
	*Jefferson, Min. (WR)	0	44	44
22t)	Carson, Sea. (RB)	31	12	43
22t)	*A. Gibson, Was. (RB)	34	9	43
22t)	Gurley, Atl. (RB)	40	3	43
22t)	McKissic, Was. (RB)	20	23	43
22t)	Moore, Car. (WR)	1	42	43
22t)	Thielen, Min. (WR)	0	43	43
28t)	Kupp, LA-R (WR)	3	38	41
	Sanders, Phi. (RB)	34	7	41
30t)	M. Evans, T.B. (WR)	0	40	40
30t)	*Lamb, Dal. (WR)	3	37	40
32t)	*Aiyuk, S.F. (WR)	2	37	39
32t)	Edmonds, Ariz (RB)	20	19	39
32t)	Samuel, Car. (WR)	9	30	39
35)	J. Williams, G.B. (RB)	28	10	38
36t)	Hockenson, Det. (TE)	0	37	37
36t)	M. Jones, Det. (WR)	0	37	37
38t)	Gage, Atl. (WR)	0	36	36
38t)	J. Jones, Atl. (WR)	0	36	36
40t)	Brown, LA-R (RB)	26	9	35
40t)	Murray, N.O. (RB)	30	5	35
42t)	Gallman, NY-G (RB)	30	4	34
42t)	D. Slayton, NY-G (WR)	0	34	34
44t)	Peterson, Det. (RB)	29	4	33
44t)	*Swift, Det. (RB)	21	12	33
46)	Gallup, Dal. (WR)	0	32	32
47)	Godwin, T.B. (WR) T. Hill, N.O. (QB)	0	30	30
		26	3	29
49t)	Amendola, Det. (WR)	1		28
49t)	L. Thomas, Was. (TE)	2	26	28

NFC / LEADING PUNTERS

111 C	/ HEADING TONTERD									_			
										Opp	Ret	In	Net
Rank	Player, Team	No	Yards	Lg	Avg	TB	Blk	Dwn	OB	Ret	Yds	20	Avg
1)	Fox, Det.	48	2378	67	49.5	6	0	9	4	14	76	20	45.5
2)	M. Dickson, Sea.	47	2316	67	49.3	6	0	8	3	19	153	23	43.5
3)	Way, Was.	60	2907	61	48.5	2	0	9	0	29	172	22	44.9
4)	Johnston, Phi.	58	2794	66	48.2	4	0	5	4	37	248	20	42.5
5)	Wishnowsky, S.F.	52	2485	60	47.8	6	1	4	2	19	143	20	41.9
6)	*Charlton, Car.	33	1525	67	46.2	3	0	3	2	14	159	14	39.6
7)	Hekker, LA-R	55	2529	63	46.0	5	0	9	7	19	264	25	39.4
8)	O'Donnell, Chi.	59	2694	64	45.7	5	0	9	2	24	287	25	39.1
9)	Pinion, T.B.	47	2145	62	45.6	2	0	4	9	20	154	15	41.5
10)	J. Scott, G.B.	38	1730	62	45.5	3	1	4	9	14	271	12	35.9
11)	Colquitt, Min.	45	2032	59	45.2	3	2	6	0	28	281	8	36.0
12)	Dixon, NY-G	55	2475	71	45.0	4	1	13	2	21	192	25	39.3
13)	Lee, Ariz	45	1979	58	44.0	2	0	6	1	21	197	16	38.7
14)	Morstead, N.O.	49	2087	58	42.6	2	0	5	3	14	53	21	40.7
15)	*Hofrichter, Atl.	45	1874	56	41.6	2	0	4	4	17	90	14	38.8

NFC / LEADING PUNTERS, NET AVERAGE

										Opp	Ret	In	Net
Rank	Player, Team	No	Yards	Lg	Avg	TB	Blk	Dwn	OB	Ret	Yds	20	Avg
1)	Fox, Det.	48	2378	67	49.5	6	0	9	4	14	76	20	45.5
2)	Way, Was.	60	2907	61	48.5	2	0	9	0	29	172	22	44.9
3)	M. Dickson, Sea.	47	2316	67	49.3	6	0	8	3	19	153	23	43.5
4)	Johnston, Phi.	58	2794	66	48.2	4	0	5	4	37	248	20	42.5
5)	Wishnowsky, S.F.	52	2485	60	47.8	6	1	4	2	19	143	20	41.9
6)	Pinion, T.B.	47	2145	62	45.6	2	0	4	9	20	154	15	41.5
7)	Morstead, N.O.	49	2087	58	42.6	2	0	5	3	14	53	21	40.7
8)	*Charlton, Car.	33	1525	67	46.2	3	0	3	2	14	159	14	39.6
9)	Hekker, LA-R	55	2529	63	46.0	5	0	9	7	19	264	25	39.4
10)	Dixon, NY-G	55	2475	71	45.0	4	1	13	2	21	192	25	39.3
11)	O'Donnell, Chi.	59	2694	64	45.7	5	0	9	2	24	287	25	39.1
12)	*Hofrichter, Atl.	45	1874	56	41.6	2	0	4	4	17	90	14	38.8
13)	Lee, Ariz	45	1979	58	44.0	2	0	6	1	21	197	16	38.7
14)	Colquitt, Min.	45	2032	59	45.2	3	2	6	0	28	281	8	36.0
15)	J. Scott, G.B.	38	1730	62	45.5	3	1	4	9	14	271	12	35.9

NFC / PUNT RETURN LEADERS

Rank	Player, Team	Ret	FC	Yards	Avg	Long	TD
1)	D. Harris, N.O.	17	5	207	12.2	42	0
2)	*Lamb, Dal.	20	5	152	7.6	27	0
3)	S. Sims, Was.	19	16	141	7.4	22	0
4)	Ward, Phi.	17	15	116	6.8	22	0
5)	Kirk, Ariz	20	6	132	6.6	24	0
6)	Webster, LA-R	20	13	110	5.5	15	0

NFC / KICKOFF RETURN LEADERS

Rank	Player, Team	Ret	Yards	Avg	Long	TD
1)	Patterson, Chi.	29	873	30.1	104t	1
2)	Agnew, Det.	20	527	26.4	71	0
3)	Pollard, Dal.	28	685	24.5	67	0
4)	Cooper, Car.	18	430	23.9	38	0
5)	Edmonds, Ariz	18	417	23.2	54	0
6)	D. Johnson, Was.	22	487	22.1	46	0
7)	Scott, Phi.	20	438	21.9	46	0
8)	Powell, Atl.	17	343	20.2	29	0

WEEK 14 / THROUGH SUNDAY, DECEMBER 13, 2020

NFC / LEADERS IN INTERCEPTIONS

NFC / LEADERS IN INTERCEPTIONS					
Rank Player, Team	Int	Yards	Avg	Long	TD
1t) C. Davis, T.B.	4	42	10.5	34	0
1t) Diggs, Sea.	4	32	8.0	32	0
1t) H. Smith, Min.	4	24	6.0	16	0
1t) D. Williams, LA-R	4	21	5.3	19	0
1t) Fuller, Was.	4	0	0.0	0	0
6t) Jackson, Car.	3	110	36.7	66	0
6t) J. Jenkins, N.O.	3	53	17.7	36t	1
6t) *Fuller, LA-R	3	45	15.0	37	0
6t) M. Williams, N.O.	3	37	12.3	20	0
6t) Wreh-Wilson, Atl.	3	26	8.7	23	0
6t) Wilson, Min.	3		7.7		0
6t) Bradberry, NY-G	3	19	6.3	19	0
6t) Kirkpatrick, Ariz	3	13	4.3	13	0
6t) P. Peterson, Ariz	3	7	2.3	7	0
6t) Savage, G.B.	3	4	1.3	4	0
6t) Kendricks, Min.	3	0	0.0	0	0
17t) Baker, Ariz	2	90	45.0	90	0
17t) D. Jones, Atl.	2	84	42.0	67t	1
17t) Edwards, T.B.	2	67	33.5	37	0
17t) Hill, LA-R	2	35	17.5	35t	1
17t) *Diggs, Dal.	2	33	16.5	33	0
17t) Harmon, Det.	2	22	11.0	21	0
17t) Shaqui. Griffin, Sea.	2	20	10.0	16	0
17t) Pierre-Paul, T.B.	2	15	7.5	15	0
17t) Ta. Gipson, Chi.	2	10	5.0	9	0
17t) M. Jenkins, N.O.	2	10	5.0	9	0
17t) Ja. Taylor, S.F.	2	8	4.0	8	0
17t) Warner, S.F.	2	3	1.5	3	0
17t) Whitehead, T.B.	2	2	1.0	2	0
17t) Neal, Sea.	2	1	0.5	1	0
17t) Moreau, Was.	2	0	0.0	0	0
17t) Robinson, N.O.	2	0	0.0	0	0
17t) Verrett, S.F.	2	0	0.0	0	0

	/ LEADERS IN SACKS	
Rank	Player, Team	Sacks
1)	Donald, LA-R (DE)	12.5
2t)	Hendrickson, N.O. (DE)	10.5
2t)	Z. Smith, G.B. (LB)	10.5
4)	Reddick, Ariz (LB) Pierre-Paul, T.B. (LB) J. Adams, Sea. (DB)	10.0
5)	Pierre-Paul, T.B. (LB)	9.5
6t)	J. Adams, Sea. (DB)	8.5
6t) 8)	L. Williams, NY-G (DE)	8.5
8)	Barrett, T.B. (LB)	8.0
9t)	Floyd, LA-R (LB) Hyder, S.F. (DE)	7.5
9t)	Hyder, S.F. (DE)	7.5
9t)		7.5
12t)	Graham, Phi. (DE)	7.0
12t)	R. Okwara, Det. (DE)	7.0
12t)	Sweat, Was. (DE)	7.0
15t)	Cox, Phi. (DT)	6.5
15t)	Jordan, N.O. (DE)	6.5
17t)	Burns, Car. (DE)	6.0
17t)	Onyemata, N.O. (DT)	6.0
	Sweat, Phi. (DE)	6.0
20t)	Barnett, Phi. (DE)	5.5
20t)	Kerrigan, Was. (DE)	5.5
	*Young, Was. (DE)	5.5
23t)	Brockers, LA-R (DE)	5.0
23t)	Dunlap, CinSea. (DE)	5.0
23t)	Gardeck, Ariz (LB)	5.0
23t)	Gary, G.B. (LB)	5.0
23t)	Griffen, DalDet. (DE)	5.0
23t)	Settle, Was. (DT)	5.0
23t)	A. Smith, Dal. (DE)	5.0
23t)	Suh, T.B. (DE)	5.0
23t)	White, T.B. (LB)	5.0
32t)	Hargrave, Phi. (NT)	4.5
32t)	Lawrence, Dal. (DE)	4.5
32t)	J. Reed, Sea. (DT)	4.5
35t)	Davis, N.O. (LB)	4.0
35t)	Edwards, Chi. (DE)	4.0
35t)	Fox, LA-R (DE)	4.0
35t)		4.0
35t)		4.0
	Nichols, Chi. (NT)	4.0
35t)		4.0
	Golden, NY-G-Ariz (LB)	3.5
	Hicks, Chi. (DE)	3.5
	D. Jones, Atl. (LB)	3.5
	Obada, Car. (DE)	3.5
	Odenigbo, Min. (DE)	3.5
	Fackrell, NY-G (LB)	3.0
47t)	C. Harris, Atl. (DE)	3.0
47t)	Haynes, Car. (DE)	3.0
47t)	Hollins, LA-R (LB)	3.0
47t)	Jarrett, Atl. (DT)	3.0
47t)	Jordan, S.F. (DE)	3.0
47t)	Lawrence, NY-G (DT)	3.0
47t)	Lowry, G.B. (DE)	3.0
47t)	Means, Atl. (DE)	3.0
47t)	Oluokun, Atl. (LB)	3.0
47t)	Reeder, LA-R (LB)	3.0
47t)	P. Smith, G.B. (LB)	3.0
47t)	Wagner, Sea. (LB)	3.0
47t)	Wilson, Min. (LB)	3.0
47t)		3.0
47t)	*Wonnum, Min. (DE)	3.0

WEEK 14 / THROUGH SUNDAY, DECEMBER 13, 2020

NFC /	/ FUMBLE RECOVERIES			
Rank	Player, Team	TotRec	OffRec	DefRec
1)	Wentz, Phi.	4	4	0
2t)	Brady, T.B.	3	3	0
2t)	T. Hill, N.O.	3	3	0
2t)	Jones, NY-G	3	3	0
2t)	Kamara, N.O.	3	3	0
2t)	Tuioti-Mariner, Atl.	3	1	2
7t)	Boston, Car.	2	0	2
7t)	Brees, N.O.	2	2	0
7t)	*Callaway, N.O.	2	0	2
7t)	*Chinn, Car.	2	0	2
7t)	David, T.B.	2	0	2
7t)	Elliott, Dal.	2	2	0
7t)	Floyd, LA-R	2	0	2
7t)	Foles, Chi.	2	2	0
7t)	Gray, N.O.	2	2	0
7t)	M. Harris, S.F.	2	0	2
7t)	*Hartsfield, Car.	2	0	2
7t)	Haynes, Car.	2	0	2
7t)	Hill, LA-R	2	0	2
7t)	*Hurts, Phi.	2	2	0
	Kelce, Phi.	2	2	0
7t)	K. Mack, Chi.	2	0	2
7t)	McLeod, Phi.	2	0	2
7t)	*Metellus, Min.	2	1	1
7t)	A. Miller, Chi.	2	2	0
7t)	Dav. Moore, Sea.	2	2	0
7t)	K. Murray, Ariz	2	2	0
7t)	Obada, Car.	2	0	2
7t)	Pierre-Paul, T.B.	2	0	2
	Reynolds, LA-R	2	2	0
7t)	Sherfield, Ariz	2	0	2
7t)	S. Sims, Was.	2	2	0
7t)	Smith, N.O.	2	2	0
	Z. Smith, G.B.	2	0	2
	*Swain, Sea.	2	1	1
7t)	Trubisky, Chi.	2	2	0
7t)	P. Williams, N.O.	2	0	2
,	D. Wilson, Dal.	2	0	2
	Wilson, Min.	2	0	2
	*Wright, Was.	2	2	0
		2	0	2
7t)	Wright, Sea.	2	0	2

WEEK 14 / THROUGH SUNDAY, DECEMBER 13, 2020

NFC /	OFFENSIVE FUMBLE RECOVERI	ES					
Rank	Player, Team	Ret	Yards	Avg	Long	TD	
1)	Wentz, Phi.	4	0	0.0	0	0	
2t)	Brady, T.B.	3	0	0.0	0	0	
2t)	T. Hill, N.O.	3	0	0.0	0	0	
2t)	Jones, NY-G	3	0	0.0	0	0	
2t)	Kamara, N.O.	3	0	0.0	0	0	
6t)	Brees, N.O.	2	0	0.0	0	0	
6t)	Elliott, Dal.	2	0	0.0	0	0	
6t)	Foles, Chi.	2	0	0.0	0	0	
6t)	Gray, N.O.	2	0	0.0	0	0	
6t)	*Hurts, Phi.	2	0	0.0	0	0	
c. \	** 1 P1 '	_	_	0 0	•	_	

NFC / DEFENSIVE FUMBLE RECOVERIES

Player, Team	Ret	Yards	Avg	Long	TD
Obada, Car.	2	54	27.0	54	0
McLeod, Phi.	2	50	25.0	53t	1
*Chinn, Car.	2	45	22.5	28t	2
Hill, LA-R	2	20	10.0	20t	1
Wilson, Min.	2	7	3.5	4	0
Pierre-Paul, T.B.	2	6	3.0	6	0
Haynes, Car.	2	1	0.5	1	0
Tuioti-Mariner, Atl.	2	1	0.5	1	0
Boston, Car.	2	0	0.0	0	0
*Callaway, N.O.	2	0	0.0	0	0
David, T.B.	2	0	0.0	0	0
Floyd, LA-R	2		0.0	0	0
M. Harris, S.F.	2	0	0.0	0	0
*Hartsfield, Car.	2	0	0.0	0	0
K. Mack, Chi.	2	0	0.0	0	0
Sherfield, Ariz	2	0	0.0	0	0
Z. Smith, G.B.	2	0	0.0	0	0
P. Williams, N.O.	2	0	0.0	0	0
D. Wilson, Dal.	2	0	0.0	0	0
Wright, Sea.	2	0	0.0	0	0
	McLeod, Phi. *Chinn, Car. Hill, LA-R Wilson, Min. Pierre-Paul, T.B. Haynes, Car. Tuioti-Mariner, Atl. Boston, Car. *Callaway, N.O. David, T.B. Floyd, LA-R M. Harris, S.F. *Hartsfield, Car.	Obada, Car. 2 McLeod, Phi. 2 *Chinn, Car. 2 Hill, LA-R 2 Wilson, Min. 2 Pierre-Paul, T.B. 2 Haynes, Car. 2 Tuioti-Mariner, Atl. 2 Boston, Car. 2 *Callaway, N.O. 2 David, T.B. 2 Floyd, LA-R 2 M. Harris, S.F. 2 *Hartsfield, Car. 2 K. Mack, Chi. 3 Sherfield, Ariz 2 Z. Smith, G.B. 2 P. Williams, N.O. 2 D. Wilson, Dal. 2	Obada, Car. 2 54 McLeod, Phi. 2 50 *Chinn, Car. 2 45 Hill, LA-R 2 20 Wilson, Min. 2 7 Pierre-Paul, T.B. 2 6 Haynes, Car. 2 1 Tuioti-Mariner, Atl. 2 1 Boston, Car. 2 0 *Callaway, N.O. 2 0 David, T.B. 2 0 Floyd, LA-R 2 0 M. Harris, S.F. 2 0 *Hartsfield, Car. 2 0 K. Mack, Chi. 2 0 Sherfield, Ariz 2 0 Z. Smith, G.B. 2 0 P. Williams, N.O. 2 0 D. Wilson, Dal. 2 0	Obada, Car. 2 54 27.0 McLeod, Phi. 2 50 25.0 *Chinn, Car. 2 45 22.5 Hill, LA-R 2 20 10.0 Wilson, Min. 2 7 3.5 Pierre-Paul, T.B. 2 6 3.0 Haynes, Car. 2 1 0.5 Tuioti-Mariner, Atl. 2 1 0.5 Boston, Car. 2 0 0.0 *Callaway, N.O. 2 0 0.0 David, T.B. 2 0 0.0 Floyd, LA-R 2 0 0.0 M. Harris, S.F. 2 0 0.0 *Hartsfield, Car. 2 0 0.0 K. Mack, Chi. 2 0 0.0 Sherfield, Ariz 2 0 0.0 Z. Smith, G.B. 2 0 0.0 D. Williams, N.O. 2 0 0.0 D. Wilson, Dal. 2 0 0.0	Obada, Car. 2 54 27.0 54 McLeod, Phi. 2 50 25.0 53t *Chinn, Car. 2 45 22.5 28t Hill, LA-R 2 20 10.0 20t Wilson, Min. 2 7 3.5 4 Pierre-Paul, T.B. 2 6 3.0 6 Haynes, Car. 2 1 0.5 1 Tuioti-Mariner, Atl. 2 1 0.5 1 Boston, Car. 2 0 0.0 0 *Callaway, N.O. 2 0 0.0 0 David, T.B. 2 0 0.0 0 Floyd, LA-R 2 0 0.0 0 *Hartsfield, Car. 2 0 0.0 0 *Hartsfield, Ariz 2 0 0.0 0 Sherfield, Ariz 2 0 0.0 0 Z. Smith, G.B. 2 0 0.0 0 D. Williams, N.O. 2 0 0.0 0

NFL / LEADING PASSERS							
			Pct		Avg	Pct	Pct Rating
Player, Team		Comp	_	Yds	Gain TD	TD Long Int	Int Points
Rodgers, G.B.	448		69.6		8.23 39	8.7 78t 4	0.9 119.7
Mahomes, K.C.	497 298		68.4 73.5		8.47 33	6.6 75t 5 6.0 52t 3	1.0 112.3
Brees, N.O. Watson, Hou.	431		68.9		7.37 18 8.73 25	5.8 77t 6	1.0 110.0 1.4 109.4
Wilson, Sea.	463		70.4		7.96 36	7.8 62 12	2.6 109.0
Tannehill, Ten.	403		65.8		7.96 28	6.9 73t 5	1.2 108.0
J. Allen, Buf.	471		68.6		7.73 28	5.9 49 9	1.9 103.3
Cousins, Min.	400		67.5		8.24 27	6.8 71t 12	3.0 102.7
Carr, L.V.	440	300	68.2	3343	7.60 24	5.5 72t 7	1.6 102.1
Prescott, Dal.	222	151	68.0	1856	8.36 9	4.1 58 4	1.8 99.6
Mayfield, Cle.	327	205	62.7	2442	7.47 21	6.4 75t 7	2.1 97.9
Rivers, Ind.	454		68.1		7.72 20	4.4 55 9	2.0 97.4
Brady, T.B.	497		64.8		7.03 30	6.0 50 11	2.2 96.3
Bridgewater, Car.	406		70.7		7.64 14	3.4 75t 8	2.0 96.1
*Tagovailoa, Mia.	184 521		62.0		6.60 9	4.9 35 1 5.6 84t 9	0.5 95.2 1.7 94.9
Roethlisberger, Pit. Stafford, Det.	462		66.2 63.9		6.32 29 7.62 22	4.8 73 9	1.7 94.9 1.9 94.8
K. Murray, Ariz	461		67.0		7.02 22	5.0 80t 10	2.2 94.7
*Herbert, LA-C	499		66.3		6.95 25	5.0 72t 10	2.0 94.7
Trubisky, Chi.	199		63.8		6.71 13	6.5 35 5	2.5 94.5
Jackson, Bal.	293		63.8		7.01 17	5.8 47 7	2.4 93.9
Minshew, Jac.	298	194	65.1	2033	6.82 14	4.7 51 5	1.7 93.4
Fitzpatrick, Mia.	254	174	68.5	1909	7.52 12	4.7 70 8	3.1 93.1
Goff, LA-R	475		68.2		7.39 18	3.8 56t 11	2.3 92.7
*Burrow, Cin.	404		65.3		6.65 13	3.2 67 5	1.2 89.8
Ryan, Atl.	498		63.7		7.35 19	3.8 63 11	2.2 89.3
Mullens, S.F.	290		65.5		7.65 10	3.4 49 10	3.4 85.7
Dalton, Dal.	223		65.5		6.01 9	4.0 54t 6	2.7 83.9
Foles, Chi. Smith, Was.	311 220		65.0 66.4		5.95 10 6.45 4	3.2 50 8 1.8 68t 6	2.6 81.0 2.7 79.0
Newton, N.E.	301		66.1		7.22 5	1.7 50 10	3.3 78.9
Jones, NY-G	382		62.6		6.45 8	2.1 53 9	2.4 78.2
Lock, Den.	323		57.3		6.80 13	4.0 61 13	4.0 74.8
Wentz, Phi.	437		57.4		6.00 16	3.7 59 15	3.4 72.8
Darnold, NY-J	267	156	58.4	1560	5.84 5	1.9 69t 9	3.4 67.3
NFL / LEADING PASSERS, R	ANKS						
		G	Pct	77-J	Avg	Pct	Pct Rating
Player, Team	Att	Comp	Comp	Yds 3+	Gain TD	TD Long Int	Int Points
Player, Team Rodgers, G.B.	Att	9	Comp 4	3t	Gain TD 5 1	TD Long Int 1 3t	Int Points 2 1
Player, Team Rodgers, G.B. Mahomes, K.C.	Att 12 4t	9 2	Comp 4 8	3t 1	Gain TD	TD Long Int 1 3t 5 5t	Int Points 2 1 3 2
Player, Team Rodgers, G.B.	Att	9	Comp 4	3t	Gain TD 5 1 2 3	TD Long Int 1 3t	Int Points 2 1
Player, Team Rodgers, G.B. Mahomes, K.C. Brees, N.O.	Att 12 4t 25t	9 2 21	Comp 4 8 1	3t 1 24	Gain TD 5 1 2 3 17 17t	TD Long Int	Int Points 2 1 3 2 4 3
Player, Team Rodgers, G.B. Mahomes, K.C. Brees, N.O. Watson, Hou.	Att 12 4t 25t 15	9 2 21 13	Comp 4 8 1 5	3t 1 24 2	Gain TD 5 1 2 3 17 17t 1 9t	TD Long Int	Int Points 2 1 3 2 4 3 7 4
Player, Team Rodgers, G.B. Mahomes, K.C. Brees, N.O. Watson, Hou. wilson, Sea. Tannehill, Ten. J. Allen, Buf.	Att 12 4t 25t 15 8	9 2 21 13 4 17 6	Comp 4 8 1 5 3	3t 1 24 2 3t 16 6	Gain TD 5 1 2 3 17 17t 1 9t 7 2 6 6t 8 6t	TD Long Int 1 3t 5 5t 8 2 12 10t 2 32t 3 5t 10 19t	Int Points 2 1 3 2 4 3 7 4 26 5 6 6 12 7
Player, Team Rodgers, G.B. Mahomes, K.C. Brees, N.O. Watson, Hou. Wilson, Sea. Tannehill, Ten. J. Allen, Buf. Cousins, Min.	Att 12 4t 25t 15 8 18 7	9 2 21 13 4 17 6	Comp 4 8 1 5 3 19 6 13	3t 1 24 2 3t 16 6	Gain TD 5 1 2 3 17 17t 1 9t 7 2 6 6t 8 6t 4 8	TD Long Int 1 3t 5 5t 8 2 12 10t 2 32t 3 5t 10 19t 4 32t	Int Points 2 1 3 2 4 3 7 4 26 5 6 6 12 7 29 8
Player, Team Rodgers, G.B. Mahomes, K.C. Brees, N.O. Watson, Hou. Wilson, Sea. Tannehill, Ten. J. Allen, Buf. Cousins, Min. Carr, L.V.	Att 12 4t 25t 15 8 18 7 19	9 2 21 13 4 17 6 16	Comp 4 8 1 5 3 19 6 13	3t 1 24 2 3t 16 6 13	Gain TD 5 1 2 3 17 17t 1 9t 7 2 6 6t 8 6t 4 8 13 11	TD Long Int 1 3t 5 5t 8 2 12 10t 2 32t 3 5t 10 19t 4 32t 14 13t	Int Points 2 1 3 2 4 3 7 4 26 5 6 6 12 7 29 8 8 9
Player, Team Rodgers, G.B. Mahomes, K.C. Brees, N.O. Watson, Hou. Wilson, Sea. Tannehill, Ten. J. Allen, Buf. Cousins, Min. Carr, L.V. Prescott, Dal.	Att 12 4t 25t 15 8 18 7 19 13	9 2 21 13 4 17 6 16 12 31	Comp 4 8 1 5 3 19 6 13 10 12	3t 1 24 2 3t 16 6 13 12	Gain TD 5 1 2 3 17 17t 1 9t 7 2 6 6t 8 6t 4 8 13 11 3 29t	TD Long Int 1 3t 5 5t 8 2 12 10t 2 32t 3 5t 10 19t 4 32t 14 13t 22 3t	Int Points 2 1 3 2 4 3 7 4 26 5 6 6 12 7 29 8 8 9 11 10
Player, Team Rodgers, G.B. Mahomes, K.C. Brees, N.O. Watson, Hou. Wilson, Sea. Tannehill, Ten. J. Allen, Buf. Cousins, Min. Carr, L.V. Prescott, Dal. Mayfield, Cle.	Att 12 4t 25t 15 8 18 7 19 13 32 21	9 2 21 13 4 17 6 16 12 31 22	Comp 4 8 1 5 3 19 6 13 10 12 30	3t 1 24 2 3t 16 6 13 12 29 21	Gain TD 5 1 2 3 17 17t 1 9t 7 2 6 6t 8 6t 4 8 13 11 3 29t 15 14	TD Long Int 1 3t 5 5t 8 2 12 10t 2 32t 3 5t 10 19t 4 32t 14 13t 22 3t 7 13t	Int Points 2
Player, Team Rodgers, G.B. Mahomes, K.C. Brees, N.O. Watson, Hou. Wilson, Sea. Tannehill, Ten. J. Allen, Buf. Cousins, Min. Carr, L.V. Prescott, Dal. Mayfield, Cle. Rivers, Ind.	Att 12 4t 25t 15 8 18 7 19 13 32 21	9 2 21 13 4 17 6 16 12 31 22 10t	Comp 4 8 1 5 3 19 6 13 10 12 30 11	3t 1 24 2 3t 16 6 13 12 29 21 9	Gain TD 5 1 2 3 17 17t 1 9t 7 2 6 6t 8 6t 4 8 13 11 3 29t 15 14 9 15	TD Long Int 1 3t 5 5t 8 2 12 10t 2 32t 3 5t 10 19t 4 32t 14 13t 22 3t 7 13t 21 19t	Int Points 2 1 3 2 4 3 7 4 26 5 6 6 12 7 29 8 8 9 11 10 17 11 15 12
Player, Team Rodgers, G.B. Mahomes, K.C. Brees, N.O. Watson, Hou. Wilson, Sea. Tannehill, Ten. J. Allen, Buf. Cousins, Min. Carr, L.V. Prescott, Dal. Mayfield, Cle. Rivers, Ind. Brady, T.B.	Att 12 4t 25t 15 8 18 7 19 13 32 21 11 4t	9 2 21 13 4 17 6 16 12 31 22 10t	Comp 4 8 1 5 3 19 6 13 10 12 30 11 25	3t 1 24 2 3t 16 6 13 12 29 21 9	Gain TD 5 1 2 3 17 17t 1 9t 7 2 6 6t 8 6t 4 8 13 11 3 29t 15 14 9 15 20 4	TD Long Int 1 3t 5 5t 8 2 12 10t 2 32t 3 5t 10 19t 4 32t 14 13t 22 3t 7 13t 21 19t 9 29t	Int Points 2 1 3 2 4 3 7 4 26 5 6 6 12 7 29 8 8 9 11 10 17 11 15 12 20 13
Player, Team Rodgers, G.B. Mahomes, K.C. Brees, N.O. Watson, Hou. Wilson, Sea. Tannehill, Ten. J. Allen, Buf. Cousins, Min. Carr, L.V. Prescott, Dal. Mayfield, Cle. Rivers, Ind. Brady, T.B. Bridgewater, Car.	Att 12 4t 25t 15 8 18 7 19 13 32 21 11 4t	9 2 21 13 4 17 6 16 12 31 22 10t 7	Comp 4 8 1 5 3 19 6 13 10 12 30 11 25 2	3t 1 24 2 3t 16 6 13 12 29 21 9 10	Gain TD 5 1 2 3 17 17t 1 9t 7 2 6 6t 8 6t 4 8 13 11 3 29t 15 14 9 15 20 4 11 21t	TD Long Int 1 3t 5 5t 8 2 12 10t 2 32t 3 5t 10 19t 4 32t 14 13t 22 3t 7 13t 21 19t 9 29t 28t 16t	Int Points 2 1 3 2 4 3 7 4 26 5 6 6 6 12 7 29 8 8 9 11 10 17 11 15 12 20 13 14 14
Player, Team Rodgers, G.B. Mahomes, K.C. Brees, N.O. Watson, Hou. Wilson, Sea. Tannehill, Ten. J. Allen, Buf. Cousins, Min. Carr, L.V. Prescott, Dal. Mayfield, Cle. Rivers, Ind. Brady, T.B. Bridgewater, Car. *Tagovailoa, Mia.	Att 12 4t 25t 15 8 18 7 19 13 32 21 11 4t	9 2 21 13 4 17 6 16 12 31 22 10t 7 15 35	Comp 4 8 1 5 3 19 6 13 10 12 30 11 25 2 32	3t 1 24 2 3t 16 6 13 12 29 21 9 10 17 35	Gain TD 5 1 2 3 17 17t 1 9t 7 2 6 6t 8 6t 4 8 13 11 3 29t 15 14 9 15 20 4 11 21t 28 29t	TD Long Int 1 3t 5 5t 8 2 12 10t 2 32t 3 5t 10 19t 4 32t 14 13t 22 3t 7 13t 21 19t 9 29t 28t 16t 17 1	Int Points 2 1 3 2 4 3 7 4 26 5 6 6 12 7 29 8 8 9 11 10 17 11 15 12 20 13 14 14 1 15
Player, Team Rodgers, G.B. Mahomes, K.C. Brees, N.O. Watson, Hou. Wilson, Sea. Tannehill, Ten. J. Allen, Buf. Cousins, Min. Carr, L.V. Prescott, Dal. Mayfield, Cle. Rivers, Ind. Brady, T.B. Bridgewater, Car.	Att 12 4t 25t 15 8 18 7 19 13 32 21 11 4t	9 2 21 13 4 17 6 16 12 31 22 10t 7	Comp 4 8 1 5 3 19 6 13 10 12 30 11 25 2	3t 1 24 2 3t 16 6 13 12 29 21 9 10	Gain TD 5 1 2 3 17 17t 1 9t 7 2 6 6t 8 6t 4 8 13 11 3 29t 15 14 9 15 20 4 11 21t	TD Long Int 1 3t 5 5t 8 2 12 10t 2 32t 3 5t 10 19t 4 32t 14 13t 22 3t 7 13t 21 19t 9 29t 28t 16t	Int Points 2 1 3 2 4 3 7 4 26 5 6 6 6 12 7 29 8 8 9 11 10 17 11 15 12 20 13 14 14
Player, Team Rodgers, G.B. Mahomes, K.C. Brees, N.O. Watson, Hou. Wilson, Sea. Tannehill, Ten. J. Allen, Buf. Cousins, Min. Carr, L.V. Prescott, Dal. Mayfield, Cle. Rivers, Ind. Brady, T.B. Bridgewater, Car. *Tagovailoa, Mia. Roethlisberger, Pit.	Att 12 4t 25t 15 8 18 7 19 13 32 21 11 4t 6 35	9 2 21 13 4 17 6 16 12 31 22 10t 7 15 35	Comp 4 8 1 5 3 19 6 13 10 12 30 11 25 2 32 17	3t 1 24 2 3t 16 6 13 12 29 21 9 10 17 35	Gain TD 5 1 2 3 17 17t 1 9t 7 2 6 6t 8 6t 4 8 13 11 3 29t 15 14 9 15 20 4 11 21t 28 29t 31 5	TD Long Int 1 3t 5 5t 8 2 12 10t 2 32t 3 5t 10 19t 4 32t 14 13t 22 3t 7 13t 21 19t 9 29t 28t 16t 17 1 13 19t	Int Points 2 1 3 2 4 3 7 4 26 5 6 6 6 12 7 29 8 8 9 11 10 17 11 15 12 20 13 14 14 1 15 10 16
Player, Team Rodgers, G.B. Mahomes, K.C. Brees, N.O. Watson, Hou. Wilson, Sea. Tannehill, Ten. J. Allen, Buf. Cousins, Min. Carr, L.V. Prescott, Dal. Mayfield, Cle. Rivers, Ind. Brady, T.B. Bridgewater, Car. *Tagovailoa, Mia. Roethlisberger, Pit. Stafford, Det.	Att 12 4t 25t 15 8 18 7 19 13 32 21 11 4t 16 35	9 2 21 13 4 17 6 16 12 31 22 10t 7 15 35 1	Comp 4 8 1 5 3 19 6 13 10 12 30 11 25 2 32 17 26	3t 1 24 2 3t 16 6 13 12 29 21 9 10 17 35 14 7	Gain TD 5 1 2 3 17 17t 1 9t 7 2 6 6t 8 6t 4 8 13 11 3 29t 15 14 9 15 20 4 11 21t 28 29t 31 5 12 13	TD Long Int 1 3t 5 5t 8 2 12 10t 2 32t 3 5t 10 19t 4 32t 14 13t 22 3t 7 13t 21 19t 9 29t 28t 16t 17 1 13 19t 18 19t	Int Points 2 1 3 2 4 3 7 4 26 5 6 6 6 12 7 29 8 8 9 11 10 17 11 15 12 20 13 14 14 1 15 10 16 13 17
Player, Team Rodgers, G.B. Mahomes, K.C. Brees, N.O. Watson, Hou. Wilson, Sea. Tannehill, Ten. J. Allen, Buf. Cousins, Min. Carr, L.V. Prescott, Dal. Mayfield, Cle. Rivers, Ind. Brady, T.B. Bridgewater, Car. *Tagovailoa, Mia. Roethlisberger, Pit. Stafford, Det. K. Murray, Ariz *Herbert, LA-C Trubisky, Chi.	Att 12 4t 25t 15 8 18 7 19 13 32 21 11 4t 16 35 1 9 10 2	9 2 21 13 4 17 6 16 12 31 22 10t 7 15 35 1 14 10t 3	Comp 4 8 1 5 3 19 6 13 10 12 30 11 25 2 17 26 14 16 28	3t 1 24 2 3t 16 6 13 12 29 21 9 10 17 35 14 7 15 11 34	Gain TD 5 1 2 3 17 17t 1 9t 7 2 6 6t 8 6t 4 8 13 11 3 29t 15 14 9 15 20 4 11 21t 28 29t 31 5 12 13 22 12 23 9t 26 23t	TD Long Int 1 3t 5 5t 8 2 12 10t 2 32t 3 5t 10 19t 4 32t 14 13t 22 3t 7 13t 21 19t 9 29t 28t 16t 17 1 13 19t 18 19t 16 25t 15 25t 6 5t	Int Points 2
Player, Team Rodgers, G.B. Mahomes, K.C. Brees, N.O. Watson, Hou. Wilson, Sea. Tannehill, Ten. J. Allen, Buf. Cousins, Min. Carr, L.V. Prescott, Dal. Mayfield, Cle. Rivers, Ind. Brady, T.B. Bridgewater, Car. *Tagovailoa, Mia. Roethlisberger, Pit. Stafford, Det. K. Murray, Ariz *Herbert, LA-C Trubisky, Chi. Jackson, Bal.	Att 12 4t 25t 15 8 18 7 19 13 32 21 11 4t 16 35 1 9 10 2 34 27	9 2 21 13 4 17 6 16 12 31 22 10t 7 15 35 1 14 10t 3	Comp 4 8 1 5 3 19 6 13 10 12 30 11 25 2 32 17 26 14 16 28 27	3t 1 24 2 3t 16 6 13 12 29 21 9 10 17 35 14 7 15 11 34 26	Gain TD 5 1 2 3 17 17t 1 9t 7 2 6 6t 8 6t 4 8 13 11 3 29t 15 14 9 15 20 4 11 21t 28 29t 31 5 12 13 22 12 23 9t 26 23t 21 19	TD Long Int 1 3t 5 5t 8 2 12 10t 2 32t 3 5t 10 19t 4 32t 14 13t 22 3t 7 13t 21 19t 9 29t 28t 16t 17 1 13 19t 18 19t 18 19t 16 25t 15 25t 6 5t 11 13t	Int Points 2 1 3 2 4 3 7 4 26 5 6 6 12 7 29 8 8 9 11 10 17 11 15 12 20 13 14 14 1 15 10 16 13 17 18 18 16 19 24 20 23 21
Player, Team Rodgers, G.B. Mahomes, K.C. Brees, N.O. Watson, Hou. Wilson, Sea. Tannehill, Ten. J. Allen, Buf. Cousins, Min. Carr, L.V. Prescott, Dal. Mayfield, Cle. Rivers, Ind. Brady, T.B. Bridgewater, Car. *Tagovailoa, Mia. Roethlisberger, Pit. Stafford, Det. K. Murray, Ariz *Herbert, LA-C Trubisky, Chi. Jackson, Bal. Minshew, Jac.	Att 12 4t 25t 18 7 19 13 32 21 11 4t 16 35 1 9 10 2 34 27 25t	9 2 21 13 4 17 6 16 12 31 22 10t 7 15 35 1 14 10t 3 3 4 27 25	Comp 4 8 1 5 3 19 6 13 10 12 30 11 25 2 32 17 26 14 16 28 27 23	3t 1 24 2 3t 16 6 13 12 29 21 9 10 17 35 14 7 15 11 34 26 27	Gain TD 5 1 2 3 17 17t 1 9t 7 2 6 6t 8 6t 4 8 13 11 3 29t 15 14 9 15 20 4 11 21t 28 29t 31 5 12 13 22 12 23 9t 26 23t 21 19 24 21t	TD Long Int 1	Int Points 2 1 3 2 4 3 7 4 26 5 6 6 12 7 29 8 8 9 11 10 17 11 15 12 20 13 14 14 1 15 10 16 13 17 18 18 16 19 24 20 23 21 9 22
Player, Team Rodgers, G.B. Mahomes, K.C. Brees, N.O. Watson, Hou. Wilson, Sea. Tannehill, Ten. J. Allen, Buf. Cousins, Min. Carr, L.V. Prescott, Dal. Mayfield, Cle. Rivers, Ind. Brady, T.B. Bridgewater, Car. *Tagovailoa, Mia. Roethlisberger, Pit. Stafford, Det. K. Murray, Ariz *Herbert, LA-C Trubisky, Chi. Jackson, Bal. Minshew, Jac. Fitzpatrick, Mia.	Att 12 4t 25t 18 7 19 13 32 21 11 4t 16 35 1 9 10 2 34 27 25t	9 2 21 13 4 17 6 16 12 31 22 10t 7 15 35 1 14 10t 3 4 27 25 29	Comp 4 8 1 5 3 19 6 13 10 12 30 11 25 2 32 17 26 14 16 28 27 23 7	3t 1 24 2 3t 16 6 13 12 29 21 9 10 17 35 14 7 15 11 34 26 27 28	Gain TD 5 1 2 3 17 17t 1 9t 7 2 6 6t 8 6t 4 8 13 11 3 29t 15 14 9 15 20 4 11 21t 28 29t 31 5 12 13 22 12 23 9t 26 23t 21 19 24 21t 14 26	TD Long Int 1	Int Points 2
Player, Team Rodgers, G.B. Mahomes, K.C. Brees, N.O. Watson, Hou. Wilson, Sea. Tannehill, Ten. J. Allen, Buf. Cousins, Min. Carr, L.V. Prescott, Dal. Mayfield, Cle. Rivers, Ind. Brady, T.B. Bridgewater, Car. *Tagovailoa, Mia. Roethlisberger, Pit. Stafford, Det. K. Murray, Ariz *Herbert, LA-C Trubisky, Chi. Jackson, Bal. Minshew, Jac. Fitzpatrick, Mia. Goff, LA-R	Att 12 4t 25t 18 7 19 13 32 21 11 4t 35 1 9 10 23 4 27 25t 30 6	9 2 21 13 4 17 6 16 12 31 22 10t 7 15 35 1 14 10t 3 3 4 27 25 29 5	Comp 4 8 1 5 3 19 6 13 10 12 30 11 25 2 32 17 26 14 16 28 27 23 7 9	3t 1 24 2 3t 16 6 13 12 29 21 9 10 17 35 14 7 15 11 34 26 27 28 8	Gain TD 5 1 2 3 17 17t 1 9t 7 2 6 6 6t 8 6t 4 8 13 11 3 29t 15 14 9 15 20 4 11 21t 28 29t 31 5 12 13 22 12 23 9t 26 23t 21 19 24 21t 14 26 16 17t	TD Long Int 1 3t 5 5t 8 2 12 10t 2 32t 3 5t 10 19t 4 32t 14 13t 22 3t 7 13t 21 19t 9 29t 28t 16t 17 1 13 19t 18 19t 16 25t 15 25t 6 5t 11 13t 20 5t 19 16t 26 29t	Int Points 2 1 3 2 4 3 7 4 26 5 6 6 12 7 29 8 8 9 11 10 17 11 15 12 20 13 14 14 1 15 10 16 13 17 18 18 16 19 24 20 23 21 9 22 30 23 21 24
Player, Team Rodgers, G.B. Mahomes, K.C. Brees, N.O. Watson, Hou. Wilson, Sea. Tannehill, Ten. J. Allen, Buf. Cousins, Min. Carr, L.V. Prescott, Dal. Mayfield, Cle. Rivers, Ind. Brady, T.B. Bridgewater, Car. *Tagovailoa, Mia. Roethlisberger, Pit. Stafford, Det. K. Murray, Ariz *Herbert, LA-C Trubisky, Chi. Jackson, Bal. Minshew, Jac. Fitzpatrick, Mia. Goff, LA-R *Burrow, Cin.	Att 12 4t 25t 18 7 19 13 32 21 11 4t 16 35 1 9 10 2 34 27 25t 30 6 17	9 2 21 13 4 17 6 16 12 31 22 10t 7 15 35 1 14 10t 3 3 4 27 25 29 5 18	Comp 4 8 1 5 3 19 6 13 10 12 30 11 25 2 32 17 26 14 16 28 27 23 7 9 22	3t 1 24 2 3t 16 13 12 29 21 9 10 17 35 14 7 15 11 34 26 27 28 8 18	Gain TD 5 1 2 3 17 17t 1 9t 7 2 6 6 6t 8 6t 4 8 13 11 3 29t 15 14 9 15 20 4 11 21t 28 29t 31 5 12 13 22 12 23 9t 26 23t 21 19 24 21t 14 26 16 17t 27 23t	TD Long Int 1	Int Points 2 1 3 2 4 3 7 4 26 5 6 6 6 12 7 29 8 8 9 11 10 17 11 15 12 20 13 14 14 1 15 10 16 13 17 18 18 16 19 24 20 23 21 9 22 30 23 21 24 5 25
Player, Team Rodgers, G.B. Mahomes, K.C. Brees, N.O. Watson, Hou. Wilson, Sea. Tannehill, Ten. J. Allen, Buf. Cousins, Min. Carr, L.V. Prescott, Dal. Mayfield, Cle. Rivers, Ind. Brady, T.B. Bridgewater, Car. *Tagovailoa, Mia. Roethlisberger, Pit. Stafford, Det. K. Murray, Ariz *Herbert, LA-C Trubisky, Chi. Jackson, Bal. Minshew, Jac. Fitzpatrick, Mia. Goff, LA-R *Burrow, Cin. Ryan, Atl.	Att 12 4t 25t 15 8 18 7 19 13 32 21 11 4t 16 35 1 9 10 2 34 27 25 30 6 17 3	9 2 21 13 4 17 6 16 12 31 22 10t 7 15 35 1 14 10t 3 3 4 27 25 29 5 18 8	Comp 4 8 1 5 3 19 6 13 10 12 30 11 25 2 32 17 26 14 16 28 27 23 7 9 22 29	3t 1 24 2 3t 16 6 13 12 29 21 9 10 17 35 14 7 15 11 34 26 27 28 8 18	Gain TD 5 1 2 3 17 17t 1 9t 7 2 6 6t 8 6t 4 8 13 11 3 29t 15 14 9 15 20 4 11 21t 28 29t 31 5 12 13 22 12 23 9t 26 23t 21 19 24 21t 14 26 16 17t 27 23t 18 16	TD Long Int 1	Int Points 2
Player, Team Rodgers, G.B. Mahomes, K.C. Brees, N.O. Watson, Hou. Wilson, Sea. Tannehill, Ten. J. Allen, Buf. Cousins, Min. Carr, L.V. Prescott, Dal. Mayfield, Cle. Rivers, Ind. Brady, T.B. Bridgewater, Car. *Tagovailoa, Mia. Roethlisberger, Pit. Stafford, Det. K. Murray, Ariz *Herbert, LA-C Trubisky, Chi. Jackson, Bal. Minshew, Jac. Fitzpatrick, Mia. Goff, LA-R *Burrow, Cin. Ryan, Atl. Mullens, S.F.	Att 12 4t 25t 15 8 18 7 19 13 32 21 11 4t 16 35 1 9 10 2 34 27 25 30 6 17 32 8	9 2 21 13 4 17 6 16 12 31 22 10t 7 15 35 1 14 10t 3 34 27 25 29 5 18 8 8 8 8	Comp 4 8 1 5 3 19 6 13 10 12 30 11 25 2 32 17 26 14 16 28 27 23 7 9 22 29 20	3t 1 24 2 3t 16 6 13 12 29 21 9 10 17 35 14 7 15 11 34 26 27 28 8 18 5	Gain TD 5 1 2 3 17 17t 1 9t 7 2 6 6t 8 6t 4 8 13 11 3 29t 15 14 9 15 20 4 11 21t 28 29t 31 5 12 13 22 12 23 9t 26 23t 21 19 24 21t 14 26 16 17t 27 23t 18 16 10 27t	TD Long Int 1	Int Points 2
Player, Team Rodgers, G.B. Mahomes, K.C. Brees, N.O. Watson, Hou. Wilson, Sea. Tannehill, Ten. J. Allen, Buf. Cousins, Min. Carr, L.V. Prescott, Dal. Mayfield, Cle. Rivers, Ind. Brady, T.B. Bridgewater, Car. *Tagovailoa, Mia. Roethlisberger, Pit. Stafford, Det. K. Murray, Ariz *Herbert, LA-C Trubisky, Chi. Jackson, Bal. Minshew, Jac. Fitzpatrick, Mia. Goff, LA-R *Burrow, Cin. Ryan, Atl. Mullens, S.F. Dalton, Dal.	Att 12 4t 25t 15 8 18 7 19 13 32 21 11 4t 16 35 1 9 10 2 34 27 25 30 6 17 3	9 2 21 13 4 17 6 16 12 31 22 10t 7 15 35 1 14 10t 3 3 4 27 25 29 5 18 8	Comp 4 8 1 5 3 19 6 13 10 12 30 11 25 2 32 17 26 14 16 28 27 23 7 9 22 29	3t 1 24 2 3t 16 6 13 12 29 21 9 10 17 35 14 7 15 11 34 26 27 28 8 18	Gain TD 5 1 2 3 17 17t 1 9t 7 2 6 6t 8 6t 4 8 13 11 3 29t 15 14 9 15 20 4 11 21t 28 29t 31 5 12 13 22 12 23 9t 26 23t 21 19 24 21t 14 26 16 17t 27 23t 18 16 10 27t 32 29t	TD Long Int 1	Int Points 2
Player, Team Rodgers, G.B. Mahomes, K.C. Brees, N.O. Watson, Hou. Wilson, Sea. Tannehill, Ten. J. Allen, Buf. Cousins, Min. Carr, L.V. Prescott, Dal. Mayfield, Cle. Rivers, Ind. Brady, T.B. Bridgewater, Car. *Tagovailoa, Mia. Roethlisberger, Pit. Stafford, Det. K. Murray, Ariz *Herbert, LA-C Trubisky, Chi. Jackson, Bal. Minshew, Jac. Fitzpatrick, Mia. Goff, LA-R *Burrow, Cin. Ryan, Atl. Mullens, S.F.	Att 12 4t 25t 15 8 7 19 13 32 21 11 4t 16 35 1 9 10 2 34 27 25t 30 6 17 3 28 31	9 2 21 13 4 17 6 16 12 31 22 10t 7 15 35 1 14 10t 3 34 27 25 29 5 18 8 8 26 32t	Comp 4 8 1 5 3 19 6 13 10 12 30 11 25 2 32 17 26 14 16 28 27 23 7 9 22 29 20 21	3t 1 24 2 3t 16 6 13 12 29 21 9 10 17 35 14 7 15 11 34 26 27 28 8 18 5 22 33	Gain TD 5 1 2 3 17 17t 1 9t 7 2 6 6t 8 6t 4 8 13 11 3 29t 15 14 9 15 20 4 11 21t 28 29t 31 5 12 13 22 12 23 9t 26 23t 21 19 24 21t 14 26 16 17t 27 23t 18 16 10 27t	TD Long Int 1	Int Points 2
Player, Team Rodgers, G.B. Mahomes, K.C. Brees, N.O. Watson, Hou. Wilson, Sea. Tannehill, Ten. J. Allen, Buf. Cousins, Min. Carr, L.V. Prescott, Dal. Mayfield, Cle. Rivers, Ind. Brady, T.B. Bridgewater, Car. *Tagovailoa, Mia. Roethlisberger, Pit. Stafford, Det. K. Murray, Ariz *Herbert, LA-C Trubisky, Chi. Jackson, Bal. Minshew, Jac. Fitzpatrick, Mia. Goff, LA-R *Burrow, Cin. Ryan, Atl. Mullens, S.F. Dalton, Dal. Foles, Chi.	Att 12 4t 25t 18 7 19 13 32 21 11 4t 16 35 1 9 10 2 34 27 25t 30 6 17 31 32 32 34 32 32 34 32 32 32 32 32 32 32 32 32 32 32 32 32	9 2 21 13 4 17 6 16 12 31 22 10t 7 15 35 1 14 10t 3 34 27 25 29 5 18 8 8 26 32t 23 10 10 10 10 10 10 10 10 10 10 10 10 10	Comp 4 8 1 5 3 19 6 13 10 12 30 11 25 2 32 17 26 14 16 28 27 23 7 9 22 29 20 21 24	3t 1 24 2 3t 16 6 13 12 29 21 9 10 17 35 14 7 15 11 34 26 27 28 8 18 5 22 33 33 33 34 34 35 36 37 37 37 37 37 37 37 37 37 37 37 37 37	Gain TD 5 1 2 3 17 17t 1 9t 7 2 6 6t 8 6t 4 8 13 11 3 29t 15 14 9 15 20 4 11 21t 28 29t 31 5 12 13 22 12 23 9t 26 23t 21 19 24 21t 14 26 16 17t 27 23t 18 16 10 27t 32 29t 34 27t	TD Long Int 1	Int Points 2
Player, Team Rodgers, G.B. Mahomes, K.C. Brees, N.O. Watson, Hou. Wilson, Sea. Tannehill, Ten. J. Allen, Buf. Cousins, Min. Carr, L.V. Prescott, Dal. Mayfield, Cle. Rivers, Ind. Brady, T.B. Bridgewater, Car. *Tagovailoa, Mia. Roethlisberger, Pit. Stafford, Det. K. Murray, Ariz *Herbert, LA-C Trubisky, Chi. Jackson, Bal. Minshew, Jac. Fitzpatrick, Mia. Goff, LA-R *Burrow, Cin. Ryan, Atl. Mullens, S.F. Dalton, Dal. Foles, Chi. Smith, Was.	Att 12 4t 25t 18 7 19 13 32 21 11 4t 16 35 1 9 10 2 34 27 25t 30 6 17 38 33 33 33	9 2 21 13 4 17 6 16 12 31 22 10t 7 15 35 1 14 10t 3 34 27 25 29 5 18 8 8 26 32t 32t 32t 32t 34t 34t 34t 34t 34t 34t 34t 34t 34t 34	Comp 4 8 1 5 3 19 6 13 10 12 30 11 25 2 32 17 26 14 16 28 27 23 7 9 22 29 20 21 24 15	3t 1 24 2 3t 16 6 13 12 29 21 9 10 17 35 14 7 15 11 34 26 27 28 8 18 5 22 33 33 33 33 33 33 33 33 33 33 33 33	Gain TD 5 1 2 3 17 17t 1 9t 7 2 6 6 6t 8 6t 4 8 13 11 3 29t 15 14 9 15 20 4 11 21t 28 29t 31 5 12 13 22 12 23 9t 26 23t 21 19 24 21t 14 26 16 17t 27 23t 18 16 10 27t 32 29t 34 27t 29 37t	TD Long Int 1	Int Points 2
Player, Team Rodgers, G.B. Mahomes, K.C. Brees, N.O. Watson, Hou. Wilson, Sea. Tannehill, Ten. J. Allen, Buf. Cousins, Min. Carr, L.V. Prescott, Dal. Mayfield, Cle. Rivers, Ind. Brady, T.B. Bridgewater, Car. *Tagovailoa, Mia. Roethlisberger, Pit. Stafford, Det. K. Murray, Ariz *Herbert, LA-C Trubisky, Chi. Jackson, Bal. Minshew, Jac. Fitzpatrick, Mia. Goff, LA-R *Burrow, Cin. Ryan, Atl. Mullens, S.F. Dalton, Dal. Foles, Chi. Smith, Was. Newton, N.E.	Att 12 4t 25t 15 8 18 7 19 13 32 21 14t 16 35 1 9 10 2 34 27 55 30 6 17 3 28 31 33 324 20 22	9 2 21 13 4 17 6 16 12 31 22 10t 7 15 35 1 14 10t 3 3 4 27 25 29 5 18 8 26 32t 24 20 28	Comp 4 8 1 5 3 19 6 13 10 12 30 11 25 2 32 17 26 14 16 28 27 23 7 9 22 29 20 21 24 15 18 31 35	3t 1 24 2 3t 16 13 12 29 21 9 10 17 35 14 7 15 11 34 26 27 28 8 18 5 22 33 33 30 32 25 20 32 33 33 34 34 35 36 36 36 36 37 37 37 37 37 37 37 37 37 37 37 37 37	Gain TD 5 1 2 3 17 17t 1 9t 7 2 6 6t 8 6t 4 8 13 11 3 29t 15 14 9 15 20 4 11 21t 28 29t 31 5 12 13 22 12 23 9t 26 23t 21 19 24 21t 14 26 16 17t 27 23t 18 16 10 27t 32 29t 34 27t 29 37t 19 35t 30 32 25 23t	TD Long Int 1	Int Points 2
Player, Team Rodgers, G.B. Mahomes, K.C. Brees, N.O. Watson, Hou. Wilson, Sea. Tannehill, Ten. J. Allen, Buf. Cousins, Min. Carr, L.V. Prescott, Dal. Mayfield, Cle. Rivers, Ind. Brady, T.B. Bridgewater, Car. *Tagovailoa, Mia. Roethlisberger, Pit. Stafford, Det. K. Murray, Ariz *Herbert, LA-C Trubisky, Chi. Jackson, Bal. Minshew, Jac. Fitzpatrick, Mia. Goff, LA-R *Burrow, Cin. Ryan, Atl. Mullens, S.F. Dalton, Dal. Foles, Chi. Smith, Was. Newton, N.E. Jones, NY-G Lock, Den. Wentz, Phi.	Att 12 4t 25t 15 8 18 7 19 13 32 21 14 t 16 35 1 9 10 2 34 27 5t 30 6 17 3 28 31 23 32 4 20 22 14	9 2 21 13 4 17 6 16 12 31 22 10t 7 15 35 1 14 10t 3 34 27 25 29 5 18 8 26 32t 24 24 25 26 27 27 28 28 28 28 28 28 28 28 28 28 28 28 28	Comp 4 8 1 5 3 19 6 13 10 12 30 11 25 2 32 17 26 14 16 28 27 23 7 9 22 29 20 21 24 15 18 31 35 34	3t 1 24 2 3t 16 6 13 12 29 21 9 10 17 35 14 7 15 11 34 26 27 28 8 18 5 22 33 30 30 30 30 30 30 30 30 30 30 30 30	Gain TD 5 1 2 3 17 17t 1 9t 7 2 6 6t 8 6t 4 8 13 11 3 29t 15 14 9 15 20 4 11 21t 28 29t 31 5 12 13 22 12 23 9t 26 23t 21 19 24 21t 14 26 16 17t 27 23t 18 16 10 27t 32 29t 34 27t 29 37t 19 35t 30 32 25 23t 33 20	TD Long Int 1	Int Points 2
Player, Team Rodgers, G.B. Mahomes, K.C. Brees, N.O. Watson, Hou. Wilson, Sea. Tannehill, Ten. J. Allen, Buf. Cousins, Min. Carr, L.V. Prescott, Dal. Mayfield, Cle. Rivers, Ind. Brady, T.B. Bridgewater, Car. *Tagovailoa, Mia. Roethlisberger, Pit. Stafford, Det. K. Murray, Ariz *Herbert, LA-C Trubisky, Chi. Jackson, Bal. Minshew, Jac. Fitzpatrick, Mia. Goff, LA-R *Burrow, Cin. Ryan, Atl. Mullens, S.F. Dalton, Dal. Foles, Chi. Smith, Was. Newton, N.E. Jones, NY-G Lock, Den.	Att 12 4t 25t 15 8 18 7 19 13 32 21 14t 16 35 1 9 10 2 34 27 55 30 6 17 3 28 31 33 324 20 22	9 2 21 13 4 17 6 16 12 31 22 10t 7 15 35 1 14 10t 3 3 4 27 25 29 5 18 8 26 32t 24 20 28	Comp 4 8 1 5 3 19 6 13 10 12 30 11 25 2 32 17 26 14 16 28 27 23 7 9 22 29 20 21 24 15 18 31 35	3t 1 24 2 3t 16 13 12 29 21 9 10 17 35 14 7 15 11 34 26 27 28 8 18 5 22 33 33 30 32 25 20 32 33 33 34 34 35 36 36 36 36 37 37 37 37 37 37 37 37 37 37 37 37 37	Gain TD 5 1 2 3 17 17t 1 9t 7 2 6 6t 8 6t 4 8 13 11 3 29t 15 14 9 15 20 4 11 21t 28 29t 31 5 12 13 22 12 23 9t 26 23t 21 19 24 21t 14 26 16 17t 27 23t 18 16 10 27t 32 29t 34 27t 29 37t 19 35t 30 32 25 23t	TD Long Int 1	Int Points 2

WEEK 14 / THROUGH SUNDAY, DECEMBER 13, 2020

NFT.	/ FOURTH-QUARTER PASSIN	NG LEA	DERS						
	Player, Team			Comp%	Yards	YPA TD	TD%	Int	Int% Rating
1)	Cousins, Min.	108	74	68.5	894	8.28 11	10.2	1	0.9 123.8
2)	Brees, N.O.	64	50	78.1	503	7.86 4	6.3	0	0.0 120.2
3)	Mahomes, K.C.	106	74		886	8.36 10	9.4	2	1.9 118.7
4) 5)	*Tagovailoa, Mia.	41 119	30 80	73.2 67.2	303 1076	7.39 3 9.04 10	7.3 8.4	0 2	0.0 118.2 1.7 116.8
6)	Watson, Hou. Brady, T.B.	108	72	66.7	847	7.84 9	8.3	1	0.9 114.2
7)	Trubisky, Chi.	56	37	66.1	339	6.05 6	10.7	1	1.8 110.6
8)	Goff, LA-R	92	63	68.5	739	8.03 6	6.5	1	1.1 109.8
9)	Roethlisberger, Pit.	119	89	74.8	791	6.65 10	8.4	3	2.5 109.6
10)	Rodgers, G.B.	93	64	68.8	706	7.59 5	5.4	0	0.0 109.0
11)	J. Allen, Buf.	109	76	69.7	999	9.17 7	6.4	3	2.8 108.3
12)	Tannehill, Ten.	113	77	68.1	732	6.48 8	7.1	1	0.9 105.8
13)	Mullens, S.F.	118	82	69.5	997	8.45 6	5.1	3	2.5 101.6
14) 15)	*Burrow, Cin. Jackson, Bal.	106 53	74 33	69.8 62.3	738 350	6.96 6 6.60 2	5.7 3.8	2	1.9 100.3 0.0 94.1
16)	Prescott, Dal.	88	57	64.8	631	7.17 4	4.5	2	2.3 91.6
17)	Dalton, Dal.	71	48	67.6	431	6.07 4	5.6	2	2.8 90.8
18)	Wilson, Sea.	119	73	61.3	915	7.69 8	6.7	5	4.2 90.1
19)	Bridgewater, Car.	118	85	72.0	1013	8.58 1	0.8	3	2.5 90.1
20)	Foles, Chi.	123	77	62.6	697	5.67 7	5.7	2	1.6 90.1
21)	Carr, L.V.	105	69	65.7	632	6.02 6	5.7	3	2.9 89.1
22)	K. Murray, Ariz	96	58	60.4	656	6.83 6	6.3	3	3.1 88.7
23)	Minshew, Jac.	118	70	59.3	745	6.31 6	5.1	2	1.7 87.7
24)	Mayfield, Cle.	54	29	53.7	390	7.22 4	7.4	2	3.7 86.2
25)	Stafford, Det.	147	90	61.2	1032	7.02 5	3.4	3	2.0 85.2
26)	Rivers, Ind.	109	73	67.0	772	7.08 3	2.8	3	2.8 85.1
27) 28)	Haskins, Was. Newton, N.E.	36 87	22 56	61.1 64.4	286 598	7.94 1 6.87 1	2.8 1.1	1 1	2.8 83.8 1.1 83.4
29)	*Herbert, LA-C	141	95	67.4	885	6.28 4	2.8	4	2.8 82.0
30)	Wentz, Phi.	130	70	53.8	725	5.58 8	6.2	4	3.1 77.9
31)	Ryan, Atl.	140	86	61.4	1026	7.33 5	3.6	6	4.3 77.9
32)	Smith, Was.	66	39	59.1	424	6.42 2	3.0	2	3.0 75.6
33)	Jones, NY-G	119	69	58.0	663	5.57 3	2.5	2	1.7 75.0
34)	Lock, Den.	101	56	55.4	724	7.17 7	6.9	7	6.9 72.4
35)	Fitzpatrick, Mia.	65	42	64.6	396	6.09 2	3.1	4	6.2 65.9
36)	Darnold, NY-J	64	36	56.3	304	4.75 1	1.6	2	3.1 60.9
37)	Flacco, NY-J	48	22	45.8	230	4.79 1	2.1	1	2.1 58.5
38) 39)	Stidham, N.E.	33 37	18 21	54.5 56.8	212 186	6.42 2 5.03 0	6.1 0.0	3 2	9.1 56.6 5.4 47.8
37)	*Luton, Jac.	37	21	30.0	100	3.03 0	0.0	2	3.4 47.0
NET.	/ THIRD-DOWN PASSING LE	ZADERS							
	: Player, Team			Comp%	Yards	YPA TD	TD%	Int.	Int% Rating
1)	Mahomes, K.C.	105	68	_	974	9.28 10	9.5	0	0.0 126.4
2)	Minshew, Jac.	67	46	68.7	507	7.57 6	9.0	1	1.5 114.5
3)	Brees, N.O.	75	57	76.0	549	7.32 5	6.7	1	1.3 112.6
4)	Rodgers, G.B.	119	76		1122		8.4	3	
5)	Carr, L.V.	120	80	66.7	1136	9.47 7	5.8	2	1.7 109.6
6)	Brady, T.B.	133	81	60.9	869	6.53 11	8.3	0	0.0 107.6
7)	Cousins, Min.	96	64		790	8.23 6	6.3	2	2.1 104.1 4.6 99.9
8) 9)	*Herbert, LA-C J. Allen, Buf.	131 94	84 62	64.1 66.0	954 713	7.28 13 7.59 5	9.9 5.3	6 2	4.6 99.9 2.1 97.5
10)	Ryan, Atl.	118	74		839	7.11 7	5.9	2	1.7 96.7
11)	Jones, NY-G	110	75	68.2	808	7.35 4	3.6	2	1.8 94.1
12)	Stafford, Det.	112	69	61.6	1004	8.96 4	3.6	3	2.7 91.5
13)	Goff, LA-R	123	81	65.9	1015	8.25 5	4.1	4	3.3 91.3
14)	Jackson, Bal.	83	50	60.2	582	7.01 6	7.2	3	3.6 90.5
15)	Watson, Hou.	102	59	57.8	846	8.29 4	3.9	2	2.0 89.7
16)	Roethlisberger, Pit.	144	91	63.2	944	6.56 7	4.9	3	2.1 89.6
17)	Rivers, Ind.	114	73	64.0	887	7.78 6	5.3	5	4.4 87.1
18)	Bridgewater, Car.	100	69	69.0	781	7.81 2	2.0	3	3.0 86.3
19)	Tannehill, Ten.	102	54		542	5.31 5	4.9	1	1.0 80.6
20)	Mullens, S.F.	72	42	58.3	477 629	6.63 5	6.9	4	5.6 78.3
21) 22)	Wentz, Phi. *Burrow, Cin.	98 91	54 55	55.1 60.4	628 639	6.41 3 7.02 2	3.1 2.2	2 3	2.0 76.4 3.3 75.3
23)	Newton, N.E.	67	45	67.2	400	5.97 2	3.0	3	4.5 74.2
24)	Wilson, Sea.	94	58	61.7	610	6.49 4	4.3	5	5.3 74.2
25)	Mayfield, Cle.	97	52	53.6	562	5.79 5	5.2	4	4.1 70.9
26)	Foles, Chi.	81	42	51.9	356	4.40 4	4.9	2	2.5 69.8
27)	K. Murray, Ariz	110	60	54.5	636	5.78 6	5.5	6	5.5 67.1
28)	Lock, Den.	87	49		572	6.57 2	2.3	4	4.6 64.9
29)	Darnold, NY-J	82	42	51.2	478	5.83 3	3.7	4	4.9 60.9

NFL / LEADING RUSHERS

NFL .	/ LEADING RUSHERS				
	Player, Team				Long TD
1)	Henry, Ten.	297	1532	5.2	
2)	Cook, Min.	273	1352	5.0	70t 14
3)	*J. Robinson, Jac.	224	1035	4.6	47 7
4)	Jones, T.B.	180	900	5.0	98t 6
5)	Drake, Ariz	201	848		
б)	Elliott, Dal.	211	832	3.9	26 5
7)	Jacobs, L.V.	219	831	3.8	24 9
8)	A. Jones, G.B.	160	823	5.1	77t 7
9)	Chubb, Cle.	133	799		
10)	Montgomery, Chi.	170	760	4.5	80t 4
	*Taylor, Ind.	168	759	4.5	62t 6
L2)	Gordon, Den.	162	753	4.6	65 6
	Sanders, Phi.	132	746	5.7	82t 5
	Hunt, Cle.	171	739	4.3	33 4
	*Edwards-Helaire, K.C.	167	724	4.3	31 4
	Kamara, N.O.	154	723		
	K. Murray, Ariz (QB)	115	712		
	Harris, N.E.	137		5.0	
	Jackson, Bal. (QB)	116	669		
	Conner, Pit.	155		4.3	
,	*A. Gibson, Was.	141	659		
	Gurley, Atl.	181	645		
	Murray, N.O.	130		4.5	
	Singletary, Buf.	135	576		
	Henderson, LA-R	125		4.5	40 5
,	Gallman, NY-G	121		4.6	60 6
	Davis, Car.	137	555	4.1	
,	Gore, NY-J	150	546		17 1
	*Akers, LA-R	109	528		
	Peterson, Det.	139	508		
,	Carson, Sea.	99	505		
	Edwards, Bal.	101	487		36 4
,					
	Gaskin, Mia.	121	477		
	J. Williams, G.B.	113			
	Lindsay, Den.	107	464		55t 1
	Mostert, S.F.	90	453		80t 2
	Da. Johnson, Hou.	113	452		29 4
	*Dobbins, Bal.	83	451		
	Newton, N.E. (QB)	113	451		38 11
40)	•	119	428		34t 3
	Wilson, Sea. (QB)	69	423		
	Ekeler, LA-C	86	407		15 1
	Edmonds, Ariz	83	404		
	Jones, NY-G (QB)	55	403		80 1
	T. Hill, N.O. (QB)	73		5.4	
46)	Booker, L.V.	79		4.9	43 3
	Watson, Hou. (QB)	76		4.9	
48)	Brown, LA-R	90	368	4.1	19 5
40)	*Swift, Det.	77	355	4.6	54 5
49)		93	350		19 6

WEEK 14 / THROUGH SUNDAY, DECEMBER 13, 2020

NFL / THIRD-AND-ONE RUSHING	LEADERS		
Rank Player, Team	Att	FD	Pct
1t) Snell, Pit.	8	8	100.0
1t) Jones, T.B.	7	7	100.0
<pre>1t) Barber, Was.</pre>	5	5	100.0
<pre>1t) Murray, N.O.</pre>	5	5	100.0
<pre>1t) Bernard, Cin.</pre>	4	4	100.0
<pre>1t) *Burrow, Cin.</pre>	4	4	100.0
<pre>1t) Kamara, N.O.</pre>	4	4	100.0
<pre>1t) Montgomery, Chi.</pre>	4	4	100.0
<pre>1t) Yeldon, Buf.</pre>	4	4	100.0
1t) Chubb, Cle.	3	3	100.0
11) Newton, N.E.	12	11	91.7
12t) Edwards, Bal.	9	8	88.9
12t) J. Williams, G.B.	9		88.9
14t) Brown, LA-R	7		85.7
14t) Hunt, Cle.	7		85.7
14t) Wentz, Phi.	7	-	
17t) Drake, Ariz	10		
17t) Gurley, Atl.	5	4	80.0
19t) Elliott, Dal.	13		76.9
19t) Henry, Ten.	13	10	76.9
21) T. Hill, N.O.	8		75.0
22t) Ballage, NY-J-LA-C	7		
22t) Da. Johnson, Hou.	7	_	71.4
22t) *Moss, Buf.	7		71.4
25t) Cook, Min.	12	8	66.7
25t) Conner, Pit.	6		
27) *J. Robinson, Jac.	8		
28) *Kelley, LA-C	10	6	60.0
29) Jacobs, L.V.	7	_	
30) J. Allen, Buf.	10	5	50.0

WEEK 14 / THROUGH SUNDAY, DECEMBER 13, 2020

NFL / LEADERS IN RECEPTIONS

NFL / LEADERS IN RECEPTIONS					
Rank Player, Team	Rec	Yards			TD
1) Diggs, Buf.	100		11.7		5
2) Allen, LA-C	99		9.8		8
3) Hopkins, Ariz	94			60	5
4) D. Adams, G.B.	91		12.6		
5) Kelce, K.C. (TE)	90		13.9		9
6) Robinson, Chi. 7) Waller, L.V. (TE) 8) Anderson, Car.	86		11.9		
7) Waller, L.V. (TE)	84		9.7		
8) Anderson, Car.	83		12.0		
9) Lockett, Sea.	81		10.9		
10) Cooper, Dal.	80		11.8		5
11t) Kupp, LA-R	79		11.0		3
11t) Smith-Schuster, Pit.	79		8.3		
13) Boyd, Cin.	78		10.8		
14t) T. Hill, K.C.	77		15.0		
14t) Kamara, N.O. (RB)	77		9.1		
16) Woods, LA-R	76		10.5		
17) McLaurin, Was.	73	1001	13.7	68t	3
18) Beasley, Buf.	71		11.8	35	4
19t) Metcalf, Sea.	69	1180	17.1	62	10
19t) D. Johnson, Pit.	69			46	5
21) Ridley, Atl.	67		15.4		8
22) *Jefferson, Min.	65	1078	16.6	71t	7
23t) *Lamb, Dal.	61	742	12.2	43t	4
23t) Samuel, Car.	61	585	9.6	35	3
25) Thielen, Min.	60		12.7		
26t) *Higgins, Cin.	58	778	13.4	67	
26t) Hockenson, Det. (TE)	58	657	11.3	51	6
26t) McKissic, Was. (RB)	58	426	7.3	26	0
29t) Cooks, Hou.	57		13.8		
29t) Davis, Car. (RB)	57		6.5		
31t) C. Davis, Ten.	56			50	4
31t) Parker, Mia.	56	677	12.1	28	4
33t) M. Jones, Det.	55		12.1		
33t) Henry, LA-C (TE)	55		10.0		
35t) Landry, Cle.	54		12.5		2
35t) Gage, Atl.	54	604	11.2	35	
37) Fuller, Hou.	53		16.6		8
38t) A. Brown, Ten.	51		16.4		9
38t) J. Jones, Atl.	51	771	15.1	44	3
38t) M. Evans, T.B.	51	669	13.1	50	11
38t) Godwin, T.B.	51	587	11.5	44	3
38t) Ebron, Pit. (TE)	51	511	10.0	27	4
38t) Schultz, Dal. (TE)	51	510	10.0	28	3
38t) Hines, Ind. (RB)	51	401	7.9	29t	4
45t) Moore, Car.	50		18.5		4
45t) *Claypool, Pit.	50	664	13.3	84t	8
45t) *Aiyuk, S.F.	50	660	13.2		4
45t) Engram, NY-G (TE)	50	526	10.5	53	1
49) L. Thomas, Was. (TE)	49	469	9.6	53 30	5
50t) Renfrow, L.V.	47	594	12.6	53	2
50t) Cole, Jac.	47	571	12.1	51	5
•					

WEEK 14 / THROUGH SUNDAY, DECEMBER 13, 2020

NFL / RECEIVING YARDAGE LEADERS

NFL	/ RECEIVING YARDAGE LEADERS					
Rank	Player, Team	Yards	Rec	Avg	Long	TD
1)	Kelce, K.C. (TE)	1250	90	13.9	45	9
2)	Metcalf, Sea.	1180	69	17.1	62	10
3)	Diggs, Buf.	1167	100	11.7	49	5
4)	T. Hill, K.C.	1158	77	15.0	75t	14
5)	Hopkins, Ariz	1155	94	12.3	60	5
6)	D. Adams, G.B.	1144	91	12.6	56t	14
7)	*Jefferson, Min.	1078		16.6	71t	7
8)	Ridley, Atl.	1029	67	15.4	63	8
9)	Robinson, Chi.	1027		11.9	42	6
10)	McLaurin, Was.	1001	73	13.7	68t	3
11)	Anderson, Car.	996	83	12.0	75t	2
12)	Allen, LA-C	975	99	9.8	28	8
	Cooper, Dal.	942	80	11.8	58	5
	Moore, Car.	924		18.5	74t	4
	Lockett, Sea.	886			47t	8
	Fuller, Hou.	879		16.6	77t	8
17)	Kupp, LA-R	869		11.0		3
18)	Boyd, Cin.	840		10.8	72t	4
19)	Beasley, Buf.	838		11.8	35	4
20)	A. Brown, Ten.	837		16.4	73t	9
21)	C. Davis, Ten.	835		14.9	50	4
22)	Waller, L.V. (TE)	817		9.7	38t	7
	Woods, LA-R	796		10.5	56t	5
24)	Cooks, Hou.	784		13.8		3
25)	*Higgins, Cin.	778		13.4		5
26)	J. Jones, Atl.	771		15.1	44	3
27)	Thielen, Min.	760		12.7	51	12
28)	*Lamb, Dal.	742		12.2	43t	4
29)	Kamara, N.O. (RB)	699		9.1	52t	4
30)	D. Johnson, Pit.	694		10.1	46	5
31)	Parker, Mia.	677		12.1	28	4
32)	Landry, Cle.	676		12.5	32	2
33)	M. Evans, T.B.	669		13.1		11
34)	M. Jones, Det.	667		12.1	27t	6
35)	*Claypool, Pit.	664		13.3	84t	8
	*Aiyuk, S.F.	660		13.2	49	4
37)	Hockenson, Det. (TE)	657		11.3	51	6
38)	Smith-Schuster, Pit.	655		8.3	31t	7
	Gallup, Dal.	647		14.1	52	2
	Patrick, Den.	643		15.0	61	6
41)	*Jeudy, Den.	636		15.9	48t	2
42)	Agholor, L.V.	635		16.7	59t	7
43)	D. Slayton, NY-G	629		15.0	41t	3
	Gage, Atl.	604		11.2	35	2
	Hilton, Ind.	604		13.1	50	4
46)	Valdes-Scantling, G.B.	603		19.5	78t	5
	Gesicki, Mia. (TE)	602		13.7	70	6
	Renfrow, L.V.	594		12.6		2
	Chark, Jac.	591		13.1		4
50)	Godwin, T.B.	587		11.5	44	3
,	,					_

WEEK 14 / THROUGH SUNDAY, DECEMBER 13, 2020

NFL .	/ THIRD-DOWN RECEIVING	LEADERS				
Rank	Player, Team	Rec	Yards	Avg L	ong I	'D
1)	Allen, LA-C	32	336	10.5	28	6
2)	Smith-Schuster, Pit.	26	212	8.2	21	3
3)	Samuel, Car.	25	282	11.3	24	1
4t)	D. Adams, G.B.	24	327	13.6	49	4
4t)		24	281	11.7	29	0
6)	Diggs, Buf.	22	232	10.5	23	1
7)	*Lamb, Dal.	21	244	11.6	37	1
8t)		20	319	16.0	55t	1
8t)	Kelce, K.C. (TE)	20	316	15.8	44	2
8t)	Ridley, Atl.	20	290	14.5	39t	4
8t)	Hopkins, Ariz	20	262	13.1	60	3
12t)	Boyd, Cin.	19	264	13.9	72t	3
12t)	Engram, NY-G (TE)	19	228	12.0	53	0
12t)	Gage, Atl.	19	219	11.5	27	0
15t)	*Jefferson, Min.	17	302			1
15t)	*Claypool, Pit.	17	267	15.7	35t	2
15t)	Tate, NY-G	17	205	12.1	39	0
15t)	Hockenson, Det. (TE)	17	188	11.1	35	0
15t)	Kamara, N.O. (RB)	17	113	6.6	21	1
20t)	T. Hill, K.C.	16	251	15.7	44t	4
20t)	Woods, LA-R	16	166	10.4	31	2
20t)	D. Johnson, Pit.	16	154	9.6	20	1
20t)	McKissic, Was. (RB)	16	133	8.3	26	0
24t)	Renfrow, L.V.	15	246	16.4	53	1
24t)	Crowder, NY-J	15	199	13.3	69t	3
24t)	Anderson, Car.	15	162	10.8	41t	1
	Ebron, Pit. (TE)	15	153	10.2	22	1
	Lockett, Sea.	15	144		21	0
	Henry, LA-C (TE)	15	133	8.9		2
	Firkser, Ten. (TE)	15	108	7.2	14	0
	Williams, LA-C	14		19.1		
	M. Jones, Det.	14	212			
	Metcalf, Sea.	14	207		52	1
	Godwin, T.B.	14				1
	Smith, N.O.	14	189			1
	Hilton, Ind.	14				
	Thielen, Min.	14				3
	Ward, Phi.	14	130	9.3		1
	Meyers, N.E.	14	120	8.6	19	0
	Shepard, NY-G	14	112	8.0		1
	L. Thomas, Was. (TE)	14	109			
	Moore, Car.	13	220			1
	Patrick, Den.	13	215	16.5	40	2
	Andrews, Bal. (TE)	13	198		30	3
	McLaurin, Was.	13	164			0
	Cook, N.O. (TE)	13	149		41t	
	Green, Cin.	13	143			1
	Beasley, Buf.	13	141		23	1
	Fant, Den. (TE)	13	140		37	0
	Landry, Cle.	13		10.6		0 1
	A. Miller, Chi.	13 13	136 129	10.5 9.9		0
	*Shenault, Jac.	13	129	9.9		4
	M. Evans, T.B. Eifert, Jac. (TE)	13	113	8.7	22 19t	1
74L)	EIICIC, UGC. (IE)	13	113	0.7	エクし	Τ.

WEEK 14 / THROUGH SUNDAY, DECEMBER 13, 2020

NFL .	/ LEADING SCORERS, NONKICKER	RS					
Rank	Player, Team	TD	Rush	Rec	Ret	X2	Pts
1t)	Cook, Min. (RB)	15	14	1	0	3	96
1t)	T. Hill, K.C. (WR)	16	2	14	0	0	96
3t)	D. Adams, G.B. (WR)	14	0	14	0	0	84
3t)	Henry, Ten. (RB)	14	14	0	0	0	84
3t)	Kamara, N.O. (RB)	14	10	4	0	0	84
6)	Thielen, Min. (WR)	12	0	12	0	1	74
7t)	M. Evans, T.B. (WR)	11	0	11	0	0	66
	*A. Gibson, Was. (RB)	11	11	0	0	0	66
7t)	Newton, N.E. (QB)	11	11	0	0	0	66
	A. Brown, Ten. (WR)	10	0	9	1	0	60
	*Claypool, Pit. (WR)	10	2	8	0	0	60
	Metcalf, Sea. (WR)	10	0	10	0	0	60
	<pre>K. Murray, Ariz (QB) *J. Robinson, Jac. (RB)</pre>	10 9	10	0 2	0	0 1	60 56
		9	7 5	4	0	0	54
	Carson, Sea. (RB) Drake, Ariz (RB)	9	9	0	0	0	54
	Gurley, Atl. (RB)	9	9	0	0	0	54
	Jacobs, L.V. (RB)	9	9	0	0	0	54
	A. Jones, G.B. (RB)	9	7	2	0	0	54
	Kelce, K.C. (TE)	9	0	9	0	0	54
	Tonyan, G.B. (TE)	9	0	9	0	0	54
	Allen, LA-C (WR)	8	0	8	0	1	50
,	Ridley, Atl. (WR)	8	0	8	0	1	50
	Fuller, Hou. (WR)	8	0	8	0	0	48
24t)	Hunt, Cle. (RB)	8	4	4	0	0	48
24t)	Lockett, Sea. (WR)	8	0	8	0	0	48
24t)	J. Smith, Ten. (TE)	8	1	7	0	0	48
28)	*Jefferson, Min. (WR)	7	0	7	0	2	46
	Elliott, Dal. (RB)	7	5	2	0	1	44
	Hines, Ind. (RB)	7	3	4	0	1	44
	Smith-Schuster, Pit. (WR)	7	0	7	0	1	44
	Agholor, L.V. (WR)	7	0	7	0	0	42
	J. Allen, Buf. (QB)	7	6	1	0	0	42
	Chubb, Cle. (RB)	7	7	0	0	0	42
	Davis, Car. (RB)	7 7	5 6	2 1	0	0	42 42
	Gordon, Den. (RB) Jones, T.B. (RB)	7	6	1	0	0	42
	*Swift, Det. (RB)	7	5	2	0	0	42
	*Taylor, Ind. (RB)	7	6	1	0	0	42
	Waller, L.V. (TE)	7	0	7	0	0	42
	Woods, LA-R (WR)	7	2	5	0	0	42
	Hockenson, Det. (TE)	6	0	6	0	1	38
	Montgomery, Chi. (RB)	6	4	2	0	1	38
	*Aiyuk, S.F. (WR)	6	2	4	0	0	36
44t)	Andrews, Bal. (TE)	6	0	6	0	0	36
44t)	Burkhead, N.E. (RB)	6	3	3	0	0	36
44t)	Cole, Jac. (WR)	6	0	5	1	0	36
44t)	Cook, N.O. (TE)	6	0	6	0	0	36
44t)	*Davis, Buf. (WR)	6	0	6	0	0	36
	Gallman, NY-G (RB)	6	6	0	0	0	36
	Gesicki, Mia. (TE)	6	0	6	0	0	36
	Graham, Chi. (TE)	6	0	6	0	0	36
	Henderson, LA-R (RB)	6	5	1	0	0	36
	T. Hill, N.O. (QB)	6	5	1	0	0	36
44t)	, , ,	6	0	6	0	0	36 36
	Kirk, Ariz (WR)	6 6	0 5	6 1	0	0	36 36
	McCaffrey, Car. (RB) McKinnon, S.F. (RB)	6	5	1	0	0	36 36
	Dav. Moore, Sea. (WR)	6	0	6	0	0	36
	Patrick, Den. (WR)	6	0	6	0	0	36
	Peterson, Det. (RB)	6	6	0	0	0	36
	Robinson, Chi. (WR)	6	0	6	0	0	36
	Wilson, S.F. (RB)	6	5	1	0	0	36

WEEK 14 / THROUGH SUNDAY, DECEMBER 13, 2020

Rank	Player, Team	PAT	FG	Pct	Long	Pts
	Koo, Atl.		33/34			124
2)			30/32			120
	*Blankenship, Ind.		27/30			116
		38/39	26/28	.929	54	
5)	*Bass. Buf.	38/40	25/31	.806	58	113
6)	Carlson, L.V. *Bass, Buf. Succop, T.B.	38/41	25/31 24/26	923	50	110
7)	Butker, K.C.	40/46	23/25	920	58	109
8)	Slye, Car.	29/31	26/33	.788	56	107
9)	Lutz, N.O.		20/25			
,	Tucker, Bal.		21/23			
,	Zuerlein, Dal.	23/26	25/31	806	59	98
	Myers, Sea.	43/46	18/18	1 000	61	97
,	Gano, NY-G	19/10	26/27	1.000	55	
	Hopkins, Was.		22/29			
	Crosby, G.B.		15/15			
,	Gostkowski, Ten.	20 / 41	17/25	600	55	90
,	Prater, Det.	39/41	19/26	721	59	
	Santos, Chi.		21/23		55	
	Fairbairn, Hou.					
,	•		20/24			
	Folk, N.E.	26/28	21/23	.913	51 55	89
	Bullock, Cin.	24/25	21/26	.808	55	
,	McManus, Den.		22/24		58 59	87
	Boswell, Pit.	32/36	18/19	.94/	59	86
	Z. Gonzalez, Ariz		16/22			
	Badgley, LA-C		19/26			
	Parkey, Cle.		17/19			
	Gould, S.F.	31/32	17/19	.895	52	
	D. Bailey, Min.	27/31	12/18	.667	53	
	Elliott, Phi.		13/18		54	57
	*Sloman, LA-R-Ten.		8/11			
31)	·		9/10			35
32)	Gay, IndLA-R	13/13	6/8	.750	48	
33)		6/ 7	8/13	.615	55	30
34)	Rosas, Jac.	3/3	7/10	.700	54	24
35)	Lambo, Jac.	8/10	5/5	1.000	59	23
36)	McLaughlin, MinJac.	3/ 4		.800		15
37)		2/ 2	4/ 4	1.000	37	14
	Forbath, CarChiLA-R	4/5	2/ 3	.667	23	10
39)	Wright, Pit.	2/ 2	1/ 1	1.000	37	
40t)	Brown, Jac.	1/ 1	,			
40t)	Fry, Atl.	1/ 2		1.000	23	4
42)	Hauschka, Jac.	2/ 2	0/2	.000		2
43t)	Seibert, CleCin.	1/ 2	0/1	.000		1
43+)	*B. Wright, Jac.	1/ 2	0/0			1

NFL ,	/ TOUCHBACKS ON KICKOFFS	
Rank	Player, Team	TB
1)	Pinion, T.B.	67
2)	Slye, Car.	61
3)	Butker, K.C.	59
4)	Hopkins, Was.	55
,	Lutz, N.O.	52
	Sanders, Mia.	51
7)	*Bass, Buf.	50
8)		47
		46
9±)	Tucker, Bal. Zuerlein, Dal.	46
	Carlson, L.V.	45
	McManus, Den.	45
	D. Bailey, Min.	44
	Bullock, Cin.	43
	Myers, Sea.	43
	Crosby, G.B.	42
	Long, LA-C	42
	Boswell, Pit.	40
	Bailey, N.E.	36
	Fairbairn, Hou.	36
	Z. Gonzalez, Ariz	36
	Elliott, Phi.	35
	Parkey, Cle.	34
	Wishnowsky, S.F.	34
		32
26)	Santos, Chi. Sanchez, Ind.	29
		26
	Gano, NY-G Cooke, Jac.	25
	Koo, Atl.	23
30)	*Sloman, LA-R-Ten.	22
21)	Gay, IndLA-R	19
		16
	Fox, Det.	
	*Mann, NY-J	16 13
34) 35)	Ficken, NY-J *Hofrichter, Atl.	
		12 11
	*Blankenship, Ind. Rosas, Jac.	7
	Prater, Det.	5
		4
	Forbath, CarChiLA-R J. Scott, G.B.	4
		2
	Fry, Atl.	2
	Lambo, Jac.	
	Nugent, Ariz	2
	Gould, S.F.	1 1
44L)	Wright, Pit.	Τ

WEEK 14 / THROUGH SUNDAY, DECEMBER 13, 2020

NFL / MOST YARDS FROM SCRIMMAGE

NFL	/ MOST YARDS FROM SCRIMMAGE									
	_		Total			shing	-		eivi	_
	Player, Team		Att+Rec	_	Yards		_	Yards		Avg
1)	Cook, Min. (RB)	1674	310	5.4	1352		5.0	322	37	8.7
2)	Henry, Ten. (RB)	1641	314		1532		5.2	109	17	6.4
3)	Kamara, N.O. (RB)	1422	231	6.2		154	4.7	699	77	9.1
4)	*J. Robinson, Jac. (RB)	1361	270	5.0	1035		4.6	326	46	7.1
5)	T. Hill, K.C. (WR)	1280	89	14.4	122	12	10.2	1158	77	15.0
6)	Kelce, K.C. (TE)	1250	90	13.9	0	0		1250	90	13.9
7)	Metcalf, Sea. (WR)	1180	69	17.1	0	0		1180	69	17.1
8)	Diggs, Buf. (WR)	1168	101	11.6	1	1	1.0	1167	100	11.7
9)	Hopkins, Ariz (WR)	1155	94	12.3	0	0		1155	94	12.3
10)	D. Adams, G.B. (WR)	1144	91	12.6	0	0		1144	91	12.6
11)	Elliott, Dal. (RB)	1117	256	4.4	832	211	3.9	285	45	6.3
12)	A. Jones, G.B. (RB)	1108	198	5.6	823	160	5.1	285	38	7.5
13)	Montgomery, Chi. (RB)	1093	212	5.2	760	170	4.5	333	42	7.9
14)	*Jefferson, Min. (WR)	1080	66	16.4	2	1	2.0	1078	65	16.6
15)	Jones, T.B. (RB)	1065	208	5.1	900	180	5.0	165	28	5.9
16)	*Taylor, Ind. (RB)	1045	199			168	4.5	286	31	9.2
17)	Ridley, Atl. (WR)	1043		14.9	14	3	4.7	1029		15.4
,	Jacobs, L.V. (RB)	1031	249	4.1		219	3.8	200	30	6.7
	McLaurin, Was. (WR)	1031		13.7	30		15.0	1001		13.7
20)	Robinson, Chi. (WR)	1026		11.8	-1		-1.0	1027		11.9
21)	*Edwards-Helaire, K.C. (RB		202	5.0		167	4.3	293	35	8.4
22)	Anderson, Car. (WR)	1012		11.8	16	3	5.3	996		12.0
23)	Allen, LA-C (WR)	975	99	9.8	0	0		975	99	9.8
24)	Cooper, Dal. (WR)	963		11.5	21	4	5.3	942		11.8
25)	Drake, Ariz (RB)	951	219	4.3		201	4.2	103	18	5.7
26)	Moore, Car. (WR)	945		18.5	21		21.0	924		18.5
20)		926	194	4.8			4.1	371	57	6.5
,	Davis, Car. (RB)					137				
28) 29)	Hunt, Cle. (RB)	914 910	196	4.7	114	171	4.3	175 796	25	7.0
,	Woods, LA-R (WR)		97			21	5.4			10.5
30)	Kupp, LA-R (WR)	902		10.9	33	4	8.3	869		11.0
31)	*A. Gibson, Was. (RB)	892	173	5.2		141	4.7	233	32	7.3
32)	Sanders, Phi. (RB)	890	155	5.7		132	5.7	144	23	6.3
33)	Lockett, Sea. (WR)	886		10.9	0	0		886		10.9
34)	Fuller, Hou. (WR)	879		16.3	0	1	0.0	879		16.6
35)	Boyd, Cin. (WR)	878		10.7	38	4	9.5	840		10.8
	Chubb, Cle. (RB)	874	140	6.2		133	6.0	75		10.7
	Gordon, Den. (RB)	874	186	4.7		162	4.6	121	24	5.0
38)	Beasley, Buf. (WR)	838		11.8	0	0		838		11.8
39)	A. Brown, Ten. (WR)	837		16.4	0	0		837		16.4
40)	C. Davis, Ten. (WR)	835		14.9	0	0		835		14.9
41)	Waller, L.V. (TE)	817	84	9.7	0	0		817	84	9.7
42)	Conner, Pit. (RB)	808	180	4.5	663	155	4.3	145	25	5.8
43)	Singletary, Buf. (RB)	807	167	4.8	576	135	4.3	231	32	7.2
44)	*Higgins, Cin. (WR)	806	63	12.8	28	5	5.6	778	58	13.4
45)	*Lamb, Dal. (WR)	802	69	11.6	60	8	7.5	742	61	12.2
46)	Cooks, Hou. (WR)	784	57	13.8	0	0		784	57	13.8
47)	Thielen, Min. (WR)	775	63	12.3	15	3	5.0	760	60	12.7
48)	J. Jones, Atl. (WR)	771	51	15.1	0	0		771	51	15.1
49)	Edmonds, Ariz (RB)	751	129	5.8	404	83	4.9	347	46	7.5
50t)	Gurley, Atl. (RB)	743	200	3.7	645	181	3.6	98	19	5.2
50t)	Harris, N.E. (RB)	743	142	5.2	691	137	5.0	52	5	10.4

WEEK 14 / THROUGH SUNDAY, DECEMBER 13, 2020

NFL /	/ LEADERS IN FIRST DOWNS			
Rank	Player, Team	Rush	Rec	Tot
1)	Cook, Min. (RB)	77	16	93
2)	Henry, Ten. (RB)	75	4	79
3)	Kamara, N.O. (RB)	47	31	78
4)	Elliott, Dal. (RB)	55	17	72
5)	Kelce, K.C. (TE)	0	67	67
6)	*J. Robinson, Jac. (RB)	51	14	65
7)	Hopkins, Ariz (WR)	0	64	64
8)	Allen, LA-C (WR)	0	60	60
9t)	D. Adams, G.B. (WR) Montgomery, Chi. (RB)	0	58	58
9t)	Montgomery, Chi. (RB)	39	19	58
	*Taylor, Ind. (RB)	46	12	58
12t)		51	4	55
12t)	T. Hill, K.C. (WR)	5	50	55
12t)	Jacobs, L.V. (RB)	48	7	55
12t)	Metcalf, Sea. (WR)	0	55	55
16t)	A. Jones, G.B. (RB)	41	13	54
16t)	Robinson, Chi. (WR)	0	54	54
18)	Diggs, Buf. (WR)	0	53	53
	Hunt, Cle. (RB)	38	13	51
	Ridley, Atl. (WR)	1	50	51
	Waller, L.V. (TE)	0	51	51
	Cooper, Dal. (WR)	1	49	50
	Davis, Car. (RB)	31	17	48
23t)	*Edwards-Helaire, K.C. (RB)) 36	12	48
23t)	McLaurin, Was. (WR)	2	46	48
26t)	Beasley, Buf. (WR)	0	47	47
	Lockett, Sea. (WR)	0	47	47
26t)	Newton, N.E. (QB)	46	1	47
29t)	Jones, T.B. (RB)	44	2	46
29t)	K. Murray, Ariz (QB)	46	0	46
	Woods, LA-R (WR)	8	38	46
	Anderson, Car. (WR)	1	44	45
32t)	Henderson, LA-R (RB)	37	8	45
32t)	*Higgins, Cin. (WR)	1	44	45
35t)	Boyd, Cin. (WR)	1	43	44
	Conner, Pit. (RB)	37	7	44
35t)	*Jefferson, Min. (WR)	0	44	44
	Carson, Sea. (RB)	31	12	43
	Chubb, Cle. (RB)	39	4	43
38t)	C. Davis, Ten. (WR)	0	43	43
38t)		34	9	43
38t)	Gurley, Atl. (RB)	40	3	43
	McKissic, Was. (RB)	20	23	43
	Moore, Car. (WR)	1	42	43
	Thielen, Min. (WR)	0	43	43
	Singletary, Buf. (RB)	36	6	42
	Kupp, LA-R (WR)	3	38	41
	Sanders, Phi. (RB)	34	7	41
	M. Evans, T.B. (WR)	0	40	40
	*Lamb, Dal. (WR)	3	37	
,				

NFL / LEADING PUNTERS

										Opp	Ret	In	Net
Rank	Player, Team	No	Yards	Lg	Avg	TB	Blk	Dwn	OB	Ret	Yds	20	Avg
1)	Bojorquez, Buf.	34	1692	72	49.8	6	0	3	6	13	121	13	42.7
2)	Fox, Det.	48	2378	67	49.5	6	0	9	4	14	76	20	45.5
3)	M. Dickson, Sea.	47			49.3	6	0	8	3				43.5
4)	Bailey, N.E.	40			48.8	3	0	10	4	8			46.1
5)	Way, Was.	60			48.5	2	0	9	0				44.9
6)	Johnston, Phi.	58	2794	66	48.2	4	0	5	4	37	248	20	42.5
7)	Wishnowsky, S.F.	52	2485	60	47.8	6	1	4	2	19	143	20	41.9
8)	Cooke, Jac.	49	2334	67	47.6	5	0	13	6	17	108	18	43.4
9)	Huber, Cin.	56	2652	70	47.4	6	0	12	2	24	141	17	42.7
10)	Long, LA-C	49	2318	63	47.3	3	3	3	4	32	502	9	33.8
11)	Martin, Den.	52			47.3	3	1	3	11				41.5
12)	Anger, Hou.	47			46.6	5	0	4	4				42.1
13)	*T. Townsend, K.C.	40	1849	67	46.2	6	0	3	6	13	93	14	40.9
14)	*Charlton, Car.	33			46.2	3	0	3	2	14	159	14	39.6
15)	Hekker, LA-R	55			46.0	5	0	9	7				39.4
16)	O'Donnell, Chi.	59	2694	64	45.7	5	0	9	2	24	287	25	39.1
17)	Pinion, T.B.	47			45.6	2	0	4	9				41.5
18)	J. Scott, G.B.	38			45.5	3	1	4	9	14	271	12	35.9
19)	Colquitt, Min.	45	2032	59	45.2	3	2	6	0	28	281	8	36.0
20)	Koch, Bal.	45	2028	59	45.1	1	0	5	7	15	71	20	43.0
21)	Dixon, NY-G	55	2475	71	45.0	4	1	13	2	21	192	25	39.3
22)	Berry, Pit.	42			44.7	2	0	4	6				40.0
23)	*Mann, NY-J	65			44.7	5	0	7	8				38.0
24)	Haack, Mia.	55	2449	63	44.5	2	0	12	4	16	136	22	41.3
25)	Gillan, Cle.	37	1643	59	44.4	1	0	3	3	20	193	11	38.6
26)	Cole, L.V.	34	1497	63	44.0	1	0	5	5	10	84	16	41.0
27)	Lee, Ariz	45	1979	58	44.0	2	0	6	1	21	197	16	38.7
28)	Morstead, N.O.	49	2087	58	42.6	2	0	5	3	14	53	21	40.7
29)	*Hofrichter, Atl.	45	1874	56	41.6	2	0	4	4	17	90	14	38.8

NFL / LEADING PUNTERS, NET AVERAGE

											Ret		
	Player, Team		Yards										Avg
1)	Bailey, N.E.	40			48.8	3	0	10	4	8			46.1
2)	Fox, Det.	48			49.5	6	0	9	4	14	76		45.5
3)	Way, Was.	60			48.5	2	0	9	0	29			44.9
4)	M. Dickson, Sea.	47			49.3	6	0	8	3	19			43.5
5)	Cooke, Jac.	49			47.6	5	0	13	6	17			43.4
6)	Koch, Bal.	45			45.1	1	0	5	7	15			43.0
7)	Huber, Cin.	56	2652	70	47.4	6	0	12	2	24	141	17	42.7
8)	Bojorquez, Buf.	34	1692	72	49.8	6	0	3	6	13	121	13	42.7
9)	Johnston, Phi.	58	2794	66	48.2	4	0	5	4	37	248	20	42.5
10)	Anger, Hou.	47	2188	67	46.6	5	0	4	4	17	108	14	42.1
11)	Wishnowsky, S.F.	52	2485	60	47.8	6	1	4	2	19	143	20	41.9
12)	Pinion, T.B.	47	2145	62	45.6	2	0	4	9	20	154	15	41.5
13)	Martin, Den.	52	2457	69	47.3	3	1	3	11	23	198	15	41.5
14)	Haack, Mia.	55	2449	63	44.5	2	0	12	4	16	136	22	41.3
15)	Cole, L.V.	34	1497	63	44.0	1	0	5	5	10	84	16	41.0
16)	*T. Townsend, K.C.	40	1849	67	46.2	6	0	3	6	13	93	14	40.9
17)	Morstead, N.O.	49	2087	58	42.6	2	0	5	3	14	53	21	40.7
18)	Berry, Pit.	42	1878	62	44.7	2	0	4	6	14	158	17	40.0
19)	*Charlton, Car.	33	1525	67	46.2	3	0	3	2	14	159	14	39.6
20)	Hekker, LA-R	55	2529	63	46.0	5	0	9	7	19	264	25	39.4
21)	Dixon, NY-G	55	2475	71	45.0	4	1	13	2	21	192	25	39.3
22)	O'Donnell, Chi.	59	2694	64	45.7	5	0	9	2	24	287	25	39.1
23)	*Hofrichter, Atl.	45	1874	56	41.6	2	0	4	4	17	90	14	38.8
24)	Lee, Ariz	45	1979	58	44.0	2	0	6	1	21	197	16	38.7
25)	Gillan, Cle.	37	1643	59	44.4	1	0	3	3	20	193	11	38.6
26)	*Mann, NY-J	65	2904	60	44.7	5	0	7	8	30	332	13	38.0
27)	Colquitt, Min.	45	2032	59	45.2	3	2	6	0	28	281	8	36.0
28)	J. Scott, G.B.	38	1730	62	45.5	3	1	4	9	14	271	12	35.9
29)	Long, LA-C	49	2318	63	47.3	3	3	3	4	32	502	9	33.8

NFL / PUNT RETURN LEADERS

Rank	Player, Team	Ret	FC	Yards	Avg	Long	TD
1)	D. Harris, N.O.	17	5	207	12.2	42	0
2)	Roberts, Buf.	22	12	254	11.5	38	0
3)	Grant, Mia.	28	7	323	11.5	88t	1
4)	McCloud, Pit.	23	16	263	11.4	57	0
5)	Erickson, Cin.	18	15	182	10.1	29	0
6)	Raymond, Ten.	23	10	208	9.0	40	0
7)	Hines, Ind.	22	8	184	8.4	21	0
8)	*Proche, Bal.	21	16	175	8.3	17	0
9)	*Lamb, Dal.	20	5	152	7.6	27	0
10)	S. Sims, Was.	19	16	141	7.4	22	0
11)	Ward, Phi.		15		6.8	22	0
12)	Kirk, Ariz	20	6	132	6.6	24	0
13)	Webster, LA-R		13	110	5.5	15	0

NFL / KICKOFF RETURN LEADERS

ИРП	/ KICKOFF KEIOKN HEADERS					
Rank	Player, Team	Ret	Yards	Avg	Long	TD
1)	Patterson, Chi.	29	873	30.1	104t	1
2)	*Rodgers, Ind.	23	673	29.3	101t	1
3)	*Duvernay, Bal.	16	468	29.3	93t	1
4)	Roberts, Buf.	28	810	28.9	60	0
5)	B. Wilson, Cin.	21	571	27.2	103t	1
6)	Agnew, Det.	20	527	26.4	71	0
7)	Pollard, Dal.	28	685	24.5	67	0
8)	Cooper, Car.	18	430	23.9	38	0
9)	Olszewski, N.E.	17	397	23.4	33	0
10)	McCloud, Pit.	21	487	23.2	49	0
11)	Edmonds, Ariz	18	417	23.2	54	0
12)	D. Johnson, Was.	22	487	22.1	46	0
13)	Scott, Phi.	20	438	21.9	46	0
14)	*Peoples-Jones, Cle.	17	368	21.6	33	0
15)	*Reed, LA-C	21	435	20.7	46	0
16)	Powell, Atl.	17	343	20.2	29	0

WEEK 14 / THROUGH SUNDAY, DECEMBER 13, 2020

NFL / LEADERS IN INTERCEPTIONS

Rank Player, Team	Int	Yards	Avg	Long	TD
1) X. Howard, Mia.	9	71	7.9	29	0
2) J. Jackson, N.E.	7	58	8.3	30	0
3) Mathieu, K.C.	6	70	11.7	25t	1
4t) Simmons, Den.	4	83	20.8	46	0
4t) Fitzpatrick, Pit.	4	77	19.3	37	1
4t) K. Moore, Ind.	4	45	11.3	29t	1
4t) C. Davis, T.B.	4	42	10.5	34	0
4t) Diggs, Sea.	4	32	8.0	32	0
4t) H. Smith, Min.	4	24	6.0	16	0
4t) D. Williams, LA-R	4	21	5.3	19	0
4t) Fuller, Was.	4	0	0.0	0	0
12t) Jackson, Car.	3	110	36.7	66	0
12t) Butler, Ten.	3		36.0		
12t) Heath, L.V.	3	89	29.7	47	0
12t) M. Davis, LA-C	3	86	28.7	78t	1
12t) Sorensen, K.C.	3	67	22.3	50t	1
12t) Desir, NY-J-Bal.	3		19.3		1
12t) J. Jenkins, N.O.	3	53	17.7	36t	1
12t) *Fuller, LA-R	3	45	15.0	37	0
12t) M. Williams, N.O.	3	37	12.3	20	0
12t) White, Buf.	3	28	9.3	28	0
12t) Wreh-Wilson, Atl.	3	26	8.7	23	0
12t) Wilson, Min.	3	23	7.7	16	0
12t) Bradberry, NY-G	3	19	6.3	19	0
12t) Peters, Bal.	3	17	5.7	12	0
12t) Kirkpatrick, Ariz	3	13	4.3	13	0
12t) Bates, Cin.	3	12	4.0	12	0
12t) Hooker, Ten.	3	9	3.0		0
12t) P. Peterson, Ariz	3	7	2.3	7	0
12t) Savage, G.B.	3	4	1.3	4	0
12t) Kendricks, Min.	3	0	0.0	0	0

NFL	/ LEADERS IN SACKS	
Rank	Player, Team	Sacks
	Donald, LA-R (DE)	12.5
2)	T. Watt, Pit. (LB)	12.0
3t)	Garrett, Cle. (DE)	10.5
3t.)	Hendrickson, N.O. (DE) Z. Smith, G.B. (LB)	10.5
3±)	Z. Smith. G.B. (LB)	10.5
6)	Reddick, Ariz (LB)	10.0
		9.5
8t)	J Adams Sea (DR)	8.5
8t)	Pierre-Paul, T.B. (LB) J. Adams, Sea. (DB) L. Williams, NY-G (DE)	
10t)	D. HITTIGMD, III C (DD)	8.0
10t)		8.0
		8.0
100)	Ogbah, Mia. (DE) Tuitt, Pit. (DE)	8.0
1/1+	Bosa, LA-C (DE)	7.5
14L)	Chubb, Den. (LB)	7.5
	Floyd, LA-R (LB)	7.5
14t)		7.5
14t)		7.5
14t)		7.5
20t)	Graham, Phi. (DE)	7.0
20t)	Graham, Phi. (DE) R. Okwara, Det. (DE)	7.0
20L)	Sweat, Was. (DE)	7.0
	Cox, Phi. (DT)	6.5
	Jones, K.C. (DT)	6.5
23t)	Jordan, N.O. (DE)	6.5
	Reed, Den. (LB)	6.5
27t)		6.0
27t)	Burns, Car. (DE)	6.0
	Crosby, L.V. (DE)	6.0
27t)	9 , , , ,	6.0
	Onyemata, N.O. (DT)	6.0
27t)		6.0
27t)		6.0
27t)	Williams, NY-J (DT)	6.0
35t)	Barnett, Phi. (DE)	5.5
	Kerrigan, Was. (DE)	5.5
35t)	*Young, Was. (DE)	5.5
38t)	Baker, Mia. (LB)	5.0
38t)	Brockers, LA-R (DE)	5.0
38t)	Clark, K.C. (DE)	5.0
38t)	Dunlap, CinSea. (DE)	5.0
38t)	Gardeck, Ariz (LB)	5.0
38t)		5.0
38t)	Griffen, DalDet. (DE)	5.0
	Klein, Buf. (LB)	5.0
	Settle, Was. (DT)	5.0
38t)	A. Smith, Dal. (DE)	5.0
	Suh, T.B. (DE)	5.0
	Vernon, Cle. (DE)	5.0
	Watt, Hou. (DE)	5.0
	White, T.B. (LB)	5.0
,	. ,	

MET	/ EIMPLE DECOMEDIES			
	/ FUMBLE RECOVERIES Player, Team	TotRec	OffRec	DefRec
1)	Lock, Den.	5	5	0
2t)	*Burrow, Cin.	4	4	0
2t)	Wentz, Phi.	4	4	0
4t)	Brady, T.B.	3	3	0
	Clark, Bal.	3	1	2
4t) 4t)	*Herbert, LA-C T. Hill, N.O.	3	3	0
4t)	J. Jackson, N.E.	3	1	2
	Jackson, Bal.	3	3	0
4t)	Jones, NY-G	3	3	0
	Kamara, N.O.	3	3	0
	Tuioti-Mariner, Atl.	3	1	2
	Bell, Cin.	2 2	0	2
	Boston, Car. Brees, N.O.	2	0 2	2
	*Callaway, N.O.	2	0	2
	*Chinn, Car.	2	0	2
	Conner, Pit.	2	2	0
	David, T.B.	2	0	2
	Je. Davis, Mia.	2	2	0
	Elliott, Dal.	2	2	0
	Floyd, LA-R	2	0	2
	Foles, Chi. Fort, Bal.	2 2	2	0 2
,	Garrett, Cle.	2	0	2
	Gray, N.O.	2	2	0
	Harris, N.E.	2	2	0
	M. Harris, S.F.	2	0	2
13t)	*Hartsfield, Car.	2	0	2
	Haynes, Car.	2	0	2
	Hill, LA-R	2	0	2
	Hunt, Cle.	2	2	0
	*Hurts, Phi. *Igbinoghene, Mia.	2 2	2 1	0 1
	Ingram, Bal.	2	2	0
	Jack, Jac.	2	0	2
	Joseph, Cle.	2	0	2
13t)	Kelce, Phi.	2	2	0
	Leonard, Ind.	2	0	2
	Levine, Bal.	2	0	2
	K. Mack, Chi. Mahomes, K.C.	2 2	0 2	2 0
	Mayfield, Cle.	2	2	0
	McLeod, Phi.	2	0	2
	*Metellus, Min.	2	1	1
13t)	A. Miller, Chi.	2	2	0
13t)	Dav. Moore, Sea.	2	2	0
	K. Murray, Ariz	2	2	0
	Newton, N.E.	2	2	0
	Niemann, K.C. Norman, Buf.	2 2	0	2
	Obada, Car.	2	0	2
	Peters, Bal.	2	0	2
	Pierre-Paul, T.B.	2	0	2
	*Queen, Bal.	2	0	2
13t)	Reynolds, LA-R	2	2	0
	Roethlisberger, Pit.	2	2	0
	Sherfield, Ariz	2	0	2
	Simmons, Ten.	2	0	2
	S. Sims, Was. Smith, N.O.	2 2	2	0
	Z. Smith, G.B.	2	0	2
	Smith-Schuster, Pit.	2	2	0
	Snell, Pit.	2	1	1
13t)	*Swain, Sea.	2	1	1
	Tannehill, Ten.	2	2	0
	Trubisky, Chi.	2	2	0
	Van Noy, Mia.	2	0	2
	Vigil, LA-C	2	0	2
	Watson, Hou.	2 2	2	0 2
	White, Buf. P. Williams, N.O.	2	0	2
	Williams, Pit.	2	0	2
	D. Wilson, Dal.	2	0	2
	Wilson, Min.	2	0	2
13t)	*Wright, Was.	2	2	0
13t)	Wright, Sea.	2	0	2

	/ OFFENSIVE FUMBLE RECOV					
	Player, Team		Yards			
L)	Lock, Den.	5	0	0.0	0	(
2t)	*Burrow, Cin.	4	0	0.0	0	(
2t)	Wentz, Phi.	4	0	0.0	0	(
	Brady, T.B.	3	0		0	(
	*Herbert, LA-C	3	0	0.0	0	(
1t) 1+\	T. Hill, N.O.	3	0		0	(
	Jackson, Bal.	3	0	0.0	0	(
lt) L+\	Jones, NY-G	3	0		0	(
	Kamara, N.O.	2	0	0.0	0	(
	Brees, N.O.		0		0	(
	Conner, Pit.	2 2	0	0.0	0	(
	Je. Davis, Mia.	2	0		0	(
	Elliott, Dal. Foles, Chi.	2	0	0.0	0	(
	Gray, N.O.	2	0	0.0	0	(
	Harris, N.E.	2	0		0	(
	Hunt, Cle.	2	0	0.0	0	(
	*Hurts, Phi.	2	0		0	(
	Ingram, Bal.	2	0	0.0	0	(
	Kelce, Phi.	2	0		0	(
	Mahomes, K.C.	2	0	0.0	0	(
	Mayfield, Cle.	2	0		0	(
	- · · · · · · · · · · · · · · · · · · ·	2	0	0.0	0	
	A. Miller, Chi. Dav. Moore, Sea.	2	0		0	
	K. Murray, Ariz	2	0	0.0	0	
	Newton, N.E.	2	0		0	
	Roethlisberger, Pit.	2	0	0.0	0	
	S. Sims, Was.	2	0		0	
	Smith, N.O.	2	0		0	
	Smith-Schuster, Pit.	2	0		0	(
	Tannehill, Ten.	2	0		0	(
	Trubisky, Chi.	2	0		0	
	Watson, Hou.	2	0		0	(
	*Wright, Was.	2	0		0	(
	Reynolds, LA-R	2		-1.0	8	(
IFL .	/ DEFENSIVE FUMBLE RECOV	ERIES				
Rank	Player, Team		Yards	Avg	Long	ΤI
Lt)	Clark, Bal.	2	66	33.0	65t	1
t)	Bell, Cin.	2	65	32.5	37	(
.t)	Obada, Car.	2		27.0	54	(
Lt)	*Queen, Bal.	2		26.5	53t	-
.t)	McLeod, Phi.	2		25.0	53t	-
t)	*Chinn, Car.	2	45	22.5	28t	
t)	Vigil, LA-C	2	44	22.0	44	
.t)	Van Noy, Mia.	2		14.0	28	
t)	Fort, Bal.	2	2.4	400	201	
t)	Hill, LA-R		24	12.0	22t	
/		2		10.0	22t 20t	
	Jack, Jac.	2 2		10.0		
t) t)	Norman, Buf.	2 2 2	20 16 7	10.0	20t	
t) t) t)	Norman, Buf. Wilson, Min.	2 2 2 2	20 16 7 7	10.0 8.0 3.5 3.5	20t 16 7 4	
t) t) t)	Norman, Buf. Wilson, Min. Pierre-Paul, T.B.	2 2 2 2 2	20 16 7 7 6	10.0 8.0 3.5 3.5 3.0	20t 16 7 4 6	
t) t) t) t)	Norman, Buf. Wilson, Min. Pierre-Paul, T.B. Leonard, Ind.	2 2 2 2 2 2 2	20 16 7 7 6 3	10.0 8.0 3.5 3.5 3.0 1.5	20t 16 7 4 6 3	
t) t) t) t) t)	Norman, Buf. Wilson, Min. Pierre-Paul, T.B. Leonard, Ind. Haynes, Car.	2 2 2 2 2 2 2 2	20 16 7 6 3	10.0 8.0 3.5 3.5 3.0 1.5 0.5	20t 16 7 4 6 3	
t) t) t) t) t) t)	Norman, Buf. Wilson, Min. Pierre-Paul, T.B. Leonard, Ind. Haynes, Car. Levine, Bal.	2 2 2 2 2 2 2 2 2	20 16 7 7 6 3 1	10.0 8.0 3.5 3.5 3.0 1.5 0.5	20t 16 7 4 6 3 1	
t) t) t) t) t) t) t)	Norman, Buf. Wilson, Min. Pierre-Paul, T.B. Leonard, Ind. Haynes, Car. Levine, Bal. Tuioti-Mariner, Atl.	2 2 2 2 2 2 2 2 2 2 2 2 2 2 2 2 2 2 2	20 16 7 7 6 3 1 1	10.0 8.0 3.5 3.5 3.0 1.5 0.5 0.5	20t 16 7 4 6 3 1 1	
t) t) t) t) t) t) t)	Norman, Buf. Wilson, Min. Pierre-Paul, T.B. Leonard, Ind. Haynes, Car. Levine, Bal. Tuioti-Mariner, Atl. Boston, Car.	2 2 2 2 2 2 2 2 2 2 2 2 2 2 2 2 2 2 2	20 16 7 7 6 3 1 1	10.0 8.0 3.5 3.5 3.0 1.5 0.5 0.5 0.5	20t 16 7 4 6 3 1 1	
t) t) t) t) t) t) t) t)	Norman, Buf. Wilson, Min. Pierre-Paul, T.B. Leonard, Ind. Haynes, Car. Levine, Bal. Tuioti-Mariner, Atl. Boston, Car. *Callaway, N.O.	2 2 2 2 2 2 2 2 2 2 2 2 2 2 2 2 2 2 2	20 16 7 7 6 3 1 1 0	10.0 8.0 3.5 3.5 3.0 1.5 0.5 0.5 0.0	20t 16 7 4 6 3 1 1 0	
t) t) t) t) t) t) t) t) t)	Norman, Buf. Wilson, Min. Pierre-Paul, T.B. Leonard, Ind. Haynes, Car. Levine, Bal. Tuioti-Mariner, Atl. Boston, Car. *Callaway, N.O. David, T.B.	2 2 2 2 2 2 2 2 2 2 2 2 2 2 2 2 2 2 2	20 16 7 7 6 3 1 1 0 0	10.0 8.0 3.5 3.5 3.0 1.5 0.5 0.5 0.0 0.0	20t 16 7 4 6 3 1 1 0 0	
t) t) t) t) t) t) t) t) t)	Norman, Buf. Wilson, Min. Pierre-Paul, T.B. Leonard, Ind. Haynes, Car. Levine, Bal. Tuioti-Mariner, Atl. Boston, Car. *Callaway, N.O. David, T.B. Floyd, LA-R	2 2 2 2 2 2 2 2 2 2 2 2 2 2 2 2 2 2 2	20 16 7 7 6 3 1 1 1 0 0	10.0 8.0 3.5 3.5 3.0 1.5 0.5 0.5 0.0 0.0	20t 16 7 4 6 3 1 1 0 0	
.t)	Norman, Buf. Wilson, Min. Pierre-Paul, T.B. Leonard, Ind. Haynes, Car. Levine, Bal. Tuioti-Mariner, Atl. Boston, Car. *Callaway, N.O. David, T.B. Floyd, LA-R Garrett, Cle.	2 2 2 2 2 2 2 2 2 2 2 2 2 2 2 2 2 2 2	20 16 7 7 6 3 1 1 1 0 0 0	10.0 8.0 3.5 3.5 0.5 0.5 0.5 0.0 0.0 0.0	20t 16 7 4 6 3 1 1 0 0 0	
.t)	Norman, Buf. Wilson, Min. Pierre-Paul, T.B. Leonard, Ind. Haynes, Car. Levine, Bal. Tuioti-Mariner, Atl. Boston, Car. *Callaway, N.O. David, T.B. Floyd, LA-R Garrett, Cle. M. Harris, S.F.	2 2 2 2 2 2 2 2 2 2 2 2 2 2 2 2 2 2 2	20 16 7 7 6 3 1 1 1 0 0 0	10.0 8.0 3.5 3.5 3.0 1.5 0.5 0.5 0.0 0.0 0.0	20t 16 7 4 6 3 1 1 0 0 0 0	
(t) (t) (t) (t) (t) (t) (t) (t) (t) (t)	Norman, Buf. Wilson, Min. Pierre-Paul, T.B. Leonard, Ind. Haynes, Car. Levine, Bal. Tuioti-Mariner, Atl. Boston, Car. *Callaway, N.O. David, T.B. Floyd, LA-R Garrett, Cle. M. Harris, S.F. *Hartsfield, Car.	2 2 2 2 2 2 2 2 2 2 2 2 2 2 2 2 2 2 2	20 16 7 7 6 3 1 1 1 0 0 0 0	10.0 8.0 3.5 3.5 3.0 1.5 0.5 0.5 0.0 0.0 0.0	20t 16 7 4 6 3 1 1 0 0 0 0 0	
(t) (t) (t) (t) (t) (t) (t) (t) (t) (t)	Norman, Buf. Wilson, Min. Pierre-Paul, T.B. Leonard, Ind. Haynes, Car. Levine, Bal. Tuioti-Mariner, Atl. Boston, Car. *Callaway, N.O. David, T.B. Floyd, LA-R Garrett, Cle. M. Harris, S.F. *Hartsfield, Car. J. Jackson, N.E.	2 2 2 2 2 2 2 2 2 2 2 2 2 2 2 2 2 2 2	20 16 7 7 6 3 3 1 1 1 0 0 0 0 0	10.0 8.0 3.5 3.5 3.0 1.5 0.5 0.5 0.0 0.0 0.0 0.0	20t 16 7 4 6 3 1 1 0 0 0 0 0	
t) t) t) t) t) t) t) t) t) t) t) t) t) t	Norman, Buf. Wilson, Min. Pierre-Paul, T.B. Leonard, Ind. Haynes, Car. Levine, Bal. Tuioti-Mariner, Atl. Boston, Car. *Callaway, N.O. David, T.B. Floyd, LA-R Garrett, Cle. M. Harris, S.F. *Hartsfield, Car. J. Jackson, N.E. Joseph, Cle.	2 2 2 2 2 2 2 2 2 2 2 2 2 2 2 2 2 2 2	20 16 7 7 6 3 1 1 1 0 0 0 0 0 0	10.0 8.0 3.5 3.5 3.0 1.5 0.5 0.5 0.0 0.0 0.0 0.0	20t 16 7 4 6 3 1 1 0 0 0 0 0 0	
t) t) t) t) t) t) t) t) t) t) t) t) t) t	Norman, Buf. Wilson, Min. Pierre-Paul, T.B. Leonard, Ind. Haynes, Car. Levine, Bal. Tuioti-Mariner, Atl. Boston, Car. *Callaway, N.O. David, T.B. Floyd, LA-R Garrett, Cle. M. Harris, S.F. *Hartsfield, Car. J. Jackson, N.E. Joseph, Cle. K. Mack, Chi.	2 2 2 2 2 2 2 2 2 2 2 2 2 2 2 2 2 2 2	20 16 7 7 6 3 1 1 1 0 0 0 0 0 0 0	10.0 8.0 3.5 3.5 3.0 1.5 0.5 0.5 0.0 0.0 0.0 0.0 0.0	20t 16 7 4 6 3 1 1 0 0 0 0 0 0 0	
t) t	Norman, Buf. Wilson, Min. Pierre-Paul, T.B. Leonard, Ind. Haynes, Car. Levine, Bal. Tuioti-Mariner, Atl. Boston, Car. *Callaway, N.O. David, T.B. Floyd, LA-R Garrett, Cle. M. Harris, S.F. *Hartsfield, Car. J. Jackson, N.E. Joseph, Cle. K. Mack, Chi. Niemann, K.C.	2 2 2 2 2 2 2 2 2 2 2 2 2 2 2 2 2 2 2	20 16 7 7 6 3 1 1 1 0 0 0 0 0 0 0 0 0 0	10.0 8.0 3.5 3.5 3.0 1.5 0.5 0.5 0.0 0.0 0.0 0.0 0.0 0.0	20t 16 7 4 6 3 1 1 0 0 0 0 0 0 0 0 0	
Lt)	Norman, Buf. Wilson, Min. Pierre-Paul, T.B. Leonard, Ind. Haynes, Car. Levine, Bal. Tuioti-Mariner, Atl. Boston, Car. *Callaway, N.O. David, T.B. Floyd, LA-R Garrett, Cle. M. Harris, S.F. *Hartsfield, Car. J. Jackson, N.E. Joseph, Cle. K. Mack, Chi. Niemann, K.C. Sherfield, Ariz	2 2 2 2 2 2 2 2 2 2 2 2 2 2 2 2 2 2 2	20 16 7 7 6 3 1 1 1 0 0 0 0 0 0 0 0 0 0	10.0 8.0 3.5 3.5 3.0 1.5 0.5 0.5 0.0 0.0 0.0 0.0 0.0 0.0 0.0	20t 16 7 4 6 3 1 1 0 0 0 0 0 0 0 0 0 0	
t) t	Norman, Buf. Wilson, Min. Pierre-Paul, T.B. Leonard, Ind. Haynes, Car. Levine, Bal. Tuioti-Mariner, Atl. Boston, Car. *Callaway, N.O. David, T.B. Floyd, LA-R Garrett, Cle. M. Harris, S.F. *Hartsfield, Car. J. Jackson, N.E. Joseph, Cle. K. Mack, Chi. Niemann, K.C. Sherfield, Ariz Simmons, Ten.	2 2 2 2 2 2 2 2 2 2 2 2 2 2 2 2 2 2 2	20 16 7 7 6 3 1 1 1 0 0 0 0 0 0 0 0 0 0 0	10.0 8.0 3.5 3.5 3.0 1.5 0.5 0.5 0.0 0.0 0.0 0.0 0.0 0.0 0.0 0	20t 16 7 4 6 3 1 1 0 0 0 0 0 0 0 0 0 0 0	
t) t	Norman, Buf. Wilson, Min. Pierre-Paul, T.B. Leonard, Ind. Haynes, Car. Levine, Bal. Tuioti-Mariner, Atl. Boston, Car. *Callaway, N.O. David, T.B. Floyd, LA-R Garrett, Cle. M. Harris, S.F. *Hartsfield, Car. J. Jackson, N.E. Joseph, Cle. K. Mack, Chi. Niemann, K.C. Sherfield, Ariz Simmons, Ten. Z. Smith, G.B.	2 2 2 2 2 2 2 2 2 2 2 2 2 2 2 2 2 2 2	20 16 7 7 6 3 1 1 1 0 0 0 0 0 0 0 0 0 0 0 0 0 0 0 0	10.0 8.0 3.5 3.5 3.5 0.5 0.5 0.0 0.0 0.0 0.0 0.0 0	20t 16 7 4 6 3 1 1 0 0 0 0 0 0 0 0 0 0 0 0 0 0 0 0 0	
t) tt) tt) tt) tt) tt) tt) tt) tt) tt)	Norman, Buf. Wilson, Min. Pierre-Paul, T.B. Leonard, Ind. Haynes, Car. Levine, Bal. Tuioti-Mariner, Atl. Boston, Car. *Callaway, N.O. David, T.B. Floyd, LA-R Garrett, Cle. M. Harris, S.F. *Hartsfield, Car. J. Jackson, N.E. Joseph, Cle. K. Mack, Chi. Niemann, K.C. Sherfield, Ariz Simmons, Ten. Z. Smith, G.B. P. Williams, N.O.	2 2 2 2 2 2 2 2 2 2 2 2 2 2 2 2 2 2 2	20 16 7 7 6 3 1 1 1 0 0 0 0 0 0 0 0 0 0 0 0 0 0 0 0	10.0 8.0 3.5 3.5 3.5 0.5 0.5 0.0 0.0 0.0 0.0 0.0 0	20t 16 7 4 6 3 1 1 0 0 0 0 0 0 0 0 0 0 0 0 0 0 0 0 0	
t) t	Norman, Buf. Wilson, Min. Pierre-Paul, T.B. Leonard, Ind. Haynes, Car. Levine, Bal. Tuioti-Mariner, Atl. Boston, Car. *Callaway, N.O. David, T.B. Floyd, LA-R Garrett, Cle. M. Harris, S.F. *Hartsfield, Car. J. Jackson, N.E. Joseph, Cle. K. Mack, Chi. Niemann, K.C. Sherfield, Ariz Simmons, Ten. Z. Smith, G.B. P. Williams, N.O. Williams, Pit.	2 2 2 2 2 2 2 2 2 2 2 2 2 2 2 2 2 2 2	20 16 7 7 6 3 3 1 1 1 0 0 0 0 0 0 0 0 0 0 0 0 0 0 0	10.0 8.0 3.5 3.5 3.5 0.5 0.5 0.0 0.0 0.0 0.0 0.0 0	20t 16 7 4 6 3 1 1 0 0 0 0 0 0 0 0 0 0 0 0 0 0 0 0 0	
tt)	Norman, Buf. Wilson, Min. Pierre-Paul, T.B. Leonard, Ind. Haynes, Car. Levine, Bal. Tuioti-Mariner, Atl. Boston, Car. *Callaway, N.O. David, T.B. Floyd, LA-R Garrett, Cle. M. Harris, S.F. *Hartsfield, Car. J. Jackson, N.E. Joseph, Cle. K. Mack, Chi. Niemann, K.C. Sherfield, Ariz Simmons, Ten. Z. Smith, G.B. P. Williams, N.O.	2 2 2 2 2 2 2 2 2 2 2 2 2 2 2 2 2 2 2	20 16 7 7 6 3 1 1 1 0 0 0 0 0 0 0 0 0 0 0 0 0 0 0 0	10.0 8.0 3.5 3.5 3.0 0.5 0.5 0.0 0.0 0.0 0.0 0.0 0	20t 16 7 4 6 3 1 1 0 0 0 0 0 0 0 0 0 0 0 0 0 0 0 0 0	
ttt) ttt) ttt) ttt) tttt) tttt) ttttt) tttttt	Norman, Buf. Wilson, Min. Pierre-Paul, T.B. Leonard, Ind. Haynes, Car. Levine, Bal. Tuioti-Mariner, Atl. Boston, Car. *Callaway, N.O. David, T.B. Floyd, LA-R Garrett, Cle. M. Harris, S.F. *Hartsfield, Car. J. Jackson, N.E. Joseph, Cle. K. Mack, Chi. Niemann, K.C. Sherfield, Ariz Simmons, Ten. Z. Smith, G.B. P. Williams, N.O. Williams, Pit. D. Wilson, Dal. Wright, Sea.	2 2 2 2 2 2 2 2 2 2 2 2 2 2 2 2 2 2 2	20 16 7 7 6 3 1 1 1 0 0 0 0 0 0 0 0 0 0 0 0 0 0 0 0	10.0 8.0 3.5 3.5 3.5 0.5 0.5 0.0 0.0 0.0 0.0 0.0 0	20t 16 7 4 6 3 1 1 0 0 0 0 0 0 0 0 0 0 0 0 0 0 0 0 0	
tt)	Norman, Buf. Wilson, Min. Pierre-Paul, T.B. Leonard, Ind. Haynes, Car. Levine, Bal. Tuioti-Mariner, Atl. Boston, Car. *Callaway, N.O. David, T.B. Floyd, LA-R Garrett, Cle. M. Harris, S.F. *Hartsfield, Car. J. Jackson, N.E. Joseph, Cle. K. Mack, Chi. Niemann, K.C. Sherfield, Ariz Simmons, Ten. Z. Smith, G.B. P. Williams, N.O. Williams, Pit. D. Wilson, Dal.	2 2 2 2 2 2 2 2 2 2 2 2 2 2 2 2 2 2 2	20 16 7 7 6 3 1 1 1 0 0 0 0 0 0 0 0 0 0 0 0 0 0 0 0	10.0 8.0 3.5 3.5 3.0 0.5 0.5 0.0 0.0 0.0 0.0 0.0 0	20t 16 7 4 6 3 1 1 0 0 0 0 0 0 0 0 0 0 0 0 0 0 0 0 0	

Team/Offense Rank (Within League)

BAL	BUF	CIN	CLE	DEN	HOU	IND	JAX	KC	LV	LAC	MIA	NE	NYJ	PIT	TEN		ARI	ATL	CAR	CHI	DAL	DET	GB	LAR	MIN	NO	NYG	PHI	SF	SEA	TB	WAS
21	10	29	16	25	18	9	22	1	13	8	27	24	32	23	3	TYds/G	4	14	19	28	11	20	2	5	7	12	31	26	15	6	17	30
18	8	31	7	24	5	10	20	1	11	23	25	22	32	26	3	TYds/P	12	19	9	28	21	17	2	13	4	15	29	27	16	6	14	30
1	22	29	3	13	32	15	23	17	12	16	27	5	21	31	2	RYds/G	4	25	20	28	18	30	10	8	6	7	14	9	19	11	26	24
2	23	29	4	15	26	24	8	11	21	28	32	9	16	31	3	RshAvg	6	30	14	18	20	27	12	17	5	13	10	1	22	7	19	25
31	3	23	27	26	5	8	20	1	14	4	22	29	32	16	19	PsYd/G	18	6	15	24	9t	9t	2	12	17	21	30	28	13	7	11	25
25	7	29	9	24	3	6	26	1	8	20	19	21	31	23	4	PasAvg	18	16	12	28	22	17	2	10	5	13	30	32	14	11	15	27
26	9	8	13	32	5	11	25	2	6	10	12	31	27	7	4	%HdInt	17	18	20	23	15	14	1	21	28	3	22	30	29	24	19	16
26	11	29	10	13	30	4	16	6	8	12	17	24	28	1	9	Sac/PP	7	20	14	18	19	22	2	5	23	15	31	32	21	27	3	25
29	3	23	20	30	28	9	26	1	15	7t	21	17	32	24	4	1D/Gm	2	11t	18t	25	5	14	13	11t	7t	10	31	22	16	6	18t	27
8	3	29	12	27	15	24	19	4	1	7	25	17	31	9	16	3D Eff	14	10	20	32	21	18	2	6	13	5	26	28	22	23	11	30
9	1	4	28	32	19t	11	31	12t	7	26	2	17	29	24t	5	4D Eff	6	16	18	24t	22	23	10	19t	14	12t	3	27	30	19t	15	8
20	4	10	30	2	21	19	3	18	7	29	5	1	22	8	16	PR Avg	24	14	28	23	12	11	31	27	32	9	6	13	15	17	25	26
1	2	7	14	22	26	3	25	5t	28	17	31	9	29	11	30	KR Avg	15	27	5t	10	4	12	32	23	20	8	18	16	24	13	19	21
19	1	8	23	10	13	15	7	11	28	21	22	4	20	26	18	GPntAv	29	32	12	16	27	2	24	14	30	31	25	6	9	3	17	5
6	8	7	28	13	11	19	5	17	16	32	14	1	29	25	20	NPntAv	27	26	21	24	15	2	31	22	30	18	23	9	10	4	12	3
12	8	30	14	29	23	5	28	2	10	22	15	26t	32	11	4	Pts/Gm	9	16	19	25	21	18	1	17	13	7	31	26t	20	3	6	24
11t	19t	18	16	10	17	14	30	9	7	26t	6	11t	25	5	31	FG%	23	3	22	11t	19t	26t	1t	28	32	21	4	29	15	1t	8	24

Opponent/Defense Rank (Within League)

В	ΑL	BUF	CIN	CLE	DEN	HOU	IND	JAX	KC	LV	LAC	MIA	NE	NYJ	PIT	TEN		ARI	ATL	CAR	CHI	DAL	DET	GB	LAR	MIN	NO	NYG	PHI	SF	SEA	TB	WAS
1)	20	24	18	16	31	6	32	17	25	9	19	11	30	3	26	TYds/G	13	28	21	14	23	29	8	1	22	2	12	15	5	27	7	4
	5	18	27	14	11	30	13	32	16	28	15	23	21	26	2	20	TYds/P	9	31	22	10	25	29	17	1	24	3	12	8	7	19	5	4
1:	3	19t	28	8	27	31	5	30	26	25	21	22	23	14	6	16	RYds/G	18	11	15	17	32	29	12	3	19t	2	7	24	9	4	1	10
19	9	22	27	10	28	31	3	26	29	30	24	25	16	4	12	14	RshAvg	21	18	20	9	32	17	23	6	15	2	8	13	5	7	1	11
1:	3	19	21	26	10	23	14	28	15	24	7	18	8	31	2	29	PsYd/G	11	30	22	16	6	27	12	1	25	4	17	9	5	32	20	3
	4	17	28	16	7	26	18	32	12	24	11	20	25	30	2	22	PasAvg	6	29	21	14	19	31	15	1	27	5	13	8	10	23	9	3
28	3	11	21	14	25	32	4	20	5	17	18	3	1	22	2	13	%HdInt	15	24	30	27	29	26	23	8	12	6	16	31	10	19	7	9
18	3	13	30	16	9	12	17	29	22	31	21	10	24	26	2	32	Sac/PP	8	23	28	15	19	27	7	3	25	5	11	1	20	14	6	4
1	7	22t	16	25	10	29	9	30	19t	27	6	11	8	31	1	26	1D/Gm	22t	21	24	12	18	32	13t	2	19t	4	15	13t	5	28	7	3
:	3	18	22	24	11	25	21	19	20	29t	23	1	13	26	7	32	3D Eff	16	14	31	8	29t	28	12	2	5	10	17	9	4	27	15	6
	3t	20	27t	32	5t	14	17	25	27t	31	12t	11	3	12t	1	21	4D Eff	23t	7	27t	26	8t	18	15	5t	30	16	23t	4	22	10	19	2
:	2	21	7	25	19	9t	15	9t	12	17	31	18	6	27	23	24	PR Avg	22	3	28	29	5	4	32	30	26	1	20	11	13	16	14	8
1	5	3	20	27	29	9	13	4	25	23	28	1	11	26	16	12	KR Avg	5	21	7	6	10	8	24	31	19	2	18	17	22	14	32	30
2	5	10	26	12	6	9	5	3	24	20	31	13	19	2	17	29	GPntAv	22	21	4	15	23	1	8	30	14	27	28	18	32	11	7	16
2	1	6	20	17	7	12	5	1	27	11	29	4	3	8	16	23	NPntAv	18	24	13	14	9	2	25	32	28	10	22	26	31	15	19	30
	4	15	22	24	23	26	12	28	8	30	27	2	7	31	1	21	Pts/Gm	13	16	20	9t	32	29	17	3	25	5	9t	19	14	18	11	6
	2.	32	18t	15±	29	5	8	11+	3	30t	26	1	13+	11+	15±	2.7	FG%	24±	1.0	30±	9	2.1	2.2	18t	17	23	13+	2.0	7	28	6	4	24t.

LAST WEEK'S

National Football League Game Summary

NFL Copyright © 2020 by The National Football League. All rights reserved. This summary and play-by-play is for the express purpose of assisting media in their coverage of the game; any other use of this material is prohibited without the written permission of the National Football League.

Date: Sunday, 12/13/2020 Atlanta Falcons at Los Angeles Chargers Start Time: 1:25 PM PDT

at SoFi Stadium, Inglewood, CA

— Game Day Weather -

Game Weather: Sunny

Temp: 70° F (21.1° C) Humidity: 19%, Wind: W 2 mph

Played Closed Stadium on Turf: Matrix Turf

Outdoor Weather: Sunny,

- Officials

Referee: Corrente, Tony (99) Umpire: Ferrell, Dan (64) Down Judge: Perlman, Mark (9)
Line Judge: Longson, Bart (2) Field Judge: Dickson, Ryan (25) Side Judge: Flemming, Anthony (90)

Back Judge: Ferguson, Keith (61) Replay Official: Cerimeli, Tyler (0)

Lineups

		Atlanta Falcons				Los Angele	es Chargers		
	Offense		Defense			Offense			Defense
WR	15 B.Powell	DE	55 S.Means	WR	13	K.Allen	DE	97	J.Bosa
LT	70 J.Matthews	DT	97 G.Jarrett	LT	69	S.Tevi	DT	93	J.Jones
LG	65 J.McCray	DT	96 T.Davison	LG	76	F.Lamp	NT	95	L.Joseph
С	51 A.Mack	DE	56 D.Fowler	C	66	D.Feeney	DE	98	I.Rochell
RG	63 C.Lindstrom	LB	45 D.Jones	RG	70	T.Turner	LB	44	K.White
Т	73 M.Gono	LB	54 F.Oluokun	RT	75	B.Bulaga	LB	56	K.Murray Jr.
TE	88 L.Stocker	DB	34 D.Dennard	TE	86	H.Henry	СВ	25	C.Harris
WR	83 R.Gage	S	41 S.Neasman	WR	81	M.Williams	LCB	43	M.Davis
WR	18 C.Ridley	CB	24 A.Terrell	QB	10	J.Herbert	S	23	R.Jenkins
QB	2 M.Ryan	CB	26 I.Oliver	FB	40	G.Nabers	S	24	N.Adderley
RB	21 T.Gurley	S	22 K.Neal	RB	30	A.Ekeler	RCB	26	C.Hayward Jr.

Substitutions — Substitutions

P 4 S.Hofrichter, K 7 Y.Koo, WR 13 C.Blake, CB 20 K.Sheffield, RB 23 B.Hill, RB 25 I.Smith, S 32 J.Hawkins, CB 33 B.Wreh-Wilson, DB 39 T.Green, FB 40 K.Smith, LB 43 M.Walker, CB 44 T.Hall, LB 46 E.Robinson, LS 47 J.Harris, DE 50 J.Cominsky, LB 59 L.Reynolds, T 75 J.Wetzel, WR 80 L.Treadwell, TE 81 H.Hurst, TE 87 J.Graham, DT 90 M.Davidson, DT 91 J.Tuioti-Mariner, DE 93 A Bailey

K 1 T.Long, K 4 M.Badgley, WR 15 J.Guyton, RB 22 J.Jackson, DB 28 B.Facyson, RB 31 K.Ballage, S 32 A.Gilman, S 36 J.Addae, CB 37 T.Campbell, DE 42 U.Nwosu, LS 45 C.Mazza, LB 46 M.Jefferson, LB 51 E.Egbule, LB 58 B.Bello, LB 59 N.Vigil, C/G 61 S.Quessenberry, C/G 64 C.Toner, NT 71 D.Square, T 74 S.Norton, TE 82 S.Anderson, WR 83 Ty.Johnson, WR 84 K.Hill Jr., TE 89 D.Parham Jr., DT 91 C.Broughton, DT 99 J.Tillery

— Did Not Play — Did Not Play – Did Not Play –

QB 8 M.Schaub, OL 61 M.Hennessy, C 66 W.Wright QB 5 T.Taylor

Not Active Not Active

WR 11 J.Jones, RB 30 Q.Ollison, S 37 R.Allen, T 76 K.McGary, G 77 J.Carpenter, DE 92 C.Harris, DT 94 D.Senat

QB 2 E.Stick, WR 12 J.Reed, RB 27 J.Kelley, RB 35 T.Pope, LB 52 D.Perryman, G/T 73 T.St. Louis

_ Field	Goals	(made ()	missed)) _

Y.Koo	(45)	M.Badgley			(35) (43)		
		1	2	3	4	ОТ	Total
VISITOR:	Atlanta Falcons	7	10	0	0	0	17
HOME:	Los Angeles Chargers	7	3	7	3	0	20

Scoring Plays -

Team	Qtr	Time	Play Description (Extra Point) (Drive Info)	Visitor	Home
Chargers	1	3:57	K.Allen 10 yd. pass from J.Herbert (M.Badgley kick) (15-83, 9:33)	0	7
Falcons	1	0:21	C.Ridley 39 yd. pass from R.Gage (Y.Koo kick) (7-75, 3:36)	7	7
Falcons	2	9:47	Y.Koo 45 yd. Field Goal (8-40, 3:46)	10	7
Chargers	2	8:13	M.Badgley 35 yd. Field Goal (4-6, 1:34)	10	10
Falcons	2	4:51	L.Treadwell 9 yd. pass from M.Ryan (Y.Koo kick) (8-75, 3:22)	17	10
Chargers	3	1:10	Ty.Johnson 12 yd. pass from J.Herbert (M.Badgley kick) (13-80, 8:21)	17	17
Chargers	4	0:00	M.Badgley 43 yd. Field Goal (6-49, 0:30)	17	20
Paid Attenda	nce: 0			Tir	me: 2:47

Final Individual Statistics

	At	anta	Falco	ns							Los A	ngele	es Cha	argers			
RUSHING			ATT	YDS	AVG	LG	TD	RUSH	IING				ATT	YDS	AVG	LG	TD
I.Smith			11	42	3.8	8	0	A.Ekel	ler				15	79	5.3	13	0
T.Gurley			6	19	3.2	8	0	K.Balla	age				7	14	2.0	5	0
K.Smith			1	3	3.0	3	0	J.Jacks	son				3	9	3.0	5	0
B.Hill			1	3	3.0	3	0	G.Nab	ers				1	3	3.0	3	0
M.Ryan			1	3	3.0	3	0										
Total			20	70	3.5	8	0	Total					26	105	4.0	13	0
PASSING	ATT	СМР	YDS	SK/YD	TD LG	IN	RT	PASS	ING		ATT	СМР	YDS	SK/YD	TD L	G IN	RT
M.Ryan	32	21	224	2/14	1 35	5 3	57.3	J.Herb	ert		44	36	243	1/3	2	25 1	95.4
R.Gage	1	1	39	0/0	1 39	0	158.3										
Total	33	22	263	2/14	2 39	3	73.2	Total			44	36	243	1/3	2	25 1	95.4
PASS RECEIVING		TAR	REC	YDS	AVG	LG	TD	PASS	RECE	IVING		TAR	REC	YDS	AVG	LG	TD
C.Ridley		12	8	124	15.5	39	1	A.Ekel	ler			9	9	67	7.4	16	0
R.Gage		7	5	82	16.4	35	0	K.Aller	n			11	9	52	5.8	10	1
T.Gurley		3	2	12	6.0	8	0	Ty.Joh	nnson			7	6	55	9.2	25	1
B.Hill		1	1	12	12.0	12	0	H.Hen	ıry			8	6	41	6.8	15	0
L.Treadwell		1	1	9	9.0	9	1	J.Jacks	son			3	3	10	3.3	9	0
B.Powell		1	1	9	9.0	9	0	J.Guyt	ton			3	1	8	8.0	8	0
H.Hurst		3	1	7	7.0	7	0	K.Balla	age			2	1	6	6.0	6	0
J.Graham		1	1	7	7.0	7	0	K.Hill 、	Jr.			1	1	4	4.0	4	0
I.Smith		1	1	3	3.0	3	0										
K.Smith		2	1	-2	-2.0	-2	0										
Total		32	22	263	12.0	39	2	Total				44	36	243	6.8	25	2
INTERCEPTIONS			NO	YDS	AVG	LG	TD	INTE	RCEPT	TIONS			NO	YDS	AVG	LG	TD
B.Wreh-Wilson			1	0	0.0	0	0	M.Dav	/is				1	8	8.0	8	0
								J.Adda					1	3	3.0	3	0
								R.Jenk	kins				1	0	0.0	0	0
Total			1	0	0.0	0	0	Total					3	11	3.7	8	0
PUNTING	NO	YDS	AVG	NET	ТВ	IN20	LG	PUNT			NO	YDS	AVG	NET	ТВ	IN20	LG
S.Hofrichter	2	85	42.5	42.0	0	2	52	T.Long	g		3	151	50.3	37.0	0	0	52
Total	2	85	42.5	42.0	0	2	52	Total			3	151	50.3	37.0	0	0	52
PUNT RETURNS		NO	YDS	AVG	FC	LG	TD	PUNT	RETU	IRNS		NO	YDS	AVG	FC	LG	TD
B.Powell		3	40	13.3	0	20	0	K.Hill .				1	1	1.0	0	1	0
								[DOW	NED]			1	0	0.0	0	0	0
Total		3	40	13.3	0	20	0	Total				1	1	1.0	0	1	0
KICKOFF RETURNS		NO	YDS	AVG	FC	LG	TD			ETURNS		NO	YDS	AVG	FC	LG	TD
B.Powell		1	22	22.0	0	22	0	N.Add		1/1		3	109	36.3	0	76	0
[TOUCHBACK]		3	0	0.0	0	0	0	_	CHBACI	K]		1	0	0.0	0	0	0
Total		1	22	22.0	0	22	0	Total				3	109	36.3	0	76	0
Atlanta Falco FUMBLES	ns			EUM	LOST	01	WN-REC	VDC	TD	FORCED	ODE	-REC	YDS	TD	OUT-	BDC	
											UPF				001-		
D.Jones				0			0		0	1		0	0	0		0	
A.Terrell				0			0		0	1		0	0	0		0	
Total				0	0		0	0	0	2		0	0	0		0	
Los Angeles (FUMBLES	Charge	ers		FUM	LOST	01	WN-REC	YDS	TD	FORCED	OPP	-REC	YDS	TD	OUT-	BDS	
K.Ballage				1	0		1	0	0	0		0	0	0		0	
A.Ekeler				1	0		0	0	0	0		0	0	0		0	
J.Guyton				0	0		1	0	0	0		0	0	0		0	
Total				2	0		2	0	0	0		0	0	0		0	

Final Team Statistics

	Visitor Falcons	Home Chargers
TOTAL FIRST DOWNS	19	23
By Rushing	6	8
By Passing	11	14
By Penalty	2	1
THIRD DOWN EFFICIENCY	9-12-75%	9-15-60%
FOURTH DOWN EFFICIENCY	0-0-0%	0-0-0%
TOTAL NET YARDS	319	345
Total Offensive Plays (inc. times thrown passing)	55	71
Average gain per offensive play	5.8	4.9
NET YARDS RUSHING	70	105
Total Rushing Plays	20	26
Average gain per rushing play	3.5	4.0
Tackles for a loss-number and yards	1-1	3-6
NET YARDS PASSING	249	240
Times thrown - yards lost attempting to pass	2-14	1-3
Gross yards passing	263	243
PASS ATTEMPTS-COMPLETIONS-HAD INTERCEPTED	33-22-3	44-36-1
Avg gain per pass play (inc.# thrown passing)	7.1	5.3
KICKOFFS Number-In End Zone-Touchbacks	4-2-1	4-3-3
PUNTS Number and Average	2-42.5	3-50.3
Had Blocked	0	0
FGs - PATs Had Blocked	0-0	0-0
Net Punting Average	42.0	37.0
TOTAL RETURN YARDAGE (Not Including Kickoffs)	40	12
No. and Yards Punt Returns	3-40	1-1
No. and Yards Kickoff Returns	1-22	3-109
No. and Yards Interception Returns	1-0	3-11
PENALTIES Number and Yards	4-35	6-40
FUMBLES Number and Lost	0-0	2-0
TOUCHDOWNS	2	2
Rushing	0	0
Passing	2	2
EXTRA POINTS Made-Attempts	2-2	2-2
Kicking Made-Attempts	2-2	2-2
FIELD GOALS Made-Attempts	1-1	2-2
RED ZONE EFFICIENCY	1-3-33%	2-4-50%
GOAL TO GO EFFICIENCY	1-1-100%	2-2-100%
SAFETIES	0	0
FINAL SCORE	17	20
TIME OF POSSESSION	25:45	34:15

Ball Possession And Drive Chart

Atlanta Falcons

#	Time Recd	Time Lost		How Ball Obtained	Drive Began	# Play	Yds Gain	Yds Pen	Net Yds	1st Down	Last Scrm	How Given Up
1	15:00	13:30	1:30	Kickoff	ATL 25	3	7	0	7	0	ATL 32	Punt
2	3:57	0:21		Kickoff	ATL 25	7	70	5	75	4	LAC 39	Touchdown
3	13:33	9:47	3:46		ATL 33	8	40	0	40	2	* LAC 27	Field Goal
4	8:13	4:51	3:22	Kickoff	ATL 25	8	75	0	75	4	* LAC 9	Touchdown
5	13:52	9:31		Punt	ATL 22	8	30	5	35	3	LAC 43	Interception
6	1:10	12:25		Kickoff	ATL 25	8	37	-10	27	2	LAC 48	Punt
7	8:54	3:46	5:08	Punt	ATL 41	11	43	-10	33	3	* LAC 26	Interception
8	0:47	0:30	0:17	Interception	ATL 38	3	17	0	17	1	LAC 45	Interception

(234) Average ATL 29

Los Angeles Chargers

	gc.		,									
#	Time Recd	Time Lost	_	How Ball Obtained	Drive Began	# Play	Yds Gain	Yds Pen	Net Yds	1st Down	Last Scrm	How Given Up
1	13:30	3:57		Punt	LAC 17	15	88	-5	83	6	* ATL 10	Touchdown
2	0:21	13:33		Kickoff	LAC 19	4	15	0	15	1	LAC 34	Punt
3	9:47	8:13	1:34	Kickoff	ATL 23	4	6	0	6	0	* ATL 17	Field Goal
4	4:51	0:00	4:51	Kickoff	LAC 25	16	67	-5	62	5	* ATL 8	End of Half
5	15:00	13:52	1:08	Kickoff	LAC 24	3	-2	0	-2	0	LAC 22	Punt
6	9:31	1:10		Interception	LAC 20	13	85	-5	80	6	* ATL 12	Touchdown
7	12:25	8:54		Punt	LAC 15	5	7	5	12	1	LAC 27	Punt
8	3:46	0:47	2:59	Interception	LAC 25	7	30	0	30	2	ATL 45	Interception
9	0:30	0:00	0:30	Interception	LAC 26	6	49	0	49	2	ATL 25	Field Goal

(248) Average LAC 28

^{*} inside opponent's 20

Time of	Possession by Quarter	1st	2nd	3rd	4th	ОТ	Total
Visitor	Atlanta Falcons	5:06	7:08	5:31	8:00		25:45
Home	Los Angeles Chargers	9:54	7:52	9:29	7:00		34:15

Kickoff Drive No.-Start Average Falcons: 4 - ATL 25 Chargers: 4 - LAC 36

Final Defensive Statistics

Atlanta Falcons			R	egular	Defens	ive P	lays					S	pecial '	Геаm	ıs			Misc		
	TKL	AST	СОМВ	SK	/ YDS	TFL	Q	IN	PD	FF	FR	TKL	AST	FF	FR	BL	TKL	AST	FF	FR
A.Terrell	13	0	13	0	0	0	0	0	1	1	0	0	0	0	0	0	0	0	0	0
F.Oluokun	8	2	10	1	3	1	2	0	0	0	0	0	0	0	0	0	0	0	0	0
T.Davison	5	2	7	0	0	2	0	0	0	0	0	0	0	0	0	0	0	0	0	0
D.Jones	4	2	6	0	0	0	0	0	0	1	0	0	0	0	0	0	0	0	0	0
G.Jarrett	4	1	5	0	0	0	0	0	0	0	0	0	0	0	0	0	0	0	0	0
K.Neal	4	1	5	0	0	0	0	0	0	0	0	0	0	0	0	0	0	0	0	0
I.Oliver	4	1	5	0	0	0	0	0	0	0	0	0	0	0	0	0	0	0	0	0
J.Cominsky	1	4	5	0	0	0	0	0	0	0	0	0	0	0	0	0	0	0	0	0
M.Walker	4	0	4	0	0	0	0	0	0	0	0	1	0	0	0	0	0	0	0	0
D.Dennard	4	0	4	0	0	1	0	0	0	0	0	0	0	0	0	0	0	0	0	0
S.Neasman	2	0	2	0	0	0	0	0	0	0	0	0	0	0	0	0	0	0	0	0
D.Fowler	1	1	2	0	0	0	1	0	0	0	0	0	0	0	0	0	0	0	0	0
J.Tuioti-Mariner	1	0	1	0	0	1	0	0	0	0	0	0	0	0	0	0	0	0	0	0
B.Wreh-Wilson	0	0	0	0	0	0	0	1	1	0	0	0	0	0	0	0	0	0	0	0
E.Robinson	0	0	0	0	0	0	0	0	0	0	0	1	0	0	0	0	0	0	0	0
J.Hawkins	0	0	0	0	0	0	0	0	0	0	0	1	0	0	0	0	0	0	0	0
B.Hill	0	0	0	0	0	0	0	0	0	0	0	0	1	0	0	0	0	0	0	0
K.Smith	0	0	0	0	0	0	0	0	0	0	0	0	1	0	0	0	0	0	0	0
L.Reynolds	0	0	0	0	0	0	0	0	0	0	0	0	1	0	0	0	0	0	0	0
I.Smith	0	0	0	0	0	0	0	0	0	0	0	0	0	0	0	0	1	0	0	0
Total	55	14	69	1	3	5	3	1	2	2	0	3	3	0	0	0	1	0	0	0

TKL = Tackle AST = Assist COMB = Combined QH=QB Hit IN = Interception PD = Pass Defense FF = Forced Fumble FR = Fumble Recovery

Los Angeles Chargers	Regular Defensive Plays											Special Teams						Misc			
	TKL	AST	СОМВ	SK	/ YDS	TFL	QН	IN	PD	FF	FR	TKL	AST	FF	FR	BL	TKL	AST	FF	FR	
K.White	5	2	7	0	0	0	0	0	0	0	0	0	0	0	0	0	0	0	0	0	
K.Murray Jr.	4	3	7	0	0	0	0	0	0	0	0	0	0	0	0	0	0	0	0	0	
C.Hayward Jr.	5	0	5	0	0	0	0	0	1	0	0	0	0	0	0	0	0	0	0	0	
R.Jenkins	4	0	4	0	0	0	0	1	1	0	0	1	1	0	0	0	0	0	0	0	
N.Vigil	4	0	4	0	0	1	0	0	0	0	0	0	0	0	0	0	0	0	0	0	
N.Adderley	3	0	3	0	0	0	0	0	0	0	0	0	0	0	0	0	0	0	0	0	
L.Joseph	3	0	3	0	0	1	0	0	0	0	0	0	0	0	0	0	0	0	0	0	
J.Tillery	3	0	3	0	0	0	0	0	0	0	0	0	0	0	0	0	0	0	0	0	
J.Bosa	2	1	3	0	0	0	3	0	0	0	0	0	0	0	0	0	0	0	0	0	
J.Addae	2	0	2	0	0	0	0	1	1	0	0	0	0	0	0	0	0	0	0	0	
C.Harris	2	0	2	0	0	0	0	0	0	0	0	0	0	0	0	0	0	0	0	0	
I.Rochell	1	1	2	0	0	0	0	0	0	0	0	0	0	0	0	0	0	0	0	0	
U.Nwosu	1	0	1	1	9	1	2	0	0	0	0	0	0	0	0	0	0	0	0	0	
J.Jones	1	0	1	1	5	1	1	0	0	0	0	0	0	0	0	0	0	0	0	0	
C.Broughton	0	1	1	0	0	0	0	0	0	0	0	0	0	0	0	0	0	0	0	0	
M.Davis	0	0	0	0	0	0	0	1	2	0	0	0	0	0	0	0	0	0	0	0	
A.Gilman	0	0	0	0	0	0	0	0	0	0	0	1	0	0	0	0	0	0	0	0	
B.Facyson	0	0	0	0	0	0	0	0	0	0	0	1	0	0	0	0	0	0	0	0	
C.Mazza	0	0	0	0	0	0	0	0	0	0	0	0	1	0	0	0	0	0	0	0	
J.Guyton	0	0	0	0	0	0	0	0	0	0	0	0	0	0	0	0	1	0	0	1	
K.Ballage	0	0	0	0	0	0	0	0	0	0	0	0	0	0	0	0	0	0	0	1	
Total	40	8	48	2	14	4	6	3	5	0	0	3	2	0	0	0	1	0	0	2	

Atlanta Falcons vs Los Angeles Chargers 12/13/2020 at SoFi Stadium

First Half Summary

PERIOD SCORES

Team

Chargers

Qtr

TIME OF POSSESSION

Visitor Home

		Scoring Flays	
		———— Scoring Plays —	
Chargers	7 3 = 10	Chargers	17:46
Falcons	7 10 = 17	Falcons	12:14

3:57 K.Allen 10 yd. pass from J.Herbert (M.Badgley kick) (15-83, 9:33)

Time Play Description (Extra Point) (Drive Info)

Falcons	1	0:21 C.Ridley 39 yd. pass from R.Gage (Y.Koo kick) (7-75, 3:36)		7	7
Falcons	2	9:47 Y.Koo 45 yd. Field Goal (8-40, 3:46)		10	7
Chargers	2	8:13 M.Badgley 35 yd. Field Goal (4-6, 1:34)		10	10
Falcons	2	4:51 L.Treadwell 9 yd. pass from M.Ryan (Y.Koo kick) (8-75, 3:22)		17	10
			Atlanta Falcons	Los Angeles Charg	ers
TOTAL FIRS	ST DOWN	IS	10		12
First D	owns Rus	shing-Passing-by Penalty	3 - 6 - 1	6 - 6	- 0
THIRD DOW	/N EFFICI	IENCY	4-6-67%	6-9-67	7%
TOTAL NET	YARDS		192	1	176
Total C	Offensive F	Plays	25		38
NET YARDS	RUSHIN	IG	32		66
NET YARDS	PASSIN	G	160	1	110
Gross	Yards Pas	ssing	169	1	110
Times	thrown-ya	ards lost attempting to pass	1-9	(0-0
Pass Attem	pts-Comp	pletions-Had Intercepted	15 - 11 - 0	22 - 18	- 0
Punts-Num	ber and A	Average	1 - 52	1 -	47
Penalties-N	umber an	nd Yards	0 - 0	3 -	15
Fumbles-Nu	ımber and	d Lost	0 - 0	1	- 0
Red Zone E	fficiency		1-2-50%	1-3-33	3%
Average Dri	ive Start		ATL 27	LAC	34
_					

Atlanta Falcons								Los Angeles Chargers									
RUSHING			ATT	YDS	AV	G	LG	TD	RUSHING			ATT	YDS	AVC	3	LG	TD
T.Gurley			5	18	3.	6	8	0	A.Ekeler			8	48	6.0	0	13	0
I.Smith			3	11	3.	7	8	0	J.Jackson			3	9	3.0	0	5	0
K.Smith			1	3	3.	0	3	0	K.Ballage			4	6	1.!	5	4	0
									G.Nabers			1	3	3.0	0	3	0
Total			9	32	3.	6	8	0	Total			16	66	4.	1	13	0
PASSING	ATT	СМР	YDS	SK/YD	TD	LG	IN	RT	PASSING	ATT	СМР	YDS	SK/YD	TD	LG	IN	RT
M.Ryan	14	10	130	1/9	1	35	0	124.1	J.Herbert	22	18	110	0/0	1	16	0	102.7
R.Gage	1	1	39	0/0	1	39	0	158.3									
Total	15	11	169	1/9	2	39	0	149.7	Total	22	18	110	0/0	1	16	0	102.7
PASS RECEIVING		TAR	REC	YDS	AV	G	LG	TD	PASS RECEIVING		TAR	REC	YDS	AVC	3	LG	TD
C.Ridley		5	4	95	23.	8	39	1	K.Allen		7	6	41	6.8	8	10	1
R.Gage		3	2	39	19.	5	35	0	A.Ekeler		5	5	37	7.4	4	16	0
T.Gurley		2	2	12	6.	0	8	0	H.Henry		5	3	15	5.0	0	6	0
L.Treadwell		1	1	9	9.	0	9	1	Ty.Johnson		3	3	8	2.	7	5	0
H.Hurst		2	1	7	7.	0	7	0	J.Jackson		1	1	9	9.0	0	9	0
J.Graham		1	1	7	7.	0	7	0	J.Guyton		1	0	0	0.0	0	0	0
K.Smith		1	0	0	0.	0	0	0									
Total		15	11	169	15.	4	39	2	Total		22	18	110	6.	1	16	1
Atlanta Falcons				Regu	lar D	efen	civo	Plavs		Snecial	Teams				lisc		

Atlanta Falcons			R	egular	Defens	ive Pla	ays					Spe	ecial Te	ams				Misc		
	TKL	AST	СОМВ	SK	/ YDS	TFL	Q	IN	PD	FF	FR	TKL	AST	FF	FR	BL	TKL	AST	FF	FR
A.Terrell	8	0	8	0	0	0	0	0	0	0	0	0	0	0	0	0	0	0	0	0
F.Oluokun	4	2	6	0	0	0	1	0	0	0	0	0	0	0	0	0	0	0	0	0
T.Davison	3	1	4	0	0	1	0	0	0	0	0	0	0	0	0	0	0	0	0	0
G.Jarrett	3	1	4	0	0	0	0	0	0	0	0	0	0	0	0	0	0	0	0	0
Total	18	4	22	0	0	1	1	0	0	0	0	0	0	0	0	0	0	0	0	0

Atlanta Falcons vs Los Angeles Chargers 12/13/2020 at SoFi Stadium

First Half Summary

Los Angeles Chargers			Re	egular	Defens	ive Pla	ays					S	pecial '	Team	ıs			Misc		
	TKL	AST	СОМВ	SK	/ YDS	TFL	QН	IN	PD	FF	FR	TKL	AST	FF	FR	BL	TKL	AST	FF	FR
K.White	3	1	4	0	0	0	0	0	0	0	0	0	0	0	0	0	0	0	0	0
C.Hayward Jr.	3	0	3	0	0	0	0	0	1	0	0	0	0	0	0	0	0	0	0	0
K.Murray Jr.	2	1	3	0	0	0	0	0	0	0	0	0	0	0	0	0	0	0	0	0
N.Adderley	2	0	2	0	0	0	0	0	0	0	0	0	0	0	0	0	0	0	0	0
Total	10	2	12	0	0	0	0	0	1	0	0	0	0	0	0	0	0	0	0	0

Play By Play First Quarter 12/13/2020

R1

R2.

R3

P4

P5

P6

R1

X2

R3

P4

P7

LAC wins the coin toss and elects to defer. ATL elects to Receive, and LAC elects to defend the north goal.

T.Long kicks 65 yards from LAC 35 to end zone, Touchback.

4 43 4	T 1		15 00
Aflanta	Falcons	at	15:00

1-10-ATL 25	(15:00) T.Gurley up the middle to ATL 28 for 3 yards (I.Rochell).

- 2-7-ATL 28 (14:22) (Shotgun) M.Ryan pass short right to R.Gage to ATL 32 for 4 yards (C.Hayward Jr.) [J.Bosa].
- 3-3-ATL 32 (13:46) (Shotgun) M.Ryan pass incomplete deep left to R.Gage.
- 4-3-ATL 32 (13:41) S.Hofrichter punts 52 yards to LAC 16, Center-J.Harris. K.Hill Jr. to LAC 17 for 1 yard (E.Robinson).

Los Angeles Chargers at 13:30

1-10-LAC 17	(13:30) J.Herbert pass sh	ort right to A.Ekeler to	LAC 26 for 9 yards (G.Jarrett).
-------------	---------------------------	--------------------------	---------------------------------

2-1-LAC 26	(12:53) A.Ekeler right tackle to LAC 35 for 9 yards (M.Walker).

 $\underline{\text{1-10-LAC 35}} \hspace{1cm} \text{(12:15) K.Ballage right end to LAC 38 for 3 yards (T.Davison)}. \hspace{0.5cm} \text{LAC-B.Bulaga was injured during the play. He is Out.} \\$

2-7-LAC 38 (11:49) (Shotgun) J.Herbert pass short right to K.Allen to LAC 44 for 6 yards (A.Terrell).

3-1-LAC 44 (11:09) (Shotgun) K.Ballage left guard to LAC 48 for 4 yards (T.Davison).

1-10-LAC 48 (10:32) PENALTY on LAC-F.Lamp, False Start, 5 yards, enforced at LAC 48 - No Play.

1-15-LAC 43 (10:16) (Shotgun) A.Ekeler right end to ATL 44 for 13 yards (F.Oluokun).

2-2-ATL 44 (9:34) A.Ekeler up the middle to ATL 31 for 13 yards (A.Terrell).

1-10-ATL 31 (8:52) K.Ballage up the middle to ATL 34 for -3 yards (D.Jones). FUMBLES (D.Jones), and recovers at ATL 32.

2-11-ATL 32 (8:13) (Shotgun) J.Herbert pass short left to H.Henry to ATL 26 for 6 yards (K.Neal).

3-5-ATL 26 (7:33) (Shotgun) J.Herbert pass short right to Ty.Johnson to ATL 21 for 5 yards (D.Dennard).

1-10-ATL 21 (6:47) A.Ekeler left tackle to ATL 18 for 3 yards (D.Fowler).

2-7-ATL 18 (6:02) (Shotgun) J.Jackson left end to ATL 16 for 2 yards (J.Cominsky).

3-5-ATL 16 (5:21) (Shotgun) J.Herbert pass short left to K.Allen pushed ob at ATL 10 for 6 yards (A.Terrell).

1-10-ATL 10 (4:42) A.Ekeler left tackle to ATL 10 for no gain (D.Jones; G.Jarrett).

2-10-ATL 10 (4:02) J.Herbert pass short right to K.Allen for 10 yards, TOUCHDOWN.

M.Badgley extra point is GOOD, Center-C.Mazza, Holder-T.Long.

ATL 0 LAC 7, 15 plays, 83 yards, 9:33 drive, 11:03 elapsed

T.Long kicks 65 yards from LAC 35 to end zone, Touchback.

Atlanta Falcons at 3:57

1-10-ATL 25	(3:57) M.Ryan pass short le	ft to T.Gurley to ATL 33 f	or 8 yards (N.Vigil).
-------------	-----------------------------	----------------------------	-----------------------

2-2-ATL 33 (3:21) (No Huddle) T.Gurley right tackle to ATL 35 for 2 yards (K.White).

PENALTY on LAC-K.Murray Jr., Illegal Use of Hands, 5 yards, enforced at ATL 35.

1-10-ATL 40 (3:02) M.Ryan pass short middle to T.Gurley to ATL 44 for 4 yards (R.Jenkins).

2-6-ATL 44 (2:24) T.Gurley up the middle to LAC 48 for 8 yards (N.Vigil, K.White).

1-10-LAC 48 (1:40) (No Huddle) T.Gurley left tackle to LAC 44 for 4 yards (K.White, J.Bosa).

2-6-LAC 44 (1:10) M.Ryan pass short right to C.Ridley to LAC 39 for 5 yards (C.Hayward Jr.).

3-1-LAC 39 (:27) (Shotgun) Direct snap to R.Gage. R.Gage pass deep middle to C.Ridley for 39 yards, TOUCHDOWN [J.Bosa].

Y.Koo extra point is GOOD, Center-J.Harris, Holder-S.Hofrichter.

ATL 7 LAC 7, 7 plays, 75 yards, 1 penalty, 3:36 drive, 14:39 elapsed

Y.Koo kicks 65 yards from ATL 35 to LAC 0. N.Adderley to LAC 19 for 19 yards (M.Walker, B.Hill).

Los Angeles Chargers at 0:21, (1st play from scrimmage 0:15)

1-10-LAC 19 (:15) (Shotgun) J.Herbert pass short left to A.Ekeler to LAC 35 for 16 yards (M.Walker, K.Neal).

END OF QUARTER	Time First Downs						Efficiencies				
	Score	Poss	R	P	X	T	3 Down	4 Down			
Atlanta Falcons	7	5:06	2	1	1	4	1/2	0/0			
Los Angeles Chargers	7	9:54	3	4	0	7	3/3	0/0			

Atlanta Falcons vs Los Angeles Chargers at SoFi Stadium **Second Quarter Play By Play** 12/13/2020 Los Angeles Chargers continued. 1-10-LAC 35 (15:00) A.Ekeler right guard to LAC 32 for -3 yards (T.Davison). 2-13-LAC 32 (14:23) (Shotgun) J.Herbert pass incomplete short right to K.Allen [F.Oluokun]. 3-13-LAC 32 (14:20) (Shotgun) J.Herbert pass short left to Ty.Johnson to LAC 34 for 2 yards (I.Oliver). 4-11-LAC 34 (13:43) T.Long punts 47 yards to ATL 19, Center-C.Mazza. B.Powell to ATL 33 for 14 yards (R.Jenkins; C.Mazza). Atlanta Falcons at 13:33 1-10-ATL 33 (13:33) M.Ryan pass short left to R.Gage to LAC 32 for 35 yards (N.Adderley). P5 1-10-LAC 32 (12:51) M.Ryan pass incomplete deep left to C.Ridley (M.Davis). 2-10-LAC 32 (12:44) (Shotgun) M.Ryan pass short left to H.Hurst to LAC 25 for 7 yards (K.Murray Jr.). 3-3-LAC 25 (11:56) (Shotgun) M.Ryan pass short middle to J.Graham to LAC 18 for 7 yards (K.White, I.Rochell). P6 1-10-LAC 18 (11:21) (Shotgun) M.Ryan pass incomplete short left to H.Hurst. 2-10-LAC 18 (11:16) I.Smith up the middle to LAC 18 for no gain (L.Joseph, K.Murray Jr.). 3-10-LAC 18 (10:33) (Shotgun) M.Ryan sacked at LAC 27 for -9 yards (U.Nwosu). 4-19-LAC 27 (9:52) Y.Koo 45 yard field goal is GOOD, Center-J.Harris, Holder-S.Hofrichter. ATL 10 LAC 7, 8 plays, 40 yards, 3:46 drive, 5:13 elapsed Y.Koo kicks 64 yards from ATL 35 to LAC 1. N.Adderley pushed ob at ATL 23 for 76 yards (J.Hawkins). Los Angeles Chargers at 9:47, (1st play from scrimmage 9:35) 1-10-ATL 23 (9:35) (Shotgun) J.Herbert pass short right to A.Ekeler to ATL 20 for 3 yards (F.Oluokun, T.Davison). 2-7-ATL 20 (8:59) A.Ekeler left end to ATL 17 for 3 yards (G.Jarrett). 3-4-ATL 17 (8:19) (Shotgun) J.Herbert pass incomplete short left to H.Henry. 4-4-ATL 17 (8:17) M.Badgley 35 yard field goal is GOOD, Center-C.Mazza, Holder-T.Long. ATL 10 LAC 10, 4 plays, 6 yards, 1:34 drive, 6:47 elapsed T.Long kicks 62 yards from LAC 35 to ATL 3. B.Powell to ATL 25 for 22 yards (A.Gilman). Atlanta Falcons at 8:13, (1st play from scrimmage 8:08) 1-10-ATL 25 (8:08) M.Ryan pass deep right to C.Ridley pushed ob at LAC 43 for 32 yards (C.Hayward Jr.). P7 1-10-LAC 43 (7:43) (Shotgun) M.Ryan pass incomplete short left to K.Smith (C.Hayward Jr.). (7:39) (Shotgun) I.Smith left end to LAC 40 for 3 yards (J.Tillery). 2-10-LAC 43 3-7-LAC 40 (7:00) (Shotgun) M.Ryan pass short left to C.Ridley pushed ob at LAC 21 for 19 yards (N.Adderley). **P8** 1-10-LAC 21 (6:54) (Shotgun) I.Smith up the middle to LAC 13 for 8 yards (K.Murray Jr.). 2-2-LAC 13 (6:13) T.Gurley up the middle to LAC 12 for 1 yard (J.Bosa, C.Broughton). 3-1-LAC 12 (5:30) J.Wetzel reported in as eligible. K.Smith up the middle to LAC 9 for 3 yards (R.Jenkins). R9 1-9-LAC 9 (4:56) M.Ryan pass short left to L.Treadwell for 9 yards, TOUCHDOWN. P10 Y.Koo extra point is GOOD, Center-J.Harris, Holder-S.Hofrichter. ATL 17 LAC 10, 8 plays, 75 yards, 3:22 drive, 10:09 elapsed Y.Koo kicks 65 yards from ATL 35 to end zone, Touchback. Los Angeles Chargers at 4:51 1-10-LAC 25 (4:51) (Shotgun) J.Jackson left end pushed ob at LAC 30 for 5 yards (F.Oluokun). (4:26) (Shotgun) J.Herbert pass short middle to H.Henry to LAC 34 for 4 yards (D.Dennard). 2-5-LAC 30 3-1-LAC 34 (3:53) G.Nabers up the middle to LAC 37 for 3 yards (M.Walker). R8 1-10-LAC 37 (3:18) J.Herbert pass incomplete deep right to J.Guyton. 2-10-LAC 37 (3:13) J.Herbert pass short left to A.Ekeler to LAC 42 for 5 yards (D.Fowler; F.Oluokun). 3-5-LAC 42 (2:26) (Shotgun) J.Herbert pass short left to K.Allen ran ob at LAC 49 for 7 yards. **P**9 Two-Minute Warning 1-10-LAC 49 (1:59) J.Herbert pass short right to J.Jackson pushed ob at ATL 42 for 9 yards (A.Terrell). 2-1-ATL 42 (1:53) (Shotgun) J.Jackson up the middle to ATL 40 for 2 yards (J.Cominsky; I.Oliver). R10 (1:27) J.Herbert pass incomplete deep middle to H.Henry. LAC-H.Henry was injured during the play. 1-10-ATL 40 Timeout #1 by LAC at 01:25. 2-10-ATL 40 (1:25) (Shotgun) J.Herbert pass short right to K.Allen to ATL 32 for 8 yards (A.Terrell). 3-2-ATL 32 (1:08) (No Huddle, Shotgun) J.Herbert pass short right to K.Allen pushed ob at ATL 28 for 4 yards (A.Terrell). P11

(1:02) (Shotgun) J.Herbert pass short middle to Ty.Johnson to ATL 27 for 1 yard (A.Terrell).

1-10-ATL 28

Atlanta Falcons vs Los Angeles Chargers at SoFi Stadium

R12

	Timeout #1 by ATL at 00:57.
2-9-ATL 27	(:56) (Shotgun) A.Ekeler up the middle to ATL 17 for 10 yards (S.Neasman).
1-10-ATL 17	(:36) (No Huddle, Shotgun) J.Herbert pass short right to H.Henry to ATL 12 for 5 yards (F.Oluokun).
	Timeout #2 by LAC at 00:30.
2-5-ATL 12	(:30) (Shotgun) J.Herbert pass short right to A.Ekeler to ATL 8 for 4 yards (A.Terrell).
	Timeout #3 by LAC at 00:22.
3-1-ATL 8	(:22) (Shotgun) K.Ballage up the middle to ATL 8 for no gain (G.Jarrett, F.Oluokun).
4-1-ATL 8	(:01) (Field Goal formation) PENALTY on LAC, Illegal Shift, 5 yards, enforced at ATL 8 - No Play.

END OF QUARTER		Time	F	irst D		Efficiencies		
	Score	Poss	R	P	X	T	3 Down	4 Down
Atlanta Falcons	17	7:08	1	5	0	6	3/4	0/0
Los Angeles Chargers	10	7:52	3	2	0	5	3/6	0/0

Third Quarter Play By Play 12/13/2020

LAC elects to Receive, and ATL elects to defend the South goal.

Y.Koo kicks 55 yards from ATL 35 to LAC 10. N.Adderley to LAC 24 for 14 yards (K.Smith; L.Reynolds).

Los Angeles	Chargers a	ıt 15:00.	(1st play from	n scrimmage	14:53)

1-10-LAC 24	(14:53) (Shotgun) A.Ekeler up the middle to LAC 22 for -2 yards (T.Davison).
2-12-LAC 22	(14:19) (Shotgun) J.Herbert pass incomplete deep right to Ty.Johnson.
3-12-LAC 22	(14:10) (Shotgun) J.Herbert pass incomplete short right to J.Guyton (A.Terrell).

4-12-LAC 22 (14:03) T.Long punts 52 yards to ATL 26, Center-C.Mazza. B.Powell to ATL 32 for 6 yards (R.Jenkins).

PENALTY on ATL-K.Sheffield, Illegal Block Above the Waist, 10 yards, enforced at ATL 32.

Atlanta Falcons at 13:52

1-10-ATL 22	(13:52) M.Ryan pass short left to K.Smith to ATL 20 for -2 yards (N.Vigil).	
2-12-ATL 20	(13:11) (Shotgun) M.Ryan sacked at ATL 15 for -5 yards (J.Jones).	
3-17-ATL 15	(12:30) (Shotgun) M.Ryan pass deep middle to R.Gage to ATL 37 for 22 yards (K.Murray Jr.).	P11
	Timeout #1 by ATL at 11:52.	
1-10-ATL 37	(11:52) T.Gurley left end to ATL 38 for 1 yard (J.Addae).	
2-9-ATL 38	(11:14) (Shotgun) M.Ryan pass short left to R.Gage to ATL 42 for 4 yards (K.Murray Jr.).	
3-5-ATL 42	(10:40) (Shotgun) M.Ryan pass incomplete short left to B.Powell (C.Harris) [I.Rochell].	
	PENALTY on LAC-M.Davis, Defensive Holding, 5 yards, enforced at ATL 42 - No Play.	X12
<u>1-10-ATL 47</u>	(10:35) M.Ryan pass short right to C.Ridley to LAC 46 for 7 yards (C.Hayward Jr.).	
2-3-LAC 46	(10:02) B.Hill right end to LAC 43 for 3 yards (K.Murray Jr.; K.White). LAC-C.Hayward Jr. was injured during the play.	R13
1-10-LAC 43	(9:39) M.Ryan pass deep left intended for C.Ridley INTERCEPTED by R.Jenkins at LAC -6. Touchback.	

L	os Angeles Chargei	rs at 9:31	
	1-10-LAC 20	(9:31) (Shotgun) J.Herbert pass short right to A.Ekeler to LAC 32 for 12 yards (J.Cominsky; D.Jones).	P13
	<u>1-10-LAC 32</u>	(8:52) (Shotgun) A.Ekeler left end pushed ob at LAC 34 for 2 yards (D.Dennard).	
	2-8-LAC 34	(8:15) S.Quessenberry reported in as eligible. J.Herbert pass short right to A.Ekeler to LAC 39 for 5 yards (F.Oluokun).	
	3-3-LAC 39	(7:33) (Shotgun) J.Herbert pass short left to K.Allen to LAC 47 for 8 yards (I.Oliver).	P14
	<u>1-10-LAC 47</u>	(6:57) S.Quessenberry reported in as eligible. J.Herbert pass short right to K.Ballage to ATL 47 for 6 yards (A.Terrell).	
	2-4-ATL 47	(6:16) K.Ballage up the middle to ATL 46 for 1 yard (S.Means, S.Neasman).	
		PENALTY on LAC, Illegal Shift, 5 yards, enforced at ATL 47 - No Play.	
	2-9-LAC 48	(5:51) (Shotgun) J.Herbert pass short middle to H.Henry to ATL 41 for 11 yards (K.Neal).	P15
	<u>1-10-ATL 41</u>	(5:15) (Shotgun) K.Ballage up the middle to ATL 36 for 5 yards (J.Cominsky; T.Davison).	
	2-5-ATL 36	(4:37) (Shotgun) A.Ekeler up the middle to ATL 23 for 13 yards (A.Terrell, J.Cominsky). FUMBLES (A.Terrell), recovered by LAC-J.Guyton at ATL 23.	R16
	1-10-ATL 23	(3:49) K.Ballage up the middle to ATL 21 for 2 yards (T.Davison).	
	2-8-ATL 21	(3:12) J.Herbert pass short right to A.Ekeler to ATL 8 for 13 yards (D.Jones).	P17
	<u>1-8-ATL 8</u>	(2:36) (Shotgun) J.Herbert pass short left to K.Allen to ATL 12 for -4 yards (D.Dennard).	
	2-12-ATL 12	(1:54) J.Herbert pass short right to A.Ekeler to ATL 12 for no gain (A.Terrell).	
	3-12-ATL 12	(1:15) (Shotgun) J.Herbert pass short right to Ty.Johnson for 12 yards, TOUCHDOWN.	P18
		M.Badgley extra point is GOOD, Center-C.Mazza, Holder-T.Long.	

ATL 17 LAC 17, 13 plays, 80 yards, 8:21 drive, 13:50 elapsed

R14

T.Long kicks 65 yards from LAC 35 to end zone, Touchback.

Atlanta Falcons at 1:10

1-10-ATL 25	:10) I.Smith right tackle to ATL 30 for 5 yards (J.Ti	llerv)
1 10 1111 23	.10) Libilitin fight tackie to 111E 30 for 3 juras (3.11	mer j.

(:36) (Shotgun) I.Smith left guard to ATL 36 for 6 yards (J.Bosa, K.Murray Jr.). 2-5-ATL 30

END OF QUARTER		Time	First Downs				Efficiencies		
	Score	Poss	R	P	\mathbf{X}	T	3 Down	4 Down	
Atlanta Falcons	17	5:31	2	1	1	4	1/1	0/0	
Los Angeles Chargers	17	9:29	1	5	0	6	2/3	0/0	

	Atlanta Falcons vs Los Angeles Chargers at SoFi Stadium	
Play By Play	Fourth Quarter	12/13/2020
Atlanta Falcons conti	inued.	
1-10-ATL 36	(15:00) (Shotgun) I.Smith right guard to ATL 41 for 5 yards (R.Jenkins).	
2-5-ATL 41	(14:23) M.Ryan pass incomplete deep left to C.Ridley.	
3-5-ATL 41	(14:18) (Shotgun) M.Ryan pass short right to B.Hill pushed ob at LAC 47 for 12 yards (R.Jenkins).	P15
	Penalty on LAC-C.Hayward Jr., Defensive Holding, declined.	
1-10-LAC 47	(13:56) I.Smith right end to LAC 41 for 6 yards (J.Addae).	
2-4-LAC 41	(13:16) I.Smith left guard to LAC 38 for 3 yards (C.Harris).	
3-1-LAC 38	(12:40) M.Ryan pass incomplete short right.	
	PENALTY on ATL-M.Ryan, Intentional Grounding, 10 yards, enforced at LAC 38.	
4-11-LAC 48	(12:35) S.Hofrichter punts 33 yards to LAC 15, Center-J.Harris, downed by ATL-M.Walker.	
Los Angeles Charge	ers at 12:25	
1-10-LAC 15	(12:25) A.Ekeler left end pushed ob at LAC 17 for 2 yards (I.Oliver).	
2-8-LAC 17	(11:56) (Shotgun) J.Herbert pass short right to K.Allen to LAC 24 for 7 yards (A.Terrell).	
3-1-LAC 24	(11:16) J.Herbert pass incomplete short right to K.Ballage.	
	PENALTY on ATL-M.Walker, Defensive Holding, 5 yards, enforced at LAC 24 - No Play.	X19
1-10-LAC 29	(11:11) J.Herbert pass short right to J.Jackson to LAC 29 for no gain (F.Oluokun) [D.Fowler].	
2-10-LAC 29	(10:29) (Shotgun) J.Herbert pass short right to J.Jackson pushed ob at LAC 30 for 1 yard (D.Jones).	
3-9-LAC 30	(9:47) (Shotgun) J.Herbert sacked at LAC 27 for -3 yards (F.Oluokun).	
4-12-LAC 27	(9:07) T.Long punts 52 yards to ATL 21, Center-C.Mazza. B.Powell to ATL 41 for 20 yards (B.Facyson).	
Atlanta Falcons at 8	3:54	
1-10-ATL 41	(8:54) (Shotgun) M.Ryan pass incomplete deep left to R.Gage [J.Bosa].	
2-10-ATL 41	(8:46) (Shotgun) M.Ryan pass to B.Powell to 50 for 9 yards (C.Harris).	
3-1-50	(8:08) M.Ryan scrambles right end ran ob at LAC 47 for 3 yards (K.White).	R16
1-10-LAC 47	(7:36) I.Smith to LAC 48 for -1 yards (L.Joseph).	
2-11-LAC 48	(6:57) (Shotgun) M.Ryan pass short left to C.Ridley pushed ob at LAC 48 for no gain (K.White).	
3-11-LAC 48	(6:18) (Shotgun) M.Ryan pass short middle to C.Ridley to LAC 34 for 14 yards (C.Hayward Jr.). ATL-C.Ridley was injured during the play.	P17
1-10-LAC 34	(5:53) I.Smith right end to LAC 27 for 7 yards (J.Tillery).	
2-3-LAC 27	(5:14) (Shotgun) I.Smith left end to LAC 27 for no gain (L.Joseph).	
3-3-LAC 27	(4:32) (Shotgun) M.Ryan pass short left to C.Ridley ran ob at LAC 19 for 8 yards.	P18
<u>1-10-LAC 19</u>	(4:27) M.Ryan pass short right to I.Smith to LAC 16 for 3 yards (N.Vigil).	
2-7-LAC 16	(3:58) M.Ryan pass incomplete deep left to C.Ridley.	
	PENALTY on ATL-J.McCray, Offensive Holding, 10 yards, enforced at LAC 16 - No Play.	
2-17-LAC 26	(3:52) (Shotgun) M.Ryan pass short right intended for H.Hurst INTERCEPTED by J.Addae at LAC 22. J.Addae to LAC 25 for 3 yards (I.Smit	h).
Los Angeles Charge	ers at 3:46	
1-10-LAC 25	(3:46) J.Herbert pass short left to H.Henry to LAC 25 for no gain (M.Walker).	
2-10-LAC 25	(3:06) (Shotgun) J.Herbert pass short right to Ty.Johnson pushed ob at LAC 35 for 10 yards (A.Terrell).	P20
1-10-LAC 35	(3:02) (Shotgun) J.Herbert pass short left to K.Hill Jr. to LAC 39 for 4 yards (S.Neasman).	
2-6-LAC 39	(2:27) (No Huddle, Shotgun) A.Ekeler right end to LAC 47 for 8 yards (D.Jones).	R21
Two-Minute Warning	g	
1-10-LAC 47	(1:59) (Shotgun) A.Ekeler right end to ATL 44 for 9 yards (K.Neal).	
2-1-ATL 44	(1:29) (Shotgun) A.Ekeler left guard to ATL 45 for -1 yards (J.Tuioti-Mariner).	
3-2-ATL 45	(:53) (Shotgun) J.Herbert pass short middle intended for K.Allen INTERCEPTED by B.Wreh-Wilson at ATL 38. B.Wreh-Wilson to ATL 38 fe	or no
Atlanta Falcons at 0	gain (J.Guyton). 0:47	
1-10-ATL 38	(:47) (Shotgun) M.Ryan pass incomplete short right to T.Gurley.	
2-10-ATL 38	(:43) (Shotgun) M.Ryan pass short middle to R.Gage to LAC 45 for 17 yards (N.Adderley) [U.Nwosu].	P19
	Timeout #2 by ATL at 00:36.	
1-10-LAC 45	(:36) (Shotgun) M.Ryan pass short right intended for C.Ridley INTERCEPTED by M.Davis at LAC 33. M.Davis ran ob at LAC 41 for 8 yards	i.
1 10 Di 10 10	PENALTY on LAC-J.Bosa, Unnecessary Roughness, 15 yards, enforced at LAC 41.	-
• ~-	1 2.1.12.1 on 210 vibood, Omiccessur y Rougimess, 15 yaras, chyoreca at 1210 71.	

Los Angeles Chargers at 0:30

1-10-LAC 26 (:30) (Shotgun) J.Herbert pass incomplete short middle to K.Ballage.

	Trianing I strong to Doo tingers Charges at Doll Statement	
2-10-LAC 26	(:26) (Shotgun) J.Herbert pass short left to J.Guyton to LAC 34 for 8 yards (I.Oliver).	
	Timeout #1 by LAC at 00:20.	
3-2-LAC 34	(:20) (Shotgun) J.Herbert pass short middle to H.Henry to LAC 49 for 15 yards (F.Oluokun).	P22
	Timeout #2 by LAC at 00:16.	
1-10-LAC 49	(:16) (Shotgun) J.Herbert pass short left to Ty.Johnson pushed ob at ATL 26 for 25 yards (K.Neal).	P23
<u>1-10-ATL 26</u>	(:10) K.Ballage right tackle to ATL 25 for 1 yard (G.Jarrett).	
	Timeout #3 by LAC at 00:03.	
2-9-ATL 25	(:03) M.Badgley 43 yard field goal is GOOD, Center-C.Mazza, Holder-T.Long.	

` ′	0.	0		_				O
		ATL 17 L	AC 20	, 6 pl	ays, 49	yards	, 0:30 drive,	15:00 elapsed
END OF QUARTER		Time	F	irst D	owns		Effici	encies
	Score	Poss	R	P	X	T	3 Down	4 Down
Atlanta Falcons	17	8:00	1	4	0	5	4/5	0/0
Los Angeles Chargers	20	7:00	1	3	1	5	1/3	0/0

Miscellaneous Statistics Report

Atlanta Falcons vs Los Angeles Chargers 12/13/2020 at SoFi Stadium

Ten Longest Plays for Atlanta Falcons

Yards	Qtr	Play Start	Play Description
39	1	3-1-LAC 39	(:27) (Shotgun) Direct snap to R.Gage. R.Gage pass deep middle to C.Ridley for 39 yards, TOUCHDOWN [J.Bosa].
35	2	1-10-ATL 33	(13:33) M.Ryan pass short left to R.Gage to LAC 32 for 35 yards (N.Adderley).
32	2	1-10-ATL 25	(8:08) M.Ryan pass deep right to C.Ridley pushed ob at LAC 43 for 32 yards (C.Hayward Jr.).
22	3	3-17-ATL 15	(12:30) (Shotgun) M.Ryan pass deep middle to R.Gage to ATL 37 for 22 yards (K.Murray Jr.).
19	2	3-7-LAC 40	(7:00) (Shotgun) M.Ryan pass short left to C.Ridley pushed ob at LAC 21 for 19 yards (N.Adderley).
17	4	2-10-ATL 38	(:43) (Shotgun) M.Ryan pass short middle to R.Gage to LAC 45 for 17 yards (N.Adderley) [U.Nwosu].
14	4	3-11-LAC 48	(6:18) (Shotgun) M.Ryan pass short middle to C.Ridley to LAC 34 for 14 yards (C.Hayward Jr.). ATL-C.Ridley was injured during the play.
12	4	3-5-ATL 41	(14:18) (Shotgun) M.Ryan pass short right to B.Hill pushed ob at LAC 47 for 12 yards (R.Jenkins). Penalty on LAC-C.Hayward Jr., Defensive Holding, declined.
9	2	1-9-LAC 9	(4:56) M.Ryan pass short left to L.Treadwell for 9 yards, TOUCHDOWN.
9	4	2-10-ATL 41	(8:46) (Shotgun) M.Ryan pass to B.Powell to 50 for 9 yards (C.Harris).

Ten Longest Plays for Los Angeles Chargers

Yards	Qtr	Play Start	Play Description
25	4	1-10-LAC 49	(:16) (Shotgun) J.Herbert pass short left to Ty.Johnson pushed ob at ATL 26 for 25 yards (K.Neal).
16	1	1-10-LAC 19	(:15) (Shotgun) J.Herbert pass short left to A.Ekeler to LAC 35 for 16 yards (M.Walker, K.Neal).
15	4	3-2-LAC 34	(:20) (Shotgun) J.Herbert pass short middle to H.Henry to LAC 49 for 15 yards (F.Oluokun).
13	1	1-15-LAC 43	(10:16) (Shotgun) A.Ekeler right end to ATL 44 for 13 yards (F.Oluokun).
13	1	2-2-ATL 44	(9:34) A.Ekeler up the middle to ATL 31 for 13 yards (A.Terrell).
13	3	2-5-ATL 36	(4:37) (Shotgun) A.Ekeler up the middle to ATL 23 for 13 yards (A.Terrell, J.Cominsky). FUMBLES (A.Terrell), recovered by
13	3	2-8-ATL 21	(3:12) J.Herbert pass short right to A.Ekeler to ATL 8 for 13 yards (D.Jones).
12	3	1-10-LAC 20	(9:31) (Shotgun) J.Herbert pass short right to A.Ekeler to LAC 32 for 12 yards (J.Cominsky; D.Jones).
12	3	3-12-ATL 12	(1:15) (Shotgun) J.Herbert pass short right to Ty.Johnson for 12 yards, TOUCHDOWN.
11	3	2-9-LAC 48	(5:51) (Shotgun) J.Herbert pass short middle to H.Henry to ATL 41 for 11 yards (K.Neal).

Touchdown Scoring Information Offense				Special Teams
VISITOR	Atlanta Falcons	2	0	0
HOME	Los Angeles Chargers	2	0	0

Player Scoring Information

Club	Player	TD	Rush TD	Rec K TD	O TD	Punt In TD	t TD	Fum TD	Misc TD	FG	XP	2Pt Rush	2Pt Rec	Sfty	Points
ATL	C.Ridley	0	0	1	0	0	0	0	0	0	0	0	0	0	6
ATL	L.Treadwell	0	0	1	0	0	0	0	0	0	0	0	0	0	6
ATL	Y.Koo	0	0	0	0	0	0	0	0	1	2	0	0	0	5
LAC	M.Badgley	0	0	0	0	0	0	0	0	2	2	0	0	0	8
LAC	K.Allen	0	0	1	0	0	0	0	0	0	0	0	0	0	6
LAC	Ty.Johnson	0	0	1	0	0	0	0	0	0	0	0	0	0	6

Possession Detail	First H	alf	Second	Half	Game		
	Visitor	Home	Visitor	Home	Visitor	Home	
Largest Lead	7	7	0	3	7	7	
Drives Leading	0	0	1	0	1	0	
Time of Possession Leading	0:00	0:00	4:21	0:00	4:21	0:00	
Largest Deficit	-7	-7	-3	0	-7	-7	
Drives Trailing	1	2	0	2	1	4	
Time of Possession Trailing	3:36	6:25	0:00	9:29	3:36	15:54	
Times Score Tied Up		2		1		3	
Lead Changes		3		1		4	

Playtime Percentage

Percent of playtime per player on offense, defense and special teams

Atlanta Falcons				Los Angeles Chargers							
		Offense	Defense	Special	Teams			Offense	Defense	Special	Teams
C Lindstrom	G	57 100%		3	14%	F Lamp	G	73 100%		5	24%
M Gono	Т	57 100%		3	14%	D Feeney	G	73 100%		5	24%
J Matthews	T	57 100%		3	14%	S Tevi	Т	73 100%		5	24%
J McCray	С	57 100%		3	14%	J Herbert	QB	73 100%			
A Mack	С	57 100%		1	5%	S Norton	Т	70 96%		5	24%
M Ryan	QB	57 100%				H Henry	TE	66 90%		5	24%
C Ridley	WR	48 84%				J Guyton	WR	61 84%		4	19%
R Gage	WR	41 72%				K Allen	WR	57 78%			
L Stocker	TE	33 58%		9	43%	T Turner	G	55 75%		1	5%
H Hurst	TE	33 58%				T Johnson	WR	54 74%			
B Powell	WR	28 49%		7	33%	A Ekeler	RB	44 60%			
I Smith	RB	25 44%				K Ballage	RB	23 32%		4	19%
T Gurley	RB	19 33%				C Toner	С	18 25%		5	24%
K Smith	FB	16 28%		13	62%	K Hill	WR	16 22%		2	10%
C Blake	WR	13 23%		1	5%	D Parham	TE	14 19%			
J Graham	TE	11 19%		11	52%	G Nabers	RB	12 16%		10	48%
B Hill	RB	9 16%		5	24%	J Jackson	RB	11 15%			
L Treadwell	WR	8 14%		4	19%	S Anderson	TE	3 4%		13	62%
J Wetzel	T	1 2%		3	14%	B Bulaga	Т	3 4%			
S Neasman	СВ		73 100%	7	33%	S Quessenberry	G	2 3%		5	24%
D Jones	LB		73 100%	5	24%	M Williams	WR	2 3%			
F Oluokun	LB		73 100%	5	24%	R Jenkins	SS		57 100%	3	14%
A Terrell	СВ		73 100%	5	24%	C Harris	СВ		57 100%		
K Neal	FS		73 100%	1	5%	K Murray	LB		56 98%	3	14%
G Jarrett	DT		61 84%	4	19%	C Hayward	СВ		56 98%		
D Dennard	СВ		60 82%	1	5%	J Bosa	DE		45 79%		
I Oliver	СВ		57 78%	7	33%	K White	LB		43 75%		
D Fowler	DE		55 75%	1	5%	M Davis	СВ		40 70%	3	14%
S Means	DE		44 60%	8	38%	J Tillery	DT		38 67%	3	14%
J Tuioti-Mariner	DE		39 53%	5	24%	I Rochell	DE		37 65%	11	52%
T Davison	DT		33 45%	8	38%	L Joseph	NT		36 63%	3	14%
J Cominsky	DT		26 36%	7	33%	J Addae	FS		35 61%	10	48%
A Bailey	DE		23 32%	5	24%	J Jones	DT		34 60%	3	14%
M Walker	LB		18 25%	11	52%	N Adderley	FS		31 54%	9	43%
B Wreh-Wilson	СВ		11 15%	8	38%	N Vigil	LB		21 37%	13	62%
M Davidson	DT		9 12%		5%	U Nwosu	DE		17 30%	4	19%
E Robinson	LB		2 3%		62%	D Square	NT		13 23%	3	14%
L Reynolds	LB			13	62%	C Broughton	DT		8 14%	Ü	1170
J Hawkins	FS			11	52%	A Gilman	SS		2 4%	6	29%
T Green	SS			9	43%	M Jefferson	LB		1 2%	16	76%
T Hall	CB			8	38%	B Facyson	СВ		1 2/0	13	62%
K Sheffield	СВ			7	33%	B Bello	LB			13	62%
Y Koo	K			7	33%	T Long	Р			12	57%
S Hofrichter	Р			5	24%	T Campbell	СВ			12	57%
J Harris	LS			5	24%	i campuell	CD			12	5170

E Egbule	LB	10	48%
C Mazza	LS	8	38%
M Badgley	K	5	24%



TABLE OF CONTENTS



LOS ANGELES CHARGERS	194
2020 Salute to Service Nominee: James Collins	194
For Chargers, Jacob Blake shooting hits hard: 'Just looking for accountability'	194
Chargers cancel scrimmage, demand change after 'intense' team meeting	195
Fed up Chargers demand changes in emotional first trip to SoFi Stadium	196
Los Angeles Chargers Unveil Much-Anticipated New Uniforms; Minus the Typical Uniform Unveiling Clichés	196
SOFI STADIUM	197
SoFi Stadium videoboard: 'Eighth wonder of the world' targets GenZ	197
How SoFi Stadium makes a revolutionary design promise: A place for all to play	199
Playing in new SoFi Stadium should spark Chargers, says experienced Linval Joseph	200
TOM TELESCO	200
Chargers GM Tom Telesco Prepared for Unconventional Training Camp	200
ANTHONY LYNN	201
Chargers coach Anthony Lynn isn't new to creating impactful change	
Chargers Coach Anthony Lynn on Systemic Racism in the NFL and Why He's 1 of Only 3 Black Head Coaches	201
Anthony Lynn's devotion to life, equality and football endears him to Chargers	203
Anthony Lynn: 'I'm pissed off and I don't want to just put out a pretty statement'	204
GUS BRADLEY	
Gus Bradley says Chargers need to be in rush to fix defense	205
PHIL McGEOGHAN	206
Chargers' Phil McGeoghan brings fight for racial justice to hometown with new program	
NASIR ADDERLEY	207
With Derwin James out, Nasir Adderley is ready to go	207
Nasir Adderley on Opportunities and "Not Taking Any Day for Granted" in 2020	208
'Better than I've ever been': A Q&A with Chargers safety Nasir Adderley	208
JOEY BOSA	209
Chargers' Joey Bosa more concerned with getting wins than setting records	
For Joey Bosa, 'It Means the World' to Stay in Powder Blue	
Joey Bosa went from stressful car wait to long-lasting Charger	
The Chargers gave Joey Bosa exactly what he deserved	
BRYAN BULAGA	211
For Bryan Bulaga, a fresh start with Chargers — and, he insists, no hard feelings toward Packers	211
TEVAUGHN CAMPBELL	
Chargers' Tevaughn Campbell makes Canadian history with pick-six	
Toronto's Tevaughn Campbell presses closer to NFL history as a Chargers cornerback	
AUSTIN EKELER	
Newly extended Chargers RB Austin Ekeler reflects on undrafted past	
ALOHI GILMAN	
The Chargers' Alohi Gilman's tiny Hawaiian hometown is a football factory	
CHRIS HARRIS JR	
Chargers happy to have former Broncos nemesis Chris Harris Jr. on their side	
CASEY HAYWARD JR.	
Casey Hayward Named AFC Defensive Player of the Week	217

JUSTIN HERBERT	217
The Real-Life Diet of Chargers Quarterback Justin Herbert, Who Lives on Subway Sandwiches	217
Chargers' Herbert attracts attention for new haircut	217
Killer handshake: How Chargers rookie Justin Herbert learned to cope with losing	218
Rookie QBs were expected to struggle this year. Instead they're setting a record pace	218
Justin Herbert's misinterpreted personality becomes Chargers' gain	219
What do Chargers have in Justin Herbert? QB testing his risk vs. reward limits	221
Chargers' Justin Herbert learning he can't let the perils of running in the NFL slide	222
Reel talk: Chargers rookie Justin Herbert quietly goes about business, unless it's fishing	223
Is Justin Herbert the next Philip Rivers for Chargers? 'He doesn't play like a rookie'	224
Justin Herbert Finding Guidance in A Familiar Face	224
Johnny Unitas, Dan Fouts and Justin Herbert's Chargers destiny	225
Justin Herbert's journey from Oregon to NFL has SoCal roots	226
KJ HILL JR	227
Receiver K.J. Hill gets chance to catch Chargers' eyes as rookies report to camp	227
'I ain't going to forget' — 33 receivers will fuel Chargers rookie K.J. Hill	227
RAYSHAWN JENKINS	228
Chargers like idea of moving safety Rayshawn Jenkins all over the field	228
TYRON JOHNSON	228
Chargers WR Tyron Johnson, ex-Warren Easton standout, returns to Superdome after dazzling NFL debut	228
JOSHUA KELLEY	229
The persistent phone calls that saved Joshua Kelley's football career	229
TY LONG	230
Ty Long's Leadership Has the Attention of Teammates, Coaches	230
KENNETH MURRAY JR.	230
Kenneth Murray is more than just the 'next man up' for the Chargers	230
Kenneth Murray Jr., 'glossy' legs and all, is the Chargers' new man in the middle	231
'It drove me' — How Kenneth Murray turned his bold prediction into reality	231
Kenneth Murray Jr. faced childhood challenges that made him a man on the field	232
DONALD PARHAM JR.	232
Tight End Donald Parham Jr. Looks to Bring Big-Play Ability to Bolts	232
JOE REED	233
Reed makes his NFL debut	233
Chargers hope fifth-round pick Joe Reed will break their kick return TD drought	233
ISAAC ROCHELL	234
Isaac Rochell Nominated for 2020 Walter Payton Man of the Year Award	234
Isaac Rochell sees his obligation as a pro athlete extend beyond the gridiron	234
Chargers' Isaac Rochell lends helping hand while in quarantine	235
TYROD TAYLOR	235
Tyrod Taylor ready to start Chargers' hopeful march to playoff spot	235
Tyrod Taylor eager to prove he's more than a bridge quarterback for Chargers	236
How Tyrod Taylor's Journey "Built Him for This Moment"	237
JERRY TILLERY	237
Jerry Tillery's sophomore surge bolsters Chargers defensive line	237
TRAI TURNER	238
Dro Rowl Cuard Trai Turner Peady For 'Fresh Start' with Chargers	228

LOS ANGELES CHARGERS

2020 Salute to Service Nominee: James Collins

By Chris Hayre Chargers.com November 5, 2020

Director of Football/Medical Services James Collins is one of the longest-tenured members of the Chargers organization.

He's also one of the most respected.

Collins is the Los Angeles Chargers' nominee for the NFL's 2020 Salute to Service award. Before his 30-plus seasons in pro football, Collins served five years in the U.S. Navy, where he taught aviation physiology.

"James – he was in the Navy – did a heck of a job serving our country," Chargers head coach Anthony Lynn said. "I've known him for all of my professional career. He was a trainer in Denver when I was a player there. And so, we have a great relationship; just a lot of love and respect for that man."

Collins' travels during his service brought him to San Diego, one step closer to his dream job of becoming an athletic trainer. After joining San Diego State's renowned athletic program, Collins started his career in the NFL as an intern with the Chargers in 1986. One season later, he was elevated to assistant athletic trainer.

After stints with the Denver Broncos and Philadelphia Eagles, Collins rejoined the Chargers organization in 1999.

For Chargers, Jacob Blake shooting hits hard: 'Just looking for accountability'

By Jeff Miller Los Angeles Times August 27, 2020

The Chargers traveled to SoFi Stadium on Thursday to play a scrimmage intended to be a step toward their improvement as a team.

Coach Anthony Lynn said that goal was achieved, even though his players didn't snap the football once.

After a late-morning team meeting centered on the recent shooting of Jacob Blake, Lynn decided to cancel the scrimmage.

"I just felt like this wasn't the time to practice," he said. "I feel like we got a lot more done in that locker room than we ever could have gotten done on the football field."

The Chargers were just one of the teams around the NFL to call off practice Thursday in the wake of the incident involving Blake, who was shot seven times in the back by police on Sunday in Kenosha, Wis.

The shooting led to several sporting events being postponed Wednesday, including games in the NBA, WNBA and MLS.

"This football team is committed to fighting for a championship and social justice."

The Chargers met on a Zoom call Wednesday night to discuss the situation and initially decided to move forward with their planned scrimmage.

That all changed after the players arrived at SoFi Stadium and continued their discussions in the locker room.

It was the first time in training camp that the entire team — offense and defense — was gathered together in one place somewhere other than on the field.

"There were so many different conversations going on that we didn't want to take that to the field," quarterback Tyrod Taylor said. "We wanted to hash it out in the locker room and move forward."

Asked specifically how the meeting Thursday was different than previous ones, Taylor explained that it was a much more real discussion.

"It was different ..." he said. "As far as deep conversations in the locker room, this was probably the first one I've had in years. There was more emotion in this one."

The Chargers were in an ideal situation to voice their concerns since the NFL Network was onsite to preview the scrimmage. Several players were able to speak on national television about a topic dominating the sports world.

"As a team, I feel like we're all just looking for accountability from everyone," defensive tackle Justin Jones said. "We're not looking for you to exactly understand how we're feeling. More so, just to see wrong from right."

The team meeting Thursday featured what Lynn called "an open floor," meaning anyone who wanted to speak was permitted to do so.

A few veterans admitted that not scrimmaging could hurt some of the younger players attempting to make the team, particularly with no preseason games being played because of the COVID-19 pandemic.

But the trade-off, they explained, was necessary because of the importance of this social justice movement.

"There's something to be gained from going out on the field and practicing our craft," defensive lineman Jerry Tillery said on the NFL Network. "But there's nothing more important than this right now."

Lynn made the cancellation announcement on TV while encircled by his players in the corner of one end zone.

"You look at the emotions of our players, our coaches and our support staff," said general manager Tom Telesco, who was among the Chargers wearing sweatshirts that read "Be The Change." "It ranges from anger to just utter frustration. It's powerful and painful at the same time"

As his players began departing SoFi Stadium, Lynn met via videoconference with local reporters.

He spoke with passion about everything that had transpired in the sports world since Wednesday afternoon, when the NBA players in Orlando, Fla., began deciding they would not continue playing.

"We've been fighting this fight and to see something happen like what happened in Wisconsin, it's almost like a slap in the face," Lynn said. "But that's the peaks and valleys that we talk about when you stand for something."

Lynn said he believed the Chargers meeting Thursday was a needed opportunity for his players to share their feelings.

He also voiced his own frustrations about the recent repeated instances of social injustice.

"We just see the ones that are on video," Lynn said. "How many times is this really happening? This police brutality ... there's got to be some reform somewhere. We've got to get a grip on this."

Later, he added: "Overall, I feel good about the movement. But we had a setback. What happened in Wisconsin, it was ridiculous. And to see that white boy walking down the street with a machine gun and nobody does nothing. If that's a Black man, that's a dead Black man, and we all know that. It's blatant. We're going to continue this fight."

Chargers cancel scrimmage, demand change after 'intense' team meeting

By Daniel Popper The Athletic August 27, 2020

INGLEWOOD, Calif. — Someday, SoFi Stadium will become what it was always meant to be: the NFL's crown jewel, a beacon of fun and entertainment for Los Angeles, a beautiful and awe-inspiring place to play football games, host fans and serve hot dogs and beer.

Someday. But not this day. Not Thursday, Aug. 27, 2020.

Because on this day, SoFi Stadium represented something far more profound — empowerment, frustration, grief, growth, exasperation, raw and unfiltered emotion. It was the meeting place for an unequivocal demand for change.

It was 10 minutes before noon, and the stadium was nearly entirely empty, aside from a couple Chargers players roaming the field. They were supposed to have a scrimmage on that field, starting at 1 p.m. But something more important transpired. There would be no football, and it would be replaced by a unified call for equity and justice.

"Rise Up" by Andra Day blared over the stadium speakers.

And I'll rise up
I'll rise like the day
I'll rise up
I'll rise unafraid
I'll rise up
And I'll do it a thousand times again

A quote was plastered in white letters on a black background on The Oculus video board hovering above the field: "I'm not sad. I don't want your pity. I want change."

Those words were spoken two days ago by Letetra Widman, the sister of Jacob Blake, the Black man who was shot seven times in the back by a White police officer on Sunday in Kenosha, Wis. Blake reportedly is now paralyzed.

Blake has been on the minds of Chargers players and coaches all week. So have other Black and Brown people who have died at the hands of police in America, including Philando Castile, Eric Garner, Alonzo Smith and others. Their names appeared on the lower-bowl video board, and they rotated because there were too many to list all at once.

At noon, the Chargers posted a video on Twitter with the hashtag #WeDemandChange. Meanwhile, head coach Anthony Lynn put on a headset while standing behind one of the end zones and began an interview with the NFL Network. His players formed a semicircle behind him.

"We're not going to scrimmage today," Lynn said. "We're going to do something different."

Over the next hour, various players on the roster, Black and White, shared their thoughts on live television — quarterback Tyrod Taylor; defensive linemen Damion Square, Jerry Tillery, Justin Jones and Isaac Rochell; punter Ty Long; and kicker Michael Badgley.

How did the Chargers get here?

Really, it has been a lifetime in the making for each Black member of the Chargers organization, from 62-year-old special teams coach George Stewart to 21-year-old rookie linebacker Kenneth Murray.

"Several things over my childhood happened to me, and it did not feel good," Lynn said of his experiences with racism. "And sometimes it made me feel less than a human."

The specific internal conversations about what the Chargers would do Thursday began late Wednesday afternoon, when news broke that NBA players, in the middle of the league's playoffs, were walking out in response to the Blake shooting.

Lynn saw the news and met with Chargers general manager Tom Telesco to discuss next steps. At that point, the Chargers were still planning on holding Thursday's scrimmage, which, for players fighting for a roster spot, would be essential for their NFL dreams. With no exhibition games, it would be as close to live football as the Chargers were going to get before cutdown day.

The situation developed rapidly over the ensuing hours. Multiple MLB games were postponed Wednesday night, including the Dodgers-Giants game, as players walked out in response to the Blake shooting.

By early Thursday morning, canceling the scrimmage was an option. Lynn knew this as he drove to SoFi Stadium. He felt the swell of outrage among his players after a team Zoom meeting Wednesday night.

"To see something happen like what happened in Wisconsin, it's almost like a slap in the face," Lynn said Thursday.

Taylor said Lynn allowed the players to sleep on their frustrations. When Taylor arrived at the stadium, the emotion was still palpable.

"There were a bunch of conversations going on throughout the locker room," Taylor said. "I talked to guys last night and, of course, this morning when I got to the locker room. And I think that there were so many different conversations going on, we didn't want to take that to the field. If anything, we needed to hash it (out) in the locker room and move forward, if we were going to take the field, and not let that linger onto the field.

"Coach (Lynn) got a wind of the different conversations that were going on in the locker room and felt that it was best that we have that conversation in front of everyone before we hit the field, just to get everyone to talk through their emotions and what was going on."

Lynn called a team meeting at 11:30 a.m., half an hour before the Chargers were supposed to take the field for warmups. He said it was an "open floor." Players and coaches of all races spoke, told stories, opened up and voiced frustrations, including Stewart, who Lynn said is a "father figure" to the players.

Rochell said at one point an assistant coach was crying.

"It was pretty emotional, intense, venting. It was everything," Lynn said. "I just felt like it was a team. We supported one another in there. We were definitely a team. And the White players did an outstanding job of listening, and some even spoke up. I love what they had to say."

"Some of it was uncomfortable for a lot of people," Taylor said. "But it was necessary."

Taylor added that this conversation "was different" than the others he has had about race since joining the Chargers in 2019. He also said this was as deep, moving and productive of a conversation on race as he's had "in years, on any team."

"It was more emotion in this one," said Taylor, who's in his 10th year in the NFL. "It's different age groups throughout the locker room. You have coaches that are older, you have players who are veterans, you have young guys and I think every age group got up and spoke. We all agreed that enough is enough and that we're tired of talking about the same things. But unfortunately, that's our reality. And whether we're tired or not, we have to do whatever it takes to help change that narrative. And that's what our focus is on now.

"The conversation was a great one. But the focus now is 'What can we do to help change?"

Lynn decided to cancel the scrimmage after the meeting. "As the head coach, I have to have a feel for the football team. And my instincts told me not to take that field today," he said.

The locker-room meeting was the first time the 2020 Chargers were allowed to be together as a full team in one place, as the offense and defense have been divided during training camp — when not on the practice field — due to COVID-19 protocols.

"Sometimes people just need to be heard," Lynn said

And they were heard, not just in the locker room among themselves but also on national television. The Chargers' message was a simple one: Now is the time for everyone everywhere to acknowledge the problem of systemic racism in this country. Lack of knowledge on the issues is no longer acceptable.

"We need to discuss this," Rochell said, "and we can't move forward until we do."

This was Rochell's first trip to SoFi Stadium. He waited all three of his NFL seasons for the building to open. In an alternate universe, on a different timeline, he would remember this first trip for the Chargers' preseason opener against the Cowboys. Maybe he would have sacked Dallas backup Andy Dalton and celebrated with his teammates.

But now, he will remember it for an entirely different reason.

"For the rest of my life, I'll think back to the first time I came here," Rochell said. "We were discussing social injustices in our country."

Fed up Chargers demand changes in emotional first trip to SoFi Stadium

By Gilbert Manzano Orange County Register August 27, 2020

INGLEWOOD — Chargers coach Anthony Lynn drove to SoFi Stadium on Thursday undecided if his players were going to practice for the first time at their new home.

His mind was heavy with thoughts surrounding the protests that ensued in Kenosha, Wisconsin, after a police officer shot and paralyzed Jacob Blake, a Black man, on Sunday.

"Sometimes it just seems like it's not getting better," Lynn said about racial injustice and police brutality in the United States, "like it might be getting worse."

Lynn had final say, but he wanted to hear from his players before deciding whether to have an intrasquad scrimmage. There was no cliche-filled speech about making the most of their opportunities on the football field when Lynn gathered his players in their SoFi Stadium locker room.

The leader of the franchise wanted raw emotion at a close distance without logging into Zoom. He wanted his players to pour their hearts in a welcoming environment without judgment. Eighty players and coaches from different backgrounds and age groups took the invitation.

One assistant coach cried, and special teams coordinator George Stewart delivered "inspiring" words

Running back Justin Jackson saw it as a different opportunity than earning playing time. The Chargers had one hour of airtime reserved on NFL Network to preview their Blue and White scrimmage and first visit to the 70,000-seat venue.

"How can we pass up that opportunity," defensive end Isaac Rochell recalled Jackson saying in the locker room.

Lynn's decision was made after the emotional open forum. He walked out the tunnel and faced the NFL Network camera with his players standing behind him in support.

"We're not going to scrimmage today," Lynn said. "I thought what we did in the locker room in the last hour was 10 times more powerful (than) what we could have done on the football field today."

A social-justice town hall filled the 60 minutes on the league-owned channel. Players spoke in pairs to raise awareness, encourage actions and to register to vote, as the massive oculus video board hung over their heads with the words "I'm not sad. I don't want your pity. I want change," a quote from Letetra Widman, Blake's sister.

Defensive tackles Justin Jones and Jerry Tillery spoke together. Jones wanted police officers to be held accountable, and Tillery said there's nothing more important than this right now.

Football and training camp took a backseat Thursday and likely for days to come. The Chargers demanded change and justice. Enough is enough.

Quarterback Tyrod Taylor is tired of adding more names to the lengthy list of Black people who have died or suffered from police brutality, but he continued to say their names Thursday, like Breonna Taylor, George Floyd, Ahmaud Arbery and Elijah McClain.

"People are just tired," Lynn said. "People are fed up and people want change. I felt these young men needed to talk. Needed to get that off their chest. ... Even though we're frustrated as hell, sick and tired of being sick and tired, we're gonna keep fighting."

Jackson has often used his Twitter account to point to the lack of resources minority communities have compared to white neighborhoods. He pushed for that to change during his interview on NFL Network.

"You're just punishing poverty year after year," Jackson said.

Lynn was asked what can be done to create change, but Thursday was about speaking from the heart to let his players and many watching know that they're not alone with the pain they carry from seeing another needless incident unfold on social media.

"Sometimes I wonder, we just see the ones that are on video, how many times is this really happening?" Lynn asked. "This police brutality ... there's got to be some reform somewhere and we gotta get a grip on this."

Lynn said he's about actions and he's proven that by opening a school in Tanzania, joining protests and inviting city leaders to speak with his team. But he's far from done and wants help from White people.

Lynn has the support of general manager Tom Telesco, who encouraged his players to be the change and stand up for social justice, and team owner Dean Spanos, who had a conservation Thursday with Rochell on how to create change.

"We, the Black and Brown community, we need the help of good White people, no doubt about it," Lynn said.

Lynn was also brutally honest because that might be the best way to get people's attention.

"Overall, I feel good about the (Black Lives Matter) movement," Lynn said. "We had a setback. What happened in Wisconsin was ridiculous. To see that a White boy walking down the street with a machine gun and nobody does nothing. If that's a Black man, that's a dead Black man and we all know that."

Lynn is pleased to see the NFL as a whole having discussions about creating change, the opposite of what occurred four years ago when quarterback Colin Kaepernick first took a knee. But the fight for change is far from over.

Lynn felt helpless seeing his players hurt, but he gained plenty of hope from the open dialogue.

"There's no quit," Lynn said. "If anything, we're gonna double down."

The Chargers got plenty accomplished for their first trip to SoFi Stadium, a lot more than just seeing where the parking lot and locker rooms are located.

"This is the first time I've even been to this stadium," Rochell said. "For the rest of my life, I'll think back to the first time that I came here, we were discussing social injustices in our country."

Los Angeles Chargers Unveil Much-Anticipated New Uniforms; Minus the Typical Uniform Unveiling Clichés

Chargers Communications April 21, 2020

The Los Angeles Chargers today unveiled their much-anticipated new uniforms for the upcoming 2020 season, the team's first in its new SoFi Stadium home.

In a video debuting on NFL Network's Good Morning Football and subsequently released on the team's digital media channels, viewers thought they were going to hear the usual clichés surrounding what inspired the Bolts new uniforms.

After a brief, stylized montage including some of the Chargers most iconic looks, a voiceover asks, "How do you improve on perfection?"

The answer: "First, you start with the design process."

The v/o then launches into a cassette tape on fast forward explanation, "Taking inspiration from the subtle curvature of the bolt, we analyzed the ratios underpinning the logo in an effort to craft...," before the audio and film suddenly break down and bring the video to a temporary hault

"Nah, who cares," the piece continues. "All you need to know is we took the best and made it better."

To see how the best uniforms in sports just got better and learn about their DNA, fans can visit chargers.com/uniforms.

Fans looking to get their hands on the Chargers' newest best uniforms in sports can visit shop.chargers.com.

And for those who were able to find the words, here's what they're saying about the new uniforms (in alphabetical order):

K Michael Badgley

"I love the numbers on the side of the helmet."

"We definitely have the sickest uniforms by far."

DE Joey Bosa

"The all navy has always been my favorite and those are even cooler."

"I like the simple bolt, too, how it just has the yellow and the blue in it."

T Bryan Bulaga

"Those are so classic, crisp, clean! Those are fantastic."

"Those are classy, I love the yellow pants, those are awesome."

Chargers Legend Antonio Cromartie

"We're always going to have the sweetest uniforms no matter what."

"This right here is my favorite cause you got the old uniform mixed in with the new."

RB Austin Ekeler

"The thing that stands out to me the most is the new Chargers emblem."

"It almost looks like a throwback."

CB Chris Harris Jr.

"We have the most unique jerseys. Definitely swag with it. A+ for sure!"

CB Casey Hayward

"That baby blue on white hard! ooooooooooo."

"Whoever came up with it, you get two thumbs up from me."

TE Hunter Henry

"Those are really clean, really clean."

Derwin James

"The swag finna be on 100."

"I didn't expect this, but ya'll did ya'll thing."

S Rayshawn Jenkins

"That's the best uniform in the NFL. Hands down. Not even close."

DB Desmond King

"I can't speak for everybody else but I'mma be swaggin this uniform out this year. I'm definitely going to be the number one best dresser, top swag."

"I like what they did with this new bolt, man. That's clever."

Chargers Legend Shawne Merriman

"That white on white on the road is coming in and doing some damage."

NFL Insider Ian Rapoport

I was curious about the hype surrounding the new Chargers uniforms...I didn't get it. Then I got a sneak peek. Now I get it. They are tremendous."

Good Morning Football Host & NFL Insider Peter Schrager

"I assure you, it is the number one uniform that there is going to be in football. Sick. Sleak. Looks incredible...the Chargers uniforms are the sweetest of all."

Chargers Hall-of-Fame RB LaDainian Tomlinson

"That all-white is sweet, man. Can't go wrong with the all-white."

"Ya'll changed the bolt in the helmet to match the uniform!"

G Trai Turner

"Without a doubt, the best uniform ever." (re: navy on navy)

"I can't wait to put that on, bring some swag to the o-line." (re: navy on navy)

Chargers Legend Marcellus Wiley

"That's the best navy I ever seen."

"The white are clean but then you don't wanna make a tackle 'til the third quarter cause you're too clean."

WR Mike Williams

"FIRE, all caps."

"New stadium, new look. I rock with it."

SOFI STADIUM

SoFi Stadium videoboard: 'Eighth wonder of the world' targets GenZ

By Alden Gonzalez ESPN.com September 16, 2020

INGLEWOOD, Calif. -- It stretches 120 yards, weighs 2.2 million pounds, contains 70,000 square feet of digital LED and houses 268 speakers, a technological marvel befitting its transformative carrier. But the most impressive number attached to the ovular, dual-sided videoboard inside SoFi Stadium might be this one:

Eighty.

Under normal circumstances -- when the coronavirus pandemic is over and 70,000 football fans begin to fill the place -- that's the amount of people the Los Angeles Rams and the Los Angeles Chargers will each utilize to create content for their videoboard on game day, a total made up of producers, directors, camera operators and others throughout the control room. Rams and Chargers staff members have spent this entire year planning the operation of that videoboard, a job with no blueprint. The task morphed into the equivalent of creating a sixhour show in multiple ways, every second of it scripted in remarkable detail.

With no fans in attendance, the Chargers will mostly operate the board for the team and the broadcast, playing up the graphics so they resonate on television while also splicing in videos of the players' families. The fan-related aspects will be worked in slowly. The Rams, who debuted the board in front of a national television audience Sunday night, planned to operate it like normal from the onset, which meant incorporating Next Gen Stats, displaying a drive chart on the end zone portions of the inner rim and utilizing three levels of touchdown graphics to account for the situation.

SoFi Stadium, which came with a price tag in the neighborhood of \$5 billion, is as majestic as it is revolutionary. The indoor-outdoor dynamic is unprecedented, helped by a translucent roof, exposed sides and an expansive plaza. The pronounced curves that make up the infrastructure pay homage to the Pacific Ocean's coastline; the landscape throughout is representative of California's indigenous trees. But the hallmark is the videoboard, one SoFi Stadium's chief technology officer, Skarpi Hedinsson, expects to become "the eighth wonder of the sports world."

It is excessive yet necessary.

Evolution of the videoboard

SoFi Stadium's videoboard is 120 yards long, weighs 2.2 million pounds, contains 70,000 square feet of digital LED and houses 268 speakers. Rich Fury/Getty Images

The current videoboard did not make its way onto initial renderings for SoFi Stadium. HKS, the architectural firm that has built some of sports' most innovative venues in recent years, captured the design elements rather quickly but went traditional with the entertainment, displaying smaller screens on each of the stadium's four corners. Rams owner Stan Kroenke, who famously vowed to make professional football work in a market that had long baffled the NFL, kept pushing. He didn't want to undershoot Los Angeles, he'd say, and so he demanded a videoboard appropriate for the world's entertainment capital.

"There was a lot of discussion in how you bring the videoboard experience not only to life," Rams COO Kevin Demoff said, "but to push the envelope in the same way everything else in this building had."

The NFL's videoboard craze began, in many ways, with Jerry Jones' Dallas Cowboys, who in September 2009 unveiled a four-sided, center-hung screen that spanned 160 feet and, at the time, stood as the world's largest high-definition video display. Four years later, the Houston Texans displayed two end zone videoboards each 277 feet wide, larger than the wingspan of a 747 jet. The following year it was the Jacksonville Jaguars, showing off two videoboards spanning 362 feet each.

Two years later, in August 2017, the Atlanta Falcons birthed the antecedent of SoFi Stadium's design with the "Halo Board" -- a 360-degree, 63,000-square-foot videoboard that encircled the rooftop opening of Mercedes-Benz Stadium.

Pete Soto, now the Chargers' vice president of fan experience and production, oversaw game presentation, live events and stadium production for the Falcons, Atlanta United and Mercedes-Benz Stadium at the time. Before that, he was with the Florida Marlins and the Florida Panthers in the 1990s, when videoboards exploded as a vessel for sponsorship and fan experience. He watched Sony's JumboTron and Misubishi's Diamond Vision pave the way for Daktronics, the company that designed videoboards for the Jaguars and Falcons, then saw Samsung take it to another level.

When the Halo Board went up in Atlanta, Soto wondered what would come next and knew the answer would come quickly.

"It was the first of its kind, the most unique videoboard of its time," Soto said. "And then here at SoFi Stadium, we've created one that's even more intriguing, more complex, and the amount of impact it's gonna have on the fan experience is hard to quantify because it's such a unique environment, it's such a unique offering and presentation."

Kroenke and his people were awed by the way the Cowboys' video display encompassed most of the playing field, but they wanted to account for those in the lower seats who could only see the screen by looking straight up. The Halo Board was already under construction during the initial planning stages, prompting what only seems like a logical question in hindsight:

Why not take the ovular concept but make it dual-sided, suspend it from the roof and hang it low enough so that a massive video screen basically sits within optimal viewing distance of the entire seating bowl?

"That convergence of ideas really came from Stan's challenge of, 'This has to be the best technological experience," Demoff said. "From there it became, 'How do you make sure that the technology is so good that it's not just big, but that it's truly dynamic and better quality than you can get in your house?"

Appealing to a younger audience

SoFi Stadium isn't just a football venue; it's the anchor to a mixed-use development the way bigbox stores were used to attract customers to shopping malls. The entire site is 298 acres. Eventually there will be a 6,000-seat performance venue attached to the stadium and a 200,000-square-foot space for NFL Media nearby. Soon after that, there will be 3,000 residences, 25 acres of public parks, and 1.5 million square feet dedicated to retail and office space.

Football will be the main attraction but far from the only one, a reminder of the constant need to diversify in this era.

The NFL experienced only a 0.6% decline in attendance from 2010 to 2019, nowhere near the 6.2% drop-off experienced by Major League Baseball over that same stretch. But viewership is skewing older, and attracting young fans to live sporting events is a growing challenge that some fear might eventually threaten professional football's viability as a revenue-generating behemoth. The reason is obvious: Technology is better, attention spans are shorter, sensibilities are different, and so it has become increasingly more difficult for teams to beat the advantages and comforts of in-home viewing.

Imagen, a video-management service that also provides customers with distribution strategies, published a study in November 2019 that revealed vastly different consumption habits among different age groups. Imagen surveyed 1,866 American and Canadian fans of the NFL, NBA, MLB, NHL and MLS divided evenly among four age groups (Baby Boomers, GenX, Millennials and GenZ). The company found two key trends among the two younger demographics, particularly GenZ: they're more willing to consume non-game content and, if watching sports, more prone to split their attention between dual screens.

"The game used to be everything," Imagen director of business development Nick Ashwin said. "Now it's very much just a part of it."

Under normal circumstances, the videoboard will act as the equivalent of a sports bar in the hours before kickoff, displaying all of the East coast games so that fans can keep up with their fantasy teams in a way most of them would not be able to at home. The building is outfitted with Wi-Fi 6, providing incomparable Internet speeds. And because SoFi Stadium will possess nearly 60 cameras, including two SkyCams and 12 pylon cams, fans in attendance will have access to angles that are typically reserved for primetime television games.

The hope in all of this is to not only keep bringing fans through the door, but to keep them off of their smartphones while they're inside -- and locked in on that shiny new videoboard.

"It's taking advantage of those different technologies, those different ways of engaging audiences, and supplementing what's going on on the field, that will continue to get people to go there," Ashwin said.

"I'm a little bit old school. I kind of miss the terraces and the stadium that kind of rocks with the sound of singing and all that. But that's just not the experience that the GenZ and the younger fans are looking for. They're looking for a very technology-supplemented on-field experience. They want to be able to look at live stats on their phone, connect to WiFi and draw in all kinds of different bits of information and supplement what's going on. It's a completely different ballgame -- excuse the pun."

How it works

Hedinsson is a Formula One fan who summons one of the sport's edicts to describe the realities of operating this new videoboard -- there's no way to train for it; you just have to go in there and do it.

Hedinsson has spent most of his professional life in digital technology, which helped him navigate a 3.1-million-square-foot stadium that is entirely digital. A decade ago, he built ABC and Disney applications for the iPad before the device was released, an experience he applied to the task of planning content for an unprecedented board that remained under construction. Nothing, however, could truly prepare him for an undertaking of this magnitude.

"There are certain things that you can do in simulation and so on and so forth that allow you to prepare for that," Hedinsson said of the content-planning stages for the videoboard, "but it's a certain mindset that you have to have."

The videoboard consists of 69,000 LED cards organized into 1,338 cabinets, all of which were built out of a fabrication facility in Logan, Utah. It contains 80 million LED pixels that can be controlled individually by 36 rendering computers, allowing a single animation to seamlessly occupy the entire board. The XPression Tessera system, a graphics machine from Ross Video that was first utilized at Mercedes-Benz Stadium, stretches the video for the board, which is separated into eight primary sections.

Most of the content planning was done through a virtual-reality system while the board was built, a major advantage that was not available in Atlanta. Before the start of training camp, the Rams and Chargers were each meeting weekly with SoFi Stadium staff members to discuss content and best practices. The first step, for both teams, was establishing where the ad space would go. Next was building out templates (for pregame, introductions, game in progress, instant replay, touchdowns, etc). Then came the process of dressing them up and ironing out the details.

"Like I tell my staff -- your imagination is your limitation on this," Soto said. "You can do anything you want. If you can dream it, you can make it happen. It's just a matter of figuring out how to make it happen."

And therein lie the difficulties.

In Atlanta, the circular board is one-sided and uniform. In L.A., the videoboard panels are four stories tall around midfield and half that size in both end zones. Because of the speakers, the video display on the outer rim is smaller than that of the inner rim. Visually, the outer rim goes away from the viewer, which tends to distort the image. Planning content for the board required constant changes in perspective.

"It's like in Atlanta in a lot of ways operationally," Hedinsson said, "but it's completely its own thing and it's completely a new world here in Los Angeles."

The COVID-19 curveball

Demoff has spent the past half-decade immersed in the build-up to SoFi Stadium's grand opening, serving as the principal point person tasked with delivering on Kroenke's grand ambition. As the process endured, Demoff envisioned practically every scenario -- except for a global pandemic that would cripple the economy, halt American business and prevent people from gathering en masse. The Rams now own arguably the most impressive, cutting-edge live venue in the history of civilization, but only a select few can actually experience it.

"Part of you is so amazed and so proud," Demoff said of completing such a complex project in this environment, "and part of you is truly pissed. I've managed, for the most part, to block it out, but it's just a bummer."

The Rams and Chargers announced on Aug. 25 that fans would not be allowed at SoFi Stadium "until further notice." Three months earlier, during an interview with ESPN, Demoff was already bracing for that possibility. He maintained faint hope for an unforeseen stroke of luck but began to view 2021 as the true grand opening and started to believe that hosting fans in a limited capacity before then would be impractical, unfair and, given the ways it might dampen the overall experience, counterintuitive.

Eventually stadiums will open at full capacity, of course. But identifying what that might look like, and how customer sensibilities might change by then, is an uncertainty that befuddles the live entertainment industry. Just thinking about all the mundane, everyday tasks that might be altered over COVID-19 concerns can be an exhaustive exercise.

Are buffets, a hallmark of prime seating, suddenly extinct? What about fountain drinks and beers on tap? Or paper tickets? Does everything involve contactless payment moving forward? Are grab-and-go meals more prominent? What about -- Demoff's suggestion -- something as simple as spreading mustard on a hot dog?

"Stadiums are going to learn just as much from other hospitality venues -- restaurants, hotels, casinos, resorts -- as much as we are going to learn from other stadiums," Demoff said.

Terry Lefton, a reporter for Sports Business Daily who has spent a long time covering sports marketing, imagines companies like Clorox and Lysol emerging as prominent sponsors. Cleanliness will be of utmost importance when stadiums return to full capacity; safety must encompass the overriding theme. Lefton alluded to the congestion of stadium entry, already a problem because of tailgates that habitually run too close to kickoff, and how the process might get bogged down further with temperature checks

Then there's that whole thing about disposable income amid the worst economic crisis since the Great Depression and how that might impact season-ticket sales in a market like, say, Los Angeles, which has grown so accustomed to Sundays without live football and might not be willing to allocate money for, you know, a really expensive stadium.

Adaptation will be crucial; unique, exclusive offerings will be more important than ever.

"All venues are gonna have to evolve to meet changing consumer expectation and demand," Demoff said. "Usually with great upheaval comes great opportunity, and we just have to view it as that."

How SoFi Stadium makes a revolutionary design promise: A place for all to play

By Sam Lubell Los Angeles Times September 2, 2020

In less than two weeks, if the NFL moves forward as planned, SoFi Stadium will open in Inglewood after more than five years of design and construction.

Finally, the Rams will no longer have to play in the sun-baked L.A. Coliseum. Finally, the Chargers will no longer have to be squatters in the tiny Dignity Health Sports Park (formerly the StubHub Center and the Home Depot Center). Finally, owner Stan Kroenke will see his dream of a \$2 billion (well, make that more than \$5 billion now) sports and entertainment park begin to come true.

But here's the more important news: From a design and urban planning standpoint, SoFi is, potentially, revolutionary.

That's because, in many ways, this stadium is not really a stadium. It's not a solid concrete and steel bowl where fans park cars and push their way in and out eight times a year. And it's not a themed shopping mall and mini amusement park grafted onto a sports facility.

SoFi Stadium is a porous, indoor-outdoor, year-round complex featuring, yes, a 70,000-seat stadium and lots of parking, but also a 2.5-acre public plaza, an adjacent 6,000-seat performance space and a layered landscape filled with hills, trees, places to pause and sit and eat — all connected to a vibrant 25-acre community park surrounding a 5.5-acre lake.

SoFi Stadium's landscape design includes an arroyo and a Mediterranean biome plant palette. SoFi Stadium's landscape, designed by Mia Lehrer's Studio-MLA, includes an arroyo and a Mediterranean biome plant palette.(Studio-MLA) The 300-acre complex, to be called Hollywood Park, is slated to phase in over many years more than 1.5 million square feet of retail, restaurant and office space (including the almost-complete NFL Network headquarters and studios), at least 2,500 townhomes and apartments and a hotel.

The idea of a stadium as the focal point for a mixed-use project is not new. So-called sports-anchored developments are becoming the norm nationwide, from Patriot Place in New England to the Arlington Entertainment District in Texas. But more than any of those developments (including downtown Los Angeles' L.A. Live), this complex — its stadium's façade curving like the sweep of the coast — is authentically inspired by, and caters to, its setting.

"We were trying to create an expression of Southern California," said Lance Evans, principal with HKS Architects. "Something that would resonate with this climate and with this place."

This is something that only Dodger Stadium — embedded into the earth, obsessed with the future and surrounded by palm trees, the landscapes of Elysian Park and, alas, a heroically scaled parking lot — has managed to accomplish in terms of local sports venues.

Workers have been putting the finishing touches on SoFi despite the risk of COVID-19 infection (more than 50 have tested positive) and two deaths on the site, including one caused by a fall from the roof.

Citing the pandemic, the Rams, Chargers and SoFi jointly announced Aug. 25 that games will be played without fans "until further notice." Once fans are allowed to come, they will approach a stadium whose field level is embedded 100 feet into the earth, reducing the building's bulk as seen from the rest of the neighborhood and making a trip inside reminiscent of a trek down bluffs to a beach in, say, Malibu. Along the way they will proceed via a fractured landscape of textured pathways, gardens, patios and food stalls, descending through what the project's landscape architect, Studio-MLA, calls "canyons" — terraced trails filled with earthen mounds and plants and trees from around California, weaving in and out of the stadium.

"It's all about how the stadium is part of the landscape and the landscape is part of the stadium," said Studio-MLA founder Mia Lehrer, who has designed green spaces for Dodger Stadium and for Banc of California Stadium in Exposition Park. She also is imagining the surroundings for the forthcoming Lucas Museum of Narrative Art.

In classic SoCal fashion, the stadium, its edges open to the outdoors along the sides, blurs the line between interior and exterior, inviting visitors, and views, inside. It pulls in ocean breezes through its aerodynamic shape, its permeable flanks, the lifting of its seating bowl above the ground-level concourse and massive (60 feet by 60 feet) adjustable openings in its roos that can slide like sunroofs on cars. These openings can "tune" the wind flow, according to HKS, which designed recent stadiums for the Minnesota Vikings, Indianapolis Colts and Dallas Cowboys.

The roof, which covers and unifies the stadium bowl, plaza and adjacent arena, is clad in ethylene tetrafluoroethylene, or ETFE, a tough, translucent plastic that, thanks to its dotted frit pattern, shades fans from about half of the sun's heat. (If you've roasted at the Coliseum or at Dodger Stadium, you will appreciate that.) The ETFE also will allow concerts, community gatherings, e-sports, the Super Bowl and the Olympics to carry on in the rare case of rain.

One bummer: The roof's tempering of the sun means that the field had to be made of artificial turf, although such surfaces have progressed light-years since the days of AstroTurf.

The seating bowl itself is not revolutionary, but its proximity to the field is as close as the NFL will allow — a good thing for fans. A massive, oval-shaped screen hangs from steel rafters, projecting images on both sides, which makes it readable from a wider range of sightlines and seat locations. It weighs more than 1,000 tons and traces the circumference of the field level, making SoFi the new champion of the NFL's Jumbotron wars.

The stadium sits under a major LAX flight path, and as seen from above that roof bears an uncanny resemblance to the Rams former shield-shaped logo. (Attempts to confirm this connection were rebuffed by both the designers and the developers, perhaps to protect the Chargers' feelings?) But where the roof bends down, meeting the ground at a few distinct points, you can see its lightweight aluminum façade panels, consisting of thousands of unique triangles, perforated with millions of holes to admit breezes and create intricate dappled light patterns.

Connected to the stadium via textured pathways and a grove of palm trees is Lake Park, the other focal point of the development. The park has the potential to be a profound amenity for Inglewood.

An artificial lake — which collects water runoff from around the complex — was inspired by the lake at Hollywood Park Racetrack, which used to stand on the site. It's surrounded by a mix of flora that's even more robust than what is along the stadium's edge, including some plants that are quite exotic. Lehrer calls them Dr. Seuss plants, including the strangely fractured monkey puzzle tree and the jug-shaped bootle tree. All are part of the Mediterranean biome, an effort by Studio-MLA to connect Southern California to similar environments worldwide, including the Mediterranean region, the Cape of Africa and Chile.

Visitors can experience, among other things, long allées of trees edging the water, undulating arroyos, seats built into angled planters, impressive views across the lake to the stadium and a deck projecting over the water.

The park, and much of the stadium's periphery, will be open to the public every day, not just on game days, making the landscape part of the neighborhood. The complex's ability to host almost any type of event should help energize the site most of the year. It has the potential to become a real civic place, not just a sportsfueled fan zone. But just how civic is up to Kroenke and his team.

Despite many positive signs, much of the 300-acre site remains a question mark. The landscaping, as fantastic as it seems, is so young it's hard to tell just how effective it will be. And it's still unclear how much of the immediate stadium area will remain open when events aren't taking place. Parking lots dominate the site's future development areas, and because of the incredibly uncertain economy, there's no guarantee that all of these elements ever will come. (Nor is it a sure thing that this development, if it does come, will be welcoming.)

Football is a sure thing, and the Super Bowl and the College Football National Championship seem likely, as do the Olympics. But many other events — like those catering to the local community — are a long way from being programmed. How will the place interact with the neighborhood around it, including the Forum to the north and a planned complex for the Clippers to the south? Also: Can a stadium with 260 luxury suites and 13,000 premium suites really be considered civic?

For now, public transit connections to the stadium are problematic. A so-called transportation hub along the site's west edge, amassing buses from nearby neighborhoods and the Metro Crenshaw Line's Downtown Inglewood light rail station (delayed until late 2021), is just a parking lot. (The Inglewood Transit Connector, an elevated tram running from the Metro station to SoFi, the Forum and other destinations, is still just a plan.)

Thanks to COVID-19, we probably won't know for more than a year how the whole complex performs. Not until a game day with actual fans, actual concessions, actual crowd noise, actual traffic.

So, like everything else in our current state of suspended animation, we'll have to wait and see whether SoFi Stadium and Hollywood Park are a success, for fans, for the region, and for the concept that a stadium can become a true community asset. We'll have to keep a close eye. What's been achieved so far is impressive, but it's just the beginning.

Playing in new SoFi Stadium should spark Chargers, says experienced Linval Joseph

By Jeff Miller Los Angeles Times August 25, 2020

Most of the Chargers will experience something once-in-a-lifetime this season when they play at SoFi Stadium.

For Linval Joseph, it instead will be third-time-in-barely-a-decade.

Joseph was a member of the New York Giants when they moved into New Meadowlands Stadium in 2010 and the Minnesota Vikings when they moved into U.S. Bank Stadium six years later.

The Chargers and Rams will share SoFi Stadium beginning next month, with the Chargers set to make their debut in the \$5-billion facility Thursday with a scrimmage.

"When you have a new stadium ... you want to protect it," Joseph said. "You want to make sure it's your home. You want to instill in all the guys, 'We gotta win at home. We got to start off right.' It's like another urge to get the job done."

After relocating to Los Angeles in 2017, the Chargers played three seasons at what is now called Dignity Health Sports Park. They lost their first three and final three games there, finishing 12-12 overall.

Now, they're readying to upgrade into a venue coach Anthony Lynn called "the best place to play football in the world."

"I'm excited to get there," Joseph said. "See it, feel it and hopefully make some magic this year."

The Chargers signed Joseph as a free agent in March, bringing in the veteran defensive tackle with hopes he can provide pressure up the middle to aid pass-rushing ends Joey Bosa and Melvin Ingram.

Joseph has 24 sacks and 525 tackles in a career that includes two Pro Bowl appearances. He also won a Super Bowl with the 2011 Giants.

At 6 feet 4, 329 pounds, Joseph began making an impression on his new teammates the moment he walked through the door of the Chargers' training facility in Costa Mesa.

He did this by simply filling that doorway.

Safety Rayshawn Jenkins said Joseph is built "like a mobile home." Cornerback Casey Hayward called him "a truck." Left tackle Sam Tevi likened Joseph to "a walking refrigerator" and "a running Coke machine."

"He's literally like a house in there," Jenkins said. "You have to throw it over a house, if you're the quarterback. We're going to get a lot of batted balls and altered throws with him in there."

Along with Joseph's size, the Chargers have been taken by his power, Bosa calling Joseph "probably the strongest human I've come across."

In high school, he was a champion weightlifter and has been known to bench press 500 pounds.

"I have a combination of a lot of things," Joseph said. "But as everybody's saying, it's my power, my quick twitch."

At 31, he is the oldest player on a defense that mixes experience with youth and features depth throughout.

The defense is expected to be the backbone of a team transitioning to a new offensive scheme after being built around quarterback Philip Rivers the last 14 years. "We have some home-run hitters ..." Joseph said. "Once they put everything together, it's going to be scary. I'd say it that way. It will be scary if everything's put together right."

TOM TELESCO

Chargers GM Tom Telesco Prepared for Unconventional Training Camp

By Chris Hayre Chargers.com July 28, 2020

Chargers veterans reported for training camp on Tuesday, and general manager Tom Telesco couldn't have laid it out any clearer.

"The number one priority is safety," he said. "The second priority is winning a championship. Luckily those basically go hand-in-hand."

In what will be an unconventional 2020 NFL season, Telesco met with the media virtually on Monday to discuss the balance of keeping the team's health paramount, while adjusting to a much different-looking training camp. With the preseason cancelled, Los Angeles' first game in 2020 will be on the road against the Cincinnati Bengals in Week 1.

"We have two opponents, really," Telesco said. "We've got to fight this virus and then whoever our opponent is on Sunday."

According to Telesco, everyone in the organization has bought into "doing things the right way." Between what several members of the Chargers staff have been able to accomplish this summer coupled with the NFL's doctors and detailed protocols, Telesco said he feels optimistic about minimizing the risk of COVID-

He also noted that complacency must be avoided.

"I will say [head coach] Anthony [Lynn] and I, we feel a real responsibility to keep everybody here safe," Telesco said. "It's players and coaches and a very large support staff of people, and we're attacking that enthusiastically."

One of the challenges in a training camp that includes no preseason games or joint practices is properly evaluating players. Telesco said members of the Chargers coaching staff have reached out to those in the college game in an effort to glean insight about how to best handle this time of year.

Telesco also admitted that certain rookies, undrafted free agents and players with limited NFL experience simply won't have the same opportunities they'd be afforded in any other year.

That said, there will be chances to make an impression. Telesco said that Lynn's open-mindedness and ability to "think outside the box" will help towards putting players in competitive practice situations.

First order of business, though: getting players into football shape.

"Everyone that's coming into here is coming from different areas of the country where there are different restrictions; all different levels of physical fitness," Telesco said. "So, we need to gently ramp these players [up]. That's what [head strength and conditioning coach] John Lott started [Monday] and we'll continue to do that." The first eight to ten days of camp will largely mimic the strength and conditioning phase of organized team activities (OTAs), according to Telesco. The team won't put pads on until approximately the third week of August.

Even then, it may not feel like a true training camp with so much to accomplish before Week 1. In addition to evaluating the roster, Telesco explained that the team will need to adjust to a different style of offense and defense, all while integrating the 2020 rookie and free agent class.

"We do have to work with players and we want to try to develop young players, but we have to get players ready to play a regular-season game against the Cincinnati Bengals," he said.

ANTHONY LYNN

Chargers coach Anthony Lynn isn't new to creating impactful change

By Gilbert Manzano Orange County Register September 12, 2020

Ruth Thompson recalled being star-struck when she first met Chargers coach Anthony Lynn at the annual "Red, White and Boom" Fourth of July parade in McKinney, Texas, six years ago.

At the time, Thompson was preparing to open Hugs Cafe, a nonprofit organization that trains and employs adults with special needs. Lynn's niece, Marty Cole, was training to work at the cafe

Lynn attended the parade in his hometown because Cole was riding the Hugs Cafe's float. Thompson, a Denver native and rabid Broncos fan, was eager to meet Lynn because he played running back for the Broncos when they won back-to-back Super Bowls in the late 1990s. Previous

After some pleasant Broncos chatter, Lynn told Thompson he had doubts about Hugs Cafe being successful.

"He was asking me a lot of questions about how we were going to employ adults with special needs," Thompson said in a phone interview Thursday. "It was something that was new to him. He wasn't real sure it was going to work, and he was asking me lots of great questions about how we were going to do this. I think I had good answers for him and we just really struck up a really great conversation."

The Chargers are familiar with Lynn's blunt honesty and "Hard Knocks" viewers were introduced to his straightforward personality this summer.

Most people wouldn't dare cast doubt at an idea that has potential to create plenty of good, but Lynn is about proper execution, and when his beloved niece is involved, he's gonna make sure it's done correctly.

"He asked all of the questions, and even more than many of our initial donors were asking, and rightfully so," Thompson said. "They don't want to donate to something that's going to fail."

Hugs Cafe didn't fail. It will celebrate its fifth-year anniversary next month and there's talk of opening a second cafe. Cole remains an employee there and has had many roles, from greeter, server and working in the kitchen.

Thompson declined to say she proved Lynn wrong because her responses at the parade got him onboard with her vision. Lynn has donated to Hugs Cafe and raised money through his Lynn Family Foundation.

Lynn's knack for asking tough questions and long-term visions for success are reasons why the Chargers are fond of their fourth-year head

General manager Tom Telesco and team owner Dean Spanos have said this summer they follow Lynn's lead. He's become the face of the franchise, and surged this offseason as one of the most notable head coaches in the league by simply being himself, a man of actions and empathy — and as a Black man.

Lynn, one of three Black head coaches in the NFL, was at the forefront in the fight against systemic racism and police brutality amid the nationwide protests that occurred this offseason. He shared personal encounters with racism, attended protests, pushed for change, encouraged people to vote and invited city leaders to speak at his team meetings.

Lynn has the Chargers more than prepared for a football game heading into Sunday's season opener in Cincinnati.

What happens before kickoff on the sidelines and during the national anthem will have the same spotlight as the game, at least for Week 1, because many are expecting protests against systemic racism and police brutality.

But Lynn occasionally shrugged when asked this week what he and his team have planned to protest social injustice. Lynn likely doesn't want this to be a one-week trend with people forgetting for Week 2. He wants solutions that will have a lasting impact, nothing forced or rushed.

"Sometimes it's hard to listen to those young men pour their hearts out and I can't help them immediately, and this is something that's going to take some time," Lynn said last month after his team had an emotional discussion and decided to cancel their SoFi Stadium scrimmage as a way to protest. "I'm in it for the long haul. This organization is in it for the long haul."

Jason Hill isn't surprised to see Lynn make an impact in the NFL community. He's well aware of his nonstop actions for creating change.

Before Lynn coached a game for the Chargers, he was already looking for ways to help the Los Angeles community in 2017. Lynn's realtor suggested he attend Hill's event.

Hill is the founder of Young Warriors, a mentoring program for boys between the ages of 8 and 18. Many of the boys are Black and Latinos who are raised by single mothers.

Lynn had a connection with Hill's purpose because he was raised by his single mother, Betty Jackson, in Texas.

"Anthony grew up in a similar situation, but had an amazing mom to guide him through things," Hill said. "So we just connected on a foundation level, a deep level. We had several conversations after that and he just jumped in with us and we're grateful to have him."

Hill answered the same kinds of tough questions Thompson received. Lynn has donated and raised money for Young Warriors. Lynn and the Chargers have met with boys from Young Warriors and visited schools that are partnered with the program. Hill said Lynn plans to meet more kids through Zoom conversations.

Hill and Lynn have developed a friendship. They went to Lynn's vacation home in Puerto Vallarta, Mexico, last year to play golf.

"He wants unity between everybody," Hill said about Lynn. "We were in Mexico together. The way he treated the people over there, he was just giving extra tips, extra kind, and so loving. I remember telling him, 'You're a good dude, Anthony."

Lynn and Hill are hoping to one day open a Young Warriors program in McKinney. Thompson is hopeful about the next Hugs Cafe opening near Lynn in Los Angeles.

It's always a long-term vision with Lynn and those closest to him. The rest of the country is starting to realize how Lynn and the Chargers operate.

"That's him authentically," Hill said about Lynn. "It's not a show. He's not trying to look good. That's just who he is."

Chargers Coach Anthony Lynn on Systemic Racism in the NFL and Why He's 1 of Only 3 Black Head Coaches

By Sean Gregory TIME Magazine September 11, 2020

When Anthony Lynn, head coach of the Los Angeles Chargers, was in third grade, his world changed. He grew up in Celina, Texas—the son of a single mother, and one of the few Black kids in what was then a small town north of Dallas. A girl—Lynn thought she was cute—was handing out invitations to her birthday party one day, when Lynn noticed she skipped him and a Black girl in the class. When Lynn asked why, the response left him devastated. It's because you're Black and my parents won't allow you to come to my place.

"After that moment, I never saw things the same," Lynn, now 51, tells TIME in a video call from his office in Costa Mesa, Calif., where the Chargers are headquartered and holding training camp. "That's when I knew the world was different. There's a difference being Black and white. Then I started seeing color." Lynn says this, and other experiences with racism throughout his life, helped motivated him to reach the top ranks of the NFL, where he is now one of just three Black head coaches. "I didn't didn't like the fact that people didn't think I was equal, or thought they were better than me," says

Lynn. "I can't say race wasn't a big part of why I'm where I'm at. Because it pushed me."

Now, the realities that Lynn confronted head-on in his life are at the forefront of his job as head coach. He sees systemic racism in the NFL, a league in which Black men are 60% of the players, but less than 10% of head coaches. He sees it in the streets, with the killing of George Floyd and the shooting of Jacob Blake. "I was like, wow, again?" Lynn says of watching the video of police shooting Blake in Kenosha, Wis. "It's always unarmed Black men. And seven times? That just made me sad, man. I got emotional." On Aug. 26 the Milwaukee Bucks declined to take the court for a playoff game against the Orlando Magic; other teams across sports also staged strikes, effectively shutting down the games. The Chargers were supposed to hold a scrimmage at their new home, the \$5 billion SoFi Stadium, the next day. Lynn called a team meeting, and let players express their frustrations. "After that, no way could we take the field and practice," says Lynn. "Because something was more important than football at that time." The scrimmage was cancelled.

Lynn's Chargers will kick off an NFL season like no other this weekend. In the midst of a pandemic and national reckoning on race, L.A. travels to Cincinnati to take on the Bengals and the No. 1 pick in the 2020 draft, quarterback Joe Burrow, on Sunday. While Lynn says he would have supported a player walkout in Week 1, he did not encourage it. "If I thought not playing Week 1 would make a major change, I'd give these boys the whole week off," says Lynn. "I wouldn't show up. But we're football players, we're not politicians."

Still, don't expect silence. In the past, Lynn says he's tried to keep talk of controversial social issues—like Colin Kaepernick's kneeling during the National Anthem—out of the locker room, lest it become a dreaded "distraction." "We can talk about that s—t in February, in late February hopefully," says Lynn, explaining his prior philosophy. Not so this year. "If I was to suppress this, I think it would hurt their passion and I don't think they would play the game that they love well," he says.

After Los Angeles made the playoffs in 2018, his second season as Chargers coach, Lynn's team finished 5-11 last year. He's under pressure to correct the course as the Chargers move into a new home. Lynn's team will share SoFi Stadium with the Los Angeles Rams while desperately fighting for fans in an L.A. market that has greeted them mostly with indifference since moving from San Diego in 2017. Still, Lynn says his focus is not just victory on the field. "We have committed to winning the championship," he says, "and fighting for social justice."

A bunch of plays are diagrammed on a white board behind his Lynn's desk; he's wearing a Chargers cap and jacket during our interview, and some gray stubble is peppered on his chin. Lynn's no typically programmed football coach. He talks in a real, conversational manner, which is all-too-rare in his ranks.

As a kid he played quarterback on youth teams in football-crazed Celina. In seventh grade, however, a coach informed Lynn he'd be moving to running back. "He goes, 'Black kids can't play quarterback," Lynn says. Lynn asked why. "Well, they're not smart enough," the coach responded.

These accumulated experiences with racism "made me more aggressive," says Lynn; he got into fights in school, but he also channelled his anger onto the football field, eventually earning a scholarship to Texas Tech University and playing in the NFL for the San Francisco 49ers and Denver Broncos; he won a pair of Super Bowl rings with Denver in 1997 and 1998.

Tensions boiled over during Lynn's senior year at Texas Tech. Lynn says police were gathered at an apartment building where two teammates were staying; when he went to see what was happening, the cops "just jacked me up against a wall." They asked if he was a drug dealer. "And I just lost it, man," Lynn says. "The next thing I know I'm fighting with his cop and I'm on top of him and I get hit in the back of the head with a billy club and they got me tied down on the ground and they're taking me to jail and the one officer kicked me inside my head." Thanks to Lynn's football connections, the cops eventually let him go. "Today, I would have been shot," says Lynn. "I mean, think about that. I said, 'I would have been shot.' I was dead wrong going off on that cop. But it was just years of accumulation of this and that. I can't go to the birthday party. I can't play quarterback.'

Lynn stresses that he has great respect for police officers. In 2005, after he was struck by a drunk driver while crossing the street in Ventura, Calif., police officers helped save his life. The near-fatal incident left Lynn with temporary paralysis and injuries that required four surgeries. He has remained friends with one of the officers who rescued him. Still, he tires of the constant stings of racism. Just last year, he was pulled over for what he calls a "bogus reason." Before a white officer asked him for license and registration, Lynn says, he asked if he had been in jail or on probation. "I'm afraid for some people that might not be as strong minded, if they hear something like that too many times, they start to believe it,' says Lynn. "That they're not better. That they're not equal. That's my biggest fear. But for me, it just pisses me off. It always has."

Lynn's also irked that only three of the NFL's 32 head coaches-Lynn, Brian Flores of the Miami Dolphins, and Pittsburgh's Mike Tomlin—are Black. "I'm not comfortable with that number," Lynn says. As recently as 2017, there were seven Black head coaches in the league. (Washington Football Team coach Ron Rivera, who's Latino, is the NFL's only other minority head coach). The Rooney Rule, which was implemented in 2003 to guarantee that at least one minority candidate is interviewed for open head coaching positions, seems broken. Is this the product of systemic racism? Lynn agrees that's a fair assessment. "I played in this league for eight years, and a player knows a head coach when he sees one," says Lynn. "There were African-American coaches that could have been head coaches but just never got the opportunity.'

How do you fix this? Lynn believes reforming the head coach feeder system will help. Between 2009 and 2019, according to a recent study from Arizona State University, offensive coordinator was the most frequent former position for head coaches: 40% of NFL head coaches were hired from offensive coordinator spots (NFL defensive coordinator, and NFL head coach, were the next most frequent positions). During same period, however, 91% of offensive coordinator hires were white.

"I've seen so many play callers get head jobs that have no personality, no leadership whatsoever," says Lynn, who during his 17 years as an assistant coach in the NFL never entered a season holding a coordinator position (a few weeks into the 2016 season he was named offensive coordinator in Buffalo: that year he took over as interim head coach for one game after Rex Ryan was fired). His coaching career previously saw him as mostly a running backs coach and assistant head coach. Broadening the feeder system would result in a more diverseand talented-candidate pool. "And then you wonder why every year in the National Football League we are firing anywhere from six to eight head coaches?" says Lynn. "If we open this thing up to position coaches, assistant head coaches, then you're going to have more African-American applicants."

He also believes Black coaches have to win faster than their white counterparts to keep their jobs secure. "I'm not happy with the leash that African-American coaches get," says Lynn. "I had my first losing season last year. And I come home one day and my wife is like, 'Honey, are you okay?' And I'm like, 'Why wouldn't I be? I'm fine'. And she's like, 'Well, do you not know half the country wants you fired?'

When he entered coaching, Lynn understood the hurdles. The memories of being told he couldn't attend a birthday party because he's Black, or being asked if he was a drug dealer, were never too far from his mind. Lynn's grandfather once told him he'd always have to be better because of his skin color. He's never forgotten those words. "It's a shame, but I know that going into it," says Lynn. "I know I've got to turn this damn thing around, soon. But at the same time, I'm going to stand up for what's right. I'm going to speak out when I have to. I'm not going to let that scare me from doing that as a human being."

To wit: he's unafraid to say that Kaepernick got a raw deal. Lynn is happy with this current quarterbacks, but did express some interest in Kaepernick earlier in the summer. "I do think there's a possibility that Kaep could come on somebody's roster this year because you can hold roster spots for veteran players now because of injuries and because maybe of COVID," says Lynn. "There's still a possibility there. But Colin's busy doing things to help make a change and he's signing big deals, he might not have the time to come back and play NFL football. But I know over the years he should have been given an opportunity. There's no doubt about that. We've had those discussions. I can say that. We've had those discussions."

Lynn is facing unprecedented challenges in carrying out his team's turnaround plan. Start with his own bout with COVID-19; he was diagnosed while on a trip to Dallas, to visit his mother, in late June. "You always say, well, it's really only killing 1%," says Lynn. "But when you get it, start thinking about that 1%." He's not sure how he got infected. "I mean no one was more paranoid about this than me," Lynn says. "You're talking about a guy that has hand sanitizer in his front belt loop everywhere he goes. Wears gloves, masks." Lynn's lungs collapsed during the car accident 15 years go, which he feared would make him even more vulnerable. "And so it was some anxiety there for a little while," says Lynn. "For me it was a really, really bad flu for about three or four days."

In training camp, Lynn believes COVID-19 has affected team chemistry. "A big part of football is camaraderie," he says. "When you have to social distance, it's hard to build a team." The first full in-person, locker room team meeting Lynn had was on Aug. 27, at SoFi Stadium, to discuss the Blake shooting. "I could just feel the people craving that community, that fellowship," he says. "We haven't had it. It's going to be difficult to build tight teams and trust with new players when you don't have that. The longer we do without it, the more of us see it. I mean, this is Zoom all year. Are you kidding me? It's going to be different. But we knew that it was going to be a challenge and we've got to figure out a way to still make it work."

The Chargers enter this season with veteran Tyrod Taylor starting at quarterback. A potential franchise QB, Justin Herbert—the sixth overall pick in this year's draft, out of Oregon—will be the backup. (Quarterback Philip Rivers, who started every game for the Chargers the last 14 seasons, signed with Indianapolis in the offseason). Preseason games were cancelled this year; in some ways, this made Lynn's training camp smoother. Because if Herbert shined in preseason games, screams to start him right away would have been pronounced.

In sticking with Taylor as the starter, Lynn cites John Elway and Peyton Manning, two legends who started their rookie years; each threw more interceptions than TDs (Manning threw a rookie-record 28 interceptions in 1998, tops in the NFL that year). "But those guys are two real strongminded individuals, Hall of Famers," he says. "Not everybody's wired that way, man. It's not everybody that can overcome that. So I don't expect [Herbert] to come in and play right away. I think sitting him for a year would do nothing but benefit him."

Does Herbert seem to have the Elway-Manning mentality, or is it too early to tell? "He is a leader in his own way," says Lynn. "He's more of an introvert. He quieter, but he communicates when he has to with his teammates. And people try to say that was a knock with him coming out. Said he has all the tools but wasn't much of a leader. Introverts get labeled that way. I just know these players react well to him."

The Chargers spent the last three seasons playing in a Carson, Calif. soccer stadium that held just 27,000 fans, by far the smallest capacity in the NFL. Now, they will move into a shiny \$5 billion palace playing in front of zero fans, due to the pandemic, making the team's effort to win the hearts and minds of Los Angeles even more difficult. "L.A. is a hard city," says Lynn. "You have to be successful here, bro. You've got to win. And if you don't, people just do other things. And there are other sports franchises here that people are attached to. So it's no doubt a hard market. But people respect that hard work, young men of high character that are helping their communities and doing things that we're doing. It's just a matter of time before we have a strong fan base here. But we knew when we moved here it wasn't going to happen overnight. Just like social justice. It isn't going to happen overnight."

More than ever, social justice will be a major theme of the NFL season. An Alicia Keys rendition of "Lift Every Voice And Sing," a song known as the Black National Anthem, was played before Thursday night's season-opening Kansas City Chiefs-Houston Texans game. At least some players are likely to kneel during the National Anthem or utilize some other form of protest when the NFL kicks off this weekend. Lynn recalls the reaction of his players after Blake's shooting. "I've been dealing with this s—t since since I was nine years old," says Lynn. "I was more sad that day for how they felt. We've got to move beyond it. We're certainly not going to forget about it. But I wish I could do something to make them feel better in moments like that."

Still, the Chargers coach remains confident that his recent powerful wave of sports activism will bring change, both inside and outside the NFL. "I've got to tell you, I've never seen so many people from all different backgrounds and colors come together and want change," says Lynn. "So man, I'm hopeful. I'm very hopeful."

Anthony Lynn's devotion to life, equality and football endears him to Chargers

By Jeff Miller Los Angeles Times September 8, 2020

His career as a full-time head coach began with an audible thud, the sort of depressing sound made by most massive first-quarter deficits.

Anthony Lynn's maiden Chargers team started 0-4, one of those defeats coming on a last-second blocked field-goal attempt and another on a last-minute 54-yard successful field goal by the opposition.

Then, in a U-turn violent enough to produce G-forces, those Chargers won nine of their remaining 12 games and next season evolved into a team that would go 12-4 and advance to the AFC divisional round of the playoffs.

Now, entering his fourth year, Lynn and the Chargers are trying to bounce back again, from an even louder thud, under conditions even more stressed and less predictable.

The 2019 Chargers finished a stunning 5-11, their underwhelming performance marred by injuries, turnovers and a maddening inability to win close games.

Yet, in February, the team signed Lynn to an extension, providing at least a bit of security to a coach who — in a way as clear as his signature on that new contract — still has the trust of his bosses.

"He's special," Chargers Chairman Dean Spanos said. "Anthony's special. He's unique. He's his own man, and he has the respect of the players but also the organization and ownership."

All of which is encouraging but none of which lessens the lofty expectations for a talented roster, even as the franchise transitions from longtime starting quarterback Philip Rivers.

Lynn needs to win and will try to do so with a revamped offensive scheme and a rebuilt offensive line amid a pandemic and ongoing national social unrest that has presented American sports with challenges heretofore unforeseen.

The burden is squarely on the Chargers' head coach and, therefore, on the Chargers themselves.

"At the end of the day, you can say this about a coach or that about a coach but we're on the field," right tackle Bryan Bulaga said. "We have to execute and get the job done. ... The pieces are there on this team."

And so is the leader. Lynn has emerged as few coaches have across all sports during protests that have flared over the past several months.

While many teams and individuals have offered prepared statements of support, Lynn has shared in detail his experiences. He has spoken on panels, podcasts and national television shows.

He attended a protest in Huntington Beach, announced live on the NFL Network that the Chargers were canceling a scrimmage in the wake of the Jacob Blake shooting and never has stopped encouraging his players who feel compelled to participate to do so.

"That says a lot about coach Lynn because, at the end of the day, we're not just football players," safety Rayshawn Jenkins said. "We're human beings who just happen to put on a football helmet to work.

"I'm very grateful to be playing for a coach who's aware of everything, on and off the field. Coach Lynn, he just understands, know what I mean? It's been a blessing for all of us."

Spanos said he and Lynn have spoken often over the past several months about the issues currently facing society.

The two regularly played golf together in the summer and spent hours discussing more than just birdie putts.

At one point, Spanos said he asked Lynn what, as team owner, he could do regarding the players. Spanos explained that Lynn told him this movement requires patience, the sort of unified front that defines team and strong direction.

That's precisely what Lynn provided in late August, when, before a planned scrimmage at SoFi Stadium, he called for a team meeting as emotions over the Blake shooting refused to pass.

Sensing his players just needed to talk, Lynn began a group discussion that would become so deep that one player said he saw an assistant coach crying.

Afterward, general manager Tom Telesco told the NFL Network, "We follow Anthony's lead."

Said tight end Virgil Green: "Coach Lynn is a very confident person. When he talks to you, you look him in the eye. It's tough to not see the kind of man coach Lynn is because his actions speak."

At least three NFL head coaches have tested positive for the coronavirus.

New Orleans' Sean Payton and Philadelphia's Doug Pederson shared their experiences through the media.

No one outside the Chargers organization or Lynn's family and close friends knew he had tested positive until the first episode of "Hard Knocks."

Were the Chargers not a featured team on the HBO show this year, it's likely no one on the outside would have known.

"He's played in the league, man," cornerback Chris Harris Jr. said. "He's won Super Bowls here. He has the respect of being a player.

"That goes a long ways when you got a coach who has experience doing this and can understand the pain and what goes into being an NFL player."

But now, Lynn is a coach and most certainly needs to coach this fall. Another five-win season is not what's expected of this team.

In looking to rebound in 2020, the Chargers can reflect on that 0-4 start to the 2017 season and what came next: a rookie head coach suddenly and emphatically announcing his arrival.

"He really came to the surface in that very difficult time," Spanos said. "He's the right guy to bring it all together."

Anthony Lynn: 'I'm pissed off and I don't want to just put out a pretty statement'

By LZ Granderson Los Angeles Times June 2, 2020

Chargers coach Anthony Lynn is one of my favorite people. Not favorite coach or favorite former player, but people. When I got a call that he'd like to talk about the death of George Floyd and the fallout, I dropped everything to drive to his home.

Lynn and I get along so well because we share a lot of the same values, particularly spiritually. He told me that when the world goes crazy — as it is right now — he gets on his knees and prays. "I don't have all of the answers," he told me, "but I know who does."

He had not made any public statements about the events that have unfolded across the nation. On Monday we spent a couple of hours talking about the protests, criminal justice reform and what the NFL did to Colin Kaepernick for trying to get the word out.

Why not just release a statement?

I've read some good statements. I read Brian Flores from the Dolphins and I agree 100% with him. I read Doc Rivers' statement and those guys spoke from the heart. I think statements are needed to bring awareness to the situation. But I want to do something too. I don't want to just put [a statement] out there because it's the right thing to do. I want change . . . so I guess it starts with having this conversation and talking things out. In 1992 I remember watching L.A. burn and here we are in 2020 and I'm watching it again and it just hit me, nothing has changed.

I haven't done anything to make this a better place for my son. I remember having the talk with him when he was 16 about how to handle police and then at age 30 I called him up and just had the talk with him again because I'm so scared. I want to do something but to be honest with you, I don't know what that is.

You said you want to do something, but why? Maybe if you can identify the why, then you can identify what the next step should be.

I'm glad you asked me that. I want to make this a better world for the next generation and not just for minorities, but for everybody. I believe in diversity, I believe in inclusion and if you believe in that, you can't just stand silent. You can't just stand on the sidelines and just watch. You got to say something, man. The thing that bothered me the most about [the] George Floyd murder was the three officers that said nothing. The guy who did it, yeah, he's a [expletive], but the three who stood by and did absolutely nothing ... I'm just stunned by that. I see that going on in every organization. I see good people saying nothing and doing nothing, allowing this to happen.

You mentioned 1992 and the Rodney King video; how did you feel viewing that?

I was in shock. There was video evidence of them doing what we always knew they were doing. And then when they didn't find them guilty despite that evidence it made you sick. It was like, do they really care? Do we really matter? It was not a good feeling and I felt that way all over again watching George Floyd. We haven't gotten better at all and in some cases, hell, it might have gotten worse.

Why do you say that?

Because the evidence could not be any better. We have so many videos of unarmed black men dying over the last decade and there's no accountability, there are not consequences, like it's OK. I just didn't expect that at this point in time. What we've been doing is obviously not working and so we need to do something different. If it's radical, then it's radical. And I want to be a part of that.

The conversation about police brutality and criminal justice reform used to be something bubbling underneath. Now it's talked about more in the mainstream. When you hear that phrase, what specifically about the criminal justice system would you like to see changed most?

First, there are so many good officers. I did a first responders commercial a couple of years ago because I respect the first responders so much. They deserve so much more than what they get. They put their lives on line for us. Two of them helped saved my life after I was hit by that car in 2005. My son's godfather is a police officer. So I've always had a great relationship with the first responders. But I also know it's a club like a football team and they stick together like a football team. And the good ones get a bad rap because of the bad ones. I would challenge the good ones to speak up and not be silent anymore. That's what I take away from all of this. George Floyd died with three officers right there who watched him die. It's time for good officers to speak up and not accept that anymore.

I have a lot of good white friends and I've said to them that sometimes I feel our biggest enemy in this fight is good white people because they don't believe people can do the things they do and be this evil. They just don't believe it. And I'm like, "Guys, you are so naïve and you're so naïve because you're really good people. I don't mean that in a derogatory way, but your naïveté is hindering the cause."

To piggyback off of what you said, one of the things I've been really focused in on are the good apples getting a bad name from the bad ones and I equate it to this analogy: If you're thirsty and I offer you a glass of water, you likely will drink it with no problem. But if you're thirsty and I pour you a glass of water and then spit in it, you wouldn't want to drink that water. Even though the vast majority of the glass is refreshing, cold water, that spit ruins the entire glass. In the real world, that drop of spit is racism, so all those good things that you do - go to church, treat your wife with respect, donate to good causes all those things get ruined because you tolerated that drop of spit in the glass. What would you like to see the NFL, government do to get rid of that drop of spit that's ruining all of the good water?

I would say one thing and it's one of the things my mother raised me on: Treat people the way you want to be treated. Treat everyone fairly. You wouldn't want someone to spit in your glass; why in the hell would you want to spit in someone else's? To me it's not that hard, but obviously it must be because we can't do it. It seems simple, right?

Yeah, it seems simple but 400-plus years we still have spit in our glass. Speaking of: The NFL did something I found highly offensive and intellectually dishonest. I saw a statement after this weekend and I didn't see the words "black," "white," "race," "racism" or the name "Colin Kaepernick." How difficult is it to know what he was trying to fight for and how the NFL responded and treated him, and yet continue to work for the NFL?

People completely misunderstood Colin and what he was trying to do. People talked about disrespecting the flag . . . the flag covers a lot patriotism and civil rights and other things. And Colin was speaking out against the injustice and a lot of people didn't catch on to that because it was happening during the national anthem. They thought it was disrespectful to the flag. I was surprised by the number of people who didn't know why he was protesting. I got letters from people. I had people walk up to me and ask, "Coach, what are you going to do if someone on your team protests?" And I had to explain to them that Colin is taking a knee for criminal justice [reform] and police brutality and once you broke it down, they were like, "Oh, we didn't know that. We thought he was protesting the flag." And that was the case for a lot of people I came across.

Whose fault was it that the message got diluted or lost? Was it his? The media?

A lot of people for their own political reasons pushed out the wrong narrative. A lot of people didn't catch on as to why he took a knee. I understood and applauded him for it. At the same time, I'm never going to take a knee during the national anthem because I have an uncle that was a Marine and a father that is a vet. When I stand for the national anthem, I think of them. I think of the people who died for the rights and liberties I have right now and I give them that respect. That's how I think toward the national

anthem. Now some people may look at that and think of social justice and how jacked up that is. I'll take a knee before and after the national anthem all day long, but I'm not going to tell someone else how they should protest. I thought it was a shame that Colin's message got lost because people kept bringing up patriotism. It was brave for him to do that. I have a lot of respect for that young man standing up for something outside of the "Big 3" — God, family, football — and I have to say social justice right now is challenging my priorities. Right now I can't think of anything besides social justice.

So knowing he essentially lost his career over it, how does that make you feel?

I didn't like it. I know when you look at 32 quarterbacks in the National Football League, Colin could have been one of the 32. If not, he could have been a quality backup. For me being an African American head coach, this is tough.

Let's talk about solutions. You said you wanted to make the world a better place; what does that look like and how do we get there?

First thing I had to do is get out there. I've been sitting here in the house and was just consumed with these protests and the coverage. I felt there was a game going on and I wasn't in. Reminds me of the time when I was a young coach and the head coach came to me and said "You need to buy a ticket." I was like, "What do you mean I need to buy a ticket?" And he said "You're coaching like a damn spectator right now," and so that was the last time a coach called me a spectator, because my head was always in the game. So with the protests, I felt like a spectator. So I went out and joined the protesters in Huntington Beach. I wanted to be a part of it. I wanted to see what it was like to experience it and it was pretty intense. I saw a lot of passionate people and it felt as if I was marching for the right reasons.

After an hour or so I sought out the leader and we had a conversation and we talked about what was the endgame. After the protests, what is this going to lead to? That's when I got a little disappointed because there was no plan. The protest was there to help people express themselves but there was no endgame, no plan. All of the sacrifice and protest, I wanted to know at the end of this, if something was going to be done. I don't want to be doing this again 20 years from now, and so I'm looking for ways to sit at the table and have a conversation about this broken system.

The Chargers have done more in the community than just about any organization I've been with. I've been out in the community, talking with Mayor [Eric] Garcetti and I've been to the juvenile detention centers to encourage young men to do something positive with their life when they get out, and City Council people about making L.A. a better place. But this stuff that's taking place with police brutality and unarmed black men dying and white people feeling like they can use their privilege to threaten black people like that white woman did in Central Park, that's ridiculous. How do we effect that type of change? Where's the accountability for that kind of [expletive]? That's where I'm at right now. I'm angry, I'm pissed off and I don't want to just put out a pretty statement.

This entire conversation was started by minorities interacting with police. You ever been pulled over?

Oh yeah. In fact, I was pulled over not too long ago. The lights come on, I pull over and the first thing the police officer asked [was] if I was on parole or if I had ever been to jail.

Before license and registration?

Yes, before license and registration. Before he told me why he was pulling me over he asked if I was on parole or had I been to jail. It was a Friday and the reason why I know this is because we had to play Baltimore that weekend and I was worried if I went to jail, I wouldn't get out in time. If I didn't have the game, I would have gone off.

Did he eventually recognize you?

I don't know. He took my information and everything and I was let go without a ticket because the reason he pulled me over in the first place was bogus, but I don't know if he knew I was a football coach. But does it matter?

Last question — what does it say about this country if 20 years from now, I'm sitting across from you like this and we're having this same conversation?

That's why we're here. . . to make it so we don't have to.

GUS BRADLEY

Gus Bradley says Chargers need to be in rush to fix defense

By Jeff Miller Los Angeles Times May 6, 2020

Only five teams allowed fewer total yards last season than the Chargers and just four were stingier against the pass.

Yet, defensive coordinator Gus Bradley admitted Wednesday those facts rang hollow in the aftermath of the team's 5-11 finish.

"I think to all of us as a defense and defensive coaches," he said, "it didn't feel like that."

Instead, Bradley noted the areas in which the Chargers struggled and how those facts better detailed why a promising season dissolved into an underachieving one.

Bradley's unit was 21st in red-zone defense, 29th on third down and 32nd in takeaways.

The Chargers finished tied for last with a minus-17 turnover differential, which is why, when asked recently what the defense needs to improve upon in 2020, safety Derwin James blurted, "Takeaways."

James then added: "We gotta get the ball. It's all about the ball."

To that end, Bradley said an emphasis will be placed on pressuring quarterbacks this season, the idea being that offenses are more susceptible to game-changing mistakes when burried

Even with Pro Bowlers Joey Bosa and Melvin Ingram on the edges, the Chargers lacked reliable pressure in 2019. After Bosa and Ingram, no one had as many as three sacks.

League-leading Pittsburgh had six players with at least three sacks.

"Yes, you've got to stop the run," Bradley said. "Yes, you've got to eliminate explosive plays. But you have to find ways to affect the quarterback ... We didn't do a good enough job last year in doing that."

In 2019, eight of the top 10 defenses in passer rating made the playoffs. The Chargers finished 23rd, one spot behind two-win Cincinnati. Chargers tight end Hunter Henry hauls in a touchdown pass over Redskins safety Deshazor Everett during the first quarter.

So, this offseason they've added nose tackle Linval Joseph, a 329-pound former power lifter who's expected to bring a new level of athleticism.

Joseph is replacing Brandon Mebane, who is four years older and an ex-team captain. On Wednesday, Bradley praised Mebane, particularly for his leadership. But the Chargers understand they need to find a push in the middle.

"We'll see if he can bring some more explosiveness, more of a penetrating-type mentality to that position," Bradley said of Joseph.

They also are counting on the continued development of defensive tackle Jerry Tillery, their first-round pick in 2019. Tillery was added in part because of the belief he could pressure the quarterback from inside.

Instead, his rookie season was mostly a difficult transition, especially in dealing with double teams, something Bradley said Tillery is attempting to combat by increasing his strength and size.

The Chargers also signed veteran cornerback Chris Harris Jr. and veteran linebacker Nick Vigil and used draft picks on linebacker Kenneth Murray Jr. (first round) and safety Alohi Gilman (sixth round).

Those moves should provide increased positional versatility and play-making among the defense's back seven spots.

After he joined the team, Harris said he was told the Chargers planned to shake up their defensive plans, which Bradley confirmed Wednesday.

Bradley said, if things fall into place, his defense will be able to play more man-to-man pass coverage, a sharp departure from recent seasons.

"We need to mix it up more," Bradley said. "[Playing man] I think lowers the quarterback rating. Generally, when you look at them [manto-man statistics] over the course of a year, if you don't overdo it, they have better numbers than zone."

PHIL McGEOGHAN

Chargers' Phil McGeoghan brings fight for racial justice to hometown with new program

By Jim Trotter NFL.com October 1, 2020

If there's one certainty about the popular HBO docuseries Hard Knocks, which chronicles the daily activities of NFL clubs during training camp, it is that the camera will always find colorful personalities like Chargers wide receivers coach Phil McGeoghan.

His presence jumped off the screen this summer, grabbing your attention the way a hammer does when it lands against glass. Intense and commanding during meetings with his players, he made his points with language often found in the dim, smoke-filled halls of a late-night comedy club

The words, which would draw the ire of the FCC if reprinted here, were salty enough to get him called out during the post-show. It was all in good fun, so McGeoghan -- who has coached at either the pro or college level for the past 14 years after a four-year career as an NFL receiver -- played along. He apologized to his children on social media for his potty mouth and pledged to donate an unspecified amount to a charity of his followers' choice for every bad word that was broadcast. Later, the Chargers organization joined in and committed matching donations to St. Jude Children's Research Hospital in what came to be known as Curses for a Cause.

It would not be the only time McGeoghan sought to turn a negative into a positive this August. Only days after watching replays of Jacob Blake, an unarmed Black man, being shot in the back multiple times by a Kenosha, Wisconsin, police officer, McGeoghan, who is biracial, fumed at another example of lethal force replacing due process in a situation involving police and someone of color.

Never one to run from a fight, he confronted some on Twitter who appeared to condone the actions of the officer, but quickly realized there was no "win" in that. He wanted to help produce positive change, but how?

Nearly three decades earlier, as an impressionable 14-year-old, he'd had his own bad experience with police, who stopped him and some friends for possession of alcohol as minors. Things took a turn for the worst and, McGeoghan says, he was beaten and demeaned by one officer, a memory written in bold ink in his mental diary, never to be erased or forgotten.

The Blake shooting made that moment fresh again. Something needed to be done, but what? He spoke to friends in western Massachusetts, where he grew up, then took to Facebook and posted a call to action to bridge the divide between police and the youth in communities around his hometown of Agawam, roughly 95 miles west of Boston.

"In an effort to develop and renew our relationships between our community and our law enforcement, I am pleased to announce we have begun initial discussions about a program named ALLY (Acknowledge, Listen, Learn, Youth)," he wrote. "I care deeply for our nation's youth and have dozens of close friends and family who are GOOD cops. We will bring our community together and be an example of what education, empathy and respect look like. This is a two-way street, and I will be working closely with both the Agawam High School Football team and the Agawam Police Department on a number of topics."

Then he spelled out the areas of focus:

- 1. Race relations and inclusion.
- 2. What to do if you are pulled over.
- 3. De-escalation training.
- Increasing (not defunding) our situational training, education and relationships in our community between Black and Brown people and law enforcement.
- Continue to demand justice and push for reforms that improve public safety and address systemic racism.
- 6. Fight for due process for all people.
- Show our children what great cops of all races are doing for us daily.
- Holding adults in positions of power accountable for these steps.
- 9. Provide ride-along and career days.
- 10. Have uncomfortable conversations.

"My heart will always be with you all in Western Mass," he continued. "To my family in Agawam and Springfield, I have not forgotten about you, I love you and I want to help. I was the victim of extreme police brutality, racism and undue process at the hands of one terrible, evil, racist, cowardly officer from the Agawam Police Dept. This encounter scarred me figuratively and literally. Although this happened in 1993, it still is in the forefront of my mind when I see Black and Brown people killed without due process.

"I can compartmentalize that as an isolated incident and accept that 99 percent of the police would never do that to another person of color. The problem is a lot of people are scared of the good cops, too. I am a man of action and I only know one way to live: be a person that makes your community better. I have friends and family that have been mistreated by police, I have friends and family who are GREAT policemen and women that would NEVER mistreat anyone. We are going to set an example of what a community can do with initiative, empathy, resolve and understanding. Seek solutions, be the change and treat everyone -- regardless of race, religion or sexual orientation -- the SAME!"

John Benjamin is the head football coach at Agawam High. He has seen and heard a lot over the years, but the phone call he received at 11 p.m. on a Friday last month will never leave him. McGeoghan was on the other end of the line, and it wasn't long before his passion had turned to tears as he explained not only what he wanted to do to bring about social change, but why he needed to do it.

Slowly, he began recounting the time he and a group of teenage friends, wanting to be cool and hang with the older kids, pulled up to a convenience store and slipped a few dollars to someone outside to buy them some beer. They didn't think twice about it. It was just something young people sometimes do when parents are out of town and a party is going down.

McGeoghan knew it was wrong, but young boys will be young boys. He planned to drink only two beers because that was all he could tolerate without throwing up. But he never got the chance because police pulled over the car. Things went from zero to 100 in the short walk from the patrol car to the boys' car. As McGeoghan remembers it, a gun was drawn on the driver and the boys were told to get out of the car.

McGeoghan said he was thrown against the car and handcuffed so firmly it broke his skin. Racial slurs followed. Frightened, McGeoghan didn't know if the officer was trying to scare him straight or was an actual threat. The answer came when they got to the precinct and the cop, according to McGeoghan, roughed him up in a cell.

"Honestly, it was one of the most powerful conversations I've ever had," Benjamin said. "It was the first time I had heard of it. I never expected that something like that could have happened in Agawam, but it did. And especially couldn't imagine it happening to a kid like Phil. He was a fantastic young man when he was in high school."

McGeoghan then began explaining what he wanted to do and asked if Benjamin could work with him to bring his players and their families together with police. He wasn't looking to place blame or pick a side. He wanted everyone to be willing to open their hearts and minds in an effort to see the situation from the other's vantage point.

Benjamin phoned the local police chief the next day -- the two are friends -- as well as some police officers he knows. They were all onboard. McGeoghan then used his hometown connections to arrange a call with Valdamar Brower, the head football coach at Springfield Central High. If he could get the two biggest football programs from the area to buy in, there was reason for hope.

Brower didn't hesitate. He found somewhat of a kindred spirit in McGeoghan. They shared a similar past in that both are biracial, both were local football stars who earned college scholarships and both went into coaching when their playing careers were over. And yet, McGeoghan also expanded Brower's understanding of how the unrest in the streets was weighing on young boys and men, particularly those of color.

"As a coach, I'm running a year-round football program and just kind of really focused on getting the guys to college, giving them a better situation and just making sure they're staying out of trouble and getting their bodies better with strength and conditioning," Brower said. "We were able to be with them and deflect a lot of that stuff, but this COVID situation really opened up a lot of things because we weren't able to be with the guys (in person) every day."

They communicated primarily over computers, and what Brower realized is that his players were more emotionally affected by what was taking place in the streets than he realized.

"They're angry. They're upset. Scared. There's a lack of trust," he said of his players. "All those kinds of emotions are taking place. It's very discouraging and upsetting to me because I really believe it's just the minority (of officers)."

With both coaches onboard, McGeoghan then turned to law enforcement. He had the group speak with Joe Gentile, president of the International Brotherhood of Police Officers in Springfield. What McGeoghan found is that local law enforcement had been attempting to build that bridge for years.

"But obviously with someone like Phil behind it, it's helpful to us and it will be helpful to the kids," Gentile said. "I only learned recently about his back story. I think it will lend a lot of credibility to what he's talking about and trying to do. I love his perspective in that as much as he had a negative interaction (with an officer), he has had a lot of tremendously good interactions and doesn't want to make it about one thing."

The thing about McGeoghan is that he applies that same passion we saw on Hard Knocks to his own life. When he tells his receivers, "No block, no rock" -- meaning, you had better block in the run game or there won't be any passes coming your way -- what he's really telling them is they have to go above and beyond. Which is why he didn't stop with contacting the police union. His next call was to the chief law enforcement officer in the region, Hampden County district attorney Anthony Gulluni.

Agawam has a population of just under 30,000 residents, while neighboring Springfield has just over 150,000. The area is big enough to be considered urban, but small enough that everyone seems to know each other, which is why McGeoghan didn't need to introduce himself when he reached out to Gulluni.

"We're about the same age -- he's about two or three years older than I am -- so I recalled his athletic successes from high school on," said Gulluni, who grew up in Springfield. "Initially our discussions were philosophical. We had two or three good, long conversations where we aligned on some important stuff that he's trying to do. (And) I'm trying to change things, trying to do some things differently, trying to provide opportunities to young people and certainly bridge a gap that has always existed between young people -- particularly young people of color and people in inner-city environments -and the police. We're both trying to change the paradigm between young people and people of color in general for the betterment of our communities."

The goal is to create opportunities where police and youth can interact, whether that's through ride-alongs, community functions or school events, with parents functioning as the glue that holds it together. Deepen the relationship. Amplify the conversations. Learn about each other rather than looking past each other. No one knows if it will work, but everyone agrees that doing nothing is not the solution. So McGeoghan continues to fight for change, his passion sometimes coated by his salty language.

"I think he can have a pretty profound impact," Gulluni said. "We understand that the messenger is important, so what we've tried to do is have young people talking to younger people. Have high school kids talking to middle-school kids. The message, as it's conveyed by someone with whom they can relate, resonates better when it's delivered. Now you bring the NFL shield to this discussion. Phil's got a profile here with a lot of people who remember his exploits as a high school athlete and going to the NFL. He brings that status. People are going to listen, and young people are going to listen.

This guy's got some credibility because that NFL shield comes with what Phil is trying to do. And he's got some experiences that are going to resonate. With what he's trying to do, it's not one side or the other — which has been problematic in some conversations. ... He's saying we're not going to stand on one side and look over at the other side. We're going to bring the sides together and show we can relate in many ways."

NASIR ADDERLEY

With Derwin James out, Nasir Adderley is ready to go

By Dennis Freeman News 4 Us Online September 5, 2020

The word that can best describe the Los Angeles Chargers as a team even before the 2020 NFL season gets underway could be resilience. That may be considered a little bit of hyperbole or high praise since the team has not even played a single down in the regular season.

But there is something to be said about the manner the Chargers has gone about their business in the middle of the COVID-19 pandemic, losing a future Hall of Fame quarterback, and having to speak out against the social injustice atrocities that have speed-dialed massive protests around the world.

Then there is the matter of moving into their new home (SoFi Stadium) in Inglewood. Throughout all of this, Chargers players and coaches have tackled each day with resolve. Instead of panic in the wake of multiple crises, the organization has been a consistent model of measuredness.

That determined outlook to overcome all hiccups and bumps in the road was challenged when Derwin James, the Chargers All-Pro free safety went down with a knee injury on Aug. 31.

"I think it's an incredibly unfortunate situation," Chargers second-year safety Nasir Adderley said. "I mean, DJ's my guy...You don't want to see injuries happen to nobody, but especially seeing it happen to a person like him. Everyone knows what type of player he is. But the person he is, the leader, mentor, and all that it was really hard to see, especially come off his injury last year. So, we're supporting him and being there for him any way that we can. The game is better when he's out there."

Life can be cruel at times. Sometimes there is simply no rhyme or reason to explain what life offers up. In the NFL, that mantra holds true as well

As a player on the top of the food chain when it comes to being a dominant force on the football field, James has seen the good as well as the bad.

The third-year defensive stalwart has ridden the high of a breakthrough season as a rookie and he has gone through a series of unfortunate events that have forced him to the sidelines and off the playing field.

After tearing up the league on his way to becoming an All-Pro safety in 2018, James was saddled with an injury that caused him to miss 11 of the 16 games played in the 2019 season. Speed-dial it to the 2020 season, and James was expected to be the same ferocious force on a very talented defense as he was back in his first season with the Chargers.

The chance for James to re-capture his on-field magic has come and went for this season. James, the Chargers announced, underwent successful surgery to repair a meniscus tear in his right knee.

James is expected to make a full recovery and be ready for the 2021 season. That's good news. However, the absence of James will be profoundly felt. Because he plays such an integral part in the Chargers' defense the news that James will miss the season before it even gets started is not something he nor the Chargers were prepared to hear.

"I'm sure everybody has heard the news about DJ (Derwin James). I spoke with him last night, late last night. He's home recovering. He's doing fine. Yeah, we're going to miss that young man," Chargers coach Anthony Lynn told reporters in a Zoom conference call. "We're going to miss for the season most likely. We have other guys on the team that's got to step up. But it's hard to step up and replace a young man like him with his intangibles. He's just as dynamic off the field as he is on the field. It's just unfortunate. We don't know why these things happen. The only thing that I can go back to is Proverbs 3:5 and 6: Lean not on your own understanding but trust the Lord in all your ways. That's always gotten me by, and I shared that with DJ. He's a man of faith, and if you pray, just keep him in your prayers."

The blow of losing James cannot be understated. But the Chargers may have already found their ram in the bush in the form of Adderley, whose football pedigree spells greatness. If he plays anywhere near the level that his cousin Pro Football Hall of Fame inductee Herb Adderley played at during his NFL heyday, the former Delaware star should be more than capable of handling his business.

Herb Adderley played nine of his 12 seasons in the NFL with the Green Bay Packers, played in four Super Bowls and earned five Pro Bowl nods. Listed at 6 feet and 206 pounds, Nasir Adderley is right at the playing weight of his older cousin which could work out well for him.

Now that doesn't mean the Chargers' draftee (No. 60) in the second round in the 2019 NFL Draft will have a bust in Canton, Ohio someday. It only means that the apple from the family tree didn't fall too far. With that said, Adderley could be the one to step into James' shoes. Those are some really big shoes to fill.

Lynn believes Adderley is capable of stepping up if he is called on to be the one to take James' place as the team's starting free safety.

"Whether he's ready or not, if that's the direction that we go he's going to have to be ready," Lynn said. "I have a lot of confidence in our secondary coaches to get him ready to play."

It's not a given yet that Adderley will be given the starting nod, not will free-agent free safety Earl Thomas looking for a home during the 2020 season.

"We're going to look at all options," Lynn said. "We'll take a look at all options."

Once the smoke clears from all the rosters cuts Lynn and the team will be making on their way to solidifying a 53-man roster, Adderley should be standing with the rest of the secondary talent the Chargers already have in place. That includes shutdown cornerbacks in Casey Hayward Jr. and Chris Harris Jr. Throw in veterans Rayshawn Jenkins, Desmond King, Michael Davis, as well as rookie Alohi Gilman (Notre Dame).

But with training camp, nothing is really for certain until that last roster spot has been claimed. In the case of Adderley, he is confident that his offseason preparation has put him in a position to have a great season.

"As far as me being ready for my opportunity, I've prepared and I trust my preparation," Adderley said. "I'm confident wherever they want to put me, whether that's free safety, strong safety, nickel. Coach (defensive backs coach Ron) Milus does a great job of making sure we're versatile and learning every single position."

One reason why Adderley feels he's ready to take on all-comers this season is the fact that he is doesn't have any nagging injuries weighing on him

"It's really a blessing just being out here," Adderley said. "I haven't been healthy, fully healthy for a while, just going back to my Grade 3 ankle sprain I had in college right into the hamstring that kept lingering and lingering and getting worse. I'm just thankful to be out here and I'm just not taking any day for granted."

Nasir Adderley on Opportunities and "Not Taking Any Day for Granted" in 2020

By Hayley Elwood Chargers.com September 2, 2020

The Bolts announced on Wednesday that Derwin James had successful knee surgery and will be placed on Injured Reserve.

While the situation is tough, and head coach Anthony Lynn said it'll be hard to replace James given his intangibles, it's an opportunity for younger players to step up.

One of those younger guys is Nasir Adderley.

The former second-round pick of the Bolts is feeling confident in approaching whatever comes his way in 2020.

"I'm prepared and I trust my preparation," Adderley said. "I'm confident wherever they want to put me, whether that's free safety, strong safety, nickel. Coach Milo (defensive backs coach Ron Milus) does a great job making sure we're versatile and learning every single position."

The former Blue Hen had a standout career at Delaware amassing 64 tackles, 22 passes defensed, 11 interceptions and four forced fumbles in four years. Additionally, he led the team in interceptions (four) and passes defensed (seven) his senior season.

Unfortunately, a nagging hamstring injury bothered Adderley his rookie year with the Chargers and he was placed on injured reserve in Week 8.

But it's been a long journey back and now fully healthy, he's appreciative of being able to play the game he loves without limitations.

"I was just telling some of the coaches, it's really a blessing just being out here after how long because I haven't been fully healthy for a while just going back to my grade-three ankle sprain I had in college and right into the hamstring that kept lingering and lingering and getting worse," he said. "I'm just thankful to be out here and I'm not taking any day for granted."

Back at the 2020 NFL Scouting Combine, Lynn called 2019 a "redshirt year" for Adderley and was hopeful that sitting out gave him a chance to learn from the veterans. Ask Adderley about 2019 and he'll tell you that the mental reps he took coupled with the veteran guidance he gained helped him tremendously.

"Being off the field was really hard for me 'cause I didn't miss any games my college career. One of my teammates from back in college he told me, when you're off the field, it's a great time to engage mentally and those mental reps could be crucial. I see them benefitting me on the field now ... Especially last year just being around guys like DJ (Derwin James,) Rayshawn (Jenkins,) Desmond (King,) those guys can play anywhere and they taught me a whole lot and I love plaving with these guys."

Even defensive coordinator Gus Bradley noted a shift. As it goes, the biggest jump a player should take in the NFL is from year one to year two, and with Adderley saying that the game has "slowed down a lot," it seems 2020 will be predicated more on doing and not as much on thinking.

"Nas, he's done a really good job," Bradley reflected. "Just his mindset is changed, how he approaches the game. Those things that he's doing and he's showing up on the field in a consistent effort, he's caught our eye. We're fortunate to have a guy like that (who has) really taken a big step from where he was last year to this year."

'Better than I've ever been': A Q&A with Chargers safety Nasir Adderley

By Daniel Popper The Athletic August 24, 2020

Chargers safety Nasir Adderley went nearly two years without feeling fully healthy. It started with a high ankle sprain in his senior season at Delaware in the fall of 2018. Then came a hamstring injury he suffered while running the 40-yard dash at his Pro Day in spring of 2019 — an ailment that lingered and worsened throughout the early stages of his rookie year with the Chargers before he was placed on injured reserve in late October.

It was a nightmare of a debut season for the Chargers' 2019 second-round pick, one mostly spent searching for answers. But he has returned for Year 2 with a clear head — confident and ready to prove, finally, that he can play in this league.

I caught up with Adderley to discuss his frustrating 2019, the hamstring injury that derailed it and why he is so excited about his future with the Chargers.

What were your primary goals heading into this offseason?

Coming into this offseason, my goal was just to be healthy. I had a pretty tough two years, just with the high ankle sprain I had and then finally recovering from that, and then just dealing with that hamstring ever since. Pretty much, I just wanted to learn and understand what was really going on, so I've done my own research, reached out to many different doctors and stuff like that, just to figure out what was going on. I just wanted to truly learn about my body.

And so what did you find out through all that research?

So following the season, I actually learned — they told me I had a split in my tendon. So it's not like a traditional hamstring strain. Because I had a hamstring strain before in college, and I was back in like two to three days. So I understood that this was different, and it was hard. I'm not going to lie to you and act like it wasn't extremely frustrating. So basically, I had a split in my hamstring tendon, and it was called hamstring tendinosis, and it's pretty much when your tendons are overworked. Just given the type of person I am, I kept pushing it and and pushing it trying to be out there, and it ultimately ended with me going to IR.

Just how frustrating was last season for you?

The biggest thing that was the frustrating part for me was people not knowing the type of person I am. Like, if I can be out there, I'm going to be out there. I understand soreness. I understand all that. I played through a whole bunch of different stuff. But I think the most frustrating thing was people thinking it was a normal hamstring strain, but in reality that wasn't what it was. So I think that was the biggest thing I had to deal with. But I've moved on, and it's a new year. I feel healthy and better than I've ever been, even in college. So I'm just excited to move forward and get better each day.

What was the process like getting healthy in the offseason? Was it just a matter of giving yourself some rest, or was there more to it?

That was the determining factor, because I tried a whole bunch of different stuff while I'd been dealing with it. And once I was actually able to sit down and let it heal, I felt a lot better. And I got a PRP (platelet-rich plasma injection) done. So pretty much, in your tendon, you don't have a lot of blood flow in that area, and that's why it takes longer for it to heal than a normal hamstring strain. So the PRP pretty much takes your blood and then puts your blood into that area to stimulate the healing process. So we did that, and that actually felt really good. It was really sore and stuff like that, and was still giving me a bunch of pain. It got to a point where I couldn't even squat comfortably. It was hard because I'd never really dealt with injuries to that extent. I would even say that was worse than my Grade 3 high ankle sprain. But I'm grateful I was able to overcome that. It feels good to be back out here. It's been a long time since I've been healthy and able to actually be myself on the field.

Just to get into that a little more, how exciting is it to finally be on the field and healthy? You seem like a different player, just from watching you in practice.

Man, it's an incredible feeling. Even just stepping out here is a blessing. Just being around the guys I'm with, getting coached by these coaches, I'm learning a lot, I'm getting a lot better each day. I'm not satisfied, but I'm comfortable in the sense of, I feel like I can be myself on the field. You know what I mean?

Obviously, there are a lot of moving pieces in this secondary. You've been in that free safety role with the second team. You've been playing a little bit of nickel with the first team. Where do you see yourself fitting in? And also, how big is having that versatility?

I learned versatility is key. I learned that at an early, early age, like in college, just being able to even start off as a corner and even having the background as a safety and even playing nickel, that helped me get to where I am now. Even guys like (former Chargers defensive backs) Adrian Phillips and Jaylen Watkins, guys that moved around, you see the type of production and the stuff they do. So that's one of the biggest things I took from last year. I'm confident in my ability to play wherever, so wherever the team needs me, that's what I'm going to be willing to do. We got a lot of dogs back there, and I know we can make a bunch of plays. And so I'm excited to play alongside those guys, wherever that may be.

How comfortable would you be, hypothetically, at outside corner? I know you haven't gotten any reps there in camp, but you did play there in college.

I'm confident playing anywhere. Obviously, it's going to take some additional learning and just diving into the playbook. That's something, going into Year 2 especially, I'm just trying to focus on other positions and knowing where my help is and what this guy is doing and why we're doing it. That's the biggest thing I learned from just going in from Year 1 to Year 2, just to promote that versatility. If you looked at last year, we had a lot of guys move around and play different positions, and that's only going to make us a better unit.

We got to talk to defensive coordinator Gus Bradley, and he specifically mentioned how you seem more mature this year. What went into that maturation? How much of it was just enduring what you did in 2019?

I just moved on. It was incredibly frustrating. So I pretty much just came in and said, last year is last year, and I'm going to leave that at that. And I'm just going to focus on this year and being the best I can be and be the best teammate I can and just helping out in any way I can. I've been diving in the playbook a lot, too, especially during the offseason. I just wanted to make sure that whenever my opportunity does come, I'm going to be ready, for sure.

JOEY BOSA

Chargers' Joey Bosa more concerned with getting wins than setting records

By Shelley Smith ESPN.com December 2, 2020

Rest assured, this has been a couple of tough days for Los Angeles Chargers DE Joey Bosa.

Not because of aftershocks from the concussion he suffered in the Chargers' stunning 31-30 loss to Denver Nov. 1, one of many heartbreaking, one-score losses the Chargers have suffered. Those were bad enough that he wore special glasses to block out the sunlight.

No, these were aftershocks from the best game he played all season -- a career-high three sacks, six total tackles for loss, five quarterback hits, a pass defensed and a fumble recovery. Bosa was the first to record such a stat line since tackles for loss were first tracked in 2008.

He became one of three players in NFL history to record three sacks, five QB hits, a pass breakup and a fumble recovery in the same game, joining James Harrison (2007) and Justin Houston (2013).

But Bosa's heroics weren't enough to get the victory, as the Chargers fell 27-17 to the Buffalo Bills to drop to 3-8 on the season. That record -- not his historic day and not passing Hall of Famer Junior Seau for fifth on the Chargers' all-time sack list with 47.5 -- is what was eating at him in his postgame Zoom interview. He twitched, he stretched, he looked agitated even as he politely answered questions from reporters.

"It sucks," he said simply.

And he knew the nearly five-hour flight back to Los Angeles was going to be even worse and then some.

"I know I'm going to wake up tomorrow and feel like s---," he said. But he also said being miserable is not an option, nor is it for his team, which has lost seven one-score games this season and lost four times after holding a double-digit lead.

"Not gonna happen on my watch," he added.

Bosa is the heart and soul of the Chargers' defense. When he was out against the Las Vegas Raiders and Miami Dolphins due to being in the concussion protocol, the defense lacked the big-play spark.

"He works hard," Chargers coach Anthony Lynn said. "Joey was playing early on with 2-3 different injuries we didn't even know about. He was playing through it, wants to be out there with his teammates and help us win. I love how professional he is; he gets his body right and gets back out there. He makes a difference."

That responsibility a lot to lay on a 25-year-old out of Ohio State, who has 7.5 sacks, 14 tackles for loss and 23 QB hits in nine games. Bosa was the third overall pick in the 2016 draft and was named AP defensive rookie of the year that season.

He has been a bright spot on a defense in sore need of one. And he's been a bright spot for his 23-year-old brother, Nick, who tore his ACL in week two this season after a banner rookie season of his own in 2019 after being drafted No. 2 overall by the San Francisco 49ers. Nick Bosa has been bunking at Joey's Orange County home with frequent visits from Mom, Cheryl, and Dad, John -- a first-round draft pick by the Dolphins in 1987 -- complete with home cooking.

But this week is different. This week is hard. Especially with Pro Bowl teammate Melvin Ingram III out with a knee injury. The two make up a dynamic force, but have only been on the field together in five games this season.

"I really, really wanted to pull that one out," Joey Bosa said of the Buffalo loss. It's just hard to feel excited about a tough game like that."

Bosa said he thought the game would turn once the defense forced three turnovers in seven minutes spanning the end of the third quarter and start of the fourth. But the Chargers were only able to get three points off those takeaways.

"Everyone is pretty upset," he said. "We knew it was a big game if we were to make a big push at the end of the season."

Bosa signed a five-year, \$135 million contract extension over the summer after recording 19 sacks in his first 20 career games. Life is not so tough.

If only the Chargers could win.

"We can't be depressed, hang your head," he said. "It should hurt, it should suck. But guys aren't going to mope around ... we will pull together ... It could be a long rest of the season of guys start shutting down."

With a home game against the New England Patriots next (4:25 p.m. ET Sunday, CBS) followed by games at home against the Atlanta Falcons, at Las Vegas, at home against the Denver Broncos and at the Kansas City Chiefs, they can't afford to shut down. Bosa said he won't allow it.

"It starts with me having a good attitude tomorrow," he said on Sunday.

After a long plane ride home to mull everything over.

For Joey Bosa, 'It Means the World' to Stay in Powder Blue

By Chris Hayre Chargers.com August 4, 2020

Joey Bosa waited for his phone to ring from the team hotel parking lot last Tuesday, his bright blue car out of sight from those who would notice it

The deadline for Chargers veterans to report to 2020 training camp was drawing closer, but Bosa's agent was about to deliver him big news: The Pro Bowl defensive end would be staying in powder blue for the foreseeable future.

"It was hard to contain my emotions coming in there getting [tested with] the swab," he said. "It helped that I had a mask on, probably, because I had a smirk underneath my mask walking in there"

It became official last Saturday: Bosa signed a multi-year extension with the Chargers, a reward for being one of the elite pass rushers in the NFL over the last four years. The 25-year-old will anchor a talented Los Angeles defense for the next several seasons. He'll also have a big say in the team's quest for a Super Bowl championship.

"For them just to believe in me and to want me to be a part of their team and to be kind of the face of the team for the next six years, it means the world," he said.

In four seasons with the Chargers, Bosa has 40 sacks, 53 tackles for loss and 82 quarterback hits – top ten in each category since 2016. Only Rams defensive tackle Aaron Donald (1.98) has hit the quarterback more on a per-game basis than Bosa (1.60) during that time.

Together with fellow defensive end Melvin Ingram, the two have combined for 72.5 sacks since 2016. Only the Vikings' duo of Danielle Hunter and Everson Griffen have had more sacks (83). The Chargers also added to the defense this offseason with the free-agent acquisitions of cornerback Chris Harris Jr. and defensive tackle Linval Joseph.

Perhaps most intriguing, though, is what Bosa and 24-year-old All-Pro safety Derwin James are capable of together for an entire season. The two have only shared the field for 12 regular-season games the past two years.

"I'm just excited to see what these guys can do," Bosa said. "We missed Derwin a hell of a lot last year for a big part of the season. So, hopefully knock on wood we all stay healthy out there, and I think if we get that group out there together it's going to be dangerous."

For the next five months, at least, Bosa will spend nearly every day with his football family, knowing he won't be leaving the franchise he was drafted to any time soon. It's what made last Tuesday's phone call with his immediate family so special.

"I think the best moment for me was when I got that call from my dad," Bosa said. "A lot of screaming. A lot of colorful language, but it was a great moment. ... Really that's what means the most to me, to make my family so proud."

Joey Bosa went from stressful car wait to longlasting Charger

By Gilbert Manzaro Orange County Register August 3, 2020

Joey Bosa was under stress last week when his agent and the Chargers were approaching the final hours for striking a deal in time for the first day of training camp. Bosa's father, John, felt the brunt of the jitters.

"All right, calm down," the Chargers' star pass rusher recalled telling his father. "We'll have a good conversation later, hopefully."

The younger Bosa was right. He agreed to terms on a five-year, \$135 million contract extension, but instead of calling his father to deliver the life-changing news, he jumped out of his blue car and hustled to the Irvine hotel where the Chargers were having their training-camp checkins and coronavirus testing.

Bosa made it with a few minutes to spare and hid a story-telling smirk underneath his black face covering.

The real story transpired outside the hotel where Bosa's car was parked. He waited there for about 10 minutes before his agent Brian Ayrault told him it was OK to go inside. Besides the hidden smirk, Bosa contained the emotions that came from receiving a record-setting contract and was tested for the first time this season.

"Got the swab and walked out," Bosa, who has since signed his contract, told reporters Monday in a Zoom news conference. "After that, a rush kinda came over me and made the calls to my narents."

"Best moment was when I got that call from my dad. A lot of screaming. A lot of colorful language. It was a great moment in the car. I was telling him, 'Stop, you're making me cry,' driving home. I was gonna crash, but it was just a great moment."

It's unknown if Bosa would have entered the hotel parking lot without the good-news call from his agent, but luckily for him and the Chargers, the worst-case scenario of a contract holdout didn't transpire.

"I don't have to worry about that," Bosa said.

John Bosa, a former Miami Dolphins defensive end, can now exhale until his younger son, Nick, is eligible for a contract extension in two years. Nick Bosa is already recognized as one of the best defensive ends in the NFL after a memorable rookie season with the San Francisco 49ers in 2019.

"He has his sights set on breaking that (contract) record very soon, which is awesome to be able to say that's even possible," Joey Bosa said about his brother.

Bosa knows his record-setting contract, which includes \$102 million in total guarantees, the most ever for a defensive player, won't stand for long, but he's just happy to reset the edge-rusher contract market and did it without the mess that came from his rookie-contract negotiations.

In 2016, Bosa missed his first training camp and didn't join a practice until Aug. 30 after a tedious contract dispute with the Chargers regarding guaranteed money.

"I think my holdout my rookie year could also have a part to play in it," Bosa said for why there was an emphasis in getting his extension done before training camp. "They know that I know what I bring to the team and I know my own value. ... I think they've seen the body of work I put in, and I don't think either of us wanted to butt heads, and I certainly didn't want to go anywhere

"I'm super happy here and I'm super happy with this team. (I'm) pumped for the coaches that I have."

Bosa, however, had his doubts about agreeing to an extension before the fifth and final year of his rookie contract. He said there wasn't a lot of dialogue between his agent and the team this offseason because of the uncertainty surrounding the season. Once the league and the NFL Players Association agreed on a deal for playing this season amid a pandemic, that's when negotiations heated up.

"Probably a few days before that, I would have said no way," Bosa said about getting a deal done, "but (last) Tuesday, things were moving pretty fast, and I think we both just wanted to get a deal done. We wanted to focus on the season ahead of us. Until the last few hours, I really didn't know. Even until the last 30 minutes, I didn't know.

"But just to be able to get it done before the season and not have any of that hang over my head or worried ... for it to be such a great contract and record breaking in all aspects, it's pretty shocking."

Bosa thanked the Spanos family for making him the defensive face of the franchise for the next six seasons and credited general manager Tom Telesco for being influential in striking a new deal before training camp.

Now, one of the premier edge rushers in the NFL can focus on helping his star-studded defense, which includes Derwin James, Chris Harris Jr., Casey Hayward and Melvin Ingram, dethrone the defending AFC West and Super Bowl champions, the Kansas City Chiefs.

Chiefs star quarterback Patrick Mahomes recently signed a massive contract that will keep him tied with the Chargers' division rival through the 2031 season. Telesco and the Spanos family can now take some comfort in knowing Bosa will be around for at least six of those years to chase him around.

It's been a strange offseason, but Bosa was on the field Monday for the team's first full workout of training camp. He was reminiscing with rookie defensive end Joe Gaziano about his first game with the Chargers in 2016 against the then-Oakland Raiders.

Many more games to come for Bosa and the Chargers.

The Chargers gave Joey Bosa exactly what he deserved

By Daniel Popper July 28, 2020 The Athletic

As of 4:50 p.m. Tuesday, Joey Bosa was nowhere to be found. The Chargers' COVID-19 testing window for veteran players, at their team hotel in Irvine, Calif., was closing in 10 minutes. It was no secret that Bosa was in search of a new contract, so his absence in that moment, with the clock ticking, seemed to speak volumes.

Two minutes later, Bosa arrived for his test at the Irvine Marriott. He spoke three words into the camera of the Chargers' social media team: "I made it."

He could have been speaking literally — as in, he made it to training camp. Or he could have been speaking figuratively – as in, he made it as the highest-paid non-quarterback in the history of the NFL.

Because less than two hours after Bosa reported, news broke that he had agreed to a gargantuan contract extension with the Chargers. The agreement was first reported by ESPN and was confirmed later Tuesday by the Chargers. ESPN reported that the extension is worth \$135 million over five new years, including \$78 million fully guaranteed at signing.

The contract has an average annual value of \$27 million. That is a record for a defensive player, beating out Myles Garrett, who signed a five-year, \$125 million extension with Cleveland this month. That is also important because Bosa has proven, through his production, to be at least as good a player as Garrett, if not better. He deserved at least a contract that valuable.

The money guaranteed at signing — \$78 million — also is eye-opening because it means Bosa will be receiving a sizable signing bonus, or money up front, in a time of substantial financial uncertainty, not just in the NFL but around the country and world. Still, we have to wait for the particulars of the deal to surface before we can determine how it affects future salary-cap hits and how much cash Bosa is actually receiving upon signing. For now, it appears Bosa will play the 2020 season on his fifth-year option — \$14.36 million — and his extension will start in

The important thing, for now, is this was a deal the Chargers absolutely had to get done. They passed on giving Melvin Gordon the contract extension he was looking for last offseason, largely with Bosa's extension in mind. Not paying a running back is one thing. Not paying a 25-year-old player at a premium position — edge rusher — is another.

I've detailed the statistics over and over again this offseason to show just how good Bosa has been in his first four seasons. He is one of only 11 players since the NFL started keeping sacks as an official stat in 1982 to total 40 sacks in his first 51 games. Four of those 11 players are in the Hall of Fame. Von Miller is a fifth who will get to Canton when he retires. Bosa is in elite company.

Perhaps more importantly to this contract, Bosa proved himself this past season as a fully rounded player. He missed more than half the season in 2018, but he returned in 2019 to put up huge numbers — 11.5 sacks, 20 TFL, 31 QB hits — in 16 games. He was remarkable both as a pass rusher and a run defender and often was the best player on the field for either team.

Bosa, on more than one Sunday, single-handedly kept the Chargers in games.

He is worthy of this contract in every way, shape and form. The Chargers, to their credit, gave him exactly what he was looking for — and, frankly, what he had earned based on Garrett's market-setting deal.

In classic Tom Telesco fashion, the Chargers general manager kept this close to the vest on a Monday Zoom call with reporters. He claimed to have not heard from Bosa's camp. Several times, he told reporters he did not want to discuss any contract negotiations. He didn't appear like a personnel decision-maker on the verge of inking a career-defining contract.

Credit to him, really.

Telesco did provide a hint, though, when he said he felt the Chargers were "set up pretty well for 2021 no matter what happens." That's even with some lingering uncertainty over what the salary cap will be next season, after COVID-related lost revenues.

Telesco has the ability to finagle his cap sheet — despite the possibility of the cap ceiling dropping to \$175 million next season — because of how many players are slated to come off the books after this season, including Melvin Ingram, Keenan Allen, Hunter Henry, Mike Pouncey, Tyrod Taylor and Denzel Perryman, who account for six of the nine highest cap hits in 2020, according to Over The Cap.

Telesco also has his hopeful 2021 quarterback starter, Justin Herbert, on a rookie deal, adding to the space he has to work with, even in a worst-case scenario. All that made this Bosa extension possible. At the same time, the deal will make it more difficult for the Chargers to keep all of those previously mentioned free agents next season.

But that's that nature of the NFL.

It comes down to this: The Chargers were in a position to get this done. They did. And now they will keep Bosa with the team for six more years.

A win for everyone involved.

BRYAN BULAGA

For Bryan Bulaga, a fresh start with Chargers — and, he insists, no hard feelings toward Packers

By Jason Wilde Wisconsin State Journal March 25, 2020

GREEN BAY — Bryan Bulaga will not be taking up surfing. As excited as he and his wife, Abbie, and the couple's two children are about their impending California adventure — whenever that actually begins — and his new job as the Los Angeles Chargers' starting right tackle, he has no intention of riding the waves of the Pacific Ocean or learning how to keep his 6-foot-5, 314-pound frame balanced atop a JS or O'Neill board

"There's no way. No way," the now ex-Green Bay Packers tackle said with a laugh during an interview Tuesday on ESPN Wisconsin. "I'll still golf, but I don't know about the surfing. I don't think those two things would mix well — me and surfing."

Bulaga does believe he and the Chargers will be an excellent fit, however, even though he's a tried-and-true Midwestern guy who grew up outside of Chicago, went to college at lowa and spent his first 10 NFL seasons in Green Bay. And he's excited about a new challenge with a new team — but with a familiar offensive line coach — after the Packers made it clear to him they were going to go in a different direction at his position.

That same day, Bulaga said the Packers reached out and let him know they appreciated all he'd done during his decade with the team — from helping the Packers win Super Bowl XLV as the youngest player ever to start a Super Bowl, to overcoming a myriad of injuries to anchor the line, to becoming an elder statesman and mentor as other veterans moved on — but had decided not to bring him back.

The Packers then quickly moved to sign ex-University of Wisconsin lineman Ricky Wagner, who'd been cut by the Detroit Lions, to a far less pricey two-year, \$11 million deal (\$3.5 million signing bonus) to serve as Bulaga's replacement in the lineup.

"There was some communication on the first day of the tampering period. I think from that point, we both kind of knew we were going to be going separate ways," Bulaga said. "I don't want anything to come off negative towards Green Bay because it really wasn't that at all. It was moreso that, 'Hey, this is our situation, and this is kind of the direction we're going to go. The organization made a decision and that's what they went with. Obviously, the move they made Monday early during the tampering period showed which direction they were going to go.

"I think we had a pretty good idea this could be the direction it was going to go early on. I wasn't shell-shocked or totally caught off guard. I wasn't blindsided by it. I wish everyone there well. I hope (the Packers) have a great year this year. I still have a lot of really good friends that I want to see do well and succeed and have good success."

Bulaga had an inkling he wasn't in the Packers' plans when Condon didn't hear from the club after the team's season-ending loss to the San Francisco 49ers in the NFC Championship Game on Jan. 19.

"That's the way this thing goes. Business decisions get made," Bulaga said. "That's life in the NFL."

For Bulaga, the transition to a new team will be helped by reuniting with offensive line coach James Campen, who joined Chargers head coach Anthony Lynn's staff earlier this offseason after spending the 2019 season with the Cleveland Browns. Campen was Bulaga's line coach in Green Bay from his rookie season in 2010 through the 2018 season before new coach Matt LaFleur opted to hire Adam Stenavich and part ways with Campen.

Not only was Campen vital to Bulaga's development, but he also understands what the now 31-year-old needs in terms of his practice schedule to stay healthy and sharp with limited work during the week.

"Personally, for me, from a football standpoint, and in my career, that was a big sell to me," Bulaga said of playing for Campen again. "Because of the relationship I have with Coach Campen and being under his tutelage for nine years, and the relationship that we've built, and him understanding the type of player and the type of guy I am. But also, where I'm at (in my career), the maintenance we need to do and what I'll need day-in and day-out in practice.

"That was a big sell to me. Obviously, going to an unfamiliar place and having a familiar face there was a big deal for me. Abbie is really good friends with Coach Campen's wife, so it's a good situation, for sure."

Bulaga said experiencing the transition from excoach Mike McCarthy and his staff to LaFleur and a new offensive system — including a different run-blocking system that relied more heavily on zone schemes — will benefit him as he starts over with a new team.

"I'm excited about it — getting to know a whole new set of guys and building new relationships, experiencing that," Bulaga said. "I've had the same locker for 10 years in Green Bay. It's been the same thing for the last 10 years, so being able to get into a new locker room and get to know new people, yeah, it's a little nervewracking. You want to make sure you fit into the culture that coach Lynn has built out there. But also, for me, just making sure I perform at the highest level I can. When you do that, you'll fit into the culture fine.

"Everyone likes to win. That's the whole point of this thing. With Coach Campen in his first year there too, him and I will be getting to know the pulse of that o-line room together. It's a matter of getting there and getting to know these guys and trying to get on the same page as them as quickly as possible. I kind of felt that way this last year with Coach LaFleur coming in and bringing in a new scheme. Yeah, the guys were the same, but it was a whole new experience learning a new offense and getting comfortable with that. I do have a little experience and the transition in Green Bay to bring out to L.A."

With Bulaga moving on and veteran defensive back Tramon Williams still unsigned, it's possible the Packers will enter the 2020 season with only two holdovers from their Super Bowl XLV-winning 2010 team: quarterback Aaron Rodgers and kicker Mason Crosby. Bulaga mentioned them, as well as left tackle David Bakhtiari, center Corey Linsley, fellow offensive linemen Billy Turner, Elgton Jenkins and Lucas Patrick, and a host of support staffers (equipment staffer Tim Odea, athletic trainers Bryan Engel and Nate Weir) as those he'll miss from his time in Green Bay.

At the same time, he's eager to get started with the Chargers — despite the uncertainty created by the COVID-19 pandemic that has him staying at his offseason home in Florida for the foreseeable future.

"There's absolutely no hard feelings. I had a great 10 years in Green Bay. I loved my time there. Met a lot of great people. A lot of great friendships I'll have for a lifetime," Bulaga said. "That's the way it goes. My wife and I are pretty excited about this new chapter. Heading out west — whenever we get to head out west — we're excited about it. This is going to be something totally different than what we're used to. A definite change of pace but it's something we're definitely looking forward to and I'm ready to experience what the West Coast has to offer.

"But those guys that you're with day in and day out and they're pretty much family because you see them more than you see your family, those are the types of things you miss. Those relationships, it's not that I'm going to replace them, I'm just going to build some new ones. I won't forget my guys in Green Bay."

TEVAUGHN CAMPBELL

Chargers' Tevaughn Campbell makes Canadian history with pick-six

By Gilbert Manzano Orange County Register November 24, 2020

Chargers cornerback Tevaughn Campbell had a short walk into the end zone on Sunday against the New York Jets, but there was nothing brief or easy about his path to the NFL.

Campbell only needed to waltz 6 yards after he intercepted quarterback Joe Flacco's pass intended for Jamison Crowder in the first quarter of the Chargers' 34-28 win at SoFi Stadium.

"It looked easy," Campbell said, "but it was definitely something we practiced all week. I seen the look in practice, so I kinda anticipated it"

Campbell, 27, spent four seasons in the Canadian Football League dreaming about making those kinds of plays in the NFL. It was Campbell's first career interception and touchdown in the NFL – and he did it against his former team.

Campbell joined the Jets in 2019 on a reserve/future contract after leaving the Canadian Football League. But he didn't play his first NFL regular-season game until Week 3 of this season against the Carolina Panthers.

"I definitely had a dream and that was to get to the NFL," said Campbell, a native of Scarborough, Canada, near Toronto. "I spent four years in the CFL trying to pursue that dream and thank God I made it here."

The Chargers signed Campbell to their practice squad after he was released by the Jets last season. He was waived a handful of times by the Chargers before making his debut in Week 3.

Campbell worked his way from practice squad player to backup defensive back to starting slot cornerback for the Chargers this season. He became the starter because the Chargers traded Desmond King to the Tennessee Titans and Chris Harris Jr. is nursing a foot injury while on injured reserve.

But Chargers coach Anthony Lynn said Campbell earned his starting role by improving every week since seeing a surge in snaps in Week 8 against the Denver Broncos. Campbell had a season-high 57 defensive snaps against the Jets.

"This young man is just getting better every single game," Lynn said. "He hadn't played a lot of American football, so I like what he's doing and I like how (defensive backs coach) Ron Milus is developing this young man.

"The more football he plays, the better his football instincts is going to be. And you're going to see him make more of those plays."

Campbell became the first Canadian-born defensive player to score a touchdown for the Chargers, according to Elias Sports Bureau. Overall, he was the first Canadian to score a touchdown for the Chargers since wide receiver Ryan Thelwell in 1998.

Campbell is only the second Canadian to play cornerback in an NFL game in the past 50 years, according to the Toronto Sun. The other Canadian cornerback was Davis Sanchez, who played for the Chargers in 2001 and 2002.

Campbell said he hadn't played slot cornerback in his career before this season. He played college football at the University of Regina in Saskatchewan and was drafted by the Calgary Stampeders in the third round of the 2015 CFL Draft

"It was definitely different," Campbell said of playing slot corner. "It was definitely a different position, but we worked on it in training camp. We worked on it all year, so I kinda filled in where I needed to."

Lynn said Campbell will remain in the defensive backs rotation after Harris returns from injured reserve. Harris is close to returning to the active roster, according to Lynn.

"Chris will play the nickel," Lynn said Monday, "but Tevaughn will be on the field at some point."

Toronto's Tevaughn Campbell presses closer to NFL history as a Chargers cornerback

By John Kryk Toronto Sun October 4, 2020

The most difficult position to master in all of sports, many say, is quarterback in the NFL.

Whether or not that's true, the next most difficult in the NFL is cornerback. That's the position on defence where muscular, average-sized but supremely athletic speedsters cover opposing team's wide receivers.

While dozens of born-and-raised Canadians have played in an NFL game over the past half-century — most frequently along the offensive or defensive line, or as kicker — Tevaughn Campbell of the Los Angeles Chargers on Sunday might have his best chance yet at becoming only the second Canadian since the '60s to take NFL snaps at 'corner.'

"This is something I've been trying to get to my entire life," Campbell, a native Torontonian, told Postmedia on Thursday in a phone interview from Los Angeles.

If he does dress for the Chargers' game at the Tampa Bay Buccaneers, and does get some reps at cornerback, you know which quarterback Campbell would face, right?

Yup. Tom Brady. Welcome to the NFL.

The only other Canadian to crack an NFL roster at corner since the '60s is Davis Sanchez, with the then-San Diego Chargers in 2001 and 2002. (Pro-Football-Refence.com lists Concordia speedster Mark Montreuil as a cornerback drafted by the Chargers in 1995, but he played safety in three NFL seasons.)

The six-foot, 200-pound Campbell is a former University of Regina football and track star, and an ex-CFLer.

Now 27, Campbell was born and raised in eastend Toronto. Specifically, in Scarborough Village. He attended St. Boniface Catholic School through Grade 8, Jean Vanier Catholic Secondary School from Grades 9-11 and Sir Wilfrid Laurier Collegiate Institute in Grade 12.

He played only club football, with Scarborough Minor Football Association and Toronto Thunder of the Ontario Varsity Football League.

From there, in 2011, Campbell was off to the University of Regina. He played on a Rams defence that featured future NFL defensive linemen Akiem Hicks (a native Californian now starring with the Chicago Bears) and fellow Torontonian Stefan Charles, who from 2013-16 played with the Buffalo Bills and Detroit Lions and now is under contract with the CFL's Edmonton Eskimos.

Charles was Campbell's first roommate at U of R, and the mild-mannered big man proved a helpful mentor.

Campbell not only played defensive back with the Rams through 2014, but returned punts and kickoffs too. He turned pro in early 2015. Despite setting a new electronically timed record in the 40-yard dash at the CFL National Combine — in a crazy-fast 4.36 seconds — the CFL Scouting Bureau rated Campbell as only the No. 15 Canadian prospect in its final 2015 pre-draft rankings. It's uncommon for any Canadian prospect not ranked in that bureau's Top 10 to score an NFL rookie-camp tryout after not being drafted south of the border, but Campbell did — twice. Neither the New York Giants nor Washington offered him a contract.

Instead, Campbell opted to both launch a career in the CFL and, in the 2016 and 2017 off-seasons, return to U of R in winter semester to run track. Campbell won a slew of Western Canada and national-university sprint medals for the Rams, including a CIS gold in 2016 in the indoor 60-metre dash, in a school-record 6.67 seconds.

In four years as a CFL cornerback, Campbell hop-scotched from the Calgary Stampeders (2015), to the Saskatchewan Roughriders (2016-17), to the Montreal Alouettes (2017-18).

"In my first year, I was just trying to crack the roster," Campbell said. "The second year, I was trying to get a starting job. And in my third and fourth years I felt like I deserved better, for lack of a better term."

In that regard, Campbell is a cornerback to the marrow; without such overflowing self-confidence, one cannot possibly succeed at that position.

Indeed, by early 2019 Campbell felt he needed "to chase something bigger, and I had a lot of coaches and players tell me that I had the skills to play at the NFL level."

The New York Jets signed him, and kept him through spring and summer training-camp practices, before cutting him on the eve of the regular season. Campbell did get to play in Jets preseason games.

Chargers pro scouts took notice, and that club signed him to its practice squad in September 2019, then rotated him between that roster-support unit and the active roster for the remainder of the season. Campbell never dressed for a game, however.

"I was just trying to contribute to the team in any way possible," he said. "I know it's difficult when it comes to roster management for teams. I wasn't complaining. I was just waiting for my shot."

The only other Canadian corner in the NFL in the past half-century, Sanchez, is now a CFL and NFL analyst for TSN. He played in 22 NFL games and started twice for the Chargers from 2001-02, in between starring stints in the CFL with four teams from 1999 to 2011.

In a phone interview this week, Sanchez raved about what Campbell has done.

"He wasn't a star in the CFL by any means," Sanchez said, "even as a Canadian, where you definitely would get more attention and publicity if you're playing a position mostly played by Americans. That, to me, even speaks louder as to just how great his physical gifts are, to jump from there to the NFL."

For Sanchez, even if that were the only NFL taste Campbell ever got, it'd have been "truly phenomenal."

"Tevaughn is an athletic phenom," he said. "Obviously a world-class athlete. I mean, to be able to come from where he did and have really little experience in the CFL, and then go down and make two NFL rosters?

"I haven't talked to anybody on the Chargers staff, but I can promise you they realize how special his gifts are, and they see that they can maybe make a player out of him."

On cut-downs weekend a month ago, the Chargers kept Campbell on the active 53-man roster. He did not dress in L.A.'s first two games (teams may dress a maximum of 48 players) but he made his NFL debut last Sunday, in jersey No. 37, in the Chargers' home-field loss to Carolina.

While he did not play at cornerback on defence, Campbell did get in for eight special-teams plays — which included gunner on punt coverage. Plus, he was backup punt returner and kickoff returner.

Did Campbell return kicks in the CFL?

"Surprisingly, no," he said. "I did all through college. But I guess they felt like I wasn't a good enough returner in the CFL.

"But it was just great to get out there last week. It had been a long time since I played in a football game, in last year's preseason games with the Jets. It was definitely good to get out there and re-establish my footing, and prepare for this week."

And this week the Chargers placed veteran cornerback Chris Harris Jr. on injured reserve, with a foot injury, which might increase Campbell's chances to get his first NFL snaps at corner.

While Campbell is officially listed by the Chargers this week as third-string right cornerback on the active roster, he says he backs up Desmond King II at slot corner.

"Right now I'm dressing — starting on special teams. But in terms of defensive back, I think we have to play by ear and see where it goes."

Here are the two gargantuan hurdles Campbell has had to clear to work himself into this unlikely position.

First, speed.

One of the biggest differences between top Canadian and American cornerback prospects is that the latter, in high school and college, are constantly implored to develop more speed by running competitive sprint races.

"Cornerback is all about speed," said Sanchez, a three-time CFL all-star who grew up in Vancouver. "There's no ifs, ands or buts. If you can't really, really run then you can't play corner. The fact is, up here, up north, especially back in the day, track has never been a big focus in Canadian high schools. Me being one of the fastest kids in my province (British Columbia), I never even ran track in high school.

"In the States, that's what up-and-coming corners do. They play football and they run track. Especially in the hotbeds for talent, in Florida, Texas and California. That's the biggest thing — the lack of speed in most Canadian defensive backs, because track wasn't a big thing for us growing up."

Campbell was a notable, shining exception. And he had to fight to do it.

"I ran track and field all through grade school, and in Grade 12. Then in Regina," he said. "Not doing that definitely is a big factor against a Canadian corner crossing the border. Just because down here, they promote that kind of stuff. They tell their corners in college, 'Hey, in the off-season we want you to be on the university track team.'

"(At the University of Regina), in the off-season they didn't want me to be on the track team. And they made that clear. And I made it clear that I don't care. It got me here, so yeah."

The other big hurdle Campbell has had to clear — and what many would point to as the principal reason for the modern dearth of Canadian corners in the NFL — is the lack of opportunities in the Canadian game to play press-man coverage.

Before discussing that, let's define some cornerback terms.

Traditionally, American football teams field two true cornerbacks on any play, and nowadays usually field a third — a 'nickelback' or 'slot corner' who possesses both top-shelf speed and agility even for corners, in order to cover often speedier, more agile, smurfy receivers who often line up between a wideout and the line, in the 'slot.'

A corner generally is employed in one of three manners: (1) in 'press-man' (when he lines up directly in front of a receiver, to press him at the start, then follows him anywhere); (2) in 'off-man' (when he lines up a few yards off the receiver, but still follows him anywhere); or (3) in some type of zone (when he is responsible for a defined coverage area, and picks up any receiver that runs into it).

Dane Brugler of TheAthletic.com, a leading NFL Draft analyst, in an email to Postmedia underscored why cornerback might indeed be the toughest position to play in American football, after QB.

"Not only do you have to be the best athlete on the field, but you also have to be one of the most competitive, resilient and instinctive," Brugler said. "Playing cornerback is like a dance. You have to be extremely coordinated, but the technical aspects are paramount. Other positions can get by with their size or speed, but a cornerback must be disciplined and dialed in, or it doesn't matter. It's also the toughest position to mask mistakes. There's a reason the top corners around the league are among the highest paid."

On that point, 2020 has seen record contract extensions for several of the NFL's top corners, led by the \$100-million deal scored by Jalen Ramsey of the Los Angeles Rams (with \$71.2 million guaranteed), and the \$97.5-million deal (with \$66 million guaranteed) given to Baltimore's Marlon Humphrey just this week.

Thing is, Sanchez points out that whereas a CFL cornerback might line up in press-man coverage "a quarter or a third of the time," an NFL corner now does so "seven or eight times out of 10 — a heck of a lot more."

In other words, it takes a CFL cornerback about three seasons to get as many reps in press-man as his NFL counterpart does in one. And that disparity probably is even more pronounced for a Canadian in high school and in college.

Sanchez said he used to buy into what legendary CFL head coach Mike Riley once said, that if you can cover on the CFL's bigger field you can cover everywhere. Not anymore.

"NFL quarterbacks are so accurate, and the timing is so precise between a quarterback and a receiver, that if you're only close, it's a completion," Sanchez said. "That's the biggest difference, and that's why you have to play press. In the CFL, if I was right there and right on the receiver's hip in off-man coverage, and the quarterback threw the ball, I was probably either going to pick it off or break it up.

"But in the NFL, if you have really great offcoverage, it's a completion. The precision and timing are that good. If you don't disrupt the receiver and get him off the route in press-man, it's a completion regardless of how good your coverage is. That's the difference."

Added Campbell: "In Regina we didn't play much press-man. We played man, but typically it was off. But I was a fast guy so I trusted my speed. Every time I got the opportunity I pressed. Even in the CFL I pressed. If it was 3rd-and-15, man coverage, I'm pressing — because what's the point of playing off if I can just press you?"

Campbell is on a one-year contract with the Chargers that pays him the NFL minimum salary for players without an accrued season of experience: \$610,000 US, according to Spotrac.com.

Contrasting his low-buzz college and CFL careers to where he is now, one can't help but conclude Campbell must possess an unwavering, almost arrogant self-confidence. All those times he was told he just wasn't good enough merely bounced off him.

"You hit it on the head," Campbell said. "That's where I come from all the time. I always try to get better at what I do, and I feel like I really didn't get the shots that I deserved in the past, but that didn't stop me from trying to go for bigger things."

AUSTIN EKELER

Newly extended Chargers RB Austin Ekeler reflects on undrafted past

By Tory Z. Roy ESPN.com August 14, 2020

IRVINE, Calif. - Austin Ekeler was nervous.

In the spring of 2017, the last day of Los Angeles Chargers OTAs, the undrafted rookie out of Western Colorado was sitting in the office of newly minted Chargers head coach Anthony Lynn. His mind was racing. But he had no idea what to say.

He knew he hadn't had the strongest performance, but not because of lack of effort on his part. Ekeler is a self-described gym rat. Growing up in rural Briggsdale, Colorado, he spent his summers pitching fences for his thenstepfather's fencing company from sunrise until sundown. Work ethic has never been an issue. He just wasn't getting reps.

"I wanted to get on the field and show I'm a great athlete. I can run, I can catch, I can tackle. I could do whatever you need me to do," Ekeler recalled recently from his home in Irvine. "And so, I remember going to my running back coach and asking, 'Hey, man, what do I need to do to get more reps?"

It's hard to imagine Ekeler being in that place, considering what he accomplished in his breakout 2019 season. His 92 receptions for 993 yards were behind only Carolina's Christian McCaffrey and his eight touchdown receptions topped all running backs and were the most in one season by an undrafted running back. He also added 557 yards and three touchdowns rushing.

On March 6, the tireless hard work -- ingrained in him from those miserable Colorado summers -- earned him a four-year, \$24.5 million contract extension, with \$15 million guaranteed.

But as one of six running backs in camp in 2017, Ekeler's reps were limited. He would get six or fewer on some days during an entire practice. The team's starting running back was getting almost all of them.

"Melvin Gordon was the No. 1 guy and [former running backs coach Alfredo Roberts] was like, 'I need to get him as many looks as he can get because he's our guy right now.' And that was a little discouraging because I didn't know that going in," Ekeler said.

As he sat in the spotless yet sparsely furnished kitchen of his new home -- which he moved into this spring just as the coronavirus pandemic halted everything, including furniture deliveries - the details from that spring and summer came back easily. For Ekeler, a relentless perfectionist, his disappointing performance was at the forefront.

"I didn't have a perfect camp by any means," he said. "I was making mistakes left and right. I was playing really slow just because I was thinking so much."

The realization of his place in the pecking order was sobering for Ekeler, but it didn't dissuade him. Minicamp and training camp were still ahead; then, there was a month and a half before the regular season began. He had time. He also had nothing to lose.

It's a lesson from Ekeler's journey: It never hurts to ask

"So when it came to the end of camp," he said, "I was thinking, 'OK, I gave everything I could.' I wanted to make sure that I went and talked to my coaches to see what I needed to work on. I went straight to Coach Lynn. I had never talked to him before."

Ekeler was nervous. Sweaty and shook, with Lynn staring at him, Ekeler struggled to find the words to explain his intentions. Stumbling, he finally settled on: "I like the way you coach!" Even now, three years later, Ekeler can't help but look down, shake his head and laugh about that.

"And then I remember asking, "What do I have to do to make the team?" Ekeler said.

Lynn didn't waste any time, giving Ekeler a brief to-do list. "Protect the quarterback. Hang on to the ball. Go talk to Coach Stew."

Confused, but without losing that youthful, rookie optimism, Ekeler obliged.

"OK, well that doesn't really give me anything," he recalled thinking. "So hopefully I can get something from Coach Stew."

George Stewart, the Chargers' special teams coordinator, has been an NFL coach since 1989; he spent 17 years as a wide receivers coach for the San Francisco 49ers, Atlanta Falcons and Minnesota Vikings. But that isn't why Lynn sent Ekeler his way.

"They'll come to me, but he wasn't passing them off," Stewart said from his office in Costa Mesa. "He just knows that for a young player to have ability to make an impact early on the football team, [it] is through special teams."

Stewart remembers Ekeler's approach vividly.

"When I first saw him," he said, "I thought he was a ball boy coming up to ask me questions about the balls at practice.

"I know what it's like. I was an undrafted free agent coming to league in 1981 [as a guard from Arkansas]. I love my draft choices, but I'm always partial to those guys because it's like they don't get a fair shake sometimes."

The meeting lasted more than 40 minutes, with Stewart laying out in detail his vision for Ekeler that summer.

"He was telling me, 'I could see you on kickoffs, on punt, make sure you're doing this, you need to work on that." Ekeler said. "And so I was writing all this stuff down, and I told my running back coach, I said, 'Look, I'm making this team.' He chuckled and was like, 'Yeah, we got a lot of work to do."

"He was a pest," Stewart said, laughing. "I'm just being real. He wanted to make our team so bad. I heard the old saying, 'Hungry mouth always gets fed.' And he was the guy who had a hungry mouth."

Ekeler emerged from the Chargers' complex free from the nerves that had plagued him the entire afternoon. But as he walked, he read over the notes he made from those meetings: his to-do list. Suddenly, he felt lost.

"I had a little bit of an uneasy feeling," he said. "I understood that it was a long shot for me, but I was willing to do anything it took. I was all-in."

For the following weeks, Ekeler -- the gym rat, the pest -- proved it. He embraced special teams.

"I knew I needed to stand out somehow," Ekeler explained. "People were emphasizing how important special teams were for backups. And so, that caught my focus. I wasn't even on special teams. I was on scout-team special teams."

Word of Ekeler's physical abilities and on-field demeanor quickly began to catch on.

"He's making plays in the punt team and he's heckling people on kickoffs," Stewart recalled. "He's doing a great job returning kicks. I remember talking to Coach Lynn, and I'm saying, 'Coach, we have a guy here that's pretty doggone good. We can't block him. He's a little pest. You think I'm kidding, but this Austin Ekeler's going to make our football team."

At the end of summer 2017, back at Chargers Park in San Diego, the Chargers held their first official team meeting. Lynn took a moment to congratulate the players who made the team. He then singled out Ekeler, the undrafted rookie out of Western Colorado, and signaled for him to stand up.

After a long applause, Lynn looked at Ekeler, who still remembers exactly how his coach introduced him.

"Ekeler came to me and asked me how he could make the team," Lynn shared with the room. "And I didn't even know his name."

On July 28, Ekeler, sporting a powder-blue medical-grade face mask, walked into the Chargers' training facility with the self-assurance of someone who belongs, someone with \$15 million in the bank. The poise to approach coaches as an undrafted rookie, the anxiety and uncertainty that followed and, eventually, the clarity of what he needed to do all contributed to the growth and maturity of his character in only three seasons.

"Looking back, I feel like I did most of the right steps," Ekeler said. "Maybe I could have done something different here and there, but now I try to share that experience with all the young guys coming in. It's about trying to get yourself an opportunity to get on the field, to show coaches that they can trust you, that you can make plays."

"It was just one of those situations that he wanted to make a change for himself as a pro football player, wanted to have opportunities to make something happen," Stewart said. "And he didn't say, 'Running back.' He didn't say, 'I want to be a kicker.' He said, 'I want to play pro football."

Ekeler doesn't like to dwell on those impromptu meetings three years ago. But he looks back at that day fondly, knowing he made his intentions clear, and his intuition was right:

It never hurts to ask.

ALOHI GILMAN

The Chargers' Alohi Gilman's tiny Hawaiian hometown is a football factory

By Daniel Popper The Athletic May 29, 2020

Close your eyes, take a deep breath and join me on a vacation to the north shore of Oahu. We are in the tiny coastal town of Laie. It's 83 degrees.

You are resting on the beach, feet buried in the glistening sand. You can hear the crash of the waves. The water is so clear you can see fish swimming and seaweed milling about. The sun magnifies the vibrant tropical colors around you. The Hawaiian breeze hits your face, and as it blows past you, you can feel, viscerally, your stress being carried along with it.

You sense an unavoidable connection to the island and to this town. You think you know it. The beauty creates that illusion.

But you have to travel inland to truly understand this place. You have to find a grass field with two goalposts and white hashmarks. And you have to see the children of this community — of Laie, a town with a population of 6,111 — running and training, throwing and catching, doing the one thing they were always destined to do.

Playing football.

This is where new Chargers safety Alohi Gilman, a sixth-round pick in last month's draft out of Notre Dame, was born and raised, down the street from his friend and mentor Manti Te'o, whom the Chargers drafted in the second round in 2013 also out of Notre Dame.

"Everybody would always ask me, when I tell them I'm from Hawaii, they would ask, 'Oh, do you surf?" Te'o said. "But in our town, we grew up playing football."

Gilman is merely the latest example in what Te'o calls a "lineage of excellence in football" among the people of Laie. Utah linebacker Bradlee Anae, who is also from Laie and played at the same high school as Gilman, was also drafted last month in the fifth round by the Cowboys.

"It's not a big town," said Te'o, who played seven NFL seasons and is currently a free agent. "But there's a lot of talent in that little town."

Gilman and Anae are the sixth and seventh players from Laie to make it to the NFL since 2005, according to Pro football Reference. Dozens more have played Division I.

"It runs in the blood," Te'o said. "My grandfather played football. His father played football. Everybody just plays football. So when we're born, it's not like we're going to be baseball players. You're going to play ball."

"We take pride in our football," said Gilman, who is residing in Laie during quarantine. "Everyone out here, we don't really have much, but football is a way for us to escape. We're a culture of a lot of passion."

Gilman was introduced to the game through his father, Asai, a prominent football figure in Laie.

Asai Gilman, who played at Southern Utah, was one of the first people in Hawaii to organize football camps where college coaches could come and get looks at local players.

With his wife and Alohi's mother Keawe, Asai Gilman founded Edu-1st, a non-profit "committed to helping Hawaii's youth better prepare themselves for college and career success." They used the football camps, run by his DB Tech Academy training group, as a vehicle to create higher-education opportunities for the youth of Laie.

"They're one of those families that went out of their way to give a lot of student athletes in our area exposure with some of the camps they used to run back in the day," Te'o said.

"Alohi's father is one of those people who helped to add to the movement, add value and give us young kids a vision of what could be," Te'o added. "We all were told, 'You need to make it to college.' That was the main thing. You need to make it to college. We can't afford to pay for your college, so you're going to play football so that you can get a scholarship so you can go to college. That was the main goal. And his dad was one of those guys who went and sacrificed the things he needed to sacrifice so that he could give his kids the best opportunity and the best chances to go to college."

Alohi Gilman was at those camps, looking on initially because he is six years younger than Te'o.

"I was able to see, at a young age, college coaches coaching high school guys and how that whole dynamic worked," Gilman said.

These camps are simply a byproduct of a rich football culture, one with significant history.

Te'o believes there are two main factors that have allowed such a small town to produce so much talent.

"One is that the Church of Jesus Christ of Latter-day Saints (the Mormon church) is huge in that town, so with that there is a family dynamic that is second to none," Te'o said. "The family dynamic that is built in that town is that anchor for that town. Everybody is family oriented. Everybody grows up knowing everybody. I know my neighbor. My auntie lives down the street. My other uncle lives two blocks over. So we all grew up that way, and we all are connected in that way."

"Two is who we call the kapunas," Te'o said. "The kapunas are the OGs. Those are those people that kind of blazed the trail for us."

Kapuna literally translates to "grandpa." But for the youngsters of Laie, it refers to those football players who achieved success before it was commonplace.

The patriarch of this group is Junior Ah You — or "Uncle Junior Ah You" as Te'o calls him. Ah You was born in American Samoa before moving to Hawaii and starring in football at Kahuku High, the public school where both Alohi Gilman and Anae played, and where Asai Gilman coached.

Ah You went on to play for Arizona State, leading the Sun Devils to a Peach Bowl victory in 1970 and a Fiesta Bowl victory in 1971. He then spent a decade in the CFL before finishing his professional career in the USFL.

"That is what makes Laie special," Te'o said. "The kapunas in our community."

"You have this melting pot of cultures and this religious background that kind of brings them altogether," he added. "And then you combine that with the natural abilities that come with being Polynesian and all of the standards and the protocol that comes with being Polynesian, and you mesh that into a huge pot. You get what everybody would consider a pretty good football player. You just stick a pigskin in their hand and teach them fundamentals, and they've already had that foundation of what it takes to play the game. You just have to the lead them."

Alohi Gilman is tasked with upholding this esteemed heritage.

"It means a lot," he said. "Being able to represent my community, represent who we are, not only on the field, but off the field. Being able to inspire the kids in my state and show that sense of pride of our community and where we're from and how we hold ourselves. Hopefully in this next step, I'll be able to inspire some more youth and represent this state to the best of my ability."

CHRIS HARRIS JR.

Chargers happy to have former Broncos nemesis Chris Harris Jr. on their side

By Jeff Miller Los Angeles Times June 25, 2020

His team had trailed 24-0 at halftime, but now he was sprinting uncontested toward the end zone to cap a run of 35 unanswered points and the most unlikely of victories.

By the time Chris Harris Jr. scored, Philip Rivers could be seen in the background growling with anger about the exclamation-point interception he had just thrown.

"I remember at one point in that game he said something like, 'Go back to Arkansas,' " Harris recently recalled, laughing. "Philip had no idea where I was from."

Undrafted out of Kansas, Harris established himself in the NFL in that game. Eight years ago. On "Monday Night Football." In his second season. Against the Chargers, his new team in 2020.

He had shown himself to be a potential full-time starter the year before, as a rookie on a Denver team that was building toward making two Super Bowl appearances in three years.

But, on Oct. 15, 2012, in the Broncos' stirring 35-24 win at Qualcomm Stadium, Harris cemented his future with a pair of interceptions, the second of which ended the scoring in the final three minutes.

"That was the game that showed I should be a regular starter," Harris said. "It was a big game for everyone to see. I think it really proved I didn't have a fluke rookie year."

Entering the 2020 season, through the whims of free agency, Rivers is gone and Harris is a Charger as the team transitions into a new era.

This will be Harris' 10th year in the league, with the veteran cornerback expected to boost a secondary and a defense both forecast to be among the NFL's finest.

"I feel like he still has a lot in the tank," Chargers safety Derwin James said. "Adding him will allow the defense to be very multiple. ... His tape speaks for itself. There's a lot you can learn from a guy like that."

Harris, who just turned 31, was the catalyst behind Denver's "No-Fly Zone," which once dominated opposing passing games.

He is a four-time Pro Bowler and was named All-Pro after the 2016 season. He has won awards for his toughness and for his professionalism. He was the Broncos' Walter Payton Man of the Year nominee three years ago.

"I'm hungry. My mindset now is like I've got to reinvent myself, reprove everything."

With Harris, Denver was routinely a top-five defense against the pass until sliding to the middle the rankings the past two seasons. He can play outside and has lined up at safety but is considered a premiere slot corner.

"My story's not done," Harris said. "I've got a lot of goals I still want to accomplish, starting this year. I'm hungry. My mindset now is like I've got to reinvent myself, reprove everything. That gives me a lot of motivation."

Yes, Harris brings plenty to the Chargers, including the sort of perseverance that enabled him to become a star after being listed as a fourth-stringer for his first NFL exhibition game.

During his four years at Kansas, he went from playing on a team that won 12 games to one that won three. He endured a position switch and a coaching change and, while accumulating nearly 300 tackles, had only three interceptions.

In the 2011 draft, all 32 teams repeatedly passed on Harris — 254 draft selections and no phone call. He was deemed unfit while 53 other defensive backs were taken.

When the Broncos finally signed Harris, they gave him a three-year deal worth up to \$1.3 million but with only his \$2,000 signing bonus guaranteed. He used part of that bonus to treat himself to the newest PlayStation.

Five years ago, in a story for The Players' Tribune, Harris detailed the relentless motivation he gained from not being drafted, noting, "Every play is an opportunity to prove wrong everyone who did not recognize my talent."

He concluded the story by writing, "I know there is only one way to make sure that people never forget my name. Win the Super Bowl." Six months later, Denver beat Carolina in Super Bowl 50.

"That was the goal, man," Harris said. "I actually had forgot about that story. But we had such a talented team that it was like, 'We gotta win it this year or we might not ever win it.' "

Harris also brings to the Chargers a notable nickname. He explained that it was his cousin who first called him "Strap." The Broncos were gathered in a tunnel before a game a few years ago when his cousin shouted the nickname from the stands nearby.

"It's like I'm strapping you in and locking you up," Harris said. "A couple cats heard him and from there everyone sort of picked up on it and it stuck."

At the urging of his wife, Leah, Harris has added to his "Strap" persona by occasionally incorporating a celebration where he mimics using a seat belt.

His wild ride in Denver, from undrafted to unparalleled, is over. Now Harris hopes to continue to roll as a reborn, incoming veteran.

"It's a new and uncomfortable situation," he said. "I was a Bronco for so long. I'm going somewhere new and doing something different. But when you're in uncomfortable situations, that's when you can get great growth."

CASEY HAYWARD JR.

Casey Hayward Named AFC Defensive Player of the Week

Chargers Communications September 16, 2020

Los Angeles Chargers cornerback Casey Hayward Jr. today was named the AFC Defensive Player of the Week by the league office. Previously an AFC Defensive Player of the Month recipient, the weekly honor is the first of Hayward's career.

Hayward, voted a captain for the first time in his career, led by example on Sunday, finishing with 12 tackles (all solo) and a pair of passes defensed. The performance made him the first defensive back since at least 2000 to have more than 10 solo tackles and two passes defensed on Kickoff Weekend.

The Vanderbilt product broke up a would-be touchdown pass to A.J. Green in the third quarter and his last tackle prevented a touchdown with less than 20 seconds remaining, preserving Los Angeles' three-point victory. Hayward is 10th player acquired by General Manager Tom Telesco to win player of the week honors.

Los Angeles opens its new SoFi Stadium home on Sunday, Sept. 20, against the Kansas City Chiefs.

JUSTIN HERBERT

The Real-Life Diet of Chargers Quarterback Justin Herbert, Who Lives on Subway Sandwiches

By Emily Abbate GQ Magazine November 19, 2020

The 2-7 Los Angeles Chargers are not having an amazing season. That having been said, their rookie quarterback Justin Herbert is doing an impressive job under center. He's being touted as the front-runner for offensive rookie of the year, and if you've got him on your fantasy team, you're probably doing a little dance every Sunday. The issue seems to be on the other side of the ball—the Chargers are excelling at blowing leads. Still, the former Oregon Duck says he's just grateful to be doing what he loves every single day.

"I'm honored to be playing for a great organization," he says. "Every week is another opportunity to play the game and I'm ready to get after it." GQ caught up with him recently to chat about his diet, which involves lots of teamcatered meals and a steady rotation of fast-food sub sandwiches.

GQ: When are you up in the morning?

Justin Herbert: The day starts out pretty early. I wake up at about 5 a.m., immediately brush my teeth and head out the door. I live about 15 to 20 minutes away from the facility, and I really look forward to the drive because it gives me a chance to just listen to music and unwind.

I can't eat very much in the morning. I kind of have a weak stomach, so maybe I'll reach for a Gatorade protein bar or two. I usually stick with the chocolate peanut butter flavor. We lift at 6 a.m. for about an hour, and then we'll have a couple of meetings. I usually have just the right amount of energy to get through all of this, and then at 9:00 or 10:00, I'll have two slices of bacon, three eggs over easy, and two slices of wheat toast.

Are you big on hydrating?

Definitely. I drink a lot of water throughout the day. Normally it's about five or six bottles. I try to drink at least one right when I wake up. I think hydration is really important, and we've done a good job of integrating that.

When you say "we've done a good job," who is the "we" that you mention?

Well, we have a team nutritionist, but I really just mean the team. We make it a point to drink plenty of water.

Have you ever worked one-on-one with anyone to chat about your nutrition?

When I was training prior to the draft, I used a couple of food services that catered meals and had prepackaged meals ready to go for the day. When I did that, I was focused on low-dairy, low carb diets. It was a lot of protein. Now, since we're in season, I try to maintain my weight, and in that process I need to kick up the carbs a little bit

What's for lunch?

We'll have whatever the team normally caters. So maybe it's a sandwich or it's rice and chicken—something along those lines. In the afternoon, I'll usually stop by the smoothie station that we have at the facility. In my smoothie, I put in strawberries, banana, mango, pineapple, Greek yogurt, and vanilla whey isolate protein powder.

So you're a fruit smoothie but a peanut butter chocolate protein bar guy?

I like to mix it up, you know?

And dinner?

At night after we get off, I normally just honestly stop at Subway. That's kind of what I've been living off for the past couple of weeks. Normally I'll get two sandwiches. One is a steak and cheese and then the other is the chicken bacon ranch, both on their Italian herbs and cheese bread. It's been working for me. It's a good thing to pick up on the way home.

When you're not grabbing Subway, what are some other things you may do for dinner?

If I have enough time, I'm definitely barbecuing. I've got a Traeger grill in my backyard and a bunch of Snake River Farms meats. Any time I get a chance to throw some of those on the grill, it's pretty great.

Do you have a sweet tooth?

I'm a big fan of mint chocolate chip ice cream and peanut butter cookies. But I've done a pretty good job over the past couple of months of staying away from that. Probably because I call it a night pretty soon after dinner, like at 8:10 or so. I get home at about 7:45. So I'll have dinner for like 15 or 20 minutes, and then it's always right around 8:10 that I turn the lights off.

That's pretty impressive.

I'm normally a night person and waking up early in the morning is not easy for me by any means. But it kind of comes with the job. It's something I have to do. So it's something that I've had to practice and it got easier over time. But it's still not easy at all.

Chargers' Herbert attracts attention for new haircut

By Joe Reedy Associated Press November 18, 2020

COSTA MESA, Calif. (AP) — When Justin Herbert looks back at his rookie season with the Los Angeles Chargers, his biggest mistake might not be any of the interceptions or a fourth-quarter play he would like to have back. It could very well be allowing a strength and conditioning coach to cut his hair.

Herbert displayed a new haircut during his weekly availability Wednesday, shedding his wavy locks for a buzzcut. It didn't take long for the reviews to flow in on social media.

In a year in which Herbert hasn't made many missteps, the quarterback's new look attracted plenty of attention. Comments ranged from people posting their worst haircut pictures to how much younger it made the 22-year old Herbert look.

"I wasn't looking for anything fancy. I was just looking for someone to trim it down," he said.

Herbert said he isn't superstitious and it wasn't done in hopes of snapping the Chargers' three-game losing streak Sunday against the winless New York Jets. Instead, he said it was simply time after letting it grow for at least two years.

"It might look like I am doing it out of superstition, but honestly it was getting too long," he said.

Instead of opting for a barber, John Lott was at the clippers after Lott said he was pretty good at cutting hair.

One person who understood using Lott instead of a barber, especially with the league's strict COVID-19 protocols, is Jets coach Adam Gase.

"I know there's a lot of us that are a little shaggy right now," he said. "But, you know, you're doing what you got to do to push through this and kind of stay within the guidelines."

The Chargers are hoping that the haircut doesn't have a Samson-type effect on Herbert, who is one of the leading contenders for Offensive Rookie of the Year. He is the first rookie quarterback to throw for multiple touchdowns in six straight games and is averaging 291.6 yards passing per game, fifth in the league.

No one will complain though if Herbert can bounce back from Sunday's 29-21 loss at Miami, where he looked very much like a rookie. Herbert had his worst performance to date, going 20 for 32 for 187 yards with two touchdowns and an interception. It was the first time in eight starts that Herbert had passed for less than 250 yards.

If Herbert can throw for a touchdown on Sunday, he would tie George Ratterman as the fourth-fastest player to throw 20 TD passes in NFL history. Patrick Mahomes, Deshaun Watson and Kurt Warner did it in eight games.

The Jets defense is ranked 29th against the pass, but coordinator Gregg Williams likes bringing plenty of pressure packages. New York rushes five or more on 36.6% of its defensive snaps, which is eighth in the league.

Herbert and the Chargers offense struggled last week in recognizing when the Dolphins disguised coverages.

"We've got to be better at finding the check downs and being prepared," Herbert said. "We have to learn from it and get better having gone through it."

Killer handshake: How Chargers rookie Justin Herbert learned to cope with losing

By Shelley Smith ESPN.com November 18, 2020

COSTA MESA, Calif. -- Los Angeles Chargers rookie quarterback Justin Herbert was an 18-year-old freshman the year his college team, the Oregon Ducks, were en route to their worst season in 25 years. He would become the starter after the fifth game that season, but the team finished 4-8 and was left out of a bowl game for the first time in more than a decade.

The losses ate at him. In a big way.

"It was really hard on him," his father, Mark Herbert, said.

Oregon's offensive coordinator at the time, Marcus Arroyo, saw Justin's slumping body language and sulking and decided to take action.

"[Arroyo] said 'Come over here, let's talk and figure out how to work things out," Mark said.

And the killer handshake was born.

"I told Justin anytime he gets mad or down about something, to come over and shake my hand as hard as he can and let the anger out," Arroyo said

Arroyo might have regretted those words at times. Justin has huge hands, his dad, Mark said. "And Coach Arroyo paid the price."

But the tactic worked. Justin was asked about the handshake but said he didn't remember it; although Arroyo still winces when he thinks about it. That Justin says he doesn't remember is a typical teenage move, according to his dad, who said. "You don't know what they remember and what they don't."

But being able to move on past the bad stuff was a huge lesson for Justin which he says has served him well, especially this year with the Chargers, who are 2-7 with all seven of losses coming by one score.

"It's remarkably similar to what he went through at Oregon," Mark said. "And it's the same with [Justin's] attitude and mindset. He believes with all his heart and soul, that we've got to figure this out together and we will."

Justin now has thrown for 2,333 yards with 19 touchdowns and six interceptions while completing 66.8% of his passes (201-for-301). He has become a favorite to win NFL Offensive Rookie of the Year. And he believes his team will get better, win some of these close games, and he will improve in the process.

The sky is not falling. But it's the seven losses that hurt.

He's trying not to think about them, to push forward, look ahead. There was a time when Justin would be "so pissed off in practice" Arroyo worried he would "throw a ball or punch a wall."

Marcus and his wife, Kelly, a psychologist, were quick to provide a family influence for Justin, helping him compartmentalize his on-field frustrations and channel them more constructively. It was just football, after all.

"Not life and death." Mark Herbert said.

"Family has always been important to [Justin]," Arroyo said. "The first time I met his grandfather, I went over to his house and had a beer."

Rookie QBs were expected to struggle this year. Instead they're setting a record pace.

By Adam Kilgore Washington Post November 12, 2020

Some of the first plays Justin Herbert ran as a professional happened in his backyard. As the league conducted its spring remotely, the meticulous development of rookie quarterbacks required necessary improvisation. Los Angeles Chargers coaches would send him a script of plays and instruct him over video. Herbert would then walk through them outside his house, or maybe at a nearby park if he could find socially distant receivers.

"You have to find a way," Herbert said. "It wasn't easy for anyone. You have to find a way to get time with your guys to throw, get a way to run through the offense. It wasn't normal for anyone."

The 2020 NFL season, supposedly inhospitable to rookie quarterbacks with its irregular offseason and absence of preseason games as a result of the coronavirus pandemic, is staging perhaps the greatest season of rookie quarterbacking in NFL history. Joe Burrow, Tua Tagovailoa and Herbert — chosen first, fifth and sixth in April's draft — have collectively provided one of the year's most cheerful subplots and individually delivered optimism for the Cincinnati Bengals, Miami Dolphins and Chargers, franchises profoundly in need of hope.

Burrow has continued the remarkable ascent he began last year at LSU, announcing himself as a ready-made, top-shelf NFL quarterback. Herbert had to be rushed into his first start after a team doctor punctured starter Tyrod Taylor's lung with an ill-aimed painkilling injection, and he has responded with some of the most thrilling football anyone has played all season. In his second career start Sunday, Tagovailoa moved to 2-0 and outdueled Arizona's Kyler Murray in a 34-31 ode to the sport's future.

The trio has fortified the quarterback wave taking over the NFL, which includes consecutive MVPs who won the award in their second seasons. Their success may also preview another swell of quarterbacks to come.

"This class was a special class," Bengals offensive coordinator Brian Callahan said. "It's going to be talked about for a long time. I certainly don't think it's going to be the last one."

'The NFL game has adapted very well' For 2020 rookies, the limited offseason may have created an unexpected benefit. In normal times, quarterbacks would receive a playbook and start executing it at rookie minicamp. Their first time trying a new offense came immediately after learning it.

"You go from Install 1 to 'On the field in 30 minutes; let's see what you got,' " Bengals quarterbacks coach Dan Pitcher said.

This year, there was no rookie minicamp and no other in-person team activity until training camp. In the allowable time, coaches could install and explain the entire system, watch film of their own and even study the way defenses reacted to similar schemes of other teams. (The Bengals, Pitcher said, even started the process in the time they were permitted to spend with Burrow before the draft, once they decided on taking him.) When Burrow ran through plays on his own, he could text Callahan and Pitcher questions about concepts, such as why certain route combinations ran together. It slowed down the process of learning the offense.

"That urgency didn't exist," Callahan said. "We got to have long and in-depth discussions. ... I think these guys are all mentally ahead more than they would have been normally. ... You got to take your time with no pressure. I think that plays a large role. ... I think it was a unique quarterback class on top of it."

The NFL's new quarterback prototype? There isn't one.

Burrow is on pace for 4,544 passing yards, which would break Andrew Luck's rookie record of 4,374. His 67 percent completion rate would finish second all-time among rookies to Dak Prescott's 67.8 — unless you count Herbert, who this season has completed 67.3 percent of his passes.

Herbert started a week later than Burrow, but he has statistically been just as impressive. Herbert has thrown 17 touchdown passes, which will allow him to challenge the record of 27, set by Baker Mayfield in 2018. His quarterback rating sits at 104.7, a whisker behind Prescott's rookie record of 104.9. Herbert is on pace to throw for 4,599 yards, a handful more than Burrow, even accounting for starting one less game.

All three have played thrilling football without the crushing mistakes that are typical of rookie quarterbacks. Burrow and Herbert currently rank fourth and fifth all-time among rookie quarterbacks in interception percentage. Tagovailoa has not thrown a pick in his first 52 pass attempts.

All three have arrived during an explosion of young quarterbacking talent in the league. The perceived NFL quarterback crisis from the mid-2010s has been replaced by a glut. Patrick Mahomes and Lamar Jackson won MVP honors in their second seasons. Murray, another second-year quarterback, is on the periphery of contention for this year's award.

The NFL is benefiting from how the sport has changed at all levels. Youth league quarterbacks, once resigned to handing off out of the veer or I-formation, now start lining up in the shotgun in Pop Warner. Quarterbacks grow up passing constantly, including in year-round seven-on-seven leagues.

"The passing game preparedness of young quarterbacks is probably much better than it was 10 years ago or 15 years ago," Callahan said.

"These guys come up in the world of throwing the football. That's all they do. They watch all these mobile quarterbacks, and they emulate them. You see young guys who are trying to play like Lamar Jackson and Patrick Mahomes. You're going to see more guys come in ready to play. ... Throwing the football is not new for these guys."

Former Dolphins and Jets front-office executive Mike Tannenbaum, now an ESPN analyst, said: "They're coming into college with a much higher IQ, and they're playing earlier. The NFL game has adapted very well to that."

Marrying the coach to the quarterback'

During the offseason, Bengals coaches watched Burrow's film from his time at LSU. Their system shared fundamental similarities with that of the New Orleans Saints, which Burrow understood because his wunderkind offensive coordinator at LSU, Joe Brady, had come from an apprenticeship under Saints Coach Sean Payton. Callahan asked Burrow what plays and concepts he liked best in their playbook.

"How do we make this like Year 3 at LSU for you instead of Year 1 in the NFL for you?" Callahan asked.

Callahan is certain Chargers and Dolphins coaches have had similar conversations with Herbert and Tagovailoa. The mind-set represents a shift within the NFL that has contributed to early success for quarterbacks. For years, coaches insisted on cramming a quarterback into their system regardless of fit. Younger offensive coaches have grown more flexible in studying and incorporating concepts from college offenses.

Last year, Oklahoma Coach Lincoln Riley pointed out that, even as a rookie, Murray had played in a spread offense almost his entire life, back to his preteen years, which meant he had spent more time playing in Kliff Kingsbury's style of offense than most NFL quarterbacks had been playing in their coaches' systems.

"There's a lot of guys that are a lot more open to what the rest of football is doing," Callahan said.

The recent success of young quarterbacks may influence this year's draft. Clemson's Trevor Lawrence and Ohio State's Justin Fields have long been prized by NFL teams and may be the first two players chosen; their talent and intangibles would make them locks to be chosen early in any era.

But the diversity of styles among ascendant quarterbacks, and NFL coaches' willingness to adapt, has broadened the way front offices evaluate quarterbacks. Another tier of passers — North Dakota State's Trey Lance, BYU's Zach Wilson, Florida's Kyle Trask and possibly Alabama's Mac Jones — could move into the top half of the first round as teams search for not only a long-term franchise anchor but a quarterback capable of injecting immediate excitement.

"It's really marrying the coach to the quarterback, is what's important," Tannenbaum said. "Clearly the success these players are having, you're seeing what I think is really good coaching. It's about taking what you have and maximizing strengths and minimizing weaknesses."

'We gave the keys to him early'

The quarterbacks of this class are part of a trend, but they are extraordinary within it. As Callahan noted, all three entered the league as top-six picks with uncommon experience. Burrow spent five years in college and played 28 games at LSU, including a 15-0, Heisman Trophy-winning senior season. Herbert made 42 starts at Oregon, and Tagovailoa played in 32 games, starting 24.

Coaches talk about Burrow as though he is a football savant for the way he processes a play against a specific defense and how to take advantage of it.

"He has a supernatural sense of where everybody is on a football field," Callahan said.

Tagovailoa is making it easy to forget his mere presence is an accomplishment. Monday will mark the first anniversary of the catastrophic hip injury Tagovailoa suffered on his final collegiate play, which Tagovailoa said threatened his career. Chargers Coach Anthony Lynn studied and met with Tagovailoa during the draft process and came away convinced he would be a 10-year star, based on his instincts and leadership.

"He has a tremendous feel for the game," Dolphins offensive coordinator Chan Gailey said. "That allows him to see some things and do some things and throw the ball in some spots that other people might not do."

Callahan coached Herbert at the Senior Bowl before the draft. He left the week thinking, "This guy is going to be a really good player." Part of that belief came from Herbert being "wired the right way," Callahan said. Part of it came from the belief that his deep passing and play-action ability, which Oregon's offense rarely used, would translate to the NFL.

In another era, the rookie quarterbacks who are excelling now may have been on the bench. Those timelines are relics. In Cincinnati, the Bengals released longtime franchise pillar Andy Dalton, even though he seemed like an ideal mentor for a rookie, the kind of veteran who could hand over the reins. But the Bengals knew immediately that Burrow would be their Day 1 starter. They knew that, in today's NFL, quarterbacks no longer need to wait.

"We gave the keys to him early and kind of said, 'You're going to handle it,' " Callahan said. "We never once thought twice about it. We never once backed off how we wanted to play football. He's only reinforced that."

Justin Herbert's misinterpreted personality becomes Chargers' gain

By Gilbert Manzano Orange County Register October 31, 2020

Jana Prikryl, the director of general science at the University of Oregon, didn't realize she had helped Justin Herbert change his major until a peer advisor identified him with a scream.

"Oh, my God, that was Justin Herbert," Prikryl recalled hearing when the 6-foot-6 Oregon quarterback left the office.

Herbert, now a star quarterback for the Chargers, submitted his change-of-major form to switch from biology to general science. Herbert was the second future NFL quarterback that Prikryl had assisted. Marcus Mariota was a general science major at Oregon a few years before Herbert.

"Embarrassingly, I did not know that he was Justin Herbert," Prikryl said in a phone interview last week. "I knew we had Justin Herbert and I knew he was fantastic, but I didn't put the face to the name."

Prikryl shouldn't be embarrassed. Not many knew of Herbert before he became a star at Oregon and the latest NFL rookie sensation.

Even now, as more become familiar with the name, not many truly know Herbert. Although, there were many guesses about his personality in the lead up to the 2020 NFL Draft.

Herbert was described as an introvert, also known as a shy person, and few NFL teams want a shy quarterback. But that didn't stop the Chargers from selecting Herbert with the No. 6 overall pick in April's draft.

They were well aware of Herbert's physical gifts, just like the other 31 teams, but perhaps the Chargers dug deeper in getting to know Herbert as a person.

"I think a lot of introverts get labeled with that word shy, lack of leadership," Chargers coach Anthony Lynn said. "My son is an introvert, so I raised one. I know what the tags are, but you just look at how people respond to them. That's all you need to know."

The Chargers did their personality research on Herbert and are now getting rewarded for it with weekly touchdown passes from his rocket right arm

"Ultimately, this guy is just very talented," said Denver Broncos coach Vic Fangio, whose team hosts Herbert and the Chargers on Sunday. "Looks to me like he's made up of the right stuff to be a quarterback in the NFL, and fortunate for (the Chargers) and unfortunate for us, I think they found their quarterback for the next 10 to 15 years."

Herbert has only started five games, but he's played so well that questions are now being asked. How did a quarterback who is enjoying a historic NFL start that rivals Patrick Mahomes and Dan Marino become available at No. 6 for the Chargers?

Why didn't the Washington Football Team take Herbert second overall and why didn't other quarterback-needy teams leapfrog the Chargers in the draft order to take him?

Many draft experts described Herbert as having all the physical tools, but somehow that wasn't enough to shake the introvert label that hung like a dark cloud.

Of course, it wasn't all because of Herbert's quiet demeanor, but it likely played a part in why teams were skeptical, and it goes to show that swagger isn't everything. Sometimes saying less means there's more of other leadership qualities.

Herbert won't say teams got it wrong by passing on him and making him the third quarterback selected – that's not his personality – but he did say the introvert tag was incorrect.

"I wouldn't say that's fairly accurate," Herbert said. "I think on the surface it might appear that way, but when I really get to know people and the team, I think a lot of the guys on the team would tell you differently."

Many draft experts and talking heads have said they got it wrong with Herbert, but the Chargers should thank them because all the personality speculation they provided before the draft became their gain.

Herbert celebrated his first NFL victory against the Jacksonville Jaguars last week by giving star wide receiver Keenan Allen an enthusiastic slap on the behind.

"Yes, sir!" Herbert shouted at Allen.

That doesn't sound like a shy quarterback.

Here's how family members, teammates and former professors described Herbert as a person and leader:

THE REAL HERBERT

College recruiters also got it wrong with Herbert.

Herbert was a three-star high school recruit with no Division I FBS scholarship offers heading into his senior year at Sheldon High in Eugene, Ore. Herbert was set on attending Montana State to play with his older brother, Mitchell, before Oregon made an offer.

"He did not go to (football) camps because he practiced with his high school team," said Mark Herbert, Justin's father. "When other guys were looking for exposure to go to colleges, Justin was practicing with the little kid down the street that he'd grown up with or another kid he played middle school football with or somebody else because that was going to be their team in the

Justin Herbert has a reputation for not looking ahead. He prioritizes the present and enjoyed it by playing baseball, basketball and forming a fishing club in high school.

In college, it wasn't all about making it to the NFL. It was also about improving as a biology student. Herbert agreed to be a biology professor's assistant even though it took time away from football.

But helping the little kid down the street and having extracurricular activities didn't help Herbert in the college recruiting process and it was probably ignored by some NFL teams.

Multi-sport prep athletes have become a thing of the past. It's now about specializing in one sport and getting as much exposure as possible by participating in 7-on-7 tournaments, creating Youtube highlight videos and announcing every college offer received on Twitter.

You can't find Herbert on Twitter, although he does have an Instagram account.

"He didn't enroll early (at Oregon) because he wanted to play his senior year of baseball with his buddies," Mark Herbert said.

Justin Herbert stayed in one place before the NFL called, never leaving Oregon while the university's coaching staff changed twice in four years

Mark Herbert recalled being asked by a local reporter if Herbert would consider transferring if he lost the quarterback job when Willie Taggart replaced Mark Helfrich as head coach in 2017.

"What are you talking about?" the older Herbert remembered asking. "I don't understand the line of question. What's Justin going to do? Get his degree in biology, he's gonna play football and he's gonna go to medical school or he's going to go to the NFL.

"I don't know what he's going to do, but he's not leaving. That's not what Justin does."

Justin Herbert also didn't leave when Mario Cristobal took over in 2018 and then stayed for his senior season, despite being projected as a first-round selection.

Sticking around for an extra year to play with friends gave pundits more time to analyze Herbert as armchair psychologists.

He wasn't viewed as the committed teammate who wanted to help win a Pac-12 championship. Instead, he was the quarterback who struggled against Arizona State and lacked the alpha-male personality to lead an NFL locker room.

But Herbert proved in high school and college that he doesn't run from adversity and makes it work with what he has. Those are the leadership traits that went unnoticed, and he's showing it again in the NFL by elevating undrafted players such as Jalen Guyton, Tyron Johnson and Donald Parham and doing it without his top offensive linemen, Bryan Bulaga and Trai Turner.

Herbert gets everyone involved and is not afraid to ask for advice. But all of that was lost during the lead up to the draft and it became the Herbert family's gain.

Mark and his wife, Holly, were rooting for their son to play for the Chargers. They have family ties to Southern California.

Justin Herbert's paternal grandfather, Roger, played football and ran track for Fullerton College before transferring to Oregon State. Herbert's maternal grandfather, Rich Schwab, grew up in San Diego before playing football at Oregon.

"We looked at (the draft order), 'Hey, Los Angeles all the way." Mark Herbert said. "Oh my goodness, travel-wise, and family-wise, teamwise ... a lot of things pointing to the Chargers."

Mark Herbert credited the grandfathers for Justin's professionalism and said his son got plenty of good qualities from his mother Holly.

"I'd say Justin is fiercely loyal and fiercely focused and dedicated and definitely gets that from her," Mark said.

Justin Herbert's love for science likely came from his father, who was a science and biology teacher for middle school and high school students.

HERBERT, THE COMEDIAN

Chargers defensive tackle Linval Joseph played four seasons with recently retired Giants quarterback Eli Manning. The two-time Super Bowl champion was also described as an introvert.

Joseph sees similarities between Manning and Herbert.

"I felt like there was two different types of Elis," Joseph said. "You have funny Eli and then you have 'get the job done' Eli. Two minutes in the quarter, fourth quarter, need this drive and he woke up, and when he woke up, he made those big throws, made those big plays, and I see that in Herbert. I really do.

"I feel like he's going to have a great career and once we put everything in order, he's going to be elite. He's going to be great."

Chargers rookie wide receiver K.J. Hill can attest to Herbert's comedic side. Hill explained why Herbert was shown in a scene of "Hard Knocks" doing a lengthy "whassup" from the popular Budweiser commercials.

"I told him you gotta say the 'whassup' in the huddle," Hill said. "I told him to say it in the huddle before he called a play or something like that. It was something silly like that. He was practicing basically before he did it to get my OK if it was good or not."

Herbert and Hill texted each other after being drafted by the Chargers and have become close friends

"Inside the locker room, (he's) making jokes, talking," Hill said about Herbert. "He has not been a quiet guy since I've been around him. We're always talking about anything and everything, so I feel like he got a great personality and great competitor side that I love about him, too."

Hill said he's a better "Call of Duty" player than Herbert, but he gave his quarterback the edge in golf.

"Justin likes to golf," Hill said. "I told him the only close thing I get to golf is Top Golf."

HERBERT, THE TUTOR

Mark Carrier, a professor at Oregon, was in need of a teacher's assistant for his Biology 212 course. Herbert was one of his best students, but Carrier assumed he didn't have time to teach the material to other students for the upcoming quarter.

"I figured no way a football player is going to have the time to do that, but in passing one day, I told him, 'Hey, you know if you weren't so busy being the quarterback of the football team I would definitely offer you this role," Carrier recalled.

Without hesitation, Herbert took the offer and assisted the class of about 200 students.

"It's a pretty interactive class time," Carrier said. "You can tell if people are going to hide what they know or help others along. Justin was the kind of guy who helped the people around him.

"It was clear to the people around him he understood the material more quickly than most.

He didn't struggle as much as people tend to do. It's a very challenging course. He was very helpful to the people around him."

At the time, it wasn't certain that Herbert would be a top NFL draft pick. Carrier said Herbert expressed interest in a career in medicine or becoming a researcher.

"I was just really interested with how everything worked out (in biology) and science and kinda how your body processes things and kinda explaining the natural phenomena that happened around us," Herbert said.

Biology sounds as complex as breaking down NFL defenses. Herbert being able to grasp intricate material at a fast pace while also teaching it is perhaps another leadership sign (and an indicator of future success) that went unnoticed

"That might be a reach, but it's a good analogy," Herbert said about comparing football to biology. "Having a good understanding of defenses, coverages and things like that. It definitely helps."

Herbert said his top passion has always been football. He'd said he would likely be a coach right now if he wasn't an NFL quarterback.

"Hopefully I'd be coaching the game or somewhere involved in the game," Herbert said. "I just love football too much to not be around it."

That's the real Justin Herbert. Passionate about football, but with other interests. Not the loudest, but a quiet genius with an occasional comedic side.

"I think he's more outgoing than what people give him credit for, but that's OK," Lynn said.

The Chargers said that's OK to Herbert's personality and now, as Fangio mused, they stand to reap the rewards for years to come.

What do Chargers have in Justin Herbert? QB testing his risk vs. reward limits

By Jeff Miller Los Angeles Times October 18, 2020

The Chargers had 14 seasons of Philip Rivers' on-field bravado, 235 consecutive starts by a quarterback who rarely saw a throwing window too small andeagerly accepted any risk for whatever reward.

After four starts, what do they have in Justin Herbert?

"I think it's too early to decide that," Herbert said. "Obviously, I'd love to complete every pass that I throw. But it's not going to happen. I'm going to make mistakes."

Rivers never shied from taking chances when he saw opportunity. He often shrugged off interceptions, particularly those thrown in desperation late in first halves or at the end of games.

That attitude, buttressed by his unending belief in his right arm, shaped Rivers into the quarterback that he was with the Chargers — a playmaker who also could make crushing mistakes.

The style clashed with the preferences of coach Anthony Lynn, who preaches, above all else, limiting turnovers. The Chargers have dropped their past nine games when losing the turnover battle.

"I think I should always be alert and prepared to take care of the football ... make smart decisions," Herbert said. "It should never feel easy or anything like that out there."

Just before the two-minute warning in the second quarter Monday, Herbert was faced with weighing the risk against a potential reward he spied deep down the middle of the field.

On third and 12 from the Chargers' 16-yard line, he scrambled from pressure to the left sideline and, rather than step out of bounds, fired toward a well-covered Jalen Guyton.

The one thing the Chargers didn't need at that point was a turnover to set up New Orleans with a short field. A fumble near the end of the first half already cost them a game-changing touchdown in Week 4 at Tampa Bay.

This time, Herbert threw long enough that the ball sailed over the head of Guyton and the two Saints defenders and fell to the turf just beyond midfield.

The Chargers then punted but gave up a 14-yard return, and New Orleans took over at its 49 anyway. Eight plays later, the Saints scored to cut a 17-point deficit to 10 entering halftime.

So Herbert avoided giving away the ball, but the Chargers still couldn't avoid giving up another crucial last-second score.

"I gave him a chance to go make a play," Herbert said. "Yeah, I could have made a better ball. But that's a decision I stuck with. ... Yeah, I could have been more cautious. But I really believe in that guy."

Entering Week 6, Herbert was ninth in the NFL in passer rating at 107.1, just two-tenths of a point behind Patrick Mahomes.

Only Dak Prescott (sidelined for season), Aaron Rodgers and Derek Carr had more completions for 40 or more yards, confirmation that Herbert possesses the ability for the quick strike.

He has an interception rate of 2.1%, which ranked 17th out of the 32 quarterbacks with enough attempts to qualify.

In four years at Oregon, Herbert hardly was reckless. He was picked off 23 times in 1,293 attempts (1.8%). He never had more than eight interceptions in a season or two in a game.

History suggests he'll take care of the ball over attempting to squeeze passes into areas where overriding danger lurks.

But, ultimately, Herbert's precision won't just involve keeping the ball out of the hands of defenders. He'll also need to fine-tune his game to meet what the NFL requires of quarterbacks trying to take over franchises — an exactness he lacked on the final two plays Monday.

Facing third and seven, Herbert missed an open K.J. Hill, throwing well behind the rookie wide receiver on a play that would have gained at least 12 yards.

Herbert then connected with Mike Williams, but his pass was right on Williams rather than slightly ahead of him. Lynn said better ball placement would have secured a first down. Instead, Williams was stopped inches short.

"We did some great things and we did some notso-great things," Herbert said, speaking of the offense in general. "It's all about fixing those notso-great things."

For the third time in his four games, Herbert won a rookie of the week honor Friday. So he's 3-1 in personal recognition but 0-4 in the NFL standings.

He has struggled for wins before. During his freshman year at Oregon, Herbert lost four of his first five starts. By the end of his senior season, the Ducks were going 12-2 and winning the Rose Bowl.

"That freshman year was tough," Herbert recalled. "People kind of splintered off. But, over the course of the years, we stuck together. ... That's what it's all about, sticking together and riding with your guys."

The Chargers are riding with Herbert, both the team and the player still figuring what they have in one another.

Chargers' Justin Herbert learning he can't let the perils of running in the NFL slide

By Sam Farmer Los Angeles Times October 15, 2020

Justin Herbert, with his smooth throwing motion and surgical precision, has proven he's already a top-notch NFL passer.

Now, the 6-foot-6 Chargers rookie needs to work on his going-to-the-ground game.

He took off running in his first career game and clobbered Kansas City linebacker Damien Wilson when they collided near the sideline. Whereas Herbert nonchalantly popped to his feet, Wilson appeared knocked out cold.

Two weeks later, Herbert tore off a five-yard run against Tampa Bay and lowered his shoulder on Buccaneers safety Jordan Whitehead. This time, the defensive player got the better of the crash, as Herbert needed a few moments with his hands on his knees to compose himself. Whitehead was flagged for unnecessary roughness.

"Feet-first sliding is probably the best option I should go with," Herbert conceded later. "I grew up playing baseball so I feel like I'm pretty comfortable with sliding. It's a little tough on the grass, your cleats get stuck a little bit, but it's definitely something I've been practicing. Moving forward, I'll be better about it."

Chargers coach Anthony Lynn hopes so. He could be forgiven for watching replays of those collisions through his fingers while covering his eyes.

"Bad coaching by me right there, bad coaching," Lynn said. "I don't want him taking hits like that, like he did from the Chiefs. ... I want him to get down. I don't want him to take those hits in the National Football League."

Theoretically, Herbert could look across town for pointers from another young quarterback. The Rams' Jared Goff, the son of a former Major League Baseball player, has had sliding issues of his own.

In the two years since the NFL made a rule change — stipulating a quarterback doesn't have to slide feet first to be considered giving himself up, and instead is afforded the same defenseless-player protections when he dives forward — Goff has found himself getting "caught in between sometimes."

"I'm used to going feet first, and I have my whole career," Goff said. "And then in the last year or two, I want to go head first. I don't want to lose those three yards. But at the same time, you're kind of trying to figure out where your momentum is."

His father, Jerry Goff, who played catcher in the majors for six years, wishes his son would hit the deck more often, yet understands why he doesn't always do so.

"Do I encourage him to slide? Yeah, 100%," the elder Goff said. "But there are times, like he did in the playoffs against Dallas, and a few times in college, where you've just got to deal with it and go get that first down. You're not going to slide short in that situation. But I would say 90% or more, you're just going to slide and play the next down."

The dilemma is older than Red Grange. Should a quarterback risk injury by fighting for that extra yard, either by dropping a shoulder and delivering a blow, or by diving forward as a human missile?

Or should he sacrifice that extra yard or two and safely slide feet first?

"We've got to coach these quarterbacks out of the macho-man approach," said Hall of Fame personnel executive Bill Polian, who thinks all NFL teams should build sliding pits at their facilities to teach quarterbacks. "Playoffs are one thing; that's a different cat altogether. But in terms of the regular season, never lower your shoulder. Don't take those kinds of blows. The rule is there to protect you: Go slide."

Sometimes, even sliding feet first is unsafe. Last Saturday, Clemson quarterback Trevor Lawrence, the overwhelming favorite to go No. 1 in next spring's NFL draft, took a shot to the helmet from University of Miami safety Amari Carter while sliding. Officials ejected Carter for targeting.

In 2006, Kansas City quarterback Trent Green absorbed a brutal hit to the head from Cincinnati defensive end Robert Geathers while sliding feet first. Green suffered a serious concussion and the replay reverberated throughout the league.

"I remember being like, 'Yeah, see? I don't want that to happen. I would rather dive head first, I'm in control of my head," recalled former Seattle Seahawks quarterback Matt Hasselbeck, who took a ribbing from his coaches about his aversion to sliding. "I sort of remember being made fun of by Mike Holmgren and Jim Zorn about how I didn't slide, like I couldn't slide."

So Zorn, the former Seahawks quarterback who later coached the position for the team, unfurled a Slip 'n Slide at practice in hopes of teaching his passers how to avoid big hits by gracefully going to the ground. He even brought in Seattle Mariners first baseman John Olerud as a sliding tutor.

"The thing was, we knew how to slide," Hasselbeck said. "It wasn't like we didn't know. We just preferred to dive."

According to NFL rules, a defender must pull up when a runner gives himself up with a feet-first slide. If a defender already has committed himself and makes unavoidable contact with the sliding runner, it is not a foul unless the defender makes forcible contact to the head or neck area of the runner with the helmet, shoulder or forearm, or commits some other act that is unnecessarily rough.

But the runner bears the responsibility of starting his slide with ample time for the defender to pull up and avoid the hit.

"Pursuing a guy, I would give him the benefit of the doubt that he was going to slide," former Rams defensive tackle D'Marco Farr said. "But you'd better start that slide within two or three steps of me. Make it obvious. If not, I'm going to treat you as a runner that's attacking my goal line, which means I'm going to try to knock your teeth out."

The notion of sliding never appealed to Hall of Fame quarterback Steve Young, but not because he sought those extra yards at all costs. He just didn't feel that sliding provided him enough protection.

"My own philosophy was sliding was a nightmare," Young said. "Sliding is saying, 'Just hit me in the face.' I always thought it was much safer to go forward, find a soft spot forward."

What's more, Young said, officials routinely get the placement of the ball wrong when a player slides feet first.

"Inevitably, the referee gives you a spot farther back than you thought it would be, or than it should be," he said. "It's a weird thing. I don't know what sliding does that creates this image that the ball's downed earlier than it was.

"I always thought I got a better spot when I was going forward. It's like an optical illusion for them. When I slid, nine times out of 10 I'd turn around and say, 'Where are you marking that? That's not right."

Not surprisingly, some of the quarterbacks who had the option of playing pro baseball — notably Seattle's Russell Wilson and Arizona's Kyler Murray — are the most graceful sliders.

"I think playing multiple sports is a very big thing in terms of getting those extra yards, also being smart, getting down," Wilson, selected in two different MLB drafts, told reporters in 2017. "The ability to quickly slide, too. When you hit a ball in the gap, you've got to get to second base and get there fast. You've got to know where to slide, how to get around the tag, and everything else.

"I don't really like sliding head first, never did when I was playing baseball. But sometimes it's necessary. ... You've got to be smart in how you do it"

Not everyone is a pretty slider. Peyton Manning got an earful from his Denver teammates in 2012 when he clomped downfield against Carolina, then executed a hideous slide — think Evel Knievel at Caesars Palace — that excavated a sizeable divot when his left knee brace burrowed into the turf

"It's not even worth explaining what happened," Manning told reporters at the time. "It looked bad, and the fact that my knee brace got caught, nobody wants to hear that. It is what it is, as they say, and it's right there on film. I'm very aware that it's fair game for criticism and ridicule."

In those hold-your-breath bashes of bodies, it's frequently the quarterback who comes away staggering. There's a reason for that.

"Justin Herbert does no tackling. None," Young said. "And then he's running into people where that's all they do is tackle.

"I used to see smaller guys in the defensive backfield, and I was like, 'OK, I can take that guy on.' But you've got to remember, even those guys, that's all they do is tackle."

When and whether a quarterback should slide often depends on where you're standing, as in, which sideline.

"When it's your own guy, you want him to get down," Farr said. "When Kurt Warner scrambled, I'd be the first one yelling, 'Get down!' And I would tell him, 'Your body doesn't belong to you, it belongs to us.' If he gets tagged, it affects us all "

Young's philosophy: Your most important play is your next one.

"Risks just to show your manhood don't help you get to the next play," he said. "The truth is, if you've still got the ball in your hand, there's been a general failure anyway. Don't compound it by trying to run over somebody to impress someone."

After Herbert's debut, while the Chargers and Chiefs were mingling on the field, Kansas City's Patrick Mahomes offered him some words of advice: "Protect yourself on some of those runs."

Sometimes, staying up requires getting down.

Reel talk: Chargers rookie Justin Herbert quietly goes about business, unless it's fishing

By Shelley Smith ESPN.com October 12, 2020

COSTA MESA, Calif. -- By now, it's fairly clear what Los Angeles Chargers rookie quarterback Justin Herbert can do with a football. If you want to see him smile, ask him to launch it 70 yards into the waiting hands of a teammate in the end zone or sling a slant to a guy crossing the field.

But if you want to see Herbert beam -- really beam -- have him cast a line in the ocean and reel in a 22-inch halibut. Then he's just like a little kid, with a grin from ear to ear. He's certainly happy about the touchdown pass, but he's downright giddy when it comes to the halibut.

Herbert was named the Chargers' permanent starter on Thursday after impressing coach Anthony Lynn with his poise, quick thinking and production (77-of-107 passing for 931 yards, five touchdowns, three interceptions) through his first three games. Lynn also likes Herbert's patience, something he learned by throwing line after line into the pond behind Albertsons on Coburg Road in his hometown of Eugene, Oregon.

It was so much a part of Herbert's happiness routine that he formed a fishing club at his high school along with a former teammate, Ryan Phillips, whose father, Les, was one of the football coaches.

Herbert played three sports, "but people were kind of more interested in the fishing club than anything else," Les told the Daily Emerald, the University of Oregon's student newspaper, in 2016. They even made T-shirts.

Before the country shut down in March because of the coronavirus pandemic, former adversary Michael Pittman Jr. (who played for USC and is now a wide receiver with the Indianapolis Colts) and his girlfriend, Kianna Galli, took Herbert to the Huntington Beach Pier in Huntington Beach, California, where they spent an hour hooking bait while Galli filmed their YouTube TV show.

Chargers tight end Hunter Henry hasn't heard the quiet Herbert discuss his fishing prowess, though noted that "he's always got some sort of fishing glove on."

He had a "Toes to the Nose" hat -- a Laguna Beach surfer favorite -- on in February as Pittman tried to play his role as the sophisticated Cali kid to Herbert's more reserved persona. At one point he badgered the chit-chat-challenged Herbert with questions as unknowing fishermen cast lines in between guys who would go on to be the No. 6 and No. 34 picks, respectively, in the 2020 NFL draft.

"So Justin," Pittman said in his not-so-shy outside voice, "how was it winning that ROSE BOWL?"

Silence.

Pittman: "You know the Rose Bowl? When you guys beat Wisconsin, like a month ago?"

Silence.

Pittman: "And then you went to the Senior Bowl and had the MVP honors?"

Silence

Pittman: "Top-10 draft pick?"

Herbert: "WILL YOU SHUT UP?"

Pittman: "Yes, yes sir."

As loud and chatty as Pittman can be (they were taping for his YouTube channel, Michael and Kianna, which now has more than 296,000 followers) Herbert is the nearly the exact opposite -- at least in public -- and always makes sure to say the right thing

"Over the past couple of months," he said a few weeks ago, "I've come to realize that there's nothing else that I'd rather be doing. Playing football for the Chargers is something that I've dreamed about. If I go out there and do everything right, study and work hard, good things will happen."

It's part of the way he was raised, the middle child of three boys, one of whom is in school to become a doctor, the other a tight end at Oregon. They are sons of a former athlete and grandsons of another Duck.

They live a stone's throw from Autzen Stadium, where they went to as many Ducks games as possible growing up, marveling at quarterbacks such as Joey Harrington and Marcus Mariota.

Herbert was a 4.01 biology major and a teaching assistant for one of the toughest biology classes -- Bio 212, organisms -- and came back to school his senior year to finish what he set out to do when he was named the starting quarterback as a freshman in 2016: win a Rose Bowl and avenge a 4-8 freshman season.

But Herbert has never been one for small talk. Yes, he's a rookie, and rookies have to be wary. Whenever Herbert talks to the media these days, it's always honest and with a deference most aren't used to.

Herbert is already beloved in Los Angeles and by a fan base starving for a star, a process that started earlier than almost everyone expected.

Herbert was the backup quarterback in Week 1 and was expected to fill that role again in Week 2 as the Chargers prepared for their SoFi Stadium opener against the defending Super Bowl champion Kansas City Chiefs.

Suddenly, starter Tyrod Taylor was the victim of a pregame "blind" injection, causing his lung to collapse, and Herbert was thrown into the starting spotlight. It was so sudden that Lynn didn't know about Taylor's injury until after the coin flip. Herbert's mother, Holly, missed the first few plays because she was sure that her son wasn't going to see action.

Herbert barely blinked, leading the Chargers to a touchdown on his first NFL drive (which he ran in) and throwing for 311 yards and another score as L.A. took the Chiefs to overtime.

He got stronger the next week, nearly leading a come-from-behind victory over the Carolina Panthers with a final play he says "they practice every day," the hook-and-ladder that Austin Ekeler wasn't able to secure from Keenan Allen.

He improved even more in Week 4, staking his team to a 24-7 first-half lead against the Tampa Bay Buccaneers and Tom Brady. Herbert went 20-for-25 for 290 yards and three touchdown passes against the Bucs -- including 53- and 7-yarders, respectively -- before throwing a late interception to Carlton Davis as he was trying to lead the Chargers to a game-tying score.

"Despite the loss it was an awesome experience," Herbert said. "Just to be out there playing in Tampa Bay alongside my teammates, it doesn't get any better than that. Yeah, we lost, but we're going to learn from it, and I know I'm going to get better from it."

And now it's on to New Orleans to face another legend, the Saints' Drew Brees, on Monday Night Football.

Maybe the Chargers will get over the hump this time and get Herbert his first NFL win as a starter. Just don't ask him to talk too much about it

But he did speak up after catching the halibut with Pittman, the biggest of the day.

"Gonna need some help with this one," he said to Pittman as he lay the fish on the sand.

Not that Herbert is a weakling -- just the opposite. But halibut have teeth. That's all he needs -- teeth chomping into his million-dollar fingers.

That wouldn't be good at all.

Is Justin Herbert the next Philip Rivers for Chargers? 'He doesn't play like a rookie'

By Jeff Miller Los Angeles Times September 8, 2020

He was asked about the Chargers' new offense this season, an offense that is expected to be more ground-bound.

Defensive end Joey Bosa did not hesitate before launching into an answer that offered a counterpoint.

"Who knows?" he said. "Maybe Herbert's going to be an absolute beast out there, throwing dimes left and right, and we could end up relying on his arm more and more throughout the year."

At this point, Bosa was reminded that Justin Herbert isn't the Chargers' current starting quarterback.

The NFL's highest-paid defensive player of all time then went on the offensive, apologizing to Tyrod Taylor and trying to laugh off a funny yet awkward moment.

Here was a normally charging defensive end, a celebrated pass-rushing machine, suddenly backpedaling like a frantic free safety.

That's where the Chargers stand at football's most important position as the 2020 season opener approaches.

They are in full transition, from one franchise icon in Philip Rivers to potentially their next franchise icon in Herbert.

In between is Taylor, a 10th-year veteran who backed up Rivers last season and will be given the chance to lead a team many observers project as a playoff contender.

If Taylor succeeds and the Chargers win, Herbert might not play a meaningful snap all season. If Taylor and the Chargers fail, Herbert and the franchise's future could arrive sooner than scheduled.

"We're trying to develop a quarterback, but a lot of these young guys are trying to develop," coach Anthony Lynn said. "Yes, we want to win at the same time. I understand that we can't rush this process.

"It's going to come to Justin. He's an extremely hard-working young man. I like where he's at right now with his development. ... If he continues this way, then he's going to be just fine."

In April, Herbert was the sixth overall pick in the NFL draft, a lofty position that brought with it a guaranteed \$26.5-million investment and all the expectations attached to that sort of dollar figure. Soon after, he was so eager to begin his professional career that Herbert drove from his family's home in Oregon to Orange County to work with a local quarterback coach during a pandemic that, at times, threatened to shut down all of society.

He traveled a great distance to work on many things, not the least of which was something as basic as the football itself: receiving a snap from center

In four years at Oregon, Herbert threw 1,293 passes. Every one of them originated from the shotgun formation.

Of the first 10 snaps in Herbert's first practice of his first NFL training camp, eight came from under center. Each exchange was flawless.

"He has surpassed my expectations in fundamentally acclimating to the pro game," Chargers quarterbacks coach Pep Hamilton said. "He did an excellent job over the summer of working on things that would be expected once he got here."

In college, Herbert was known for his strong arm and fleet feet. At 6 feet 6 and 236 pounds, he is one inch taller and a few pounds lighter than Cam Newton, a quarterback so large that former NFL defensive tackle Gerald McCoy once said Newton should be ruled illegal for the position.

Appearance-wise, Hamilton said Herbert reminds him of Vinny Testaverde, who is 6-5 and spent two decades as an NFL quarterback. As with Testaverde, Herbert possesses what Hamilton called "a very efficient throwing process."

"You hardly ever see Justin throw a ball that's not a tight spiral," Hamilton said. "He has the ability to attack the entire field with the arm talent that he has."

That talent will be on display at some point for Chargers fans, though no one can be certain when that point will arrive.

Rivers sat for two years before he started. Patrick Mahomes started one game as a rookie. Dak Prescott, Carson Wentz, Russell Wilson and Matt Ryan all started from the first snaps of their first seasons.

Herbert had his moments during his initial NFL training camp, hitting tight end Stephen Anderson on a streaking seam route one day and another day zipping a ball to fellow rookie Joe Reed through the slightest of windows.

"He does a heck of a job of staying in the pocket when the pressure's coming," offensive coordinator Shane Steichen said. "He hasn't flinched yet. So that's a big sign of success down the road as he continues to grow in the system and in this league."

Said defensive coordinator Gus Bradley, "He doesn't play like a rookie quarterback."

Oftentimes after practice, Herbert and fellow backup Easton Stick would remain on the field, tossing passes into nets and attempting to perfect their footwork.

These sorts of quiet moments are a long way from Sunday afternoons at SoFi Stadium but also necessary steps to get there.

For now, it's Taylor starting and Herbert waiting in a Chargers quarterback room where the present and the future must coexist.

"It's all love," Taylor said. "We're on the same team. We're trying to accomplish the same goal ... just natural competition and everyone bringing their best game. That's good for our room, good for our offense and good for our team."

Justin Herbert Finding Guidance in A Familiar Face

By Hayley Elwood Chargers.com August 27, 2020

Being a rookie in 2020 is virtually – no pun intended – uncharted territory.

Whereas training camp would usually be a checked box in their offseason program schedule, it's become the first time they've gotten to take the field as members of their newest team.

For Justin Herbert, despite having no OTAs or minicamp, he did get an opportunity to work out with some of his teammates before camp began. But in order to further his development, he also turned to someone who came before him for advice on being a pro.

That person Herbert named was former Chargers and Oregon QB, Kellen Clemens.

"One of the guys that I actually ended up talking with was Kellen Clemens who played here a couple years ago," Herbert said. "He's one of those Oregon guys that has been so helpful and is a mentor of mine and I've really looked up to him. He had some great things to offer, a bunch of advice to give, so it was really good to speak with him."

As for that advice?

"He told me your career is never going to be always uphill," Herbert reflected. "There are going to be ups and downs and at the end of the day, you need to get better. You're going to make mistakes along the way. It's not about how high it gets or how low it gets. It's always about climbing back up and doing better the next day, and never letting your past mistakes affect your future. So he really helped me with that."

As a Duck alum and Oregon native and resident, Clemens had a front row seat to Herbert's college career. Back in the spring, he discussed what the Bolts were getting in the player now donning No. 10.

"I'm excited for the Chargers because I think they're getting a really good, solid player," Clemens said. "Obviously, he's got the size, he's got the athleticism. He's obviously smart enough when you look at his GPA. I'm excited for the Chargers because I think he's going to be a good fit

"(Herbert) just does it the right way. You're never going to read his name in the papers for something like (if he) was out at 2:00 a.m. or in the wrong place at the wrong time. You're not going to do that with him. I've got a 10-year-old son, and when he starts to ask me, 'Dad, is this guy a good role model?' I'm trying to steer him in the direction of guys he can emulate both on the field and off the field. Justin was just one of those guys. You watch him in an interview, he's wellspoken. I still am in touch with people at the university and you ask (questions like,) what type of guy he is, is he a good leader? Is he a good teammate? How is he in the community? And Justin was unanimous and checked all the boxes of all of those (questions.)"

Herbert's taken the advice Clemens gave him to heart.

With camp now in full swing, he discussed the biggest thing he's learned so far and how it's a lesson he'll keep with him as his career progresses.

"Being a good quarterback does not come down to every single little play," Herbert said. "It's much bigger than that. It's always about putting your team in a position to win. You might throw an incompletion, you might throw an interception, but it's always about coming back on the next one and putting your team back in a position and making up for it and never getting down on a bad play or negative play. But it's always about limiting those and refocusing."

Johnny Unitas, Dan Fouts and Justin Herbert's Chargers destiny

By Daniel Popper The Athletic August 3, 2020

In the summer of 1973, Dan Fouts was a wideeyed 22-year-old rookie quarterback embarking on what would become a Hall of Fame career.

Earlier that year, the San Diego Chargers drafted Fouts out of Oregon in the third round, 64th overall. He joined a roster that included a 40-year-old Johnny Unitas, who, at that juncture, was unquestionably the greatest quarterback ever. The Chargers traded for Unitas after he spent the first 17 years of his career with the Baltimore Colts, for whom he threw for 39,768 yards and won three titles, including Super Bowl V

Unitas was well past his prime in 1973. But his quarterbacking knowledge was virtually unparalleled.

And that year, Fouts found himself at a bar with Unitas, and the two chatted about football over beers.

"Just a lot of nuances of playing the position," Fouts recalled of that drinking session with Unitas in an interview with The Athletic. "About reading coverages and getting a pre-snap read. It's like in a poker game where you're looking for a tell, and you find the tell through your film study and your scouting reports, and then by watching a guy and what you might know about his background. All of that goes into where you're going to throw the damn ball."

Unitas spilled the secrets. Fouts soaked them up. He still remembers that evening nearly 50 years later.

"I had to buy a lot of beer," Fouts quipped. "But it was fun. I learned a lot."

Now Fouts is anxious to pay those lessons forward to the new face of the Chargers — a wide-eyed 22-year-old rookie quarterback, drafted out of Oregon, now ready to embark on his own NFL career.

Yes, that would be Justin Herbert.

Fouts had planned to be a part of the broadcast team for the Chargers' preseason games, but those have been canceled because of the pandemic. Fouts laments the missed time. He wants to do for Herbert what Unitas did for him, and to be the through-line from one of the game's most iconic players to the future of the organization he represented so admirably for 15 seasons.

"I was hoping to spend a lot of time with him. But that's all gone," Fouts said of Herbert. "I missed out there, and I feel bad about that, because there's a lot I want to share with him about just playing the position."

Publicly, the organization has branded 2020 as A New Era Of Chargers Football. And to some degree, that rings true. Philip Rivers, the team's starting quarterback for the past 14 seasons — and a player just as synonymous with the Chargers as Fouts — is gone, having signed with the Colts as a free agent. The Chargers are moving into a new stadium, finally cementing their transition from San Diego to Los Angeles. And now here is Herbert, with his flowing golden locks and West Coast vibes, to carry the Chargers into this self-proclaimed new era.

And yet the ties to the past are undeniable. The young man tasked with starting this next chapter in franchise history is inseparable from that history, so much so that Herbert, in many ways, has always been destined to be in this spot, with this franchise, writing this future.

Fouts was close friends with Herbert's grandfather, Rich Schwab, an Oregon legend who played receiver for the Ducks in the early 1960s. Schwab died unexpectedly in January 2018.

"Just a fucking great guy," Fouts said of Herbert's grandfather. "You say the word 'Schwabby' around Oregon, everybody knows who you're talking about."

So Fouts always had an eye on Herbert, even if he didn't officially meet him until a "couple years ago" when Herbert was at Oregon.

"Just watching Justin through the years from high school on through his years at Oregon," Fouts said, "there's been a real interest obviously and a connection there."

The connection has only deepened now that Herbert is following Fouts' footsteps even further into life and into the NFL.

"I'm a proud Duck," Fouts said. "And I'm really excited to watch Justin play."

"Mr. Fouts is an incredible person," Herbert said after the draft. "To know that he was such a great man and such a great football player, it's really cool. It's a really special opportunity."

The Chargers ties run even deeper, though.

Growing up in Eugene, Ore., Herbert and his two brothers had no NFL team to root for. So they settled on the Chargers. Herbert specifically mentioned LaDainian Tomlinson as a reason why they gravitated toward the San Diego team.

Herbert would often wear a Chargers T-shirt when he was a kid. And after Herbert was drafted, a Reddit user who claimed to have gone to elementary school with Herbert posted a photo of the new Chargers QB wearing the shirt. Herbert later confirmed it was him in the photo.

"I actually wore that shirt a lot," Herbert said in May. "Kind of funny how it worked out."

It is kind of funny, isn't it?

Or destiny, depending on your perspective.

Herbert grew up a Chargers fan.

In an elementary school worksheet, Herbert predicted he would be playing professional football in Los Angeles.

Herbert went to Oregon, same as Fouts, the Chargers' first homegrown Hall of Fame quarterback.

And same as Fouts, Herbert got drafted by the Chargers at age 22.

It all seems meant to be.

The last link to complete the full circle is that conversation with Fouts — for the Chargers wisdom of yesteryear to find a new home in the mind of the team's bright future.

"There's a lot that I have to share, and I'm anxious to do that," Fouts said. "At some point, I will"

Justin Herbert's journey from Oregon to NFL has SoCal roots

By Jeff Miller Los Angeles Times April 24, 2020

With the sixth pick in the 2020 NFL draft, the Chargers selected Justin Herbert.

Or was he the one who selected them?

"This is the greatest thing that could have happened," Herbert's father, Mark, said. "It's perfect for Justin. I don't know that I've ever seen him as excited, as focused, as ready as he is now. We couldn't have handpicked anything better."

Shortly after the Chargers drafted the former Oregon standout Thursday, a photo surfaced on the internet of Herbert as a child wearing a Chargers T-shirt. That's just the beginning.

Growing up in Eugene, Ore., where there is no NFL team, Justin and brothers Mitchell and Patrick were Chargers fans. Each had a jersey. There was a David Boston, a Drew Brees and a LaDainian Tomlinson.

There are family roots in Southern California, one grandfather being from San Diego and the other from Fullerton. One set of great-grandparents was from Orange County.

The family has vacationed here plenty and visited more often.

"Justin would go to the moon to play," Mark said. "He didn't care. But, if you did have a say, this just made so much sense."

After a pause, the father added: "I don't want this to be corny. But, you know, the story does sound kind of corny."

That's just how things are today for this newest Charger, a small-town kid and multi-sport prep star who grew up close enough to Autzen Stadium to practically hear the roars and eventually caused those roars himself as Oregon's quarterback.

Being drafted into the NFL might be as big a dream as playing in the league, the made-fortelevision production poignantly capturing the Herbert family and all their emotions when the Chargers — their Chargers — called.

It was a very real version of fantasy football.

"I'm just so happy for the family," said Lane Johnson, Herbert's high school football coach. "I'm telling you, this Herbert family is off the charts. They're as humble and kind as you can get."

Sheldon High was where Herbert, in the months leading up to his senior season, began to emerge as a quarterback.

He already had been an ace pitcher on the statetitle-winning baseball team and soon enough would be averaging a double-double on the basketball court.

But his football prowess had been delayed, especially after Herbert broke his leg early in his junior season.

He had the talent and the arm, Herbert whistling passes with the sort of zip that, later in college, would result in teammates complaining about their palms smarting.

But it wasn't until after the broken leg, after a few months without football, that Herbert began to realize what he really wanted.

Johnson, a math teacher at the time, remembers Herbert coming to his room regularly to share disappointments he was feeling.

"It was still really emotional for him," Johnson said. "He felt like — and this is typical Justin Herbert — he let the team down when he got hurt. I told him, 'Justin, you got hurt. You didn't get kicked off the team for smoking dope.'

"I think he just needed to grow up a little bit and he certainly did. He used to tell me, 'Coach, I like those other sports, but I love football.' That was a big factor, him being injured and the game being taken away from him."

Herbert's only scholarship offer was from Nevada before Oregon became interested. One day in October of his senior season, the Ducks offered and Herbert committed that night.

There was no place he wanted to go other than Oregon, where Herbert's grandfather Rich Schwab had played.

As kids, he and his brothers discovered the Ducks from Section 12 of Autzen Stadium, Rows 32 and 33 — the location of Schwab's four season tickets.

But when he arrived on campus as a Duck, Herbert was buried on the depth chart. Wanting to play his senior baseball season at Sheldon, he wasn't an early enrollee.

But he hardly was unprepared for the chance. Despite his limited time around the football program, Herbert's grasp of the playbook was so thorough that he was able to take over as starter midway through his freshman season.

This is a student-athlete who, while earning his degree, was a three-time Academic All-America first teamer and received A's in every class but one. Without football, Herbert probably would be bound for medical school.

He is an admitted perfectionist, Oregon coach Mario Cristobal calling Herbert "a detailed machine." His handwriting is said to be strikingly precise. Cristobal joked that Herbert's notetaking appears to be "laser printed."

But, in his first shot as a college quarterback, he and the Ducks fell woefully short of perfection, going 4-8 and hearing boos in their home stadium.

"It wasn't the Oregon football I was used to," Herbert said, before noting that he went through three head coaches and three offenses with the Ducks. "We fought through and dealt with adversity."

By his senior season, Oregon was going 12-2 and winning the Pac-12 and the Rose Bowl, a championship secured when Herbert overcame a so-so passing day to rush for three touchdowns and earn MVP honors.

Throughout his time at Oregon, he even managed to answer doubts about his leadership ability, doubts that resurfaced again during the pre-draft process and continue as a discussion point.

This despite Herbert winning the William V. Campbell Trophy — which recognizes academic success, football performance and exemplary leadership — in December.

Willie Taggart, Herbert's second coach at Oregon, was among those who publicly prodded him to become a more obvious, more vocal leader. One of his closest friends among the Ducks, center Jake Hanson, once called Herbert "the shiest dude I've ever met."

As for the Chargers, general manager Tom Telesco expressed zero concerns about Herbert's leadership, instead praising the resolve he routinely displayed in leading Oregon back from 4-8 and the Autzen boos.

"No matter what your personality is, you can lead," Telesco said. "We've seen him lead. I've seen him lead on the field with my own eyes. Our scouts have seen him lead."

So, when will Herbert have a chance to lead the Chargers? Veteran Tyrod Taylor is the projected Week 1 starter for 2020, with Herbert expected to be groomed as his eventual replacement and possible long-term franchise quarterback.

In the meantime, this somewhat corny sounding story will be allowed to continue. Because of the COVID-19 restrictions, all five Herberts shared Justin's selection together at the family's home in Eugene.

There was no trip to Las Vegas, no loud NFL-sponsored draft party right off the Strip. There was only a quarterback with his parents and two brothers, watching his dream unfold in the most vivid colors possible.

When Herbert's phone buzzed Thursday, he glanced down to notice Telesco's name. One brother, Mitchell, grabbed his arm as his father noticed the caller ID too.

"You go back to getting married, having three boys ... wow, this might be right up there," Mark said. "Winning a Rose Bowl is awesome. Pac-12 championships and state champions, those are great. But this is something else.

"This is an incredible situation, and it's not lost on us or him. I'm just so excited for him because of this opportunity. Hope and opportunity, if you've got those, you're going to be OK."

KJ HILL JR.

Receiver K.J. Hill gets chance to catch Chargers' eyes as rookies report to camp

By Jeff Miller Los Angeles Times July 21, 2020

He prides himself on his route-running. K.J. Hill calls the skill "the biggest thing in my game."

That ability will be tested immediately as the rookie wide receiver attempts to navigate a less-than-traditional route to the start of an NFL career.

First, he had to wait until the third day, the seventh round and the 220th overall pick in April for the Chargers to draft him.

There were 33 receivers selected before Hill, and that's not counting Antonio Gibson, who mostly played wide receiver at Memphis but was drafted by Washington to be primarily a running back.

"It was really hard, seeing other receivers go before you," Hill said. "But I got my name called, and that's the most important thing."

Now, Hill is part of a first-year class of players facing the most uphill, against-the-wind challenge to survive in the NFL. Because of the COVID-19 pandemic, rookies across the league missed an offseason of critical on-field work. Rookies report to training camp Tuesday, with veterans scheduled to arrive on July 28.

In the spring, the Chargers recruited Austin Ekeler, their No. 1 running back and one of the NFL's top underdog stories, to address the rookies about the importance of mastering the playbook.

"If you're a great athlete and you can do amazing things, that's great," Ekeler said. "But if you can't be trusted on the field to protect the team, the ball, you're not going to see much playing time." In 2017, Ekeler made the Chargers late in the preseason as an undrafted long shot out of tiny Western State in Colorado. He didn't clinch a roster spot until the fourth exhibition.

The expectation is that at least two preseason games will be eliminated this year as a further concession to the coronavirus. Those lost snaps will affect the rookies, as well as others.

"I hate to say it, but I think you kind of saw it with Melvin last year," Ekeler said, referring to former Chargers running back Melvin Gordon, who held out into late September and then struggled upon returning. "He sat out and he just missed so much time, and that time is so valuable."

Hill joins the Chargers as the all-time receptions leader at Ohio State, an impressive achievement, certainly, but one that was possible because he decided it was better to return for a fourth college season rather than jump early to the NFL.

Despite his production with the Buckeyes, Hill was buried in one of the deepest wide receiver draft classes in recent memory. His 4.6-second speed in the 40-yard dash was an oft-repeated knock.

"He's super smart and instinctive and has a great feel for how to get open, which a lot of inside receivers need to have," Chargers general manager Tom Telesco said. "Excellent hands."

Before Hill was drafted, Las Vegas and Philadelphia each took three wide receivers, and seven other teams selected two players at the position. Even the Chargers picked up Virginia receiver Joe Reed two rounds before adding Hill.

In fact, he was no better than the third wide receiver named K.J. to be taken, coming after KJ Hamler (second round, Denver) and K.J. Osborn (fifth round, Minnesota).

Still, the Chargers were encouraged by what they were able to add, particularly so late in the draft.

"He's a very crafty route-runner," offensive coordinator Shane Steichen said. "You can get matchups inside with him on linebackers. I mean, he was the all-time leading receiver in Ohio State history and that says a lot."

The Chargers, a team generally recognized as possessing a depth of talent, are in need of a receiver they can trust after Keenan Allen and Mike Williams, both of whom topped 1,000 yards in 2019

The wideout with the third-most catches last year was Dontrelle Inman, who had only eight and appeared in just four games before finishing the season in Indianapolis. Other than Allen and Williams, no Chargers wide receiver reached the end zone.

Hill has a chance to establish himself as the team's third option at the position — an accomplished route-runner trying to find a path that this year keeps winding.

"We had him on our board as a playmaker," coach Anthony Lynn said. "He's had a lot of production. He didn't run extremely fast, but I like the fact that he plays fast. All he does is make plays when he's on the football field."

'I ain't going to forget' — 33 receivers will fuel Chargers rookie K.J. Hill

By Daniel Popper The Athletic May 22, 2020

A month ago, the number 33 meant nothing to K.J. Hill.

Now?

"That's a number I ain't going to forget," he said.

The pain is evident in Hill's voice — not the type of pain that overtakes a man and keeps him down, but the type of pain that festers just long enough to turn into anger, then to motivation.

This pain can lift someone to places they never imagined.

A month ago, Hill, like hundreds of other college football players, was preparing to hear his name called in the NFL Draft. The receiver finished his career with the most catches in Ohio State history, 201, more than David Boston and Hall of Famer Cris Carter, a mentor of his.

Hill was overshadowed in one of the deepest and most talented wide receiver classes in recent memory. He was not the biggest, strongest or fastest in the group. Far from it. But his college production, reliable hands and knack for getting open led to relatively favorable projections from draft prognosticators. Dane Brugler of The Athletic had him pegged as a third-round pick with potential as a starting possession slot receiver.

The third round came and went, though, and Hill did not get a call. A day later, the fourth round passed, too. Then the fifth. Then the sixth.

It wasn't that teams didn't want receivers. They were picking them in droves.

They just didn't want Hill.

Finally, the Chargers selected Hill with the 220th pick in the seventh round.

"I was the 34th-picked receiver," Hill said.

In a matter of days, the number 33 took on a massive role in Hill's life.

The league thinks there are 33 rookie receivers better than Hill.

He begs to differ.

"A lot of people skipped on me. A lot of people doubted me," Hill said. "I'm not fast enough. My hands are not big enough. They want to blow up my attributes. They was questioning it.

"All I can do is go out there and prove them wrong."

One of those 33 receivers will be in the same room with him this coming season. The Chargers took Virginia wide receiver Joe Reed in the fifth round. He was the 18th receiver taken.

Reed is on the list.

"I felt it watching the draft," Hill said of his disappointment. "Every receiver that got picked before me, watching it, seeing it happen. I'm just taking that as fuel and putting that in the back of my head and remembering it every time I'm on the field, and remembering where I got picked and the guys that got picked before me."

Hill was already motivated by his family and his city, Little Rock, Ark., where he grew up and is staying during quarantine.

"My family always took care of me, made sacrifices and kept me on the right path," he said.

"A lot of people don't make it from Arkansas," Hill added. "A lot of people don't make it from Little Rock, especially. So just having the whole town behind me, the whole city behind me, it means a lot. Growing up here, there have been challenges I've had to face. But I feel like those challenges got me to the point where I was able to be drafted. I give a lot of credit to my city."

Hill's Instagram bio is as simple as they come.

"Little Rock 501," it reads, referencing his hometown area code, another important number in his life.

"It's rough here," Hill said. "Growing up with people that went down the wrong path. My friends went down the wrong path, and I stayed on the right path. Seeing people struggle. But it just gave me that hunger to make it out."

He didn't need more fuel. But NFL teams delivered it to him, 33 gallons worth.

"A team gave me a chance, and that was the Chargers," Hill said. "They believed in me and drafted me. All I can do is take advantage of the opportunity and make the most of it and prove the doubters wrong."

There were famously six quarterbacks drafted ahead of Tom Brady in the 2000 draft. They became known as the Brady 6.

Brady had it easy, though. He only needed to remember six names.

Hill has to memorize 33.

That's a lot.

"I know," Hill conceded. "But I'll remember that number 33."

RAYSHAWN JENKINS

Chargers like idea of moving safety Rayshawn Jenkins all over the field

By Jeff Miller Los Angeles Times August 20, 2020

He finally emerged last year, Rayshawn Jenkins becoming the Chargers' starting free safety in his third NFL season.

Coach Anthony Lynn credited Jenkins for playing at an "elite" level at one point and then, on a recent podcast, said Jenkins finished the season among the league's top five at the position.

A fourth-round pick out of Miami in 2017, Jenkins promised Thursday that he isn't done climbing.

"I haven't hit my ceiling yet," he said. "I'm still going up."

To aid in his continued ascension, Jenkins said he spent the offseason adjusting his diet, and eliminating fried foods, pasta and rice. He said he dropped his body fat percentage into single digits.

Not that it was easy, particularly for someone born and raised in Florida.

"I'm a Southern guy," Jenkins said. "So, any time you threw some rice with gravy in front of my face, it was over with. That was going down."

Defensive coordinator Gus Bradley has suggested the Chargers could increase Jenkins' responsibilities this season, positioning him at times closer to the line of scrimmage in part to take advantage of his skill set.

Bradley said the adjustment, which would happen only in certain sub packages, also would allow Jenkins to combat the repetitive nature of backpedaling on every snap.

"The biggest battle he has to fight back there is getting bored, just doing the same thing over and over again," Bradley said. "It can get monotonous. We're trying to do some different things with him just to keep him on edge."

Said Jenkins: "It can get, I wouldn't say boring sometimes, but boring sometimes. At the end of the day, you can't get bored with it because you got some elite players in this league ...

"I'm excited about it, just getting to move out of the post, that stationary post position. I should be able to show more of my ability. It will be cool to see how it evolves."

TYRON JOHNSON

Chargers WR Tyron Johnson, ex-Warren Easton standout, returns to Superdome after dazzling NFL debut

By Rod Walker The Times-Picayune (New Orleans, La.) October 9, 2020

It was just the fourth play of the game.

But for Los Angeles Chargers receiver Tyron Johnson, it was so much more than that.

It was the first play of his NFL career.

When you spent the previous year bouncing around from one practice squad to another, moments like this mean everything.

Especially for a kid who grew up in the Calliope Projects of New Orleans, where many didn't make it out to even get these chances.

And you just never know when or if the opportunity will come again.

So Johnson made the most of his on Sunday, when he lined up on the right side of the formation and darted right up the middle of the field past the Tampa Bay Buccaneers' secondary to haul in a perfectly thrown Justin Herbert strike for a 53-yard touchdown on his very first NFL reception.

"I waited all my life for that moment," Johnson said. "That's crazy. The route I took and the hard work I had to put in, it was an unbelievable feeling."

It was Johnson's only reception of the day, coming about 24 hours after Chargers' general manager Tom Telesco pulled him to the side and told him he was going to be on the active roster. He'll be active again Monday night, Chargers coach Anthony Lynn said Friday.

"He's come a long way since he arrived here last year," Lynn said. "We just had a real honest conversation that a young man with his size and speed and skill set should not be bouncing around this league. He took it to heart. He's done some things in practice that really impressed. As soon as I got a chance to bring him up, I wanted to, and he produced."

As special as that first game was for Johnson, it likely won't compare to the second one.

The Chargers come to New Orleans on Monday night to play the Saints in the Mercedes-Benz Superdome, just a five-minute drive from Warren Easton High School where Johnson starred.

Johnson played his last high school game in the Dome in 2014, leading Easton to the state championship game for the first time since 1958. Easton lost that game to Neville, but that game and season helped lay the foundation for a school that has become a football powerhouse.

"I remember not holding up that trophy that day," Johnson said, "but I remember a lot of kids on our team signing to go to college. Then more kids after us started signing. That's the upside. Now Easton is pumping out D-I players. That doesn't happen if that team doesn't happen. To have been a part of that is special."

Johnson's long-winding football journey was just beginning. He was rated by some as the best wide receiver in the country when he signed with LSU. He played one season for the Tigers in Les Miles' run-heavy offense before transferring to Oklahoma State. His first reception at Oklahoma State, just like his first one in the NFL, went for a touchdown.

"It was just knowing where it was headed as far as them passing the ball," Johnson said about leaving LSU. "I felt like I couldn't waste my years, so I went to Oklahoma State. It worked out for me. I didn't put up the numbers at Oklahoma State I'm capable of putting up, and that wasn't in my control. But I just controlled what I could control. If I couldn't control it, I didn't stress myself about it. I could control my attitude. I could control my grades. Being on time. How hard I practiced. How I worked. Everything else like me getting targets, I couldn't focus on that. That's when I grew and really knew I could play. My numbers don't reflect the way I play, but I knew I could play. So let's bet on myself."

He did. With a year of eligibility left, Johnson opted to turn pro in 2019. But he didn't hear his name called in last year's draft.

He wasn't discouraged.

Adversity, you see, is nothing new to Johnson.

Johnson was in the eighth grade in 2010 when his big brother, Elie Billy, was killed, the victim of another senseless act of violence in New Orleans.

He knows big brother would be proud of how far he's come. So Johnson is just as thankful now as he was in his senior year of high school, when he had this to say about the people who helped keep him focused and on the right track.

"I'm very thankful," he said. "You know in New Orleans, you can be here one minute and gone the next. Especially when you look at what I went through."

So if he made it through losing a brother, he surely wasn't going to be discouraged by not getting drafted. The people close to him wouldn't let him anyway.

"He knew he could play," said his father, Tyrone Johnson. "I just told him to be patient and keep working. Your time is going to come."

Johnson signed as an undrafted free agent with the Houston Texans after the 2019 draft but was waived in August of that year. He then signed to the Buffalo Bills practice squad and lasted two weeks before heading back to the Texans for just two days. From there, he signed with the Carolina Panthers' practice squad, another stint that lasted just two weeks. Then he went almost two months without a team. He flew around for workouts with the Browns, Titans and Raiders to no avail.

On a trip to Denver to work out for the Broncos, he got a call from the Chargers saying they wanted to sign him.

He has been with them ever since.

"It was really just about staying positive," Johnson said. "I just tried to do stuff different and learn from the teams I was on and try not to make the same mistakes. Just learning the playbook and just staying at it. The Chargers were the first team that really gave me a shot. I was just on all those other teams, but I felt like I never had a shot on them. But now this is a team where I have a lot of opportunity."

His first real opportunity came Sunday.

His second will come in his hometown with the nation watching.

"That's an amazing feeling to be back home for a Monday night game," Johnson said. "That's something you dreamed of as a kid."

JOSHUA KELLEY

The persistent phone calls that saved Joshua Kelley's football career

By Daniel Popper The Athletic May 14, 2020

People told Joshua Kelley he was crazy. They warned him, said he was making a colossal mistake and doubted his skill, his conviction, his plan

Really, it's hard to blame them. But they didn't know. They didn't see his vision. They didn't believe. They didn't understand or grasp the determination inside him that burned like a flame.

It was early 2017. Kelley had just finished his sophomore season as a running back at UC Davis, where he had a full scholarship. The Aggies, an FCS program, were undergoing a regime change, with new head coach Dan Hawkins taking over.

Kelley had his sights on greater heights. This was his moment.

"I've always had this internal drive, this competitive desire," Kelley said in a phone interview last week. "I always wanted to be playing among the Power 5 conferences."

Kelley was a two-star recruit coming out of Eastside High School in Lancaster, California. UC Davis was his only offer. If he didn't try to make the jump now, he never would.

So he did the unthinkable: He gave up his full ride and stepped into this new chapter, one full of blank pages.

"I just threw myself into this unknown," Kelley said.

The only problem? He had zero interest from any Power 5 programs. The situation was an unknown because he, largely, was an unknown.

"I wasn't a player who had a lot of hype," Kelley said

So he had to create his own.

He looked up the phone number for UCLA running backs coach DeShaun Foster, a six-year NFL veteran, and called him.

Every day. For weeks.

This is what you need to understand about Josh Kelley.

"He's not going to be denied," Foster said.

In life. And on the football field.

"I called him Monday through Friday," Kelley recalled, chuckling, as he often does. "The five business days of the week, I was calling him. Some days he would answer. Some days he wouldn't. But he knew who I was. He got a clue because of the consistent times: 'Ah, this kid's calling again."

It wasn't just Foster who started identifying Kelley.

"The people in the office, the front-desk girls, they got to know his voice," Foster said. "So it was like, 'Josh Kelley for Coach Foster!"

The conversations went about the same each day.

Kelley: "Coach, anything change? I want to walk on. Is there anything I can do?"

Foster: "I got nothing for you today."

Click.

Wait 24 hours. Do it all over again.

"He would message me on Twitter," Foster said. "He was calling the football office, and then we would call my personal office, too. So it was just how persistent he was about it."

Kelley, meanwhile, started questioning the path he chose — in between phone calls, of course.

"I was just sitting there like, 'Man, did I make the right decision?" Kelley said. "You do doubt some things."

Kelley leaned on his mother, Jacqueline, during this time. She raised Kelley and his brother, Daniel, as a single parent. Kelley said he learned "discipline, hard work and accountability" from his mom, and this was one of those teaching moments.

"People were telling me, 'You're crazy. It's not something you should do. It's not smart," Kelley said. "But she supported me. She didn't tell me those things. She said, 'If this is really what you want to do, make sure you pray about it, put your faith in God, and go after it. You can't just dip your toe in there.' I had her."

So he persevered.

"The only other time I was getting recruited was when I was coming out of high school," Foster said. "And that's basically what Josh was doing. He was recruiting me, because Josh was calling every day."

Eventually Foster invited Kelley to a tryout camp over the summer.

"He just came out there and performed," Foster said. "The rest is history."

Kelley walked onto the UCLA squad, then coached by Jim Mora, but was forced to sit out in 2017 because of transfer rules.

He spent that season as the scout-team running back in practice.

Foster took notice.

"That's when you saw, 'OK, Josh is probably the best running back in our program right now," Foster said. "He sat that season, and then ran off two years of 1,000 yards."

Kelley rushed for 1,243 yards in his debut season of 2018 for the Bruins, including 289 yards and two touchdowns in an upset win over USC at the Rose Bowl. He followed that up with 1,060 yards and 12 touchdowns as a senior.

Then he heard his name called in the fourth round of April's NFL Draft, pick No. 112 to the Chargers.

Kelley was born in Inglewood, where the Chargers' new stadium soon will open. He moved to Lancaster when he was 4 years old, but made frequent trips to Venice to see his extended family. He's an L.A. kid through and through.

If circumstances allow it, Jacqueline will be in the stands at SoFi Stadium to watch him play this

"I'm so juiced about it," Kelley said.

Foster will be there, too.

"The one thing Josh has is consistency," Foster said. "He's going to be the same guy every day. That's huge in the NFL because you're always on display. That's one thing that he's going to do. He's going to show up every day."

Or call you every day.

Whatever is necessary.

TY LONG

Ty Long's Leadership Has the Attention of Teammates, Coaches

By Chris Hayre Chargers.com October 2, 2020

Ty Long was kicking and punting for the BC Lions of the CFL in 2018 – a long way from Los Angeles.

A scouting trip to Canada by general manager Tom Telesco led to Long joining the Chargers. He's quickly become one the of the best punters in the league, with a booming kickoff leg to boot.

But it's Long's combination of toughness and leadership – both on and off the field – that prompted his teammates to vote him as a 2020 team captain.

"Ty's a leader," head coach Anthony Lynn said.
"And guys will follow Ty. He will hold people accountable and that is unusual for a punter."

Long has been at the forefront of the social justice conversation within the team. When the Chargers cancelled their scrimmage at SoFi Stadium on Aug. 27, Long spoke to NFL Network alongside running back Justin Jackson about what he believes needs to change in society.

"We need less followers and more leaders," he said. "It's time to step up. When you know something's wrong, let's point it out and be better."

Since that day, Long said he's in weekly meetings with Lynn and several of his teammates to discuss how they can enact positive change. He's also doing his part to enhance the lives of children with special needs.

For every punt that's downed inside the 20-yard line this season, Long is pledging \$50 to Special Olympics.

KENNETH MURRAY JR.

Kenneth Murray is more than just the 'next man up' for the Chargers

By LZ Granderson Los Angeles Times October 23, 2020

"Next man up" is a common phrase heard around the NFL but for a Chargers squad that finished last season with the third most injuries in the league, it's damn near the team slogan. Unfortunately for coach Anthony Lynn, this season started with more of the same as another preseason injury to a key player forced him to lean on a rookie more than expected.

But so far, the kid has risen to the challenge and, no, I'm not talking about quarterback sensation Justin Herbert.

I'm referring to linebacker Kenneth Murray, who is shouldering more than originally planned because of the season-ending knee injury to defensive star Derwin James. And just as fellow first-round pick Herbert has given fans hope for the future, Murray also has shown promising flashes.

"My main focus is to get better every week and as long as I keep doing that, I think I can reach the goals I have for myself and the goals we have as a team," said Murray, the Chargers' second-leading tackler. "It was a blessing [knowing the Chargers traded up to draft him].

"I didn't really communicate a lot with them during the draft process, so when I got that phone call it was definitely a bit of a surprise. But it's one I was so grateful for knowing they believe in me that much. I owe them my all ... to go out there and play elite defense and be that guy in the middle."

Lynn credited Murray for his ability "to pick up all of the little integral parts of the defense and being able to stand in front of the group and call the play" despite a lack of a preseason.

"We ask a lot of our linebackers ... he has a lot on his plate but I like the way he handles that," Lynn said, adding the enthusiastic Murray occasionally beats him to the facility in the morning. "He hasn't been as impactful as his skil set may say he would have been, but he's just touching the surface right now. And despite being all of that he's still the second-leading tackler on the team. He's going to be an outstanding player."

With four consecutive losses — all by a single score, including two in overtime — this off week could not have come at a better time for Lynn and company, especially mentally. The disappointment of blowing back-to-back 17-point leads to future Hall of Famers Tom Brady and Drew Brees can be taxing. And then there's the heartbreaker against Kansas City, a game they didn't trail in until Harrison Butker's gamewinning 58-yard field goal with 1:55 remaining in overtime. Even for someone as optimistic as Murray, a string of those kind of losses can follow you long after the final whistle.

"We came in there with a really good game plan," he said about the matchup against the champs. "We had the right mentality. We just got to be able to get that win late in the fourth quarter. It was good to go out there and compete against those guys, but we're definitely not satisfied with just competing. We want to win those games."

Lynn agrees.

"It's frustrating because we knew this stretch was going to be a little rough, but I do believe we should at least got two out of three," he said. "So I spend a lot of time self-scouting, looking at us and what we can do differently.

"And [Murray] is one of those players we're looking at to help get us over the hump."

That's a lot of pressure. But as the saying goes, pressure will either grind you into dust or turn you into a diamond, and for Murray — more often than not — it's been the latter.

For example in July 2019, while driving home from church one night, he came across a woman who was lying on the sidewalk unconscious, not breathing and bleeding from the head. A friend of the woman arrived shortly before Murray did and was desperately trying to wake her up. That's when Murray, who had received CPR training at church, sprung into action. He was able to revive her. And then as with any unassuming hero, he left once paramedics arrived.

"I thought I got away without anyone seeing me," he said. "Three days later I was sitting at my locker after practice and our media relations guy came up to me after practice and asked if I had given anyone CPR lately. It just so happens a kid from the student newspaper was driving by while all of it was going on."

It wasn't just one budding journalist, but a car full from the OU Daily. They were driving home from dinner and stumbled upon the scene.

"Our design editor immediately spots Kenneth's girlfriend, which makes me think that means Kenneth is around too," according to Caleb McCourry, the paper's sports editor. "Sure enough [Kenneth] was performing CPR on an unconscious woman. I knew it was him right away. Hard to miss a varsity linebacker of his size.

"He just took off when the lady was put in an ambulance and OK. He's a real humble guy and didn't want anyone seeing him there. This was right outside the Duck Pond parking lot next to Gaylord Stadium."

Being there for others is something his parents — father a pastor, mother a retired police officer — instilled in him early. His three adopted siblings are all special needs and he was relied upon for help.

"It definitely makes you grow up fast," he said. "That turned out to be a good thing because you have to be a mature player in order to be someone the coaching staff and your teammates can depend on."

And as far as having a mother who was in law enforcement during this unique time in American sports ...

"There are good cops out there, but there are also bad cops out there," he said. "That's one of the biggest things I've seen from having my mom be a police officer. In fact, she struggles with it herself and she gets angry when she sees some of the things police officers do that are not right.

"I'm a guy who stands for what is right and stands against what is wrong. I'm going to fight against social injustice and join with my brothers and sisters around the country in the fight for equality."

Considering he's still about a month away from turning 22, Murray is similar in age to many grass-roots leaders I spoke with who are organizing protests around the city. So it makes sense he would care about these issues as passionately as he does.

Just as his impact on the team makes sense.

The Chargers moved up 14 spots to get him. NFL draft expert Mel Kiper listed him as one of his instant impact players after the draft, following a career at Oklahoma where he collected 335 tackles and nine sacks in three seasons. Now the Missouri City, Texas, native hopes to continue that success for a team that is high on moral victories but only has one actual one.

"When I first came in, [James] kind of took me under his wing and let me know different things about the team and how to be a great player," he said. "So when he got hurt that was definitely a blow. He's a difference maker. But you always know [getting hurt] is part of the game. So, it's next man up."

Yes it is, Kenneth ... yes it is.

Kenneth Murray Jr., 'glossy' legs and all, is the Chargers' new man in the middle

By Jeff Miller Los Angeles Times September 9, 2020

The Chargers enter the 2020 season deep at linebacker. Deep, and descriptive.

Though official NFL records are sketchy regarding such matters, this is believed to be the only team in training camp that featured one linebacker referring to another linebacker as "glossy."

That's the word Drue Tranquill said he used with teammate Derwin James in a conversation about Kenneth Murray Jr.

"This guy looks like he could be a bodybuilder with those legs, huh?" Tranquill said he told James during a walk-through. "Just all glossy, man, those things are massive, like redwood trees."

Murray made a first impression a memorable one for the Chargers, the team that in April traded into the first round to draft the former Oklahoma linebacker 23rd overall.

Back in the spring, he promised to bring size and speed to a defense trending toward younger contributors and more athleticism. And that's precisely what Murray — all 6 feet 2, 241 pounds of him — delivered when summer arrived.

"I've seen potential of a great player," defensive end Melvin Ingram said. "He's got instincts. He's physical. He can run. He's going to be a special player in this league, in due time."

Murray amassed 335 tackles — 37 of them for lost yardage — in three years at Oklahoma. He built his game and his name on being able to run from one sideline to the other in pursuit of the football.

The Chargers were so excited to have the opportunity to add Murray that coach Anthony Lynn's voice was audibly heightened during a session with reporters on the first night of the draft.

"He's definitely going to be a physical presence out there," defensive coordinator Gus Bradley said. "He's a run-and-hit guy. Things come natural to him. He understands leverage. The speed of the game ... I think he's adjusting well to that. He's progressing nicely."

Murray was with the No. 1 defense in late August when the Chargers staged their main full-team scrimmage. He started in place of returning veteran Denzel Perryman, who was dealing with a physical issue.

Regardless of how he gets on the field, Murray figures to play plenty as the franchise's most anticipated defensive rookie since James, who emerged in 2018 to become an All-Pro and one of the game's most versatile safeties.

"Things come pretty easy to him," Bradley said of Murray. "If he makes a mistake, he understands that pretty quickly, what he did wrong and what he needs to do to fix it."

The Chargers have become known for building positional versatility on defense, from linemen who can play inside and outside to cornerbacks who can line up on the perimeter or in the slot.

But with Murray, they decided to have him concentrate on middle linebacker during his first NFL training camp, as several fellow linebackers shuffled around.

The idea was to allow Murray to attempt to master one position, and also putting him in a spot where he could most influence the game.

"I think it's smart on their part to just allow me to focus on one position ... " Murray said. "I feel myself playing extremely fast. I think there's definitely a level I can get up to even more. I'm focused on getting to that point."

Turns out, the spot Murray can have his greatest impact — not surprisingly — is directly in the middle of the field, the middle of the defense, the middle of everything.

Bradley explained that starting Murray there permits him to run either right or left, based on what he reads up front. He can first use his speed and then his size to disrupt the offense.

"It appears that he has both," Bradley said. "Now, it's just putting it together and recognizing things."

As a middle linebacker, Murray also often will be responsible for calling signals on the field. The assignment asks for a maturity some rookies might not possess. But Murray is the sort of rookie who took part of the first money he earned as a professional to buy his parents a house.

"You got to be mature because ... you run the huddle, you run the defense really," Ingram said. "You get us lined up. You tell us what the call is. So you have to be mature."

Said Lynn: "I have no problem with him and his maturity and handling that role. He definitely has a presence. He's been a captain. He's been a leader his whole life."

Murray certainly has the body of a grownup and the game to match. His addition is one reason Bradley called this group of linebackers "the strongest" he has had in his four seasons with the Chargers.

In recent years, injuries have decimated the group, particularly in 2018 when Bradley was forced to rely heavily on defensive backs, often employing seven at once.

That shouldn't be an issue in 2020, thanks in part to Murray, who dealt with a minor injury in training camp but appears healthy now after missing some time.

"I hate being out," he said. "I hate being away from the guys. I feel out of place when I'm not in the game. Not being able to participate and standing in the back ... It hurts me. It hurts me because I'm all ball."

'It drove me' — How Kenneth Murray turned his bold prediction into reality

By Daniel Popper The Athletic August 7, 2020

On Jan. 10, 2017, Kenneth Murray tweeted a bold proclamation.

At the time, Murray was a three-star linebacker recruit who had committed to Oklahoma a few months prior. Bob Stoops' coaching staff, including Tim Kish, the inside linebackers coach who recruited Murray out of Houston, knew Murray had significant potential. But he was raw. He had plenty of work to do to simply earn a starting job in Norman. Reaching the NFL? As a first-round pick? No one was predicting that kind of leap this early.

Except for Murray, that is.

People learn quickly when they spend time with him.

"He's very strong-minded," Kish said this week in a phone interview with The Athletic. "He's very strong-willed."

A little more than three years after that tweet, Murray's prophecy came true. The Chargers traded back into the first round in April to draft Murray 23rd overall.

Murray's only mistake was the position he forecasted. The Oklahoma staff saw passrushing potential in Murray, but they felt like playing him at the line of scrimmage would detract from his greatest attribute: his relentless and violent pursuit of the football.

"You don't want to slow a guy down who has that type of mentality," Kish said.

When NFL commissioner Roger Goodell announced Murray's name during the virtual draft, he became the first Oklahoma linebacker to be drafted in the first round since Jackie Shipp in 1984

That's an interesting nugget in its own right. But the more telling aspect is that Murray not only knew who Shipp was but also used Shipp's place in OU history as motivation during this college career — motivation to make his 2017 tweet become a reality.

"It drove me every day," Murray said the night he was drafted. "I wanted to be that guy to get OU back on the map defensively."

Shipp and Murray have never met, but they are inextricably linked. Shipp coached the defensive line at Oklahoma from 1999 to 2012. He groomed Gerald McCoy, who, before Murray, was the last OU defensive player to be drafted in the first round, in 2010.

"It would be more of a spiritual connection," Shipp, who now coaches at Nevada, said of Murray in a phone interview with The Athletic. "But he played at Oklahoma. So that's a brotherhood right there."

Murray has never tempered his hopes. He has always gazed farther than other players, dreamed bigger and expected more.

Kish remembers the first time he met with Murray, before the 2017 season when Murray was a freshman who had yet to play a collegiate down.

"He came in with very lofty goals," Kish said with a laugh. "He wanted to be first-team All-Big 12. He wanted to be an All-American. And he did mention the fact that he wanted to play in the NFL."

"I smiled and I said, 'Well, we got a lot of work to do," Kish added. "But I never, ever want anybody to shortchange their goals. He was all about football. He loved the game."

Pretty much every Division I player has those goals and wants to reach the pinnacle of the sport. But to say it out loud, in the very first meeting with his position coach? That is what set Murray apart.

"That is unique," Kish said. "He was going to set that bar as high as he could set it. That's one of the beauties of the whole thing, is when you have that kind of mentality, the sky is the limit. And we just rolled with him."

"He had a list of goals that he was going to chase, and more power to him," Kish added. "I just wish I had all those guys thinking that way."

Murray earned a starting job at MIKE linebacker as a freshman, beating out several upperclassmen with playing experience. He finished with 68 tackles that season. The following year, he arrived on the national stage, totaling 155 tackles, including 12.5 for losses, and 4.5 sacks.

"It really came into fruition his sophomore year, about halfway through the season, and he just took off," Kish said. "We knew we had something special in him."

The Chargers feel the same way. Head coach Anthony Lynn called him "one of my favorite players in the draft."

For Murray, this is one dream achieved. You can be sure he has compiled a new set of goals. With a spotlight on him now, he likely won't tweet them out. But they are there, pushing him further, lifting him to excellence, resting, always, on the horizon — in sight, but far enough away to make clear the effort necessary to get there.

Shipp paved the way for Murray when he was drafted in the first round in 1984.

The last OU linebacker to make a Pro Bowl was Jerry Tubbs in 1962.

There is more history to be made.

"You never know who might be watching you and what might come of it," Shipp said. "I hope he has a great, outstanding career."

Kenneth Murray Jr. faced childhood challenges that made him a man on the field

By Mike Digiovanna Los Angeles Times April 14, 2020

Kenneth Murray Jr. used his combination of size, speed, athleticism, instincts and tenacity to develop into a 6-foot-2, 241-pound tackling machine at Oklahoma and one of the top two inside linebackers, along with Louisiana State's Patrick Queen, in the upcoming NFL draft.

Murray does not take any of his attributes for granted. When Kenneth was 11 years old in Missouri City, Tex., his parents — Kenneth Sr., a Baptist pastor, and Dianne, a retired police officer — adopted three children with chromosomal disorders.

Nyia, now 19, can speak and is relatively independent, but she reads at an elementary school level. Lenny, now 14, and James, now 11, are non-verbal and significantly undersized for their age. Lenny is confined to a wheelchair.

"One of the big lessons I learned is to be grateful for life, for the ability I have, for being able to function properly, to be able to speak," Murray, who also has a younger biological sister, said at the NFL combine in February.

"It makes me want to go out there and give my best every time, because literally, on an everyday basis, I see my two little brothers who can't do what everybody else can do. So I try to take advantage of every opportunity."

Murray, a three-year starter at Oklahoma, accumulated 78 tackles and earned co-Big 12 defensive freshman of the year honors in 2017. He racked up 155 tackles, including a school-record 28 in an overtime win over triple-option-running Army, and garnered second-team all-conference honors in 2018.

He was a first-team All-Big 12 pick and third-team All-American last year, when he had 102 tackles, 17 for lost yardage, four sacks and four pass-breakups for the Sooners, who went 12-2 and lost to LSU in the national semifinals.

Murray was one of Oklahoma's most diligent and hardest-working players. He watched five or six hours of film a day and arrived at the school's football facility at 5:45 a.m. Monday through Thursday.

"The only reason why I'm not there on Friday is because we practice on the mornings on Friday," Murray said. "I think my passion for the game is something you're going to see a lot when you watch me play ball."

That Murray is a natural leader, a player who made defensive calls and checks in all three college seasons, and has a reputation as a good teammate is no surprise.

The oldest of five children in his family, Murray assumed many care-giving responsibilities for his adopted siblings, shuttling them to and from doctor's appointments and helping with household chores. As a teenager, he worked as a counselor for kids at a church community center.

"I tell people all the time that I feel like I raised three kids already," Murray said. "That's pretty much how I came up, who I am. It was a very unique situation. I think that's one of the biggest things I learned, just how to be truly selfless and to be able to help."

DONALD PARHAM JR.

Tight End Donald Parham Jr. Looks to Bring Big-Play Ability to Bolts

By Chris Hayre Chargers.com August 28, 2020

In an abbreviated 2020 XFL season, Donald Parham Jr. was among the league's dominant players.

In five games with the Dallas Renegades, the 6-foot-8, 260-pound tight end was tied for fourth in receptions (24), second in targets (43), third in receiving yards (307) and tied for second in touchdowns (4). After a couple of stints on NFL practice squads in 2019, Parham Jr. is back in the league looking to recreate some of that XFL magic with the Chargers.

"It definitely set me up with the confidence to play with higher-level guys," he said of the XFL. "Especially because a lot of the people in the XFL were either ex-NFL players or a lot of guys from bigger schools that didn't quite get the opportunity, but they got that opportunity."

Parham Jr. played college football at Stetson University in DeLand, Fla. – an enrollment of just over 4,000 students. In 30 games, he finished his career as the school's all-time leader in catches (180), receiving yards (2,591), and receiving touchdowns (20). Those eye-popping stats earned him an invite to the 2019 Senior Bowl.

"I was really surprised Donald didn't get drafted a couple of years ago just because he has rare traits," Senior Bowl Executive Director Jim Nagy said. "When you're a scout, you're always looking for things that differentiate you from other players."

Nagy said that Parham Jr. has the wingspan of someone who is approximately 7 foot 1 coupled with a 36-inch vertical jump. That makes for what he called a "rare" and "unusual" catch radius.

Hunter Henry praised Parham Jr. last week for his play so far in training camp, adding that "he has a lot of talent" and "can move really well, too, for how big he is." That encouragement from the Chargers starting tight end hasn't gone unnoticed.

"Hunter Henry's definitely been a great mentor to me," Parham Jr. said. "He's always keeping me uplifted during practice and making sure that I get it in my head that I can do this. He's definitely helped me along the way throughout this whole camp experience."

At 23, Parham Jr.'s early football journey has been filled twists and turns. When asked if he ever thinks about the trajectory of his career and where it can go, he quickly responded.

"Yes, I absolutely do," he said. "Because I never want to plateau. I always want to keep on the steady increase in terms of leveling up my game as well as my career. So, I'm definitely focused on not stepping back, but always taking a step forward."

JOE REED

Reed makes his NFL debut

By Titus Mohler Charlotte (Va.) Gazette September 16, 2020

Sunday, Sept. 13, was a momentous day for Joe Reed, his family, friends and all of Charlotte County.

Reed, who grew up in Charlotte County, made his debut in the National Football League.

It was an occasion that had been intensely anticipated ever since Reed was drafted in the fifth round by the Los Angeles Chargers back in April.

And likely to no one's surprise in Charlotte County, Reed did not simply show up for his first NFL game. He made a play that proved key to helping the Chargers win.

With L.A. trailing 13-7 to the host Cincinnati Bengals late in the third quarter, Reed, with his signature, assured stride, took his first-ever kickoff return 46 yards to give the Chargers offense excellent field position. It set up L.A.'s only touchdown of the game — a 5-yard run by rookie running back Joshua Kelley.

The extra point tied the game at 13-13, and the Chargers went on to win 16-13 at Paul Brown Stadium in Cincinnati.

Sunday's game was unusual because due to safety regulations related to the COVID19 pandemic, the Chargers and Bengals had to play in an empty stadium. Additionally, it was the first playing time either team had seen since last season because the 2020 preseason was canceled due to the pandemic.

However, none of this changed the fact that the game in Cincinnati was a genuine NFL game, Reed's first, and he described what it was like being out there.

"Man, it was definitely a dream come true," he said. "I got off the bus thankful, just thinking about my journey getting to this point. Regardless of not having a preseason and not having fans (in the stands), I just let my drive and hard work take over to get me to this point. So, I'm definitely thankful (for) being in this situation and excited moving forward."

He said his first time on the field in Sunday's game was as a member of the Chargers' special teams for a punt in the first quarter. He estimated that for the game, he had eight on-field appearances with special teams and about the same amount with the offense.

Not lost on Reed is the significance of his football journey that has gone from Charlotte County youth league play, to Randolph-Henry High School, to the University of Virginia to now the highest professional level possible.

"That's something I think about every day, especially talking to former teammates and talking to my friends back at home," he said. "We actually talk about that a lot. I was actually just talking to one of my old teammates about practicing behind the (Early Learning Center) ELC, playing for the (Charlotte County) Patriots."

Reed heard a good bit from his friends back home in Charlotte County after Sunday's game.

"I have a great, great amount of support back home, especially from my former classmates," he said. "They text me before and after the games, and that really helps me a lot, just them reaching out to me."

Reed's family members were not at Sunday's game in person due to the COVID-19 regulations, but they were definitely tuned in back at home, and he talked to his parents right after the game.

"I sent them a couple pictures of me in the uniform, and they're super proud of me too," he said.

His father, Carlton Reed, described Sunday and seeing Joe out on the NFL gridiron for the first time as overwhelming.

"It was a day off for me, but I actually went to work to keep my mind occupied till game time," he said. "I know when the boys were home, that was the thing on Sundays — we'd get to church and be looking at our clock, because (we) can't wait till service is over to go watch the games. I've got a child that's in the NFL now, so the anticipation was overwhelming.

"And as far as watching the game, I watched it like if it was anyone else out there," he said. "I'm not much of an outside cheerer, but I expressed myself inside. I was very happy. I'm very pleased to watch him out there doing something that he dreamed of. Everything's coming together for him." During his press conference Monday, Chargers Head Coach Anthony Lynn gave his appraisal of Joe Reed's first performance, showing some tough love but dwelling more on Reed's positives and promise.

"I don't like the fact that he ran out of bounds on his own and he created a penalty on special teams," Lynn said. "But the one kick return that he had, that's what Joe can do. We needed that field position, and he put the offense in great shape to put points on the board. The coach noted Reed is a threat on special teams.

"We want to get him more involved as he grows in this offense, doing some special things," Lynn said. "We love Joe as an athlete, but right now, his primary role is going to be three core special teams guy and backup receiver, and the guy can play some running back as well. Love his versatility."

Chargers hope fifth-round pick Joe Reed will break their kick return TD drought

By Daniel Popper The Athletic May 18, 2020

Ricky Brumfield was hired as Virginia's special-teams coach in January 2018, and his first order of business was watching every special-teams snap from the previous season. He took notes on his new players and began to mold a plan for the future. During this film marathon, a kickoff return from the Cavaliers' 40-36 win over Georgia Tech popped up on the screen.

A jolt of excitement hit Brumfield as he saw No. 2, Joe Reed, then a sophomore, field the kick at his own 8-yard line, surge through a hole, keep his balance as he collided with one of his blockers, cut to his left, explode down the sideline and win a race to the goal line.

"Yeah," Brumfield remembered thinking to himself. "We got somebody."

He was correct. That was the first kickoff-return touchdown of Reed's college career. He added another later in that 2017 season in a bowl-game loss to Navy, and he took three more kickoffs to the house in his two seasons playing for Brumfield, including a 100-yarder against William and Mary in September.

Reed's five total kickoff-return touchdowns are tied for the ninth most in college football history. He also ranks 10th all-time in kickoff return average at 28.7 yards per return.

He was one of the most prolific kickoff returners the college game has ever seen. And this specific skill appealed to the Chargers as they decided to spend their fifth-round pick, 151st overall, on Reed in last month's NFL Draft.

"It's really just the combination of my size, my speed and my vision," Reed said. "Just being fearless when I'm back there. Catching the ball and going. Not trying to make too much happen or make too many guys miss. Try to break tackles and hit the seam and go."

Consider this: The Chargers haven't returned a kickoff for a touchdown since Tom Telesco took over as general manager in 2013. They are one of five teams without a kickoff return TD during that span. The Chiefs have five.

Desmond King, of course, has provided some juice on punt returns, taking two back for touchdowns, one in each of the last two seasons. But the Chargers haven't recently featured a genuine difference-maker on kickoffs.

Reed, they hope, will be that player. He certainly fits the prototype at 6-foot and 224 pounds with 4.47 speed.

"He is more powerful than people expect, and he's faster than people think he is," Brumfield said. "Being a kick returner, you have to make somebody miss, and he did that on a consistent basis. The first person very, very rarely tackled him. He always ran through arm tackles, and if he ever got in the open, he never got caught. It was always bye-bye."

Reed has been saying so long to kickoff coverage defenders since he was in Pop Warner.

"I honestly don't remember my first one," Reed said. "There's been so many."

One does stick out in his mind, though. He was in eighth grade and playing for the junior varsity team at Randolph-Henry High School in his hometown of Charlotte Court House, Virginia.

On the opening kickoff of the first game of the season, Reed scored.

"Oh man, it's really hard to describe. Just all the adrenaline and, man, running the length of the field," Reed said. "Truly, it's so fun, and turning around and seeing your boys behind you celebrating. It really helps the momentum for your team, and that's really my favorite part about returning kicks, whether it's a touchdown or just a really good return."

Reed said the Bears' Cordarrelle Patterson (6-2, 238 pounds) and former Washington return specialist Brian Mitchell (5-11, 225 pounds) are two players he looks up to and watches their film.

Mitchell returned four kickoffs for touchdowns during his 14-year NFL career from 1990 to 2003. Patterson's seven kickoff return TDs are the third most in NFL history, trailing only Josh Cribbs and Leon Washington, both of whom have eight.

"We really like him in that position with his size," Telesco said of Reed. "(He is) 225 pounds, but he still runs very well and has a great feel for kickoff returning."

Anthony Lynn compared Reed to Cribbs and Brad Smith. He coached both while with the Jets. Smith, a college QB, had four kick-return touchdowns in his nine-year career and also filled a jack-of-all-trades role on offense.

The Chargers believe Reed has the versatility to be a running back/wide receiver hybrid in their revamped offense — with big-play potential.

"He fits that role where you can have a package for this young man each and every week that can extend two or three drives, or put points on the board," Lynn said. "Defensive coordinators, they have to be prepared for stuff like that. We needed a multi-threat like that. I felt like he was the guy."

The Chargers believe in patience with young players. There is a process, a rite of passage, to earning snaps. Start on special teams, prove your worth there, then graduate to offensive or defensive snaps.

That works just fine for Reed, who should make an immediate impact both as a returner and a coverage player.

He'll bring his "fearless" mindset to whatever the Chargers ask of him.

"It's just in my nature," Reed said.

ISAAC ROCHELL

Isaac Rochell Nominated for 2020 Walter Payton Man of the Year Award

By Hayley Elwood Chargers.com December 10, 2020

Isaac Rochell is the Los Angeles Chargers' nominee for the 2020 Walter Payton Man of the Year Award. Presented by Nationwide, the award recognizes a player's excellence both on and off the field.

"I have these goals while I'm in the NFL, 1A and 1B," Rochell said. "1A is to be here and have a great career, and 1B is definitely making a massive impact in the community. Because of the way that I was raised and the kind hearts that both my parents have and my family has, I learned to have that same type of compassion for people. I'm just so thankful for it."

"We are very proud of what Isaac has accomplished in his four years in the NFL, both on and off the field," said John Spanos, Chargers president of football operations. "While remaining completely dedicated to his craft as a player along the defensive line, and having played in every single game since the start of the 2018 season, he's also remained dedicated to making a positive impact in the community.

"From his 'See You on Sunday' campaign, to all the great charitable work his company, Local Human, has been a part of, it is clear Isaac is making a difference. We know this is just the beginning for Isaac, not only as a player but as a philanthropist as well. This is why we are so excited and proud to be able to recognize Isaac Rochell as our 2020 Los Angeles Chargers Walter Payton Man of the Year."

Rochell earned the team's nomination for his dedication to supporting the Chargers' community efforts as well as philanthropic work he does on his own.

He's participated in team events like Bikes for Kids and has visited veterans in the VA hospital while also representing the initials of a fallen hero from the nonprofit organization TAPS (Tragedy Assistance Program For Survivors) during Salute to Service month in November. Rochell has also participated in My Cause My Cleats each year with the team.

But in a year like 2020, he took serving the community to new heights. Whether it was providing \$5,000 worth of groceries for roughly 45 families before Thanksgiving, funding meals to those affected by the COVID-19 pandemic, taking it upon himself to sponsor wishes through local Make-A-Wish chapters, or rallying his teammates to support the continual call for social justice, Rochell led the charge to do work that goes beyond the stat line.

He's continued efforts through Local Human, his apparel brand with intention. For every Local Human item sold, 100% of the revenue generated is donated to The Do Good Foundation. This year specifically, Rochell and Local Human have surprised local teachers with gift cards and cash donations, as well as created limited edition shirts with the phrase "More than a Post, More than a Protest, More than a Movement, More than a Trend" in support of social justice and voter registration.

As a nominee, Rochell will wear a Walter Payton NFL Man of the Year helmet decal through the end of the season in recognition of his accomplishments.

As for the award, all 32 team nominees will be highlighted and recognized for their important work leading up to Super Bowl LV. The 2020 Walter Payton NFL Man of the Year will be announced during NFL Honors.

Isaac Rochell sees his obligation as a pro athlete extend beyond the gridiron

By Jeff Miller Los Angeles Times May 29, 2020

He's up at 6 a.m. most days, pushing his 6-foot-4, 280-pound body through a lifting regimen inside a gym he has pieced together in his apartment complex.

And Isaac Rochell, defensive lineman with the Chargers, usually has a training partner, one who might seem unlikely: the team's placekicker, Michael Badgley.

"Obviously, I double the weight he's doing in everything," Rochell joked. "Despite him being a kicker, whatever that means, he's actually a really, really good person to work out with."

Badgley mans one of the most niche positions in all of sports, but he's known for his athletic ability. Growing up, he played lacrosse at a high level and also played hockey.

He and Rochell are good friends and neighbors in Huntington Beach, the two teammates spending more time together now given the restrictions of the COVID-19 pandemic.

The past several weeks have been a continuous series of adjustments for athletes all over the world. Rochell also moved to host a few of his fellow Chargers for workouts on the beach.

Defensive linemen Justin Jones and Jerry Tillery, linebacker Uchenna Nwosu and offensive lineman Trent Scott have joined him at different times for the twice-a-week sessions.

"Yeah, we do stand out," Rochell said. "It's funny because random people will come by and try to get in our workouts. We're like, 'Look, we're here to train, not to hang out.'"

With a notable increase in free time these days, Rochell has expanded in areas away from football too.

He recently started "Local Human," an apparel company designed to support various charities and serve the community.

For each T-shirt sold, the company sends a T-shirt to a local foster center. They also donate \$10 per shirt to a designated organization of the month. May's recipient is the American Foundation for Suicide Prevention.

"It started from quarantine," Rochell said. "We had tons of extra time. We also had this want to help people. I think a lot of people in the midst of this feel that way. We said, 'Let's start something to give people a chance to give back.'"

So he partnered with another neighbor, Trevor Beck. The two met because both are dog owners.

"When you're in quarantine and you have a dog and you're at the dog park all the time, those people sort of become your quarantine crew," Rochell said. "We spent so much time together that we decided to do something about it."

They originally planned to call the company "Six Feet Away," a nod to the guidelines of social distancing. But Rochell said they changed their minds because they didn't want to be forever linked to COVID-19.

Instead, he suggested "Local Human" since the name purposely excludes no one.

"Everybody's local to somewhere and everybody's human," Rochell explained. "It's just a very inclusive name."

This isn't Rochell's first venture into promoting a cause. After being a seventh-round pick out of Notre Dame in 2017, he started a campaign called "See You on Sunday."

That movement is designed to encourage people to stay off social media on Saturdays. The program grew from Rochell's own obsession with platforms like Twitter.

"I think I have an obligation," he said. "As a professional athlete, I have a voice. I have enough of a following to share a message. And I like to think I have the education and the mind to do these things.

"With all those things put together it seems like a no-brainer for me to be doing stuff like this. Some athletes would disagree. But, you know, I was fortunate enough to be put in this situation."

Chargers' Isaac Rochell lends helping hand while in quarantine

By Gilbert Manzaro Orange County Register May 16, 2020

Isaac Rochell entered the NFL determined to use his platform to help people in need.

The Chargers' defensive end isn't a star player with a massive social media following, but that didn't stop Rochell from thinking big. He's an advocate for mental health and has devoted time for community work during his three seasons with the Chargers.

Rochell was ready to take the next step, but he didn't have direction until he met with leaders at Orangewood Foundation, a non-profit organization that provides services to former and current foster youth in Orange County.

The topic of donating used clothes was discussed and that stuck with Rochell.

"They told us they don't accept used clothes for foster youth," Rochell recalled. "Everybody deserves to have a new shirt and the lady said, 'Just because you have less resources and you're underprivileged that doesn't mean you should just always have used clothing."

Then it finally clicked for Rochell while in quarantine because of the coronavirus pandemic. He figured out how to help during a crisis and for the future.

Rochell co-founded Local Human last month with the intention of providing new shirts and funding for many organizations. The group of four had their employer identification number on April 4 and launched their first campaign a week later

Rochell partnered with Meals on Wheels for the month of April. They sold shirts on the Local Human website, and for each shirt sold, \$10 went to Meals on Wheels, which amounted to three meals for elderly in need in Los Angeles County during the pandemic. Also, with each shirt purchased, a new shirt was donated to the Orangewood Foundation.

"They're packaged, printed on and they are brand new shirts," Rochell said. "I think that's really important to point out because everybody deserves to have a new shirt. ... We fell in love with what they were doing (at Orangewood Foundation), and we said, "You know what, let's start right here in Orange County by supporting the Orangewood Foundation and hopefully we give them so many shirts that they can't even handle them.' Then we'll move on to the next one and then we can hopefully support on a more national basis for foster centers around the country."

One month after forming Local Human, Rochell assisted with 600 shirts sold and \$6,000 raised for Meals on Wheels. That amounted to 600 wellness checks and more than 1,500 meals. As of Friday, Local Human had funded \$10,510, according to its website.

Local Human partnered with the American Foundation for Suicide Prevention for the month of May. They're following the same model of \$10 donated along with a new shirt. They'll do the same in June with a different organization.

Rochell is in charge of outreach and planning, and his girlfriend, Alli Kucharczyk, is the designer for the shirts. Rochell also got his next door neighbor and teammate involved. Chargers kicker Michael Badgley helps with packaging the shirts.

"(Badgley) kinda got stuck doing that, but he loves it and supports it," Rochell said.

Rochell has played in every game for the Chargers the past two seasons. He has plenty of responsibilities on the football field, but he doesn't view his community outreach as extra work.

"It's fun for us," Rochell said. "It's sort of a challenge. I spend three hours a day lifting and stretching and taking care of my body, and then I have a whole lot of extra time to do things. So it was kind of the perfect storm for us to be able to sit down, figure out a game plan and organize everything. It's been really fun. There's been no stress. It's just been an enjoyable process where we can give back."

Last year, Rochell started his "See You on Sunday" initiative, a campaign to promote mental health while taking a social media detox.

Rochell is constantly looking for ways to help because he feels it's an obligation as an NFL player. But it's become more than an obligation. He's found a passion.

"This is definitely a long term thing," Rochell said.

"I think what we've done, because we've had so much time, we've built a really good infrastructure, and we feel good about that and we think it's going to help us a lot moving forward."

TYROD TAYLOR

Tyrod Taylor ready to start Chargers' hopeful march to playoff spot

By Jeff Miller Los Angeles Times September 9, 2020

He signed a two-year contract in March of 2019 to join a team with a starting quarterback expected to last at least two more years.

Tyrod Taylor walked into his introductory news conference two days later and announced he would do whatever was asked of him to help make the Chargers better.

"I didn't think too much into the future when I made that decision," Taylor recalled Wednesday. "I just thought about what was right for me. ... I felt that coming out here to L.A. was the best fit in my career at the time."

That notion of "best fit" takes on added meaning as the Chargers turn their offense over to Taylor, who, on Sunday, will end Philip Rivers' streak of consecutive starts for the franchise.

But everything changed when the Chargers stumbled to a 5-11 finish, Rivers struggling mightily en route to throwing 20 interceptions.

In February, he and the team decided to end their relationship, opening an opportunity for Taylor to start for the first time since early in the 2018 season, when he was with Cleveland.

"I'm very hungry," Taylor said. "I'm excited to lead this group of men but, at the same time, be able to show what I can do. I know what I'm capable of doing. My teammates know."

Taylor, 31 and entering his 10th season, started three games for the Browns before suffering a concussion and being replaced by Baker Mayfield. He has thrown only seven passes in NFL games since.

His teams are 24-21-1 in his 46 career starts, the first 43 coming with Buffalo, where he was paired with Chargers head coach Anthony Lynn, who was then a Bills assistant.

"I'm excited to see him play," Lynn said. "Our guys really trust and believe in him. I'm just excited for the young man because he's very persistent. He's very patient. He's waited for his turn."

Rivers was the Chargers starter from the 2006 opener, a string of 224 games in the regular season, 235 counting the playoffs. When the streak began, Morten Andersen was still in the NFL. Today, Andersen is 60 years old.

On Sunday in Cincinnati, Taylor will become the first quarterback other than Rivers to start for the franchise since Drew Brees in the 2005 finale.

The game will mark the latest awaited opportunity for a 2011 sixth-round pick who spent four years with Baltimore before being given a chance to start in Buffalo.

"When it comes to my football career," Taylor said, "I've just had to work for everything, like a lot of guys in that locker room and across the league."

Against the Bengals, he'll be backed up by Justin Herbert, the No. 6 overall draft pick in April. With the preseason canceled because of the COVID-19 pandemic, Herbert's only action as a pro has come in practice.

Still, the Chargers are ready to enter the regular season with the rookie on their game-day roster over Easton Stick, a 2019 fifth-round pick who never has been active for a game.

"He's our No. 2," Lynn said of Herbert. "If something happens, he's in."

But for now, this is Taylor's job and his team, the long-recognized leader officially named a team captain Wednesday.

Just like two years ago, Taylor will open the season as the starter as his team's first-round rookie quarterback preps just off stage.

"It doesn't add any extra pressure," Taylor said. "Me and Justin, as well as Easton and the whole quarterback room, we have a great relationship. We all teach each other."

Tyrod Taylor eager to prove he's more than a bridge quarterback for Chargers

By Jeff Miller Los Angeles Times August 16, 2020

He completed only four of 14 passes, was sacked three times and — on the play before being knocked out of the game because of a concussion — drew a penalty for intentional grounding.

The performance was so epically awful that, nearly two years later, Tyrod Taylor is still trying to bounce back, this career-long underdog again driven to prove he really can be a dawg.

"It was just such an abysmal performance that I think people have him figured all wrong now," ESPN analyst Rex Ryan said. "Everybody has bad games. It's just that nobody forgives Tyrod for that game."

This is the Chargers' new projected starting quarterback and that was his most recent start. On Sept. 20, 2018, on a Thursday night against the New York Jets, Taylor helped sink the Cleveland Browns into a 14-0 hole just before halftime.

The franchise hadn't won in 19 games and 635 days, and five months earlier had invested the No. 1 overall pick in Baker Mayfield.

Just a couple hours later, Mayfield had lifted Cleveland — and the success-starved Browns masses — to a stirring 21-17 victory sealed in the final two minutes. That buried Taylor in Bakermania, a fate from which he finally is poised to emerge.

But it took changing teams in free agency in 2019 and the shockingly sudden breaking of the onceforever bond between the Chargers and icon Philip Rivers to make it possible.

With the team set for training camp practice this week, Taylor is back as a starter ... and the man who gave him his first NFL start is convinced everything will work out this time.

"People are going to be stunned at how well Tyrod plays," said Ryan, who coached Taylor for two seasons in Buffalo. "I think he's a starting NFL quarterback, period. And they're going to win. They're just going to do it differently than Chargers fans are used to."

Before looking at where Taylor and the Chargers might be heading, let's examine how the 31-year-old quarterback arrived here.

Taylor has started 46 games in a career that began with him sitting on the bench behind Joe Flacco in Baltimore for four seasons. As a rookie, he threw as many passes (one) for the Ravens as Ray Rice did. Rice played running back.

Cam Newton was the first quarterback drafted in 2011; Taylor was the next to last, going to Baltimore in the sixth round with the 180th overall pick

The quarterbacks selected before him included Ryan Mallett, Ricky Stanzi and Nathan Enderle.

"I've felt that I've been underappreciated in the past," Taylor acknowledged. "But that has never moved my focus from going out and leading each and every week. ... Yes, playing with something to prove definitely motivates me, but it's not the only thing. I enjoy going out and leading the guys and doing whatever it takes to help the team."

Ryan said he first tried to acquire Taylor in a trade when he was coaching the Jets but was overruled by management. So it wasn't until March 2015 that the two teamed up, Taylor signing with the Bills as a free agent.

He would go 23-20 in his three years as their starter, helping the franchise end a 17-year playoff drought in 2017, the season after Ryan had been fired in favor of Sean McDermott.

Taylor proved himself to be an efficient passer and effective runner, something that will be a marked departure in 2020 for the Chargers, who, for nearly a decade and a half, knew Rivers wasn't running anywhere.

Taylor did all that, and did even more.

"I knew his skills, but what I didn't know about him is the kind of character he has," Ryan said. "This is a phenomenal person, a phenomenal teammate. He's willing to do whatever it takes for the team.

"I think he's so nice and such a good team guy that it hurts him a little bit. A lot of quarterbacks have that mentality like they're going into an old-fashioned western gun fight. Tyrod's got that inside, but he doesn't have it outside."

Taylor didn't allow himself to become a distraction after losing the starting job to Mayfield in Cleveland. When McDermott benched the Bill for a start in 2017, he said nothing that made screaming headlines.

But to understand how much the latter move stung — the Bills started Nathan Peterman instead, leading to his historically miserable five-interception game against the Chargers — Taylor still prefers not to discuss the episode.

His team-first attitude is as ingrained as his work ethic, and this is an athlete who, among other things, rises before the sun to work out, follows a demanding diet and watches video by the hour — all year long.

"It's refreshing to see someone so committed, who takes so much pride in not letting his teammates down," said Jeff Christensen, a quarterback coach who works with Taylor in the offseason. "It leaves you almost speechless. And all of it with Tyrod is genuine."

Rivers, who started every game for this franchise over the last 14 seasons, won 123 of those 224 consecutive starts. He also led the Chargers to five postseason victories, but only one since 2013.

He is a classic drop-back quarterback, known for daring to sling passes into narrowing windows that can offer big payoffs and massive pitfalls. Behind an injured and often-struggling offensive line last season, Rivers threw 20 interceptions.

In his three seasons as a starter with the Bills, Taylor never threw more than six. During 2019, Rivers threw six in December. This was after he threw seven over back-to-back games in November.

"He takes care of the football," Chargers coach Anthony Lynn said of Taylor. "That's the thing I like about him the most. ... I really believe you lose more games than you win. If you take care of the football, your chances are a lot better. At least that's what the analytics say."

Taylor's career interception percentage is 1.5. The list of other active quarterbacks with percentages below 2.0 includes Dak Prescott, Russell Wilson and Tom Brady.

Right tackle Bryan Bulaga spent nine seasons with Green Bay before signing with the Chargers in March. He said it was so rare for Packers quarterback Aaron Rodgers to turn the ball over that, when it did happen, the sight was jarring.

Rodgers, in 6,061 pass attempts, has a career interception percentage of 1.4.

"He knows what to do with the football," Bulaga said, speaking of Taylor. "That's a positive thing. To be quite frank, the biggest thing that kills teams in this league is turnovers. You turn over the football, bad things are going to happen." While Rivers is more apt to make mistakes, he's also more likely to produce results. Taylor never has thrown for more than 20 touchdowns in a single season; Rivers, as a starter, never has thrown for fewer than 21.

Rivers also has 70 career games with at least 300 yards passing. Taylor has one.

But with wide receivers Keenan Allen and Mike Williams, tight end Hunter Henry and running back Austin Ekeler, Taylor said this Chargers offense is more talented and experienced than any he had in Buffalo.

"There's going to be games and there's going to be situations where you have to take those risks and you push the ball down the field," Taylor said. "But there's also going to be times when you have to manage the game and understand you have a defense that's going to get you the ball back."

Among the talents Taylor does possess is an ability to throw the ball deep with precision. Lynn said he first noticed the skill when he was the running backs coach in Buffalo with Taylor under center.

Lynn explained that Taylor's touch on long passes is simply better than most quarterbacks. Particularly with Williams, the threat of firing deep at any moment should be very real for the 2020 Chargers.

Last season, Rivers frequently lofted higharching hopes in the direction of the 6-foot-4, 218-pound Williams. The frequency with which those hopes connected was reflected in Williams' 20.4-yard-per-catch average, tops in the NFI

"With the receivers that we have, 50/50 balls ... it's not on the 50/50 side if you're throwing it to Mike," Taylor said. "It's more on the 70/30 side or 80/20. And even with Keenan. Most of the time, he's going to win his match-ups."

That long-ball option plus protecting the football plus the ability to take off and run complete the snapshot of Taylor's game.

As for greater detail on that last quality, Taylor has rushed for 107 first downs in his career. Rivers has rushed for 74.

"Just hold the defense accountable for all 11 guys on the field," Taylor explained. "I think we have enough weapons on the offensive side of the ball for sure to be able to have a bunch of explosive plays."

So now it begins anew for a veteran quarterback again starting in front of a prospect in whom the team has invested a first-round pick.

As with Mayfield in Cleveland, Justin Herbert is expected to eventually take over the starting job.

Until then — and who knows when then might be ... a month from now, a year, somewhere in between — Taylor will be out to prove there's a dawg inside him and that dawg still has its teeth.

"I can't say I've been through it all on this journey of mine, but I think I've been through a lot," he said. "And I think those moments have definitely prepared me for the opportunity that I have now."

How Tyrod Taylor's Journey "Built Him for This Moment"

By Hayley Elwood Chargers.com August 10, 2020

2020 marks quarterback Tyrod Taylor's tenth season in the NFL.

Though he hasn't started since 2018, he's going to get the opportunity to do so this year with the Bolts, one year after the team acquired him in free agency.

Having been in the system for a season, Taylor said the opportunity to get to start under head coach Anthony Lynn "means everything" as the two spent three years together in Buffalo.

"I respect coach," Taylor said of Lynn. "Of course, I worked with him in Buffalo and I was here last year. I respect him and I respect his leadership. I told guys on my first day out here that they have the right person for the job. I'm excited for the opportunity. I know what I'm capable of as well as my teammates. It's only a matter of time before we get to show the rest of the country what we're capable of as a team."

While he said there are similarities between the Chargers offense and the one he played in with the Bills, what excites Taylor is the talent surrounding him. His year in the system working with those guys certainly helps his rapport with them as does the opportunity he had to work out with them during the offseason. After all, building that camaraderie throughout the month of August is of the utmost importance given the absence of preseason games.

"We were able to keep some of the things in the passing game with the Chargers we were successful at last year and (in) years before," he said. "Of course, we have tremendous wide receiver ability and talent, so you want to keep some of the same things. Not to compare teams, the Buffalo team is very different from this Chargers team across the board. We have a tremendous group at the wide receiver position, tight end position and running backs. Just exciting. It's very similar, but different at the same time

"You have a veteran receiver in Keenan Allen and an up and coming star in Mike Williams. Two tight ends that have experience. Of course, Hunter (Henry), being the guy who's very versatile. (Austin) Ekeler with a bunch of experience as well and JJ (Justin Jackson) who's bouncing back as well."

Tyrod Taylor: "I Know What I'm Capable Of" Throughout his time in the league, Taylor's had his share of peaks and valleys, but he credits all the experience he's had for making him into the quarterback and person he is today.

He views 2020 and this opportunity as a fresh start, and is eager to take everything he's learned and experienced and mold it into his play as a Charger.

"I can't say I've been through it all in this journey of mine since I've been in the NFL, but I think I've been through a lot. I think those moments definitely have prepared me for the opportunity I have now. Backing up Joe (Flacco) in Baltimore, to also being on a Super Bowl-winning team. How that played out that year, and the leadership it took to get to that goal, to not making the playoffs the following year. To going to Buffalo to break a 17-year playoff (drought,) to getting traded (to Cleveland) the next year, and (then) ending up out here in L.A. I think a lot of those things have built me for this moment and I take those into consideration.

"It's a new year, it's a new beginning. But at the same time, you can learn from the past and continue to push forward and let it make you a better player. I think I've learned a lot from the people I've played with and the coaches I've been around, and I just add it all to my game."

JERRY TILLERY

Jerry Tillery's sophomore surge bolsters Chargers defensive line

By Gilbert Manzano Orange County Register September 24, 2020

COSTA MESA —The Chargers were often mentioned in recent seasons for having one of the best defensive lines in the NFL because of Pro Bowl pass rushers Joey Bosa and Melvin Ingram. But it wasn't known as the best, like the 2017 Philadelphia Eagles or last season's San Francisco 49ers.

Those memorable defensive lines led their teams to the Super Bowl because of depth. The Chargers haven't had that, but they were aware of the lack of production from interior defensive linemen and backup pass rushers.

The Chargers drafted defensive tackles Justin Jones (2018) and Jerry Tillery (2019) and this offseason signed two-time Pro Bowl nose tackle Linval Joseph. They also made former linebacker Uchenna Nwosu a full-time pass rusher

The plan for depth took longer than expected, but the results are starting to show. The Chargers made Chiefs quarterback Patrick Mahomes look ordinary for three-plus quarters last week and gave Bengals rookie quarterback Joe Burrow a rough debut in Week 1.

Defensive end Isaac Rochell is thinking big after the early results.

"I just think we got extreme depth," Rochell said Thursday. "We have great players with great depth. ... I think having that much depth is rare and I think that much depth can lead to championships."

Two games into the season, the Chargers ranked second in quarterback hurries (19) and quarterback pressures (29). The Pittsburgh Steelers ranked first in both categories with 20 quarterback hurries and 40 quarterback pressures.

The emergence of Tillery this season has allowed Chargers defensive line coach Giff Smith to get creative with his in-game rotations. Tillery's versatility was supposed to give the Chargers depth last season, but the 2019 first-round pick struggled in his rookie season.

Tillery has had a sophomore surge, and he's producing in multiple positions with the starters and second rotation. Tillery has five quarterback pressures, three quarterbacks knockdowns, one sack and one blocked extra-point attempt.

"He's a scary, scary man," Joseph said Wednesday about Tillery.

The Chargers haven't missed a beat with their second defensive line unit of Tillery, Nwosu, Rochell and defensive tackle Damion Square.

Last week, Tillery saw many snaps with the starting unit. He might be asked to start Sunday against the Carolina Panthers if Jones isn't fully recovered from his shoulder injury.

Tillery struggled in his three starts last season. The Chargers aren't worried about him anymore.

"Super proud of Jerry," Rochell said. "He's a guy I've known now for years and he's just matured a lot. You continue to see that process here. The guy is killing it. ... I know he's going to continue to get better."

TRAI TURNER

Pro Bowl Guard Trai Turner Ready For 'Fresh Start' with Chargers

By Chris Hayre Chargers.com March 19, 2020

A 26-year-old offensive lineman with 80 starts, five straight Pro Bowl nods and a Super Bowl appearance on his NFL resume is switching teams – and coasts.

On Wednesday, the Chargers acquired guard Trai Turner from the Carolina Panthers in exchange for offensive tackle Russell Okung. A combination of youth and experience, Turner becomes a major piece to a new-look offensive line led by position coach James Campen.

"It's kind of like a fresh start," Turner said. "I get to be in a new facility, new teammates, new coaches, new city. I'm looking at it as like a rejuvenation of my football career."

Turner's credentials are as impressive as any Olineman in the league. A third-round draft pick in 2014, the former LSU standout entered the NFL at 20 years old and started nine games his rookie season.

In 2015, Turner played 98 percent of Carolina's offensive snaps. The Panthers owned the league's highest-scoring offense (31.3 points per game) that season and went 15-1 before losing to the Denver Broncos in Super Bowl 50.

Browse through some photos of the Chargers newly acquired offensive lineman, Trai Turner, a five-time pro bowler who spent the first six years of his career in Carolina.

Leadership comes in multiple forms. Turner's accolades bring instant credibility to a unit that features several young players across the line, including Trey Pipkins, Trent Scott, Dan Feeney, Forrest Lamp and Scott Quessenberry.

"I firmly believe you lead by actions first," Turner said. "I plan to do that by leading with my actions first and foremost, and then see where it goes from there. I just want to come in and lead by example – do what I'm supposed to do in workouts, do what I'm supposed to do in the classroom, and most importantly, do what I'm supposed to do on the field."

Turner said he expects to start at right guard for the Chargers, the position he largely played during his six seasons in Carolina. He's already had a "good conversation" with Campen, who spent 11 seasons as the Green Bay Packers' offensive line coach before joining the Cleveland Browns in 2019.

"I'm excited about getting coached up by him," Turner said.

Sharing the field with explosive offensive weapons isn't new to Turner, either. He blocked for Panthers quarterback Cam Newton, helping him to win MVP in 2015. Last season, Christian McCaffrey had 2,392 yards from scrimmage and broke his own NFL record for catches by a running back (116).

Turner said he likes what he's seen from a Chargers offense that includes wide receivers Keenan Allen and Mike Williams, tight end Hunter Henry, and running back Austin Ekeler. He added that he's also heard positive things about quarterback Tyrod Taylor.

Still, with free agency in its early stages and the draft over a month away, the roster continues to evolve.

"Whoever may be back there, I'm just ready to do my job so everyone around me can shine – because when they look good, I look better."