

# **GAME RELEASE**

714.540.7100 ≠ chargers.com ≠ @chargers



Josh.Rupprecht@chargers.nfl.com

Jennifer.Rojas@chargers.nfl.com 🗲

Jamaal.LaFrance@chargers.nfl.com

Brock.Anderson@chargers.nfl.com / Danny.Markino@chargers.nfl.com / Lauren.Meyer@chargers.nfl.com

Ana.Spanos@chargers.nfl.com

## CHARGERS HOST

The Los Angeles Chargers host the New England Patriots in the first of back-toback home games to start December, kicking off on Sunday, Dec. 6 at 1:25 p.m. PT from SoFi Stadium, Kevin Harlan, Trent Green and Melanie Collins have the call on CBS while Matt "Money" Smith, Daniel Jeremiah and Shannon Farren will broadcast on the Chargers Radio Network airwaves on ALT FM-98.7. Adrian Garcia-Marquez and Francisco Pinto will present the game in Spanish on Que Buena FM 105.5/94.3.

Sunday's matchup will be the Chargers' first home game against New England since 2014. Los Angeles looks to snap a four-game skid against the Patriots in the regular season. The former AFL foes have split the last four Chargers home games in the series. The Bolts defeated the Patriots for the 1963 AFL title in a 41-point rout.

Last week, the Los Angeles defense generated three takeaways. Joey Bosa put forth the best game of his career, setting single-game career highs with three sacks, five quarterback hits and six tackles for loss. He passed Hall of Fame linebacker Junior Seau for No. 5 on the team's all-time sacks list and is just 2.5 away from reaching 50 for his career. The Bolts' passing game was orchestrated by Justin Herbert, who tossed 300 yards for the sixth time this season to tie an all-time rookie record.

Winners in three of its last four games, New England enters Sunday's game with the NFL's fifth-ranked rushing attack. Damien Harris and Cam Newton have combined for nearly 1,000 yards and 11 touchdowns on the ground — including nine scores by Newton, which ranks tied for fifth this season. J.C. Jackson ranks No. 2 in the NFL this year with a team-high six interceptions.

Los Angeles will play at home next week for the first set of back-to-back home games since September. The team hosts Atlanta, who the Bolts beat in 2016 in an overtime affair. Kickoff from SoFi Stadium on Sunday, Dec. 13 is at 1:25 p.m. PT.

- *50* Joey Bosa is just 2.5 sacks away from reaching 50 for his career. He'd be the second-youngest player in history to reach that mark (25 years, 148 days).
- With 316 passing vards last week, Justin Herbert registered his sixth 300-vard game of the season to tie Andrew Luck for the most by a rookie QB in history.
- Hunter Henry has 48 receptions on the year, the third-most in the NFL among tight ends. He sits just eight catches away from setting a single-season career high and is on pace for the most in a year by a Bolts tight end since 2013.

#### **TELEVISION: CBS**

Play-by-play: Kevin Harlan Analyst: Trent Green Sideline: Melanie Collins

#### **CHARGERS RADIO: ALT FM-98.7**

Play-by-play: Matt "Money" Smith Analyst: Daniel Jeremiah Sideline: Shannon Farren

## **NATIONAL RADIO: SPORTS USA**

Play-by-play: Larry Kahn Analyst: Hank Bauer

#### **SPANISH RADIO: QUE BUENA** FM-105.5/94.3

Play-by-play: Adrian Garcia-Marquez Analyst: Francisco Pinto

CHARGERS MOBILE APP: Official team news, full game stats, live local Chargers games on the Chargers mobile app. For more details, visit Chargers.com/app.

\*Geographic and device restrictions apply. Local & primetime games only. Data charges may apply.

#### **REGULAR SEASON (3-8)**

Wk	Date	Opponent	TV	Time*/Res.
1	Sun., Sept. 13	at Cincinnati	CBS	W, 16-13
2	Sun., Sept. 20	KANSAS CITY	CBS	L, 23-20 (OT)
3	Sun., Sept. 27	CAROLINA	CBS	L, 21-16
4	Sun., Oct. 4	at Tampa Bay	CBS	L, 38-31
5	Mon., Oct. 12	at New Orleans	ESPN	I L, 30-27 (OT)
6	_	BYE	_	_
7	Sun., Oct. 25	JACKSONVILLE	CBS	W, 39-29
8	Sun., Nov. 1	at Denver	CBS	L, 31-30
9	Sun., Nov. 8	LAS VEGAS	FOX	L, 31-26
10	Sun., Nov. 15	at Miami	CBS	L, 29-21
11	Sun., Nov. 22	N.Y. JETS	CBS	W, 34-28
12	Sun., Nov. 29	at Buffalo	CBS	L, 27-17
13	Sun., Dec. 6	NEW ENGLAND	CBS	1:25 p.m.
14	Sun., Dec. 13	ATLANTA	FOX	1:25 p.m.
15	Thurs., Dec. 17	at Las Vegas	FOX	5:20 p.m.
16	Sun., Dec. 27	DENVER	CBS	1:05 p.m.
17	Sun., Jan. 3	at Kansas City	CBS	10:00 a.m.
			*A	ll Times Pacific

HOME GAMES IN CAPS

## AFC WEST STANDINGS

Team	W	L	T	Pct.	PF	PA
Kansas City	10	1	0	.909	348	238
Las Vegas	6	5	0	.545	292	319
Denver	4	7	0	.346	209	298
L.A. Chargers	3	8	0	.273	277	<b>300</b>

Content	Page	Content	Page
The 2020 Schedu	le2	Other Player Notes	26
Patriots Series His	tory3	Career Stats vs. Pat	riots28
The Matchup	4	2020 Statistics	32
Connections	6	2020 Game Summa	ries34
Tom Telesco	7	Rosters & Transact	ons . 40
Anthony Lynn	9	Media Information	45
Team Notes	10	Supplemental State	s46
Justin Herbert No	tes14	Chargers Records	63
Keenan Allen Note	es19	League Stats	78
Austin Ekeler Note	es22	Last Week's Game B	ook165
Joey Bosa Notes	23	Feature Stories	184
Michael Badgley N	Notes25		

## **BREAKING DOWN THE 2020 SCHEDULE**

	SERIES BREAKDOWN	2020 RECORD	NOTES
1EP	ALL-TIME: 21-14-0 HOME: 11-7-0 AWAY: 10-7-0 LAST: W, 16-13 — 2020 at Bengals	OVERALL: 2-8-1 HOME: 2-3-0 AWAY: 0-5-1 2019 POSTSEASON: N/A	The game will mark the first time that Chargers have played in Cincinnati since 2015. The Chargers are 20-14 against the Bengals, including 9-7 on the road. The Bolts clinched the 2009 AFC West title with a 27-24 Week 15 win over Cincinnati.
	ALL-TIME: 55-64-1 HOME: 31-28-1 AWAY: 24-36-0 LAST: L, 23-20 (OT) — 2020 vs. Chiefs	OVERALL: 10-1-0 HOME: 4-1-0 AWAY: 6-0-0 2019 POSTSEASON: World Champions	The Chargers have won nine of the past 16 home games against the Chiefs, with an all-time regular-season home record of 31-27-1. Los Angeles looks to win at Kansas City for the second time in three years. Six of the past 10 games at Arrowhead Stadium have been decided by seven or fewer points.
	ALL-TIME: 1-6-0 HOME: 0-4-0 AWAY: 1-2-0 LAST: L, 21-16 — 2020 vs. Panthers	OVERALL: 4-8-0 HOME: 2-5-0 AWAY: 2-3-0 2019 POSTSEASON: N/A	Los Angeles hosts the Panthers for just the fourth time in history. In a road game in 2016, Hunter Henry caught his sixth touchdown of the season, making him the fourth tight end since 1990 to have six receiving scores in the first 12 games of a career.
	ALL-TIME: 8-4-0 HOME: 3-2-0 AWAY: 5-2-0 LAST: L, 38-31 — 2020 at Buccaneers	OVERALL: 7-5-0 HOME: 3-3-0 AWAY: 4-2-0 2019 POSTSEASON: N/A	With a regular-season record of 8-3 (.727) against the Buccaneers, the Bolts face off against the team they have the best winning percentage against. Los Angeles holds a 5-1 record in Tampa. The Chargers are 5-0 when scoring 25-plus points in the series.
	ALL-TIME: 7-6-0 HOME: 3-3-0 AWAY: 4-3-0 LAST: L, 30-27 (OT) — 2020 at Saints	OVERALL: 9-2-0 HOME: 5-1-0 AWAY: 4-1-0 2019 POSTSEASON: NFC Wild Card	The Chargers face the Saints for the 13th time in history, boasting a 7-5 all-time advantage. The October matchup is just the third between the teams in New Orleans since 1997. It marks the first-ever matchup between the teams on <i>Monday Night Football</i> .
	ALL-TIME: 9-3-0 HOME: 5-0-0 AWAY: 4-3-0 LAST: W, 29-39 — 2020 vs. Jaguars	OVERALL: 1-10-0 HOME: 1-5-0 AWAY: 0-5-0 2019 POSTSEASON: N/A	The Bolts have won eight of the 11 previous matchups in the series, including all four home games. Los Angeles won last year in Jacksonville by 35 points behind a record-setting performance from Austin Ekeler.
The state of the s	ALL-TIME: 52-68-1 HOME: 34-26-0 AWAY: 18-42-1 LAST: L, 31-30 — 2020 at Broncos	OVERALL: 4-7-0 HOME: 2-4-0 AWAY: 2-3-0 2019 POSTSEASON: N/A	The Bolts look to win in Denver for two out of three seasons for the first time since 2013. Eight of the last 10 matchups in the Mile High City have been decided by one score. The Chargers have posted 20-plus points in 10 of the past 14 home contests against the Broncos, including three of the last four.
RAIDERS	ALL-TIME: 54-65-2 HOME: 27-33-1 AWAY: 27-32-1 LAST: L, 31-26 — 2020 vs. Raiders	OVERALL: 6-5-0 HOME: 2-3-0 AWAY: 4-2-0 2019 POSTSEASON: N/A	The Chargers have won 12 of the past 17 home contests against the Raiders. Los Angeles had a 16-point home win in Week 5 of the 2018 season. 2020 will be the second-straight year the Bolts matchup with the Raiders on <i>Thursday Night Football</i> and will mark the eighth such game between the teams.
	ALL-TIME: 14-17-0 HOME: 10-8-0 AWAY: 4-9-0 LAST: L, 29-21 — 2020 at Dolphins	OVERALL: 6-5-0 HOME: 3-2-0 AWAY: 3-3-0 2019 POSTSEASON: N/A	Los Angeles plays in Miami for the second time in as many seasons. Last year, Los Angeles won 30-10 in September, the largest win for the Bolts in Miami and the largest in the series since a 25-point home win in 1993.
NEW YORK JETS	ALL-TIME: 23-12-1 HOME: 14-6-0 AWAY: 9-6-1 LAST: W, 34-28 — 2020 vs. Jets	OVERALL: 0-10-0 HOME: 0-5-0 AWAY: 0-5-0 2019 POSTSEASON: N/A	For the first time since 2014, Los Angeles will host the New York Jets. In that bout, the Chargers posted the only shutout in series history, 31-0. The Bolts have an all-time series record of 22-12-1, including wins in the last three matchups and five of the last six.
	ALL-TIME: 24-11-2 HOME: 13-5-1 AWAY: 11-6-1 LAST: L, 27-17 — 2020 at Bills	OVERALL: 8-3-0 HOME: 5-1-0 AWAY: 3-2-0 2019 POSTSEASON: AFC Wild Card	Winners of four-straight games against the Bills, Los Angeles visits Buffalo for the second time in three seasons. Over that four-game streak, the Chargers have picked off 10 Bills pass attempts. The Bolts are 11-5-1 in Buffalo, winning the 2018 matchup, 31-20.
	ALL-TIME: 14-22-2 HOME: 6-10-1 AWAY: 8-12-1 LAST: L, 21-13 - 2017 at Patriots	OVERALL: 5-6-0 HOME: 4-2-0 AWAY: 1-4-0 2019 POSTSEASON: AFC Wild Card	The Week 13 matchup will be the Chargers' first home game against New England since 2014. The former AFL foes have split the last four Chargers home games in the series. The Bolts defeated the Patriots for the 1963 AFL title in a 41-point rout.
	ALL-TIME: 2-8-0 HOME: 6-6-0 AWAY: 11-4-0 LAST: W, 33-30 (OT) - 2016 at Atl.	OVERALL: 4-7-0 HOME: 2-4-0 AWAY: 2-3-0 2019 POSTSEASON: N/A	Los Angeles faces off with the Falcons for the 11th time and the seventh time in California. In the most recent matchup in 2016, the Bolts went on the road to defeat the eventual NFC Champions by three points in overtime. Seven of the 10 games in series history were decided by one score.

## **CHARGERS-PATRIOTS SERIES HISTORY**

## SERIES BREAKDOWN

All-Time Series Record
Regular Season Series Record14-22-2
Chargers All-Time vs. N.E. at Home
<b>Last Time vs. N.E. at Home</b> Dec. 7, 2014 – L, 23-14
Current Streak L, Five games
<b>Last Meeting</b> Jan. 13, 2019 at N.E. – L, 41-28
<b>Longest Chargers Win Streak</b> Four games (1968-70)
Longest Patriots Win Streak 10 games (1973-2001)
<b>Anthony Lynn vs. N.E.</b>
<b>Lynn All-Time vs. N.E.*</b> 9-17
Most Career GP vs. N.E
*Both as a Player and Coach (including years as an assistant)

## TEAM SUPERI ATIVES AGAINST PATRIOTS

<b>Most Points Scored</b>
Fewest Points Allowed 0 — Last: Nov. 10, 1963 at Bos.*
Average Points Scored
Average Points Allowed
<b>Most Points (Combined)</b>
<b>Fewest Points (Combined)</b> 13 — Nov. 10, 1963 at Bos.*
<b>Largest Margin of Victory</b> 41 — Jan. 5, 1964 vs. Bos*
<b>Most Total Net Yards</b>
Fewest Total Net Yards Allowed 178 — Oct. 17, 1965 at Bos.*
<b>Most Net Passing Yards</b> 372 — Sept. 18, 2011 at N.E.
Fewest Net Passing Yards Allowed 69 — Oct. 16, 1977 vs. N.E.
<b>Most Rushing Yards</b>
<b>Fewest Rushing Yards Allowed</b> 29 — Oct. 14, 2001 at N.E.
<b>Most Takeaways</b> 5 — Last: Dec. 12, 1973 at N.E.
<b>Fewest Giveaways</b>
<b>Most Team Penalties</b> 14 — Last: Nov. 9, 1975 vs. N.E.
<b>Fewest Team Penalties</b> 0 − Oct. 19, 1969 at Bos.*
*Boston Patriots (1960-70)

## **MOST RECENT SINGLE-GAME HIGHS**

Category	Date	Opp./Loc.	Player	No.
Completions	Oct. 24, 2010	vs. N.E.	P.Rivers	34
Comp. Pct.*	Oct. 2, 2005	at N.E.	D.Brees	79.2
<b>Passing Yards</b>	Nov. 18, 2011	at N.E.	P.Rivers	378
Passing TDs	Jan. 13, 2019	at N.E.	P.Rivers	3
Passer Rating*	Oct. 12, 2008	vs. N.E.	P.Rivers	141.9
<b>Rushing Yards</b>	Sept. 29, 2002	vs. N.E.	L.Tomlinson	217
Rushing TDs	Jan. 14, 2007	vs. N.E.	L.Tomlinson	2
Receptions	Nov. 10, 1963	at Bos.^	L.Alworth	13
<b>Receiving Yards</b>	Nov. 10, 1963	at Bos.^	L.Alworth	210
Receiving TDs	Sept. 18, 2011	at N.E.	V.Jackson	2
Scrim. Yards	Jan. 5, 1964	vs. Bos.^	K.Lincoln	329
Scrim. TDs	Jan. 14, 2007	vs. N.E.	L.Tomlinson	2
Tackles	Jan. 13, 2019	at N.E.	J.Addae	13
Sacks	Oct. 24, 2010	vs. N.E.	A.Barnes	2.0
Interceptions	Nov. 20, 1994	at N.E.	D.Gordon	2
FGs Made	Jan. 20, 2008	at N.E.	N.Kaeding	4
Net Punt Avg.**	Aug. 31, 1997	at N.E.	D.Bennett	52.1
		*M	in. 20 Pass Att	empts
			**Min. Three	<b>Punts</b>

## **ALL-TIME GAMES AGAINST PATRIOTS**

Date	Opponent		Venue
Oct. 8, 1960	. vs. Boston	L, 35-0 L.A.	Memorial Coliseum
			Nickerson Field
Oct. 7, 1961	. at Boston	W, 38-27	Nickerson Field
Dec. 17, 1961	. vs. Boston	L, 41-0	Balboa Stadium
Oct. 19, 1962	. at Boston	L, 24-20	Nickerson Field
Dec. 9, 1962	. vs. Boston	L, 20-14	Balboa Stadium
Sept. 14, 1963	. vs. Boston	W, 17-13	Balboa Stadium
Nov. 10, 1963	. at Boston	W, 7-6	Fenway Park
Jan. 5, 1964	.vs. Boston**	W, 51-10	Balboa Stadium
Sept. 20, 1964 .	. vs. Boston	L, 33-28	Balboa Stadium
Oct. 9, 1964	. at Boston	W, 26-17	Fenway Park
Oct. 17, 1965	.at Boston*	T, 13-13	Fenway Park
Oct. 31, 1965	. vs. Boston	L, 22-6	Balboa Stadium
Sept. 10, 1966	. vs. Boston	W, 24-0	Balboa Stadium
Oct. 23, 1966	.at Boston	L, 35-17	Fenway Park
Sept. 9, 1967	. vs. Boston	W, 28-14	San Diego Stadium
Oct. 8, 1967	.vs. Boston*	T, 31-31	San Diego Stadium
Nov. 10, 1968	.at Boston	W, 27-17	Fenway Park
Oct. 19, 1969	.at Boston	W, 13-10	Alumni Stadium
			San Diego Stadium
Nov. 15, 1970	.at Boston	W, 16-14	$. \ . Harvard \ Stadium$
Dec. 2, 1973	. at New England.	L, 30-14	. Schaefer Stadium
			San Diego Stadium
Oct. 16, 1977	. vs. New England.	L, 24-20	San Diego Stadium
Oct. 1, 1978	. at New England.	L, 28-23	. Schaefer Stadium
			Scaefer Stadium
			$\dots Sullivan\ Stadium$
			. Foxboro Stadium
			ck Murphy Stadium
			. Foxboro Stadium
			. Foxboro Stadium
			Qualcomm Stadium
			Gillette Stadium
	_		Qualcomm Stadium
			Gillette Stadium
			$\dots Gillette \ Stadium$
			Qualcomm Stadium
			Qualcomm Stadium
	_		Gillette Stadium
	_		Qualcomm Stadium
	_		Gillette Stadium
Jan. 13, 2019	. at N. England***.	L, 41-28	Gillette Stadium

\*Ties were not counted in winning percentage until the 1972 season.

Ties prior to 1972 are not calculated into the series winning percentage.

\*\*AFL Championship

\*\*\*AFC Divisional

\*\*\*\*AFC Championship

^Boston Patriots (1960-70)

## THE MATCHUP

## AT THE HELM



#### **ANTHONY LYNN**

#### **Chargers Head Coach**

 Overall Record:
 30-32 (.484)

 Reg. Season Record:
 29-31 (.483)

 Postseason Record:
 1-1 (.500)

 Record vs. Patriots:
 0-2 (.000)

 Home Record (Reg.):
 14-14 (.500)

Hometown: Celina, Texas College: Texas Tech / UNLV (18)

Anthony Lynn was named the 16th head coach in franchise history on Jan. 13, 2017, becoming the first African-American head coach in team annals. Lynn joined the Chargers after spending the 2015-16 seasons with the Buffalo Bills as the assistant head coach, running backs coach, the positions of offensive coordinator and interim head coach. 2020 marks Lynn's fourth season as head coach of the Chargers.

The 2019 season was highlighted by record-setting performances and recognition. Keenan Allen and Melvin Ingram III each went to their third-straight Pro Bowl while Joey Bosa went to his second in three seasons. On offense, Allen set a team record for catches in a season (104) and the unit touted a pair of 1,000-yard receivers (Allen and Mike Williams) while Austin Ekeler finished the year with 92 catches for 993 yards and eight touchdowns. Lynn has compiled a 29-30 regular-season record through four-plus seasons with the Chargers.

A native of Celina, Texas, Lynn was an All-Southwest Conference RB at Texas Tech. He signed with the N.Y. Giants as an undrafted free agent in 1992. Lynn signed with Denver in 1993, then in 1995 joined the San Francisco 49ers before returning to Denver in 1997, winning back-to-back Super Bowls (XXXII and XXXIII) with the Broncos. Lynn hung up his cleats after the '99 season, having played in 83 career games.

Lynn is married to Stacey Bell Lynn. He has two children, son, D'Anton, and daughter, Danielle. Stacey was a news anchor at WNBC in New York City. D'Anton played collegiately at Penn State and professionally with the N.Y. Jets and the Hamilton Tiger-Cats of the CFL. D'Anton is currently the defensive backs coach of the Houston Texans. Danielle is a Process Improvement Specialist at Southwest Hospital in Dallas and serves as the COO of The Lynn Family Foundation.



#### **BILL BELICHICK**

#### **Patriots Head Coach**

Overall Record:	309-145 (.681)
Reg. Season Record:	278-133 (.676)
Postseason Record:	31-12 (.721)
Record vs. Chargers:	13-5 (.722)
Road Record (Reg.):	124-81 (.605)

Hometown: Annapolis, Md. College: Wesleyan ('75)

Bill Belichick completed his 45th season as an NFL coach in 2019 and is in his 21st season as head coach of the New England Patriots. Belichick is the only head coach in NFL history to win six Super Bowl titles. In 2018, Belichick won his sixth Super Bowl, joining George Halas and Curly Lambeau as the only NFL coaches with six championships. 2020 marks Belichick's 46th consecutive year as an NFL coach, passing Pro Football Hall of Famer Dick LeBeau (45) for most consecutive seasons as an NFL coach.

Belichick owns the most wins among all active coaches and ranks third all-time with 308 total victories as a head coach. In 20 seasons, Belichick has delivered six Super Bowl championships, nine conference titles, 17 division crowns (with 2002 and 2008 lost on tiebreakers) and 30 playoff victories. Belichick began his coaching career with the Baltimore Colts in 1975 after graduating from Wesleyan University. Belichick thenspent 12 seasons with the New York Giants (1979-90) before becoming head coach of the Cleveland Browns (1991-95). He later joined Bill Parcells for several seasons as assistant head coach/secondary with New England (1996) and assistant head coach/secondary with the N.Y. Jets (1997-99), before returning to Foxborough in 2000.

Bill Belichick was born April 16, 1952, in Nashville, Tennessee, and raised in Annapolis, Maryland. Belichick was also awarded a "game ball" from the Fritz Pollard Alliance in 2019, acknowledging his efforts in creating coaching opportunities for minorities.

## 2020 TEAM RANKINGS





3-8 4th (AFC West) 5-6 3rd (AFC East)

#### **OFFENSE (NFL RANK)**

25.2 (16th)	Points Per Game	20.8 (27th)
397.8 (3rd) I	Net Yds. Per Game	347.0 (T-21st)
117.2 (T-11th) Net F	Rushing Yds. Per Game	149.6 (5th)
280.6 (2nd) Net l	Passing Yds. Per Game	197.4 (29th)
5.48 (18th) Scr	immage Yds. Per Play .	5.52 (17th)
7/143Opp. Ir	nterceptions/Return Yd	ls 13/177
24/-140 (T-16th)S	acks Allowed/Yds	21/-129 (T-12th)
12/6	. Fumbles/Lost	11/4
43.75% (11th)	Third Down Pct	43.65% (12th)
57.89% (23rd)	Red Zone TD Pct	57.14% (24th)
31:54 (4th)Tim	ne of Possession Avg	30:12 (17th)
13 (T-11th)	Giveaways	17 (T-23rd)

#### **DEFENSE (NFL RANK)**

27.3 (25th) Points Per Game 23.2 (12th)
342.9 (12th) Net Yds. Per Game352.5 (16th)
120.5 (18th) Net Rushing Yds. Per Game 123.3 (21st)
222.5 (10th) Net Passing Yds. Per Game 229.2 (14th)
5.60 (15th) Scrimmage Yds. Per Play 6.00 (29th)
6/146
20/-114 (T-21st)Sacks/Yds15/-100 (28th)
9/6
40.29% (14th) Third Down Pct 42.50% (20th)
61.11% (13th)Red Zone TD Pct 62.86% (16th)
12 (T-22nd)

## -1 (T-18th) ...... TURNOVER MARGIN ......-1 (T-18th)

#### **SPECIAL TEAMS (NFL RANK)**

43.6 (28th) Punts-Avg. Yds. (Gross) 48.1 (6th)
35.2 (31st)Punts-Avg. Yds. (Net)45.5 (2nd)
5.6 (27th)Punt Returns-Avg. Per12.0 (3rd)
12.2 (29th)Punt Returns-Avg. Per Allowed 5.4 (5th)
20.0 (26th) Kickoff Returns-Avg. Per 24.5 (9th)
27.9 (30th)Kickoff Returns-Avg. Per Allowed 21.7 (16th)
17/22 (25th) Field Goals Made/Attempted 19/21 (12th)

#### **PENALTIES (NFL RANK)**

61/552 (T-10th)..... Penalties Against/Yds...... 42/400 (1st)

## THE MATCHUP

## WITHIN STRIKING DISTANCE

#### **WR Keenan Allen**

- Needs six catches to reach 615 for his career, which would rank third in NFL history by any player over their first 100 career games (Sunday is Allen's 98th career game).
- Needs 11 catches to reach 620 for his career, which would rank second in NFL history by any player over their first 100 career games (Sunday is Allen's 98th career game).
- Needs 14 catches to reach 623 for his career, which would be the most in NFL history by any player over their first 100 career games (Sunday is Allen's 98th career game).
- Needs 15 receptions to reach 100 on the year, which would mark his third 100-catch season to become the 13th player in NFL history with three or more 100-reception campaigns.
- Needs 125 yards to reach 1,000 for the season, giving him four consecutive 1,000-yard seasons and five for his career.
- Needs a touchdown catch to have one in six consecutive games, tying for the longest single-season streak by a Charger since 1980 (John Jefferson).
  - The score would be his eighth of the year, tying a single-season career high.

#### **DE Joey Bosa**

- Needs two sacks to reach 49.5 for his career and pass DE Melvin Ingram III for No. 4 in team history since the sack became an official statistic in 1982.
- Needs 2.5 sacks to reach 50.0 for his career and at 25 years, 148 days old on game day would become the second-youngest player in NFL history to eclipse that mark.

#### **RB Austin Ekeler**

- Needs one receiving TD to become the youngest undrafted RB in the common draft era (since 1967) to reach 15 career receiving scores — at 25 years, 203 days.
  - receiving scores at 25 years, 203 days.

     He would become just the fourth RB in the Super Bowl era to accomplish the feat before turning 26 Christian McCaffrey (23 years, 170 days), Chuck Foreman (25 years, 42 days) and Joe Cribbs (25 years, 312 days).
- Needs two receiving TDs to pass LaDainian Tomlinson (15) for the most TD catches by a RB in Chargers history.

#### **WR Jalen Guyton**

 Needs a touchdown catch of 70-plus yards to reach three for the season, which would tie Hall of Fame WR Lance Alworth (1968) for the most in a single season in team history.

#### **CB Casey Hayward Jr.**

 Needs two PD to reach 100 for his career, which would make him the sixth DB to do so since he entered the NFL in 2012.

### **TE Hunter Henry**

Needs eight catches to reach a career-high 56 on the year.

#### **QB Justin Herbert**

- Needs 285 passing yards to become the second player in NFL history to eclipse 3,300 passing yards through their first 11 career starts (Patrick Mahomes — 3,434).
- first 11 career starts (Patrick Mahomes 3,434).

  Needs 300 passing yards to set the all-time rookie record with seven on the year.
- Needs a touchdown pass to extend his streak to 11 straight games this year, tying for the longest streak to start a career.
- Needs two touchdown passes to be the fourth rookie quarterback in NFL history to throw 25 in a season.
- Needs three touchdowns to register his sixth threetouchdown game of the season, joining Dan Fouts and Philip Rivers as the only player in team history to have six or more such performances in a season.
- Needs one rushing touchdown to reach four on the year, tying for the most in a single season by a Chargers quarterback.

## **2020 INDIVIDUAL LEADERS**





3-8 4th (AFC West)

Ekeler......292

5-6 3rd (AFC East)

Newton . . . . . . . . . . . . . . 387

#### **PASSING YARDS**

Herbert Taylor	.,	Newton	
Stick	4	Stidham	124
	RUSHING	S YARDS	
Kelley	346	Harris	561

#### **RECEIVING YARDS**

Allen875	Byrd502
Williams529	Meyers443
Henry502	Edelman 315
Guyton 331	White266

#### **POINTS SCORED**

Badgley 77	Folk
Allen44	Newton 54
Williams24	Burkhead36

#### **INTERCEPTIONS**

Davis 2	Jackson6
Adderley	D.McCourty2
Campbell1	Phillips
Ingram III1	Gilmore
Jenkins1	Jones1

#### SACKS

Bosa7.5	Winovich3.5
Nwosu	Calhoun 2.0
Tillery 3.0	Simon 2.0

#### **TACKLES (SOLO)**

Jenkins	.69 (46)	Phillips	.70 (47)
White	.68 (43)	Bentley	.63 (35)
Murray Jr	.67 (38)	Jones	.53 (46)
Adderley	.50 (42)	D.McCourty	.43 (29)

### **KICKOFF RETURNS (AVG.)**

Reed21	(20.7)	Olszewski	17 (23.4)
Johnson	1 (17.5)		

#### **PUNT RETURNS (AVG.); FAIR CATCH**

10 (7 2) 7

ПIII Jr IO (7.2), 7	OISZEWSKI 6 (16.2), 9

#### **FIELD GOALS**

	Badalev	17/22 (77.3%)	Folk 19	/21	(90.5%
--	---------	---------------	---------	-----	--------

### **PUNTS (GROSS/NET AVG.)**

Long	Bailey	30 (48.1/45.5)	)
------	--------	----------------	---

11:11 12

6 (16 2): 0

## CHARGERS-PATRIOTS CONNECTIONS

## NOTABLE COLLEGE CONNECTIONS

A	LAC LAC NE NE NE	DT Damion Square LS Cole Mazza Vinnie Sunseri (Def. Asst. Camren Williams (Area Scout) RB Damien Harris LB Anfernee Jennings	2008-12 2013-16 ) 2011-13 2012-15 2015-18 2015-19
	LAC NE NE	TE Hunter Henry DL Deatrich Wise Jr. Nick Caley (TEs/FBs)	2013-15 2012-16 2013
	LAC	DT Justin Jones	2014-17
	NE	OL Joe Thuney	2011-15
	NE	WR Jakobi Meyers	2015-18
<b>B</b>	LAC NE		2007-09 2008-12
<b>\psi</b>	LAC	RB Kalen Ballage	2014-17
	NE	WR N'Keal Harry	2016-18
LSU	LAC	G Trai Turner	2011-13
	LAC	WR Tyron Johnson	2015
	NE	DL Tashawn Bower	2013-16
	LAC NE NE NE	Pep Hamilton (QBs) DL Chase Winovich OL Mike Onwenu LB Josh Uche	2017-18 2014-18 2016-19 2016-19
	LAC NE NE	Addison Lynch (Asst. DBs) FB Gabe Nabers DB Terrence Brooks TE Ryan Izzo	2012-17 2016-19 2010-13 2014-17
Ucla	LAC LAC LAC LAC NE	Chris Caminiti (Sr. Coaching Asst.) Rip Scherer (Sr. Coaching Asst.) Tyler Judkins (Asst. S&C) C/G Scott Quessenberry Jedd Fisch (QBs)	2013-18 2013-17 2012-17 2013-17 2017
STATE	LAC	LB Nick Vigil	2012-15
	NE	Cole Popovich (OL)	2015
DHISTITE	LAC	DE Joey Bosa	2013-15
	NE	Tyler Hughes (Off. Asst.)	2013
	LAC	P Ty Long	2011-14
	NE	Demarcus Covington (DL	) 2012
TOLEDO	LAC	T Storm Norton	2012-16
	NE	Joe Houston (ST Asst.)	2015

## **AREA BONDS**

Patriots **WR Matthew Slater** (Orange) is an Orange County, Calif., native. **Slater**, born in Long Beach, attended Anaheim's Servite H.S., before playing collegiately at UCLA.

Chargers WRs Coach Phil McGeoghan (Agawam) and Asst. DBs Coach Addison Lynch (Boston) are Massachusetts natives.

Chargers **QB Tyrod Taylor**, Patriots **ILBs Coach Jerod Mayo** and **Asst. Strength & Conditioning Coach Deron Mayo** all hail from Hampton, Va.

Underlined indicates coaching or administrative roles.

## NOTEWORTHY BONDS

Chargers **T Trai Turner** protected for Patriots **QB Cam Newton** for six seasons (2014-19) on the Carolina Panthers, as the pair helped bring an NFC Championship and Super Bowl appearance to Carolina in 2015.

Chargers **C/G Scott Quessenberry** is the younger brother of Patriots practice squad **TE Paul Quessenberry**. The two brothers hail from nearby Carlsbad, Calif.

Patriots **CB Adrian Phillips** (2014-19) and **DL Lawrence Guy** (2013-14) are both former Bolts. Phillips was named a First-Team All-Pro selection in 2018 for the Chargers.

Chargers **Sr. Coaching Asst. Chris Caminiti** served as the Patriots' Director of Football Operations from 2002-14.

Patriots RBs Coach Ivan Fears and Chargers Sr. Coach Asst. Rip Scherer were college teammates at William & Mary in 1973.

Los Angeles **TE Stephen Alexander** spent portions of 2018-19 on the Patriots' practice squad, as did **C/G Cole Toner** throughout the 2017 season. Chargers **T Tyree St. Louis** originally signed with New England as an undrafted free agent in 2019, spending portions of 2019 with the club.

Chargers General Manager Tom Telesco ('95), along with Patriots Director of Player Personnel Nick Caserio ('98), Offensive Coordinator Josh McDaniels ('99), Asst. Director of Player Personnel Dave Ziegler ('01, '076), TEs/FBs Coach Nick Caley ('06) and Area Scout D.J. Debick ('13), are all graduates of John Carroll University.

Patriots **QBs Coach Jedd Fisch** served as Chargers **Defensive Coordinator Gus Bradley**'s offensive coordinator from 2013-14 when **Bradley** was head coach of the Jacksonville Jaguars. The pair also coached together in 2010 with the Seattle Seahawks.

## NOTABLE PRO CONNECTIONS

DL Coach Giff Smith (2010-12) Head Coach Anthony Lynn (2015-16) QB Tyrod Taylor (2015-17)



CB Stephon Gilmore (2012-16)

QB Tyrod Taylor (2011-14)



DE John Simon (2013) DB Terrence Brooks (2014-15) DL Lawrence Guy (2014-16)

Asst. ST Coach Keith Burns (2007-12) CB Chris Harris Jr. (2011-19)



Offensive Coord. Josh McDaniels (2009-10)

QBs Coach Jedd Fisch (2008)

OL James Ferentz (2015-16)

T Trai Turner (2014-19)



QB Cam Newton (2011-19)

OL Coach James Campen (2004-18) T Bryan Bulaga (2010-19) CB Casey Hayward (2012-15)



Scouting Asst. Eliot Wolf (2004-17) DL Lawrence Guy (2011-12)

LB Nick Vigil (2016-19)



RB Rex Burkhead (2013-16)

General Manager Tom Telesco (1998-2012) TEs Coach Alfredo Roberts (2012-15) QBs Coach Pep Hamilton (2013-15)



DL Lawrence Guy (2012-13)

Off. Coordinator Shane Steichen (2013)



QB Brian Hover (2013-14)

DL Coach Giff Smith (2014-15)



CB Jason McCourty (2009-16)

Def. Coordinator Gus Bradley (2013-16) DB Quenton Meeks (2018)



QBs Coach Jedd Fisch (2013-14) DB Cody Davis (2018-19)

Defensive Coord. Gus Bradley (2009-12)



QBs Coach Jedd Fisch (2010)

Head S&C Coach John Lott (1997-2004) RB Troymaine Pope (2016) Asst. OL Coach David Diaz-Infante (2016-19) Asst. DL La'Roi Glover (2017-18)



Head Coach Bill Belichick (1997-99) K Nick Folk (2010-16) DB Terrence Brooks (2017-18) WRs Coach Mick Lombardi (2017-18)

Italicized indicates a coach who was a player at the time.

## TOM TELESCO



## IN-SEASON RECOGNITION

Telesco has acquired 10 players since 2013 to win AFC Player of the Week recognition and one to win AFC Player of the Month. **Joey Bosa** twice earned NFL Defensive Rookie of the Month in 2016 (October and December) en route to winning conensus Defensive Rookie of the Year honors.

This season, **Casey Hayward Jr.** kicked off the year by winning AFC Defensive Player of the Week for his Week 1 performance at Cincinnati — 12 solo tackles and two passes defensed, becoming the first NFL defensive back since at least 2000 to have more than 10 solo tackles and multiple breakups on Kickoff Weekend.

**Justin Herbert** was named the NFL Offensive Rookie of the Month for October after posting a 122.2 passer rating — the best by a Rookie in October in NFL history (min. 50 attemps). The Oregon product also became just the third rookie ever to toss 10 touchdowns in the month.

# CHARGERS TO WIN AFC PLAYER OF THE WEEK/MONTH OR NFL ROOKIE OF THE MONTH, ACQUIRED SINCE 2013

<u>Year</u>	Player	<u>Phase</u>	Month/Week
2016	P Drew Kaser	Special Teams	Week 6 vs. Den.
	LB Denzel Perryman	Defense	Week 7 at Atl.
	DE Joey Bosa	NFL Def. Rookie	October
	RB Melvin Gordon III	Offense	Week 9 vs. Ten.
	DE Joey Bosa	NFL Def. Rookie	December
2017	RB Melvin Gordon III	Offense	Week 5 at NYG
	WR Travis Benjamin	Special Teams	Week 7 vs. Den.
	CB Casey Hayward Jr.	Defense	November
2018	CB Desmond King II	Defense	Week 9 at Sea.
	CB Desmond King II	Special Teams	Week 13 at Pit.
	K Michael Badgley	Special Teams	Week 14 vs. Cin.
	WR Mike Williams	Offense	Week 15 at K.C.
2019	P Ty Long	Special Teams	Week 1 vs. Ind.
	DE Joey Bosa	Defense	Week 8 at Chi.
2020	CB Casey Hayward Jr.	Defense	Week 1 at Cin.
	QB Justin Herbert	NFL Off. Rookie	October

## TELESCO'S PRO BOWLERS

Throughout his tenure with the Chargers, **Telesco** has acquired or extended 11 players that went on to earn Pro Bowl nods, including five players that were acquired via draft pick.

## **BOLTS PRO BOWLERS ACQUIRED OR EXTENDED, SINCE 2013**

Year	Player	<b>Transaction</b>	<b>Pro Bowls</b>
2013	WR Keenan Allen	Drafted (3-76)	3
2014	S Adrian Phillips	UDFA	1
	<b>CB Jason Verrett</b>	Drafted (1-25)	1
2015	<b>RB Melvin Gordon III</b>	Drafted (1-15)	2
	QB Philip Rivers	Extended	3
2016	DE Joey Bosa	Drafted (1-3)	2
	CB Casey Hayward Jr.	UFA (G.B.)	2
2017	DE Melvin Ingram III	Extension	3
	T Russell Okung	UFA (Den.)	1
2018	S Derwin James Jr.	Drafted (1-17)	1
	C Mike Pouncey	FA	1
Totals	11 Players		20

## TELESCO'S DRAFT SUPERLATIVES

Selections made by **Telesco** have garnered league-wide recognition. He has drafted eight players that were named All-Rookie by the *Professional Football Writers of America*.

A pair of picks by Telesco earned *PFWA* Rookie of the Year honors — **Keenan Allen** for offense in 2013 and **Joey Bosa** for defense in 2016. A pair of recent picks were each named an All-Pro from *The Associated Press* in 2018: **Derwin James Jr.** (1st-team S, 2nd-team DB) and **Desmond King II** (1st-team DB, 2nd-team PR).

Below is a look at Telesco's draft picks that have made a Pro Bowl or been recognized by the *PFWA* as All-AFC or All-Rookie:

## BOLTS DRAFT PICK SUPERLATIVES WITH TEAM, SINCE 2013

<u>Drafted</u>	Player	Pro Bowis	All-AFC	All-Rookie
2013	Keenan Allen	3	1	1
	D.J. Fluker	0	0	1
2014	Jason Verrett	1	0	0
2015	Melvin Gordon III	2	0	0
2016	Joey Bosa	2	2	1
	Jatavis Brown	0	0	1
	Hunter Henry	0	0	1
2017	Dan Feeney	0	0	1
2018	Derwin James Jr.	1	1	1
2019	Drue Tranquill	0	0	1

## TOM TELESCO DRAFT HISTORY



Chargers General Manager **Tom Telesco** has drafted 52 players since joining the team in 2013. Those draft picks have combined to play 1,640 games and make 877 starts in the regular season (43 games played with 26 starts in the postseason) for the Bolts.

## **2020 CHARGERS DRAFT SELECTIONS**

			Reg. Season		Postseason	
Pos.	Player	<b>Drafted</b>	GP	GS	GP	GS
QB	<b>Justin Herbert</b>	1-6	10	10	0	0
LB	Kenneth Murray Jr.	1-23	11	11	0	0
RB	Joshua Kelley	4-112	11	0	0	0
WR	Joe Reed	5-151	9	0	0	0
S	Alohi Gilman	6-186	10	0	0	0
WR	KJ Hill Jr.	7-220	10	0	0	0
TOTA	\L\$		61	21	0	0

### **2019 CHARGERS DRAFT SELECTIONS**

			Reg. Season		Postseasor	
Pos.	Player	<b>Drafted</b>	GP	GS	GP	GS
DT	Jerry Tillery	1-28	26	10	0	0
S	<b>Nasir Adderley</b>	2-60	15	10	0	0
T	<b>Trey Pipkins III</b>	3-91	24	7	0	0
LB	<b>Drue Tranquill</b>	4-130	16	4	0	0
QB	<b>Easton Stick</b>	5-166	1	0	0	0
LB	<b>Emeke Egbule</b>	6-200	25	0	0	0
DT	<b>Cortez Broughton</b>	7-242	7	0	0	0
TOTA	\LS		114	31	0	0

#### **2018 CHARGERS DRAFT SELECTIONS**

			Reg. S	eason	Posts	eason
Pos.	Player	<b>Drafted</b>	GP	GS	GP	GS
S	Derwin James Jr.	1-17	21	21	2	2
DE	<b>Uchenna Nwosu</b>	2-48	42	10	2	0
DT	<b>Justin Jones</b>	3-84	<b>35</b>	19	2	2
LB	<b>Kyzir White</b>	4-119	28	18	0	0
C/G	<b>Scott Quessenberry</b>	5-155	42	9	2	0
WR	Dylan Cantrell	6-191	0	0	0	0
RB	<b>Justin Jackson</b>	7-251	26	5	2	0
TOTA	LS		194	82	10	4

### **2017 CHARGERS DRAFT SELECTIONS**

			Reg. S	season	Posts(	eason
Pos.	Player	<b>Drafted</b>	GP	GS	GP	GS
WR	Mike Williams	1-7	51	28	2	2
G	Forrest Lamp	2-38	20	13	0	0
C/G	<b>Dan Feeney</b>	<b>3-71</b>	58	<b>52</b>	2	2
S	<b>Rayshawn Jenkins</b>	4-113	<b>57</b>	28	2	2
DB	Desmond King II	5-151	53	23	2	2
T	Sam Tevi	6-190	<b>55</b>	41	2	2
DE	Isaac Rochell	7-225	46	5	2	0
TOTA	LS		340	190	12	10

### **2016 CHARGERS DRAFT SELECTIONS**

			Reg. S	Season	Posts	eason
Pos.	Player	<b>Drafted</b>	GP	GS	GP	GS
DE	Joey Bosa	1-3	60	<b>57</b>	2	2
TE	<b>Hunter Henry</b>	2-35	<b>52</b>	46	1	1
С	Max Tuerk	3-66	0	0	0	0
LB	Joshua Perry	4-102	15	1	0	0
LB	Jatavis Brown	5-175	56	23	0	0
Р	Drew Kaser	6-179	36	0	0	0
FB	Derek Watt	6-198	64	13	2	0
G	<b>Donavon Clark</b>	7-224	0	0	0	0
TOTA	LS	•	283	140	5	3

#### **2015 CHARGERS DRAFT SELECTIONS**

			Reg. S	eason	<b>Posts</b>	eason
Pos.	Player	<b>Drafted</b>	GP	GS	GP	GS
RB	Melvin Gordon III	1-15	67	63	2	2
LB	<b>Denzel Perryman</b>	2-48	67	49	0	0
CB	Craig Mager	3-83	24	10	0	0
LB	Kyle Emanuel	5-153	63	32	2	0
DE	Darius Philon	6-192	54	19	2	0
TOTA	LS		275	173	6	2

#### **2014 CHARGERS DRAFT SELECTIONS**

			Reg. S	eason	Posts (	eason
Pos.	Player	<b>Drafted</b>	GP	GS	GP	GS
СВ	Jason Verrett	1-25	25	21	0	0
LB	Jeremiah Attaochu	2-50	38	13	0	0
G	Chris Watt	3-89	17	8	0	0
DT	Ryan Carrethers	5-165	24	3	0	0
RB	Marion Grice	6-201	0	0	0	0
WR	Tevin Reese	7-240	0	0	0	0
TOTA	LS		104	45	0	0

### **2013 CHARGERS DRAFT SELECTIONS**

			Reg. S	Season	Posts (	eason
Pos.	Player	<b>Drafted</b>	GP	GS	GP	GS
T	D.J. Fluker	1-11	59	59	2	2
LB	Manti Te'o	2-38	38	34	2	2
WR	<b>Keenan Allen</b>	<b>3-76</b>	97	92	4	3
CB	Steve Williams	5-145	31	4	0	0
LB	<b>Tourek Williams</b>	6-179	44	6	2	0
QB	<b>Brad Sorensen</b>	7-221	0	0	0	0
TOTA	LS		269	195	10	7

\*Current Chargers

## ANTHONY LYNN

## A BEAST IN THE EAST

Since taking over as head coach in 2017, **Anthony Lynn's** squad has played 13 regular-season games in Eastern Time or London — tied for the most of any club that resides in Pacific Time Zone.

The Bolts have a 9-6 record in the East or London in the regular season since 2017, trailing Seattle (11 wins) and the L.A. Rams (11 wins) over that span among Pacific Time Zone teams.

## HEAD COACH WINS IN EASTERN TIME ZONE AND LONDON, PACIFIC TIME ZONE TEAMS, REGULAR SEASON, SINCE 2017

Rank	Coach (Team)	Wins	Losses	Ties	Pct.
1.	Pete Carroll (Sea.)	12	2	0	.857
2.	Sean McVay (LAR)	11	3	0	.786
<b>3.</b>	Anthony Lynn (LAC)	9	6	0	.600
4.	Kyle Shanahan (S.F.)	6	5	0	.545
5.	Jon Gruden (Oak./L.V.)	4	7	0	.364

## TAKIN' CARE OF BUSINESS

Since hiring **Anthony Lynn** as head coach in 2017, the Bolts are 19-3 in games with a positive turnover margin. The .864 winning percentage ranks No. 8 in the NFL over that span. The team's offense has also been among the NFL's best since 2017.

### **BEST WIN PCT., POSITIVE TURNOVER MARGIN, SINCE 2017**

Rank	Team	W	L	T	Pct.
1.	Philadelphia	20	1	0	.952
2.	Baltimore	24	2	0	.923
3.	Minnesota	23	2	0	.920
4.	Kansas City	28	3	0	.903
5.	Buffalo	22	3	0	.880
6.	L.A. Rams	21	3	0	.875
	Seattle	28	4	0	.975
4.	L.A. Chargers	19	3	0	.864

### **TOTAL NET YARDS PER GAME, SINCE 2017**

<u>Rank</u>	Team	Total Net Yards/Game
1.	Kansas City	399.5
2.	L.A. Rams	386.5
3.	Tampa Bay	386.4
4.	New Orleans	378.5
5.	Atlanta	377.3
6.	L.A. Chargers	377.0
7.	New England	374.3

## **NET PASSING YARDS PER GAME, SINCE 2017**

Rank	Team	<b>Net Passing Yards/Game</b>
1.	Tampa Bay	292.2
2.	Kansas City	288.4
3.	Atlanta	277.0
4.	L.A. Chargers	271.7
5.	L.A. Rams	266.9



## AROUND THE WORLD IN 80 DAYS

Since the 2017 season, **Anthony Lynn's** Chargers have ranked among the league's most-traveled teams and the only NFL team to travel at least once around the world in every season from 2017-20.

## MOST MILES TRAVELED, SINGLE SEASON, REG. AND POSTSEASON COMBINED, 2017-19

Rank	Team	Year	E.C./London Record	Miles
1.	Seattle	2018	3-0	41,236
2.	L.A. Chargers	2018	5-1	40,605
3.	Oakland	2019	2-1	40,188

In 2020, Chargers are scheduled to travel 25,387 miles for road contests. It marks the fourth-straight season that Lynn has coached the Charges to travel more than the distance around the world (approximately 25,000 miles).

#### SCHEDULED MILES TO TRAVEL, 2020 SEASON


Rk.	Team	Head Coach	<b>Miles To Travel</b>
1.	Seattle Seahawks	Pete Carroll	28,878
2.	San Francisco 49ers	Kyle Shanahan	25,485
<b>3.</b>	Los Angeles Chargers	<b>Anthony Lynn</b>	25,387
4.	<b>New England Patriots</b>	Bill Belichick	24,560
5.	Miami Dolphins	<b>Brian Flores</b>	24,528

## ANTHONY LYNN COACHING RECORD

Category	W	L	T	Pct.
Regular-season record as NFL head coach	29	31	0	0.483
Postseason record as NFL head coach	1	1	0	0.500
Overall record as NFL head coach	<i>30</i>	<i>32</i>	0	0.484
Regular-season record as NFL coordinator	7	6	0	0.539
Postseason record as NFL coordinator	_	_	_	_
Overall record as NFL coordinator	7	6	0	0.539
Regular-season record as NFL assistant coach	128	130	0	0.496
Postseason record as NFL assistant coach	4	4	0	0.500
Overall record as NFL assistant coach	132	134	0	0.496
Regular-season record as NFL coach	164	167	0	0.496
Postseason record as NFL coach	5	5	0	0.500
Overall record as NFL coach	169	172	0	0,496

## **TEAM NOTES**

## WELCOME TO LA.



16 players on Los Angeles' active roster are new this season.

<b>HOW NEW CHARGERS WE</b>	RE ACQUIRED
How Acquired	<b>New Players</b>
Draft Selections	6
Undrafted Free Agents	1
Veteran Free Agents	8
Trades	1
Waiver Claims	0
Totals	16

#### **NEW CHARGERS ON THE ACTIVE ROSTER**

Pos.	Player	Exp.	How Acq.
S	Jahleel Addae	8	Free Agent
RB	Kalen Ballage	3	Free Agent
T	Bryan Bulaga	11	UFA (Green Bay)
S	Alohi Gilman	R	Draft Selection (6-186)
CB	Chris Harris Jr.	10	UFA (Denver)
QB	Justin Herbert	R	Draft Selection (1-6)
WR	KJ Hill Jr.	R	Draft Selection (7-220)
DT	Linval Joseph	11	Free Agent
RB	Joshua Kelley	R	Draft Selection (4-112)
LB	Kenneth Murray Jr.	R	Draft Selection (1-23)
FB	Gabe Nabers	R	<b>Undrafted Free Agent</b>
T	Storm Norton	1	Free Agent
TE	Donald Parham Jr.	1	Free Agent
WR	Joe Reed	R	Draft Selection (5-151)
G	Trai Turner	7	Trade (Carolina)
LB	Nick Vigil	5	UFA (Cincinnati)

## **NEW UNIFORM RECORD**

In April, Los Angeles unveiled new, sleek uniforms to make the best uniform in sports even better — marking a new era of Chargers football as the team moves into SoFi Stadium. Below is the record for the uniform colors as well as uniform and pant combinations.

## **CHARGERS RECORD BY UNIFORM AND COMBOS**

Uniform/Combo	Wins	Losses	Ties	Pct.
Powder Uniform	2	2	0	.500
White Pants Combo	2	1	0	.667
Yellow Pants Combo	0	1	0	.000
White Uniform	1	4	0	.200
White Pants Combo	0	2	0	.000
Yellow Pants Combo	1	2	0	.333
Navy Blue Color Rush	0	2	0	.000
Royal Blue Color Rush	0	0	0	_

## DIAMONDS IN THE ROUGH

In each season from 2008-20, at least one undrafted rookie has made the Chargers active roster for the Week 1 game. Six of those players appeared in all 16 regular-season contests for the Bolts. 11 made a start for the Chargers and eight started multiple times as a rookie.

UNDRAF	<b>FED ROOKIES ON KICKOFF</b>	WEEKEND ROSTER	R, SINCE 2008
<u>Season</u>	Player	College GF	as Rookie*
2020	FB Gabe Nabers**	Florida State	11 (3 starts)
2019	DE Chris Peace	Virginia	1
	S Roderic Teamer	Tulane	7 (6 starts)
2018	LB Emmanuel Ellerbee***	Rice	3
	CB Brandon Facyson	Virginia Tech	15
	WR JJ Jones	West Georgia	3
	RB Detrez Newsome	Western Carolina	9
2017	TE Sean Culkin	Missouri	1
	RB Austin Ekeler	Western State Co	lorado 16
	LB Nigel Harris	South Florida	5 (1 start)
	K Younghoe Koo	Georgia Southern	1 4
	LB James Onwualu	Notre Dame	9
2016	RB Kenneth Farrow	Houston	13 (2 starts)
	S Dexter McCoil	Tulsa	16 (2 starts)
	C/G Spencer Pulley	Vanderbilt	16
2015	LB Nick Dzubnar	Cal Poly-San Luis	
	WR Tyrell Williams	Western Oregon	7
2014	CB Chris Davis	Auburn	12 (1 start)
	RB Branden Oliver	Buffalo	14 (7 starts)
	DT Tenny Palepoi	Utah	16
2013	S Jahleel Addae	Central Michigan	16 (2 starts)
	DT Kwame Geathers	Georgia	7
2012	G Mike Harris	UCLA	15 (9 starts)
2011	LB Darryl Gamble	Georgia	5
2010	LB Brandon Lang	Troy	10
2009	S C.J. Spillman	Marshall	5 (1 start)
2008	RB Mike Tolbert	Coastal Carolina	13 (7 starts)

\*Number of games played as rookie for Chargers
\*\*Part of 55-man active roster for Week 1 (2020 COVID exception)
\*\*\*Claimed off waivers from Seattle following final cuts

## CAREER FIRSTS THIS SEASON

The Bolts' young players have contributed early in their careers. Below is a look at some accomplished career firsts by the group:

### **CHARGERS CAREER FIRSTS THIS SEASON**

Player	First Career Notes
S Nasir Adderley	Interception Week 5 at New Orleans
· · · · · · · · · · · · · · · · · · ·	Returned 39 yards
LB Asmar Bilal	Game Played Week 1 at Cincinnati
RB Darius Bradwell	Game Played Week 2 vs. Kansas City
<b>CB Tevaughn Campbell</b>	Game Played Week 2 vs. Kansas City Game Played Week 3 vs. Carolina
	Forced Fumble Week 7 vs. Jacksonville
	INT/Ret. TDWeek 11 vs. N.Y. Jets
	Returned 6 yards
	Start Week 9 vs. Las Vegas
LB Cole Christiansen	Game Played Week 1 vs. N.Y. Jets
NT Breiden Fehoko	Game Played Week 12 at Buffalo
S Alohi Gilman	Game Played Week 1 at Cincinnati
WR Jalen Guyton	Start Week 1 at Cincinnati
	Reception Week 1 at Cin. — 16 yards
	from QB Tyrod Taylor
	Receiving TD Week 2 vs. $KC - 14$ yards
	from QB Justin Herbert
RB Joshua Kelley	Game Played Week 1 at Cincinnati
	Rushing TD Week 1 at Cin. — 5 yards
	ReceptionWeek 2 vs. K.C. — 35 yards
	from QB Justin Herbert
<b>QB Justin Herbert</b>	Game Played Week 2 vs. Kansas City
	Start Week 2 vs. Kansas City
	Completion Week 2 vs. KC — 35 yards
	to RB Joshua Kelley
	Passing TD Week 2 vs. KC — 14 yards
	to WR Jalen Guyton
WB WILLISH Is	Rushing TDWeek 2 vs. KC — 4 yards Game Played Week 1 at Cincinnati
WR KJ Hill Jr.	December 2 Week 1 at Cincinnati
	Reception Week 3 vs. Car. — 15 yards from QB Justin Herbert
WR Tyron Johnson	Punt Return Week 3 vs. Car. — 10 yards Game Played Week 4 at Tampa Bay
WK Tyron Johnson	Rec./Rec. TD Week 4 at T.B. — 53 yards
	from QB Justin Herbert
DE Jessie Lemonier	Game Played Week 3 vs. Carolina
LB Kenneth Murray Jr.	Game Played Week 1 at Cincinnati
Romiton Flamby on	Start Week 1 at Cincinnati
	Tackle Week 1 at Cincinnati
	of Bengals RB Joe Mixon
FB Gabe Nabers	Game Played Week 1 at Cincinnati
	Start Week 2 vs. Kansas City
	Reception Week 4 at T.B. — 5 yards
	from QB Justin Herbert
	Receiving TD Week 8 at Den. — 2 yards
	from QB Justin Herbert
TE Donald Parham Jr.	Game Played Week 4 at Tampa Bay
	Rec./Rec. TD Week 4 at T.B. — 16 yards
	from QB Justin Herbert
	StartWeek 8 at Denver Game Played Week 1 at Cincinnati
WR Joe Reed	Game Played Week 1 at Cincinnati
	Kickoff Return Week 1 at Cincinnati
	Rushing TDWeek 7 vs. Jax. — 7 yards Game Played Week 1 at Cincinnati
G/T Tyree St. Louis	Game Played Week 1 at Cincinnati
	Start Week 1 at Cincinnati
QB Easton Stick	Game Played Week 7 vs. Jacksonville
	Completion Week 7 vs. Jax. — 4 yards
	to WR Mike Williams

## TELEVISION RATINGS BEFORE THE BYE

In the first five weeks of the 2020 season, three Chargers games were one of the 10 most watched television programs for their respective weeks — including quarterback Justin Herbert's career debut in the team's opening of SoFi Stadium ranking as the most-watched program for the week of Sept. 14-20.

Los Angeles' SoFi Stadium debut on Sept. 20 was not only the most-watched program of that week, but the No. 9 mostwatched brodcast of any television program in the country from the start of the 2020 NFL season through the team's bye week.

### **MOST-WATCHED TV TELECASTS, SEPT. 13-OCT. 18**

<u>Rank</u>	Date	Program	Network	<u>Viewership</u>
1.	Sept. 29	1st Pres. Debate	16 Networks	73.1 M
2.	Oct. 7	V.P. Debate	18 Networks	57.9 M
3.	Sept. 13	T.B. at N.O.	FOX	26.3 M
4.	Sept. 27	Dal. at Sea.	FOX	23.2 M
5.	Oct. 11	NYG at Dal.	CBS	23.0 M
6.	Oct. 18	G.B. at T.B.	FOX	22.3 M
7.	Sept. 10	Hou. at K.C.	NBC	20.6 M
8.	Sept. 13	Dal. at LAR	NBC	19.0 M
9.	Sept. 20	K.C. at LAC	CBS	19.0 M
10.	Oct. 4	Buf. at L.V.	CBS	18.7 M

#### MOST-WATCHED TV TELECASTS, SEPT. 14-SEPT. 20

<u>Rank</u>	<u>Date</u>	Program	<u>Network</u>	<u>Viewership</u>
1.	Sept. 20	K.C. at LAC	CBS	19.0 M
2.	Sept. 20	N.E. at Sea.	NBC	17.8 M
3.	Sept. 20	Atl. at Dal.	FOX	17.2 M

#### **MOST-WATCHED TV TELECASTS, SEPT. 28-OCT. 4**

<u>Rank</u>	Date	Program	Network	<u>Viewership</u>
1.	Sept. 29	1st Pres. Debate	16 Networks	73.1 M
2.	Oct. 4	Buf. at L.V.	CBS	18.6 M
3.	Oct. 4	Cle. at Dal.	FOX	16.8 M
4.	Oct. 4	Phi. at S.F.	NBC	15.1 M
5.	Sept. 28	K.C. at Bal.	ESPN	14.7 M
6.	Oct. 4	60 Minutes	CBS	10.8 M
<b>7.</b>	Oct. 4	LAC at T.B.	CBS	9.9 M

The Bolts' Monday Night Football game in Week 5 at New Orleans garnered an audience of nearly 10.7 million. The game was the highest-rated sporting event in Los Angeles that day, topping the first game of the NLCS between the Dodgers and Braves.

#### **MOST-WATCHED TV TELECASTS. OCT. 12-OCT. 18**

Rank	Date	Program	Network	Viewership
1.	Oct. 18	G.B. at T.B.	FOX	22.3 M
2.	Oct. 18	Cle. at Pit.	CBS	16.7 M
3.	Oct. 15	Biden Town Hall	ABC	14.2 M
4.	Oct. 15	Trump Town Hall	3 Networks	13.5 M
5.	Oct. 18	LAR at S.F.	NBC	12.6 M
6.	Oct. 18	Chi. at Car.	FOX	12.1 M
<b>7.</b>	Oct. 12	LAC at N.O.	ESPN	11.2 M

## TEAM NOTES

## **GUS BRADLEY**

**Gus Bradley** enters his eighth NFL season as a defensive coordinator. He has orchestrated defenses to finish inside the top-10 three times in total defense, once in rushing, four times in passing and four times in scoring defense. Bradley turned around the unit in his first season from the 29th scoring defense to rank No. 3 in the NFL.

Bradley has orchestrated defenses to success by coaching seven Pro Bowlers and four All-Pros, including safety **Derwin James Jr.** to each as a rookie in 2018.

#### **GUS BRADLEY AS A DEFENSIVE COORDINATOR**

<u>Year</u>	Team	Total	Rush	Pass	<u>Scoring</u>
2009	Sea.	356.4 (24)	111.0 (15)	245.4 (30)	24.4 (T-25)
2010	Sea.	368.6 (27)	118.9 (21)	249.6 (27)	25.4 (25)
2011	Sea.	332.2 (9)	112.3 (15)	219.9 (11)	19.7 (7)
2012	Sea.	306.2 (4)	103.1 (10)	203.1 (6)	15.3 (1)
2017	LAC	328.4 (15)	131.1 (31)	197.3 (3)	17.0 (3)
2018	LAC	333.7 (9)	105.8 (9)	227.9 (9)	20.6 (8)
2019	LAC	313.1 (6)	112.8 (18)	200.3 (5)	21.6 (14)
2020	LAC	342.9 (12)	120.5 (18)	222.5 (10)	27.3 (25)

## SHANE STEICHEN

**Shane Steichen** took over as the offensive coordinator last season for the final nine weeks. Over that eight-game span, the Chargers offense became more balanced in its play calling, improving in total offense, rushing offense and scoring offense while staying ranked No. 6 in passing offense.

#### SHANE STEICHEN AS AN OFFENSIVE COORDINATOR

<u>Year</u>	Team	Total	Rush	Pass	Scoring
2019	LAC*	384.3 (5)	112.1 (17)	272.1 (6)	22.5 (T-16)
2020	LAC	397.8 (3)	117.2 (T-11)	280.6 (2)	25.2 (16)
		*Servec	l as offensive	coordinato	r Weeks 9-17

## HONOR ROLL

With a historic performance in Week 1, Casey Hayward Jr. was named the AFC Defensive Player of the Week.

**Justin Herbert** was named the NFL Offensive Rookie of the Month honors for October — the third Charger to earn the recognition in history — and was voted by fans as the FedEx Air NFL Player of the Week for his performance in the Week 11 win against the Jets. Fans voted Herbert as the Pepsi Zero Sugar Rookie of the Week seven times.

#### **CHARGERS AWARDS, 2020 SEASON**

<u>Player                                    </u>	Awards
CB Casey Hayward Jr.	AFC Def. Player of the Week (W1 at Cin.)
<b>QB Justin Herbert</b>	Nine Awards

NFL Offensive Rookie of the Month (October)
FedEx Air NFL Player of the Week (W11 vs. NYJ)
Pepsi Zero Sugar Rookie of the Week (W2 vs. K.C.)
Pepsi Zero Sugar Rookie of the Week (W4 at T.B.)
Pepsi Zero Sugar Rookie of the Week (W5 at N.O.)
Pepsi Zero Sugar Rookie of the Week (W7 vs. Jax.)
Pepsi Zero Sugar Rookie of the Week (W8 at Den.)
Pepsi Zero Sugar Rookie of the Week (W9 vs. L.V.)
Pepsi Zero Sugar Rookie of the Week (W11 vs. NYJ)

## IRONMEN

**Damion Square** owns the league's longest active streak for most consecutive games played by a defensive tackle.

### **CONSECUTIVE GAMES PLAYED, DTs, ACTIVE STREAKS, NFL**

<u>Rank</u>	Team/s	Player	Games Played
1.	LAC	<b>Damion Square</b>	70
2.	Ten./NYG	Austin Johnson	66
3.	NYJ/T.B.	Steve McLendon	60
4.	NYG	<b>Dalvin Tomlinson</b>	59
5.	Phi.	Fletcher Cox	54

## TEAM NOTES

## RIOCKING ROLTS



In Week 3, the Chargers blocked an extra point attempt for the second-straight week. Los Angeles became the first team to block multiple extra points over the first three games of a season in over 30 years (Miami and Seattle each accomplished the feat in 1985). The two blocked PATs tie for the most by a Chargers team in a season since 1991 (two in 2001).

## RACKING UP THE POINTS

For just the second time since 1996, the Chargers ran off fivestraight games with 25-plus points scored. The streak tied for the sixth-longest in team annals and tied for No. 3 among streaks within a single season.

## STREAKS OF GAMES WITH 25-PLUS POINTS, CHARGERS HISTORY

Rank	Start Date	End Date	No. of Games
1.	Nov. 28, 1982	Sept. 4, 1983	7
2.	Oct. 15, 2006	Nov. 19, 2006	6
	Dec. 3, 1995	Sept. 8, 1996	6
	Nov. 22, 1992	Dec. 27, 1992	6
	Dec. 4, 1978	Sept. 16, 1979	6
6.	Oct. 4, 2020	Nov. 8, 2020	5
	Nov. 11, 1979	Dec. 9, 1979	5
	Oct. 7, 1961	Nov. 5, 1961	5

## FIRST HALF DEFENSE

The defense has put forth historic efforts in the first half a handful of times this season. The Bolts allowed -5 passing yards against Jacksonville and zero against the Jets in the first quarter. It's now the third season in team annals that the defense has twice held opponents to zero or fewer net passing yards in the opening quarter (1992 and 2006).

The unit also gave up just two rushing yards in the first half against Denver. Below is how they rank in team history:

## FEWEST FIRST QUARTER NET PASSING YARDS ALLOWED, SINGLE GAMES, CHARGERS HISTORY

Rank	Date	Opponent	Pass Yards Allowed
1.	Nov. 27, 1994	vs. L.A. Rams	-10
2.	Oct. 31, 1999	at Kansas City	-8
3.	Sept. 20, 1998	at Kansas City	-7
4.	Oct. 25, 2020	vs. Jacksonville	-5

## FEWEST FIRST HALF RUSHING YARDS ALLOWED, SINGLE GAMES, CHARGERS HISTORY

<u>Rank</u>	Date	Opponent	<b>Rush Yards Allowed</b>
1.	Dec. 17, 2000	at Carolina	-3
2.	Oct. 26, 1997	vs. Indianapolis	-1
<b>3.</b>	Nov. 1, 2020	at Denver	2
	Sept. 21, 1997	at Seattle	2

## THREE-AND-OUTS

The Los Angeles defense is one of the best in the NFL this season at forcing three-and-outs, doing so 22.0 percent of the time. That mark ranks fourth in the league and No. 3 in the AFC.

### **DEFENSIVE THREE-AND-OUT PERCENTAGE, NFL, 2020**

Rank	Team	Def. 3 & Outs	Def. 3 & Out Pct.
1.	Pittsburgh	30	26.1
2.	L.A. Rams	32	25.6
3.	Denver	30	22.9
4.	L.A. Chargers	28	22.0
5.	Chicago	28	21.7

## AMONG THE LEAGUE LEADERS

With 3,015 passing yards through the first 10 starts of his career, **Justin Herbert** is averaging 301.5 passing yards per game. The average ranks third in the NFL and No. 2 in the AFC this season among qualified passers.

Herbert is not just leading rookies in passing touchdowns this season, but ranks tied for seventh in the NFL. He also has completed a league-high seven passes for 50-plus yards, good for the most by a rookie since at least 1991.

### PASSING YARDS/GAME, QUALIFIED PASSERS, NFL, 2020

Rank	Team	Player	Passing Yards/Game
1.	Dal.	QB Dak Prescott	371.2
2.	K.C.	<b>QB Patrick Mahomes</b>	317.9
5.	LAC	<b>QB</b> Justin Herbert	301.5
4.	Sea.	QB Russell Wilson	292.4
5.	Hou.	QB Deshaun Watson	291.0

## **PASSING TOUCHDOWNS, NFL, 2020**

Rank	Team	Player	Passing TDs
1.	G.B.	QB Aaron Rodgers	33
2.	Sea.	QB Russell Wilson	31
3.	K.C.	QB Patrick Mahomes	30
4.	T.B.	QB Tom Brady	28
5.	Pit.	QB Ben Roethlisberger	24
	Hou.	QB Deshaun Watson	24
<b>7.</b>	LAC	QB Justin Herbert	23
	Min.	QB Kirk Cousins	23
	Ten.	QB Ryan Tannehill	23

### **COMPLETIONS OF 50-PLUS YARDS, NFL, 2020**

<u>Rank</u>	Team	Player	<u>Completions</u>
1.	LAC	<b>QB Justin Herbert</b>	7
2.	Sea.	QB Russell Wilson	6
	Ten.	QB Ryan Tannehill	6
4.	Ari.	QB Kyler Murray	4
	Det.	QB Matthew Stafford	4
	Min.	QB Kirk Cousins	4

## THREADING THE NEEDLE ON THIRD DOWN

After tossing each of his last four touchdowns on third down, **Justin Herbert** leads the NFL this season with 12 passing scores on third down. He's one of three quarterbacks to have at least 10, joining two former Super Bowl MVPs.

Herbert's 12 touchdown passes on third down are the most by a qualified rookie passer in the last 40 seasons.

### THIRD DOWN PASSING TOUCHDOWNS, NFL, 2020

<u>Rank</u>	<u>Team</u>	Player	Passing Touchdowns
1.	LAC	<b>QB Justin Herbert</b>	12
2.	K.C.	<b>QB Patrick Mahomes</b>	10
	T.B.	QB Tom Brady	10
4.	G.B.	<b>QB</b> Aaron Rodgers	9

## **HOT OUT OF THE GATE**

**Justin Herbert** kicked off his career with a pair of historic streaks. The rookie has tossed a touchdown pass in each of his 10 games this season, just one behind the all-time record. Herbert's streak of games with 250-plus passing yards to start a career ended at seven contests, ranking second in NFL history to Patrick Mahomes' 10-game streak.

## PLAYERS WITH A PASSING TOUCHDOWN, CONSECUTIVE GAMES TO START CAREER, NFL HISTORY

Rank	Team	Player	<b>Consecutive Games</b>
1.	Was.	QB Mark Rypien	11
2.	LAC	<b>QB Justin Herbert</b>	10
3.	Den.	QB Jay Cutler	9

## PLAYERS WITH 250 PASSING YARDS, CONSECUTIVE GAMES TO START CAREER, NFL HISTORY

<u>Rank</u>	Team	Player	<b>Consecutive Games</b>
1.	K.C.	<b>QB Patrick Mahomes</b>	10
2.	LAC	<b>QB Justin Herbert</b>	7
3.	_	Seven Other Players	2



## A ROOKIE CAMPAIGN FOR THE AGES

### **AWARDS**

- NFL Offensive Rookie of the Month (October)
- FedEx NFL Air Player of the Week Week 11 vs. NYJ (fan vote)
- 7-time Pepsi Zero Sugar Rookie of the Week (voted by fans)

#### **RECORDS**

- Threw multiple touchdown passes in seven consecutive games, setting the all-time rookie mark.
- Eclipsed 300 passing yards six times, tying for the most by a rookie in NFL history.
- Tossed three-plus touchdowns five times, setting the all-time record for a rookie quarterback.
- Recorded the first win in pro football history by a rookie quarterback while posting 300 passing yards, three touchdown passes, a rushing score and no interceptions.
- Threw the most touchdowns by a rookie in *Monday Night Football* history.
- Tied for the most 300-yard passing performances in a player's first two career games.
- Tied for the longest streak of games with three-plus touchdown passes by a rookie quarterback in NFL history (four).
- Became the first player since at least 1970 to register over 1,500 passing yards and a 100-plus passer rating through the first five games of a career.
- Threw the most touchdowns in a single half by a rookie in Monday Night Football history.
- Set marks for the most passing attempts, completions, passing yards and touchdown passes by a rookie quarterback in Chargers history.
- Recorded the most single-game rushing yards by a quarterback in team annals (66 in Week 7 vs. Jax.).

#### **ACCOMPLISHMENTS**

- Became the first quarterback to throw a touchdown and run for a score in the first half of a debut since 1954.
- Threw for 277 yards in the first half of Week 11, the most by any rookie quarterback in a first half over the last 40 seasons.
- Joined Patrick Mahomes as the only players to eclipse 3,000 passing yards in the first 10 starts of a career.
- Threw a touchdown pass in each of his 10 games this season, the second-longest streak to open an career in NFL history.
- Became the second player in NFL history to top 250 passing yards in each of the first seven games of a career.
- Ranks tied for No. 5 among rookie quarterbacks in NFL history with 23 touchdown passes on the season.
- With 300 passing yards and a rushing score, became the third quarterback in NFL history to do so in a debut.
- Threw for the fourth-most passing yards in a debut since the 1970 NFL-AFL merger.

## **EFFICIENCY AT ITS FINEST**

With a 100.9 passer rating this season, **Justin Herbert** has the No. 4 rating by a rookie quarterback in NFL history (min. 100 att.).

Herbert's 66.9 completion percentage is the second-best and his 301.5 passing yards per game ranks No. 1 in NFL history among rookie QBs with at least 100 passing attempts.

## PASSER RATING, ROOKIE QBs, MIN. 100 ATT., NFL HISTORY

Rank	Year	Team	Player	Passer Rating
1.	2016	Dal.	Dak Prescott*	104.9
2.	2017	Hou.	Deshaun Watson	103.0
3.	2012	Was.	Robert Griffin III*	102.4
4.	2020	LAC	<b>Justin Herbert</b>	100.9
5.	2012	Sea.	Russell Wilson	100.0

#### **COMPLETION PCT., ROOKIE QBs, MIN. 100 ATT., NFL HISTORY**

<u>Rank</u>	Year	Team	Player	Comp. Pct.
1.	2016	Dal.	Dak Prescott*	67.8
2.	2020	LAC	<b>Justin Herbert</b>	66.9
3.	2004	Pit.	Ben Roethlisberger*	66.4
4.	2012	Was.	Robert Griffin III*	65.6

### PASSING YARDS/GAME, ROOKIE QBs, MIN. 100 ATT., NFL HISTORY

Rank	Year	Team	Player	<b>Passing</b>	Yds/Game
1.	2020	LAC	<b>Justin Herb</b>	ert	301.5
2.	2012	Ind.	Andrew Luc	k	273.4
3.	2020	Cin.	Joe Burrow		268.8
4.	2018	Cle.	Baker Mayfi	eld	266.1
5.	2011	Car.	Cam Newto	n*	253.2
			*Won AP Offens	ive Rooki	e of the Year

## **BEAST AGAINST THE BLITZ**


Against the blitz, **Justin Herbert** has thrown for 934 yards and nine touchdowns with one interception to register a 105.9 passer rating this season, which ranks No. 2 in the NFL this year among qualified passers younger than 25-years-old and third among rookies since blitz numbers began being tracked in 2007.

### PASSER RATING VS. BLITZ, QUAL. ROOKIE QBs, NFL, SINCE 2007

Rank	Year	Team	Player	<b>Passer Rating</b>
1.	2012	Was.	Robert Griffin III*	142.4
2.	2011	Car.	Cam Newton*	108.2
3.	2020	LAC	<b>Justin Herbert</b>	105.9
			*14/ 4.0.000	

\*Won AP Offensive Rookie of the Year

## MR. OCTOBER



**Justin Herbert** posted a historic month for a rookie quarterback, earning him recognition as the NFL's Offensive Rookie of the Month for October. Herbert recorded a 122.2 passer rating — the best in NFL history during October by a rookie with at least 50 passing attempts in the month.

He tossed at least three touchdowns in each game of October, totaling 10 touchdowns to one interception. The 10 touchdowns made the Oregon product just the third rookie in NFL history to toss double-digit scores during October.

Herbert's 122.2 passer rating and 9.8 touchdown percentage led all NFL quarterbacks in October, while his 8.8 passing yards per attempt ranked No. 2 in the month (min. 50 attempts).

## PASSER RATING, ROOKIE QBs, MIN. 50 ATT., OCTOBER, NFL HISTORY

Rank	Year	Team	Player Pa	asser Rating
1.	2020	LAC	<b>Justin Herbert</b>	122.2
2.	2004	Pit.	Ben Roethlisberger*	116.7
3.	2017	Hou.	Deshaun Watson	116.0

# PASSING YARDS/ATTEMPT, ROOKIE QBs, MIN. 50 ATT., OCTOBER, NFL HISTORY

Rank	Year	Team	Player	Passing Yds/Att.
1.	1970	Buf.	Dennis Shaw*	10.0
2.	2017	Hou.	Deshaun Watso	n 9.4
3.	2020	LAC	Justin Herhert	8.8

\*Won AP Offensive Rookie of the Year

### PASSER RATING., QUAL. PASSERS, OCTOBER, NFL, 2020

Rank	Team	Player	Passer Rating
1.	LAC	<b>QB</b> Justin Herbert	122.2
2.	Ten.	QB Ryan Tannehill	119.1
3.	Hou.	QB Deshaun Watson	118.5

### PASSING TD PCT., QUAL. PASSERS, OCTOBER, NFL, 2020

Rank	Team	Player	Passing TD Pct.
1.	LAC	<b>QB Justin Herbert</b>	9.8
2.	Ten.	QB Ryan Tannehill	9.1
3.	Cle.	QB Baker Mayfield	8.8

## A BIG-PLAY ROOKIE

**Justin Herbert** has tossed 23 touchdowns on the year, tying for No. 5 by a rookie quarterback in NFL history. He also has thrown a rookie-record five games with three-plus touchdowns this season.

Four of those games were in a row, joining Deshaun Watson as the only rookie quarterbacks in NFL history with three or more consecutive games of three-plus touchdown passes.

Herbert had a seven-game streak with multiple touchdown passes, good for the longest by a rookie quarterback in NFL history and tied for the third-best in team history.

#### PASSING TOUCHDOWNS, ROOKIE QBs, NFL HISTORY

<u>Rank</u>	Year	Team	Player	Passing TDs
1.	2018	Cle.	Baker Mayfield	27
2.	2012	Sea.	Russell Wilson	26
	1998	Ind.	<b>Peyton Manning</b>	26
4.	2019	NYG	Daniel Jones	24
<b>5.</b>	2020	LAC	<b>Justin Herbert</b>	23
	2016	Dal.	Dak Prescott*	23
	2012	Ind.	Andrew Luck	23

## GAMES WITH 300-PLUS PASSING YARDS, ROOKIE QUARTERBACKS, NFL HISTORY

<u>Rank</u>	Year	Team	Player	Games
1.	2020	LAC	<b>Justin Herbert</b>	6
	2012	Ind.	Andrew Luck	6
3.	2020	Cin.	Joe Burrow	5
	2019	Ari.	Kyler Murray*	5
	2019	NYG	<b>Daniel Jones</b>	5
			*Won AP Offensive Pool	rie of the Vear

#### HERBERT MAKES MNF HISTURY




In his first prime time appearance, **Justin Herbert** posted 264 passing yards and four touchdowns on 20-of-34 passing (58.8 pct.) for a 122.7 passer rating. His four touchdown passes were the most by a rookie in *Monday Night Football* history.

Herbert threw for three touchdowns and a 134.3 passer rating in the first half — good for the most touchdown passes and the second-best passer rating in the first half in *Monday Night Football* history.

## MOST SINGLE-GAME TOUCHDOWN PASSES, ROOKIE QBs, MONDAY NIGHT FOOTBALL HISTORY

Rank	Season	Team	Player	Passing TD
1.	2020	LAC	<b>Justin Herbert</b>	4
2.	2016	Dal.	Dak Prescott	3
	2013	NYJ	Geno Smith	3
	1983	Mia.	Dan Marino	3

## HERRERT'S DERIIT



Los Angeles rookie quarterback **Justin Herbert** made the first start of his career in Week 2, leading the team on an eight-play, 79-yard game-opening drive capped by his own four-yard touchdown run. Herbert's scoring run made him the first quarterback since at least the 1970 merger to start in an NFL debut and run in a touchdown on the team's opening drive.

Later in the half, Herbert found wide receiver **Jalen Guyton** for a 14-yard score. With that score, Herbert became the first player since Giants quarterback Bob Clatterbuck to have a rushing score and a passing touchdown in the first half of an NFL debut.

## PLAYERS WITH RUSHING AND PASSING TD, FIRST HALF, NFL DEBUT, SINCE 1954

Year	Team	Player	<b>Rush TD</b>	Pass TD
2020	LAC	<b>Justin Herbert</b>	1	1
1954	NYG	Bob Clatterbuck	1	1

Herbert finished the day with 311 yards, a touchdown and an interception on 22-of-33 passing (66.7 pct.) for a 94.4 passer rating. His 311 yards were the fourth-most by a quarterback in an NFL debut since the 1970 merger. With the rushing score, Herbert became the just the third player to throw for 300-plus yards and rush for a touchdown in a debut in NFL history.

## PLAYERS WITH 300 PASSING YARDS AND A RUSHING TD, NFL DEBUT, NFL HISTORY

<u>Year</u>	Team	Player	Passing Yds	<b>Rush TD</b>
2020	LAC	<b>Justin Herbert</b>	<b>311</b>	1
2011	Car.	Cam Newton*	422	1
1950	Cle.	Otto Graham	346	1

### **MOST PASSING YARDS IN AN NFL DEBUT, SINCE 1970**

Rank	Season	Team	Player	<b>Passing Yds</b>
1.	2011	Car.	Cam Newton*	422
2.	1987	Was.	Ed Rubbert	334
3.	2012	Was.	Robert Griffin III*	320
4.	2020	LAC	<b>Justin Herbert</b>	311
5.	2005	StL	Ryan Fitzpatrick	310
			*Won AP Offensive Roo	okie of the Year

## **BACK FOR MORE**

**Justin Herbert** topped 300 passing yards and threw a touchdown for the second-straight game in Week 3. The performance made Herbert just the third quarterback in NFL history to throw for 300-plus yards in each of his first two career games. The other two (Cam Newton and Kyler Murray) won Offensive Rookie of the Year honors from *The Associated Press*.

## PLAYERS WITH 300-PLUS PASSING YARDS, FIRST TWO CAREER GAMES, NFL HISTORY

Season	Team	Player	Pass Yds	300-Yd Games
2020	LAC	<b>Justin Herbert</b>	641	2
2019	Ari.	Kyler Murray*	657	2
2011	Car.	Cam Newton*	854	2

\*Won AP Offensive Rookie of the Year

## **ROOKIE SENSATION**

**Justin Herbert** tossed three touchdowns and 347 yards while adding a rushing score in Week 7. He recorded the first win in history by a rookie quarterback while posting 300 passing yards, three touchdown passes, a rushing score and no interceptions.

## ROOKIE QBs WITH 300 PASSING YDS, THREE PASSING TDS AND A RUSHING TD, SINGLE GAMES, PRO FOOTBALL HISTORY

Season (Wk)	Team	Player	INTs	Result
2020 (7)	LAC	<b>Justin Herbert</b>	0	W, 39-29
2020 (7)	Cin.	Joe Burrow	1	L, 37-34
1969 (2)	Cin.	Greg Cook	1	W, 34-20

## A FAN FAVORITE

**Justin Herbert** has been voted by fans as the Pepsi Zero Sugar NFL Rookie of the Week seven times, tying for the second-most since the award's inception in 2002.

Pepsi has been the sponsor of the award throughout its history, with the award having different names over time. **Keenan Allen** won the Pepsi NEXT NFL Rookie of the Week four times in 2013 and was voted by fans as the Pepsi NEXT Rookie of the Year.

## PEPSI NFL ROOKIE OF THE WEEK AWARDS, SINGLE SEASON, FAN VOTE, SINCE 2002

Rank	Year	Team	Player	No.
1.	2004	Pit.	Ben Roethlisberger*	9
2.	2020	LAC	<b>Justin Herbert</b>	7
	2019	Jax.	Gardner Minshew II	7
	2018	Cle.	Baker Mayfield	7
	2017	N.O.	Alvin Kamara*	7
	2012	Was.	Robert Griffin III	7

\*Won fan vote for Pepsi NFL Rookie of the Year

## TARGET ACQUIRED

Justin Herbert has thrown touchdowns to eight players, including six with multiple scores. The first of his career went to Jalen Guyton, who caught the first touchdown of his career on the play.

#### HERBERT'S CAREER TOUCHDOWN PASSES BY RECEIVER

Receiver	<b>Touchdown Passes</b>
WR Keenan Allen	
WR Mike Williams	4
WR Jalen Guyton	
TE Hunter Henry	
FB Gabe Nabers	2
TE Donald Parham Jr	2
TE Virgil Green	
WR Tyron Johnson	<u></u>
Total (Eight Receivers)	23

## HERBERT'S BIG DAYS

Six times this year, **Justin Herbert** topped 300 passing yards, tying for the most by a rookie in NFL history. His five games with three-plus touchdown passes are also tops in league annals by a rookie.

#### **300-YARD PASSING OUTPUTS — 6**

<u>Date</u>	Opp.	Cmp-Att	<b>Yards</b>	TD	<u>Rating</u>
Sept. 20, 2020	vs. K.C.	22-33	311	1	94.4
Sept. 27, 2020	vs. Car.	35-49	330	1	88.0
Oct. 25, 2020	vs. Jax.	27-43	347	3	111.3
Nov. 8, 2020	vs. L.V.	28-42	326	2	105.9
Nov. 22, 2020	vs. NYJ	37-49	366	3	116.5
Nov. 29, 2020	at Buf.	31-52	316	1	75.5

#### THREE-TOUCHDOWN PASSING OUTPUTS — 5

<u>Date</u>	Орр.	Cmp-Att	<u>Yards</u>	TD	Rating
Oct. 4, 2020	at T.B.	20-25	290	3	137.9
Oct. 12, 2020	at N.O.	20-34	264	4	122.7
Oct. 25, 2020	vs. Jax.	27-43	347	3	111.3
Nov. 1, 2020	at Den.	29-43	278	3	89.1
Nov. 22, 2020	vs. NYJ	37-49	366	3	116.5



## HERBERT'BIG DAYS IN TEAM HISTORY

**Justin Herbert** is closing in on the team marks for games with 300-plus yards or three-plus touchdowns. He is just two performances shy in each from tying the single-season team record.

## GAMES WITH 300-PLUS PASSING YARDS, SINGLE SEASON, CHARGERS HISTORY

Rank	Season	Player	Games
1.	2019	QB Philip Rivers	8
	2015	QB Philip Rivers	8
	1980	QB Dan Fouts	8
4.	1985	QB Dan Fouts	7
	1981	QB Dan Fouts	7
6.	2020	<b>QB Justin Herbert</b>	6
	2017	QB Philip Rivers	6
	2016	QB Philip Rivers	6
	2011	QB Philip Rivers	6
	2010	QB Philip Rivers	6
	1979	QB Philip Rivers	6

## GAMES WITH THREE-PLUS PASSING TOUCHDOWNS, SINGLE SEASON, CHARGERS HISTORY

Rank	Season	Player	Games
1.	2014	QB Philip Rivers	7
	2008	QB Philip Rivers	7
3.	2013	QB Philip Rivers	6
	1980	QB Dan Fouts	6
<b>5.</b>	2020	<b>QB Justin Herbert</b>	5
	2015	QB Philip Rivers	5
	1985	QB Dan Fouts	5
	1981	QB Dan Fouts	5

## **KEENAN ALLEN**

## PUTTING HIS STAMP ON THE PASSING GAME

**Keenan Allen** is on pace to set the all-time record for catches through the first 100 games of a career. He had 556 catches in his first 90 career games, good for the third-most in NFL history.

### **RECEPTIONS, FIRST 100 CAREER GAMES, NFL HISTORY**

<u>Rank</u>	Team/s	Player	GP	Rec.
1.	Pit.	<b>WR Antonio Brown</b>	100	622
2.	Atl.	WR Julio Jones	100	619
3.	Ari./Bal.	WR Anquan Boldin	100	614
4.	LAC	<b>WR Keenan Allen</b>	97	609
5.	Ind.	<b>WR Marvin Harrison</b>	100	591

### **RECEPTIONS, FIRST 90 CAREER GAMES, NFL HISTORY**

Rank	Team/s	Player	Receptions
1.	Atl.	WR Julio Jones	563
2.	Ari.	WR Anquan Boldin	558
<b>3.</b>	LAC	<b>WR Keenan Allen</b>	556
4.	Pit.	WR Antonio Brown	554
5.	Mia./Cle.	<b>WR Jarvis Landry</b>	530

## FASTEST TO 600 RECEPTIONS

With a single-game team-record 16 receptions in the Week 11 win against the New York Jets, **Keenan Allen** tied as the fastest player in NFL history to reach 600 career receptions with Antonio Brown (96 games).

Allen not only made team history with a record-setting 16 catches in the Bolts' Week 11 win, he also set an NFL record by registering his sixth career game of 13-plus receptions. Allen also became the fifth player in NFL history with multiple performances of 15 or more catches.

#### **FASTEST PLAYERS TO 600 RECEPTIONS, NFL HISTORY**

Rank	Team/s	Player	Games
1.	LAC	WR Keenan Allen	96
	Pit.	WR Antonio Brown	96
3.	Atl.	WR Julio Jones	97
4.	Ari./Bal.	WR Anguan Boldin	98

#### **MOST GAMES WITH 13-PLUS RECEPTIONS, NFL HISTORY**

<u>Rank</u>	Team	Player	Games
1.	LAC	WR Keenan Allen	6
2.	N.E.	WR Wes Welker	5
	Pit.	WR Antonio Brown	5

### MOST GAMES WITH 15-PLUS RECEPTIONS, NFL HISTORY

Rank	Team	Player	Games
1.	LAC	WR Keenan Allen	2
	Dal.	TE Jason Witten	2
	Den.	WR Brandon Marshall	2
	N.E.	WR Wes Welker	2
	Pit.	WR Antonio Brown	2

## THIRD-DOWN PHENOM

**Keenan Allen** has been the NFL's top receiver on third down since 2017, totaling 111 catches for 1,509 yards and moving the chains on 932of those receptions — all of which are NFL highs. He ranks tied for No. 2 over that span with 12 touchdown grabs on third down.

Nothing has changed this season as Allen leads the NFL in receptions, touchdown catches and first downs.

### **THIRD DOWN RECEPTIONS, NFL, SINCE 2017**

Rank	Team/s	Player	Receptions
1.	LAC	WR Keenan Allen	111
2.	N.O.	WR Michael Thomas	92
3.	Hou./Ari.	WR DeAndre Hopkins	91
4.	Atl.	WR Julio Jones	90

#### THIRD DOWN RECEIVING YARDS, NFL, SINCE 2017

Rank	Team	Player	<b>Receiving Yards</b>
1.	LAC	<b>WR Keenan Allen</b>	1,509
2.	LAR	WR Cooper Kupp	1,369
3.	G.B.	WR Davante Adams	1,287

## **RECEIVING FIRST DOWNS, THIRD DOWN, NFL, SINCE 2017**

Rank	Team/s	Player	Rec. First Downs
1.	LAC	<b>WR Keenan Allen</b>	92
2.	Hou./Ari.	WR DeAndre Hopkins	s 74
3.	Atl.	WR Julio Jones	73

#### THIRD DOWN RECEPTIONS, NFL, 2020

<u>Rank</u>	Team	Player	<u>Receptions</u>
1.	LAC	<b>WR Keenan Allen</b>	26
2.	Car.	WR Curtis Samuel	25
3.	G.B.	WR Davante Adams	23

### **THIRD DOWN RECEIVING YARDS, NFL, 2020**

Rank	Team	Player	<b>Receiving Yards</b>
1.	G.B.	WR Davante Adams	316
	LAR	WR Cooper Kupp	289
3.	Min.	WR Justin Jefferson	288
4.	LAC	<b>WR Keenan Allen</b>	284

## **RECEIVING FIRST DOWNS, THIRD DOWN, NFL, 2020**

Rank	Team	Player	<b>Rec. First Downs</b>
1.	LAC	<b>WR Keenan Allen</b>	22
2.	G.B.	WR Davante Adams	18
3.	Car.	WR Curtis Samuel	17
4.	Pit.	WR JuJu Smith-Sch	uster 16

## **RECEIVING TOUCHDOWNS, THIRD DOWN, NFL, 2020**

Rank	Team	Player	<b>Receiving TDs</b>
1.	LAC	<b>WR Keenan Allen</b>	6
2.	G.B.	<b>WR Davante Adams</b>	4
	K.C.	WR Tyreek Hill	4
	T.B.	WR Mike Evans	4

## KEENAN ALLEN



## TOP OF THE CHARTS

After ranking No. 1 in the AFC in catches in 2019, **Keenan Allen** leads the NFL in receptions and No. 2 in receiving first downs this year. He also ranks among the AFC's best in receiving yards.

### **RECEPTIONS LEADERS, NFL, 2020**

<u>Rank</u>	Team	Player	Receptions
1.	LAC	<b>WR Keenan Allen</b>	85
2.	Buf.	WR Stefon Diggs	80
3.	Ari.	WR DeAndre Hopkins	77
4.	Car.	WR Robby Anderson	75
5.	G.B.	WR Davante Adams	74
	K.C.	TE Travis Kelce	74

### **RECEIVING FIRST DOWN LEADERS, NFL, 2020**

<u>Rank</u>	<u>Team</u>	<u> Player                                    </u>	Rec. First Downs
1.	K.C.	TE Travis Kelce	54
2.	LAC	<b>WR Keenan Allen</b>	53
3.	Ari.	WR DeAndre Hopkir	ns 52
4.	G.B.	WR Davante Adams	48
5.	Sea.	WR DK Metcalf	45

### **RECEIVING YARDS LEADERS, AFC, 2020**

Rank	Team	Player	<b>Receiving Yards</b>
1.	K.C.	WR Tyreek Hill	1,021
2.	K.C.	TE Travis Kelce	978
3.	Buf.	<b>WR Stefon Diggs</b>	945
4.	Hou.	WR Will Fuller V	879
<b>5.</b>	LAC	<b>WR Keenan Allen</b>	835

## ON A TEAR

With prolific seasons each of the last three years, **Keenan Allen** earned three-straight Pro Bowl nods as one the top receivers in football. Since 2017, he ranks No. 3 in the NFL in receptions and in receiving yards.

## **RECEPTIONS LEADERS, NFL, SINCE 2017**

Rank	Team/s	Player	Receptions
1.	N.O.	WR Michael Thomas	401
2.	Hou./Ari.	WR DeAndre Hopkins	392
<b>3.</b>	LAC	WR Keenan Allen	388
4.	K.C.	TE Travis Kelce	357
5.	Atl.	WR Julio Jones	345

#### **RECEIVING YARDS LEADERS, NFL, SINCE 2017**

Rank	Team/s	Player	<b>Receiving Yards</b>
1.	Atl.	WR Julio Jones	5,192
2.	Hou./Ari.	WR DeAndre Hopkins	s 5,082
<b>3.</b>	LAC	<b>WR Keenan Allen</b>	4,663
4.	N.O.	WR Michael Thomas	4,624
5.	K.C.	TE Travis Kelce	4,581

## TRIPLE-THREAT

From Weeks 11-13 in 2017, **Keenan Allen** became the first player in NFL history to post a streak of three-consecutive games with 10-plus receptions, 100-plus receiving yards and at least one TD catch.

### **KEENAN ALLEN RECEIVING STATS, WEEK 11-13, 2017**

<b>Week</b>	Date	Opp.	Rec.	Yds	Avg.	Lg	TD
11	Nov. 19, 2017	vs. Buf.	12	159	13.3	29	2
12	Nov. 23, 2017	at Dal.	11	172	15.6	42t	1
13	Dec. 3, 2017	vs. Cle.	10	105	10.5	26	1

Allen also lined up on defense a few times, capping off the season with an INT in the road finale at the New York Jets. The pick made him the first player in NFL history to have 90-plus catches and an INT in the same season. Allen also joined Hall of Fame wide receivers Don Hutson (1942) and Randy Moss (2009) as the third player in league annals to register 1,000-plus receiving yards and an INT in the same season.

## PLAYERS WITH 1,000 RECEIVING YARDS AND AN INT, SINGLE SEASON, NFL HISTORY

<u>Year</u>	Team	Player	Rec.	Rec. Yds	<u>INTs</u>
2017	LAC	<b>Keenan Allen</b>	102	1,393	1
2009	N.E.	Randy Moss*	83	1,264	1
1942	G.B.	Don Hutson*	74	1,211	7

## RUNNING TO THE HEAD OF THE CLASS

Despite missing time in his career due to injury. Keenan Allen's production through his career has him among the 2013 draft class' top producers. Allen ranks inside the top-five among fellow 2013 draftees in receptions, receiving yards, touchdown catches and receiving yards per game - with only Arizona wide receiver DeAndre Hopkins topping him in catches.

### **KEENAN ALLEN RANKINGS, NFL, 2013 DRAFTEES**

Category	No.	2013 Draft Class Rank
Receptions	609	2nd
Receiving Yards	7,280	3rd
Receiving Touchdowns	41	3rd
Receiving Yards/Game	75.1	2nd
10-Catch Games	13	1st
100-Yard Games	27	2nd
100-Catch Seasons	2	2nd
1,000-Yard Seasons	4	T-2nd

## KEENAN KEEPS CLIMBING

Keenan Allen's first catch of Week 10 made him the franchise leader in receptions among wide receivers, passing Hall of Famer **Charlie Joiner** in the process. Allen now ranks No. 2 in team annals behind tight end Antonio Gates with 605 career receptions. Four of the top six pass catchers in team annals are in the Pro Football Hall of Fame. Gates, the NFL-record holder for most touchdown catches by a tight end, will be eligible for enshrinement in 2023.

In Week 5, Allen also moved to fifth on the team's receiving yards list. The wide receiver moved into sole possession of No. 2 on the team's all-time 100-yard receiving performances after posting 125 yards in Week 7. Allen leads all Chargers in history with 12 performances of 10-plus receptions.

#### **CAREER RECEPTIONS, CHARGERS HISTORY**

Rank	Years	Player	Receptions
1.	2003-18	TE Antonio Gates	955
2.	2013-Present	<b>WR Keenan Allen</b>	609
3.	1976-86	WR Charlie Joiner*	586
4.	1979-87	TE Kellen Winslow*	541
5.	2001-09	RB LaDainian Tomlinson	530
6.	1962-70	WR Lance Alworth*	493
		*Pro Football I	Hall of Famer

### **CAREER RECEIVING YARDS, CHARGERS HISTORY**

Rank	Years	Player	<b>Receiving Yards</b>
1.	2003-18	TE Antonio Gates	11,841
2.	1962-70	WR Lance Alworth	9,584
3.	1976-86	WR Charlie Joiner	9,203
4.	1966-76	<b>WR Gary Garrison</b>	7,533
5.	2013-Present	<b>WR Keenan Allen</b>	7,280
6.	1979-87	TE Kellen Winslow	6,741

## **KEEPING IT 100**

Keenan Allen registered his fourth 100-yard performance of the year in Week 11 against the New York Jets. In the victory, he recorded his ninth career game with 10-plus catches, 100-plus yards and a touchdown reception. Allen's seven 100-yard games in 2017 were the most by a Charger since 1980.

He registered a 100-yard receiving game in his second career postseason game as a rookie, becoming the first Chargers rookie to top 100 receiving yards in a postseason contest.

#### **REGULAR-SEASON 100-YARD RECEIVING GAMES — 27**

Date	Opp.	Rec.	Yds	Avg.	Lg	TD
Oct. 6, 2013	at Oak.	6	115	19.2	30	1
Oct. 14, 2013	vs. Ind.	9	107	11.9	22t	1
Nov. 3, 2013	at Was.	8	128	16.0	22	1
Nov. 24, 2013	at K.C.	9	124	13.8	29	0
Dec. 1, 2013	vs. Cin.	8	106	13.3	22	0
Sept. 28, 2014	vs. Jax.	10	135	13.5	24	0
Nov. 23, 2014	vs. StL	6	104	17.3	35	1
Nov. 30, 2014	at Bal.	11	121	11.0	23t	2
Sept. 13, 2015	vs. Det.	15	166	11.1	21	0
Sept. 27, 2015	at Min.	12	133	11.1	34t	2
Oct. 18, 2015	at G.B.	14	157	11.2	38	0
Sept. 17, 2017	vs. Mia.	9	100	11.1	24	0
Oct. 1, 2017	vs. Phi.	5	138	27.6	50	0
Nov. 19, 2017	vs. Buf.	12	159	13.3	29	2
Nov. 23, 2017	at Dal.	11	172	15.6	42t	1
Dec. 3, 2017	vs. Cle.	10	105	10.5	26	1
Dec. 10, 2017	vs. Was.	6	111	18.5	51	0
Dec. 31, 2017	vs. Oak.	9	133	14.8	28	1
Sept. 9, 2018	vs. K.C.	8	108	13.5	23	1
Nov. 4, 2018	at Sea.	6	124	20.7	54	0
Dec. 2, 2018	at Pit.	14	148	10.6	21	1
Sept. 8, 2019	vs. Ind.	8	123	15.4	28t	1
Sept. 22, 2019	vs. Hou.	13	183	14.1	34	2
Sept. 27, 2020	vs. Car.	13	132	10.2	22	1
Oct. 25, 2020	vs. Jax.	10	125	12.5	27	0
Nov. 8, 2020	vs. L.V.	9	103	11.4	27t	1
Nov. 22, 2020	vs. NYJ	16	145	9.1	21	1

### POSTSEASON 100-YARD RECEIVING GAMES - 1

Date	Орр.	Rec.	<u>Yas</u>	AVG.	Lg	TD
Jan. 12, 2014*	at Den.	6	142	23.7	49	2
				* 4 =	0 0 11 11 1	:1

'AFC Divisional

## **AUSTIN EKELER**

## 100 MILES AND RUNNIN'

In the team's 45-10 win over Jacksonville last season, **Austin Ekeler** recorded the 35th 100-yard rushing and 100-yard receiving performance in league annals on just 12 offensive touches — the fewest in a 100/100 performance in NFL history.

Ekeler's effort was the fourth such performance by an undrafted running back in the common draft era (since 1967) and the third in team history (second by a Charger in the regular season.)

## PLAYERS WITH 100 RUSHING YARDS AND 100 RECEIVING YARDS, SINGLE GAMES, MAX. 15 TOUCHES, NFL HISTORY

<u>Year</u>	Team	Player	<b>Rush Yds</b>	Rec. Yds	<b>Touches</b>		
2019	LAC	<b>Austin Ekeler</b>	101	112	12		
1986	Dal.	Herschel Walker	122	170	15		
1954	ChiC*	Ollie Matson	115	161	15		
				*Chicago Cardinals			

## PLAYERS WITH 100 RUSHING YARDS AND 100 RECEIVING YARDS, SINGLE GAMES, CHARGERS HISTORY

<b>Year</b>	Player	<b>Rush Att</b>	<b>Rush Yds</b>	Rec.	Rec. Yds
2019	<b>Austin Ekeler</b>	8	101	4	112
1985	<b>Lionel James</b>	12	127	5	118
1963	Keith Lincoln*	13	206	7	123

<sup>\*</sup>Only postseason 100/100 performance in pro football history

## UNBELIEVABLY UNDRAFTED

In Week 2, **Austin Ekeler's** 55 receiving yards brought him past Bo Roberson (1,695) for the most by an undrafted running back through the first four seasons of a career in pro football history. A week later, he caught 11 passes to move by Arian Foster (167) for the most receptions by an undrafted running back through the first four seasons of a career in pro football history.

# RECEIVING YARDS THROUGH FIRST FOUR SEASONS, UNDRAFTED RBs, PRO FOOTBALL HISTORY

Rank	Years	Player	<b>Receiving Yards</b>
1.	2017-20	<b>Austin Ekeler</b>	1,905
2.	1961-64	Bo Roberson	1,695
3.	2009-12	Arian Foster	1,531

## RECEPTIONS THROUGH FIRST FOUR SEASONS, UNDRAFTED RBs, PRO FOOTBALL HISTORY

<u>Rank</u>	Years	Player	<u>Receptions</u>
1.	2017-20	<b>Austin Ekeler</b>	186
2.	2009-12	Arian Foster	167
3.	2000-03	Jamel White	166

## TOUCHDOWN CATCHES THROUGH FIRST FOUR SEASONS, UNDRAFTED RBs, PRO FOOTBALL HISTORY

<u>Rank</u>	Years	Player	Receiving TDs
1.	1965-68	Dan Reeves	16
2.	2017-20	<b>Austin Ekeler</b>	14

## AN OLD HEAD ON YOUNG SHOULDERS

**Austin Ekeler** needs just one more TD catch to become the youngest undrafted running back in the common draft era (since 1967) to reach 15 career receiving TDs. With six more, he would become the first to reach 20 TD catches since the 1970 NFL-AFL merger.

## YOUNGEST TO REACH 15 CAREER RECEIVING TDS, UNDRAFTED RBS, COMMON DRAFT ERA (SINCE 1967)

Rank	Season	Player	Age (Years-Days)
1.	2015	Danny Woodhead	30-330
2.	2007	Mike Sellers	32-79
_	2020	<b>Austin Ekeler</b>	25-203*

\*Age as of Dec. 6, 2020

## **EKELER EFFICIENT AS EVER**

**Austin Ekeler's** 93 rushing yards in Week 2 gave him over 1,500 career rushing yards. Ekeler hit the milestone on his 473rd career offensive touch, the third-fewest amount of touches that it's taken an NFL RB to hit the accolade since the 1970 NFL-AFL merger.

## NFL RBs TO REACH 1,500 RUSHING YARDS AND 1,500 RECEIVING YARDS, FEWEST TOUCHES, SINCE 1970

Rank	Team	Player	<u>Touches</u>
1.	N.O.	Alvin Kamara	470
2.	Dal.	Herschel Walker	471
<b>3.</b>	LAC	<b>Austin Ekeler</b>	473

By eclipsing the mark in his 48th career game, Ekeler broke Arian Foster's record for the fewest games played by an undrafted running back to reach 1,500 career rushing yards and 1,500 career receiving yards since the merger.

## UNDRAFTED RBs TO REACH 1,500 RUSHING YARDS AND 1,500 RECEIVING YARDS, FEWEST GAMES, NFL, SINCE 1970

Rank	Team	Player	Games
1.	LAC	<b>Austin Ekeler</b>	48
2.	Hou.	Arian Foster	50

### KEEPING IT 100

**Austin Ekeler** entered the 2020 season as the lead back after producing his first 100-yard rushing performance and three games with 100-plus receiving yards — all coming in 2019 — to set a team record for career 100-yard receiving games by a running back.

#### 100-YARD RUSHING OUTPUTS — 1

<b>Date</b>	Opp.	Att	Yds	Avg.	Lg	TD
Dec. 8, 2019	at Jax.	8	101	12.6	35	0

#### 100-YARD RECEIVING OUTPUTS - 3

Date	Орр.	Rec.	Yds	Avg.	Lg	TD
Oct. 20, 2019	at Ten.	7	118	16.9	41t	1
Nov. 18, 2019	vs. K.C.	8	108	13.5	37	0
Dec. 8, 2019	at Jax.	4	112	28.0	84t	1

## INFY ROSA



## NOT YOUR AVERAGE JOEY

Since entering the NFL in 2016, **Joey Bosa** has been an absolute force, recording the third-best sacks-per-game over that span (min. 50 games played). With 60 career games played, Bosa is one of two players in the top three that has played in less than 65 games since the start of 2016.

#### SACKS PER GAME, MIN. 50 GAMES PLAYED, SINCE 2016

Rank	Team	Player	GP	Sacks/Game
1.	Ari.	<b>OLB Chandler Jones</b>	69	0.88
2.	LAR	DT Aaron Donald	73	0.85
<b>3.</b>	LAC	<b>DE Joey Bosa</b>	60	0.79
4.	Pit.	LB T.J. Watt	57	0.76
5.	Min.	DE Danielle Hunter	64	0.76

Bosa has also been one of the top-producing pass rushers since entering the NFL in sack totals. His 47.5 career sacks rank No. 7 over that span and lead all players to enter the NFL since 2016.

### **SACKS LEADERS, NFL, SINCE 2016**

Rank	Team	Player	Sacks
1.	Ari.	<b>OLB Chandler Jones</b>	61.0
	LAR	DT Aaron Donald	61.0
3.	N.O.	DE Cameron Jordan	53.5
4.	Oak./Chi.	LB Khalil Mack	49.0
5.	Min.	DE Danielle Hunter	48.5
6.	Was.	DE Ryan Kerrigan	48.0
<b>7.</b>	LAC	<b>DE Joey Bosa</b>	47.5
8.	Den.	OLB Von Miller	46.0

## ONE OF A KIND

With 8.5 sacks in his first eight games of 2017, **Joey Bosa** brought his career total to 19.0 sacks over his first 20 career games. That topped the previous NFL record of 18.5 set by former 49ers LB Aldon Smith in 2012.

### **SACKS, FIRST 20 CAREER GAMES, NFL HISTORY**

Rank	Team	Player	Sacks
1.	Chargers	<b>DE Joey Bosa</b>	19.0
2.	49ers	LB Aldon Smith	18.5
3.	Packers	LB Clay Matthews	17.0

## **YOUNG AND RESTLESS**

Joey Bosa is currently on pace to reach 50 career sacks this season. Minnesota's Danielle Hunter set the record for the youngest player to reach 50 career sacks last season at 25 years, 40 days. If Bosa records 5.5 sacks by Dec. 24, he will be the second-youngest player in NFL history to eclipse 50 career sacks.

### YOUNGEST PLAYERS TO REACH 50 SACKS, NFL HISTORY

Rank	Team	Player	Age (Years-Days)
1.	Vikings	DE Danielle Hunter	25-40
2.	Rams	DE Robert Quinn	25-167
3.	Texans	DE J.J. Watt	25-260
4.	Chiefs	LB Derrick Thomas	25-291
_	Chargers	DE Joev Bosa	25-148*

\*Age as of Dec. 6, 2020

## APPLYING PRESSURE

Joey Bosa has been one of the top pass-rushers since entering the NFL in 2016 — ranking No. 4 in the NFL over that span with 196 QB pressures. It's a similar story in 2020, as Bosa ranks second among NFL defensive players with 33 pressures. Sportradar defines QB pressures as the sum of sacks, hits and hurries.

### **QUARTERBACK PRESSURES, NFL, SINCE 2016**

Rank	Team/s	Player	<b>QB Pressures</b>
1.	LAR	DT Aaron Donald	257
2.	Oak./Chi.	LB Khalil Mack	235
3.	N.O.	DE Cameron Jordan	200
4.	LAC	<b>DE Joey Bosa</b>	196
5.	Ari.	OLB Chandler Jones	193

#### **QUARTERBACK PRESSURES, NFL, 2020**

Rank	Team	Player	<b>QB Pressures</b>
1.	Pit.	LB T.J. Watt	40
2.	LAC	<b>DE Joey Bosa</b>	33
3.	K.C.	<b>DT Chris Jones</b>	32
	LAR	DT Aaron Donald	32
	T.B.	OLB Shaquil Barrett	32

#### HII EM UP

After posting five quarterback hits in each of the last two weeks, **Joey Bosa** reached 105 through 60 career games, the second-most through a player's first 60 games since the stat began being tracked in 2006. The back-to-back games made Bosa the first player to have two straight performances since 2015.

### **QUARTERBACK HITS, FIRST 60 GAMES, NFL, SINCE 2006**

Rank	Team/s	Player	QB Hits
1.	Hou.	DE J.J. Watt	144
2.	LAC	<b>DE Joey Bosa</b>	105
3.	LAR	DT Aaron Donald	104
4.	Pit.	LB T.J. Watt	100

## JOEY BOSA

## **HURRY UP**

Since defensive end **Joey Bosa** was drafted in 2016, he and defensive end **Melvin Ingram III** have been the most effective pass-rushing duo in the NFL, ranking No. 3 and 4 in QB hurries over that span. Bosa is three shy of reaching 100 for his career.

## **QUARTERBACK HURRIES, NFL, SINCE 2016**

Rank	Team/s	Player	<b>QB Hurries</b>
1.	Oak./Chi.	LB Khalil Mack	141
2.	LAR	DT Aaron Donald	116
<b>3.</b>	LAC	<b>DE Melvin Ingram III</b>	101
4.	LAC	<b>DE Joey Bosa</b>	97
5.	N.O.	<b>DE Cameron Jordan</b>	95

## **BOSA'S SACKS BY QUARTERBACK**

In Week 12 at Buffalo, **Joey Bosa** set a single-game career high with three sacks. The career-best performance brought Bosa to 47.5 for his career. Below is a look at his career regular-season sacks by quarterback:

### BOSA'S REGULAR-SEASON CAREER SACKS BY QB (47.5)

Sacks

Most Docont Sack

<u>Sacks</u>	Player	Most Recent Sack
6.0	Derek Carr	Dec. 22, 2019 vs. Oak.
3.5	Trevor Siemian	Oct. 22, 2017 vs. Den.
2.5	<b>Gardner Minshew II</b>	Oct. 25, 2020 vs. Jax.
	Josh Rosen	Sept. 29, 2019 at Mia.
2.0	Josh Allen	Nov. 29, 2020 at Buf.
	Robert Griffin III	Dec. 24, 2016 at Cle.
	Eli Manning	Oct. 8, 2015 at NYG
	Matt Ryan	Oct. 23, 2016 at Atl.
	Alex Smith	Sept. 24, 2017 vs. K.C.
	Ryan Tannehill	Oct. 20, 2019 at Ten.
	Mitchell Trubisky	Oct. 27, 2019 at Chi.
1.5	Aaron Rodgers	Nov. 3, 2019 vs. G.B.
1.0	Matt Barkley	Nov. 29, 2020 at Buf.
	Blake Bortles	Nov. 12, 2017 at Jax.
	Tom Brady	Oct. 29, 2017 at N.E.
	Drew Brees	Oct. 12, 2020 at N.O.
	Teddy Bridgewater	Sept. 27, 2020 vs. Car.
	Jacoby Brissett	Sept. 8, 2019 vs. Ind.
	Joe Burrow	Sept. 13, 2020 at Cin.
	Jeff Driskel	Dec. 9, 2018 vs. Cin.
	Joe Flacco	Oct. 6, 2019 vs. Den.
	Case Keenum	Dec. 30, 2017 at Den.
	DeShone Kizer	Dec. 3, 2017 vs. Cle.
	Patrick Mahomes	Sept. 20, 2020 vs. K.C.
	Cam Newton	Dec. 11, 2016 at Car.
	Ben Roethlisberger	Dec. 2, 2018 at Pit.
	Tyrod Taylor	Nov. 19, 2017 vs. Buf.
	Jameis Winston	Dec. 4, 2016 vs. T.B.
0.5	Lamar Jackson	Dec. 22, 2018 vs. Bal.
	<b>Brock Osweiler</b>	Nov. 27, 2016 at Hou.
	Deshaun Watson	Sept. 22, 2019 vs. Hou.

## **BOSA BRINGS THE HEAT**

Defensive ends **Joey Bosa** continues to climb the team's all-time sacks list, getting inside the top five last with last week's three-sack performance. Bosa has 7.5 sacks on the season and is just 2.5 shy of reaching 50 for his career.

## **CAREER SACKS LEADERS, CHARGERS HISTORY SINCE 1982**

Rank	Years	Player	Sacks
1.	1986-95	DE Leslie O'Neal	105.5
2.	2004-12	LB Shaun Phillips	69.5
3.	1984-90	DE Lee Williams	65.5
4.	2012-Present	DE Melvin Ingram III	49.0
<b>5.</b>	2016-Present	<b>DE Joey Bosa</b>	47.5
6.	1990-2002	LB Junior Seau	47.0



## MICHAEL BADGLEY

### MONEY RANGER



With a 59-yard field goal to close out the first half in a 2018 win over Cincinnati, **Michael Badgley** set a record for the longest field goal in team history.

### **LONGEST MADE FIELD GOAL, CHARGERS HISTORY**

Rank	Date	Орр.	Player	<b>Distance</b>
1.	Dec. 9, 2018	vs. Cin.	<b>Michael Badgley</b>	59
2.	Dec. 21, 2008	at T.B.	Nate Kaeding	57
3	Nov 29 2009	vs KC	Nate Kaeding	55

## **SETTING THE RECORD STRAIGHT**

**Michael Badgley** brought consistency to the Bolts' kicking game in 2018. In his 10 games played as a rookie, he made 15-of-16 field goals (93.8 pct.) and 27-of-28 extra points (96.4 pct.) for 72 total points scored. His 93.8 field goal percentage set a single-season mark for the best in Chargers history (min. 15 made field goals).

## HIGHEST FG PCT., SINGLE SEASON, MIN. 15 MADE FGS, CHARGERS HISTORY

<b>Year</b>	Player	GP	Made FG	Pct.
2018	<b>Michael Badgley</b>	10	15	93.8
2013	Nick Novak	16	34	91.9
2009	Nate Kaeding	16	32	91.4
1990	John Carney	12	19	90.5
2012	Nick Novak	13	18	90.0

#### BADGLEY'S KICKS BY VENUE

### **REGULAR-SEASON KICKING BY VENUE**

Stadium*	GP	<b>FGM</b>	FGA	Pct.	1-19	20-29	30-39	40-49	50+	Lg	<b>XPM</b>	XPA	Pts
Arrowhead Stadium	2	0	0	_	0-0	0-0	0-0	0-0	0-0	_	6	6	6
Bills Stadium	1	1	1	100.0	0	1-1	0	0	0	27	0	1	3
Dignity Health Sports Park	7	15	16	93.8	0-0	2-2	6-6	6-7	1-1	59	15	16	60
Empower Field at Mile High	3	5	6	83.3	0-0	0-0	2-2	2-2	1-2	52	8	8	23
Estadio Azteca	1	3	4	75.0	0-0	2-2	0-0	1-2	0-0	49	0	0	9
FirstEnergy Stadium	1	1	1	100.0	0-0	0-0	0-0	1-1	0-0	44	5	5	8
Hard Rock Stadium	1	0	0	0.0	0	0	0	0	0	_	3	3	3
Heinz Field	1	1	2	50.0	0-0	1-1	0-0	0-0	0-1	29	2	2	5
Mercedes-Benz Superdome	1	0	1	0.0	0-0	0-0	0-0	0-0	0-1	_	3	4	3
Paul Brown Stadium	1	3	4	75.0	0-0	2-2	0-0	1-1	0-1	43	1	1	10
Raymond James Stadium	1	1	2	50.0	0-0	0-0	0-0	0-1	1-1	53	4	4	7
RingCentral Coliseum	2	3	3	100.0	0-0	2-2	0-0	1-1	0-0	41	5	5	14
SoFi Stadium	4	9	11	81.8	0-0	3-3	2-2	4-6	0-0	45	12	13	39
TIAA Bank Field	1	1	1	100.0	0-0	0-0	0-0	1-1	0-0	40	6	6	9
Wembley Stadium	1	2	2	100.0	0-0	2-2	0-0	0-0	0-0	29	2	2	8
Totals	29	45	54	83.3	0-0	15-15	10-10	17-22	3-7	59	72	76	204

#### **POSTSEASON KICKING BY VENUE**

Stadium*	GP	FGM	FGA	Pct.	1-19	20-29	<b>30-39</b>	40-49	50+	Lg	XPM	XPA	Pts
Gillette Stadium	1	0	0	_	0-0	0-0	0-0	0-0	0-0	_	2	2	2
M&T Bank Stadium	1	5	6	83.3	0-0	1-1	1-1	2-3	1-1	53	0	0	15
Totals	2	5	6	83,3	0-0	1-1	1-1	2-3	1-1	53	2	2	17

<sup>\*</sup>Current or most recent name of venue when operational

## OTHER PLAYER NOTES

16.7

## **WILLIAMS ABOVE AVERAGE**

Since entering the NFL in 2017, wide receiver **Mike Williams** has 135 catches for 2,289 yards for a career receiving average of 17.0 yards. His career average is the best in the NFL since 2017 among players with at least 100 catches. Williams' 20.4 average last season is still the best over that span (min. 40 receptions).

# RECEIVING AVG. LEADERS, MIN. 100 REC., NFL, SINCE 2017 Rank Team Player Receiving Avg. 1. LAC WR Mike Williams 17.0 2. Det. WR Kenny Golladay 16.8

## RECEIVING AVERAGE LEADERS, SINGLE SEASON, MIN. 40 RECEPTIONS, NFL, SINCE 2017

WR DK Metcalf

3.

Sea.

Rank	Season	Team	Player	Rec. Avg.
1.	2019	LAC	<b>WR Mike Williams</b>	20.4
2.	2019	Ten.	WR A.J. Brown	20.2
3.	2018	T.B.	WR DeSean Jackson	18.9

## **DUAL-THREAT OB**

With a pair of stellar seasons in a row **Tyrod Taylor** became just the sixth quarterback in NFL history with back-to-back seasons of 3,000 passing yards and 500 rushing yards.

His 2016 season became just the second season in NFL history to eclipse 3,000 passing yards and 500 rushing yards while registering an INT rate of less than 1.5 percent.

## CONSECUTIVE SEASONS WITH 3,000 PASSING YARDS AND 500 RUSHING YARDS, NFL HISTORY


<u>Rank</u>	Team	Player Co	<u>nsecutive Seasons</u>
1.	Carolina	Cam Newton	5 (2011-15)
2.	Seattle	Russell Wilson	3 (2013-15)
	Philadelphia	Randall Cunningh	nam 3 (1988-90)
4.	Buffalo	<b>Tyrod Taylor</b>	2 (2015-16)
	San Francisco	Colin Kaepernick	2 (2013-14)
	Philadelphia	Michael Vick	2 (2010-11)

Eliminating turnovers is a cornerstone of Taylor's game. Among NFL quarterbacks in history with at least 1,000 pass attempts, his 1.4 INT percentage ranks third only to Aaron Rodgers and Patrick Mahomes.

## INTERCEPTION RATE, MIN. 1,000 ATTEMPTS, NFL HISTORY

<u>Rank</u>	Team/s	Player	GS	INT Pct.
1.	K.C.	Patrick Mahomes	42	1.3
2.	G.B.	<b>Aaron Rodgers</b>	185	1.4
<b>3.</b>	Bal./Buf./Cle./LAC	Tyrod Taylor	47	1.4
4.	Dal.	Dak Prescott	69	1.7

## RUNNING DOWN A DREAM



**Joshua Kelley** ended the Week 1 win with 60 rushing yards and a TD on 12 carries (5.0 avg.). The fourth-round rookie and L.A. County native became just the sixth Charger in the Super Bowl Era (since 1966) to have a rushing score in his NFL debut, and the first since Hall of Fame LaDainian Tomlinson did so in 2001.

## CHARGERS RBs WITH RUSHING TD IN NFL DEBUT, SUPER BOWL ERA (SINCE 1966)

Date	Opponent	Player	Rush TDs
Sept. 13, 2020	at Cincinnati	Joshua Kelley	1
Sept. 9, 2001	vs. Washington	LaDainian Tomlinso	n 2
Sept. 10, 1989	at L.A. Raiders	Marion Butts	2
Sept. 8, 1985	at Buffalo	Curtis Adams	1
Sept. 7, 1981	at Cleveland	James Brooks	1
Sept. 15, 1974	at Houston	Glen Bonner	1

## HENRY CLOSING IN ON CAREER-BEST

**Hunter Henry** is one of the most complete tight ends in football, serving as an effective blocker and putting forth a career year in the passing game. Just eight catches shy of a career high, he ranks third in the NFL this year among tight ends. Henry's 502 receiving yards also rank inside the top five among tight ends.

### **RECEPTIONS LEADERS, TIGHT ENDS, NFL, 2020**

Rank	Team	Player	Receptions
1.	K.C.	Travis Kelce	74
2.	L.V.	Darren Waller	64
<b>3.</b>	LAC	<b>Hunter Henry</b>	48
4.	Det.	T.J. Hockenson	45

#### **RECEIVING YARDS LEADERS, TIGHT ENDS, NFL, 2020**

Rank	Team	Player	Receiving Yards
1.	K.C.	Travis Kelce	978
2.	L.V.	Darren Waller	542
3.	Det.	T.J. Hockenson	530
4.	T.B.	Rob Gronkowski	505
5.	LAC	<b>Hunter Henry</b>	502

## OTHER PLAYER NOTES

## SHOWCASE LOCKDOWN



In Week 1, **Casey Hayward Jr.** posted 12 tackles (all solo) and two passes defensed. The performance made him the first defensive back since at least 2000 to have more than 10 solo tackles and two passes defensed on Kickoff Weekend. The Vanderbilt product broke up a would-be touchdown pass to A.J. Green in the third quarter and his last tackle prevented a touchdown, preserving Los Angeles' three-point victory.

The performance earned Hayward AFC Defensive Player of the Week recognition — his first career player of the week award. He previously was named AFC Defensive Player of the Month for November in 2017 for the Bolts.

## DBs WITH 10 TACKLES AND MULTIPLE PASSES DEFENSED, KICKOFF WEEKEND, SINCE 2000

<u>Year</u>	Team	Player	Solo Tackles	<b>PDs</b>
2020	LAC	<b>CB Casey Hayward Jr.</b>	12	2
2011	N.E.	S Devin McCourty	10	2
2004	Phi.	S Michael Lewis	10	2

## DIAL IT UP DEEP

This season, wide receiver **Tyron Johnson** has five catches for 220 yards (44.0 avg.) and a touchdown. All but one of his receptions has gone for 50-plus yards, giving him a league-leading four such catches this season. Teammate **Jalen Guyton** is tied for fourth in the NFL with two on the year.

### **RECEPTIONS OF 50-PLUS YARDS, NFL, 2020**

Rank	Team	Player	Receptions
1.	LAC	<b>WR Tyron Johnson</b>	4
2.	Car.	WR D.J. Moore	3
	Sea.	WR DK Metcalf	3
4.	LAC	<b>WR Jalen Guyton</b>	2
	_	13 Other Players	2

## **RECORD-SETTING RECEIVING SCORES**

A pair of Chargers made their NFL debuts at Tampa Bayand each caught a touchdown on their first career reception. Wide receiver **Tyron Johnson** hauled in a 53-yard score in the first quarter. It marked the longest-ever receiving score by a Charger in an NFL debut. A quarter later, tight end **Donald Parahm Jr.** registered a 19-yard score to cap off a 97-yard drive.

The two became the third pair of teammates in the last 40 seasons to post receiving scores on their first career catch in the same game — and the only set of undrafted teammates to do so over that span.

Three weeks later vs. Jacksonville, **Parham** registered the second catch of his career on a 22-yard score — becoming the first Charger to have touchdowns on each of the first two catches of a career since wide receiver John Jefferson in 1978.

## HIT THE LONG BOMB

**Jalen Guyton** caught rookie quarterback **Justin Herbert's** first career touchdown pass. The two have built a rapport, combining for three scores. Guyton hauled in two scores of 70-plus yards, tied for the second most in a season in team annals.

## RECEIVING TOUCHDOWNS OF 70-PLUS YARDS, SINGLE SEASON. CHARGERS HISTORY

Rank	Season	Player	No.
1.	1968	WR Lance Alworth	3
2.	2020	<b>WR Jalen Guyton</b>	2
	2017	WR Tyrell Williams	2
	2000	WR Jeff Graham	2
	1964	WR Lance Alworth	2
	1963	WR Lance Alworth	2
	1961	WR Dave Kocourek	2

## MURRAY AMONG ROOKIE TACKLE LEADERS

With five tackles (four solo) in Week 12, **Kenneth Murray Jr.** ranks No. 3 among rookies this season with 67 tackles.

## **ROOKIE TACKLE LEADERS, NFL, 2020**

Rank	Team	Player	<b>Total Tackles</b>
1.	Car.	S Jeremy Chinn	86
2.	Bal.	LB Patrick Queen	70
<b>3.</b>	LAC	LB Kenneth Murray Jr.	67
	T.B.	S Antoine Winfield Jr.	67
5.	Min.	CB Jeff Gladney	57

36							JAH	ILEEL	. ADD	AE								S
REGULAR	SEASON D	EFENSE																
Date	Opp.	Res.	GP/GS	Tot	Solo	Asst	Sks	Yds	TFL	QBH	INT	Yds	Lg	TD	PD	FF	FR	Yds
12/07/14	N.E.	L	1/0	8	6	2	0.0	0	0	0	0	0	_	0	0	1	0	0
10/29/17	at N.E.	L	1/1	9	9	0	0.0	0	2	0	0	0	_	0	0	0	0	0
12/01/19	N.E.	W	1/0	0	0	0	0.0	0	0	0	0	0	_	0	0	0	0	0
Totals		1-2	3/1	17	15	2	0.0	0	2	0	0	0	-	0	0	1	0	0
POSTSEAS	SON DEFEN	ISE																
Date	Opp.	Res.	GP/GS	Tot	Solo	Asst	Sks	Yds	TFL	QBH	INT	Yds	Lg	TD	PD	FF	FR	Yds
01/13/19	at N.E.	L	1/1	13	7	6	0.0	0	1	0	0	0	_	0	0	0	0	0
Totals		0-1	1/1	13	7	6	0.0	0	1	0	0	0	_	0	0	0	0	0

13		K	<b>(EENAN</b>	ALLE	N		V	VR
REGULAR	SEASON R	ECEIVIN	IG					
Date	Opp.	Res.	GP/GS	Rec.	Yds	Avg.	Lg	TD
12/07/14	N.E.	L	1/1	2	3	1.5	3	0
10/29/17	at N.E.	L	1/1	4	61	15.3	18	0
Totals		0-2	2/2	6	64	10.7	18	0
POSTSEAS	ON RECEI	VING						
Date	Opp.	Res.	GP/GS	Rec.	Yds	Avg.	Lg	TD
01/13/19	at N.E.	L	1/0	2	75	37.5	43t	1
Totals		0-1	1/0	2	75	37.5	43t	1

82		STE	PHEN /	ANDER	SON			TE
REGULAR S	SEASON R	ECEIVIN	G					
Date	Opp.	Res.	GP/GS	Rec.	Yds	Avg.	Lg	TD
09/22/16	at N.E.	L	1/0	0	0	_	_	0
09/24/17	at N.E.	L	1/0	1	14	14.0	14	0
Totals		0-2	2/0	1	14	14.0	14	0
POSTSEAS	ON RECEI	VING						
Date	Opp.	Res.	GP/GS	Rec.	Yds	Avg.	Lg	TD
01/14/17	at N.E.	L	1/0	0	0	_	-	0
Totals		0-1	1/0	0	0	_	-	0

31							KALE	N BAL	LAGE						RB
REGULAR S	SEASON O	FFENSE													
Date	Opp.	Res.	GP/GS	Att	Yds	Avg.	Lg	TD	Rec.	Yds	Avg.	Lg	TD	Scrim. Yds	Scrim. TD
09/30/18	at N.E.	L	1/0	1	3	3.0	3	0	0	0	-	_	0	3	0
12/09/18	N.E.	W	1/0	0	0	_	_	0	0	0	_	_	0	0	0
09/15/19	N.E.	L	1/1	4	6	1.5	3	0	1	6	6.0	6	0	12	0
Totals		1-2	3/1	5	9	1.8	3	0	1	6	6.0	6	0	15	0

97							J	OEY	BOSA									DE
REGULAR	SEASON D	EFENSE																
Date	Opp.	Res.	GP/GS	Tot	Solo	Asst	Sks	Yds	TFL	QBH	INT	Yds	Lg	TD	PD	FF	FR	Yds
10/29/17	at N.E.	L	1/1	4	4	0	1.0	9	1	1	0	0	_	0	0	0	0	0
Totals		0-1	1/1	4	4	0	1.0	9	1	1	0	0	-	0	0	0	0	0
POSTSEAS	ON DEFEN	ISE																
Date	Opp.	Res.	GP/GS	Tot	Solo	Asst	Sks	Yds	TFL	QBH	INT	Yds	Lg	TD	PD	FF	FR	Yds
01/13/19	at N.E.	L	1/1	1	0	1	0.0	0	1	0	0	0	_	0	0	0	0	0
Totals		0-1	1/1	1	0	1	0.0	0	1	0	0	0	-	0	0	0	0	0

43							MIC	CHAE	L DAV	IS								CB
REGULAR	SEASON D	EFENSE																
Date	Opp.	Res.	GP/GS	Tot	Solo	Asst	Sks	Yds	TFL	QBH	INT	Yds	Lg	TD	PD	FF	FR	Yds
10/29/17	at N.E.	L	1/1	0	0	0	0.0	0	0	0	0	0	_	0	0	0	0	0
Totals		0-1	1/1	0	0	0	0.0	0	0	0	0	0	-	0	0	0	0	0
POSTSEAS	ON DEFEN	ISE																
Date	Opp.	Res.	GP/GS	Tot	Solo	Asst	Sks	Yds	TFL	QBH	INT	Yds	Lg	TD	PD	FF	FR	Yds
01/13/19	at N.E.	L	1/1	5	3	2	0.0	0	0	0	0	0	_	0	0	0	0	0
Totals		0-1	1/1	5	3	2	0.0	0	0	0	0	0	-	0	0	0	0	0

30							<b>AUST</b>	IN EK	ELER						RB
REGULAR	SEASON O	FFENSE	1												
Date	Opp.	Res.	GP/GS	Att	Yds	Avg.	Lg	TD	Rec.	Yds	Avg.	Lg	TD	Scrim. Yds	Scrim. TD
10/29/17	at N.E.	L	1/0	2	8	4.0	5	0	1	13	13.0	13	0	21	0
Totals		0-1	1/0	2	8	4.0	5	0	1	13	13.0	13	0	21	0
POSTSEAS	SON OFFEN	NSE													
Date	Opp.	Res.	GP/GS	Att	Yds	Avg.	Lg	TD	Rec.	Yds	Avg.	Lg	TD	Scrim. Yds	Scrim. TD
09/15/19	N.E.	L	1/1	4	6	1.5	3	0	1	6	6.0	6	0	12	0
Totals		1-2	3/1	5	9	1.8	3	0	1	6	6.0	6	0	15	0

25							CHR	IS HA	RRIS	JR.								CB
REGULAR	SEASON D	EFENSE																
Date	Opp.	Res.	GP/GS	Tot	Solo	Asst	Sks	Yds	TFL	QBH	INT	Yds	Lg	TD	PD	FF	FR	Yds
12/18/11	N.E.	L	1/1	9	9	0	0.0	0	1	0	0	0	_	0	0	0	0	0
10/07/12	at N.E.	L	1/1	7	4	3	0.0	0	0	0	0	0	_	0	0	0	0	0
11/24/13	at N.E.	L (OT)	1/1	4	3	1	0.0	0	0	0	0	0	_	0	0	0	0	0
11/02/14	at N.E.	L	1/1	5	5	0	0.0	0	0	0	0	0	_	0	0	0	0	0
11/29/15	N.E.	W (OT)	1/1	2	2	0	0.0	0	0	0	0	0	_	0	0	0	0	0
12/18/16	N.E.	L	1/1	2	1	1	0.0	0	0	0	0	0	_	0	0	0	0	0
11/12/17	N.E.	L	1/1	5	05	0	0.0	0	0	0	0	0	_	0	0	0	0	0
Totals		1-6	7/7	34	29	5	0.0	0	0	0	0	0	-	0	0	0	0	0
POSTSEAS	SON DEFEN	ISE																
Date	Opp.	Res.	GP/GS	Tot	Solo	Asst	Sks	Yds	TFL	QBH	INT	Yds	Lg	TD	PD	FF	FR	Yds
01/14/12	at N.E.	L	1/1	8	3	5	0.0	0	0	0	0	0	_	0	0	0	0	0
01/24/16	N.E.	W	1/1	6	4	2	0.0	0	0	0	0	0	_	0	1	0	0	0
Totals		1-1	2/2	14	7	7	0.0	0	0	0	0	0	-	0	1	0	0	0

26							ASEY	/ HAY	WAR	D JR.								CB
REGULAR	SEASON D	EFENSE																
Date	Opp.	Res.	GP/GS	Tot	Solo	Asst	Sks	Yds	TFL	QBH	INT	Yds	Lg	TD	PD	FF	FR	Yds
11/30/14	N.E.	W	1/0	1	1	0	0.0	0	0	0	0	0	_	0	0	0	0	0
10/29/17	at N.E.	L	1/1	2	1	1	0.0	0	0	0	0	0	_	0	1	0	0	0
Totals		1-1	2/1	3	2	1	0.0	0	0	0	0	0	-	0	1	0	0	0
POSTSEAS	ON DEFEN	ISE																
Date	Opp.	Res.	GP/GS	Tot	Solo	Asst	Sks	Yds	TFL	QBH	INT	Yds	Lg	TD	PD	FF	FR	Yds
01/13/19	at N.E.	L	1/1	4	4	0	0.0	0	0	0	0	0	_	0	0	0	0	0
Totals		0-1	1/1	4	4	0	0.0	0	0	0	0	0	_	0	0	0	0	0

86		H	IUNTER	HENF	RY			TE
REGULAR	SEASON R	ECEIVIN	G					
Date	Opp.	Res.	GP/GS	Rec.	Yds	Avg.	Lg	TD
10/29/17	at N.E.	L	1/1	2	11	5.5	7	0
Totals		0-1	1/1	2	11	5.5	7	0
POSTSEAS	ON RECEI	VING						
Date	Opp.	Res.	GP/GS	Rec.	Yds	Avg.	Lg	TD
01/13/19	at N.E.	L	1/1	0	0	_	-	0
Totals		0-1	1/1	0	0	_	_	0



46							MAL	IK JE	FFER	SON								LB
REGULAR :	SEASON D Opp.	EFENSE Res.	GP/GS	Tot	Solo	Asst	Sks	Yds	TFL	QBH	INT	Yds	Lg	TD	PD	FF	FR	Yds
10/27/19	at N.E.	L	1/0	0	0	0	0.0	0	0	0	0	0	_	0	0	0	0	0
Totals		0-1	1/0	0	0	0	0.0	0	0	0	0	0	-	0	0	0	0	0

23						F	RAYSI	HAWI	<b>JEN</b>	KINS								S
REGULAR	SEASON D	EFENSE																
Date	Opp.	Res.	GP/GS	Tot	Solo	Asst	Sks	Yds	TFL	QBH	INT	Yds	Lg	TD	PD	FF	FR	Yds
10/29/17	at N.E.	L	1/0	0	0	0	0.0	0	0	0	0	0	_	0	0	0	0	0
Totals		0-1	1/0	0	0	0	0.0	0	0	0	0	0	-	0	0	0	0	0
POSTSEAS	SON DEFEN	ISE																
Date	Opp.	Res.	GP/GS	Tot	Solo	Asst	Sks	Yds	TFL	QBH	INT	Yds	Lg	TD	PD	FF	FR	Yds
01/13/19	at N.E.	L	1/1	9	5	4	0.0	0	0	0	0	0	_	0	0	0	0	0
Totals		0-1	1/1	9	5	4	0.0	0	0	0	0	0	_	0	0	0	0	0

93							JU	STIN	JONE	S								DT
POSTSEAS Date	ON DEFEN	ISE Res.	GP/GS	Tot	Solo	Asst	Sks	Yds	TFL	QBH	INT	Yds	Lg	TD	PD	FF	FR	Yds
01/13/19	at N.E.	L	1/1	2	1	1	0.0	0	0	0	0	0	_	0	0	0	0	0
Totals		0-1	1/1	2	1	1	0.0	0	0	0	0	0	_	0	0	0	0	0

95							LIN	VAL.	JOSEI	PH								NT
REGULAR S	SEASON DE	FENSE																
Date	Opp.	Res.	GP/GS	Tot	Solo	Asst	Sks	Yds	TFL	QBH	INT	Yds	Lg	TD	PD	FF	FR	Yds
11/06/11	at N.E.	W	1/1	3	3	0	0.0	0	0	0	0	0	_	0	0	0	0	0
09/14/14	N.E.	L	1/1	2	0	2	0.0	0	0	0	0	0	_	0	0	0	0	0
12/02/18	at N.E.	L	1/1	7	5	2	0.0	0	0	0	0	0	_	0	0	0	0	0
Totals		1-2	3/3	12	8	4	0.0	0	0	0	0	0	-	0	0	0	0	0
POSTSEAS	ON DEFENS	SE																
Date	Орр.	Res.	GP/GS	Tot	Solo	Asst	Sks	Yds	TFL	QBH	INT	Yds	Lg	TD	PD	FF	FR	Yds
02/05/12	N.E. (SB)	W	1/1	2	1	1	0.0	0	0	1	0	0	_	0	0	0	0	0
Totals		1-0	1/1	2	1	1	0.0	0	0	1	0	0	_	0	0	0	0	0

42							UCH	ENNA	NWC	SU								DE
POSTSEAS	ON DEFEN																	
Date	Орр.	Res.	GP/GS	Tot	Solo	Asst	Sks	Yds	TFL	QBH	INT	Yds	Lg	TD	PD	FF	FR	Yds
01/13/19	at N.E.	L	1/0	3	2	1	0.0	0	1	0	0	0	_	0	0	0	0	0
Totals		0-1	1/0	3	2	1	0.0	0	1	0	0	0	_	0	0	0	0	0

98							ISA	AC R	OCHE	LL								DE
POSTSEAS Date	ON DEFEN	ISE Res.	GP/GS	Tot	Solo	Asst	Sks	Yds	TFL	QBH	INT	Yds	Lg	TD	PD	FF	FR	Yds
01/13/19	at N.E.	L	1/0	2	1	1	0.0	0	0	0	0	0	_	0	0	0	0	0
Totals		0-1	1/0	2	1	1	0.0	0	0	0	0	0	-	0	0	0	0	0

71							DAN	<b>AION</b>	SQUA	RE								NT
REGULAR	SEASON D	EFENSE																
Date	Opp.	Res.	GP/GS	Tot	Solo	Asst	Sks	Yds	TFL	QBH	INT	Yds	Lg	TD	PD	FF	FR	Yds
10/29/17	at N.E.	L	1/0	5	4	1	0.0	0	0	1	0	0	_	0	0	0	0	0
Totals		0-1	1/0	5	4	1	0.0	0	0	1	0	0	-	0	0	0	0	0
POSTSEAS	SON DEFEN	ISE																
Date	Opp.	Res.	GP/GS	Tot	Solo	Asst	Sks	Yds	TFL	QBH	INT	Yds	Lg	TD	PD	FF	FR	Yds
01/13/19	at N.E.	L	1/0	2	1	1	0.0	0	0	0	0	0	_	0	0	0	0	0
Totals		0-1	1/0	2	1	1	0.0	0	0	0	0	0	_	0	0	0	0	0

5							TY	ROD 1	AYLOR						QB
REGULAR	SEASON P	ASSING													
Date	Opp.	Res.	GP/GS	Cmp	Att	P	ct.	Yds	Y/A	TD	INT	Lg	Sacks	Yds Lost	Rating
12/22/13	N.E.	L	1/0	4	1	2	5.0	2	0.50	0	1	2	0	0	0.0
09/20/15	N.E.	L	1/1	30	23	76	5.7	242	8.07	3	3	32t	8	53	93.3
11/23/15	at N.E.	L	1/1	36	20	5	5.6	233	6.47	0	0	42	2	8	75.3
10/02/16	at N.E.	W	1/1	39	27	69	9.2	246	6.31	1	0	23	2	2	94.6
10/30/16	N.E.	L	1/1	38	19	50	0.0	183	4.82	0	0	25	1	7	63.8
12/03/17	N.E.	L	1/1	18	9	50	0.0	65	3.61	0	1	14	3	25	35.6
12/24/17	at N.E.	L	1/1	38	21	5	5.3	281	7.39	0	0	46	6	39	78.9
Totals		1-6	7/6	203	120	59	9.1	1,252	6.17	4	5	46	22	134	73.3
REGULAR	SEASON R	USHING													
Date	Opp.	Res.	GP/GS	Att	Yds	Avg.	Lg	TD							
12/22/13	N.E.	L	1/0	3	39	13.0	25	0							
09/20/15	N.E.	L	1/1	5	43	8.6	23	1							
11/23/15	at N.E.	L	1/1	4	1	0.3	5	0							
10/02/16	at N.E.	W	1/1	5	28	5.6	14	0							
10/30/16	N.E.	L	1/1	5	48	9.6	26t	1							
12/03/17	N.E.	L	1/1	3	32	10.7	18	0							
12/24/17	at N.E.	L	1/1	3	16	5.3	6	0							
Totals		1-6	7/6	28	207	7.4	26t	2							

59								IICK V	VIGIL									LB
REGULAR	SEASON D	EFENSE																
Date	Opp.	Res.	GP/GS	Tot	Solo	Asst	Sks	Yds	TFL	QBH	INT	Yds	Lg	TD	PD	FF	FR	Yds
10/16/16	at N.E.	L	1/0	0	0	0	0.0	0	0	0	0	0	_	0	0	0	0	0
12/15/19	N.E.	L	1/1	5	4	1	0.0	0	0	0	0	0	_	0	0	0	0	0
Totals		0-2	2/1	9	4	1	0.0	0	0	0	0	0	-	0	0	0	0	0

81		M	IKE W	ILLIA	MS		V	VR
REGULAR	SEASON R	ECEIVIN	IG					
Date	Opp.	Res.	GP/GS	Rec.	Yds	Avg.	Lg	TD
10/29/17	at N.E.	L	1/1	1	7	7.0	7	0
Totals		0-1	1/0	1	7	7.0	7	0
POSTSEAS	ON RECEI	VING						
Date	Opp.	Res.	GP/GS	Rec.	Yds	Avg.	Lg	TD
01/13/19	at N.E.	L	1/1	5	68	13.6	20	0
Totals		0-1	1/1	5	68	13.6	20	0

# 2020 LOS ANGELES CHARGERS OFFENSIVE STATISTICS

Won 3, Lost 8									Rushing J.Kelley			<b>o</b> . 09	<b>Yds</b> 346	<b>Avg</b> 3.2	Long 33	<b>TD</b> 2
9/13/2020	W	16 - 1	3	a	t Cincir	nnati Be	ngals		A.Ekeler		(	33	292	4.6	15	1
9/20/2020	L	20 - 2	23			City Ch	•		J.Jackson		4	45	185	4.1	36	0
9/27/2020	L	16 - 2	!1	(	Carolina	Panthe	ers		J.Herbert		4	41	185	4.5	31	3
10/4/2020	L	31 - 3	8	a	t Tamp	a Bay B	uccar	neers	K.Ballage			49	181	3.7	17	1
10/12/2020	L	27 - 3	0	a	t New	Orleans	Saint	s	T.Pope			15	76	5.1	26	0
10/25/2020	W	39 - 2	9	J	lackson	ville Jaç	guars		J.Reed			5	29	5.8	8	1
11/1/2020	L	30 - 3	11	a	t Denv	er Brond	cos		T.Johnson			3	17	5.7	7	0
11/8/2020	L	26 - 3	11	L	as Veg	as Raid	ers		T.Taylor			6	7	1.2	4	0
11/15/2020	L	21 - 2	9	a	t Miam	i Dolphi	ns		G.Nabers			1	4	4.0	4	0
11/22/2020	W	34 - 2	28	١	lew Yo	rk Jets			M.Williams			1	1	1.0	1	0
11/29/2020	L	17 - 2	27	a	it Buffal	lo Bills			E.Stick			1	-2	-2.0	-2	0
					Los An	geles	Oppo	onent	J.Guyton			1	-4	-4.0	-4	0
					Cha	rgers			T.Long		_	1	-28	-28.0	-28	0
Total First Dov	wns					261		215	Team			41	1289	3.8	36	8
Rushing						80		69	Opponents		2	78	1325	4.8	55t	11
Passing						156		127	Receiving		N	о.	Yds	Avg	Long	TD
Penalty						25		19	K.Allen			35	875	10.3	28	7
3rd Down: Mad	le/Att				7	0/160	56	5/139	H.Henry			48	502	10.5	33	3
3rd Down Pct.					4	3.8%	4	0.3%	M.Williams			32	529	16.5	64t	4
4th Down: Mad	le/Att					10/18		3/7	A.Ekeler			28	229	8.2	28	0
4th Down Pct.					5	5.6%	4	2.9%	J.Kelley			21	145	6.9	35	0
Possession A	vg.				;	31:54	2	28:06	J.Guyton			18	331	18.4	72t	3
Total Net Yard	s					4376		3772	J.Jackson			15	131	8.7	34	0
Avg. Per Game	)				;	397.8	(	342.9	K.Ballage			14	76	5.4	16	0
Total Plays						799		674	T.Pope			8	42	5.3	11	0
Avg. Per Play						5.5		5.6	T.Johnson			5	220	44.0	55	1
Net Yards Rus	hing					1289		1325	G.Nabers			4	20	5.0	9	2
Avg. Per Game	•					117.2		120.5	D.Parham			3	54	18.0	22t	2
Total Rushes						341		278	V.Green			3	50	16.7	26t	1
Net Yards Pas	sing					3087		2447	K.Hill			2	23	11.5	15	0
Avg. Per Game					:	280.6	2	222.5	J.Reed			0	0	0.0	0	0
Sacked/Yards I	Lost				2	4/140	2	0/114	Team		28	86	3227	11.3	72t	23
Gross Yards						3227		2561	Opponents			37	2561	10.8	54t	22
Attempts/Comp	oletions				43	4/286	376	6/237						_		
Completion Pct	t.				6	5.9%	6	3.0%	Interceptions		N	0.	Yds	Avg		TD
Had Intercepte	d					7		6	M.Davis			2	78	39.0	78t	1
Punts/Average	е				45	/43.6	48	/48.5	N.Adderley			1	39	39.0	39	0
Net Punting A	vg.					35.2		42.9	R.Jenkins			1	23	23.0	23	0
Penalties/Yard	is				6	1/552	70	0/637	T.Campbell			1	6	6.0	6t	1
Fumbles/Ball	Lost					12/6		9/6	M.Ingram			1	0	0.0	0	0
Touchdowns						33		34	Team			6	146	24.3	78t	2
Rushing						8		11	Opponents			7	143	20.4	66	0
Passing						23		22	Punting	No Y	ds /	Avg	Net	TB In	Lg	В
Returns						2		1	T.Long	42 19		6.7	35.2	3 9		
Score By Peri	ods		Q1	Q2	Q3	Q4	ОТ	Pts	Team	45 19	61 4	3.6	35.2	3 9	63	3
Team			49	106	68	54	0	277	Opponents	48 23	30 4	8.5	42.9	9 20	70	0
Opponents			60	66	85	83	6	300			D-4		V-I-	A		TD
Scoring	TD	Ru	Pa	Rt	PAT	FG	2Pt	Pts	Punt Returns		Ret	FC	Yds		Long	TD
M.Badgley	0	0	0	0	26/29	17/22	0	77	K.Hill		10	7 4	72	7.2	30	0
K.Allen	7	0	7	0	0/0	0/0	1	44	D.King		6		17	2.8	7	0
M.Williams	4	0	4	0	0/0	0/0	0	24	Team		16	11	89	5.6	30	0
H.Henry	3	0	3	0	0/0	0/0	0	18	Opponents		26	6	317	12.2	22	0
J.Herbert	3	3	0	0	0/0	0/0	0	18	Kickoff Returns		N	ο.	Yds	Avg	Long	TD
J.Guyton	3	0	3	0	0/0	0/0	0	18	J.Reed			21	435	20.7	46	0
D.Parham	2	0	2	0	0/0	0/0	0	12	T.Johnson			4	70	17.5	23	0
J.Kelley	2	2	0	0	0/0	0/0	0	12	T.Pope			1	14	14.0	14	0
G.Nabers	2	0	2	0	0/0	0/0	0	12	Team		:	26	519	20.0	46	0
V.Green	1	0	1	0	0/0	0/0	0	6	Opponents			22	614	27.9	44	0
J.Reed	1	1	0	0	0/0	0/0	0	6		-						
M.Davis	1	0	Ö	1	0/0	0/0	0	6	Field Goals	1-1		20-29	30-			50+
A.Ekeler	1	1	0	0	0/0	0/0	0	6	M.Badgley		0	6/6			/ 9	2/4
T.Johnson	1	0	1	Ö	0/0	0/0	0	6	Team		0	6/6			9	2/ 4
K.Ballage	1	1	0	0	0/0	0/0	0	6	Opponents	0/	0	4/ 4	7/	8 5/	7	5/ 5
T.Campbell	1	Ö	0	1	0/0	0/0	0	6	Fumbles Lost: K	Allen 2	J.Kelle	v 2. K	.Hill .lr	1. J.Herb	ert 1 Ta	otal:
Team	33	8	23	2	26/29	17/22	1	277	6	<b></b> ,		, _, .,	07.	,		
Opponents	34	11	22	1		21/24	3		Opponent Fumb	le Recov	eries.	N.Viai	12I B	osa 1 TP	ope 1	
2-Pt. Conversion							•		J.Tillery 1, N.Ado			_	, v.u		-po 1,	
Sacks: J.Bosa						Rochell	1.5		55. y 1, 14.7 tak			-				
D.Perryman 1.	,		,		,		,	Vhite								
0.5 <b>Team: 20.0</b>				,	-, -	.5	.,									

Passing	Att	Cmp	Yds	Cmp%	Yds/Att	TD	TD%	Int	Int%	Long	Sack	Lost	Rating
J.Herbert	402	269	3015	66.9%	7.5	23	5.7%	7	1.7%	72t	22/	139	100.9
T.Taylor	30	16	208	53.3%	6.9	0	0.0%	0	0.0%	37	2/	1	75.4
E.Stick	1	1	4	100.0%	4.0	0	0.0%	0	0.0%	4	0/	0	83.3
K.Allen	1	0	0	0.0%	0.0	0	0.0%	0	0.0%	0	0/	0	39.6
Team	434	286	3227	65.9%	7.4	23	5.3%	7	1.6%	72t	24/	140	98.9
Opponents	376	237	2561	63.0%	6.8	22	5.9%	6	1.6%	54t	20/	114	95.8

## 2020 LOS ANGELES CHARGERS DEFENSIVE STATISTICS

Official Press Box Totals — Confirmed by league review.

	— Tackles ·	_							— Fu	ımbles —
Player Solo	<b>Assisted</b>	Total	Sacks	<b>Yards</b>	<b>Tackles for Loss</b>	<b>QB</b> Hits	Interceptions	Passes Def.	<b>Forced</b>	Recoveries
Rayshawn Jenkins46	23	69	1.0	6.0	4	1	1	3	0	0
Kyzir White43	25	68	0.5	4.5	4	3	0	3	0	0
Kenneth Murray Jr 38	29	67	0.0	0.0	2	0	0	3	0	0
Nasir Adderley42	8	50	0.0	0.0	0	1	1	2	0	1
Michael Davis36	8	44	0.0	0.0	1	0	1	9	0	0
Linval Joseph21	15	36	0.0	0.0	1	2	0	0	0	0
Denzel Perryman 16	18	34	1.0	9.0	1	2	0	1	1	0
Casey Hayward Jr25	5	30	0.0	0.0	0	0	0	6	0	0
Joey Bosa 21	7	28	7.5	48.0	14	23	0	1	0	1
Desmond King II 18	5	23	1.0	0.0	0	1	0	0	0	0
Uchenna Nwosu 12	8	20	3.5	17.0	3	8	0	2	0	0
Chris Harris Jr11	7	18	0.0	0.0	1	0	0	1	0	0
Justin Jones10	8	18	0.0	0.0	3	2	0	0	0	0
Jerry Tillery	6	17	3.0	24.0	2	10	0	2	1	1
Nick Vigil	4	15	0.0	0.0	0	0	0	1	1	2
Damion Square 5	9	14	1.0	1.0	1	1	0	0	0	0
Tevaughn Campbell 10	4	14	0.0	0.0	0	1	1	2	0	0
Isaac Rochell 9	4	13	1.5	4.5	0	2	0	0	0	0
Melvin Ingram III5	5	10	0.0	0.0	0	4	1	2	0	0
Brandon Facyson6	1	7	0.0	0.0	0	0	0	0	1	0
Jahleel Addae 4	1	5	0.0	0.0	0	0	0	0	0	0
Emeke Egbule 0	2	2	0.0	0.0	0	1	0	0	0	0
Drue Tranquill 1	0	1	0.0	0.0	0	0	0	0	0	0
Cortez Broughton0	0	0	0.0	0.0	0	0	0	1	0	0
Totals 401	202	603	20.0	114.0	37	62	5	39	4	5
Defensive Backs 198	62	260	2.0	6.0	6	4	4	23	1	1
Defensive Linemen 109	<i>7</i> 8	187	13.0	77.5	24	52	1	8	1	2
Linebackers	62	156	5.0	30.5	7	6	0	8	2	2

SPECIAL TEAM	S TACKLES
Player	Total Tackles
Brandon Facyson	6
Nick Vigil	6
Stephen Anderson	5
Emeke Egbule	4
Malik Jefferson	4
Gabe Nabers	4
Jahleel Addae	3
Justin Jackson	3
Uchenna Nwosu	3
Joe Reed	3
B.J. Bello	2
Tevaugh Campbell	2
Alohi Gilman	
Ty Long	2
Cole Mazza	
Isaac Rochell	2
Michael Davis	
Jalen Guyton	
Rayshawn Jenkins	
Tyron Johnson	
Joshua Kelley	
Desmond King II	
Totals	

## **WEEK 1 AT CINCINNATI**



## **CHARGERS 16 BENGALS 13**



**CMP ATT YDS TD INT RT** 23 36 193 0 1 66.1

Sunday, Sept. 13, 2020

Paul Brown Stadium — Cincinnati, Ohio

#### **GAME STATISTICS**

TEAM	1	2	3	4	ОТ	F
L.A. Chargers	0	6	0	10	-	16
Cincinnati	7	0	6	0	_	13

### **SCORING SUMMARY**

Team	Q	Time	Play
Bengals	1	2:24	J.Burrow 23 yd. run (R.Bullock kick) (5-44, 1:35)
Chargers	2	7:10	M.Badgley 24 yd. Field Goal (11-74, 4:08)
Chargers	2	0:00	M.Badgley 43 yd. Field Goal (6-61, 0:33)
Bengals	3	9:12	R.Bullock 50 yd. Field Goal (7-29, 2:28)
Bengals	3	1:32	R.Bullock 43 yd. Field Goal (11-43, 6:08)
Chargers	4	12:23	J.Kelley 5 yd. run (M.Badgley kick) (10:55, 4:09)
Chargers	4	8:56	M.Badgley 22 yd. Field Goal (8-21, 3:18)

#### **TEAM STATISTICS**

	LAC	CIN
FIRST DOWNS:		15
TOTAL NET YARDS:	525 .	
NET RUSHING YARDS:		88
NET PASSING YARDS:		164
PENALTIES/YARDS:	6-65	
3RD DOWN EFFICIENCY (%):	6-8 (75.0%) .	4/15 (26.6%)
SCORING DRIVES (%):	7-11 (63.6%) .	
PUNTS/NET AVERAGE:	2-51.1 .	2-46.0
SACKS/YARDS:		
FUMBLES/LOST:	2/0	0/0
POINTS OFF TURNOVERS:	13	0
AVG. DRIVE START:	OWN 44.	OWN 22
TIME OF POSSESSION:	29:23	30:37

### **INDIVIDUAL TOP PERFORMERS**



$\mathbf{D}$	SSI		~
PA		ш	u

J.Burrow

-											
RUSHING											
	ATT	YDS	AVG	LG	TD		ATT	YDS	AVG	LG	TD
A.Ekeler	19	84	4.4	13	0	J.Mixon	19	69	3.6	14	0
J.Kelley	6	70	11.6	26	1	J.Burrow	8	46	5.8	23t	1
				R	ECE	IVING					
	REC	YDS	AVG	LG	TD		REC	YDS	AVG	LG	TD
H.Henry	5	73	14.6	33	0	A.Green	5	51	10.2	14	0
M.Williams	4	69	17.3	37	0	C.Uzomah	4	45	11.3	19	0
K.Allen	4	37	9.3	13	0	T.Boyd	4	33	8.3	11	0
J.Guyton	1	16	16.0	16	0	G.Bernard	4	21	5.3	10	0

TACKLES (SOLO) - LAC: C.Hayward Jr. 12 (12), K.Murray Jr. 8 (4), J.Bosa 5 (5); CIN: G.Pratt 12 (7), S.Hubbard 9 (3), J.Bynes 8 (4).

SACKS - LAC: J.Bosa 1.0, Nwosu 1.0, Tillery 1.0; CIN: J.Bynes 1.0, C.Lawson 1.0.

INTERCEPTIONS - LAC: M.Ingram 1-0-0; CIN: None.

**CMP ATT YDS TD INT RT** 16 30 208 0 0 75.4

**T.Taylor** 

J.Guyton

#### STADTEDS

SIAKIEKS								
WR K.Allen	DEJ.Bosa	WR A.Green	LDE C.Dunlap					
LT S.Tevi	DTJ.Jones	LOT J.Williams	NTD.Reader					
LG F.Lamp	NT L.Joseph	LG M.Jordan	DT M.Daniels					
C D.Feeney	DEM.Ingram	C T.Hopkins	RDE S.Hubbard					
RG T.St. Louis	LB K.Murray Jr.	RG X.Su'a-Filo	LBJ.Bynes					
RT B.Bulaga	LBD.Tranquill	ROT B.Hart	LBG.Pratt					
TE H.Henry	CB C.Harris	TE C.Uzomah	NCB M.Alexander					
WR M.Williams	CBM.Davis	WR T.Boyd	CBD.Phillips					
WR J.Guyton	S D.King II	WR J.Ross III	SW.Jackson III					
QB T.Taylor	S R.Jenkins	QB J.Burrow	SV.Bell					
RB A.Ekeler	CBC.Hayward	HB J.Mixon	CB J.Bates III					

## WEEK 2 vs. KANSAS CITY



## **CHIEFS 23 CHARGERS 20**



Sunday, Sept. 20, 2020 SoFi Stadium — Inglewood, Calif.

#### **GAME STATISTICS**

TEAM	1	2	3	4	ОТ	F
Kansas City	0	6	3	11	3	23
L.A. Chargers	7	7	3	3	0	20

#### **SCORING SUMMARY**

Team	Q	Time	Play
Chargers	1	11:23	J.Herbert 4 yd. run (M.Badgley kick) (8-79, 3:37)
Chiefs	2	8:51	T.Kelce 10 yd. pass from P.Mahomes
			(kick blocked) (10-73, 4:36)
Chargers	2	2:30	J.Guyton 14 yd. pass from J.Herbert
			(M.Badgley kick) (11-71, 6:21)
Chargers	3	8:07	M.Badgley 41 yd. Field Goal (12-57, 4:50)
Chiefs	3	3:11	H.Butker 58 yd. Field Goal (9-35, 4:56)
Chiefs	4	12:48	T.Hill 54 yd. pass from P.Mahomes
			(P.Mahomes-M.Hardman pass) (6-95, 2:31)
Chargers	4	2:27	M.Badgley 23 yd. Field Goal (17-82, 10:21)
Chiefs	4	0:00	H.Butker 30 yd. Field Goal (12-63, 2:27)
Chiefs	OT	1:55	H.Butker 58 yd. Field Goal (13-39, 5:52)

#### **TEAM STATISTICS**

	KC	LAC
FIRST DOWNS:	23	28
TOTAL NET YARDS:		479
NET RUSHING YARDS:		183
NET PASSING YARDS:	289	296
PENALTIES/YARDS:	11-90	6-40
3RD DOWN EFFICIENCY (%):	7/15 (46.6%) 6	/13 (46.2%)
SCORING DRIVES (%):	5-10 (50.0%) 4	-10 (40.0%)
PUNTS/NET AVERAGE:	5-39.6	3-38.3
SACKS/YARDS:	1/13	2/15
FUMBLES/LOST:		1/0
POINTS OFF TURNOVERS:		0
AVG. DRIVE START:	OWN 22	OWN 22
TIME OF POSSESSION:		39:27

### **INDIVIDUAL TOP PERFORMERS**



CMP ATT YDS TD INT RT 22 33 311 1 1 94.4 P.Mahomes 27 47 302 2 0 90.9 J.Herbert

#### **RUSHING** ATT YDS AVG LG TD

A.Ekeler J.Kelley	16 23	5.8 2.8		0	P.Mahomes 6 C.Edwards-Helaire 10	 9.0 3.8	 0
			_ n	ECE	IVING		

K Allen 96 83 13.7 28 13.8 22 THILL 99 19.8 90 10.0 20 **H.Henry** 0 T.Kelce C.Edwards-Helaire 6

TACKLES (SOLO) - LAC: K.Murray Jr. 10 (4), K.White 9 (5), C.Harris Jr. 8 (4); KC: D.Wilson 12 (7), A.Hitchens 9 (7), B.Niemann 5 (5).

SACKS - LAC: J.Bosa 1.0: KC: T.Charlton 1.0. M.Danna 2.0.

INTERCEPTIONS - LAC: None; KC: Sneed (1).

#### **STARTERS**

WR K.Allen	DEJ.Bosa	WR T.Hill	LDE.T.Kpassagnon
LT S.Tevi	DTJ.Jones	LT E.Fisher	LDT C.Jones
LG F.Lamp	NT L.Joseph	LG K.Osemele	RDT D.Nnadi
C D.Feeney	DE M.Ingram III	C A.Reiter	RDE F.Clark
RG T.Turner	LB K.Murray Jr.	RG A.Wylie	LB A.Hitchens
RT B.Bulaga		RT M.Schwartz	LBD.Wilson
TE H.Henry	CB C.Harris	TE T.Kelce	LBB.Niemann
TE V.Green	RCBM.Davis	WR S.Watkins	CB R.Fenton
FB G.Nabers	S R.Jenkins	WR M.Hardman	CBL.Sneed
QB J.Herbert	S N.Adderley	QB P.Mahomes	FSJ.Thornhill
RB A.Fkeler	LCB C. Havward	RB C.Edwards-Helaire	SS T.Mathieu

ATT YDS AVG LG TD

## **2020 GAME SUMMARIES**

## **WEEK 3 vs. CAROLINA**



## **PANTHERS 21 CHARGERS 16**



Sunday, Sept. 27, 2020

SoFi Stadium - Inglewood, Calif.

#### **GAME STATISTICS**

TEAM	1	2	3	4	ОТ	F
Carolina	6	12	0	3	-	21
L.A. Chargers	0	7	3	6	-	16

### **SCORING SUMMARY**

Team	Q	Time	Play
Panthers	1	9:20	J.Slye 29 yd. Field Goal (6-37, 3:07)
Panthers	1	4:28	J.Slye 24 yd. Field Goal (7-29, 3:15)
Chargers	2	14:14	A.Ekeler 12 yd. run (M.Badgley kick) (10-75, 5:14)
Panthers	2	8:11	J.Slye 30 yd. Field Goal (10-59, 6:03)
Panthers	2	2:58	M.Davis 13 yd. pass from T.Bridgewater
			(kick blocked) (8-57, 3:57)
Panthers	2	0:00	J.Slye 22 yd. Field Goal (2-4, 0:08)
Chargers	3	1:12	M.Badgley 41 yd. Field Goal (8-62, 5:14)
Panthers	4	10:58	J.Slye 31 yd. Field Goal (8-62, 5:14)
Chargers	4	4:33	K.Allen 14 yd. pass from J.Herbert
•			(pass failed) (16-75, 6:25)

#### **TEAM STATISTICS**

	CAR	LAC
FIRST DOWNS:		26
TOTAL NET YARDS:	302	436
NET RUSHING YARDS:	81	
NET PASSING YARDS:		319
PENALTIES/YARDS:	3-30	8-60
3RD DOWN EFFICIENCY (%):	3-12 (25.0%)	. 10/15 (66.7%)
SCORING DRIVES (%):	6-10 (60.0%)	3-10 (30.0%)
PUNTS/NET AVERAGE:	4-44.8	
SACKS/YARDS:	2/11	2/11
FUMBLES/LOST:	0/0	4/3
POINTS OFF TURNOVERS:	12	0
AVG. DRIVE START:	OWN 38	OWN 25
TIME OF POSSESSION:		31:12

#### **INDIVIDUAL TOP PERFORMERS**



	CMP	AII	נעז	עו	IN	I KI	CMP	AII	בעז	עו	IN	L KI
J.Herbert	35	49	330	1	1	88.0	T.Bridgewater 22	28	235	1	0	113.5

#### **RUSHING**

	ATT	YDS	AVG	LG	TD		ATT	YDS	AVG	LG	TD
A.Ekeler						M.Davis		46			0
J.Kelley	8	43	5.4	16	0	R.Bonnafon	2	16	8.0	13	0

## **RECEIVING**

	REC	YDS	AVG	LG	TD		REC	YDS	AVG	LG	TD
K.Allen	13	132	10.2	22	1	D.Moore	2	65	32.5	38	0
A.Ekeler	11	84	7.6	28	0	R.Anderson	5	55	11.0	18	0
H.Henry	5	50	10.0	16	0	M.Davis	8	45	5.6	13t	1
J.Guyton	2	23	11.5	16	0	C.Samuel	4	45	11.3	24	0

TACKLES (SOLO) - LAC: K.White 11 (8), N.Adderley 9 (7), R.Jenkins 9 (3); CAR: S.Thompson 13 (8), J.Chinn 12 (6), J.Burris 8 (7).

SACKS - LAC: J.Bosa 1.0, R.Jenkins 1.0; CAR: B.Burns 1.0, M.Haynes 1.0.

INTERCEPTIONS - LAC: None; CAR: D.Jackson 1-66-0.

#### **STARTERS**

	JIAKIEKS											
WR K.Allen	DEJ.Bosa	WR D.Moore	DEB.Burns									
LT S.Tevi	DTJ.Tillery	LT G.Little	DT D.Brown									
LG F.Lamp	NT L.Joseph	LG C.Reed	DTZ.Kerr									
C D.Feeney	DEU.Nwosu	C M.Paradis	DE S.Weatherly									
RG T.St. Louis	LB K.Murray Jr.	RG J.Miller	LB S.Thompson									
RT B.Bulaga	LBK.White	RT T.Moton	LBT.Whitehead									
TE H.Henry	RCBM.Davis	TE I.Thomas	LB J.Chinn									
WR M.Williams	CB C.Harris	WR R.Anderson	CB D.Jackson									
WR J.Guyton	S N.Adderley	WR C.Samuel	SS J.Burris									
QB J.Herbert	S R.Jenkins	QB T.Bridgewater	FST.Boston									
RB A.Ekeler	LCB C.Hayward	RB M.Davis	CB R.Douglas									

## **WEEK 4 AT TAMPA BAY**



## **BUCCANEERS 38 CHARGERS 31**



Sunday, Oct. 4, 2020 Raymond James Stadium - Tampa, Fla.

### **GAME STATISTICS**

TEAM	1	2	3	4	ОТ	F
L.A. Chargers	14	10	7	0	-	31
Tampa Bay	7	7	14	10	-	38

#### **SCORING SUMMARY**

Team Q	Time	Play
Buccaneers 1	10:00	C.Brate 3 yd. pass from T.Brady (R.Succop) (10-75, 5:00)
Chargers 1	8:14	T.Johnson 53 yd. pass from J.Herbert
_		(M.Badgley kick) (4-75, 1:46)
Chargers 1	3:55	M.Davis 78 yd. INT return (M.Badgley kick)
Chargers 2	8:50	D.Parham Jr. 19 yd. pass from J.Herbert
_		(M.Badgley kick) (13-97, 6:15)
Chargers 2	1:37	M.Badgley 53 yd. Field Goal (8-31, 3:17)
Buccaneers 2	0:22	M.Evans 6 yd. pass from T.Brady (R.Succop) (3-6, 0:16)
Buccaneers 3	8:22	O.Howard 28 yd. pass from T.Brady (R.Succop) (8-69, 4:28)
Buccaneers 3	0:52	S.Miller 19 yd. pass from T.Brady (R.Succop kick) (2-63, 0:48)
Chargers 3	0:00	J.Guyton 72 yd. pass from J.Herbert
		(M.Badgley kick) (3-75, 0:52)

## **TEAM STATISTICS**

	LAC	
FIRST DOWNS:		28
TOTAL NET YARDS:	324	484
NET RUSHING YARDS:	46	115
NET PASSING YARDS:	278	369
PENALTIES/YARDS:	7-60	8-90
3RD DOWN EFFICIENCY (%):		
SCORING DRIVES (%):	4-11 (36.4%) 7-12	(58.3%)
PUNTS/NET AVERAGE:	3-44.3	. 3-53.7
SACKS/YARDS:	0/0	2/12
FUMBLES/LOST:	1/1	0/0
POINTS OFF TURNOVERS:	<sup>.</sup> .7	7
AVG. DRIVE START:	OWN 22	OWN 35
TIME OF POSSESSION:		34:55

### **INDIVIDUAL TOP PERFORMERS**

### **PASSING** CMP ATT YDS TD INT RT

J.nerbert	20	23	250	, ,	'	137.9	1.Drauy	30	40	309	3		117.0
RUSHING													
l	RUSHING												
	A'	TT	YDS	AVG	LG	TD		A1	T \	YDS .	AVG	LG	TD
ı		<del></del>											

	ALL	בעז	AVG	LG	עו		ALL	בעז	AVG	LG	עו
J.Herbert	5	14	2.8	5	0	R.Jones	20	111	5.6	23	0
A.Ekeler	2	12	6.0	10	0	K.Vaughn	3	4	1.3	3	0
				R	ECE	IVING					

#### AVG LG YDS M.Evans 17.4 48 16.6 44 16.7 28t 72.0

CMP ATT YDS TD INT RT

J.Ouy toll		12	/ 2.0	/21		I.I.F Agii 2	,	144	17.7	70	
K.Allen	8	62	7.8	17	0	S.Miller	5	83	16.6	44	1
T.Johnson	1	53	53.0	53t	1	O.Howard	3	50	16.7	28t	1
H.Henry	2	39	19.5	29	0	J.Watson	4	40	10.0	15	0
<b>TACKLES (SOLO) - LAC:</b> K.White 10 (8), K.Murray 10 (6), M.Davis 6 (4);											
<b>TB:</b> L.David 11 (10), S.Barrett 7 (5), J.Whitehead 4 (4).											

SACKS - LAC: None; TB: S.Barrett 1.0, J.Whitehead 1.0.

YDS

INTERCEPTIONS - LAC: M.Davis 1-78-1; TB: C.Davis 1-3-0.

SIAKIEKS									
WR K.Allen	DEJ.Bosa	WR M.Evans	DL N.Suh						
LT S.Tevi	DTJ.Tillery	LT D.Smith	NT V.Vea						
LG F.Lamp	NT L.Joseph	LG A.Marpet	DLW.Gholston						
C D.Feeney	DEU.Nwosu	C R.Jensen	OLBJ.Pierre-Paul						
RG R.Groy	LB K.Murray Jr.	RG A.Cappa	ILBD.White						
RT T.Pipkins III	LBK.White	RT T.Wirfs	ILBL.David						
TE H.Henry	LCBM.Davis	TE R.Gronkowski	OLBS.Barrett						
TE V.Green	CB D. King II	WR S.Miller	CB C.Davis						
WR J.Guyton	S N.Adderley	WR J.Watson	S A.Winfield Jr.						
QB J.Herbert	S R.Jenkins	QB T.Brady	S J.Whitehead						
RB A Fkeler	RCB C Hayward	RB R lones	CB S Murphy-Bunting						

J.Guvton

# **2020 GAME SUMMARIES**

# **WEEK 5 AT NEW ORLEANS**



J.Herbert

# **SAINTS 30 CHARGERS 27**



CMP ATT YDS TD INT RT 33 47 325 1 1 87.6

Monday, Oct. 12, 2020

Mercedes-Benz Superdome - New Orleans, La.

# **GAME STATISTICS**

TEAM	1	2	3	4	ОТ	F
L.A. Chargers	6	14	0	7	0	27
New Orleans	3	7	3	14	3	30

# **SCORING SUMMARY**

Team	Q	Time	Play
Chargers	1	6:26	K.Allen 17 yd. pass from J.Herbert
			(kick failed, wr) (9-80, 4:33)
Saints	1	0:00	W.Lutz 48 yd. Field Goal (5-18, 2:41)
Chargers	2	11:01	M.Williams 4 yd. pass from J.Herbert (M.Badgley) (7-75, 3:59)
Chargers	2	4:25	H.Henry 3 yd. pass from J.Herbert (M.Badgley) (3-1, 1:23)
Saints	2	0:14	D.Brees 1 yd. run (W.Lutz) (8-51, 1:45)
Saints	3	4:52	W.Lutz 53 yd. Field Goal (7-40, 3:25)
Saints	4	11:21	J.Cook 41 yd. pass from D.Brees (W.Lutz) (10-89, 5:02)
Chargers	4	3:40	M.Williams 64 yd. pass from J.Herbert
			(M.Badgley) (4-78, 2:02)
Saints	4	0:52	T.Hill 9 yd. run (W.Lutz) (8-73, 2:48)
Saints	ОТ	5:08	W.Lutz 36 yd. Field Goal (9-48, 4:52)

# **TEAM STATISTICS**

LAC	NO
	23
350	408
	95
239	313
1-10	5-60
8/17 (47.1%)	. 5/15 (33.3%)
5-14 (35.7%)	. 6-13 (46.2%)
7-48.4	
2/12	3/25
1/0	1/0
	0
OWN 25	OWN 29
	35:01

# **INDIVIDUAL TOP PERFORMERS**



# **PASSING** CMP ATT YDS TD INT RT 20 34 264 4 0 122.7

D.Brees

RUSHING													
	ATT	YDS	AVG	LG	TD		ATT	YDS	AVG	LG	TD		
J.Jackson	15	71	4.7	36	0	A.Kamara	11	45	4.1	10	0		
J.Kelley	11	29	2.6	9	0	L.Murray	8	34	4.3	8	0		

RECEIVING												
	REC	YDS	AVG	LG	TD		REC	YDS	AVG	LG	TD	
M.Williams	5	109	21.8	64t	2	E.Sanders	12	122	10.2	19	1	
H.Henry	1	49	49.0	49	0	A.Kamara	8	74	9.3	28	1	
A.Ekeler	2	29	14.5	17t	1	J.Cook	2	52	26.0	41t	1	

**TACKLES (SOLO) - LAC:** K.White 15 (10), R.Jenkins 9 (7), M.Davis 7 (6); **NO:** C.Jordan 10 (5), D.Davis 10 (2), M.Lattimore 6 (4).

SACKS - LAC: J.Bosa 1.0, U.Nwosu 1.0; NO: T.Hendrickson 1.5, S.Rankins 1.0, C.Jordan 0.5.

### INTERCEPTIONS - LAC: N.Adderlev 1-39-0: NO: None.

### STADTEDS

JIAN	LIVO	
DEI.Rochell	WR M.Callaway	RDE.T.Hendrickson
DTJ.Tillery	LT T.Armstead	DTM.Brown
NT L.Joseph	LG A.Peat	DTD.Onyemata
DEU.Nwosu	C E.McCoy	LDE C.Jordan
LB K.Murray Jr.	RG N.Easton	WILL D.Davis
LBK.White	RT R.Ramczyk	MLBA.Anzalone
CB D.King II	TE G.Griffin	SAMZ.Baun
LCBM.Davis	WR L.Murray	SS M.Jenkins
S R.Jenkins	FB M.Burton	FS M.Williams
S N.Adderley	QB D.Brees	LCB P.Robinson
RCBC.Hayward	RB A.Kamara	RCBM.Lattimore
	DEl.Rochell DTJ.Tillery NTL.Joseph DEU.Nwosu LBK.Murray Jr. LBK.White CBD.King II LCBM.Davis SR.Jenkins SN.Adderley	DEI.Rochell DTJ.Tillery NTLJoseph DEU.Nwosu LBK.Murray Jr. LBK.White CBD.King II LCBM.Davis SR.Jenkins SR.Jenkins SN.Adderley RCBC.Hayward

# WEEK 7 vs. JACKSONVILLE



# **CHARGERS 39 JAGUARS 29**



Sunday, Oct. 25, 2020 SoFi Stadium - Inglewood, Calif.

# **GAME STATISTICS**

TEAM	1	2	3	4	ОТ	F
Jacksonville	0	15	14	0	-	29
L.A. Chargers	9	7	20	3	-	39

# **SCORING SUMMARY**

Team	Q	Time	Play
Chargers	1	10:15	M.Badgley 35 yd. Field Goal (9-77, 3:48)
Chargers	1	0:05	J.Reed 7 yd. run (kick failed, wl) (11-71, 5:39)
Chargers	2	10:34	D.Parham Jr. 22 yd. pass from J.Herbert
_			(M.Badgley kick) (6-62, 2:59)
Jaguars	2	7:46	J.Robinson 4 yd. run (J.Robinson run) (6-78, 2:48)
Jaguars	2	0:11	J.Robinson 9 yd. pass from G.Minshew II
_			(pass failed) (11-67, 3:41)
Jaguars	3	13:21	D.Thomas 16 yd. blocked punt ret. (J.Lambo kick)
Chargers	3	5:25	V.Green 26 yd. pass from J.Herbert (run failed) (6-47, 2:56)
Jaguars	3	2:54	C.Conley 28 yd. pass from G.Minshew II
•			(G.Minshew II-B.Ellefson pass) (6-74, 2:31)
Chargers	3	1:56	J.Guyton 70 yd. pass from J.Herbert (M.Badgley kick)
_			(2-80, 0:58)
Chargers	3	0:05	J.Herbert 5 yd. run (M.Badgley kick) (4-19, 1:42)
Chargers	4	6:26	M.Badglev 35 vd. Field Goal (11-73, 4:36)

# **TEAM STATISTICS**

	JAX	LAC
FIRST DOWNS:		29
TOTAL NET YARDS:	294	484
NET RUSHING YARDS:	140	135
NET PASSING YARDS:		349
PENALTIES/YARDS:	6-55	3-35
3RD DOWN EFFICIENCY (%):	6-15 (40.0%)6-	14 (42.9%)
SCORING DRIVES (%):	.3-12 (25.0%) 7-	14 (50.0%)
PUNTS/NET AVERAGE:	5-45.4	4-34.5
SACKS/YARDS:	1/2	5/19
FUMBLES/LOST:	1/1	Ó/O
POINTS OFF TURNOVERS:		7
AVG. DRIVE START:	OWN 29	. OWN 33
TIME OF POSSESSION:		34:31

# **INDIVIDUAL TOP PERFORMERS**



### **PASSING**

	CMP	AII	TUS	עו	INI	K I	CMP	' Al I	105	עו	INI	- KI
J.Herbert	27	43	347	3	0	111.3	G.Minshew II 14	27	173	2	0	96.7

# **RUSHING**

	ATT	YDS	AVG	LG	TD		ATT	YDS	AVG	LG	TD
J.Herbert	9	66	7.3	31	1	J.Robinson	22	119	5.4	22	1
J.Kelley	12	29	2.4	9	0	G.Minshew II	4	21	5.3	10	0

# **RECEIVING**

REC	YDS	AVG	LG	TD		REC	YDS	AVG	LG	TD
10	125	12.5	27	0	L.Shenault Jr.	3	44	14.7	36	0
2	84	42.0	70t	1	J.O'Shaugnhessy	3	32	10.7	22	0
5	43	8.6	43	0	C.Conley	1	28	28.0	28t	1
1	26	26.0	26t	1	D.Chark Jr.	1	26	26.0	26	0
		10 125 2 84 5 43	10 125 12.5 2 84 42.0 5 43 8.6	2 84 42.0 70t 5 43 8.6 43	10 125 12.5 27 0 2 84 42.0 70t 1 5 43 8.6 43 0	10 125 12.5 27 0 L.Shenault Jr. 2 84 42.0 70t 1 J.O'Shaugnhessy 5 43 8.6 43 0 C.Conley	10 125 12.5 27 0 L.Shenault Jr. 3 2 84 42.0 70t 1 J.O'Shaugnhessy 3 5 43 8.6 43 0 C.Conley 1	10 125 12.5 27 0 L.Shenault Jr. 3 44 2 84 42.0 70t 1 J.O'Shaugnhessy 3 32 5 43 8.6 43 0 C.Conley 1 28	10 125 12.5 27 0 L.Shenault Jr. 3 44 14.7 2 84 42.0 70t 1 J.O'Shaugnhessy 3 32 10.7 5 43 8.6 43 0 C.Conley 1 28 28.0	10     125     12.5     27     0     L.Shenault Jr.     3     44     14.7     36       2     84     42.0     70t     1     J.O'Shaugnhessy 3     32     10.7     22       5     43     8.6     43     0     C.Conley     1     28     28.0     28t

**TACKLES (SOLO) - LAC:** R.Jenkins 8 (7), K.White 7 (2), K. Murray Jr. 5 (3); **JAX:** J.Schobert 9 (3), J.Jones 8 (6), C.Henderson 8 (5).

**SACKS - LAC:** U.Nwosu 1.5, D.King II 1.0, D.Square 1.0, J. Bosa 0.5, I.Rochell 0.5, K.White 0.5; **JAX:** T.Bryan 0.5, D. Smoot 0.5.

# INTERCEPTIONS - LAC: None: JAX: None.

### **STARTERS**

SIARIERS										
DEJ.Bosa	WR D.Chark Jr.	DE D.Hamilton								
DTJ.Jones	LT C.Robinson	DT T.Bryan								
NT L.Joseph	LG A.Norwell	DTD.Costin								
DEM.Ingram	C B.Linder	DEA.Gotsis								
LB K.Murray Jr.	RG T.Shatley	WLBD.Allen								
LBK.White	RT J.Taylor	MLBJ.Schobert								
LB D.Perryman	TE J.O'Shaughnessy	SLBK.Correa								
LCBM.Davis	WR L.Shenault Jr.	RCBS.Jones IV								
S N.Adderley	FB B.Miller	SS J.Jones								
S R.Jenkins	QB G.Minshew II	FSB.Watson								
RCBC.Hayward	RB J.Robinson	LCB C.Henderson								
	DEJ.Bosa DTJ.Jones NTL.Joseph DEM.Ingram LBK.White LBL.White LBD.Perryman LCBM.Davis SN.Adderley SR.Jenkins	DEJ.Bosa DTL.Joseph DEM.Ingram LBK.Murray Jr. LBK.White LBK.White LBK.White LBK.White LBR.Jenkins SN.Adderley SR.Jenkins RCBC.Hayward RBJ.Robinson								

# **2020 GAME SUMMARIES**

# **WEEK 8 AT DENVER**



# **BRONCOS 31 CHARGERS 30**



Sunday, Nov. 1, 2020

Empower Field at Mile High — Denver, Colo.

# **GAME STATISTICS**

TEAM	1	2	3	4	ОТ	F
L.A. Chargers	0	14	10	6	-	30
Denver	3	0	7	21	-	31

# **SCORING SUMMARY**

Q	Time	Play
1	10:02	B.McManus 35 yd. Field Goal (4-0, 1:27)
2	1:48	K.Allen 9 yd. pass from J.Herbert (M.Badgley kick) (9-80, 4:05)
2	0:15	G.Nabers 2 yd. pass from J.Herbert (M.Badgley kick) (6-80, 0:56)
3	10:13	M.Williams 24 yd. pass from J.Herbert (M.Badgley kick) (10-75, 4:47)
3	7:33	M.Badgley 52 yd. Field Goal (8-40, 1:46)
3	6:05	P.Lindsay 55 yd. run (B.McManus kick) (5-75, 1:28)
4	11:42	A.Okwuegbunam 9 yd. pass from D.Lock (B.McManus kick) (9-80, 4:54)
4	7:57	M.Badgley 47 yd. Field Goal (8-46, 3:45)
4	7:30	D.Hamilton 40 yd. pass from D.Lock (B.McManus kick) (2-75, 0:27)
4	2:30	M.Badgley 33 yd. Field Goal (12-60, 5:00)
4	0:00	K.Hamler 1 yd. pass from D.Lock (B.McManus kick) (14-81, 2:30)
	1 2 2 3 3 4 4 4	3 7:33 3 6:05 4 11:42 4 7:57 4 7:30 4 2:30

# **TEAM STATISTICS**

	LAC	DEN
FIRST DOWNS:	28	17
TOTAL NET YARDS:	485	351
NET RUSHING YARDS:		108
NET PASSING YARDS:	275	243
PENALTIES/YARDS:	6-67	8-70
3RD DOWN EFFICIENCY (%):	.7-16 (43.8%)5-	13 (38.5%)
SCORING DRIVES (%):	6-12 (50.0%) 5-	13 (38.5%)
PUNTS/NET AVERAGE:	3-39.0	6-54.2
SACKS/YARDS:		2/3
FUMBLES/LOST:	0/0	0/0
POINTS OFF TURNOVERS:		
AVG. DRIVE START:	OWN 29	. OWN 29
TIME OF POSSESSION:		

# **INDIVIDUAL TOP PERFORMERS**



_			
ъ	AS:	SIL	NG

CMP	ATT	YDS	TD	INT	RT		CMP	ATT	YDS	TD	INT	RT
29	43	278	3	2	89.1	D.Lock	26	41	248	3	1	94.4
					RUS	HING						
AT	T Y	DS A	AVG	LG	TD		AT	T Y	DS /	AVG	LG	TD
	29	29 43	29 43 278	29 43 278 3	29 43 278 3 2	CMP ATT YDS TD INT RT 29 43 278 3 2 89.1  RUS ATT YDS AVG LG TD	29 43 278 3 2 89.1 <b>D.Lock RUSHING</b>	29 43 278 3 2 89.1 <b>D.Lock</b> 26 <b>RUSHING</b>	29 43 278 3 2 89.1 <b>D.Lock</b> 26 41 <b>RUSHING</b>	29 43 278 3 2 89.1 D.Lock 26 41 248 <b>RUSHING</b>	29 43 278 3 2 89.1 <b>D.Lock</b> 26 41 248 3 <b>RUSHING</b>	29 43 278 3 2 89.1 <b>D.Lock</b> 26 41 248 3 1 <b>RUSHING</b>

	~		710				~		710		
J.Jackson	11	89	5.2	22	0	P.Lindsay	6	83	13.8	55t	1
T.Pope	10	67	6.7	26	0	M.Gordon	8	26	3.3	10	0

# RECEIVING

	REC	YDS	AVG	LG	TD		REC	YDS	AVG	LG	TD
M.Williams	5	99	19.8	36	1	D.Hamilton	4	82	20.5	40t	1
K.Allen	9	67	7.4	22	1	J.Jeudy	4	73	18.3	43	0
J.Jackson	3	53	17.7	34	0	N.Fant	7	47	6.7	12	0

**TACKLES (SOLO) - LAC:** R.Jenkins 7 (6), N.Adderley 7 (5), K.White 5 (3); **DEN:** K.Jackson 12 (8), J.Jewell 10 (6), A.Johnson 10 (5),

SACKS - LAC: J.Tillery 1.0, I.Rochell 1.0; DEN: B.Chubb 1.0, M.Reed 1.0.

INTERCEPTIONS - LAC: R.Jenkins 1-23-0; DEN: J.Simmons 1-46-0, B.Callahan 1-0-0.

# STARTERS

DEJ.Bosa	WR D.Hamilton	DES.Harris
DTJ.Tillery	LT G.Bolles	NTD.Williams
NT L.Joseph	LG D.Risner	OLB D.Jones
DE M.Ingram III	C L.Cushenberry	OLB M.Reed
LB K.Murray Jr.	RG A.Schlottmann	WLB B.Chubb
LBK.White	RT D.Dotson	ILB A.Johnson
		ILB J.Jewell
LCBM.Davis	WR J.Jeudy	LCB A.Bouye
S R.Jenkins	TE N.Vannett	SS K.Jackson
		FSJ.Simmons
RCBC.Hayward	RB M.Gordon	RCBB.Callahan
	DTJ.Tillery NTL.Joseph DEM.Ingram III LBK.Murray Jr. LBK.White LBD.Perryman LCBM.Davis SR.Jenkins SN.Adderley	DE

# **WEEK 9 vs. LAS VEGAS**



# RAIDERS 31 CHARGERS 26



Sunday, Nov. 1, 2020 SoFi Stadium – Inglewood, Calif.

# **GAME STATISTICS**

TEAM	1	2	3	4	ОТ	F
Las Vegas	7	7	14	3	-	31
L.A. Chargers	0	17	3	6	-	26

# **SCORING SUMMARY**

Team	Q	Time	Play
Raiders	1	4:42	D.Booker 23 yd. run (D.Carlson kick) (7-62, 3:33)
Chargers	2	13:24	K.Ballage 5 yd. run (M.Badgley kick) (13-81, 6:18)
Raiders	2	5:34	J.Jacobs 14 yd. run (D.Carlson kick) (6-44, 3:23)
Chargers	2	0:19	K.Allen 27 yd. pass from J.Herbert
1			(M.Badgley kick) (10-75, 5:15)
Chargers	2	0:05	M.Badgley 45 yd. Field Goal (1-0, 0:03)
Raiders	3	13:18	N.Agholor 45 yd. pass from D.Carr
			(D.Carlson kick) (4-55, 1:42)
Raiders	3	7:49	D.Waller 2 yd. pass from D.Carr
			(D.Carlson kick) (8-75, 3:39)
Chargers	3	4:19	M.Badgley 29 yd. Field Goal (9-62, 3:30)
Chargers	4	9:04	G.Nabers 4 yd. pass from J.Herbert
l <sub>-</sub>			(run failed) (12-82, 5:47)
Raiders	4	4:37	D.Carlson 31 yd. Field Goal (6-18, 3:30)

# **TEAM STATISTICS**

	LV	LAC
FIRST DOWNS:	16	36
TOTAL NET YARDS:		
NET RUSHING YARDS:		128
NET PASSING YARDS:	160	312
PENALTIES/YARDS:	2-10	5-45
<b>3RD DOWN EFFICIENCY (%): 5-</b>	10 (50.0%) 7-	15 (46.7%)
SCORING DRIVES (%):	-11 (45.5%)5-1	0 (50.0%)
PUNTS/NET AVERAGE:	4-37.5	3-48.7
SACKS/YARDS:	2/14	1/5
FUMBLES/LOST:		
POINTS OFF TURNOVERS:		3
AVG. DRIVE START:	OWN 35	. OWN 29
TIME OF POSSESSION:	25:16	34:44

# **INDIVIDUAL TOP PERFORMERS**



### PASSING

	CMP	ATT	YDS	TD	INT	RT	CM	P	ATT	YDS	TD	INT	RT
J.Herbert	27	43	347	3	0	111.3	D.Carr 13		23	165	2	0	108.1

# RUSHING

			710						710		
K.Ballage	9	66	7.3	31	1	D.Booker	8	68	8.5	23t	1
J.Kelley	12	29	2.4	9	0	J.Jacobs	14	65	4.6	14t	1

# RECEIVING

	REC	YDS	AVG	LG	TD		REC	YDS	AVG	LG	TD
K.Allen	9	103	11.4	27t	1	H.Renfrow	2	60	30.0	53	0
M.Williams	5	81	16.2	23	0	N.Agholor	2	55	27.5	45t	1
T.Johnson	1	50	50.0	50	0	D.Waller	5	22	4.4	8	1
H.Henry	4	33	8.3	11	0	J.Richard	1	19	19.0	19	0

**TACKLES (SOLO) - LAC:** R.Jenkins 6 (4), N.Adderley 5 (5), M.Ingram 5 (3); **LV:** N.Kwiatkoski 13 (10), L.Joyner 12 (6), C.Littleton 8 (5).

SACKS - LAC: J.Tillery 1.0; LV: M.Crosby 1.0, C.Nassib 1.0.

INTERCEPTIONS - LAC: None; LV: None.

# STARTERS

	SIAR	IERS	
WR K.Allen	DEJ.Tilley	WR H.Ruggs	DE C.Ferrell
LT S.Tevi	DTJ.Jones	LT B.Parker	DT J.Hankins
LG F.Lamp	NT L.Joseph	LG D.Good	DTM.Collins
C D.Feeney	DEM.Ingram	C R.Hudson	DEM.Crosby
RG C.Toner	LB K.Murray Jr.	RG G.Jackson	MLBN.Kwitkoski
RT B.Bulaga	LBK.White	RT S.Young	WLB C.Littleton
TE H.Henry	CB T.Campbell	TE D.Waller	LCBT.Mullen
WR M.Williams	LCBM.Davis	WR N.Agholor	RCB N.Lawson
WR J.Guyton	S N.Adderley	WR H.Renfrow	SL.Joyner
QB J.Herbert	S R.Jenkins	QB D.Carr	FSE.Harris
RB J.Jackson	RCBC.Hayward	RB J.Jacobs	SS J.Abram

ATT VDS AVG IG TD

# 10 AT MIAMI



# **DOLPHINS 29 CHARGERS 21**



MIA

Sunday, Nov. 15, 2020

Hard Rock Stadium - Miami Gardens, Fla.

# **GAME STATISTICS**

TEAM	1	2	3	4	ОТ	<u> </u>
L.A. Chargers	0	7	7	7	-	21
Miami	14	3	3	9	-	29

# **SCORING SUMMARY**

Team	Q	Time	Play
Dolphins	1	12:54	S.Ahmed 1 yd. run (J.Sanders kick) (1-1, 0:04)
Dolphins	1	0:58	J.Grant 3 yd. pass from T.Tagovailoa
			(J.Sanders kick) (13-88, 7:04)
Chargers	2	4:25	J.Herbert 1 yd. run (M.Badgley kick) (11-37, 5:51)
Dolphins	2	0:24	J.Sanders 50 yd. Field Goal (5-15, 0:42)
Chargers	3	7:02	H.Henry 2 yd. pass from J.Herbert
			(M.Badgley kick) (11-68, 6:38)
Dolphins	3	2:30	J.Sanders 35 yd. Field Goal (8-58, 4:32)
Dolphins	4	11:38	D.Smythe 2 yd. pass from T.Tagovailoa
			(pass failed) (5-32, 2:32)
Dolphins	4	3:59	J.Sanders 49 yd. Field Goal (7-14, 2:38)
Chargers	4	1:57	K.Allen 13 yd. pass from J.Herbert
			(M.Badgley kick) (8-69, 2:02)

# **TEAM STATISTICS**

	LAC	MIA
FIRST DOWNS:		17
TOTAL NET YARDS:	273	280
NET RUSHING YARDS:		111
NET PASSING YARDS:		
PENALTIES/YARDS:		
3RD DOWN EFFICIENCY (%):		
SCORING DRIVES (%):		
PUNTS/NET AVERAGE:		
SACKS/YARDS:		
FUMBLES/LOST:	0/0	2/1
POINTS OFF TURNOVERS:		
AVG. DRIVE START:		
TIME OF POSSESSION:		
THILL OF POSSESSION		

# **INDIVIDUAL TOP PERFORMERS**



PASSING
---------

	CMP	ATT	YDS	TD	INT	RT	CMP	ATT	YDS	TD	INT	RT
J.Herbert	20	32	187	2	1	86.3	T.Tagovailoa 15	25	169	2	0 10	6.9

# **RUSHING**

	AII	YDS	AVG	LG	10		AII	YDS	AVG	LG	ID
K.Ballage						S.Ahmed		85			
J.Kelley	7	21	3.0	8	0	P.Laird	2	19	9.5	17	0

# **RECEIVING**

	REC	YDS	AVG	LG	TD		REC	YDS	AVG	LG	ΙD
K.Allen	3	39	13.0	15	1	J.Grant	4	43	10.8	15	1
M.Williams	2	38	19.0	28	0	M.Gesicki	2	40	20.0	23	0
K.Ballage	5	34	6.8	16	0	D.Parker	2	31	15.5	23	0
H.Henry	4	30	7.5	17	1	M.Perry	2	21	10.5	13	0

**TACKLES (SOLO) - LAC:** N.Adderley 8 (8), K.White 6 (3), M.Davis 5 (5); MIA: R.Davis 7 (4), E.Roberts 7 (1), E.Rowe 6 (4).

SACKS - LAC: None; MIA: N.Needham 1-13, E.Ogbah 1-0.

INTERCEPTIONS - LAC: None; MIA: X.Howard 1-28-0.

### STARTERS

JIAKIEKS											
WR K.Allen	DTJ.Jones	TE A.Shaheen	DEZ.Seiler								
LT S.Tevi	DTJ.Tillery	LT A.Jackson	NT R.Davis								
LG F.Lamp	NT L.Joseph	LG E.Flowers	DE E.Ogbah								
C D.Feeney	NT D.Square	C T.Karras	LBS.Lawson								
RG T.Turner	DEI.Rochell	RG J.Davis	LB E.Roberts								
RT B.Bulaga	DEU.Nwosu	RT R.Hunt	LB K.Van Noy								
TE H.Henry	DEM.Ingram	OL J.Davenport	CBBy.Jones								
WR M.Williams	LBK.Murray	OL S.Kindley	S Br.Jones								
TE D.Parham	LBK.White	TE D.Smythe	S E.Rowe								
QB J.Herbert	S R.Jenkins	QB T.Tagovailoa	SB.McCain								
RB K.Ballage	S N.Adderley	RB S.Ahmed	CBX.Howard								



# **CHARGERS 34 JETS 28**

Sunday, Nov. 22, 2020 SoFi Stadium — Inglewood, Calif.

# **GAME STATISTICS**

TEAM	1	2	3	4	ОТ	F
N.Y. Jets	6	0	13	9	-	28
L.A. Chargers	7	17	7	3	-	34

# **SCORING SUMMARY**

Team	Q	Time	Play
Jets	1	9:05	L.Perine 5 yd. run (kick failed, wl) (4-29, 1:59)
Chargers	1	3:20	T.Campbell 6 yd. INT return (M.Badgley kick)
Chargers	2	14:17	M.Williams 39 yd. pass from J.Herbert
			(M.Badgley kick) (5-57, 1:48)
Chargers	2	10:01	H.Henry 2 yd. pass from J.Herbert
			(M.Baďgleý kiċk) (7-72, 2:59)
Chargers	2	0:00	M.Badgley 44 yd. Field Goal (7-60, 1:16)
Jets	3	11:27	B.Perriman 49 yd. pass from J.Flacco
			(S.Ficken kick) (7-74, 3:33)
Chargers	3	5:33	K.Allen 13 yd. pass from J.Herbert
			(M.Badgley kick) (12-75, 5:54)
Jets	3	0:22	F.Gore Tyd. run (kick failed, wr) (10-75, 5:11)
Chargers	4	6:42	M.Badgley 23 yd. Field Goal (16-70, 8:40)
Jets	4	4:00	C.Herndon 6 yd. pass from J.Flacco
			(S.Ficken kick) (9-75, 2:42)
Chargers	4	0:01	T.Long OB in end zone (F.Luvu) for a Safety

# **TEAM STATISTICS**

	NYJ	LAC
FIRST DOWNS:	20	28
TOTAL NET YARDS:	292	376
NET RUSHING YARDS:	96	29
NET PASSING YARDS:	196	347
PENALTIES/YARDS:		9-78
PENALTIES/YARDS: 3RD DOWN EFFICIENCY (%): SCORING DRIVES (%):	5-11 (45.5%)9	-15 (60.0%)
SCORING DRIVES (%):	5-10 (50.0%)	5-11 (45.5%)
DUNTS/NET AVERAGE:	4-410	3-36.7
SACKS/YARDS:	3/19	1/9
SACKS/YARDS: FUMBLES/LOST:		
POINTS OFF TURNOVERS:	7	0
AVG. DRIVE START:	OWN 28	OWN 26
TIME OF POSSESSION:	23.32	36.28

# **INDIVIDUAL TOP PERFORMERS**

# **PASSING**

J.Herbert	37	49	366	3	0	116.5	J.Flacco	15	30	205	2	1	80.6
	RUSHING												

	ATT	YDS	AVG	LG	TD		ATT	YDS	AVG	LG	TD
K.Ballage	16	44	2.8	17	0	F.Gore	15	61	4.1	14	1
J.Kelley	2	11	5.5	8	0	L.Perine	8	33	4.1	11	1

# **RECEIVING**

REC	YDS	AVG	LG	TD		REC	YDS	AVG	LG	TD
16	145	9.1	21	1	D.Mims	3	71	23.7	27	0
4	72	18.0	39t	1	<b>B.Perriman</b>	2	54	27.0	49t	1
1	54	54.0	54	0	C.Herndon	2	32	16.0	26	1
4	48	12.0	22	1	T.Johnson	4	17	4.3	12	0
	16	16 145 4 72 1 54	16 145 9.1 4 72 18.0 1 54 54.0	16 145 9.1 21 4 72 18.0 39t 1 54 54.0 54	4 72 18.0 39t 1 1 54 54.0 54 0	16 145 9.1 21 1 <b>D.Mims</b> 4 72 18.0 39t 1 <b>B.Perriman</b> 1 54 54.0 54 0 <b>C.Herndon</b>	16 145 9.1 21 1 <b>D.Mims</b> 3 4 72 18.0 39t 1 <b>B.Perriman</b> 2 1 54 54.0 54 0 <b>C.Herndon</b> 2	16     145     9.1     21     1     D.Mims     3     71       4     72     18.0     39t     1     B.Perriman     2     54       1     54     54.0     54     0     C.Herndon     2     32	16     145     9.1     21     1     D.Mims     3     71     23.7       4     72     18.0     39t     1     B.Perriman     2     54     27.0       1     54     54.0     54     0     C.Herndon     2     32     16.0	16     145     9.1     21     1     D.Mims     3     71     23.7     27       4     72     18.0     39t     1     B.Perriman     2     54     27.0     49t       1     54     54.0     54     0     C.Herndon     2     32     16.0     26

**TACKLES (SOLO) - LAC:** R.Jenkins 7 (5), K.Murray Jr. 7 (4), L.Joseph 4 (4); **NYJ:** A.Davis 12 (8), N.Hewitt 11 (9), H.Langi 11 (8).

**SACKS - LAC:** D.Perryman 1-9; **NYJ:** A.Maulet 1-3, H.Anderson 0.5-4.5, Q.Williams 0.5-4.5, J.Jenkins 0.5-3.5, N.Shepherd 0.5-3.5.

# INTERCEPTIONS - LAC: T.Campbell 1-6-1; NYJ: None.

	SIARIERS											
WR K.Allen	DEJ.Bosa	WR B.Perriman	DLJ.Franklin-Myers									
LT S.Tevi	DTJ.Jones	LT M.Becton	DL F.Fatukasi									
LG F.Lamp	NT L.Joseph	LG A.Lewis	DL Q.Williams									
C D.Feeney	DE M.Ingram III	C C.McGovern	ILBN.Hewitt									
RG T.Turner	LB D.Perryman	RG G.Van Roten	LB H.Langi									
RT B.Bulaga	LB K.Murray Jr.	RT G.Fant	LBF.Luvu									
TE H.Henry	LCBM.Davis	TE R.Griffin	OLB J.Jenkins									
TE S.Anderson	CB T.Campbell	WR J.Crowder	CBL.Jackson									
TE D.Parham	S R.Jenkins	WR D.Mims	CB B.Hall									
QB J.Herbert	S N.Adderley	QB J.Flacco	S A.Davis									
RB K.Ballage	RCBC.Hayward	RB F.Gore	S M.Maye									

# **2020 GAME SUMMARIES**

# **WEEK 12 AT BUFFALO**



# **BILLS 27 CHARGERS 17**



**Sunday, Nov. 29, 2020** Bills Stadium - Orchard Park, N.Y.

# **GAME STATISTICS**

TEAM	1	2	3	4	ОТ	F
L.A. Chargers	6	0	8	3	-	17
Buffalo	7	10	7	3	-	27

# **SCORING SUMMARY**

Team	Q	Time	Play
Bills	1	12:26	D.Knox 2 yd. pass from J.Allen
			(T.Bass kick) (4-63, 1:59)
Chargers	1	6:31	K.Allen 5 yd. pass from J.Herbert
			(kick failed, wl) (13-79, 5:55)
Bills	2	9:44	G.Davis 20 yd. pass from C.Beasley
			(T.Bass kick) (7-76, 4:21)
Bills	2	2:16	T.Bass 45 yd. Field Goal (12-60, 5:15)
Bills	3	9:02	J.Allen 3 yd. run (T.Bass kick) (12-57, 5:58)
Chargers	3	4:51	J.Kelley 1 yd. run (Herbert-Allen pass) (10-67, 4:11)
Chargers	4	10:16	M.Badgley 27 yd. Field Goal (7-36, 3:50)
Bills	4	3:26	T.Bass 43 yd. Field Goal (6-40, 1:51)

# **TEAM STATISTICS**

	LAC	BUF
FIRST DOWNS:		
TOTAL NET YARDS:		332
NET RUSHING YARDS:	76	172
NET PASSING YARDS:		160
PENALTIES/YARDS:	5-91	9-85
3RD DOWN EFFICIENCY (%):		
SCORING DRIVES (%):	.3-12 (25.0%)	5-12 (41.7%)
PUNTS/NET AVERAGE:	6-47.7	3-56.0
SACKS/YARDS:		
FUMBLES/LOST:		
POINTS OFF TURNOVERS:		3
AVG. DRIVE START:	OWN 26	OWN 30
TIME OF POSSESSION:	30:04	29:56

# **INDIVIDUAL TOP PERFORMERS**



PASSING	
 DT	

						-	31110						
	<b>CMP</b>	ATT	YDS	TD	INT	RT		CMP	ATT	YDS	TD	INT	RT
J.Herbert	31	52	316	1	1	75.5	J.Allen	18	24	157	1	1	88.4

				ı	RUSI	HING					
	ATT	YDS	AVG	LG	TD		ATT	YDS	AVG	LG	TD
A.Ekeler	14	44	3.1	15	0	D.Singletary	11	82	7.5	24	0
J.Kelley	7	35	5.0	35	1	Z.Moss	9	59	6.6	31	0

				R	ECE	IVING					
	REC	YDS	AVG	LG	TD		REC	YDS	AVG	LG	TD
A.Ekeler	11	85	7.7	14	0	G.Davis	3	79	26.3	44	1
H.Henry	7	67	9.6	15	0	S.Diggs	7	39	5.6	9	0
T.Johnson	2	63	31.5	55	0	C.Beasley	2	25	12.5	14	0
K.Allen	4	40	10.0	15	1	D.Singletary	3	20	6.7	14	0

TACKLES (SOLO) - LAC: R.Jenkins 11 (8), J.Bosa 8 (7), N.Vigil 8 (6); **BUF:** A.Klein 14 (10), T.Edmunds 11 (3), J.Poyer 9 (7).

**SACKS - LAC:** J.Bosa 3-17; **BUF:** A.Klein 1.5-14, E.Oliver 1-7, J.Hughes 0.5-4.

INTERCEPTIONS - LAC: M.Davis 1-0-0; BUF: T.White 1-0-0.

# **STARTERS**

WR K.Allen	DEJ.Bosa	WR S.Diggs	LDE J. Hughes
LT S.Tevi	DTJ.Jones	LT D.Dawkins	LDT V.Butler
LG F.Lamp	NT L.Joseph	LG J.Feliciano	RDTE.Oliver
C D.Feeney	DEJ.Tillery	C M.Morse	RDE M.Addison
RG T.Turner	LB K.Murray Jr.	RG B.Winters	MLBT.Edmunds
RT T.Pipkins III	LB D.Perryman	RT D.Williams	WLBA.Klein
TE H.Henry	CB C.Harris Jr.	TE D.Knox	NCB T.Johnson
WR M.Williams	RCB T.Campbell	WR C.Beasley	RCB T.White
WR J.Guyton	S R.Jenkins	WT G.Davis	SS J.Poyer
QB J.Herbert	S N.Adderley	QB J.Allen	FS M.Hyde
RB A.Ekeler	LCBM.Davis	RB D.Singletary	DB L.Wallace

# 2020 LOS ANGELES CHARGERS NUMERICAL ROSTER

No.	/E ROSTER Name	Pos.	Ht.	Wt.	Amo	Evr	A.II.	Hamadaum	
			1161		Age	Exp.	College	Hometown	How Acq.
1	Ty Long	P	6-2	205	27	2	Alabama-Birmingham	Roswell, Ga.	FA-'19
2	Easton Stick Michael Badgley	QB K	6-1 5-10	224 183	25 25	2 3	North Dakota State Miami	Omaha, Neb. Summit, N.J.	D5-'19 FA-'18
4 5	Tyrod Taylor	QВ	6-1	215	25 31	10	Virginia Tech	Hampton, Va.	UFA (Cle)-'19
10	Justin Herbert	QB WR	6-6 6-0	236	22	R	Oregon	Eugene, Ore.	D1a-'20
12 13 15	Joe Reed Keenan Allen	WR WR	6-0 6-2	224 211	22 28	R 8	Virginia California	Charlotte Court House, Va. Greensboro, N.C.	D5-'20 D3-'13
15	Jalen Guyton	WR	6-1	212	23	1	North Texas	Allen, Texas	FA-'19
23 24 25 26 27 28	Rayshawn Jenkins	Ş	6-1	220 206	26 23	4	Miami	St. Petersburg, Fla.	D4-'17
24 25	Nasir Adderley Chris Harris Jr.	S CB	6-0 5-10	199	23 31	2 10	Delaware Kansas	Philadelphia, Pa. Bixby, Okla.	D2-'19 UFA (Den)-'20
26	Casey Hayward Jr.	CB	5-11	192	31		Vanderbilt	Perry, Ga.	UFA (GB)-'16
27	Joshua Kelley	RB	5-11	212	23	9 R 3	UCLA	Lancaster, Calif.	D4-'20
28 30	Brandon Facyson Austin Ekeler	CB RB	6-2 5-10	197 200	26 25	3 4	Virginia Tech Western State Colorado	Newnan, Ga. Eaton, Colo.	FA-'18 FA-'17
30 31 32	Kalen Ballage	RB	6-2	231	24	4 3	Arizona State	Falcon, Colo.	FA-'20
32	Alohi Gilman	S	5-10	201	23	R	Notre Dame	Laie, Hawaii	D6-'20
35 36 37	Troymaine Pope Jahleel Addae	RB S	5-8 5-10	205 195	27 30	3 8	Jacksonville State Central Michigan	Anniston, Ala. Valrico, Fla.	FA-'18 FA-'20
37	Tevaughn Campbell	ČВ	6-0	200	27	1	Regina	Toronto, Ontario, Canada	FA-'19
40 42 43	Gabe Nabers	FB	6-3	235	23	R 3	Florida State	Hahira, Ga.	FA-'20
42	Uchenna Nwosu Michael Davis	DE CB	6-2 6-2	251 196	23 25	3 4	Southern California Brigham Young	Carson, Calif. Glendale, Calif.	D2-'18 FA-'17
45	Cole Mazza	LS	6-1	247	25	2	Alabama	Bakersfield, Calif.	FA-'19
46	Malik Jefferson	LB	6-2	240	24	2 3	Texas	Mesquite, Texas	FA-'19
46 51 52 56 59	Emeke Egbule	LB	6-2	245 240	24	2	Houston	Houston, Texas	D6-'19
52 56	Denzel Perryman Kenneth Murray Jr.	LB LB	5-11 6-2	240	27 22	6 R 5 3	Miami Oklahoma	Coral Gables, Fla. Houston, Texas	D2-'15 D1b-'20
59	Nick Vigil	LB	6-2	235	27	5	Utah State	Plain City, Utah	UFA (Cin)-'20
61	Scott Quessenberry	C/G	6-3	310	25	3	UCLA .	La Costa, Calif.	D5-'18
64 66	Cole Toner Dan Feeney	C/G C/G	6-6 6-4	310 310	26 26	3 4	Harvard Indiana	Greenwood, Ind. Orland Park, III.	FA-'17 D3-'17
69	Sam Tevi	T T	6-5	315	26	4	Utah	Euless, Texas	D6-'17
69 70	Trai Turner	G_	6-3	315	27	7	Louisiana State	New Orleans, La.	T (Car)-'20
71	Damion Square	NT G/T	6-2 6-5	293 315	31 23	8 1	Alabama Miami	Houston, Texas	W (KC)-'14 FA-'19
73 74 75	Tyree St. Louis Storm Norton	G/T T	6-3 6-7	317	25 26	i	Toledo	Tampa, Fla. Toledo, Ohio	FA-'20
75	Bryan Bulaga	Ť	6-5	314	31	<b>İ</b> 1	lowa	Barrington, III.	UFA (GB)-'20
76 79	Forrest Lamp	Ģ	6-4	309	26	4	Western Kentucky	Venice, Fla.	D2-'17
79 81	Trey Pipkins III Mike Williams	T WR	6-6 6-4	307 218	24 26	2 4	Sioux Falls Clemson	Apple Valley, Minn. Santee, S.C.	D3-'19 D1-'17
82	Stephen Anderson	TE	6-3	230	27	3	California	San Jose, Calif.	FA-'19
83	Tyron Johnson	WR	6-1	193	24	1	Oklahoma State	New Orleans, La.	FA-'19
84	KJ Hill Jr. Hunter Henry	WR TE	6-0 6-5	196 250	23 25	R 5	Ohio State Arkansas	Little Rock, Ark. Little Rock, Ark.	D7-'20 D2-'16
86 89	Donald Parham Jr.	ΤΈ	6-8	237	23	1	Stetson	Lakeland, Fla.	FA-'20
91	Cortez Broughton	DT	6-2	293	24	2	Cincinnati	Warner Robins, Ga.	D7-'19
93 95	Justin Jones	DT	6-3	309	24	3	North Carolina State	Austell, Ga.	D3-'18
95 97	Linval Joseph Joey Bosa	DT DE	6-4 6-5	329 280	32 25	11 5	East Carolina Ohio State	Christiansted, U.S. Virgin Islands Fort Lauderdale, Fla.	FA-'20 D1-'16
98	Isaac Rochell	DE	6-4	280	25	3	Notre Dame	McDonough, Ga.	D7-'17
99	Jerry Tillery	DT	6-6	295	24	2	Notre Dame	Shreveport, La.	D1-'19
PRAC	TICE SQUAD								
No.	Name	Pos.	Ht.	Wt.	Age	Exp.	College	Hometown	How Acq.
11	Jason Moore Jr.	WR	6-3	215	25	2	Findlay	Oberlin, Ohio	FA-'19
20 34	Jaylen Watkins	S RB	5-11 6-0	194 235	29 23	6 R	Florida	Fort Myers, Fla.	FA-'20 FA-'20
34 38	Darius Bradwell John Brannon	CB	6-0	235 190	23	R	Tulane Western Carolina	Tallahassee, Fla. Charlotte, N.C.	FA- 20 FA-'20
39	Donte Vaughn	CB	6-2	210		Ř	Notre Dame	Memphis, Tenn.	
41	Derrick Gore	RB	5-9	206	23 25 25 23 26	1	Louisiana-Monroe	Syracuse, N.Y.	FA-'20 FA-'20
48 50 58	Matt Sokol Cole Christiansen	TE LB	6-5 6-1	249 230	25	1 D	Michigan State Army	Rochester, Mich. Suffolk, Va.	FA-'20 FA-'20 FA-'20
58	B.J. Bello	ĹB	6-3	229	26	R 3	Illinois State	New Lenox, III.	FA-'20
63	Nate Gilliam	G	6-4	310	23 25 23	R	Wake Forest	Knoxville, Tenn.	FA-'20
67 77	Ryan Hunter TJ Smith	G DT	6-3 6-3	316 300	25 27	1 R	Bowling Green Arkansas	North Bay, Ontario, Canada Moultrie, Ga.	FA-'20 FA-'20
80	Jeff Cotton	WR	6-2	206	23	R	Idaho	Tuscon. Ariz.	FA-'20
80 87	John Hurst	WR	6-2	190	24 24	R	West Georgia	Milton, Ga.	FA-'20
92 96	Joe Gaziano Breiden Fehoko	DE NT	6-4 6-3	280 300	24 24	R R	Northwestern Louisiana State	Scituate, Mass. Honolulu, Hawaii	FA-'20 FA-'20
					24	ĸ	Louisidila State	nonoidiu, nawan	FA- 20
	RVE/INJURED; DESIG				A	Eva	Callaga	Hemeteurn	How Aon
<b>No.</b> 57	Name Asmar Bilal	Pos.	<b>Ht.</b> 6-2	<b>Wt.</b> 230	<b>Age</b> 23	Exp.	College Notre Dame	Hometown Indianapolis, Ind.	How Acq. FA-'20
		LD	0-2	230	23	ĸ	Notre Danie	maianapons, ma.	FA- 20
	RVE/INJURED	Dec	U.	W/+	Acro	Eva	Callaga	Lamatawa	How Acq.
No.	Name Justin Jackson	Pos.	<b>Ht.</b> 6-0	<b>Wt.</b> 200	Age	Exp.	College Northwestern	Hometown	
22 33	Justin Jackson Derwin James Jr.	RB S	6-0 6-2	200	24 24	3 3	Northwestern Florida State	Carol Stream, III. Haines City, Fla.	D7-'18 D1-'18
49	Drue Tranquill	LB	6-2	234	25	2	Notre Dame	Fort Wayne, Ind.	D4-'19
22 33 49 53 54	Mike Pouncey	С	6-5 6-2	298	25 31 31	10	Florida	Lakeland, Fla.	FA-'18
54 88	Melvin Ingram III Virgil Green	DE TE	6-2 6-5	247 255	31 32	9 10	South Carolina Nevada	Rockingham, N.C. Tulare, Calif.	D1-'12 UFA (Den)-'18
	•		- •	_3•				,	(25)
RESE No.	RVE/COVID-19 Name	Pos.	Ht.	Wt.	Age	Exp.	College	Hometown	How Acq.
44	Kyzir White	LB	6-2	216	24	3	West Virginia	Macungie, Pa.	D4-'18
72	Ryan Groy	Ğ	6-5	320	30	7	Wisconsin	Middleton, Wis.	FA-'19

# 2020 LOS ANGELES CHARGERS ALPHA ROSTER

ACTIV	/E ROSTER								
No.	Name	Pos.	Ht.	Wt.	DOB	Exp.	College	Hometown	How Acq.
36	Addae, Jahleel	S	5-10	195	1/24/90	8	Central Michigan	Valrico, Fla.	FA-'20
24 13 82 4	Adderley, Nasir Allen, Keenan	S WR	6-0 6-2	206 211	5/31/97 4/27/92	2	Delaware California	Philadelphia, Pa. Greensboro, N.C.	D2-'19 D3-'13
82	Anderson, Stephen	ŤĚ	6-3	230	1/30/93	8 3	California	San Jose, Calif.	FA-'19
4	Badgley, Michael	K_	5-10	183	7/28/95	3 3 5	Miami	Summit, N.J.	FA-'18
31 97	Ballage, Kalen Bosa, Joey	RB DE	6-2 6-5	231 280	12/22/95 7/11/95	3	Arizona State Ohio State	Falcon, Colo. Fort Lauderdale, Fla.	FA-'20 D1-'16
91	Broughton, Cortez	DT	6-2	293	9/2/96	2	Cincinnati	Warner Robins, Ga.	D7-'19
75 37	Bulaga, Bryan	T	6-5	314	3/21/89	11	Iowa	Barrington, III.	UFA (GB)-'20
37	Campbell, Tevaughn	CB	6-0	200	6/14/93 1/6/95	1	Regina	Toronto, Ontario, Canada	FA-'19
43 51	Davis, Michael Egbule, Emeke	CB LB	6-2 6-2	196 245	10/13/96	4 2	Brigham Young Houston	Glendale, Calif. Houston, Texas	FA-'17 D6-'19
30	Ekeler, Austin	RB	5-10	200	5/17/95	4	Western State Colorado	Eaton, Colo.	FA-'17
28 66 32 15 25 26 86	Facyson, Brandon	CB	6-2	197	9/8/94	3	Virginia Tech	Newnan, Ga.	FA-'18
66 32	Feeney, Dan Gilman, Alohi	C/G S	6-4 5-10	310 201	5/29/94 9/17/97	4 R	Indiana Notre Dame	Orland Park, III. Laie, Hawaii	D3-'17 D6-'20
15	Guyton, Jalen	WR	6-1	212	6/7/97	î	North Texas	Allen, Texas	FA-'19
25	Harris Jr., Chris	CB	5-10	199	6/18/89	10	Kansas	Bixby, Okla.	UFA (Den)-'20
26 96	Hayward Jr., Casey	CB TE	5-11 6-5	192 250	9/9/89 12/7/94	9 5	Vanderbilt Arkansas	Perry, Ga.	UFA (GB)-'16 D2-'16
10	Henry, Hunter Herbert, Justin	QB	6-6	236	3/10/98	R	Oregon	Little Rock, Ark. Eugene, Ore.	D1a-'20
84	Hill Jr., KJ	WR	6-0	196	9/15/97	R	Ohio State	Little Rock, Ark.	D7-'20
46 23 83 93	Jefferson, Malik	LB	6-2	240	11/15/96	3	Texas	Mesquite, Texas	FA-'19
23 83	Jenkins, Rayshawn Johnson, Tyron	S WR	6-1 6-1	220 193	1/25/94 1/8/96	4 1	Miami Oklahoma State	St. Petersburg, Fla. New Orleans, La.	D4-'17 FA-'19
93	Jones, Justin	DT	6-3	309	8/28/96	3	North Carolina State	Austell, Ga.	D3-'18
95 27	Joseph, Linval	DT	6-4	329	10/10/88	11	East Carolina	Christiansted, U.S. Virgin Islands	FA-'20
76	Kelley, Joshua Lamp, Forrest	RB G	5-11 6-4	212 309	11/20/97 2/20/94	R 4	UCLA Western Kentucky	Lancaster, Calif. Venice. Fla.	D4-'20 D2-'17
1	Long, Ty	P	6-2	205	4/6/93	2	Alabama-Birmingham	Roswell, Ga.	FA-'19
45	Mazza, Cole	ĹS	6-1	247	2/14/95	2	Alabama	Bakersfield, Calif.	FA-'19
56	Murray Jr., Kenneth	LB FB	6-2 6-3	241 235	11/16/98	R	Oklahoma	Houston, Texas	D1b-'20 FA-'20
40 74 42 89 52 79	Nabers, Gabe Norton, Storm	Τ̈́	6-3 6-7	235 317	11/5/97 5/16/94	R 1	Florida State Toledo	Hahira, Ga. Toledo, Ohio	FA-'20
42	Nwosu, Uchenna	DE	6-2	251	12/28/96	3	Southern California	Carson, Calif.	D2-'18
89	Parham Jr., Donald	ŢĘ	6-8	237	8/16/97	1	Stetson	Lakeland, Fla.	FA-'20
52 79	Perryman, Denzel Pipkins III, Trey	LB T	5-11 6-6	240 307	12/5/92 9/5/96	6 2	Miami Sioux Falls	Coral Gables, Fla. Apple Valley, Minn.	D2-'15 D3-'19
35 61	Pope, Troymaine	ŘВ	5-8	205	11/29/93	3 3	Jacksonville State	Anniston, Ala.	FA-'18
61	Quessenberry, Scott	C/G	6-3	310	3/23/95	3	UCLA	La Costa, Calif.	D5-'18
12	Reed, Joe Rochell, Isaac	WR DE	6-0 6-4	224 280	1/4/98 4/22/95	R 3	Virginia Notre Dame	Charlotte Court House, Va. McDonough, Ga.	D5-'20 D7-'17
98 71	Square, Damion	NT	6-2	293	2/6/89	8	Alabama	Houston, Texas	W (KC)-'14
73 2 5	St. Louis, Tyree	G/T	6-5	315	8/5/97	1	Miami	Tampa, Fla.	FÁ-'19
2	Stick, Easton	QB	6-1	224	9/15/95	2	North Dakota State	Omaha, Neb.	D5-'19
69	Taylor, Tyrod Tevi, Sam	QB T	6-1 6-5	215 315	8/3/89 11/15/94	10 4	Virginia Tech Utah	Hampton, Va. Euless, Texas	UFA (Cle)-'19 D6-'17
99 64	Tillery, Jerry	DT	6-6	295	10/8/96	2	Notre Dame	Shreveport, La.	D1-'19
64	Toner, Cole	C/G	6-6	310	3/13/94	3	Harvard	Greenwood, Ind.	FA-'17
70 59	Turner, Trai Vigil, Nick	G LB	6-3 6-2	315 235	6/14/93 8/20/93	7 5	Louisiana State Utah State	New Orleans, La. Plain City, Utah	T (Car)-'20 UFA (Cin)-'20
81	Williams, Mike	WR	6-4	218	10/4/94	4	Clemson	Santee, S.C.	D1-'17
PRAC	TICE SQUAD								
No.	Name	Pos.	Ht.	Wt.	DOB	Exp.	College	Hometown	How Acq.
	Bello, B.J.	LB	6-3	229	10/31/94	3	Illinois State	New Lenox, III.	FA-'20
58 34	Bradwell, Darius	RB	6-0	235	5/15/97	R	Tulane	Tallahassee, Fla.	FA-'20
38 50	Brannon, John	CB LB	6-0 6-1	190 230	3/10/98 7/70/07	R R	Western Carolina	Charlotte, N.C. Suffolk, Va.	FA-'20 FA-'20
	Christiansen, Cole Cotton, Jeff	WR		206	7/30/97 4/17/97		Army Idaho	Tuscon, Ariz.	
80 96	Fehoko, Breiden	NT	6-2 6-3	300	4/17/97 10/15/96 9/27/96 7/6/97	R R	Louisiana State	Honolulu, Hawaii	FA-'20 FA-'20
92 63	Gaziano, Joe	ĎΕ	6-4	280	9/27/96	R	Northwestern	Scituate, Mass.	FA-'20 FA-'20 FA-'20
63 41	Gilliam, Nate Gore, Derrick	G RB	6-4 5-9	310 206	7/6/97 12/13/94	R 1	Wake Forest Louisiana-Monroe	Knoxville, Tenn. Syracuse, N.Y.	FA-'20
67	Hunter, Ryan	Ğ	6-3	316	4/1/95	i	Bowling Green	North Bay, Ontario, Canada	FA-'20
87	Hurst, John	WR	6-2	190	4/1/95 11/2/96 6/23/95 4/19/97	R 2	West Georgia	Milton, Ga.	FA-'20 FA-'19
11 77	Moore Jr., Jason	WR DT	6-3 6-3	215 300	6/23/95	2 R	Findlay Arkansas	Oberlin, Ohio Moultrie, Ga.	FA-'19
48	Smith, TJ Sokol, Matt	TE	6-5	249	11/9/95	1	Michigan State	Rochester, Mich.	FA-'20 FA-'20 FA-'20
48 39	Vaughn, Donte	CB	6-2	210	11/9/95 10/12/97	R	Notre Dame	Memphis, Tenn.	FA-'20
20	Watkins, Jaylen	S	5-11	194	11/27/91	6	Florida	Fort Myers, Fla.	FA-'20
RESE	RVE/INJURED; DESIG	NATED FO	R RETURN						
No.	Name	Pos.	Ht.	Wt.	DOB	Exp.	College	Hometown	How Acq.
57	Bilal, Asmar	LB	6-2	230	4/12/97	R	Notre Dame	Indianapolis, Ind.	FA-'20
	RVE/INJURED	_				_			
No.	Name	Pos.	Ht.	Wt.	DOB	Ехр.	College	Hometown	How Acq.
88	Green, Virgil	TE	6-5	255	8/3/88	10	Nevada	Tulare, Calif.	UFA (Den)-'18
54 22	Ingram III, Melvin Jackson, Justin	DE RB	6-2 6-0	247 200	4/26/89 4/22/96	9 3	South Carolina Northwestern	Rockingham, N.C. Carol Stream, III.	D1-'12 D7-'18
88 54 22 33 53	James Jr., Derwin	S	6-2	215	8/3/96	3	Florida State	Haines City, Fla.	D1-'18
	Pouncey, Mike	S C	6-5	298	7/24/89	10	Florida	Lakeland, Fla.	FA-'18
49	Tranquill, Drue	LB	6-2	234	8/15/95	2	Notre Dame	Fort Wayne, Ind.	D4-'19
	RVE/COVID-19								
No.	Name	Pos.	Ht.	Wt.	DOB	Ехр.	College	Hometown	How Acq.
72 44	Groy, Ryan White, Kyzir	G LB	6-5 6-2	320 216	9/30/90 3/24/96	7 3	Wisconsin West Virginia	Middleton, Wis. Macungie, Pa.	FA-'19 D4-'18
~~	Willie, Nyali	LD	0-2	210	3/ 24/ 30	3	**est virginia	riacungie, ra.	D4- 10

# 2020 LOS ANGELES CHARGERS POSITION ROSTER

OLIAB	TERBACKS (3)								
No.	Name	Pos.	Ht.	Wt.	Age	Exp.	College	Hometown	How Acq.
2	Easton Stick	QB	6-1	224	25	2	North Dakota State	Omaha, Neb.	D5-'19
5	Tyrod Taylor	QB	6-1	215	31	10	Virginia Tech	Hampton, Va.	UFA (Cle)-'19
10	Justin Herbert	QB	6-6	236	22	R	Oregon	Eugene, Ore.	D1a-'20
	ING BACKS (5)	_			_	_			
No.	Name	Pos.	Ht.	Wt.	Age	Exp.	College	Hometown	How Acq.
27	Joshua Kelley	RB	5-11	212	22	R	UCLA	Lancaster, Calif.	D4-'20
30	Austin Ekeler	RB	5-10	200	25	4	Western State Colorado	Eaton, Colo.	FA-'17
31 35	Kalen Ballage Troymaine Pope	RB RB	6-2 5-8	231 205	24 27	3 3	Arizona State Jacksonville State	Falcon, Colo. Anniston, Ala.	FA-'20 FA-'18
40	Gabe Nabers	FB	6-3	235	23	R	Florida State	Hahira, Ga.	FA-'20
WIDE	RECEIVERS (6)								
No.	Name	Pos.	Ht.	Wt.	Age	Exp.	College	Hometown	How Acq.
12	Joe Reed	WR	6-0	224	22	R	Virginia	Charlotte Court House, Va.	D5-'20
13	Keenan Allen	WR	6-2	211	28	8	California	Greensboro, N.C.	D3-'13
15	Jalen Guyton	WR	6-1	212	23	1	North Texas	Allen, Texas	FA-'19
81 83	Mike Williams	WR	6-4 6-1	218	26 24	4	Clemson Oklahoma State	Santee, S.C.	D1-'17 FA-'19
84	Tyron Johnson KJ Hill Jr.	WR WR	6-0	193 196	23	1 R	Ohio State	New Orleans, La. Little Rock, Ark.	D7-'20
-1611								,	
No.	' ENDS (3) Name	Pos.	Ht.	Wt.	Age	Exp.	College	Hometown	How Acq.
82	Stephen Anderson	TE	6-3	230	27	3	California	San Jose, Calif.	FA-'19
86	Hunter Henry	TE	6-5	250	25	5	Arkansas	Little Rock, Ark.	D2-'16
89	Donald Parham Jr.	TE	6-8	237	23	ĭ	Stetson	Lakeland, Fla.	FA-'20
OFFE	NSIVE LINEMEN (10)								
No.	Name	Pos.	Ht.	Wt.	Age	Exp.	College	Hometown	How Acq.
61	Scott Quessenberry	C/G	6-3	310	25	3	UCLA	La Costa, Calif.	D5-'18
64	Cole Toner	C/G	6-7	300	26	3	Harvard	Greenwood, Ind.	FA-'17
66	Dan Feeney	C/G	6-4	310	26	4	Indiana	Orland Park, III.	D3-'17
69	Sam Tevi	Ţ	6-5	315	26	4	Utah	Euless, Texas	D6-'17
70 73	Trai Turner Tyree St. Louis	G G/T	6-3 6-5	315 315	27 23	7 1	Louisiana State Miami	New Orleans, La. Tampa, Fla.	T (Car)-'20 FA-'19
73 74	Storm Norton	T	6-7	317	26	i	Toledo	Toledo, Ohio	FA-19
75	Bryan Bulaga	Ė	6-5	314	31	11	lowa	Barrington, III.	UFA (GB)-'20
76	Forrest Lamp	G	6-4	309	26	4	Western Kentucky	Venice, Fla.	D2-'17
79	Trey Pipkins III	Т	6-6	307	24	2	Sioux Falls	Apple Valley, Minn.	D3-'19
	NSIVE LINEMEN (8)								
No.	Name	Pos.	Ht.	Wt.	Age	Exp.	College	Hometown	How Acq.
42	Uchenna Nwosu	DE	6-2	251	23	3	Southern California	Carson, Calif.	D2-'18
71 91	Damion Square	NT DT	6-2 6-2	293 293	31 24	8 2	Alabama Cincinnati	Houston, Texas	W (KC)-'14 D7-'19
93	Cortez Broughton Justin Jones	DT	6-2 6-3	293 309	24 24	3	North Carolina State	Warner Robins, Ga. Austell, Ga.	D7-19 D3-'18
95	Linval Joseph	DT	6-4	329	32	11	East Carolina	Christiansted, U.S. Virgin Islands	FA-'20
97	Joey Bosa	DE	6-5	280	25	5	Ohio State	Fort Lauderdale, Fla.	D1-'16
98	Isaac Rochell	DE	6-4	280	25	3	Notre Dame	McDonough, Ga.	D7-'17
99	Jerry Tillery	DT	6-6	295	24	2	Notre Dame	Shreveport, La.	D1-'19
LINEB	ACKERS (5)								
No.	Name	Pos.	Ht.	Wt.	Age	Exp.	College	Hometown	How Acq.
46	Malik Jefferson	LB	6-2	240	24	3	Texas	Mesquite, Texas	FA-'19
51 52	Emeke Egbule Denzel Perryman	LB LB	6-2	245	24	2 6	Houston Miami	Houston, Texas Coral Gables, Fla.	D6-'19 D2-'15
52 56	Kenneth Murray Jr.	LB	5-11 6-2	240 241	27 22	R	Oklahoma	Houston, Texas	D1b-'20
59	Nick Vigil	LB	6-2	235	27	5	Utah State	Plain City, Utah	UFA (Cin)-'20
DEFE	NEIVE DACKE (O)								
No.	NSIVE BACKS (9) Name	Pos.	Ht.	Wt.	Age	Exp.	College	Hometown	How Acq.
23	Rayshawn Jenkins	S	6-1	220	26	4	Miami	St. Petersburg, Fla.	D4-'17
24	Nasir Adderley	Š	6-0	206	23	2	Delaware	Philadelphia, Pa.	D2-'19
25	Chris Harris Jr.	СВ	5-10	199	31	10	Kansas	Bixby, Okla.	UFA (Den)-'20
26	Casey Hayward Jr.	CB	5-11	192	31	9	Vanderbilt	Perry, Ga.	UFA (GB)-'16
28	Brandon Facyson	CB	6-2	197	26	3	Virginia Tech	Newnan, Ga.	FA-'18
32	Alohi Gilman	S	5-10 5-10	201	23	R	Notre Dame	Laie, Hawaii	D6-'20
36 37	Jahleel Addae Tevaughn Campbell	S CB	5-10 6-0	195 200	30 27	8 1	Central Michigan Regina	Valrico, Fla. Toronto, Ontario, Canada	FA-'20 FA-'19
43	Michael Davis	CB	6-2	196	25	4	Brigham Young	Glendale, Calif.	FA-19 FA-17
SDEC	ALISTS (3)								
No.	Name	Pos.	Ht.	Wt.	Age	Exp.	College	Hometown	How Acq.
1	Ty Long	Р	6-2	205	27	2	Alabama-Birmingham	Roswell, Ga.	FA-'19
4	Michael Badgley	K	5-10	183	25	3	Miami	Summit, N.J.	FA-'18
45	Cole Mazza	LS	6-1	247	25	2	Alabama	Bakersfield, Calif.	FA-'19

# 2020 LOS ANGELES CHARGERS DEPTH CHART

# Depth Chart is unofficial and compiled by Chargers Communications

# **OFFENSE**

WR LT LG C RG RT TE WR QB FB RB	13 69 76 66 70 75 86 81 10 40 30	Keenan Allen Sam Tevi Forrest Lamp Dan Feeney Trai Turner Bryan Bulaga Hunter Henry Mike Williams Justin Herbert Gabe Nabers Austin Ekeler	15 79 61 61 64 74 82 12 5	Jalen Guyton Trey Pipkins III Scott Quessenberry Scott Quessenberry Cole Toner Storm Norton Stephen Anderson Joe Reed Tyrod Taylor  Joshua Kelley	84 64 64 73 73 89 83 2	KJ Hill Jr.  Cole Toner Cole Toner Tyree St. Louis Tyree St. Louis Donald Parham Jr. Tyron Johnson Easton Stick  Kalen Ballage Troymaine Pope
DE DT NT DE LB LB LB LCB S S RCB	97 93 95 42 59 52 56 43 23 24 26	Joey Bosa Justin Jones Linval Joseph Uchenna Nwosu Nick Vigil Denzel Perryman Kenneth Murray Jr. Michael Davis Rayshawn Jenkins Nasir Adderley Casey Hayward Jr.	98 99 71 99 46 46 51 28 36 32 25	Isaac Rochell Jerry Tillery Damion Square Jerry Tillery Malik Jefferson Malik Jefferson Emeke Egbule Brandon Facyson Jahleel Addae Alohi Gilman Chris Harris Jr.	91 37	Cortez Broughton  Tevaughn Campbell
			SPECIA	ALISTS		
K	4	Michael Badgley	1	Ty Long		

		i iloliaci Baagicy		17 =0119		
P	1	Ty Long				
KO	1	Ty Long	4	Michael Badgley		
Н	1	Ty Long	5	Tyrod Taylor		
LS	45	Cole Mazza				
KR	12	Joe Reed	83	Tyron Johnson	84	KJ Hill Jr.
PR	84	KJ Hill Jr.	12	Joe Reed		

**NOTE:** Rookies are underlined

# 2020 LOS ANGELES CHARGERS COACHES

**Head Coach:** Anthony Lynn **Defensive Coordinator:** Gus Bradley

Offensive Coordinator: Shane Steichen

Assistant Special Teams: Keith Burns Senior Coaching Assistant: Chris Caminiti Offensive Line: James Campen

**Assistant Offensive Line:** David Diaz-Infante **Assistant Defensive Line:** La'Roi Glover

Quarterbacks: Pep Hamilton

**Assistant Defensive Backs:** Addison Lynch **Alex G. Spanos Coaching Fellow:** Tevin McDonald

Wide Receivers: Phil McGeoghan

Defensive Backs: Ron Milus
Quality Control/Defense: Ryan Milus
Running Backs: Mark Ridgley
Tight Ends: Alfredo Roberts
Quality Control/Offense: Seth Ryan
Senior Coaching Assistant: Rip Scherer
Assistant Tight Ends: Dan Shamash
Defensive Line: Giff Smith
Linebackers: Richard Smith
Senior Analyst: George Stewart
Head Strength and Conditioning: John Lo

Head Strength and Conditioning: John Lott Assistant Strength: Jonathan Brooks Assistant Strength: Tyler Judkins

# PRONIINCIATION

Jahleel Addae	jah-LEEL uh-DIE
Nasir Adderley	nah-SEER ADD-er-lee
Michael Badgley	BADGE-lee
Kalen Ballage	bull-AHGE
Cortez Broughton	BROUGHT-un
Bryan Bulaga	buh-LAH-guh
Tevaughn Campbell .	tuh-VAUGHN
Emeke Egbuleeh-M	IEH-keh egg-BOO-leh
Austin Ekeler	ECK-ler
Alohi Gilman	uh-LOW-hee
Cole Mazza	MAHZ-uh
Phil McGeoghan	mc-GAY-ghin
Uchenna Nwosuoo-	CHEN-uh noo-WOE-sue
Donald Parham Jr	par-HAM
Scott Quessenberry .	QWES-sin-bear-ee
Isaac Rochell	ROW-shell
Shane <b>Steichen</b>	STY-kin
Sam <b>Tevi</b>	TEH-vee

# 2020 TRANSACTIONS BY DATE

- March 13 Designated TE Hunter Henry as franchise player (non-exclusive). Released LB Thomas Davis Sr., and NT Brandon Mebane.
- March 16 Signed RB Austin Ekeler to contract extension. Extended qualifying offer to CB Michael Davis. Extended exclusive rights tenders to DE Isaac Rochell and T Trent Scott.
- March 18 Traded T Russell Okung to Carolina for G Trai Turner.
- March 30 Signed WR Darius Jennings.
- March 31 Signed T Bryan Bulaga, CB Chris Harris Jr., DT Linval Joseph and LB Nick Vigil.
- April 9 Re-signed CB Michael Davis.
- April 14 Signed T Storm Norton and TE Donald Parham Jr.
- April 16 TE Hunter Henry signed non-exclusive franchise tag.
- April 21 Re-signed DE Isaac Rochell and T Trent Scott.
- April 27 Traded 2020 second-round (No. 37) and third-round (No. 71) selections to New England for 2020 first-round (No. 23) selection.
- April 30 Signed LB Asmar Bilal, RB Darius Bradwell, CB John Brannon, LB Cole Christiansen, WR Jeff Cotton, G Josh Dunlop, NT Breiden Fehoko, DE Joe Gaziano, G Nate Gilliam, FB Bobby Holly, DE Jessie Lemonier, CB Kevin McGill, FB Gabe Nabers, T Ryan Roberts, WR Dalton Schoen, DT TJ Smith and CB Donte Vaudhn.
- May 4 Signed LB Romeo Finley and TE Jared Rice.
- May 5 Signed RB Derrick Gore.
- May 20 Signed G Ryan Groy.
- June 2 Signed NT Damion Square.
- July 26 Signed S Alohi Gilman, QB Justin Herbert, WR KJ Hill, RB Joshua Kelley and WR Joe Reed.
- July 30 Signed LB Kenneth Murray Jr.
- Aug. 1 Signed DE Joey Bosa to contract extension. Waived DT P.J. Johnson, G Koda Martin, WR Andre Patton, TE Jared Rice, S Roderic Teamer and TE Andrew Vollert.
- Sept. 5 Signed WR Keenan Allen to contract extension. Placed S Derwin James Jr., on Reserve/Injured. Released G Ryan Groy, WR Darius Jennings and C/G Cole Toner. Waived LB Asmar Bilal, RB Darius Bradwell, CB John Brannon, LB Cole Christiansen, WR Jeff Cotton, G Josh Dunlop, NT Breiden Fehoko, LB Romeo Finley, DE Joe Gaziano, G Nate Gilliam. RB Derrick Gore, FB Bobby Holly, LB Malik Jefferson, WR Tyron Johnson, DE Jessie Lemonier, CB Kevin McGill, DB Quenton Meeks, FB Gabe Nabers, T Ryan Roberts, WR Dalton Schoen, T Trent Scott, DT TJ Smith and CB Donte Vaughn.
- Sept. 6 Signed LB Asmar Bilal, RB Darius Bradwell, CB John Brannon, LB Cole Christiansen, WR Jeff Cotton, NT Breiden Fehoko, G Nate Gilliam, G Ryan Groy, WR Tyron Johnson, DE Jessie Lemonier, DB Quenton Meeks, FB Gabe Nabers, DT TJ Smith, C/G Cole Toner and CB Donte Vaughn to practice squad.
- Sept. 12 Activated G Ryan Groy and FB Gabe Nabers from practice squad.
- Sept. 14 Reverted G Ryan Groy and FB Gabe Nabers to practice squad.
- Sept. 15 Signed LB Asmar Bilal to active roster.
  Placed LB Drue Tranquill on Reserve/
  Injured.

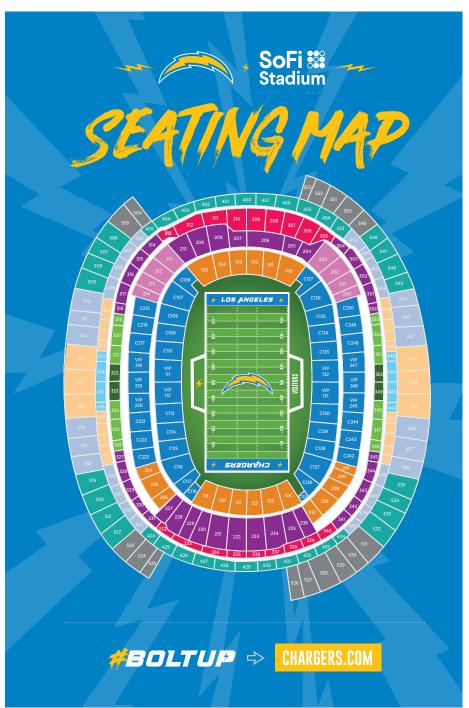
- Sept. 16 Signed LB Malik Jefferson to practice squad.
- Sept. 17 Signed FB Gabe Nabers to active roster.
  Placed C Mike Pouncey on Reserve/
  Injured.
- Sept. 18 Signed RB Troymaine Pope to practice squad.
- Sept. 19 Activated RB Darius Bradwell from practice squad.
- Sept. 21 Reverted RB Darius Bradwell to practice squad.
- Sept. 22 Released DE Joe Gaziano from practice squad.
- Sept. 24 Signed S Jahleel Addae to practice squad. Sept. 26 Signed G Ryan Groy, LB Malik Jefferson
- and DE Jessie Lemonier to active roster.

  Placed LB Asmar Bilal, DE Melvin Ingram
  III and DT Justin Jones on Reserve/Injured.

  Activated S Jahleel Addae and RB Darius
  Bradwell from practice squad.
- Sept. 28 Reverted S Jahleel Addae and RB Darius Bradwell to practice squad.
- Sept. 29 Signed S Jahleel Addae to active roster. Placed CB Chris Harris Jr. on Reserve/Injured. Signed DE Joe Gaziano to practice squad.
- Sept. 30 Signed LB B.J. Bello to practice squad.
- Oct. 1 Signed G Ryan Hunter to practice squad.
  Oct. 3 Activated WR Tyron Johnson and C/0
- Oct. 3 Activated WR Tyron Johnson and C/G Cole Toner from practice squad.
- Oct. 5 Reverted WR Tyron Johnson and C/G Cole Toner to practice squad.
- Oct. 8 Signed DT Lee Autry to practice squad.
- Oct. 9 Signed WR Tyron Johnson to active roster.
  Placed RB Austin Ekeler on Reserve/
  Injured. Signed RB Kalen Ballage to
  practice squad.
- Oct. 12 Activated DE Joe Gaziano and RB Troymaine Pope from practice squad.
- Oct. 13 Reverted DE Joe Gaziano and RB Troymaine Pope to practice squad.
- Oct. 19 Transitioned DE Melvin Ingram III and DT Justin Jones to Reserve/Injured; Designated for Return.
- Oct. 24 Activated DE Melvin Ingram III and DT Justin Jones from Reserve/Injured; Designated for Return. Waived DE Jessie Lemonier and WR Jason Moore Jr. Activated RB Troymaine Pope from practice squad.
- Oct. 26 Reverted RB Troymaine Pope to practice
- Oct. 27 Signed DE Jason Lemonier and WR Jason Moore Jr., to the practice squad. Released DT Lee Autry from practice squad.
- Oct. 29 Placed TE Virgil Green on Reserve/Injured. Placed G Ryan Groy on Reserve/Injured and Reserve/COVID-19.
- Oct. 30 Placed T Trey Pipkins III on Reserve/ COVID-19.
- Oct. 31 Signed RB Troymaine Pope and C/G Cole Toner to active roster. Activated T Trey Pipkins III from Reserve/COVID-19. Activated WR Jason Moore Jr. from practice squad. Signed TE Matt Sokol to practice squad.
- Nov. 2 Traded DB Desmond King II to Tennessee for 2021 sixth-round selection. Reverted WR Jason Moore Jr. to practice squad.
- Nov. 7 Signed DE Jessie Lemonier to active roster. Placed CB Brandon Facyson on Reserve/COVID-19. Activated RB Kalen Ballage and DB Quenton Meeks from practice squad. Signed S Jaylen Watkins to practice squad.

- Nov. 9 Reverted RB Kalen Ballage and DB Quenton Meeks to practice squad.
- Nov. 14 Signed RB Kalen Ballage to active roster.
  Placed RB Justin Jackson on Reserve/
  Injured. Activated DB Quenton Meeks from
  practice squad.
- Nov. 16 Reverted DB Quenton Meeks to practice squad. Signed RB Derrick Gore and WR John Hurst to practice squad.
- Nov. 18 Transitioned LB Asmar Bilal and CB Chris Harris Jr. to Reserve/Injured; Designated for Return.
- Nov. 21 Placed LB Kyzir White on Reserve/
  COVID-19. Activated LB B.J. Bello, LB Cole
  Christiansen and S Jaylen Watkins from
  practice squad.
- Nov. 23 Reverted LB B.J. Bello, LB Cole Christiansen and S Jaylen Watkins to practice squad.
- Nov. 25 Activated CB Brandon Facyson from Reserve/COVID-19 and given exempt status by Commissioner. Transitioned RB Austin Ekeler to Reserve/Injured; Designated for Return.
- Nov. 26 Released DB Quenton Meeks from practice squad.
- Nov. 27 Activated CB Chris Harris Jr. from Reserve/
  Injured; Designated for Return. Activated
  CB Brandon Facyson from exempt status.
  Placed DE Melvin Ingram III on Reserve/
  Injured.
- Nov. 28 Activated Austin Ekeler from Reserve/
  Injured; Designated for Return. Waived DE
  Jessie Lemonier. Activated LB B.J. Bello,
  LB Cole Christiansen and NT Breiden
  Fehoko from practice squad.
- Nov. 30 Reverted LB B.J. Bello, LB Cole Christiansen and NT Breiden Fehoko to practice squad.

# **MEDIA INFORMATION**



**GAME-DAY MEDIA PARKING:** Media attending Chargers home games have been assigned reserved areas to park at SoFi Stadium. Please refer to the map on the back of your assigned parking permit. Media must park in the assigned area and display parking permits at all times. As a reminder, parking is limited and is being provided as a courtesy.

**MEDIA ENTRANCE:** All credentialed media must enter through SE Media Gate and are subject to search procedures. Please be prepared to open all cases and bags for inspection by stadium security personnel. All items will be inspected and tagged for security purposes. Please make sure bags are identifiable and limit carry-in items to only what is necessary. Remove any security tags from prior games.

# **PRESS WILL CALL**

Press Will Call is located at the SE Media Gate between entries 10 & 11.

### **PRESS BOX**

The press box is located on Level 7 in the SW corner of the stadium. The press box is equipped with wireless internet. Contact the Chargers' communications staff for additional support.

# **CHARGERS.COM AND CHARGERS.COM/MEDIA**

Chargers.com features the latest news on the Los Angeles Chargers, including player features. The site also includes player bios, rosters, the depth chart, transactions and more. It is the quickest and easiest way to find the latest information on the Los Angeles Chargers.

Chargers.com/media is available to assist media with coverage leading up to each game of the 2020 season. The media site contains a digital copy of the 2020 Los Angeles Chargers Media Guide, game releases, news releases, credential request forms and transcripts. Credential requests must be submitted by the sports director, sports editor or photo editor to be considered. The site is password protected and can be accessed with chargersmedia.

	LOS ANGELES CHARGERS COMMUNICA	ATIONS CONTA	ICTS
NAME	TITLE	CELL PHONE	EMAIL
Josh Rupprecht	Vice President, Communications	310.694.6122	Josh.Rupprecht@chargers.nfl.com
Jennifer Rojas	Senior Manager, Corporate Communications & Alumni Affairs	858.229.1958	Jennifer.Rojas@chargers.nfl.com
Jamaal LaFrance	Senior Manager, Communications	858.353.3556	Jamaal.LaFrance@chargers.nfl.com
<b>Brock Anderson</b>	Coordinator, Football Communications	720.472.0465	Brock.Anderson@chargers.nfl.com
<b>Danny Markino</b>	Coordinator, Football Communications	330.806.3950	Danny.Markino@chargers.nfl.com
Lauren Meyer	Coordinator, Corporate Communications & Alumni Affairs	760.519.4494	Lauren.Meyer@chargers.nfl.com
Ana Spanos	Coordinator, Corporate Communications & Alumni Affairs	209.990.2700	Ana. Spanos@chargers.nfl.com



# **ALL-TIME SERIES HISTORY**

		R	EGULAR S	SEASON				POSTSEA	SON		PRE	SEASO	IN
Franchise W	L	т	Pct.	PF	PA	w	L	Pct.	PF	PA	w	L	т
Arizona Cardinals <sup>1</sup> 10	4	0	.714	367	277	0	0	_			14	11	0
Atlanta Falcons 2	8	0	.200	130	213	0	0	_			4	2	0
Baltimore Ravens5	7	0	.417	236	253	1	0	1.000	23	17	0	0	0
Buffalo Bills 24	11	2	.686	916	636	1	2	.333	27	57	0	1	0
Carolina Panthers1	6	0	.143	109	168	0	0	_			0	0	0
Chicago Bears 6	7	0	.462	249	220	0	0	_			4	3	0
Cincinnati Bengals21	14	0	.600	830	756	1	1	.500	34	37	0	0	0
Cleveland Browns <sup>2</sup> 17	9	1	.648	650	512	0	0	_			1	0	1_
Dallas Cowboys 5	6	0	.455	261	256	0	0	_			9	7	0
Denver Broncos 52	68	1	.433	2,603	2,577	0	1	.000	17	24	5	2	0
Detroit Lions 7	5	0	.583	254	263	0	0	_			0	1	0
Green Bay Packers 2	10	0	.167	212	353	0	0	_			2	1	1
Houston Texans 5	2	0	.714	184	127	0	0	_			1	0	0
Indianapolis Colts <sup>3</sup> 17	10	0	.630	646	473	2	1	.667	71	76	2	2	0
Jacksonville Jaguars9	3	0	.750	375	217	0	0	-			0	0	0
Kansas City Chiefs <sup>4</sup> 55	64	1	.462	2,421	2,664	1	0	1.000	17	0	5	2	0
Las Vegas Raiders⁵ 54	65	2	.454	2,622	2,644	0	1	.000	27	34	7	7	0
Los Angeles Rams <sup>6</sup> 5	7	0	.417	313	325	0	0	_			19	18	0
Miami Dolphins	17	0	.452	696	685	2	2	.500	76	124	3	1	0
Minnesota Vikings 6	7	0	.462	310	318	0	0	_			3	11	1_
New England Patriots <sup>7</sup>	22	2	.389	747	904	1	3	.250	112	96	5	2	0
New Orleans Saints 7	6	0	.538	350	264	0	0	_			4	5	0
New York Giants 7	5	0	.583	319	281	0	0	-			5	3	0
New York Jets <sup>8</sup>	12	1	.657	1,030	733	0	2	.000	31	37	4	2	1_
Philadelphia Eagles 7	5	0	.583	235	242	0	0	_			3	1	0
Pittsburgh Steelers 8	23	0	.258	575	797	2	1	.667	72	76	1	2	0
San Francisco 49ers 8	6	0	.571	323	374	0	1	.000	26	49	22	26	0
Seattle Seahawks25	26	0	.490	1,067	1,066	0	0				5	12	0
Tampa Bay Buccaneers 8	4	0	.667	331	250	0	0	_			0	0	0
Tennessee Titans <sup>9</sup> 27	15	1	.643	1,108	944	1	3	.250	50	57	7	3	0
Washington Football Team <sup>10</sup> 4	7	0	.364	239	268	0	0				1	0	0
ALL-TIME TOTALS 455	461	11	.497	20,708	20,060	12	18	.400	583	684	136	125	4

Note: Prior to 1972, tie games were not included in winning percentage.

<sup>1-</sup>Known as St. Louis Cardinals (1960-87) and Phoenix Cardinals (1988-93)

<sup>2–</sup>Did not play from 1996-98 after relocation to Baltimore, but rejoined as an expansion franchise in 1999

<sup>3-</sup>Known as Baltimore Colts (1960-83)

<sup>4–</sup>Known as Dallas Texans (1960-62)

<sup>5–</sup>Known Los Angeles Rams (1960-94 and 2016-present) and St. Louis Rams (1995-2015)

<sup>6-</sup>Known as Boston Patriots (1960-70)

<sup>7-</sup>Known as Titans of New York (1960-62)

<sup>8-</sup>Known as Oakland Raiders (1960-81 and 1995-present) and Los Angeles Raiders (1982-94)

<sup>9-</sup>Known as Houston Oilers (1960-96) and Tennessee Oilers (1997-98)

<sup>10-</sup>Known as Washington Redskins (1960-2019)

# **CHARGERS RECORD WHEN**

	-	2020 Seaso	-		17-Presen	-		00-Prese	
	Home	Road	Overall	Home	Road	Overall	Home	Road	Overa
Overall	2-3	1-5	3-8	14-15	15-15	29-30	93-72	72-94	165-16
On Grass	0-0	0-3	0-3	12-12	9-11	21-23	91-69	51-66	142-13
On Artificial Surfaces	2-3	1-2 0-1	3-5	2-3	6-4	8-7	2-3	21-28	23-3 7-
In Indoor Stadiums In Open-Air Stadiums	0-0 2-3	0-i 1-4	0-1 3-7	0-0	1-2	1-2	0-0	7-11	-/ 158-15
When Winning the Coin Toss	2-3 2-2	1-4	3-7	14-15 9-8	14-13 6-6	28-28 15-14	93-72 55-30	65-83 36-44	91-7
When Losing the Coin Toss	2-2 0-1	0-2	0-3	9-6 6-7	9-9	15-14	39-41	36-50	75-9
When Receiving the Opening Kick	1-2	0-2	1-5	7-11	9-10	16-21	48-38	33-49	81-8
vs. Division Opponents*	0-2	0-3	0-3	3-8	4-6	7-14	33-31	25-38	58-6
vs. AFC (since 1970 NFL-AFL merger)	2-2	1-3	3-5	10-12	11-11	21-23	69-55	55-69	124-12
vs. NFC (since 1970 NFL-AFL merger)	0-1	0-2	0-3	4-3	4-4	8-7	24-17	17-25	41-4
In August/September**	0-2	1-0	1-2	2-6	3-3	5-9	20-17	14-21	34-3
In October	1-0	0-2	1-2	4-3	4-4	8-7	23-14	16-29	39-4
In November	1-1	0-3	1-4	4-3	3-5	7-8	22-19	17-23	39-4
In December	0-0	0-0	0-0	4-3	5-3	9-6	26-21	23-20	49-4
In January	0-0	0-0	0-0	0-0	0-0	0-0	2-1	2-1	4-
During Day Games	2-3	1-4	3-7	14-12	13-11	27-23	77-57	60-81	137-13
During Night Games	0-0	0-1	0-1	0-3	2-4	2-7	16-15	12-13	28-2
Outdoor Games with a Temperature < 40° F	0-0	0-0	0-0	0-0	1-1	1-1	0-0	12-12	12-1
Outdoor Games with a Temperature > 80° F	0-0	1-1	1-1	2-4	3-1	5-5	11-11	5-5	15-1
On Thursday	0-0	0-0	0-0	0-0	2-1	2-1	4-1	3-3	7-
On Friday	0-0	0-0	0-0	0-0	0-0	0-0	0-0	1-0	1-
On Saturday	0-0	0-0	0-0	0-1	0-1	0-2	0-3	1-4	1-
On Sunday/Early Games (Before 3 p.m. ET)	0-0	0-2	0-2	1-0	6-6	7-6	1-0	36-45	37-4
On Sunday/Late Afternoon Games (3-6 p.m. ET)	2-3	1-2	3-5	13-12	6-5	19-17	76-56	24-33	100-8
On Sunday/Night Games (After 6 p.m. ET)	0-0	0-0	0-0	0-1	1-0	1-1	8-5	3-4	11-
On Monday	0-0	0-1	0-1	0-1	0-2	0-3	4-7	4-5	8-1
When Scoring First	1-1	0-1	1-2	10-4	7-3	17-7	69-30	40-26	109-5
When Opponent Scores First	1-2	1-4	2-6	4-11	8-12	12-23	24-42	32-68	56-11
In Overtime Games	0-1	0-1	0-2	1-1	0-2	1-3	4-5	5-11	9-1
When Leading after First Quarter	2-1	0-2	2-3	10-4	4-4	14-8	66-20	31-21	97-4
When Leading at Halftime	2-2	0-3	2-5	13-5	10-5	23-10	72-22	48-26	120-4
When Leading after Third Quarter	2-1	0-3	2-4	14-3	10-4	24-7	81-17	48-25	129-4
When Trailing after First Quarter	0-2	1-3	1-5	2-11	7-10	9-21	12-42	24-49	36-9
When Trailing at Halftime	0-1	1-2	1-3	0-10	5-9	5-19	12-44	20-63	32-10
When Trailing after Third Quarter When Tied at Halftime	0-2 0-0	1-2 0-0	1-4 0-0	0-12 1-0	5-9 0-1	5-21 1-1	9-54 9-6	18-63 4-6	27-11 13-1
When Tied at Hailtime When Tied after the Third Quarter	0-0	0-0	0-0	0-0	0-1	0-2	9-6 3-1	4-6 6-6	9.
When Chargers had 100-yard Rusher	0-0	0-0	0-0	1-0	4-2	5-2	32-4	32-10	64-1
When Chargers had 100-yard Rusher When Chargers had 100-yard Receiver	2-2	0-0	2-3	9-9	5-3	14-12	39-24	25-27	64-
When Chargers had 300-yard Receiver	2-2	0-1	2-3	8-11	4-2	12-13	26-22	20-23	46-4
When Opponent had 100-yard Rusher	1-0	0-1	1-1	5-4	2-4	7-8	7-16	12-26	19-4
When Opponent had 100-yard Receiver	0-0	0-2	0-2	3-2	1-4	4-6	27-23	14-36	41-5
When Opponent had 300-yard Passer	0-1	0-2	0-3	0-2	0-5	0-7	19-12	7-30	26-4
With a Positive Turnover Margin	1-0	1-2	2-2	8-0	11-3	19-3	59-9	46-17	105-2
With a Negative Turnover Margin	0-2	0-2	0-4	1-11	1-7	2-18	14-48	15-57	29-10
With an Even Turnover Margin	1-1	0-1	1-2	5-4	3-5	8-9	18-15	11-20	29-3
With a +3 or higher Turnover Margin	0-0	0-0	0-0	2-0	1-0	3-0	14-1	12-1	26-
With a +2 Turnover Margin	0-0	1-1	1-1	3-0	3-1	6-1	26-2	13-5	39-
With a +1 Turnover Margin	1-0	0-1	1-1	3-0	7-2	10-2	19-7	21-11	40-1
With a -1 Turnover Margin	0-1	0-2	0-3	0-3	0-5	0-8	11-18	9-26	20-4
With a -2 Turnover Margin	0-0	0-0	0-0	1-4	1-0	2-4	3-13	5-15	8-2
With a -3 or lower Turnover Margin	0-1	0-0	0-1	0-4	0-2	0-6	2-16	1-16	3-3
When Recording O Takeaways	0-2	0-0	0-2	3-8	2-3	5-11	9-26	9-30	18-5
When Recording 1 Takeaway	2-1	0-4	2-5	5-6	4-7	9-13	30-27	25-34	55-6
When Recording 2-plus Takeaways	0-0	1-1	1-1	6-1	9-5	15-6	54-19	38-30	92-4
When Recording O Giveaways	1-0	1-1	2-1	9-2	8-1	17-3	36-7	34-7	70-1
When Recording 1 Giveaway	1-2	0-2	1-4	4-4	5-5	9-9	32-15	18-27	50-4
When Recording 2-plus Giveaways	0-1	0-2	0-3	1-9	2-9	3-18	24-51	22-58	45-11
When Recording 0 Interceptions	1-2	0-1	1-3	5-10	3-4	8-14	23-40	17-44	40-8
When Recording 1 Interception	1-0	1-4	2-4	7-4	8-9	15-13	34-23	33-40	67-6
When Recording 2-plus Interceptions	0-0	0-0	0-0	2-0	4-2	6-2	36-8	22-10	58-1
When Throwing 0 Interceptions	2-1	1-1	3-2	10-5	9-3	19-8	51-16	43-22	94-3
When Throwing 1 Interception	0-2	0-3	0-5	4-3	4-8	8-11	29-25	20-39	49-6
When Throwing 2-plus Interceptions	0-0	0-1	0-1	0-7	2-4	2-11	13-31	9-33	22-6
When Recovering 0 Fumbles	1-2	0-3	1-5	8-11	9-11	17-22	41-45	37-59	78-10
When Recovering 1 Fumble	1-1	1-2	2-3	5-4	4-4	9-8	44-22	25-28	69-5
When Recovering 2-plus Fumbles	0-0	0-0	0-0	1-0	2-0	3-0	8-5	10-7	18-1
When Losing 0 Fumbles	1-1	1-4	2-5	11-6	13-8	24-14	55-34	52-37	107-7
When Losing 1 Fumble	1-1	0-1	1-2	3-7	1-6	4-13	31-25	15-38	46-6
When Losing 2-plus Fumbles	0-1	0-0	0-1	0-2	1-1	1-3	6-14	5-19	11-3

Note: Home and Road indicate status as home or road team even in neutral site and international games.

\*All games against divisional opponents from AFL West and AFC West (with exception of 1982 strike-shortened year): Cincinnati Bengals (1968-69), Dallas Texans (1960-62), Denver Broncos (1960-present), Kansas City Chiefs (1963-present), Los Angeles Raiders (1982-94), Oakland Raiders (1960-81 and 1995-present), Seattle Seahawks (1977-2001) and Tampa Bay Buccaneers (1976).

\*\*Had one August regular-season game in team history, a 41-7 road loss to the New England Patriots on Aug. 31, 1997.

Regular season games only

#### **RUSHING**

# **200 Yards Rushing, Individual**

CHARGERS - LaDainian Tomlinson, Dec. 28, 2003, vs. Oakland (243 yards) OPPONENT - Adrian Peterson, Nov. 4, 2007, at Minnesota (296 yards)

# 100 Yards Rushing, Individual

CHARGERS — Austin Ekeler, Dec. 8, 2019, at Jacksonville (101 yards)
OPPONENT — James Robinson, Oct. 25, 2020, vs. Jacksonville (119 va James Robinson, Oct. 25, 2020, vs. Jacksonville (119 yards)

100 Yards Rushing, One Half, Individual
CHARGERS — Melvin Gordon, Oct. 29, 2017, at New England (113 yards in first half) CHARGERS -OPPONENT -Marlon Mack, Sept. 8, 2019, vs. Colts (153 yards in second half)

#### **Two 100-Yard Rushers**

CHARGERS — Darren Sproles (122 yards) and LaDainian Tomlinson (116 yards), Dec. 16, 2007, vs. Detroit

OPPONENT -Frank Gore (158 yards) and Colin Kaepernick (151 yards), Dec. 20, 2014, at San Francisco

# Four Touchdowns Rushing, Individual

CHARGERS - LaDainian Tomlinson, Oct. 14, 2007, vs. Oakland (3, 27, 13, 41 yards)

OPPONENT -Never

# **Three Touchdowns Rushing, Individual**

CHARGERS - Melvin Gordon, Oct. 15, 2018, at Cleveland (4, 10, 11 yards) OPPONENT – Darrel Young, Nov. 3, 2013, at Washington (1, 1, 4 yards)

# Two Touchdowns Rushing, Individual

CHARGERS — OPPONENT — Melvin Gordon, Dec. 22, 2019, vs. Oakland (1, 1 yards) Mike Boone, Dec. 15, 2019, vs. Minnesota (8, 2 yards)

# **500 Yards Passing, Individual**

CHARGERS -OPPONENT -Philip Rivers, Oct. 18, 2015, at Green Bay (503 yards)

Never

# **400 Yards Passing, Individual**

CHARGERS — Philip Rivers, Nov. 18, 2018, vs. Denver (401 yards)
OPPONENT — Michael Vick, Sept. 15, 2013, at Philadelphia (428 yards)

# **300 Yards Passing, Individual**

CHARGERS — OPPONENT — Justin Herbert, Nov. 29, 2020, at Buffalo (316 yards) Tom Brady, Oct. 4, 2020, at Tampa Bay (369 yards)

# Six Touchdown Passes, Individual

CHARGERS — Dan Fouts, Nov. 22, 1981, at Oakland (12, 15, 29, 4, 5, 6 yards)

OPPONENT -Never

# **Five Touchdown Passes, Individual**

CHARGERS — Drew Brees, Oct. 31, 2004, vs. Oakland (17, 13, 23, 5, 1 yards)
OPPONENT — Tom Brady, Oct. 4, 2020, at Tampa Bay (3, 6, 28, 19, 9 yards)

# Four Touchdown Passes, Individual

CHARGERS - Justin Herbert, Oct. 12, 2020, at New Orleans (17, 4, 3, 64 yards) OPPONENT - Patrick Mahomes, Sept. 9, 2018, vs. Kansas City (58, 1, 36, 1

vards)

### Three Touchdown Passes, Individual

CHARGERS – Justin Herbert, Nov. 22, 2020, vs. N.Y. Jets (39, 2, 13 yards)
OPPONENT – Drew Lock, Nov. 1, 2020, at Denver (9. 40. 1 vards)

Drew Lock, Nov. 1, 2020, at Denver (9, 40, 1 yards)

# Six Interceptions Thrown, Individual

CHARGERS — Ed Luther, Oct. 31, 1983, vs. Washington OPPONENT — Peyton Manning, Nov. 11, 2007, vs. Indiar

Peyton Manning, Nov. 11, 2007, vs. Indianapolis

# **Five Interceptions Thrown, Individual**

CHARGERS - Craig Whelihan, Dec. 13, 1998, at Seattle OPPONENT -Nathan Peterman, Nov. 19, 2017, vs. Buffalo

# Four Interceptions Thrown, Individual

CHARGERS - Philip Rivers, Nov. 18, 2019, vs. Kansas City OPPONENT - Nathan Peterman, Nov. 19, 2017, vs. Buffalo

#### **RECEIVING**

# 10 or More Receptions, Individual

CHARGERS - Keenan Allen, Nov. 22, 2020, vs. N.Y. Jets (16 receptions) OPPONENT -Robert Woods, Sept. 23, 2018, at L.A. Rams (10 receptions)

# 200 Yards Receiving, Individual

CHARGERS – Malcom Floyd, Oct. 10, 2010, at Oakland (213 yards)
OPPONENT – Chad Johnson, Nov. 12, 2006, at Cincinnati (260 yards)

# 100 Yards Receiving, Individual

CHARGERS – Keenan Allen, Nov. 22, 2020, vs. N.Y. Jets (145 yards; OPPONENT – Mike Evans, Oct. 4, 2020, at Tampa Bay (122 yards) Keenan Allen, Nov. 22, 2020, vs. N.Y. Jets (145 yards)

#### 100 Yards Receiving, One Half, Individual

CHARGERS — Keenan Allen, Nov. 22, 2020, vs. N.Y. Jets (108 yards in 1st half)
OPPONENT — Antonio Brown, Dec. 2, 2018. at Pit. (117 vards in 1st half) Antonio Brown, Dec. 2, 2018, at Pit. (117 yards in 1st half)

# **Two 100-Yard Receivers**

CHARGERS - Keenan Allen (108 yards) and Melvin Gordon (102 yards), Sept. 9, 2018, vs. Kansas City

Emmanuel Sanders (120 yards) and OPPONENT -

Demaryius Thomas (105 yards), Oct. 23, 2014, at Denver

# **Five Touchdown Receptions, Individual**

CHARGERS — Kellen Winslow, Nov. 22, 1981, at Oakland (15, 29, 4, 5, 3 yards)
OPPONENT — Never

Four Touchdown Receptions, Individual
CHARGERS — Kellen Winslow, Nov. 22, 1981, at Oakland (15, 29, 4, 5, 3 yards) CHARGERS -OPPONENT -Daryl Turner, Sept. 15, 1985, vs. Seattle (34, 15, 30, 7 yards)

# **Three Touchdown Receptions, Individual**

CHARGERS — Danny Woodhead, Dec. 20, 2015, vs. Miami (20, 9, 9 yards) OPPONENT – Emmanuel Sanders, Oct. 23, 2014, at Denver (2, 31, 3 yards)

#### Two Touchdown Receptions, Individual

CHARGERS — Mike Williams, Oct. 12, 2020, at New Orleans (4, 64 yards)
OPPONENT — Courtland Sutton, Dec. 1, 2019, at Denver (26, 5 yards)

# **COMBINATION**

# 100 Yards Rushing and Receiving, Individual

Austin Ekeler, Dec. 8, 2019, at Jacksonville CHARGERS -(101 yards rushing, 112 yards receiving) Essex Johnson, Sept. 30, 1973, vs. Cincinnati OPPONENT -(121 yards rushing, 116 yards receiving)

300-Yard Passer, 100-Yard Rusher and 100-Yard Receiver CHARGERS - Philip Rivers (314 yards passing), Austin Ekeler (101 yards rushing) and Austin Ekeler (112 yards receiving), Dec. 8, 2019, at Jacksonville

OPPONENT - Tom Brady (369 yards passing), Ronald Jones II (111 yards rushing) and Mike Evans (122 yards receiving), Oct. 4, 2020, at Tampa Bay

# **INTERCEPTIONS**

# Four Interceptions, Individual

Never

CHARGERS — OPPONENT — Kwamie Lassiter, Dec., 17, 1998, at Arizona

# Three Interceptions, Individual

CHARGERS — Antonio Cromartie, Nov. 11, 2007, vs. Indianapolis
OPPONENT — Kwamie Lassiter. Dec.. 17 1998 at Arizona

# Two Interceptions, Individual

CHARGERS — Desmond King, Oct 15, 2018, at Cleveland OPPONENT — Erik Harris, Nov. 7, 2019, at Oakland

# **Interception Returned for Touchdown**

CHARGERS — Tevaughn Campbell, Nov. 22, 2020, vs. N.Y. Jets

(6 yards; Joe Flacco, passer) OPPONENT - Erik Harris, Nov. 7, 2019, at Oakland (56 yards; Philip Rivers, passer)

#### **SACKS**

# **Five Sacks, Individual**

CHARGERŚ – Leslie O'Neal, Nov. 16, 1986, vs. Dallas OPPONENT – Never

Three-and-One-Half Sacks, Individual

Four-and-One-Half Sacks, Individual
CHARGERS — Leslie O'Neal, Nov. 16, 1986, vs. Dallas
OPPONENT — Hugh Douglas, Oct. 18, 1998, vs. Philadelphia

#### **Four Sacks, Individual**

CHARGERS — Antwan Barnes, Dec. 18, 2011, vs. Baltimore
OPPONENT — Justin Houston, Dec. 28, 2014, at Kansas Cit Justin Houston, Dec. 28, 2014, at Kansas City

CHARGERS — Kendall Reyes, Dec. 23, 2012, at New York Jets
OPPONENT — Justin Houston, Dec. 28, 2014, at Kansas City

Justin Houston, Dec. 28, 2014, at Kansas City

#### **Three Sacks, Individual**

CHARGERS – Joey Bosa, Nov. 29, 2020, at Buffalo OPPONENT – Dee Ford, Dec. 13, 2015, at Kansas City

# Two-and-One-Half Sacks, Individual

CHARGERS — Joey Bosa, Nov. 29, 2020, at Buffalo OPPONENT — Clelin Ferrell, Nov. 7, 2019, at Oakland

#### Two Sacks, Individual

CHARGERS - Joey Bosa, Nov. 29, 2020, at Buffalo OPPONENT — Derek Wolfe, Dec. 1, 2019, at Denver

# **TOUCHDOWNS**

# **Five Touchdowns, Individual**

CHARGERS - Kellen Winslow, Nov. 22, 1981, at Oakland (15-, 29-, 4-, 5-, 3-yard receptions)

OPPONENT - Never

#### Four Touchdowns, Individual

CHARGERS -Danny Woodhead, Dec. 20, 2015, vs. Miami (2-yard run; 20-, 9-, 9-yard receptions) OPPONENT - Harvey Williams, Nov. 16, 1997, vs. Oakland

(1-, 1-yard runs; 8-, 32-yard receptions)

#### **Three Touchdowns, Individual**

CHARGERS - Austin Ekeler, Sept. 8, 2019, vs. Colts (1-, 55-yard receptions; 7-yard run)

OPPONENT - Tyreek Hill, Sept. 9, 2018, vs. Kansas City

(91-yard punt return; 58-, 1-yard receptions)

# **FIELD GOALS/PATs**

# **Six Field Goals Made, Individual**

CHARGERS - Greg Davis, Oct. 5, 1997, at Oakland (30, 22, 38, 43, 33, 33 yards)

OPPONENT - Phil Dawson, Nov. 5, 2006, vs. Cleveland (37, 20, 42, 30, 36, 35 yards)

# **Five Field Goals Made, Individual**

CHARGERS — Nate Kaeding, Sept. 10, 2012, at Oakland (23, 28, 19, 41, 45 yards)
OPPONENT — Joey Slye, Sept. 27, 2020, vs. Carolina (29, 24, 30, 22, 31 yards)

# **Four Field Goals Made, Individual**

CHARGERS — Michael Badgley, Nov. 3, 2019, vs. G.B. (29, 40, 34, 43 yards)

OPPONENT - Dan Bailey, Dec. 15, 2019, vs. Minnesota (26, 44, 38, 27 yards)

# 50-Yard Field Goal, Individual

CHARGERS – Michael Badgley, Nov. 1, 2020, at Denver (52 yards)
OPPONENT – Jason Sanders, Nov. 15, 2020, at Miami (50 yards)

# **Blocked Field-Goal Attempt**

CHARGERS - Darrell Stuckey, Nov. 23, 2014, vs. St. Louis

(46-yard Greg Zuerlein attempt)

OPPONENT - Dre'Mont Jones, Oct. 6, 2019, vs. Broncos

(48-yard Chase McLaughlin attempt)

# **Two-Point Conversion**

CHARGERS -Keenan Allen (Herbert), Nov. 29, 2020, at Buffalp

OPPONENT -Mecole Hardman (Mahomes), Sept. 20, 2020, vs. Kansas City

# **Point After Touchdown Missed**

CHARGERS Michael Badgley, Nov. 29, 2020, at Buffalo

(First attempt, wide left)

Sam Ficken, Nov. 22, 2020, vs. N.Y. Jets OPPONENT -

(Twice, first and third att.)

# **Blocked Point After Touchdown**

CHARGERS - Isaac Rochell, Sept. 27, 2020, vs. Carolina (J.Slye, first attempt)

OPPONENT -Denico Autry, Dec. 31, 2017, vs. Oakland (Nick Rose, third attempt)

#### **PUNTING**

80-Yard Punt

CHARGERS -Never

OPPONENT -Dustin Colquitt, Dec. 2, 2007, at Kansas City (81 yards)

70-Yard Punt

CHARGERS -Mike Scifres, Sept. 21, 2014, at Buffalo (72 yards) OPPONENT -Kevin Huber, Sept. 13, 2020, at Cincinnati (70 yards)

**60-Yard Punt** 

CHARGERS -Ty Long, Oct. 4, 2020, at Tampa Bay (61 yards)

OPPONENT -Corey Bojorquez, Nov. 29, 2020, at Buffalo (65 yards)

**Blocked Punt** 

CHARGERS — OPPONENT — Jeremiah Attaochu, Sept. 8, 2014, at Arizona (Drew Butler, punter) Henry Anderson, Nov. 22, 2020, vs. N.Y. Jets (Ty Long, punter)

#### 10 or More Punts, Individual

CHARGERS - Drew Kaser, Nov. 12, 2017, at Jacksonville (10 punts for 485 yds) OPPONENT - Chad Stanley, Sept. 15, 2002, vs. Houston (10 punts for 406 yds)

**No Punts** 

CHARGERS – Sept. 29, 2019, at Miami Dolphins OPPONENT – Nov. 7, 1976, vs. Baltimore Colts

# **OTHER SPECIAL TEAMS**

**Kickoff Returned for Touchdown** 

CHARGERS — Michael Spurlock, Dec. 30, 2012, vs. Oakland (99 yards)
OPPONENT — Percy Harvin, Sept. 11, 2011, vs. Minnesota (103 yards)

### **Punt Returned for Touchdown**

CHARGERS – Desmond King, Oct. 6, 2019, vs. Broncos (68 yards)
OPPONENT – Tyreek Hill, Sept. 9, 2018, vs. Kansas City (91 yards)

# **Blocked Punt Returned for Touchdown**

CHARGERS - Jacob Hester, Oct. 25, 2009, at Kansas City (Recovered in end

zone after Hester blocked Dustin Colquitt punt)

OPPONENT - Daniel Thomas, Oct. 25, 2020, vs. Jacksonville (Recovered own blocked Ty Long punt, returned recovery 16 yards for TD)

### **Recovered Own Onside Kick Attempt**

CHARGERS – Darrell Stuckey, Nov. 18, 2012, at Denver (Nick Novak, kicker)
OPPONENT – Jonathan Grimes, Nov. 27, 2016. at Houston (Nick Novak, kicker) Jonathan Grimes, Nov. 27, 2016, at Houston (Nick Novak, kicker)

# **OTHER DEFENSE**

**Shutout Posted** 

CHARGERS – Oct. 22, 2017, vs. Denver Broncos (21-0 OPPONENT – Nov. 2, 2014, at Miami (37-0 Miami win) Oct. 22, 2017, vs. Denver Broncos (21-0 Chargers win)

# **Fumble Returned for Touchdown**

CHARGERS – Kyle Emanuel, Dec. 30, 2018, at Denver (18 yards)
OPPONENT – Ifeadi Odenigbo, Dec. 15, 2019, vs. Minnesota (56 Ifeadi Odenigbo, Dec. 15, 2019, vs. Minnesota (56 yards)

Safety Scored

CHARGERS - Oct. 13, 2016, vs. Denver (Penalty on Russell Okung in end zone) OPPONENT - Nov. 22, 2020, vs. N.Y. Jets (Ty Long ran OB, back of end zone)

# **MISCELLANEOUS**

**No Penalties** 

CHARGERS - Oct. 9, 2011, at Denver OPPONENT - Dec. 4, 2005, vs. Oakland

# **Game Without Touchdown**

CHARGERS — Dec. 13, 2015, at Kansas City OPPONENT — Oct. 22, 2017, vs. Denver

50 Points, Game

54, Nov. 19, 2017, vs. Buffalo CHARGERS -OPPONENT - 57, Oct. 1, 2000, at St. Louis

40 Points, Game

CHARGERS -OPPONENT -45, Nov. 25, 2018, vs. Arizona 45, Nov. 6, 2011, vs. Green Bay

**600 Yards Total Offense, Game** 

CHARGERS — 661, Dec. 20, 1982, vs. Cincinnati OPPONENT — 614, Oct. 1, 2000 at St. Louis

# **500 Yards Total Offense, Game**

CHARGERS — 525, Dec. 8, 2019, at Jacksonville OPPONENT — 521, Sep. 23, 2018, at Rams

# STANDINGS || CAPTAINS || TIME SPENT IN LEAD

# **2020 NFL STANDINGS**

AFC Ea	st										
Team	W	L	T	Pct.	PF	PA	Home	Road	Div	<b>AFC</b>	NFC
Buf.	8	3	0	.727	299	282	5-1	3-2	4-0	6-2	2-1
Mia.	7	4	0	.636	284	205	3-2	4-2	2-2	4-3	3-1
N.E.	5	6	0	.455	229	255	4-2	1-4	2-1	4-4	1-2
NYJ	0	11	0	.000	152	322	0-6	0-5	0-5	0-9	0-2
AFC No	orth										
Team	W	L	T	Pct.	PF	PA	Home	Road	Div	<b>AFC</b>	NFC
Pit.	10	0	0	1.000	298	174	5-0	5-0	3-0	7-0	3-0
Cle.	8	3	0	.727	265	286	5-1	3-2	2-2	5-3	3-0
Bal.	6	4	0	.600	268	195	2-3	4-1	2-1	4-4	2-0
Cin.	2	8	1	.227	230	289	2-3	0-5-1	0-4	2-6	0-2-1
AFC So	outh										
Team	W	L	T	Pct.	PF	PA	Home	Road	Div	<b>AFC</b>	NFC
Ten.	8	3	0	.727	324	285	4-2	4-1	3-1	6-3	2-0
Ind.	7	4	0	.636	302	253	4-2	3-2	1-2	3-4	4-0
Hou.	4	7	0	.364	268	297	2-3	2-4	2-1	3-5	1-2
Jax.	1	10	0	.091	227	325	1-5	0-5	1-3	1-8	0-2
AFC W	est										
Team	W	L	T	Pct.	PF	PA	Home	Road	Div	<b>AFC</b>	NFC
K.C.	10	1	0	.909	348	238	4-1	6-0	3-1	8-1	2-0
L.V.	6	5	0	.545	292	319	2-3	4-2	3-1	4-3	2-2
Den.	4	7	0	.364	209	298	2-4	2-3	1-2	4-4	0-3
LAC	3	8	0	.273	277	300	2-3	1-5	0-3	3-5	0-3

# **NFC East**

Italli	VV			PCL	FF	PA	поппе	Rodu	DIA	MFC	AFC
NYG	4	7	0	.364	214	253	2-3	2-4	3-2	3-6	1-1
Was.	4	7	0	.364	241	243	3-3	1-4	3-2	3-5	1-2
Phi.	3	7	1	.318	237	277	2-3-1	1-4	2-2	3-4	0-3-1
Dal.	3	8	0	.273	251	359	2-4	1-4	1-3	3-6	0-2

# **NFC North**

Italli	VV			PCL	PF	PA	HOIIIE	Kuau	DIA	HE	AFC
G.B.	8	3	0	.727	349	283	4-1	4-2	3-1	6-2	2-1
Min.	5	6	0	.455	292	305	2-4	3-2	3-1	4-4	1-2
Chi.	5	6	0	.455	216	250	2-3	3-3	1-2	5-4	0-2
Det.	4	7	0	.363	252	328	1-4	3-3	0-3	3-5	1-2

# **NFC South**

Team	W	L	Т	Pct.	PF	PA	Home	Road	Div	NFC	AFC
N.O.	9	2	0	.818	326	225	5-1	4-1	4-0	7-1	2-1
T.B.	7	5	0	.583	344	280	3-3	4-2	2-2	4-4	3-1
Atl.	4	7	0	.364	295	281	2-4	2-3	1-2	2-7	2-0
Car.	4	8	0	.333	280	300	2-4	2-4	1-4	3-6	1-2

# **NFC West**

Team	W	L	T	Pct.	PF	PA	Home	Road	Div	NFC	<b>AFC</b>
Sea.	8	3	0	.727	341	304	5-0	3-3	2-2	6-2	2-1
LAR	7	4	0	.636	263	215	4-1	3-3	1-2	7-2	0-2
Ari.	6	5	0	.545	304	258	3-2	3-3	2-1	4-3	2-2
S.F.	5	6	0	.455	261	254	1-4	4-2	2-2	3-5	2-1

<sup>\*</sup>Clinched Division, First-Round Bye and Home-Field Advantage

# TEAM CAPTAINS

CB Casey Hayward Jr., TE Hunter Henry, DE Melvin Ingram III, C Mike Pouncey and QB Tyrod Taylor were named season-long captains prior to Week 1. After Pouncey was placed on injured reserve on Sept. 17, P Ty Long was selected as a replacement. An additional player is named as an honorary captain by the coaching staff for select games. Below is a list of honorary captains for each game in 2020:

Date		Opponent	Honorary Captain(s)
Sept. 13	at	Cincinnati	WR Keenan Allen
Sept. 20		Kansas City	S Rayshawn Jenkins
Sept. 27		Carolina	TE Hunter Henry
Oct. 4	at	Tampa Bay	NT Linval Joseph
Oct. 12	at	New Orleans	S Rayshawn Jenkins
Oct. 25		Jacksonville	DT Linval Joseph
Nov. 1	at	Denver	None
Nov. 8		Las Vegas	None
Nov. 15	at	Miami	LB Nick Vigil
Nov. 22		N.Y. Jets	None
Nov. 29	at	Buffalo	None
Dec. 6		New England	
Dec. 13		Atlanta	
Dec. 17	at	Las Vegas	
Dec. 27		Denver	
Jan. 3	at	Kansas City	

# TIME SPENT IN THE LEAD

			Time with	Chargers
<b>Date</b>		Opponent Res.	Leading	Trailing
Sept. 13	at	CincinnatiW, 16-13	8:56	35:01
Sept. 20		Kansas City L, 23-20 (OT	) 56:23	0:00
Sept. 27		Carolina L, 21-16	6:03	48:17
Oct. 4	at	Tampa Bay L, 38-31	36:58	13:43
Oct. 12	at	New Orleans L, 30-27 (OT	) 42:53	0:51
Oct. 25		Jacksonville W, 39-29	44:30	8:54
Nov. 1	at	Denver L, 31-30	31:48	23:14
Nov. 8		Las Vegas L, 31-26	1:47	39:51
Nov. 15	at	Miami L, 29-21	0:00	57:54
Nov. 22		N.Y. Jets W, 34-28	48:20	5:45
Nov. 29	at	Buffalo L, 27-17	0:00	57:26
Dec. 6		New England		
Dec. 13		Atlanta		
Dec. 17	at	Las Vegas		
Dec. 27		Denver		
Jan. 3	at	Kansas City		
Season T	otal		.4:37:38	4:50:56
Season A	vera	ge	25:14	26:26

z—Clinched Division and First-Round Bye

y-Clinched Division

x—Clinched Playoff Berth

# **WEEKLY RANKINGS**

# 2020 WEEKLY NEL RANKINGS

			Offense	•	Defense			
Week	Орр.	Total	Rush	Pass	Total	Rush	<b>Pass</b>	
1	at Cin	18	5	23	8	16	5	
2	KC	7	6	12	14	18	12	
3	Car	6	6	8	8	11	9	
4	at TB	6	12	7	19	T-14	25	
5	at NO	12	11	11	19	11	28	
6	BYE	9	12	8	22	9	29	
7	Jax	4	13	5	19	14	23	
8	at Den	2	8	6	18	12	T-21	
9	LV	2	8	5	14	15	16	
10	at Mia	4	9	7	12	16	16	
11	NYJ	3	T-10	3	11	15	12	
12	at Buf	3	T-11	2	12	18	10	
13	NE							
14	Atl							
15	at LV							
16	Den							
17	at KC							
_	ers in 2019	10	<i>2</i> 8	6	6	18	5	
_	ers in 2018	11	15	10	9	9	9	
_	ers in 2017	4	24	1	15	31	3	
_	ers in 2016	14	<i>2</i> 6	8	16	10	20	
_	ers in 2015	9	<b>31</b>	4	20	<i>27</i>	T-14	
_	ers in 2014	18	<i>30</i>	10	9	26	4	
_	ers in 2013	5	13	4	23	12	29	
_	ers in 2012	<b>31</b>	<i>27</i>	24	9	6	18	
_	ers in 2011	6	16	6	16	20	13	
_	ers in 2010	1	15	2	1	4	1	
_	ers in 2009	10	<b>31</b>	5	16	20	11	
_	ers in 2008	11	20	7	25	11	<b>31</b>	
_	ers in 2007	20	7	<i>2</i> 6	14	16	14	
_	ers in 2006	4	2	16	10	7	13	
_	ers in 2005	10	9	12	13	1	<i>2</i> 8	
_	ers in 2004	10	6	16	18	3	<b>31</b>	
_	ers in 2003	14	6	19	27	T-25	21	
Charge	ers in 2002	16	8	22	<i>30</i>	11	<i>32</i>	

# 2020 REGULAR-SEASON RANKINGS

LOS ANGELES CHARGERS (Team)	
<u>Category</u> <u>NFL</u>	<u>AFC</u>
Turnover Margin (-1)	T-10
Points Scored (25.2)	9
Points Allowed (27.3)	13
Total Offense (397.8)	2
Rushing (117.2)T-11	6
Passing (280.6)	2
Total Defense (342.9)	5
vs. Rush (120.5)	8
vs. Pass (222.5)	5
Third-Down Offense (43.75%)	7
Third-Down Defense (40.29%)	5
Red-Zone Offense (57.89%)	12
Red-Zone Defense (61.11%)	7
LOS ANGELES CHARGERS (Individual)	
<u>Category</u> <u>NFL</u>	AFC
Passing	
Passing Rating: Justin Herbert (100.9)11	7
Rating: Justin Herbert (100.9)	7 4
Rating: Justin Herbert (100.9)	-
Rating: Justin Herbert (100.9)	4
Rating: Justin Herbert (100.9)	4
Rating: Justin Herbert (100.9)       .11         Yards: Justin Herbert (3,015)       .9         Touchdowns: Justin Herbert (23)       .T-7         Rushing          Attempts: Joshua Kelley (109)       .27         Yards: Joshua Kelley (346)	4 T-4 14 21
Rating: Justin Herbert (100.9)	4 T-4 14
Rating: Justin Herbert (100.9)	4 T-4 14 21
Rating: Justin Herbert (100.9)       .11         Yards: Justin Herbert (3,015)       .9         Touchdowns: Justin Herbert (23)       .T-7         Rushing	4 T-4 14 21 T-13
Rating: Justin Herbert (100.9)       .11         Yards: Justin Herbert (3,015)       .9         Touchdowns: Justin Herbert (23)       .T-7         Rushing          Attempts: Joshua Kelley (109)       .27         Yards: Joshua Kelley (346)          Touchdowns: Justin Herbert (3)       .T-34         Receiving         Receptions: Keenan Allen (85)       .1         Yards: Keenan Allen (875)       .12	4 T-4 14 21 T-13
Rating: Justin Herbert (100.9)       .11         Yards: Justin Herbert (3,015)       .9         Touchdowns: Justin Herbert (23)       .T-7         Rushing	4 T-4 14 21 T-13
Rating: Justin Herbert (100.9)	4 T-4 14 21 T-13
Rating: Justin Herbert (100.9)       .11         Yards: Justin Herbert (3,015)       .9         Touchdowns: Justin Herbert (23)       .T-7         Rushing	14 21 T-13 1 5 7
Rating: Justin Herbert (100.9)       .11         Yards: Justin Herbert (3,015)       .9         Touchdowns: Justin Herbert (23)       .T-7         Rushing	T-20 T-24
Rating: Justin Herbert (100.9)       .11         Yards: Justin Herbert (3,015)       .9         Touchdowns: Justin Herbert (23)       .T-7         Rushing	T-20 T-24 T-124 T-12
Rating: Justin Herbert (100.9)       .11         Yards: Justin Herbert (3,015)       .9         Touchdowns: Justin Herbert (23)       .T-7         Rushing	T-20 T-24

# OFFENSIVE STARTERS

			WR	WR	TE	LT	LG	С	RG	RT	QB	RB	FB	3WR	2TE
Sept. 13	at	Cin	K.Allen	M.Williams	H.Henry	S.Tevi	F.Lamp	D.Feeney	T.St. Louis	B.Bulaga	T.Taylor	A.Ekeler	_	J.Guyton	_
Sept. 20		KC	K.Allen	_	H.Henry	S.Tevi	F.Lamp	D.Feeney	T.Turner	B.Bulaga	J.Herbert	A.Ekeler	G.Nabers	· –	V.Green
Sept. 27		Car	K.Allen	M.Williams	H.Henry	S.Tevi	F.Lamp	D.Feeney	T.St. Louis	B.Bulaga	J.Herbert	A.Ekeler	-	J.Guyton	_
Oct. 4	at	TB	K.Allen	J.Guyton	H.Henry	S.Tevi	F.Lamp	D.Feeney	R.Groy	T.Pipkins III	J.Herbert	A.Ekeler	-	_	V.Green
Oct. 12	at	NO	K.Allen	_	H.Henry	S.Tevi	F.Lamp	D.Feeney	R.Groy	T.Pipkins III	J.Herbert	J.Jackson	G.Nabers	J.Guyton	_
Oct. 25		Jax	M.Willia	ms —	H.Henry	S.Tevi	F.Lamp	D.Feeney	R.Groy	T.Pipkins III	J.Herbert	J.Jackson	G.Nabers	· –	V.Green
Nov. 1	at	Den	K.Allen	M.Williams	H.Henry	S.Tevi	F.Lamp	D.Feeney	C.Toner	B.Bulaga	J.Herbert	J.Jackson	_	_	D.Parham
Nov. 8		LV	K.Allen	M.Williams	H.Henry	S.Tevi	F.Lamp	D.Feeney	C.Toner	B.Bulaga	J.Herbert	J.Jackson	_	J.Guyton	_
Nov. 15	at	Mia	K.Allen	M.Williams	H.Henry	S.Tevi	F.Lamp	D.Feeney	T.Turner	B.Bulaga	J.Herbert	K.Ballage	_	_	D.Parham
Nov. 22		NYJ	M.Willia	ms —	H.Henry	S.Tevi	F.Lamp	D.Feeney	T.Turner	B.Bulaga	J.Herbert	K.Ballage	S.Anderson (	3TE) —	D.Parham
Nov. 29	at	Buf	K.Allen	M.Williams	H.Henry	S.Tevi	F.Lamp	D.Feeney	T.Turner	T.Pipkins III	J.Herbert	A.Ekeler	_	J.Guyton	_
Dec. 6		NE													
Dec. 13		Atl													
Dec. 17	at	LV													
Dec. 27		Den													
Jan. 3	at	KC													

# **DEFENSIVE STARTERS**

			DE	NT	DT	DE	LB	LB	LB	LCB	RCB	S	S	3CB	<u>3S</u>
Sept. 13	at	Cin	J.Bosa	L.Joseph	J.Jones	M.Ingram	D.Tranquill	K.Murray Jr.	_	M.Davis	C.Hayward	R.Jenkins	D.King II	C.Harris Jr.	_
Sept. 20		KC	J.Bosa	L.Joseph	J.Jones	M.Ingram	K.White	K.Murray Jr.	_	C.Hayward	M.Davis	R.Jenkins	N.Adderley	C.Harris Jr.	_
Sept. 27		Car	J.Bosa	L.Joseph	J.Tillery	U.Nwosu	K.White	K.Murray Jr.	_	M.Davis	C.Hayward	R.Jenkins	N.Adderley	C.Harris Jr.	_
Oct. 4	at	TB	J.Bosa	L.Joseph	J.Tillery	U.Nwosu	K.White	K.Murray Jr.	_	M.Davis	C.Hayward	R.Jenkins	N.Adderley	D.King II	_
Oct. 12	at	NO	I.Rochel	l L.Joseph	J.Tillery	U.Nwosu	K.White	K.Murray Jr.	_	M.Davis	C.Hayward	R.Jenkins	N.Adderley	D.King II	_
Oct. 25		Jax	J.Bosa	L.Joseph	J.Jones	M.Ingram	D.Perryman	K.Murray Jr.	K.White	M.Davis	C.Hayward	R.Jenkins	N.Adderley	_	_
Nov. 1	at	Den	J.Bosa	L.Joseph	J.Tillery	M.Ingram	D.Perryman	K.Murray Jr.	K.White	M.Davis	C.Hayward	R.Jenkins	N.Adderley	_	_
Nov. 8		LV	<b>J.Tillery</b>	L.Joseph	J.Jones	M.Ingram	K.White	K.Murray Jr.	_	M.Davis	C.Hayward	R.Jenkins	N.Adderley	T.Campbell	_
Nov. 15	at	Mia	<b>J.Tillery</b>	L.Joseph	J.Jones	M.Ingram	D.Square (NT)	K.Murray Jr.	K.White	U.Nwosu (DE)	J.Tillery (DT)	R.Jenkins	N.Adderley	I.Rochell (DE)	, —
Nov. 22		NYJ	J.Bosa	L.Joseph	J.Jones	M.Ingram	D.Perryman	K.Murray Jr.	_	M.Davis	C.Hayward	R.Jenkins	N.Adderley	T.Campbell	_
Nov. 29	at	Buf	J.Bosa	L.Joseph	J.Jones	J.Tillery	D.Perryman	K.Murray Jr.	_	M.Davis	T.Campbell	R.Jenkins	N.Adderley	C.Harris Jr.	_
Dec. 6		NE													
Dec. 13		Atl													
Dec. 17	at	LV													
Dec. 27		Den													
Jan. 3	at	KC													

Sept. 13	at	Cincinnati:	Jason Moore, Tevaughn Campbell, Mike Pouncey, Trai Turner, Storm Norton, Donald Parham Jr., Cortez Broughton.
Sept. 20		Kansas City:	Jason Moore, Justin Jackson, Tevaughn Campbell, Storm Norton, Donald Parham Jr., Cortez Broughton.
Sept. 27		Carolina:	Tyrod Taylor, Jason Moore, Justin Jackson, Nick Vigil, Trai Turner, Storm Norton, Donald Parham Jr.
Oct. 4	at	Tampa Bay:	Tyrod Taylor, Joe Reed, Jahleel Addae, Trai Turner, Storm Norton, Bryan Bulaga, Mike Williams.
Oct. 12	at	New Orleans:	Tyrod Taylor, Jason Moore, Joe Reed, Jahleel Addae, Trai Turner, Bryan Bulaga, Joe Gaziano.
Oct. 25		Jacksonville:	Tyrod Taylor, Alohi Gilman, Trai Turner, Storm Norton, Bryan Bulaga, KJ Hill Jr., Cortez Broughton.
Nov. 1	at	Denver:	Tyrod Taylor, Desmond King II, Trai Turner, Storm Norton, Tyron Johnson, Cortez Broughton.
Nov. 8		Las Vegas:	Easton Stick, Troymaine Pope, Trai Turner, Storm Norton, Jesse Lemonier, Joey Bosa.
Nov. 15	at	Miami:	Easton Stick, Tyree St. Louis, Storm Norton, Jessie Lemonier, Joey Bosa.
Nov. 22		N.Y. Jets:	Easton Stick, Emeke Egbule, Tyree St. Louis, Storm Norton, Jessie Lemonier, Cortez Broughton.
Nov. 29	at	Buffalo:	Easton Stick, Casey Hayward Jr., Kalen Ballage, Uchenna Nwosu, Tyree St. Louis, Storm Norton, Cortez Broughton.
Dec. 6		New England:	
Dec. 13		Atlanta:	
Dec. 17	at	Las Vegas:	
Dec. 27		Denver:	
Jan. 3	at	Kansas City:	

# SEASON TOTALS

Name	No.	Name	No.	Name	No.
Storm Norton	10	Jahleel Addae	2	KJ Hill Jr.	1
Trai Turner	7	Joey Bosa	2	Tyron Johnson	1
Cortez Broughton	6	Tevaughn Campbell	2	Desmond King II	1
Tyrod Taylor	6	Justin Jackson	2	Uchenna Nwosu	1
Jason Moore	4	Joe Reed	2	Mike Pouncey	1
Easton Stick	4	Kalen Ballage	1	Troymaine Pope	1
Bryan Bulaga	3	Emeke Egbule	1	Nick Vigil	1
Jesse Lemonier	3	Joe Gaziano	1	Mike Williams	1
Donald Parham Jr.	3	Alohi Gilman	1		
Tyree St. Louis	3	Casey Hayward Jr.	1		

# CHARGERS AND OPPONENT WEEKLY LEADERS

# REGULAR-SEASON WEEKLY LEADERS, LOS ANGELES CHARGERS

			Scoring	Pass Yds.	· Carries	' Rush Yds.	<b>! Catches</b>	· Rec. Yd	S. 1	Tackles (S	olo)	Sacks	
Sept. 13	at	Indianapolis:	M.Badgley 10	T.Taylor	208 A.Ekeler	19 A.Ekeler	84 H.Henry	5 H.Henry	73	C.Hayward Jr.	12 (12)	3 tied with	1.0
Sept. 20		Kansas City:	M.Badgley 8	J.Herbert	J.Kelley	23 ! A.Ekeler	93! K.Allen	7 ! K.Allen	96	K.Murray Jr.	10 (4)	J.Bosa	1.0
Sept. 27		Carolina:	2 tied with 6	J.Herbert	330 A.Ekeler	12 A.Ekeler	59 K.Allen	13 K.Allen	132	K.White	11 (8)	2 tied with	1.0
Oct. 4	at	Tampa Bay:	M.Badgley 7	J.Herbert	290 ! J.Kelley	9  J.Herbert	14! K.Allen	8 ! J.Guyton	72	K.White	10 (8)	None	_
Oct. 12	at	New Orleans:	M.Williams 12	J.Herbert	264 J.Jackson	15 J.Jackson	71. Williams/Jack	son 5 ¦ M.Willian	ns 109 ¦	K.White	15 (10)	2 tied with	1.0
Oct. 25		Jacksonville:	M.Badgley 9	J.Herbert	347 ! J.Kelley	12  J.Herbert	66! K.Allen	10 ! K.Allen	125	R.Jenkins	8 (7)	U.Nwosu	1.5
Nov. 1	at	Denver:	M.Badgley 12	J.Herbert	278 J.Jackson	17 J.Jackson	89 K.Allen	9 M.Willian	ns 99¦	R.Jenkins	7 (6)	2 tied with	1.0
Nov. 8		Las Vegas:	M.Badgley 8	J.Herbert	326 ! K.Ballage	15 ! K.Ballage	69! K.Allen	9 ! K.Allen	103	R.Jenkins	6 (4)	J.Tillery	1.0
Nov. 15	at	Miami:	3 tied with 6	J.Herbert	187 K.Ballage	18 K.Ballage	68 K.Ballage	5 K.Allen	39	N.Adderley	8 (8)	None	_
Nov. 22		N.Y. Jets:	M.Badgley 10	J.Herbert	366 ! K.Ballage	16 ! K.Ballage	44! K.Allen	16 ! K.Allen	145	R.Jenkins	7 (5)	D.Perrymar	า 1.0
Nov. 29	at	Buffalo:	K.Allen 8	J.Herbert	316 A.Ekeler	14 A.Ekeler	44 A.Ekeler	11 A.Ekeler	85	R.Jenkins	11 (8)	J.Bosa	3.0
Dec. 6		New England:		!	!	!	!	!		l		!	
Dec. 13		Atlanta:		i	-	-	i	-	i				
Dec. 17	at	Las Vegas:		!	1	!		!	!	ļ		l	
Dec. 27		Denver:		;	i	-	- ;	- ;	ľ				
Jan. 3	at	Kansas City:		!	!	!	!	!		!		!	
				•						1			

# REGULAR-SEASON WEEKLY LEADERS, OPPONENT

			Scoring	Pass Yds.		· Carries		Rush Yds.		Catches		Rec. Yds.		Tackles (S	olo)	Sacks	
Sept. 13	at	Indianapolis:	R.Bullock 7	J.Burrow	193	J.Mixon	19	J.Mixon	69	A.Green	5	A.Green	51	G.Pratt	12 (7)	2 tied with	1.0
Sept. 20		Kansas City:	H.Butker 9	! P.Mahomes	302	. C.Edwards-Helair	re 10	P.Mahomes	54!	T.Kelce	9	T.Hill		D.Wilson	(- ,	2 tied with	
Sept. 27		Carolina:	J.Slye 15	T.Bridgewate	235	M.Davis	13	M.Davis	46	M.Davis	8	D.Moore	65	S.Thompso	n 13 (8)	2 tied with	1.0
Oct. 4	at	Tampa Bay:	R.Succop 8	! T.Brady	369	R.Jones	20	R.Jones	111!	M.Evans	7	M.Evans	122 !	L.David	11 (10)	2 tied with	1.0
Oct. 12	at	New Orleans:	W.Lutz 12	D.Brees	325	A.Kamara	11	A.Kamara	45 i	E.Sanders	12	E.Sanders	122	C.Jordan	10 (5)	Hendrickso	n 1.5
Oct. 25		Jacksonville:	J.Robinson 14	G.Minshew I	l 173	! J.Robinson	22	J.Robinson	119	J.Robinson	1 4	L.Shenault Jr	: 44 !	J.Schobert	9 (3)	2 tied with	0.5
Nov. 1	at	Denver:	B.McManus 7	D.Lock	248	M.Gordon	8	P.Lindsay	83 i	N.Fant	7	D.Hamilton	82	K.Jackson	12 (8)	2 tied with	1.0
Nov. 8		Las Vegas:	D.Carlson 7	D.Carr	165	J.Jacobs	14	D.Booker	68	D.Waller	5	H.Renfrow	60 !	N.Kwiatkoski	13 (10)	2 tied with	1.0
Nov. 15	at	Miami:	J.Sanders 11	T.Tagovailo	a 169	S.Ahmed	21	S.Ahmed	85 i	J.Grant	4	J.Grant	43	R.Davis	7 (4)	2 tied with	1.0
Nov. 22		N.Y. Jets:	4 tied with 6	J.Flacco	205	F.Gore	15	F.Gore	61	T.Johnson	4	D.Mims	71 !	A.Davis	12 (8)	M.Maye	1.0
Nov. 29	at	Buffalo:	T.Bass 9	i J.Allen	156	D.Singletary	y 11	D.Singletary	y 82 i	S.Diggs	7	G.Davis	79 i	A.Klein	14 (10)	A.Klein	1.5
Dec. 6		New England:		:		!		!	:			!				1	
Dec. 13		Atlanta:		i		i		i	i			i	- 1			i	
Dec. 17	at	Las Vegas:		!		!		l	:			!				! •	
Dec. 27		Denver:		i		i		i	i			i	- 1			i	
Jan. 3	at	Kansas City:		!		!		! !	:			!				1	
Nov. 15 Nov. 22 Nov. 29 Dec. 6 Dec. 13 Dec. 17 Dec. 27	at	Miami: N.Y. Jets: Buffalo: New England: Atlanta: Las Vegas: Denver:	J.Sanders 11 4 tied with 6	T.Tagovailo J.Flacco	169 205	S.Ahmed F.Gore	21 15	S.Ahmed F.Gore	85 61	J.Grant T.Johnson	4 4	J.Grant D.Mims	43 71	R.Davis A.Davis	7 (4) 12 (8)	2 tied with M.Maye	

# REGULAR-SEASON PLAYER PARTICIPATION

2020 Season	1	2	3	4	5	7	8	9	10	11	12	13	14	15	16	17	Season Totals	s
Player	at CIN	KC	CAR	at TB	at NO	JAX	at DEN	LV	at MIA	NYJ	at BUF	NE	ATL	at LV	DEN	at KC		NA
Addae, Jahleel	_ SUB	- s	SUB	INA	INA	SUB	SUB	SUB	SUB	SUB	SUB							2
Adderley, Nasir Allen, Keenan	WR	WR	S WR	S WR	S WR	<b>S</b> SUB	S WR	S WR	S WR	S WR	S WR							0
Anderson, Stephen		SUB	3TE	SUB						11 1 0	0							
Autry, Lee	SUB	SUB	SUB	SUB	PS SUB	PS SUB	SUB	SUB	SUB	SUB	SUB							0
Badgley, Michael Ballage, Kalen	-	_ _	_ _	_ _	PS	PS	PS	SUB	RB	RB	INA							1
Bello, B.J.	_	_	_	PS	PS	PS	PS	PS	PS	SUB	SUB						2 0 0	0
Bilal, Asmar Bosa, Joey	PS DE	SUB <b>DE</b>	IR <b>DE</b>	IR <b>DE</b>	IR SUB	IR <b>DE</b>	IR <b>DE</b>	IR INA	IR INA	IR <b>DE</b>	IR <b>DE</b>							0 2
Bradwell, Darius	PS	SUB	SUB	PS						2 0 0	0							
Brannon, John	PS	PS	PS	PS SUB	PS SUB	PS	PS	PS	PS	PS	PS							0
Broughton, Cortez Bulaga, Bryan	INA <b>RT</b>	INA <b>RT</b>	SUB <b>RT</b>	INA	INA	INA INA	INA <b>RT</b>	SUB <b>RT</b>	SUB <b>RT</b>	INA <b>RT</b>	INA DNP							6 3
Campbell, Tevaughi	n INA	INA	SUB	SUB	SUB	SUB	SUB	CB	SUB	CB	RCB						9 3 0	2
Christiansen, Cole Cotton, Jeff	PS PS	PS PS	PS PS	PS PS	PS PS	PS PS	PS PS	PS PS	PS PS	SUB PS	SUB PS							0
Davis, Michael	LCB	RCB	LCB	LCB	LCB	LCB	LCB	LCB	SUB	LCB	LCB							Ö
Egbule, Emeke	SUB	SUB <b>RB</b>	SUB <b>RB</b>	SUB <b>RB</b>	SUB	SUB	SUB	SUB	SUB	INA	SUB <b>RB</b>							1
Ekeler, Austin Facyson, Brandon	RB SUB	SUB	SUB	SUB	IR SUB	IR SUB	IR SUB	IR COVID	IR COVID	IR COVID								0
Feeney, Dan	С	С	С	С	С	С	C	C	С	С	C							0
Fehoko, Breiden Gaziano, Joe	PS PS	PS PS	PS PS	PS PS	PS INA	PS PS	PS PS	PS PS	PS PS	PS PS	SUB PS							0
Gilliam, Nate	PS	PS	PS	PS	PS	PS	PS	PS	PS	PS	PS						0 0 0	ò
Gilman, Alohi	SUB	SUB	SUB	SUB	SUB	INA	SUB	SUB	SUB	SUB PS	SUB PS							1
Gore, Derrick Green, Virgil	SUB	2TE	SUB	2TE	SUB	2TE	IR	IR	IR	IR	IR							0
Groy, Ryan	DNP	PS	SUB	RG	RG	RG	COVID	COVID	COVID	COVID	COVID						4 3 1	0
Guyton, Jalen Harris Jr., Chris	WR CB	SUB <b>CB</b>	WR CB	<b>WR</b> IR	<b>WR</b> IR	SUB IR	SUB IR	WR IR	SUB IR	SUB IR	WR CB							0
Hayward Jr., Casey		LCB	RCB	RCB	RCB	RCB	RCB	RCB	SÜB	RCB	INA							1
Henry, Hunter	TE	TE	TE	TE	TE	TE	TE	TE	TE	TE	TE							0
Herbert, Justin Hill Jr., KJ	DNP SUB	<b>QB</b> SUB	<b>QB</b> SUB	QB SUB	QB SUB	<b>QB</b> INA	QB SUB	<b>QB</b> SUB	QB SUB	<b>QB</b> SUB	<b>QB</b> SUB							0
Hunter, Ryan	_	_	_	PS							0							
Hurst, John Ingram III, Melvin	DE	DE	IR	IR	IR	DE	DE	DE	DE	PS <b>DE</b>	PS IR							0
Jackson, Justin	SUB	INA	INA	SUB	RB	RB	RB	RB	IR	IR	IR						6 4 0	2
James Jr., Derwin Jefferson, Malik	IR —	IR PS	IR SUB							0								
Jenkins, Rayshawn	S	S	S	S	S	S	S	S	S	S	S						11 11 0	0
Jones, Justin	DT PS	DT PS	IR PS	IR SUB	IR SUB	DT SUB	SUB INA	<b>DT</b> SUB	DT SUB	DT SUB	<b>DT</b> SUB							0
Johnson Jr., Tyron Joseph, Linval	NT	NT	NT	NT	NT	NT	NT	NT	NT	NT	NT							Ó
Kelley, Joshua	SUB	SUB	SUB	SUB	SUB	SUB	SUB	SUB	SUB	SUB	SUB							0
King II, Desmond Lamp, Forest	S LG	SUB <b>LG</b>	SUB <b>LG</b>	CB LG	CB LG	SUB <b>LG</b>	INA <b>LG</b>	LG	LG	LG	LG							1 0
Lemonier, Jesse	PS	PS	SUB	SUB	SUB	_	PS	INA	INA	INA	_						3 0 0	3
Long, Ty Mazza, Cole	SUB SUB	SUB SUB	SUB SUB	SUB SUB	SUB SUB	SUB SUB	SUB SUB	SUB SUB	SUB SUB	SUB SUB	SUB SUB							0
Meeks, Quenton	PS	PS	PS	PS	PS	PS	PS	SUB	SUB	PS	_						2 0 0	0
Moore Jr., Jason Murray Jr., Kenneth	INA L <b>B</b>	INA <b>LB</b>	INA <b>LB</b>	SUB <b>LB</b>	INA <b>LB</b>	LB	SUB <b>LB</b>	PS <b>LB</b>	PS LB	PS <b>LB</b>	PS <b>LB</b>							4
Nabers, Gabe	SUB	FB	SUB	SUB	FB	FB	SUB	SUB	SUB	SUB	SUB						11 3 0	0
Norton, Storm	INA SUB	INA SUB	INA <b>DE</b>	INA <b>DE</b>	SUB <b>DE</b>	INA SUB	INA	INA	INA <b>DE</b>	INA SUB	INA INA							10 1
Nwosu, Uchenna Parham Jr., Donald		INA	INA	SUB	SUB	SUB	SUB 2TE	SUB SUB	2TE	2TE	SUB							3
Perryman, Denzel	SUB	SUB	SUB	SUB	SUB	LB	LB	SUB	SUB	LB	LB							0
Pipkins III, Trey Pope, Troymaine	SUB	SUB PS	SUB PS	RT PS	RT SUB	RT SUB	SUB SUB	SUB INA	SUB SUB	SUB SUB	RT SUB							0
Pouncey, Mike	INA	IR						0 0 0	1									
Quessenberry, Scoti Reed, Joe	t SUB SUB	SUB SUB	SUB SUB	SUB INA	SUB INA	SUB SUB	SUB SUB	SUB SUB	SUB SUB	SUB SUB	SUB SUB							0 2
Rochell, Isaac	SUB	SUB	SUB	SUB	DE	SUB	SUB	SUB	DE	SUB	SUB						11 2 0	0
Square, Damion Smith, TJ	SUB PS	SUB PS	SUB PS	SUB PS	SUB PS	SUB PS	SUB PS	SUB PS	NT PS	SUB PS	SUB PS							0
Sokol, Matt	-	-	-	-	-	-	PS	PS	PS	PS	PS							Ö
St. Louis, Tyree	RG	SUB	RG	SUB	DNP	DNP	DNP	DNP	INA	INA	INA							3
Stick, Easton Taylor, Tyrod	DNP <b>QB</b>	DNP DNP	DNP INA	DNP INA	DNP INA	SUB INA	DNP INA	INA SUB	INA DNP	INA DNP	INA DNP							4 5
Tevi. Sam	LT	LT	LT	LT	LT	LT	LT	LT	LT	LT	LT						11 11 0	0
Tillery, Jerry Toner, Cole	SUB PS	SUB PS	DT PS	<b>DT</b> DNP	DT PS	SUB PS	DT RG	DE RG	DT SUB	SUB SUB	DE SUB							0
Tranquill, Drue	LB	IR						1 1 0	0									
Turner, Trai	INA PS	<b>RG</b> PS	INA PS	INA PS	INA PS	INA PS	INA PS	INA PS	RG PS	<b>RG</b> PS	RG PS							7 0
Vaughn, Donte Vigil, Nick	SUB	SUB	INA	SUB						10 0 0	1							
Watkins, Jaylen	SUB	LB	_	LB	_	LB	_	PS	PS	SUB	PS						1 0 0	0
White, Kyzir Williams, Mike	WR	SUB	LB WR	INA	LB SUB	WR	LB WR	LB WR	LB WR	SUB	COVID WR							0 1

# STARTERS FOR EACH GAME IN BOLD:

DNP — Did Not Play, DNR — Reserve/Did Not Report, E/CP — Exempt/Commissioner Permission, INA — Inactive, IR — Reserve/Injured, IR/DFR — Reserve Injured; Designated for Return, COVID — Reserve/COVID-19, NF/IL — Non-Football Illness List, PS — Practice Squad, PS/INJ — Practice Squad; Injured List, PUP — Reserve/Physically Unable to Perform, SUB — Substitute, SUS — Reserve/Suspended, 2RB — Started as Second Running Back, 2TE — Started as Second Tight End, 3TE — Started as Third Tight End, CB — Started as Additional Cornerback, 3S — Started as Third Safety, 3WR — Started as Third Wide Receiver.

# **REGULAR SEASON SINGLE-GAME HIGHS**

# INDIVIDUAL

#### **Passing**

Longest Scoring Pass — 72, J.Herbert to J.Guyton, Oct. 4 at T.B. Longest Non-Scoring Pass — 54, J.Herbert to T.Johnson, Nov. 22 vs. New York Jets

Most Passing Attempts — 52, J.Herbert, Nov. 29 at Buffalo
Most Completions — 37, J.Herbert, Nov. 22 vs. N.Y. Jets
Most Passing Yards — 366, J.Herbert, Nov. 22 vs. N.Y. Jets
Most Passing Touchdowns — 4, J.Herbert, Oct. 12 at New Orleans
Highest Completion Percentage (min. 20 att.) — 80.0, J.Herbert,
Oct. 4 at Tampa Bay

**Highest Passer Rating (min. 20 att.)** — 137.9, J.Herbert, Oct. 4 at Tampa Bay

#### Rushino

Longest Scoring Run — 12, A.Ekeler, Sept. 27 vs. Carolina
Longest Non-Scoring Run — 36, J.Jackson, Oct. 12 at New Orleans
Most Rushing Attempts — 23, J.Kelley, Sept. 20 vs. Kansas City
Most Rushing Yards — 93, A.Ekeler, Sept. 20 vs. Kansas City
Most Rushing Touchdowns — 1, last: J.Kelley, Nov. 29 at Buffalo

#### Receiving

**Most Receptions** — 16, K.Allen, Nov. 22 vs. N.Y. Jets **Most Receiving Yards** — 145, K.Allen, Nov. 22 vs. N.Y. Jets **Most Receiving Touchdowns** — 2, M.Williams, Oct. 12 at N.O.

# Total Offense

**Most Total Yards from Scrimmage** — 189, A.Ekeler, Sept. 20 vs. K.C. **Most Touchdowns** — 2, M.Williams, Oct. 12 at New Orleans

# Special Teams

Longest Punt — 63, T.Long, Sept. 13 at Cincinnati Longest Field Goal — 53, M.Badgley, Oct. 4 at Tampa Bay Most Attempted Field Goals — 4, M.Badgley, Sept. 13 at Cincinnati Most Made Field Goals — 3, last: M.Badgley, Nov. 1 at Denver

### Returns

Longest Kickoff Return — 46, J.Reed, Sept. 13 at Cincinnati Longest Punt Return — 30, K.Hill Jr., Nov. 1 at Denver Longest Interception Return — 78, M.Davis, Oct. 4 at Tampa Bay Longest Fumble Return — 44, N.Vigil, Nov. 15 at Miami

# Defense

Most Interceptions — 1, last: M.Davis, Nov. 29 at Buffalo
Most Tackles — 12, last: K.Murray Jr., Sept. 20 vs. Kansas City
Most Solo Tackles — 12, C.Hayward Jr., Sept. 13 at Cincinnati
Most Sacks — 3.0, J.Bosa, Nov. 29, 2020
Most Passes Defensed — 2, last: T.Campbell, Nov. 22 vs. N.Y. Jets

# **TEAM**

# Most, Offense

First Downs — 29, Oct. 25 vs. Jacksonville
Rushing Attempts — 44, Sept. 20 vs. Kansas City
Rushing Yards — 210, Nov. 1 at Denver
Rushing Touchdowns — 2, Oct. 25 vs. Jacksonville
Passing Attempts — 52, Nov. 29 at Buffalo
Completions — 37, Nov. 22 vs. N.Y. Jets
Net Passing Yards — 366, Nov. 22 vs. N.Y. Jets
Touchdowns Thrown — 4, Oct. 12 at New Orleans
Offensive Plays — 84, Nov. 1 at Denver
Total Offense — 485, Nov. 1 at Denver
Time of Possession — 39:27, Sept. 20 vs. Kansas City

# Most, Turnovers

**Turnovers** — 4, Sept. 27 vs. Carolina **Interceptions Thrown** — 2, Nov. 1 at Denver **Fumbles** — 4, Sept. 27 vs. Carolina **Fumbles Lost** — 3, Sept. 27 vs. Carolina

#### **Longest Scoring Drives**

Plays — 17, Sept. 20 vs. Kansas City Yards — 97, Oct. 4 at Tampa Bay Time — 10:21, Sept. 20 vs. Kansas City

# **Shortest Scoring Drives**

Plays — 1, Nov. 8 vs. Las Vegas Yards — 1, Last: Nov. 8 vs. Las Vegas Time — 0:03, Nov. 8 vs. Las Vegas

# Fewest, Defense

First Downs Allowed — 14, Sept. 27 vs. Carolina
Rushing Attempts Allowed — 16, Nov. 1 at Denver
Rushing Yards Allowed — 81, Sept. 27 vs. Carolina
Passing Attempts Allowed — 23, Nov. 8 vs. Las Vegas
Completions Allowed — 13, Nov. 8 vs. Las Vegas
Net Passing Yards Allowed — 160, Nov. 8 vs. Las Vegas
Total Plays Allowed — 50, Nov. 8 vs. Las Vegas
Total Yards Allowed — 280, Nov. 15 at Miami

# Most, Defense

Takeaways — 3, Nov. 29 at Buffalo Interceptions — 1, last: Nov. 29 at Buffalo Fumbles Forced — 2, Nov. 29 at Buffalo Fumbles Recovered — 1, last: Nov. 29 at Buffalo Passes Defensed — 6, Nov. 1 at Denver Sacks — 5, Oct. 25 vs. Jacksonville

# **GAME-BY-GAME PASSES DEFENSED**

Sept. 13 Sept. 20 Sept. 27		Kansas City:	Casey Hayward Jr. (2), Melvin Ingram III (1). Michael Davis (2), Chris Harris Jr. (1), Melvin Ingram III (1), Kenneth Murray Jr. (1). Casey Hayward Jr. (1).
Oct. 4	at	Tampa Bay:	Michael Davis (1), Uchenna Nwosu (2), Denzel Perryman (1), Kyzir White (1).
Oct. 12	at	New Orleans:	Nasir Adderley (1), Cortez Broughton (1), Casey Hayward Jr. (1), Kenneth Murray Jr. (1).
Oct. 25		Jacksonville:	Kenneth Murray Jr. (1).
Oct. 1	at	Denver:	Casey Hayward Jr. (2), Rayshawn Jenkins (2), Michael Davis (1), Kyzir White (1).
Nov. 8		Las Vegas:	Nasir Adderley (1), Michael Davis (1), Jerry Tillery (1), Kyzir White (1).
Nov. 15	at	Miami:	Michael Davis (2).
Nov. 22		N.Y. Jets:	Tevaughn Campbell (2), Michael Davis (1), Rayshawn Jenkins (1), Jerry Tillery (1).
Nov. 29	at	Buffalo:	Joey Bosa (1), Michael Davis (1), Nick Vigil.
Dec. 6		New England:	
Dec. 13		Atlanta:	
Dec. 17	at	Las Vegas:	
Dec. 27		Denver:	
Jan. 3	at	Kansas City:	

SEASON TOTALS	(39)		
Name	No.	Name	No.
Michael Davis	9	Joey Bosa	1
Casey Hayward Jr.	6	Cortez Broughton	1
Rayshawn Jenkins	3	Chris Harris Jr.	1
Kenneth Murray Jr.	3	Denzel Perryman	1
Kyzir White	3	Nick Vigil	1
Nasir Adderley	2	-	
Tevaughn Campbell	2		
Melvin Ingram III	2		
Uchenna Nwosu	2		
Jerry Tillery	2		

# **GAME-BY-GAME SACKS**

Sept. 13	at	Cincinnati:	Joey Bosa (1.0), Uchenna Nwosu (1.0), Jerry Tillery (1.0).
Sept. 20		Kansas City:	Joey Bosa (1.0).
Sept. 27		Carolina:	Joey Bosa (1.0), Rayshawn Jenkins (1.0).
Oct. 4	at	Tampa Bay:	None.
Oct. 12	at	New Orleans:	Joey Bosa (1.0), Uchenna Nwosu (1.0).
Oct. 25		Jacksonville:	Uchenna Nwosu (1.5), Desmond King (1.0), Damion Square (1.0), Joey Bosa (0.5), Isaac Rochell (0.5), Kyzir White (0.5).
Oct. 1	at	Denver:	Isaac Rochell (1.0), Jerry Tillery (1.0).
Nov. 8		Las Vegas:	Jerry Tillery (1.0).
Nov. 15	at	Miami:	None.
Nov. 22		N.Y. Jets:	Denzel Perryman (1.0).
Nov. 29	at	Buffalo:	Joey Bosa (3.0).
Dec. 6		New England:	
Dec. 13		Atlanta:	
Dec. 17	at	Las Vegas:	
Dec. 27		Denver:	
Jan. 3	at	Kansas City:	

# **SEASON TOTALS (20.0 – 114)**

Name	No.
Joey Bosa	7.5
Uchenna Nwosu	3.5
Jerry Tillery	3.0
Isaac Rochell	1.5
Rayshawn Jenkins	1.0
Desmong King II	1.0
Denzel Perryman	1.0
Damion Square	1.0
Kyzir White	0.5

36   S JA	HLEEL ADDAE		31   RB KALEI	I BALLAGE	
DEFENSIVE			RUSHING		
	lo. Opp.	Date	Category No.	Opp.	Date
Total Tackles11		Oct. 1, 2017	Rushing Attempts 20	at Ind.	Nov. 10, 2019
Solo Tackles		Oct. 6, 2019	Rushing Yards123	at Min.	Dec. 16, 2018
INTs		Dec. 21, 2019	Rushing TDs1*	vs. L.V.	Nov. 8, 2020
Passes Defensed2	* vs. Cle.	Dec. 3, 2017	Rushing Long	at Min.	Dec. 16, 2018
24   S NA	SIR ADDERLEY		RECEIVING		
DEFENSIVE			Category No.	Орр.	<u>Date</u>
	la Onn	Data	Receptions7	vs. NYJ	Nov. 22, 2020
Category N Total Tackles 8	lo. Opp. * at Mia.	<u>Date</u> Nov. 15, 2020	Receiving Yards	at Ind.	Sept. 27, 2020
Solo Tackles8		Nov. 15, 2020	Receiving Long31	vs. Jax.	Dec. 23, 2018
INTs1	at N.O.	Oct. 12, 2020	SCRIMMAGE		
Passes Defensed 1*		Nov. 8, 2020		Onn	Date
Fumbles Recovered 1	at Buf.	Nov. 29, 2020	Category No. Touches	Opp. at Ind.	Nov. 10, 2019
		,	Scrimmage Yards121	at Min.	Dec. 16, 2018
13   WR N	(EENAN ALLEN		Scrimmage TDs1*	vs. L.V.	Nov. 8, 2020
RECEIVING			97   DE JOI	V ROCA	
	lo. Opp.	Date	07   DL 301	. I DUUM	
Receptions		Nov. 22, 2020	DEFENSIVE		
Receiving Yards	83 vs. Hou.	Sept. 22, 2019	Category No.	Opp.	Date
Receiving TDs2		Sept. 22, 2019	Total Tackles 8*	at Buf.	Nov. 29, 2020
Receiving Long5	4 at Sea.	Nov. 4, 2018	Solo Tackles7*	at Buf.	Nov. 29, 2020
			Tackles for Loss6	at Buf.	Nov. 29, 2020
RUSHING			Sacks3.0	at Buf.	Nov. 29, 2020
	lo. Opp.	Date	Passes Defensed 1*	at Buf.	Nov. 29, 2020
Rushing Attempts 4	at Cle.	Oct. 14, 2018	Forced Fumbles	at Ten.	Oct. 20, 2019
Rushing Yards4		Oct. 14, 2018	Fumbles Recovered 1	at Buf.	Nov. 29, 2020
Rushing Long	8 at Sea.	Nov. 4, 2018	91   DE CORTEZ	BROUGHTO	
SCRIMMAGE					
<u>Category</u> N	lo. Opp.	<b>Date</b>	DEFENSIVE		B
Touches10		Nov. 22, 2020	Category No.	Opp.	Date
Scrimmage Yards18		Sept. 22, 2019	Total Tackles4	at Ten.	Oct. 20, 2019
Scrimmage TDs2		Sept. 22, 2019	Solo Tackles	at Ten.	Oct. 20, 2019
82   TE STE	PHEN ANDERSON		37   CB TEVAUGH	IN CAMPBEL	L
RECEIVING			DEFENSIVE		
Category N	lo. Opp.	Date	Category No.	Opp.	Date
Receptions 5		Dec. 3, 2017	Total Tackles 4	at T.B.	Oct. 4, 2020
Receiving Yards		Dec. 3, 2017	Solo Tackles3*	at Buf.	Nov. 29, 2020
Receiving TDs1*		Dec. 3, 2017	INTs1	vs. NYJ	Nov. 22, 2020
Receiving Long4	5 vs. K.C.	Oct. 8, 2017	Passes Defensed 2	vs. NYJ	Nov. 22, 2020
4 I K MICH	HAEL BADGLEY		Forced Fumbles1	vs. Jax.	Oct. 25, 2020
KICKING	MEE DIDUEL		43   CB MICH	AEL DAVIS	
	lo. Opp.	Date	DEFENSIVE		
Most FG Made 4		Nov. 3, 2019	<u>Category No.</u>	Орр.	<u>Date</u>
Longest FG Made5		Dec. 9, 2018	Total Tackles9*	vs. Ind.	Sept. 8, 2019
Most XP Made6		Dec. 8, 2019	Solo Tackles	at Chi.	Oct. 27, 2019
Points Scored		Nov. 3, 2019	INTs1*	at Buf.	Nov. 29, 2020
		, .	Passes Defensed 2*	at Mia.	Nov. 15, 2020

30   RB AUST	TIN EKELER		86	TE HUNT	ER HENRY	
RUSHING			RECEIVING			
Category No.	Opp.	Date	Category	No.	Opp.	Date
Rushing Attempts 19	at Cin.	Sept. 13, 2020	Receptions	8	vs. Pit.	Sept. 30, 2019
Rushing Yards101	at Jax.	Dec. 8, 2019	Receiving Yards		vs. Pit.	Sept. 30, 2019
Rushing TDs1*	vs. Car.	Sept. 27, 2020	Receiving TDs	2	vs. Pit.	Sept. 30, 2019
Rushing Long	at Den.	Dec. 30, 2018	Receiving Long	59	at Oak.	Sept. 9, 2016
RECEIVING			10	QB JUSTI	N HERBERT	
Category No.	Opp.	Date				
Receptions	vs. Den.	Sept. 6, 2019	PASSING		_	
Receiving Yards	at Ten.	Oct. 20, 2019	<u>Category</u>		Орр.	Date
Receiving TDs2	vs. Ind.	Sept. 8, 2019	Completions		vs. NYJ	Nov. 22, 2020
Receiving Long84	at Jax.	Dec. 8, 2019	Attempts		at Buf.	Nov. 29, 2020
			Comp. Pct.**		at T.B.	Oct. 4, 2020
SCRIMMAGE			Yards		vs. NYJ	Nov. 22, 2020
Category No.	Opp.	<u>Date</u>	TDs		at N.O.	Oct. 12, 2020
Touches25	at Buf.	Nov. 29, 2020	Longest Comp		at T.B.	Oct. 4, 2020
Scrimmage Yards213	at Jax.	Dec. 8, 2019	Passer Rating**	13/.9	at T.B.	Oct. 4, 2020
Scrimmage TDs 3	vs. Ind.	Sept. 8, 2019	DUGUINA			**Min. 20 Att
ee Lee privi	ON ELONOON		RUSHING	Ma		D-1-
28   CB BRAND	ON FACYSON		Category	No.	Opp. at T.B.	Date 1 2020
DEFENSIVE			Rushing Attempts Rushing Yards		vs. Jax.	Oct. 4, 2020 Oct. 25, 2020
	<b>0</b>	Data	Rushing TDs		vs. Jax. vs. Jax.	Oct. 20, 2020
Category No.	Opp.	Date 1 2010	Rushing Long		vs. Jax.	Oct. 25, 2020
Total Tackles	at Den.	Dec. 1, 2019	Rushing Long		VS. JUX.	Oct. 23, 2020
Solo Tackles	vs. Ind.	Sept. 8, 2019	9.4	WR KJ	HILL IB	
Forced Fumbles1	vs. Hou. at N.O.	Sept. 22, 2019 Oct. 12, 2020	U	I ANIV IVO	IIILL UN.	
Fumbles Recovered1	at N.O. at Den.	Dec. 30, 2018	RECEIVING			
Fullibles Recovered	at Dell.	Dec. 30, 2010	Category	No.	Opp.	Date
15 I WR JAL	EN GUYTON		Receptions		at N.O.	Oct. 12, 2020
20   1111 0112			Receiving Yards	15	vs. Car.	Sept. 27, 2020
RECEIVING			Receiving Long	15	vs. Car.	Sept. 27, 2020
Category No.	Opp.	Date				
Receptions 4	at Mia.	Nov. 15, 2020	PUNT RETURN			
Receiving Yards72	at T.B.	Oct. 4, 2020	Category	No.	Opp.	Date
Receiving TDs1*	vs. Jax.	Oct. 25, 2020	Returns		at Den.	Nov. 1, 2020
Receiving Long 72t	at T.B.	Oct. 4, 2020	Return Yards		at Den.	Nov. 1, 2020
OR LOD CAREVI	IAVIIIANN II		Longest Return	30	at Den.	Nov. 1, 2020
26   CB CASEY I	TAT WAKU JI	<b>(.</b>	54	<b>DE MELV</b>	IN INGRAM	
DEFENSIVE	_					
Category No.	Орр.	Date	DEFENSIVE	A	•	
Total Tackles12	at Cin.	Sept. 13, 2020	Category	No.	Opp.	Date
Solo Tackles12	at Cin.	Sept. 13, 2020	Total Tackles		at Atl.	Oct. 23, 2016
INTs	vs. Buf.	Nov. 19, 2017	Solo Tackles		at Oak.	Nov. 7, 2019
INT TD	at Den.	Oct. 30, 2016	Tackles for Loss		vs. K.C.	Sept. 24, 2017
Passes Defensed5	vs. Phi.	Oct. 1, 2017	Sacks		vs. K.C.	Sept. 24, 2017
			INTs		at Cin.	Sept. 13, 2020
			Passes Defensed	2"	vs. K.C.^	Nov. 18, 2019
			Favord Fundales	2	va Oal-	Dag 10 2010
			Forced Fumbles		vs. Oak.	Dec. 18, 2016
			Forced Fumbles Fumbles Recovered		vs. Bal.	Dec. 18, 2016 Dec. 22, 2018 ca in Mexico Cit

22   RB	JUSTII	N JACKSON		93   DE JU	STIN JONES	
RUSHING				DEFENSIVE		
Category	No.	Opp.	Date	Category No.	Орр.	Date
Rushing Attempts		at Den.	Nov. 1, 2020	Total Tackles8	vs. Pit.	Oct. 13, 2019
Rushing Yards		at Den.	Nov. 1, 2020	Solo Tackles 3	vs. Den.	Oct. 6, 2019
Rushing TDs		at K.C.	Dec. 13, 2018	Tackles for Loss2	at Den.	Nov. 1, 2020
Rushing Long		at Det.	Sept. 15, 2019	Sacks	at Oak.	Nov. 11, 2018
				QB Pressures2	vs. Den.	Oct. 6, 2019
RECEIVING				05   05   10   110	INI INCEDII	
Category	No.	Opp.	<u>Date</u>	aa   DE LIN	VAL JOSEPH	
Receptions	7	vs. Bal.	Dec. 22, 2018	DEFENSIVE		
Receiving Yards		vs. Bal.	Dec. 22, 2018		<b>0</b>	Data
Receiving Long	34	at Den.	Nov. 1, 2020	Total Tackles	Opp.	Date 10 2016
					vs. Ind.	Dec. 18, 2016
SCRIMMAGE				Solo Tackles	vs. G.B.	Nov. 22, 2015
Category	No.	Орр.	<u>Date</u>	Tackles for Loss3	vs. St.L	Nov. 8, 2015
Touches	20*	at Den.	Nov. 1, 2020	Sacks2.0		Oct. 28, 2012
Scrimmage Yards	142	at Den.	Nov. 1, 2020	QB Pressures5	at Dak.	Sept. 8, 2013
Scrimmage TDs	1*	at K.C.	Dec. 13, 2018	27 LRR JOS	<b>HUA KELLEY</b>	
46   18	MALIK.	JEFFERSON			HOH KEEEL	
.0   20				RUSHING		
DEFENSIVE				<u>Category</u> No.		<u>Date</u>
Category	No.	Opp.	Date	Rushing Attempts23	vs. K.C.	Sept. 20, 2020
Category Total Tackles	3	vs. N.O.	Nov. 11, 2018	Rushing Yards 64	vs. K.C.	Sept. 20, 2020
Solo Tackles	1	vs. N.O.	Nov. 11, 2018	Rushing TDs1*	at Buf.	Nov. 29, 2020
			r	Rushing Long26	at Cin.	Sept. 13, 2020
23   5 K	AYSHAV	VN JENKINS		RECEIVING		
DEFENSIVE					Орр.	Date
•	No.	Opp.	Date	Receptions	vs. L.V.	Nov. 8, 2020
Category Total Tackles		at Buf.	Nov. 29, 2020	Receiving Yards49	vs. K.C.	Sept. 20, 2020
Solo Tackles		at Bui. at Buf.	Nov. 29, 2020	Receiving Long35	vs. K.C.	Sept. 20, 2020
Sacks		vs. Car.	Sept. 27, 2020	Receiving Long	V3: RiCi	3ept. 20, 2020
INTs		at Den.	Nov. 1, 2020	SCRIMMAGE		
Tackles for Loss		at Buf.	Nov. 29, 2020		<b>0</b>	Data
Passes Defensed		vs. NYJ	Nov. 22, 2020	Category No. Touches		<u>Date</u>
Passes Derensed	P	VS. NTJ	NOV. 22, 2020		vs. K.C.	Sept. 20, 2020
83 I W	R TYROI	N JOHNSON		Scrimmage Yards	vs. K.C. at Buf.	Sept. 20, 2020 Nov. 29, 2020
RECEIVING	Na	A==	Rate	III	Y LONG	
Category	No.	Opp.	Date 20 2020	DUNTING		
Receptions		at Buf.	Nov. 29, 2020	PUNTING	_	
Receiving Yards		at Buf.	Nov. 29, 2020	<u>Category</u> No.		<u>Date</u>
Receiving TDs		at T.B.	Oct. 4, 2020	Longest Punt63	at Cin.	Sept. 13, 2020
Receiving Long	55	at Buf.	Nov. 29, 2020	Most Punts	at N.O.	Oct. 12, 2020
				Best Net Avg51.5		Dec. 8, 2019
KICK RETURN				Most In20	vs. Den.	Oct. 6, 2019
Category		Орр.	<u>Date</u>	EG LLD WENNE	III MIIDDAV I	n e
Returns		at N.O. at N.O.	Oct. 12, 2020 Oct. 12, 2020	56   LB KENNE	IN MUKKAT J	K.
Longest Return		at N.O.	Oct. 12, 2020	DEFENSIVE		
				<u>Category</u> No.		<u>Date</u>
				Total Tackles10	at T.B.	Oct. 4, 2020
				Solo Tackles6	at T.B.	Oct. 4, 2020
				Tackles for Loss1*	vs. NYJ	Nov. 22, 2020
				Passes Defensed 1*	vs. Jax.	Oct. 25, 2020
				I		•

40   FB	GABE NABERS		35	RB TROYM	AINE POPE	
RUSHING			RUSHING			
Category	No. Opp.	Date	Category	No.	Opp.	Date
Rushing Attempts1	at T.B.	Oct. 4, 2020	Rushing Attempts		at Den.	Nov. 1, 2020
Rushing Yards4	4 at T.B.	Oct. 4, 2020	Rushing Yards	67	at Den.	Nov. 1, 2020
Rushing Long	4 at T.B.	Oct. 4, 2020	Rushing Long	26	at Den.	Nov. 1, 2020
RECEIVING			RECEIVING			
	No. Opp.	Date	Category	No.	Opp.	Date
Receptions 1	l* at L.V.	Nov. 8, 2020	Receptions	5	at Den.	Nov. 1, 2020
Receiving Yards	at T.B.	Oct. 4, 2020	Receiving Yards	28	at Den.	Nov. 1, 2020
Receiving TDs1	* vs. L.V.	Nov. 8, 2020	Receiving TDs		at Mia.	Sept. 29, 2019
Receiving Long	at T.B.	Oct. 4, 2020	Receiving Long		at Mia.	Sept. 29, 2019
SCRIMMAGE			SCRIMMAGE			
<u>Category</u> I	No. Opp.	Date	Category	No.	Opp.	Date
Touches	2 at T.B.	Oct. 4, 2020	Touches	15	at Den.	Nov. 1, 2020
Scrimmage Yards	at T.B.	Oct. 4, 2020	Scrimmage Yards	95	at Den.	Nov. 1, 2020
40 l pe 116	MENNA NIMOON		Scrimmage TDs	1	at Mia.	Sept. 29, 2019
42   UE UL	CHENNA NWOSU			12   WR J0	E REED	
DEFENSIVE			RUSHING			
	No. Opp.	Date	Category	No.	Opp.	Date
Total Tackles		Oct. 6, 2019	Rushing Attempts		vs. Jax.	Oct. 25, 2020
Solo Tackles		Oct. 20, 2019	Rushing Yards		vs. Jax. vs. Jax.	Oct. 25, 2020
Tackles for Loss		Oct. 20, 2019	Rushing Long		vs. Jax. vs. L.V.	Nov. 8, 2020
Sacks1		Oct. 25, 2020	Rushing TDs		vs. L.v. vs. Jax.	Oct. 25, 2020
Passes Defensed	2 at T.B.	Oct. 4, 2020	Rushing 103		VS. Jax.	OCI. 25, 2020
89   TE DON	ALD PARHAM JI	R.	KICK RETURN	Na	0	Date
DESERVING			Category	No.	Opp.	Date
RECEIVING	<b></b>	B.1.	Returns		at Buf.	Nov. 29, 2020
	No. Opp.	Date			vs. K.C.	Sept. 20, 2020
Receptions		Nov. 15, 2020	Longest Return	46	at Cin.	Sept. 13, 2020
Receiving Yards		Oct. 25, 2020	<u>(1)</u>	O I DE IGAAC	ROCHELL	
Receiving TDs		Oct. 25, 2020	Ü	O   DE IORAG	NUGHELL	
Receiving Long	22t vs. Jax.	Oct. 25, 2020	DEFENSIVE			
52   LB DE	NZEL PERRYMAN	V Company	Category	No.	Орр.	Date
02 ( 25 22		•	Total Tackles		at N.O.	Oct. 12, 2020
DEFENSIVE			Solo Tackles		at Buf.	Sept. 16, 2018
Category I	No. Opp.	Date	Tackles for Loss		at Mia.	Sept. 29, 2019
Total Tackles1		Dec. 24, 2015	Sacks		at Oak.	Nov. 11, 2018
Solo Tackles		Dec. 24, 2015	Passes Defensed	1	at Jax.	Dec. 8, 2019
Tackles for Loss		Dec. 24, 2016				
Sacks1		Nov. 22, 2020	7	LI DT DAMIO	N SOUARE	
INTs		Dec. 1, 2019				
Passes Defensed 1	l* at T.B.	Oct. 4, 2020	DEFENSIVE			
Forced Fumbles1	l* vs. Cin.	Sept. 13, 2020	Category	No.	Opp.	Date

Total Tackles.....5\*

Solo Tackles . . . . . . . . . . . . 5

Tackles for Loss . . . . . . . . . . 2

Passes Defensed . . . . . . . . . 1

Fumble Recoveries . . . . . . . 1\*

Dec. 3, 2017

Fumble Recoveries . . . . . . . . 1

vs. Cle.

at Chi.

at Chi.

at Cle.

at Cle.

at Chi.

vs. Den.

Oct. 27, 2019 Oct. 27, 2019

Dec. 24, 2016

Dec. 24, 2016

Oct. 27, 2019 Oct. 22, 2017

2   QB	EASTO	N STICK	
PASSING			
Category	No.	Opp.	Date
Completions	.1	vs. Jax.	Oct. 25, 2020
Attempts	. 4	vs. Jax.	Oct. 25, 2020
Yards	. 4	vs. Jax.	Oct. 25, 2020
Longest Comp	. 4	vs. Jax.	Oct. 25, 2020

# 5 | QB TYROD TAYLOR

PASSING			
Category	No.	Opp.	Date
Completions	29	at NYJ	Nov. 2, 2017
Attempts	42	vs. NYG	Oct. 4, 2015
Comp. Pct.**	91.7	vs. Mia.	Nov. 8, 2015
Yards	329	vs. Mia.	Dec. 24, 2016
TDs	3	vs. Mia.	Dec. 24, 2016
Longest Comp	84	vs. NYJ	Sept. 15, 2016
Passer Rating**	146.5	vs. Mia.	Nov. 8, 2015
			**Min. 20 Att.

# RUSHING

Category	No.	Opp.	<b>Date</b>
Rushing Attempts	.14	vs. Dal.	Dec. 27, 2015
Rushing Yards	.79	at Was.	Dec. 20, 2015
Rushing TDs	.1*	vs. Pit.	Sept. 9, 2018
Rushing Long	.49	vs. Ari.	Sept. 25, 2016

# 99 | DT JERRY TILLERY

# **DEFENSIVE**

Category	No.	Opp.	<u>Date</u>
Total Tackles		at T.B.	Oct. 4, 2020
Solo Tackles	3	vs. Min.	Dec. 15, 2019
Tackles for Loss	1*	at Cin.	Sept. 13, 2020
Sacks	1.0	at Cin.	Sept. 13, 2020
Passes Defensed	1*	vs. NYJ	Nov. 22, 2020
Forced Fumbles	1	vs. L.V.	Nov. 8, 2020
Fumble Recoveries	1	vs. L.V.	Nov. 8, 2020

# 59 | LB NICK VIGIL

# **DEFENSIVE**

Category	No.	Opp.	Date
Total Tackles	17	at Pit.	Dec. 30, 2018
Solo Tackles	12	at Pit.	Dec. 30, 2018
Tackles for Loss	3	at Cle.	Oct. 1, 2017
Sacks	1.0	vs. Bal	Nov. 10, 2019
INT	1*	at Cle.	Dec. 8, 2019
Passes Defensed	2	at Cle.	Dec. 8, 2019
Forced Fumbles	1*	at Buf.	Nov. 29, 2020
<b>Fumbles Recovered</b>	1*	at Mia.	Nov. 15, 2020

# 44 | LB KYZIR WHITE

# **DEFENSIVE**

Category	No.	Opp.	Date
Total Tackles	. 15	at N.O.	Oct. 12, 2020
Solo Tackles	. 10	at N.O.	Oct. 12, 2020
Tackles for Loss	. 1*	at Mia.	Nov. 15, 2020
Sacks	. 0.5	vs. Jax.	Oct. 25, 2020
INT	1	vs. Den.	Oct. 6, 2019
Passes Defensed	2	at Buf.	Sept. 16, 2018

# 81 I WR MIKE WILLIAMS

# **RECEIVING**

Category	No.	Opp.	Date
Receptions	7	at K.C.	Dec. 13, 2018
Receiving Yards	117	at Den.	Dec. 1, 2019
Receiving TDs	2*	at N.O.	Oct. 12, 2020
Receiving Long	64t	at N.O.	Oct. 12, 2020

# **RUSHING**

Category No.	Opp.	Date
Rushing Attempts 1*	vs. G.B.	Nov. 3, 2019
Rushing Yards19	at K.C.	Dec. 13, 2018
Rushing TDs 1	at K.C.	Dec. 13, 2018
Rushing Long 19t	at K.C.	Dec. 13, 2018

# **SCRIMMAGE**

Category No.	Opp.	<u>Date</u>
Touches	at K.C.	Dec. 13, 2018
Scrimmage Yards117	at Den.	Dec. 1, 2019
Scrimmage TDs3	at K.C.	Dec. 13, 2018



#### **POINTS**

#### **Most. Career**

- 1,076 John Carney, 1990-00
- LaDainian Tomlinson, 2001-09 918
- 889 Nate Kaeding, 2004-12

#### Most. Season

- 186 LaDainian Tomlinson, 2006
- Nate Kaeding, 2009 146
- 144 Nick Novak, 2013

#### Most, Season, Rookie

- 114 Nate Kaeding, 2004
- Josh Lambo, 2015 106
- Dennis Partee, 1968
- 94 Herb Travenio, 1965

#### Most, Game

- 30 Kellen Winslow at Oakland Nov. 22, 1981
- 24 (9x) Last: D. Woodhead vs. Miami Dec. 20, 2015
- Greg Davis at Oakland Oct. 5, 1997

#### **TOUCHDOWNS**

#### **Most Seasons Leading League**

- 3 Lance Alworth, 1964, 1965, 1966
- 1 LaDainian Tomlinson, 2006

#### Most. Career

- 153 LaDainian Tomlinson, 2001-09
- 116 Antonio Gates, 2003-18
- 83 Lance Alworth, 1962-70

#### Most. Season

- 31 LaDainian Tomlinson, 2006
- 20 LaDainian Tomlinson, 2005
- 19 Chuck Muncie, 1981

# Most, Game

- 5 Kellen Winslow at Oakland Nov. 22, 1981 (9x) Last: D. Woodhead vs. Miami Dec. 20, 2015
- (44x) Last: A.Ekeler vs. Ind. Sept. 8, 2019

# **Most Consecutive Games**

- 18 LaDainian Tomlinson, 2004-05 (NFL Record)
- LaDainian Tomlinson, 2006 10
- Antonio Gates, 2009-10 Natrone Means, 1993-94 Lance Alworth, 1963

### **POINTS AFTER TOUCHDOWN**

### **Most, Career**

- 349 Nate Kaeding, 2004-12
- 328 Rolf Benirschke, 1977-86
- 293 John Carney, 1990-00

# Most, Season

- 58 Nate Kaeding, 2006
- Rolf Benirschke, 1981
- 54 Nate Kaeding, 2004

# Most, Game

- (6x) Last: N. Kaeding vs. Den. Dec. 28, 2008
- (30x) Last: M. Badgley at. Jax. Dec. 8, 2019
- (53x) Last: M. Badgley at Clev. Oct. 15, 2018

### **Most Consecutive**

- 250 Nate Kaeding, 2004-09
- 128 Nick Novak, 2011-14
- Rolf Benirschke, 1983-86

# **Most Attempts, Career**

- 352 Rolf Benirschke, 1977-86
- Nate Kaeding, 2004-12
- 298 John Carney, 1990-00

# Most Attempts, Season

- 61 Rolf Benirschke, 1981
- Nate Kaeding, 2006 58
- Nate Kaeding, 2004 Bob Thomas, 1985

# Most Attempts, Game

- 8 Rolf Benirschke at Oakland Nov. 22, 1981
- (6x) Last: N. Kaeding vs. Den. Dec. 28, 2008
- 6 (38x) Last: M. Badgley at. Jax. Dec. 8, 2019

#### **TWO-POINT CONVERSIONS**

# Most, Career

- 3 Ronnie Harmon, 1990-95
- Ladarius Green, 2012-15 Legedu Naanee, 2007-10 Dave Kocourek, 1960-65
  - Antonio Gates, 2003-18 Melvin Gordon, 2015-18

#### Most. Season

- 3 Ronnie Harmon, 1994
- Melvin Gordon, 2018 Antonio Gates, 2018
- (30x) Last: Keenan Allen, 2020

#### Most. Game

- 2 Ladarius Green vs. Oakland Oct. 25, 2015
- (33x) Last: Keenan Allen at Buffalo Nov. 29, 2020

### **FIELD GOALS**

#### Most. Career

- 261 John Carney, 1990-00
- 180 Nate Kaeding, 2004-12
- 146 Rolf Benirschke, 1977-86

#### Most. Season

- Nick Novak, 2013 34
  - John Carney, 1994
- 32 Nate Kaeding, 2009
- 31 John Carney, 1993, 1999

#### Most. Game

- 6 (3x) Last: G. Davis at Oakland Oct. 5, 1997
- (11x) Last: N. Kaeding at Oak. Sept. 10, 2012 5
- (35x) Last: M. Badgley vs. GB Nov. 3, 2019

# Most, Game, No Misses

- 6 (3x) Last: G. Davis at Oakland Oct. 5, 1997
- (10x) Last: N. Kaeding at Oak. Sept. 10, 2012
- (25x) Last: M. Badgley vs. GB Nov. 3, 2019

# Highest Percentage, Career (min. 100 att.)

- .870 Nate Kaeding, 2004-12 (180 of 207)
- .846 Nick Novak, 2011-14, 17 (110 of 130)
- John Carney, 1990-00 (261 of 320) .816

# Highest Percentage, Season (min. 14 att.)

- Michael Badgley, 2018 (15 of 16) .938
- .919 Nick Novak, 2013 (34 of 37)
- .914 Nate Kaeding, 2009 (32 of 35)

# **Most Consecutive**

- 32 Nick Novak, 2013-14
- 29 John Carney, 1992-93
- 22 Nate Kaeding, 2009-10

# **Most Attempts, Career**

- John Carney, 1990-00 320
- Rolf Benirschke, 1977-86
- 207 Nate Kaeding, 2004-12

# Most Attempts, Season

- 40 John Carney, 1993
- 38 John Carney, 1994
- 37 Nick Novak, 2013

# Most Attempts. Game

- Dick Van Raaphorst at N.Y. Jets Oct. 8, 1966
- 6 (6x) Last: Steve Christie vs. Den. Dec. 1, 2002
- 5 (25x) Last: N. Novak vs. Buffalo Nov. 19, 2017

# Longest

- 59 Michael Badgley vs. Cincinnati Dec. 9, 2018
- 57 Nate Kaeding at Tampa Bay Dec. 21, 2008
- 55 Nate Kaeding vs. Kansas City Nov. 29, 2009

# **RUSHING YARDS**

# **Most Seasons Leading League**

- 2 LaDainian Tomlinson, 2006, 2007
- Dick Post, 1968
- Paul Lowe, 1965

#### Most. Career

- 12,490 LaDainian Tomlinson, 2001-09
- 4,972 Paul Lowe, 1960-68
- 4.297 Marion Butts, 1989-93

# Most, Season

- 1,815 LaDainian Tomlinson, 2006
- 1.683 LaDainian Tomlinson, 2002
- 1,645 LaDainian Tomlinson, 2003

#### Most. Game

- 243 LaDainian Tomlinson vs. Oakl. Dec. 28, 2003
- 220 LaDainian Tomlinson vs. Denver Dec. 1, 2002
- LaDainian Tomlinson vs. N.E. Sept. 29, 2002 Gary Anderson vs. Kansas City, Dec. 18, 1988

### **Longest Run**

- 87t Melvin Gordon at New England Oct. 29, 2017
  - Paul Lowe at Dallas Sept. 10, 1961
- 86t Keith Lincoln at Oakland, Sept. 30, 1962
- L. Tomlinson vs. Kansas City Dec. 17, 2006

# **RUSHING TOUCHDOWNS**

# **Most Seasons Leading League**

LaDainian Tomlinson, 2004, 2006, 2007

### Most. Career

- 138 LaDainian Tomlinson, 2001-09
- Chuck Muncie, 1980-84
- 38 Paul Lowe, 1960-67

- Most, Season LaDainian Tomlinson, 2006 28
  - Chuck Muncie, 1981 19
  - LaDainian Tomlinson, 2005 18

# Most. Game

- 4 LaDainian Tomlinson vs. Oak., Oct. 14, 2007
- L. Tomlinson at Cincinnati, Nov. 12, 2006 L. Tomlinson at San Francisco, Oct. 15, 2006
- Chuck Muncie vs. Denver, Nov. 29, 1981 Clarence Williams vs. Buffalo, Sept. 16, 1979
- (22x), Last: M. Gordon at Clev. Oct. 15, 2018 2 (116x), Last: M. Gordon vs. Oak. Dec. 22, 2019

### **RUSHING AVERAGE**

- Highest, Career (minimum 500 att.)
- 4.90 Paul Lowe, 1960-68 4.71

### Keith Lincoln, 1961-66, 68 4.43 Dick Post, 1967-70

- Highest, Season (minimum 100 att.)
- 6.45 Keith Lincoln, 1963 6.29 Paul Lowe, 1960

### 5.71 Paul Lowe, 1963

- Highest, Game (minimum 10 att.)
  - Michael Turner at Denver Oct. 7, 2007
    - Keith Lincoln at Oakland Sept. 30, 1962 Keith Lincoln at Kansas City Oct. 20, 1963

# **RUSHING ATTEMPTS**

# **Most Seasons Leading League**

1 Paul Lowe, 1965

Most, Career 2.880 LaDainian Tomlinson, 2001-09

# 1,059 Melvin Gordon, 2015-19

# 1,031 Marion Butts, 1989-93

- Most. Season 372 LaDainian Tomlinson, 2002
  - LaDainian Tomlinson, 2006 348
  - 343 Natrone Means, 1994

# Most. Game

- 39 LaDainian Tomlinson at Oakland Oct. 20, 2002 Marion Butts at Kansas City Dec. 17, 1989 (3x) Last: L. Tomlinson at Oak. Nov. 21, 2004
- L. Tomlinson vs. Washington, Sept. 9, 2001
- Gary Brown at Oakland, Oct. 5, 1997

# **PASS ATTEMPTS**

# **Most Seasons Leading League**

1 Philip Rivers, 2015

# **Most, Career**

7,591 Philip Rivers, 2004-19

Dan Fouts, 1973-87 5,604

3,640 John Hadl, 1962-72

#### Most, Season

661 Philip Rivers, 2015

609 Dan Fouts, 1981

591 Philip Rivers, 2019

# Most, Game

Philip Rivers at Green Bay Oct. 18, 2015

Philip Rivers vs. Oakland Oct. 25, 2015

Mark Herrmann at Kansas City Dec. 22, 1985

Dan Fouts vs. Miami Nov. 18 1984 (OT)

# **PASS COMPLETIONS**

# **Most Seasons Leading League**

1 Philip Rivers, 2015

#### Most, Career

4,908 Philip Rivers, 2004-19

3,297 Dan Fouts, 1973-1987

John Hadl, 1962-1972 1,824

#### Most, Season

437 Philip Rivers, 2015

390 Philip Rivers, 2019

Philip Rivers, 2014

### Most, Game

Philip Rivers at Green Bay Oct. 18, 2015

Philip Rivers vs. Oakland Oct. 25, 2015

Justin Herbert vs. N.Y. Jets Nov. 22, 2020 Mark Herrmann at Kansas City Dec. 22, 1985 Dan Fouts vs. Miami Nov. 18, 1984 (OT)

# **Most Consecutive**

Philip Rivers vs. Arizona Nov. 25, 2018

Philip Rivers vs. Detroit Sept. 13, 2015 and at Cincinnati Sept. 20, 2015

Philip Rivers vs. Detroit Sept. 13, 2015 20

### **COMPLETION PERCENTAGE**

# **Most Seasons Leading League**

Philip Rivers, 2013

# Highest, Career (minimum 500 att.)

.647 Philip Rivers, 2004-19 Drew Brees, 2001-05 .622

Dan Fouts, 1973-87

# Highest, Season (minimum 140 att.)

.695 Philip Rivers, 2013

Philip Rivers, 2018 .683

Justin Herbert, 2020 .669

### Highest, Game (minimum 20 att.)

Philip Rivers vs. Ariz. Nov. 25, 2018 (28 of 29) .966

.900 Philip Rivers vs. K.C. Nov. 1, 2012 (18 of 20)

Drew Brees vs. Oak. Oct. 31, 2004 (22 of 25)

# **PASSING YARDS**

# **Most Seasons Leading League**

4 Dan Fouts, 1979, 1980, 1981, 1982

John Hadl, 1965, 1968, 1971

Philip Rivers, 2010

# **Most, Career**

59,271 Philip Rivers, 2004-19

43,040 Dan Fouts, 1973-87

26,938 John Hadl, 1962-72

# Most, Season

4,802 Dan Fouts, 1981

4,792 Philip Rivers, 2015

4,715 Dan Fouts, 1980

# Most, Game

503 Philip Rivers at Green Bay Oct. 18, 2015

Philip Rivers at Seattle Sept. 26, 2010

Dan Fouts at San Francisco Dec. 11, 1982 Dan Fouts vs. New York Giants Oct. 19, 1980

# Most Games 300 Yards or More, Career

Philip Rivers, 2004-19

Dan Fouts, 1973-87 51

John Hadl, 1962-72

# Most Games 300 Yards or More, Season

Philip Rivers, 2015, 2019 Dan Fouts, 1980

Dan Fouts, 1981, 1985

Justin Herbert, 2020

Philip Rivers, 2017, 2016, 2012, 2011, 2010 Dan Fouts, 1979

# Most Consecutive Games, 300 Yards or More

5 Philip Rivers, 2015

Dan Fouts, 1980-81, 1979

Philip Rivers, 2017, 2016, 2010-11 Dan Fouts, 1985, 1980

John Hadl, 1967

# Most Games 400 Yards or More, Career

11 Philip Rivers, 2004-18

Dan Fouts, 1973-87

Jim Harbaugh, 1999-00

# **Longest Completion**

99t Stan Humphries at Seattle Sept. 18, 1994

Jack Kemp at Denver Nov. 12, 1961

Ed Luther vs. Chicago Dec. 3, 1984

# **TOUCHDOWN PASSES**

# **Most Seasons Leading League**

2 John Hadl, 1968, 1971

Dan Fouts, 1981, 1982

Philip Rivers, 2008 (tied with Drew Brees)

# Most, Career

397 Philip Rivers, 2004-19

Dan Fouts, 1973-87

201 John Hadl, 1962-72

# Most, Season

Philip Rivers, 2008 34

33 Philip Rivers, 2016

Dan Fouts, 1981 Philip Rivers, 2013, 2018 32

# Most, Game

6 Dan Fouts at Oakland Nov. 22, 1981

(4x), Last: Drew Brees vs. Oak. Oct. 31, 2004

(29x), Last: Justin Herbert at N.O. Oct. 12, 2020

# **Most Consecutive Games**

28 Philip Rivers, 2012-14

Philip Rivers, 2017-18 27

23 Philip Rivers, 2009-10

# **INTERCEPTIONS THROWN**

# **Most Seasons Leading League**

1 Philip Rivers, 2016 John Hadl, 1968

### Most, Career

242 Dan Fouts, 1973-87

John Hadl, 1962-72

198 Philip Rivers, 2004-19

### Most, Season

John Hadl, 1968 32

John Hadl, 1972 26

25 John Hadl, 1971 Jack Kemp, 1960

# Most, Game

Ed Luther vs. Washington Oct. 31, 1983 John Hadl vs. Kansas City Dec. 8, 1968

(9x), Last: C. Whelihan at Sea. Dec. 13, 1998

(33x), Last: Philip Rivers vs. KC. Nov. 18, 2019

# Fewest, Season (minimum 150 att.)

3 Ed Luther, 1984 (151 att.)

Doug Flutie, 2003 (167 att.) John Friesz, 1993 (238 att.)

Stan Humphries, 1997 (225 att.)

# **Most Consecutive Attempts, None Intercepted**

Drew Brees, Oct. 17-Dec. 5, 2004

Philip Rivers, Nov. 27-Dec. 24, 2011 Dan Fouts, Sept. 27-Oct. 25, 1981

# Lowest Percentage, Season (minimum 150 att.)

Justin Herbert, 2020 Philip Rivers, 2017 John Friesz, 1993

Drew Brees, 2004 .018 Philip Rivers, 2009 .019

# **PASSER RATING**

# **Most Seasons Leading League**

1 Philip Rivers, 2008

# Highest, Career (minimum 500 att.)

95.1 Philip Rivers, 2004-19

Drew Brees, 2001-05

84.9 80.2 Dan Fouts, 1973-87

# Highest, Season (minimum 300 att.)

105.5 Philip Rivers, 2013, 2008, 2018

104.8 Drew Brees, 2004

104.4 Philip Rivers, 2009

# Highest, Game (minimum 20 att.)

157.1 Dan Fouts at Cleveland Sept. 7, 1981

Philip Rivers at Jacksonville Dec. 8, 2019

153.1 Drew Brees vs. Oakland Oct. 31, 2004

# **RECEIVING YARDS**

# **Most Seasons Leading League**

3 Lance Alworth, 1965, 1966, 1969

# Most, Career

11,841 Antonio Gates, 2003-18

9,584 Lance Alworth, 1962-70

9,203 Charlie Joiner, 1976-86

# Most, Season

1,602 Lance Alworth, 1965

1,393 Keenan Allen, 2017

Lance Alworth, 1966 1,383

# Most, Game

260 Wes Chandler vs. Cincinnati Dec. 20, 1982

Wes Chandler vs. Seattle Sept. 15, 1985 Lance Alworth at Kansas City Oct. 20, 1963

Average per Catch, Career (minimum 250 rec.)

Lance Alworth, 1962-70

18.6 Gary Garrison, 1966-76

# Vincent Jackson, 2005-11 Average per Catch, Season (minimum 35 rec.)

23.2 Lance Alworth, 1965

22.9 Gary Garrison, 1970

#### 21.2 Gary Garrison, 1968, 1971

**Longest Reception** 

99t Tony Martin at Seattle Sept. 18, 1994

Keith Lincoln at Denver Nov. 12, 1961 Bobby Duckworth at Chicago Dec. 3, 1984

# **RECEPTIONS Most Seasons Leading League**

3 Lance Alworth, 1966, 1968, 1969

2 Kellen Winslow, 1980, 1981 Most, Career

Antonio Gates, 2003-18 955 Keenan Allen, 2013-20

# 609

586 Charlie Joiner, 1976-86 Most, Season

104 Keenan Allen, 2019

Keenan Allen, 2017 102

#### LaDainian Tomlinson, 2003 100

Most, Game

Keenan Allen vs. N.Y. Jets Nov. 22, 2020 16 15 Austin Ekeler vs. Denver Oct. 6, 2019 Keenan Allen vs. Detroit Sept. 13, 2015

Kellen Winslow at Green Bay Oct. 7, 1984 Keenan Allen at Pittsburgh Dec. 2, 2018 Keenan Allen at Green Bay Oct. 18, 2015 David Boston at Jacksonville Oct. 5, 2003

# Kellen Winslow vs. Kansas City Dec. 11, 1983 **Most Consecutive Games With a Catch**

96 Lance Alworth, 1962-69

Antonio Gates, 2003-08 80 Charlie Joiner, 1978-84

# **RECEIVING TOUCHDOWNS**

# **Most Seasons Leading League**

3 Lance Alworth, 1964, 1965, 1966

#### Most, Career

116 Antonio Gates, 2003-18

- Lance Alworth, 1962-70
- 58 Gary Garrison, 1966-76

#### Most, Season

- 14 Tony Martin, 1996 Lance Alworth, 1965
- (5x), Last: Antonio Gates, 2004
- Antonio Gates, 2014 Gary Garrison, 1970

# Most, Game

- K. Winslow at Oakland Nov. 22, 1981 5
- Lance Alworth at Denver Dec. 1, 1968
- (14x) Last: D. Woodhead vs. Mia. Dec. 20, 2015

# **Most Consecutive Games**

- Antonio Gates, 2009-10 Lance Alworth, 1963
- John Jefferson, 1980
- Lance Alworth, 1964, 1967
- Keenan Allen, 2020, 2018 Lance Alworth, 1965-66

#### **SCRIMMAGE YARDS**

#### **Most, Career**

- 16,445 LaDainian Tomlinson, 2001-09
- 11,841 Antonio Gates, 2003-18
- 9,721 Lance Alworth, 1962-70

#### Most, Season

- 2,370 LaDainian Tomlinson, 2003
- LaDainian Tomlinson, 2006 2,323
- 2,172 LaDainian Tomlinson, 2002

# Most, Game

- LaDainian Tomlinson vs. Denver Dec. 1, 2002 271
- 261 Melvin Gordon vs. Tennessee Nov. 6, 2016
- LaDainian Tomlinson vs. Oakland Dec. 28, 2003 Wes Chandler vs. Cincinnati Dec. 20, 1982

### **INTERCEPTIONS BY**

# **Most Seasons Leading League**

1 Casey Hayward, 2016 Antonio Cromartie, 2007

# **Most, Career**

- Gill Byrd, 1983-92 42
- 29 Dick Harris, 1960-65
- 26 Rodney Harrison, 1994-02

# Most, Season

- 10 Antonio Cromartie, 2007
- Charlie McNeil, 1961
- 8 (4x) Last: Ryan McNeil, 2001

# Most, Game

- A. Cromartie vs. Indianapolis Nov. 11, 2007 Dwayne Harper vs. Oakland Nov. 27, 1995 Pete Shaw at Cincinnati Nov. 2, 1980 Clarence Duren at Miami Oct. 30, 1977 Chris Fletcher at Denver Nov. 30, 1975 Joe Beauchamp vs. Denver Sept. 24, 1972 Leslie Duncan at Oakland Sept. 25, 1966 Bud Whitehead at Buffalo Oct. 10, 1965 Dick Harris at Buffalo Nov. 17, 1963 Charlie McNeil vs. Houston Sept. 24, 1961 C. McNeil vs. New York Titans Dec. 18, 1960
- 2 (85x) Last: D. King at Browns Oct. 15, 2018

# **Most Consecutive Games**

- 5 Charlie McNeil, 1961
- (4x) Last: Greg Jackson, 1998
- (18x) Last: Stephen Cooper, 2008

# **INTERCEPTION RETURN YARDS**

# **Most Seasons Leading League**

1 Charlie McNeil, 1961

#### Most, Career

- 546 Gill Byrd, 1983-92
- Charlie McNeil, 1960-64 502
- Kenny Graham, 1964-69 477

#### Most, Season

- 349 Charlie McNeil, 1961
- Stanley Richard, 1994 224
- Vencie Glenn, 1987 166

# Most, Game

- Charlie McNeil vs. Houston, Sept. 24, 1961 177
- 106 Woodrow Lowe vs. Pittsburgh, Nov. 18, 1979 Vencie Glenn vs. Denver, Nov. 29, 1987 103

#### **Longest Return**

- Vencie Glenn vs. Denver, Nov. 29, 1987 103t
- Donald Frank at L.A. Raiders, Oct. 31, 1993
- 100t Leslie Duncan vs. Kansas City, Oct. 15, 1967

# INTERCEPTION RETURN TOUCHDOWNS

#### Most, Career

- Kenny Graham, 1964-69 Dick Harris, 1960-65
- Woodrow Lowe, 1976-86
- Eric Weddle, 2007-15 Joe Beauchamp, 1966-75

#### Most, Season

- Dick Harris, 1961 3
- (9x) Last: Demorrio Williams, 2012
- (76x) Last: Tevaughn Campbell, 2020

## Most, Game

1 (97x) Last: Tevaughn Campbell vs. N.Y. Jets Nov. 22, 2020

#### **SACKS**

# **Most Seasons Leading League**

1 Shawne Merriman, 2006

# Most, Career

- 105.5 Leslie O'Neal, 1986-95
- 69.5 Shaun Phillips, 2004-12
- 67.0 Gary Johnson, 1975-84

# Most, Season

- 17.5 Gary Johnson, 1980
- 17.0 S. Merriman, 2006 Leslie O'Neal, 1992 Steve DeLong, 1969
- 15.5 Fred Dean, 1978

# Most, Game (since 1982)

- Leslie O'Neal vs. Dallas Nov. 16, 1986
- (5x) Last: A. Barnes vs. Balt. Dec. 18, 2011
- 3.5 (3x) Last: Kendall Reyes at N.Y.J. Dec. 23, 2012

# **PUNTS**

# Most, Career

- 771 Darren Bennett, 1995-03
- Mike Scifres, 2003-15 756
- Dennis Partee, 1968-75 519

# Most, Season

- 95 Darren Bennett, 1998
- 92 Darren Bennett, 2000
- Darren Bennett, 1997, 1999 89

### Most, Game

- 11 (5x), Last: D. Bennett at Oak. Oct. 11, 1998
- (10x) Last: D. Kaser at Jax Nov. 12, 2017
- (14x), Last: D. Kaser at NYJ Dec. 24, 2017

# **PUNT YARDS**

### Most, Career

- 34,152 Mike Scifres, 2003-15
- 33,776 Darren Bennett, 1995-03
- 21,417 Dennis Partee, 1968-75

#### Most, Season

- 4,248 Darren Bennett, 2000
- 4,174 Darren Bennett, 1998
- 3,972 Darren Bennett, 1997

#### Most, Game

- 522 Darren Bennett at Oakland Oct. 11, 1998
- Mike Scifres at Denver Nov. 18, 2012 493
- 492 Dennis Partee at Kansas City Nov. 10, 1974

# **Longest Punt**

- Paul Maguire vs. Dallas Nov. 19, 1961 82
- 73 Dennis Partee at Denver Oct. 17, 1971
  - Mike Scifres at Buffalo, Sept. 21, 2014

#### **PUNTING AVERAGE**

# Highest, Career (minimum 100 att.)

- 47.4 Drew Kaser, 2016-18
- Mike Scifres, 2003-15 45.2
- Darren Bennett, 1995-03

# Highest, Season (minimum 50 att.)

- 48.3 Mike Scifres, 2012
- Drew Kaser, 2017 48.1
- Mike Scifres, 2010 467

# Highest, Game (minimum 4 att.)

- Mike Scifres at St. Louis Oct. 17, 2010 Darren Bennett at Pittsburgh Oct. 1, 1995
- Drew Kaser at Denver Oct. 30, 2016 57.0 Mike Scifres vs. Kansas City Oct. 19, 2014
- Darren Bennett at Kansas City Sept. 17, 2000 56.7 Darren Bennett at Denver Oct. 6, 1996

# **PUNT RETURN YARDS**

# **Most Seasons Leading League**

1 Leslie "Speedy" Duncan, 1965

# Most, Career

- 2,388 Mike Fuller, 1975-80
- 1,651 Leslie "Speedy" Duncan, 1964-70
- 1,407 Darrien Gordon, 1983-96

# Most, Season

- 537 Darrien Gordon, 1996
- Eric Metcalf, 1997
- Darrien Gordon, 1994 475

# Most, Game

- Eric Metcalf at Cincinnati Nov. 2, 1997 168
- Mike Fuller at Buffalo Nov. 21, 1976 Andre Coleman at Phil. Sept. 17, 1995

# 133

- **Longest Return** 
  - 95t L. Duncan vs. New York Jets, Nov. 24, 1968 90t Darrien Gordon at L.A. Raiders, Sept. 25, 1994
  - A. Coleman at Philadelphia, Sept. 17, 1995 Mike Fuller at New Orleans, Oct. 9, 1977

### **PUNT RETURN AVERAGE Most Seasons Leading League**

2 Leslie "Speedy" Duncan, 1965, 1966

# Highest, Career (minimum 50 ret.)

Highest, Season (minimum 20 ret.)

- 13.7 Darrien Gordon, 1993-96 Leslie "Speedy" Duncan, 1964-70
- Mike Fuller, 1975-80 11.3
- 15.5 Leslie "Speedy" Duncan, 1965 Darrien Gordon, 1996 14.9
- Desmond King, 2018 13.2 (4x), Last: Darrien Gordon, 1994

WEEK 13 vs. NEW ENGLAND

# **PUNT RETURN TOUCHDOWNS**

#### Most, Career

- 4 Leslie "Speedy" Duncan, 1964-70
- 3 Eric Metcalf, 1997 Darrien Gordon, 1993-96
- 2 (5x) Last: Desmond King, 2017-19

# Most, Season

- 3 Eric Metcalf, 1997
- 2 (3x) Last: Darrien Gordon, 1994
- 1 (19x) Last: Desmond King, 2019

#### Most, Game

- 2 Eric Metcalf at Cincinnati, Nov. 2, 1997
- 1 (25x) Last: D. King vs. Denver, Oct. 6, 2019

### **PUNT RETURNS**

# **Most Seasons Leading League**

1 Leslie Duncan, 1965

# **Most, Career**

- 212 Mike Fuller, 1975-80
- 138 Leslie "Speedy" Duncan, 1964-70
- 124 Lionel James, 1984-88

#### Most, Season

- 46 Mike Fuller, 1979
- 45 Eric Metcalf, 1997
- 39 Mike Fuller, 1978

# Most, Game

- 8 (4x) Last: Leon Johnson at Det. Dec. 7, 2003
- 7 (4x) Last: Mike Fuller at Hou. Dec. 17, 1978
- 6 (9x) Last: J. Herndon vs. Miami Dec. 20, 2015

#### **Most Fair Catches, Season**

- 25 Travis Benjamin, 2017
- 24 Kenny Graham, 1969
- 19 Chris Penn, 1999

Darrien Gordon, 1994

# **Most Fair Catches, Game**

- 6 Phil McConkey at Kansas City Dec. 17, 1989
- 5 Jeff Graham at Oakland Sept. 3, 2000 Kenny Graham vs. Cincinnati Oct. 4, 1969 Travis Benjamin vs. Denver Oct. 22, 2017

# KICKOFF RETURN YARDS

### **Most, Career**

- 6,469 Darren Sproles, 2005-10
- 3,997 Ronney Jenkins, 2000-02
- 3,914 Andre Coleman, 1994-96

# Most, Season

- 1,541 Ronney Jenkins, 2001
- 1,531 Ronney Jenkins, 2000
- 1,528 Darren Sproles, 2005

#### Most, Game

- 250 Ronney Jenkins, at Oakland Nov. 18, 2001
  - 221 Ronney Jenkins vs. N.O. Sept. 10, 2000
- 215 Richard Goodman at Oakland Jan. 1, 2012

# **Longest Return**

- 105t Richard Goodman at Oakland Jan. 1, 2012103t Darren Sproles at Denver Sept. 14, 2008
  - Keith Lincoln vs. N.Y. Titans Sept. 16, 1962
- 99t Micheal Spurlock vs. Oakland Dec. 30, 2012

#### **KICKOFF RETURN AVERAGE**

# Highest, Career (minimum 75 ret.)

- 25.3 Leslie "Speedy" Duncan, 1964-70
- 25.1 Darren Sproles, 2005-10
- 24.2 Ronney Jenkins, 2000-02

#### Highest, Season (minimum 10 ret.)

- 29.7 Antonio Cromartie, 2006
- 28.4 Keith Lincoln, 1962
- 28.0 Leslie "Speedy" Duncan, 1969

# **KICKOFF RETURN TOUCHDOWNS**

#### Most, Career

- 4 Andre Coleman, 1994-96
- 3 Ronney Jenkins, 2000-02
- 2 Darren Sproles, 2005-08 Anthony Miller, 1988-93

#### Most, Season

- 2 (3x) Last: Ronney Jenkins, 2001
- 1 (13x) Last: Micheal Spurlock, 2012

#### Most, Game

1 (19x) Last: M. Spurlock vs. Oak. Dec. 30, 2012

#### **KICKOFF RETURNS**

#### Most, Career

- 258 Darren Sproles, 2005-10
- 166 Andre Coleman, 1994-96
- 165 Ronney Jenkins, 2000-02

#### Most, Season

- 67 Ronney Jenkins, 2000
- 63 Darren Sproles, 2005
- 62 Andre Coleman, 1995

# Most, Game

- 8 (5x) Last: D. Sproles at N.O. (at London) Oct. 26, 2008
- 7 (13x) Last: D. Sproles vs. Denver Oct. 19, 2009
- 6 (36x) Last: R. Goodman at Oakland Jan. 1, 2012

# **COMBINED KICKOFF AND PUNT RETURN YARDS**

#### Most, Career

- 7,404 Darren Sproles, 2005-10
- 5,037 Leslie "Speedy" Duncan, 1964-70
- 4,240 Andre Coleman, 1994-96

#### Most, Season

- 1,737 Andre Coleman, 1995
- 1,636 Darren Sproles, 2005
- 1,625 Darren Sproles, 2008

#### **COMBINED KICKOFF AND PUNT RETURNS**

# Most, Career

- 372 Darren Sproles, 2005-10
- 289 Mike Fuller, 1975-80
- 272 Leslie "Speedy" Duncan, 1964-70

#### Most, Season

- 90 Andre Coleman, 1995
- 81 Darren Sproles, 2005
- 80 Darren Sproles, 2009

# SERVICE

# Most Seasons, Active Player

- 17 David Binn, 1994-10
- 16 Philip Rivers, 2004-19
- Antonio Gates, 2003-18
- 15 Dan Fouts, 1973-87
   Russ Washington, 1968-82
- 14 Don Macek, 1976-89
- Doug Wilkerson, 1971-84

### **Most Games**

- 256 David Binn, 1994-10
- 236 Antonio Gates, 2003-18
- 228 Philip Rivers, 2004-19
- 200 Junior Seau, 1990-02
  - Russ Washington, 1968-82

### **Most Consecutive Games**

- 225 Philip Rivers, 2005-19
- 179 David Binn, 1994-10
- 178 Russ Washington, 1968-80

# **Most Consecutive Starts**

- 224 Philip Rivers, 2006-19
- 148 Russ Washington, 1970-80
- 148 Russ Washington, 1970-1 140 Walt Sweeney, 1964-73

#### † indicates 9-game strike season

#### **GAMES WON**

# Most, Season

- 14 2006
- 2009 13
- 1961, 1979, 2004, 2018 12

# **Fewest, Season**

- 1 2000
- 2 1973, 1975
- 4 1962, 1972, 1986, 1991, 1997, 2003, 2015

# **Most Consecutive**

- 15 Nov. 27, 1960-Dec. 3, 1961
- Oct. 25, 2009-Jan. 3, 2010
  - Oct. 29, 2006-Sept. 9, 2007
- 8 (4x) Last: Oct. 24-Dec. 19, 2004

#### **Most Consecutive at Home**

- 10 Nov. 5, 1978-Nov. 25, 1979
- Sept. 17, 2006-Sept. 9, 2007 Nov. 27, 1960-Dec. 9, 1961
- 8 Oct. 4, 1992-Sept. 19, 1993

#### **Most Consecutive on Road**

- 11 Oct. 2, 1960-Nov. 12, 1961
- Oct. 25, 2009-Dec. 25, 2009 Nov. 4, 1979-Sept. 28, 1980 Oct. 14, 2018 -Dec. 30, 2018
- Jan. 2, 1994-Oct. 16, 1994

#### **Most Consecutive at Start of Season**

- 11 1961
- 1994 6
- 1966, 1980, 2002 4

#### **GAMES LOST**

### Most, Season

- 15 2000
- 1975, 1986, 1991, 1997, 2003, 2015
- 1973, 1998, 2001, 2016, 2019 11

# **Fewest, Season**

- 2 1961, 1965, 2006
- 2009, 1963, 1982<sup>†</sup>
- 4 1960, 1979, 2004

### **Most Consecutive**

- 11 Sept. 3, 2000-Nov. 19, 2000 Sept. 21, 1975-Nov. 30, 1975
- (3x) Last: Dec. 8, 2002-Oct. 5, 2003
- 8 (5x) Last: Dec. 4, 2016-Sept. 24, 2017

# **Most Consecutive at Home**

- 7 Nov. 13, 2016-Oct 1, 2017
- 6 (3x) Last: Nov. 13, 2016-Sept. 24, 2017
- 5 (6x) Last: Nov. 13, 2016-Sept. 17, 2017

### **Most Consecutive on Road**

- 11 Oct. 6, 1985-Oct. 26, 1986
- 8 (3x) Last: Sept. 3, 2000-Dec. 17, 2000
- Nov. 10, 2002-Oct. 5, 2003
- Sept. 20, 1998-Dec. 27, 1998

# Most Consecutive on Road Without Victory (Ties incl.)

14 Nov. 22, 1970-Nov. 19, 1972

# **POINTS**

# Most, Season

- 492 2006
- 478 1981
- 467 1985

### Most, Game

- 58 vs. Denver, Dec. 22, 1963
- 55 at Oakland, Nov. 22, 1981
  - vs. Denver, Oct. 20, 1968
- 54 vs. Buffalo, Nov. 19, 2017

# **Most Game, Both Teams**

- 98 vs. Pittsburgh, Dec. 8, 1985
- 93 vs. N.Y. Titans, Dec. 18, 1960
- 90 at Cincinnati, Nov. 12, 2006

# Most, Half

- 42 Nov. 12, 2006 at Cincinnati (second half)
- Nov. 5, 1961 vs. N.Y. Titans (second half)
- Nov. 19, 2017 vs. Buffalo (first half)

#### Most. Quarter

28 vs. Arizona Nov. 25, 2018 (second quarter) at Kansas City Nov. 15, 1964 (second quarter) vs. N.Y. Titans Nov. 5, 1961 (third quarter) vs. Houston Sept, 24, 1961 (second quarter)

#### Most, Quarter, Both Teams

38 at Denver Sept. 14, 2008 (second quarter) at Kansas City Oct. 19, 1986 (second quarter) at Denver Oct. 6, 1963 (second quarter) at Boston Oct. 7, 1961 (second quarter)

#### Fewest, Season

- 188 1973
- 189 1975
- 212 1974

#### Fewest, Game

0 (28x) Last: at Miami Nov. 2, 2014

#### **Most Consecutive Games Not Shutout**

- 241 Nov. 7, 1999-Oct. 23, 2014
- 114 Oct. 4, 1992-Oct. 24, 1999
- 105 Sept. 7, 1962-Oct. 26, 1969
- 98 Nov. 16, 2014-Present

#### **TOUCHDOWNS**

#### Most, Season

- 61 1981
- 60 1985
- 59 2006

#### Most. Game

- 8 vs. Pittsburgh Dec. 8, 1985 at Oakland Nov. 22, 1981
- (8x) Last: vs. Denver Dec. 28, 2008
- 6 (37x) Last: at Jacksonville Dec. 8, 2019

# Fewest, Season

- 22 1973, 1975
- 23 1998
- 25 1977, 1999

# **POINTS AFTER TOUCHDOWN**

# Most, Season

- 58 2006
- 55 1981 54 2004
- Most, Game
  - (7x) Last: vs. Denver Dec. 28, 2008
    - (30x) Last: at Jacksonville Dec. 8, 2019
    - (52x) Last: at Cleveland Oct. 15, 2018

# Fewest, Season

- 19 1973, 1998
- 1975 20
- 21 1977

# **TWO-POINT CONVERSIONS**

# Most, Season

- 6 2018
- 1994
- 1962, 1963, 1968, 1998, 2003, 2008, 2010, 2 2015

# Most, Game - (since 1994)

- (2x) Last: Antonio Gates and Melvin Gordon vs. K.C. Sept. 9, 2018
- (20x) Last: Keenan Allen at Buffalo Nov. 29, 2020

# Most Attempts, Season

- 8 2018
- 7 1994
- 2008
- 1995, 1998, 2000, 2020

### Most Attempts, Game - (since 1994)

- 3 (2x) Last: vs. Kansas City Sept. 9, 2018
- 2 (5x) Last: vs. Kansas City Sept. 9, 2018 (39x) Last: vs Kansas City Nov. 18, 2019

# **FIELD GOALS**

# Most, Season

- 34 1994, 2013
- 2009 32
- 1993, 1999

### Most. Game

- (3x) Last: at Oakland Oct. 5, 1997 6
- (11x) Last: at Oakland Sept. 10, 2012
- (36x) Last: vs. Green Bay Nov. 3, 2019

# **Most Attempts, Season**

- 43 2001
- 40 1993
- 38 1994

# Most Attempts, Game

- at N.Y. Jets Oct. 8, 1966
- (6x) Last: vs. Buffalo Nov. 19, 2017
- 5 (27x) Last: vs. Green Bay, Nov. 3, 2019

#### Most, Game, Both Teams

- 9 vs. Kansas City Sept. 29, 1996
- at Indianapolis Nov. 3, 1996
- vs. New England Nov. 9, 1975 (15x) Last: at Atlanta Oct. 23, 2016

# Most Attempts, Game, Both Teams

- (4x) Last: vs. Seattle Dec. 12, 1999 10
- (3x) Last: vs. Denver Dec. 1, 2002
- 8 (22x) Last: at Atlanta Oct. 23, 2016

# **Fewest Made, Season**

- 6 1974
- 10 1976
- 12 1964, 1970, 1973, 1975

# **Fewest Attempts, Season**

- 16 1974
- 19 1970
- 1962, 1976, 1988, 2003 20

# **FIRST DOWNS**

# Most, Season

- 380 1985
- 379 1981
- 374 1984
- Most. Game 35 at Kansas City Oct. 19, 1986
  - vs. Miami Nov. 18, 1984 (OT)
  - vs. Cincinnati Dec. 20, 1982 at Philadelphia Sept. 15, 2013

# vs. Oakland Oct. 31, 2004

- Most, Game, Both Teams
  - 62 vs. Seattle Sept. 15, 1985 58 vs. Seattle Dec. 29, 2002 (OT) at Cincinnati Sept. 22, 1985
  - vs. Miami Nov. 18, 1984 (OT) at New England, Sept. 18, 2011

# at San Francisco Dec. 11, 1982

- Fewest, Season
  - 198 1973, 1975
  - 208 1961

#### 217 1962

- **Fewest. Game** 
  - 3 at Denver Nov. 30, 1975 at Denver Nov. 16, 2003
  - vs. Oakland Oct. 5, 1970 vs. Pittsburgh Dec. 24, 2000

# at Seattle Nov. 22, 1987

- Most by Rushing, Season
  - 137 2006
  - 131 2004 127 1965, 1981

# Most by Rushing, Game

- 19 vs. Oakland Nov. 27, 1960
- 18 vs. Houston Oct. 3, 1965
- (3x) Last: vs. Denver, Dec. 28, 2008 17

# **Fewest by Rushing, Game**

- 0 vs. Oakland Dec. 5, 2010
- at Oakland Nov. 14, 1999
- (17x) Last: at Indianapolis Sept. 25, 2016

#### 2 (51x) Last: at Chicago Oct. 27, 2019 Most by Passing, Season

- 259 1985
- 244 1980
- 240 1984

Most by Passing, Game	Fewest Yards, Game	Fewest Touchdowns, Season
27 vs. Seattle Sept. 15, 1985	2 vs. Boston Dec. 17, 1961	7 1975
26 at Green Bay Oct. 18, 2015	3 vs. Dallas Texans Nov. 19, 1961	9 1973
23 vs. Cincinnati Dec. 20, 1982	11 vs. Buffalo Nov. 20, 1960	11 1977, 1988, 1998
vs. N.Y. Giants Oct. 19, 1980	Most Touchdowns, Season	Most Touchdowns, Game
Fewest by Passing, Season	32 2006	7 at Oakland Nov. 22, 1981
89 1975	26 1981	5 (9x) Last: vs. Oakland Oct. 31, 2004
93 1973	25 1979	4 (31x) Last: at New Orleans Oct. 12, 2020
110 1961	Fewest Touchdowns, Season	Most Had Intercepted, Season
Fewest by Passing, Game	4 2012, 2015	34 1962, 1998
0 at Kansas City Sept. 20, 1998	5 1997	33 1968, 1983, 1986
1 at Denver Nov. 30, 1975 (OT)	6 2014	30 1964, 1973, 1978, 1985, 2000
2 (3x) Last: at Denver Nov. 16, 2003	Most Touchdowns, Game	Most Had Intercepted, Game
Most by Penalty, Season	5 (4x) Last: vs. Denver Dec. 28, 2008	7 at Seattle Dec. 13, 1998
39 2013, 2019	4 (22x) Last: at Tennessee Dec. 25, 2009	vs. Kansas City Dec. 8, 1968
37 2004, 2014	3 (47x) Last: at Cleveland Oct. 15, 2018	6 (6x) Last: vs. Green Bay Oct. 24, 1999
36 2016	, , , , , , , , , , , , , , , , , , , ,	5 (14x) Last: at Denver Dec. 27, 1987
Most by Penalty, Game	RUSHING AVERAGE	Fewest Had Intercepted, Season
7 (3x) Last: vs. Tennessee Nov. 13, 2016	Highest, Season	8 2004
6 (5x) Last: at Baltimore Nov. 30, 2014	5.6 1963	9 2006
5 (21x) Last: vs. N.Y. Jets Nov. 22, 2020	5.1 2003	10 2009
Fewest by Penalty, Season	4.9 2006	
11 1975	Highest, Game	SACKED ATTEMPTING TO PASS
12 1964	8.52 vs. N.Y. Jets Dec. 24, 1967	Most Times, Season
13 1968	8.44 vs. Denver Dec. 22, 1963	57 1970
	8.26 vs. Cleveland Nov. 5, 2006	53 2000
NET YARDS GAINED		51 1997
Most, Season	PASSING	Fewest Times, Season
6,744 1981	Most Attempts, Season	11 1967
	• •	
6,535 1985	667 2015	12 1982†
6,410 1980	662 1984	18 1968, 2017
Most, Game	635 1983	Most Times Sacked Opponent, Season
661 vs. Cincinnati Dec. 20, 1982	Most Attempts, Game	62 1986
593 vs. L.A. Raiders Nov. 10, 1985	65 at Green Bay Oct. 18, 2015	61 2006
581 vs. Denver Oct. 20, 1968	at Kansas City Oct. 19, 1986	60 1980
Most, Game, Both Teams	58 vs. Oakland Oct. 25, 2015	Most Times Sacked Opponent, Game
1,102 vs. Cincinnati Dec. 20, 1982	at Kansas City Dec. 22, 1985	11 at New York Jets Dec. 23, 2012
1,057 vs. Denver Oct. 20, 1968	56 vs. Miami Nov. 18, 1984, (OT)	vs. Dallas Nov. 16, 1986
		the contract of the contract o
1,050 at Philadelphia Sept. 15, 2013	Fewest Attempts, Season	10 vs. Green Bay Sept. 24, 1978
Fewest, Season	337 1975	9 (5x) Last: at Cleveland Dec. 24, 2016
3,411 1975	338 1982 <sup>†</sup>	
3,622 1973	349 1974	PUNTS
3,953 1970	Fewest Attempts, Game	Most, Season
Fewest, Game	6 at Cleveland Dec. 19, 2004	95 1998
70 at Denver Nov. 2, 1969	10 vs. Kansas City Dec. 18, 1988	92 2000
93 vs. Oakland Oct. 5, 1975	11 (2x) Last: vs. Houston Oct. 28, 2007	90 1997
96 at Denver Nov. 16, 2003	Most Completions, Season	Most, Game
Most Total Offensive Plays, Season	442 2015	11 (5x) Last: at Oakland Oct. 11, 1998
1,154 1984	401 1984	10 (11x) Last: at Jacksonville Nov. 12, 2017
1,135 1980	386 1985	9 (12x) Last: at New York Jets Dec. 24, 2017
1,129 1981	Most Completions, Game	Fewest, Season
Fewest Total Offensive Plays, Season	43 at Green Bay Oct. 18, 2015	23 1982 <sup>†</sup>
617 1982 <sup>†</sup>	38 vs. Oakland Oct. 25, 2015	45 1972
753 1963	37 (4x) Last: vs. N.Y. Jets Nov. 22, 2020	47 2011
759 1964	Fewest Completions, Game	Fewest, Game
	1 at Kansas City Sept. 20, 1998	0 (7x) Last: at Miami Sept. 29, 2019
RUSHING	3 vs. Oakland Oct. 5, 1975	1 (35x) Last: vs. Kansas City, Jan. 1, 2017
Most Attempts, Season	4 at Cleveland Dec. 19, 2004	2 (79x) Last: vs. Minnesota, Dec. 15, 2019
590 1978	vs. Kansas City Nov. 2, 1986	Fewest, Game, Both Teams
525 2004	Most Net Yards Gained, Season	1 (2x) Last: at Oakland Jan. 1, 2012
522 2006	4,870 1985	2 (7x) Last: vs. Kansas City Jan. 1, 2017
	· ·	
Most Attempts, Game	4,739 1981	3 (16x) Last: at Rams, Sept. 23, 2018
58 vs. Oakland, Nov. 20, 1977	4,661 1983	
53 (4x) Last: vs. Detroit Dec. 16, 2007	Most Net Yards Gained, Game	PUNT YARDS
51 at Kansas City Sept. 12, 1983	494 vs. Seattle Sept. 15, 1985	Most, Season
Fewest Attempts, Season	488 at Green Bay Oct. 18, 2015	4,248 2000
267 1982 <sup>†</sup>	486 vs. Cincinnati Dec. 20, 1982	4,174 1998
351 2000	Fewest Net Yards Gained, Season	3,972 1997
361 1966	1,610 1975	Most, Game
Most Yards, Season	1,808 1973	522 at Oakland Oct. 11, 1998
2,578 2006	2,244 1977	493 at Denver Nov. 18, 2012
2,257 1990	Fewest Net Yards Gained, Game	492 at Kansas City Nov. 10, 1974
2,248 1991	-22 vs. Oakland Oct. 5, 1975	
		Fewest, Season
Most Yards, Game	-19 at Kansas City Sept. 20, 1998	868 1982 <sup>†</sup>
289 vs. Denver Dec. 28, 2008	7 at Washington Sept. 16, 1973	1,813 1972
287 vs. N.Y. Jets Oct. 13, 1963	Most Touchdowns, Season	2,234 2011
274 vs. Detroit Dec. 16, 2007	37 1985	Highest Average, Season
	34 1981, 2008	48.1 2017
	33 2016	47.5 2011
		47.0 2019

Lowest Average, Season	KICKOFF RETURN YARDS	Most Lost, Season
36.3 1978	Most, Season	22 1980, 1981, 1983
36.5 1979	1,804 2003	21 1973, 1978
36.8 1975	1,792 2000	20 1972, 1987, 2000
PUNT RETURNS	1,716 2001	Most Lost, Game
Most, Season	Most, Game 269 at Oakland Nov. 18, 2001	6 vs. Green Bay Sept. 24, 1978 4 (10x) Last: at Baltimore Dec. 10, 2000
57 1978	242 vs. Atlanta Oct. 21, 1973	3 (40x) Last: at Indianapolis Sept. 25, 2016
52 1979	232 vs. Kansas City Dec. 13, 1964	Most Own Recovered, Season
49 2003	Fewest, Season	25 1985
Most, Game	474 2017	21 1979
8 (4x) Last: at Detroit Dec. 7, 2003	508 2016	20 1972, 1973, 1975, 1983
7 (7x) Last: at Houston Dec. 7, 1978	577 2014	Most Own Recovered, Game
6 (13x) Last: vs. Miami Dec. 20, 2015	Highest Average, Season	5 (5x) Last: vs. Oakland Dec. 26, 1999
Fewest, Season	26.0 2001	4 (7x) Last: vs. Seattle Sept. 14, 2014
12 1982 <sup>†</sup>	25.6 2011	3 (42x) Last: at Denver Jan. 3, 2016
20 2015	25.5 2007	Fewest Own Recovered, Season
21 1966 Most Fair Catches, Season	Lowest Average, Season 16.5 1961	4 1963, 2013 7 1989, 2009
32 1969	17.5 1986	8 1965, 1967, 1968, 1993, 2002, 2003, 2016
26 2015, 2017	18.0 1992	Most Opponents Recovered, Season
25 1991, 1999	1010	22 1986
Most Fair Catches, Game	<b>KICKOFF RETURN TOUCHDOWNS</b>	18 1973, 1979, 1980, 1981, 2007
6 at Kansas City Dec. 17, 1989	Most, Season	17 1960, 1961, 1963, 1983, 1984
vs. Chicago Dec. 4, 1978	2 1988, 1994, 1995, 2001	Fewest Opponents Recovered, Season
5 (3x) Last: at Oakland Sept. 3, 2000	1 1962, 1985, 1989, 1991, 1997, 2000, 2004,	3 2019
4 (11x) Last: at New York Jets Dec. 24, 2017	2007, 2008, 2011, 2012	4 2011
Fewest Fair Catches, Season	Most, Game	5 1963
0 1960, 1961, 1962, 1963, 1964, 1965, 1975	1 (19x) Last: vs. Oakland Dec. 30, 2012	DOINTS ALLOWED
1 1976 3 1977	PENALTIES	POINTS ALLOWED
3 1977	Most Seasons Leading League	Most, Season 462 1983
PUNT RETURN YARDS	3 1962, 1964, 1965	441 2003
Most, Season	Most, Season	440 2000
590 1978	137 1998	Most, Game
559 1996	129 1997	57 at St. Louis Oct. 1, 2000
542 1998	128 1981	52 at Pittsburgh Nov. 25, 1984
Most, Game	Most, Game	51 at Oakland Oct. 29, 1967
168 at Cincinnati Nov. 2, 1997	19 at Kansas City Nov. 16, 1997	Most, Quarter
151 vs. Kansas City Sept. 20, 1965	16 vs. Baltimore Nov. 15, 1998	31 at Oakland Dec. 8, 1963 (4Q)
139 vs. New York Titans Nov. 5, 1961	15 at Indianapolis Nov. 3, 1997	30 at St. Louis Nov. 20, 1983 (2Q)
Fewest, Season	Fewest, Season	28 (5x) Last: at Minnesota Nov. 28, 1999 (2Q)
84 2015 118 2019	63 1969 64 1982 <sup>†</sup>	<b>Fewest, Season</b> 205 1977
138 1982 <sup>+</sup>	68 1966	219 1961
Highest Average, Season	Fewest, Game	221 1982 <sup>†</sup>
15.5 1961	0 (5x) Last: at Denver Oct. 9, 2011	Fewest, Game
14.7 1996	1 (28x) Last: vs. Buffalo Nov. 19, 2017	0 (18x) Last: vs. Denver Oct. 22, 2017
13.4 1965	2 (39x) Last: at Oakland Dec. 22, 2019	3 (16x) Last: at Denver Nov. 22, 2009
Lowest Average, Season	Most Yards, Season	6 (19x) Last: at Dallas Nov. 23, 2017
4.2 2015	1,229 1998	
5.4 2019	1,101 1997	FIRST DOWNS ALLOWED
5.6 1970	1,039 1988	Most, Season
DUNT BETURN TOUGUS OWNG	Most Yards, Game	365 1981 364 1995
PUNT RETURN TOUCHDOWNS	148 vs. N.Y. Jets Oct. 13, 1963	364 1985 347 1983
Most, Season 3 1997	146 vs. Baltimore Nov. 15, 1998 at Kansas City Nov. 16, 1997	Most, Game
2 1965, 1973, 1990, 1994	138 at Seattle Nov. 16, 1981	34 (3x) Last: at Denver Sept. 14, 2008
1 (16x) Last: 2019	· · · · · · · · · · · · · · · · · · ·	33 (2x) Last: at Rams, Sept. 23, 2018
Most, Game	FUMBLES	32 at Pittsburgh Oct. 4, 2009
2 at Cincinnati Nov. 2, 1997	Most, Season	Fewest, Season
1 (25x) Last: vs. Denver Oct. 26, 2019	44 1985	190 1965
	42 1983	196 1982 <sup>†</sup>
KICKOFF RETURNS	40 1972, 1973, 1980	224 1962
Most, Season	Most, Game	Fewest, Game
84 2003 83 2000	<ul><li>9 vs. Green Bay Sept. 24, 1978</li><li>7 vs. Cincinnati Sept. 30, 1973</li></ul>	5 vs. Kansas City Dec. 12, 2010 at Tampa Bay Sept. 19, 1976
75 1997	6 (5x) Last: vs. Pittsburgh Dec. 13, 1987	6 (2x) Last: at Oakland Oct. 11, 1998
Most, Game	Most by Opponent, Game	7 (5x) Last: vs. Houston Sept. 15, 2002
9 (7x) Last: vs. New York Jets Nov. 3, 2002	9 at Kansas City Nov. 15, 1964	Most by Rushing, Season
8 (15x) Last: at N.O. (at London) Oct. 26, 2008	7 (3x) Last: vs. Washington Sept. 9, 2001	154 1975
7 (51x) Last: at Seattle Sept. 26, 2010	6 (6x) Last: vs. Arizona Dec. 9, 1995	143 1971
Most, Game, Both Teams	Most, Game, Both Teams	137 1983
17 vs. Pittsburgh Dec. 8, 1985	11 (3x) Last: vs. Kansas City Oct. 13, 1985	Most by Rushing, Game
16 vs. New York Titans Dec. 18, 1960	10 (5x) Last: vs. Seattle Nov. 25, 1990	19 (3x), Last: at Seattle Nov. 22, 1987
15 (3x) Last: at New York Giants Oct. 2, 1983	9 (7x) Last: vs. Washington Sept. 9, 2001	17 vs. Houston Sept. 23, 1962
	Fewest, Season 13 1993	16 vs. New England Oct. 16, 1977 vs. Kansas City Dec. 18, 1966
	14 2009, 2013	vs. Nansas City Dec. 10, 1300
	16 1963, 2002, 2014	
	• • •	

Fewest by Rushing, Season **Most Yards, Game Most Touchdowns, Game** 378 at Minnesota Nov. 4, 2007 (8x) Last: at Tampa Bay, Oct. 4, 2020 54 1965 65 1982 at San Francisco Dec. 20, 2014 (30x) Last: vs. Kansas City Sept. 9, 2018 71 1969 at Denver Nov. 30, 1975 (108x) Last: at Denver, Nov. 1, 2020 **Fewest by Rushing, Game Fewest Yards, Season Fewest Touchdowns, Season** 10 1982<sup>†</sup> (5x) Last: at Indianapolis Nov. 28, 2010 961 1982<sup>†</sup> (23x) Last: vs. Green Bay Nov. 3, 2019 1,094 1965 11 1979 (42x) Last: vs. Cleveland Oct. 4, 2015 1,140 1998 13 1966, 1970, 1974 **Fewest Yards, Game** Most by Passing, Season at Oakland (at San. Fran.) Oct. 22, 1961 218 1985 **INTERCEPTIONS BY** at Carolina Dec. 17, 2000 216 1981 Most, Season at Oakland Oct. 5, 1997 213 2008 49 1961 (NFL Record) 13 Most by Passing, Game Most Touchdowns, Season 31 1969 24 at Denver Nov. 19, 2000 1983 30 1964, 2007 26 1971, 1981, 1985 23 at New England Sept. 18, 2011 25 Most, Game (4x) Last: vs. Philadelphia Nov. 15, 2009 1973, 1984 23 6 (6x) Last: vs. Indianapolis Nov. 11, 2007 **Fewest by Passing, Season Fewest Touchdowns, Season** (9x) Last: vs. Buffalo Nov. 19, 2017 105 1977 7 1961, 1965 4 (30x) Last: at Indianapolis Nov. 28, 2010 114 1971 8 1999, 2011 Most, Game, Both Teams 116 1965 10 (12x) Last: 2012 10 at Seattle Dec. 13, 1998 **Most Touchdowns Allowed, Game Fewest by Passing, Game** (2x) Last: at Denver Sept. 21, 1980 (3x) Last: vs. Oakland Dec. 28, 2003 5 vs. Atlanta Oct. 21, 1973 8 (11x) Last: vs. Indianapolis Nov. 11, 2007 (6x) Last: at Cleveland Dec. 19, 2004 at Houston Sept. 18, 1960 **Fewest, Season** (12x) Last: vs. Minnesota, Sept. 11, 2011 (11x) Last: at Washington Nov. 3, 2013 2014 Most by Penalty, Season 3 (47x) Last: vs. Denver Nov. 18, 2018 1970 41 2000, 2004, 2014 10 2005 35 1981, 1997, 1998 **PASSING ALLOWED Most Yards Returned, Season** 33 2017 Most Attempts, Season 929 1961 (NFL Record) Most by Penalty, Game 636 1996 562 1979 vs. Cleveland, Nov. 5, 2006 607 2002, 2004 499 1984 (9x) Last: vs. Kansas City Sept. 24, 2017 605 2008 **Most Yards Returned, Game** (22x) Last: vs. N.Y. Jets Nov. 22, 2020 Most Attempts, Game 194 vs. Houston Sept. 24, 1961 **Fewest by Penalty, Season** 174 vs. Denver Oct. 29, 1961 vs. St. Louis Sept. 20, 1987 12 1982<sup>†</sup> (2x) Last: vs. Tennessee Oct. 3, 2004 171 vs. Pittsburgh Nov. 18, 1979 13 1969, 1992 (2x) Last: at Oakland Sept. 22, 1996 **Fewest Yards Returned, Season Fewest Attempts, Season** 14 1976 2014 65 330 1977 90 1970 **NET YARDS ALLOWED** 341 1973 123 1999 Most, Season 342 1982<sup>†</sup> Most Touchdowns by Returns, Season 1985 **Fewest Attempts, Game** 1961 (NFL Record) 6,265 6,136 1981 at Detroit Nov. 6, 1977 2012 4 1984, 2000 6,034 2002 (2x) Last: at Denver Dec. 10, 1972 Most Touchdowns by Returns, Game Most, Game 13 (4x) Last: at Cincinnati Oct. 4, 1987 614 at St. Louis Oct. 1, 2000 **Most Completions, Season** 2 at Indianapolis Nov. 28, 2010 591 vs. Seattle Dec. 29, 2002 411 2008 vs. Denver Oct. 29, 1961 553 at Oakland Sept. 22, 1996 375 2002 1 (92x) Last: vs. N.Y. Jets Nov. 22, 2020 **Fewest, Season** 372 2004 **Most Consecutive Games** 3,253 1982<sup>+</sup> **Most Completions, Game** 46 1960-63 (NFL Record) 3,268 1965 vs. Cincinnati Dec. 20, 1982 **PUNT RETURNS** 1977 vs. Tennessee Oct. 3, 2004 3,652 Kansas City Oct. 9, 1994 Most by Opponents, Season Fewest, Game 37 58 at Oakland (at San. Fran.) Oct. 22, 1961 **Fewest Completions, Season** 56 1988 vs. Kansas City Dec. 12, 2010 170 1966 51 1996, 2000 vs. Indianapolis Nov. 1, 1992 172 1977 49 1998 177 1973 **Fewest by Opponents, Season RUSHING ALLOWED Fewest Completions, Game** 1982<sup>†</sup> **Most Attempts, Season** at Tampa Bay Sept. 19, 1976 1968 (5x) Last: at Cincinnati Oct. 4, 1987 1960, 1972 606 1975 559 1973 (6x) Last: vs. Oakland Dec. 28, 2003 Most Yards by Opponents, Season 552 1983 **Most Net Yards, Season** 722 2000 Most Attempts, Game 4,311 1981 612 1996 61 at Chicago Oct. 25, 1981 (OT) 4,295 2002 601 1976 4,293 at Denver Nov. 30, 1975 1985 Most Yards by Opponent, Game 59 at Oakland Sept. 18, 1977 Most Net Yards, Game 160 at Kansas City, Sept. 13, 2010 150 at Denver Dec. 27, 1987 **Fewest Attempts, Season** 453 at St. Louis Nov. 10, 2002 230 1982<sup>†</sup> 451 at St. Louis Oct. 1, 2000 142 at Oakland Oct. 29, 1967 306 1965 at Denver Nov. 19, 2000 Fewest Net Yards, Season **KICKOFF RETURNS** 2004 355 **Fewest Attempts, Game** 1,725 1977 Most by Opponent, Season 2,155 9 vs. Detroit Dec. 16, 2007 1966 90 2006 1965 1981 vs. Miami Sept. 7, 1986 2.174 88 (2x) Last: vs. Tennessee Sept. 16, 2012 **Fewest Net Yards, Game** 2009 Fewest by Opponent, Season 11 (6x) Last: vs. Green Bay Nov. 3, 2019 -13 at Cincinnati Oct. 4, 1987 **Most Yards, Season** at Tampa Bay Sept. 19, 1976 2016 2,442 1975 vs. Oakland Dec. 28, 2003 2015 32 2,403 1966 vs. Cincinnati Dec. 6, 1970 35 1973, 2019 Most by Opponent, Game 2,296 1971 **Most Touchdowns, Season** 36 2003 10 (4x) Last: vs. Detroit Dec. 16, 2007

2000

1997

WEEK 13 vs. NEW ENGLAND

(7x) Last: at Indianapolis Nov. 28, 2010

# **CAREER TOP-10**

	RUSHING YARDS		PASS ATTEMPTS			QUARTERBACK SACKS	
1.	LaDainian Tomlinson, 2001-0912,490	1.	Philip Rivers, 2004-19	7.591	1.		.105.5
2.	Paul Lowe, 1960-68	2.	Dan Fouts, 1973-87		2.	Shaun Phillips, 2004-12	
3.	Marion Butts, 1989-934,297	3.	John Hadl, 1962-72	3,640	3.	Gary Johnson, 1975-84	67.0
4.	Melvin Gordon, 2015-194,240	4.	Stan Humphries, 1992-97		4.	Lee Williams, 1984-90	
5.	Ryan Mathews, 2010-144,06	5.	Drew Brees, 2001-05		5.	Fred Dean, 1975-81	
6.	Natrone Means, 1993-95, 98-99 3,885	6.	Jack Kemp, 1960-62		6.	Melvin Ingram, 2012-20	
7.	Chuck Muncie, 1980-843,309	7.	John Friesz, 1990-93		7.	Joey Bosa, 2016-20	
8.	Don Woods, 1974-80	8.	Doug Flutie, 2001-04		8.	Junior Seau, 1990-02	
9.	Keith Lincoln, 1961-66, 68	9.	Jim Harbaugh, 1999-00		9. 10.	Raylee Johnson, 1993-03	
10.	Dick Post, 1967-70	10.	Billy Joe Tolliver, 1989-90	595	10.	Shawne Merriman, 2005-09 Leroy Jones, 1976-83	
	RUSHING TOUCHDOWNS		PASS COMPLETIONS			Lefoy Jones, 1970-03	43.3
1.	LaDainian Tomlinson, 2001-09138	1.	Philip Rivers, 2004-19	.4,908		INTERCEPTIONS	
2.	Chuck Muncie, 1980-8443	2.	Dan Fouts, 1973-87		1.	Gill Byrd, 1983-92	42
3.	Paul Lowe, 1960-6838	3.	John Hadl, 1962-72	1,824	2.	Dick Harris, 1960-65	29
4.	Melvin Gordon, 2015-1936	4.	Stan Humphries, 1992-97		3.	Rodney Harrison, 1994-02	
5.	Natrone Means, 1993-95, 98-9934		Drew Brees, 2001-05		4.	Kenny Graham, 1964-69	
6.	Marion Butts, 1989-933		Doug Flutie, 2001-04		5.	Mike Williams, 1975-82	
7.	Ryan Mathews, 2010-1423		John Friesz, 1990-93		6.	Joe Beauchamp, 1966-75	
8.	Mike Tolbert, 2008-1120	8.	Jack Kemp, 1960-62		7.	Quentin Jammer, 2002-12	
9. 10	Tim Spencer, 1985-9019 Hank Bauer, 1977-8217	9. 10.	Jim Harbaugh, 1999-00 Billy Joe Tolliver, 1989-90			Woodrowe Lowe, 1976-86 Bob Howard, 1967-74	
10.	Rod Bernstine, 1987-9217	10.	Billy Joe Tolliver, 1969-90	303		Leslie "Speedy" Duncan, 1964-69	
	Dick Post, 1967-70		PASSES INTERCEPTED			Lesine Speedy Durican, 1904 03	21
	Clarence Williams, 1977-8117	1.	Dan Fouts, 1973-87	242		INTERCEPTION RETURN YARDS	
	,	2.	John Hadl, 1962-72		1.	Gill Byrd, 1983-92	546
	RUSHING ATTEMPTS	3.	Philip Rivers, 2004-19		2.	Charlie McNeil, 1960-64	
1.	LaDainian Tomlinson, 2001-092,880	4.	Stan Humphries, 1992-97		3.	Kenny Graham, 1964-69	
2.	Melvin Gordon, 2015-191,059	5.	Drew Brees, 2001-05		4.	Joe Beauchamp, 1966-75	
3.	Marion Butts, 1989-931,03	6.	Jack Kemp, 1960-62		5.	Dick Harris, 1960-65	
4.	Paul Lowe, 1960-68	7.	Ryan Leaf, 1998-00		6.	Rodney Harrison, 1994-02	
5.	Natrone Means, 1993-95, 98-991,013	8.	Tobin Rote, 1963-64		7.	Woodrowe Lowe, 1976-86	
6. 7.	Ryan Mathews, 2010-14923 Chuck Muncie, 1980-84773	9. 10.	Craig Whelihan, 1995-98 Jim Harbaugh, 1999-00		8. 9.	Darren Carrington, 1991-94 Leslie Duncan, 1964-69	
7. 8.	Don Woods, 1974-80713	10.	Billy Joe Tolliver, 1989-90		9. 10.	Glen Edwards, 1978-81	
9.	Keith Lincoln, 1961-66, 68		biny see romver, 1965 30	27	10.	Olen Lawards, 1970 Of	505
10.	Mike Garrett, 1970-73572		RECEIVING YARDS			INTERCEPTION RETURN TOUCHDOWNS	
10.							
10.		1.	Antonio Gates, 2003-18	11,841	1.	Kenny Graham, 1964-69	5
10.	TOTAL YARDS FROM SCRIMMAGE	1. 2.	Antonio Gates, 2003-18 Lance Alworth, 1962-70		1.	Kenny Graham, 1964-69 Dick Harris, 1960-65	
1.	TOTAL YARDS FROM SCRIMMAGE LaDainian Tomlinson, 2001-0916,445	2. 3.	Lance Alworth, 1962-70 Charlie Joiner, 1976-86	9,584 9,203	3.	Dick Harris, 1960-65 Woodrowe Lowe, 1976-86	5 4
1. 2.	TOTAL YARDS FROM SCRIMMAGE LaDainian Tomlinson, 2001-09	2. 3. 4.	Lance Alworth, 1962-70 Charlie Joiner, 1976-86 Gary Garrison, 1966-76	9,584 9,203 7,533		Dick Harris, 1960-65	5 4 3
1. 2. 3.	TOTAL YARDS FROM SCRIMMAGE  LaDainian Tomlinson, 2001-09	2. 3. 4. <b>5.</b>	Lance Alworth, 1962-70	9,584 9,203 7,533 <b> 7,280</b>	3. 4.	Dick Harris, 1960-65 Woodrowe Lowe, 1976-86 Eric Weddle, 2007-13 Joe Beauchamp, 1966-75	5 4 3 3
1. 2. 3. 4.	TOTAL YARDS FROM SCRIMMAGE  LaDainian Tomlinson, 2001-09	2. 3. 4. <b>5.</b> 6.	Lance Alworth, 1962-70	9,584 9,203 7,533 <b> 7,280</b> 6,741	3.	Dick Harris, 1960-65	5 4 3 3
1. 2. 3. 4. 5.	TOTAL YARDS FROM SCRIMMAGE  LaDainian Tomlinson, 2001-09	2. 3. 4. <b>5.</b> 6. 7.	Lance Alworth, 1962-70	9,584 9,203 7,533 <b> 7,280</b> 6,741 6,132	3. 4.	Dick Harris, 1960-65	5 3 3 2
1. 2. 3. 4. 5.	TOTAL YARDS FROM SCRIMMAGE  LaDainian Tomlinson, 2001-09	2. 3. 4. <b>5.</b> 6. 7. 8.	Lance Alworth, 1962-70	9,584 9,203 7,533 <b>7,280</b> 6,741 6,132 5,582	3. 4.	Dick Harris, 1960-65	5 3 3 2 2
1. 2. 3. 4. 5. <b>6.</b> 7.	TOTAL YARDS FROM SCRIMMAGE  LaDainian Tomlinson, 2001-09 16,445  Antonio Gates, 2003-18 11,84  Lance Alworth, 1962-70 9,72  Charlie Joiner, 1976-86 9,19  Gary Garrison, 1966-76 7,562  Keenan Allen, 2013-20 7,380  Kellen Winslow, 1979-87 6,74	2. 3. 4. <b>5.</b> 6. 7. 8.	Lance Alworth, 1962-70	9,584 9,203 7,533 7,280 6,741 6,132 5,582 5,550	3. 4.	Dick Harris, 1960-65	5 3 2 2 2 2
1. 2. 3. 4. 5. <b>6.</b> 7.	TOTAL YARDS FROM SCRIMMAGE  LaDainian Tomlinson, 2001-09	2. 3. 4. <b>5.</b> 6. 7. 8.	Lance Alworth, 1962-70	9,584 9,203 7,533 7,280 6,741 6,132 5,582 5,550	3. 4.	Dick Harris, 1960-65	532222
1. 2. 3. 4. 5. <b>6.</b> 7.	TOTAL YARDS FROM SCRIMMAGE  LaDainian Tomlinson, 2001-09	2. 3. 4. <b>5.</b> 6. 7. 8.	Lance Alworth, 1962-70	9,584 9,203 7,533 7,280 6,741 6,132 5,582 5,550	3. 4.	Dick Harris, 1960-65	532222
1. 2. 3. 4. 5. <b>6.</b> 7. 8.	TOTAL YARDS FROM SCRIMMAGE  LaDainian Tomlinson, 2001-09	2. 3. 4. <b>5.</b> 6. 7. 8.	Lance Alworth, 1962-70	9,584 9,203 7,533 <b>7,280</b> 6,741 6,132 5,582 5,550 4,754	3. 4.	Dick Harris, 1960-65	532222
1. 2. 3. 4. 5. <b>6.</b> 7. 8.	TOTAL YARDS FROM SCRIMMAGE  LaDainian Tomlinson, 2001-09	2. 3. 4. <b>5.</b> 6. 7. 8. 9. 10.	Lance Alworth, 1962-70	9,584 9,203 7,533 <b> 7,280</b> 6,741 6,132 5,582 5,550 4,754	3. 4. 6.	Dick Harris, 1960-65	5 3 2 2 2 2 2
1. 2. 3. 4. 5. <b>6.</b> 7. 8. 9.	TOTAL YARDS FROM SCRIMMAGE  LaDainian Tomlinson, 2001-09	2. 3. 4. <b>5.</b> 6. 7. 8. 9. 10.	Lance Alworth, 1962-70	9,584 9,203 7,533 <b>7,280</b> 6,741 6,132 5,582 5,550 4,754	3. 4. 6.	Dick Harris, 1960-65	5 3 2 2 2 2 2 2 2
1. 2. 3. 4. 5. <b>6.</b> 7. 8. 9. 10.	TOTAL YARDS FROM SCRIMMAGE  LaDainian Tomlinson, 2001-09 16,445  Antonio Gates, 2003-18 11,84  Lance Alworth, 1962-70 9,72  Charlie Joiner, 1976-86 9,19  Gary Garrison, 1966-76 7,562  Keenan Allen, 2013-20 7,380  Kellen Winslow, 1979-87 6,74  Wes Chandler, 1981-87 6,197  Melvin Gordon, 2015-19 6,113  Paul Lowe, 1960-68 6,017  PASSING YARDS  Philip Rivers, 2004-19 59,27  Dan Fouts, 1973-87 43,040	2. 3. 4. <b>5.</b> 6. 7. 8. 9. 10. 1. 2. 3. 4.	Lance Alworth, 1962-70	9,584 9,203 7,533 <b>7,280</b> 6,741 6,132 5,582 5,550 4,754	3. 4. 6.	Dick Harris, 1960-65	5 3 2 2 2 2 2 2 2 2
1. 2. 3. 4. 5. <b>6.</b> 7. 8. 9. 10.	TOTAL YARDS FROM SCRIMMAGE  LaDainian Tomlinson, 2001-09 16,445  Antonio Gates, 2003-18 11,84  Lance Alworth, 1962-70 9,72  Charlie Joiner, 1976-86 9,19  Gary Garrison, 1966-76 7,562  Keenan Allen, 2013-20 7,380  Kellen Winslow, 1979-87 6,74  Wes Chandler, 1981-87 6,197  Melvin Gordon, 2015-19 6,113  Paul Lowe, 1960-68 6,017  PASSING YARDS  Philip Rivers, 2004-19 59,27  Dan Fouts, 1973-87 43,040  John Hadl, 1962-72 26,938	2. 3. 4. <b>5.</b> 6. 7. 8. 9. 10. 1. 2. 3. 4. 5.	Lance Alworth, 1962-70	9,584 9,203 7,533 <b>7,280</b> 6,741 6,132 5,582 5,550 4,754	3. 4. 6.	Dick Harris, 1960-65	5 3 2 2 2 2 2 2 2 2
1. 2. 3. 4. 5. <b>6.</b> 7. 8. 9. 10. 1. 2. 3. 4.	TOTAL YARDS FROM SCRIMMAGE  LaDainian Tomlinson, 2001-09 16,445  Antonio Gates, 2003-18 11,84'  Lance Alworth, 1962-70 9,72'  Charlie Joiner, 1976-86 9,19'  Gary Garrison, 1966-76 7,562  Keenan Allen, 2013-20 7,380  Kellen Winslow, 1979-87 6,74'  Wes Chandler, 1981-87 6,197  Melvin Gordon, 2015-19 6,113  Paul Lowe, 1960-68 6,017  PASSING YARDS  Philip Rivers, 2004-19 59,27'  Dan Fouts, 1973-87 43,040  John Hadl, 1962-72 26,938  Stan Humphries, 1992-97 16,085	2. 3. 4. <b>5.</b> 6. 7. 8. 9. 10. 1. 2. 3. 4.	Lance Alworth, 1962-70	9,5849,2037,5337,2806,7416,1325,5825,5504,754116818147	3. 4. 6.	Dick Harris, 1960-65	5 3 2 2 2 2 2 
1. 2. 3. 4. 5. <b>6.</b> 7. 8. 9. 10.	TOTAL YARDS FROM SCRIMMAGE  LaDainian Tomlinson, 2001-09 16,445  Antonio Gates, 2003-18 11,84'  Lance Alworth, 1962-70 9,72'  Charlie Joiner, 1976-86 9,19'  Gary Garrison, 1966-76 7,562  Keenan Allen, 2013-20 7,380  Kellen Winslow, 1979-87 6,74'  Wes Chandler, 1981-87 6,19'  Melvin Gordon, 2015-19 6,113  Paul Lowe, 1960-68 6,017  PASSING YARDS  Philip Rivers, 2004-19 59,27'  Dan Fouts, 1973-87 43,040  John Hadl, 1962-72 26,938  Stan Humphries, 1992-97 16,085  Drew Brees, 2001-05 12,348	2. 3. 4. 5. 6. 7. 8. 9. 10. 1. 2. 3. 4. 5. 6. 6.	Lance Alworth, 1962-70	9,5849,2037,5337,2806,7416,1325,5825,5504,7541168145	3. 4. 6. 1. 2. 3. 4. 5.	Dick Harris, 1960-65	5 3 2 2 2 2 2 
1. 2. 3. 4. 5. <b>6.</b> 7. 8. 9. 10.	TOTAL YARDS FROM SCRIMMAGE  LaDainian Tomlinson, 2001-09	2. 3. 4. <b>5.</b> 6. 7. 8. 9. 10. 1. 2. 3. 4. 5.	Lance Alworth, 1962-70	9,5849,2037,5337,2806,7416,1325,5804,75411681584741	3. 4. 6. 1. 2. 3. 4. 5. 7.	Dick Harris, 1960-65	5 3 2 2 2 2 2 
1. 2. 3. 4. 5. 6. 7. 8. 9. 10. 1. 2. 3. 4. 5. 6. 7.	TOTAL YARDS FROM SCRIMMAGE  LaDainian Tomlinson, 2001-09	2. 3. 4. <b>5.</b> 6. 7. 8. 9. 10. 1. 2. 3. 4. 5. <b>6.</b> 8.	Lance Alworth, 1962-70	9,5849,2037,5337,2806,7416,1325,5825,5504,754116815847414137	3. 4. 6. 1. 2. 3. 4. 5.	Dick Harris, 1960-65	5 3 2 2 2 2 
1. 2. 3. 4. 5. <b>6.</b> 7. 8. 9. 10.	TOTAL YARDS FROM SCRIMMAGE  LaDainian Tomlinson, 2001-09	2. 3. 4. 5. 6. 7. 8. 9. 10. 1. 2. 3. 4. 5. 6. 6.	Lance Alworth, 1962-70	9,5849,2037,5337,2806,7416,1325,5825,5504,754116815847414137	3. 4. 6. 1. 2. 3. 4. 5. 7.	Dick Harris, 1960-65	5 3 2 2 2 2 
1. 2. 3. 4. 5. 6. 7. 8. 9. 10. 1. 2. 3. 4. 5. 6. 7. 8.	TOTAL YARDS FROM SCRIMMAGE  LaDainian Tomlinson, 2001-09	2. 3. 4. <b>5.</b> 6. 7. 8. 9. 10. 1. 2. 3. 4. 5. <b>6.</b> 8.	Lance Alworth, 1962-70	9,5849,2037,5337,2806,1325,5825,5504,75411681584745413736	3. 4. 6. 1. 2. 3. 4. 5. 7. 8.	Dick Harris, 1960-65	5 3 2 2 2 2 
1. 2. 3. 4. 5. 6. 7. 8. 9. 10. 1. 2. 3. 4. 5. 6. 7. 8. 9.	TOTAL YARDS FROM SCRIMMAGE  LaDainian Tomlinson, 2001-09 16,445  Antonio Gates, 2003-18 11,84  Lance Alworth, 1962-70 9,72  Charlie Joiner, 1976-86 91,97  Gary Garrison, 1966-76 7,562  Keenan Allen, 2013-20 7,380  Kellen Winslow, 1979-87 6,74  Wes Chandler, 1981-87 6,197  Melvin Gordon, 2015-19 6,113  Paul Lowe, 1960-68 6,017  PASSING YARDS  Philip Rivers, 2004-19 59,27  Dan Fouts, 1973-87 43,040  John Hadl, 1962-72 26,938  Stan Humphries, 1992-97 16,085  Drew Brees, 2001-05 12,348  Jack Kemp, 1960-62 5,996  Doug Flutie, 2001-04 4,900  John Friesz, 1990-93 4,396  Jim Harbaugh, 1999-00 4,177  Billy Joe Tolliver, 1989-90 3,677	2. 3. 4. 5. 6. 7. 8. 9. 10. 1. 2. 3. 4. 5. 6. 8. 10.	Lance Alworth, 1962-70	9,5849,2037,5337,2806,1325,5825,5504,7541168141413736	3. 4. 6. 1. 2. 3. 4. 5. 7. 8. 10.	Dick Harris, 1960-65	5322221531168347474545
1. 2. 3. 4. 5. <b>6.</b> 7. 8. 9. 10. 1. 2. 3. 4. 5. 6. 7. 8. 9. 10.	TOTAL YARDS FROM SCRIMMAGE  LaDainian Tomlinson, 2001-09 16,445  Antonio Gates, 2003-18 11,84'  Lance Alworth, 1962-70 9,72'  Charlie Joiner, 1976-86 9,19'  Gary Garrison, 1966-76 7,562  Keenan Allen, 2013-20 7,380  Kellen Winslow, 1979-87 6,74'  Wes Chandler, 1981-87 6,19'  Melvin Gordon, 2015-19 6,113  Paul Lowe, 1960-68 6,017  PASSING YARDS  Philip Rivers, 2004-19 59,27'  Dan Fouts, 1973-87 43,040  John Hadl, 1962-72 26,938  Stan Humphries, 1992-97 16,085  Drew Brees, 2001-05 12,348  Jack Kemp, 1960-62 5,996  Doug Flutie, 2001-04 4,90'  John Friesz, 1990-93 4,396  Jim Harbaugh, 1999-00 4,177  Billy Joe Tolliver, 1989-90 3,67'	2. 3. 4. <b>5.</b> 6. 7. 8. 9. 10. 1. 2. 3. 4. 5. <b>6.</b> 8. 10.	Lance Alworth, 1962-70	9,5849,2037,5337,2806,1325,5825,5504,7541161164137363736	3. 4. 6. 1. 2. 3. 4. 5. 7. 8. 10. 1.	Dick Harris, 1960-65	5322221531168347454545
1. 2. 3. 4. 5. <b>6.</b> 7. 8. 9. 10. 1. 2. 3. 4. 5. 6. 7. 8. 9. 10.	TOTAL YARDS FROM SCRIMMAGE  LaDainian Tomlinson, 2001-09 16,445  Antonio Gates, 2003-18 11,84  Lance Alworth, 1962-70 9,72  Charlie Joiner, 1976-86 9,19  Gary Garrison, 1966-76 7,562  Keenan Allen, 2013-20 7,380  Kellen Winslow, 1979-87 6,74  Wes Chandler, 1981-87 6,19  Melvin Gordon, 2015-19 6,113  Paul Lowe, 1960-68 6,017  PASSING YARDS  Philip Rivers, 2004-19 59,27  Dan Fouts, 1973-87 43,040  John Hadl, 1962-72 26,938  Stan Humphries, 1992-97 16,085  Drew Brees, 2001-05 12,348  Jack Kemp, 1960-62 5,996  Doug Flutie, 2001-04 4,90  John Friesz, 1990-93 4,396  Jim Harbaugh, 1999-00 4,177  Billy Joe Tolliver, 1989-90 3,67	2. 3. 4. <b>5.</b> 6. 7. 8. 9. 10. 1. 2. 3. 4. 5. <b>6.</b> 8. 10. 1. 2. 3.	Lance Alworth, 1962-70	9,5849,2037,5337,2806,7416,1325,5825,5504,754116584741373736	3. 4. 6. 1. 2. 3. 4. 5. 7. 8. 10. 1. 2.	Dick Harris, 1960-65	5322221531168347454545454545
1. 2. 3. 4. 5. 6. 7. 8. 9. 10. 1. 2. 3. 4. 5. 6. 7. 8. 9. 10.	TOTAL YARDS FROM SCRIMMAGE  LaDainian Tomlinson, 2001-09 16,445  Antonio Gates, 2003-18 11,84  Lance Alworth, 1962-70 9,72  Charlie Joiner, 1976-86 9,19  Gary Garrison, 1966-76 7,562  Keenan Allen, 2013-20 7,380  Kellen Winslow, 1979-87 6,74  Wes Chandler, 1981-87 6,197  Melvin Gordon, 2015-19 6,113  Paul Lowe, 1960-68 6,017  PASSING YARDS  Philip Rivers, 2004-19 59,27  Dan Fouts, 1973-87 43,040  John Hadl, 1962-72 26,938  Stan Humphries, 1992-97 16,085  Drew Brees, 2001-05 12,348  Jack Kemp, 1960-62 5,996  Doug Flutie, 2001-04 4,907  John Friesz, 1990-93 4,396  Jim Harbaugh, 1999-00 4,177  Billy Joe Tolliver, 1989-90 3,677  TOUCHDOWN PASSES  Philip Rivers, 2004-19 397  Dan Fouts, 1973-87 254	2. 3. 4. <b>5.</b> 6. 7. 8. 9. 10. 1. 2. 3. 4. 5. <b>6.</b> 8. 10. 1. 2. 3. 4. 4. 5. 6. 8. 10.	Lance Alworth, 1962-70	9,5849,2037,5337,2806,7416,1325,5825,5504,754116818147373736	3. 4. 6. 1. 2. 3. 4. 5. 7. 8. 10. 1. 2. 3.	Dick Harris, 1960-65	5322222
1. 2. 3. 4. 5. 6. 7. 8. 9. 10. 1. 2. 3. 4. 5. 6. 7. 8. 9. 10.	TOTAL YARDS FROM SCRIMMAGE  LaDainian Tomlinson, 2001-09 16,445  Antonio Gates, 2003-18 11,84  Lance Alworth, 1962-70 9,72  Charlie Joiner, 1976-86 9,19  Gary Garrison, 1966-76 7,562  Keenan Allen, 2013-20 7,380  Kellen Winslow, 1979-87 6,74  Wes Chandler, 1981-87 6,197  Melvin Gordon, 2015-19 6,113  Paul Lowe, 1960-68 6,017  PASSING YARDS  Philip Rivers, 2004-19 59,27  Dan Fouts, 1973-87 43,040  John Hadl, 1962-72 26,938  Stan Humphries, 1992-97 16,085  Drew Brees, 2001-05 12,348  Jack Kemp, 1960-62 5,996  Doug Flutie, 2001-04 4,907  John Friesz, 1990-93 4,396  Jim Harbaugh, 1999-00 4,177  Billy Joe Tolliver, 1989-90 3,677  TOUCHDOWN PASSES  Philip Rivers, 2004-19 397  Dan Fouts, 1973-87 254  John Hadl, 1962-72 255	2. 3. 4. 5. 6. 7. 8. 9. 10. 1. 2. 3. 4. 5. 6. 8. 10. 1. 2. 3. 4. 5.	Lance Alworth, 1962-70	9,5849,2037,5337,2806,7416,1325,5504,75411681814547373636	3. 4. 6. 1. 2. 3. 4. 5. 7. 8. 10. 1. 2. 3. 4.	Dick Harris, 1960-65	54322222215316474645454545454545
1. 2. 3. 4. 5. <b>6.</b> 7. 8. 9. 10. 1. 2. 3. 4. 5. 6. 7. 8. 9. 10.	TOTAL YARDS FROM SCRIMMAGE  LaDainian Tomlinson, 2001-09	2. 3. 4. 5. 6. 7. 8. 9. 10. 1. 2. 3. 4. 5. 6. 8. 10. 1. 2. 3. 4. 5. 6. 6.	Lance Alworth, 1962-70	9,5849,2037,5337,2806,7416,1325,5825,5504,754116584745413736955609541530493	3. 4. 6. 1. 2. 3. 4. 5. 10. 1. 2. 3. 4. 5.	Dick Harris, 1960-65	5322222215311683474745454545454545
1. 2. 3. 4. 5. 6. 7. 8. 9. 10. 1. 2. 3. 4. 5. 6. 7. 8. 9. 10.	TOTAL YARDS FROM SCRIMMAGE  LaDainian Tomlinson, 2001-09 16,445  Antonio Gates, 2003-18 11,84  Lance Alworth, 1962-70 9,72  Charlie Joiner, 1976-86 9,19  Gary Garrison, 1966-76 7,562  Keenan Allen, 2013-20 7,380  Kellen Winslow, 1979-87 6,74  Wes Chandler, 1981-87 6,197  Melvin Gordon, 2015-19 6,113  Paul Lowe, 1960-68 6,017  PASSING YARDS  Philip Rivers, 2004-19 59,27  Dan Fouts, 1973-87 43,040  John Hadl, 1962-72 26,938  Stan Humphries, 1992-97 16,085  Jack Kemp, 1960-62 5,996  Doug Flutie, 2001-04 4,907  John Friesz, 1990-93 4,336  Jim Harbaugh, 1999-00 4,177  Billy Joe Tolliver, 1989-90 3,677  TOUCHDOWN PASSES  Philip Rivers, 2004-19 397  Dan Fouts, 1973-87 254  John Hadl, 1962-72 26  Stan Humphries, 1992-97 85  Drew Brees, 2004-19 397  Dan Fouts, 1973-87 254  John Hadl, 1962-72 2005  Stan Humphries, 1992-97 85  Drew Brees, 2001-05 80	2. 3. 4. 5. 6. 7. 8. 9. 10. 1. 2. 3. 4. 5. 6. 7. 2. 3. 4. 5. 6. 7. 10. 1. 2. 3. 4. 5. 6. 7.	Lance Alworth, 1962-70	9,5849,2037,5337,2806,7416,1325,5825,5504,7541168145413736955609586530493	3. 4. 6. 1. 2. 3. 4. 5. 10. 1. 2. 3. 4. 5. 6.	Dick Harris, 1960-65	5322222153116834747444545454545454545
1. 2. 3. 4. 5. 6. 7. 8. 9. 10. 1. 2. 3. 4. 5. 6. 7. 8. 9. 10.	TOTAL YARDS FROM SCRIMMAGE  LaDainian Tomlinson, 2001-09 16,445  Antonio Gates, 2003-18 11,84  Lance Alworth, 1962-70 9,72  Charlie Joiner, 1976-86 9,19  Gary Garrison, 1966-76 7,562  Keenan Allen, 2013-20 7,380  Kellen Winslow, 1979-87 6,74  Wes Chandler, 1981-87 6,197  Melvin Gordon, 2015-19 6,113  Paul Lowe, 1960-68 6,017  PASSING YARDS  Philip Rivers, 2004-19 59,27  Dan Fouts, 1973-87 43,040  John Hadl, 1962-72 26,938  Stan Humphries, 1992-97 16,085  Drew Brees, 2001-05 12,346  Jim Harbaugh, 1990-03 4,396  Jim Harbaugh, 1999-00 4,177  Billy Joe Tolliver, 1989-90 3,677  TOUCHDOWN PASSES  Philip Rivers, 2004-19 397  Dan Fouts, 1973-87 254  John Hadl, 1962-72 25  Stan Humphries, 1992-97 85  Stan Humphries, 1992-97 85  Dan Fouts, 1973-87 254  John Hadl, 1962-72 25  Stan Humphries, 1992-97 85  Drew Brees, 2001-05 80  Jack Kemp, 1960-62 37	2. 3. 4. 5. 6. 7. 8. 9. 10. 1. 2. 3. 4. 5. 6. 7. 8. 10. 1. 2. 3. 4. 5. 6. 7. 8.	Lance Alworth, 1962-70	9,5849,2037,5337,2806,1325,5825,5504,75411637373695569958651095569954037	3. 4. 6. 1. 2. 3. 4. 5. 10. 1. 2. 3. 4. 5. 6. 7.	Dick Harris, 1960-65	532222215316834747474545454545700500459
1. 2. 3. 4. 5. 6. 7. 8. 9. 10. 1. 2. 3. 4. 5. 6. 7. 8. 9. 10.	TOTAL YARDS FROM SCRIMMAGE  LaDainian Tomlinson, 2001-09 16,445  Antonio Gates, 2003-18 11,84  Lance Alworth, 1962-70 9,72  Charlie Joiner, 1976-86 9,19  Gary Garrison, 1966-76 7,562  Keenan Allen, 2013-20 7,380  Kellen Winslow, 1979-87 6,74  Wes Chandler, 1981-87 6,197  Melvin Gordon, 2015-19 6,113  Paul Lowe, 1960-68 6,017  PASSING YARDS  Philip Rivers, 2004-19 59,27  Dan Fouts, 1973-87 43,040  John Hadl, 1962-72 26,938  Stan Humphries, 1992-97 16,085  Jack Kemp, 1960-62 5,996  Doug Flutie, 2001-04 4,907  John Friesz, 1990-93 4,336  Jim Harbaugh, 1999-00 4,177  Billy Joe Tolliver, 1989-90 3,677  TOUCHDOWN PASSES  Philip Rivers, 2004-19 397  Dan Fouts, 1973-87 254  John Hadl, 1962-72 26  Stan Humphries, 1992-97 85  Drew Brees, 2004-19 397  Dan Fouts, 1973-87 254  John Hadl, 1962-72 2005  Stan Humphries, 1992-97 85  Drew Brees, 2001-05 80	2. 3. 4. 5. 6. 7. 8. 9. 10. 1. 2. 3. 4. 5. 6. 7. 8. 9. 10. 1. 2. 3. 4. 5. 6. 7. 8. 9. 10. 1. 2. 3. 4. 5. 6. 7. 8. 9. 10. 10. 11. 2. 3. 4. 5. 6. 7. 8. 9. 10. 10. 10. 10. 10. 10. 10. 10. 10. 10	Lance Alworth, 1962-70	9,5849,2037,5337,2806,1325,5825,5504,754116313736955699586590437373737	3. 4. 6. 1. 2. 3. 4. 5. 10. 1. 2. 3. 4. 5. 6.	Dick Harris, 1960-65	
1. 2. 3. 4. 5. <b>6.</b> 7. 8. 9. 10. 1. 2. 3. 4. 5. 6. 7. 8. 9. 10.	TOTAL YARDS FROM SCRIMMAGE  LaDainian Tomlinson, 2001-09 16,445 Antonio Gates, 2003-18 11,84 Lance Alworth, 1962-70 9,72 Charlie Joiner, 1976-86 91,97 Gary Garrison, 1966-76 7,562 Keenan Allen, 2013-20 7,380 Kellen Winslow, 1979-87 6,74 Wes Chandler, 1981-87 6,197 Melvin Gordon, 2015-19 6,113 Paul Lowe, 1960-68 6,017  PASSING YARDS Philip Rivers, 2004-19 59,27 Dan Fouts, 1973-87 43,040 John Hadl, 1962-72 26,938 Stan Humphries, 1992-97 16,085 Drew Brees, 2001-05 12,348 Jack Kemp, 1960-62 5,996 Doug Flutie, 2001-04 4,907 John Friesz, 1990-93 4,396 Jim Harbaugh, 1999-00 4,177 Billy Joe Tolliver, 1989-90 3,677  TOUCHDOWN PASSES Philip Rivers, 2004-19 397 John Hadl, 1962-72 207 Stan Humphries, 1992-97 85 Stan Humphries, 1992-97 85 Dan Fouts, 1973-87 254 John Hadl, 1962-72 207 Stan Humphries, 1992-97 85 Drew Brees, 2001-05 80	2. 3. 4. 5. 6. 7. 8. 9. 10. 1. 2. 3. 4. 5. 6. 7. 8. 9. 10. 1. 2. 3. 4. 5. 6. 7. 8. 9. 10.	Lance Alworth, 1962-70	9,5849,2037,5337,2806,1325,5825,5504,754116313736955699586590437373737	3. 4. 6. 1. 2. 3. 4. 5. 7. 8. 10. 1. 2. 3. 4. 5. 6. 7. 8.	Dick Harris, 1960-65	
1. 2. 3. 4. 5. <b>6.</b> 7. 8. 9. 10. 1. 2. 3. 4. 5. 6. 7. 8. 9. 10. 1. 2. 3. 4. 5. 6. 7. 8. 9. 10.	TOTAL YARDS FROM SCRIMMAGE  LaDainian Tomlinson, 2001-09 16,445 Antonio Gates, 2003-18 11,84' Lance Alworth, 1962-70 9,72' Charlie Joiner, 1976-86 91,9' Gary Garrison, 1966-76 7,562 Keenan Allen, 2013-20 7,380 Kellen Winslow, 1979-87 6,74' Wes Chandler, 1981-87 6,19' Melvin Gordon, 2015-19 6,113 Paul Lowe, 1960-68 6,017  PASSING YARDS  Philip Rivers, 2004-19 59,27' Dan Fouts, 1973-87 43,040 John Hadl, 1962-72 26,938 Stan Humphries, 1992-97 16,085 Drew Brees, 2001-05 12,348 Jack Kemp, 1960-62 5,996 Doug Flutie, 2001-04 4,90' John Friesz, 1990-93 4,396 Jim Harbaugh, 1999-00 4,177 Billy Joe Tolliver, 1989-90 3,67'  TOUCHDOWN PASSES  Philip Rivers, 2004-19 397 Dan Fouts, 1973-87 254 John Hadl, 1962-72 20' Stan Humphries, 1992-97 85 Drew Brees, 2001-05 37 Done Flutie, 2001-04 25 Doug Flutie, 2001-05 37 Done Brees, 2004-19 397 Dan Fouts, 1973-87 254 John Hadl, 1962-72 20' Stan Humphries, 1992-97 85 Drew Brees, 2001-05 37 Tobin Rote, 1963-64 25 Doug Flutie, 2001-04 25	2. 3. 4. 5. 6. 7. 8. 9. 10. 1. 2. 3. 4. 5. 6. 7. 8. 9. 10. 1. 2. 10. 1. 2. 10. 10. 11. 2. 10. 10. 10. 10. 10. 10. 10. 10. 10. 10	Lance Alworth, 1962-70	9,5849,2037,5337,2806,1325,5825,5504,754116313736955699586590437373737	3. 4. 6. 1. 2. 3. 4. 5. 7. 8. 10. 1. 2. 3. 4. 5. 6. 7. 8. 9.	Dick Harris, 1960-65	

	FIELD GOALS		KICKOFF RETURNS		MOST SEASONS	
1.	John Carney, 1990-00261	1.	Darren Sproles, 2005-10258	1.	David Binn, 1994-10	17
2.	Nate Kaeding, 2004-12180	2.	Andre Coleman, 1994-96 166	2.	Philip Rivers, 2004-16	
3.	Rolf Benirschke, 1977-86146	3.	Ronney Jenkins, 2000-02165		Antonio Gates, 2003-18	16
4.	Nick Novak, 2011-14, 17110	4.	Leslie "Speedy" Duncan, 1964-70 134	3.		
5.	Dennis Partee, 1968-7571	5.	Kenny Bynum, 1997-00107		Russ Washington, 1968-82	15
6.	Josh Lambo, 2015-1652	6.	James Brooks, 1981-83105	6.	Doug Wilkerson, 1971-84	14
7.	George Blair, 1961-6450	7.	Lionel James, 1984-8899		Don Macek, 1976-89	14
8.	Michael Badgley, 2018-2045	8.	Nate Lewis, 1990-9392	8.	Mike Scifres, 2003-15	13
9.	Steve Christie, 2001-0342	9.	Artie Owens, 1976-7988		Junior Seau, 1990-02	13
10.	Ray Wersching, 1973-7632	10.	Tim Dwight, 2001-0480	10.	Jamal Williams, 1998-09	12
	FIELD GOAL ATTEMPTS		PUNT RETURN YARDS		MOST GAMES PLAYED	
1.	John Carney, 1990-00320	1.	Mike Fuller, 1975-802,388	1.	David Binn, 1994-10	256
2.	Rolf Benirschke, 1977-86	2.	Leslie "Speedy" Duncan, 1964-701,651	2.	Antonio Gates, 2003-18	
3.	Nate Kaeding, 2004-12	3.	Darrien Gordon, 1993-94, 961.407	3.	Philip Rivers, 2004-19	
4.	Nick Novak, 2011-14, 17	4.	Lionel James, 1984-881,193	4.	Junior Seau, 1990-02	
5.	Dennis Partee, 1968-75	5.	Darren Sproles, 2005-10935		Russ Washington, 1968-82	
6.	George Blair, 1961-6480	6.	Eric Parker, 2002-06	6.	• · ·	
7.	Ray Wersching, 1973-7668	7.	James Brooks, 1981-83565	•	Doug Wilkerson, 1971-84	
8.	Josh Lambo, 2015-1664	8.	Tim Dwight, 2001-04508	8.	Dan Fouts, 1973-87	
9.	Dick Van Raaphorst, 1966-6761	9.	Eric Metcalf, 1997	9.	Quentin Jammer, 2002-12	
10.	Steve Christie, 2001-0357	10.	Desmond King, 2017-20455	10.	Charlie Joiner, 1976-86	
	,		3,		Woodrow Lowe, 1976-86	
	KICKOFF RETURN YARDS		<b>PUNT RETURN TOUCHDOWNS</b>		,	
1.	Darren Sproles, 2005-106,469	1.	Leslie "Speedy" Duncan, 1964-704			
2.	Ronney Jenkins, 2000-023,997	2.	Eric Metcalf, 1997 3			
3.	Andre Coleman, 1994-963,914		Darrien Gordon, 1993-94, 96			
4.	Leslie "Speedy" Duncan, 1964-70 3,386	4.	Desmond King, 2017-20 2			
5.	James Brooks, 1981-832,305		Darren Sproles, 2005-102			
6.	Kenny Bynum, 1997-002,182		Lionel James, 1984-88 2			
7.	Lionel James, 1984-882,094		Mike Fuller, 1975-802			
8.	Nate Lewis, 1990-932,047		Ron Smith, 1973			
9.	Artie Owens, 1976-791,998	9.	Travis Benjamin, 2017-181			
10.	Tim Dwight, 2001-041,876		Micheal Spurlock, 20121			
			Tim Dwight, 2001-041			
	KICKOFF RETURN TOUCHDOWNS		(4) others with 1 each			
1.	Andre Coleman, 1994-964					
2.	Ronney Jenkins, 2000-023		PUNT RETURNS			
3.	Darren Sproles, 2005-102	1.	Mike Fuller, 1975-80212			
	Anthony Miller, 1988-932	2.	Leslie "Speedy" Duncan, 1964-70138			
5.	Micheal Spurlock, 20121	3.	Lionel James, 1984-88 124			
	Tim Dwight, 2001-041	4.	Darren Sproles, 2005-10114			
	Richard Goodman, 2010-111	5.	Eric Parker, 2002-06105			
	Rodney Harrison, 1994-021	6.	Darrien Gordon, 1993-94, 96103			
	Nate Lewis, 1990-931	7.	James Brooks, 1981-8352			
	Jamie Holland, 1987-891	8.	Desmond King, 2017-2051			
	Gary Anderson, 1985-881	9.	Tim Dwight, 2001-0446			
	Keith Lincoln, 1960-661	10.	Eric Metcalf, 199745			

# SINGLE-SEASON TOP-10

	RUSHING YARDS			PASS ATTEMPTS			QUARTERBACK SACKS (since 1982)	
1.	LaDainian Tomlinson, 2006	1 215	1.	Philip Rivers, 2015	661	1.	Shawne Merriman, 2006	17.0
2.	LaDainian Tomlinson, 2002		2.	Dan Fouts, 1981			Leslie O'Neal, 1992	
3.	LaDainian Tomlinson, 2003		3.	Philip Rivers, 2019		3.	Lee Williams, 1986	
3. 4.	LaDainian Tomlinson, 2007		4.	Dan Fouts, 1980		4.	Lee Williams, 1989	
5.	LaDainian Tominison, 2007		5.	Philip Rivers, 2011		5.	Leslie O'Neal, 1990	
6.	Natrone Means, 1994		6.	Philip Rivers, 2016		6.	Marcellus Wiley, 2001	
7.	LaDainian Tomlinson, 2004		7.	Philip Rivers, 2017	576 E7E	7.	Shawne Merriman, 2007	12.5
7. 8.			7. 8.	Philip Rivers, 2014	5/3 E70	/.	Leslie O'Neal, 1995	
9.	Ryan Mathews, 2013 LaDainian Tomlinson, 2001		9.	Philip Rivers, 2013	5/U		Leslie O'Neal, 1994	
	Marion Butts, 1990		9. 10.	Philip Rivers, 2010			Leslie O'Neal, 1989	
10.	Marion butts, 1990	1,223	10.	Prinip Rivers, 2010	541		Leslie O'Neal, 1986	
	RUSHING TOUCHDOWNS			PASS COMPLETIONS				
1		20	1.		477		Joey Bosa, 2017	12.5
1.	LaDainian Tomlinson, 2006 Chuck Muncie, 1981		1. 2.	Philip Rivers, 2015			INTERCEPTIONS	
2.	LaDainian Tomlinson, 2005		2. 3.	Philip Rivers, 2019		1		10
3.				Philip Rivers, 2014		1.	Antonio Cromartie, 2007	
4.	LaDainian Tomlinson, 2004		4.	Philip Rivers, 2013		2.	Charlie McNeil, 1961	
5.	LaDainian Tomlinson, 2007		5.	Philip Rivers, 2011		3.	Ryan McNeil, 2001	
6.	LaDainian Tomlinson, 2002		6.	Dan Fouts, 1981			Dick Harris, 1963	
7.	LaDainian Tomlinson, 2003		_	Philip Rivers, 2017			Claude Gibson, 1962	
8.	LaDainian Tomlinson, 2009		8.	Philip Rivers, 2010		_	Bob Zeman, 1961	
	Natrone Means, 1994		9.	Philip Rivers, 2016		7.	Casey Hayward, 2016	
	Chuck Muncie, 1983		10.	Dan Fouts, 1980	348		Darren Carrington, 1993	7
	Clarence Williams, 1979	12					Eric Weddle, 2011	
				PASSES INTERCEPTED			Gill Byrd, 1990	7
	RUSHING ATTEMPTS		1.	John Hadl, 1968			(8) others with 7 each	
1.	LaDainian Tomlinson, 2002		2.	John Hadl, 1972				
2.	LaDainian Tomlinson, 2006		3.	John Hadl, 1971			INTERCEPTION RETURN YARDS	
3.	Natrone Means, 1994			Jack Kemp, 1960		1.	Charlie McNeil, 1961	
4.	LaDainian Tomlinson, 2005		5.	Dan Fouts, 1980		2.	Stanley Richard, 1994	
	LaDainian Tomlinson, 2004			Dan Fouts, 1979		3.	Vencie Glenn, 1987	
	LaDainian Tomlinson, 2001			John Hadl, 1962		4.	Gill Byrd, 1984	
7.	LaDainian Tomlinson, 2007		8.	Dan Fouts, 1986		5.	Jeff Dale, 1986	
8.	LaDainian Tomlinson, 2003			John Hadl, 1967		6.	Darren Carrington, 1992	
9.	Earnest Jackson, 1984	296		Jack Kemp, 1961	22	7.	Bob Laraba, 1961	151
10.	LaDainian Tomlinson, 2008	292				8.	Woodrow Lowe, 1979	
				RECEIVING YARDS		9.	Antonio Cromartie, 2007	144
	TOTAL YARDS FROM SCRIMMAGE		1.	Lance Alworth, 1965	1,602	10.	Dick Harris, 1961	140
1.	LaDainian Tomlinson, 2003	2,370	2.	Keenan Allen, 2017	1,393			
2.	LaDainian Tomlinson, 2006	2,323	3.	Lance Alworth, 1966	1,383		INTERCEPTION RETURN TOUCHDOWNS	
3.	LaDainian Tomlinson, 2002	2,172	4.	John Jefferson, 1980	1,340	1.	Dick Harris, 1961	3
4.	LaDainian Tomlinson, 2007	1,949	5.	Lance Alworth, 1968	1,312	2.	Demorrio Williams, 2012	2
5.	LaDainian Tomlinson, 2005	1,832	6.	Kellen Winslow, 1980	1,290		Clinton Hart, 2005	2
6.	LaDainian Tomlinson, 2004	1,776	7.	Anthony Miller, 1989	1,252		Stanley Richard, 1994	2
7.	LaDainian Tomlinson, 2001	1,603	8.	Lance Alworth, 1964	1,235		Gill Byrd, 1984	2
8.	Lance Alworth, 1965	1,590	9.	Tony Martin, 1995	1,224		Woodrow Lowe, 1979	2
9.	Natrone Means, 1994	1,585	10.	Lance Alworth, 1963			Kenny Graham, 1969	2
10.	Melvin Gordon, 2017			•	•		Joe Beauchamp, 1968	2
				RECEIVING TOUCHDOWNS			Bob Laraba, 1961	
	PASSING YARDS		1.	Tony Martin, 1996	14		Charlie McNeil, 1961	2
1.	Dan Fouts, 1981	4,802		Lance Alworth, 1965			•	
2.	Philip Rivers, 2015		3.	Antonio Gates, 2004			<b>TOUCHDOWNS SCORED</b>	
3.	Dan Fouts, 1980	4,715		John Jefferson, 1980	13	1.	LaDainian Tomlinson, 2006	31
4.	Philip Rivers, 2010	4,710		John Jefferson, 1978	13	2.	LaDainian Tomlinson, 2005	
5.	Philip Rivers, 2011	4,624		Lance Alworth, 1966	13	3.	Chuck Muncie, 1981	
6.	Philip Rivers, 2019	4,615		Lance Alworth, 1964		4.	LaDainian Tomlinson, 2007	18
7.	Philip Rivers, 2017	4,515	8.	Antonio Gates, 2014	12		LaDainian Tomlinson, 2004	18
8.	Philip Rivers, 2013	4,478		Gary Garrison, 1970		6.	LaDainian Tomlinson, 2003	
9.	Philip Rivers, 2016	4.386	10.	Lance Alworth, 1963		7.	LaDainian Tomlinson, 2002	
10.	Philip Rivers, 2018	4.308		•			Lance Alworth, 1964	
				RECEPTIONS		9.	Tony Martin, 1996	
	<b>TOUCHDOWN PASSES</b>		1.	Keenan Allen, 2019	104		Lance Alworth, 1965	
1.	Philip Rivers, 2008	34	2.	Keenan Allen, 2017			·	
2.	Philip Rivers, 2016		3.	LaDainian Tomlinson, 2003			POINTS SCORED	
	Dan Fouts, 1981		4.	Keenan Allen, 2018		1.	LaDainian Tomlinson, 2006	186
4.	Philip Rivers, 2013	32	5.	Austin Ekeler, 2019	92	2.	Nate Kaeding, 2009	
	Philip Rivers, 2018		6.	Tony Martin, 1995	90	3.	Nick Novak, 2013	
6.	Philip Rivers, 2014		7.	Antonio Gates, 2005		4.	Nate Kaeding, 2006	
7.	Philip Rivers, 2010			Kellen Winslow, 1980		5.	John Carney, 1994	
	Dan Fouts, 1980		9.	Kellen Winslow, 1983		6.	Nate Kaeding, 2008	
9.	Philip Rivers, 2015			Kellen Winslow, 1981		7.	John Carney, 1993	
10.	Philip Rivers, 2009					8.	Nick Novak, 2011	
	Philip Rivers, 2017					9.	Josh Lambo, 2016	
	r						LaDainian Tomlinson, 2005	
							,	-

#### **PUNT RETURN TOUCHDOWNS** FIELD GOALS **KICKOFF RETURN TOUCHDOWNS** Nick Novak, 2013 ......34 John Carney, 1994 ......34 1. Ronney Jenkins, 2001......2 Andre Coleman, 1995......2 Andre Coleman, 1994...... 2 Nate Kaeding, 2009......32 John Carney, 1999 ......31 4. Leslie "Speedy" Duncan, 1965......2 Desmond King, 2019.....1 John Carney, 1993 ......31 John Carney, 1996 ......29 Darren Sproles, 2007, 2008......1 Desmond King, 2018 ......1 Tim Dwight, 2004.....1 Ronney Jenkins, 2000......1 Nick Novak, 2011 ......27 Travis Benjamin, 2017 ......1 Nate Kaeding, 2008......27 Micheal Spurlock, 2012......1 Josh Lambo, 2016......26 Rodney Harrison, 1997......1 Darren Sproles, 2007, 2009.....1 Tim Dwight, 2001......1 Darrien Gordon, 1996......1 Josh Lambo, 2015 ......26 Nate Lewis, 1991.....1 (3) others with 26 each (6) others with 1 each (11) others with 1 each **FIELD GOAL ATTEMPTS KICKOFF RETURNS** John Carney, 1993 ...... 40 Ronney Jenkins, 2000......67 **PUNT RETURNS** Mike Fuller, 1979 ......46 Eric Metcalf, 1997 ......45 3. 3. Ronney Jenkins, 2001......58 John Carney, 1999 ......36 Mike Fuller, 1978.....39 5. Nate Kaeding, 2009......35 Darren Sproles, 2008......53 Darrien Gordon, 1994......36 7. 8. 9. Josh Lambo, 2015......32 Leon Johnson, 2003 ......50 (4) others with 32 each Lionel James, 1987......32 **PUNT RETURN YARDS** KICKOFF RETURN YARDS Darrien Gordon, 1996......537 Eric Metcalf, 1997 489 Darrien Gordon, 1994 475 Leslie "Speedy" Duncan, 1965 464 Ronney Jenkins, 2001......1,541 Ronney Jenkins, 2000......1,531 Mike Fuller, 1979 .......448 Mike Fuller, 1978...... 436 Darren Sproles, 2008......1,376 Mike Fuller, 1976 ...... 436 6. Mike Fuller, 1975......410 9. Lionel James, 1987......400

#### **RUNS FROM SCRIMMAGE**

- 87t Melvin Gordon at N.E. Oct. 29, 2017
- 87t Paul Lowe at Dallas Sept. 10, 1961
- 86t Keith Lincoln at Oakland Sept. 30, 1962
- 85t LaDainian Tomlinson vs. K.C. Dec. 17, 2006
- 83t Michael Turner at Ind. Dec. 18, 2005
- 80t Brad Hubbert vs. N.Y. Jets Dec. 24, 1967
- 76 LaDainian Tomlinson vs. Den. Dec. 1, 2002
- 76t Keith Lincoln at Kansas City Oct. 20, 1963
- 74t Michael Turner at Denver Oct. 7, 2007
- 73t LaDainian Tomlinson vs. Minn. Nov. 9, 2003 Chuck Muncie at Seattle, Nov. 16, 1981

#### **PASS COMPLETIONS**

- 99t Humphries to Martin at Sea. Sept. 18, 1994
- 91t Kemp to Lincoln at Denver Nov. 12, 1961
- 88t Luther to Duckworth vs. Chi. Dec. 3, 1984
- 85t Hadl to Alworth at Boston Oct. 17, 1965
- Rote to Alworth at Denver Oct. 6, 1963
- Rivers to Ekeler at Jacksonville, Dec. 8, 2019 Hadl to Garrison at N.Y. Jets Oct. 5, 1968
- 83t Leaf to Graham at Denver Nov. 19, 2000
- 82t Rote to Alworth vs. N.Y. Jets Dec. 6, 1964
- 81t Rivers to Sproles vs. Balt. Sept. 20, 2009 Fouts to Joiner vs. Houston Oct. 17, 1976

#### **FIELD GOALS**

- Michael Badgley vs. Cincinnati Dec. 9, 2018
- 57 Nate Kaeding at Tampa Bay Dec. 21, 2008
- 55 N. Kaeding vs. Kansas City Nov. 29, 2009
- Josh Lambo vs. Pittsburgh Oct. 12, 2015 Nate Kaeding at Baltimore Oct. 1, 2006 John Carney at Kansas City Sept. 17, 2000 John Carney vs. Buffalo Sept. 6, 1998 John Carney vs. Seattle Nov. 10, 1991
- 53 Michael Badgley at Tampa Bay Oct. 4, 2020 Nick Novak vs. Denver Nov. 27, 2011 Nate Kaeding at Atlanta Oct. 17, 2004 Steve Christie at Buffalo Dec. 15, 2002 John Carney vs. Seattle Sept. 1, 1996 John Carney at N.Y. Jets Nov. 24, 1991 (2) others with 53-yard field goals each

#### **PUNTS**

- 82 Paul Maguire vs. Dallas Nov. 19, 1961
- Dennis Partee at Denver Oct. 17, 1971
- Mike Scifres at Buffalo Sept. 21, 2014
- Mike Scifres vs. Oakland Nov. 10, 2011 Mike Scifres at Baltimore Oct. 1, 2006 Mike Scifres vs. Oakland Dec. 4, 2005 Maury Buford at Denver Sept. 12, 1982 John Hadl at Denver Nov. 8, 1964
- Mike Scifres vs. Baltimore Nov. 25, 2007
- 69 (2x) Last: Drew Kaser vs. Den. Oct. 22, 2017

#### INTERCEPTION RETURNS

- 103t Vencie Glenn vs. Denver Nov. 29, 1987 102t - Donald Frank at L.A. Raiders Oct. 31, 1993
- 100t Leslie Duncan vs. Kansas City Oct. 15, 1967
- 99t Shaun Gayle at N.Y. Giants Dec. 23, 1995 Stanley Richard at Denver Sept. 4, 1994
- Gill Byrd at Kansas City Oct. 4, 1984 90t - Jahleel Addae vs. Kansas City Jan. 1, 2017
- Desmond King at Dallas Nov. 23, 2017
- 86 Trevor Williams vs. San Fran. Sept. 30, 2018 83t - Willie Clark at Oakland Sept. 22, 1996
- 80t Quentin Jammer vs. Denver Oct. 15, 2012 Coy Bacon at Denver Nov. 11, 1973

#### **KICKOFF RETURNS**

- 105t Richard Goodman at Oakland Jan. 1, 2012
- 103t Darren Sproles at Denver Sept. 14, 2008 Keith Lincoln vs. N.Y. Titans Sept. 16, 1962
- 99t Micheal Spurlock vs. Oakland Dec. 30, 2012
- 98t Andre Coleman vs. San Fran. Jan. 29, 1995 Gary Anderson at Denver, Nov. 17, 1985
- 95t Nate Lewis vs. New Orleans, Nov. 17, 1991
- 94t Jamie Holland vs. Kansas City Dec. 18, 1988
- 93t Ronney Jenkins at Oakland Nov. 18, 2001 R. Jenkins vs. New Orleans Sept. 10, 2000 Anthony Miller at L.A. Rams, Nov. 20, 1988

#### **PUNT RETURNS**

- 95t Leslie Duncan vs. N.Y. Jets Nov. 24, 1968
- 90t Darrien Gordon at L.A. Raiders Sept. 25, 1994
- 88t Andre Coleman at Philadelphia Sept. 17, 1995 Mike Fuller at New Orleans Oct. 9, 1977
- 85t Eric Metcalf at Cincinnati Nov. 2, 1997
- 84t Tim Dwight vs. Washington Sept. 9, 2001
- Ron Smith vs. New Orleans Nov. 18, 1973 83t - Eric Metcalf vs. Denver Nov. 30, 1997
- 82t Paul Lowe at Boston Oct. 7, 1961
- 81t Darrien Gordon vs. K.C. Sept. 29, 1996 Lionel James vs. St. Louis, Sept. 20, 1987 Leslie Duncan vs. Buffalo, Sept. 4, 1966

#### **FUMBLE RETURNS**

- 86t Eric Weddle vs. Atlanta Nov. 30, 2008
- 82t Donnie Edwards at St. Louis Nov. 10, 2002
- 81t Vencie Glenn vs. N.Y. Giants Oct. 22, 1989
- 79t Marlon McCree vs. St. Louis Oct. 29, 2006
- 78t Paul Bradford at San. Fran. Nov. 23, 1997 75t - Keith Browner (25 vds.) lateral to Sam Seale
- (50 yds.) at L.A. Rams Nov. 20, 1988
- 61t Caraun Reid at Indianapolis Sept. 25, 2016
- 58t Rick Redman vs. Miami Oct. 2, 1966
- 53t Darrell Stuckey vs. New England Dec. 7, 2014
- 53 Henry Rolling at. L.A. Raiders Oct. 6, 1991

#### **BLOCKED PUNT RETURNS**

- 35t Bob Zeman at Boston Oct. 7, 1961
- 21t Derrie Nelson vs. Dallas Nov. 13, 1983
- 19 Pete Lazetich vs. Denver Sept. 24, 1972
- 5 Gene Selawski at Oak. (at S.F.) Oct. 22, 1961
  - Wayne Davis at Denver Nov. 17, 1985
- 3 - Steve Heiden at Carolina Dec. 17, 2000
- Os Carlos Polk at Arizona Sept. 22, 2002 Jacob Hester at Kansas City Oct. 25, 2009
  - Darryll Lewis vs. Indianapolis Sept. 26, 1999
- Corey Lynch at Oakland Sept. 10, 2012

#### **BLOCKED FIELD GOAL RETURNS**

- 72t Leslie Duncan vs. Denver Nov. 23, 1967
- 35 Tom Day vs. Kansas City Oct. 15, 1967
- 28 Jim Tolbert vs. St. Louis Nov. 15, 1971
- 27 Kenny Graham at Kansas City Nov. 15, 1964
- 25 Jeff Staggs vs. Houston, Oct. 25, 1970

#### **MISSED FIELD GOAL RETURNS**

109t - Antonio Cromartie at Minnesota, Nov. 4, 2007 (NFL Record)

# OPPONENT 10 LONGEST

#### **RUNS FROM SCRIMMAGE**

90t — Colin Kaepernick at S.F., Dec. 20, 2014 89t — Kenny King (at Oakland) Oct. 12, 1980

84t - Damien Williams (at K.C.) Dec. 29, 2019

81 - Billy Sims (Detroit) Sept. 30, 1984

77 — Napoleon Kaufman (at Oak.) Sept. 22, 1996

74t — Jack Spikes (at Dallas Texans) Sept. 10, 1961

71t — Corey Dillon (at Cincinnati) Nov. 2, 1997 69t — Kareem Hunt (K.C.) Sept. 24, 2017

69t - Herman Heard (at K.C.) Oct. 14, 1984

68 - Henry Bell (at Denver) Oct. 16, 1960

#### **PASS COMPLETIONS**

99t — Green to Boerigter (at K.C.) Dec. 22, 2002 98t — Lee to Dewveall (at Houston) Nov. 25, 1962

96t - Montana to Rice (San Fran.) Nov. 27, 1988

93t - Morton to Watson (at Denver) Sept. 27, 1981

90t - DeBerg to Birden (at K.C.) Nov. 18. 1990

Davidson to Dorsey (Oakland) Dec. 2, 1962 89t — O'Donnell to Stone (at Pit.) Sept. 1, 1991

87t — Namath to Maynard (N.Y. Jets) Nov. 24, 1968 Tripacko to Frazier (at Denver) Nov. 12, 1961 Carr to Cooper (Oakland) Dec. 31, 2017

84t — Campbell to Kelly (Washington) Jan. 3, 2010 (4) other completions of 84t yards

#### **INTERCEPTION RETURNS**

102t – Louis Breeden (Cincinnati) Nov. 8, 1981
 99t – Janoris Jenkins (St. Louis) Nov. 23, 2014
 Kevin Ross (Kansas City) Sept. 6, 1992

96t — Ray Griffin (at Cincinnati) Nov. 11, 1979 Bashaud Breeland (Washington) Dec. 10, 2017

91t — Chad Greenway (at Minnesota) Sept. 27, 2015

Fred Williamson (at Oakland) Sept. 30, 1962

90t — Leroy Butler (at Green Bay) Sept. 15, 1996 Deion Sanders (San Fran.) Dec. 11, 1994

87t — Mark McMillian (Kansas City) Dec. 14, 1997

83t — Leonard Johnson (at Tampa Bay) Nov. 11, 2012

#### **FUMBLE RETURNS**

68 - A.J. Duhe (Miami) Oct. 15, 1978

65t - Tony Carter (Denver) Oct. 15, 2012

64t - Tyvon Branch (at Oakland) Oct. 10, 2010

63t - Joey Browner (at Minnesota) Sept. 2, 1984

63 - Rob Ninkovich (New England) Oct. 24, 2010

62 - Carlton Gray (at Seattle) Oct. 27, 1996

59t - George Atkinson (at Oakland) Nov. 25, 1973

56t - Ifeadi Odenigbo (Minnesota) Dec. 15, 2019

55t - Robert Lyles (at Houston) Dec. 6, 1987

54t — Mike Montgomery (Dallas) Nov. 5, 1972

#### **KICKOFF RETURNS**

104t— Mecole Hardman (at. K.C.) Dec. 29, 2019 Ira Mathews (at Oakland) Oct. 25, 1979

103t— Percy Harvin (vs. Minnesota) Sept. 11, 2011

101t – Leon Washington (at Seattle) Sept. 26, 2010 Brian Mitchell (at Washington) Dec. 6, 1998

99t — Leon Washington (at Seattle) Sept. 26, 2010
Byron Hanspard (Atlanta) Dec. 7, 1997

98t — Will Blackwell (Pittsburgh) Dec. 24, 2000

97t — Cassius Vaughn (at Denver) Jan. 2, 2011 Tim Brown at (L.A. Raiders) Sept. 4, 1988

### **PUNT RETURNS**

95t - Tyreek Hill (Kansas City) Jan. 1, 2017

94t - Dexter McCluster (at Kansas City) Sept. 13, 2010

92t - Rick Upchurch (at Denver) Oct. 3, 1976

91t - Tyreek Hill (Kansas City) Sept. 9, 2018

86t - Tamarick Vanover (at Kansas City) Oct. 9, 1995

82t — George Atkinson (at Oakland) Oct. 13, 1968 82 — Ray Buchanan (at Indianapolis) Nov. 3, 1996

81 — Dennis Northcutt (Cleveland) Nov. 5, 2006

80t — Phillip Buchanon (Oakland) Dec. 28, 2003

79t - Lemar Parrish (Cincinnati) Dec. 6, 1970

#### **BLOCKED PUNT RETURNS**

37t — Frank Warren (New Orleans) Nov. 17, 1991

29t — Adam Hayward (at Tampa Bay) Nov. 11, 2012

16 — Randy McClanahan (at Oakland) Sept. 18, 1977

15 - Walt Landers (Green Bay) Sept. 24, 1978

14 - Glen Cadrez (Kansas City) Oct. 13, 2002

9 — Tyrone Braxton (Denver) Oct. 2, 1988

5t - Hiram Eugene (at Oakland) Oct. 10, 2010

2t - Jerry Robinson (L.A. Raiders) Nov. 20, 1986

Os — Nick Schommer (Tennessee) Oct. 31, 2010 Rock Cartwright (at Oakland) Oct. 10, 2010

#### **BLOCKED FIELD GOAL RETURNS**

66 - Tommy Casanova (at Cincinnati) Sept. 22, 1974

65t - Matt Ware (at Philadelphia) Oct. 23, 2005

60 - Louis Wright (at Denver) Nov. 17, 1985

54t - Doug Evans (at Carolina) Dec. 17, 2000

42t — Ray McElroy (Indianapolis) Oct. 26, 1997 28 — John Barmlett (Denver) Nov. 27, 1966

- Charlie West (Minnesota) Dec. 5, 1971

Mike Statton (Buffalo) Oct. 1, 1967

Daniel Thomas (Jacksonville) Oct. 25, 2020
 Fletcher Smith (Kansas City) Oct. 15, 1967

#### **FIELD GOALS**

Harrison Butker (at Kansas City) Sept. 20, 2020
 Harrison Butker (at Kansas City) Sept. 20, 2020
 Dan Miller (Baltimore Colts) Dec. 26, 1982

66 – Sebastian Janikowski (at Oakland) Oct. 9, 2016

- Jason Elam (Denver) Nov. 7, 1999

Gary Anderson (at Pittsburgh) Nov. 25, 1984

54 — Mason Crosby (Green Bay) Nov. 3, 2019
Cody Parkey (Miami) Sept. 17, 2017
Neil Rackers (at Cincinnati) Sept. 8, 2002
Jason Elam (Denver) (3x) Last: Dec. 1, 2002
Rian Lindell (Seattle) Dec. 30, 2001
Sebastian Janikowski (Oakland) Oct. 29, 2000
Kevin Butler (Chicago) Nov. 14, 1993
John Kasay (at Seattle) Nov. 10, 1991
Norm Johnson (at Seattle) Oct. 6, 1986
Raul Allegre at (Indianapolis) Nov. 4, 1984

#### **PUNTS**

81 - Dustin Colquitt (at Kansas City) Dec. 2, 2007

79 - Drew Butler (at Pittsburgh) Dec. 9, 2012

77 - Greg Montgomery (Houston) Sept. 19, 1993

75 - Kevin Huber (Cincinnati) Dec. 1, 2013

74 - Bob Grupp (at Kansas City) Nov. 4, 1979

73 - Shane Lechler (Oakland) Sept. 28, 2003

Ryan Plackemeier (at Seattle) Dec. 24, 2006
 Chris Gardocki (Indianapolis) Oct. 26, 1997
 Bob Scarpitto (at Denver) Oct. 22, 1967

Jerrel Wilson (Kansas City) Sept. 29, 1963



```
LOS ANGELES CHARGERS / WEEK 12 / THROUGH MONDAY, NOVEMBER 30, 2020
                                           * RUSHING
                                                                    No. Yds
                                                                              Avg Long TD
WON 3, LOST 8
                                                                    109 346
09/13 W 16-13
                at Cincinnati
                                           Kellev
                                                                              3.2 33
                                                                                        2
09/20 L 20-23 OT Kansas City
                                           Ekeler
                                                                    63
                                                                        292
                                                                              4.6
                                                                                   15
09/27 L 16-21 Carolina
                                                     T.G
                                                                    52
                                                                        194
                                           Ballage
                                                                              3.7
                                                                                   17
                                                                                        1
10/04 L 31-38
                at Tampa Bay
                                    6,383 Ballage
                                                     TM
                                                                     49
                                                                        181
                                                                              3.7
                                                                                   17
                                                                                        1
                                     749 Herbert
10/12 L 27-30 OT at New Orleans
                                                                    41
                                                                        185
                                                                              4.5
10/25 W 39-29 Jacksonville
                                           Jackson
                                                                    45
                                                                        185
                                                                              4.1
11/01 L 30-31
                at Denver
                                     5,231 Pope
                                                                    15
                                                                         76
                                                                              5.1
                                                                                        0
             Las Vegas
11/08 L 26-31
                                           Reed
                                                                    5
3
                                                                         2.9
                                                                              5.8
                                                                                        1
11/15 L 21-29
               at Miami
                                    12,751 Johnson
                                                                         17
                                                                              5.7
                                                                                        n
11/22 W 34-28 N.Y. Jets
                                                                    6
                                           Tavlor
                                                                              1.2
                                                                    1
11/29 L 17-27
                at Buffalo
                                           Nabers
                                                                          4
                                                                              4.0
12/06
                New England
                                           Williams
                                                                          1
                                                                              1.0
                                                                                    1
                                                                                        0
                                                                     1
12/13
                Atlanta
                                           Stick
                                                                         -2 -2.0 -2
12/17
                at Las Vegas
                                           Guyton
                                                                     1
                                                                         -4
                                                                            -4.0
                                                                                  -4
                                                                                        0
                                           Long
                                                                    1 -28 -28.0 -28
12/27
                Denver
                at Kansas City
                                           TEAM
                                                                   341 1289
                                                                                        8
01/03
                                                                              3.8 36
                                           OPPONENTS
                                                                  278 1325
                    LA-C
                               Opp.
                                                                              4.8 55t 11
                               215
                      261
                                                                  No. Yds
TOTAL FIRST DOWNS
                                           * RECEIVING
                                                                              Avg Long TD
                                    69
                                           Allen
                                                                    85 875
 Rushing
                         80
                                                                             10.3 28
  Passing
                        156
                                  127
                                           Henry
                                                                    48 502
                                                                             10.5 33
 Penalty 25 19
3rd Down: Made/Att 70/160 56/139
                                           Williams
                                                                    32 529
                                                                             16.5 64t
                                                                                        4
                                                                    28 229
                                           Ekeler
                                                                              8 2 28
                                                                                        Ω
  3rd Down Pct.
                       43.8 40.3
                                           Ballage
                                                      LG
                                                                    23 143
                                                                              6.2 21
                                                                                        0
                                  3/7
42.9
  4th Down: Made/Att
                       10/18
                                           Ballage
                                                       TM
                                                                    14
                                                                         76
  4th Down Pct.
                       55.6
                                           Kelley
                                                                    21 145
                                                                              6.9 35
                                                                                        0
                       31:54 28:06
POSSESSION AVG.
                                                                    18 331 18.4
                                           Guyton
                                                                                   72t.
                                                                                        3
                  4376
397.8
799
                                3772
TOTAL NET YARDS
                                           Jackson
                                                                    15 131
                                                                              8.7
                                                                                   34
                                                                                        0
                                                                    8
 Avg. Per Game
                        397.8
                                   342.9
                                                                         42
                                                                              5.3 11
                                           Pope
                                                                                        0
                       799
                                  674
Total Plays
Avg. Per Play
                                                                    5
4
                                           Johnson
                                                                        220
                                                                             44.0 55
                                                                                        1
                         5.5
                                    5.6
                                                                        20
                                           Nabers
                                                                             5.0
NET YARDS RUSHING
                       1289
                                  1325
                                           Parham
                                                                    3
3
                                                                         54 18.0 22t
                      117.2 120.5
341 278
                                           Green
 Avg. Per Game
Total Rushes
                                                                         50 16.7
                                                                                   26t
                                                                                        1
                                                                    2 23 11.5 15
                                           Hill
                                                                                        0
 Avg. Per Game
                                                                             11.3
NET YARDS PASSING
                       3087
                                  2447
                                           TEAM
                                                                   286 3227
                                                                                   72t 23
                        280.6
                                           OPPONENTS
                                                                   237 2561 10.8 54t 22
                                   222.5

        Sacked/Yards Lost
        24/140
        20/114

        Gross Yards
        3227
        2561

                                           * INTERCEPTIONS
                                                                  No. Yds Avg Long TD
 Gross Yards
Att./Completions
                                           M. Davis
                                                                    2
                                                                        78 39.0
                                                                                   78t
                                                                                        1
                   454/286 376/237 Adderley
65.9 63.0 Jenkins
                                                                        39 39.0
  Completion Pct.
                                                                                  23
                                                                        23 23.0
                                                                                        0
                                                                    1
 Had Intercepted
                                                                    1
                                                                        6
                                                                            6.0
                                                                                   6t 1
                      45/43.6 48/48.5
45/35.2 48/42.9
61/552 70/637
PUNTS/AVERAGE
NET PUNTING AVG.
                                           Ingram
                                                                    1
                                                                        0
                                                                             0.0
                                                                                   0
                                                                                        0
                                           TEAM
                                                                     6
                                                                       146
                                                                            24.3
                                                                                   78t
                                                                                        2
                                           OPPONENTS
                                                                    7 143 20.4
PENALTIES/YARDS
                                9/6
                                           * PUNTING
                                                             No. Yds Avg Net TB In Lg B 42 1961 46.7 35.2 3 9 63 3
FUMBLES/BALL LOST
                      12/6
                                        Long
TOUCHDOWNS
                        33
                                   34
                                    11 TEAM
 Rushing
                          8
                                                              45 1961 43.6 35.2 3 9 63 3
  Passing
                         23
                                    22
                                           OPPONENTS
                                                             48 2330 48.5 42.9 9 20 70 0
                                                             Ret FC Yds Avg Long TD
                                           * PUNT RETURNS
                          2
                                     1
 Returns
                                                                 Ret 1.
10 7 72
4 17
                                                                          72 7.2 30 0
17 2.8 7 0
* SCORE BY PERIODS Q1 Q2 Q3 Q4 OT PTS Hill
                    49 106 68 54 0 277 King 60 66 85 83 6 300 TEAM
TEAM
OPPONENTS
                                                                  16 11 89 5.6 30 0
* SCORING
              TD-Ru-Pa-Rt K-PAT FG S PTS OPPONENTS
                                                                  26 6 317 12.2 22
              0 0 0 0 26/29 17/22 0 77 * KICKOFF RETURNS
                                                                  No. Yds Avg Long TD
Badgley
                                0 44 Reed
Allen
               7 0 7 0
                                                                   21 435 20.7 46
                                                                                        0
Williams
               4 0 4 0
                                     0 24 Johnson
                                                                        70 17.5
                                                                                   23
                                                                    4
                                                                                        0
                                    0 18 Pope
               3 0 3 0
                                                                       14 14.0 14
Guyton
               3 0 3 0
                                     0 18 TEAM
                                                                   26 519 20.0
                                                                                   46
                                                                                        0
Henry
                                                                   22 614 27.9
                                    0 18 OPPONENTS
Herbert
               3 3 0 0
                                                                                   44
                                                                                        Ω
                                                             1-19 20-29 30-39 40-49 50+
Kelley
               2 2 0
                        0
                                    0 12 * FIELD GOALS
                                     0 12 Badgley
               2 0
                     2
                        0
                                                              0/0 6/6 3/3 6/9 2/4
Nabers
                                    0 12 TEAM
                                                              0/0 6/6 3/3 6/9 2/4
Parham
                                    0 6 OPPONENTS 0/0 4/4 7/8 5/7 5/
0 6 Badgley: (24G,43G,50N,22G)(41G,23G)(41G)(53G,
              1 1 0
1 1 0
Ballage LG
                        0
                                                              0/0 4/4 7/8 5/7 5/5
Ballage TM
                        0
                                    0 6 47N)(50N)(35G,48N,35G)(52G,47G,33G)(48N,45G,29G)
0 6 ()(44G,23G)(27G)
0 6 OPP: (50G,43G,31N)(58G,30G,58G)(29G,24G,30G,22G,
Campbell
              1 0 0 1
M. Davis
               1 0
                     0
               1 1 0 0
Ekeler
                                        6 31G)(44N,26G)(48G,53G,36G)()(35G)(31G)(50G,35G,
Green
               1 0 1 0
                                     0
                                        6 47N,49G)()(45G,43G)
Johnson
               1 0 1 0
                                     0
              1 1 0 0
              33 8 23 2 26/29 17/22 0 277
TEAM
OPPONENTS
              34 11 22 1 25/29 21/24 1 300
2-Pt Conv: Allen, TM 1-4, OPP 3-5 SACKS: Bosa 7.5, Nwosu 3.5, Tillery 3, Rochell 1.5, Jenkins 1, King TM 1, Perryman 1, Square
1, White 0.5, TM 20, OPP 24 FUM/LOST: Herbert 6/1, Allen 3/2,
Kelley 2/2, Hill 1/1
* PASSING
                         Att Cmp Yds Cmp% Yds/Att TD
                                                        TD% Int Int% Long Sack/Lost Rating
                         402 269 3015 66.9 7.50 23
                                  3015 66.9 ...
208 53.3 6.93 0
                                                        5.7 7 1.7 72t 22/ 139 100.9
Herbert
                                                    Ω
                                                                           2/ 1
0/ 0
Taylor
                          3.0
                              16
                                                        0.0 0
                                                                 0.0 37
                                                                                    75.4
                                   0
                                                                                    39.6
Allen
                          1
                                0
                                                        0.0
                                                                0.0 ---
                              1
                                    4 100.0 4.00 0 0.0 0
                                                                           0/ 0
                                                               0.0 4
Stick
                         434 286 3227 65.9 7.44 23 5.3 7 1.6 72t 24/140 376 237 2561 63.0 6.81 22 5.9 6 1.6 54t 20/114
TEAM
                                                                                    98.9
```

95.8

OPPONENTS

	IOTS / WEEK 12 /	THROUGH MONI	DAY, NOVEMBER 30, 2	
WON 5, LOST 6	Miami		* RUSHING Harris	No. Yds Avg Long TD 110 561 5.1 41 2
09/13 W 21-11 09/20 L 30-35	at Seattle		Newton	110 561 5.1 41 2 92 387 4.2 38 9
09/20 L 30-33 09/27 W 36-20	Las Vegas		Burkhead	67 274 4.1 18 3
10/05 L 10-26	at Kansas City	12.729	Michel	26 173 6.7 48 1
10/18 L 12-18	Denver	,,	White	26 88 3.4 10 2
10/25 L 6-33	San Francisco		Taylor	16 70 4.4 11 0
11/01 L 21-24	at Buffalo		Olszewski	5 23 4.6 12 0
11/09 W 30-27	at N.Y. Jets		Edelman	2 22 11.0 23 0
11/15 W 23-17	Baltimore		Zuber	2 21 10.5 13 0
11/22 L 20-27	at Houston	12,503	-	1 11 11.0 11 0
11/29 W 20-17	Arizona		Hoyer	1 8 8.0 8 0
12/06 12/10	at L.A. Charger at L.A. Rams	5	Stidham	$\begin{array}{cccccccccccccccccccccccccccccccccccc$
12/10	at Miami		Meyers Harry	2 0 0.0 2 0
12/28	Buffalo		TEAM	355 1646 4.6 48 17
01/03	N.Y. Jets		OPPONENTS	315 1356 4.3 23 11
,	N.E.	Opp.	* RECEIVING	No. Yds Avg Long TD
TOTAL FIRST DOWN	S 248	227	Meyers	36 443 12.3 33 0
Rushing	105	84	Byrd	35 502 14.3 42t 1
Passing	120	126	White	34 266 7.8 34 0
Penalty	23	17	Burkhead	25 192 7.7 24t 3
3rd Down: Made		51/120	Harry	24 213 8.9 27 1
3rd Down Pct.	43.7	42.5	Edelman	21 315 15.0 49 0
4th Down: Made		1/4	Ford LG	18 184 10.2 17 0
4th Down Pct.	66.7	25.0	Izzo	12 193 16.1 50 0
POSSESSION AVG.	30:12	29:48	Johnson	7 34 4.9 12 1
TOTAL NET YARDS	3817	3877	Harris	3 37 12.3 14 0 2 29 14.5 16 0
Avg. Per Game	347.0 692	352.5 646	Zuber Michel	2 29 14.5 16 0 2 23 11.5 14 0
Total Plays Avg. Per Play	5.5	6.0	Olszewski	2 10 5.0 11 0
NET YARDS RUSHIN		1356	Newton	1 16 16.0 16 0
Avg. Per Game	149.6	123.3	Moncrief LG	1 15 15.0 15 0
Total Rushes	355	315	Moncrief TM	1 15 15.0 15 0
NET YARDS PASSIN		2521	Keene	1 8 8.0 8 0
Avg. Per Game	197.4	229.2	Taylor	1 4 4.0 4 0
Sacked/Yards L		15/100	Thomas LG	1 3 3.0 3t 1
Gross Yards	2300	2621	TEAM	207 2300 11.1 50 6
Att./Completion	ns 316/207	316/218	OPPONENTS	218 2621 12.0 54t 16
Completion Pct	. 65.5	69.0	* INTERCEPTIONS	No. Yds Avg Long TD
Had Intercepted	d 13	12	J. Jackson	6 55 9.2 30 0
PUNTS/AVERAGE	30/48.1	32/46.8	D. McCourty	2 62 31.0 43t 1
NET PUNTING AVG.	30/45.5	32/41.5	Phillips	2 5 2.5 5 0
PENALTIES/YARDS	42/400	59/477	Gilmore	1 15 15.0 15 0
FUMBLES/BALL LOS'		10/4	Jones	1 0 0.0 0 0
TOUCHDOWNS	25	28	TEAM	12 137 11.4 43t 1
Rushing	17	11	OPPONENTS	13 177 13.6 51 1
Passing	6	16	* PUNTING	No. Yds Avg Net TB In Lg B
Returns	2	1 O4 OT PTS	Bailey	30 1444 48.1 45.5 2 16 64 0 30 1444 48.1 45.5 2 16 64 0
* SCORE BY PERIO: TEAM	DS Q1 Q2 Q3 21 68 65	~	OPPONENTS	
OPPONENTS			* PUNT RETURNS	32 1496 46.8 41.5 3 14 65 0 Ret FC Yds Avg Long TD
	56 80 58 D-Ru-Pa-Rt K-PAT		Olszewski	6 9 97 16.2 58 0
			Byrd	2 5 0 0.0 0 0
	9 9 0 0		Taylor	1 0 11 11.0 11 0
	6 3 3 0		TEAM	9 14 108 12.0 58 0
	2 2 0 0		OPPONENTS	7 12 38 5.4 20 0
White	2 2 0 0		* KICKOFF RETURNS	No. Yds Avg Long TD
Byrd	1 0 1 0	0 6	Olszewski	17 397 23.4 33 0
Harry	1 0 1 0	0 6	Taylor	3 69 23.0 28 0
Johnson	1 0 1 0	0 6	Dugger	2 47 23.5 30 0
-	1 0 0 1		Moncrief LG	2 75 37.5 53 0
	1 1 0 0		Moncrief TM	2 75 37.5 53 0
	1 0 1 0		TEAM	24 588 24.5 53 0
	1 0 0 1		OPPONENTS	18 390 21.7 44 0
-	0 0 0 0		* FIELD GOALS	1-19 20-29 30-39 40-49 50+
		19/21 0 229		0/ 0 5/ 5 5/ 5 7/ 8 2/ 3
		20/22 0 255		0/ 0 5/ 5 5/ 5 7/ 8 2/ 3
2-Pt Conv: Meyer			OPPONENTS	0/0 7/7 4/4 6/8 3/3
SACKS: Winovich Bentley 1.5, Rive				5G)(33G,23G,32G)(43G)(41G,38G)
A. Butler 1, Guy			(22G,50G)	(45G,29G,51G)(20G)(45G,36G)
FUM/LOST: Newton				11N,25G)(23G,39G)(45G,44G,27G,
Hoyer 1/1, Izzo				32G)(28G)(35G,50G)(24G)(36G,
Olszewski 1/0, W		,	46G)(47G,45N)	,(200,(000,000)(240)(000)
* PASSING		o Yds Cmp%		Int Int% Long Sack/Lost Rating
Newton			9 7.46 4 1.5	9 3.4 50 18/104 79.8
Hoyer		15 130 62.		1 4.2 25 2/ 18 59.4
Stidham		11 124 47.8		3 13.0 30 1/ 7 39.3
Edelman	2	2 38 100.0		0 0.0 22 0/ 0 118.8
Meyers	1	1 24 100.0		0 0.0 24t 0/ 0 158.3
TEAM		07 2300 65.		
OPPONENTS	316 2	18 2621 69.0	0 8.29 16 5.1 1	12 3.8 54t 15/ 100 95.2

WEEK 12 / THROUGH MONDAY, NOVEMBER 30, 2020

TEAM RANKINGS

Am				Confe		
		ense			fense	D
				Total		
Balt.	11	2	15	3	7	4
Buff.	4	9Т	4	10	11	9
Cin.	12	14	7	13	15	11
Cleve.	8	*1	14	7	3	10
Denver	14	7	12	4	13	3
Hou.	6	16	3	15	16	12
Ind.	5	9Т	5	2	1	2
Jax	13	12	9	16	14	15
K.C.	*1	8	*1	8	10	7
L.V.	7	5	8	11	5	13
L.AC	2	6	2	5	8	5
Miami	15	15	11	9	12	8
N.E.	10	4	13	6	9	6
Jets	16	13	16	14	4	16
Pitt.	9	11	6	1	2	1
Tenn.	3	3	10	12	6	14
National Fo			ball	Confe	rence	

Tenn.	3	3	10	12	6	14	
Na	National		ball	Confe	rence		
	Off	Eense	Defense				
	Total	Rush	Pass	Total	Rush	Pass	
Ariz.	1	1	10	10	13	8	
Atl.	7	13	2	14	6	15	
Car.	11	12	9	11	10	11	
Chi.	16	16	13	8T	12	6	
Dallas	6	10	4	12T	16	7	
Det.	12	14	8	15	15	14	
G.B.	2	5	3	8T	8	9	
Rams	4	4	6	2	4	2	
Minn.	5	2	11	12T	11	13	
N.O.	8	3	12	*1	2	4	
Giants	15	8	16	7	5	10	
Phil.	14	7	15	6	14	5	
S.F.	9	9	7	4	7	3	
Sea.	3	6	1	16	3	16	
T.B.	10	15	5	5	*1	12	
Wash.	13	11	14	3	9	*1	

# National Football League

	Of:	De:	fense					
	<b>rotal</b>	Rush	Pass	Total	Rush	Pass		
Ariz.	2	4	15	15	22	13		
Atl.	10	23	5	27	6	31		
Balt.	23	2	31	8	17	9		
Buff.	11	21T	7	21	25	18		
Car.	19	20	14	19	15	21		
Chi.	31	32	23	13T	20	11		
Cin.	24	29	18	26	30	22		
Cleve.	18	*1	30	17	9	20		
Dallas	9	17	8	23T	32	12		
Denver	27	14	26	11	27	7		
Det.	21T	27	13	29	28	26		
G.B.	4	10	6	13T	13	15		
Hou.	16	31	3	30	31	23		
Ind.	12	21T	10	5	7	6		
Jax	25	25	21	31	29	29		
K.C.	*1	18	*1	18	23T	16		
L.V.	17	8	19	22	12	27		
L.AC	3	11T	2	12	18	10		
Rams	6	9	11	2	4	3		
Miami	30	30	25	20	26	17		
Minn.	7	6	17	23T	19	25		
N.E.	21T	5	29	16	21	14		
N.O.	13	7	20	*1	2	5		
Giants	29	15	28	10	5	19		
Jets	32	26	32	28	11	30		
Phil.	28	13	27	9	23T	8		
Pitt.	20	24	16	3	8	2		
S.F.	14	16	12	6	10	4		
Sea.	5	11T	4	32	3	32		
T.B.	15	28	9	7	*1	24		
Tenn.	8	3	22	25	16	28		
Wash.	26	19	24	4	14	*1		
T *	T = Tied for position							

WEEK 12 / THROUGH MONDAY, NOVEMBER 30, 2020

OFFENSE	Cin.	Miami	Clev.	Tenn.	Det.	Chi.	Ind.	Hou.
GAMES (Won-Lost)	2-8-1	7-4	8-3	8-3	4-7	5-6	7-4	4-7
FIRST DOWNS	238	224	228	260	239	214	250	218
Rushing	62	65	94	95	62	49	79	54
Passing	157	133	118	138	150	146	147	149
Penalty	19	26	16	27	27	19	24	15
YDS GAINED (tot)	3646	3431 311.9	3913 355.7	4243 385.7	3817 347.0	3360 305.5	4070 370.0	3973 361.2
Avg per Game RUSHING (net)	331.5 1059	1048	1775	1740	1063	904	1148	923
Avg per Game	96.3	95.3	161.4	158.2	96.6	82.2	104.4	83.9
Rushes	271	289	352	357	266	233	311	243
Yards per Rush	3.9	3.6	5.0	4.9	4.0	3.9	3.7	3.8
PASSING (net)	2587	2383	2138	2503	2754	2456	2922	3050
Avg per Game	235.2	216.6	194.4	227.5	250.4	223.3	265.6	277.3
Passes Att.	444	351	307	336	400	448	399	364
Completed	285	234	188	218	252	280	265	250
Pct Completed	64.2	66.7	61.2	64.9	63.0	62.5	66.4	68.7
Yards Gained	2870	2511	2228	2615	2970	2672	2995	3201
Sacked	38	24	17	16	31	28	12	28
Yards Lost	283	128	90	112	216	216	73	151
Had intercepted	7	8	7	4	9	13	9	5
Yards Opp Ret	23	50	110	41	78	95	93	104
Opp TDs on Int	0	0	1	0	3	0	1	0
PUNTS	48	46	34	37	42	50	32	41
Avg Yards	47.2	44.2	44.7	45.6	50.3	46.5	45.8	46.3
PUNT RETURNS	16	23	15	21	10	19	20	15
Avg Return	10.6	13.9	5.7 0	9.3	9.8	8.2	8.6 0	8.3
Returned for TD	0 25	1			10			0 17
KICKOFF RETURNS	25 25.4	9 18.9	25 22.1	25 19.1	18 22.7	35 26.0	30 27.0	17 20.3
Avg Return Returned for TD	25.4 1	18.9	22.1	19.1	22.7	26.0 1	27.0	20.3
PENALTIES	64	49	63	62	63	69	67	54
Yards Penalized	508	410	573	566	584	621	666	425
FUMBLES BY	17	12	11	7	8	15	6	10
Fumbles Lost	10	5	5	1	4	4	3	5
Opp Fumbles	5	14	16	16	13	12	11	9
Opp Fum Lost	2	8	8	5	4	5	5	5
POSS. TIME (avg)	31:11	30:20	30:07	28:53	28:31	29:06	30:48	26:48
TOUCHDOWNS	24	30	31	40	28	23	33	31
Rushing	9	9	11	15	9	2	12	6
Passing	14	18	18	23	19	19	16	24
Returns	1	3	2	2	0	2	5	1
EXTRA-PT KICKS	23/24	26/26	28/30	32/34	26/26	20/20	27/29	26/28
2-PT CONVERSIONS	0/0	3/4	1/1	2/4	2/2	2/3	2/4	1/3
FIELD GOALS/FGA	21/25	24/25	15/18	16/24	18/25	18/20	23/26	18/21
POINTS SCORED	230	284	265	324	252	216	302	268
DEFENSE	a:-	Miami	G1	m	Dat	ah i	T 4	****
DEFENSE POINTS ALLOWED	<b>Cin.</b> 289	<b>Miami</b> 205	<b>Clev.</b> 286	<b>Tenn.</b> 285	<b>Det.</b> 328	<b>Chi.</b> 250	<b>Ind.</b> 253	<b>Hou.</b> 297
OPP FIRST DOWNS	289 245	205	286 252	285 265	328 274	233	253 217	297 267
Rushing	245 85	88	252 84	265 79	27 <del>4</del> 85	233 75	72	98
Passing	140	130	153	164	164	127	121	152
Penalty	20	19	153	22	25	31	24	17
OPP YARDS GAINED	4295	4066	3904	4225	4358	3794	3430	4505
Avg per Game	390.5		354.9	384.1	396.2	344.9	311.8	409.5
OPP RUSHING(net)	1504	1429	1190	1271	1467	1333	1121	1702
Avg per Game	136.7		108.2	115.5	133.4	121.2	101.9	154.7
Rushes	316	300	287	295	330	326	297	344
Yards per Rush	4.8	4.8	4.1	4.3	4.4	4.1	3.8	4.9
OPP PASSING(net)	2791	2637	2714	2954	2891	2461	2309	2803
Avg per Game	253.7		246.7		262.8	223.7	209.9	254.8
Passes Att.	389	385	410	439	381	379	346	379
Completed	212	240	268	289	251	235	218	257
Pct Completed	243						(2 )	67 0
01 1	62.5	62.3	65.4	65.8	65.9	62.0	63.0	67.8
Sacked	62.5 13	62.3 25	65.4 27	14	16	21	23	25
Yards Lost	62.5 13 55	62.3 25 217	65.4 27 189	14 113	16 136	21 135	23 157	25 155
Yards Lost INTERCEPTED BY	62.5 13 55 9	62.3 25 217 11	65.4 27 189 9	14 113 11	16 136 7	21 135 6	23 157 12	25 155 3
Yards Lost INTERCEPTED BY Yards Returned	62.5 13 55 9 63	62.3 25 217 11 103	65.4 27 189 9 163	14 113 11 173	16 136 7 65	21 135 6 58	23 157 12 216	25 155 3 19
Yards Lost INTERCEPTED BY Yards Returned Returned for TD	62.5 13 55 9 63 0	62.3 25 217 11 103 0	65.4 27 189 9 163 2	14 113 11 173 0	16 136 7 65 0	21 135 6 58 0	23 157 12 216 3	25 155 3 19 1
Yards Lost INTERCEPTED BY Yards Returned Returned for TD OPP PUNT RETURNS	62.5 13 55 9 63 0	62.3 25 217 11 103 0	65.4 27 189 9 163 2	14 113 11 173 0 15	16 136 7 65 0	21 135 6 58 0 21	23 157 12 216 3 14	25 155 3 19 1
Yards Lost INTERCEPTED BY Yards Returned Returned for TD OPP PUNT RETURNS Avg return	62.5 13 55 9 63 0 18 7.4	62.3 25 217 11 103 0 13 4.3	65.4 27 189 9 163 2 20 9.7	14 113 11 173 0 15	16 136 7 65 0 12 5.8	21 135 6 58 0 21 12.4	23 157 12 216 3 14 7.4	25 155 3 19 1 14 5.9
Yards Lost INTERCEPTED BY Yards Returned Returned for TD OPP PUNT RETURNS Avg return OPP KICKOFF RET	62.5 13 55 9 63 0 18 7.4	62.3 25 217 11 103 0 13 4.3	65.4 27 189 9 163 2 20 9.7 25	14 113 11 173 0 15 11.3 26	16 136 7 65 0 12 5.8	21 135 6 58 0 21 12.4 22	23 157 12 216 3 14 7.4 35	25 155 3 19 1 14 5.9
Yards Lost INTERCEPTED BY Yards Returned Returned for TD OPP PUNT RETURNS Avg return OPP KICKOFF RET Avg return	62.5 13 55 9 63 0 18 7.4 13 21.0	62.3 25 217 11 103 0 13 4.3 18 16.8	65.4 27 189 9 163 2 20 9.7 25 27.4	14 113 11 173 0 15 11.3 26 21.6	16 136 7 65 0 12 5.8 36 21.3	21 135 6 58 0 21 12.4 22 21.9	23 157 12 216 3 14 7.4 35 21.6	25 155 3 19 1 14 5.9 25 21.0
Yards Lost INTERCEPTED BY Yards Returned Returned for TD OPP PUNT RETURNS Avg return OPP KICKOFF RET	62.5 13 55 9 63 0 18 7.4	62.3 25 217 11 103 0 13 4.3	65.4 27 189 9 163 2 20 9.7 25	14 113 11 173 0 15 11.3 26	16 136 7 65 0 12 5.8	21 135 6 58 0 21 12.4 22	23 157 12 216 3 14 7.4 35	25 155 3 19 1 14 5.9
Yards Lost INTERCEPTED BY Yards Returned Returned for TD OPP PUNT RETURNS Avg return OPP KICKOFF RET Avg return OPP TOUCHDOWNS	62.5 13 55 9 63 0 18 7.4 13 21.0	62.3 25 217 11 103 0 13 4.3 18 16.8	65.4 27 189 9 163 2 20 9.7 25 27.4	14 113 11 173 0 15 11.3 26 21.6 36	16 136 7 65 0 12 5.8 36 21.3	21 135 6 58 0 21 12.4 22 21.9	23 157 12 216 3 14 7.4 35 21.6	25 155 3 19 1 14 5.9 25 21.0
Yards Lost INTERCEPTED BY Yards Returned Returned for TD OPP PUNT RETURNS Avg return OPP KICKOFF RET Avg return OPP TOUCHDOWNS Rushing	62.5 13 55 9 63 0 18 7.4 13 21.0 32	62.3 25 217 11 103 0 13 4.3 18 16.8 26	65.4 27 189 9 163 2 20 9.7 25 27.4 34	14 113 11 173 0 15 11.3 26 21.6 36 12	16 136 7 65 0 12 5.8 36 21.3 42	21 135 6 58 0 21 12.4 22 21.9 25	23 157 12 216 3 14 7.4 35 21.6 30	25 155 3 19 1 14 5.9 25 21.0 36

WEEK 12 / THROUGH MONDAY, NOVEMBER 30, 2020

OFFENSE	Jax	Minn.	L.V.	NY-J	N.O.	Atl.	LA-R	Ariz.
GAMES (Won-Lost)	1-10	5-6	6-5	0-11	9-2	4-7	7-4	6-5
FIRST DOWNS	221	244	237	177	253	255	248	280
Rushing	61	93	84	62	100	64	90	104
Passing	138	132	131	91	136	165	145	150
Penalty YDS GAINED (tot)	22 3645	19 4258	22 3937	24 2946	17 4026	26 4123	13 4281	26 4441
Avg per Game	331.4	387.1	357.9	267.8	366.0	374.8	389.2	403.7
RUSHING (net)	1113	1603	1382	1073	1482	1138	1371	1715
Avg per Game	101.2	145.7	125.6	97.5	134.7	103.5	124.6	155.9
Rushes	242	321	322	259	346	306	328	340
Yards per Rush PASSING (net)	4.6 2532	5.0 2655	4.3 2555	4.1 1873	4.3 2544	3.7 2985	4.2 2910	5.0 2726
Avg per Game	230.2	241.4	232.3	170.3	231.3	271.4	264.5	247.8
Passes Att.	412	320	353	352	353	428	403	387
Completed	256	218	244	202	257	277	271	264
Pct Completed	62.1	68.1	69.1	57.4	72.8	64.7	67.2	68.2
Yards Gained Sacked	2714 30	2768 21	2671 19	2106 30	2668 19	3163 28	3021 15	2814 18
Yards Lost	182	113	116	233	124	26 178	111	88
Had intercepted	11	11	4	11	4	8	10	9
Yards Opp Ret	117	134	125	104	77	29	74	110
Opp TDs on Int	0	0	1	3	0	0	1	0
PUNTS	40	38	30	56	40	38	48	36
Avg Yards PUNT RETURNS	46.9 13	42.8 9	44.0 13	45.1 5	41.9 28	41.3 11	46.6 24	43.9 15
Avg Return	13.5	1.4	10.2	7.2	11.2	8.7	5.5	3.7
Returned for TD	1	0	0	0	0	0	0	0
KICKOFF RETURNS	21	25	19	28	24	17	14	19
Avg Return	20.0	20.9	18.9	18.6	24.9	19.6	20.4	20.0
Returned for TD	0	0	0	0	0	0	0	0
PENALTIES Yards Penalized	67 672	63 478	65 582	72 713	62 712	64 565	45 419	85 684
FUMBLES BY	10	13	17	4	21	7	16	11
Fumbles Lost	5	8	11	2	7	3	9	4
Opp Fumbles	6	14	6	14	8	15	11	8
Opp Fum Lost	3	4	3	6	5	8	7	4
POSS. TIME (avg) TOUCHDOWNS	27:45 27	28:57 37	31:14 32	26:34 15	32:12 38	31:37 30	31:23 32	29:00 37
Rushing	8	14	13	5	19	12	15	18
Passing	17	23	19	9	18	17	16	19
Returns	2	0	0	1	1	1	1	0
EXTRA-PT KICKS	16/19	26/27	31/32	12/14	38/38	23/27	27/31	34/35
2-PT CONVERSIONS FIELD GOALS/FGA	2/8 15/20	7/10 10/12	0/0 23/25	0/1 16/19	0/0 20/22	1/3 30/31	1/1 14/19	0/2 16/21
POINTS SCORED	227	292	292	152	326	295	263	304
DEFENSE	Jax	Minn.	L.V.	NY-J	N.O.	Atl.	LA-R	Ariz.
POINTS ALLOWED	325	305	319	322	225	281	215	258
OPP FIRST DOWNS Rushing	262 89	249 82	263 76	267 70	202 44	243 60	205 66	254 84
Passing	142	149	161	164	124	159	124	140
Penalty	31	18	26	33	34	24	15	30
OPP YARDS GAINED	4572	4202	4162	4345	3134	4309	3267	3856
Avg per Game	415.6	382.0	378.4	395.0	284.9	391.7	297.0	350.5
OPP RUSHING(net) Avg per Game	1498 136.2	1328 120.7	1247 113.4	1221 111.0	843 76.6	1103 100.3	1028 93.5	1357 123.4
Rushes	332	312	287	318	255	257	265	299
Yards per Rush	4.5	4.3	4.3	3.8	3.3	4.3	3.9	4.5
OPP PASSING(net)	3074	2874	2915	3124	2291	3206	2239	2499
Avg per Game	279.5	261.3	265.0	284.0	208.3	291.5	203.5	227.2
Passes Att. Completed	377 263	396 259	421 264	408 293	363 226	413 281	396 251	395 256
Pct Completed	69.8	65.4	62.7	71.8	62.3	68.0	63.4	64.8
Sacked	11	19	12	18	33	22	34	28
Yards Lost	52	103	67	96	212	170	219	203
INTERCEPTED BY	8	9	9	7	13	8	11	10
Yards Returned	138	47	156	94	106	143	68	123
Returned for TD OPP PUNT RETURNS	0 12	0 24	0 9	1 26	1 10	1 13	0 14	0 18
Avg return	6.2	11.0	9.1	11.3	3.2	5.5	15.5	9.9
OPP KICKOFF RET	19	18	24	18	21	34	21	27
Avg return	18.7	23.2	24.0	25.3	17.0	22.4	27.5	19.4
OPP TOUCHDOWNS	37	32	37 17	36 12	25	33	24	28
Rushing Passing	14 23	6 23	17 18	12 21	5 20	11 22	9 11	8 19
Returns	0	3	2	3	0	0	4	1
	-	-	_	_	-	3	-	-

WEEK 12 / THROUGH MONDAY, NOVEMBER 30, 2020

OFFENSE	NY-G	Sea.	N.E.	LA-C	Phil.	G.B.	Denv.	K.C.
GAMES (Won-Lost)	4-7	8-3	5-6	3-8	3-7-1	8-3	4-7	10-1
FIRST DOWNS	214	255	248	261	232	248	200	275
Rushing	67	75	105	80	75	74	59	73
Passing	126	158	120	156	127	152	113	179
Penalty	21	22	23	25	30	22	28	23
YDS GAINED (tot)	3452	4301	3817	4376	3551	4322	3577	4684
Avg per Game	313.8	391.0	347.0	397.8	322.8	392.9	325.2	425.8
RUSHING (net) Avg per Game	1247 113.4	1289 117.2	1646 149.6	1289 117.2	1281 116.5	1341 121.9	1248 113.5	1224 111.3
Rushes	290	276	355	341	255	304	291	278
Yards per Rush	4.3	4.7	4.6	3.8	5.0	4.4	4.3	4.4
PASSING (net)	2205	3012	2171	3087	2270	2981	2329	3460
Avg per Game	200.5	273.8	197.4	280.6	206.4	271.0	211.7	314.5
Passes Att.	373	393	316	434	425	381	381	432
Completed	235	278	207	286	248	261	212	298
Pct Completed	63.0	70.7	65.5	65.9	58.4	68.5	55.6	69.0
Yards Gained Sacked	2384 31	3216 35	2300 21	3227 24	2574 46	3100 12	2507 24	3544 15
Yards Lost	179	204	129	140	304	119	178	84
Had intercepted	9	10	13	7	15	4	19	2
Yards Opp Ret	20	199	177	143	118	70	327	47
Opp TDs on Int	0	1	1	0	1	1	2	0
PUNTS	41	40	30	45	50	33	46	33
Avg Yards	44.5	49.8	48.1	43.6	48.9	43.5	47.1	46.6
PUNT RETURNS	16	12	9	16	18	7	12	16
Avg Return	10.7	9.8	12.0	5.6	6.4	5.6	9.0	5.4
Returned for TD	0	0	0	0	0	0	0	0
KICKOFF RETURNS Avg Return	21 21.5	21 22.8	24 24.5	26 20.0	19 20.0	22 17.7	17 20.5	16 27.8
Returned for TD	0	0	0	0	0.0	0	0	1
PENALTIES	60	61	42	61	70	58	58	76
Yards Penalized	484	475	400	552	561	506	516	655
FUMBLES BY	12	9	11	12	21	8	18	11
Fumbles Lost	7	4	4	6	6	5	7	6
Opp Fumbles	18	14	10	9	14	10	11	11
Opp Fum Lost	9	6	4	6	8	5	3	5
POSS. TIME (avg)		30:00	30:12	31:54	28:33	32:56	28:16	30:17
TOUCHDOWNS Rushing	20 10	42 11	25 17	33 8	29 10	44 9	21 9	43 10
Passing	8	31	6	23	16	33	12	30
Returns	2	0	2	2	3	2	0	3
EXTRA-PT KICKS	17/17	38/40	20/22	26/29	14/15	40/42	18/19	35/41
2-PT CONVERSIONS	1/3	1/2	1/3	1/4	7/14	2/2	1/2	2/2
FIELD GOALS/FGA	25/26	15/15	19/21	17/22	11/15	13/13	21/22	17/19
POINTS SCORED	214	341	229	277	237	349	209	348
DEFENSE	NY-G	Sea.	N.E.	LA-C	Phil.	G.B.	Denv.	K.C.
POINTS ALLOWED	253	304	255	300	277	283	298	238
OPP FIRST DOWNS	235	288	227	215	236	232	219	240
Rushing	68	73	84	69	70	82	75	84
Passing	148	194	126	127	140	130	126	131
Penalty	19	21	17	19	26	20	18	25
OPP YARDS GAINED	3741	4599	3877	3772	3728	3794	3755	3968
Avg per Game OPP RUSHING(net)	340.1 1049	418.1 982	352.5 1356	342.9 1325	338.9 1410	344.9 1259	341.4 1444	360.7 1410
Avg per Game	95.4	89.3	123.3	120.5	128.2	114.5	131.3	128.2
Rushes	270	265	315	278	345	272	324	301
Yards per Rush	3.9	3.7	4.3	4.8	4.1	4.6	4.5	4.7
OPP PASSING(net)	2692	3617	2521	2447	2318	2535	2311	2558
Avg per Game	244.7	328.8	229.2	222.5	210.7	230.5	210.1	232.5
Passes Att.	391	491	316	376	359	366	376	380
Completed	264	336	218	237	239	243	246	242
Pct Completed	67.5	68.4	69.0	63.0	66.6	66.4	65.4	63.7
Sacked Yards Lost	27 207	31 155	15 100	20 114	36 247	24 166	31 194	20 107
INTERCEPTED BY	9	10	12	6	3	7	8	12
Yards Returned	101	29	137	146	56	51	110	251
Returned for TD	1	0	1	2	1	1	0	2
OPP PUNT RETURNS	13	18	7	26	34	13	20	9
Avg return	7.9	7.9	5.4	12.2	7.1	15.2	9.7	9.7
OPP KICKOFF RET	29	26	18	22	18	28	14	17
Avg return	23.2	21.1	21.7	27.9	21.3	21.7	28.7	24.3
OPP TOUCHDOWNS	28 10	36 15	28 11	34 11	31 16	33 11	32 14	28
Rushing Passing	10 16	15 20	11 16	11 22	16 14	11 20	14 15	10 17
Returns	2	1	1	1	1	2	3	1
		_	_	-	-	-	3	-

WEEK 12 / THROUGH MONDAY, NOVEMBER 30, 2020

OFFENSE	Wash.	Pitt.	Buff.	S.F.	Dal.	Balt.	Car.	T.B.
GAMES (Won-Lost)	4-7	10-0	8-3	5-6	3-8	6-4	4-8	7-5
FIRST DOWNS	230	213	261	238	263	198	257	262
Rushing	77	58	87	67	84	84	78	60
Passing	131	130	148	146	159	102	151	169
Penalty YDS GAINED (tot)	22 3578	25 3478	26 4097	25 3995	20 4178	12 3439	28 4258	33 4353
Avg per Game	325.3	347.8	372.5	363.2	379.8	343.9	354.8	362.8
RUSHING (net)	1173	1022	1148	1235	1230	1605	1277	1156
Avg per Game	106.6	102.2	104.4	112.3	111.8	160.5	106.4	96.3
Rushes	285	265	277	299	294	327	304	277
Yards per Rush PASSING (net)	4.1 2405	3.9 2456	4.1 2949	4.1 2760	4.2 2948	4.9 1834	4.2 2981	4.2 3197
Avg per Game	218.6	245.6	268.1	250.9	268.0	183.4	248.4	266.4
Passes Att.	389	384	395	384	457	279	410	475
Completed	257	258	272	256	295	177	285	307
Pct Completed	66.1	67.2	68.9	66.7	64.6	63.4	69.5	64.6
Yards Gained Sacked	2644 35	2543 10	3082 23	2970 27	3199 31	1972 24	3120 22	3300 16
Yards Lost	239	87	133	210	251	138	139	103
Had intercepted	9	5	8	12	10	7	10	11
Yards Opp Ret	148	108	133	170	72	41	14	244
Opp TDs on Int	0	0	0	1	2	1	0	2
PUNTS	45	44	28	42	31	37	29	44
Avg Yards PUNT RETURNS	48.6 23	45.0 24	49.9 19	47.2 14	43.6 22	45.2 19	46.6 14	45.3 19
Avg Return	4.9	11.6	11.4	9.4	10.7	8.7	6.4	6.3
Returned for TD	0	0	0	0	0	0	0	0
KICKOFF RETURNS	24	16	26	19	23	14	23	18
Avg Return	20.3	24.2	26.7	20.5	23.7	30.4	25.9	21.4
Returned for TD	0	0	0	0	0	1	0	0
PENALTIES Yards Penalized	57 482	55 457	77 725	63 562	68 572	65 629	77 598	67 583
FUMBLES BY	18	12	10	14	19	17	7	10
Fumbles Lost	9	4	8	8	13	5	3	5
Opp Fumbles	13	12	17	18	9	21	16	13
Opp Fum Lost	3	6	9	6	6	10	12	6
POSS. TIME (avg) TOUCHDOWNS	28	32:10 36	30:38 34	31:49 31	27:59 27	31:13 30	30:49 30	28:55 40
Rushing	16	10	10	16	10	11	13	11
Passing	11	24	24	14	16	15	15	28
Returns	1	2	0	1	1	4	2	1
EXTRA-PT KICKS	23/24	30/33	32/33	27/28	18/21	29/29	26/28	36/38
2-PT CONVERSIONS FIELD GOALS/FGA	0/4 16/22	1/3 16/17	0/1 21/27	0/3 16/18	4/6 21/24	1/1 19/20	1/2 24/31	0/2 22/24
POINTS SCORED	241	298	299	261	251	268	280	344
DEFENSE	Wash.	Pitt.	Buff.	S.F.	Dal.	Balt.	Car.	T.B.
POINTS ALLOWED	243	174	282	254	359	195	300	280
OPP FIRST DOWNS Rushing	200 69	177 52	256 98	212 70	248 97	212 57	277 81	232 55
Passing	113	108	138	115	125	131	169	158
Penalty	18	17	20	27	26	24	27	19
OPP YARDS GAINED	3405	3069	4104	3467	4202	3330	4372	3959
Avg per Game	309.5	306.9	373.1	315.2	382.0	333.0	364.3	329.9
OPP RUSHING(net) Avg per Game	1264 114.9	1034 103.4	1426 129.6	1196 108.7	1720 156.4	1160 116.0	1381 115.1	890 74.2
Rushes	297	238	304	299	350	253	302	271
Yards per Rush	4.3	4.3	4.7	4.0	4.9	4.6	4.6	3.3
OPP PASSING(net)	2141	2035	2678	2271	2482	2170	2991	3069
Avg per Game	194.6	203.5	243.5	206.5	225.6	217.0	249.3	255.8
Passes Att. Completed	343 222	345 189	385 257	345 223	351 224	358 232	450 309	456 318
Pct Completed	64.7	54.8	66.8	64.6	63.8	64.8	68.7	69.7
Sacked	36	38	30	20	22	27	18	34
Yards Lost	250	260	162	123	119	206	118	244
INTERCEPTED BY	10	15	8	10	4	5	5	14
Yards Returned	48	158	45	123	76	50	110	169
Returned for TD OPP PUNT RETURNS	1 23	2 20	0 11	1 16	0 10	0 13	0 13	1 18
Avg return	5.6	10.2	9.5	5.3	5.5	5.0	5.8	7.7
OPP KICKOFF RET	6	23	23	25	19	15	5	10
Avg return	27.7	20.7	17.8	23.8	20.4	20.5	23.4	37.2
OPP TOUCHDOWNS	26	20	32 16	27	43	24	33	33
Rushing Passing	9 16	5 15	16 16	8 17	15 25	8 14	14 19	8 23
Returns	1	0	0	2	3	2	0	23
	_	-	-	_	-	_	-	_

WEEK 12 / THROU	JGH MONDAY, N
OFFENSE	NFL/Avg
GAMES (Won-Lost	
FIRST DOWNS	238.8
Rushing	75.7
Passing	140.4
Penalty	22.7
YDS GAINED (tot	3923.9
Avg per Game	356.7
RUSHING (net)	1279.6
Avg per Game	116.3
Rushes	297.0
Yards per Rush	1 4.3
PASSING (net)	2644.3
Avg per Game	240.4 386.4
Passes Att. Completed	252.9
Pct Completed	65.5
Yards Gained	2802.2
Sacked	24.1
Yards Lost	157.8
Had intercepte	
Yards Opp Ret	106.1
Opp TDs on Int	0.7
PUNTS	39.8
Avg Yards	45.9
PUNT RETURNS	16.2
Avg Return	8.6
Returned for 1	
KICKOFF RETURNS	
Avg Return	22.4
Returned for T	
PENALTIES	63.4
Yards Penalize	
FUMBLES BY	12.3
Fumbles Lost	5.8 12.3
Opp Fumbles	
Opp Fum Lost POSS. TIME (avg	7) 30:00
TOUCHDOWNS	31.3
Rushing	11.2
Passing	18.6
Returns	1.5
EXTRA POINTS(to	ot) 94%
Kicks Made/2Pt	
FIELD GOALS/FGA	18/22
POINTS SCORED	273.1
DEFENSE	NFL/Avg
POINTS ALLOWED	273.1
OPP FIRST DOWNS	238.8
Rushing	75.7
Passing	140.4
Penalty OPP YARDS GAINE	22.7 ED 3923.9
Avg per Game	356.7
OPP RUSHING(net	
Avg per Game	116.3
Rushes	297.0
Yards per Rush	
OPP PASSING(net	
Avg per Game	240.4
Passes Att.	386.4
Completed	252.9
Pct Completed	65.5
Sacked	24.1
Yards Lost	157.8
INTERCEPTED BY	8.8
Yards Returned	
Returned for 1	
OPP PUNT RETURN Avg return	NS 16.2 8.6
OPP KICKOFF RET	
Avg return	22.4
OPP TOUCHDOWNS	31.3
Rushing	11.2
Passing	18.6
Returns	1.5

#### AFC / TEAM/OFFENSE RANK

 $\text{Tm} \quad \text{(A)} \quad \text{(B)} \quad \text{(C)} \quad \text{(D)} \quad \text{(E)} \quad \text{(F)} \quad \text{(G)} \quad \text{(H)} \quad \text{(I)} \quad \text{(J)} \quad \text{(K)} \quad \text{(L)} \quad \text{(M)} \quad \text{(N)} \quad \text{(O)} \quad \text{(P)} \quad \text{(Q)}$ 2 2 15 12 12 16 14 BAL 11 10 10t 10 1 10 BUF 4 9t 2t CIN 12 15 14 11 8 13 CLE 8 1 14 8 11 13 14 DEN 14 14 12 13 5 13 13 2 16 13 12 10 HOU 6 IND 5 9t 15 8 11 5 9 5 1 JAC 13 11 12 2. KC 10t 16 7 8 3t 7 14 15 LV 2t 7 LAC 2 6 14 12 15 12 16 MIA 15 13 15 16 11 10 11 11 12 3t 1 NF: 10 1.0 2. NYJ 16 16 13 10 16 16 14 14 16 16 14 13 16 11 15 16 10 6 11 4 1 9 4 10 3 3 4 4 6 7 12 13 PIT 9 12 11 12 6 4 TEN 3t 8 13 

#### AFC / OPPONENT/DEFENSE RANK

 $Tm \quad (A) \ (B) \ (C) \ (D) \ (E) \ (F) \ (G) \ (H) \ (I) \ (J) \ (K) \ (L) \ (M) \ (N) \ (O) \ (P) \ (Q) \ (R) \ (S)$ BAL 3 4 7 10 4 2 15 4 6 4t 2 4 13 11 BUF 10 9 11 9 12 3 11 1.0 CIN 13 13 15 7t 13 CLE 7 16 10t 14 9 8 3 10 2 13 7 12 12 14 DEN 4 3 10 6 10t 16 HOU 15 15 16 16 12 12 15t 15 3t 12 IND 2 8t 11 15 12t 5 JAC 16 16 14 10 15 KC 8 8 10 14 12 12 14 3t. 2 LV LAC 5 4t. 16 15 16 13 11 MIA 9 10 12 14 3 1 4 13 NE 6 14 NYJ 14 12 2 16 12 15t 13 14 13 8t 15 13 5 15 7t 16 PIT 1 1 2 5 1 1 1 2 13 5 14 10 TEN 12 7 6 6 14 14 16 12t 14 8 15 14 8 15 

- (A) Total Yards per Game
- (B) Yards per Play
- (C) Rushing Yards per Game
- (D) Rushing Yards per Attempt
- (E) Passing Net Yards per Game
- (F) Passing Net Yards per Play
- (G) Passing, Percent Had Intercepted
- (H) Sacks per Pass Play
- (I) First Downs per Game
- (J) Third Down Efficiency
- (K) Fourth Down Efficiency
- (L) Punt Return Average
- (M) Kickoff Return Average
- (N) Gross Punting Average
- (O) Net Punting Average (P) Points per Game
- (Q) Field Goal Percentage
- Combined Offense/Defense Rank
- (R) Points per Game Differential
- (S) Net Yards per Game Differential

#### NFC / TEAM/OFFENSE RANK

 $\label{eq:thm:matrix} \text{Tm} \quad \text{(A) (B) (C) (D) (E) (F) (G) (H) (I) (J) (K) (L) (M) (N) (O) (P) (Q) }$ ARI 1 4 7 8 4 1 4 3 15 13t 11 13 5 1 10 ATL 7 11 13 9 7 2 3 8 3t. 15 16 14 3 16 2 CAR 11 5 12 8 9 5 10 5 12 9 8 10 7 6 10 11 CHI 16 16 16 15 13 15 13 7 15t 16 11 8 1 8 12 15 4 12 DAL 6 12 10 4 10 9 4 12 14 12 2 10 3 8 DET 12 10 14 14 8 11 5 12 10 13 10 5 6 1 GB 2 2 5 5 3 2 1 1 6t 1 6 12 16 13 LAR 4 6 4 10 6 4 11 3 6t 3 12t 13 11 6 1 15 1t 11 13 2 3 11 1 15 9 8 5 12t 16 9 14 MIN 5 1 16 10 NO 8 9 3 7 12 6 2 6 5 2 4 NYG 15 14 8 6 16 14 9 13 15t 8 1 PHI 14 15 7 2 15 16 16 16 13 15 16 6 5 2 4 1 3 15 13 15t 8 1 2 7 10 3 10 6 NYG 15 14 PHI 14 15 9 16 9 13t 3 4 14 14 SF 9 8 9 12 7 8 14 11 11 11 15 6 10 5 9 8 3 6 7 15 1 3 12 14 3t 14 5 4 5 5 10 7 2 9 6 9 11 8 2 SEA 3 4 3 2 1 ± TB 10 15 11 9 7 4 5 WAS 13 13 11 13 14 13 6 15 14 12 2 14 12 4 2 13 15

#### NFC / OPPONENT/DEFENSE RANK

Tm (A) (B) (C) (D) (E) (F) (G) (H) (I) (J) (K) (L) (M) (N) (O) (P) (Q) (R) (S) ARI 10 8 13 13 8 5 6 6 14 ATL 14 16 6 11 15 16 10 13 10 2 9 8 14 6 14 10 12t 12 9 5 5 3 4 9 11 13 11 4t 7 12 CAR 11 10 10 14 11 9 15 16 13 16 12t 7 12 9 16 11 2 4 10 15 14 8 5 4 CHI 8t 7 12 8 6 6 13 12 7 1 8 1 12 15 5 DAL 12t 13 16 DET 15 15 15 7 12 14 10 11 14 15 12 15 15 16 15 3 3 10 2 16 13 16 9 5 12 14 15 13 11 6 1 1 15 6 15 16 9 7t 15 7 12 GB 8t 11 8 15 9 11 11 8 6 5 4 4 3 2 4 14 12 4 14 3 2 8 9 LAR 2 1 4 2 1 4 16 14 13 16 1 10 1 MIN 12t 12 11 10 13 13 8 14 11 4 8 14 12 10 13 3 1 3 NO 1 2 2 2 4 1 12 2 4t. 1 1 3 NYG 7 9 5 5 10 10 7 7 8 12 16 11 10 16 11 5 2 13 13 7 5 4 6 3 7 PHI 6 4 14 SF 4 6 7 16 2 9 4 11 4 3 6 . 6 1 8 4 16 9 6 6 14 10 7t 14 11 6 15 8 2 13 14 10 10 4t 3 3 16 14 4 15 12 13 7t 6 SEA 16 14 9 9 16 14 6 10 TB 5 5 1 1 WAS 3 3 9 9 1 12 8 2 5 5 11 7t 9 1 2 3 1 1 7 2 7t 9 16 3 2 5 15 7 7 11 3 3 9 9 6 6 WAS 3 5 15 15 7

- (A) Total Yards per Game
- (B) Yards per Play
- (C) Rushing Yards per Game
- (D) Rushing Yards per Attempt
- (E) Passing Net Yards per Game
- (F) Passing Net Yards per Play
- (G) Passing, Percent Had Intercepted
- (H) Sacks per Pass Play
- (I) First Downs per Game
- (J) Third Down Efficiency
- (K) Fourth Down Efficiency
- (L) Punt Return Average
- (M) Kickoff Return Average
- (N) Gross Punting Average(O) Net Punting Average
- (P) Points per Game
- (Q) Field Goal Percentage

Combined Offense/Defense Rank

- (R) Points per Game Differential
- (S) Net Yards per Game Differential

#### NFL / TEAM/OFFENSE RANK

 $\text{Tm} \quad \text{(A)} \quad \text{(B)} \quad \text{(C)} \quad \text{(D)} \quad \text{(E)} \quad \text{(F)} \quad \text{(G)} \quad \text{(H)} \quad \text{(I)} \quad \text{(J)} \quad \text{(K)} \quad \text{(L)} \quad \text{(M)} \quad \text{(N)} \quad \text{(O)} \quad \text{(P)} \quad \text{(Q)}$ BAL 23 18t 16 BUF 11 21t. 20 4 t. CIN 24 17t 29 **CLE 18** 21t 26 14 32 15 DEN 27 2.5 15t 19 HOU 16 19t IND 12 14 21t 31 12t 18 JAC 25 23 10 1 18 11 18t 29 2 11 KC 1 LV 17 12 8 13 19 11 3t 10t 19 3t 10 13t LAC 3 11t 29 9 12 4t 11 21 27 3+ 1 MIA 30 25 30 21 25 21 NE 21t 17 29 19 31 19 11t 12 10t 3 NYJ 32 32 27t 27 32 32 30 21 PIT 20 TEN 8 2.2 3t. 14 ARI 2 15 14 1 10 9 31 24t 26 ATL 10 7t 17 15t 17 20 19 6 13 CAR 19 17 23 CHI 31 31 32 29t 31 23 20 DAL 9 22 17 2.0 3 22 11 27 2.4 DET 21t 19 25 16 GB 4 4 10 14 26 32 29 3 11t 4 1t LAR 6 11 9 18 11 6 11t 8 24t 28 20 12 2.8 MIN 7 29 18 14 13 24t 32 13t 21t NO 13 16 3t 10t 9 10t 6 19t 5 NYG 29 28 15 12 20 26 29t 18 3t 7 PHI 28 29 13 2.7 32 22 27 29 22 R 24t 4 SF 27t 22 17t 23 5 11t 7 8 24 30 7t 26 12t. 11 SEA 5 1t TB 15 13 28 19 9 18 18 4 15 14 18t 24 16 18 16 WAS 26 27 19 23 24 27 17 31 23 24 7 30 22 

#### Team/Offense Rank

- (A) Total Yards per Game
- (B) Yards per Play
- (C) Rushing Yards per Game
- (D) Rushing Yards per Attempt
- (E) Passing Net Yards per Game
- (F) Passing Net Yards per Play
- (G) Passing, Percent Had Intercepted
- (H) Sacks per Pass Play
- (I) First Downs per Game
- (J) Third Down Efficiency
- (K) Fourth Down Efficiency
- (L) Punt Return Average
- (M) Kickoff Return Average
- (N) Gross Punting Average
- (O) Net Punting Average
- (P) Points per Game
- (Q) Field Goal Percentage

#### NFL / OPPONENT/DEFENSE RANK

 $\label{eq:thm_def} \text{Tm} \quad \text{(A) (B) (C) (D) (E) (F) (G) (H) (I) (J) (K) (L) (M) (N) (O) (P) (Q) (R) (S) }$ BAL 8 8t BUF 21 2.7 22 20 32 13 CIN 26 2.7 2.7 19t 14 8t. 27 21t 27 CLE 17 11t 19 2.7 21t. 31 22 29 **DEN 11** 23 26 32 13 29t 28 15 11 10 3t 23 HOU 30 30 31 9t 6t 8 IND 5 16t 15 JAC 31 23t 12 30 15 30 KC 18 23t 26 28 23 25 25 3t 2 16 16 LV 22 23 12 31 19 2.8 27t 22 LAC 12 8t 29 19t 20 20 26 9 16 16 MIA 20 6t 2 1.0 NE 16 29 21 15 14 31 25 10 16 19 26 21 8t 32 NYJ 28 25 11 29t 26 16t 28 PIT 3 TEN 25 16 16 23t 27 31 11 21t. 20 23t 24 ARI 15 12 22 22 13 11 10 23 14 27t. 10 ATL 27 13t 14 CAR 19 18 15 23t 10 30 18 CHI 13t 11 20 20 12 29 30 6t 24 18 20 DAL 23t 24 32 3.0 2.2 DET 29 28 GB 13t 21 13 13t 31 11t 6 7t LAR 2 6t 32 4 21 MIN 23t 22 19 27 26 21t 27 24 17 NO 13t 3 NYG 10 9t 10 25 PHI 9 5 23t. R 3 13 16 17t 26 3 15 SF 19t 7t 12 17 26 17t 12 SEA 32 26 2.5 TB 7 24 14 13t 16 32 6 18 13 23 7 WAS 4 4 14 12 15 30 7 19t 16 

#### Opponent/Defense Rank

- (A) Total Yards per Game
- (B) Yards per Play
- (C) Rushing Yards per Game
- (D) Rushing Yards per Attempt
- (E) Passing Net Yards per Game
- (F) Passing Net Yards per Play
- (G) Passing, Percent Had Intercepted
- (H) Sacks per Pass Play
- (I) First Downs per Game
- (J) Third Down Efficiency
- (K) Fourth Down Efficiency
- (L) Punt Return Average
- (M) Kickoff Return Average
- (N) Gross Punting Average
- (0) Net Punting Average
- (P) Points per Game
- (Q) Field Goal Percentage Combined Offense/Defense Rank
- (R) Points per Game Differential
- (S) Net Yards per Game Differential

# AFC / TOTAL OFFENSE

Rank	Team	Total	Rushing	Passing	Total	Rushing	Passing
1)	Kansas City	4684	1224	3460	425.8	111.3	314.5
2)	L.A. Chargers	4376	1289	3087	397.8	117.2	280.6
3)	Tennessee	4243	1740	2503	385.7	158.2	227.5
4)	Buffalo	4097	1148	2949	372.5	104.4	268.1
5)	Indianapolis	4070	1148	2922	370.0	104.4	265.6
6)	Houston	3973	923	3050	361.2	83.9	277.3
7)	Las Vegas	3937	1382	2555	357.9	125.6	232.3
8)	Cleveland	3913	1775	2138	355.7	161.4	194.4
9)	Pittsburgh	3478	1022	2456	347.8	102.2	245.6
10)	New England	3817	1646	2171	347.0	149.6	197.4
11)	Baltimore	3439	1605	1834	343.9	160.5	183.4
12)	Cincinnati	3646	1059	2587	331.5	96.3	235.2
13)	Jacksonville	3645	1113	2532	331.4	101.2	230.2
14)	Denver	3577	1248	2329	325.2	113.5	211.7
15)	Miami	3431	1048	2383	311.9	95.3	216.6
16)	N.Y. Jets	2946	1073	1873	267.8	97.5	170.3

# AFC / TOTAL DEFENSE

Rank	Team	Total	Rushing	Passing	Total	Rushing	Passing
1)	Pittsburgh	3069	1034	2035	306.9	103.4	203.5
2)	Indianapolis	3430	1121	2309	311.8	101.9	209.9
3)	Baltimore	3330	1160	2170	333.0	116.0	217.0
4)	Denver	3755	1444	2311	341.4	131.3	210.1
5)	L.A. Chargers	3772	1325	2447	342.9	120.5	222.5
6)	New England	3877	1356	2521	352.5	123.3	229.2
7)	Cleveland	3904	1190	2714	354.9	108.2	246.7
8)	Kansas City	3968	1410	2558	360.7	128.2	232.5
9)	Miami	4066	1429	2637	369.6	129.9	239.7
10)	Buffalo	4104	1426	2678	373.1	129.6	243.5
11)	Las Vegas	4162	1247	2915	378.4	113.4	265.0
12)	Tennessee	4225	1271	2954	384.1	115.5	268.5
13)	Cincinnati	4295	1504	2791	390.5	136.7	253.7
14)	N.Y. Jets	4345	1221	3124	395.0	111.0	284.0
15)	Houston	4505	1702	2803	409.5	154.7	254.8
16)	Jacksonville	4572	1498	3074	415.6	136.2	279.5

# NFC / TOTAL OFFENSE

Rank	Team	Total	Rushing	Passing	Total	Rushing	Passing
1)	Arizona	4441	1715	2726	403.7	155.9	247.8
2)	Green Bay	4322	1341	2981	392.9	121.9	271.0
3)	Seattle	4301	1289	3012	391.0	117.2	273.8
4)	L.A. Rams	4281	1371	2910	389.2	124.6	264.5
5)	Minnesota	4258	1603	2655	387.1	145.7	241.4
6)	Dallas	4178	1230	2948	379.8	111.8	268.0
7)	Atlanta	4123	1138	2985	374.8	103.5	271.4
8)	New Orleans	4026	1482	2544	366.0	134.7	231.3
9)	San Francisco	3995	1235	2760	363.2	112.3	250.9
10)	Tampa Bay	4353	1156	3197	362.8	96.3	266.4
11)	Carolina	4258	1277	2981	354.8	106.4	248.4
12)	Detroit	3817	1063	2754	347.0	96.6	250.4
13)	Washington	3578	1173	2405	325.3	106.6	218.6
14)	Philadelphia	3551	1281	2270	322.8	116.5	206.4
15)	N.Y. Giants	3452	1247	2205	313.8	113.4	200.5
16)	Chicago	3360	904	2456	305.5	82.2	223.3

# NFC / TOTAL DEFENSE

Rank Team	Total	Rushing	Passing	Total	Rushing	Passing
1) New Orleans	3134	843	2291	284.9	76.6	208.3
2) L.A. Rams	3267	1028	2239	297.0	93.5	203.5
<ol><li>Washington</li></ol>	3405	1264	2141	309.5	114.9	194.6
4) San Francisc	o 3467	1196	2271	315.2	108.7	206.5
5) Tampa Bay	3959	890	3069	329.9	74.2	255.8
6) Philadelphia	a 3728	1410	2318	338.9	128.2	210.7
7) N.Y. Giants	3741	1049	2692	340.1	95.4	244.7
8t) Chicago	3794	1333	2461	344.9	121.2	223.7
8t) Green Bay	3794	1259	2535	344.9	114.5	230.5
10) Arizona	3856	1357	2499	350.5	123.4	227.2
11) Carolina	4372	1381	2991	364.3	115.1	249.3
12t) Dallas	4202	1720	2482	382.0	156.4	225.6
12t) Minnesota	4202	1328	2874	382.0	120.7	261.3
14) Atlanta	4309	1103	3206	391.7	100.3	291.5
15) Detroit	4358	1467	2891	396.2	133.4	262.8
16) Seattle	4599	982	3617	418.1	89.3	328.8

# NFL / TOTAL OFFENSE

Rank	Team	Total	Rushing	Passing	Total	Rushing	
1)	Kansas City	4684	1224	3460	425.8	111.3	314.5
2)	Arizona	4441	1715	2726	403.7	155.9	247.8
3)	L.A. Chargers	4376	1289	3087	397.8	117.2	280.6
4)	Green Bay	4322	1341	2981	392.9	121.9	271.0
5)	Seattle	4301	1289	3012	391.0	117.2	273.8
6)	L.A. Rams	4281	1371	2910	389.2	124.6	264.5
7)	Minnesota	4258	1603	2655	387.1	145.7	241.4
8)	Tennessee	4243	1740	2503	385.7	158.2	227.5
9)	Dallas	4178	1230	2948	379.8	111.8	268.0
10)	Atlanta	4123	1138	2985	374.8	103.5	271.4
11)	Buffalo	4097	1148	2949	372.5	104.4	268.1
12)	Indianapolis	4070	1148	2922	370.0	104.4	265.6
13)	New Orleans	4026	1482	2544	366.0	134.7	231.3
14)	San Francisco	3995	1235	2760	363.2	112.3	250.9
15)	Tampa Bay	4353	1156	3197	362.8	96.3	266.4
16)	Houston	3973	923	3050	361.2	83.9	277.3
17)	Las Vegas	3937	1382	2555	357.9	125.6	232.3
18)	Cleveland	3913	1775	2138	355.7	161.4	194.4
19)	Carolina	4258	1277	2981	354.8	106.4	248.4
20)	Pittsburgh	3478	1022	2456	347.8	102.2	245.6
21t)	New England	3817	1646	2171	347.0	149.6	197.4
21t)	Detroit	3817	1063	2754	347.0	96.6	250.4
23)	Baltimore	3439	1605	1834	343.9	160.5	183.4
24)	Cincinnati	3646	1059	2587	331.5	96.3	235.2
25)	Jacksonville	3645	1113	2532	331.4	101.2	230.2
26)	Washington	3578	1173	2405	325.3	106.6	218.6
27)	Denver	3577	1248	2329	325.2	113.5	211.7
28)	Philadelphia	3551	1281	2270	322.8	116.5	206.4
29)	N.Y. Giants	3452	1247	2205	313.8	113.4	200.5
30)	Miami	3431	1048	2383	311.9	95.3	216.6
31)	Chicago	3360	904	2456	305.5	82.2	223.3
32)	N.Y. Jets	2946	1073	1873	267.8	97.5	170.3
,							

### NFL / TOTAL DEFENSE

Pank	Team	Total	Rushing	Dagging	Total	Rushing	Dagging
1)	New Orleans	3134	843	2291	284.9	76.6	208.3
2)	L.A. Rams	3267	1028	2239	297.0	93.5	203.5
3)	Pittsburgh	3069	1028	2035	306.9	103.4	203.5
4)	Washington	3405	1264	2141	300.5	114.9	194.6
5)	Indianapolis	3430	1121	2309	311.8	101.9	209.9
6)	San Francisco	3467	1196	2271	315.2	108.7	206.5
7)	Tampa Bay	3959	890	3069	329.9	74.2	255.8
8)	Baltimore	3330	1160	2170	333.0	116.0	255.6
9)	Philadelphia	3728	1410	2318	338.9	128.2	217.0
10)	N.Y. Giants	3741	1049	2692	340.1	95.4	244.7
11)	Denver	3755	1444	2311	341.4	131.3	210.1
			1325		341.4	120.5	222.5
12)	L.A. Chargers	3772	1325	2447		120.5	
13t)		3794		2461	344.9		223.7
13t)	-	3794	1259	2535	344.9	114.5	230.5
15)	Arizona	3856	1357	2499	350.5	123.4	227.2
16)	New England	3877	1356	2521	352.5	123.3	229.2
17)	Cleveland	3904	1190	2714	354.9	108.2	246.7
18)	Kansas City	3968	1410	2558	360.7	128.2	232.5
19)	Carolina	4372	1381	2991	364.3	115.1	249.3
20)	Miami	4066	1429	2637	369.6	129.9	239.7
21)	Buffalo	4104	1426	2678	373.1	129.6	243.5
22)	Las Vegas	4162	1247	2915	378.4	113.4	265.0
23t)		4202	1720	2482	382.0	156.4	225.6
23t)	Minnesota	4202	1328	2874	382.0	120.7	261.3
25)	Tennessee	4225	1271	2954	384.1	115.5	268.5
26)	Cincinnati	4295	1504	2791	390.5	136.7	253.7
27)	Atlanta	4309	1103	3206	391.7	100.3	291.5
28)	N.Y. Jets	4345	1221	3124	395.0	111.0	284.0
29)	Detroit	4358	1467	2891	396.2	133.4	262.8
30)	Houston	4505	1702	2803	409.5	154.7	254.8
31)	Jacksonville	4572	1498	3074	415.6	136.2	279.5
32)	Seattle	4599	982	3617	418.1	89.3	328.8

AFC /	/ TAKEAWAYS, GIVEAW	VAYS							
	•	TAK	EAW	AYS	G	CVEAV	NAYS	1	<b>Tet</b>
Rank	Team	Int F	um '	Total	Int	Fum	Total	Ι	oiff
1)	Pittsburgh	15	6	21	5	4	9	=	+12
2)	Tennessee	11	5	16	4	1	5	=	+11
3)	Kansas City	12	5	17	2	6	8	=	+9
4)	Miami	11	8	19	8	5	13	=	+6
5t)	Cleveland	9	8	17	7	5	12	=	+5
5t)	Indianapolis	12	5	17	9	3	12	=	+5
7)	Baltimore	5	10	15	7	5	12	=	+3
8)	Buffalo	8	9	17	8	8	16	=	+1
9)	N.Y. Jets	7	6	13	11	2	13	=	0
10t)	L.A. Chargers	6	6	12	7	6	13	=	-1
10t)	New England	12	4	16	13	4	17	=	-1
12)	Houston	3	5	8	5	5	10	=	-2
13)	Las Vegas	9	3	12	4	11	15	=	-3
14)	Jacksonville	8	3	11	11	5	16	=	-5
15)	Cincinnati	9	2	11	7	10	17	=	-6
16)	Denver	8	3	11	19	7	26	=	-15
	Totals	145	88	233	127	87	214	=	+19

### NFC / TAKEAWAYS, GIVEAWAYS

	,	TAKEAWAYS		G:	CVEAV	VAYS	Net		
Rank	Team	Int F	um :	Total	Int	Fum	Total	D	iff
1)	New Orleans	13	5	18	4	7	11	=	+7
2)	Atlanta	8	8	16	8	3	11	=	+5
3t)	Carolina	5	12	17	10	3	13	=	+4
3t)	Tampa Bay	14	6	20	11	5	16	=	+4
5)	Green Bay	7	5	12	4	5	9	=	+3
6t)	N.Y. Giants	9	9	18	9	7	16	=	+2
6t)	Seattle	10	6	16	10	4	14	=	+2
8)	Arizona	10	4	14	9	4	13	=	+1
9)	L.A. Rams	11	7	18	10	9	19	=	-1
10)	Detroit	7	4	11	9	4	13	=	-2
11)	San Francisco	10	6	16	12	8	20	=	-4
12)	Washington	10	3	13	9	9	18	=	-5
13t)	Chicago	6	5	11	13	4	17	=	-6
13t)	Minnesota	9	4	13	11	8	19	=	-6
15)	Philadelphia	3	8	11	15	6	21	=	-10
16)	Dallas	4	6	10	10	13	23	=	-13
	Totals	136	98	234	154	99	253	=	-19

	-004-5								
NFL	/ TAKEAWAYS, GIVEAW	AYS							
		TAK	EAW	AYS	G:	VEAV	VAYS	Ne	t
Rank	Team	Int F	'um '	<b>Total</b>	Int	Fum	Total	Di	ff
1)	Pittsburgh	15	6	21	5	4	9	= +	12
2)	Tennessee	11	5	16	4	1	5	= +	11
3)	Kansas City	12	5	17	2	6	8	=	+9
4)	New Orleans	13	5	18	4	7	11	=	+7
5)	Miami	11	8	19	8	5	13	=	+6
6t)	Cleveland	9	8	17	7	5	12	=	+5
6t)	Indianapolis	12	5	17	9	3	12	=	+5
6t)	Atlanta	8	8	16	8	3	11	=	+5
9t)	Carolina	5	12	17	10	3	13	=	+4
9t)	Tampa Bay	14	6	20	11	5	16	=	+4
11t)	Baltimore	5	10	15	7	5	12	=	+3
11t)	Green Bay	7	5	12	4	5	9	=	+3
13t)	N.Y. Giants	9	9	18	9	7	16	=	+2
13t)	Seattle	10	6	16	10	4	14	=	+2
15t)	Buffalo	8	9	17	8	8	16	=	+1
15t)	Arizona	10	4	14	9	4	13	=	+1
17)	N.Y. Jets	7	6	13	11	2	13	=	0
18t)	L.A. Chargers	6	6	12	7	6	13	=	-1
18t)	New England	12	4	16	13	4	17	=	-1
18t)	L.A. Rams	11	7	18	10	9	19	=	-1
21t)	Houston	3	5	8	5	5	10	=	-2
21t)	Detroit	7	4	11	9	4	13		-2
23)	Las Vegas	9	3	12	4	11	15	=	-3
24)	San Francisco	10	6	16	12	8	20	=	-4
25t)	Jacksonville	8	3	11	11	5	16	=	-5
25t)	Washington	10	3	13	9	9	18	=	-5
27t)	Cincinnati	9	2	11	7	10	17	=	-6
27t)	Chicago	6	5	11	13	4	17	=	-6
27t)		9	4	13	11	8	19	=	-6
30)	Philadelphia	3	8	11	15	6	21	= -	10
31)	Dallas	4	6	10	10	13	23	= -	13
32)	Denver	8	3	11	19	7	26	= -	15
	Totals	281	186	467	281	186	467	=	0

# AFC / TEAM/OFFENSE INSIDE THE 20

Rank	Team	Poss	Pts	TD	TD%	FG	Score	Score%
1)	Tennessee	44	238	32	72.7	6	38	86.4
2)	Pittsburgh	36	193	25	69.4	7	32	88.9
3)	Cleveland	35	188	24	68.6	7	31	88.6
4t)	Buffalo	43	217	27	62.8	10	37	86.0
4t)	Kansas City	43	221	27	62.8	12	39	90.7
6)	Miami	42	214	26	61.9	10	36	85.7
7)	Jacksonville	34	163	21	61.8	8	29	85.3
8)	Indianapolis	42	210	25	59.5	12	37	88.1
9)	Houston	32	163	19	59.4	11	30	93.8
10)	Baltimore	34	165	20	58.8	8	28	82.4
11)	Las Vegas	41	215	24	58.5	16	40	97.6
12)	L.A. Chargers	38	183	22	57.9	11	33	86.8
13)	New England	35	167	20	57.1	10	30	85.7
14)	Cincinnati	35	165	19	54.3	11	30	85.7
15)	Denver	29	120	14	48.3	8	22	75.9
16)	N.Y. Jets	24	84	8	33.3	10	18	75.0

# AFC / OPPONENTS/DEFENSE INSIDE THE 20

1) Denver 40 188 21 52.5 15 36 90.0 2) N.Y. Jets 43 188 23 53.5 9 32 74.4 3) Pittsburgh 25 113 14 56.0 5 19 76.0 4) Cleveland 44 217 26 59.1 12 38 86.4 5) Miami 35 161 21 60.0 5 26 74.3 6) Jacksonville 41 209 25 61.0 12 37 90.2	Rank	Team	Poss	Pts	TD	TD%	FG	Score	Score%
3) Pittsburgh 25 113 14 56.0 5 19 76.0 4) Cleveland 44 217 26 59.1 12 38 86.4 5) Miami 35 161 21 60.0 5 26 74.3	1)	Denver	40	188	21	52.5	15	36	90.0
4) Cleveland 44 217 26 59.1 12 38 86.4 5) Miami 35 161 21 60.0 5 26 74.3	2)	N.Y. Jets	43	188	23	53.5	9	32	74.4
5) Miami 35 161 21 60.0 5 26 74.3	3)	Pittsburgh	25	113	14	56.0	5	19	76.0
	4)	Cleveland	44	217	26	59.1	12	38	86.4
6) Jacksonville 41 209 25 61.0 12 37 90.2	5)	Miami	35	161	21	60.0	5	26	74.3
	6)	Jacksonville	41	209	25	61.0	12	37	90.2
7) L.A. Chargers 36 185 22 61.1 12 34 94.4	7)	L.A. Chargers	36	185	22	61.1	12	34	94.4
8t) Buffalo 44 226 27 61.4 12 39 88.6	8t)	Buffalo	44	226	27	61.4	12	39	88.6
8t) Houston 44 221 27 61.4 11 38 86.4	8t)	Houston	44	221	27	61.4	11	38	86.4
10) New England 35 183 22 62.9 10 32 91.4	10)	New England	35	183	22	62.9	10	32	91.4
11) Las Vegas 46 242 30 65.2 12 42 91.3	11)	Las Vegas	46	242	30	65.2	12	42	91.3
12) Indianapolis 34 178 23 67.6 5 28 82.4	12)	Indianapolis	34	178	23	67.6	5	28	82.4
13) Cincinnati 41 223 28 68.3 10 38 92.7	13)	Cincinnati	41	223	28	68.3	10	38	92.7
14) Baltimore 26 144 18 69.2 6 24 92.3	14)	Baltimore	26	144	18	69.2	6	24	92.3
15) Tennessee 43 238 31 72.1 9 40 93.0	15)	Tennessee	43	238	31	72.1	9	40	93.0
16) Kansas City 31 173 23 74.2 5 28 90.3	16)	Kansas City	31	173	23	74.2	5	28	90.3

# NFC / TEAM/OFFENSE INSIDE THE 20

Rank	Team	Poss	Pts	TD	TD%	FG	Score	Score%
1)	Minnesota	36	212	28	77.8	5	33	91.7
2)	Seattle	40	223	30	75.0	5	35	87.5
3)	Green Bay	43	245	32	74.4	7	39	90.7
4)	Arizona	38	216	28	73.7	7	35	92.1
5)	Tampa Bay	45	257	32	71.1	12	44	97.8
6)	New Orleans	47	260	32	68.1	12	44	93.6
7)	San Francisco	37	192	25	67.6	7	32	86.5
8)	L.A. Rams	39	209	26	66.7	10	36	92.3
9)	Philadelphia	33	157	20	60.6	6	26	78.8
10)	Detroit	40	200	24	60.0	10	34	85.0
11)	Washington	36	169	21	58.3	8	29	80.6
12)	Carolina	40	190	22	55.0	13	35	87.5
13)	Atlanta	40	187	21	52.5	15	36	90.0
14)	Chicago	31	149	16	51.6	12	28	90.3
15)	Dallas	34	148	17	50.0	10	27	79.4
16)	N.Y. Giants	30	133	14	46.7	12	26	86.7

# NFC / OPPONENTS/DEFENSE INSIDE THE 20

Rank	Team	Poss	Pts	TD	TD%	FG	Score	Score%
1)	Washington	31	139	15	48.4	12	27	87.1
2)	Chicago	39	178	19	48.7	16	35	89.7
3)	Minnesota	39	174	20	51.3	12	32	82.1
4)	Arizona	38	174	20	52.6	12	32	84.2
5)	N.Y. Giants	38	177	21	55.3	12	33	86.8
6)	Carolina	45	236	27	60.0	16	43	95.6
7)	San Francisco	27	146	17	63.0	9	26	96.3
8)	Tampa Bay	38	193	24	63.2	9	33	86.8
9)	L.A. Rams	30	153	19	63.3	7	26	86.7
10)	Philadelphia	36	177	23	63.9	6	29	80.6
11)	Detroit	44	223	29	65.9	7	36	81.8
12)	Green Bay	36	204	24	66.7	11	35	97.2
13)	Seattle	43	220	29	67.4	8	37	86.0
14)	Dallas	40	218	27	67.5	10	37	92.5
15)	Atlanta	35	191	25	71.4	6	31	88.6
16)	New Orleans	29	161	21	72.4	5	26	89.7

# NFL / TEAM/OFFENSE INSIDE THE 20

Rank	Team	Poss	Pts	TD	TD%	FG	Score	Score%
1)	Minnesota	36	212	28	77.8	5	33	91.7
2)	Seattle	40	223	30	75.0	5	35	87.5
3)	Green Bay	43	245	32	74.4	7	39	90.7
4)	Arizona	38	216	28	73.7	7	35	92.1
5)	Tennessee	44	238	32	72.7	6	38	86.4
6)	Tampa Bay	45	257	32	71.1	12	44	97.8
7)	Pittsburgh	36	193	25	69.4	7	32	88.9
8)	Cleveland	35	188	24	68.6	7	31	88.6
9)	New Orleans	47	260	32	68.1	12	44	93.6
10)	San Francisco	37	192	25	67.6	7	32	86.5
11)	L.A. Rams	39	209	26	66.7	10	36	92.3
12t)	Buffalo	43	217	27	62.8	10	37	86.0
12t)	Kansas City	43	221	27	62.8	12	39	90.7
14)	Miami	42	214	26	61.9	10	36	85.7
15)	Jacksonville	34	163	21	61.8	8	29	85.3
16)	Philadelphia	33	157	20	60.6	6	26	78.8
17)	Detroit	40	200	24	60.0	10	34	85.0
18)	Indianapolis	42	210	25	59.5	12	37	88.1
19)	Houston	32	163	19	59.4	11	30	93.8
20)	Baltimore	34	165	20	58.8	8	28	82.4
21)	Las Vegas	41	215	24	58.5	16	40	97.6
22)	Washington	36	169	21	58.3	8	29	80.6
23)	L.A. Chargers	38	183	22	57.9	11	33	86.8
24)	New England	35	167	20	57.1	10	30	85.7
25)	Carolina	40	190	22	55.0	13	35	87.5
26)	Cincinnati	35	165	19	54.3	11	30	85.7
27)	Atlanta	40	187	21	52.5	15	36	90.0
28)	Chicago	31	149	16	51.6	12	28	90.3
29)	Dallas	34	148	17	50.0	10	27	79.4
30)	Denver	29	120	14	48.3	8	22	75.9
31)	N.Y. Giants	30	133	14	46.7	12	26	86.7
32)	N.Y. Jets	24	84	8	33.3	10	18	75.0

### NFL / OPPONENTS/DEFENSE INSIDE THE 20

Rank	Team	Poss	Pts	TD	TD%	FG	Score	Score%
1)	Washington	31	139	15	48.4	12	27	87.1
2)	Chicago	39	178	19	48.7	16	35	89.7
3)	Minnesota	39	174	20	51.3	12	32	82.1
4)	Denver	40	188	21	52.5	15	36	90.0
5)	Arizona	38	174	20	52.6	12	32	84.2
6)	N.Y. Jets	43	188	23	53.5	9	32	74.4
7)	N.Y. Giants	38	177	21	55.3	12	33	86.8
8)	Pittsburgh	25	113	14	56.0	5	19	76.0
9)	Cleveland	44	217	26	59.1	12	38	86.4
10t)	Carolina	45	236	27	60.0	16	43	95.6
10t)	Miami	35	161	21	60.0	5	26	74.3
12)	Jacksonville	41	209	25	61.0	12	37	90.2
13)	L.A. Chargers	36	185	22	61.1	12	34	94.4
14t)	Buffalo	44	226	27	61.4	12	39	88.6
14t)	Houston	44	221	27	61.4	11	38	86.4
16)	New England	35	183	22	62.9	10	32	91.4
17)	San Francisco	27	146	17	63.0	9	26	96.3
18)	Tampa Bay	38	193	24	63.2	9	33	86.8
19)	L.A. Rams	30	153	19	63.3	7	26	86.7
20)	Philadelphia	36	177	23	63.9	6	29	80.6
21)	Las Vegas	46	242	30	65.2	12	42	91.3
22)	Detroit	44	223	29	65.9	7	36	81.8
23)	Green Bay	36	204	24	66.7	11	35	97.2
24)	Seattle	43	220	29	67.4	8	37	86.0
25)	Dallas	40	218	27	67.5	10	37	92.5
26)	Indianapolis	34	178	23	67.6	5	28	82.4
27)	Cincinnati	41	223	28	68.3	10	38	92.7
28)	Baltimore	26	144	18	69.2	6	24	92.3
29)	Atlanta	35	191	25	71.4	6	31	88.6
30)	Tennessee	43	238	31	72.1	9	40	93.0
31)	New Orleans	29	161	21	72.4	5	26	89.7
32)	Kansas City	31	173	23	74.2	5	28	90.3

AFC / OFFENSE/TEAMS: FIRST DOWNS, THIRD DOWNS, FOURTH DOWNS

		FIRST DOWNS			TH	THIRD DOWNS			FOURTH DOWNS		
Rank	Team	Total	Rush	Pass	Pen	Made	Att	Pct	Made	Att	Pct
1)	Kansas City	275	73	179	23	67	133	50.4	7	12	58.3
2t)	Buffalo	261	87	148	26	64	129	49.6	3	3	100.0
2t)	L.A. Chargers	261	80	156	25	70	160	43.8	10	18	55.6
4)	Tennessee	260	95	138	27	58	131	44.3	6	8	75.0
5)	Indianapolis	250	79	147	24	53	141	37.6	14	22	63.6
6)	New England	248	105	120	23	55	126	43.7	8	12	66.7
7)	Cincinnati	238	62	157	19	54	149	36.2	15	19	78.9
8)	Las Vegas	237	84	131	22	67	136	49.3	9	12	75.0
9)	Pittsburgh	213	58	130	25	68	147	46.3	7	10	70.0
10)	Cleveland	228	94	118	16	52	128	40.6	6	17	35.3
11)	Miami	224	65	133	26	55	136	40.4	3	4	75.0
12)	Jacksonville	221	61	138	22	60	141	42.6	5	18	27.8
13)	Houston	218	54	149	15	54	130	41.5	6	10	60.0
14)	Baltimore	198	84	102	12	60	132	45.5	7	12	58.3
15)	Denver	200	59	113	28	52	144	36.1	2	11	18.2
16)	N.Y. Jets	177	62	91	24	44	140	31.4	5	16	31.3
	Totals	3709	1202	2150	357	933	2203	42.4	113	204	55.4

AFC / DEFENSE/OPPONENTS: FIRST DOWNS, THIRD DOWNS, FOURTH DOWNS

		FIRST DOWNS			TH	THIRD DOWNS			FOURTH DOWNS		
Rank	Team	Total	Rush	Pass	Pen	Made	Att	Pct	Made	Att	Pct
1)	Pittsburgh	177	52	108	17	54	139	38.8	4	15	26.7
2)	L.A. Chargers	215	69	127	19	56	139	40.3	3	7	42.9
3)	Indianapolis	217	72	121	24	56	137	40.9	5	9	55.6
4)	Denver	219	75	126	18	62	157	39.5	4	9	44.4
5)	New England	227	84	126	17	51	120	42.5	1	4	25.0
6)	Baltimore	212	57	131	24	41	119	34.5	9	21	42.9
7)	Miami	237	88	130	19	44	134	32.8	8	20	40.0
8)	Kansas City	240	84	131	25	53	130	40.8	12	17	70.6
9)	Cincinnati	245	85	140	20	66	147	44.9	6	10	60.0
10)	Cleveland	252	84	153	15	62	138	44.9	16	18	88.9
11)	Buffalo	256	98	138	20	56	130	43.1	10	16	62.5
12)	Jacksonville	262	89	142	31	59	139	42.4	8	12	66.7
13)	Las Vegas	263	76	161	26	68	142	47.9	12	14	85.7
14)	Tennessee	265	79	164	22	80	152	52.6	12	18	66.7
15t)	Houston	267	98	152	17	71	147	48.3	8	15	53.3
15t)	N.Y. Jets	267	70	164	33	64	139	46.0	5	9	55.6
	Totals	3821	1260	2214	347	943	2209	42.7	123	214	57.5

NFC / OFFENSE/TEAMS: FIRST DOWNS, THIRD DOWNS, FOURTH DOWNS

		FIRST DOWNS			TH	THIRD DOWNS			FOURTH DOWNS		
Rank	Team	Total	Rush	Pass	Pen	Made	Att	Pct	Made	Att	Pct
1)	Arizona	280	104	150	26	60	137	43.8	9	13	69.2
2)	Dallas	263	84	159	20	58	144	40.3	12	25	48.0
3t)	Atlanta	255	64	165	26	64	155	41.3	12	20	60.0
3t)	Seattle	255	75	158	22	49	124	39.5	7	11	63.6
5)	New Orleans	253	100	136	17	68	145	46.9	6	9	66.7
6t)	Green Bay	248	74	152	22	63	130	48.5	11	18	61.1
6t)	L.A. Rams	248	90	145	13	69	152	45.4	4	8	50.0
8)	Minnesota	244	93	132	19	51	117	43.6	6	12	50.0
9)	Tampa Bay	262	60	169	33	64	149	43.0	7	12	58.3
10)	Detroit	239	62	150	27	55	139	39.6	8	15	53.3
11)	San Francisco	238	67	146	25	53	132	40.2	4	11	36.4
12)	Carolina	257	78	151	28	59	145	40.7	10	17	58.8
13)	Philadelphia	232	75	127	30	56	145	38.6	7	22	31.8
14)	Washington	230	77	131	22	58	146	39.7	10	14	71.4
15t)	Chicago	214	49	146	19	46	145	31.7	10	19	52.6
15t)	N.Y. Giants	214	67	126	21	60	146	41.1	12	16	75.0
	Totals	3932	1219	2343	370	933	2251	41.4	135	242	55.8

NFC / DEFENSE/OPPONENTS: FIRST DOWNS, THIRD DOWNS, FOURTH DOWNS

		F:	FIRST DOWNS			TH	THIRD DOWNS			FOURTH DOWNS		
Rank	Team	Total	Rush	Pass	Pen	Made	Att	Pct	Made	Att	Pct	
1)	Washington	200	69	113	18	55	145	37.9	6	16	37.5	
2)	New Orleans	202	44	124	34	57	145	39.3	11	19	57.9	
3)	L.A. Rams	205	66	124	15	50	141	35.5	6	15	40.0	
4)	San Francisco	212	70	115	27	50	133	37.6	6	10	60.0	
5)	Tampa Bay	232	55	158	19	63	151	41.7	7	14	50.0	
6)	Green Bay	232	82	130	20	49	124	39.5	7	14	50.0	
7)	Chicago	233	75	127	31	54	155	34.8	11	15	73.3	
8)	N.Y. Giants	235	68	148	19	57	132	43.2	9	12	75.0	
9)	Philadelphia	236	70	140	26	55	149	36.9	5	14	35.7	
10)	Atlanta	243	60	159	24	48	129	37.2	7	18	38.9	
11)	Dallas	248	97	125	26	71	143	49.7	6	13	46.2	
12)	Minnesota	249	82	149	18	48	130	36.9	15	22	68.2	
13)	Carolina	277	81	169	27	77	150	51.3	4	6	66.7	
14)	Arizona	254	84	140	30	54	133	40.6	8	12	66.7	
15)	Detroit	274	85	164	25	62	137	45.3	8	13	61.5	
16)	Seattle	288	73	194	21	73	148	49.3	9	19	47.4	
	Totals	3820	1161	2279	380	923	2245	41.1	125	232	53.9	

NFL / OFFENSE/TEAMS: FIRST DOWNS, THIRD DOWNS, FOURTH DOWNS

		FIRST DOWNS			TH	THIRD DOWNS			FOURTH DOWNS		
Rank	Team	Total	Rush	Pass	Pen	Made	Att	Pct	Made	Att	Pct
1)	Arizona	280	104	150	26	60	137	43.8	9	13	69.2
2)	Kansas City	275	73	179	23	67	133	50.4	7	12	58.3
3)	Dallas	263	84	159	20	58	144	40.3	12	25	48.0
4t)	Buffalo	261	87	148	26	64	129	49.6	3	3	100.0
4t)	L.A. Chargers	261	80	156	25	70	160	43.8	10	18	55.6
6)	Tennessee	260	95	138	27	58	131	44.3	6	8	75.0
7t)	Atlanta	255	64	165	26	64	155	41.3	12	20	60.0
7t)	Seattle	255	75	158	22	49	124	39.5	7	11	63.6
9)	New Orleans	253	100	136	17	68	145	46.9	6	9	66.7
10)	Indianapolis	250	79	147	24	53	141	37.6	14	22	63.6
11t)	New England	248	105	120	23	55	126	43.7	8	12	66.7
11t)	Green Bay	248	74	152	22	63	130	48.5	11	18	61.1
11t)	L.A. Rams	248	90	145	13	69	152	45.4	4	8	50.0
14)	Minnesota	244	93	132	19	51	117	43.6	6	12	50.0
15)	Tampa Bay	262	60	169	33	64	149	43.0	7	12	58.3
16)	Detroit	239	62	150	27	55	139	39.6	8	15	53.3
17t)	Cincinnati	238	62	157	19	54	149	36.2	15	19	78.9
17t)	San Francisco	238	67	146	25	53	132	40.2	4	11	36.4
19)	Las Vegas	237	84	131	22	67	136	49.3	9	12	75.0
20)	Carolina	257	78	151	28	59	145	40.7	10	17	58.8
21)	Pittsburgh	213	58	130	25	68	147	46.3	7	10	70.0
22)	Philadelphia	232	75	127	30	56	145	38.6	7	22	31.8
23)	Washington	230	77	131	22	58	146	39.7	10	14	71.4
24)	Cleveland	228	94	118	16	52	128	40.6	6	17	35.3
25)	Miami	224	65	133	26	55	136	40.4	3	4	75.0
26)	Jacksonville	221	61	138	22	60	141	42.6	5	18	27.8
27)	Houston	218	54	149	15	54	130	41.5	6	10	60.0
28)	Baltimore	198	84	102	12	60	132	45.5	7	12	58.3
29t)	Chicago	214	49	146	19	46	145	31.7	10	19	52.6
29t)	N.Y. Giants	214	67	126	21	60	146	41.1	12	16	75.0
31)	Denver	200	59	113	28	52	144	36.1	2	11	18.2
32)	N.Y. Jets	177	62	91	24	44	140	31.4	5	16	31.3
	Totals	7641	2421	4493	727	1866	4454	41.9	248	446	55.6

NFL / DEFENSE/OPPONENTS: FIRST DOWNS, THIRD DOWNS, FOURTH DOWNS

		FIRST DOWNS			TH	THIRD DOWNS			FOURTH DOWNS		
Rank	Team	Total	Rush	Pass	Pen	Made	Att	Pct	Made	Att	Pct
1)	Pittsburgh	177	52	108	17	54	139	38.8	4	15	26.7
2)	Washington	200	69	113	18	55	145	37.9	6	16	37.5
3)	New Orleans	202	44	124	34	57	145	39.3	11	19	57.9
4)	L.A. Rams	205	66	124	15	50	141	35.5	6	15	40.0
5)	San Francisco	212	70	115	27	50	133	37.6	6	10	60.0
6)	Tampa Bay	232	55	158	19	63	151	41.7	7	14	50.0
7)	L.A. Chargers	215	69	127	19	56	139	40.3	3	7	42.9
8)	Indianapolis	217	72	121	24	56	137	40.9	5	9	55.6
9)	Denver	219	75	126	18	62	157	39.5	4	9	44.4
10)	New England	227	84	126	17	51	120	42.5	1	4	25.0
11)	Green Bay	232	82	130	20	49	124	39.5	7	14	50.0
12)	Chicago	233	75	127	31	54	155	34.8	11	15	73.3
13)	Baltimore	212	57	131	24	41	119	34.5	9	21	42.9
14)	N.Y. Giants	235	68	148	19	57	132	43.2	9	12	75.0
15)	Philadelphia	236	70	140	26	55	149	36.9	5	14	35.7
16)	Miami	237	88	130	19	44	134	32.8	8	20	40.0
17)	Kansas City	240	84	131	25	53	130	40.8	12	17	70.6
18)	Atlanta	243	60	159	24	48	129	37.2	7	18	38.9
19)	Cincinnati	245	85	140	20	66	147	44.9	6	10	60.0
20)	Dallas	248	97	125	26	71	143	49.7	6	13	46.2
21)	Minnesota	249	82	149	18	48	130	36.9	15	22	68.2
22)	Cleveland	252	84	153	15	62	138	44.9	16	18	88.9
23)	Carolina	277	81	169	27	77	150	51.3	4	6	66.7
24)	Arizona	254	84	140	30	54	133	40.6	8	12	66.7
25)	Buffalo	256	98	138	20	56	130	43.1	10	16	62.5
26)	Jacksonville	262	89	142	31	59	139	42.4	8	12	66.7
27)	Las Vegas	263	76	161	26	68	142	47.9	12	14	85.7
28)	Tennessee	265	79	164	22	80	152	52.6	12	18	66.7
29t)	Houston	267	98	152	17	71	147	48.3	8	15	53.3
29t)	N.Y. Jets	267	70	164	33	64	139	46.0	5	9	55.6
31)	Detroit	274	85	164	25	62	137	45.3	8	13	61.5
32)	Seattle	288	73	194	21	73	148	49.3	9	19	47.4
	Totals	7641	2421	4493	727	1866	4454	41.9	248	446	55.6

# AFC / FIRST-DOWN PLAYS BY TEAMS

Rank	Team	Yds/Play	Plays	Yards
1)	Houston	6.55	289	1892
2)	Tennessee	6.34	328	2078
3)	Buffalo	6.29	332	2089
4)	Cleveland	6.28	311	1954
5)	Miami	5.90	308	1818
6)	Kansas City	5.89	332	1956
7)	Indianapolis	5.70	325	1852
8)	Jacksonville	5.69	305	1736
9)	New England	5.20	318	1655
10)	Las Vegas	4.98	315	1568
11)	Pittsburgh	4.97	287	1425
12)	Baltimore	4.96	275	1365
13)	N.Y. Jets	4.96	274	1359
14)	L.A. Chargers	4.86	348	1691
15)	Denver	4.70	304	1429
16)	Cincinnati	4.43	332	1470
	TOTAL	5.49	4983	27337

# AFC / FIRST-DOWN PLAYS BY OPPONENTS

Rank	Team	Yds/Play	Plays	Yards
1)	Pittsburgh	4.70	269	1265
2)	Denver	4.79	320	1533
3)	Las Vegas	4.92	324	1594
4)	Indianapolis	5.12	297	1521
5)	Baltimore	5.21	286	1489
6)	Kansas City	5.22	316	1648
7)	Cleveland	5.28	326	1721
8)	Tennessee	5.47	332	1816
9)	L.A. Chargers	5.56	303	1686
10)	Cincinnati	5.83	330	1925
11)	Buffalo	6.04	329	1988
12)	New England	6.04	300	1813
13)	N.Y. Jets	6.04	343	2073
14)	Houston	6.13	342	2095
15)	Miami	6.62	324	2144
16)	Jacksonville	6.79	333	2261
	TOTAL	5.63	5074	28572

# NFC / FIRST-DOWN PLAYS BY TEAMS

Rank	Team	Yds/Play	Plays	Yards
1)	Minnesota	6.99	319	2229
2)	L.A. Rams	6.25	342	2139
3)	Seattle	6.23	329	2050
4)	Arizona	6.21	355	2206
5)	New Orleans	6.01	328	1971
6)	Green Bay	5.92	315	1865
7)	Atlanta	5.76	340	1958
8)	Detroit	5.72	318	1820
9)	Carolina	5.69	333	1894
10)	Dallas	5.48	353	1936
11)	Tampa Bay	5.36	345	1849
12)	N.Y. Giants	5.25	303	1591
13)	San Francisco	5.23	319	1668
14)	Washington	5.14	319	1640
15)	Chicago	5.14	308	1582
16)	Philadelphia	4.73	320	1514
	TOTAL	5.70	5246	29912

# NFC / FIRST-DOWN PLAYS BY OPPONENTS

Rank	Team	Yds/Play	Plays	Yards
1)	New Orleans	4.87	279	1358
2)	Tampa Bay	5.03	337	1695
3)	N.Y. Giants	5.08	310	1575
4)	L.A. Rams	5.12	307	1572
5)	Chicago	5.23	323	1688
6)	San Francisco	5.29	301	1591
7)	Carolina	5.39	353	1902
8)	Arizona	5.47	333	1822
9)	Philadelphia	5.62	331	1859
10)	Seattle	5.68	368	2092
11)	Washington	5.71	293	1674
12)	Minnesota	5.78	326	1883
13)	Dallas	5.81	327	1899
14)	Atlanta	5.82	320	1862
15)	Green Bay	6.24	304	1897
16)	Detroit	6.73	343	2308
	TOTAL	5.56	5155	28677

# NFL / FIRST-DOWN PLAYS BY TEAMS

Rank	Team	Yds/Play	Plays	Yards
1)	Minnesota	6.99	319	2229
2)	Houston	6.55	289	1892
3)	Tennessee	6.34	328	2078
4)	Buffalo	6.29	332	2089
5)	Cleveland	6.28	311	1954
6)	L.A. Rams	6.25	342	2139
7)	Seattle	6.23	329	2050
8)	Arizona	6.21	355	2206
9)	New Orleans	6.01	328	1971
10)	Green Bay	5.92	315	1865
11)	Miami	5.90	308	1818
12)	Kansas City	5.89	332	1956
13)	Atlanta	5.76	340	1958
14)	Detroit	5.72	318	1820
15)	Indianapolis	5.70	325	1852
16)	Jacksonville	5.69	305	1736
17)	Carolina	5.69	333	1894
18)	Dallas	5.48	353	1936
19)	Tampa Bay	5.36	345	1849
20)	N.Y. Giants	5.25	303	1591
21)	San Francisco	5.23	319	1668
22)	New England	5.20	318	1655
23)	Washington	5.14	319	1640
24)	Chicago	5.14	308	1582
25)	Las Vegas	4.98	315	1568
26)	Pittsburgh	4.97	287	1425
27)	Baltimore	4.96	275	1365
28)	N.Y. Jets	4.96	274	1359
29)	L.A. Chargers	4.86	348	1691
30)	Philadelphia	4.73	320	1514
31)	Denver	4.70	304	1429
32)	Cincinnati	4.43	332	1470
	TOTAL	5.60	10229	57249

# NFL / FIRST-DOWN PLAYS BY OPPONENTS

Rank	Team	Yds/Play	Plays	Yards
1)	Pittsburgh	4.70	269	1265
2)	Denver	4.79	320	1533
3)	New Orleans	4.87	279	1358
4)	Las Vegas	4.92	324	1594
5)	Tampa Bay	5.03	337	1695
6)	N.Y. Giants	5.08	310	1575
7)	L.A. Rams	5.12	307	1572
8)	Indianapolis	5.12	297	1521
9)	Baltimore	5.21	286	1489
10)	Kansas City	5.22	316	1648
11)	Chicago	5.23	323	1688
12)	Cleveland	5.28	326	1721
13)	San Francisco	5.29	301	1591
14)	Carolina	5.39	353	1902
15)	Tennessee	5.47	332	1816
16)	Arizona	5.47	333	1822
17)	L.A. Chargers	5.56	303	1686
18)	Philadelphia	5.62	331	1859
19)	Seattle	5.68	368	2092
20)	Washington	5.71	293	1674
21)	Minnesota	5.78	326	1883
22)	Dallas	5.81	327	1899
- /	Atlanta	5.82	320	1862
,	Cincinnati	5.83	330	1925
25)	Buffalo	6.04	329	1988
26)	New England	6.04	300	1813
27)	N.Y. Jets	6.04	343	2073
28)	Houston	6.13	342	2095
29)	Green Bay	6.24	304	1897
30)	Miami	6.62	324	2144
31)	Detroit	6.73	343	2308
32)	Jacksonville	6.79	333	2261
	TOTAL	5.60	10229	57249

# AFC / KICKOFFS (Receiving Team)

Rank	Team	TotKO	AdjKO	TB	TB%	ΕZ	EZ%	OB	<b>I20</b>	Avg.Start
1)	Baltimore	42	40	26	65.0	32	76.2	0	3	27.8
2)	Cincinnati	66	65	39	60.0	47	71.2	1	5	27.6
3)	Indianapolis	56	53	24	45.3	43	76.8	0	2	27.1
4)	Buffalo	61	52	29	55.8	43	70.5	0	5	26.7
5)	Cleveland	62	60	35	58.3	42	67.7	0	5	26.0
6)	Tennessee	59	58	33	56.9	38	64.4	0	8	25.4
7)	Pittsburgh	41	39	23	59.0	32	78.0	0	4	25.2
8)	Kansas City	54	50	36	72.0	44	81.5	0	5	25.1
9)	Las Vegas	68	65	47	72.3	52	76.5	1	6	24.9
10)	New England	59	58	34	58.6	50	84.7	0	7	24.8
11)	Houston	59	57	40	70.2	47	79.7	1	4	24.7
12)	Miami	44	42	34	81.0	37	84.1	0	2	24.6
13)	Jacksonville	70	67	49	73.1	56	80.0	0	6	24.3
14)	L.A. Chargers	63	63	36	57.1	47	74.6	1	12	23.9
15)	Denver	67	67	50	74.6	60	89.6	0	8	23.6
16)	N.Y. Jets	68	66	39	59.1	52	76.5	1	13	23.5
	Totals	939	902	574	63.6	722	80.0	5	95	25.2

# AFC / KICKOFFS (Kicking Team)

Rank	Team	TotKO	AdjKO	TB	TB%	EZ	EZ%	OB	I20	Avg.Start
1)	Miami	63	60	42	70.0	51	81.0	1	9	23.6
2)	Buffalo	64	64	41	64.1	46	71.9	0	9	23.6
3)	New England	53	52	34	65.4	41	77.4	0	5	24.1
4)	Pittsburgh	61	61	37	60.7	49	80.3	1	9	24.1
5)	Baltimore	58	58	43	74.1	48	82.8	0	5	24.2
6)	Las Vegas	64	62	38	61.3	51	79.7	0	8	24.3
7)	Houston	59	57	33	57.9	40	67.8	0	5	24.3
8)	Tennessee	65	63	39	61.9	48	73.8	0	7	24.5
9)	Cincinnati	56	55	41	74.5	45	80.4	1	3	25.1
10)	Indianapolis	67	65	32	49.2	44	65.7	0	10	25.2
11)	N.Y. Jets	42	41	23	56.1	31	73.8	0	4	25.3
12)	Jacksonville	52	48	28	58.3	34	65.4	1	5	25.4
13)	Kansas City	69	69	50	72.5	57	82.6	2	4	26.3
14)	L.A. Chargers	61	57	38	66.7	50	82.0	0	3	26.4
15)	Denver	53	49	36	73.5	43	81.1	0	4	26.8
16)	Cleveland	56	56	30	53.6	41	73.2	1	3	27.5
	Totals	943	917	585	63.8	719	78.4	7	93	25.0

Note: Average team drive start DOES NOT include onside kicks or kickoffs at the end of a half unless either kickoff is returned for a touchdown. All other kickoffs (returned kickoffs, fair catches, touchback and kickoffs out of bounds) are included. Kickoffs resulting in the kicking team retaining possession are not included.

# NFC / KICKOFFS (Receiving Team)

Rank	Team	TotKO	AdjKO	TB	TB%	ΕZ	EZ%	ОВ	I20	Avg.Start
1)	Chicago	61	60	25	41.7	47	77.0	1	9	26.7
2)	New Orleans	54	53	28	52.8	41	75.9	1	4	25.8
3)	Carolina	67	63	42	66.7	55	82.1	1	7	25.7
4)	Green Bay	60	54	34	63.0	36	60.0	1	2	25.6
5)	L.A. Rams	47	46	31	67.4	36	76.6	1	2	25.3
6)	Tampa Bay	62	59	42	71.2	50	80.6	0	3	25.3
7)	Seattle	66	61	40	65.6	48	72.7	0	5	25.3
8)	Dallas	70	69	47	68.1	59	84.3	0	6	25.2
9)	N.Y. Giants	59	57	36	63.2	46	78.0	1	5	25.0
10)	Minnesota	69	68	44	64.7	51	73.9	0	3	24.9
11)	San Francisco	58	57	39	68.4	45	77.6	0	4	24.7
12)	Washington	58	58	34	58.6	40	69.0	0	8	24.5
13)	Detroit	65	64	46	71.9	60	92.3	0	3	24.5
14)	Philadelphia	63	61	41	67.2	46	73.0	1	6	24.4
15)	Arizona	55	55	36	65.5	45	81.8	0	5	24.1
16)	Atlanta	58	53	36	67.9	45	77.6	0	8	23.7
	Totals	972	938	601	64.1	750	80.0	7	80	25.0

# NFC / KICKOFFS (Kicking Team)

Rank	Team	TotKO	AdjKO	TB	TB%	EZ	EZ%	OB	I20	Avg.Start
1)	Arizona	62	59	34	57.6	48	77.4	1	13	23.3
2)	New Orleans	67	62	45	72.6	56	83.6	1	10	23.4
3)	Seattle	66	61	37	60.7	50	75.8	0	10	23.8
4)	Carolina	64	61	56	91.8	60	93.8	0	1	24.7
5)	Detroit	53	53	16	30.2	31	58.5	1	10	24.7
6)	Atlanta	69	65	32	49.2	53	76.8	1	6	24.7
7)	Chicago	53	49	28	57.1	37	69.8	0	5	25.0
8)	Green Bay	68	66	40	60.6	55	80.9	0	4	25.3
9)	Philadelphia	53	50	32	64.0	39	73.6	0	2	25.4
10)	Dallas	60	57	39	68.4	45	75.0	0	0	25.8
11)	Washington	53	51	45	88.2	47	88.7	0	2	25.8
12)	L.A. Rams	56	56	35	62.5	46	82.1	0	5	26.0
13)	San Francisco	57	53	29	54.7	42	73.7	0	4	26.1
14)	N.Y. Giants	55	53	24	45.3	33	60.0	0	5	26.7
15)	Minnesota	58	54	36	66.7	41	70.7	0	4	26.8
16)	Tampa Bay	74	73	62	84.9	70	94.6	1	1	26.8
	Totals	968	923	590	63.9	753	81.6	5	82	25.3

Note: Average team drive start DOES NOT include onside kicks or kickoffs at the end of a half unless either kickoff is returned for a touchdown. All other kickoffs (returned kickoffs, fair catches, touchback and kickoffs out of bounds) are included. Kickoffs resulting in the kicking team retaining possession are not included.

NFL / KICKOFFS (Receiving Team)

Rank	Team	TotKO	AdjKO	тв	TB%	ΕZ	EZ%	ОВ	120	Avg.Start
1)	Baltimore	42	40	26	65.0	32	76.2	0	3	27.8
2)	Cincinnati	66	65	39	60.0	47	71.2	1	5	27.6
3)	Indianapolis	56	53	24	45.3	43	76.8	0	2	27.1
4)	Chicago	61	60	25	41.7	47	77.0	1	9	26.7
5)	Buffalo	61	52	29	55.8	43	70.5	0	5	26.7
6)	Cleveland	62	60	35	58.3	42	67.7	0	5	26.0
7)	New Orleans	54	53	28	52.8	41	75.9	1	4	25.8
8)	Carolina	67	63	42	66.7	55	82.1	1	7	25.7
9)	Green Bay	60	54	34	63.0	36	60.0	1	2	25.6
10)	Tennessee	59	58	33	56.9	38	64.4	0	8	25.4
11)	L.A. Rams	47	46	31	67.4	36	76.6	1	2	25.3
12)	Tampa Bay	62	59	42	71.2	50	80.6	0	3	25.3
13)	Seattle	66	61	40	65.6	48	72.7	0	5	25.3
14)	Dallas	70	69	47	68.1	59	84.3	0	6	25.2
15)	Pittsburgh	41	39	23	59.0	32	78.0	0	4	25.2
16)	Kansas City	54	50	36	72.0	44	81.5	0	5	25.1
17)	N.Y. Giants	59	57	36	63.2	46	78.0	1	5	25.0
18)	Las Vegas	68	65	47	72.3	52	76.5	1	6	24.9
19)	Minnesota	69	68	44	64.7	51	73.9	0	3	24.9
20)	New England	59	58	34	58.6	50	84.7	0	7	24.8
21)	Houston	59	57	40	70.2	47	79.7	1	4	24.7
21t)	San Francisco	58	57	39	68.4	45	77.6	0	4	24.7
23)	Miami	44	42	34	81.0	37	84.1	0	2	24.6
24)	Washington	58	58	34	58.6	40	69.0	0	8	24.5
25)	Detroit	65	64	46	71.9	60	92.3	0	3	24.5
26)	Philadelphia	63	61	41	67.2	46	73.0	1	6	24.4
27)	Jacksonville	70	67	49	73.1	56	80.0	0	6	24.3
28)	Arizona	55	55	36	65.5	45	81.8	0	5	24.1
29)	L.A. Chargers	63	63	36	57.1	47	74.6	1	12	23.9
30)	Atlanta	58	53	36	67.9	45	77.6	0	8	23.7
31)	Denver	67	67	50	74.6	60	89.6	0	8	23.6
32)	N.Y. Jets	68	66	39	59.1	52	76.5	1	13	23.5
	Totals	1911	18401	175	63.91	472	80.0	12	175	25.1

Note: Average opponent drive start DOES NOT include onside kicks or kickoffs at the end of a half unless either kickoff is returned for a touchdown. All other kickoffs (returned kickoffs, fair catches, touchback and kickoffs out of bounds) are included. Kickoffs resulting in the kicking team retaining possession are not included.

NFL / KICKOFFS (Kicking Team)

Rank	Team	TotKO	AdjKO	тв	TB%	EZ	EZ%	ОВ	120	Avg.Start
1)	Arizona	62	59	34	57.6	48	77.4	1	13	23.3
2)	New Orleans	67	62	45	72.6	56	83.6	1	10	23.4
3)	Miami	63	60	42	70.0	51	81.0	1	9	23.6
4)	Buffalo	64	64	41	64.1	46	71.9	0	9	23.6
5)	Seattle	66	61	37	60.7	50	75.8	0	10	23.8
6)	New England	53	52	34	65.4	41	77.4	0	5	24.1
7)	Pittsburgh	61	61	37	60.7	49	80.3	1	9	24.1
8)	Baltimore	58	58	43	74.1	48	82.8	0	5	24.2
9)	Las Vegas	64	62	38	61.3	51	79.7	0	8	24.3
10)	Houston	59	57	33	57.9	40	67.8	0	5	24.3
11)	Tennessee	65	63	39	61.9	48	73.8	0	7	24.5
12)	Carolina	64	61	56	91.8	60	93.8	0	1	24.7
13)	Detroit	53	53	16	30.2	31	58.5	1	10	24.7
14)	Atlanta	69	65	32	49.2	53	76.8	1	6	24.7
15)	Chicago	53	49	28	57.1	37	69.8	0	5	25.0
16)	Cincinnati	56	55	41	74.5	45	80.4	1	3	25.1
17)	Indianapolis	67	65	32	49.2	44	65.7	0	10	25.2
18)	Green Bay	68	66	40	60.6	55	80.9	0	4	25.3
19)	N.Y. Jets	42	41	23	56.1	31	73.8	0	4	25.3
20)	Philadelphia	53	50	32	64.0	39	73.6	0	2	25.4
21)	Jacksonville	52	48	28	58.3	34	65.4	1	5	25.4
22)	Dallas	60	57	39	68.4	45	75.0	0	0	25.8
23)	Washington	53	51	45	88.2	47	88.7	0	2	25.8
24)	L.A. Rams	56	56	35	62.5	46	82.1	0	5	26.0
25)	San Francisco	57	53	29	54.7	42	73.7	0	4	26.1
26)	Kansas City	69	69	50	72.5	57	82.6	2	4	26.3
27)	L.A. Chargers	61	57	38	66.7	50	82.0	0	3	26.4
28)	N.Y. Giants	55	53	24	45.3	33	60.0	0	5	26.7
29)	Minnesota	58	54	36	66.7	41	70.7	0	4	26.8
30)	Tampa Bay	74	73	62	84.9	70	94.6	1	1	26.8
31)	Denver	53	49	36	73.5	43	81.1	0	4	26.8
32)	Cleveland	56	56	30	53.6	41		1	3	27.5
	Totals	1911	18401	175	63.91	472	80.0	12	175	25.1

Note: Average team drive start DOES NOT include onside kicks or kickoffs at the end of a half unless either kickoff is returned for a touchdown. All other kickoffs (returned kickoffs, fair catches, touchback and kickoffs out of bounds) are included. Kickoffs resulting in the kicking team retaining possession are not included.

#### AFC / SINGLE-GAME HIGHS / PLAYERS

```
Most Points-- 24, Claypool, Pitt. vs. Phil., 10/11, (4 td, 0 fg, 0 xp, 0 2pt)
Passing Yards-- 462, Mahomes, K.C. at T.B., 11/29, (37-49, 462, 3 td, 0 int)
Longest Pass-- 84, Roethlisberger, Pitt. vs. Denv., 9/20, (to Claypool, Chase, td)
Passing Touchdowns -- 5, Mayfield, Clev. at Cin., 10/25, (22-28, 297, 5 td, 1 int)
Passing Touchdowns-- 5, Mahomes, K.C. vs. NY-J, 11/1, (31-42, 416, 5 td, 0 int)
Rushing Yards-- 212, Henry, Tenn. vs. Hou., 10/18 (OT), (22-212, 2 td)
Rushing Yards-- 178, Henry, Tenn. at Ind., 11/29, (27-178, 3 td)
Rushing Attempts-- 31, Henry, Tenn. at Denv., 9/14, (31-116, 0 td)
Rushing Attempts-- 31, Jacobs, L.V. at Clev., 11/1, (31-129, 0 td)
Longest Rush-- 94, Henry, Tenn. vs. Hou., 10/18 (OT), td
Longest Rush-- 59, Conner, Pitt. vs. Denv., 9/20
Longest Rush-- 59, Chubb, Clev. vs. Hou., 11/15
Receptions -- 16, Allen, LA-C vs. NY-J, 11/22, (16-145, 1 td)
Receiving Yards-- 269, T. Hill, K.C. at T.B., 11/29, (13-269, 3 td)
Kickoff Return Yards-- 212, Rodgers, Ind. at Clev., 10/11, (5-212, 1 td)
Kickoff Returns-- 6, Roberts, Buff. at Tenn., 10/13, (6-138, 0 td)
Kickoff Returns-- 6, Olszewski, N.E. vs. S.F., 10/25, (6-155, 0 td)
Longest Kickoff Return-- 103, B. Wilson, Cin. vs. NY-G, 11/29, td
Punt Return Yards-- 113, Cole, Jax at G.B., 11/15, (3-113, 0 fc, 1 td)
Punt Returns-- 6, Grant, Miami vs. NY-J, 10/18, (6-83, 1 fc, 0 td)
Longest Punt Return-- 91, Cole, Jax at G.B., 11/15, td
Interceptions-- 2, (7 times in Non-Overtime Games)
Longest Interception Return-- 78, M. Davis, LA-C at T.B., 10/4, td
Sacks-- 3.0, (3 times in Non-Overtime Games)
Scrimmage Yards-- 269, T. Hill, K.C. at T.B., 11/29, (Rush 0-0, Rec 13-269)
Longest Punt -- 72, Bojorquez, Buff. vs. LA-R, 9/27
Punts-- 10, Mann, NY-J at Miami, 10/18, (10-462, 46.2)
Field Goals Made-- 6, (3 times in Non-Overtime Games)
Longest Field Goal-- 59, Lambo, Jax vs. Hou., 11/8
Longest Field Goal -- 59, Boswell, Pitt. at Dal., 11/8
```

#### NFC / SINGLE-GAME HIGHS / PLAYERS

```
Most Points-- 24, Cook, Minn. at G.B., 11/1, (4 td, 0 fg, 0 xp, 0 2pt)
Passing Yards-- 502, Prescott, Dal. vs. Clev., 10/4, (41-58, 502, 4 td, 1 int)
Longest Pass-- 80, K. Murray, Ariz. at Dal., 10/19, (to Kirk, Christian, td)
Passing Touchdowns-- 5, (3 times in Non-Overtime Games)
Rushing Yards-- 206, Cook, Minn. vs. Det., 11/8, (22-206, 2 td)
Rushing Attempts-- 30, Cook, Minn. at G.B., 11/1, (30-163, 3 td)
Rushing Attempts -- 30, Cook, Minn. at Chi., 11/16, (30-96, 0 td)
Longest Rush-- 98, Jones, T.B. at Car., 11/15, td
Receptions -- 15, Lockett, Sea. at Ariz., 10/25 (OT), (15-200, 3 td)
Receptions -- 15, Kittle, S.F. vs. Phil., 10/4, (15-183, 1 td)
Receiving Yards-- 200, Lockett, Sea. at Ariz., 10/25 (OT), (15-200, 3 td)
Receiving Yards-- 196, D. Adams, G.B. at Hou., 10/25, (13-196, 2 td)
Kickoff Return Yards-- 151, Cannon, Car. vs. T.B., 11/15, (3-151, 0 td)
Kickoff Returns-- 7, Shepherd, G.B. at Ind., 11/22 (OT), (7-138, 0 td)
Kickoff Returns-- 5, (3 times in Non-Overtime Games)
Longest Kickoff Return -- 104, Patterson, Chi. vs. Minn., 11/16, td
Punt Return Yards-- 73, Goodwin, Dal. vs. Pitt., 11/8, (0-73, 0 fc, 0 td)
Punt Returns-- 6, Callaway, N.O. vs. LA-C, 10/12 (OT), (6-69, 1 fc, 0 td)
Punt Returns-- 6, Dw. Harris, Chi. at Tenn., 11/8, (6-64, 0 fc, 0 td)
Longest Punt Return-- 73, Goodwin, Dal. vs. Pitt., 11/8, Wilson, Ced (0) lateral to Goodwin, C.J. (73)
Interceptions-- 2, (6 times in Non-Overtime Games)
Longest Interception Return-- 90, Baker, Ariz. vs. Sea., 10/25 (OT)
Longest Interception Return -- 67, D. Jones, Atl. vs. L.V., 11/29, td
Sacks-- 4.0, Donald, LA-R at Wash., 10/11
Scrimmage Yards-- 252, Cook, Minn. vs. Det., 11/8, (Rush 22-206, Rec 2-46)
Longest Punt -- 71, Dixon, NY-G vs. Phil., 11/15
Punts-- 10, Way, Wash. vs. LA-R, 10/11, (10-511, 51.1)
Field Goals Made-- 5, Slye, Car. at LA-C, 9/27, (5-5, 31 lg)
Field Goals Made-- 5, Koo, Atl. vs. L.V., 11/29, (5-5, 54 lg)
Longest Field Goal -- 61, Myers, Sea. at LA-R, 11/15
```

#### NFL / SINGLE-GAME HIGHS / PLAYERS

```
Most Points-- 24, Claypool, Pitt. vs. Phil., 10/11, (4 td, 0 fg, 0 xp, 0 2pt)
Most Points -- 24, Cook, Minn. at G.B., 11/1, (4 td, 0 fg, 0 xp, 0 2pt)
Passing Yards-- 502, Prescott, Dal. vs. Clev., 10/4, (41-58, 502, 4 td, 1 int)
Longest Pass -- 84, Roethlisberger, Pitt. vs. Denv., 9/20, (to Claypool, Chase, td)
Passing Touchdowns-- 5, (5 times in Non-Overtime Games)
Rushing Yards-- 212, Henry, Tenn. vs. Hou., 10/18 (OT), (22-212, 2 td)
Rushing Yards-- 206, Cook, Minn. vs. Det., 11/8, (22-206, 2 td)
Rushing Attempts-- 31, Henry, Tenn. at Denv., 9/14, (31-116, 0 td)
Rushing Attempts-- 31, Jacobs, L.V. at Clev., 11/1, (31-129, 0 td)
Longest Rush-- 98, Jones, T.B. at Car., 11/15, td
Receptions -- 16, Allen, LA-C vs. NY-J, 11/22, (16-145, 1 td)
Receiving Yards-- 269, T. Hill, K.C. at T.B., 11/29, (13-269, 3 td)
Kickoff Return Yards-- 212, Rodgers, Ind. at Clev., 10/11, (5-212, 1 td)
Kickoff Returns-- 7, Shepherd, G.B. at Ind., 11/22 (OT), (7-138, 0 td)
Kickoff Returns-- 6, Roberts, Buff. at Tenn., 10/13, (6-138, 0 td)
Kickoff Returns -- 6, Olszewski, N.E. vs. S.F., 10/25, (6-155, 0 td)
Longest Kickoff Return-- 104, Patterson, Chi. vs. Minn., 11/16, td
Punt Return Yards-- 113, Cole, Jax at G.B., 11/15, (3-113, 0 fc, 1 td)
Punt Returns-- 6, Callaway, N.O. vs. LA-C, 10/12 (OT), (6-69, 1 fc, 0 td)
Punt Returns-- 6, Grant, Miami vs. NY-J, 10/18, (6-83, 1 fc, 0 td)
Punt Returns -- 6, Dw. Harris, Chi. at Tenn., 11/8, (6-64, 0 fc, 0 td)
Longest Punt Return-- 91, Cole, Jax at G.B., 11/15, td
Interceptions -- 2, (13 times in Non-Overtime Games)
Longest Interception Return-- 90, Baker, Ariz. vs. Sea., 10/25 (OT)
Longest Interception Return-- 78, M. Davis, LA-C at T.B., 10/4, td
Sacks-- 4.0, Donald, LA-R at Wash., 10/11
Scrimmage Yards -- 269, T. Hill, K.C. at T.B., 11/29, (Rush 0-0, Rec 13-269)
Longest Punt -- 72, Bojorquez, Buff. vs. LA-R, 9/27
Punts-- 10, Way, Wash. vs. LA-R, 10/11, (10-511, 51.1)
Punts-- 10, Mann, NY-J at Miami, 10/18, (10-462, 46.2)
Field Goals Made-- 6, (3 times in Non-Overtime Games)
Longest Field Goal-- 61, Myers, Sea. at LA-R, 11/15
```

#### 300-Yard Passing Games

```
502, Prescott, DAL vs. CLE 10/04 (41-58, 4 TD)
472, Prescott, DAL at SEA 09/27 (37-57, 3 TD)
462, Mahomes, KC at TB 11/29 (37-49, 3 TD)
450, Prescott, DAL vs. ATL 09/20 (34-47, 1 TD)
450, Ryan, ATL vs. SEA 09/13 (37-54, 2 TD)
416, Mahomes, KC vs. NYJ 11/01 (31-42, 5 TD)
415, J. Allen, BUF at MIA 09/20 (24-35, 4 TD)
415, J. Allen, BUF vs. SEA 11/08 (31-38, 3 TD)
406, Burrow, CIN vs. CLE 10/25 (35-47, 3 TD)
397, Newton, NE at SEA 09/20 (30-44, 1 TD)
390, Wilson, SEA at BUF 11/08 (28-41, 2 TD)
390, Smith, WAS at DET 11/15 (38-55, 0 TD)
388, Wilson, SEA at ARI 10/25 (ot) (33-50, 3 TD)
385, Mahomes, KC at BAL 09/28 (31-42, 4 TD)
380, K. Murray, ARI at NYJ 10/11 (27-37, 1 TD)
376, Goff, LAR at TB 11/23 (39-51, 3 TD)
372, Mahomes, KC vs. CAR 11/08 (30-45, 4 TD)
371, Ryan, ATL at MIN 10/18 (30-40, 4 TD)
371, Rivers, IND vs. CIN 10/18 (29-44, 3 TD)
369, Brady, TB at LV 10/25 (33-45, 4 TD)
369, Brady, TB vs. LAC 10/04 (30-46, 5 TD)
367, Bridgewater, CAR at TB 09/20 (33-42, 0 TD)
366, Tannehill, TEN vs. HOU 10/18 (ot) (30-41, 4 TD)
366, Herbert, LAC vs. NYJ 11/22 (37-49, 3 TD)
365, Newton, NE at HOU 11/22 (26-40, 1 TD)
364, Rodgers, GB at MIN 09/13 (32-44, 4 TD)
363, Rivers, IND at JAX 09/13 (36-46, 1 TD)
360, K. Murray, ARI vs. SEA 10/25 (ot) (34-48, 3 TD)
360, Wilson, SEA at MIA 10/04 (24-34, 2 TD)
359, Wentz, PHI vs. NYG 10/22 (25-43, 2 TD)
359, Watson, HOU vs. JAX 10/11 (25-35, 3 TD)
355, Goff, LAR at MIA 11/01 (35-61, 1 TD)
351, Minshew, JAX at CIN 10/04 (27-40, 2 TD)
350, Fitzpatrick, MIA at SF 10/11 (22-28, 3 TD)
348, Mahomes, KC at LV 11/22 (34-45, 2 TD)
347, Herbert, LAC vs. JAX 10/25 (27-43, 3 TD)
347, Carr, LV at KC 10/11 (22-31, 3 TD)
345, Brady, TB vs. KC 11/29 (27-41, 3 TD)
344, Watson, HOU vs. NE 11/22 (28-37, 2 TD)
343, Mullens, SF at NYG 09/27 (25-36, 1 TD)
343, Cousins, MIN vs. ATL 10/18 (24-36, 3 TD)
341, Brady, TB at CAR 11/15 (28-39, 3 TD)
340, Mahomes, KC vs. LV 10/11 (22-43, 2 TD)
340, Stafford, DET at ATL 10/25 (25-36, 1 TD)
339, Minshew, JAX at TEN 09/20 (30-45, 3 TD)
338, Ryan, ATL vs. DET 10/25 (31-42, 1 TD)
336, Stafford, DET vs. IND 11/01 (24-42, 3 TD)
335, Foles, CHI at TEN 11/08 (36-52, 2 TD)
335, Watson, HOU at TEN 10/18 (ot) (28-37, 4 TD)
333, Roethlisberger, PIT vs. CIN 11/15 (27-46, 4 TD)
330, Herbert, LAC vs. CAR 09/27 (35-49, 1 TD)
328, Fitzpatrick, MIA vs. BUF 09/20 (31-47, 2 TD)
327, Rodgers, GB vs. ATL 10/05 (27-33, 4 TD)
326, Herbert, LAC vs. LV 11/08 (28-42, 2 TD)
325, Brees, NO vs. LAC 10/12 (ot) (33-47, 1 TD)
325, Smith, WAS vs. NYG 11/08 (24-32, 1 TD)
325, Rodgers, GB vs. JAX 11/15 (24-34, 2 TD)
322, Wilson, SEA at ATL 09/13 (31-35, 4 TD)
321, Tannehill, TEN at MIN 09/27 (23-37, 0 TD)
321, Goff, LAR at BUF 09/27 (23-32, 2 TD)
318, Watson, HOU at DET 11/26 (17-25, 4 TD)
316, Burrow, CIN at CLE 09/17 (37-61, 3 TD)
316, Herbert, LAC at BUF 11/29 (31-52, 1 TD)
315, Fitzpatrick, MIA vs. SEA 10/04 (29-45, 0 TD)
315, Wilson, SEA vs. DAL 09/27 (27-40, 5 TD)
314, Haskins, WAS vs. BAL 10/04 (32-45, 0 TD)
314, Cousins, MIN vs. DAL 11/22 (22-30, 3 TD)
313, Bridgewater, CAR at ATL 10/11 (27-36, 2 TD)
313, Burrow, CIN at IND 10/18 (25-39, 0 TD)
313, Lock, DEN at ATL 11/08 (25-48, 2 TD)
312, Burrow, CIN at PHI 09/27 (ot) (31-44, 2 TD)
312, J. Allen, BUF vs. NYJ 09/13 (33-46, 2 TD)
312, Brees, NO at LV 09/21 (26-38, 1 TD)
311, Carr, LV vs. BUF 10/04 (32-44, 2 TD)
311, Rodgers, GB at IND 11/22 (ot) (27-38, 3 TD)
```

311, Roethlisberger, PIT vs. DEN 09/20 (29-41, 2 TD)

- 311, Herbert, LAC vs. KC 09/20 (ot) (22-33, 1 TD)
- 311, J. Allen, BUF vs. LAR 09/27 (24-33, 4 TD)
- 310, Bridgewater, CAR at KC 11/08 (36-49, 2 TD)
- 309, Watson, HOU vs. GB 10/25 (29-39, 2 TD)
- 309, Goff, LAR at WAS 10/11 (21-30, 2 TD)
- 308, Rivers, IND at TEN 11/12 (29-39, 1 TD)
- 307, J. Allen, BUF at NYJ 10/25 (30-43, 0 TD)
- 307, Cousins, MIN vs. CAR 11/29 (34-45, 3 TD)
- 306, Roethlisberger, PIT at DAL 11/08 (29-42, 3 TD)
- 305, Rodgers, GB at SF 11/05 (25-31, 4 TD)
- 304, Luton, JAX vs. HOU 11/08 (26-38, 1 TD)
- 302, Goff, LAR vs. SEA 11/15 (27-37, 0 TD)
- 302, Mahomes, KC at LAC 09/20 (ot) (27-47, 2 TD)
- 301, Minshew, JAX at HOU 10/11 (31-49, 2 TD)
- 300, Burrow, CIN vs. JAX 10/04 (25-36, 1 TD)
- 300, Watson, HOU vs. MIN 10/04 (20-33, 2 TD)

#### 100-Yard Receiving Games

```
269, T. Hill, KC at TB 11/29 (13 rec., 3 TD)
200, Lockett, SEA at ARI 10/25 (ot) (15 rec., 3 TD)
196, D. Adams, GB at HOU 10/25 (13 rec., 2 TD)
184, James, SF vs. GB 11/05 (9 rec., 1 TD)
183, Kittle, SF vs. PHI 10/04 (15 rec., 1 TD)
179, Edelman, NE at SEA 09/20 (8 rec., 0 TD)
177, Metcalf, SEA at PHI 11/30 (10 rec., 0 TD)
175, Jefferson, MIN vs. TEN 09/27 (7 rec., 1 TD)
173, D. Adams, GB at SF 11/05 (10 rec., 1 TD)
171, Fuller, HOU at DET 11/26 (6 rec., 2 TD)
169, Meyers, NE at NYJ 11/09 (12 rec., 0 TD)
166, Jefferson, MIN vs. ATL 10/18 (9 rec., 2 TD)
161, Metcalf, SEA vs. SF 11/01 (12 rec., 2 TD)
161, Cooks, HOU vs. JAX 10/11 (8 rec., 1 TD)
159, Kelce, KC vs. CAR 11/08 (10 rec., 0 TD)
157, J. Jones, ATL vs. SEA 09/13 (9 rec., 0 TD)
156, D. Adams, GB at MIN 09/13 (14 rec., 2 TD)
153, Diggs, BUF at MIA 09/20 (8 rec., 1 TD)
153, A. Brown, TEN vs. PIT 10/25 (6 rec., 1 TD)
152, Fulgham, PHI at PIT 10/11 (10 rec., 1 TD)
151, Hopkins, ARI at SF 09/13 (14 rec., 0 TD)
149, Valdes-Scantling, GB vs. JAX 11/15 (4 rec., 1 TD)
146, Chark, JAX vs. HOU 11/08 (7 rec., 1 TD)
146, Lazard, GB at NO 09/27 (6 rec., 1 TD)
145, Kupp, LAR at TB 11/23 (11 rec., 0 TD)
145, Allen, LAC vs. NYJ 11/22 (16 rec., 1 TD)
143, Landry, CLE at JAX 11/29 (8 rec., 1 TD)
143, Cole, JAX vs. DET 10/18 (6 rec., 0 TD)
139, Kamara, NO vs. GB 09/27 (13 rec., 2 TD)
138, Gallup, DAL at SEA 09/27 (6 rec., 1 TD)
137, J. Jones, ATL at MIN 10/18 (8 rec., 2 TD)
137, J. Jones, ATL at CAR 10/29 (7 rec., 0 TD)
137, Hopkins, ARI vs. DET 09/27 (10 rec., 0 TD)
136, Ridley, ATL vs. CAR 10/11 (8 rec., 0 TD)
135, Jefferson, MIN at CHI 11/16 (8 rec., 0 TD)
134, Cooper, DAL vs. CLE 10/04 (12 rec., 1 TD)
133, Samuel, SF at LAR 11/29 (11 rec., 0 TD)
132, Byrd, NE at HOU 11/22 (6 rec., 1 TD)
132, Allen, LAC vs. CAR 09/27 (13 rec., 1 TD)
131, Hopkins, ARI at NYJ 10/11 (6 rec., 1 TD)
130, Woods, LAR at TB 11/23 (12 rec., 1 TD)
130, Gesicki, MIA vs. BUF 09/20 (8 rec., 1 TD)
130, Ridley, ATL vs. SEA 09/13 (9 rec., 2 TD)
129, Engram, NYG at CIN 11/29 (6 rec., 0 TD)
129, D. Slayton, NYG at DAL 10/11 (8 rec., 0 TD)
128, C. Davis, TEN at CIN 11/01 (8 rec., 1 TD)
127, Hopkins, ARI vs. BUF 11/15 (7 rec., 1 TD)
127, Moore, CAR vs. DET 11/22 (7 rec., 0 TD)
127, Kelce, KC at LV 11/22 (8 rec., 1 TD)
125, Jeudy, DEN at ATL 11/08 (7 rec., 1 TD)
125, Higgins, CIN at IND 10/18 (6 rec., 0 TD)
125, Boyd, CIN at PHI 09/27 (ot) (10 rec., 0 TD)
125, McLaurin, WAS at ARI 09/20 (7 rec., 1 TD)
125, Allen, LAC vs. JAX 10/25 (10 rec., 0 TD)
124, Lamb, DAL vs. NYG 10/11 (8 rec., 0 TD)
123, Kirk, ARI vs. MIA 11/08 (5 rec., 1 TD)
123, Fuller, HOU at TEN 10/18 (ot) (6 rec., 1 TD)
123, Robinson, CHI at ATL 09/27 (10 rec., 1 TD)
123, Thielen, MIN vs. DAL 11/22 (8 rec., 2 TD)
122, Sanders, NO vs. LAC 10/12 (ot) (12 rec., 0 TD)
122, M. Evans, TB vs. LAC 10/04 (7 rec., 1 TD)
120, Moore, CAR at TB 09/20 (8 rec., 0 TD)
119, Patrick, DEN vs. MIA 11/22 (5 rec., 0 TD)
119, Parker, MIA at NYJ 11/29 (8 rec., 0 TD)
118, Ruggs III, LV at KC 10/11 (2 rec., 1 TD)
118, Diggs, BUF vs. SEA 11/08 (9 rec., 0 TD)
118, Raymond, TEN at MIN 09/27 (3 rec., 0 TD)
118, McLaurin, WAS vs. BAL 10/04 (10 rec., 0 TD)
116, Crowder, NYJ vs. ARI 10/11 (8 rec., 1 TD)
116, D. Johnson, PIT vs. CIN 11/15 (6 rec., 1 TD)
115, Higgins, CIN at PIT 11/15 (7 rec., 1 TD)
115, Crowder, NYJ at BUF 09/13 (7 rec., 1 TD)
115, McLaurin, WAS vs. NYG 11/08 (7 rec., 1 TD)
115, Aiyuk, SF at NE 10/25 (6 rec., 0 TD)
115, Diggs, BUF at LV 10/04 (6 rec., 0 TD)
114, Gage, ATL vs. SEA 09/13 (9 rec., 0 TD)
```

```
114, Golladay, DET at ATL 10/25 (6 rec., 0 TD)
114, Thielen, MIN at HOU 10/04 (8 rec., 1 TD)
114, Anderson, CAR vs. LV 09/13 (6 rec., 1 TD)
113, Patrick, DEN at NYJ 10/01 (6 rec., 1 TD)
113, Firkser, TEN vs. HOU 10/18 (ot) (8 rec., 1 TD)
113, C. Davis, TEN at BAL 11/22 (ot) (5 rec., 0 TD)
113, Hall, DET vs. IND 11/01 (4 rec., 0 TD)
113, T. Hill, KC vs. CAR 11/08 (9 rec., 2 TD)
112, Beasley, BUF at NYJ 10/25 (11 rec., 0 TD)
112, Anderson, CAR at ATL 10/11 (8 rec., 0 TD)
112, Cooper, DAL vs. WAS 11/26 (6 rec., 1 TD)
112, Fuller, HOU at KC 09/10 (8 rec., 0 TD)
111, Alie-Cox, IND vs. MIN 09/20 (5 rec., 0 TD)
111, D. Johnson, PIT at JAX 11/22 (12 rec., 0 TD)
110, Kupp, LAR at MIA 11/01 (11 rec., 0 TD)
110, Higgins, CLE at CIN 10/25 (6 rec., 0 TD)
110, Thielen, MIN vs. GB 09/13 (6 rec., 2 TD)
110, Claypool, PIT vs. PHI 10/11 (7 rec., 3 TD)
110, Parker, MIA vs. SEA 10/04 (10 rec., 0 TD)
110, Ridley, ATL vs. CHI 09/27 (5 rec., 0 TD)
110, Metcalf, SEA vs. DAL 09/27 (4 rec., 1 TD)
110, C. Sims, WAS vs. NYG 11/08 (3 rec., 0 TD)
109, Kelce, KC vs. NYJ 11/01 (8 rec., 1 TD)
109, Ridley, ATL at DAL 09/20 (7 rec., 2 TD)
109, Beasley, BUF at ARI 11/15 (11 rec., 1 TD)
109, Williams, LAC at NO 10/12 (ot) (5 rec., 2 TD)
109, Anderson, CAR at TB 09/20 (9 rec., 0 TD)
109, Kittle, SF vs. LAR 10/18 (7 rec., 1 TD)
109, S. Miller, TB at LV 10/25 (6 rec., 1 TD)
108, Johnson, IND vs. CIN 10/18 (5 rec., 0 TD)
108, Fuller, HOU vs. MIN 10/04 (6 rec., 1 TD)
108, Kelce, KC vs. LV 10/11 (8 rec., 1 TD)
108, Metcalf, SEA at BUF 11/08 (7 rec., 1 TD)
107, Agholor, LV vs. TB 10/25 (5 rec., 1 TD)
107, Kupp, LAR at BUF 09/27 (9 rec., 1 TD)
107, C. Wilson, DAL at SEA 09/27 (5 rec., 2 TD)
106, Metcalf, SEA at MIA 10/04 (4 rec., 0 TD)
106, Diggs, BUF at TEN 10/13 (10 rec., 0 TD)
106, D. Adams, GB at IND 11/22 (ot) (7 rec., 1 TD)
106, Lamb, DAL vs. ATL 09/20 (6 rec., 0 TD)
106, Gronkowski, TB vs. KC 11/29 (6 rec., 0 TD)
106, Williams, MIA at SF 10/11 (4 rec., 1 TD)
106, Snead, BAL vs. PIT 11/01 (5 rec., 0 TD)
105, Waller, LV vs. NO 09/21 (12 rec., 1 TD)
105, Samuel, CAR at KC 11/08 (9 rec., 1 TD)
105, Golladay, DET at JAX 10/18 (4 rec., 0 TD)
105, Woods, LAR vs. DAL 09/13 (6 rec., 0 TD)
104, Crowder, NYJ vs. DEN 10/01 (7 rec., 0 TD)
104, M. Evans, TB vs. CAR 09/20 (7 rec., 1 TD)
104, Thomas, NO vs. ATL 11/22 (9 rec., 0 TD)
103, Zaccheaus, ATL vs. DEN 11/08 (4 rec., 1 TD)
103, Hopkins, ARI vs. SEA 10/25 (ot) (10 rec., 1 TD)
103, Jefferson, MIN at HOU 10/04 (4 rec., 0 TD)
103, Allen, LAC vs. LV 11/08 (9 rec., 1 TD)
102, T. Hill, KC at LV 11/22 (11 rec., 1 TD)
102, D. Slayton, NYG vs. PIT 09/14 (6 rec., 2 TD)
101, Robinson, CHI vs. IND 10/04 (7 rec., 1 TD)
101, Goedert, PHI at WAS 09/13 (8 rec., 1 TD)
101, Boyd, CIN vs. CLE 10/25 (11 rec., 1 TD)
101, A. Brown, TEN vs. CHI 11/08 (4 rec., 1 TD)
101, M. Brown, BAL vs. CLE 09/13 (5 rec., 0 TD)
101, Pittman, IND at TEN 11/12 (7 rec., 0 TD)
101, Perriman, NYJ vs. NE 11/09 (5 rec., 2 TD)
101, C. Davis, TEN at DEN 09/14 (7 rec., 0 TD)
101, Patrick, DEN at NE 10/18 (4 rec., 0 TD)
100, Fuller, HOU at JAX 11/08 (5 rec., 1 TD)
100, Lockett, SEA vs. DAL 09/27 (9 rec., 3 TD)
100, Beasley, BUF vs. LAR 09/27 (6 rec., 0 TD)
```

100, Cooper, DAL vs. ATL 09/20 (6 rec., 0 TD)

#### 100-Yard Rushing Games

```
212, Henry, TEN vs. HOU 10/18 (ot) (22 att., 2 TD)
206, Cook, MIN vs. DET 11/08 (22 att., 2 TD)
192, Jones, TB at CAR 11/15 (23 att., 1 TD)
181, Cook, MIN vs. TEN 09/27 (22 att., 1 TD)
178, Henry, TEN at IND 11/29 (27 att., 3 TD)
168, A. Jones, GB vs. DET 09/20 (18 att., 2 TD)
164, Drake, ARI at DAL 10/19 (20 att., 2 TD)
163, Cook, MIN at GB 11/01 (30 att., 3 TD)
161, Edwards-Helaire, KC at BUF 10/19 (26 att., 0 TD)
151, Mixon, CIN vs. JAX 10/04 (25 att., 2 TD)
144, Chubb, CLE at JAX 11/29 (19 att., 1 TD)
138, Edwards-Helaire, KC vs. HOU 09/10 (25 att., 1 TD)
133, Henry, TEN at BAL 11/22 (ot) (28 att., 1 TD)
130, Cook, MIN at HOU 10/04 (27 att., 2 TD)
129, Jacobs, LV at CLE 11/01 (31 att., 0 TD)
128, A. Gibson, WAS vs. DAL 10/25 (20 att., 1 TD)
128, J. Robinson, JAX vs. CLE 11/29 (22 att., 1 TD)
126, Chubb, CLE vs. HOU 11/15 (19 att., 1 TD)
124, Chubb, CLE vs. CIN 09/17 (22 att., 2 TD)
124, Murray, NO at DEN 11/29 (19 att., 2 TD)
121, Harris, NE vs. BAL 11/15 (22 att., 0 TD)
121, Gurley, ATL vs. CAR 10/11 (14 att., 1 TD)
119, J. Robinson, JAX at LAC 10/25 (22 att., 1 TD)
119, Henry, TEN at MIN 09/27 (26 att., 2 TD)
118, Sanders, PHI vs. BAL 10/18 (9 att., 0 TD)
117, Michel, NE vs. LV 09/27 (9 att., 0 TD)
116, Swift, DET at JAX 10/18 (14 att., 2 TD)
116, Henry, TEN at DEN 09/14 (31 att., 0 TD)
115, A. Gibson, WAS at DAL 11/26 (20 att., 3 TD)
115, Cook, MIN vs. DAL 11/22 (27 att., 1 TD)
114, Henderson, LAR at BUF 09/27 (20 att., 1 TD)
114, Chubb, CLE vs. PHI 11/22 (20 att., 0 TD)
113, Dobbins, BAL vs. PIT 11/01 (15 att., 0 TD)
113, Jones, TB vs. GB 10/18 (23 att., 2 TD)
113, Snell, PIT at NYG 09/14 (19 att., 0 TD)
112, Henry, TEN at CIN 11/01 (18 att., 1 TD)
112, Jacobs, LV vs. DEN 11/15 (21 att., 2 TD)
112, Mattison, MIN at SEA 10/11 (20 att., 0 TD)
112, Wilson, SF at NE 10/25 (17 att., 3 TD)
111, Jones, TB vs. LAC 10/04 (20 att., 0 TD)
109, Conner, PIT vs. HOU 09/27 (18 att., 1 TD)
109, J. Robinson, JAX at GB 11/15 (23 att., 0 TD)
108, Jackson, BAL at PHI 10/18 (9 att., 1 TD)
108, Chubb, CLE vs. WAS 09/27 (19 att., 2 TD)
107, Gordon, DEN at NYJ 10/01 (23 att., 2 TD)
106, K. Murray, ARI vs. MIA 11/08 (11 att., 1 TD)
106, Jones, TB at CHI 10/08 (17 att., 0 TD)
106, Conner, PIT vs. DEN 09/20 (16 att., 1 TD)
104, Hunt, CLE vs. HOU 11/15 (19 att., 0 TD)
103, Elliott, DAL at MIN 11/22 (21 att., 0 TD)
103, Fournette, TB vs. CAR 09/20 (12 att., 2 TD)
103, Henry, TEN vs. IND 11/12 (19 att., 0 TD)
103, Montgomery, CHI at GB 11/29 (11 att., 0 TD)
102, J. Robinson, JAX at TEN 09/20 (16 att., 1 TD)
102, Harris, NE at BUF 11/01 (16 att., 1 TD)
101, Conner, PIT vs. CLE 10/18 (20 att., 1 TD)
101, Taylor, IND vs. MIN 09/20 (26 att., 1 TD)
101, Lindsay, DEN at NE 10/18 (23 att., 0 TD)
100, Harris, NE at KC 10/05 (17 att., 0 TD)
```

100, Drake, ARI vs. BUF 11/15 (16 att., 0 TD)

WEEK 12 / THROUGH MONDAY, NOVEMBER 30, 2020

## AFC / LEADING PASSERS

		Pct	Avg	Pct	Pct Rating
Player, Team	Att Co	omp Comp Yds	Gain TD	TD Long Int	Int Points
Mahomes, K.C.	423 2	291 68.8 3497	8.27 30	7.1 75t 2	0.5 115.5
Watson, Hou.	363 2	250 68.9 3201	8.82 24	6.6 77t 5	1.4 112.5
Tannehill, Ten.	334 2	217 65.0 2608	7.81 23	6.9 73t 4	1.2 106.7
Carr, L.V.	348 2	241 69.3 2646	7.60 19	5.5 72t 4	1.1 104.9
J. Allen, Buf.	388 2	267 68.8 3028	7.80 22	5.7 49 8	2.1 102.3
Roethlisberger, Pit.	380 2	255 67.1 2534	6.67 24	6.3 84t 5	1.3 101.4
*Herbert, LA-C	402 2	269 66.9 3015	7.50 23	5.7 72t 7	1.7 100.9
Minshew, Jac.	267 1	L76 65.9 1855	6.95 13	4.9 51 5	1.9 94.4
Rivers, Ind.	391 2	263 67.3 2978	7.62 16	4.1 55 9	2.3 93.9
Jackson, Bal.	276 1	L75 63.4 1948	7.06 15	5.4 47 6	2.2 93.4
Fitzpatrick, Mia.	254 1	L74 68.5 1909	7.52 12	4.7 70 8	3.1 93.1
Mayfield, Cle.	294 1	L80 61.2 2108	3 7.17 17	5.8 43t 7	2.4 92.3
*Burrow, Cin.	404 2	264 65.3 2688	6.65 13	3.2 67 5	1.2 89.8
Newton, N.E.	266 1	L78 66.9 1984	1 7.46 4	1.5 50 9	3.4 79.8
Lock, Den.	268 1	L49 55.6 1767	7 6.59 7	2.6 61 11	4.1 67.5
Darnold, NY-J	218 1	L28 58.7 1242	2 5.70 3	1.4 69t 8	3.7 64.0

### AFC / LEADING PASSERS, RANKS

			Pct		Avg		Pct		Pct	Rating
Player, Team	Att	Comp	Comp	Yds	Gain	TD	TD	Long Int	Int	Points
Mahomes, K.C.	1	1	4	1	2	1	1	1	1	1
Watson, Hou.	7	7	2	2	1	2t	3	4t	6	2
Tannehill, Ten.	9	9	12	8	3	4t	2	2t	3	3
Carr, L.V.	8	8	1	7	6	7	8	2t	2	4
J. Allen, Buf.	5	3	3	3	4	6	7	11t	9	5
Roethlisberger, Pit.	6	6	7	9	13	2t	4	4t	5	6
*Herbert, LA-C	3	2	9	4	8	4t	6	9t	7	7
Minshew, Jac.	13	12	10	14	12	11t	10	4t	8	8
Rivers, Ind.	4	5	6	5	5	9	12	14t	11	9
Jackson, Bal.	11	13	13	12	11	10	9	8	10	10
Fitzpatrick, Mia.	15	14	5	13	7	13	11	11t	13	11
Mayfield, Cle.	10	10	14	10	10	8	5	9t	12	12
*Burrow, Cin.	2	4	11	6	14	11t	13	4t	4	13
Newton, N.E.	14	11	8	11	9 :	17	15	14t	14	14
Lock, Den.	12	15	16	15	15	14	14	16	16	15
Darnold, NY-J	16	16	15	16	16	18t	16	11t	15	16

WEEK 12 / THROUGH MONDAY, NOVEMBER 30, 2020

AFC	/ FOURTH-QUARTER PASSIN	G LEZ	ADERS							
Rank	Player, Team	Att	Comp	Comp%	Yards	YPA TD	TD%	Int	Int% Rating	
1)	Mahomes, K.C.	92	65	70.7	791	8.60 10	10.9	1	1.1 128.5	
2)	Roethlisberger, Pit.	83	65	78.3	621	7.48 8	9.6	1	1.2 124.9	
3)	Watson, Hou.	102	68	66.7	939	9.21 10	9.8	2	2.0 120.5	
4)	J. Allen, Buf.	91	66	72.5	882	9.69 6	6.6	3	3.3 111.1	
5)	Tannehill, Ten.	93	64	68.8	626	6.73 7	7.5	1	1.1 108.1	
6)	*Burrow, Cin.	106	74	69.8	738	6.96 6	5.7	2	1.9 100.3	
7)	Jackson, Bal.	50	31	62.0	339	6.78 2	4.0	0	0.0 95.3	
8)	Carr, L.V.	75	50	66.7	443	5.91 5	6.7	2	2.7 93.4	
9)	Minshew, Jac.	94	57	60.6	615	6.54 6	6.4	2	2.1 92.3	
10)	*Herbert, LA-C	110	76	69.1	749	6.81 4	3.6	3	2.7 88.8	
11)	Mayfield, Cle.	51	27	52.9	377	7.39 4	7.8	2	3.9 86.8	
12)	Newton, N.E.	85	56	65.9	598	7.04 1	1.2	1	1.2 85.3	
13)	Rivers, Ind.	102	68	66.7	724	7.10 3	2.9	3	2.9 84.8	
14)	Lock, Den.	90	52	57.8	649	7.21 6	6.7	6	6.7 74.7	
15)	Fitzpatrick, Mia.	65	42	64.6	396	6.09 2	3.1	4	6.2 65.9	
16)	Darnold, NY-J	58	32		268	4.62 1	1.7	2	3.4 58.7	
17)	Flacco, NY-J	48	22	45.8	230	4.79 1	2.1	1	2.1 58.5	
18)	*Luton, Jac.	37	21	56.8	186	5.03 0	0.0	2	5.4 47.8	
AFC	AFC / THIRD-DOWN PASSING LEADERS									
Rank	Player, Team	Att	Comp	Comp%	Yards	YPA TD	TD%	Int	Int% Rating	
1)	Mahomes, K.C.	92	61	66.3	885	9.62 10	10.9	0	0.0 133.7	
2)	Minshew, Jac.	63	45	71.4	497	7.89 6	9.5	1	1.6 119.6	
3)	Carr, L.V.	98	66	67.3	903	9.21 6	6.1	1	1.0 112.8	
4)	*Herbert, LA-C	104	66	63.5	813	7.82 12	11.5	4	3.8 110.0	
5)	Roethlisberger, Pit.	110	76	69.1	809	7.35 7	6.4	2	1.8 103.9	
6)	J. Allen, Buf.	79	53	67.1	616	7.80 5	6.3	2	2.5 101.0	
7)	Jackson, Bal.	77	48	62.3	566	7.35 6	7.8	2	2.6 99.8	
8)	Watson, Hou.	83	48	57.8	604	7.28 4	4.8	1	1.2 91.6	
9)	Tannehill, Ten.	92	49	53.3	498	5.41 5	5.4	1	1.1 82.6	
10)	*Burrow, Cin.	91	55	60.4	639	7.02 2	2.2	3	3.3 75.3	
11)	Rivers, Ind.	100	60	60.0	732	7.32 4	4.0	5	5.0 75.1	
12)	Fitzpatrick, Mia.	57	31	54.4	303	5.32 4	7.0	3	5.3 71.0	
13)	Mayfield, Cle.	87	44		493	5.67 4	4.6	4	4.6 64.0	
14)	Lock, Den.	75	41	54.7	498	6.64 2	2.7	4	5.3 62.0	
15)	Darnold, NY-J	65	33	50.8	368	5.66 1	1.5	4	6.2 47.5	

AFC /	LEADING RUSHERS					
	Player, Team		Yards	_	_	
	Henry, Ten.	256				
	*J. Robinson, Jac.	194			39	6
	Jacobs, L.V.	206				9
4)	Chubb, Cle. Hunt, Cle. *Edwards-Helaire, K.C.	115				6
5)	Hunt, Cle.	157		4.5		4
		151	692	4.6	31	4
	Conner, Pit.	145				
8)	Jackson, Bal. (QB)	103				
9)	Harris, N.E.	110	561	5.1	41	2
10)	Gordon, Den.	134		4.1	43t	6
11)	Gore, NY-J	141	521	3.7 3.8	17	1
12)	*Taylor, Ind.	135	518	3.8	21	4
13)	Singletary, Buf.	110	483	4.4	24	1
14)	Mixon, Cin.	119	428	3.6	34t	3
15)	Lindsay, Den.	82	414	5.0	55t	1
16)	Da. Johnson, Hou.	103	408	4.0	29	3
17t)	Gaskin, Mia.	100	387	3.9		2
17t)	Newton, N.E. (QB)	92			38	9
	*Dobbins, Bal.	72		5.3	38 44	3
	Edwards, Bal.	85		4.4	25	3
	*Kelley, LA-C	109		3.2		2
	Booker, L.V.	59			43	3
	J. Allen, Buf. (QB)	81				
	Watson, Hou. (QB)	62				2
	Wilkins, Ind.	78		3.8		1
	Ekeler, LA-C	63		4.6		1
	*Moss, Buf.	68		4.2		3
	Burkhead, N.E.	67	274	4.1	18	3
	Ingram, Bal.	57	232	4.1	30t	
	Bernard, Cin.	65		3.4		2
	Mahomes, K.C. (QB)	43		5.0		2
	Hines, Ind.	61		3.4		2
	*Perine, NY-J	55		3.7		
	Du. Johnson, Hou.	67	201			1
	Snell, Pit.	57	195			3
	Ballage, NY-J-LA-C	52		3.7		1
	McNichols, Ten.	34				0
	*Herbert, LA-C (QB)	41		4.5		3
	Jackson, LA-C	45			36	0
	Bell, NY-J-K.C.	47	175		16	1
		26				1
	Michel, N.E.	47	173	6.7 3.6	10	0
	Breida, Mia.					
	*Ahmed, Mia.	40				1 2
	Tannehill, Ten. (QB)	30				
	Fitzpatrick, Mia. (QB)	30	151	5.0		
	Darnold, NY-J (QB)	20		7.4		
	*Burrow, Cin. (QB)	37		3.8		
	D. Johnson, Cle.	29		4.9		0
	Freeman, Den.	30				0
50)	Carr, L.V. (QB)	30	124	4.1	18	0

WEEK 12 / THROUGH MONDAY, NOVEMBER 30, 2020

Rank         Player, Team         Att         FD         Pct           1t)         Snell, Pit.         6         6         100.0           1t)         Bernard, Cin.         4         4         100.0           1t)         *Burrow, Cin.         4         4         100.0           1t)         Yeldon, Buf.         4         4         100.0           5)         Newton, N.E.         10         9         90.0           6)         Edwards, Bal.         8         7         87.5           7)         Hunt, Cle.         7         6         85.7           8)         *Moss, Buf.         5         4         80.0           9t)         Ballage, NY-J-LA-C         4         3         75.0           9t)         Burkhead, N.E.         4         3         75.0           9t)         Gordon, Den.         4         3         75.0           9t)         Gore, NY-J         4         3         75.0           9t)         Du. Johnson, Hou.         4         3         75.0           9t)         Henry, Ten.         11         8         72.7           16)         Da. Johnson, Hou.         7 </th <th>AFC</th> <th>/ THIRD-AND-ONE RUSHING</th> <th>LEADERS</th> <th></th> <th></th>	AFC	/ THIRD-AND-ONE RUSHING	LEADERS		
1t)       Bernard, Cin.       4       4       100.0         1t)       *Burrow, Cin.       4       4       100.0         1t)       Yeldon, Buf.       4       4       100.0         5)       Newton, N.E.       10       9       90.0         6)       Edwards, Bal.       8       7       87.5         7)       Hunt, Cle.       7       6       85.7         8)       *Moss, Buf.       5       4       80.0         9t)       Ballage, NY-J-LA-C       4       3       75.0         9t)       Burkhead, N.E.       4       3       75.0         9t)       Gordon, Den.       4       3       75.0         9t)       Gore, NY-J       4       3       75.0         9t)       Du. Johnson, Hou.       4       3       75.0         9t)       Tannehill, Ten.       4       3       75.0         9t)       Henry, Ten.       11       8       72.7         16)       Da. Johnson, Hou.       7       5       71.4         17)       Conner, Pit.       6       4       66.7         18)       *J. Robinson, Jac.       8       5	Rank	Player, Team	Att	FD	Pct
1t)       *Burrow, Cin.       4       4       100.0         1t)       Yeldon, Buf.       4       4       100.0         5)       Newton, N.E.       10       9       90.0         6)       Edwards, Bal.       8       7       87.5         7)       Hunt, Cle.       7       6       85.7         8)       *Moss, Buf.       5       4       80.0         9t)       Ballage, NY-J-LA-C       4       3       75.0         9t)       Burkhead, N.E.       4       3       75.0         9t)       Gordon, Den.       4       3       75.0         9t)       Du. Johnson, Hou.       4       3       75.0         9t)       Du. Johnson, Hou.       4       3       75.0         9t)       Tannehill, Ten.       4       3       75.0         15)       Henry, Ten.       11       8       72.7         16)       Da. Johnson, Hou.       7       5       71.4         17)       Conner, Pit.       6       4       66.7         18)       *J. Robinson, Jac.       8       5       62.5	1t)	Snell, Pit.	6	6	100.0
1t)       Yeldon, Buf.       4       4       100.0         5)       Newton, N.E.       10       9       90.0         6)       Edwards, Bal.       8       7       87.5         7)       Hunt, Cle.       7       6       85.7         8)       *Moss, Buf.       5       4       80.0         9t)       Ballage, NY-J-LA-C       4       3       75.0         9t)       Burkhead, N.E.       4       3       75.0         9t)       Gordon, Den.       4       3       75.0         9t)       Du. Johnson, Hou.       4       3       75.0         9t)       Tannehill, Ten.       4       3       75.0         9t)       Tannehill, Ten.       4       3       75.0         15)       Henry, Ten.       11       8       72.7         16)       Da. Johnson, Hou.       7       5       71.4         17)       Conner, Pit.       6       4       66.7         18)       *J. Robinson, Jac.       8       5       62.5	1t)	Bernard, Cin.	4	4	100.0
5)       Newton, N.E.       10       9       90.0         6)       Edwards, Bal.       8       7       87.5         7)       Hunt, Cle.       7       6       85.7         8)       *Moss, Buf.       5       4       80.0         9t)       Ballage, NY-J-LA-C       4       3       75.0         9t)       Burkhead, N.E.       4       3       75.0         9t)       Gordon, Den.       4       3       75.0         9t)       Du. Johnson, Hou.       4       3       75.0         9t)       Tannehill, Ten.       4       3       75.0         15)       Henry, Ten.       11       8       72.7         16)       Da. Johnson, Hou.       7       5       71.4         17)       Conner, Pit.       6       4       66.7         18)       *J. Robinson, Jac.       8       5       62.5	1t)	*Burrow, Cin.	4	4	100.0
6) Edwards, Bal. 8 7 87.5 7) Hunt, Cle. 7 6 85.7 8) *Moss, Buf. 5 4 80.0 9t) Ballage, NY-J-LA-C 4 3 75.0 9t) Burkhead, N.E. 4 3 75.0 9t) Gordon, Den. 4 3 75.0 9t) Du. Johnson, Hou. 4 3 75.0 9t) Tannehill, Ten. 4 3 75.0 15) Henry, Ten. 11 8 72.7 16) Da. Johnson, Hou. 7 5 71.4 17) Conner, Pit. 6 4 66.7 18) *J. Robinson, Jac. 8 5 62.5	1t)	Yeldon, Buf.	4	4	100.0
7) Hunt, Cle. 7 6 85.7 8) *Moss, Buf. 5 4 80.0 9t) Ballage, NY-J-LA-C 4 3 75.0 9t) Burkhead, N.E. 4 3 75.0 9t) Gordon, Den. 4 3 75.0 9t) Gore, NY-J 4 3 75.0 9t) Du. Johnson, Hou. 4 3 75.0 9t) Tannehill, Ten. 4 3 75.0 15) Henry, Ten. 11 8 72.7 16) Da. Johnson, Hou. 7 5 71.4 17) Conner, Pit. 6 4 66.7 18) *J. Robinson, Jac. 8 5 62.5	5)	Newton, N.E.	10	9	90.0
8) *Moss, Buf. 5 4 80.0 9t) Ballage, NY-J-LA-C 4 3 75.0 9t) Burkhead, N.E. 4 3 75.0 9t) Gordon, Den. 4 3 75.0 9t) Gore, NY-J 4 3 75.0 9t) Du. Johnson, Hou. 4 3 75.0 9t) Tannehill, Ten. 4 3 75.0 15) Henry, Ten. 11 8 72.7 16) Da. Johnson, Hou. 7 5 71.4 17) Conner, Pit. 6 4 66.7 18) *J. Robinson, Jac. 8 5 62.5	6)	Edwards, Bal.	8	7	87.5
9t)       Ballage, NY-J-LA-C       4       3       75.0         9t)       Burkhead, N.E.       4       3       75.0         9t)       Gordon, Den.       4       3       75.0         9t)       Gore, NY-J       4       3       75.0         9t)       Du. Johnson, Hou.       4       3       75.0         9t)       Tannehill, Ten.       4       3       75.0         15)       Henry, Ten.       11       8       72.7         16)       Da. Johnson, Hou.       7       5       71.4         17)       Conner, Pit.       6       4       66.7         18)       *J. Robinson, Jac.       8       5       62.5	7)	Hunt, Cle.	7	6	85.7
9t)       Burkhead, N.E.       4       3       75.0         9t)       Gordon, Den.       4       3       75.0         9t)       Gore, NY-J       4       3       75.0         9t)       Du. Johnson, Hou.       4       3       75.0         9t)       Tannehill, Ten.       4       3       75.0         15)       Henry, Ten.       11       8       72.7         16)       Da. Johnson, Hou.       7       5       71.4         17)       Conner, Pit.       6       4       66.7         18)       *J. Robinson, Jac.       8       5       62.5	8)	*Moss, Buf.	5	4	80.0
9t)       Gordon, Den.       4       3       75.0         9t)       Gore, NY-J       4       3       75.0         9t)       Du. Johnson, Hou.       4       3       75.0         9t)       Tannehill, Ten.       4       3       75.0         15)       Henry, Ten.       11       8       72.7         16)       Da. Johnson, Hou.       7       5       71.4         17)       Conner, Pit.       6       4       66.7         18)       *J. Robinson, Jac.       8       5       62.5	9t)	Ballage, NY-J-LA-C	4	3	75.0
9t)       Gore, NY-J       4       3       75.0         9t)       Du. Johnson, Hou.       4       3       75.0         9t)       Tannehill, Ten.       4       3       75.0         15)       Henry, Ten.       11       8       72.7         16)       Da. Johnson, Hou.       7       5       71.4         17)       Conner, Pit.       6       4       66.7         18)       *J. Robinson, Jac.       8       5       62.5	9t)	Burkhead, N.E.	4	3	75.0
9t)       Du. Johnson, Hou.       4       3       75.0         9t)       Tannehill, Ten.       4       3       75.0         15)       Henry, Ten.       11       8       72.7         16)       Da. Johnson, Hou.       7       5       71.4         17)       Conner, Pit.       6       4       66.7         18)       *J. Robinson, Jac.       8       5       62.5	9t)	Gordon, Den.	4	3	75.0
9t)       Tannehill, Ten.       4       3       75.0         15)       Henry, Ten.       11       8       72.7         16)       Da. Johnson, Hou.       7       5       71.4         17)       Conner, Pit.       6       4       66.7         18)       *J. Robinson, Jac.       8       5       62.5	9t)	Gore, NY-J	4	3	75.0
15)       Henry, Ten.       11       8       72.7         16)       Da. Johnson, Hou.       7       5       71.4         17)       Conner, Pit.       6       4       66.7         18)       *J. Robinson, Jac.       8       5       62.5	9t)	Du. Johnson, Hou.	4	3	75.0
16) Da. Johnson, Hou. 7 5 71.4 17) Conner, Pit. 6 4 66.7 18) *J. Robinson, Jac. 8 5 62.5	9t)	Tannehill, Ten.	4	3	75.0
17) Conner, Pit. 6 4 66.7 18) *J. Robinson, Jac. 8 5 62.5	15)	Henry, Ten.	11	8	72.7
18) *J. Robinson, Jac. 8 5 62.5	16)	Da. Johnson, Hou.	7	5	71.4
	17)	Conner, Pit.	6	4	66.7
19) *Kelley TA-C 10 6 60 0	18)	*J. Robinson, Jac.	8	5	62.5
19) Kerrey, DA-C	19)	*Kelley, LA-C	10	6	60.0
20t) Gaskin, Mia. 6 3 50.0	20t)	Gaskin, Mia.	6	3	50.0
20t) Jacobs, L.V. 6 3 50.0	20t)	Jacobs, L.V.	6	3	50.0
20t) Mixon, Cin. 6 3 50.0	20t)	Mixon, Cin.	6	3	50.0
23) J. Allen, Buf. 7 3 42.9	23)	J. Allen, Buf.	7	3	42.9

# AFC / LEADERS IN RECEPTIONS

AFC / LEADERS IN RECEPTIONS					
Rank Player, Team	Rec	Yards	Avg	Long	$\mathtt{TD}$
1) Allen, LA-C	85	875	10.3	28	7
2) Diggs, Buf.	80	945	11.8	49	4
3) Kelce, K.C. (TE)	74	978	13.2		7
4) Boyd, Cin.	72	725	10.1	25	3
5) T. Hill. K.C.	68	1021	10.1 15.0	75t	
6) Waller, L.V. (TE)	64		8.5		5
7) Smith-Schuster, Pit.	58		9.2		
8) Beasley, Buf.	57		11.7		3
9) Fuller, Hou.	53		16.6		
10t) Cooks, Hou.	52		13.8		
10t) Parker, Mia.	52		12.3		4
12) D. Johnson, Pit.	49		11.0		4
13t) *Higgins, Cin.	48		14.0		5
13t) Henry, LA-C (TE)	48		10.5		3
	46		13.3		
15) Landry, Cle. 16) Hines, Ind. (RB)	44		8.2		4
17) C. Davis, Ten.	42		14.7		3
18) Chark, Jac.	41	534	13.0	73t	
19t) A. Brown, Ten.	40		16.0		
19t) Fant, Den. (TE)	40		10.9		2
21t) *Claypool, Pit.	39		14.3		
21t) Cole, Jac.	39		12.7		4
23t) Renfrow, L.V.	38		13.4		2
23t) Andrews, Bal. (TE)	38		11.9		
23t) Cobb, Hou.	38		11.6		3
26) *Jeudy, Den.	37		15.9		
27t) Patrick, Den.	36		15.6		3
27t) Meyers, N.E.	36		12.3		0
27t) *J. Robinson, Jac. (RB)	36		7.8		2
30t) Byrd, N.E.	35		14.3		
30t) Crowder, NY-J	35		13.0		
30t) Ebron, Pit. (TE)	35		10.3		4
30t) Green, Cin.	35		10.2		1
34t) White, N.E. (RB)	34		7.8		0
34t) Bernard, Cin. (RB)	34		7.7		2
36t) Hilton, Ind.	33		12.4	50	1
36t) *Shenault, Jac.	33		10.7	36	1
38t) Williams, LA-C	32		16.5		
38t) M. Brown, Bal.	32	431	13.5	47	2
38t) Pascal, Ind.	32	407	12.7	36	2
38t) Robinson, K.C.	32	300	9.4	28	2
42t) Gesicki, Mia. (TE)	30	449	15.0	70	3
42t) J. Smith, Ten. (TE)	30	338	11.3	63	7
42t) *Edwards-Helaire, K.C. (RB)	30	234	7.8	24	1
42t) Gaskin, Mia. (RB)	30	198	6.6	16	0
46t) Agholor, L.V.	29	497	17.1		
46t) Hardman, K.C.	29		15.0		
46t) Brown, Buf.	29	386	13.3	46t	
46t) Firkser, Ten. (TE)	29		9.7		1
50t) Snead, Bal.	28		13.5		3
50t) Hooper, Cle. (TE)	28		9.4		2
50t) Ekeler, LA-C (RB)	28		8.2		0
50t) Singletary, Buf. (RB)	28	207	7.4	34	0
. 5 2, ,,	_			-	

WEEK 12 / THROUGH MONDAY, NOVEMBER 30, 2020

### AFC / RECEIVING YARDAGE LEADERS

AFC .	/ RECEIVING YARDAGE LEADERS					
Rank	Player, Team	Yards	Rec	Avg	Long	TD
1)	T. Hill, K.C.	1021	68	15.0	75t	13
2)	Kelce, K.C. (TE)	978	74	13.2	45	7
3)	Diggs, Buf.	945	80	11.8	49	4
4)	Fuller, Hou.	879	53	16.6	77t	8
5)	Allen, LA-C	875	85	10.3	28	7
6)	Boyd, Cin.	725	72	10.1	25	3
7)	Cooks, Hou.	719	52	13.8	57t	3
8)	*Higgins, Cin.	673	48	14.0	67	5
9)	Beasley, Buf.	667	57	11.7	29	3
10)	Parker, Mia.	642	52	12.3	28	4
11)	A. Brown, Ten.	638	40	16.0	73t	8
12)	C. Davis, Ten.	619	42	14.7	50	3
13)	Landry, Cle.	614	46	13.3	32	1
14)	*Jeudy, Den.	589	37	15.9	48t	2
15)	Patrick, Den.	563	36	15.6	61	3
	*Claypool, Pit.	559		14.3	84t	8
	Waller, L.V. (TE)	542	64	8.5	26	5
18)	D. Johnson, Pit.	537	49	11.0	46	4
	Smith-Schuster, Pit.	535	58	9.2	31t	5
20)	Chark, Jac.	534	41	13.0	73t	4
,	Williams, LA-C	529		16.5		
	Renfrow, L.V.	509		13.4		2
	Byrd, N.E.	502		14.3		
	Henry, LA-C (TE)	502	48	10.5	33	3
	Agholor, L.V.	497		17.1	59t	6
	Cole, Jac.	497		12.7	51	
	Crowder, NY-J	456		13.0	69t	3
28)	Andrews, Bal. (TE)	454	38	11.9	31t	6
	Gesicki, Mia. (TE)	449		15.0		3
	Meyers, N.E.	443		12.3	33	0
	Cobb, Hou.	441		11.6		3
	Fant, Den. (TE)	435	40	10.9	32	2
33)	Hardman, K.C.	434		15.0	49t	3
34)	M. Brown, Bal.	431		13.5	47	2
,	Hilton, Ind.	408		12.4	50	1
	Pascal, Ind.	407		12.7		2
,	Brown, Buf.	386		13.3		
38)	Snead, Bal.	379		13.5		3
,	Hines, Ind. (RB)	362		8.2	29t	4
40)	Ebron, Pit. (TE)	359		10.3	24	4
,	Green, Cin.	357		10.2	22	1
	*Davis, Buf.	354		16.1	44	4
	*Shenault, Jac.	354		10.7	36	
	Perriman, NY-J	352		16.0		
45)	J. Smith, Ten. (TE)	338		11.3		7
,	Conley, Jac.	332		12.3	51	1
	Guyton, LA-C	331		18.4		
	*Pittman, Ind.	330			45t	
	Alie-Cox, Ind. (TE)	328		13.7		2
,	Beckham, Cle.	319			43t	
50 /	Decirially Cie.	313	23	13.3	7.J.C	J

WEEK 12 / THROUGH MONDAY, NOVEMBER 30, 2020

AFC / THIRD-DOWN RECEIVING LEADE	ERS				
Rank Player, Team	Rec	Yards	Avg L	ong I	'D
1) Allen, LA-C	26	284	10.9	28	6
<ol><li>Smith-Schuster, Pit.</li></ol>	22	190	8.6	21	3
3) Waller, L.V. (TE)	19	190	10.0	26	0
4) Diggs, Buf.	18	185		21	1
5) Boyd, Cin.	17	171		23	2
6) Kelce, K.C. (TE)	16	239	10.1 14.9	44	2
7t) T. Hill, K.C.	14	243			4
7t) *Claypool, Pit.	14			35t	2
7t) Firkser, Ten. (TE)	14			14	0
10t) Patrick, Den.	13	215		40	2
10t) Andrews, Bal. (TE)	13	198		30	3
10t) Crowder, NY-J	13	190	14 6		1
10t) D. Johnson, Pit.	13	115		20	1
10t) Henry, LA-C (TE)	13	113	8.7		2
15t) Williams, LA-C	12	254		64t	2
15t) Fuller, Hou.	12	195		77t	
15t) Beasley, Buf.	12	130		23	1
18t) Renfrow, L.V.	11	204		53	1
18t) *Jeudy, Den.	11	174		43	1
18t) Landry, Cle.	11	127		20	0
18t) Ebron, Pit. (TE)	11			22	1
18t) Parker, Mia.	11		11.1	23	2
18t) Snead, Bal.	11	108		19t	1
18t) Meyers, N.E.	11	93		19	0
25t) Cole, Jac.	10		13.6	51	3
25t) M. Brown, Bal.	10	116		30	1
25t) M. Brown, Bar. 25t) *Pittman, Ind.	10	114		30	0
25t) *Shenault, Jac.	10	113		36	0
25t) Fant, Den. (TE)	10	93	9.3	31	0
25t) White, N.E. (RB)	10	54		10	0
31t) Brown, Buf.	9	167			1
31t) Agholor, L.V.	9	159			2
31t) A. Brown, Ten.	9	137		40t	2
31t) Byrd, N.E.	9	130		30	0
31t) Green, Cin.	9	102	11.3	22	0
31t) Cooks, Hou.	9	99		24	0
31t) *Hamler, Den.	9	95	10.6	21	0
31t) Thompson, Jac. (RB)	9			15	1
39t) Cobb, Hou.	8	129	16.1	34	2
39t) Hilton, Ind.	8			17	0
39t) C. Davis, Ten.	8	92	11.5	27	1
39t) Bernard, Cin. (RB)	8				0
39t) Eifert, Jac. (TE)	8	78	9.8		1
39t) Ekeler, LA-C (RB)	8	66	8.3		0
39t) Grant, Mia.	8	54	6.8	10	1
46t) *Higgins, Cin.	7	154			0
46t) Hardman, K.C.	7	136	19.4	49t	1
	_		18.9		2
46t) Guyton, LA-C 46t) Conley, Jac.	7	132 89	12.7	72t 28t	1
46t) Confley, Jac. 46t) Humphries, Ten.	7	81	11.6	20L 19	1
46t) Alie-Cox, Ind. (TE)	7	71	10.1	14	1
46t) Alie-Cox, Ind. (IE) 46t) Berrios, NY-J	7	65	9.3	22	0
46t) Richard, L.V. (RB)	7	65	9.3	19	0
46t) Darre. Williams, K.C. (RB)	7	52	7.4	15	0
46t) Hines, Ind. (RB)	7	38	5.4	9	1
46t) Burkhead, N.E. (RB)	7	33	4.7	19	1
, במביוויסממ, ווים: (ונב)	,	33	- • /		_

AFC / LEADING SCORERS, NONKICKERS									
	Player, Team		Rush	Rec	Ret	X2	Pts		
1) 2)	T. Hill, K.C. (WR) Henry, Ten. (RB)	14 12	1 12	13 0	0	0	84 72		
3)	*Claypool, Pit. (WR)	10	2	8	0	0	60		
4t)	A. Brown, Ten. (WR)	9	0	8	1	0	54		
4t)	Jacobs, L.V. (RB)	9	9	0	0	0	54		
4t)	Newton, N.E. (QB)	9	9	0	0	0	54		
7)	*J. Robinson, Jac. (RB)	8	6	2	0	1	50		
8t)	Fuller, Hou. (WR)	8	0	8	0	0	48		
	Hunt, Cle. (RB)	8	4	4	0	0	48		
8t)	J. Smith, Ten. (TE)	8	1	7	0	0	48		
	Allen, LA-C (WR)	7	0	7	0	1	44		
	J. Allen, Buf. (QB)	7 7	6 6	1 1	0	0	42 42		
	Gordon, Den. (RB) Kelce, K.C. (TE)	7	0	7	0	0	42		
	Hines, Ind. (RB)	6	2	4	0	1	38		
	Agholor, L.V. (WR)	6	0	6	0	0	36		
	Andrews, Bal. (TE)	6	0	6	0	0	36		
	Burkhead, N.E. (RB)	6	3	3	0	0	36		
16t)	Chubb, Cle. (RB)	6	6	0	0	0	36		
20)	Smith-Schuster, Pit. (WR)	5	0	5	0	1	32		
	Burton, Ind. (TE)	5	2	3	0	0	30		
	Cole, Jac. (WR)	5	0	4	1	0	30		
	Conner, Pit. (RB)	5	5	0	0	0	30		
	*Edwards-Helaire, K.C. (RB)	5	4	1	0	0	30		
	*Higgins, Cin. (WR)	5	0	5	0	0	30		
	Waller, L.V. (TE)	5 4	0	5 4	0	0 2	30 28		
	Williams, Mia. (WR) Beckham, Cle. (WR)	4	1	3	0	0	24		
	Bernard, Cin. (RB)	4	2	2	0	0	24		
	Chark, Jac. (WR)	4	0	4	0	0	24		
	*Davis, Buf. (WR)	4	0	4	0	0	24		
	Diggs, Buf. (WR)	4	0	4	0	0	24		
28t)	Ebron, Pit. (TE)	4	0	4	0	0	24		
28t)	Da. Johnson, Hou. (RB)	4	3	1	0	0	24		
	D. Johnson, Pit. (WR)	4	0	4	0	0	24		
	Mixon, Cin. (RB)	4	3	1	0	0	24		
	*Moss, Buf. (RB)	4	3	1	0	0	24		
	Parker, Mia. (WR)	4	0	4	0	0	24		
	*Taylor, Ind. (RB) Williams, LA-C (WR)	4	4 0	0 4	0	0	24 24		
	*Dobbins, Bal. (RB)	3	3	0	0	1	20		
	Hardman, K.C. (WR)	3	0	3	0	1	20		
	Beasley, Buf. (WR)	3	0	3	0	0	18		
	Booker, L.V. (RB)	3	3	0	0	0	18		
43t)	Boyd, Cin. (WR)	3	0	3	0	0	18		
	Brissett, Ind. (QB)	3	3	0	0	0	18		
	*Bryant, Cle. (TE)	3	0	3	0	0	18		
43t)	*Burrow, Cin. (QB)	3	3	0	0	0	18		
,	Cobb, Hou. (WR)	3	0	3	0	0	18		
	Cooks, Hou. (WR) Crowder, NY-J (WR)	3	0	3	0	0	18		
	C. Davis, Ten. (WR)	3	0	3	0	0	18 18		
	Doyle, Ind. (TE)	3	0	3	0	0	18		
	Edwards, Bal. (RB)	3	3	0	0	0	18		
	Fells, Hou. (TE)	3	0	3	0	0	18		
	Gesicki, Mia. (TE)	3	0	3	0	0	18		
43t)	Guyton, LA-C (WR)	3	0	3	0	0	18		
43t)	Henry, LA-C (TE)	3	0	3	0	0	18		
43t)	*Herbert, LA-C (QB)	3	3	0	0	0	18		
	Jackson, Bal. (QB)	3	3	0	0	0	18		
	Kroft, Buf. (TE)	3	0	3	0	0	18		
	Patrick, Den. (WR)	3	0	3	0	0	18		
	Perriman, NY-J (WR)	3	0	3	0	0	18		
43t) 43t)	Shaheen, Mia. (TE) Snead, Bal. (WR)	3	0 0	3	0	0	18 18		
	Snell, Pit. (RB)	3	3	0	0	0	18		
	Washington, Pit. (WR)	3	0	3	0	0	18		
100)			J		0	0			

AFC / LEADING SCORERS, KICKERS					
Rank Player, Team	PAT	FG	Pct	Long	Pts
1) Carlson, L.V.	31/32	23/25	.920	54	100
2) Sanders, Mia.	26/26	24/25	.960	56	98
<ol><li>*Blankenship, Ind.</li></ol>	27/29	23/26	.885	44	96
4) *Bass, Buf.	32/33	21/27	.778	58	95
5t) Bullock, Cin.	23/24	21/25	.840	55	86
5t) Butker, K.C.	35/41	17/19	.895	58	86
5t) Tucker, Bal.	29/29	19/20	.950	55	86
8) McManus, Den.	18/19	21/22	.955	58	81
9t) Fairbairn, Hou.	26/28	18/21	.857	54	80
9t) Gostkowski, Ten.	32/34	16/24	.667	55	80
11) Boswell, Pit.	30/33	16/17	.941	59	78
12t) Badgley, LA-C	26/29	17/22	.773	53	77
12t) Folk, N.E.	20/22	19/21	.905	51	77
14) Parkey, Cle.	28/29	15/17	.882	46	73
15) *Sloman, LA-R-Ten.	18/21	8/11	.727	42	42
16) Ficken, NY-J	8/10	9/10	.900	54	35
17) Castillo, NY-J	4/4	7/9	.778	55	25
18) Lambo, Jac.	8/10	5/5	1.000	59	23
19) Rosas, Jac.	2/ 2	6/8	.750	54	20
20) McLaughlin, MinJac.	2/ 2	3/3	1.000	52	11
21) Brown, Jac.	1/ 1	1/ 2	.500	31	4
22) Hauschka, Jac.	2/2	0/2	.000		2
23) *Wright, Jac.	1/ 2	0/0			1
24) Seibert, CleCin.	0/ 1	0/1	.000		0

### AFC / TOUCHBACKS ON KICKOFFS

1110 /	1000HDHORD ON RECROITS	
Rank	Player, Team	TB
1)	Butker, K.C.	50
2)	Tucker, Bal.	43
3)	Sanders, Mia.	42
4t)	*Bass, Buf.	41
4t)	Bullock, Cin.	41
6)	Gostkowski, Ten.	39
7t)	Carlson, L.V.	38
7t)	Long, LA-C	38
9)	Boswell, Pit.	37
10)	McManus, Den.	36
11)	Bailey, N.E.	34
12)	Fairbairn, Hou.	33
13)	Parkey, Cle.	30
14)	Sanchez, Ind.	29
15t)	Cooke, Jac.	22
15t)	*Sloman, LA-R-Ten.	22
17)	Ficken, NY-J	13
	*Mann, NY-J	10
	Rosas, Jac.	4
20)	*Blankenship, Ind.	3
21)	Lambo, Jac.	2

WEEK 12 / THROUGH MONDAY, NOVEMBER 30, 2020

## AFC / MOST YARDS FROM SCRIMMAGE

AFC .	/ MOST YARDS FROM SCRIMMAGE									
	_		Total			shing			eivir	_
	Player, Team		Att+Rec	_	Yards		_	Yards		Avg
1)	Henry, Ten. (RB)	1350	270		1257		4.9	93	14	6.6
2)	*J. Robinson, Jac. (RB)	1170	230			194	4.6	280	36	7.8
3)	T. Hill, K.C. (WR)	1081		13.9	60	10	6.0	1021		15.0
4)	Kelce, K.C. (TE)	978		13.2	0	0		978		13.2
5)	Jacobs, L.V. (RB)	957	233	4.1		206	3.8	175	27	6.5
6)	Diggs, Buf. (WR)	945	80	11.8	0	0		945	80	11.8
7)	*Edwards-Helaire, K.C. (RB)	926	181	5.1	692	151	4.6	234	30	7.8
8)	Fuller, Hou. (WR)	879	54	16.3	0	1	0.0	879	53	16.6
9)	Allen, LA-C (WR)	875	85	10.3	0	0		875	85	10.3
10)	Hunt, Cle. (RB)	857	179	4.8	706	157	4.5	151	22	6.9
11)	Conner, Pit. (RB)	790	170	4.6	645	145	4.4	145	25	5.8
12)	Chubb, Cle. (RB)	768	121	6.3	719	115	6.3	49	6	8.2
13)	Boyd, Cin. (WR)	763	76	10.0	38	4	9.5	725	72	10.1
14)	*Taylor, Ind. (RB)	745	161	4.6	518	135	3.8	227	26	8.7
15)	Cooks, Hou. (WR)	719	52	13.8	0	0		719	52	13.8
16)	*Higgins, Cin. (WR)	701	53	13.2	28	5	5.6	673	48	14.0
17)	Singletary, Buf. (RB)	690	138	5.0	483	110	4.4	207	28	7.4
18)	Beasley, Buf. (WR)	667	57	11.7	0	0		667	57	11.7
19)	Parker, Mia. (WR)	642	52	12.3	0	0		642	52	12.3
20)	Gordon, Den. (RB)	641	154	4.2	554	134	4.1	87	20	4.4
21)	A. Brown, Ten. (WR)	638	40	16.0	0	0		638	40	16.0
22)	Landry, Cle. (WR)	621	49	12.7	7	3	2.3	614	46	13.3
23)	C. Davis, Ten. (WR)	619	42	14.7	0	0		619	42	14.7
24)	Harris, N.E. (RB)	598	113	5.3	561	110	5.1	37	3	12.3
25)	Gore, NY-J (RB)	591	154		521	141	3.7	70	13	5.4
26)	*Jeudy, Den. (WR)	589		15.9	0	0		589		15.9
27)	Gaskin, Mia. (RB)	585	130	4.5	387	100	3.9	198	30	6.6
28)	*Claypool, Pit. (WR)	581		12.1	22	9	2.4	559		14.3
29)	Jackson, Bal. (QB)	575	103			103	5.6	0	0	
30)	Hines, Ind. (RB)	570	105		208	61	3.4	362	44	8.2
31)	Da. Johnson, Hou. (RB)	569	119			103	4.0	161		10.1
32)	Mixon, Cin. (RB)	566	140	4.0		119	3.6	138	21	6.6
33)	Patrick, Den. (WR)	563		15.6	0	0		563		15.6
34)	D. Johnson, Pit. (WR)	550		10.8	13	2	6.5	537		11.0
35)	Waller, L.V. (TE)	542	64	8.5	0	0		542	64	8.5
36)	Smith-Schuster, Pit. (WR)	535	58	9.2	0	0		535	58	9.2
37)	Chark, Jac. (WR)	534		13.0	0	0		534		13.0
38)	Williams, LA-C (WR)	530		16.1	1	1	1.0	529		16.5
39)	Ekeler, LA-C (RB)	521	91		292	63	4.6	229	28	8.2
40)	Byrd, N.E. (WR)	513		14.3	11		11.0	502		14.3
41)	Renfrow, L.V. (WR)	509		13.4	0	0		502		13.4
42)	Henry, LA-C (TE)	502		10.5	0	0		502		10.5
43)	Cole, Jac. (WR)	499		12.5	2	1	2.0	497		12.7
44)		499		17.1		0	2.0	497		17.1
44) 45)	Agholor, L.V. (WR)	497	130		246	109	3.2	145	29	6.9
45) 46)	*Kelley, LA-C (RB)		99		223	65			34	7.7
46) 47)	Bernard, Cin. (RB)	484 483	89		380	72	3.4 5.3	261 103	17	6.1
,	*Dobbins, Bal. (RB)					72 67				
48) 49)	Burkhead, N.E. (RB)	466 456	92	5.1 13.0	274 0	67	4.1	192 456	25	7.7 13.0
,	Crowder, NY-J (WR)				0	-				
50)	Andrews, Bal. (TE)	454	38	11.9	U	0		454	38	11.9

WEEK 12 / THROUGH MONDAY, NOVEMBER 30, 2020

AFC .	/ LEADERS IN FIRST DOWNS			
Rank	Player, Team	Rush	Rec	Tot
1)	Henry, Ten. (RB)	64	4	68
2)	*J. Robinson, Jac. (RB)	47	12	59
3)	Kelce, K.C. (TE)	0	54	54
4)	Allen, LA-C (WR)	0	53	53
5)	Jacobs, L.V. (RB) Hunt, Cle. (RB) T. Hill, K.C. (WR)	46	5	51
6)	Hunt, Cle. (RB)	38	11	49
7)	T. Hill, K.C. (WR)	3	44	47
	*Edwards-Helaire, K.C. (RB)	35	9	
8t)	*Taylor, Ind. (RB)	34	10	44
10)		36		
	Boyd, Cin. (WR)	1		42
	Diggs, Buf. (WR)	0		
	Newton, N.E. (QB)	39		
	Chubb, Cle. (RB)	35		
	Fuller, Hou. (WR)		38	
	Waller, L.V. (TE)	0		
	*Higgins, Cin. (WR)	1		37
	Parker, Mia. (WR)	0		
17t)	Singletary, Buf. (RB)	31		
	Beasley, Buf. (WR)	0		
21)	Hines, Ind. (RB)	14		
22)	C. Davis, Ten. (WR)	0		
	J. Allen, Buf. (QB)	32		
	Da. Johnson, Hou. (RB)	23		
	Cooks, Hou. (WR)	0		
	Landry, Cle. (WR)	2	30	
	*Claypool, Pit. (WR)	4	27	
	A. Brown, Ten. (WR)	0		
	Jackson, Bal. (QB)	30	0	
	Burkhead, N.E. (RB)	18		
	*Jeudy, Den. (WR)	0		
	Smith-Schuster, Pit. (WR)	0	29	
	Chark, Jac. (WR)	0		
	Gordon, Den. (RB)	25		28
	*Kelley, LA-C (RB)	19		
	Gore, NY-J (RB)	27		27
	Harris, N.E. (RB)	24		27
	Henry, LA-C (TE)	0		
	D. Johnson, Pit. (WR)	0	27	27
	Andrews, Bal. (TE)	0 1		26
	Byrd, N.E. (WR)		25	26
	Ekeler, LA-C (RB) Gaskin, Mia. (RB)	16 21	10 5	26 26
	Bernard, Cin. (RB)	13		
		24		
44L) 44L)	Edwards, Bal. (RB)	24		25 25
	Meyers, N.E. (WR)	20		
	Mixon, Cin. (RB) *Shenault, Jac. (WR)	4		
	Cole, Jac. (WR)	0		
	Green, Cin. (WR)	0		24
<del>ユ</del> クレ )	OLCCII, CIII. (WK)	U	27	4

### AFC / LEADING PUNTERS

										Opp	Ret	In	Net
Rank	Player, Team	No	Yards	Lg	Avg	TB	Blk	Dwn	OB	Ret	Yds	20	Avg
1)	Bojorquez, Buf.	28	1396	72	49.9	6	0	2	4	11	105	11	41.8
2)	Bailey, N.E.	30	1444	64	48.1	2	0	6	3	7	38	16	45.5
3)	Martin, Den.	45	2165	69	48.1	3	1	3	9	20	193	12	41.6
4)	Sanchez, Ind.	31	1464	60	47.2	3	1	5	1	14	104	15	40.6
5)	Huber, Cin.	48	2265	70	47.2	6	0	11	2	18	133	14	41.9
6)	Cooke, Jac.	40	1877	67	46.9	3	0	12	5	12	74	18	43.6
7)	Anger, Hou.	40	1871	67	46.8	5	0	3	3	14	82	14	42.2
8)	Long, LA-C	42	1961	63	46.7	3	3	3	4	26	317	9	35.2
9)	*T. Townsend, K.C.	33	1539	67	46.6	6	0	3	5	9	87	11	40.4
10)	Koch, Bal.	37	1673	59	45.2	1	0	4	6	13	65	17	42.9
11)	*Mann, NY-J	56	2525	60	45.1	5	0	5	8	26	295	13	38.0
12)	Gillan, Cle.	34	1520	59	44.7	1	0	3	2	20	193	10	38.4
13)	Haack, Mia.	46	2035	63	44.2	1	0	11	3	13	56	19	42.6
14)	Cole, L.V.	30	1321	63	44.0	0	0	4	5	9	82	14	41.3

### AFC / LEADING PUNTERS, NET AVERAGE

										Opp	Ret	In	Net
Rank	Player, Team	No	Yards	Lg	Avg	TB	Blk	Dwn	OB	Ret	Yds	20	Avg
1)	Bailey, N.E.	30	1444	64	48.1	2	0	6	3	7	38	16	45.5
2)	Cooke, Jac.	40	1877	67	46.9	3	0	12	5	12	74	18	43.6
3)	Koch, Bal.	37	1673	59	45.2	1	0	4	6	13	65	17	42.9
4)	Haack, Mia.	46	2035	63	44.2	1	0	11	3	13	56	19	42.6
5)	Anger, Hou.	40	1871	67	46.8	5	0	3	3	14	82	14	42.2
6)	Huber, Cin.	48	2265	70	47.2	6	0	11	2	18	133	14	41.9
7)	Bojorquez, Buf.	28	1396	72	49.9	6	0	2	4	11	105	11	41.8
8)	Martin, Den.	45	2165	69	48.1	3	1	3	9	20	193	12	41.6
9)	Cole, L.V.	30	1321	63	44.0	0	0	4	5	9	82	14	41.3
10)	Sanchez, Ind.	31	1464	60	47.2	3	1	5	1	14	104	15	40.6
11)	*T. Townsend, K.C.	33	1539	67	46.6	6	0	3	5	9	87	11	40.4
12)	Gillan, Cle.	34	1520	59	44.7	1	0	3	2	20	193	10	38.4
13)	*Mann, NY-J	56	2525	60	45.1	5	0	5	8	26	295	13	38.0
14)	Long, LA-C	42	1961	63	46.7	3	3	3	4	26	317	9	35.2

### AFC / PUNT RETURN LEADERS

Rank	Player, Team	R	let	FC	Yards	Avg	Long	TD
1)	Grant, Mia.		23	6	319	13.9	88t	1
2)	McCloud, Pit.		17	9	229	13.5	57	0
3)	Roberts, Buf.		19	8	217	11.4	38	0
4)	Erickson, Cin.		16	12	169	10.6	29	0
5)	Raymond, Ten.		21	8	195	9.3	40	0
6)	*Proche, Bal.		19	13	166	8.7	17	0
7)	Hines, Ind.		19	8	160	8.4	21	0
8)	Hardman, K.C.		14	9	86	6.1	16	0

### AFC / KICKOFF RETURN LEADERS

Rank	Player, Team		Ret	Yards	Avg	Long	TD
1)	*Duvernay, Bal.		13	396	30.5	93t	1
2)	*Rodgers, Ind.		18	537	29.8	101t	1
3)	Roberts, Buf.		24	692	28.8	60	0
4)	B. Wilson, Cin.		21	571	27.2	103t	1
5)	McCloud, Pit.		15	363	24.2	49	0
6)	Olszewski, N.E.		17	397	23.4	33	0
7)	*Peoples-Jones, Cle	e.	17	368	21.6	33	0
8)	*Reed, LA-C		21	435	20.7	46	0
9)	Raymond, Ten.		15	275	18.3	30	0

WEEK 12 / THROUGH MONDAY, NOVEMBER 30, 2020

### AFC / LEADERS IN INTERCEPTIONS

Int	Yards	Avg	Long	TD
7	71	10.1	29	0
6	55	9.2	30	0
4	83	20.8	46	0
4	77	19.3	37	1
3	89	29.7	47	0
	67	22.3	50t	1
3	65	21.7	25t	1
3	58	19.3	35t	1
	17	5.7	12	0
3	12	4.0	12	0
3	9	3.0	6	0
2	97	48.5	68	0
2	78	39.0	78t	1
2	62	31.0	43t	1
2	47	23.5	47t	1
2	45	22.5	29t	1
2	44	22.0	44t	1
2	39	19.5	39	0
2	29	14.5	24	0
2	29	14.5	29	0
2	28	14.0	28	0
2	19	9.5	15	0
2	15	7.5	13	0
2	14	7.0	14	0
2	11	5.5	7	0
2	7	3.5	7	0
2	5	2.5	5	0
2	3	1.5	3	0
2	1	0.5	1	0
2	0	0.0	0	0
2	0	0.0	0	0
2	0	0.0	0	0
	7 6 4 4 3 3 3 3 3 3 3 3 2 2 2 2 2 2 2 2 2 2	7 71 6 55 4 83 4 77 3 89 3 67 3 65 3 58 3 17 3 12 3 9 2 97 2 78 2 62 2 47 2 45 2 44 2 39 2 29 2 29 2 29 2 15 2 14 2 11 2 7 2 5 2 3 2 11 2 7 2 5	7 71 10.1 6 55 9.2 4 83 20.8 4 77 19.3 3 89 29.7 3 65 21.7 3 58 19.3 3 17 5.7 3 12 4.0 3 9 3.0 2 97 48.5 2 78 39.0 2 62 31.0 2 47 23.5 2 45 22.5 2 44 22.0 2 39 19.5 2 29 14.5 2 29 15 7.5 2 14 7.0 2 11 5.5 2 7 3.5 2 15 7.5 2 14 7.0 2 11 5.5 2 7 3.5 2 1 0.5 2 0 0.0	7 71 10.1 29 6 55 9.2 30 4 83 20.8 46 4 77 19.3 37 3 89 29.7 47 3 65 21.7 25t 3 58 19.3 35t 3 17 5.7 12 3 12 4.0 12 3 9 3.0 6 2 97 48.5 68 2 78 39.0 78t 2 62 31.0 43t 2 47 23.5 47t 2 45 22.5 29t 2 44 22.0 44t 2 39 19.5 39 2 29 14.5 24 2 29 14.5 29 2 28 14.0 28 2 19 9.5 15 2 15 7.5 13 2 14 7.0 14 2 11 5.5 7 2 7 3.5 7 2 5 2.5 5 2 3 1.5 3 2 1 0.5 1 2 0 0.0 0 0 0.0 0

	,,,,	
	/ LEADERS IN SACKS	
	Player, Team	Sacks
1)	Garrett, Cle. (DE)	9.5
2)	T. Watt, Pit. (LB) Dupree, Pit. (LB)	9.0
3t)	Dupree, Pit. (LB)	8.0
3T)	Ogbah, Mia. (DE) Bosa, LA-C (DE)	8.0
5t)	Chubb Don (ID)	7.5 7.5
7)	Chubb, Den. (LB) Tuitt, Pit. (DE)	7.0
8)	Reed Den (LB)	6.5
9t)	Reed, Den. (LB) Autry, Ind. (DE)	6.0
9t)	Crosby, L.V. (DE)	6.0
9t)	Crosby, L.V. (DE) Ngakoue, MinBal. (DE)	6.0
12)	Jones, K.C. (DT)	5.5
	Klein, Buf. (LB)	5.0
13t)	Vernon, Cle. (DE)	5.0
	Williams, NY-J (DT)	5.0
	Houston, Ind. (DE)	4.5
	Hughes, Buf. (DE)	4.5
	Landry, Ten. (LB)	4.5
	Lawson, Cin. (DE)	4.5
	Addison, Buf. (DE)	4.0
	Campbell, Bal. (DE) Clark, K.C. (DE)	4.0 4.0
	Judon, Bal. (LB)	4.0
	Mercilus, Hou. (LB)	4.0
	Watt, Hou. (DE)	4.0
	Clayborn, Cle. (DE)	3.5
	Lewis, Ind. (DE)	3.5
26t)	Nwosu, LA-C (LB)	3.5
26t)	Richardson, Cle. (DT)	3.5
	Walker, Den. (DE)	3.5
	Winovich, N.E. (DE)	3.5
	Cunningham, Hou. (LB)	3.0
	Hilton, Pit. (DB)	3.0
	D. Jones, Den. (DE)	3.0
32t) 32t)	Simmons, Ten. (DE) Tillery, LA-C (DT)	3.0 3.0
	Williams, Pit. (LB)	3.0
38±)	J. Allen, Jac. (DE)	2.5
	Baker, Mia. (LB)	2.5
	Buckner, Ind. (DT)	2.5
	Elliott, Bal. (DB)	2.5
	S. Harris, Den. (DE)	2.5
38t)	Humphrey, Bal. (DB)	2.5
	Smoot, Jac. (DE)	2.5
	Van Ginkel, Mia. (LB)	2.5
	Van Noy, Mia. (LB)	2.5
47t)	Basham, NY-J (LB)	2.0
47t)	Bowser, Bal. (LB)	2.0
4/t) 47+\	Calhoun, N.E. (LB) Charlton, K.C. (DE)	2.0
476)	Ferguson, Bal. (LB)	2.0
47t)	N. Hall, Hou. (LB)	2.0
47t)	Heyward, Pit. (DE)	2.0
	Jefferson, Buf. (DT)	2.0
47t)	Jenkins, NY-J (LB)	2.0
47t)	Jewell, Den. (LB)	2.0
47t)	D. Jones, Ten. (NT)	2.0
47t)	Lawson, Mia. (LB)	2.0
47t)	Leonard, Ind. (LB)	2.0
47t)	J. Martin, Hou. (LB)	2.0
47t)	Maye, NY-J (DB)	2.0
47t)	McPhee, Bal. (LB)	2.0
47t) 47t)	Muhammad, Ind. (DE) Murphy, Buf. (DE)	2.0
47t)	Oliver, Buf. (DE)	2.0
47t)		2.0
	Poyer, Buf. (DB)	2.0
		2.0
47t)	Ju. Reid, Hou. (DB)	2.0
	Simon, N.E. (DE)	2.0
47t)	D. Williams, Den. (NT)	2.0

WEEK	12 / THROUGH MONDAY, NOVEM	BER :	30,	202	<u>0</u>	
AFC	/ FUMBLE RECOVERIES					
	Player, Team	Tot.	Rec	Off	Rec I	DefRec
	*Burrow, Cin.		4		4	0
1t)			4		4	0
	Clark, Bal.		3		1	2
	*Herbert, LA-C		3		3	0
3t)			3		1	2
	Jackson, Bal.		3		3	0
	Conner, Pit.		2		2	0
,	Je. Davis, Mia.		2		2	0
			2		_	2
	Fort, Bal.				0	
	Garrett, Cle.		2		0	2
	Hunt, Cle.		2		2	0
/t)	Ingram, Bal. Leonard, Ind.		2		2	0
7t)	Leonard, Ind.		2		0	2
	Mayfield, Cle.		2		2	0
7t)			2		0	2
,	Norman, Buf.		2		0	2
	Peters, Bal.		2		0	2
	*Queen, Bal.		2		0	2
7t)			2		2	0
	Simmons, Ten.		2		0	2
	Tannehill, Ten.		2		2	0
7t)			2		0	2
7t)	Vigil, LA-C		2		0	2
7t)	Watson, Hou.		2		2	0
7t)	White, Buf.		2		0	2
	/ OFFENSIVE FUMBLE RECOVERI			,	_	
	Player, Team			rds	_	Long TD
	*Burrow, Cin.	4		0		0 0
	Lock, Den.	4		0		0 0
	*Herbert, LA-C	3		0		0 0
3t)		3		0		0 0
	Conner, Pit.	2		0		0 0
	Je. Davis, Mia.	2		0		0 0
	Hunt, Cle.	2		0		0 0
	Ingram, Bal.	2		0		0 0
5t)	Mayfield, Cle.	2		0		0 0
5t)	Roethlisberger, Pit.	2		0		0 0
5t)	Tannehill, Ten.	2		0	0.0	0 0
5t)	Watson, Hou.	2		0	0.0	0 0
AFC	/ DEFENSIVE FUMBLE RECOVERI	ES				
Rank	Player, Team	Ret	Yar	rds	Avg	Long TD

	<u> </u>					
Rank	Player, Team	Ret	Yards	Avg	Long	TD
1t)	Clark, Bal.	2	66	33.0	65t	1
1t)	*Queen, Bal.	2	53	26.5	53t	1
1t)	Vigil, LA-C	2	44	22.0	44	0
1t)	Van Noy, Mia.	2	28	14.0	28	0
1t)	Fort, Bal.	2	24	12.0	22t	1
1t)	Norman, Buf.	2	7	3.5	7	0
1t)	Leonard, Ind.	2	3	1.5	3	0
1t)	Garrett, Cle.	2	0	0.0	0	0
1t)	J. Jackson, N.E.	2	0	0.0	0	0
1t)	Niemann, K.C.	2	0	0.0	0	0
1t)	Simmons, Ten.	2	0	0.0	0	0
1t)	White, Buf.	2	-1	-0.5	0	0
1t)	Peters, Bal.	2	-3	-1.5	0	0

WEEK 12 / THROUGH MONDAY, NOVEMBER 30, 2020

NFC /	/	LEADING	PASSERS
-------	---	---------	---------

			Pct		Avg	Pct		Pct	Rating
Player, Team	Att	Comp	Comp	Yds	Gain TD	TD Long	Int	Int	Points
Rodgers, G.B.	381	261	68.5	3100	8.14 33	8.7 78t	4	1.0	117.6
Wilson, Sea.	393	278	70.7	3216	8.18 31	7.9 62	10	2.5	110.8
Brees, N.O.	298	219	73.5	2196	7.37 18	6.0 52t	3	1.0	110.0
Cousins, Min.	320	218	68.1	2768	8.65 23	7.2 71t	11	3.4	104.5
Prescott, Dal.	222	151	68.0	1856	8.36 9	4.1 58	4	1.8	99.6
Bridgewater, Car.	366	257	70.2	2819	7.70 14	3.8 75t	8	2.2	96.3
K. Murray, Ariz	387	264	68.2	2814	7.27 19	4.9 80t	9	2.3	95.9
Brady, T.B.	474	307	64.8	3300	6.96 28	5.9 50	11	2.3	95.1
Stafford, Det.	386	244	63.2	2876	7.45 18	4.7 73	8	2.1	92.7
Ryan, Atl.	427	277	64.9	3163	7.41 17	4.0 63	8	1.9	92.5
Goff, LA-R	403	271	67.2	3021	7.50 16	4.0 56t	10	2.5	92.3
Mullens, S.F.	206	139	67.5	1642	7.97 6	2.9 47	7	3.4	87.1
Smith, Was.	155	107	69.0	1067	6.88 3	1.9 68t	5	3.2	81.3
Foles, Chi.	311	202	65.0	1852	5.95 10	3.2 50	8	2.6	81.0
Jones, NY-G	361	228	63.2	2335	6.47 8	2.2 53	9	2.5	78.7
Wentz, Phi.	422	245	58.1	2541	6.02 16	3.8 59	15	3.6	73.4

### NFC / LEADING PASSERS, RANKS

			Pct		Avg	Pct		Pct	Rating
Player, Team	Att	Comp	Comp	Yds	Gain T	TD TD	Long Int	Int	Points
Rodgers, G.B.	8	6	5	4	4 1	1	2t	2	1
Wilson, Sea.	5	2	2	2	3 2	2 2	12t	11	2
Brees, N.O.	13	11	1	12	10 6	5t 4	1	1	3
Cousins, Min.	11	12	7	9	1 4	1 3	14t	15	4
Prescott, Dal.	14	14	8	13	2 13	3t 8	2t	3	5
Bridgewater, Car.	9	7	3	7	6 11	L 11	6t	6	6
K. Murray, Ariz	6	5	6	8	11 5	5 6	10t	8	7
Brady, T.B.	1	1	13	1	12 3	3 5	14t	7	8
Stafford, Det.	7	9	14	6	8 6	5t 7	6t	5	9
Ryan, Atl.	2	3	12	3	9 8	3 9	6t	4	10
Goff, LA-R	4	4	10	5	7 9	9t 10	12t	9	11
Mullens, S.F.	15	15	9	15	5 17	7 14	5	14	12
Smith, Was.	16	16	4	17	13 21	L 16	4	13	13
Foles, Chi.	12	13	11	14	16 12	2 13	6t	12	14
Jones, NY-G	10	10	15	11	14 15	5 15	10t	10	15
Wentz, Phi.	3	8	16	10	15 9	9t 12	16	16	16

WEEK 12 / THROUGH MONDAY, NOVEMBER 30, 2020

r/aiii/	Player, Team	Att	Comp	Comp%	Yards	YPA	TD	TD%	Int	Int%	Rating
1)	Cousins, Min.	85	62	72.9	792	9.32	11	12.9	1	1.2	136.4
2)	Brees, N.O.	64	50	78.1	503	7.86	4	6.3	0		120.2
3)	Brady, T.B.	105	70	66.7	831	7.91	9	8.6	1		115.2
4)	Goff, LA-R	82	57	69.5	681	8.30	6	7.3	1		113.9
5)	Rodgers, G.B.	79	56	70.9	645	8.16	4	5.1	0	0.0	112.1
6)	Trubisky, Chi.	36	23	63.9	214	5.94	5	13.9	1	2.8	108.1
7)	Mullens, S.F.	83	59	71.1	746	8.99	4	4.8	2	2.4	104.8
8)	K. Murray, Ariz	71	42	59.2	532	7.49	5	7.0	2	2.8	94.3
9)	Wilson, Sea.	103	64	62.1	798	7.75	7	6.8	4	3.9	92.6
10)	Prescott, Dal.	88	57	64.8	631	7.17	4	4.5	2	2.3	91.6
11)	Foles, Chi.	123	77	62.6	697	5.67	7	5.7	2	1.6	90.1
12)	Haskins, Was.	32	20	62.5	276	8.63	1	3.1	1	3.1	87.5
13)	Bridgewater, Car.	104	73	70.2	884	8.50	1	1.0	3	2.9	87.2
14)	Stafford, Det.	124	76	61.3	865	6.98	4	3.2	2	1.6	86.3
15)	Ryan, Atl.	115	72	62.6	839	7.30	4	3.5	4	3.5	81.8
16)	Beathard, S.F.	28	18	64.3	169	6.04	0	0.0	0	0.0	80.8
17)	Dalton, Dal.	50	35	70.0	275	5.50	2	4.0	2	4.0	80.0
18)	Wentz, Phi.	130	70	53.8	725	5.58	8	6.2	4	3.1	77.9
19)	Jones, NY-G	115	67	58.3	632	5.50	3	2.6	2	1.7	75.0
19) 20)	Jones, NY-G Smith, Was.	115 53	67 30	58.3 56.6	632 333	5.50 6.28	3 1	2.6 1.9	2	1.7 3.8	75.0 66.0
20)	Smith, Was.	53	30								
20)	Smith, Was.  / THIRD-DOWN PASSING	53	30 <u>5</u>	56.6	333	6.28	1	1.9	2	3.8	66.0
20)  NFC  Rank	Smith, Was.  / THIRD-DOWN PASSING Player, Team	53 LEADER: Att	30 <u>S</u> Comp	56.6 Comp%	333 Yards	6.28 YPA	1 TD	1.9 TD%	2 Int	3.8 Int%	66.0
NFC Rank	Smith, Was.  / THIRD-DOWN PASSING Player, Team Rodgers, G.B.	53 LEADER Att 101	30 S Comp 66	56.6 Comp% 65.3	333 Yards 990	6.28 YPA 9.80	TD 9	1.9 TD% 8.9	2 Int	3.8 Int% 3.0	66.0 Rating 114.7
20)  NFC  Rank 1) 2)	Smith, Was.  / THIRD-DOWN PASSING Player, Team Rodgers, G.B. Cousins, Min.	53 <b>LEADER:</b> Att 101 79	30 Section 2007	56.6 Comp% 65.3 70.9	333 Yards 990 709	6.28 YPA 9.80 8.97	1 TD 9 6	1.9 TD% 8.9 7.6	2 Int 3 2	3.8 Int% 3.0 2.5	66.0 Rating 114.7 113.3
20)  NFC  Rank 1) 2) 3)	Smith, Was.  / THIRD-DOWN PASSING Player, Team Rodgers, G.B. Cousins, Min. Brees, N.O.	53 <b>LEADER:</b> Att 101 79 75	30 Section 2000	56.6  Comp% 65.3 70.9 76.0	333 Yards 990 709 549	YPA 9.80 8.97 7.32	TD 9 6 5	1.9 TD% 8.9 7.6 6.7	Int 3 2 1	3.8 Int% 3.0 2.5 1.3	66.0 Rating 114.7 113.3 112.6
NFC Rank 1) 2) 3) 4)	Smith, Was.  / THIRD-DOWN PASSING Player, Team Rodgers, G.B. Cousins, Min. Brees, N.O. Brady, T.B.	53  LEADER: Att 101 79 75 126	30 S Comp 66 56 57 77	56.6  Comp% 65.3 70.9 76.0 61.1	333 Yards 990 709 549 802	YPA 9.80 8.97 7.32 6.37	TD 9 6 5 10	TD% 8.9 7.6 6.7 7.9	2 Int 3 2 1 0	3.8 Int% 3.0 2.5 1.3 0.0	Rating 114.7 113.3 112.6 106.0
NFC Rank 1) 2) 3) 4) 5)	Smith, Was.  / THIRD-DOWN PASSING Player, Team Rodgers, G.B. Cousins, Min. Brees, N.O. Brady, T.B. Ryan, Atl.	53  LEADER: Att 101 79 75 126 100	30 Comp 66 56 57 77 65	56.6  Comp% 65.3 70.9 76.0 61.1 65.0	333 Yards 990 709 549 802 705	YPA 9.80 8.97 7.32 6.37 7.05	TD 9 6 5 10 7	TD% 8.9 7.6 6.7 7.9 7.0	Int 3 2 1 0 2	3.8 Int% 3.0 2.5 1.3 0.0 2.0	Rating 114.7 113.3 112.6 106.0 100.6
NFC Rank 1) 2) 3) 4) 5) 6)	Smith, Was.  / THIRD-DOWN PASSING Player, Team Rodgers, G.B. Cousins, Min. Brees, N.O. Brady, T.B. Ryan, Atl. Jones, NY-G	53  LEADER: Att 101 79 75 126 100 102	30 SE Comp 66 56 57 77 65 72	56.6  Comp% 65.3 70.9 76.0 61.1 65.0 70.6	333 Yards 990 709 549 802 705 734	YPA 9.80 8.97 7.32 6.37 7.05 7.20	TD 9 6 5 10 7 4	TD% 8.9 7.6 6.7 7.9 7.0 3.9	Int 3 2 1 0 2 2	3.8 Int% 3.0 2.5 1.3 0.0 2.0 2.0	Rating 114.7 113.3 112.6 106.0 100.6 95.8
NFC Rank 1) 2) 3) 4) 5) 6) 7)	Smith, Was.  / THIRD-DOWN PASSING Player, Team Rodgers, G.B. Cousins, Min. Brees, N.O. Brady, T.B. Ryan, Atl. Jones, NY-G Goff, LA-R	53  LEADER: Att 101 79 75 126 100 102 103	30 Comp 66 56 57 77 65 72 64	56.6  Comp% 65.3 70.9 76.0 61.1 65.0 70.6 62.1	333 Yards 990 709 549 802 705 734 841	9.80 8.97 7.32 6.37 7.05 7.20 8.17	TD 9 6 5 10 7 4 4	TD% 8.9 7.6 6.7 7.9 7.0 3.9 3.9	Int 3 2 1 0 2 2 3	3.8 Int% 3.0 2.5 1.3 0.0 2.0 2.0 2.9	Rating 114.7 113.3 112.6 106.0 100.6 95.8 88.7
NFC Rank 1) 2) 3) 4) 5) 6) 7) 8)	Smith, Was.  / THIRD-DOWN PASSING Player, Team Rodgers, G.B. Cousins, Min. Brees, N.O. Brady, T.B. Ryan, Atl. Jones, NY-G Goff, LA-R Stafford, Det.	53  LEADER: Att 101 79 75 126 100 102 103 98	30 Comp 66 56 57 77 65 72 64 58	56.6  Comp% 65.3 70.9 76.0 61.1 65.0 70.6 62.1 59.2	333 Yards 990 709 549 802 705 734 841 847	YPA 9.80 8.97 7.32 6.37 7.05 7.20 8.17 8.64	TD 9 6 5 10 7 4 4 4 4	TD% 8.9 7.6 6.7 7.9 7.0 3.9 3.9 4.1	Int 3 2 1 0 2 2 3 3	3.8  Int% 3.0 2.5 1.3 0.0 2.0 2.0 2.9 3.1	Rating 114.7 113.3 112.6 106.0 100.6 95.8 88.7 88.3
NFC Rank 1) 2) 3) 4) 5) 6) 7) 8) 9)	Smith, Was.  / THIRD-DOWN PASSING Player, Team Rodgers, G.B. Cousins, Min. Brees, N.O. Brady, T.B. Ryan, Atl. Jones, NY-G Goff, LA-R Stafford, Det. Bridgewater, Car.	53  LEADER: Att 101 79 75 126 100 102 103 98 90	30 Comp 66 56 57 77 65 72 64 58 62	56.6  Comp% 65.3 70.9 76.0 61.1 65.0 70.6 62.1 59.2 68.9	333 Yards 990 709 549 802 705 734 841 847 712	YPA 9.80 8.97 7.32 6.37 7.05 7.20 8.17 8.64 7.91	TD 9 6 5 10 7 4 4 4 2	TD% 8.9 7.6 6.7 7.9 7.0 3.9 3.9 4.1 2.2	Int 3 2 1 0 2 2 3 3 3	3.8  Int% 3.0 2.5 1.3 0.0 2.0 2.0 2.9 3.1 3.3	Rating 114.7 113.3 112.6 106.0 100.6 95.8 88.7 88.3 86.0
NFC Rank 1) 2) 3) 4) 5) 6) 7) 8) 9)	Smith, Was.  / THIRD-DOWN PASSING  Player, Team Rodgers, G.B. Cousins, Min. Brees, N.O. Brady, T.B. Ryan, Atl. Jones, NY-G Goff, LA-R Stafford, Det. Bridgewater, Car. Wentz, Phi.	53  LEADER: Att 101 79 75 126 100 102 103 98 90 95	30 Comp 66 56 57 77 65 72 64 58 62 53	56.6  Comp% 65.3 70.9 76.0 61.1 65.0 70.6 62.1 59.2 68.9 55.8	333 Yards 990 709 549 802 705 734 841 847 712 621	YPA 9.80 8.97 7.32 6.37 7.05 7.20 8.17 8.64 7.91 6.54	TD 9 6 5 10 7 4 4 4 2 3	TD% 8.9 7.6 6.7 7.9 7.0 3.9 4.1 2.2 3.2	Int 3 2 1 0 2 2 3 3 3 3	3.8  Int% 3.0 2.5 1.3 0.0 2.0 2.0 2.9 3.1 3.3 2.1	Rating 114.7 113.3 112.6 100.0 95.8 88.7 88.3 86.0 77.6
NFC Rank 1) 2) 3) 4) 5) 6) 7) 8) 9)	Smith, Was.  / THIRD-DOWN PASSING Player, Team Rodgers, G.B. Cousins, Min. Brees, N.O. Brady, T.B. Ryan, Atl. Jones, NY-G Goff, LA-R Stafford, Det. Bridgewater, Car.	53  LEADER: Att 101 79 75 126 100 102 103 98 90	30 Comp 66 56 57 77 65 72 64 58 62	56.6  Comp% 65.3 70.9 76.0 61.1 65.0 70.6 62.1 59.2 68.9	333 Yards 990 709 549 802 705 734 841 847 712	YPA 9.80 8.97 7.32 6.37 7.05 7.20 8.17 8.64 7.91	TD 9 6 5 10 7 4 4 4 2	TD% 8.9 7.6 6.7 7.9 7.0 3.9 3.9 4.1 2.2	Int 3 2 1 0 2 2 3 3 3	3.8  Int% 3.0 2.5 1.3 0.0 2.0 2.0 2.9 3.1 3.3	Rating 114.7 113.3 112.6 106.0 95.8 88.7 88.3 86.0

NFC / LEADING RUSHERS									
	Player, Team	Att	Yards	Avg	Long	TD			
1)	Cook, Min.	219	1130	5.2	70t	13			
2)	Jones, T.B.	162	820	5.1	98t	5			
3)	Drake, Ariz	168	719	4.3	69t	7			
4)	Elliott, Dal.	181	707	3.9	24	5			
5)	K. Murray, Ariz (QB)	97	650	6.7	48	10			
6)	*A. Gibson, Was.	139	645	4.6	40	11			
7)	A. Jones, G.B.	130	624	4.8	75t	6			
8)	Gurley, Atl.	167	610	3.7	35t	9			
9)	Sanders, Phi.	108	600	5.6	74t	3			
10)	Kamara, N.O.	128	585	4.6	49	8			
11)	Montgomery, Chi.	142	575	4.0	57	1			
12)		121	551	4.6	36t	4			
13)		120	510	4.3	40	4			
	Davis, Car.	126		4.0	25	3			
	Peterson, Det.	119	444		27	4			
	J. Williams, G.B.	98		4.2		2			
17)		55	403			1			
18)	, , , , ,	61		6.2		1			
	Brown, LA-R	87		4.3		5			
	Gallman, NY-G	93		4.0		6			
	Carson, Sea.	74		4.9					
	Mostert, S.F.	67	346						
	Edmonds, Ariz	70		4.9		1			
	Mattison, Min.	74		4.6	25	1			
	*Swift, Det.	70		4.7		4			
	Hill, Atl.	73		4.3					
	McKinnon, S.F.	80		3.9		5			
28)	*Akers, LA-R	59		4.8		1			
29)	T. Hill, N.O. (QB)	54	279			5			
30)		56		5.0					
31)	Scott, Phi.	58		4.8					
32)		69	271						
33)	Wentz, Phi. (QB)	49	258						
	Hyde, Sea.	60	226			3			
35)	<b>2</b> ,	59	225			5			
	McKissic, Was.	50		4.5		1			
	Bridgewater, Car. (QB)	37		5.6					
38)		50		4.1		4			
39)	•	47		3.7		1			
40)		59		2.9					
41)	Freeman, NY-G	54		3.2	14	1			
42)	*Hasty, S.F.	39		3.8		1			
43)	= '	29		4.7		0			
	Patterson, Chi. (WR)	43		2.9		0			
45)		27		4.3					
46)	, , ,	20		5.8		2			
		25				1			
47) 40+)	*Dallas, Sea.	30		4.4		2			
		12		3.4		0			
48t) 50)	Trubisky, Chi. (QB)	23	97	8.4		0			
50)	*Dillon, G.B.	23	91	4.2	∠∪	U			

WEEK 12 / THROUGH MONDAY, NOVEMBER 30, 2020

NFC / THIRD-AND-ONE RUSHING	LEADERS		
Rank Player, Team	Att	FD	Pct
1t) Jones, T.B.	6	6	100.0
<pre>1t) T. Hill, N.O.</pre>	5	5	100.0
1t) Murray, N.O.	5	5	100.0
lt) Barber, Was.	4	4	100.0
lt) Kamara, N.O.	4	4	100.0
<pre>1t) Montgomery, Chi.</pre>	4	4	100.0
lt) Armah, Car.	3	3	100.0
1t) Brees, N.O.	3	3	100.0
<pre>1t) McKinnon, S.F.</pre>	3	3	100.0
<pre>1t) McKissic, Was.</pre>	3	3	100.0
11) Drake, Ariz	9	8	88.9
12t) Brown, LA-R	7	6	85.7
12t) J. Williams, G.B.	7	6	85.7
14) Wentz, Phi.	6	5	83.3
15t) Davis, Car.	4	3	75.0
15t) *A. Gibson, Was.	4	3	75.0
15t) Gurley, Atl.	4	3	75.0
15t) Wilson, S.F.	4	3	75.0
19) Elliott, Dal.	11	8	72.7
20t) Cook, Min.	10	6	60.0
20t) Peterson, Det.	5	3	60.0

WEEK 12 / THROUGH MONDAY, NOVEMBER 30, 2020

NFC	/ LEADERS IN RECEPTIONS					
	Player, Team	Rec	Yards	Avq	Long	TD
1)	Hopkins, Ariz	77		12.6		4
2)	Anderson, Car.	75		12.2	75t	2
3)	D. Adams, G.B.	74		12.3		11
	Cooper, Dal.	71		11.9		3
4t)		71		11.7	42	5
6)	Lockett, Sea.	70		11.0		
7)	McLaurin, Was.	69		14.0	68t	3
8)	Kamara, N.O. (RB)	68		9.5	52t	4
9)	Kupp, LA-R	66		11.6		
	Woods, LA-R	61		11.1	56t	5
11)		58		17.9		9
,	Ridley, Atl.	54		14.8		7
	Samuel, Car.	54		9.6		3
14)		53		12.3		
,	*Jefferson, Min.	52		17.7		
	Davis, Car. (RB)	52		6.3	23	2
17)		50		18.5		4
	Thielen, Min.	49		13.2	51	11
	Godwin, T.B.	49		11.5	44	3
		48		12.8	50	
20)		46			26	11
	McKissic, Was. (RB)			7.3	26 44	0
	J. Jones, Atl.	45 45		15.0	51	3
	Hockenson, Det. (TE)			11.8		5
	Gage, Atl.	45		10.5	27	1
	Engram, NY-G (TE)	44		10.8		1
	Schultz, Dal. (TE)	44		9.8	28	3
	M. Jones, Det.	43		11.7	27t	
	Fitzgerald, Ariz	43		7.8	18	0
	Hurst, Atl. (TE)	41		11.2	42t	3
	Shepard, NY-G	41		8.8	29	1
	Ward, Phi.	41		7.2	29t	3
	Edmonds, Ariz (RB)	40		7.8	30	3
33)		39		6.6	19t	2
	D. Slayton, NY-G	38		15.4	41t	
	Reynolds, LA-R	38		12.8	40t	
	Graham, Chi. (TE)	38		8.8	29	5
	Gallup, Dal.	37		14.5	52	1
	Gronkowski, T.B. (TE)	37		13.6	48	4
	Kittle, S.F. (TE)	37		12.8	44t	2
	Tonyan, G.B. (TE)	37		12.4	45	7
	A. Miller, Chi.	37		10.2	34	2
	Sanders, N.O.	36		11.6	44	3
	*Mooney, Chi.	36		10.7	50	2
	*Aiyuk, S.F.	35		12.7	35	3
	Montgomery, Chi. (RB)	35		7.2	28t	2
	Kirk, Ariz	34		14.6		6
	L. Thomas, Was. (TE)	34		9.6	29	4
	Fulgham, Phi.	33		14.2		
	A. Jones, G.B. (RB)	33		7.9		2
	Bourne, S.F.	32		12.9	25	1
50t)	*A. Gibson, Was. (RB)	32	233	7.3	40	0

WEEK 12 / THROUGH MONDAY, NOVEMBER 30, 2020

NFC /	/ RECEIV	ING	YARDAGE	LEADERS
Rank	Player,	Tea	am	

NFC	/ RECEIVING YARDAGE LEADERS					
Rank	Player, Team	Yards	Rec	Avg	Long	TD
1)	Metcalf, Sea.	1039	58	17.9	62	9
2)	Hopkins, Ariz	967	77	12.6	60	4
3)	McLaurin, Was.	963	69	14.0	68t	3
4)	Moore, Car.	924	50	18.5	74t	4
5)	*Jefferson, Min.	918	52	17.7	71t	6
6)	Anderson, Car.	912	75	12.2	75t	2
7)	D. Adams, G.B.	908		12.3	49	11
8)	Cooper, Dal.	848		11.9	58	3
9)	Robinson, Chi.	829	71	11.7	42	5
10)	Ridley, Atl.	797		14.8	63	7
	Lockett, Sea.	771	70	11.0	47t	8
12)	Kupp, LA-R	763	66	11.6	55t	2
13)	Woods, LA-R	679	61	11.1	56t	5
14)	J. Jones, Atl.	677		15.0	44	3
15)	*Lamb, Dal.	650		12.3	43t	4
,	Kamara, N.O. (RB)	646		9.5	52t	4
	Thielen, Min.	646		13.2	51	11
18)	M. Evans, T.B.	613	48	12.8	50	11
19)	D. Slayton, NY-G	584		15.4	41t	3
20)	Godwin, T.B.	562		11.5	44	3
21)	Gallup, Dal.	538		14.5	52	1
22)	Hockenson, Det. (TE)	530		11.8	51	5
23)	Valdes-Scantling, G.B.	518		20.7	78t	4
24)	Samuel, Car.	517		9.6	35	3
25)	Gronkowski, T.B. (TE)	505		13.6	48	4
26)	M. Jones, Det.	503		11.7	27t	5
27)	Kirk, Ariz	496		14.6	80t	6
28)	Reynolds, LA-R	488		12.8	40t	2
29)	Engram, NY-G (TE)	476		10.8	53	1
30)	Kittle, S.F. (TE)	474		12.8	44t	2
31)	Gage, Atl.	471		10.5	27	1
32)	Fulgham, Phi.	467		14.2	42t	4
33)	Hurst, Atl. (TE)	459		11.2	42t	3
34)	Tonyan, G.B. (TE)	458		12.4	45	7
35)	*Aiyuk, S.F.	446		12.7	35	3
36)	Schultz, Dal. (TE)	432		9.8	28	3
37)	Sanders, N.O.	417		11.6	44	3
38)	S. Miller, T.B.	414		15.3	47	2
39)	Bourne, S.F.	412		12.9	25	1
40)	Amendola, Det.	411		14.7	50	0
41)	*Mooney, Chi.	385		10.7	50	2
42)	A. Miller, Chi.	377		10.2	34	2
43)	Shepard, NY-G	359		8.8	29	1
44)	Rodgers, Phi. (TE)	345		14.4	33t	2
	Goedert, Phi. (TE)	338		11.3		3
	Golladay, Det.	338		16.9	48	2
	McKissic, Was. (RB)	338	46		26	0
48)	Fitzgerald, Ariz	336	43		18	0
	Graham, Chi. (TE)	334		8.8	29	5
	Rudolph, Min. (TE)	334		11.9		1
	(12)	221				_

WEEK 12 / THROUGH MONDAY, NOVEMBER 30, 2020

NFC /	THIRD-DOWN RECEIVING LEAD	DERS				
Rank	Player, Team	Rec	Yards	Avg L	ong I	'D
1)	Samuel, Car.	25	282	11.3	24	1
2)	D. Adams, G.B.	23		13.7	49	4
3)	*Lamb, Dal.	19	226	11.9	37	1
4)	Gage, Atl.	18	197	10.9	27	0
	*Jefferson, Min.	16	288	18.0		1
	Engram, NY-G (TE)	16	207	12.9		0
7±)	Kupp, LA-R	15	289	19.3	55t	
	Hopkins, Ariz	15				2
	Ridley, Atl.	15	183	12.2		3
7±)	Tate, NY-G					0
	Godwin, T.B.	14	150 195	13.9		1
	Woods, LA-R	1/	1/12	10.5		2
	Ward, Phi.	1/	142 130	0.1	29t	1
		1.4	115	9.3	26	0
	McKissic, Was. (RB)	14	115 102	0.4	20	
	Kamara, N.O. (RB)	14	102	1.3	21	1
	Moore, Car.	13	220 164	16.9		1
	McLaurin, Was.	13	164			0
	Hockenson, Det. (TE)	13 13	157	12.1	35	0
	A. Miller, Chi.	13	136	10.5		
	M. Evans, T.B.	13	122	9.4 6.8	22	4
	Shepard, NY-G	13		6.8		1
22t)	Smith, N.O.	12 12	162	13.5	29	1
	Thielen, Min.	12	132	11.0	35	3
22t)	Anderson, Car.	12	132 127 82 220	10.6	41t	1
22t)	Fitzgerald, Ariz	12	82	6.8	11	0
26t)	Amendola, Det.	11	220 165	20.0	50	0
26t)	Metcalf, Sea.	11	165	15.0	52	1
26t)	Bourne, S.F.	11	123	11.2	20	0
26t)	Lockett, Sea.	11	88	8.0	16	0
30t)	Fulgham, Phi.	10	117	11.7	31	2
	Sanders, N.O.	T 0	102	10.2	25	1
30t)	D. Lewis, NY-G (RB)	10	73	7.3	17	1
	Valdes-Scantling, G.B.	9		22.9	47	1
	Reynolds, LA-R	9	116			0
33t)	Cook, N.O. (TE)	9	113	12.6	41t	2
33t)	Everett, LA-R (TE)	9	91	10.1	23	0
	Cooper, Dal.	9	84	9.3	32	1
38t)	Kittle, S.F. (TE)	8	124	15.5	38	1
38t)	Tonyan, G.B. (TE)	8	115			2
38t)	Cook, Min. (RB)	8	113	14.1	50t	1
38t)	Zaccheaus, Atl.	8	109	13.6	51t	1
	M. Jones, Det.	8	107	13.4	27t	2
	*Aiyuk, S.F.	8	93	11.6		2
	Robinson, Chi.	8	85	10.6		0
	Schultz, Dal. (TE)	8	84			
	Reed, S.F. (TE)	8		8.1		2
	Brown, LA-R (RB)	8	57	7.1	11	0
38t)	Edmonds, Ariz (RB)	8	54	6.8	18	1
	Patterson, Chi.	8	47	5.9	9	0
	Golladay, Det.	7	124	17.7	36	1
	D. Slayton, NY-G	7	120	17.1	39	2
	Gronkowski, T.B. (TE)	7	76	10.9	22	1
	Brate, T.B. (TE)	7	73	10.4	20	2
	Graham, Chi. (TE)	7	72	10.3	29	2
	Gallup, Dal.	7	69	9.9	20	0
	L. Thomas, Was. (TE)	7	68	9.7	15t	2
	Brown, T.B.	7	64	9.1	25	0
	Beebe, Min.	7	62	8.9	16	0
	Dav. Moore, Sea.	7	61	8.7	18	1
	Inman, Was.	7	58	8.3	14	1
	Ertz, Phi. (TE)	7	56	8.0	11	0
	McCoy, T.B. (RB)	7	53	7.6	15	0
50t)		7	35	5.0	10	1
500/		,	55	5.0		_

WEEK 12 / THROUGH MONDAY, NOVEMBER 30, 2020

NFC / LEADING SCORERS, NONKICKERS								
Rank Player, Team	TD	Rush	Rec	Ret	X2	Pts		
1) Cook, Min. (RB)	14	13	1	0	3	90		
2) Kamara, N.O. (RB)	12	8	4	0	0	72		
3) Thielen, Min. (WR)	11	0	11	0	1	68		
4t) D. Adams, G.B. (WR)	11	0	11	0	0	66		
4t) M. Evans, T.B. (WR)	11	0	11	0	0	66		
4t) *A. Gibson, Was. (RB)	11	11	0	0	0	66		
7) K. Murray, Ariz (QB)	10	10	0	0	0	60		
8t) Gurley, Atl. (RB)	9	9	0	0	0	54		
8t) Metcalf, Sea. (WR)	9	0	9	0	0	54		
10t) A. Jones, G.B. (RB)	8	6	2	0	0	48		
10t) Lockett, Sea. (WR)	8	0	8	0	0	48		
12t) Elliott, Dal. (RB)	7	5	2	0	1	44		
12t) Ridley, Atl. (WR)	7	0	7	0	1	44		
14t) Carson, Sea. (RB)	7	4	3	0	0	42		
14t) Drake, Ariz (RB)	7	7	0	0	0	42		
14t) Tonyan, G.B. (TE)	7	0	7	0	0	42		
14t) Woods, LA-R (WR)	7	2	5	0	0	42		
18) *Jefferson, Min. (WR)	6	0	6	0	1	38		
19t) Gallman, NY-G (RB)	6	6	0	0	0	36		
19t) T. Hill, N.O. (QB)	6	5	1	0	0	36		
19t) Jones, T.B. (RB)	6	5	1	0	0	36		
19t) Kirk, Ariz (WR)	6	0	6	0	0	36		
19t) McCaffrey, Car. (RB)	6	5	1	0	0	36		
19t) McKinnon, S.F. (RB)	6	5	1	0	0	36		
19t) *Swift, Det. (RB)	6	4	2	0	0	36		
26) Hockenson, Det. (TE)	5	0	5	0	1	32		
27t) *Aiyuk, S.F. (WR)	5	2	3	0	0	30		
27t) Brown, LA-R (RB)	5	5	0	0	0	30		
27t) Davis, Car. (RB)	5	3	2	0	0	30		
27t) Graham, Chi. (TE)	5	0	5	0	0	30		
27t) Henderson, LA-R (RB)	5	4	1	0	0	30		
27t) M. Jones, Det. (WR)	5	0	5	0	0	30		
27t) Dav. Moore, Sea. (WR)	5	0	5	0	0	30		
27t) Robinson, Chi. (WR)	5	0	5	0	0	30		
27t) Samuel, Car. (WR)	5	2	3	0	0	30		
27t) Wentz, Phi. (QB)	5	5	0	0	0	30		
27t) Wilson, S.F. (RB)	5	4	1	0	0	30		
38t) *Lamb, Dal. (WR)	4	0	4	0	1	26		
38t) Prescott, Dal. (QB)	4	3	1	0	1	26		
40t) Cook, N.O. (TE)	4	0	4	0	0	24		
40t) Edmonds, Ariz (RB)	4	1	3	0	0	24		
40t) Fulgham, Phi. (WR)	4	0	4	0	0	24		
40t) Gronkowski, T.B. (TE)	4	0	4	0	0	24		
40t) Hopkins, Ariz (WR)	4	0	4	0	0	24		
40t) Howard, MiaPhi. (RB)	4	4	0	0	0	24		
40t) Moore, Car. (WR)	4	0	4	0	0	24		
40t) Murray, N.O. (RB)	4	4	0	0	0	24		
40t) Peterson, Det. (RB)	4	4	0	0	0	24		
40t) L. Thomas, Was. (TE)	4	0	4	0	0	24		
40t) Valdes-Scantling, G.B. (	WR) 4	0	4	0	0	24		

-1 -					
Player, Team	PAT	FG	Pct	Long	Pts
Koo, Atl.	22/25	29/30	.967	54	109
Succop, T.B.	36/38	22/24	.917	50	102
Lutz, N.O.	38/38	20/22	.909	53	98
Slye, Car.	26/28	24/31	.774	56	98
Gano, NY-G	17/17	25/26	.962	55	92
Myers, Sea.	38/40	15/15	1.000	61	83
Z. Gonzalez, Ariz	34/35	16/21	.762	56	82
Zuerlein, Dal.	18/21	21/24	.875	59	81
Prater, Det.	26/26	18/25	.720	59	80
Crosby, G.B.	40/42	13/13	1.000	53	79
Gould, S.F.	27/28	16/18	.889	52	75
Santos, Chi.	20/20	18/20	.900	55	74
Hopkins, Was.	23/24	16/22	.727	50	71
Bailey, Min.	26/27	10/12	.833	53	56
Elliott, Phi.	14/15	11/15	.733	54	47
Gay, IndLA-R	5/5	4/5	.800	48	17
Forbath, CarChiLA-R	4/5	2/ 3	.667	23	10
Fry, Atl.	1/ 2	1/ 1	1.000	23	4
	Santos, Chi. Hopkins, Was. Bailey, Min. Elliott, Phi.	Koo, Atl.       22/25         Succop, T.B.       36/38         Lutz, N.O.       38/38         Slye, Car.       26/28         Gano, NY-G       17/17         Myers, Sea.       38/40         Z. Gonzalez, Ariz       34/35         Zuerlein, Dal.       18/21         Prater, Det.       26/26         Crosby, G.B.       40/42         Gould, S.F.       27/28         Santos, Chi.       20/20         Hopkins, Was.       23/24         Bailey, Min.       26/27         Elliott, Phi.       14/15         Gay, IndLA-R       5/5         Forbath, CarChiLA-R       4/5	Koo, Atl.       22/25       29/30         Succop, T.B.       36/38       22/24         Lutz, N.O.       38/38       20/22         Slye, Car.       26/28       24/31         Gano, NY-G       17/17       25/26         Myers, Sea.       38/40       15/15         Z. Gonzalez, Ariz       34/35       16/21         Zuerlein, Dal.       18/21       21/24         Prater, Det.       26/26       18/25         Crosby, G.B.       40/42       13/13         Gould, S.F.       27/28       16/18         Santos, Chi.       20/20       18/20         Hopkins, Was.       23/24       16/22         Bailey, Min.       26/27       10/12         Elliott, Phi.       14/15       11/15         Gay, IndLA-R       5/5       4/5         Forbath, CarChiLA-R       4/5       2/3	Koo, Atl.       22/25       29/30       .967         Succop, T.B.       36/38       22/24       .917         Lutz, N.O.       38/38       20/22       .909         Slye, Car.       26/28       24/31       .774         Gano, NY-G       17/17       25/26       .962         Myers, Sea.       38/40       15/15       1.000         Z. Gonzalez, Ariz       34/35       16/21       .762         Zuerlein, Dal.       18/21       21/24       .875         Prater, Det.       26/26       18/25       .720         Crosby, G.B.       40/42       13/13       1.000         Gould, S.F.       27/28       16/18       .889         Santos, Chi.       20/20       18/20       .900         Hopkins, Was.       23/24       16/22       .727         Bailey, Min.       26/27       10/12       .833         Elliott, Phi.       14/15       11/15       .733         Gay, IndLA-R       5/5       4/5       .800         Forbath, CarChiLA-R       4/5       2/3       .667	Koo, Atl.       22/25 29/30 .967       54         Succop, T.B.       36/38 22/24 .917       50         Lutz, N.O.       38/38 20/22 .909       53         Slye, Car.       26/28 24/31 .774       56         Gano, NY-G       17/17 25/26 .962       55         Myers, Sea.       38/40 15/15 1.000       61         Z. Gonzalez, Ariz       34/35 16/21 .762       56         Zuerlein, Dal.       18/21 21/24 .875       59         Prater, Det.       26/26 18/25 .720       59         Crosby, G.B.       40/42 13/13 1.000       53         Gould, S.F.       27/28 16/18 .889       52         Santos, Chi.       20/20 18/20 .900       55         Hopkins, Was.       23/24 16/22 .727       50         Bailey, Min.       26/27 10/12 .833       53         Elliott, Phi.       14/15 11/15 .733       54         Gay, IndLA-R       5/5 4/5 .800       48         Forbath, CarChiLA-R       4/5 2/3 .667       23

#### NFC / TOUCHBACKS ON KICKOFFS

111 0 /	100CHDACKD ON KICKOITD	
Rank	Player, Team	ТВ
1)	Pinion, T.B.	62
2)	Slye, Car.	56
3t)	Hopkins, Was.	45
3t)	Lutz, N.O.	45
5)	Zuerlein, Dal.	39
6)	Myers, Sea.	37
7t)	Bailey, Min.	36
7t)	Crosby, G.B.	36
9)	Z. Gonzalez, Ariz	34
10)	Elliott, Phi.	32
11t)	Santos, Chi.	28
11t)	Wishnowsky, S.F.	28
13)	Gano, NY-G	24
14)	Koo, Atl.	22
15)	Fox, Det.	16
16)	Gay, IndLA-R	9
17)	*Hofrichter, Atl.	8
18t)	Forbath, CarChiLA-R	4
18t)	J. Scott, G.B.	4
20)	Fry, Atl.	2
21)	Gould, S.F.	1

WEEK 12 / THROUGH MONDAY, NOVEMBER 30, 2020

## NFC / MOST YARDS FROM SCRIMMAGE

NFC	/ MOST YARDS FROM SCRIMMAG	<u> </u>			_			_		
_			Total			shing	-		eivir	_
	Player, Team		Att+Rec		Yards			Yards		Avg
1)	Cook, Min. (RB)	1385	248		1130		5.2	255	29	8.8
2)	Kamara, N.O. (RB)	1231				128	4.6	646	68	9.5
3)	Metcalf, Sea. (WR)	1039		17.9	0	0		1039		17.9
4)	McLaurin, Was. (WR)	993		14.0	30		15.0	963		14.0
5)	Jones, T.B. (RB)	981		5.2		162	5.1	161	27	6.0
6)	Hopkins, Ariz (WR)	967		12.6	0	0		967		12.6
7)	Elliott, Dal. (RB)	963		4.4		181	3.9	256	39	6.6
8)	Moore, Car. (WR)	945		18.5	21		21.0	924		18.5
9)	*Jefferson, Min. (WR)	918		17.7	0	0		918		17.7
10)	Anderson, Car. (WR)	915		12.0	3	1	3.0	912		12.2
11)	D. Adams, G.B. (WR)	908		12.3	0	0	4.0	908		12.3
12)	A. Jones, G.B. (RB)	885	163			130	4.8	261	33	7.9
13)	*A. Gibson, Was. (RB)	878		5.1		139	4.6	233	32	7.3
14)	Cooper, Dal. (WR)	859		11.6	11	3	3.7	848		11.9
15)	Davis, Car. (RB)	833		4.7		126	4.0	329	52	6.3
16)	Robinson, Chi. (WR)	828		11.5	-1		-1.0	829		11.7
17)	Montgomery, Chi. (RB)	827		4.7		142	4.0	252	35	7.2
18)	Ridley, Atl. (WR)	811		14.2	14	3	4.7	797		14.8
19)	Drake, Ariz (RB)	803		4.4		168	4.3	84	15	5.6
20)	Kupp, LA-R (WR)	796		11.4	33	4	8.3	763		11.6
21)	Woods, LA-R (WR)	794		9.8	115	20	5.8	679		11.1
22)	Lockett, Sea. (WR)	771		11.0	0	0		771		11.0
23)	Sanders, Phi. (RB)	723		5.7		108	5.6	123	19	6.5
24)	*Lamb, Dal. (WR)	695		11.6	45	7	6.4	650		12.3
25)	Gurley, Atl. (RB)	692		3.8		167	3.7	82	16	5.1
26)	Murray, N.O. (RB)	683		5.0		121	4.6	132	15	8.8
27)	J. Jones, Atl. (WR)	677		15.0	0	0		677		15.0
28)	Thielen, Min. (WR)	661		12.7	15	3	5.0	646		13.2
29)	Edmonds, Ariz (RB)	655		6.0	344	70	4.9	311	40	7.8
30)	K. Murray, Ariz (QB)	650			650	97	6.7	0	0	
31)	Henderson, LA-R (RB)	639				120	4.3	129	13	9.9
32)	Samuel, Car. (WR)	634			117	27	4.3	517	54	9.6
33)	J. Williams, G.B. (RB)	621		5.0	409	98	4.2	212	27	7.9
34)	M. Evans, T.B. (WR)	613		12.8	0	0		613		12.8
35)	*Swift, Det. (RB)	606		6.0	331	70	4.7	275	31	8.9
36)	D. Slayton, NY-G (WR)	583		14.6	-1		-0.5	584		15.4
37)	Godwin, T.B. (WR)	562		11.5	0	0	4 5	562		11.5
38)	McKissic, Was. (RB)	561		5.8	223	50	4.5	338	46	7.3
39)	Gallup, Dal. (WR)	538		14.5	0	0		538		14.5
40)	Valdes-Scantling, G.B. (W			19.7	13	2	6.5	518		20.7
41)	Hockenson, Det. (TE)	530		11.8	0	0		530		11.8
42)	Carson, Sea. (RB)	529	98	5.4	364	74	4.9	165	24	6.9
43)	Peterson, Det. (RB)	522		4.0		119	3.7	78	11	7.1
44)	McKinnon, S.F. (RB)	512			315	80	3.9	197	27	7.3
45)	*Aiyuk, S.F. (WR)	507		12.7	61		12.2	446		12.7
46)	Gronkowski, T.B. (TE)	505		13.6	0	0		505		13.6
47)	M. Jones, Det. (WR)	503		11.7	0	0		503		11.7
48)	Kirk, Ariz (WR)	499		13.9	3	2	1.5	496		14.6
49)	Engram, NY-G (TE)	497		10.1	21	5	4.2	476		10.8
50)	Mostert, S.F. (RB)	496	80	6.2	346	67	5.2	150	⊥3	11.5

WEEK 12 / THROUGH MONDAY, NOVEMBER 30, 2020

NFC	/ LEADERS IN FIRST DOWNS			
Rank	Player, Team	Rush	Rec	Tot
1)	Cook, Min. (RB)	62	12	74
2)	Kamara, N.O. (RB)	41	29	70
3)	Elliott, Dal. (RB)	47	15	62
4)	Hopkins, Ariz (WR)	0	52	52
5)	D. Adams, G.B. (WR)	0	48	48
6t)	Drake, Ariz (RB)	43	3	46
6t)	Montgomery, Chi. (RB)	32	14	46
8t)	McLaurin, Was. (WR)	2	43	45
8t)	Montgomery, Chi. (RB) McLaurin, Was. (WR) Metcalf, Sea. (WR)	0	45	45
10t)	Davis, Car. (RB)	29	15	44
	A. Jones, G.B. (RB)	32		44
	Moore, Car. (WR)	1	42	43
	Cooper, Dal. (WR)	0	42	42
	*A. Gibson, Was. (RB)	33	9	42
13t)	Henderson, LA-R (RB)	35	7	42
13t)	Jones, T.B. (RB)	40	2	42
	Ridley, Atl. (WR)	1	41	42
13t)	Robinson, Chi. (WR)	0	42	42
19)	K. Murray, Ariz (QB)	41		41
20t)	Anderson, Car. (WR)	0	40	40
20t)	Lockett, Sea. (WR)	0	40	40
	Gurley, Atl. (RB)	36	3	39
	Woods, LA-R (WR)	8	31	39
24)	M. Evans, T.B. (WR)	0	38	38
	*Jefferson, Min. (WR)	0	37	37
	Edmonds, Ariz (RB)	18	18	36
	Sanders, Phi. (RB)	30	6	36
	Kupp, LA-R (WR)	3	32	35
	McKissic, Was. (RB)	17	18	35
	Thielen, Min. (WR)	0	35	
	Brown, LA-R (RB)	26	8	34
	*Lamb, Dal. (WR)	2	32	34
	Murray, N.O. (RB)	29	5	34
	J. Williams, G.B. (RB)	24	10	34
35)		7 22	26	33 31
	Carson, Sea. (RB)	0	9 21	31
	J. Jones, Atl. (WR)	0	31	30
	Gage, Atl. (WR)	0	30 30	30
	D. Slayton, NY-G (WR) *Swift, Det. (RB)	19	11	30
	Hockenson, Det. (TE)	0	29	
	M. Jones, Det. (WR)	0	29	29
	Godwin, T.B. (WR)	0	28	28
	Peterson, Det. (RB)	25	3	28
	*Aiyuk, S.F. (WR)	2		27
	Gallman, NY-G (RB)	24		27
	Hurst, Atl. (TE)	0		27
	Kirk, Ariz (WR)	1		26
	Kittle, S.F. (TE)	1	25	26
	Graham, Chi. (TE)	0	25	25
	McKinnon, S.F. (RB)	16	9	25
	Reynolds, LA-R (WR)	0	25	
/	-1 ( /	Ü		

### NFC / LEADING PUNTERS

										Opp	Ret	In	Net
Rank	Player, Team	No	Yards	Lg	Avg	TB	Blk	Dwn	OB	Ret	Yds	20	Avg
1)	Fox, Det.	42	2112	67	50.3	6	0	7	3	12	69	19	45.8
2)	M. Dickson, Sea.	40	1991	67	49.8	4	0	7	1	18	142	20	44.2
3)	Johnston, Phi.	50	2443	66	48.9	4	0	3	2	34	242	16	42.4
4)	Way, Was.	45	2187	61	48.6	2	0	8	0	23	129	17	44.8
5)	Wishnowsky, S.F.	41	1984	60	48.4	6	1	3	1	16	85	15	42.4
6)	Hekker, LA-R	48	2237	63	46.6	5	0	8	7	14	217	25	40.0
7)	O'Donnell, Chi.	50	2325	64	46.5	4	0	8	1	21	260	21	39.7
8)	Pinion, T.B.	44	1994	62	45.3	2	0	4	8	18	139	14	41.3
9)	Colquitt, Min.	36	1625	59	45.1	2	2	4	0	24	264	6	34.8
10)	J. Scott, G.B.	32	1435	62	44.8	2	1	4	8	13	198	10	36.3
11)	Dixon, NY-G	41	1824	71	44.5	2	0	12	0	13	103	23	41.0
12)	Lee, Ariz	36	1582	58	43.9	1	0	6	0	18	179	11	38.4
13)	Morstead, N.O.	40	1677	57	41.9	1	0	5	2	10	32	17	40.6
14)	*Hofrichter, Atl.	38	1571	56	41.3	2	0	3	4	13	72	9	38.4

### NFC / LEADING PUNTERS, NET AVERAGE

										Opp	Ret	In	Net
Rank	Player, Team	No	Yards	Lg	Avg	TB	Blk	Dwn	OB	Ret	Yds	20	Avg
1)	Fox, Det.	42	2112	67	50.3	6	0	7	3	12	69	19	45.8
2)	Way, Was.	45	2187	61	48.6	2	0	8	0	23	129	17	44.8
3)	M. Dickson, Sea.	40	1991	67	49.8	4	0	7	1	18	142	20	44.2
4)	Johnston, Phi.	50	2443	66	48.9	4	0	3	2	34	242	16	42.4
5)	Wishnowsky, S.F.	41	1984	60	48.4	6	1	3	1	16	85	15	42.4
6)	Pinion, T.B.	44	1994	62	45.3	2	0	4	8	18	139	14	41.3
7)	Dixon, NY-G	41	1824	71	44.5	2	0	12	0	13	103	23	41.0
8)	Morstead, N.O.	40	1677	57	41.9	1	0	5	2	10	32	17	40.6
9)	Hekker, LA-R	48	2237	63	46.6	5	0	8	7	14	217	25	40.0
10)	O'Donnell, Chi.	50	2325	64	46.5	4	0	8	1	21	260	21	39.7
11)	Lee, Ariz	36	1582	58	43.9	1	0	6	0	18	179	11	38.4
12)	*Hofrichter, Atl.	38	1571	56	41.3	2	0	3	4	13	72	9	38.4
13)	J. Scott, G.B.	32	1435	62	44.8	2	1	4	8	13	198	10	36.3
14)	Colquitt, Min.	36	1625	59	45.1	2	2	4	0	24	264	6	34.8

### NFC / PUNT RETURN LEADERS

a Avg Long TD
7 12.2 42 0
2 8.4 27 0
7 7.1 22 0
0 6.6 14 0
6.0 19 0
1 5.3 15 0
3.9 23 0
07 52 07 99 96

## NFC / KICKOFF RETURN LEADERS

Rank	Player, Team	Ret	Yards	Avg	Long	TD
1)	Patterson, Chi.	28	828	29.6	104t	1
2)	D. Harris, N.O.	16	436	27.3	75	0
3)	Agnew, Det.	15	384	25.6	35	0
4)	Cooper, Car.	18	430	23.9	38	0
5)	Pollard, Dal.	22	482	21.9	67	0
6)	D. Johnson, Was.	19	415	21.8	46	0
7)	Edmonds, Ariz	16	341	21.3	42	0
8)	Scott, Phi.	16	322	20.1	40	0
9)	Powell, Atl.	16	321	20.1	29	0

WEEK 12 / THROUGH MONDAY, NOVEMBER 30, 2020

## NFC / LEADERS IN INTERCEPTIONS

NFC / LEADERS IN INTERCEPTIONS					
Rank Player, Team	Int	Yards	Avg	Long	TD
1t) C. Davis, T.B.	4	42	10.5	34	0
lt) D. Williams, LA-R	4	21	5.3	19	0
<pre>1t) Fuller, Was.</pre>	4	0	0.0	0	0
4t) Jackson, Car.	3	110	36.7	66	0
4t) J. Jenkins, N.O.	3	53	17.7	36t	1
4t) *Fuller, LA-R	3	45	15.0	37	0
4t) M. Williams, N.O.	3	37	12.3	20	0
4t) H. Smith, Min.	3	24	8.0	16	0
4t) Wilson, Min.	3	23	7.7	16	0
4t) Bradberry, NY-G	3	19	6.3	19	0
4t) Kirkpatrick, Ariz	3	13	4.3	13	0
4t) P. Peterson, Ariz	3	7	2.3	7	0
4t) Diggs, Sea.	3	0	0.0	0	0
4t) Kendricks, Min.	3	0	0.0	0	0
15t) Baker, Ariz	2	90	45.0	90	0
15t) D. Jones, Atl.	2	84	42.0	67t	1
15t) Edwards, T.B.	2	67	33.5	37	0
15t) *Diggs, Dal.	2	33	16.5	33	0
15t) Wreh-Wilson, Atl.	2	26	13.0	23	0
15t) Harmon, Det.	2	22	11.0	21	0
15t) Shaqui. Griffin, Sea.	2	20	10.0	16	0
15t) Pierre-Paul, T.B.	2	15	7.5	15	0
15t) Ta. Gipson, Chi.	2	10	5.0	9	0
15t) M. Jenkins, N.O.	2	10	5.0	9	0
15t) Ja. Taylor, S.F.	2	8	4.0	8	0
15t) Warner, S.F.	2	3	1.5	3	0
15t) Whitehead, T.B.	2	2	1.0	2	0
15t) Neal, Sea.	2	1	0.5	1	0
15t) Moreau, Was.	2	0	0.0	0	0
15t) Robinson, N.O.	2	0	0.0	0	0
15t) Savage, G.B.	2	0	0.0	0	0

NFC	/ LEADERS IN SACKS	
Rank	Player, Team	Sacks
1)	Donald, LA-R (DE)	10.0
2)	Hendrickson, N.O. (DE)	9.5
3 )	7 Smith GR (LR)	9 0
3) 4)	Pierre-Paul, T.B. (LB)	8.5
5)	Hyder, S.F. (DE)	7.5
6t)	Floyd, LA-R (LB)	7.0
6t)	Graham, Phi. (DE)	7.0
8t)	Adams, Sea. (DB)	6.5
8t)	Pierre-Paul, T.B. (LB) Hyder, S.F. (DE) Floyd, LA-R (LB) Graham, Phi. (DE) Adams, Sea. (DB) Jordan, N.O. (DE)	6.5
8t)	Jordan, N.O. (DE) K. Mack, Chi. (LB)	6.5
11t)	Barrett, T.B. (LB)	6.0
11t)	Burns, Car. (DE)	6.0
11t)	R. Okwara, Det. (DE)	6.0
11t)	Sweat, Was. (DE)	6.0
11t)	L. Williams, NY-G (DE)	6.0
16t)	Barnett, Phi. (DE)	5.5
16t)	Cox, Phi. (DT)	5.5
16t)	Kerrigan, Was. (DE)	5.5
19t)		
	Onyemata, N.O. (DT)	5.0
19t)	Reddick, Ariz (LB)	5.0
19t)	Settle, Was. (DT)	5.0
	A. Smith, Dal. (DE)	5.0
	White, T.B. (LB)	5.0
	Lawrence, Dal. (DE)	4.5
	*Young, Was. (DE)	4.5
27t)	Davis, N.O. (LB)	4.0
27t)	Griffen, DalDet. (DE)	4.0
27t)	Suh, T.B. (DE)	4.0
27t)	Sweat, Phi. (DE)	4.0
31t)	Hicks, Chi. (DE)	3.5
31t)	D. Jones, Atl. (LB)	3.5
31t)	Obada, Car. (DE)	3.5
31t)	J. Reed, Sea. (DT)	3.5
35t)	Brockers, LA-R (DE)	3.0
	Fackrell, NY-G (LB)	3.0
35t)	Fox, LA-R (DE)	3.0
35t)		3.0
35t)	Haynes, Car. (DE)	3.0
35t)	Jarrett, Atl. (DT)	3.0
	Lawrence, NY-G (DT)	3.0
35t)	Mayowa, Sea. (DE)	3.0
35t)	Reeder, LA-R (LB)	3.0
35t)	Wagner, Sea. (LB)	3.0
	Wilson, Min. (LB)	3.0
	*Wonnum, Min. (DE)	3.0
47t)	Gary, G.B. (LB)	2.5
	Golden, NY-G-Ariz (LB)	
47t)	Odenigbo, Min. (DE)	2.5
47t)	P. Smith, G.B. (LB)	2.5
47t)	D. Wilson, Dal. (DB)	2.5

WEEK	12 / IHROUGH MONDAI, NOVI	EMBER 30,	2020			
	/ FUMBLE RECOVERIES	mat Dag	0660		o e D o o	
1)	Player, Team Wentz, Phi.	TotRec 4	OLIKE	4	Jerked O	
2t)	Brady, T.B.	3		3	C	
2t)	T. Hill, N.O.	3		3	C	
2t)	Tuioti-Mariner, Atl.	3		1	2	
5t)	Boston, Car.	2		0	2	
5t)	Brees, N.O.	2		2	C	)
5t)	*Callaway, N.O.	2		0	2	)
5t)	*Chinn, Car.	2		0	2	2
5t)	David, T.B.	2		0	2	2
5t)	Elliott, Dal.	2		2	C	)
5t)	Floyd, LA-R	2		0	2	
5t)	Foles, Chi.	2		2	C	
5t)	Gray, N.O.	2		2	C	
	M. Harris, S.F.	2		0	2	
5t)	*Hartsfield, Car.	2		0	2	
5t)	Haynes, Car.	2		0	2	
	Hill, LA-R	2 2		0	2	
5t)	*Hurts, Phi.	2		2	0	
5t) 5t)	Jones, NY-G Kamara, N.O.	2		2	C	
5t)	Kelce, Phi.	2		2	C	
5t)	McLeod, Phi.	2		0	2	
5t)	*Metellus, Min.	2		1	1	
5t)	A. Miller, Chi.	2		2	C	
5t)	Dav. Moore, Sea.	2		2	C	
5t)	Reynolds, LA-R	2		2	C	
5t)	S. Sims, Was.	2		2	C	
5t)	Smith, N.O.	2		2	C	
5t)	Z. Smith, G.B.	2		0	2	2
5t)	Trubisky, Chi.	2		2	C	)
5t)	D. Wilson, Dal.	2		0	2	2
5t)	Wilson, Min.	2		0	2	2
5t)	*Wright, Was.	2		2	C	)
5t)	Wright, Sea.	2		0	2	2
1) 2t) 2t) 4t) 4t) 4t) 4t) 4t) 4t) 4t)	Wentz, Phi. Brady, T.B. T. Hill, N.O. Brees, N.O. Elliott, Dal. Foles, Chi. Gray, N.O. *Hurts, Phi. Jones, NY-G Kamara, N.O. Kelce, Phi.	4 3 2 2 2 2 2 2 2 2 2 2	0 0 0 0 0 0 0 0 0 0 0 0 0 0 0 0	.0	0 0 0 0 0 0 0	0 0 0 0 0 0 0 0 0
4t)	A. Miller, Chi.	2	0 0	.0	0	0
4t)	Dav. Moore, Sea.	2		.0	0	0
4t)	S. Sims, Was.	2		.0	0	0
4t)	Smith, N.O.	2		.0	0	0
4t)	Trubisky, Chi.	2		. 0	0	0
4t)	*Wright, Was.	2		.0	0	0
4t)	Reynolds, LA-R	2	-2 -1	. 0	8	0
NFC	/ DEFENSIVE FUMBLE RECOVER	RIES				
Rank	Player, Team	Ret Ya	rds A	vg	Long	TD
1t)	McLeod, Phi.	2	50 25		53t	1
1t)	*Chinn, Car.	2	45 22		28t	2
1t)	Hill, LA-R	2	20 10		20t	1
1t)	Wilson, Min.	2		. 5	4	0
1t)	Haynes, Car.	2		. 5	1	0
1t)	Tuioti-Mariner, Atl.	2		.5	1	0
1t)	Boston, Car.	2 2		.0	0	0
1t) 1t)	*Callaway, N.O. David, T.B.	2		.0	0	0
1t)	Floyd, LA-R	2		.0	0	0
1t)	M. Harris, S.F.	2		.0	0	0
	*Hartsfield, Car.	2		.0	0	0
1t)	Z. Smith, G.B.	2		.0	0	0
1t)	D. Wilson, Dal.	2		.0	0	0
1t)	Wright, Sea.	2	0 0	.0	0	0

WEEK 12 / THROUGH MONDA	Y, NOVE		30, 2	020					
NFL / LEADING PASSERS			Pct		Avg	Pct		Dat	Rating
Player, Team	Δ++	Comp	Comp	Yds	Gain TD	TD Long	Int		Points
Rodgers, G.B.	381	_	68.5		8.14 33	8.7 78t			117.6
	423		68.8		8.27 30	7.1 75t			115.5
Mahomes, K.C.			68.9						
Watson, Hou.	363				8.82 24	6.6 77t			112.5
Wilson, Sea.	393		70.7		8.18 31	7.9 62	10		110.8
Brees, N.O.	298		73.5		7.37 18	6.0 52t			110.0
Tannehill, Ten.	334		65.0		7.81 23	6.9 73t			106.7
Carr, L.V.	348		69.3		7.60 19	5.5 72t		1.1	104.9
Cousins, Min.	320	218	68.1	2768	8.65 23	7.2 71t	. 11	3.4	104.5
J. Allen, Buf.	388	267	68.8	3028	7.80 22	5.7 49	8	2.1	102.3
Roethlisberger, Pit.	380	255	67.1	2534	6.67 24	6.3 84t	. 5	1.3	101.4
*Herbert, LA-C	402	269	66.9	3015	7.50 23	5.7 72t	. 7	1.7	100.9
Prescott, Dal.	222	151	68.0	1856	8.36 9	4.1 58	4	1.8	99.6
Bridgewater, Car.	366	257	70.2	2819	7.70 14	3.8 75t	. 8	2.2	96.3
K. Murray, Ariz	387	264	68.2	2814	7.27 19	4.9 80t	. 9	2.3	95.9
Brady, T.B.	474		64.8		6.96 28	5.9 50	11	2.3	95.1
Minshew, Jac.	267		65.9		6.95 13	4.9 51	5	1.9	94.4
Rivers, Ind.	391		67.3		7.62 16	4.1 55	9	2.3	93.9
Jackson, Bal.	276		63.4		7.06 15	5.4 47	6	2.2	93.4
Fitzpatrick, Mia.	254		68.5		7.52 12	4.7 70	8	3.1	
_									92.7
Stafford, Det.	386		63.2		7.45 18	4.7 73	8	2.1	
Ryan, Atl.	427		64.9		7.41 17	4.0 63	8	1.9	92.5
Mayfield, Cle.	294		61.2		7.17 17	5.8 43t		2.4	92.3
Goff, LA-R	403		67.2		7.50 16	4.0 56t		2.5	92.3
*Burrow, Cin.	404		65.3		6.65 13	3.2 67	5	1.2	89.8
Mullens, S.F.	206	139	67.5	1642	7.97 6	2.9 47	7	3.4	87.1
Smith, Was.	155	107	69.0	1067	6.88 3	1.9 68t	. 5	3.2	81.3
Foles, Chi.	311	202	65.0	1852	5.95 10	3.2 50	8	2.6	81.0
Newton, N.E.	266	178	66.9	1984	7.46 4	1.5 50	9	3.4	79.8
Jones, NY-G	361	228	63.2	2335	6.47 8	2.2 53	9	2.5	78.7
Wentz, Phi.	422		58.1		6.02 16	3.8 59	15	3.6	73.4
Lock, Den.	268		55.6		6.59 7	2.6 61	11	4.1	67.5
Darnold, NY-J	218		58.7		5.70 3	1.4 69t		3.7	64.0
Darmord, NI-0	210		50.		3.70	1.1 000			
NFL / LEADING PASSERS,			3017		3.70	1.1 0,0			
NFL / LEADING PASSERS,	RANKS		Pct		Avg	Pct		Pct	Rating
NFL / LEADING PASSERS, Player, Team	RANKS Att	Comp	Pct Comp	Yds	Avg Gain TD	Pct TD Long	Int	Pct Int	Points
NFL / LEADING PASSERS, Player, Team Rodgers, G.B.	RANKS Att	Comp	Pct Comp 9t	Yds 6	Avg Gain TD 6 1	Pct TD Long 1	Int 3t	Pct Int 3	Points
NFL / LEADING PASSERS, Player, Team Rodgers, G.B. Mahomes, K.C.	RANKS Att 13 3	Comp 11 2	Pct Comp 9t 8	Yds 6 1	Avg Gain TD 6 1 4 3	Pct TD Long 1 4	Int 3t 1	Pct Int 3 1	Points 1 2
NFL / LEADING PASSERS, Player, Team Rodgers, G.B. Mahomes, K.C. Watson, Hou.	Att 13 3 16	Comp 11 2 14	Pct Comp 9t 8 6	Yds 6 1 4	Avg Gain TD 6 1 4 3 1 5t	Pct TD Long 1 4	Int 3t 1 7t	Pct Int 3 1	Points 1 2 3
NFL / LEADING PASSERS,  Player, Team Rodgers, G.B. Mahomes, K.C. Watson, Hou. Wilson, Sea.	Att 13 3 16 8	Comp 11 2 14 3	Pct Comp 9t 8 6 2	Yds 6 1 4	Avg Gain TD 6 1 4 3 1 5t 5 2	Pct TD Long 1 4 6	Int 3t 1 7t 27t	Pct Int 3 1 8	Points 1 2 3 4
NFL / LEADING PASSERS,  Player, Team Rodgers, G.B. Mahomes, K.C. Watson, Hou. Wilson, Sea. Brees, N.O.	Att 13 3 16 8 22	Comp 11 2 14 3 19	Pct Comp 9t 8 6 2	Yds 6 1 4 3	Avg Gain TD 6 1 4 3 1 5t 5 2 19 13t	Pct TD Long 1 4 6 2 8	Int 3t 1 7t 27t 2	Pct Int 3 1 8 23 2	Points  1 2 3 4 5
NFL / LEADING PASSERS,  Player, Team Rodgers, G.B. Mahomes, K.C. Watson, Hou. Wilson, Sea. Brees, N.O. Tannehill, Ten.	Att 13 3 16 8 22 19	Comp 11 2 14 3 19 21	Pct Comp 9t 8 6 2 1	Yds 6 1 4 3 21	Avg Gain TD 6 1 4 3 1 5t 5 2 19 13t 8 7t	Pct TD Long 1 4 6 2 8 5	Int 3t 1 7t 27t	Pct Int 3 1 8 23 2	Points  1 2 3 4 5
NFL / LEADING PASSERS,  Player, Team Rodgers, G.B. Mahomes, K.C. Watson, Hou. Wilson, Sea. Brees, N.O.	Att 13 3 16 8 22	Comp 11 2 14 3 19	Pct Comp 9t 8 6 2	Yds 6 1 4 3	Avg Gain TD 6 1 4 3 1 5t 5 2 19 13t	Pct TD Long 1 4 6 2 8	Int 3t 1 7t 27t 2	Pct Int 3 1 8 23 2	Points
NFL / LEADING PASSERS,  Player, Team Rodgers, G.B. Mahomes, K.C. Watson, Hou. Wilson, Sea. Brees, N.O. Tannehill, Ten.	Att 13 3 16 8 22 19	Comp 11 2 14 3 19 21	Pct Comp 9t 8 6 2 1	Yds 6 1 4 3 21	Avg Gain TD 6 1 4 3 1 5t 5 2 19 13t 8 7t	Pct TD Long 1 4 6 2 8 5	Int 3t 1 7t 27t 2 3t	Pct Int 3 1 8 23 2	Points     1     2     3     4     5     6
NFL / LEADING PASSERS,  Player, Team Rodgers, G.B. Mahomes, K.C. Watson, Hou. Wilson, Sea. Brees, N.O. Tannehill, Ten. Carr, L.V.	Att 13 3 16 8 22 19 18	Comp 11 2 14 3 19 21	Pct Comp 9t 8 6 2 1 22 4	Yds 6 1 4 3 21 17	Avg Gain TD 6 1 4 3 1 5t 5 2 19 13t 8 7t 12 11t	Pct TD Long 1 4 6 2 8 5 13	Int 3t 1 7t 27t 2 3t 3t	Pct Int 3 1 8 23 2 5 4	Points  1 2 3 4 5 6 7
NFL / LEADING PASSERS,  Player, Team Rodgers, G.B. Mahomes, K.C. Watson, Hou. Wilson, Sea. Brees, N.O. Tannehill, Ten. Carr, L.V. Cousins, Min.	Att 13 3 16 8 22 19 18 20	Comp 11 2 14 3 19 21 17 20	Pct Comp 9t 8 6 2 1 22 4	Yds 6 1 4 3 21 17 16	Avg Gain TD 6 1 4 3 1 5t 5 2 19 13t 8 7t 12 11t 2 7t	Pct TD Long 1 4 6 2 8 5 13 3	Int 3t 1 7t 27t 2 3t 3t 29t	Pct Int 3 1 8 23 2 5 4 29	Points     1     2     3     4     5     6     7     8
NFL / LEADING PASSERS,  Player, Team Rodgers, G.B. Mahomes, K.C. Watson, Hou. Wilson, Sea. Brees, N.O. Tannehill, Ten. Carr, L.V. Cousins, Min. J. Allen, Buf.	Att 13 3 16 8 22 19 18 20	Comp 11 2 14 3 19 21 17 20 7	Pct Comp 9t 8 6 2 1 22 4 12 7	Yds 6 1 4 3 21 17 16 14 7	Avg Gain TD 6 1 4 3 1 5t 5 2 19 13t 8 7t 12 11t 2 7t 9 10	Pct TD Long 1 4 6 2 8 5 13 3 12	Int 3t 1 7t 27t 2 3t 3t 29t 16t	Pct Int 3 1 8 23 2 5 4 29 13	Points  1 2 3 4 5 6 7 8 9
NFL / LEADING PASSERS,  Player, Team Rodgers, G.B. Mahomes, K.C. Watson, Hou. Wilson, Sea. Brees, N.O. Tannehill, Ten. Carr, L.V. Cousins, Min. J. Allen, Buf. Roethlisberger, Pit. *Herbert, LA-C	Att 13 3 16 8 22 19 18 20 10	Comp 11 2 14 3 19 21 17 20 7 13 6	Pct Comp 9t 8 6 2 1 22 4 12 7 17	Yds 6 1 4 3 21 17 16 14 7 19 9	Avg Gain TD 6 1 4 3 1 5t 5 2 19 13t 8 7t 12 11t 2 7t 9 10 26 5t	Pct TD Long 1 4 6 2 8 5 13 3 12 7 11	Int 3t 1 7t 27t 2 3t 3t 29t 16t 7t 13t	Pct Int 3 1 8 23 2 5 4 29 13 7	Points 1 2 3 4 5 6 7 8 9 10 11
NFL / LEADING PASSERS,  Player, Team Rodgers, G.B. Mahomes, K.C. Watson, Hou. Wilson, Sea. Brees, N.O. Tannehill, Ten. Carr, L.V. Cousins, Min. J. Allen, Buf. Roethlisberger, Pit. *Herbert, LA-C Prescott, Dal.	Att 13 3 16 8 22 19 18 20 10 14 7 29	Comp 11 2 14 3 19 21 17 20 7 13 6 28	Pct Comp 9t 8 6 2 1 22 4 12 7 17 19	Yds 6 1 4 3 21 17 16 14 7 19 9	Avg Gain TD 6 1 4 3 1 5t 5 2 19 13t 8 7t 12 11t 2 7t 9 10 26 5t 14 7t 3 26t	Pct TD Long 1 4 6 2 8 5 13 3 12 7 11 20	Int 3t 1 7t 27t 2 3t 3t 16t 7t 13t 3t	Pct Int 3 1 8 23 2 5 4 29 13 7 9 10	Points  1 2 3 4 5 6 7 8 9 10 11 12
NFL / LEADING PASSERS,  Player, Team Rodgers, G.B. Mahomes, K.C. Watson, Hou. Wilson, Sea. Brees, N.O. Tannehill, Ten. Carr, L.V. Cousins, Min. J. Allen, Buf. Roethlisberger, Pit. *Herbert, LA-C Prescott, Dal. Bridgewater, Car.	Att 13 3 16 8 22 19 18 20 10 14 7 29	Comp 11 2 14 3 19 21 17 20 7 13 6 28 12	Pct Comp 9t 8 6 2 1 22 4 12 7 17 19 13	Yds 6 1 4 3 21 17 16 14 7 19 9 26 12	Avg Gain TD 6 1 4 3 1 5t 5 2 19 13t 8 7t 12 11t 2 7t 9 10 26 5t 14 7t 3 26t 10 21	Pct TD Long 1 4 6 2 8 5 13 3 12 7 11 20 23	Int 3t 1 7t 27t 2 3t 3t 3t 16t	Pct Int 3 1 8 23 2 5 4 29 13 7 9 10 16	Points  1 2 3 4 5 6 7 8 9 10 11 12 13
NFL / LEADING PASSERS,  Player, Team Rodgers, G.B. Mahomes, K.C. Watson, Hou. Wilson, Sea. Brees, N.O. Tannehill, Ten. Carr, L.V. Cousins, Min. J. Allen, Buf. Roethlisberger, Pit. *Herbert, LA-C Prescott, Dal. Bridgewater, Car. K. Murray, Ariz	Att 13 3 16 8 22 19 18 20 10 14 7 29 15	Comp 11 2 14 3 19 21 17 20 7 13 6 28 12 8t	Pct Comp 9t 8 6 2 1 22 4 12 7 17 19 13 3	Yds 6 1 4 3 21 17 16 14 7 19 9 26 12 13	Avg Gain TD 6 1 4 3 1 5t 5 2 19 13t 8 7t 12 11t 2 7t 9 10 26 5t 14 7t 3 26t 10 21 20 11t	Pct TD Long 1 4 6 2 8 5 13 3 12 7 11 20 23 15	Int 3t 1 7t 27t 2 3t 3t 29t 16t 7t 13t 3t 16t 23t	Pct Int 3 1 8 23 2 5 4 29 13 7 9 10 16 19	Points  1 2 3 4 5 6 7 8 9 10 11 12 13 14
NFL / LEADING PASSERS,  Player, Team Rodgers, G.B. Mahomes, K.C. Watson, Hou. Wilson, Sea. Brees, N.O. Tannehill, Ten. Carr, L.V. Cousins, Min. J. Allen, Buf. Roethlisberger, Pit. *Herbert, LA-C Prescott, Dal. Bridgewater, Car. K. Murray, Ariz Brady, T.B.	Att 13 3 16 8 22 19 18 20 10 14 7 29 15 11	Comp 11 2 14 3 19 21 17 20 7 13 6 28 12 8t 1	Pct Comp 9t 8 6 2 1 22 4 12 7 17 19 13 3 11 25	Yds 6 1 4 3 21 17 16 14 7 19 9 26 12 13 2	Avg Gain TD 6 1 4 3 1 5t 5 2 19 13t 8 7t 12 11t 2 7t 9 10 26 5t 14 7t 3 26t 10 21 20 11t 23 4	Pct TD Long 1 4 6 2 8 5 13 3 12 7 11 20 23 15 9	Int 3t 1 7t 27t 2 3t 3t 29t 16t 7t 13t 3t 16t 23t 29t	Pct Int 3 1 8 23 2 5 4 29 13 7 9 10 16 19 18	Points  1 2 3 4 5 6 7 8 9 10 11 12 13 14 15
NFL / LEADING PASSERS,  Player, Team Rodgers, G.B. Mahomes, K.C. Watson, Hou. Wilson, Sea. Brees, N.O. Tannehill, Ten. Carr, L.V. Cousins, Min. J. Allen, Buf. Roethlisberger, Pit. *Herbert, LA-C Prescott, Dal. Bridgewater, Car. K. Murray, Ariz Brady, T.B. Minshew, Jac.	Att 13 3 16 8 22 19 18 20 10 14 7 29 15 11 1	Comp 11 2 14 3 19 21 17 20 7 13 6 28 12 8t 1 25	Pct Comp 9t 8 6 2 1 22 4 12 7 17 19 13 3 11 25 20	Yds 6 1 4 3 21 17 16 14 7 19 9 26 12 13 2 27	Avg Gain TD 6 1 4 3 1 5t 5 2 19 13t 8 7t 12 11t 2 7t 9 10 26 5t 14 7t 3 26t 10 21 20 11t 23 4 24 22t	Pct TD Long 1 4 6 2 8 5 13 3 12 7 11 20 23 15 9 16	Int 3t 1 7t 27t 2 3t 3t 29t 16t 7t 13t 3t 16t 23t 29t 7t	Pct Int 3 1 8 23 2 5 4 29 13 7 9 10 16 19 18 11	Points  1 2 3 4 5 6 7 8 9 10 11 12 13 14 15 16
NFL / LEADING PASSERS,  Player, Team Rodgers, G.B. Mahomes, K.C. Watson, Hou. Wilson, Sea. Brees, N.O. Tannehill, Ten. Carr, L.V. Cousins, Min. J. Allen, Buf. Roethlisberger, Pit. *Herbert, LA-C Prescott, Dal. Bridgewater, Car. K. Murray, Ariz Brady, T.B. Minshew, Jac. Rivers, Ind.	Att 13 3 16 8 22 19 18 20 10 14 7 29 15 11 1 26 9	Comp 11 2 14 3 19 21 17 20 7 13 6 28 12 8t 1 25	Pct Comp 9t 8 6 2 1 22 4 12 7 17 19 13 3 11 25 20 15	Yds 6 1 4 3 21 17 16 14 7 19 9 26 12 13 2 27 10	Avg Gain TD 6 1 4 3 1 5t 5 2 19 13t 8 7t 12 11t 2 7t 9 10 26 5t 14 7t 3 26t 10 21 20 11t 23 4 24 22t 11 17t	Pct TD Long 1 4 6 2 8 5 13 3 12 7 11 20 23 15 9 16 19	Int 3t 1 7t 27t 2 3t 3t 29t 16t 7t 13t 16t 23t 29t 7t 23t	Pct Int 3 1 8 23 2 5 4 29 13 7 9 10 16 19 18 11 17	Points  1 2 3 4 5 6 7 8 9 10 11 12 13 14 15 16 17
NFL / LEADING PASSERS,  Player, Team Rodgers, G.B. Mahomes, K.C. Watson, Hou. Wilson, Sea. Brees, N.O. Tannehill, Ten. Carr, L.V. Cousins, Min. J. Allen, Buf. Roethlisberger, Pit. *Herbert, LA-C Prescott, Dal. Bridgewater, Car. K. Murray, Ariz Brady, T.B. Minshew, Jac. Rivers, Ind. Jackson, Bal.	Att 13 3 16 8 22 19 18 20 10 14 7 29 15 11 1 26 9 24	Comp 11 2 14 3 19 21 17 20 7 13 6 28 12 8t 1 25 10 26	Pct Comp 9t 8 6 2 1 22 4 12 7 17 19 13 3 11 25 20 15 26	Yds 6 1 4 3 21 17 16 14 7 19 9 26 12 13 2 27 10 24	Avg Gain TD 6 1 4 3 1 5t 5 2 19 13t 8 7t 12 11t 2 7t 9 10 26 5t 14 7t 3 26t 10 21 20 11t 23 4 24 22t 11 17t 22 20	Pct TD Long 1 4 6 2 8 5 13 3 12 7 11 20 23 15 9 16 19 14	Int 3t 1 7t 27t 2 3t 3t 29t 16t 7t 13t 23t 29t 23t 23t 12	Pct Int 3 1 8 23 2 5 4 29 13 7 9 10 16 19 18 11 17 15	Points  1 2 3 4 5 6 7 8 9 10 11 12 13 14 15 16 17 18
NFL / LEADING PASSERS,  Player, Team Rodgers, G.B. Mahomes, K.C. Watson, Hou. Wilson, Sea. Brees, N.O. Tannehill, Ten. Carr, L.V. Cousins, Min. J. Allen, Buf. Roethlisberger, Pit. *Herbert, LA-C Prescott, Dal. Bridgewater, Car. K. Murray, Ariz Brady, T.B. Minshew, Jac. Rivers, Ind. Jackson, Bal. Fitzpatrick, Mia.	Att 13 3 16 8 22 19 18 20 10 14 7 29 15 11 1 26 9 24 28	Comp 11 2 14 3 19 21 17 20 7 13 6 28 12 8t 1 25 10 26 27	Pct Comp 9t 8 6 2 1 22 4 12 7 17 19 13 3 11 25 20 15 26 9t	Yds 6 1 4 3 21 17 16 14 7 19 9 26 12 13 2 27 10 24 25	Avg Gain TD 6 1 4 3 1 5t 5 2 19 13t 8 7t 12 11t 2 7t 9 10 26 5t 14 7t 3 26t 10 21 20 11t 23 4 24 22t 11 17t 22 20 13 24	Pct TD Long 1 4 6 2 8 5 13 3 12 7 11 20 23 15 9 16 19 14 17	Int 3t 1 7t 27t 2 3t 3t 29t 16t 23t 29t 23t 23t 12 16t	Pct Int 3 1 8 23 2 5 4 29 13 7 9 10 16 19 18 11 17 15 25	Points  1 2 3 4 5 6 7 8 9 10 11 12 13 14 15 16 17 18 19
NFL / LEADING PASSERS,  Player, Team Rodgers, G.B. Mahomes, K.C. Watson, Hou. Wilson, Sea. Brees, N.O. Tannehill, Ten. Carr, L.V. Cousins, Min. J. Allen, Buf. Roethlisberger, Pit. *Herbert, LA-C Prescott, Dal. Bridgewater, Car. K. Murray, Ariz Brady, T.B. Minshew, Jac. Rivers, Ind. Jackson, Bal. Fitzpatrick, Mia. Stafford, Det.	Att 13 3 16 8 22 19 18 20 10 14 7 29 15 11 1 26 9 24 28 12	Comp 11 2 14 3 19 21 17 20 7 13 6 28 12 8t 1 25 10 26 27 16	Pct Comp 9t 8 6 2 1 22 4 12 7 17 19 13 3 11 25 20 15 26 9t	Yds 6 1 4 3 21 17 16 14 7 19 9 26 12 13 2 27 10 24 25 11	Avg Gain TD 6 1 4 3 1 5t 5 2 19 13t 8 7t 12 11t 2 7t 9 10 26 5t 14 7t 3 26t 10 21 20 11t 23 4 24 22t 11 17t 22 20 13 24 17 13t	Pct TD Long 1 4 6 2 8 5 13 3 12 7 11 20 23 15 9 16 19 14 17 18	Int 3t 1 7t 27t 2 3t 3t 29t 16t 23t 29t 23t 23t 29t 16t 23t 216t 16t	Pct Int 3 1 8 23 2 5 4 29 13 7 9 10 16 19 18 11 17 15 25 14	Points  1 2 3 4 5 6 7 8 9 10 11 12 13 14 15 16 17 18 19 20
NFL / LEADING PASSERS,  Player, Team Rodgers, G.B. Mahomes, K.C. Watson, Hou. Wilson, Sea. Brees, N.O. Tannehill, Ten. Carr, L.V. Cousins, Min. J. Allen, Buf. Roethlisberger, Pit. *Herbert, LA-C Prescott, Dal. Bridgewater, Car. K. Murray, Ariz Brady, T.B. Minshew, Jac. Rivers, Ind. Jackson, Bal. Fitzpatrick, Mia. Stafford, Det. Ryan, Atl.	Att 13 3 16 8 22 19 18 20 10 14 7 29 15 11 1 26 9 24 28 12 2	Comp 11 2 14 3 19 21 17 20 7 13 6 28 12 8t 1 25 10 26 27 16 4	Pct Comp 9t 8 6 2 1 22 4 12 7 17 19 13 3 11 25 20 15 26 9t	Yds 6 1 4 3 21 17 16 14 7 19 9 26 12 13 2 27 10 24 25 11 5	Avg Gain TD 6 1 4 3 1 5t 5 2 19 13t 8 7t 12 11t 2 7t 9 10 26 5t 14 7t 3 26t 10 21 20 11t 23 4 24 22t 11 17t 22 20 13 24 17 13t 18 15t	Pct TD Long 1 4 6 2 8 5 13 3 12 7 11 20 23 15 9 16 19 14 17 18 21	Int 3t 1 7t 27t 2 3t 3t 29t 16t 23t 29t 7t 23t 29t 7t 16t 216t 16t 16t	Pct Int 3 1 8 23 2 5 4 29 13 7 9 10 16 19 18 11 17 15 25 14 12	Points  1 2 3 4 5 6 7 8 9 10 11 12 13 14 15 16 17 18 19 20 21
NFL / LEADING PASSERS,  Player, Team Rodgers, G.B. Mahomes, K.C. Watson, Hou. Wilson, Sea. Brees, N.O. Tannehill, Ten. Carr, L.V. Cousins, Min. J. Allen, Buf. Roethlisberger, Pit. *Herbert, LA-C Prescott, Dal. Bridgewater, Car. K. Murray, Ariz Brady, T.B. Minshew, Jac. Rivers, Ind. Jackson, Bal. Fitzpatrick, Mia. Stafford, Det. Ryan, Atl. Mayfield, Cle.	Att 13 3 16 8 22 19 18 20 10 14 7 29 15 11 1 26 9 24 28 12 23	Comp 11 2 14 3 19 21 17 20 7 13 6 28 12 8t 1 25 10 26 27 16 4 23	Pct Comp 9t 8 6 2 1 22 4 12 7 17 19 13 3 11 25 20 15 26 9t 27 24 29	Yds 6 1 4 3 21 17 16 14 7 19 9 26 12 13 2 27 10 24 25 11 5 22	Avg Gain TD 6 1 4 3 1 5t 5 2 19 13t 8 7t 12 11t 2 7t 9 10 26 5t 14 7t 3 26t 10 21 20 11t 23 4 24 22t 11 17t 22 20 13 24 17 13t 18 15t 21 15t	Pct TD Long 1 4 6 2 8 5 13 3 12 7 11 20 23 15 9 16 19 14 17 18 21 10	Int 3t 1 7t 27t 2 3t 3t 29t 16t 7t 13t 23t 29t 7t 23t 16t 23t 12 16t 16t 16t 16t 13t	Pct Int 3 1 8 23 2 5 4 29 13 7 9 10 16 19 18 11 17 15 25 14 12 20	Points  1 2 3 4 5 6 7 8 9 10 11 12 13 14 15 16 17 18 19 20 21 22
NFL / LEADING PASSERS,  Player, Team Rodgers, G.B. Mahomes, K.C. Watson, Hou. Wilson, Sea. Brees, N.O. Tannehill, Ten. Carr, L.V. Cousins, Min. J. Allen, Buf. Roethlisberger, Pit. *Herbert, LA-C Prescott, Dal. Bridgewater, Car. K. Murray, Ariz Brady, T.B. Minshew, Jac. Rivers, Ind. Jackson, Bal. Fitzpatrick, Mia. Stafford, Det. Ryan, Atl.	Att 13 3 16 8 22 19 18 20 10 14 7 29 15 11 26 9 24 28 12 23 6	Comp 11 2 14 3 19 21 17 20 7 13 6 28 12 8t 1 25 10 26 27 16 4	Pct Comp 9t 8 6 2 1 22 4 12 7 17 19 13 3 11 25 20 15 26 9t	Yds 6 1 4 3 21 17 16 14 7 19 9 26 12 13 2 27 10 24 25 11 5	Avg Gain TD 6 1 4 3 1 5t 5 2 19 13t 8 7t 12 11t 2 7t 9 10 26 5t 14 7t 3 26t 10 21 20 11t 23 4 24 22t 11 17t 22 20 13 24 17 13t 18 15t	Pct TD Long 1 4 6 2 8 5 13 3 12 7 11 20 23 15 9 16 19 14 17 18 21	Int 3t 1 7t 27t 2 3t 3t 29t 16t 23t 29t 7t 23t 29t 7t 16t 216t 16t 16t	Pct Int 3 1 8 23 2 5 4 29 13 7 9 10 16 19 18 11 17 15 25 14 12	Points  1 2 3 4 5 6 7 8 9 10 11 12 13 14 15 16 17 18 19 20 21
NFL / LEADING PASSERS,  Player, Team Rodgers, G.B. Mahomes, K.C. Watson, Hou. Wilson, Sea. Brees, N.O. Tannehill, Ten. Carr, L.V. Cousins, Min. J. Allen, Buf. Roethlisberger, Pit. *Herbert, LA-C Prescott, Dal. Bridgewater, Car. K. Murray, Ariz Brady, T.B. Minshew, Jac. Rivers, Ind. Jackson, Bal. Fitzpatrick, Mia. Stafford, Det. Ryan, Atl. Mayfield, Cle.	Att 13 3 16 8 22 19 18 20 10 14 7 29 15 11 1 26 9 24 28 12 23	Comp 11 2 14 3 19 21 17 20 7 13 6 28 12 8t 1 25 10 26 27 16 4 23	Pct Comp 9t 8 6 2 1 22 4 12 7 17 19 13 3 11 25 20 15 26 9t 27 24 29	Yds 6 1 4 3 21 17 16 14 7 19 9 26 12 13 2 27 10 24 25 11 5 22	Avg Gain TD 6 1 4 3 1 5t 5 2 19 13t 8 7t 12 11t 2 7t 9 10 26 5t 14 7t 3 26t 10 21 20 11t 23 4 24 22t 11 17t 22 20 13 24 17 13t 18 15t 21 15t	Pct TD Long 1 4 6 2 8 5 13 3 12 7 11 20 23 15 9 16 19 14 17 18 21 10	Int 3t 1 7t 27t 2 3t 3t 29t 16t 7t 13t 23t 29t 7t 23t 16t 23t 12 16t 16t 16t 16t 13t	Pct Int 3 1 8 23 2 5 4 29 13 7 9 10 16 19 18 11 17 15 25 14 12 20	Points  1 2 3 4 5 6 7 8 9 10 11 12 13 14 15 16 17 18 19 20 21 22
NFL / LEADING PASSERS,  Player, Team Rodgers, G.B. Mahomes, K.C. Watson, Hou. Wilson, Sea. Brees, N.O. Tannehill, Ten. Carr, L.V. Cousins, Min. J. Allen, Buf. Roethlisberger, Pit. *Herbert, LA-C Prescott, Dal. Bridgewater, Car. K. Murray, Ariz Brady, T.B. Minshew, Jac. Rivers, Ind. Jackson, Bal. Fitzpatrick, Mia. Stafford, Det. Ryan, Atl. Mayfield, Cle. Goff, LA-R	Att 13 3 16 8 22 19 18 20 10 14 7 29 15 11 26 9 24 28 12 23 6	Comp 11 2 14 3 19 21 17 20 7 13 6 28 12 8t 1 25 10 26 27 16 4 23 5	Pct Comp 9t 8 6 2 1 22 4 12 7 17 19 13 3 11 25 20 15 26 9t 27 24 29	Yds 6 1 4 3 21 17 16 14 7 19 9 26 12 13 2 27 10 24 25 11 5 22 8	Avg Gain TD 6 1 4 3 1 5t 5 2 19 13t 8 7t 12 11t 2 7t 9 10 26 5t 14 7t 3 26t 10 21 20 11t 23 4 24 22t 11 17t 22 20 13 24 17 13t 18 15t 21 15t 15 17t	Pct TD Long 1 4 6 2 8 5 13 3 12 7 11 20 23 15 9 16 19 14 17 18 21 10 22	Int 3t 1 7t 27t 2 3t 3t 29t 16t 13t 23t 29t 7t 23t 16t 12 16t 13t 27t	Pct Int 3 1 8 23 2 5 4 29 13 7 9 10 16 19 18 11 17 15 25 14 12 20 21	Points  1 2 3 4 5 6 7 8 9 10 11 12 13 14 15 16 17 18 19 20 21 22 23 24
NFL / LEADING PASSERS,  Player, Team Rodgers, G.B. Mahomes, K.C. Watson, Hou. Wilson, Sea. Brees, N.O. Tannehill, Ten. Carr, L.V. Cousins, Min. J. Allen, Buf. Roethlisberger, Pit. *Herbert, LA-C Prescott, Dal. Bridgewater, Car. K. Murray, Ariz Brady, T.B. Minshew, Jac. Rivers, Ind. Jackson, Bal. Fitzpatrick, Mia. Stafford, Det. Ryan, Atl. Mayfield, Cle. Goff, LA-R *Burrow, Cin.	Att 13 3 16 8 22 19 18 20 10 14 7 29 15 11 26 9 24 28 12 23 6 5	Comp 11 2 14 3 19 21 17 20 7 13 6 28 12 8t 1 25 10 26 27 16 4 23 5 8t	Pct Comp 9t 8 6 2 1 22 4 12 7 17 19 13 3 11 25 20 15 26 9t 27 24 29 15 26 21 26 27 27 28 29 20 20 20 20 20 20 20 20 20 20 20 20 20	Yds 6 1 4 3 21 17 16 14 7 19 9 26 12 13 2 27 10 24 25 11 5 22 8 15	Avg Gain TD 6 1 4 3 1 5t 5 2 19 13t 8 7t 12 11t 2 7t 9 10 26 5t 14 7t 3 26t 10 21 20 11t 23 4 24 22t 11 17t 22 20 13 24 17 13t 18 15t 21 15t 15 17t 27 22t	Pct TD Long 1 4 6 2 8 5 13 3 12 7 11 20 23 15 9 16 19 14 17 18 21 10 22 25	Int 3t 1 7t 27t 2 3t 3t 29t 16t 7t 13t 16t 23t 29t 7t 23t 12 16t 16t 16t 16t 17t 17t 17t	Pct Int 3 1 8 23 2 5 4 29 13 7 9 10 166 19 18 11 17 15 25 14 12 20 21 6	Points  1 2 3 4 5 6 7 8 9 10 11 12 13 14 15 16 17 18 19 20 21 22 23
NFL / LEADING PASSERS,  Player, Team Rodgers, G.B. Mahomes, K.C. Watson, Hou. Wilson, Sea. Brees, N.O. Tannehill, Ten. Carr, L.V. Cousins, Min. J. Allen, Buf. Roethlisberger, Pit. *Herbert, LA-C Prescott, Dal. Bridgewater, Car. K. Murray, Ariz Brady, T.B. Minshew, Jac. Rivers, Ind. Jackson, Bal. Fitzpatrick, Mia. Stafford, Det. Ryan, Atl. Mayfield, Cle. Goff, LA-R *Burrow, Cin. Mullens, S.F. Smith, Was.	Att 13 3 16 8 22 19 18 20 10 14 7 29 15 11 1 26 9 24 28 12 23 6 5 31 32	Comp 11 2 14 3 19 21 17 20 7 13 6 28 12 8t 1 25 10 26 27 16 4 23 5 8t 30 21 30 30 30 30 30 30 30 30 30 30 30 30 30	Pct Comp 9t 8 6 2 1 22 4 12 7 17 19 13 3 11 25 20 15 26 9t 27 24 29 15 21 4 21 4 5 20 15 20 15 20 15 20 15 20 15 20 15 20 15 20 20 20 20 20 20 20 20 20 20 20 20 20	Yds 6 1 4 3 21 17 16 14 7 19 9 26 12 13 2 27 10 24 25 11 5 22 8 15 30 33	Avg Gain TD 6 1 4 3 1 5t 5 2 19 13t 8 7t 12 11t 2 7t 9 10 26 5t 14 7t 3 26t 10 21 20 11t 23 4 24 22t 11 17t 22 20 13 24 17 13t 18 15t 21 15t 15 17t 27 22t 7 31t 25 38t	Pct TD Long 1 4 6 2 8 5 13 3 12 7 11 20 23 15 9 16 19 14 17 18 21 10 22 25 27 30	Int 3t 1 7t 27t 2 3t 3t 29t 16t 7t 13t 16t 23t 29t 7t 23t 12 16t 16t 13t 17t 13t 7t	Pct Int 3 1 8 23 2 5 4 29 13 7 9 10 16 19 18 11 17 15 25 14 12 20 21 6 28 26	Points  1 2 3 4 5 6 7 8 9 10 11 12 13 14 15 16 17 18 19 20 21 22 23 24 25 26
NFL / LEADING PASSERS,  Player, Team Rodgers, G.B. Mahomes, K.C. Watson, Hou. Wilson, Sea. Brees, N.O. Tannehill, Ten. Carr, L.V. Cousins, Min. J. Allen, Buf. Roethlisberger, Pit. *Herbert, LA-C Prescott, Dal. Bridgewater, Car. K. Murray, Ariz Brady, T.B. Minshew, Jac. Rivers, Ind. Jackson, Bal. Fitzpatrick, Mia. Stafford, Det. Ryan, Atl. Mayfield, Cle. Goff, LA-R *Burrow, Cin. Mullens, S.F. Smith, Was. Foles, Chi.	Att 13 3 16 8 22 19 18 20 10 14 7 29 15 11 1 26 9 24 28 12 23 6 5 31 32 21	Comp 11 2 14 3 19 21 17 20 7 13 6 28 12 8t 1 25 10 26 27 16 4 23 5 8t 3 19 21 21 21 21 21 21 21 21 21 21 21 21 21	Pct Comp 9t 8 6 2 1 22 4 12 7 17 19 13 3 11 25 20 15 26 9t 27 24 29 16 21 14 5	Yds 6 1 4 3 21 17 16 14 7 19 9 26 12 13 2 27 10 24 25 11 5 22 8 15 30 33 28	Avg Gain TD 6 1 4 3 1 5t 5 2 19 13t 8 7t 12 11t 2 7t 9 10 26 5t 14 7t 3 26t 10 21 20 11t 23 4 24 22t 11 17t 22 20 13 24 17 13t 18 15t 21 15t 15 17t 27 22t 7 31t 25 38t 31 25	Pct TD Long 1 4 6 2 8 5 13 3 12 7 11 20 23 15 9 16 19 14 17 18 21 10 22 25 27 30 26	Int 3t 1 7t 27t 2 3t 3t 29t 16t 7t 13t 23t 12 16t 16t 13t 27t 13t 7t 16t	Pct Int 3 1 8 23 2 5 4 29 13 7 9 10 16 19 18 11 17 15 25 14 12 20 21 6 28 26 24	Points  1 2 3 4 5 6 7 8 9 10 11 12 13 14 15 16 17 18 19 20 21 22 23 24 25 26 27
NFL / LEADING PASSERS,  Player, Team Rodgers, G.B. Mahomes, K.C. Watson, Hou. Wilson, Sea. Brees, N.O. Tannehill, Ten. Carr, L.V. Cousins, Min. J. Allen, Buf. Roethlisberger, Pit. *Herbert, LA-C Prescott, Dal. Bridgewater, Car. K. Murray, Ariz Brady, T.B. Minshew, Jac. Rivers, Ind. Jackson, Bal. Fitzpatrick, Mia. Stafford, Det. Ryan, Atl. Mayfield, Cle. Goff, LA-R *Burrow, Cin. Mullens, S.F. Smith, Was. Foles, Chi. Newton, N.E.	Att 13 3 16 8 22 19 18 20 10 14 7 29 15 11 1 26 9 24 28 12 23 6 5 31 32 21 27	Comp 11 2 14 3 19 21 17 20 7 13 6 28 12 8t 1 25 10 26 27 16 4 23 5 8t 25 16 4 23 5 16 4 21 21 21 21 21 21 21 21 21 21 21 21 21	Pct Comp 9t 8 6 2 1 22 4 12 7 17 19 13 3 11 25 20 15 26 9t 27 24 29 16 21 14 5	Yds 6 1 4 3 21 17 16 14 7 19 9 26 12 13 2 27 10 24 25 11 5 22 8 15 30 33 28 23	Avg Gain TD 6 1 4 3 1 5t 5 2 19 13t 8 7t 12 11t 2 7t 9 10 26 5t 14 7t 3 26t 10 21 20 11t 23 4 24 22t 11 17t 22 20 13 24 17 13t 18 15t 21 15t 15 17t 27 22t 7 31t 25 38t 31 25 16 35t	Pct TD Long 1 4 6 2 8 5 13 3 12 7 11 20 23 15 9 16 19 14 17 18 21 10 22 25 27 30 26 31	Int 3t 1 7t 27t 2 3t 3t 29t 16t 23t 29t 7t 13t 23t 29t 7t 13t 27t 23t 16t 16t 13t 27t 16t 13t 27t 13t 27t 13t 27t 13t 27t 13t	Pct Int 3 1 8 23 2 5 4 29 13 7 9 10 16 19 18 11 17 15 25 14 12 20 21 6 28 26 24 27	Points  1 2 3 4 5 6 7 8 9 10 11 12 13 14 15 16 17 18 19 20 21 22 23 24 25 26 27 28
NFL / LEADING PASSERS,  Player, Team Rodgers, G.B. Mahomes, K.C. Watson, Hou. Wilson, Sea. Brees, N.O. Tannehill, Ten. Carr, L.V. Cousins, Min. J. Allen, Buf. Roethlisberger, Pit. *Herbert, LA-C Prescott, Dal. Bridgewater, Car. K. Murray, Ariz Brady, T.B. Minshew, Jac. Rivers, Ind. Jackson, Bal. Fitzpatrick, Mia. Stafford, Det. Ryan, Atl. Mayfield, Cle. Goff, LA-R *Burrow, Cin. Mullens, S.F. Smith, Was. Foles, Chi. Newton, N.E. Jones, NY-G	Att 13 3 16 8 22 19 18 20 10 14 7 29 15 11 1 26 9 24 28 12 23 6 5 31 32 21 27 17	Comp 11 2 14 3 19 21 17 20 7 13 6 28 12 8t 1 25 10 26 27 16 4 23 5 8t 23 15 24 25 16 26 27 16 27 27 28 27 27 28 27 28 27 28 27 28 28 28 28 28 28 28 28 28 28 28 28 28	Pct Comp 9t 8 6 2 1 22 4 12 7 17 19 13 3 11 25 20 15 26 9t 27 24 29 16 21 14 5 23 18 28	Yds 6 1 4 3 21 17 16 14 7 19 9 26 12 13 2 7 10 24 25 11 5 22 8 15 30 33 28 23 20	Avg Gain TD 6 1 4 3 1 5t 5 2 19 13t 8 7t 12 11t 2 7t 9 10 26 5t 14 7t 3 26t 10 21 20 11t 23 4 24 22t 11 17t 22 20 13 24 17 13t 18 15t 21 15t 15 17t 27 22t 7 31t 25 38t 31 25 16 35t 29 28	Pct TD Long 1 4 6 2 8 5 13 3 12 7 11 20 23 15 9 16 19 14 17 18 21 10 22 25 27 30 26 31 29	Int 3t 1 7t 27t 2 3t 3t 29t 16t 7t 13t 23t 29t 7t 13t 16t 23t 29t 7t 23t 12 16t 16t 13t 27t 7t 13t 27t 7t 13t 27t 7t 23t 23t	Pct Int 3 1 8 23 2 5 4 29 13 7 9 10 16 19 18 11 17 15 25 14 12 20 21 6 28 26 24 27 22	Points  1 2 3 4 5 6 7 8 9 10 11 12 13 14 15 16 17 18 19 20 21 22 23 24 25 26 27 28 29
NFL / LEADING PASSERS,  Player, Team Rodgers, G.B. Mahomes, K.C. Watson, Hou. Wilson, Sea. Brees, N.O. Tannehill, Ten. Carr, L.V. Cousins, Min. J. Allen, Buf. Roethlisberger, Pit. *Herbert, LA-C Prescott, Dal. Bridgewater, Car. K. Murray, Ariz Brady, T.B. Minshew, Jac. Rivers, Ind. Jackson, Bal. Fitzpatrick, Mia. Stafford, Det. Ryan, Atl. Mayfield, Cle. Goff, LA-R *Burrow, Cin. Mullens, S.F. Smith, Was. Foles, Chi. Newton, N.E. Jones, NY-G Wentz, Phi.	Att 13 3 16 8 22 19 18 20 10 14 7 29 15 11 1 26 9 24 28 12 23 6 5 31 32 21 27 17 4	Comp 11 2 14 3 19 21 17 20 7 13 6 28 12 8t 1 25 10 26 27 16 4 23 5 8t 30 32 22 24 18 15	Pct Comp 9t 8 6 2 1 22 4 12 7 17 19 13 3 11 25 20 15 26 9t 27 24 29 16 21 14 5 5 23 18 23 18 23 18 24 25 26 27 27 28 28 28 28 28 28 28 28 28 28 28 28 28	Yds 6 1 4 3 21 17 16 14 7 19 9 26 12 13 2 27 10 24 25 11 5 22 8 15 30 33 28 23 20 18	Avg Gain TD 6 1 4 3 1 5t 5 2 19 13t 8 7t 12 11t 2 7t 9 10 26 5t 14 7t 3 26t 10 21 20 11t 23 4 24 22t 11 17t 22 20 13 24 17 13t 18 15t 21 15t 15 17t 27 22t 7 31t 25 38t 31 25 16 35t 29 28 30 17t	Pct TD Long 1 4 6 2 8 5 13 3 12 7 11 20 23 15 9 16 19 14 17 18 21 10 22 25 27 30 26 31 29 24	Int 3t 1 7t 27t 2 3t 3t 29t 16t 13t 23t 29t 7t 13t 16t 23t 12 16t 16t 13t 27t 7t 13t 27t 7t 13t 27t 32 16t 13t 27t 32	Pct Int 3 1 8 23 2 5 4 29 13 7 9 10 16 19 18 11 17 15 25 14 12 20 21 6 28 26 24 27 22 30	Points  1 2 3 4 5 6 7 8 9 10 11 12 13 14 15 16 17 18 19 20 21 22 23 24 25 26 27 28 29 30
NFL / LEADING PASSERS,  Player, Team Rodgers, G.B. Mahomes, K.C. Watson, Hou. Wilson, Sea. Brees, N.O. Tannehill, Ten. Carr, L.V. Cousins, Min. J. Allen, Buf. Roethlisberger, Pit. *Herbert, LA-C Prescott, Dal. Bridgewater, Car. K. Murray, Ariz Brady, T.B. Minshew, Jac. Rivers, Ind. Jackson, Bal. Fitzpatrick, Mia. Stafford, Det. Ryan, Atl. Mayfield, Cle. Goff, LA-R *Burrow, Cin. Mullens, S.F. Smith, Was. Foles, Chi. Newton, N.E. Jones, NY-G Wentz, Phi. Lock, Den.	Att 13 3 16 8 22 19 18 20 10 14 7 29 15 11 26 9 24 28 12 23 6 5 31 32 21 27 17 4 25	Comp 11 2 14 3 19 21 17 20 7 13 6 28 12 5 10 26 27 16 4 23 5 8t 30 32 22 4 18 15 29 16 20 21 21 21 21 21 21 21 21 21 21 21 21 21	Pct Comp 9t 8 6 2 1 22 4 12 7 17 19 13 3 11 25 20 15 26 9t 27 24 29 16 21 14 5 5 21 14 5 5 7 7 8 16 8 17 18 18 18 18 18 18 18 18 18 18 18 18 18	Yds 6 1 4 3 21 17 16 14 7 19 9 26 12 13 2 27 10 24 25 11 5 22 8 15 30 33 28 23 20 18 29	Avg Gain TD 6 1 4 3 1 5t 5 2 19 13t 8 7t 12 11t 2 7t 9 10 26 5t 14 7t 3 26t 10 21 20 11t 23 4 24 22t 11 17t 22 20 13 24 17 13t 18 15t 21 15t 15 17t 27 22t 7 31t 25 38t 31 25 16 35t 29 28 30 17t 28 29t	Pct TD Long 1 4 6 2 8 5 13 3 12 7 11 20 23 15 9 16 19 14 17 18 21 10 22 25 27 30 26 31 29 24 28	Int 3t 1 7t 27t 2 3t 3t 29t 16t 13t 23t 29t 7t 23t 16t 16t 13t 27t 7t 16t 23t 27t 32 29t	Pct Int 3 1 8 23 2 5 4 29 13 7 9 10 16 19 18 11 17 15 25 14 12 20 21 6 28 26 24 27 22 30 32	Points  1 2 3 4 5 6 7 8 9 10 11 12 13 14 15 16 17 18 19 20 21 22 23 24 25 26 27 28 29 30 31
NFL / LEADING PASSERS,  Player, Team Rodgers, G.B. Mahomes, K.C. Watson, Hou. Wilson, Sea. Brees, N.O. Tannehill, Ten. Carr, L.V. Cousins, Min. J. Allen, Buf. Roethlisberger, Pit. *Herbert, LA-C Prescott, Dal. Bridgewater, Car. K. Murray, Ariz Brady, T.B. Minshew, Jac. Rivers, Ind. Jackson, Bal. Fitzpatrick, Mia. Stafford, Det. Ryan, Atl. Mayfield, Cle. Goff, LA-R *Burrow, Cin. Mullens, S.F. Smith, Was. Foles, Chi. Newton, N.E. Jones, NY-G Wentz, Phi.	Att 13 3 16 8 22 19 18 20 10 14 7 29 15 11 1 26 9 24 28 12 23 6 5 31 32 21 27 17 4	Comp 11 2 14 3 19 21 17 20 7 13 6 28 12 8t 1 25 10 26 27 16 4 23 5 8t 30 32 22 24 18 15	Pct Comp 9t 8 6 2 1 22 4 12 7 17 19 13 3 11 25 20 15 26 9t 27 24 29 16 21 14 5 5 23 18 23 18 23 18 24 25 26 27 27 28 28 28 28 28 28 28 28 28 28 28 28 28	Yds 6 1 4 3 21 17 16 14 7 19 9 26 12 13 2 27 10 24 25 11 5 22 8 15 30 33 28 23 20 18	Avg Gain TD 6 1 4 3 1 5t 5 2 19 13t 8 7t 12 11t 2 7t 9 10 26 5t 14 7t 3 26t 10 21 20 11t 23 4 24 22t 11 17t 22 20 13 24 17 13t 18 15t 21 15t 15 17t 27 22t 7 31t 25 38t 31 25 16 35t 29 28 30 17t	Pct TD Long 1 4 6 2 8 5 13 3 12 7 11 20 23 15 9 16 19 14 17 18 21 10 22 25 27 30 26 31 29 24	Int 3t 1 7t 27t 2 3t 3t 29t 16t 13t 23t 29t 7t 13t 16t 23t 12 16t 16t 13t 27t 7t 13t 27t 7t 13t 27t 32 16t 13t 27t 32	Pct Int 3 1 8 23 2 5 4 29 13 7 9 10 16 19 18 11 17 15 25 14 12 20 21 6 28 26 24 27 22 30	Points  1 2 3 4 5 6 7 8 9 10 11 12 13 14 15 16 17 18 19 20 21 22 23 24 25 26 27 28 29 30

NFL	/ FOURTH-QUARTER PASSIN	IG LE	ADERS					
Rank	Player, Team	Att	Comp	Comp%	Yards	YPA TD	TD% Int	Int% Rating
1)	Cousins, Min.	85	62	72.9	792	9.32 11	12.9 1	1.2 136.4
2)	Mahomes, K.C.	92	65	70.7	791	8.60 10	10.9 1	1.1 128.5
3)	Roethlisberger, Pit.	83	65	78.3	621	7.48 8	9.6 1	1.2 124.9
4)	Watson, Hou. Brees, N.O.	102	68 E0	66.7	939	9.21 10 7.86 4	9.8 2	2.0 120.5
5) 6)	Brees, N.O. Brady, T.B.	64 105	50 70	78.1 66.7	503 831	7.86 4	6.3 0 8.6 1	0.0 120.2 1.0 115.2
7)	Goff, LA-R	82	57	69.5	681	8.30 6	7.3 1	1.2 113.9
8)	Rodgers, G.B.	79	56	70.9	645	8.16 4	5.1 0	0.0 112.1
9)	J. Allen, Buf.	91	66	72.5	882	9.69 6	6.6 3	3.3 111.1
10)	Trubisky, Chi.	36	23	63.9	214	5.94 5	13.9 1	2.8 108.1
11)	Tannehill, Ten.	93	64	68.8	626	6.73 7	7.5 1	1.1 108.1
12)	Mullens, S.F.	83	59	71.1	746	8.99 4	4.8 2	2.4 104.8
13)	*Burrow, Cin.	106	74	69.8	738	6.96 6	5.7 2	1.9 100.3
14)	Jackson, Bal.	50	31	62.0	339	6.78 2	4.0 0	0.0 95.3
15)	K. Murray, Ariz	71	42	59.2	532	7.49 5	7.0 2	2.8 94.3
16) 17)	Carr, L.V. Wilson, Sea.	75 103	50 64	66.7 62.1	443 798	5.91 5 7.75 7	6.7 2 6.8 4	2.7 93.4 3.9 92.6
18)	Minshew, Jac.	94	57	60.6	615	6.54 6	6.4 2	2.1 92.3
19)	Prescott, Dal.	88	57	64.8	631	7.17 4	4.5 2	2.3 91.6
20)	Foles, Chi.	123	77	62.6	697	5.67 7	5.7 2	1.6 90.1
21)	*Herbert, LA-C	110	76	69.1	749	6.81 4	3.6 3	2.7 88.8
22)	Haskins, Was.	32	20	62.5	276	8.63 1	3.1 1	3.1 87.5
23)	Bridgewater, Car.	104	73	70.2	884	8.50 1	1.0 3	2.9 87.2
24)	Mayfield, Cle.	51	27	52.9	377	7.39 4	7.8 2	3.9 86.8
25)	Stafford, Det.	124	76	61.3	865	6.98 4	3.2 2	1.6 86.3
26)	Newton, N.E.	85	56	65.9	598	7.04 1	1.2 1	1.2 85.3
27)	Rivers, Ind.	102	68	66.7	724	7.10 3	2.9 3	2.9 84.8
28)	Ryan, Atl.	115	72	62.6	839	7.30 4	3.5 4	3.5 81.8
29)	Beathard, S.F.	28	18	64.3	169	6.04 0	0.0 0	0.0 80.8
30) 31)	Dalton, Dal.	50 130	35 70	70.0 53.8	275 725	5.50 2 5.58 8	4.0 2 6.2 4	4.0 80.0 3.1 77.9
32)	Wentz, Phi. Jones, NY-G	115	67	58.3	632	5.50 3	2.6 2	1.7 75.0
33)	Lock, Den.	90	52	57.8	649	7.21 6	6.7 6	6.7 74.7
34)	Smith, Was.	53	30	56.6	333	6.28 1	1.9 2	3.8 66.0
35)	Fitzpatrick, Mia.	65	42	64.6	396	6.09 2	3.1 4	
36)	Darnold, NY-J	58	32	55.2	268	4.62 1	1.7 2	3.4 58.7
37)	Flacco, NY-J	48	22	45.8	230	4.79 1	2.1 1	2.1 58.5
38)	*Luton, Jac.	37	21	56.8	186	5.03 0	0.0 2	5.4 47.8
NFL	/ THIRD-DOWN PASSING LE	ADERS	3					
Rank	Player, Team	Att	Comp	Comp%	Yards	YPA TD	TD% Int	Int% Rating
1)	Mahomes, K.C.	92	61	66.3	885	9.62 10	10.9 0	0.0 133.7
2)	Minshew, Jac.	63	45		497	7.89 6	9.5 1	1.6 119.6
3)	Rodgers, G.B.	101	66		990	9.80 9	8.9 3	3.0 114.7
4)	Cousins, Min.	79	56	70.9	709	8.97 6	7.6 2	2.5 113.3
5)	Carr, L.V.	98	66	67.3	903	9.21 6	6.1 1	1.0 112.8
6)	Brees, N.O.	75	57	76.0	549	7.32 5	6.7 1	1.3 112.6
7) 8)	*Herbert, LA-C Brady, T.B.	104 126	66 77	63.5 61.1	813 802	7.82 12 6.37 10	11.5 4 7.9 0	3.8 110.0 0.0 106.0
9)	Roethlisberger, Pit.	110	76	69.1	809	7.35 7	6.4 2	1.8 103.9
10)	J. Allen, Buf.	79	53	67.1	616	7.80 5	6.3 2	2.5 101.0
11)	Ryan, Atl.	100	65	65.0	705	7.05 7	7.0 2	2.0 100.6
12)	Jackson, Bal.	77	48	62.3	566	7.35 6	7.8 2	2.6 99.8
13)	Jones, NY-G	102	72	70.6	734	7.20 4	3.9 2	2.0 95.8
14)	Watson, Hou.	83	48	57.8	604	7.28 4	4.8 1	1.2 91.6
15)	Goff, LA-R	103	64	62.1	841	8.17 4	3.9 3	2.9 88.7
16)	Stafford, Det.	98	58	59.2	847	8.64 4	4.1 3	3.1 88.3
17)	Bridgewater, Car.	90	62	68.9	712	7.91 2	2.2 3	3.3 86.0
18)	Tannehill, Ten.	92	49	53.3	498	5.41 5	5.4 1	1.1 82.6
19)		~ -		55.8	621	6.54 3	3.2 2	2.1 77.6
	Wentz, Phi.	95	53				2 2 2	2 2 7 7 2
20)	Wentz, Phi. *Burrow, Cin.	91	55	60.4	639	7.02 2	2.2 3	3.3 75.3 5.0 75.1
20)	Wentz, Phi. *Burrow, Cin. Rivers, Ind.	91 100	55 60	60.4 60.0	639 732	7.02 2 7.32 4	4.0 5	5.0 75.1
20) 21) 22)	Wentz, Phi. *Burrow, Cin. Rivers, Ind. Fitzpatrick, Mia.	91 100 57	55 60 31	60.4 60.0 54.4	639 732 303	7.02 2 7.32 4 5.32 4	4.0 5 7.0 3	5.0 75.1 5.3 71.0
20) 21) 22) 23)	Wentz, Phi. *Burrow, Cin. Rivers, Ind. Fitzpatrick, Mia. Foles, Chi.	91 100 57 81	55 60 31 42	60.4 60.0 54.4 51.9	639 732 303 356	7.02 2 7.32 4 5.32 4 4.40 4	4.0 5 7.0 3 4.9 2	5.0 75.1 5.3 71.0 2.5 69.8
20) 21) 22)	Wentz, Phi. *Burrow, Cin. Rivers, Ind. Fitzpatrick, Mia.	91 100 57	55 60 31	60.4 60.0 54.4	639 732 303	7.02 2 7.32 4 5.32 4	4.0 5 7.0 3	5.0 75.1 5.3 71.0
20) 21) 22) 23) 24)	Wentz, Phi. *Burrow, Cin. Rivers, Ind. Fitzpatrick, Mia. Foles, Chi. K. Murray, Ariz	91 100 57 81 88	55 60 31 42 49	60.4 60.0 54.4 51.9 55.7 59.8	639 732 303 356 551	7.02 2 7.32 4 5.32 4 4.40 4 6.26 4	4.0 5 7.0 3 4.9 2 4.5 5	5.0 75.1 5.3 71.0 2.5 69.8 5.7 66.1
20) 21) 22) 23) 24) 25)	Wentz, Phi. *Burrow, Cin. Rivers, Ind. Fitzpatrick, Mia. Foles, Chi. K. Murray, Ariz Wilson, Sea.	91 100 57 81 88 82	55 60 31 42 49	60.4 60.0 54.4 51.9 55.7 59.8 50.6	639 732 303 356 551 506	7.02 2 7.32 4 5.32 4 4.40 4 6.26 4 6.17 3	4.0 5 7.0 3 4.9 2 4.5 5 3.7 5	5.0 75.1 5.3 71.0 2.5 69.8 5.7 66.1 6.1 64.4 4.6 64.0
20) 21) 22) 23) 24) 25) 26)	Wentz, Phi. *Burrow, Cin. Rivers, Ind. Fitzpatrick, Mia. Foles, Chi. K. Murray, Ariz Wilson, Sea. Mayfield, Cle.	91 100 57 81 88 82 87	55 60 31 42 49 49	60.4 60.0 54.4 51.9 55.7 59.8 50.6	639 732 303 356 551 506 493	7.02 2 7.32 4 5.32 4 4.40 4 6.26 4 6.17 3 5.67 4	4.0 5 7.0 3 4.9 2 4.5 5 3.7 5 4.6 4	5.0 75.1 5.3 71.0 2.5 69.8 5.7 66.1 6.1 64.4 4.6 64.0 5.3 62.0

NFL	/ LEADING RUSHERS					
Rank	Player, Team	Att	Yards	Avg	Long	TD
1)	Henry, Ten.	256	1257	4.9	94t	12
2)	Cook, Min.	219	1130	5.2	70t	13
3)	*J. Robinson, Jac.	194	890	4.6	39	6
4)	Jones, T.B.	162	820	5.1	98t	5
5)	Jacobs, L.V.	206	782	3.8	24	9
6t)	Chubb, Cle.	115	719	6.3	59	6
6t)	Drake, Ariz	168	719	4.3	69t	7
8)	Elliott, Dal.	181	707	3.9	24	5
9)	Hunt, Cle.	157	706	4.5	33	4
10)	*Edwards-Helaire, K.C.	151	692	4.6	31	4
11)	K. Murray, Ariz (QB)	97	650	6.7	48	10
12t)	Conner, Pit.	145	645	4.4	59	5
12t)	*A. Gibson, Was.	139	645	4.6	40	11
14)	A. Jones, G.B.	130		4.8		6
15)	Gurley, Atl.	167	610	3.7	35t	9
16)	Sanders, Phi.	108		5.6		3
17)	Kamara, N.O.	128	585	4.6	49	8
	Jackson, Bal. (QB)	103	575	5.6	50t	3
18t)	Montgomery, Chi.	142	575	4.0	57	1
20)	Harris, N.E.	110	561	5.1	41	2
21)	Gordon, Den.	134	554	4.1	43t	6
22)	Murray, N.O.	121	551	4.6	36t	4
23)	Gore, NY-J	141	521	3.7	17	1
24)	*Taylor, Ind.	135	518	3.8	21	4
25)	Henderson, LA-R	120	510	4.3	40	4
26)	Davis, Car.	126	504	4.0	25	3
27)	Singletary, Buf.	110	483	4.4	24	1
28)	Peterson, Det.	119	444	3.7	27	4
29)	Mixon, Cin.	119	428	3.6	34t	3
30)	Lindsay, Den.	82	414	5.0	55t	1
31)	J. Williams, G.B.	98	409	4.2	25	2
32)	Da. Johnson, Hou.	103	408	4.0	29	3
33)	Jones, NY-G (QB)	55		7.3		1
34t)	Gaskin, Mia.	100		3.9	21	2
34t)	Newton, N.E. (QB)	92	387	4.2		9
36)	*Dobbins, Bal.	72		5.3	11	5
37)	Wilson, Sea. (QB)	61		6.2		1
38)	Edwards, Bal.	85	376	4.4	25	
39)	Brown, LA-R	87	371	4.3		5
40)	Gallman, NY-G	93	369			
41)	Carson, Sea.	74	364	4.9	29t	4
42t)	*Kelley, LA-C	109	346	3.2	33	2
	Mostert, S.F.	67		5.2		2
44)	•	70		4.9		1
45)	Mattison, Min.	74		4.6		1
46)	*Swift, Det.	70		4.7		4
47)	Booker, L.V.	59		5.5		3
	Hill, Atl.	73		4.3		
	McKinnon, S.F.	80	315			5
50)	J. Allen, Buf. (QB)	81	311	3.8	19	6

WEEK 12 / THROUGH MONDAY, NOVEMBER 30, 2020

NFL / THIRD-AND-ONE RUSHING LEA	ADERS		
Rank Player, Team	Att	FD	Pct
1t) Jones, T.B.	6	6	100.0
lt) Snell, Pit.	6	6	100.0
lt) T. Hill, N.O.	5	5	100.0
1t) Murray, N.O.	5		100.0
<pre>1t) Barber, Was.</pre>	4	4	100.0
<pre>1t) Bernard, Cin.</pre>	4	4	100.0
<pre>1t) *Burrow, Cin.</pre>	4		100.0
1t) Kamara, N.O.	4	4	100.0
1t) Montgomery, Chi.	4		100.0
lt) Yeldon, Buf.	4		100.0
1t) Armah, Car.	3	3	100.0
1t) Brees, N.O.	3	3	100.0
1t) McKinnon, S.F.	3	3	100.0
lt) McKissic, Was.	3	3	100.0
15) Newton, N.E.	10	9	90.0
16) Drake, Ariz	9	8	88.9
17) Edwards, Bal.	8	7	87.5
18t) Brown, LA-R	7	6	85.7
18t) Hunt, Cle.	7	6	85.7
18t) J. Williams, G.B.	7	6	
21) Wentz, Phi.	6	5	83.3
22) *Moss, Buf.	5	4	80.0
23t) Ballage, NY-J-LA-C	4	3	75.0
23t) Burkhead, N.E.	4	3	75.0
23t) Davis, Car.	4	3	75.0
23t) *A. Gibson, Was.	4	3	75.0
23t) Gordon, Den.	4	3	75.0
23t) Gore, NY-J	4	3	75.0
23t) Gurley, Atl.	4	3	75.0
23t) Du. Johnson, Hou.	4	3	75.0
23t) Tannehill, Ten.	4	3	75.0
23t) Wilson, S.F.	4	3	75.0
33t) Elliott, Dal.	11	8	72.7
33t) Henry, Ten.	11	8	72.7
35) Da. Johnson, Hou.	7	5	71.4
36) Conner, Pit.	6	4	66.7
37) *J. Robinson, Jac.	8	5	62.5
38t) Cook, Min.	10	6	60.0
38t) *Kelley, LA-C	10	6	60.0
38t) Peterson, Det.	5	3	60.0
41t) Gaskin, Mia.	6	3	50.0
41t) Jacobs, L.V.	6	3	50.0
41t) Mixon, Cin.	6	3	50.0
44) J. Allen, Buf.	7	3	
, - ,		-	

NFL ,	/ LEADER	S IN	RECEPTIONS
- I	<b>5</b> 1	_	

NFL /	LEADERS IN RECEPTIONS					
Rank	Player, Team	Rec	Yards	Avg	Long	$\mathtt{TD}$
1)	Allen, LA-C	85	875	10.3	28	7
2)	Diggs, Buf.	80	945	11.8	49	4
3)	Hopkins, Ariz	77		12.6	60	4
4)	Diggs, Buf. Hopkins, Ariz Anderson, Car.	75	912	12.2	75t	2
5t)	Kelce, K.C. (TE)	74		13.2	45	7
5t)	D. Adams, G.B.	74	908	12.3	49	11
7)	Kelce, K.C. (TE) D. Adams, G.B. Boyd, Cin.	72	725	10.1	25	3
8t)	Cooper, Dal.	71	848	11.9	58	3
8t)	Robinson, Chi.	71	829	11.7	42	5
	Lockett, Sea.	70		11.0	47t	8
11)	McLaurin, Was.	69		14.0		3
	T. Hill, K.C.	68	1021	15.0	75t	13
	Kamara, N.O. (RB)	68		9.5	52t	4
14)	Kupp, LA-R	66		11.6		2
15)	<pre>Kupp, LA-R Waller, L.V. (TE)</pre>	64		8.5	26	5
	Woods, LA-R	61		11.1	56t	
	Metcalf, Sea.	58		17.9		9
	Smith-Schuster, Pit.	58		9.2	31t	
	Beasley, Buf.	57		11.7	29	3
	Ridley, Atl.	54		14.8	63	7
	Samuel, Car.	54		9.6	35	3
	Fuller, Hou.	53		16.6	77t	
	*Lamb, Dal.	53		12.3	43t	
	*Jefferson, Min.	52		17.7	71t	
	Cooks, Hou.	52		13.8	57t	
	Parker, Mia.	52	642		28	4
	Davis, Car. (RB)	52		6.3	23	2
	Moore, Car.	50		18.5	74t	4
	Thielen, Min.	49		13.2	51	11
	Godwin, T.B.	49		11.5	44	3
	D. Johnson, Pit.	49		11.0	46	4
	*Higgins, Cin.	48		14.0	67	5
	M. Evans, T.B.	48		12.8	50	
	Henry, LA-C (TE)	48		10.5	33	3
	Landry, Cle.	46		13.3	32	1
	McKissic, Was. (RB)	46		7.3	26	0
	J. Jones, Atl.	45		15.0	44	3
	Hockenson, Det. (TE)	45		11.8	51	5
	Gage, Atl.	45		10.5	27	1
	Engram, NY-G (TE)	44		10.8	53	1
	Schultz, Dal. (TE)	44		9.8	28	3
	Hines, Ind. (RB)	44		8.2	29t	4
	M. Jones, Det.	43		11.7	27t	
	Fitzgerald, Ariz	43		7.8	18	0
	C. Davis, Ten.	42		14.7	50	3
	Chark, Jac.	41		13.0	73t	
	Hurst, Atl. (TE)	41		11.2	42t	
	Shepard, NY-G	41		8.8		
	Ward, Phi.	41		7.2		
	A. Brown, Ten.	41		16.0	73t	
	Fant, Den. (TE)	40		10.9	32	2
	Edmonds, Ariz (RB)	40		7.8	30	
JUL)	Editorido, ALIZ (ND)	40	211	7.0	50	ی

### NFL / RECEIVING YARDAGE LEADERS

NFL	/ RECEIVING YARDAGE LE	ADERS					
Rank	Player, Team		Yards	Rec	Avg	Long	TD
1)	Metcalf, Sea.		1039	58	17.9	62	9
2)	T. Hill, K.C.		1021	68	15.0	75t	13
3)	Kelce, K.C. (TE)		978	74	13.2	45	7
4)	Hopkins, Ariz		967	77	12.6	60	4
5)	McLaurin, Was.		963		14.0		
6)	Diggs, Buf.		945		11.8	49	4
7)	Moore, Car.		924		18.5		4
	*Jefferson, Min.		918		17.7		6
,	Anderson, Car.		912		12.2	75t	2
	D. Adams, G.B.		908		12.3	49	11
	Fuller, Hou.		879		16.6	77t	8
12)	Allen, LA-C		875		10.3	28	7
	Cooper, Dal.		848		11.9	58	3
14)	Robinson, Chi.		829		11.7	42	5
15)	Ridley, Atl.		797		14.8	63	
16)	Lockett, Sea.		771		11.0	47t	
17)	Kupp, LA-R		763		11.6	55t	2
	Boyd, Cin.		725		10.1	25	3
19)	Cooks, Hou.		719		13.8	57t	
,	Woods, LA-R		679		11.1	56t	
	J. Jones, Atl.		677		15.0	44	3
	*Higgins, Cin.		673		14.0	67	5
23)	Beasley, Buf.		667		11.7	29	3
24)	*Lamb, Dal.		650		12.3	43t	
	Kamara, N.O. (RB)		646		9.5	52t	4
			646				
	Thielen, Min.		642		13.2 12.3	51	11
28)	Parker, Mia.		638		16.0	28 73t	4
	A. Brown, Ten.						
29)	C. Davis, Ten.		619		14.7		3
30)	Landry, Cle.		614		13.3	32	1
31)	M. Evans, T.B.		613		12.8	50	11
	*Jeudy, Den.		589			48t	
33)	D. Slayton, NY-G		584		15.4		
34)	Patrick, Den.		563		15.6	61	3
35)	Godwin, T.B.		562		11.5	44	3
36)	*Claypool, Pit.		559		14.3	84t	
37)	Waller, L.V. (TE)		542		8.5	26	5
38)	Gallup, Dal.		538		14.5	52	1
39)	D. Johnson, Pit.		537		11.0	46	4
40)	Smith-Schuster, Pit.		535	58	9.2	31t	5
41)	Chark, Jac.		534		13.0	73t	
42)	Hockenson, Det. (TE)		530		11.8	51	5
	Williams, LA-C		529		16.5	64t	
	Valdes-Scantling, G.B	١.	518		20.7	78t	
	Samuel, Car.		517		9.6	35	3
46)			509		13.4		2
47)	Gronkowski, T.B. (TE)		505	37	13.6	48	4
48)	M. Jones, Det.		503	43	11.7	27t	5
	Byrd, N.E.		502			42t	
49t)	Henry, LA-C (TE)		502	48	10.5	33	3

WEEK 12 / THROUGH MONDAY, NOVEMBER 30, 2020

NFL	/ THIRD-DOWN RECEIVING LEA	DERS				
Rank	Player, Team	Rec	Yards	Avg L	ong I	'D
1)	Allen, LA-C	26	284	10.9	28	6
2)	Samuel, Car.	25	282	11.3	24	1
3)	D. Adams, G.B.	23	316	13.7	49	4
4)	Smith-Schuster, Pit.	22	190	8.6	21	3
5t)	*Lamb, Dal.	19	226	11.9	37	1
5t)	Waller, L.V. (TE)	19	190	10.0	26	0
7t)	Gage, Atl.	18	197	10.9	27	0
7t)	Diggs, Buf.	18	185	10.3	21	1
9)	Boyd, Cin.	17	171	10.1	23	2
10t)	*Jefferson, Min.	16	288	18.0	54	1
10t)	Kelce, K.C. (TE)	16	239	14.9	44	2
10t)	Engram, NY-G (TE)	16	207	12.9	53	0
13t)	Kupp, LA-R	15	289	19.3	55t	1
13t)	Hopkins, Ariz	15	234	15.6	60	2
13t)	Ridley, Atl.	15	183	12.2	27	3
13t)	Tate, NY-G	15	150	10.0	21	0
17t)	T. Hill, K.C.	14	243	17.4	44t	4
17t)	*Claypool, Pit.	14	236	16.9	35t	2
17t)	Godwin, T.B.	14	195	13.9	44	1
17t)	Woods, LA-R	14	142	10.1	31	2
17t)	Ward, Phi.	14	130	9.3	29t	1
	McKissic, Was. (RB)	14	115	8.2	26	0
17t)	Firkser, Ten. (TE)	14	102	7.3	14	0
17t)	Kamara, N.O. (RB)	14	102	7.3	21	1
25t)	Moore, Car.	13	220	16.9	57t	1
25t)	Patrick, Den.	13	215	16.5	40	2
25t)	Andrews, Bal. (TE)	13	198	15.2	30	3
25t)	Crowder, NY-J	13	190		69t	1
	McLaurin, Was.	13	164		33	0
	Hockenson, Det. (TE)	13	157		35	0
	A. Miller, Chi.	13	136		28t	
	M. Evans, T.B.	13	122		22	4
	D. Johnson, Pit.	13	115		20	1
	Henry, LA-C (TE)	13	113	8.7	18	2
	Shepard, NY-G	13	88	6.8	21	1
	Williams, LA-C	12	254		64t	2
	Fuller, Hou.	12	195	16.3	77t	2
	Smith, N.O.	12	162		29	1
	Thielen, Min.	12	132		35	3
	Beasley, Buf.	12	130	10.8	23	1
	Anderson, Car.	12	127		41t	1
	Fitzgerald, Ariz	12	82	6.8	11	0
	Amendola, Det.	11	220	20.0	50	0
	Renfrow, L.V.	11	204		53	1
	*Jeudy, Den.	11			43	1
	Metcalf, Sea.	11	165	15.0	52	1
	Landry, Cle.	11	127		20	0
	Ebron, Pit. (TE)	11		11.5	22	1
	Bourne, S.F.	11	123	11.2	20	0
	Parker, Mia.	11	122		23	2
	Snead, Bal.	11			19t	1
	Meyers, N.E.	11	93	8.5	19	0
43t)	Lockett, Sea.	11	88	8.0	16	0

NFL	/ LEADING SCORERS, NONKICKER	<u>s</u>					
Rank	Player, Team	TD	Rush	Rec	Ret	X2	Pts
1)	Cook, Min. (RB)	14	13	1	0	3	90
2)	T. Hill, K.C. (WR)	14	1	13	0	0	84
3t)	Henry, Ten. (RB)	12	12	0	0	0	72
3t)	Kamara, N.O. (RB)	12	8	4	0	0	72
5)	Thielen, Min. (WR)	11	0	11	0	1	68
6t)		11	0	11	0	0	66
,	D. Adams, G.B. (WR)						
6t)	M. Evans, T.B. (WR)	11	0	11	0	0	66
6t)	*A. Gibson, Was. (RB)	11	11	0	0	0	66
9t)	*Claypool, Pit. (WR)	10	2	8	0	0	60
9t)	± ,	10	10	0	0	0	60
	A. Brown, Ten. (WR)	9	0	8	1	0	54
11t)	Gurley, Atl. (RB)	9	9	0	0	0	54
	Jacobs, L.V. (RB)	9	9	0	0	0	54
11t)	Metcalf, Sea. (WR)	9	0	9	0	0	54
11t)	Newton, N.E. (QB)	9	9	0	0	0	54
16)	*J. Robinson, Jac. (RB)	8	6	2	0	1	50
17t)	Fuller, Hou. (WR)	8	0	8	0	0	48
	Hunt, Cle. (RB)	8	4	4	0	0	48
	A. Jones, G.B. (RB)	8	6	2	0	0	48
	Lockett, Sea. (WR)	8	0	8	0	0	48
	J. Smith, Ten. (TE)	8	1	7	0	0	48
	Allen, LA-C (WR)	7	0	7	0	1	44
		7	5	2	0	1	
	Elliott, Dal. (RB)						44
	Ridley, Atl. (WR)	7	0	7	0	1	44
	J. Allen, Buf. (QB)	7	6	1	0	0	42
	Carson, Sea. (RB)	7	4	3	0	0	42
25t)	Drake, Ariz (RB)	7	7	0	0	0	42
25t)	Gordon, Den. (RB)	7	6	1	0	0	42
25t)	Kelce, K.C. (TE)	7	0	7	0	0	42
25t)	Tonyan, G.B. (TE)	7	0	7	0	0	42
25t)	Woods, LA-R (WR)	7	2	5	0	0	42
32t)	Hines, Ind. (RB)	6	2	4	0	1	38
32t)	*Jefferson, Min. (WR)	6	0	6	0	1	38
	Agholor, L.V. (WR)	6	0	6	0	0	36
	Andrews, Bal. (TE)	6	0	6	0	0	36
	Burkhead, N.E. (RB)	6	3	3	0	0	36
	Chubb, Cle. (RB)	6	6	0	0	0	36
	Gallman, NY-G (RB)	6	6	0	0	0	36
	T. Hill, N.O. (QB)	6	5	1	0	0	36
		6	5	1	0	0	36
	Jones, T.B. (RB)	6		6			
	Kirk, Ariz (WR)		0		0	0	36
	McCaffrey, Car. (RB)	6	5	1	0	0	36
	McKinnon, S.F. (RB)	6	5	1	0	0	36
,	*Swift, Det. (RB)	6	4	2	0	0	36
	Hockenson, Det. (TE)	5	0	5	0	1	32
	Smith-Schuster, Pit. (WR)	5	0	5	0	1	32
47t)	*Aiyuk, S.F. (WR)	5	2	3	0	0	30
47t)	Brown, LA-R (RB)	5	5	0	0	0	30
47t)	Burton, Ind. (TE)	5	2	3	0	0	30
47t)	Cole, Jac. (WR)	5	0	4	1	0	30
47t)	Conner, Pit. (RB)	5	5	0	0	0	30
	Davis, Car. (RB)	5	3	2	0	0	30
	*Edwards-Helaire, K.C. (RB)	5	4	1	0	0	30
	Graham, Chi. (TE)	5	0	5	0	0	30
	Henderson, LA-R (RB)	5	4	1	0	0	30
	*Higgins, Cin. (WR)	5	0	5	0	0	30
	M. Jones, Det. (WR)	5	0	5	0	0	30
	Dav. Moore, Sea. (WR)	5	0	5	0	0	30
	Robinson, Chi. (WR)	5	0	5	0	0	30
		5 5	2	3	0	0	
							30
	Waller, L.V. (TE)	5	0	5	0	0	30
	Wentz, Phi. (QB)	5	5	0	0	0	30
4/t)	Wilson, S.F. (RB)	5	4	1	0	0	30

WEEK 12 / THROUGH MONDAY, NOVEMBER 30, 2020

	/ LEADING SCORERS, KICKERS Player, Team	PAT	FG	Pct	Long	Pts
1)			29/30			
2)	Succop, T.B.		22/24			
3)			23/25	920	50 54	100
4t)			20/22	920	53	
4t)		26/26	24/25	960	56	
4t)			24/23		56 56	98 98
7)	*Blankenship, Ind.		23/26			
8)	*Bass, Buf.	27/22	21/27	770	2.7	
9)	Gano, NY-G	17/17	25/26	.962		
	Bullock, Cin.		21/25			
	Butker, K.C.		17/19			
					58	06
	Tucker, Bal.	29/29	19/20 15/15	1 000	55 61	86
	Myers, Sea. Z. Gonzalez, Ariz	38/40	15/15	7.000	56	83 82
			16/21			
,	McManus, Den.	18/19	21/22	.955	58 59	81
,	Zuerlein, Dal.		21/24			
	Fairbairn, Hou.		18/21			80
	Gostkowski, Ten.	32/34	16/24	.667	55	80
	Prater, Det.	26/26	18/25	.720	59	
	Crosby, G.B.		13/13			79
	Boswell, Pit.		16/17	.941	59	
	Badgley, LA-C		17/22			
	Folk, N.E.		19/21			
	Gould, S.F.	27/28	16/18	.889	52	75
25)		20/20	18/20	.900	55	
26)			15/17			73
27)	± '		16/22	.727	50	71
	Bailey, Min.		10/12		53	
29)			11/15			
	*Sloman, LA-R-Ten.	18/21	8/11	.727	42	42
31)	Ficken, NY-J	8/10	9/10	.900	54	
32)	Castillo, NY-J	4/4	7/9	.778	55	25
33)	Lambo, Jac.	8/10	5/5	1.000	59	
34)	•	2/ 2	6/8	.750	54	
35)	± ·		4/5	.800	48	
36)		2/ 2	3/ 3	1.000	52	11
37)	Forbath, CarChiLA-R	4/ 5				
38t)	Brown, Jac.	1/ 1		.500	31	4
38t)	Fry, Atl.	1/ 2	1/ 1	1.000	23	4
40)		2/ 2	0/2	.000		2
41)	*Wright, Jac.	1/ 2				1
		0/1				

NFL	/ TOUCHBACKS ON KICKOFFS	
Rank	Player, Team	TB
1)	Pinion, T.B.	62
2)	Slye, Car.	56
3)	Butker, K.C.	50
4t)	Hopkins, Was.	45
10)	Hacz, N.O.	45
6)	Tucker, Bal. Sanders, Mia.	43
7)	Sanders, Mia.	42
	*Bass, Buf.	41
8t)	Bullock, Cin.	41
	Gostkowski, Ten.	39
10t)	Zuerlein, Dal.	39
12t)	Carlson, L.V.	38
12t)	Long, LA-C	38
14t)	Boswell, Pit.	37
14t)	Myers, Sea.	37
16t)	Bailey, Min.	36
16t)	Crosby, G.B.	36
16t)	McManus, Den.	36
19t)	Bailey, N.E.	34
	Z. Gonzalez, Ariz	34
21)	Fairbairn, Hou. Elliott, Phi.	33
22)	Elliott, Phi.	32
	Parkey, Cle.	30
24)	Sanchez, Ind.	29
25t)	Santos, Chi.	28
25t)	Wishnowsky, S.F.	28
	Gano, NY-G	24
	Cooke, Jac.	22
	Koo, Atl.	22
	*Sloman, LA-R-Ten.	22
	Fox, Det.	16
32)	Ficken, NY-J	13
33)	*Mann, NY-J	10
34)	Gay, IndLA-R	9
	*Hofrichter, Atl.	8
	Forbath, CarChiLA-R	4
,	Rosas, Jac.	4
,	J. Scott, G.B.	4
	*Blankenship, Ind.	3
	Fry, Atl.	2
	Lambo, Jac.	2
42)	Gould, S.F.	1

WEEK 12 / THROUGH MONDAY, NOVEMBER 30, 2020

### NFL / MOST YARDS FROM SCRIMMAGE

NF L	MOSI TARDS FROM SCRIMMAGE		makal		D	- la d -a -		D = = -		
- 1	n1	1	Total	_		shing	_		eivir	_
	Player, Team		Att+Rec	_	Yards		_	Yards		Avg
1)	Cook, Min. (RB)	1385	248		1130			255	29	8.8
2)	Henry, Ten. (RB)	1350	270	5.0	1257			93	14	6.6
3)	Kamara, N.O. (RB)	1231	196	6.3		128		646	68	9.5
4)	*J. Robinson, Jac. (RB)	1170	230	5.1		194		280	36	7.8
5)	T. Hill, K.C. (WR)	1081		13.9	60	10	6.0	1021		15.0
6)	Metcalf, Sea. (WR)	1039		17.9	0	0		1039		17.9
7)	McLaurin, Was. (WR)	993	71	14.0	30	2	15.0	963	69	14.0
8)	Jones, T.B. (RB)	981	189	5.2	820	162	5.1	161	27	6.0
9)	Kelce, K.C. (TE)	978	74	13.2	0	0		978	74	13.2
10)	Hopkins, Ariz (WR)	967	77	12.6	0	0		967	77	12.6
11)	Elliott, Dal. (RB)	963	220	4.4	707	181	3.9	256	39	6.6
12)	Jacobs, L.V. (RB)	957	233	4.1	782	206	3.8	175	27	6.5
13t)	Diggs, Buf. (WR)	945	80	11.8	0	0		945	80	11.8
13t)	Moore, Car. (WR)	945	51	18.5	21	1	21.0	924	50	18.5
15)	*Edwards-Helaire, K.C. (RB	926	181	5.1	692	151	4.6	234	30	7.8
16)	*Jefferson, Min. (WR)	918	52	17.7	0	0		918	52	17.7
17)	Anderson, Car. (WR)	915		12.0	3	1	3.0	912	75	12.2
18)	D. Adams, G.B. (WR)	908		12.3	0	0		908	74	12.3
19)	A. Jones, G.B. (RB)	885	163	5.4		130	4.8	261	33	7.9
20)	Fuller, Hou. (WR)	879		16.3	0	1	0.0	879		16.6
21)	*A. Gibson, Was. (RB)	878	171	5.1		139	4.6	233	32	7.3
22)	Allen, LA-C (WR)	875		10.3	0	0		875		10.3
23)	Cooper, Dal. (WR)	859		11.6	11	3	3.7	848		11.9
24)	Hunt, Cle. (RB)	857	179	4.8		157	4.5	151	22	6.9
25)	Davis, Car. (RB)	833	178	4.7		126	4.0	329	52	6.3
26)	Robinson, Chi. (WR)	828		11.5	-1		-1.0	829		11.7
20)		827	177	4.7		142	4.0	252	35	7.2
28)	Montgomery, Chi. (RB)			14.2	14	3	4.7	797		14.8
20)	Ridley, Atl. (WR)	811 803	183	4.4		168	4.7	84		5.6
,	Drake, Ariz (RB)	796							15	
30)	Kupp, LA-R (WR)			11.4	33	4		763		11.6
31)	Woods, LA-R (WR)	794	81	9.8	115	20	5.8	679		11.1
32)	Conner, Pit. (RB)	790	170	4.6		145	4.4	145	25	5.8
33)	Lockett, Sea. (WR)	771		11.0	0	0		771		11.0
34)	Chubb, Cle. (RB)	768	121	6.3		115	6.3	49	6	8.2
35)	Boyd, Cin. (WR)	763		10.0	38	4	9.5	725		10.1
36)	*Taylor, Ind. (RB)	745	161	4.6		135	3.8	227	26	8.7
37)	Sanders, Phi. (RB)	723	127			108	5.6	123	19	6.5
38)	Cooks, Hou. (WR)	719		13.8	0	0		719		13.8
39)	*Higgins, Cin. (WR)	701		13.2	28	5	5.6	673		14.0
40)	*Lamb, Dal. (WR)	695		11.6	45	7	6.4	650		12.3
41)	Gurley, Atl. (RB)	692	183	3.8	610	167	3.7	82	16	5.1
42)	Singletary, Buf. (RB)	690	138	5.0	483	110	4.4	207	28	7.4
43)	Murray, N.O. (RB)	683	136	5.0	551	121	4.6	132	15	8.8
44)	J. Jones, Atl. (WR)	677	45	15.0	0	0		677	45	15.0
45)	Beasley, Buf. (WR)	667	57	11.7	0	0		667	57	11.7
46)	Thielen, Min. (WR)	661	52	12.7	15	3	5.0	646	49	13.2
47)	Edmonds, Ariz (RB)	655	110	6.0	344	70	4.9	311	40	7.8
48)	K. Murray, Ariz (QB)	650	97	6.7	650	97	6.7	0	0	
49)	Parker, Mia. (WR)	642	52	12.3	0	0		642	52	12.3
50)	Gordon, Den. (RB)	641	154	4.2	554	134	4.1	87	20	4.4

WEEK 12 / THROUGH MONDAY, NOVEMBER 30, 2020

	/ LEADERS IN FIRST DOWNS			
Rank	Player, Team	Rush	Rec	Tot
1)	Cook, Min. (RB)	62	12	74
2)	Kamara, N.O. (RB)	41	29	70
3)	Henry, Ten. (RB)	64	4	68
4)	Elliott, Dal. (RB)	47	15	62
5)	*J. Robinson, Jac. (RB)	47	12	59
6)	Kelce, K.C. (TE)	0	54	54
7)	Allen, LA-C (WR)	0	53	53
8)	Hopkins, Ariz (WR)	0	52	52
9)	Jacobs, L.V. (RB)	46	5	51
10)	Hunt, Cle. (RB)	38	11	49
11)	Hunt, Cle. (RB) D. Adams, G.B. (WR)	0	48	48
12)	T. Hill, K.C. (WR)	3	44	47
	Drake, Ariz (RB)	43	3	46
13t)	Montgomery, Chi. (RB)	32	14	46
	McLaurin, Was. (WR)	2	43	45
	Metcalf, Sea. (WR)	0	45	45
	Davis, Car. (RB)	29	15	44
	*Edwards-Helaire, K.C. (RB)	35	9	44
	A. Jones, G.B. (RB)	32	12	44
	*Taylor, Ind. (RB)	34	10	44
21t)	Conner, Pit. (RB)	36	7	43
21t)	Moore, Car. (WR)	1	42	43
	Boyd, Cin. (WR)	1	41	42
23t)	Cooper, Dal. (WR)	0	42	42
23t)	*A. Gibson, Was. (RB)	33	9	42
	Henderson, LA-R (RB)	35	7	42
23t)	Jones, T.B. (RB)	40	2	42
23t)	Ridley, Atl. (WR)	1	41	42
	Robinson, Chi. (WR)	0	42	42
30)	K. Murray, Ariz (QB)	41	0	41
31t)	Anderson, Car. (WR)	0	40	40
31t)	Diggs, Buf. (WR)	0	40	40
31t)	Lockett, Sea. (WR)	0	40	40
31t)	Newton, N.E. (QB)	39	1	40
	Gurley, Atl. (RB)	36	3	39
35t)	Woods, LA-R (WR)	8	31	39
	Chubb, Cle. (RB)	35	3	38
37t)	M. Evans, T.B. (WR)	0	38	38
37t)	Fuller, Hou. (WR)	0	38	38
	Waller, L.V. (TE)	0	38	38
41t)	*Higgins, Cin. (WR)	1	36	37
41t)	*Jefferson, Min. (WR)	0	37	37
41t)	Parker, Mia. (WR)	0	37	37
	Singletary, Buf. (RB)	31	6	37
	Beasley, Buf. (WR)	0	36	36
45t)	Edmonds, Ariz (RB)	18	18	36
	Sanders, Phi. (RB)	30	6	36
	Hines, Ind. (RB)	14	21	35
	Kupp, LA-R (WR)	3	32	35
	McKissic, Was. (RB)	17	18	35
48t)	Thielen, Min. (WR)	0	35	35

### NFL / LEADING PUNTERS

										Opp	Ret	In	Net
Rank	Player, Team	No	Yards	Lg	Avg	TB	Blk	Dwn	OB	Ret	Yds	20	Avg
1)	Fox, Det.	42			50.3	6	0	7	3	12	69	19	45.8
2)	Bojorquez, Buf.	28	1396	72	49.9	6	0	2	4	11	105	11	41.8
3)	M. Dickson, Sea.	40	1991	67	49.8	4	0	7	1	18	142	20	44.2
4)	Johnston, Phi.	50	2443	66	48.9	4	0	3	2	34	242	16	42.4
5)	Way, Was.	45	2187	61	48.6	2	0	8	0	23	129	17	44.8
6)	Wishnowsky, S.F.	41	1984	60	48.4	6	1	3	1	16	85	15	42.4
7)	Bailey, N.E.	30	1444	64	48.1	2	0	6	3	7	38	16	45.5
8)	Martin, Den.	45	2165	69	48.1	3	1	3	9	20	193	12	41.6
9)	Sanchez, Ind.	31	1464	60	47.2	3	1	5	1	14	104	15	40.6
10)	Huber, Cin.	48	2265	70	47.2	6	0	11	2	18	133	14	41.9
11)	Cooke, Jac.	40	1877	67	46.9	3	0	12	5	12	74	18	43.6
12)	Anger, Hou.	40	1871	67	46.8	5	0	3	3	14	82	14	42.2
13)	Long, LA-C	42	1961	63	46.7	3	3	3	4	26	317	9	35.2
14)	*T. Townsend, K.C.	33	1539	67	46.6	6	0	3	5	9	87	11	40.4
15)	Hekker, LA-R	48	2237	63	46.6	5	0	8	7	14	217	25	40.0
16)	O'Donnell, Chi.	50	2325	64	46.5	4	0	8	1	21	260	21	39.7
17)	Pinion, T.B.	44	1994	62	45.3	2	0	4	8	18	139	14	41.3
18)	Koch, Bal.	37	1673	59	45.2	1	0	4	6	13	65	17	42.9
19)	Colquitt, Min.	36	1625	59	45.1	2	2	4	0	24	264	6	34.8
20)	*Mann, NY-J	56	2525	60	45.1	5	0	5	8	26	295	13	38.0
21)	J. Scott, G.B.	32	1435	62	44.8	2	1	4	8	13	198	10	36.3
22)	Gillan, Cle.	34	1520	59	44.7	1	0	3	2	20	193	10	38.4
23)	Dixon, NY-G	41	1824	71	44.5	2	0	12	0	13	103	23	41.0
24)	Haack, Mia.	46	2035	63	44.2	1	0	11	3	13	56	19	42.6
25)	Cole, L.V.	30	1321	63	44.0	0	0	4	5	9	82	14	41.3
26)	Lee, Ariz	36	1582	58	43.9	1	0	6	0	18	179	11	38.4
27)	Morstead, N.O.	40	1677	57	41.9	1	0	5	2	10	32	17	40.6
28)	*Hofrichter, Atl.	38	1571	56	41.3	2	0	3	4	13	72	9	38.4

### NFL / LEADING PUNTERS, NET AVERAGE

	/ LEADING PUNTERS, NET	ниши	1GE										
	_										Ret		
	Player, Team		Yards	_	_								Avg
1)	Fox, Det.	42			50.3	6	0	7	3	12			45.8
2)	Bailey, N.E.	30			48.1	2	0	6	3	7			45.5
3)	Way, Was.	45			48.6	2	0	8	0	23			44.8
4)	M. Dickson, Sea.	40	1991	67	49.8	4	0	7	1	18	142	20	44.2
5)	Cooke, Jac.	40	1877	67	46.9	3	0	12	5	12	74	18	43.6
6)	Koch, Bal.	37	1673	59	45.2	1	0	4	6	13	65	17	42.9
7)	Haack, Mia.	46	2035	63	44.2	1	0	11	3	13	56	19	42.6
8)	Johnston, Phi.	50	2443	66	48.9	4	0	3	2	34	242	16	42.4
9)	Wishnowsky, S.F.	41	1984	60	48.4	6	1	3	1	16	85	15	42.4
10)	Anger, Hou.	40	1871	67	46.8	5	0	3	3	14	82	14	42.2
11)	Huber, Cin.	48	2265	70	47.2	6	0	11	2	18	133	14	41.9
12)	Bojorquez, Buf.	28	1396	72	49.9	6	0	2	4	11	105	11	41.8
13)	Martin, Den.	45	2165	69	48.1	3	1	3	9	20	193	12	41.6
14)	Cole, L.V.	30	1321	63	44.0	0	0	4	5	9	82	14	41.3
15)	Pinion, T.B.	44	1994	62	45.3	2	0	4	8	18	139	14	41.3
16)	Dixon, NY-G	41	1824	71	44.5	2	0	12	0	13	103	23	41.0
17t)	Morstead, N.O.	40	1677	57	41.9	1	0	5	2	10	32	17	40.6
17t)	Sanchez, Ind.	31	1464	60	47.2	3	1	5	1	14	104	15	40.6
19)	*T. Townsend, K.C.	33	1539	67	46.6	6	0	3	5	9	87	11	40.4
20)	Hekker, LA-R	48	2237	63	46.6	5	0	8	7	14	217	25	40.0
21)	O'Donnell, Chi.	50	2325	64	46.5	4	0	8	1	21	260	21	39.7
22)	Gillan, Cle.	34	1520	59	44.7	1	0	3	2	20	193	10	38.4
23)	Lee, Ariz	36	1582	58	43.9	1	0	6	0	18	179	11	38.4
24)	*Hofrichter, Atl.	38	1571	56	41.3	2	0	3	4	13	72	9	38.4
25)	*Mann, NY-J	56	2525	60	45.1	5	0	5	8	26	295	13	38.0
26)	J. Scott, G.B.	32	1435	62	44.8	2	1	4	8	13	198	10	36.3
27)	Long, LA-C	42	1961	63	46.7	3	3	3	4	26	317	9	35.2
28)	Colquitt, Min.	36	1625	59	45.1	2	2	4	0	24	264	6	34.8

NFL	/ PUNT RETURN LEADERS						
Rank	Player, Team	Ret	FC	Yards	Avg	Long	TD
1)	Grant, Mia.	23	6	319	13.9	88t	1
2)	McCloud, Pit.	17	9	229	13.5	57	0
3)	D. Harris, N.O.	17	5	207	12.2	42	0
4)	Roberts, Buf.	19	8	217	11.4	38	0
5)	Erickson, Cin.	16	12	169	10.6	29	0
6)	Raymond, Ten.	21	8	195	9.3	40	0
7)	*Proche, Bal.	19	13	166	8.7	17	0
8)	*Lamb, Dal.	18	4	152	8.4	27	0
9)	Hines, Ind.	19	8	160	8.4	21	0
10)	Ward, Phi.	15	14	107	7.1	22	0
11)	Mickens, T.B.	15	12	99	6.6	14	0
12)	Hardman, K.C.	14	9	86	6.1	16	0
13)	S. Sims, Was.	16	7	96	6.0	19	0
14)	Webster, LA-R	16	11	84	5.3	15	0
15)	Kirk, Ariz	14	6	55	3.9	23	0

### NFL / KICKOFF RETURN LEADERS

Rank	Player, Team	Ret.	Yards	Ava	Long	TD
1)	*Duvernay, Bal.	13		30.5	_	1
2)	*Rodgers, Ind.	18		29.8		1
3)	Patterson, Chi.	28			104t	
4)	Roberts, Buf.	24	692	28.8	60	0
5)	D. Harris, N.O.	16	436	27.3	75	0
6)	B. Wilson, Cin.	21	571	27.2	103t	1
7)	Agnew, Det.	15	384	25.6	35	0
8)	McCloud, Pit.	15	363	24.2	49	0
9)	Cooper, Car.	18	430	23.9	38	0
10)	Olszewski, N.E.	17	397	23.4	33	0
11)	Pollard, Dal.	22	482	21.9	67	0
12)	D. Johnson, Was.	19	415	21.8	46	0
13)	*Peoples-Jones, Cle.	17	368	21.6	33	0
14)	Edmonds, Ariz	16	341	21.3	42	0
15)	*Reed, LA-C	21	435	20.7	46	0
16)	Scott, Phi.	16	322	20.1	40	0
17)	Powell, Atl.	16	321	20.1	29	0
18)	Raymond, Ten.	15	275	18.3	30	0

WEEK 12 / THROUGH MONDAY, NOVEMBER 30, 2020

### NFL / LEADERS IN INTERCEPTIONS

Rank	Player, Team	Int	Yards	Avg	Long	TD
1)	X. Howard, Mia.	7	71	10.1	29	0
2)	J. Jackson, N.E.	6	55	9.2	30	0
3t)	Simmons, Den.	4	83	20.8	46	0
3t)	Fitzpatrick, Pit.	4	77	19.3	37	1
3t)	C. Davis, T.B.	4	42	10.5	34	0
3t)	D. Williams, LA-R	4		5.3		
3t)	Fuller, Was.	4		0.0	0	0
8t)	Jackson, Car.	3	110	36.7	66	0
8t)	Heath, L.V.	3		29.7		0
8t)	Sorensen, K.C.	3	67	22.3	50t	1
8t)	Mathieu, K.C.	3	65	21.7	25t	1
8t)	Desir, NY-J-Bal.	3	58	19.3	35t	1
8t)	J. Jenkins, N.O.	3	53	17.7	36t	1
8t)	*Fuller, LA-R	3	45	15.0	37	0
8t)	M. Williams, N.O.	3		12.3		0
8t)	H. Smith, Min.	3		8.0		
8t)	Wilson, Min.	3	23	7.7	16	0
8t)	Bradberry, NY-G	3	19	6.3	19	0
8t)	Peters, Bal.	3		5.7		
8t)	Kirkpatrick, Ariz	3	13	4.3	13	0
8t)	Bates, Cin.	3		4.0		0
8t)	Hooker, Ten.	3	9	3.0	6	0
8t)	P. Peterson, Ariz	3	7	2.3	7	0
8t)	Diggs, Sea.	3	0		0	0
8t)	Kendricks, Min.	3	0	0.0	0	0

NFL	/ LEADERS IN SACKS	
Rank	Player, Team	Sacks
1)	Donald, LA-R (DE)	10.0
2t)	Garrett, Cle. (DE)	9.5
2t)		9.5
4t)	Z. Smith, G.B. (LB)	9.0
	T. Watt, Pit. (LB)	9.0
4L)	Pierre-Paul, T.B. (LB)	8.5
6)	Pierre-Paul, I.B. (LB)	
7t)	Dupree, Pit. (LB) Ogbah, Mia. (DE) Bosa, LA-C (DE)	8.0
7t)	Ogban, Mia. (DE)	8.0
9t)	Bosa, LA-C (DE)	7.5
9t)	Chubb, Den. (LB)	7.5
	Hyder, S.F. (DE)	7.5
	Floyd, LA-R (LB)	7.0
	Graham, Phi. (DE)	7.0
12t)	Tuitt, Pit. (DE)	7.0
15t)	Adams, Sea. (DB)	6.5
15t)	Jordan, N.O. (DE)	6.5
15t)		6.5
15t)		6.5
	Autry, Ind. (DE)	6.0
	Barrett, T.B. (LB)	6.0
	Burns, Car. (DE)	6.0
10+1	Crosby, L.V. (DE)	6.0
196)	Crosby, L.V. (DE)	
	Ngakoue, MinBal. (DE)	
	R. Okwara, Det. (DE)	6.0
19t)		6.0
	L. Williams, NY-G (DE)	6.0
	Barnett, Phi. (DE)	5.5
	Cox, Phi. (DT)	5.5
27t)	Jones, K.C. (DT)	5.5
27t)	Kerrigan, Was. (DE)	5.5
31t)	Dunlap, CinSea. (DE)	5.0
31t)	Klein, Buf. (LB)	5.0
31t)	Onyemata, N.O. (DT)	5.0
	Reddick, Ariz (LB)	5.0
	Settle, Was. (DT)	5.0
	A. Smith, Dal. (DE)	5.0
31t)		5.0
	White, T.B. (LB)	5.0
	Williams, NY-J (DT)	5.0
		4.5
	Houston, Ind. (DE) Hughes, Buf. (DE)	4.5
	Landry, Ten. (LB)	4.5
	Lawrence, Dal. (DE)	4.5
	Lawson, Cin. (DE)	4.5
	*Young, Was. (DE)	4.5
	Addison, Buf. (DE)	4.0
	Campbell, Bal. (DE)	4.0
46t)	Clark, K.C. (DE)	4.0
46t)	Davis, N.O. (LB)	4.0
46t)	Griffen, DalDet. (DE)	4.0
46t)	Judon, Bal. (LB)	4.0
46t)	Mercilus, Hou. (LB)	4.0
46t)	Suh, T.B. (DE)	4.0
46t)	Sweat, Phi. (DE)	4.0
46t)	Watt, Hou. (DE)	4.0
- /	-,,	

WEEK 12 / THROUGH MONDAY, NOVEMBER 30, 2020

NFL .	/ FUMBLE RECOVERIES			
Rank	Player, Team	TotRec	OffRec	DefRec
1t)	*Burrow, Cin.	4	4	0
1t)	Lock, Den.	4	4	0
1t)	Wentz, Phi.	4	4	0
4t)	Brady, T.B.	3	3	0
4t)	Clark, Bal.	3	1	2
4t)	*Herbert, LA-C	3	3	0
4t)	T. Hill, N.O.	3	3	0
4t)	J. Jackson, N.E.	3	1	2
4t)	Jackson, Bal.	3	3	0
	Tuioti-Mariner, Atl.	3	1	2
	Boston, Car.	2	0	2
	Brees, N.O.	2	2	0
	*Callaway, N.O.	2	0	2
	*Chinn, Car.	2	0	2
	Conner, Pit.	2 2	2	0
	David, T.B.	2	0 2	2 0
	Je. Davis, Mia. Elliott, Dal.	2	2	0
	Floyd, LA-R	2	0	2
	Foles, Chi.	2	2	0
	Fort, Bal.	2	0	2
	Garrett, Cle.	2	0	2
	Gray, N.O.	2	2	0
	M. Harris, S.F.	2	0	2
	*Hartsfield, Car.	2	0	2
11t)	Haynes, Car.	2	0	2
	Hill, LA-R	2	0	2
11t)	Hunt, Cle.	2	2	0
11t)	*Hurts, Phi.	2	2	0
11t)	Ingram, Bal.	2	2	0
	Jones, NY-G	2	2	0
	Kamara, N.O.	2	2	0
	Kelce, Phi.	2	2	0
	Leonard, Ind.	2	0	2
	Mayfield, Cle.	2 2	2	0
	McLeod, Phi. *Metellus, Min.	2	1	2 1
	A. Miller, Chi.	2	2	0
	Dav. Moore, Sea.	2	2	0
	Niemann, K.C.	2	0	2
	Norman, Buf.	2	0	2
	Peters, Bal.	2	0	2
	*Queen, Bal.	2	0	2
	Reynolds, LA-R	2	2	0
	Roethlisberger, Pit.	2	2	0
	Simmons, Ten.	2	0	2
11t)	S. Sims, Was.	2	2	0
11t)	Smith, N.O.	2	2	0
11t)	Z. Smith, G.B.	2	0	2
	Tannehill, Ten.	2	2	0
	Trubisky, Chi.	2	2	0
	Van Noy, Mia.	2	0	2
11t)	-	2	0	2
	Watson, Hou.	2	2	0
11t)	•	2	0	2
	D. Wilson, Dal.	2 2	0	2
11t)	Wilson, Min. *Wright, Was.	2	0 2	2 0
	Wright, Was. Wright, Sea.	2	0	2
/		2	0	4

WEEK 12 / THROUGH MONDAY, NOVEMBER 30, 2020

WEEK	12 / THROUGH MONDAY, NOVE	MBER 3	30, 202	20							
NFL / OFFENSIVE FUMBLE RECOVERIES											
	Player, Team		Yards	Ava	Long	TD					
1t)	*Burrow, Cin.	4	0	_	0	0					
1t)		4	0		0	0					
1t)	Wentz, Phi.	4	0		0						
4t)	Brady, T.B.	3	0	0.0	0	0					
4t)	- ·	3	0		0	0					
4t)	T. Hill, N.O.	3	0	0.0	0	0					
4t)	Jackson, Bal.	3	0	0.0	0	0					
8t)	Brees, N.O.	2	0	0.0	0	0					
8t)	Conner, Pit.	2	0	0.0	0	0					
8t)	Je. Davis, Mia.	2	0	0.0	0	0					
8t)	Elliott, Dal.	2	0	0.0	0	0					
8t)	Foles, Chi.	2	0	0.0	0	0					
8t)	Gray, N.O.	2	0	0.0	0	0					
8t)	Hunt, Cle.	2	0	0.0	0	0					
8t)	*Hurts, Phi.	2	0	0.0	0	0					
8t)	Ingram, Bal.	2	0	0.0	0	0					
8t)	Jones, NY-G	2	0	0.0	0	0					
8t)	Kamara, N.O.	2	0	0.0	0	0					
8t)	Kelce, Phi.	2	0	0.0	0	0					
8t)	Mayfield, Cle.	2	0	0.0	0	0					
8t)	A. Miller, Chi.	2	0	0.0	0	0					
8t)	Dav. Moore, Sea.	2	0	0.0	0	0					
8t)	Roethlisberger, Pit.	2	0	0.0	0	0					
8t)		2	0	0.0	0	0					
8t)	Smith, N.O.	2	0	0.0	0	0					
8t)	Tannehill, Ten.	2	0	0.0	0	0					
8t)	Trubisky, Chi.	2	0		0	0					
8t)	Watson, Hou.	2	0	0.0	0	0					
	*Wright, Was.	2		0.0	0	0					
8t)	Reynolds, LA-R	2	-2	-1.0	8	0					
	/ DEFENSIVE FUMBLE RECOVER			_	_						
	Player, Team		Yards	_	_						
1t)	Clark, Bal.	2		33.0		1					
1t)	*Queen, Bal.	2			53t	1					
1t)	•	2			53t						
1t)	*Chinn, Car.	2		22.5							
1t)	Vigil, LA-C	2	44	22.0	44	0					

Rank	Player, Team	Ret	Yards	Avg	Long	TD	
1t)	Clark, Bal.	2	66	33.0	65t	1	
1t)	*Queen, Bal.	2	53	26.5	53t	1	
1t)	McLeod, Phi.	2	50	25.0	53t	1	
1t)	*Chinn, Car.	2	45	22.5	28t	2	
1t)	Vigil, LA-C	2	44	22.0	44	0	
1t)	Van Noy, Mia.	2	28	14.0	28	0	
1t)	Fort, Bal.	2	24	12.0	22t	1	
1t)	Hill, LA-R	2	20	10.0	20t	1	
1t)	Norman, Buf.	2	7	3.5	7	0	
1t)	Wilson, Min.	2	7	3.5	4	0	
1t)	Leonard, Ind.	2	3	1.5	3	0	
1t)	Haynes, Car.	2	1	0.5	1	0	
1t)	Tuioti-Mariner, Atl.	2	1	0.5	1	0	
1t)	Boston, Car.	2	0	0.0	0	0	
1t)	*Callaway, N.O.	2	0	0.0	0	0	
1t)	David, T.B.	2	0	0.0	0	0	
1t)	Floyd, LA-R	2	0	0.0	0	0	
1t)	Garrett, Cle.	2	0	0.0	0	0	
1t)	M. Harris, S.F.	2	0	0.0	0	0	
1t)	*Hartsfield, Car.	2	0	0.0	0	0	
1t)	J. Jackson, N.E.	2	0	0.0	0	0	
1t)	Niemann, K.C.	2	0	0.0	0	0	
1t)	Simmons, Ten.	2	0	0.0	0	0	
1t)	Z. Smith, G.B.	2	0	0.0	0	0	
1t)	D. Wilson, Dal.	2	0	0.0	0	0	
1t)	Wright, Sea.	2	0	0.0	0	0	
1t)	White, Buf.	2	-1	-0.5	0	0	
1t)	Peters, Bal.	2	-3	-1.5	0	0	

### Team/Offense Rank (Within League)

BAL	BUF	CIN	CLE	DEN	HOU	IND	JAX	KC	LV	LAC	MIA	NE	NYJ	PIT	TEN		ARI	ATL	CAR	CHI	DAL	DET	GB	LAR	MIN	NO	NYG	PHI	SF	SEA	TB	WAS
23	11	24	18	27	16	12	25	1	17	3	30	21t	32	20	8	TYds/G	2	10	19	31	9	21t	4	6	7	13	29	28	14	5	15	26
20	8	30	9	26	3	14	23	1	12	18	25	17	32	24	6	TYds/P	7	21	10	31	22	19	4	11	2	16	28	29	15	5	13	27
2	21t	29	1	14	31	21t	25	18	8	11t	30	5	26	24	3	RYds/G	4	23	20	32	17	27	10	9	6	7	15	13	16	11t	28	19
5	20	25	2	14	28	31	9	11	13	29	32	8	21	27	6	RshAvg	1	30	16	26	17	24	10	18	4	15	12	3	22	7	19	23
31	7	18	30	26	3	10	21	1	19	2	25	29	32	16	22	PsYd/G	15	5	14	23	8	13	6	11	17	20	28	27	12	4	9	24
23	7	29	16	25	2	6	26	3	11	13	21	19	31	22	5	PasAvg	14	17	10	30	24	20	4	9	1	12	28	32	15	8	18	27
23	11	8	16	32	7	14	25	1	3t	9	15	31	27t	6	5	%HdInt	19	10	21	26	12	13	2	22	29	3t	20	30	27t	24	18	17
29	14	28	13	16	24	2	23	5	10t	12	21	19	27	1	8	Sac/PP	7	17	9	15	20	25	3	6	18	10t	26	32	22	30	4	31
28	4t	17t	24	31	27	10	26	2	19	4t	25	11t	32	21	6	1D/Gm	1	7t	20	29t	3	16	11t	11t	14	9	29t	22	17t	7t	15	23
7	2	29	20	30	16	28	15	1	3	11	21	12	32	6	9	3D Eff	10	17	19	31	22	25	4	8	13	5	18	27	23	26	14	24
18t	1	2	28	32	15t	12t	31	18t	3t	21	3t	10t	30	8	3t	4D Eff	9	15t		23	26	22	14	24t	24t	10t	3t	29	27	12t	18t	7
16	5	9	25	15	19	18	2	29	10	27	1	3	21	4	14	PR Avg	31	17	23	20	8	12	26	28	32	6	7	22	13	11	24	30
1	4	7	14	19	21	3	23	2	29	26	30	9	31	10	28	KR Avg	24t	27	6	5	11	13	32	20	17	8	15	24t	18	12	16	22
19	2	8	22	9	15	16	10	11	25	28	24	6	20	21	17	${\tt GPntAv}$	26	32	13	14	27	1	29	12	30	31	23	4	7	3	18	5
6	13	10	26	14	12	19t	5	21	15	31	7	2	29	25	24	${\tt NPntAv}$	27	28	11	23	17	1	30	22	32	19t	18	8	9	4	16	3
12	10	26	18	31	17	9	28	2	13t	16	15	27	32	4	6	Pts/Gm	8	11	21	29	23	22	1	19	13t	5	30	25	20	3	7	24
7	23	20	21t	6	18	16	27	14	9	25	5	12	19	8	32	FG%	26	3	24	13	17	31	1t	28	21t	11	4	29	15	1t	10	30

### Opponent/Defense Rank (Within League)

BAL	BUF	CIN	CLE	DEN	HOU	IND	JAX	KC	LV	LAC	MIA	NE	NYJ	PIT	TEN		ARI	ATL	CAR	CHI	DAL	DET	GB	LAR	MIN	NO	NYG	PHI	SF	SEA	TB	WAS
8	21	26	17	11	30	5	31	18	22	12	20	16	28	3	25	TYds/G	15	27	19	13t	23t	29	13t	2	23t	1	10	9	6	32	7	4
9	19	27	13	6	30	7	32	17	23	15	20	29	25	3	16	TYds/P	12	31	18	11	24	28	21	1	22	2	14	5	10	26	8	4
17	25	30	9	27	31	7	29	23t	12	18	26	21	11	8	16	RYds/G	22	6	15	20	32	28	13	4	19	2	5	23t	10	3	1	14
24	27	28	11	20	32	4	21	26	18	30	29	15	5	17	16	RshAvg	22	14	23	10	31	19	25	6	13	2	7	9	8	3	1	12
9	18	22	20	7	23	6	29	16	27	10	17	14	30	2	28	PsYd/G	13	31	21	11	12	26	15	3	25	5	19	8	4	32	24	1
3	19	27	11	5	26	13	32	16	23	10	17	31	29	2	21	PasAvg	8	30	15	9	22	28	20	1	24	6	18	7	12	25	14	4
28	20	13	16	18	32	4	19	5	17	26	9	2	25	1	12	%HdInt	11	22	30	27	29	24	23	10	15	3	14	31	8	21	6	7
8	7	29	14	6	13	12	31	23	32	22	16	25	26	1	30	Sac/PP	10	21	28	20	18	27	15	5	24	4	11	3	19	17	9	2
13	25	19	22	9	29t	8	26	17	27	7	16	10	29t	1	28	1D/Gm	24	18	23	12	20	31	11	4	21	3	14	15	5	32	6	2
2	21	23	24	12	28	17	19	16	27	14	1	20	26	10	32	3D Eff	15	7	31	3	30	25	13	4	6	11	22	5	8	29	18	9
8t	22	19t	32	10	15	16t	23t	28	31	8t	бt	1	16t	2	23t	4D Eff	23t	5	23t	29	11	21	13t	6t	27	18	30	3	19t	12	13t	4
3	20	14	21t	21t	11	15	12	23	19	29	2	5	28	25	27	PR Avg	24	7	10	30	6	9	31	32	26	1	18	13	4	17	16	8
7	3	9	27	31	10	15	4	25	24	30	1	16	26	8	14	KR Avg	5	19	22	18	6	12	17	28	21	2	20	13	23	11	32	29
24	17	21	11	8	12	4	2	25	20	31	10	19	3	14	30	GPntAv	18	23	5	16	22	1	9	27	7	26	32	13	28	29	6	15
16	5	17	14	11	15	4	1	32	12	28	2	19	8	9	21t	NPntAv	23	27	10	13	6	3	20	31	21t	7	25	29	24	26	18	30
3	18	22	21	24	23	9t	30	6	28	25	2	12	29	1	20	Pts/Gm	14	17	15	8	32	31	19	4	27	5	9t	16	11	26	13	7
2	32	Ω+	11+	22	3+	6±	15	3+	27±	19+	1	26	8 <del>+</del>	5	31	FG%	27±	1 2 <del>+</del>	3.0	6±	25	16	11+	21	24	13+	1 0	17+	29	17+	23	19+

# LAST WEEK'S

## **National Football League Game Summary**

NFL Copyright © 2020 by The National Football League. All rights reserved. This summary and play-by-play is for the express purpose of assisting media in their coverage of the game; any other use of this material is prohibited without the written permission of the National Football League.

Date: Sunday, 11/29/2020 Los Angeles Chargers at Buffalo Bills Start Time: 1:02 PM EST

at Bills Stadium, Orchard Park, NY

— Game Day Weather –

Game Weather: Sunny

Temp: 48° F (8.9° C) Humidity: 52%, Wind: SW 7 mph

Played Open Stadium on Turf: A-Turf Titan

Outdoor Weather: Sunny, Wind Chill: 45

- Officials

Referee: Kemp, Alex (55) Umpire: Paganelli, Carl (124) Down Judge: McKenzie, Dana (8) Line Judge: Bradley, Greg (98) Field Judge: Pender, Dominique (114) Side Judge: Walker, Jabir (26)

Back Judge: Paganelli, Dino (105) Replay Official: Nicholson, James (0)

### Lineups

		Los Angeles Chargers	S					Buffalo Bills		
	Offense			Defense			Offense			Defense
WR	13 K.Allen	DE	97	J.Bosa	WR	14	S.Diggs	LDE	55	J.Hughes
LT	69 S.Tevi	DT	93	J.Jones	WR	11	C.Beasley	LDT	94	V.Butler
LG	76 F.Lamp	NT	95	L.Joseph	LT	73	D.Dawkins	RDT	91	E.Oliver
С	66 D.Feeney	DT	99	J.Tillery	LG	76	J.Feliciano	RDE	97	M.Addison
RG	70 T.Turner	СВ	37	T.Campbell	С	60	M.Morse	MLB	49	T.Edmunds
RT	79 T.Pipkins II	I LB	52	D.Perryman	RG	66	B.Winters	WLB	54	A.Klein
TE	86 H.Henry	LB	56	K.Murray Jr.	RT	75	D.Williams	NCB	24	Ta.Johnson
WR	81 M.Williams	LCB	43	M.Davis	TE	88	D.Knox	RCB	27	T.White
QB	10 J.Herbert	S	23	R.Jenkins	WR	13	G.Davis	SS	21	J.Poyer
RB	30 A.Ekeler	S	24	N.Adderley	QB	17	J.Allen	FS	23	M.Hyde
WR	15 J.Guyton	RCB	25	C.Harris	RB	26	D.Singletary	DB	39	L.Wallace

### Substitutions — Substitutions

K 1 T.Long, K 4 M.Badgley, WR 12 J.Reed, RB 27 J.Kelley, DB 28 B.Facyson, S 32 A.Gilman, RB 35 T.Pope, S 36 J.Addae, FB 40 G.Nabers, LS 45 C.Mazza, LB 46 M.Jefferson, LB 50 C.Christiansen, LB 51 E.Egbule, LB 58 B.Bello, LB 59 N.Vigil, C/G 61 S.Quessenberry, C/G 64 C.Toner, NT 71 D.Square, TE 82 S.Anderson, WR 83 Ty.Johnson, WR 84 K.Hill Jr., TE 89 D.Parham Jr., NT 96 B.Fehoko, DE 98 I.Rochell

K 2 T.Bass, QB 5 M.Barkley, P 9 C.Bojorquez, WR 18 A.Roberts, WR 19 I.McKenzie, RB 20 Z.Moss, RB 25 T.Jones, DB 29 J.Norman, SS 31 D.Marlowe, S 33 S.Neal, LB 44 T.Matakevich, S 46 J.Johnson, LB 52 D.Lee, DE 57 A.Epenesa, LB 59 A.Smith, DT 61 J.Zimmer, G 65 I.Boettger, LS 69 R.Ferguson, OL 71 R.Bates, T 77 T.Nsekhe, TE 85 L.Smith, TE 86 R.Gilliam, WR 87 J.Kumerow, DL 90 Q.Jefferson, DE 92 D.Johnson, DT 99 H.Phillips

Did Not Play — Did Not Play -

QB 5 T.Taylor, T 75 B.Bulaga

Not Active Not Active

QB 2 E.Stick, CB 26 C.Hayward Jr., RB 31 K.Ballage, DE 42 U.Nwosu, G/T 73 QB 10 J.Fromm, RB 22 T.Yeldon, TE 81 T.Kroft, DE 93 T.Murphy T.St. Louis, T 74 S.Norton, DT 91 C.Broughton

_ Field Goals	(made (	) &	missed)	_

M.Badgley	(27)	T.Bass			(45) (43)		
		1	2	3	4	ОТ	Total
VISITOR:	Los Angeles Chargers	6	0	8	3	0	17
HOME:	Buffalo Bills	7	10	7	3	0	27

### Scoring Plays -

Team	Qtr	Time	Play Description (Extra Point) (Drive Info)	Visitor	Home
Bills	1	12:26	D.Knox 2 yd. pass from J.Allen (T.Bass kick) (4-63, 1:59)	0	7
Chargers	1	6:31	K.Allen 5 yd. pass from J.Herbert (kick failed, wl) (13-79, 5:55)	6	7
Bills	2	9:44	G.Davis 20 yd. pass from C.Beasley (T.Bass kick) (7-76, 4:21)	6	14
Bills	2	2:16	T.Bass 45 yd. Field Goal (12-60, 5:15)	6	17
Bills	3	9:02	J.Allen 3 yd. run (T.Bass kick) (12-57, 5:58)	6	24
Chargers	3	4:51	J.Kelley 1 yd. run (J.Herbert-K.Allen pass) (10-67, 4:11)	14	24
Chargers	4	10:16	M.Badgley 27 yd. Field Goal (7-36, 3:50)	17	24
Bills	4	3:26	T.Bass 43 yd. Field Goal (6-40, 1:51)	17	27
Paid Attenda	nce: 0			Tir	ne: 3:13

### Los Angeles Chargers vs Buffalo Bills 11/29/2020 at Bills Stadium

# **Final Individual Statistics**

					nai	TU	aiv	VIa	uai	Sta	atistic	S						
	Los A	ngele	s Cha	rgers									Buffal	o Bill	S			
RUSHING		_	ATT	YDS	AVG	L	LG	TD	RUSH	ING				ATT	YDS	AVG	LG	TD
A.Ekeler			14	44	3.1		15	0	D.Sing	letary				11	82	7.5	24	0
J.Kelley			7	35	5.0	:	33	1	Z.Mos					9	59	6.6	31	0
T.Pope			1	-1	-1.0		-1	0	J.Aller	1				9	32	3.6	11	1
J.Herbert			2	-2	-1.0		0	0	I.McKe	enzie				1	-1	-1.0	-1	0
Total			24	76	3.2	;	33	1	Total					30	172	5.7	31	1
PASSING	ATT	СМР	YDS	SK/YD	TD L	.G I	N	RT	PASS	ING		ATT	СМР	YDS	SK/YD	TD I	.G IN	RT
J.Herbert	52	31	316	3/25	1 5	55	1 7	75.5	J.Aller	1		24	18	157	2/10	1 -	44 1	88.4
									C.Beas	sley		1	1	20	0/0	1 2	<b>20</b> 0	158.3
									M.Barl	kley		0	0	0	1/7	0	0 0	0.0
Total	52	31	316	3/25	1 5	55	1 7	75.5	Total			25	19	177	3/17	2	44 1	104.9
PASS RECEIVING		TAR	REC	YDS	AVG	L	LG	TD	PASS	RECE	IVING		TAR	REC	YDS	AVG	LG	TD
A.Ekeler		16	11	85	7.7		14	0	S.Digg	IS			9	7	39	5.6	9	0
H.Henry		10	7	67	9.6		15	0	G.Dav				4	3	79	26.3	44	1
K.Allen		10	4	40	10.0		15	1	D.Sing				3	3	20	6.7	14	0
J.Guyton		4	3	33	11.0		12	0	C.Beas	-			4	2	25	12.5	14	0
M.Williams		5	3	26	8.7		13	0	Z.Mos	s			2	2	9	4.5	7	0
Ty.Johnson		4	2	63	31.5	!	55	0	L.Smit	h			1	1	3	3.0	3	0
T.Pope		1	1	2	2.0		2	0	D.Kno	X			1	1	2	2.0	2	1
D.Parham Jr.		1	0	0	0.0		0	0										
Total		51	31	316	10.2	!	55	1	Total				24	19	177	9.3	44	2
INTERCEPTIONS			NO	YDS	AVG	L	.G	TD	INTE	RCEPT	TIONS			NO	YDS	AVG	LG	TD
M.Davis			1	0	0.0		0	0	T.Whi	te				1	0	0.0	0	0
Total			1	0	0.0		0	0	Total					1	0	0.0	0	0
PUNTING	NO	YDS	AVG	NET	ТВ	IN2	20	LG	PUNT	ING		NO	YDS	AVG	NET	ТВ	IN20	LG
T.Long	6	286	47.7	40.0	1		1	56	C.Bojo	rquez		3	168	56.0	42.7	2	1	65
Total	6	286	47.7	40.0	1		1	56	Total			3	168	56.0	42.7	2	1	65
PUNT RETURNS		NO	YDS	AVG	FC	L	.G	TD	PUNT	RETU	JRNS		NO	YDS	AVG	FC	LG	TD
[OUT OF BOUNDS]		1	0	0.0	0		0	0	A.Rob	erts			3	26	8.7	1	18	0
[TOUCHBACK]		2	0	0.0	0		0	0	[OUT	OF BO	UNDS]		1	0	0.0	0	0	0
									[TOUC	CHBAC	K]		1	0	0.0	0	0	0
Total		0	0	0.0	0		0	0	Total				3	26	8.7	1	18	0
KICKOFF RETURNS		NO	YDS	AVG	FC	L	.G	TD	KICK	OFF R	ETURNS		NO	YDS	AVG	FC	LG	TD
J.Reed		4	59	14.8	0	2	23	0	A.Rob	erts			4	111	27.8	0	38	0
T.Pope		1	14	14.0	0		14	0										
[TOUCHBACK]		1	0	0.0	0		0	0										
Total		5	73	14.6	0	2	23	0	Total				4	111	27.8	0	38	0
Los Angeles	Charge	ers																
FUMBLES				FUM	LOS	Γ	OWN	I-REC	YDS	TD	FORCED	OPP	-REC	YDS	TD	OUT-	BDS	
J.Herbert				2	! (	)		2	0	0	0		0	0	0		0	
N.Vigil				0	) (	)		0	0	0	1		0	0	0		0	
N.Adderley				0	) (	)		0	0	0	0		1	1	0		0	
J.Bosa				0	) (	)		0	0	0	0		1	0	0		0	
Total				2	! (	)		2	0	0	1		2	1	0		0	
Buffalo Bills	5																	
FUMBLES				FUM	LOS	Γ	OWN	I-REC	YDS	TD	FORCED	OPP	-REC	YDS	TD	OUT-	BDS	
D.Singletary				1		1		0	0	0	0		0	0	0		0	
J.Allen				1		1		0	-2	0	0		0	0	0		0	
F 011				_		_		_	_	_	_		_					

0

2

0

-2 0

0

0

0

0

0

E.Oliver

Total

### Los Angeles Chargers vs Buffalo Bills 11/29/2020 at Bills Stadium

# **Final Team Statistics**

TOTAL FIRST DOWNS         24         23           By Rushing         6         11           By Passing         16         8           By Penalty         3         4           By Penalty         36-16-19%         4-9-44%           FOURTH DOWN EFFICIENCY         45-680%         0-0-0%           TOTAL NET YARDS         367         332           Total Offensive Plays (inc. times thrown passing)         76         58           Average gain per offensive play         46         5.78           Average gain per rushing play         6         5.72           Tackles for a loss-number and yards         712         4-11           MET YARDS PASSING         201         10           Times thrown - yards lost attempting to pass         325         3-17           Goss yards passing         316         7.77           Times thrown - yards lost attempting to pass         325         3-17           Ayg gain per pass play (inc.# thrown passing)         53         5.71           KICKOFFS Number-in End Zone-Touchbacks         4-0-7         3-66           HOUTS Number and Average         40         4-0-7           PSe- PATS Had Blocked         0         0           ToTAL RETURN YARDAE (Not Inc		Visitor	Home
By Rushing         5         11           By Pensiny         3         4           THIRD DOWN EFFICIENCY         31-61-99         4-9-44-44           FOURTH DOWN EFFICIENCY         45-80-99         0-0-09           TOTAL NET YARDS         367         332           Average gain per offensive play         46         5.7           NET YARDS SUSHING         76         40           TET YARDS SUSHING         72         40           Average gain per rushing play         32         5.7           Tackles for a lose-number and yards         72         40           Temper yards passing         72         40           Tores yards passing         73         5           Tores yards passing         60         40           Actions yards passing         60         40           PASS ATTEMPTS-COMPLETIONS-HAD INTERCEPTED         53         6           Action James passing line-thrown passing yards (no.4 thrown passing) <th></th> <th>Chargers</th> <th>Bills</th>		Chargers	Bills
By Passing by Pensity         3         48           Sy Pensity         3-16-19         4-9-44%           THIRD DOWN EFFICIENCY         31-61-19%         4-9-44%           FOURT DOWN EFFICIENCY         45-80%         0-0-0%           TOTAL NET YARDS         367         338           Total Offensive Plays (inc. times thrown passing)         79         588           Total King Plays         46         5.77           Total Rushing Plays         24         6.00           Average gain per rushing play         32         5.77           Tackles for a loss-number and yards         712         4.01           Times thrown - yards lost attempting to pass         3.25         3-17           Gross yards passing         31         5.77           Gross yards passing         15.3         5.77           Ay gain per pass play (inc.# thrown passing)         5.3         5.77           Ay gain per pass play (inc.# thrown passing)         6.3         5.7           FOS. PATS HAD Blocked         6.47.7         3-56.6           FGs. PATS Had Blocked         6.0         6.0           FGs. PATS Had Blocked         6.0         6.0           No. and Yards Nurker Lums         6.7         6.1	TOTAL FIRST DOWNS	24	23
By Penalty         31         4           THIRD DOWN EFFICIENCY         3-16-19%         4-9-44%           FOURTH DOWN EFFICIENCY         45-80%         00-00%           TOTAL NET YARDS         367         333           Total Offensive Plays (inc. times thrown passing)         79         58           Average gain per offensive play         46         5.77           NET YARDS RUSHING         70         112           Total Rushing Plays         32         5.77           Average gain per unshing play         32         5.77           Tackles for a loss-number and yards         7-12         4-11           NET YARDS PASSING         291         6         60           Times thrown - yards lost attempting to pass         3-25         3-17           Gross yards passing         316         177           PASS ATTEMPTS-COMPLETIONS-HAD INTERCEPTED         52-31         25-11         25-11           Aveg gain per pass play (inc.# thrown passing)         5.73         5.75           KICKOFFS Number-In End Zone-Touchbacks         4-0-0         6-2-1           Had Blocked         6-0-7         9-6-2           Met Pulling Average         4-0         0-2-2           No. and Yards klockef Net Including Kickoffs <td>By Rushing</td> <td>5</td> <td>11</td>	By Rushing	5	11
THIRD DOWN EFFICIENCY         3-16-19%         4-9-40%           FOURT HOWN EFFICIENCY         45-50%         0-0-0%           TOTAL NET YARDS         367         332           Average gain per olfensive play         46         5.7           NET YARDS RUSHING         76         176           Total Rushing Plays         24         30           Average gain per ushling play         32         5.7           Tackles for a loss-number and yards         712         4.6           NET YARDS PASSING         29         4.6           Tackles for a loss-number and yards         7.2         4.6           NET YARDS PASSING         29         4.6           Tost (so yards passing         32         5.7           Tackles for a loss-number and yards         3.25         3.1           Gross yards passing         32         5.0           Gross yards passing         3.2         5.7           PASS ATTEMPTS-COMPLETIONS-HAD INTERCEPTED         5.23+1.7         2.5           Avg gain per pass play (inc.# thrown passing)         5.3         5.7           KICKOFFS Number-In End Zone-Touchbacks         4-0         6.2           HOUTS Number and Average         6-47         9.3           Hot Punti	By Passing	16	8
FOURTH DOWN EFFICIENCY         4-68-08         0-00-08           TOTAL NET YARDS         367         363           Total Offensive Plays (inc. times thrown passing)         56         57           Average gain per offensive play         46         67.77           TOTAL Rushing Plays         26         37.07           Total Rushing Plays         32         5.75           Takeles for a loss-number and yards         7-12         4.41           NET YARDS PASSING         316         6.07           Times thrown - yards lost attempting to pass         3-25         3-17           Gross yards passing         316         7.77           PASSATEMPTS-COMPLETIONS-HAD INTERCEPTED         35.31         5.77           KICKOFFS Number-in fend Zone-Touchbacks         40-0         6-2-1           Hud Blocked         60-0         6-2-1           PUNTS Number-in fend Zone-Touchbacks         40-0         6-2-1           FG- PATs Had Blocked         60-0         6-2-1           No. and Yards Punt Returns         5-7         6-2-1           No. and Yards Funk Returns         5-7         6-2-1           No. and Yards Funk Returns         5-7         6-2-1           No. and Yards Funk Returns         5-7         6-2-1 <td>By Penalty</td> <td>3</td> <td>4</td>	By Penalty	3	4
TOTAL NET YARDS         367         368           Total Offensive Plays (inc. times thrown passing)         76         56           Average gain per offensive play         46         5.77           NET YARDS RUSHING         26         40           Total Rushing Plays         24         30           Average gain per rushing play         21         41           Tackles for a loss-number and yards         712         41           NET YARDS PASSING         291         60           Times thrown - yards lost attempting to pass         325         3-17           Gross yards passing         316         70           Ayg gain per pass play (inc.# thrown passing)         531         25-19           MCIGCOFES Number-in End Zone-Touchbacks         40         6-2-7           PUNTS Number and Average         647         3-5           Had Blocked         6         47         3-5           FGs - PATs Had Blocked (Not Including Kickoffs)         9         4-2           TOTAL RETURN YARDAGE (Not Including Kickoffs)         9         3-2           No. and Yards Picture Returns         5-3         4-11           No. and Yards Kickoff Returns         5-9         4-11           PENALLIES Number and Vards         5-9<	THIRD DOWN EFFICIENCY	3-16-19%	4-9-44%
Total Offensive Plays (inc. times thrown passing)         78         6.8           Average gain per offensive play         4.6         5.7           NET YARDS RUSHING         76         172           Total Rushing Plays         26         5.7           Tackles for a loss-rumber and yards         7-12         4-11           NET YARDS PASSING         291         6.0           Times thrown- yards lost attempting to pass         3-25         3-17           Gross yards passing         316         7.77           PASS ATTEMPTS-COMPLETIONS-HAD INTERCEPTED         52-31-1         25-31-1           Avg gain per pass play (inc.# thrown passing)         5-3         5-7           KICKOFFS Number-in End Zone-Touchbacks         4-0         6-21           Huad Blocked         6-47         3-56           Had Blocked         6-47         3-56           FS - PATs Had Blocked         6-47         3-6           No. and Yards Punt Returns         6-4         3-6           No. and Yards Kickoff Returns         5-7         4-1           No. and Yards Kickoff Returns         5-7         3-8           FUMBLES Number and Lost         2-9         3-8           FUMBLES Number and Yards         1-1         3-2 <td>FOURTH DOWN EFFICIENCY</td> <td>4-5-80%</td> <td>0-0-0%</td>	FOURTH DOWN EFFICIENCY	4-5-80%	0-0-0%
Average gain per offensive play         4.6         5.7           NET YARDS RUSHING         76         172           Total Rushing Plays         2.6         5.7           Tackles for a loss-number and yards         7-12         4-11           NET YARDS PASSING         291         160           Times thrown - yards lost attempting to pass         3-25         3-17           Gross yards passing         316         177           PASS ATTEMPTS-COMPLETIONS-HAD INTERCEPTED         52-31-1         25-19-1           Average pain per pass play (inc.# thrown passing)         53         5-75           KICKOFFS Number-in End Zone-Touchbacks         4-00         6-24-7           PUSTS Number and Average         6-47.7         3-56-0           Had Blocked         0         0           FGs - PATS Had Blocked         0         0           FGs - PATS Had Blocked (Not Including Kickoffs)         0         0           No. and Yards Punt Returns         0         2-2           No. and Yards Punt Returns         0         3-2           No. and Yards Interception Returns         5-73         4-11           No. and Yards Interception Returns         5-73         4-11           PENALTIES Number and Lost         2-0	TOTAL NET YARDS	367	332
NET YARDS RUSHING         76         170al Rushing Plays         24         30           A verage gain per rushing play         32         5.75           Tackles for a loss-number and yards         7-12         4-11           NET YARDS PASSING         291         6.00           Times thrown - yards lost attempting to pass         3-25         3-17           Gross yards passing         32-3         6.00           Ayg gain per pass play (inc.# thrown passing)         5-3-31         5-7           KICKOFFS Number-in End Zone-Touchbacks         40-0         6-2-10           FUNTS Number and Average         40-0         6-2-10           Had Blocked         0         0         0           FG- PATS Had Blocked         0         0         0           No. and Yards Klockf Returns         0         2-6           No. and Yards Punt Returns         0         2-6           No. and Yards Interception Returns         5-73         4-111           No. and Yards Interception Returns         5-73         4-111           No. and Yards Interception Returns         2-6         9-8           FUMBLES Number and Lost         5-73         4-111           Passing         1         9-8           FUMBLES N	Total Offensive Plays (inc. times thrown passing)	79	58
Total Rushing Plays         24         3.2           Average gain per rushing play         3.2         5.7           Tackles for a loss-number and yards         7.12         4.11           NET YARDS PASSING         291         160           Times thrown - yards lost attempting to pass         3-25         3-17           Gross yards passing         316         177           PASS ATTEMPTS-COMPLETIONS-HAD INTERCEPTED         52-31         25-19           Avg gain per pass play (inc.# thrown passing)         53         5.7           KICKOFFS Number-in End Zone-Touchbacks         40-0         6-2-2           PUNTS Number and Average         6-47.7         3-56.0           Had Blocked         0         0         0           FGS - PATS Had Blocked         0         0         0           No. and Yards Blocked (Not Including Kickoffs)         0         2-6           No. and Yards Kickoff Returns         5-7         4-11           No. and Yards Kickoff Returns         5-7         4-11           No. and Yards Interception Returns         1-0         1-0           PENALTIES Number and Lost         2-9         2-2           TOUCHDOWNS         1         1         2-2           Rushing         <	Average gain per offensive play	4.6	5.7
Average gain per rushing play         3.2         5.7           Tackles for a loss-number and yards         7-12         4-11           NET YARDS PASSING         29         6-10           Times thrown - yards lost attempting to pass         3-25         3-17           Gross yards passing         316         177           PASS ATTEMPTS-COMPLETIONS-HAD INTERCEPTED         52-31-1         25-19-1           Ayg gain per pass play (inc# thrown passing)         5-2         6-47.7         3-56-0           KICKOFFS Number-In End Zone-Touchbacks         40-0         6-2-1           PUNTS Number and Average         6-47.7         3-56-0           He ad Blocked         0         0         0           He Putting Average         40.0         42-7           No. and Yards Blocked (Not Including Kickoffs)         0         3-26           No. and Yards Enterums         0-0         3-26           No. and Yards Enterums         1-0         1-0           PENALTIES Number and Lost         5-91         9-85           FUMBLES Number and Lost         5-91         9-85           FUMBLES Number and Lost         1-0         1-0           Passing         1         1-0           Rushing         1	NET YARDS RUSHING	76	172
Tackles for a loss-number and yards         7-12         4-11           NET YARDS PASSING         291         160           Times thrown - yards lost attempting to pass         3-25         3-17           Gross yards passing         316         177           PASS ATTEMPTS-COMPLETIONS-HAD INTERCEPTED         52-31-1         25-19-1           Avg gain per pass play (inc.# thrown passing)         5.3         5.7           KICKOFFS Number-In End Zone-Touchbacks         4-0-0         6-2-1           PUNTS Number and Average         6-7.7         3-56.0           Had Blocked         0-0         0           FGs - PATs Had Blocked         0-0         0           No. and Yards Punt Returns         0-0         2-0           No. and Yards Punt Returns         0-0         3-26           No. and Yards Kickoff Returns         5-73         4-11           No. and Yards Interception Returns         5-73         4-11           No. and Yards Interception Returns         5-9         9-88           FUMBLES Number and Lost         2-0         2-2           TOUCHDOWNS         2-0         3-3           Rushing         1-1         2-2           Passing         3-1         3-3           Kicking	Total Rushing Plays	24	30
NET YARDS PASSING         291         100           Times thrown-yards lost attempting to pass         3-25         3-17           Gross yards passing         316         177           PASS ATTEMPTS-COMPLETIONS-HAD INTERCEPTED         52-31-1         25-19-1           Avg gain per pass play (inc.# thrown passing)         5-3         6-7-7           KICKOFFS Number-In End Zone-Touchbacks         4-0-0         6-2-1           PUNDS Number and Average         6-47.7         3-56.0           Had Blocked         0-0         0-0           FGs - PATS Had Blocked         0-0         0-0           No. and Yards Punt Returns         0-0         0-0           No. and Yards Punt Returns         0-0         0-0           No. and Yards Kickoff Returns         5-73         4-111           No. and Yards Interception Returns         5-73         4-111           No. and Yards Interception Returns         5-94         9-8-8           FUMBLES Number and Lost         2-0         2-2           TOUCHDOWNS         2-2         3-3           Rushing         1-1         2-2           Passing         1-1         2-2           EXTAR POINTS Made-Attempts         1-1         2-2           Passing Ma	Average gain per rushing play	3.2	5.7
Times thrown - yards lost attempting to pass         3-25         3-17           Gross yards passing         316         177           PASS ATTEMPTS-COMPLETIONS-HAD INTERCEPTED         52-31-1         25-19-1           Ayg gain per pass play (inc.# thrown passing)         5.3         5.7           KICKOFFS Number-in End Zone-Touchbacks         40-0         6-2-1           PUNTS Number and Average         6-47.7         3-56.0           Had Blocked         0         0           REPATS Had Blocked         0         0           No. and Pards Houtelding Kickoffs         40.0         2-2           No. and Yards Punt Returns         0         2-6           No. and Yards kickoff Returns         5-73         4-111           No. and Yards kickoff Returns         5-73         4-111           No. and Yards Interception Returns         5-91         9-8           FUMBLES Number and Yards         5-91         9-8           FUMBLES Number and Lost         2-2         2-2           TOUCHDOWNS         2         2-2           Rushing         1         1         2-2           EXTRA POINTS Made-Attempts         1-1         2-3-3           Kicking Made-Attempts         1-1         2-2-10	Tackles for a loss-number and yards	7-12	4-11
Gross yards passing         316         177           PASS ATTEMPTS-COMPLETIONS-HAD INTERCEPTED         52-31-1         25-19-1           Avg gain per pass play (inc.# thrown passing)         5.3         5.7           KICKOFFS Number-In End Zone-Touchbacks         4-0-0         6-2-1           PUNTS Number and Average         64-7         3-6-6           Had Blocked         0         0           FGS - PATs Had Blocked         0         0           No. TYPICH PURTY SARDAGE (Not Including Kickoffs)         0         42-7           TOTAL RETURN YARDAGE (Not Including Kickoffs)         0         2-2-6           No. and Yards Vards Punt Returns         0-0         3-2-6           No. and Yards kickoff Returns         5-7         4-111           No. and Yards Interception Returns         5-9         4-111           No. and Yards Interception Returns         5-9         9-8           FUMBLES Number and Yards         5-9         9-8           FUMBLES Number and Yards         5-9         9-8           FUMBLES Number and Lost         2-0         2-2           TUBLES Number and Yards         1         2           Passing         1         2           Passing         1         2         3-3	NET YARDS PASSING	291	160
PASS ATTEMPTS-COMPLETIONS-HAD INTERCEPTED         52-31-1         25-19-1           Avg gain per pass play (inc.# thrown passing)         5.3         5.7           KICKOFFS Number-in End Zone-Touchbacks         4-0-0         6-2-7           PUNTS Number and Average         6-47.7         3-56.0           Had Blocked         0         0           FGS - PATS Had Blocked         0         0           Net Punting Average         40.0         2-2           No. and YARDAGE (Not Including Kickoffs)         0         3-2           No. and Yards Unit Returns         0         3-2           No. and Yards kickoff Returns         5-73         4-111           No. and Yards kickoff Returns         5-73         4-111           No. and Yards Interception Returns         5-91         9-8           FUMBLES Number and Yards         5-91         9-8           FUMBLES Number and Yards         2         3-3           Rushing         1         2           Passing         1         2           Passing         1         2           Passing Made-Attempts         1-1         0           Passing Made-Attempts         1-1         0           Passing Made-Attempts         2-4-50	Times thrown - yards lost attempting to pass	3-25	3-17
Avg gain per pass play (inc.# thrown passing)         5.3         5.7           KICKOFFS Number-In End Zone-Touchbacks         4.0-0         6-2.1           PUNTS Number and Average         6-47.7         3-56.0           Had Blocked         0         0           FGs - PAT's Had Blocked         0         0           Net Punting Average         40.0         42.7           TOTAL RETURN YARDAGE (Not Including Kickoffs)         0         2.2           No. and Yards Punt Returns         0         3-26           No. and Yards Kickoff Returns         5-73         4-111           No. and Yards Interception Returns         1-0         1-0           PENALTIES Number and Yards         5-91         9-85           FUMBLES Number and Lost         2-91         3-3           TOUCHDOWNS         2         3           Rushing         1         1           Passing         1         2           EXTRA POINTS Made-Attempts         0-1         3-3           Kicking Made-Attempts         1-1         0-2           FIELD GOALS Made-Attempts         1-1         2-2           Red DOAL TO GO EFFICIENCY         2-4-50%         2-3-67%           GOAL TO GO EFFICIENCY         2-3-67%	Gross yards passing	316	177
KICKOFFS Number-in End Zone-Touchbacks         4-0-0         6-2-1           PUNTS Number and Average         6-47.7         3-56.0           Had Blocked         0         0           FGS - PATs Had Blocked         0         0           Net Punting Average         40.0         42.7           TOTAL RETURN YARDAGE (Not Including Kickoffs)         0         26           No. and Yards Punt Returns         0         3-26           No. and Yards Kickoff Returns         5-73         4-111           No. and Yards Interception Returns         1-0         1-0           PENALTIES Number and Yards         5-91         9-85           FUMBLES Number and Lost         2         3-3           FUMBLES Number and Lost         2         3-3           Rushing         1         1           Passing         1         1           EXTRA POINTS Made-Attempts         1-1         0-0           FIELD GOALS Made-Attempts         1-1         0-0           FIELD GOALS Made-Attempts         2-4-50%         2-3-67%           GOAL TO GO EFFICIENCY         2-4-50%         2-2-100%           SAFETIES         10         0	PASS ATTEMPTS-COMPLETIONS-HAD INTERCEPTED	52-31-1	25-19-1
PUNTS Number and Average         6-47.7         3-56.0           Had Blocked         0         0           FGs - PATS Had Blocked         0-0         0           Net Punting Average         40.0         42.7           TOTAL RETURN YARDAGE (Not Including Kickoffs)         0         3-26           No. and Yards Punt Returns         0-0         3-26           No. and Yards Kickoff Returns         5-73         4-111           No. and Yards Interception Returns         5-73         4-111           No. and Yards Interception Returns         5-91         9-88           FUMBLES Number and Lost         2-0         2-2           TOUCHDOWNS         2         3           Rushing         1         1           Passing         1         2           EXTRA POINTS Made-Attempts         1-1         0-0           Passing Made-Attempts         1-1         0-0           FIELD GOALS Made-Attempts         1-1         0-0           FIELD GOALS Made-Attempts         1-1         2-2           GOAL TO GO EFFICIENCY         2-4-50%         2-3-67%           GOAL TO GO EFFICIENCY         2-3-67%         2-2-100%           SAFETIES         17         2-2-100% <td>Avg gain per pass play (inc.# thrown passing)</td> <td>5.3</td> <td>5.7</td>	Avg gain per pass play (inc.# thrown passing)	5.3	5.7
Had Blocked         0         0           FGs - PATs Had Blocked         0.0         0           Net Punting Average         40.0         42.7           TOTAL RETURN YARDAGE (Not Including Kickoffs)         0         3.26           No. and Yards Punt Returns         0.0         3.26           No. and Yards Kickoff Returns         5.73         4.111           No. and Yards Interception Returns         1.0         1.0           PENALTIES Number and Yards         5.91         9.85           FUMBLES Number and Lost         2.0         2.2           TOUCHDOWNS         2         3           Rushing         1         1           Passing         1         2           EXTRA POINTS Made-Attempts         1.1         0.0           Kicking Made-Attempts         0.1         3.3           Passing Made-Attempts         1.1         0.0           FIELD GOALS Made-Attempts         1.1         0.0           FIELD GOALS Made-Attempts         2.4-50%         2.3-67%           GOAL TO GO EFFICIENCY         2.3-67%         0.0           SAFETIES         0         0           FINAL SCORE         1.0         0	KICKOFFS Number-In End Zone-Touchbacks	4-0-0	6-2-1
FGS - PATS Had Blocked         0.0         0.0           Net Punting Average         40.0         42.7           TOTAL RETURN YARDAGE (Not Including Kickoffs)         0.0         26           No. and Yards Punt Returns         0.0         3-26           No. and Yards Kickoff Returns         5-73         4-111           No. and Yards Interception Returns         1-0         1-0           PENALTIES Number and Yards         5-91         9-85           FUMBLES Number and Lost         2-91         9-85           TOUCHDOWNS         2         3           Rushing         1         1           Passing         1         2           EXTRA POINTS Made-Attempts         1-2         3-3           Kicking Made-Attempts         1-1         0-0           Passing Made-Attempts         1-1         0-0           FIELD GOALS Made-Attempts         1-1         0-0           RED ZONE EFFICIENCY         2-4-50%         2-3-67%           GOAL TO GO EFFICIENCY         2-3-67%         0-0           SAFETIES         10         0-0           FINAL SCORE         17         2-2-100%	PUNTS Number and Average	6-47.7	3-56.0
Net Punting Average         40.0         42.7           TOTAL RETURN YARDAGE (Not Including Kickoffs)         0         26           No. and Yards Punt Returns         0-0         3-26           No. and Yards Kickoff Returns         5-73         4-111           No. and Yards Interception Returns         1-0         1-0           PENALTIES Number and Yards         5-91         9-85           FUMBLES Number and Lost         2-0         2-2           TOUCHDOWNS         2         3           Rushing         1         1           Passing         1         2           EXTRA POINTS Made-Attempts         1-2         3-3           Kicking Made-Attempts         0-1         0-3           Passing Made-Attempts         1-1         0-0           FIELD GOALS Made-Attempts         1-1         0-0           FIELD GOALS Made-Attempts         1-1         2-2           GOAL TO GO EFFICIENCY         2-3-67%         2-2-100%           SAFETIES         0         0           FINAL SCORE         1-7         2-2-100%	Had Blocked	0	0
TOTAL RETURN YARDAGE (Not Including Kickoffs)         0         26           No. and Yards Punt Returns         0-0         3-26           No. and Yards Kickoff Returns         5-73         4-111           No. and Yards Interception Returns         1-0         1-0           PENALTIES Number and Yards         5-91         9-85           FUMBLES Number and Lost         2-0         2-2           TOUCHDOWNS         2         3           Rushing         1         1           Passing         1         2           Kicking Made-Attempts         1-1         3-3           Passing Made-Attempts         1-1         0-0           FIELD GOALS Made-Attempts         1-1         2-2           RED ZONE EFFICIENCY         2-4-50%         2-3-67%           GOAL TO GO EFFICIENCY         2-3-67%         2-2-100%           SAFETIES         0         0           FINAL SCORE         17         2-2	FGs - PATs Had Blocked	0-0	0-0
No. and Yards Punt Returns       0-0       3-26         No. and Yards Kickoff Returns       5-73       4-111         No. and Yards Interception Returns       1-0       1-0         PENALTIES Number and Yards       5-91       9-85         FUMBLES Number and Lost       2-0       2-2         TOUCHDOWNS       2       3         Rushing       1       1         Passing       1       2         EXTRA POINTS Made-Attempts       0-1       3-3         Kicking Made-Attempts       0-1       0-3         Passing Made-Attempts       1-1       0-0         FIELD GOALS Made-Attempts       1-1       2-2         RED ZONE EFFICIENCY       2-4-50%       2-3-67%         GOAL TO GO EFFICIENCY       2-3-67%       2-2-100%         SAFETIES       0       0         FINAL SCORE       17       2-2	Net Punting Average	40.0	42.7
No. and Yards Kickoff Returns       5-73       4-111         No. and Yards Interception Returns       1-0       1-0         PENALTIES Number and Yards       5-91       9-85         FUMBLES Number and Lost       2-0       2-2         TOUCHDOWNS       2       3         Rushing       1       1         Passing       1       2         Kicking Made-Attempts       1-1       3-3         Passing Made-Attempts       1-1       0-0         FIELD GOALS Made-Attempts       1-1       0-2         RED ZONE EFFICIENCY       2-4-50%       2-3-67%         GOAL TO GO EFFICIENCY       2-3-67%       2-2-100%         SAFETIES       0       0         FINAL SCORE       17       2-2	TOTAL RETURN YARDAGE (Not Including Kickoffs)	0	26
No. and Yards Interception Returns         1-0         1-0           PENALTIES Number and Yards         5-91         9-85           FUMBLES Number and Lost         2-0         2-2           TOUCHDOWNS         2         3           Rushing         1         1         1           Passing         1         2         3-3           EXTRA POINTS Made-Attempts         1-1         3-3           Kicking Made-Attempts         0-1         3-3           Passing Made-Attempts         1-1         0-0           FIELD GOALS Made-Attempts         1-1         2-3-67%           GOAL TO GO EFFICIENCY         2-3-67%         2-3-67%           SAFETIES         0         0           FINAL SCORE         17         2-7	No. and Yards Punt Returns	0-0	3-26
PENALTIES Number and Yards         5-91         9-85           FUMBLES Number and Lost         2-0         2-2           TOUCHDOWNS         2         3           Rushing         1         1           Passing         1         2           EXTRA POINTS Made-Attempts         1-2         3-3           Kicking Made-Attempts         0-1         3-3           Passing Made-Attempts         1-1         0-0           FIELD GOALS Made-Attempts         1-1         2-2           RED ZONE EFFICIENCY         2-4-50%         2-3-67%           GOAL TO GO EFFICIENCY         2-3-67%         2-2-100%           SAFETIES         0         0           FINAL SCORE         17         2-2	No. and Yards Kickoff Returns	5-73	4-111
FUMBLES Number and Lost         2-0         2-2           TOUCHDOWNS         2         3           Rushing         1         1           Passing         1         2           EXTRA POINTS Made-Attempts         1-2         3-3           Kicking Made-Attempts         0-1         3-3           Passing Made-Attempts         1-1         0-0           FIELD GOALS Made-Attempts         1-1         2-2           RED ZONE EFFICIENCY         2-4-50%         2-3-67%           GOAL TO GO EFFICIENCY         2-3-67%         3-2-100%           SAFETIES         0         0           FINAL SCORE         17         27	No. and Yards Interception Returns	1-0	1-0
TOUCHDOWNS         2         3           Rushing         1         1           Passing         1         2           EXTRA POINTS Made-Attempts         1-2         3-3           Kicking Made-Attempts         0-1         3-3           Passing Made-Attempts         1-1         0-0           FIELD GOALS Made-Attempts         1-1         2-2           RED ZONE EFFICIENCY         2-4-50%         2-3-67%           GOAL TO GO EFFICIENCY         2-3-67%         2-2-100%           SAFETIES         0         0           FINAL SCORE         17         27	PENALTIES Number and Yards	5-91	9-85
Rushing       1       1         Passing       1       2         EXTRA POINTS Made-Attempts       1-2       3-3         Kicking Made-Attempts       0-1       3-3         Passing Made-Attempts       1-1       0-0         FIELD GOALS Made-Attempts       1-1       2-2         RED ZONE EFFICIENCY       2-4-50%       2-3-67%         GOAL TO GO EFFICIENCY       2-3-67%       2-2-100%         SAFETIES       0       0         FINAL SCORE       17       27	FUMBLES Number and Lost	2-0	2-2
Passing         1         2           EXTRA POINTS Made-Attempts         1-2         3-3           Kicking Made-Attempts         0-1         3-3           Passing Made-Attempts         1-1         0-0           FIELD GOALS Made-Attempts         1-1         2-2           RED ZONE EFFICIENCY         2-4-50%         2-3-67%           GOAL TO GO EFFICIENCY         2-3-67%         2-2-100%           SAFETIES         0         0           FINAL SCORE         17         27	TOUCHDOWNS	2	3
EXTRA POINTS Made-Attempts         1-2         3-3           Kicking Made-Attempts         0-1         3-3           Passing Made-Attempts         1-1         0-0           FIELD GOALS Made-Attempts         1-1         2-2           RED ZONE EFFICIENCY         2-4-50%         2-3-67%           GOAL TO GO EFFICIENCY         2-3-67%         2-2-100%           SAFETIES         0         0           FINAL SCORE         17         27	Rushing	1	1
Kicking Made-Attempts       0-1       3-3         Passing Made-Attempts       1-1       0-0         FIELD GOALS Made-Attempts       1-1       2-2         RED ZONE EFFICIENCY       2-4-50%       2-3-67%         GOAL TO GO EFFICIENCY       2-3-67%       2-2-100%         SAFETIES       0       0         FINAL SCORE       17       27	Passing	1	2
Passing Made-Attempts         1-1         0-0           FIELD GOALS Made-Attempts         1-1         2-2           RED ZONE EFFICIENCY         2-4-50%         2-3-67%           GOAL TO GO EFFICIENCY         2-3-67%         2-2-100%           SAFETIES         0         0           FINAL SCORE         17         27	EXTRA POINTS Made-Attempts	1-2	3-3
FIELD GOALS Made-Attempts         1-1         2-2           RED ZONE EFFICIENCY         2-4-50%         2-3-67%           GOAL TO GO EFFICIENCY         2-3-67%         2-2-100%           SAFETIES         0         0           FINAL SCORE         17         27	Kicking Made-Attempts	0-1	3-3
RED ZONE EFFICIENCY         2-4-50%         2-3-67%           GOAL TO GO EFFICIENCY         2-3-67%         2-2-100%           SAFETIES         0         0           FINAL SCORE         17         27	Passing Made-Attempts	1-1	0-0
GOAL TO GO EFFICIENCY         2-3-67%         2-2-100%           SAFETIES         0         0           FINAL SCORE         17         27	FIELD GOALS Made-Attempts	1-1	2-2
SAFETIES         0         0           FINAL SCORE         17         27	RED ZONE EFFICIENCY	2-4-50%	2-3-67%
FINAL SCORE 17 27	GOAL TO GO EFFICIENCY	2-3-67%	2-2-100%
	SAFETIES	0	0
TIME OF POSSESSION         30:04         29:56	FINAL SCORE	17	27
	TIME OF POSSESSION	30:04	29:56

# Los Angeles Chargers vs Buffalo Bills 11/29/2020 at Bills Stadium

# **Ball Possession And Drive Chart**

### **Los Angeles Chargers**

#	Time Recd	Time Lost		How Ball Obtained	Drive Began	# Play	Yds Gain	Yds Pen	Net Yds	1st Down	Last Scrm	How Given Up
1	15:00	14:25	0:35	Kickoff	LAC 25	3	0	0	0	0	LAC 25	Punt
2	12:26	6:31	5:55	Kickoff	LAC 21	13	79	0	79	6	* BUF 5	Touchdown
3	4:13	3:25		Punt	LAC 20	3	2	0	2	0	LAC 22	Punt
4	1:21	14:05		Punt	LAC 15	6	20	0	20	1	LAC 35	Punt
5	9:44	7:31	2:13	Kickoff	LAC 31	5	12	0	12	1	LAC 43	Punt
6	2:16	0:12	2:04	Kickoff	LAC 19	7	33	0	33	2	BUF 48	Punt
7	9:02	4:51		Kickoff	LAC 33	10	67	0	67	4	* BUF 1	Touchdown
8	2:11	14:53		Punt	LAC 20	7	39	15	54	3	BUF 25	Downs
9	14:06	10:16	3:50	Fumble	BUF 46	7	16	20	36	2	* BUF 10	Field Goal
10	9:46	8:14	1:32	Fumble	LAC 22	3	-2	0	-2	0	LAC 20	Punt
11	6:13	5:17	0:56	Interception	LAC 44	3	4	0	4	0	LAC 48	Interception
12	3:26	0:00	3:26	Kickoff	LAC 12	13	97	-10	87	5	* BUF 1	End of Game

(316) Average LAC 26

But	ffal	lo	Ri	lle

#	Time Recd	Time Lost		How Ball Obtained	Drive Began	# Play	Yds Gain	Yds Pen	Net Yds	1st Down	Last Scrm	How Given Up
1	14:25	12:26	1:59	Punt	BUF 37	4	16	47	63	3	* LAC 2	Touchdown
2	6:31	4:13	2:18	Kickoff	BUF 30	3	5	0	5	0	BUF 35	Punt
3	3:25	1:21	2:04	Punt	BUF 38	3	1	0	1	0	BUF 39	Punt
4	14:05	9:44	4:21	Punt	BUF 24	7	61	15	76	4	LAC 20	Touchdown
5	7:31	2:16	5:15	Punt	BUF 14	12	50	10	60	5	* LAC 26	Field Goal
6	0:12	0:00	0:12	Punt	BUF 20	1	-1	0	-1	0	BUF 20	End of Half
7	15:00	9:02	5:58	Kickoff	BUF 43	12	53	4	57	5	* LAC 3	Touchdown
8	4:51	2:11	2:40	Kickoff	BUF 32	4	11	0	11	1	BUF 43	Punt
9	14:53	14:06	0:47	Downs	BUF 26	2	19	0	19	1	BUF 37	Fumble
10	10:16	9:46	0:30	Kickoff	BUF 34	2	42	0	42	1	LAC 22	Fumble
11	8:14	6:13	2:01	Punt	BUF 30	4	8	0	8	1	BUF 38	Interception
12	5:17	3:26	1:51	Interception	BUF 35	6	65	-25	40	2	LAC 25	Field Goal

(363) Average BUF 30

<sup>\*</sup> inside opponent's 20

Time of	Possession by Quarter	1st	2nd	3rd	4th	ОТ	Total
Visitor	Los Angeles Chargers	8:39	5:12	6:22	9:51		30:04
Home	Buffalo Bills	6:21	9:48	8:38	5:09		29:56

Chargers: 6 - LAC 24

Bills: 4 - BUF 35

Kickoff Drive No.-Start Average

### Los Angeles Chargers vs Buffalo Bills 11/29/2020 at Bills Stadium

# **Final Defensive Statistics**

Los Angeles Chargers			Re	egular	Defensi	ve Pl	lays	5				S	Misc							
	TKL	AST	СОМВ	SK	/ YDS	TFL	Q	IN	PD	FF	FR	TKL	AST	FF	FR	BL	TKL	AST	FF	FR
R.Jenkins	8	3	11	0	0	1	(	0 0	0	0	0	0	0	0	0	0	0	0	0	0
J.Bosa	7	1	8	3	17	6	. 5	5 0	1	0	1	0	0	0	0	0	0	0	0	0
N.Vigil	6	2	8	0	0	0	(	0 0	1	1	0	0	0	0	0	0	0	0	0	0
K.Murray Jr.	4	1	5	0	0	0	) (	0 0	0	0	0	0	0	0	0	0	0	0	0	0
M.Davis	2	2	4	0	0	0	(	) 1	1	0	0	0	0	0	0	0	0	0	0	0
N.Adderley	2	2	4	0	0	0	(	0 0	0	0	1	0	0	0	0	0	0	0	0	0
D.Perryman	2	2	4	0	0	0	(	0 0	0	0	0	0	0	0	0	0	0	0	0	0
T.Campbell	3	0	3	0	0	0	(	0	0	0	0	0	0	0	0	0	0	0	0	0
C.Harris	3	0	3	0	0	0	(	0 0	0	0	0	0	0	0	0	0	0	0	0	0
L.Joseph	2	1	3	0	0	0	(	0 0	0	0	0	0	0	0	0	0	0	0	0	0
D.Square	1	1	2	0	0	0	(	0 0	0	0	0	0	0	0	0	0	0	0	0	0
J.Tillery	1	0	1	0	0	0	) 1	1 0	0	0	0	0	0	0	0	0	0	0	0	0
J.Jones	0	1	1	0	0	0	) 1	1 0	0	0	0	0	0	0	0	0	0	0	0	0
E.Egbule	0	1	1	0	0	0	(	0 0	0	0	0	0	0	0	0	0	0	0	0	0
I.Rochell	0	0	0	0	0	0	1	1 0	0	0	0	0	0	0	0	0	0	0	0	0
B.Facyson	0	0	0	0	0	0	(	0 0	0	0	0	2	0	0	0	0	0	0	0	0
B.Bello	0	0	0	0	0	0	(	0 (	0	0	0	1	0	0	0	0	0	0	0	0
S.Anderson	0	0	0	0	0	0	(	0 0	0	0	0	1	0	0	0	0	0	0	0	0
J.Reed	0	0	0	0	0	0	(	0 (	0	0	0	1	0	0	0	0	0	0	0	0
M.Jefferson	0	0	0	0	0	0	(	0 0	0	0	0	1	0	0	0	0	0	0	0	0
C.Mazza	0	0	0	0	0	0	(	0 (	0	0	0	0	1	0	0	0	0	0	0	0
J.Addae	0	0	0	0	0	0	(	0 (	0	0	0	0	1	0	0	0	0	0	0	0
M.Williams	0	0	0	0	0	0	(	0 0	0	0	0	0	0	0	0	0	1	0	0	0
J.Herbert	0	0	0	0	0	0	) (	0 0	0	0	0	0	0	0	0	0	0	0	0	2
Total	41	17	58	3	17	7	8	3 1	3	1	2	6	2	0	0	0	1	0	0	2

TKL = Tackle AST = Assist COMB = Combined QH=QB Hit IN = Interception PD = Pass Defense FF = Forced Fumble FR = Fumble Recovery

Buffalo Bills			R	egular	Defensi	ive Pla	ays						Misc							
	TKL	AST	СОМВ	SK	/ YDS	TFL	QН	IN	PD	FF	FR	TKL	AST	FF	FR	BL	TKL	AST	FF	FR
A.Klein	10	4	14	1.5	14	3	2	0	1	0	0	0	0	0	0	0	0	0	0	0
T.Edmunds	3	8	11	0	0	0	0	0	1	0	0	0	0	0	0	0	0	0	0	0
J.Poyer	7	2	9	0	0	0	0	0	0	0	0	1	0	0	0	0	0	0	0	0
T.White	4	4	8	0	0	0	0	1	2	0	0	0	0	0	0	0	0	0	0	0
L.Wallace	3	4	7	0	0	0	0	0	0	0	0	0	0	0	0	0	0	0	0	0
Ta.Johnson	3	3	6	0	0	0	2	0	2	0	0	0	0	0	0	0	0	0	0	0
M.Hyde	4	0	4	0	0	0	0	0	1	0	0	0	0	0	0	0	0	0	0	0
J.Hughes	1	3	4	0.5	4	1	2	0	0	0	0	0	0	0	0	0	0	0	0	0
J.Zimmer	2	1	3	0	0	0	0	0	0	0	0	0	0	0	0	0	0	0	0	0
E.Oliver	1	2	3	1	7	0	0	0	0	1	0	0	0	0	0	0	0	0	0	0
A.Epenesa	2	0	2	0	0	1	1	0	0	0	0	0	0	0	0	0	0	0	0	0
V.Butler	2	0	2	0	0	1	0	0	0	0	0	0	0	0	0	0	0	0	0	0
D.Johnson	2	0	2	0	0	0	0	0	0	0	0	0	0	0	0	0	0	0	0	0
Q.Jefferson	1	1	2	0	0	1	1	0	0	0	0	0	0	0	0	0	0	0	0	0
M.Addison	0	0	0	0	0	0	0	0	1	0	0	0	0	0	0	0	0	0	0	0
T.Jones	0	0	0	0	0	0	0	0	0	0	0	2	1	0	0	0	0	0	0	0
D.Marlowe	0	0	0	0	0	0	0	0	0	0	0	1	1	0	0	0	0	0	0	0
J.Johnson	0	0	0	0	0	0	0	0	0	0	0	1	0	0	0	0	0	0	0	0
T.Matakevich	0	0	0	0	0	0	0	0	0	0	0	0	1	0	0	0	0	0	0	0
J.Feliciano	0	0	0	0	0	0	0	0	0	0	0	0	0	0	0	0	1	0	0	0
S.Diggs	0	0	0	0	0	0	0	0	0	0	0	0	0	0	0	0	1	0	0	0
Total	45	32	77	3	25	7	8	1	8	1	0	5	3	0	0	0	2	0	0	0

### Los Angeles Chargers vs Buffalo Bills 11/29/2020 at Bills Stadium

# **First Half Summary**

PERIOD SCORES

Qtr

**Team** Bills TIME OF POSSESSION

**Visitor Home** 

		— Journing Flays —	
		———— Scoring Plays —	
Bills	7 10 = 17	Bills	16:09
Chargers	6 0 = 6	Chargers	13:51

12:26 D.Knox 2 yd. pass from J.Allen (T.Bass kick) (4-63, 1:59)

Time Play Description (Extra Point) (Drive Info)

Chargers	1	6:31	K.Allen 5 yd. pass from J.Herbert (kick failed, wl) (13-79, 5:55)		6	7
Bills	2	9:44	G.Davis 20 yd. pass from C.Beasley (T.Bass kick) (7-76, 4:21)		6	14
Bills	2	2:16	T.Bass 45 yd. Field Goal (12-60, 5:15)		6	17
				Los Angeles Chargers	Buffalo I	Bills
TOTAL FIRE	ST DOWN	S		10		12
First D	owns Rus	hing-Pas	ssing-by Penalty	2 - 8 - 0	4 - 5	5 - 3
THIRD DOV	VN EFFICI	ENCY		3-8-38%	2-5-4	10%
TOTAL NET	YARDS			146		132
Total C	Offensive F	Plays		37		29
NET YARDS	S RUSHIN	G		29		59
NET YARDS	S PASSIN	G		117		73
Gross	Yards Pas	sing		125		83
Times	thrown-ya	rds lost a	attempting to pass	1-8	2	2-10
Pass Attem	pts-Comp	letions-	Had Intercepted	27 - 15 - 0	14 - 10	) - 0
Punts-Num	ber and A	verage		5 - 46.4	2 - 5	55.5
Penalties-N	umber an	d Yards		3 - 77	2 -	- 10
Fumbles-No	umber and	d Lost		1 - 0	0	) - 0
Red Zone E	fficiency			1-1-100%	1-2-5	50%
Average Dr	ive Start			LAC 22	BUF	27

	Los	Angele	s Char	gers							Buffalo	Bills					
RUSHING			ATT	YDS	AVG		LG	TD	RUSHING			ATT	YDS	AV	G	LG	TD
A.Ekeler			5	25	5.0		15	0	D.Singletary			4	29	7.	3	21	0
J.Kelley			2	7	3.5		6	0	Z.Moss			4	16	4.	0	6	0
T.Pope			1	-1	-1.0		-1	0	J.Allen			5	14	2.	8	11	0
J.Herbert			1	-2	-2.0		-2	0									
Total			9	29	3.2		15	0	Total			13	59	4.	5	21	0
PASSING	ATT	СМР	YDS	SK/YD	TD L	.G	IN	RT	PASSING	ATT	СМР	YDS	SK/YD	TD	LG	IN	RT
J.Herbert	27	15	125	1/8	1 '	14	0	80.0	J.Allen	13	9	63	1/3	1	15	0	105.6
									C.Beasley	1	1	20	0/0	1	20	0	158.3
									M.Barkley	0	0	0	1/7	0	0	0	0.0
Total	27	15	125	1/8	1 ′	14	0	80.0	Total	14	10	83	2/10	2	20	0	125.9
PASS RECEIVING		TAR	REC	YDS	AVG		LG	TD	PASS RECEIVING		TAR	REC	YDS	AV	G	LG	TD
A.Ekeler		7	6	52	8.7		14	0	D.Singletary		3	3	20	6.	7	14	0
K.Allen		8	3	25	8.3		11	1	G.Davis		3	2	35	17.	.5	20	1
J.Guyton		2	2	22	11.0		12	0	Z.Moss		2	2	9	4.	.5	7	0
H.Henry		4	2	16	8.0		11	0	C.Beasley		3	1	14	14.	.0	14	0
Ty.Johnson		2	1	8	8.0		8	0	L.Smith		1	1	3	3.	.0	3	0
T.Pope		1	1	2	2.0		2	0	D.Knox		1	1	2	2.	.0	2	1
D.Parham Jr.		1	0	0	0.0		0	0									
M.Williams		1	0	0	0.0		0	0									
Total		26	15	125	8.3		14	1	Total		13	10	83	8.	.3	20	2

Los Angeles Chargers Regular Defensive Plays Special Teams Misc

# Los Angeles Chargers vs Buffalo Bills 11/29/2020 at Bills Stadium

# **First Half Summary**

	TKL	AST	COMB	SK	/ YDS	TFL	Q	IN	PD	FF	FR	TKL	AST	FF	FR	BL	TKL	AST	FF	FR
R.Jenkins	6	1	7	0	0	0	0	0	0	0	0	0	0	0	0	0	0	0	0	0
J.Bosa	4	1	5	2	10	3	3	0	1	0	0	0	0	0	0	0	0	0	0	0
D.Perryman	2	2	4	0	0	0	0	0	0	0	0	0	0	0	0	0	0	0	0	0
N.Adderley	1	1	2	0	0	0	0	0	0	0	0	0	0	0	0	0	0	0	0	0
Total	13	5	18	2	10	3	3	0	1	0	0	0	0	0	0	0	0	0	0	0

Buffalo Bills			R	egular	Defens	ive Pl	ays					S	pecial <sup>-</sup>	Гeam	ıs			Misc		
	TKL	AST	СОМВ	SK	/ YDS	TFL	QH	IN	PD	FF	FR	TKL	AST	FF	FR	BL	TKL	AST	FF	FR
A.Klein	7	3	10	0.5	4	0	1	0	1	0	0	0	0	0	0	0	0	0	0	0
T.White	2	2	4	0	0	0	0	0	1	0	0	0	0	0	0	0	0	0	0	0
T.Edmunds	1	3	4	0	0	0	0	0	1	0	0	0	0	0	0	0	0	0	0	0
Ta.Johnson	1	2	3	0	0	0	1	0	1	0	0	0	0	0	0	0	0	0	0	0
Total	11	10	21	0.5	4	0	2	0	4	0	0	0	0	0	0	0	0	0	0	0

Play By Play First Quarter 11/29/2020

BUF wins the coin toss and elects to defer. LAC elects to Receive, and BUF elects to defend the west goal.

T.Bass kicks 58 yards from BUF 35 to LAC 7. J.Reed to LAC 21 for 14 yards (S.Neal).

PENALTY on BUF-T.Matakevich, Illegal Formation, 5 yards, enforced at BUF 35 - No Play.

T.Bass kicks 70 yards from BUF 30 to end zone, Touchback.

### Los Angeles Chargers at 15:00, (1st play from scrimmage 14:53)

1-10-LAC 25	(14:53) (Shotgun) J.Herbert pass incomplete short right to K.Allen (T.Edmunds).

- 2-10-LAC 25 (14:49) (Shotgun) J.Herbert pass incomplete short right to K.Allen (T.White).
- 3-10-LAC 25 (14:44) (Shotgun) J.Herbert pass incomplete short middle to H.Henry (A.Klein).
- 4-10-LAC 25 (14:39) T.Long punts 56 yards to BUF 19, Center-C.Mazza. A.Roberts to BUF 37 for 18 yards (C.Mazza; J.Addae).

### **Buffalo Bills at 14:25**

1-10-BUF 37	(14:25) (Shotgun) J.Allen pass short left to D.Singletary pushed ob at BUF 42 for 5 yards (R.Jenkins).

2-5-BUF 42	(13:48) (Shotgun) J.Allen left end	pushed ob at BUF 48 for 6 yard	ds (R.Jenkins).
------------	------------------------------------	--------------------------------	-----------------

1-10-BUF 48 (13:15) (Shotgun) J.Allen pass incomplete deep left to S.Diggs (R.Jenkins).

PENALTY on LAC-R. Jenkins, Defensive Pass Interference, 47 yards, enforced at BUF 48 - No Play.

R1

P3

P2

R3

R4

P5

P6

1-5-LAC 5 (13:07) Z.Moss left tackle to LAC 2 for 3 yards (M.Davis; J.Bosa).

2-2-LAC 2 (12:31) J.Allen pass short middle to D.Knox for 2 yards, TOUCHDOWN.

T.Bass extra point is GOOD, Center-R.Ferguson, Holder-C.Bojorquez.

### LAC 0 BUF 7, 4 plays, 63 yards, 1 penalty, 1:59 drive, 2:34 elapsed

T.Bass kicks 54 yards from BUF 35 to LAC 11. J.Reed to LAC 21 for 10 yards (D.Marlowe, T.Jones).

### Los Angeles Chargers at 12:26, (1st play from scrimmage 12:19)

2-5-LAC 26	(11:44) J.Herbert to LAC 26 for no gain. FUMBLES, and recovers at LAC 24. J.Herbert pass short left to Ty.Johnson pushed ob at LAC 34 for 8	P1
	yards (A.Klein).	

1-10-LAC 34 (11:16) J.Herbert pass short middle to K.Allen to LAC 45 for 11 yards (T.White).

1-10-LAC 45 (10:39) A.Ekeler right end to LAC 48 for 3 yards (A.Klein, J.Zimmer).

2-7-LAC 48 (9:56) A.Ekeler up the middle to BUF 37 for 15 yards (A.Klein, L.Wallace).

 $\underline{1\text{-}10\text{-}BUF\ 37} \hspace{1cm} (9:31) \hspace{1cm} (No\ Huddle) \hspace{1cm} J. Herbert \hspace{1cm} pass \hspace{1cm} short \hspace{1cm} right \hspace{1cm} to \hspace{1cm} A. Ekeler \hspace{1cm} to \hspace{1cm} BUF\ 28 \hspace{1cm} for \hspace{1cm} 9 \hspace{1cm} yards \hspace{1cm} (Ta. Johnson; T. Edmunds) \hspace{1cm} [Q. Jefferson].$ 

2-1-BUF 28 (8:51) J.Kelley up the middle to BUF 22 for 6 yards (J.Poyer).

1-10-BUF 22 (8:19) J.Herbert pass incomplete short left.

2-10-BUF 22 (8:15) J.Herbert pass incomplete short middle to H.Henry (Ta.Johnson).

3-10-BUF 22 (8:08) (Shotgun) J.Herbert pass short left to A.Ekeler pushed ob at BUF 8 for 14 yards (A.Klein).

1-8-BUF 8 (7:48) (No Huddle, Shotgun) J.Herbert right guard to BUF 10 for -2 yards (J.Hughes).

2-10-BUF 10 (7:11) J.Herbert pass short left to H.Henry pushed ob at BUF 5 for 5 yards (A.Klein).

3-5-BUF 5 (6:35) (Shotgun) J.Herbert pass short left to K.Allen for 5 yards, TOUCHDOWN.

M.Badgley extra point is No Good, Wide Left, Center-C.Mazza, Holder-T.Long.

### LAC 6 BUF 7, 13 plays, 79 yards, 5:55 drive, 8:29 elapsed

T.Long kicks 55 yards from LAC 35 to BUF 10. A.Roberts to BUF 30 for 20 yards (B.Bello).

### Buffalo Bills at 6:31, (1st play from scrimmage 6:25)

1-10-BUF 30	(6.25) (	Shotaun)	I Allen n	oass short right	to I Smith t	o BUE 33 f	or 3 varde	D Perry	man)
1-10-DOL 30	(0.23)(	Shorgan)	J.Anen p	jass snon ngm	w L.Simui t	0 001 33 1	oi 3 yaius i	D.Felly	man).

2-7-BUF 33 (5:43) D.Singletary left tackle to BUF 39 for 6 yards (L.Joseph).

3-1-BUF 39 (5:02) (Shotgun) J.Allen left tackle to BUF 35 for -4 yards (J.Bosa).

4-5-BUF 35 (4:22) C.Bojorquez punts 65 yards to end zone, Center-R.Ferguson, Touchback.

### Los Angeles Chargers at 4:13

1-10-LAC 20 (	:13) (Shotgun) J.Herbert pass short middle	to T Pope to LAC 22 for 2 v	ards (A Klein)

2-8-LAC 22 (3:42) (No Huddle, Shotgun) J.Herbert pass incomplete short middle to K.Allen.

3-8-LAC 22 (3:38) (Shotgun) J.Herbert pass incomplete short middle to K.Allen.

4-8-LAC 22 (3:33) T.Long punts 40 yards to BUF 38, Center-C.Mazza, out of bounds.

### **Buffalo Bills at 3:25**

1-10-BUF 38	(3:25) (Shotgun) J.Allen sacked at BUF 35 for -3 yards (J.Bosa).
1-10-DOF 30	(3.23) (Shotguil) J.Aheli sacked at BOT 33 101 -3 yalus (J.Bosa).

2-13-BUF 35 (2:48) Z.Moss right guard to BUF 39 for 4 yards (D.Perryman, J.Jones).

3-9-BUF 39 (2:03) (Shotgun) J.Allen pass short right to S.Diggs to BUF 47 for 8 yards (R.Jenkins).

### Los Angeles Chargers vs Buffalo Bills at Bills Stadium

Penalty on BUF-D.Dawkins, Offensive Holding, offsetting, enforced at BUF 39 - No Play. Penalty on LAC-C.Harris, Defensive Holding, offsetting.

(1:35) (Shotgun) J.Allen pass incomplete short middle to C.Beasley [I.Rochell].

4-9-BUF 39 (1:29) C.Bojorquez punts 46 yards to LAC 15, Center-R.Ferguson, out of bounds.

### Los Angeles Chargers at 1:21

3-9-BUF 39

1-10-LAC 15	(1:21) (Shotgun) A.Ekeler up the middle to LAC 15 for no gain (A.Epenesa, T.Edmunds).
-------------	---

2-10-LAC 15 (:57) (No Huddle, Shotgun) J.Herbert pass incomplete short left to D.Parham Jr..

3-10-LAC 15 (:54) (Shotgun) J.Herbert pass short right to J.Guyton pushed ob at LAC 27 for 12 yards (T.White).

1-10-LAC 27 (:28) (No Huddle) J.Kelley left tackle to LAC 28 for 1 yard (J.Zimmer).

END OF QUARTER		Time	F	irst D	owns		Efficiencies		
	Score	Poss	R	P	$\mathbf{X}$	T	3 Down	4 Down	
Los Angeles Chargers	6	8:39	2	5	0	7	3/5	0/0	
Buffalo Bills	7	6:21	1	1	1	3	0/2	0/0	

P7

Los Angeles Chargers vs Buffalo Bills at Bills Stadium Second Quarter **Play By Play** 11/29/2020 Los Angeles Chargers continued. 2-9-LAC 28 (15:00) (Shotgun) J.Herbert pass short right to A.Ekeler to LAC 35 for 7 yards (A.Klein; Ta.Johnson). 3-2-LAC 35 (14:21) (Shotgun) J.Herbert pass incomplete short right to A.Ekeler. 4-2-LAC 35 (14:18) T.Long punts 45 yards to BUF 20, Center-C.Mazza. A.Roberts to BUF 24 for 4 yards (B.Facyson). **Buffalo Bills at 14:05** 1-10-BUF 24 (14:05) D.Singletary right tackle to BUF 24 for no gain (R.Jenkins). 2-10-BUF 24 (13:31) (Shotgun) D.Singletary left tackle to BUF 26 for 2 yards (D.Square). (12:51) (Shotgun) J.Allen pass short right to D.Singletary to BUF 40 for 14 yards (N.Adderley; D.Perryman). P4 3-8-BUF 26 1-10-BUF 40 (12:10) J.Allen pass incomplete short right to D.Knox (M.Davis) [J.Tillery]. PENALTY on LAC-J.Tillery, Roughing the Passer, 15 yards, enforced at BUF 40 - No Play. X5 1-10-LAC 45 (12:04) (Shotgun) J.Allen pass short left to Z.Moss to LAC 43 for 2 yards (R.Jenkins). 2-8-LAC 43 (11:20) (Shotgun) D.Singletary left end to LAC 22 for 21 yards (R.Jenkins). R6 1-10-LAC 22 (10:33) (Shotgun) J.Allen left tackle to LAC 20 for 2 yards (J.Bosa). 2-8-LAC 20 (9:50) (Shotgun) C.Beasley pass deep right to G.Davis for 20 yards, TOUCHDOWN. Allen laterals ball to Beasley, who then throws to **P7** Davis. T.Bass extra point is GOOD, Center-R.Ferguson, Holder-C.Bojorquez. LAC 6 BUF 14, 7 plays, 76 yards, 1 penalty, 4:21 drive, 5:16 elapsed T.Bass kicks 57 yards from BUF 35 to LAC 8. J.Reed to LAC 31 for 23 yards (J.Poyer, D.Marlowe). Los Angeles Chargers at 9:44, (1st play from scrimmage 9:36) 1-10-LAC 31 (9:36) (Shotgun) A.Ekeler left end to LAC 33 for 2 yards (M.Hyde, A.Klein). 2-8-LAC 33 (9:01) (Shotgun) J.Herbert pass short middle to H.Henry to LAC 44 for 11 yards (L.Wallace). P8 1-10-LAC 44 (8:24) (Shotgun) T.Pope left tackle to LAC 43 for -1 yards (A.Epenesa). 2-11-LAC 43 (7:48) (Shotgun) J.Herbert pass incomplete short middle to K.Allen [A.Epenesa]. 3-11-LAC 43 (7:44) (Shotgun) J.Herbert pass incomplete short middle to Ty.Johnson. 4-11-LAC 43 (7:39) T.Long punts 43 yards to BUF 14, Center-C.Mazza, fair catch by A.Roberts. **Buffalo Bills at 7:31** 1-10-BUF 14 (7:31) (Shotgun) Z.Moss right guard to BUF 17 for 3 yards (R.Jenkins; D.Perryman). 2-7-BUF 17 (6:48) (Shotgun) J.Allen pass short left to G.Davis pushed ob at BUF 32 for 15 yards (T.Campbell). P8 (6:11) J.Allen sacked at BUF 22 for -10 yards (J.Bosa). FUMBLES (J.Bosa), ball out of bounds at BUF 4. 1-10-BUF 32 Buffalo challenged the fumble ruling, and the play was REVERSED. J.Allen pass incomplete short middle (J.Bosa). **P**9 2-10-BUF 32 (6:07) (Shotgun) J.Allen pass short middle to C.Beasley to BUF 46 for 14 yards (N.Adderley). PENALTY on LAC-D.Perryman, Unnecessary Roughness, 15 yards, enforced at BUF 46. X10 (5:50) (Shotgun) J.Allen pass incomplete short right to C.Beasley. 1-10-LAC 39 2-10-LAC 39 (5:47) (Shotgun) J.Allen pass short right to Z.Moss to LAC 32 for 7 yards (K.Murray Jr.). R11 3-3-LAC 32 (5:12) (Shotgun) Z.Moss right tackle to LAC 26 for 6 yards (N.Vigil). R12 1-10-LAC 26 (4:33) (Shotgun) J.Allen up the middle to LAC 15 for 11 yards (C.Harris). 1-10-LAC 15 (3:55) (Shotgun) J.Allen pass incomplete short right to G.Davis [J.Bosa]. Penalty on BUF-D. Williams, Ineligible Downfield Pass, declined. 2-10-LAC 15 (3:49) Barkley in game at QB (Shotgun) M.Barkley sacked at LAC 22 for -7 yards (J.Bosa). Timeout #1 by BUF at 03:03. Allen back in 3-17-LAC 22 (3:03) (Shotgun) PENALTY on BUF-J.Feliciano, False Start, 5 yards, enforced at LAC 22 - No Play. 3-22-LAC 27 (3:03) (Shotgun) J.Allen pass short left to D.Singletary to LAC 26 for 1 yard (R.Jenkins). 4-21-LAC 26 (2:21) T.Bass 45 yard field goal is GOOD, Center-R.Ferguson, Holder-C.Bojorquez. LAC 6 BUF 17, 12 plays, 60 yards, 1 penalty, 5:15 drive, 12:44 elapsed T.Bass kicks 62 yards from BUF 35 to LAC 3. J.Reed to LAC 19 for 16 yards (J.Johnson, T.Matakevich). Los Angeles Chargers at 2:16, (1st play from scrimmage 2:10) 1-10-LAC 19 (2:10) J.Herbert pass short middle to A.Ekeler to LAC 23 for 4 yards (A.Klein). Two-Minute Warning 2-6-LAC 23 (2:00) (Shotgun) J.Herbert pass short middle to A.Ekeler to LAC 34 for 11 yards (J.Hughes; T.White). **P**9 1-10-LAC 34 (1:34) (No Huddle, Shotgun) J.Herbert pass incomplete deep right to M.Williams [Ta.Johnson].

(1:29) (Shotgun) J.Herbert pass short right to J.Guyton to LAC 44 for 10 yards (T.White; L.Wallace).

P10

2-10-LAC 34

### Los Angeles Chargers vs Buffalo Bills at Bills Stadium

1-10-LAC 44	(1:08) (Shotgun) J.Herbert sacked at LAC 36 for -8 yards (sack split by J.Hughes and A.Klein).
	Timeout #1 by LAC at 01:01.
2-18-LAC 36	(1:01) (Shotgun) J.Herbert pass short middle to K.Allen to LAC 45 for 9 yards (J.Poyer, T.Edmunds).
3-9-LAC 45	$(:44)\ (No\ Huddle,\ Shotgun)\ J. Herbert\ pass\ short\ middle\ to\ A. Ekeler\ to\ BUF\ 48\ for\ 7\ yards\ (Ta. Johnson).$
	Timeout #2 by LAC at 00:21.
4-2-BUF 48	(:21) T.Long punts 48 yards to end zone, Center-C.Mazza, Touchback.

### Buffalo Bills at 0:12

1-10-BUF 20  $\,$  (:12) J.Allen kneels to BUF 19 for -1 yards.

END OF QUARTER		Time	Time First Downs				Efficiencies				
	Score	Poss	R	P	$\mathbf{X}$	T	3 Down	4 Down			
Los Angeles Chargers	6	5:12	0	3	0	3	0/3	0/0			
Buffalo Bills	17	9:48	3	4	2	9	2/3	0/0			

Los Angeles Chargers vs Buffalo Bills at Bills Stadium Third Quarter **Play By Play** 11/29/2020 BUF elects to Receive, and LAC elects to defend the West goal. M.Badgley kicks 60 yards from LAC 35 to BUF 5. A.Roberts to BUF 43 for 38 yards (S.Anderson). Buffalo Bills at 15:00, (1st play from scrimmage 14:52) 1-10-BUF 43 (14:52) D.Singletary left end to LAC 49 for 8 yards (K.Murray Jr., N.Vigil). 2-2-LAC 49 (14:14) (Shotgun) D.Singletary left guard to LAC 43 for 6 yards (J.Tillery, L.Joseph). R13 (13:44) (No Huddle, Shotgun) J.Allen pass short right to S.Diggs to LAC 39 for 4 yards (C.Harris). 1-10-LAC 43 (13:08) (Shotgun) J.Allen pass short right to S.Diggs to LAC 35 for 4 yards (N.Vigil). 2-6-LAC 39 3-2-LAC 35 (12:27) (Shotgun) J.Allen right end pushed ob at LAC 28 for 7 yards (K.Murray Jr.). R14 1-10-LAC 28 (12:02) J.Allen pass short right to S.Diggs to LAC 22 for 6 yards (R.Jenkins; M.Davis). 2-4-LAC 22 (11:16) D.Singletary left end to LAC 22 for no gain (D.Square; E.Egbule). 3-4-LAC 22 (10:47) (Shotgun) J.Allen pass short left to S.Diggs to LAC 14 for 8 yards (T.Campbell) [J.Tillery]. P15 Penalty on LAC, Defensive Too Many Men on Field, declined. (10:17) I.McKenzie right end to LAC 15 for -1 yards (R.Jenkins). 1-10-LAC 14 2-11-LAC 15 (9:39) (Shotgun) J.Allen scrambles left end pushed ob at LAC 7 for 8 yards (C.Harris). PENALTY on LAC-J.Tillery, Face Mask (15 Yards), 4 yards, enforced at LAC 7. X16 (9:12) J.Allen pass incomplete short left to S.Diggs (N.Vigil). 1-3-LAC 3 (9:08) (Shotgun) J.Allen left end for 3 yards, TOUCHDOWN. 2-3-LAC 3 R17 PENALTY on BUF-J.Allen, Unsportsmanlike Conduct, 15 yards, enforced between downs. T.Bass extra point is GOOD, Center-R.Ferguson, Holder-C.Bojorquez. LAC 6 BUF 24, 12 plays, 57 yards, 1 penalty, 5:58 drive, 5:58 elapsed T.Bass kicks 57 yards from BUF 20 to LAC 23. J.Reed to LAC 33 for 10 yards (T.Jones).

-1	foe Angoloe	Chargers at 9:02.	- (1	let ni	1037 1	from cor	immaaa '	Q.	54	く	
	LUS Aliguics	Chargers at 7.02	, (	rar hi	iay i	ii oiii sci	mmage (	υ.	~	•,	٠.

1-10-LAC 33	(8:56) J.Herbert pass short right to H.Henry to LAC 46 for 13 yards (J.Poyer).	P11
<u>1-10-LAC 46</u>	(8:21) A.Ekeler right end to LAC 45 for -1 yards (V.Butler).	
2-11-LAC 45	(7:36) (Shotgun) J.Herbert pass short middle to H.Henry to BUF 45 for 10 yards (J.Poyer).	
3-1-BUF 45	(7:10) (No Huddle, Shotgun) J.Herbert pass incomplete short left to K.Allen (Ta.Johnson).	
4-1-BUF 45	(7:06) (Shotgun) J.Herbert pass short right to M.Williams to BUF 41 for 4 yards (T.White).	P12
1-10-BUF 41	(6:38) J.Kelley right end pushed ob at BUF 8 for 33 yards (M.Hyde).	R13
<u>1-8-BUF 8</u>	(6:19) (No Huddle) J.Kelley right tackle to BUF 10 for -2 yards (Q.Jefferson, E.Oliver).	
2-10-BUF 10	(5:42) (Shotgun) J.Herbert pass incomplete short middle to A.Ekeler.	
3-10-BUF 10	(5:39) (Shotgun) J.Herbert pass short right to A.Ekeler to BUF 1 for 9 yards (J.Poyer, T.Edmunds).	
4-1-BUF 1	(4:55) J.Kelley up the middle for 1 yard, TOUCHDOWN.	R14
	TWO-POINT CONVERSION ATTEMPT. J.Herbert pass to K.Allen is complete. ATTEMPT SUCCEEDS.	

### LAC 14 BUF 24, 10 plays, 67 yards, 4:11 drive, 10:09 elapsed

M.Badgley kicks 61 yards from LAC 35 to BUF 4. A.Roberts pushed ob at BUF 32 for 28 yards (J.Reed).

(2:19) C.Bojorquez punts 57 yards to end zone, Center-R.Ferguson, Touchback.

### Buffalo Bills at 4:51, (1st play from scrimmage 4:45)

1-10-BUF 32	(4:45) J.Allen pass short left to C.Beasley to BUF 43 for 11 yards (M.Davis).	P18
1-10-BUF 43	(4:08) (Shotgun) Z.Moss right end to BUF 44 for 1 yard (L.Joseph).	
2-9-BUF 44	(3:31) (Shotgun) J.Allen pass short right to S.Diggs to 50 for 6 yards (M.Davis) [J.Bosa].	
3-3-50	(2:52) (Shotgun) J.Allen sacked at BUF 43 for -7 yards (J.Bosa).	

### Los Angeles Chargers at 2:11

4-10-BUF 43

1-10-LAC 20	(2:11) J.Herbert pass short middle to M.Williams to LAC 33 for 13 yards (T.White; T.Edmunds).	P15	
1-10-LAC 33	(1:43) A.Ekeler right guard to LAC 36 for 3 yards (J.Poyer; T.White).		
2-7-LAC 36	(1:12) (No Huddle, Shotgun) J.Herbert pass short middle to K.Allen to BUF 49 for 15 yards (M.Hyde).	P16	
	PENALTY on BUF-J.Poyer, Unnecessary Roughness, 15 yards, enforced at BUF 49.	X17	
1-10-BUF 34	(:50) (Shotgun) J.Herbert pass incomplete short left to A.Ekeler (M.Addison).		
2-10-BUF 34	(:44) (Shotgun) J.Herbert pass short right to M.Williams to BUF 25 for 9 yards (T.White).		
3-1-BUF 25	(:12) (No Huddle) A.Ekeler up the middle to BUF 25 for no gain (M.Hyde).		

Los Angeles Chargers vs Buffalo Bills at Bills Stadium

END OF QUARTER		Time	First Downs				Efficiencies		
	Score	Poss	R	P	$\mathbf{X}$	T	3 Down	4 Down	
Los Angeles Chargers	14	6:22	2	4	1	7	0/3	2/2	
Buffalo Bills	24	8:38	3	2	1	6	2/3	0/0	

Los Angeles Chargers vs Buffalo Bills at Bills Stadium **Fourth Quarter** Play By Play 11/29/2020 Los Angeles Chargers continued. 4-1-BUF 25 (15:00) (Shotgun) J.Kelley up the middle to BUF 26 for -1 yards (Ta.Johnson; J.Hughes). **Buffalo Bills at 14:53** 1-10-BUF 26 (14:53) D.Singletary left tackle to BUF 37 for 11 yards (N.Vigil, N.Adderley). R19 (14:15) (Shotgun) D.Singletary left tackle to BUF 45 for 8 yards (N.Vigil; K.Murray Jr.). FUMBLES (N.Vigil), RECOVERED by LAC-1-10-BUF 37 N.Adderley at BUF 47. N.Adderley to BUF 46 for 1 yard (J.Feliciano). Los Angeles Chargers at 14:06 1-10-BUF 46 (14:06) (Shotgun) A.Ekeler left end to BUF 33 for 13 yards (J.Poyer). R18 1-10-BUF 33 (13:25) J.Herbert pass short left to A.Ekeler pushed ob at BUF 29 for 4 yards (J.Zimmer). 2-6-BUF 29 (12:49) (No Huddle) A.Ekeler left end to BUF 31 for -2 yards (A.Klein, J.Poyer). 3-8-BUF 31 (12:06) (Shotgun) J.Herbert pass incomplete deep right to M.Williams (L.Wallace) [T.White]. X19 PENALTY on BUF-E.Oliver, Roughing the Passer, 15 yards, enforced at BUF 31 - No Play. 1-10-BUF 16 (11:58) PENALTY on BUF-E.Oliver, Neutral Zone Infraction, 5 yards, enforced at BUF 16 - No Play. (11:58) A.Ekeler left guard to BUF 8 for 3 yards (E.Oliver; T.Edmunds). 1-5-BUF 11 2-2-BUF 8 (11:33) (No Huddle) A.Ekeler right guard to BUF 7 for 1 yard (L.Wallace; T.Edmunds). 3-1-BUF 7 (10:52) (Shotgun) J.Kelley left end pushed ob at BUF 10 for -3 yards (A.Klein). Timeout #1 by LAC at 10:20. 4-4-BUF 10 (10:20) M.Badgley 27 yard field goal is GOOD, Center-C.Mazza, Holder-T.Long. LAC 17 BUF 24, 7 plays, 36 yards, 2 penalties, 3:50 drive, 4:44 elapsed M.Badgley kicks 56 yards from LAC 35 to BUF 9. A.Roberts pushed ob at BUF 34 for 25 yards (B.Facyson). Buffalo Bills at 10:16, (1st play from scrimmage 10:08) (10:08) (Shotgun) J.Allen pass deep left to G.Davis to LAC 22 for 44 yards (T.Campbell). LAC-T.Campbell was injured during the play. His 1-10-BUF 34 P20 return is Questionable. Penalty on LAC-J. Jones, Defensive Offside, declined. (9:55) J.Allen FUMBLES (Aborted) at LAC 22, touched at LAC 24, RECOVERED by LAC-J.Bosa at LAC 22. 1-10-LAC 22 Los Angeles Chargers at 9:46 1-10-LAC 22 (9:46) J.Herbert pass short right to H.Henry pushed ob at LAC 27 for 5 yards (Ta.Johnson). 2-5-LAC 27 (9:19) J.Herbert pass incomplete short left to A.Ekeler. 3-5-LAC 27 (9:13) (Shotgun) J.Herbert sacked at LAC 20 for -7 yards (E.Oliver). FUMBLES (E.Oliver) [J.Hughes], and recovers at LAC 20. 4-12-LAC 20 (8:28) T.Long punts 54 yards to BUF 26, Center-C.Mazza. A.Roberts to BUF 30 for 4 yards (M.Jefferson). **Buffalo Bills at 8:14** 1-10-BUF 30 (8:14) (Shotgun) J.Allen pass short right to S.Diggs to BUF 32 for 2 yards (N.Vigil). 2-8-BUF 32 (7:40) (Shotgun) Z.Moss up the middle to BUF 40 for 8 yards (N.Vigil). R21 1-10-BUF 40 (7:01) Z.Moss left end to BUF 38 for -2 yards (J.Bosa). 2-12-BUF 38 (6:21) (Shotgun) J.Allen pass deep left intended for S.Diggs INTERCEPTED by M.Davis [J.Jones] at LAC 44. M.Davis to LAC 44 for no gain (S.Diggs) Los Angeles Chargers at 6:13 1-10-LAC 44 (6:13) (Shotgun) A.Ekeler right guard to LAC 45 for 1 yard (D.Johnson, A.Klein). 2-9-LAC 45 (5:42) (Shotgun) J.Herbert pass short right to A.Ekeler pushed ob at LAC 48 for 3 yards (D.Johnson). (5:23) (No Huddle, Shotgun) J.Herbert pass deep middle intended for H.Henry INTERCEPTED by T.White at BUF 35. T.White to BUF 35 for no 3-6-LAC 48 gain (M.Williams). **Buffalo Bills at 5:17** 1-10-BUF 35 (5:17) Z.Moss up the middle to LAC 34 for 31 yards (N.Adderley). R22 PENALTY on BUF-Z.Moss, Unsportsmanlike Conduct, 15 yards, enforced at LAC 34. R23

1-10-LAC 49 (4:41) (Shotgun) D.Singletary left end pushed ob at LAC 25 for 24 yards (K.Murray Jr.). 1-10-LAC 25 (4:33) D.Singletary left guard to LAC 29 for -4 yards (J.Bosa, R.Jenkins). 2-14-LAC 29 (3:49) Z.Moss left guard to LAC 24 for 5 yards (R.Jenkins). Timeout #2 by LAC at 03:45. 3-9-LAC 24 (3:45) (Shotgun) J.Allen left end to LAC 12 for 12 yards (R.Jenkins). Penalty on BUF-G.Davis, Unnecessary Roughness, declined. PENALTY on BUF-D.Dawkins, Offensive Holding, 10 yards, enforced at LAC 24 - No Play. 3-19-LAC 34 (3:36) (Shotgun) J.Allen pass short left to S.Diggs to LAC 25 for 9 yards (N.Vigil). Timeout #3 by LAC at 03:31. 4-10-LAC 25 (3:31) T.Bass 43 yard field goal is GOOD, Center-R.Ferguson, Holder-C.Bojorquez.

#### Los Angeles Chargers vs Buffalo Bills at Bills Stadium

#### LAC 17 BUF 27, 6 plays, 40 yards, 1:51 drive, 11:34 elapsed

T.Bass kicks 67 yards from BUF 35 to LAC -2. T.Pope to LAC 12 for 14 yards (T.Jones).

#### Los Angeles Chargers at 3:26, (1st play from scrimmage 3:21)

END	OF QUARTER	Time First Downs Efficiencies	
2-	1-BUF 1	(:03) J.Herbert up the middle to BUF 1 for no gain (V.Butler).	
		Timeout #1 by BUF at 00:03.	
<u>1-</u>	<u>1-BUF 1</u>	(:06) (Shotgun) J.Herbert pass incomplete short left to M.Williams.	
		PENALTY on BUF-Q.Jefferson, Roughing the Passer, 0 yards, enforced at BUF 1 - No Play.	X24
2-	1-BUF 1	(:08) J.Herbert pass incomplete short left to M.Williams [Q.Jefferson].	
<u>1-2</u>	2-BUF 2	(:25) A.Ekeler up the middle to BUF 1 for 1 yard (Q.Jefferson; T.Edmunds).	
4-2	27-LAC 43	(1:00) (Shotgun) J.Herbert pass short middle to Ty.Johnson to BUF 2 for 55 yards (L.Wallace).	P23
		PENALTY on LAC-J.Guyton, Offensive Pass Interference, 10 yards, enforced at BUF 47 - No Play.	
4-	17-BUF 47	(1:14) (No Huddle, Shotgun) J.Herbert pass deep right to J.Guyton to BUF 1 for 46 yards (L.Wallace).	
3-1	7-BUF 37	(1:47) (Shotgun) J.Herbert sacked at BUF 47 for -10 yards (A.Klein).	
2-7	7-BUF 37	(1:52) (No Huddle, Shotgun) J.Herbert pass incomplete deep right to Ty.Johnson.	
<u>1-</u>	10-BUF 40	(2:00) (Shotgun) J.Herbert pass short middle to A.Ekeler pushed ob at BUF 37 for 3 yards (Ta.Johnson, L.Wallace).	
Two-l	Minute Warning		
<u>1-</u>	10-LAC 45	(2:08) (Shotgun) J.Herbert pass short middle to H.Henry to BUF 40 for 15 yards (J.Poyer) [Ta.Johnson].	P22
<u>1-</u>	10-LAC 31	(2:28) (No Huddle, Shotgun) J.Herbert pass short right to A.Ekeler to LAC 45 for 14 yards (T.Edmunds).	P21
4-2	2-LAC 20	(2:50) (Shotgun) J.Herbert pass short right to J.Guyton to LAC 31 for 11 yards (L.Wallace).	P20
3-2	2-LAC 20	(2:54) (No Huddle, Shotgun) J.Herbert pass incomplete short right to J.Guyton.	
2-	10-LAC 12	(3:17) (Shotgun) J.Herbert pass short left to H.Henry to LAC 20 for 8 yards (T.Edmunds).	
1-	10-LAC 12	(3:21) (Shotgun) J.Herbert pass incomplete short right to A.Ekeler (M.Hyde).	

END OF QUARTER	Time	F	irst D	owns		Efficiencies		
	Score	Poss	R	P	X	T	3 Down	4 Down
Los Angeles Chargers	17	9:51	1	4	2	7	0/5	2/3
Buffalo Bills	27	5:09	4	1	0	5	0/1	0/0

### **Miscellaneous Statistics Report**

#### Los Angeles Chargers vs Buffalo Bills 11/29/2020 at Bills Stadium

#### **Ten Longest Plays for Los Angeles Chargers**

Yards	Qtr	Play Start	Play Description
55	4	4-27-LAC 43	(1:00) (Shotgun) J.Herbert pass short middle to Ty.Johnson to BUF 2 for 55 yards (L.Wallace).
33	3	1-10-BUF 41	(6:38) J.Kelley right end pushed ob at BUF 8 for 33 yards (M.Hyde).
30	3	2-7-LAC 36	(1:12) (No Huddle, Shotgun) J.Herbert pass short middle to K.Allen to BUF 49 for 15 yards (M.Hyde). PENALTY on BUF-J.Poyer, Unnecessary Roughness, 15 yards, enforced at BUF 49.
15	1	2-7-LAC 48	(9:56) A.Ekeler up the middle to BUF 37 for 15 yards (A.Klein, L.Wallace).
15	4	1-10-LAC 45	(2:08) (Shotgun) J.Herbert pass short middle to H.Henry to BUF 40 for 15 yards (J.Poyer) [Ta.Johnson].
14	1	3-10-BUF 22	(8:08) (Shotgun) J.Herbert pass short left to A.Ekeler pushed ob at BUF 8 for 14 yards (A.Klein).
14	4	1-10-LAC 31	(2:28) (No Huddle, Shotgun) J.Herbert pass short right to A.Ekeler to LAC 45 for 14 yards (T.Edmunds).
13	3	1-10-LAC 33	(8:56) J.Herbert pass short right to H.Henry to LAC 46 for 13 yards (J.Poyer).
13	3	1-10-LAC 20	(2:11) J.Herbert pass short middle to M.Williams to LAC 33 for 13 yards (T.White; T.Edmunds).
13	4	1-10-BUF 46	(14:06) (Shotgun) A.Ekeler left end to BUF 33 for 13 yards (J.Poyer).

#### **Ten Longest Plays for Buffalo Bills**

Yards	Qtr	Play Start	Play Description
44	4	1-10-BUF 34	(10:08) (Shotgun) J.Allen pass deep left to G.Davis to LAC 22 for 44 yards (T.Campbell). LAC-T.Campbell was injured during
29	2	2-10-BUF 32	(6:07) (Shotgun) J.Allen pass short middle to C.Beasley to BUF 46 for 14 yards (N.Adderley).
24	4	1-10-LAC 49	(4:41) (Shotgun) D.Singletary left end pushed ob at LAC 25 for 24 yards (K.Murray Jr.).
21	2	2-8-LAC 43	(11:20) (Shotgun) D.Singletary left end to LAC 22 for 21 yards (R.Jenkins).
20	2	2-8-LAC 20	(9:50) (Shotgun) C.Beasley pass deep right to G.Davis for 20 yards, TOUCHDOWN. Allen laterals ball to Beasley, who then
16	4	1-10-BUF 35	(5:17) Z.Moss up the middle to LAC 34 for 31 yards (N.Adderley).
15	2	2-7-BUF 17	(6:48) (Shotgun) J.Allen pass short left to G.Davis pushed ob at BUF 32 for 15 yards (T.Campbell).
14	2	3-8-BUF 26	(12:51) (Shotgun) J.Allen pass short right to D.Singletary to BUF 40 for 14 yards (N.Adderley; D.Perryman).
12	3	2-11-LAC 15	(9:39) (Shotgun) J.Allen scrambles left end pushed ob at LAC 7 for 8 yards (C.Harris).
11	2	1-10-LAC 26	(4:33) (Shotgun) J.Allen up the middle to LAC 15 for 11 yards (C.Harris).

Touchdown Sco	ring Information	Offense	Defense	<b>Special Teams</b>
VISITOR	Los Angeles Chargers	2	0	0
HOME	Buffalo Bills	3	0	0

#### **Player Scoring Information**

Club	Player	TD	Rush TD	Rec KO	) TD	Punt Int TD	TD	Fum TD	Misc TD	FG	XP	2Pt Rush	2Pt Rec	Sfty	Points
LAC	K.Allen	0	0	1	0	0	0	0	0	0	0	0	1	0	8
LAC	J.Kelley	0	1	0	0	0	0	0	0	0	0	0	0	0	6
LAC	M.Badgley	0	0	0	0	0	0	0	0	1	0	0	0	0	3
BUF	T.Bass	0	0	0	0	0	0	0	0	2	3	0	0	0	9
BUF	J.Allen	0	1	0	0	0	0	0	0	0	0	0	0	0	6
BUF	G.Davis	0	0	1	0	0	0	0	0	0	0	0	0	0	6
BUF	D.Knox	0	0	1	0	0	0	0	0	0	0	0	0	0	6

Possession Detail	First H	alf	Second I	Half	Game			
	Visitor	Home	Visitor	Home	Visitor	Home		
Largest Lead	0	11	0	18	0	18		
Drives Leading	0	5	0	6	0	11		
Time of Possession Leading	0:00	14:10	0:00	13:47	0:00	27:57		
Largest Deficit	-11	0	-18	0	-18	0		
Drives Trailing	5	0	6	0	11	0		
Time of Possession Trailing	13:16	0:00	16:13	0:00	29:29	0:00		
Times Score Tied Up		0		0		0		
Lead Changes		1		0		1		

Playtime Percentage

Percent of playtime per player on offense, defense and special teams

	Los A	Angeles Cha		ime per pia	yer on	Buffalo Bills					
		Offense	Defense	Special	Teams			Offense	Defense	Special	Teams
T Pipkins	Т	83 100%		2	7%	D Dawkins	Т	62 100%		5	19%
S Tevi	Т	83 100%		2	7%	B Winters	G	62 100%		5	19%
F Lamp	G	83 100%		2	7%	D Williams	Т	62 100%		5	19%
D Feeney	G	83 100%		2	7%	J Feliciano	G	62 100%			
T Turner	G	83 100%				M Morse	С	62 100%			
J Herbert	QB	83 100%				J Allen	QB	61 98%			
K Allen	WR	78 94%				S Diggs	WR	60 97%			
H Henry	TE	78 94%				G Davis	WR	60 97%			
M Williams	WR	67 81%				C Beasley	WR	53 85%			
J Guyton	WR	63 76%		7	26%	D Knox	TE	38 61%		9	33%
A Ekeler	RB	60 72%				Z Moss	RB	37 60%			
J Kelley	RB	19 23%		11	41%	D Singletary	RB	25 40%			
T Johnson	WR	18 22%		3	11%	L Smith	TE	17 27%		5	19%
D Parham	TE	12 14%				I McKenzie	WR	12 19%			
G Nabers	RB	7 8%		19	70%	R Gilliam	TE	6 10%		12	44%
S Anderson	TE	6 7%		22	81%	J Kumerow	WR	1 2%		16	59%
T Pope	RB	6 7%		9	33%	R Bates	С	1 2%		5	19%
S Quessenberry	G	1 1%		2	7%	M Barkley	QB	1 2%		S	1,7,5
N Adderley	FS		62 100%	8	30%	J Poyer	SS	1 270	83 100%	10	37%
M Davis	СВ		61 98%	5 5	19%	A Klein	LB		83 100%		22%
R Jenkins	SS		61 98%			T Edmunds	LB		83 100%		11%
C Harris	СВ		61 98%	, )		T White	СВ		82 99%		11%
K Murray	LB		59 95%	5 5	19%	M Hyde	FS		82 99%		7%
T Campbell	СВ		59 95%	5 5	19%	L Wallace	СВ		80 96%		11%
J Tillery	DT		53 85%	5 5	19%	T Johnson	СВ		76 92%		48%
J Bosa	DE		53 85%	, D		J Hughes	DE DE		57 69%		40%
L Joseph	NT		47 76%	5 5	19%	M Addison	DE		52 63%		7%
J Jones	DT		44 71%	5 5	19%	Q Jefferson	DT		47 57%		11%
N Vigil	LB		41 66%	5 14	52%	E Oliver	DT		47 57%		4%
D Perryman	LB		22 35%			V Butler	DT		34 41%		7%
I Rochell	DE		21 34%	5 13	48%		DE		31 37%		37%
D Square	NT		20 32%	5 5	19%	A Epenesa					
J Addae	FS		8 13%		56%	D Johnson	DE		24 29%		44%
B Fehoko	NT		7 11%	, )		J Zimmer	DT		23 28%		
E Egbule	LB		2 3%	5 7	26%	H Phillips	DT		21 25%		700/
B Facyson	CB		1 2%	5 20	74%	A Smith	LB		5 6%		70%
M Jefferson	LB			25	93%	D Marlowe	SS		2 2%		37%
J Reed	WR			16	59%	J Norman	СВ		1 1%		700/
C Christiansen	LB			15	56%	T Matakevich	LB			21	78%
K Hill	WR			10	37%	S Neal	СВ			19	70%
A Gilman	SS			9	33%	T Jones	RB			19	70%
T Long	Р			9	33%	J Johnson	FS			19	70%
C Mazza	LS			8	30%	T Bass	K			12	44%
B Bello	LB			5		A Roberts	WR			10	37%
M Badgley	K			5	19%	D Lee	LB			9	33%

C Toner	С	2	7%	C Bojorquez	Р	8	30%
				R Ferguson	LS	8	30%
				I Boettger	G	5	19%
				T Nsekhe	Т	5	19%



# TABLE OF CONTENTS



LOS ANGELES CHARGERS	187
2020 Salute to Service Nominee: James Collins	187
For Chargers, Jacob Blake shooting hits hard: 'Just looking for accountability'	187
Chargers cancel scrimmage, demand change after 'intense' team meeting	188
Fed up Chargers demand changes in emotional first trip to SoFi Stadium	189
Los Angeles Chargers Unveil Much-Anticipated New Uniforms; Minus the Typical Uniform Unveiling Clichés	189
SOFI STADIUM	190
SoFi Stadium videoboard: 'Eighth wonder of the world' targets GenZ	190
How SoFi Stadium makes a revolutionary design promise: A place for all to play	192
Playing in new SoFi Stadium should spark Chargers, says experienced Linval Joseph	193
TOM TELESCO	193
Chargers GM Tom Telesco Prepared for Unconventional Training Camp	193
ANTHONY LYNN	194
Chargers coach Anthony Lynn isn't new to creating impactful change	194
Chargers Coach Anthony Lynn on Systemic Racism in the NFL and Why He's 1 of Only 3 Black Head Coaches	194
Anthony Lynn's devotion to life, equality and football endears him to Chargers	196
Anthony Lynn: 'I'm pissed off and I don't want to just put out a pretty statement'	197
GUS BRADLEY	198
Gus Bradley says Chargers need to be in rush to fix defense	198
PHIL McGEOGHAN	199
Chargers' Phil McGeoghan brings fight for racial justice to hometown with new program	199
NASIR ADDERLEY	200
With Derwin James out, Nasir Adderley is ready to go	200
Nasir Adderley on Opportunities and "Not Taking Any Day for Granted" in 2020	201
'Better than I've ever been': A Q&A with Chargers safety Nasir Adderley	201
JOEY BOSA	202
For Joey Bosa, 'It Means the World' to Stay in Powder Blue	202
Joey Bosa went from stressful car wait to long-lasting Charger	202
The Chargers gave Joey Bosa exactly what he deserved	203
BRYAN BULAGA	204
For Bryan Bulaga, a fresh start with Chargers — and, he insists, no hard feelings toward Packers	204
TEVAUGHN CAMPBELL	204
Chargers' Tevaughn Campbell makes Canadian history with pick-six	204
Toronto's Tevaughn Campbell presses closer to NFL history as a Chargers cornerback	205
AUSTIN EKELER	207
Newly extended Chargers RB Austin Ekeler reflects on undrafted past	207
ALOHI GILMAN	208
The Chargers' Alohi Gilman's tiny Hawaiian hometown is a football factory	208
CHRIS HARRIS JR.	208
Chargers happy to have former Broncos nemesis Chris Harris Jr. on their side	208
CASEY HAYWARD JR	209
Casey Hayward Named AFC Defensive Player of the Week	209

JUSTIN HERBERT	209
The Real-Life Diet of Chargers Quarterback Justin Herbert, Who Lives on Subway Sandwiches	209
Chargers' Herbert attracts attention for new haircut	210
Killer handshake: How Chargers rookie Justin Herbert learned to cope with losing	210
Rookie QBs were expected to struggle this year. Instead they're setting a record pace	211
Justin Herbert's misinterpreted personality becomes Chargers' gain	212
What do Chargers have in Justin Herbert? QB testing his risk vs. reward limits	213
Chargers' Justin Herbert learning he can't let the perils of running in the NFL slide	214
Reel talk: Chargers rookie Justin Herbert quietly goes about business, unless it's fishing	215
Is Justin Herbert the next Philip Rivers for Chargers? 'He doesn't play like a rookie'	216
Justin Herbert Finding Guidance in A Familiar Face	217
Johnny Unitas, Dan Fouts and Justin Herbert's Chargers destiny	217
Justin Herbert's journey from Oregon to NFL has SoCal roots	218
KJ HILL JR.	219
Receiver K.J. Hill gets chance to catch Chargers' eyes as rookies report to camp	219
'I ain't going to forget' — 33 receivers will fuel Chargers rookie K.J. Hill	219
RAYSHAWN JENKINS	220
Chargers like idea of moving safety Rayshawn Jenkins all over the field	220
TYRON JOHNSON	220
Chargers WR Tyron Johnson, ex-Warren Easton standout, returns to Superdome after dazzling NFL debut	220
JOSHUA KELLEY	221
The persistent phone calls that saved Joshua Kelley's football career	221
TY LONG	222
Ty Long's Leadership Has the Attention of Teammates, Coaches	222
KENNETH MURRAY JR.	222
Kenneth Murray is more than just the 'next man up' for the Chargers	222
Kenneth Murray Jr., 'glossy' legs and all, is the Chargers' new man in the middle	223
'It drove me' — How Kenneth Murray turned his bold prediction into reality	224
Kenneth Murray Jr. faced childhood challenges that made him a man on the field	224
DONALD PARHAM JR.	225
Tight End Donald Parham Jr. Looks to Bring Big-Play Ability to Bolts	225
JOE REED	225
Reed makes his NFL debut	225
Chargers hope fifth-round pick Joe Reed will break their kick return TD drought	226
ISAAC ROCHELL	226
Isaac Rochell sees his obligation as a pro athlete extend beyond the gridiron	226
Chargers' Isaac Rochell lends helping hand while in quarantine	227
TYROD TAYLOR	227
Tyrod Taylor ready to start Chargers' hopeful march to playoff spot	227
Tyrod Taylor eager to prove he's more than a bridge quarterback for Chargers	228
How Tyrod Taylor's Journey "Built Him for This Moment"	229
JERRY TILLERY	229
Jerry Tillery's sophomore surge bolsters Chargers defensive line	229
TRAI TURNER	230
Pro Rowl Guard Trai Turner Ready For 'Fresh Start' with Chargers	230

#### LOS ANGELES CHARGERS

### 2020 Salute to Service Nominee: James Collins

By Chris Hayre Chargers.com November 5, 2020

Director of Football/Medical Services James Collins is one of the longest-tenured members of the Chargers organization.

He's also one of the most respected.

Collins is the Los Angeles Chargers' nominee for the NFL's 2020 Salute to Service award. Before his 30-plus seasons in pro football, Collins served five years in the U.S. Navy, where he taught aviation physiology.

"James – he was in the Navy – did a heck of a job serving our country," Chargers head coach Anthony Lynn said. "I've known him for all of my professional career. He was a trainer in Denver when I was a player there. And so, we have a great relationship; just a lot of love and respect for that man."

Collins' travels during his service brought him to San Diego, one step closer to his dream job of becoming an athletic trainer. After joining San Diego State's renowned athletic program, Collins started his career in the NFL as an intern with the Chargers in 1986. One season later, he was elevated to assistant athletic trainer.

After stints with the Denver Broncos and Philadelphia Eagles, Collins rejoined the Chargers organization in 1999.

## For Chargers, Jacob Blake shooting hits hard: 'Just looking for accountability'

By Jeff Miller Los Angeles Times August 27, 2020

The Chargers traveled to SoFi Stadium on Thursday to play a scrimmage intended to be a step toward their improvement as a team.

Coach Anthony Lynn said that goal was achieved, even though his players didn't snap the football once.

After a late-morning team meeting centered on the recent shooting of Jacob Blake, Lynn decided to cancel the scrimmage.

"I just felt like this wasn't the time to practice," he said. "I feel like we got a lot more done in that locker room than we ever could have gotten done on the football field."

The Chargers were just one of the teams around the NFL to call off practice Thursday in the wake of the incident involving Blake, who was shot seven times in the back by police on Sunday in Kenosha, Wis.

The shooting led to several sporting events being postponed Wednesday, including games in the NBA, WNBA and MLS.

"This football team is committed to fighting for a championship and social justice."

The Chargers met on a Zoom call Wednesday night to discuss the situation and initially decided to move forward with their planned scrimmage.

That all changed after the players arrived at SoFi Stadium and continued their discussions in the locker room.

It was the first time in training camp that the entire team — offense and defense — was gathered together in one place somewhere other than on the field.

"There were so many different conversations going on that we didn't want to take that to the field," quarterback Tyrod Taylor said. "We wanted to hash it out in the locker room and move forward."

Asked specifically how the meeting Thursday was different than previous ones, Taylor explained that it was a much more real discussion.

"It was different ..." he said. "As far as deep conversations in the locker room, this was probably the first one I've had in years. There was more emotion in this one."

The Chargers were in an ideal situation to voice their concerns since the NFL Network was onsite to preview the scrimmage. Several players were able to speak on national television about a topic dominating the sports world.

"As a team, I feel like we're all just looking for accountability from everyone," defensive tackle Justin Jones said. "We're not looking for you to exactly understand how we're feeling. More so, just to see wrong from right."

The team meeting Thursday featured what Lynn called "an open floor," meaning anyone who wanted to speak was permitted to do so.

A few veterans admitted that not scrimmaging could hurt some of the younger players attempting to make the team, particularly with no preseason games being played because of the COVID-19 pandemic.

But the trade-off, they explained, was necessary because of the importance of this social justice movement.

"There's something to be gained from going out on the field and practicing our craft," defensive lineman Jerry Tillery said on the NFL Network. "But there's nothing more important than this right now."

Lynn made the cancellation announcement on TV while encircled by his players in the corner of one end zone.

"You look at the emotions of our players, our coaches and our support staff," said general manager Tom Telesco, who was among the Chargers wearing sweatshirts that read "Be The Change." "It ranges from anger to just utter frustration. It's powerful and painful at the same time"

As his players began departing SoFi Stadium, Lynn met via videoconference with local reporters.

He spoke with passion about everything that had transpired in the sports world since Wednesday afternoon, when the NBA players in Orlando, Fla., began deciding they would not continue playing.

"We've been fighting this fight and to see something happen like what happened in Wisconsin, it's almost like a slap in the face," Lynn said. "But that's the peaks and valleys that we talk about when you stand for something."

Lynn said he believed the Chargers meeting Thursday was a needed opportunity for his players to share their feelings.

He also voiced his own frustrations about the recent repeated instances of social injustice.

"We just see the ones that are on video," Lynn said. "How many times is this really happening? This police brutality ... there's got to be some reform somewhere. We've got to get a grip on this."

Later, he added: "Overall, I feel good about the movement. But we had a setback. What happened in Wisconsin, it was ridiculous. And to see that white boy walking down the street with a machine gun and nobody does nothing. If that's a Black man, that's a dead Black man, and we all know that. It's blatant. We're going to continue this fight."

### Chargers cancel scrimmage, demand change after 'intense' team meeting

By Daniel Popper The Athletic August 27, 2020

INGLEWOOD, Calif. — Someday, SoFi Stadium will become what it was always meant to be: the NFL's crown jewel, a beacon of fun and entertainment for Los Angeles, a beautiful and awe-inspiring place to play football games, host fans and serve hot dogs and beer.

Someday. But not this day. Not Thursday, Aug. 27, 2020.

Because on this day, SoFi Stadium represented something far more profound — empowerment, frustration, grief, growth, exasperation, raw and unfiltered emotion. It was the meeting place for an unequivocal demand for change.

It was 10 minutes before noon, and the stadium was nearly entirely empty, aside from a couple Chargers players roaming the field. They were supposed to have a scrimmage on that field, starting at 1 p.m. But something more important transpired. There would be no football, and it would be replaced by a unified call for equity and justice.

"Rise Up" by Andra Day blared over the stadium speakers.

And I'll rise up
I'll rise like the day
I'll rise up
I'll rise up
I'll rise unafraid
I'll rise up
And I'll do it a thousand times again

A quote was plastered in white letters on a black background on The Oculus video board hovering above the field: "I'm not sad. I don't want your pity. I want change."

Those words were spoken two days ago by Letetra Widman, the sister of Jacob Blake, the Black man who was shot seven times in the back by a White police officer on Sunday in Kenosha, Wis. Blake reportedly is now paralyzed.

Blake has been on the minds of Chargers players and coaches all week. So have other Black and Brown people who have died at the hands of police in America, including Philando Castile, Eric Garner, Alonzo Smith and others. Their names appeared on the lower-bowl video board, and they rotated because there were too many to list all at once.

At noon, the Chargers posted a video on Twitter with the hashtag #WeDemandChange. Meanwhile, head coach Anthony Lynn put on a headset while standing behind one of the end zones and began an interview with the NFL Network. His players formed a semicircle behind him.

"We're not going to scrimmage today," Lynn said. "We're going to do something different."

Over the next hour, various players on the roster, Black and White, shared their thoughts on live television — quarterback Tyrod Taylor; defensive linemen Damion Square, Jerry Tillery, Justin Jones and Isaac Rochell; punter Ty Long; and kicker Michael Badgley.

How did the Chargers get here?

Really, it has been a lifetime in the making for each Black member of the Chargers organization, from 62-year-old special teams coach George Stewart to 21-year-old rookie linebacker Kenneth Murray.

"Several things over my childhood happened to me, and it did not feel good," Lynn said of his experiences with racism. "And sometimes it made me feel less than a human."

The specific internal conversations about what the Chargers would do Thursday began late Wednesday afternoon, when news broke that NBA players, in the middle of the league's playoffs, were walking out in response to the Blake shooting.

Lynn saw the news and met with Chargers general manager Tom Telesco to discuss next steps. At that point, the Chargers were still planning on holding Thursday's scrimmage, which, for players fighting for a roster spot, would be essential for their NFL dreams. With no exhibition games, it would be as close to live football as the Chargers were going to get before cutdown day.

The situation developed rapidly over the ensuing hours. Multiple MLB games were postponed Wednesday night, including the Dodgers-Giants game, as players walked out in response to the Blake shooting.

By early Thursday morning, canceling the scrimmage was an option. Lynn knew this as he drove to SoFi Stadium. He felt the swell of outrage among his players after a team Zoom meeting Wednesday night.

"To see something happen like what happened in Wisconsin, it's almost like a slap in the face," Lynn said Thursday.

Taylor said Lynn allowed the players to sleep on their frustrations. When Taylor arrived at the stadium, the emotion was still palpable.

"There were a bunch of conversations going on throughout the locker room," Taylor said. "I talked to guys last night and, of course, this morning when I got to the locker room. And I think that there were so many different conversations going on, we didn't want to take that to the field. If anything, we needed to hash it (out) in the locker room and move forward, if we were going to take the field, and not let that linger onto the field.

"Coach (Lynn) got a wind of the different conversations that were going on in the locker room and felt that it was best that we have that conversation in front of everyone before we hit the field, just to get everyone to talk through their emotions and what was going on."

Lynn called a team meeting at 11:30 a.m., half an hour before the Chargers were supposed to take the field for warmups. He said it was an "open floor." Players and coaches of all races spoke, told stories, opened up and voiced frustrations, including Stewart, who Lynn said is a "father figure" to the players.

Rochell said at one point an assistant coach was crying.

"It was pretty emotional, intense, venting. It was everything," Lynn said. "I just felt like it was a team. We supported one another in there. We were definitely a team. And the White players did an outstanding job of listening, and some even spoke up. I love what they had to say."

"Some of it was uncomfortable for a lot of people," Taylor said. "But it was necessary."

Taylor added that this conversation "was different" than the others he has had about race since joining the Chargers in 2019. He also said this was as deep, moving and productive of a conversation on race as he's had "in years, on any team."

"It was more emotion in this one," said Taylor, who's in his 10th year in the NFL. "It's different age groups throughout the locker room. You have coaches that are older, you have players who are veterans, you have young guys and I think every age group got up and spoke. We all agreed that enough is enough and that we're tired of talking about the same things. But unfortunately, that's our reality. And whether we're tired or not, we have to do whatever it takes to help change that narrative. And that's what our focus is on now.

"The conversation was a great one. But the focus now is 'What can we do to help change?"

Lynn decided to cancel the scrimmage after the meeting. "As the head coach, I have to have a feel for the football team. And my instincts told me not to take that field today," he said.

The locker-room meeting was the first time the 2020 Chargers were allowed to be together as a full team in one place, as the offense and defense have been divided during training camp — when not on the practice field — due to COVID-19 protocols.

"Sometimes people just need to be heard," Lynn said

And they were heard, not just in the locker room among themselves but also on national television. The Chargers' message was a simple one: Now is the time for everyone everywhere to acknowledge the problem of systemic racism in this country. Lack of knowledge on the issues is no longer acceptable.

"We need to discuss this," Rochell said, "and we can't move forward until we do."

This was Rochell's first trip to SoFi Stadium. He waited all three of his NFL seasons for the building to open. In an alternate universe, on a different timeline, he would remember this first trip for the Chargers' preseason opener against the Cowboys. Maybe he would have sacked Dallas backup Andy Dalton and celebrated with his teammates.

But now, he will remember it for an entirely different reason.

"For the rest of my life, I'll think back to the first time I came here," Rochell said. "We were discussing social injustices in our country."

## Fed up Chargers demand changes in emotional first trip to SoFi Stadium

By Gilbert Manzano Orange County Register August 27, 2020

INGLEWOOD — Chargers coach Anthony Lynn drove to SoFi Stadium on Thursday undecided if his players were going to practice for the first time at their new home.

His mind was heavy with thoughts surrounding the protests that ensued in Kenosha, Wisconsin, after a police officer shot and paralyzed Jacob Blake, a Black man, on Sunday.

"Sometimes it just seems like it's not getting better," Lynn said about racial injustice and police brutality in the United States, "like it might be getting worse."

Lynn had final say, but he wanted to hear from his players before deciding whether to have an intrasquad scrimmage. There was no cliche-filled speech about making the most of their opportunities on the football field when Lynn gathered his players in their SoFi Stadium locker room.

The leader of the franchise wanted raw emotion at a close distance without logging into Zoom. He wanted his players to pour their hearts in a welcoming environment without judgment. Eighty players and coaches from different backgrounds and age groups took the invitation.

One assistant coach cried, and special teams coordinator George Stewart delivered "inspiring" words

Running back Justin Jackson saw it as a different opportunity than earning playing time. The Chargers had one hour of airtime reserved on NFL Network to preview their Blue and White scrimmage and first visit to the 70,000-seat venue.

"How can we pass up that opportunity," defensive end Isaac Rochell recalled Jackson saying in the locker room.

Lynn's decision was made after the emotional open forum. He walked out the tunnel and faced the NFL Network camera with his players standing behind him in support.

"We're not going to scrimmage today," Lynn said. "I thought what we did in the locker room in the last hour was 10 times more powerful (than) what we could have done on the football field today."

A social-justice town hall filled the 60 minutes on the league-owned channel. Players spoke in pairs to raise awareness, encourage actions and to register to vote, as the massive oculus video board hung over their heads with the words "I'm not sad. I don't want your pity. I want change," a quote from Letetra Widman, Blake's sister.

Defensive tackles Justin Jones and Jerry Tillery spoke together. Jones wanted police officers to be held accountable, and Tillery said there's nothing more important than this right now.

Football and training camp took a backseat Thursday and likely for days to come. The Chargers demanded change and justice. Enough is enough.

Quarterback Tyrod Taylor is tired of adding more names to the lengthy list of Black people who have died or suffered from police brutality, but he continued to say their names Thursday, like Breonna Taylor, George Floyd, Ahmaud Arbery and Elijah McClain.

"People are just tired," Lynn said. "People are fed up and people want change. I felt these young men needed to talk. Needed to get that off their chest. ... Even though we're frustrated as hell, sick and tired of being sick and tired, we're gonna keep fighting."

Jackson has often used his Twitter account to point to the lack of resources minority communities have compared to white neighborhoods. He pushed for that to change during his interview on NFL Network.

"You're just punishing poverty year after year," Jackson said.

Lynn was asked what can be done to create change, but Thursday was about speaking from the heart to let his players and many watching know that they're not alone with the pain they carry from seeing another needless incident unfold on social media.

"Sometimes I wonder, we just see the ones that are on video, how many times is this really happening?" Lynn asked. "This police brutality ... there's got to be some reform somewhere and we gotta get a grip on this."

Lynn said he's about actions and he's proven that by opening a school in Tanzania, joining protests and inviting city leaders to speak with his team. But he's far from done and wants help from White people.

Lynn has the support of general manager Tom Telesco, who encouraged his players to be the change and stand up for social justice, and team owner Dean Spanos, who had a conservation Thursday with Rochell on how to create change.

"We, the Black and Brown community, we need the help of good White people, no doubt about it," Lynn said.

Lynn was also brutally honest because that might be the best way to get people's attention.

"Overall, I feel good about the (Black Lives Matter) movement," Lynn said. "We had a setback. What happened in Wisconsin was ridiculous. To see that a White boy walking down the street with a machine gun and nobody does nothing. If that's a Black man, that's a dead Black man and we all know that."

Lynn is pleased to see the NFL as a whole having discussions about creating change, the opposite of what occurred four years ago when quarterback Colin Kaepernick first took a knee. But the fight for change is far from over.

Lynn felt helpless seeing his players hurt, but he gained plenty of hope from the open dialogue.

"There's no quit," Lynn said. "If anything, we're gonna double down."

The Chargers got plenty accomplished for their first trip to SoFi Stadium, a lot more than just seeing where the parking lot and locker rooms are located.

"This is the first time I've even been to this stadium," Rochell said. "For the rest of my life, I'll think back to the first time that I came here, we were discussing social injustices in our country."

#### Los Angeles Chargers Unveil Much-Anticipated New Uniforms; Minus the Typical Uniform Unveiling Clichés

Chargers Communications April 21, 2020

The Los Angeles Chargers today unveiled their much-anticipated new uniforms for the upcoming 2020 season, the team's first in its new SoFi Stadium home.

In a video debuting on NFL Network's Good Morning Football and subsequently released on the team's digital media channels, viewers thought they were going to hear the usual clichés surrounding what inspired the Bolts new uniforms.

After a brief, stylized montage including some of the Chargers most iconic looks, a voiceover asks, "How do you improve on perfection?"

The answer: "First, you start with the design process."

The v/o then launches into a cassette tape on fast forward explanation, "Taking inspiration from the subtle curvature of the bolt, we analyzed the ratios underpinning the logo in an effort to craft...," before the audio and film suddenly break down and bring the video to a temporary hault.

"Nah, who cares," the piece continues. "All you need to know is we took the best and made it better."

To see how the best uniforms in sports just got better and learn about their DNA, fans can visit chargers.com/uniforms.

Fans looking to get their hands on the Chargers' newest best uniforms in sports can visit shop.chargers.com.

And for those who were able to find the words, here's what they're saying about the new uniforms (in alphabetical order):

K Michael Badgley

"I love the numbers on the side of the helmet."

"We definitely have the sickest uniforms by far."

DE Joey Bosa

"The all navy has always been my favorite and those are even cooler."

"I like the simple bolt, too, how it just has the yellow and the blue in it."

T Bryan Bulaga

"Those are so classic, crisp, clean! Those are fantastic."

"Those are classy, I love the yellow pants, those are awesome."

Chargers Legend Antonio Cromartie

"We're always going to have the sweetest uniforms no matter what."

"This right here is my favorite cause you got the old uniform mixed in with the new."

RB Austin Ekeler

"The thing that stands out to me the most is the new Chargers emblem."

"It almost looks like a throwback."

CB Chris Harris Jr.

"We have the most unique jerseys. Definitely swag with it. A+ for sure!"

CB Casey Hayward

"That baby blue on white hard! ooooooooooo."

"Whoever came up with it, you get two thumbs up from me."

TE Hunter Henry

"Those are really clean, really clean."

Derwin James

"The swag finna be on 100."

"I didn't expect this, but ya'll did ya'll thing."

S Rayshawn Jenkins

"That's the best uniform in the NFL. Hands down. Not even close."

DB Desmond King

"I can't speak for everybody else but I'mma be swaggin this uniform out this year. I'm definitely going to be the number one best dresser, top swag."

"I like what they did with this new bolt, man. That's clever."

Chargers Legend Shawne Merriman

"That white on white on the road is coming in and doing some damage."

NFL Insider Ian Rapoport

I was curious about the hype surrounding the new Chargers uniforms...I didn't get it. Then I got a sneak peek. Now I get it. They are tremendous."

Good Morning Football Host & NFL Insider Peter Schrager

"I assure you, it is the number one uniform that there is going to be in football. Sick. Sleak. Looks incredible...the Chargers uniforms are the sweetest of all."

Chargers Hall-of-Fame RB LaDainian Tomlinson

"That all-white is sweet, man. Can't go wrong with the all-white."

"Ya'll changed the bolt in the helmet to match the uniform!"

G Trai Turner

"Without a doubt, the best uniform ever." (re: navy on navy)

"I can't wait to put that on, bring some swag to the o-line." (re: navy on navy)

Chargers Legend Marcellus Wiley

"That's the best navy I ever seen."

"The white are clean but then you don't wanna make a tackle 'til the third quarter cause you're too clean."

WR Mike Williams

"FIRE, all caps."

"New stadium, new look. I rock with it."

#### **SOFI STADIUM**

#### SoFi Stadium videoboard: 'Eighth wonder of the world' targets GenZ

By Alden Gonzalez ESPN.com September 16, 2020

INGLEWOOD, Calif. -- It stretches 120 yards, weighs 2.2 million pounds, contains 70,000 square feet of digital LED and houses 268 speakers, a technological marvel befitting its transformative carrier. But the most impressive number attached to the ovular, dual-sided videoboard inside SoFi Stadium might be this one:

Eighty.

Under normal circumstances -- when the coronavirus pandemic is over and 70,000 football fans begin to fill the place -- that's the amount of people the Los Angeles Rams and the Los Angeles Chargers will each utilize to create content for their videoboard on game day, a total made up of producers, directors, camera operators and others throughout the control room. Rams and Chargers staff members have spent this entire year planning the operation of that videoboard, a job with no blueprint. The task morphed into the equivalent of creating a sixhour show in multiple ways, every second of it scripted in remarkable detail.

With no fans in attendance, the Chargers will mostly operate the board for the team and the broadcast, playing up the graphics so they resonate on television while also splicing in videos of the players' families. The fan-related aspects will be worked in slowly. The Rams, who debuted the board in front of a national television audience Sunday night, planned to operate it like normal from the onset, which meant incorporating Next Gen Stats, displaying a drive chart on the end zone portions of the inner rim and utilizing three levels of touchdown graphics to account for the situation.

SoFi Stadium, which came with a price tag in the neighborhood of \$5 billion, is as majestic as it is revolutionary. The indoor-outdoor dynamic is unprecedented, helped by a translucent roof, exposed sides and an expansive plaza. The pronounced curves that make up the infrastructure pay homage to the Pacific Ocean's coastline; the landscape throughout is representative of California's indigenous trees. But the hallmark is the videoboard, one SoFi Stadium's chief technology officer, Skarpi Hedinsson, expects to become "the eighth wonder of the sports world."

It is excessive yet necessary.

#### Evolution of the videoboard

SoFi Stadium's videoboard is 120 yards long, weighs 2.2 million pounds, contains 70,000 square feet of digital LED and houses 268 speakers. Rich Fury/Getty Images

The current videoboard did not make its way onto initial renderings for SoFi Stadium. HKS, the architectural firm that has built some of sports' most innovative venues in recent years, captured the design elements rather quickly but went traditional with the entertainment, displaying smaller screens on each of the stadium's four corners. Rams owner Stan Kroenke, who famously vowed to make professional football work in a market that had long baffled the NFL, kept pushing. He didn't want to undershoot Los Angeles, he'd say, and so he demanded a videoboard appropriate for the world's entertainment capital.

"There was a lot of discussion in how you bring the videoboard experience not only to life," Rams COO Kevin Demoff said, "but to push the envelope in the same way everything else in this building had."

The NFL's videoboard craze began, in many ways, with Jerry Jones' Dallas Cowboys, who in September 2009 unveiled a four-sided, center-hung screen that spanned 160 feet and, at the time, stood as the world's largest high-definition video display. Four years later, the Houston Texans displayed two end zone videoboards each 277 feet wide, larger than the wingspan of a 747 jet. The following year it was the Jacksonville Jaguars, showing off two videoboards spanning 362 feet each.

Two years later, in August 2017, the Atlanta Falcons birthed the antecedent of SoFi Stadium's design with the "Halo Board" -- a 360-degree, 63,000-square-foot videoboard that encircled the rooftop opening of Mercedes-Benz Stadium.

Pete Soto, now the Chargers' vice president of fan experience and production, oversaw game presentation, live events and stadium production for the Falcons, Atlanta United and Mercedes-Benz Stadium at the time. Before that, he was with the Florida Marlins and the Florida Panthers in the 1990s, when videoboards exploded as a vessel for sponsorship and fan experience. He watched Sony's JumboTron and Mitsubishi's Diamond Vision pave the way for Daktronics, the company that designed videoboards for the Jaguars and Falcons, then saw Samsung take it to another level.

When the Halo Board went up in Atlanta, Soto wondered what would come next and knew the answer would come quickly.

"It was the first of its kind, the most unique videoboard of its time," Soto said. "And then here at SoFi Stadium, we've created one that's even more intriguing, more complex, and the amount of impact it's gonna have on the fan experience is hard to quantify because it's such a unique environment, it's such a unique offering and presentation."

Kroenke and his people were awed by the way the Cowboys' video display encompassed most of the playing field, but they wanted to account for those in the lower seats who could only see the screen by looking straight up. The Halo Board was already under construction during the initial planning stages, prompting what only seems like a logical question in hindsight:

Why not take the ovular concept but make it dual-sided, suspend it from the roof and hang it low enough so that a massive video screen basically sits within optimal viewing distance of the entire seating bowl?

"That convergence of ideas really came from Stan's challenge of, 'This has to be the best technological experience," Demoff said. "From there it became, 'How do you make sure that the technology is so good that it's not just big, but that it's truly dynamic and better quality than you can get in your house?"

#### Appealing to a younger audience

SoFi Stadium isn't just a football venue; it's the anchor to a mixed-use development the way bigbox stores were used to attract customers to shopping malls. The entire site is 298 acres. Eventually there will be a 6,000-seat performance venue attached to the stadium and a 200,000-square-foot space for NFL Media nearby. Soon after that, there will be 3,000 residences, 25 acres of public parks, and 1.5 million square feet dedicated to retail and office space.

Football will be the main attraction but far from the only one, a reminder of the constant need to diversify in this era.

The NFL experienced only a 0.6% decline in attendance from 2010 to 2019, nowhere near the 6.2% drop-off experienced by Major League Baseball over that same stretch. But viewership is skewing older, and attracting young fans to live sporting events is a growing challenge that some fear might eventually threaten professional football's viability as a revenue-generating behemoth. The reason is obvious: Technology is better, attention spans are shorter, sensibilities are different, and so it has become increasingly more difficult for teams to beat the advantages and comforts of in-home viewing.

Imagen, a video-management service that also provides customers with distribution strategies, published a study in November 2019 that revealed vastly different consumption habits among different age groups. Imagen surveyed 1,866 American and Canadian fans of the NFL, NBA, MLB, NHL and MLS divided evenly among four age groups (Baby Boomers, GenX, Millennials and GenZ). The company found two key trends among the two younger demographics, particularly GenZ: they're more willing to consume non-game content and, if watching sports, more prone to split their attention between dual screens.

"The game used to be everything," Imagen director of business development Nick Ashwin said. "Now it's very much just a part of it."

Under normal circumstances, the videoboard will act as the equivalent of a sports bar in the hours before kickoff, displaying all of the East coast games so that fans can keep up with their fantasy teams in a way most of them would not be able to at home. The building is outfitted with Wi-Fi 6, providing incomparable Internet speeds. And because SoFi Stadium will possess nearly 60 cameras, including two SkyCams and 12 pylon cams, fans in attendance will have access to angles that are typically reserved for primetime television games.

The hope in all of this is to not only keep bringing fans through the door, but to keep them off of their smartphones while they're inside -- and locked in on that shiny new videoboard.

"It's taking advantage of those different technologies, those different ways of engaging audiences, and supplementing what's going on on the field, that will continue to get people to go there," Ashwin said.

"I'm a little bit old school. I kind of miss the terraces and the stadium that kind of rocks with the sound of singing and all that. But that's just not the experience that the GenZ and the younger fans are looking for. They're looking for a very technology-supplemented on-field experience. They want to be able to look at live stats on their phone, connect to WiFi and draw in all kinds of different bits of information and supplement what's going on. It's a completely different ballgame -- excuse the pun."

#### How it works

Hedinsson is a Formula One fan who summons one of the sport's edicts to describe the realities of operating this new videoboard -- there's no way to train for it; you just have to go in there and do it.

Hedinsson has spent most of his professional life in digital technology, which helped him navigate a 3.1-million-square-foot stadium that is entirely digital. A decade ago, he built ABC and Disney applications for the iPad before the device was released, an experience he applied to the task of planning content for an unprecedented board that remained under construction. Nothing, however, could truly prepare him for an undertaking of this magnitude.

"There are certain things that you can do in simulation and so on and so forth that allow you to prepare for that," Hedinsson said of the content-planning stages for the videoboard, "but it's a certain mindset that you have to have."

The videoboard consists of 69,000 LED cards organized into 1,338 cabinets, all of which were built out of a fabrication facility in Logan, Utah. It contains 80 million LED pixels that can be controlled individually by 36 rendering computers, allowing a single animation to seamlessly occupy the entire board. The XPression Tessera system, a graphics machine from Ross Video that was first utilized at Mercedes-Benz Stadium, stretches the video for the board, which is separated into eight primary sections.

Most of the content planning was done through a virtual-reality system while the board was built, a major advantage that was not available in Atlanta. Before the start of training camp, the Rams and Chargers were each meeting weekly with SoFi Stadium staff members to discuss content and best practices. The first step, for both teams, was establishing where the ad space would go. Next was building out templates (for pregame, introductions, game in progress, instant replay, touchdowns, etc). Then came the process of dressing them up and ironing out the details.

"Like I tell my staff -- your imagination is your limitation on this," Soto said. "You can do anything you want. If you can dream it, you can make it happen. It's just a matter of figuring out how to make it happen."

And therein lie the difficulties.

In Atlanta, the circular board is one-sided and uniform. In L.A., the videoboard panels are four stories tall around midfield and half that size in both end zones. Because of the speakers, the video display on the outer rim is smaller than that of the inner rim. Visually, the outer rim goes away from the viewer, which tends to distort the image. Planning content for the board required constant changes in perspective.

"It's like in Atlanta in a lot of ways operationally," Hedinsson said, "but it's completely its own thing and it's completely a new world here in Los Angeles."

#### The COVID-19 curveball

Demoff has spent the past half-decade immersed in the build-up to SoFi Stadium's grand opening, serving as the principal point person tasked with delivering on Kroenke's grand ambition. As the process endured, Demoff envisioned practically every scenario -- except for a global pandemic that would cripple the economy, halt American business and prevent people from gathering en masse. The Rams now own arguably the most impressive, cutting-edge live venue in the history of civilization, but only a select few can actually experience it.

"Part of you is so amazed and so proud," Demoff said of completing such a complex project in this environment, "and part of you is truly pissed. I've managed, for the most part, to block it out, but it's just a bummer."

The Rams and Chargers announced on Aug. 25 that fans would not be allowed at SoFi Stadium "until further notice." Three months earlier, during an interview with ESPN, Demoff was already bracing for that possibility. He maintained faint hope for an unforeseen stroke of luck but began to view 2021 as the true grand opening and started to believe that hosting fans in a limited capacity before then would be impractical, unfair and, given the ways it might dampen the overall experience, counterintuitive.

Eventually stadiums will open at full capacity, of course. But identifying what that might look like, and how customer sensibilities might change by then, is an uncertainty that befuddles the live entertainment industry. Just thinking about all the mundane, everyday tasks that might be altered over COVID-19 concerns can be an exhaustive exercise.

Are buffets, a hallmark of prime seating, suddenly extinct? What about fountain drinks and beers on tap? Or paper tickets? Does everything involve contactless payment moving forward? Are grab-and-go meals more prominent? What about -- Demoff's suggestion -- something as simple as spreading mustard on a hot dog?

"Stadiums are going to learn just as much from other hospitality venues -- restaurants, hotels, casinos, resorts -- as much as we are going to learn from other stadiums," Demoff said.

Terry Lefton, a reporter for Sports Business Daily who has spent a long time covering sports marketing, imagines companies like Clorox and Lysol emerging as prominent sponsors. Cleanliness will be of utmost importance when stadiums return to full capacity; safety must encompass the overriding theme. Lefton alluded to the congestion of stadium entry, already a problem because of tailgates that habitually run too close to kickoff, and how the process might get bogged down further with temperature checks

Then there's that whole thing about disposable income amid the worst economic crisis since the Great Depression and how that might impact season-ticket sales in a market like, say, Los Angeles, which has grown so accustomed to Sundays without live football and might not be willing to allocate money for, you know, a really expensive stadium.

Adaptation will be crucial; unique, exclusive offerings will be more important than ever.

"All venues are gonna have to evolve to meet changing consumer expectation and demand," Demoff said. "Usually with great upheaval comes great opportunity, and we just have to view it as that."

## How SoFi Stadium makes a revolutionary design promise: A place for all to play

By Sam Lubell Los Angeles Times September 2, 2020

In less than two weeks, if the NFL moves forward as planned, SoFi Stadium will open in Inglewood after more than five years of design and construction.

Finally, the Rams will no longer have to play in the sun-baked L.A. Coliseum. Finally, the Chargers will no longer have to be squatters in the tiny Dignity Health Sports Park (formerly the StubHub Center and the Home Depot Center). Finally, owner Stan Kroenke will see his dream of a \$2 billion (well, make that more than \$5 billion now) sports and entertainment park begin to come true.

But here's the more important news: From a design and urban planning standpoint, SoFi is, potentially, revolutionary.

That's because, in many ways, this stadium is not really a stadium. It's not a solid concrete and steel bowl where fans park cars and push their way in and out eight times a year. And it's not a themed shopping mall and mini amusement park grafted onto a sports facility.

SoFi Stadium is a porous, indoor-outdoor, year-round complex featuring, yes, a 70,000-seat stadium and lots of parking, but also a 2.5-acre public plaza, an adjacent 6,000-seat performance space and a layered landscape filled with hills, trees, places to pause and sit and eat — all connected to a vibrant 25-acre community park surrounding a 5.5-acre lake.

SoFi Stadium's landscape design includes an arroyo and a Mediterranean biome plant palette. SoFi Stadium's landscape, designed by Mia Lehrer's Studio-MLA, includes an arroyo and a Mediterranean biome plant palette.(Studio-MLA) The 300-acre complex, to be called Hollywood Park, is slated to phase in over many years more than 1.5 million square feet of retail, restaurant and office space (including the almost-complete NFL Network headquarters and studios), at least 2,500 townhomes and apartments and a hotel.

The idea of a stadium as the focal point for a mixed-use project is not new. So-called sports-anchored developments are becoming the norm nationwide, from Patriot Place in New England to the Arlington Entertainment District in Texas. But more than any of those developments (including downtown Los Angeles' L.A. Live), this complex — its stadium's façade curving like the sweep of the coast — is authentically inspired by, and caters to, its setting.

"We were trying to create an expression of Southern California," said Lance Evans, principal with HKS Architects. "Something that would resonate with this climate and with this place."

This is something that only Dodger Stadium — embedded into the earth, obsessed with the future and surrounded by palm trees, the landscapes of Elysian Park and, alas, a heroically scaled parking lot — has managed to accomplish in terms of local sports venues.

Workers have been putting the finishing touches on SoFi despite the risk of COVID-19 infection (more than 50 have tested positive) and two deaths on the site, including one caused by a fall from the roof.

Citing the pandemic, the Rams, Chargers and SoFi jointly announced Aug. 25 that games will be played without fans "until further notice." Once fans are allowed to come, they will approach a stadium whose field level is embedded 100 feet into the earth, reducing the building's bulk as seen from the rest of the neighborhood and making a trip inside reminiscent of a trek down bluffs to a beach in, say, Malibu. Along the way they will proceed via a fractured landscape of textured pathways, gardens, patios and food stalls, descending through what the project's landscape architect, Studio-MLA, calls "canyons" — terraced trails filled with earthen mounds and plants and trees from around California, weaving in and out of the stadium.

"It's all about how the stadium is part of the landscape and the landscape is part of the stadium," said Studio-MLA founder Mia Lehrer, who has designed green spaces for Dodger Stadium and for Banc of California Stadium in Exposition Park. She also is imagining the surroundings for the forthcoming Lucas Museum of Narrative Art.

In classic SoCal fashion, the stadium, its edges open to the outdoors along the sides, blurs the line between interior and exterior, inviting visitors, and views, inside. It pulls in ocean breezes through its aerodynamic shape, its permeable flanks, the lifting of its seating bowl above the ground-level concourse and massive (60 feet by 60 feet) adjustable openings in its roof that can slide like sunroofs on cars. These openings can "tune" the wind flow, according to HKS, which designed recent stadiums for the Minnesota Vikings, Indianapolis Colts and Dallas Cowboys.

The roof, which covers and unifies the stadium bowl, plaza and adjacent arena, is clad in ethylene tetrafluoroethylene, or ETFE, a tough, translucent plastic that, thanks to its dotted frit pattern, shades fans from about half of the sun's heat. (If you've roasted at the Coliseum or at Dodger Stadium, you will appreciate that.) The ETFE also will allow concerts, community gatherings, e-sports, the Super Bowl and the Olympics to carry on in the rare case of rain.

One bummer: The roof's tempering of the sun means that the field had to be made of artificial turf, although such surfaces have progressed light-years since the days of AstroTurf.

The seating bowl itself is not revolutionary, but its proximity to the field is as close as the NFL will allow — a good thing for fans. A massive, oval-shaped screen hangs from steel rafters, projecting images on both sides, which makes it readable from a wider range of sightlines and seat locations. It weighs more than 1,000 tons and traces the circumference of the field level, making SoFi the new champion of the NFL's Jumbotron wars.

The stadium sits under a major LAX flight path, and as seen from above that roof bears an uncanny resemblance to the Rams former shield-shaped logo. (Attempts to confirm this connection were rebuffed by both the designers and the developers, perhaps to protect the Chargers' feelings?) But where the roof bends down, meeting the ground at a few distinct points, you can see its lightweight aluminum façade panels, consisting of thousands of unique triangles, perforated with millions of holes to admit breezes and create intricate dappled light patterns.

Connected to the stadium via textured pathways and a grove of palm trees is Lake Park, the other focal point of the development. The park has the potential to be a profound amenity for Inglewood.

An artificial lake — which collects water runoff from around the complex — was inspired by the lake at Hollywood Park Racetrack, which used to stand on the site. It's surrounded by a mix of flora that's even more robust than what is along the stadium's edge, including some plants that are quite exotic. Lehrer calls them Dr. Seuss plants, including the strangely fractured monkey puzzle tree and the jug-shaped bootle tree. All are part of the Mediterranean biome, an effort by Studio-MLA to connect Southern California to similar environments worldwide, including the Mediterranean region, the Cape of Africa and Chile.

Visitors can experience, among other things, long allées of trees edging the water, undulating arroyos, seats built into angled planters, impressive views across the lake to the stadium and a deck projecting over the water.

The park, and much of the stadium's periphery, will be open to the public every day, not just on game days, making the landscape part of the neighborhood. The complex's ability to host almost any type of event should help energize the site most of the year. It has the potential to become a real civic place, not just a sportsfueled fan zone. But just how civic is up to Kroenke and his team.

Despite many positive signs, much of the 300-acre site remains a question mark. The landscaping, as fantastic as it seems, is so young it's hard to tell just how effective it will be. And it's still unclear how much of the immediate stadium area will remain open when events aren't taking place. Parking lots dominate the site's future development areas, and because of the incredibly uncertain economy, there's no guarantee that all of these elements ever will come. (Nor is it a sure thing that this development, if it does come, will be welcoming.)

Football is a sure thing, and the Super Bowl and the College Football National Championship seem likely, as do the Olympics. But many other events — like those catering to the local community — are a long way from being programmed. How will the place interact with the neighborhood around it, including the Forum to the north and a planned complex for the Clippers to the south? Also: Can a stadium with 260 luxury suites and 13,000 premium suites really be considered civic?

For now, public transit connections to the stadium are problematic. A so-called transportation hub along the site's west edge, amassing buses from nearby neighborhoods and the Metro Crenshaw Line's Downtown Inglewood light rail station (delayed until late 2021), is just a parking lot. (The Inglewood Transit Connector, an elevated tram running from the Metro station to SoFi, the Forum and other destinations, is still just a plan.)

Thanks to COVID-19, we probably won't know for more than a year how the whole complex performs. Not until a game day with actual fans, actual concessions, actual crowd noise, actual traffic.

So, like everything else in our current state of suspended animation, we'll have to wait and see whether SoFi Stadium and Hollywood Park are a success, for fans, for the region, and for the concept that a stadium can become a true community asset. We'll have to keep a close eye. What's been achieved so far is impressive, but it's just the beginning.

## Playing in new SoFi Stadium should spark Chargers, says experienced Linval Joseph

By Jeff Miller Los Angeles Times August 25, 2020

Most of the Chargers will experience something once-in-a-lifetime this season when they play at SoFi Stadium.

For Linval Joseph, it instead will be third-time-inbarely-a-decade. Joseph was a member of the New York Giants when they moved into New Meadowlands Stadium in 2010 and the Minnesota Vikings when they moved into U.S. Bank Stadium six years later.

The Chargers and Rams will share SoFi Stadium beginning next month, with the Chargers set to make their debut in the \$5-billion facility Thursday with a scrimmage.

"When you have a new stadium ... you want to protect it," Joseph said. "You want to make sure it's your home. You want to instill in all the guys, 'We gotta win at home. We got to start off right.' It's like another urge to get the job done."

After relocating to Los Angeles in 2017, the Chargers played three seasons at what is now called Dignity Health Sports Park. They lost their first three and final three games there, finishing 12-12 overall.

Now, they're readying to upgrade into a venue coach Anthony Lynn called "the best place to play football in the world."

"I'm excited to get there," Joseph said. "See it, feel it and hopefully make some magic this year."

The Chargers signed Joseph as a free agent in March, bringing in the veteran defensive tackle with hopes he can provide pressure up the middle to aid pass-rushing ends Joey Bosa and Melvin Ingram.

Joseph has 24 sacks and 525 tackles in a career that includes two Pro Bowl appearances. He also won a Super Bowl with the 2011 Giants.

At 6 feet 4, 329 pounds, Joseph began making an impression on his new teammates the moment he walked through the door of the Chargers' training facility in Costa Mesa.

He did this by simply filling that doorway.

Safety Rayshawn Jenkins said Joseph is built "like a mobile home." Cornerback Casey Hayward called him "a truck." Left tackle Sam Tevi likened Joseph to "a walking refrigerator" and "a running Coke machine."

"He's literally like a house in there," Jenkins said. "You have to throw it over a house, if you're the quarterback. We're going to get a lot of batted balls and altered throws with him in there."

Along with Joseph's size, the Chargers have been taken by his power, Bosa calling Joseph "probably the strongest human I've come across."

In high school, he was a champion weightlifter and has been known to bench press 500 pounds.

"I have a combination of a lot of things," Joseph said. "But as everybody's saying, it's my power, my quick twitch."

At 31, he is the oldest player on a defense that mixes experience with youth and features depth throughout.

The defense is expected to be the backbone of a team transitioning to a new offensive scheme after being built around quarterback Philip Rivers the last 14 years. "We have some home-run hitters ..." Joseph said. "Once they put everything together, it's going to be scary. I'd say it that way. It will be scary if everything's put together right."

#### TOM TELESCO

#### Chargers GM Tom Telesco Prepared for Unconventional Training Camp

By Chris Hayre Chargers.com July 28, 2020

Chargers veterans reported for training camp on Tuesday, and general manager Tom Telesco couldn't have laid it out any clearer.

"The number one priority is safety," he said. "The second priority is winning a championship. Luckily those basically go hand-in-hand."

In what will be an unconventional 2020 NFL season, Telesco met with the media virtually on Monday to discuss the balance of keeping the team's health paramount, while adjusting to a much different-looking training camp. With the preseason cancelled, Los Angeles' first game in 2020 will be on the road against the Cincinnati Bengals in Week 1.

"We have two opponents, really," Telesco said. "We've got to fight this virus and then whoever our opponent is on Sunday."

According to Telesco, everyone in the organization has bought into "doing things the right way." Between what several members of the Chargers staff have been able to accomplish this summer coupled with the NFL's doctors and detailed protocols, Telesco said he feels optimistic about minimizing the risk of COVID-19.

He also noted that complacency must be avoided.

"I will say [head coach] Anthony [Lynn] and I, we feel a real responsibility to keep everybody here safe," Telesco said. "It's players and coaches and a very large support staff of people, and we're attacking that enthusiastically."

One of the challenges in a training camp that includes no preseason games or joint practices is properly evaluating players. Telesco said members of the Chargers coaching staff have reached out to those in the college game in an effort to glean insight about how to best handle this time of year.

Telesco also admitted that certain rookies, undrafted free agents and players with limited NFL experience simply won't have the same opportunities they'd be afforded in any other year.

That said, there will be chances to make an impression. Telesco said that Lynn's open-mindedness and ability to "think outside the box" will help towards putting players in competitive practice situations.

First order of business, though: getting players into football shape.

"Everyone that's coming into here is coming from different areas of the country where there are different restrictions; all different levels of physical fitness," Telesco said. "So, we need to gently ramp these players [up]. That's what [head strength and conditioning coach] John Lott started [Monday] and we'll continue to do that." The first eight to ten days of camp will largely mimic the strength and conditioning phase of organized team activities (OTAs), according to Telesco. The team won't put pads on until approximately the third week of August.

Even then, it may not feel like a true training camp with so much to accomplish before Week 1. In addition to evaluating the roster, Telesco explained that the team will need to adjust to a different style of offense and defense, all while integrating the 2020 rookie and free agent class.

"We do have to work with players and we want to try to develop young players, but we have to get players ready to play a regular-season game against the Cincinnati Bengals," he said.

#### **ANTHONY LYNN**

#### Chargers coach Anthony Lynn isn't new to creating impactful change

By Gilbert Manzano Orange County Register September 12, 2020

Ruth Thompson recalled being star-struck when she first met Chargers coach Anthony Lynn at the annual "Red, White and Boom" Fourth of July parade in McKinney, Texas, six years ago.

At the time, Thompson was preparing to open Hugs Cafe, a nonprofit organization that trains and employs adults with special needs. Lynn's niece, Marty Cole, was training to work at the cafe.

Lynn attended the parade in his hometown because Cole was riding the Hugs Cafe's float. Thompson, a Denver native and rabid Broncos fan, was eager to meet Lynn because he played running back for the Broncos when they won back-to-back Super Bowls in the late 1990s. Previous

After some pleasant Broncos chatter, Lynn told Thompson he had doubts about Hugs Cafe being successful.

"He was asking me a lot of questions about how we were going to employ adults with special needs," Thompson said in a phone interview Thursday. "It was something that was new to him. He wasn't real sure it was going to work, and he was asking me lots of great questions about how we were going to do this. I think I had good answers for him and we just really struck up a really great conversation."

The Chargers are familiar with Lynn's blunt honesty and "Hard Knocks" viewers were introduced to his straightforward personality this summer.

Most people wouldn't dare cast doubt at an idea that has potential to create plenty of good, but Lynn is about proper execution, and when his beloved niece is involved, he's gonna make sure it's done correctly.

"He asked all of the questions, and even more than many of our initial donors were asking, and rightfully so," Thompson said. "They don't want to donate to something that's going to fail."

Hugs Cafe didn't fail. It will celebrate its fifth-year anniversary next month and there's talk of opening a second cafe. Cole remains an employee there and has had many roles, from greeter, server and working in the kitchen.

Thompson declined to say she proved Lynn wrong because her responses at the parade got him onboard with her vision. Lynn has donated to Hugs Cafe and raised money through his Lynn Family Foundation.

Lynn's knack for asking tough questions and long-term visions for success are reasons why the Chargers are fond of their fourth-year head coach

General manager Tom Telesco and team owner Dean Spanos have said this summer they follow Lynn's lead. He's become the face of the franchise, and surged this offseason as one of the most notable head coaches in the league by simply being himself, a man of actions and empathy — and as a Black man.

Lynn, one of three Black head coaches in the NFL, was at the forefront in the fight against systemic racism and police brutality amid the nationwide protests that occurred this offseason. He shared personal encounters with racism, attended protests, pushed for change, encouraged people to vote and invited city leaders to speak at his team meetings.

Lynn has the Chargers more than prepared for a football game heading into Sunday's season opener in Cincinnati.

What happens before kickoff on the sidelines and during the national anthem will have the same spotlight as the game, at least for Week 1, because many are expecting protests against systemic racism and police brutality.

But Lynn occasionally shrugged when asked this week what he and his team have planned to protest social injustice. Lynn likely doesn't want this to be a one-week trend with people forgetting for Week 2. He wants solutions that will have a lasting impact, nothing forced or rushed.

"Sometimes it's hard to listen to those young men pour their hearts out and I can't help them immediately, and this is something that's going to take some time," Lynn said last month after his team had an emotional discussion and decided to cancel their SoFi Stadium scrimmage as a way to protest. "I'm in it for the long haul. This organization is in it for the long haul."

Jason Hill isn't surprised to see Lynn make an impact in the NFL community. He's well aware of his nonstop actions for creating change.

Before Lynn coached a game for the Chargers, he was already looking for ways to help the Los Angeles community in 2017. Lynn's realtor suggested he attend Hill's event.

Hill is the founder of Young Warriors, a mentoring program for boys between the ages of 8 and 18. Many of the boys are Black and Latinos who are raised by single mothers.

Lynn had a connection with Hill's purpose because he was raised by his single mother, Betty Jackson, in Texas.

"Anthony grew up in a similar situation, but had an amazing mom to guide him through things," Hill said. "So we just connected on a foundation level, a deep level. We had several conversations after that and he just jumped in with us and we're grateful to have him."

Hill answered the same kinds of tough questions Thompson received. Lynn has donated and raised money for Young Warriors. Lynn and the Chargers have met with boys from Young Warriors and visited schools that are partnered with the program. Hill said Lynn plans to meet more kids through Zoom conversations.

Hill and Lynn have developed a friendship. They went to Lynn's vacation home in Puerto Vallarta, Mexico, last year to play golf.

"He wants unity between everybody," Hill said about Lynn. "We were in Mexico together. The way he treated the people over there, he was just giving extra tips, extra kind, and so loving. I remember telling him, 'You're a good dude, Anthony."

Lynn and Hill are hoping to one day open a Young Warriors program in McKinney. Thompson is hopeful about the next Hugs Cafe opening near Lynn in Los Angeles.

It's always a long-term vision with Lynn and those closest to him. The rest of the country is starting to realize how Lynn and the Chargers operate.

"That's him authentically," Hill said about Lynn. "It's not a show. He's not trying to look good. That's just who he is."

#### Chargers Coach Anthony Lynn on Systemic Racism in the NFL and Why He's 1 of Only 3 Black Head Coaches

By Sean Gregory TIME Magazine September 11, 2020

When Anthony Lynn, head coach of the Los Angeles Chargers, was in third grade, his world changed. He grew up in Celina, Texas—the son of a single mother, and one of the few Black kids in what was then a small town north of Dallas. A girl—Lynn thought she was cute—was handing out invitations to her birthday party one day, when Lynn noticed she skipped him and a Black girl in the class. When Lynn asked why, the response left him devastated. It's because you're Black and my parents won't allow you to come to my place.

"After that moment, I never saw things the same," Lynn, now 51, tells TIME in a video call from his office in Costa Mesa, Calif., where the Chargers are headquartered and holding training camp. "That's when I knew the world was different. There's a difference being Black and white. Then I started seeing color." Lynn says this, and other experiences with racism throughout his life, helped motivated him to reach the top ranks of the NFL, where he is now one of just three Black head coaches. "I didn't didn't like the fact that people didn't think I was equal, or thought they were better than me," says

Lynn. "I can't say race wasn't a big part of why I'm where I'm at. Because it pushed me."

Now, the realities that Lynn confronted head-on in his life are at the forefront of his job as head coach. He sees systemic racism in the NFL, a league in which Black men are 60% of the players, but less than 10% of head coaches. He sees it in the streets, with the killing of George Floyd and the shooting of Jacob Blake. "I was like, wow, again?" Lynn says of watching the video of police shooting Blake in Kenosha, Wis. "It's always unarmed Black men. And seven times? That just made me sad, man. I got emotional." On Aug. 26 the Milwaukee Bucks declined to take the court for a playoff game against the Orlando Magic; other teams across sports also staged strikes, effectively shutting down the games. The Chargers were supposed to hold a scrimmage at their new home, the \$5 billion SoFi Stadium, the next day. Lynn called a team meeting, and let players express their frustrations. "After that, no way could we take the field and practice," says Lynn. "Because something was more important than football at that time." The scrimmage was cancelled.

Lynn's Chargers will kick off an NFL season like no other this weekend. In the midst of a pandemic and national reckoning on race, L.A. travels to Cincinnati to take on the Bengals and the No. 1 pick in the 2020 draft, quarterback Joe Burrow, on Sunday. While Lynn says he would have supported a player walkout in Week 1, he did not encourage it. "If I thought not playing Week 1 would make a major change, I'd give these boys the whole week off," says Lynn. "I wouldn't show up. But we're football players, we're not politicians."

Still, don't expect silence. In the past, Lynn says he's tried to keep talk of controversial social issues—like Colin Kaepernick's kneeling during the National Anthem—out of the locker room, lest it become a dreaded "distraction." "We can talk about that s—t in February, in late February hopefully," says Lynn, explaining his prior philosophy. Not so this year. "If I was to suppress this, I think it would hurt their passion and I don't think they would play the game that they love well," he says.

After Los Angeles made the playoffs in 2018, his second season as Chargers coach, Lynn's team finished 5-11 last year. He's under pressure to correct the course as the Chargers move into a new home. Lynn's team will share SoFi Stadium with the Los Angeles Rams while desperately fighting for fans in an L.A. market that has greeted them mostly with indifference since moving from San Diego in 2017. Still, Lynn says his focus is not just victory on the field. "We have committed to winning the championship," he says, "and fighting for social justice."

A bunch of plays are diagrammed on a white board behind his Lynn's desk; he's wearing a Chargers cap and jacket during our interview, and some gray stubble is peppered on his chin. Lynn's no typically programmed football coach. He talks in a real, conversational manner, which is all-too-rare in his ranks.

As a kid he played quarterback on youth teams in football-crazed Celina. In seventh grade, however, a coach informed Lynn he'd be moving to running back. "He goes, 'Black kids can't play quarterback," Lynn says. Lynn asked why. "Well, they're not smart enough," the coach responded.

These accumulated experiences with racism "made me more aggressive," says Lynn; he got into fights in school, but he also channelled his anger onto the football field, eventually earning a scholarship to Texas Tech University and playing in the NFL for the San Francisco 49ers and Denver Broncos; he won a pair of Super Bowl rings with Denver in 1997 and 1998.

Tensions boiled over during Lynn's senior year at Texas Tech. Lynn says police were gathered at an apartment building where two teammates were staying; when he went to see what was happening, the cops "just jacked me up against a wall." They asked if he was a drug dealer. "And I just lost it, man," Lynn says. "The next thing I know I'm fighting with his cop and I'm on top of him and I get hit in the back of the head with a billy club and they got me tied down on the ground and they're taking me to jail and the one officer kicked me inside my head." Thanks to Lynn's football connections, the cops eventually let him go. "Today, I would have been shot," says Lynn. "I mean, think about that. I said, 'I would have been shot.' I was dead wrong going off on that cop. But it was just years of accumulation of this and that. I can't go to the birthday party. I can't play quarterback.'

Lynn stresses that he has great respect for police officers. In 2005, after he was struck by a drunk driver while crossing the street in Ventura, Calif., police officers helped save his life. The near-fatal incident left Lynn with temporary paralysis and injuries that required four surgeries. He has remained friends with one of the officers who rescued him. Still, he tires of the constant stings of racism. Just last year, he was pulled over for what he calls a "bogus reason." Before a white officer asked him for license and registration, Lynn says, he asked if he had been in jail or on probation. "I'm afraid for some people that might not be as strong minded, if they hear something like that too many times, they start to believe it,' says Lynn. "That they're not better. That they're not equal. That's my biggest fear. But for me, it just pisses me off. It always has."

Lynn's also irked that only three of the NFL's 32 head coaches-Lynn, Brian Flores of the Miami Dolphins, and Pittsburgh's Mike Tomlin-are Black. "I'm not comfortable with that number," Lynn says. As recently as 2017, there were seven Black head coaches in the league. (Washington Football Team coach Ron Rivera, who's Latino, is the NFL's only other minority head coach). The Rooney Rule, which was implemented in 2003 to guarantee that at least one minority candidate is interviewed for open head coaching positions, seems broken. Is this the product of systemic racism? Lynn agrees that's a fair assessment. "I played in this league for eight years, and a player knows a head coach when he sees one," says Lynn. "There were African-American coaches that could have been head coaches but just never got the opportunity.'

How do you fix this? Lynn believes reforming the head coach feeder system will help. Between 2009 and 2019, according to a recent study from Arizona State University, offensive coordinator was the most frequent former position for head coaches: 40% of NFL head coaches were hired from offensive coordinator spots (NFL defensive coordinator, and NFL head coach, were the next most frequent positions). During same period, however, 91% of offensive coordinator hires were white.

"I've seen so many play callers get head jobs that have no personality, no leadership whatsoever," says Lynn, who during his 17 years as an assistant coach in the NFL never entered a season holding a coordinator position (a few weeks into the 2016 season he was named offensive coordinator in Buffalo: that year he took over as interim head coach for one game after Rex Ryan was fired). His coaching career previously saw him as mostly a running backs coach and assistant head coach. Broadening the feeder system would result in a more diverseand talented-candidate pool. "And then you wonder why every year in the National Football League we are firing anywhere from six to eight head coaches?" says Lynn. "If we open this thing up to position coaches, assistant head coaches, then you're going to have more African-American applicants."

He also believes Black coaches have to win faster than their white counterparts to keep their jobs secure. "I'm not happy with the leash that African-American coaches get," says Lynn. "I had my first losing season last year. And I come home one day and my wife is like, 'Honey, are you okay?' And I'm like, 'Why wouldn't I be? I'm fine'. And she's like, 'Well, do you not know half the country wants you fired?'

When he entered coaching, Lynn understood the hurdles. The memories of being told he couldn't attend a birthday party because he's Black, or being asked if he was a drug dealer, were never too far from his mind. Lynn's grandfather once told him he'd always have to be better because of his skin color. He's never forgotten those words. "It's a shame, but I know that going into it," says Lynn. "I know I've got to turn this damn thing around, soon. But at the same time, I'm going to stand up for what's right. I'm going to speak out when I have to. I'm not going to let that scare me from doing that as a human being."

To wit: he's unafraid to say that Kaepernick got a raw deal. Lynn is happy with this current quarterbacks, but did express some interest in Kaepernick earlier in the summer. "I do think there's a possibility that Kaep could come on somebody's roster this year because you can hold roster spots for veteran players now because of injuries and because maybe of COVID," says Lynn. "There's still a possibility there. But Colin's busy doing things to help make a change and he's signing big deals, he might not have the time to come back and play NFL football. But I know over the years he should have been given an opportunity. There's no doubt about that. We've had those discussions. I can say that. We've had those discussions."

Lynn is facing unprecedented challenges in carrying out his team's turnaround plan. Start with his own bout with COVID-19; he was diagnosed while on a trip to Dallas, to visit his mother, in late June. "You always say, well, it's really only killing 1%," says Lynn. "But when you get it, start thinking about that 1%." He's not sure how he got infected. "I mean no one was more paranoid about this than me," Lynn says. "You're talking about a guy that has hand sanitizer in his front belt loop everywhere he goes. Wears gloves, masks." Lynn's lungs collapsed during the car accident 15 years go, which he feared would make him even more vulnerable. "And so it was some anxiety there for a little while," says Lynn. "For me it was a really, really bad flu for about three or four days."

In training camp, Lynn believes COVID-19 has affected team chemistry. "A big part of football is camaraderie," he says. "When you have to social distance, it's hard to build a team." The first full in-person, locker room team meeting Lynn had was on Aug. 27, at SoFi Stadium, to discuss the Blake shooting. "I could just feel the people craving that community, that fellowship," he says. "We haven't had it. It's going to be difficult to build tight teams and trust with new players when you don't have that. The longer we do without it, the more of us see it. I mean, this is Zoom all year. Are you kidding me? It's going to be different. But we knew that it was going to be a challenge and we've got to figure out a way to still make it work."

The Chargers enter this season with veteran Tyrod Taylor starting at quarterback. A potential franchise QB, Justin Herbert—the sixth overall pick in this year's draft, out of Oregon—will be the backup. (Quarterback Philip Rivers, who started every game for the Chargers the last 14 seasons, signed with Indianapolis in the offseason). Preseason games were cancelled this year; in some ways, this made Lynn's training camp smoother. Because if Herbert shined in preseason games, screams to start him right away would have been pronounced.

In sticking with Taylor as the starter, Lynn cites John Elway and Peyton Manning, two legends who started their rookie years; each threw more interceptions than TDs (Manning threw a rookie-record 28 interceptions in 1998, tops in the NFL that year). "But those guys are two real strongminded individuals, Hall of Famers," he says. "Not everybody's wired that way, man. It's not everybody that can overcome that. So I don't expect [Herbert] to come in and play right away. I think sitting him for a year would do nothing but benefit him."

Does Herbert seem to have the Elway-Manning mentality, or is it too early to tell? "He is a leader in his own way," says Lynn. "He's more of an introvert. He quieter, but he communicates when he has to with his teammates. And people try to say that was a knock with him coming out. Said he has all the tools but wasn't much of a leader. Introverts get labeled that way. I just know these players react well to him."

The Chargers spent the last three seasons playing in a Carson, Calif. soccer stadium that held just 27,000 fans, by far the smallest capacity in the NFL. Now, they will move into a shiny \$5 billion palace playing in front of zero fans, due to the pandemic, making the team's effort to win the hearts and minds of Los Angeles even more difficult. "L.A. is a hard city," says Lynn. "You have to be successful here, bro. You've got to win. And if you don't, people just do other things. And there are other sports franchises here that people are attached to. So it's no doubt a hard market. But people respect that hard work, young men of high character that are helping their communities and doing things that we're doing. It's just a matter of time before we have a strong fan base here. But we knew when we moved here it wasn't going to happen overnight. Just like social justice. It isn't going to happen overnight."

More than ever, social justice will be a major theme of the NFL season. An Alicia Keys rendition of "Lift Every Voice And Sing," a song known as the Black National Anthem, was played before Thursday night's season-opening Kansas City Chiefs-Houston Texans game. At least some players are likely to kneel during the National Anthem or utilize some other form of protest when the NFL kicks off this weekend. Lynn recalls the reaction of his players after Blake's shooting. "I've been dealing with this s—t since since I was nine years old," says Lynn. "I was more sad that day for how they felt. We've got to move beyond it. We're certainly not going to forget about it. But I wish I could do something to make them feel better in moments like that."

Still, the Chargers coach remains confident that his recent powerful wave of sports activism will bring change, both inside and outside the NFL. "I've got to tell you, I've never seen so many people from all different backgrounds and colors come together and want change," says Lynn. "So man, I'm hopeful. I'm very hopeful."

## Anthony Lynn's devotion to life, equality and football endears him to Chargers

By Jeff Miller Los Angeles Times September 8, 2020

His career as a full-time head coach began with an audible thud, the sort of depressing sound made by most massive first-quarter deficits.

Anthony Lynn's maiden Chargers team started 0-4, one of those defeats coming on a last-second blocked field-goal attempt and another on a last-minute 54-yard successful field goal by the opposition.

Then, in a U-turn violent enough to produce G-forces, those Chargers won nine of their remaining 12 games and next season evolved into a team that would go 12-4 and advance to the AFC divisional round of the playoffs.

Now, entering his fourth year, Lynn and the Chargers are trying to bounce back again, from an even louder thud, under conditions even more stressed and less predictable.

The 2019 Chargers finished a stunning 5-11, their underwhelming performance marred by injuries, turnovers and a maddening inability to win close games.

Yet, in February, the team signed Lynn to an extension, providing at least a bit of security to a coach who — in a way as clear as his signature on that new contract — still has the trust of his bosses.

"He's special," Chargers Chairman Dean Spanos said. "Anthony's special. He's unique. He's his own man, and he has the respect of the players but also the organization and ownership."

All of which is encouraging but none of which lessens the lofty expectations for a talented roster, even as the franchise transitions from longtime starting quarterback Philip Rivers.

Lynn needs to win and will try to do so with a revamped offensive scheme and a rebuilt offensive line amid a pandemic and ongoing national social unrest that has presented American sports with challenges heretofore unforeseen.

The burden is squarely on the Chargers' head coach and, therefore, on the Chargers themselves.

"At the end of the day, you can say this about a coach or that about a coach but we're on the field," right tackle Bryan Bulaga said. "We have to execute and get the job done. ... The pieces are there on this team."

And so is the leader. Lynn has emerged as few coaches have across all sports during protests that have flared over the past several months.

While many teams and individuals have offered prepared statements of support, Lynn has shared in detail his experiences. He has spoken on panels, podcasts and national television shows.

He attended a protest in Huntington Beach, announced live on the NFL Network that the Chargers were canceling a scrimmage in the wake of the Jacob Blake shooting and never has stopped encouraging his players who feel compelled to participate to do so.

"That says a lot about coach Lynn because, at the end of the day, we're not just football players," safety Rayshawn Jenkins said. "We're human beings who just happen to put on a football helmet to work.

"I'm very grateful to be playing for a coach who's aware of everything, on and off the field. Coach Lynn, he just understands, know what I mean? It's been a blessing for all of us."

Spanos said he and Lynn have spoken often over the past several months about the issues currently facing society.

The two regularly played golf together in the summer and spent hours discussing more than just birdie putts.

At one point, Spanos said he asked Lynn what, as team owner, he could do regarding the players. Spanos explained that Lynn told him this movement requires patience, the sort of unified front that defines team and strong direction.

That's precisely what Lynn provided in late August, when, before a planned scrimmage at SoFi Stadium, he called for a team meeting as emotions over the Blake shooting refused to pass.

Sensing his players just needed to talk, Lynn began a group discussion that would become so deep that one player said he saw an assistant coach crying.

Afterward, general manager Tom Telesco told the NFL Network, "We follow Anthony's lead."

Said tight end Virgil Green: "Coach Lynn is a very confident person. When he talks to you, you look him in the eye. It's tough to not see the kind of man coach Lynn is because his actions speak."

At least three NFL head coaches have tested positive for the coronavirus.

New Orleans' Sean Payton and Philadelphia's Doug Pederson shared their experiences through the media.

No one outside the Chargers organization or Lynn's family and close friends knew he had tested positive until the first episode of "Hard Knocks."

Were the Chargers not a featured team on the HBO show this year, it's likely no one on the outside would have known.

"He's played in the league, man," cornerback Chris Harris Jr. said. "He's won Super Bowls here. He has the respect of being a player.

"That goes a long ways when you got a coach who has experience doing this and can understand the pain and what goes into being an NFL player."

But now, Lynn is a coach and most certainly needs to coach this fall. Another five-win season is not what's expected of this team.

In looking to rebound in 2020, the Chargers can reflect on that 0-4 start to the 2017 season and what came next: a rookie head coach suddenly and emphatically announcing his arrival.

"He really came to the surface in that very difficult time," Spanos said. "He's the right guy to bring it all together."

### Anthony Lynn: 'I'm pissed off and I don't want to just put out a pretty statement'

By LZ Granderson Los Angeles Times June 2, 2020

Chargers coach Anthony Lynn is one of my favorite people. Not favorite coach or favorite former player, but people. When I got a call that he'd like to talk about the death of George Floyd and the fallout, I dropped everything to drive to his home.

Lynn and I get along so well because we share a lot of the same values, particularly spiritually. He told me that when the world goes crazy — as it is right now — he gets on his knees and prays. "I don't have all of the answers," he told me, "but I know who does."

He had not made any public statements about the events that have unfolded across the nation. On Monday we spent a couple of hours talking about the protests, criminal justice reform and what the NFL did to Colin Kaepernick for trying to get the word out.

Why not just release a statement?

I've read some good statements. I read Brian Flores from the Dolphins and I agree 100% with him. I read Doc Rivers' statement and those guys spoke from the heart. I think statements are needed to bring awareness to the situation. But I want to do something too. I don't want to just put [a statement] out there because it's the right thing to do. I want change . . . so I guess it starts with having this conversation and talking things out. In 1992 I remember watching L.A. burn and here we are in 2020 and I'm watching it again and it just hit me, nothing has changed.

I haven't done anything to make this a better place for my son. I remember having the talk with him when he was 16 about how to handle police and then at age 30 I called him up and just had the talk with him again because I'm so scared. I want to do something but to be honest with you, I don't know what that is.

You said you want to do something, but why? Maybe if you can identify the why, then you can identify what the next step should be.

I'm glad you asked me that. I want to make this a better world for the next generation and not just for minorities, but for everybody. I believe in diversity, I believe in inclusion and if you believe in that, you can't just stand silent. You can't just stand on the sidelines and just watch. You got to say something, man. The thing that bothered me the most about [the] George Floyd murder was the three officers that said nothing. The guy who did it, yeah, he's a [expletive], but the three who stood by and did absolutely nothing ... I'm just stunned by that. I see that going on in every organization. I see good people saying nothing and doing nothing, allowing this to happen.

You mentioned 1992 and the Rodney King video; how did you feel viewing that?

I was in shock. There was video evidence of them doing what we always knew they were doing. And then when they didn't find them guilty despite that evidence it made you sick. It was like, do they really care? Do we really matter? It was not a good feeling and I felt that way all over again watching George Floyd. We haven't gotten better at all and in some cases, hell, it might have gotten worse.

Why do you say that?

Because the evidence could not be any better. We have so many videos of unarmed black men dying over the last decade and there's no accountability, there are not consequences, like it's OK. I just didn't expect that at this point in time. What we've been doing is obviously not working and so we need to do something different. If it's radical, then it's radical. And I want to be a part of that.

The conversation about police brutality and criminal justice reform used to be something bubbling underneath. Now it's talked about more in the mainstream. When you hear that phrase, what specifically about the criminal justice system would you like to see changed most?

First, there are so many good officers. I did a first responders commercial a couple of years ago because I respect the first responders so much. They deserve so much more than what they get. They put their lives on line for us. Two of them helped saved my life after I was hit by that car in 2005. My son's godfather is a police officer. So I've always had a great relationship with the first responders. But I also know it's a club like a football team and they stick together like a football team. And the good ones get a bad rap because of the bad ones. I would challenge the good ones to speak up and not be silent anymore. That's what I take away from all of this. George Floyd died with three officers right there who watched him die. It's time for good officers to speak up and not accept that anymore.

I have a lot of good white friends and I've said to them that sometimes I feel our biggest enemy in this fight is good white people because they don't believe people can do the things they do and be this evil. They just don't believe it. And I'm like, "Guys, you are so naïve and you're so naïve because you're really good people. I don't mean that in a derogatory way, but your naïveté is hindering the cause."

To piggyback off of what you said, one of the things I've been really focused in on are the good apples getting a bad name from the bad ones and I equate it to this analogy: If you're thirsty and I offer you a glass of water, you likely will drink it with no problem. But if you're thirsty and I pour you a glass of water and then spit in it, you wouldn't want to drink that water. Even though the vast majority of the glass is refreshing, cold water, that spit ruins the entire glass. In the real world, that drop of spit is racism, so all those good things that you do - go to church, treat your wife with respect, donate to good causes all those things get ruined because you tolerated that drop of spit in the glass. What would you like to see the NFL, government do to get rid of that drop of spit that's ruining all of the good water?

I would say one thing and it's one of the things my mother raised me on: Treat people the way you want to be treated. Treat everyone fairly. You wouldn't want someone to spit in your glass; why in the hell would you want to spit in someone else's? To me it's not that hard, but obviously it must be because we can't do it. It seems simple, right?

Yeah, it seems simple but 400-plus years we still have spit in our glass. Speaking of: The NFL did something I found highly offensive and intellectually dishonest. I saw a statement after this weekend and I didn't see the words "black," "white," "race," "racism" or the name "Colin Kaepernick." How difficult is it to know what he was trying to fight for and how the NFL responded and treated him, and yet continue to work for the NFL?

People completely misunderstood Colin and what he was trying to do. People talked about disrespecting the flag . . . the flag covers a lot patriotism and civil rights and other things. And Colin was speaking out against the injustice and a lot of people didn't catch on to that because it was happening during the national anthem. They thought it was disrespectful to the flag. I was surprised by the number of people who didn't know why he was protesting. I got letters from people. I had people walk up to me and ask, "Coach, what are you going to do if someone on your team protests?" And I had to explain to them that Colin is taking a knee for criminal justice [reform] and police brutality and once you broke it down, they were like, "Oh, we didn't know that. We thought he was protesting the flag." And that was the case for a lot of people I came across.

Whose fault was it that the message got diluted or lost? Was it his? The media?

A lot of people for their own political reasons pushed out the wrong narrative. A lot of people didn't catch on as to why he took a knee. I understood and applauded him for it. At the same time, I'm never going to take a knee during the national anthem because I have an uncle that was a Marine and a father that is a vet. When I stand for the national anthem, I think of them. I think of the people who died for the rights and liberties I have right now and I give them that respect. That's how I think toward the national

anthem. Now some people may look at that and think of social justice and how jacked up that is. I'll take a knee before and after the national anthem all day long, but I'm not going to tell someone else how they should protest. I thought it was a shame that Colin's message got lost because people kept bringing up patriotism. It was brave for him to do that. I have a lot of respect for that young man standing up for something outside of the "Big 3" — God, family, football — and I have to say social justice right now is challenging my priorities. Right now I can't think of anything besides social justice.

So knowing he essentially lost his career over it, how does that make you feel?

I didn't like it. I know when you look at 32 quarterbacks in the National Football League, Colin could have been one of the 32. If not, he could have been a quality backup. For me being an African American head coach, this is tough.

Let's talk about solutions. You said you wanted to make the world a better place; what does that look like and how do we get there?

First thing I had to do is get out there. I've been sitting here in the house and was just consumed with these protests and the coverage. I felt there was a game going on and I wasn't in. Reminds me of the time when I was a young coach and the head coach came to me and said "You need to buy a ticket." I was like, "What do you mean I need to buy a ticket?" And he said "You're coaching like a damn spectator right now," and so that was the last time a coach called me a spectator, because my head was always in the game. So with the protests, I felt like a spectator. So I went out and joined the protesters in Huntington Beach. I wanted to be a part of it. I wanted to see what it was like to experience it and it was pretty intense. I saw a lot of passionate people and it felt as if I was marching for the right reasons.

After an hour or so I sought out the leader and we had a conversation and we talked about what was the endgame. After the protests, what is this going to lead to? That's when I got a little disappointed because there was no plan. The protest was there to help people express themselves but there was no endgame, no plan. All of the sacrifice and protest, I wanted to know at the end of this, if something was going to be done. I don't want to be doing this again 20 years from now, and so I'm looking for ways to sit at the table and have a conversation about this broken system.

The Chargers have done more in the community than just about any organization I've been with. I've been out in the community, talking with Mayor [Eric] Garcetti and I've been to the juvenile detention centers to encourage young men to do something positive with their life when they get out, and City Council people about making L.A. a better place. But this stuff that's taking place with police brutality and unarmed black men dying and white people feeling like they can use their privilege to threaten black people like that white woman did in Central Park, that's ridiculous. How do we effect that type of change? Where's the accountability for that kind of [expletive]? That's where I'm at right now. I'm angry, I'm pissed off and I don't want to just put out a pretty statement.

This entire conversation was started by minorities interacting with police. You ever been pulled over?

Oh yeah. In fact, I was pulled over not too long ago. The lights come on, I pull over and the first thing the police officer asked [was] if I was on parole or if I had ever been to jail.

Before license and registration?

Yes, before license and registration. Before he told me why he was pulling me over he asked if I was on parole or had I been to jail. It was a Friday and the reason why I know this is because we had to play Baltimore that weekend and I was worried if I went to jail, I wouldn't get out in time. If I didn't have the game, I would have gone off.

Did he eventually recognize you?

I don't know. He took my information and everything and I was let go without a ticket because the reason he pulled me over in the first place was bogus, but I don't know if he knew I was a football coach. But does it matter?

Last question — what does it say about this country if 20 years from now, I'm sitting across from you like this and we're having this same conversation?

That's why we're here. . . to make it so we don't have to.

#### **GUS BRADLEY**

## Gus Bradley says Chargers need to be in rush to fix defense

By Jeff Miller Los Angeles Times May 6, 2020

Only five teams allowed fewer total yards last season than the Chargers and just four were stingier against the pass.

Yet, defensive coordinator Gus Bradley admitted Wednesday those facts rang hollow in the aftermath of the team's 5-11 finish.

"I think to all of us as a defense and defensive coaches," he said, "it didn't feel like that."

Instead, Bradley noted the areas in which the Chargers struggled and how those facts better detailed why a promising season dissolved into an underachieving one.

Bradley's unit was 21st in red-zone defense, 29th on third down and 32nd in takeaways.

The Chargers finished tied for last with a minus-17 turnover differential, which is why, when asked recently what the defense needs to improve upon in 2020, safety Derwin James blurted, "Takeaways."

James then added: "We gotta get the ball. It's all about the ball."

To that end, Bradley said an emphasis will be placed on pressuring quarterbacks this season, the idea being that offenses are more susceptible to game-changing mistakes when burried

Even with Pro Bowlers Joey Bosa and Melvin Ingram on the edges, the Chargers lacked reliable pressure in 2019. After Bosa and Ingram, no one had as many as three sacks.

League-leading Pittsburgh had six players with at least three sacks.

"Yes, you've got to stop the run," Bradley said. "Yes, you've got to eliminate explosive plays. But you have to find ways to affect the quarterback ... We didn't do a good enough job last year in doing that."

In 2019, eight of the top 10 defenses in passer rating made the playoffs. The Chargers finished 23rd, one spot behind two-win Cincinnati. Chargers tight end Hunter Henry hauls in a touchdown pass over Redskins safety Deshazor Everett during the first quarter.

So, this offseason they've added nose tackle Linval Joseph, a 329-pound former power lifter who's expected to bring a new level of athleticism.

Joseph is replacing Brandon Mebane, who is four years older and an ex-team captain. On Wednesday, Bradley praised Mebane, particularly for his leadership. But the Chargers understand they need to find a push in the middle.

"We'll see if he can bring some more explosiveness, more of a penetrating-type mentality to that position," Bradley said of Joseph.

They also are counting on the continued development of defensive tackle Jerry Tillery, their first-round pick in 2019. Tillery was added in part because of the belief he could pressure the quarterback from inside.

Instead, his rookie season was mostly a difficult transition, especially in dealing with double teams, something Bradley said Tillery is attempting to combat by increasing his strength and size.

The Chargers also signed veteran cornerback Chris Harris Jr. and veteran linebacker Nick Vigil and used draft picks on linebacker Kenneth Murray Jr. (first round) and safety Alohi Gilman (sixth round).

Those moves should provide increased positional versatility and play-making among the defense's back seven spots.

After he joined the team, Harris said he was told the Chargers planned to shake up their defensive plans, which Bradley confirmed Wednesday.

Bradley said, if things fall into place, his defense will be able to play more man-to-man pass coverage, a sharp departure from recent seasons.

"We need to mix it up more," Bradley said. "[Playing man] I think lowers the quarterback rating. Generally, when you look at them [manto-man statistics] over the course of a year, if you don't overdo it, they have better numbers than zone."

#### PHIL McGEOGHAN

# Chargers' Phil McGeoghan brings fight for racial justice to hometown with new program

By Jim Trotter NFL.com October 1, 2020

If there's one certainty about the popular HBO docuseries Hard Knocks, which chronicles the daily activities of NFL clubs during training camp, it is that the camera will always find colorful personalities like Chargers wide receivers coach Phil McGeoghan.

His presence jumped off the screen this summer, grabbing your attention the way a hammer does when it lands against glass. Intense and commanding during meetings with his players, he made his points with language often found in the dim, smoke-filled halls of a late-night comedy club.

The words, which would draw the ire of the FCC if reprinted here, were salty enough to get him called out during the post-show. It was all in good fun, so McGeoghan -- who has coached at either the pro or college level for the past 14 years after a four-year career as an NFL receiver -- played along. He apologized to his children on social media for his potty mouth and pledged to donate an unspecified amount to a charity of his followers' choice for every bad word that was broadcast. Later, the Chargers organization joined in and committed matching donations to St. Jude Children's Research Hospital in what came to be known as Curses for a Cause.

It would not be the only time McGeoghan sought to turn a negative into a positive this August. Only days after watching replays of Jacob Blake, an unarmed Black man, being shot in the back multiple times by a Kenosha, Wisconsin, police officer, McGeoghan, who is biracial, fumed at another example of lethal force replacing due process in a situation involving police and someone of color.

Never one to run from a fight, he confronted some on Twitter who appeared to condone the actions of the officer, but quickly realized there was no "win" in that. He wanted to help produce positive change, but how?

Nearly three decades earlier, as an impressionable 14-year-old, he'd had his own bad experience with police, who stopped him and some friends for possession of alcohol as minors. Things took a turn for the worst and, McGeoghan says, he was beaten and demeaned by one officer, a memory written in bold ink in his mental diary, never to be erased or forgotten.

The Blake shooting made that moment fresh again. Something needed to be done, but what? He spoke to friends in western Massachusetts, where he grew up, then took to Facebook and posted a call to action to bridge the divide between police and the youth in communities around his hometown of Agawam, roughly 95 miles west of Boston.

"In an effort to develop and renew our relationships between our community and our law enforcement, I am pleased to announce we have begun initial discussions about a program named ALLY (Acknowledge, Listen, Learn, Youth)," he wrote. "I care deeply for our nation's youth and have dozens of close friends and family who are GOOD cops. We will bring our community together and be an example of what education, empathy and respect look like. This is a two-way street, and I will be working closely with both the Agawam High School Football team and the Agawam Police Department on a number of topics."

Then he spelled out the areas of focus:

- 1. Race relations and inclusion.
- 2. What to do if you are pulled over.
- 3. De-escalation training.
- Increasing (not defunding) our situational training, education and relationships in our community between Black and Brown people and law enforcement.
- Continue to demand justice and push for reforms that improve public safety and address systemic racism.
- 6. Fight for due process for all people.
- Show our children what great cops of all races are doing for us daily.
- Holding adults in positions of power accountable for these steps.
- 9. Provide ride-along and career days.
- 10. Have uncomfortable conversations.

"My heart will always be with you all in Western Mass," he continued. "To my family in Agawam and Springfield, I have not forgotten about you, I love you and I want to help. I was the victim of extreme police brutality, racism and undue process at the hands of one terrible, evil, racist, cowardly officer from the Agawam Police Dept. This encounter scarred me figuratively and literally. Although this happened in 1993, it still is in the forefront of my mind when I see Black and Brown people killed without due process.

"I can compartmentalize that as an isolated incident and accept that 99 percent of the police would never do that to another person of color. The problem is a lot of people are scared of the good cops, too. I am a man of action and I only know one way to live: be a person that makes your community better. I have friends and family that have been mistreated by police, I have friends and family who are GREAT policemen and women that would NEVER mistreat anyone. We are going to set an example of what a community can do with initiative, empathy, resolve and understanding. Seek solutions, be the change and treat everyone -- regardless of race, religion or sexual orientation -- the SAME!"

John Benjamin is the head football coach at Agawam High. He has seen and heard a lot over the years, but the phone call he received at 11 p.m. on a Friday last month will never leave him. McGeoghan was on the other end of the line, and it wasn't long before his passion had turned to tears as he explained not only what he wanted to do to bring about social change, but why he needed to do it.

Slowly, he began recounting the time he and a group of teenage friends, wanting to be cool and hang with the older kids, pulled up to a convenience store and slipped a few dollars to someone outside to buy them some beer. They didn't think twice about it. It was just something young people sometimes do when parents are out of town and a party is going down.

McGeoghan knew it was wrong, but young boys will be young boys. He planned to drink only two beers because that was all he could tolerate without throwing up. But he never got the chance because police pulled over the car. Things went from zero to 100 in the short walk from the patrol car to the boys' car. As McGeoghan remembers it, a gun was drawn on the driver and the boys were told to get out of the car.

McGeoghan said he was thrown against the car and handcuffed so firmly it broke his skin. Racial slurs followed. Frightened, McGeoghan didn't know if the officer was trying to scare him straight or was an actual threat. The answer came when they got to the precinct and the cop, according to McGeoghan, roughed him up in a cell.

"Honestly, it was one of the most powerful conversations I've ever had," Benjamin said. "It was the first time I had heard of it. I never expected that something like that could have happened in Agawam, but it did. And especially couldn't imagine it happening to a kid like Phil. He was a fantastic young man when he was in high school."

McGeoghan then began explaining what he wanted to do and asked if Benjamin could work with him to bring his players and their families together with police. He wasn't looking to place blame or pick a side. He wanted everyone to be willing to open their hearts and minds in an effort to see the situation from the other's vantage point.

Benjamin phoned the local police chief the next day -- the two are friends -- as well as some police officers he knows. They were all onboard. McGeoghan then used his hometown connections to arrange a call with Valdamar Brower, the head football coach at Springfield Central High. If he could get the two biggest football programs from the area to buy in, there was reason for hope.

Brower didn't hesitate. He found somewhat of a kindred spirit in McGeoghan. They shared a similar past in that both are biracial, both were local football stars who earned college scholarships and both went into coaching when their playing careers were over. And yet, McGeoghan also expanded Brower's understanding of how the unrest in the streets was weighing on young boys and men, particularly those of color.

"As a coach, I'm running a year-round football program and just kind of really focused on getting the guys to college, giving them a better situation and just making sure they're staying out of trouble and getting their bodies better with strength and conditioning," Brower said. "We were able to be with them and deflect a lot of that stuff, but this COVID situation really opened up a lot of things because we weren't able to be with the guys (in person) every day."

They communicated primarily over computers, and what Brower realized is that his players were more emotionally affected by what was taking place in the streets than he realized.

"They're angry. They're upset. Scared. There's a lack of trust," he said of his players. "All those kinds of emotions are taking place. It's very discouraging and upsetting to me because I really believe it's just the minority (of officers)."

With both coaches onboard, McGeoghan then turned to law enforcement. He had the group speak with Joe Gentile, president of the International Brotherhood of Police Officers in Springfield. What McGeoghan found is that local law enforcement had been attempting to build that bridge for years.

"But obviously with someone like Phil behind it, it's helpful to us and it will be helpful to the kids," Gentile said. "I only learned recently about his back story. I think it will lend a lot of credibility to what he's talking about and trying to do. I love his perspective in that as much as he had a negative interaction (with an officer), he has had a lot of tremendously good interactions and doesn't want to make it about one thing."

The thing about McGeoghan is that he applies that same passion we saw on Hard Knocks to his own life. When he tells his receivers, "No block, no rock" -- meaning, you had better block in the run game or there won't be any passes coming your way -- what he's really telling them is they have to go above and beyond. Which is why he didn't stop with contacting the police union. His next call was to the chief law enforcement officer in the region, Hampden County district attorney Anthony Gulluni.

Agawam has a population of just under 30,000 residents, while neighboring Springfield has just over 150,000. The area is big enough to be considered urban, but small enough that everyone seems to know each other, which is why McGeoghan didn't need to introduce himself when he reached out to Gulluni.

"We're about the same age -- he's about two or three years older than I am -- so I recalled his athletic successes from high school on," said Gulluni, who grew up in Springfield. "Initially our discussions were philosophical. We had two or three good, long conversations where we aligned on some important stuff that he's trying to do. (And) I'm trying to change things, trying to do some things differently, trying to provide opportunities to young people and certainly bridge a gap that has always existed between young people -- particularly young people of color and people in inner-city environments -and the police. We're both trying to change the paradigm between young people and people of color in general for the betterment of our communities."

The goal is to create opportunities where police and youth can interact, whether that's through ride-alongs, community functions or school events, with parents functioning as the glue that holds it together. Deepen the relationship. Amplify the conversations. Learn about each other rather than looking past each other. No one knows if it will work, but everyone agrees that doing nothing is not the solution. So McGeoghan continues to fight for change, his passion sometimes coated by his salty language.

"I think he can have a pretty profound impact," Gulluni said. "We understand that the messenger is important, so what we've tried to do is have young people talking to younger people. Have high school kids talking to middle-school kids. The message, as it's conveyed by someone with whom they can relate, resonates better when it's delivered. Now you bring the NFL shield to this discussion. Phil's got a profile here with a lot of people who remember his exploits as a high school athlete and going to the NFL. He brings that status. People are going to listen, and young people are going to listen.

This guy's got some credibility because that NFL shield comes with what Phil is trying to do. And he's got some experiences that are going to resonate. With what he's trying to do, it's not one side or the other -- which has been problematic in some conversations. ... He's saying we're not going to stand on one side and look over at the other side. We're going to bring the sides together and show we can relate in many ways."

#### NASIR ADDERLEY

### With Derwin James out, Nasir Adderley is ready to go

By Dennis Freeman News 4 Us Online September 5, 2020

The word that can best describe the Los Angeles Chargers as a team even before the 2020 NFL season gets underway could be resilience. That may be considered a little bit of hyperbole or high praise since the team has not even played a single down in the regular season.

But there is something to be said about the manner the Chargers has gone about their business in the middle of the COVID-19 pandemic, losing a future Hall of Fame quarterback, and having to speak out against the social injustice atrocities that have speed-dialed massive protests around the world.

Then there is the matter of moving into their new home (SoFi Stadium) in Inglewood. Throughout all of this, Chargers players and coaches have tackled each day with resolve. Instead of panic in the wake of multiple crises, the organization has been a consistent model of measuredness.

That determined outlook to overcome all hiccups and bumps in the road was challenged when Derwin James, the Chargers All-Pro free safety went down with a knee injury on Aug. 31.

"I think it's an incredibly unfortunate situation," Chargers second-year safety Nasir Adderley said. "I mean, DJ's my guy...You don't want to see injuries happen to nobody, but especially seeing it happen to a person like him. Everyone knows what type of player he is. But the person he is, the leader, mentor, and all that it was really hard to see, especially come off his injury last year. So, we're supporting him and being there for him any way that we can. The game is better when he's out there."

Life can be cruel at times. Sometimes there is simply no rhyme or reason to explain what life offers up. In the NFL, that mantra holds true as well

As a player on the top of the food chain when it comes to being a dominant force on the football field, James has seen the good as well as the bad.

The third-year defensive stalwart has ridden the high of a breakthrough season as a rookie and he has gone through a series of unfortunate events that have forced him to the sidelines and off the playing field.

After tearing up the league on his way to becoming an All-Pro safety in 2018, James was saddled with an injury that caused him to miss 11 of the 16 games played in the 2019 season. Speed-dial it to the 2020 season, and James was expected to be the same ferocious force on a very talented defense as he was back in his first season with the Chargers.

The chance for James to re-capture his on-field magic has come and went for this season. James, the Chargers announced, underwent successful surgery to repair a meniscus tear in his right knee.

James is expected to make a full recovery and be ready for the 2021 season. That's good news. However, the absence of James will be profoundly felt. Because he plays such an integral part in the Chargers' defense the news that James will miss the season before it even gets started is not something he nor the Chargers were prepared to hear.

"I'm sure everybody has heard the news about DJ (Derwin James). I spoke with him last night, late last night. He's home recovering. He's doing fine. Yeah, we're going to miss that young man," Chargers coach Anthony Lynn told reporters in a Zoom conference call. "We're going to miss for the season most likely. We have other guys on the team that's got to step up. But it's hard to step up and replace a young man like him with his intangibles. He's just as dynamic off the field as he is on the field. It's just unfortunate. We don't know why these things happen. The only thing that I can go back to is Proverbs 3:5 and 6: Lean not on your own understanding but trust the Lord in all your ways. That's always gotten me by, and I shared that with DJ. He's a man of faith, and if you pray, just keep him in your prayers."

The blow of losing James cannot be understated. But the Chargers may have already found their ram in the bush in the form of Adderley, whose football pedigree spells greatness. If he plays anywhere near the level that his cousin Pro Football Hall of Fame inductee Herb Adderley played at during his NFL heyday, the former Delaware star should be more than capable of handling his business.

Herb Adderley played nine of his 12 seasons in the NFL with the Green Bay Packers, played in four Super Bowls and earned five Pro Bowl nods. Listed at 6 feet and 206 pounds, Nasir Adderley is right at the playing weight of his older cousin which could work out well for him.

Now that doesn't mean the Chargers' draftee (No. 60) in the second round in the 2019 NFL Draft will have a bust in Canton, Ohio someday. It only means that the apple from the family tree didn't fall too far. With that said, Adderley could be the one to step into James' shoes. Those are some really big shoes to fill.

Lynn believes Adderley is capable of stepping up if he is called on to be the one to take James' place as the team's starting free safety.

"Whether he's ready or not, if that's the direction that we go he's going to have to be ready," Lynn said. "I have a lot of confidence in our secondary coaches to get him ready to play." It's not a given yet that Adderley will be given the starting nod, not will free-agent free safety Earl Thomas looking for a home during the 2020 season.

"We're going to look at all options," Lynn said. "We'll take a look at all options."

Once the smoke clears from all the rosters cuts Lynn and the team will be making on their way to solidifying a 53-man roster, Adderley should be standing with the rest of the secondary talent the Chargers already have in place. That includes shutdown cornerbacks in Casey Hayward Jr. and Chris Harris Jr. Throw in veterans Rayshawn Jenkins, Desmond King, Michael Davis, as well as rookie Alohi Gilman (Notre Dame).

But with training camp, nothing is really for certain until that last roster spot has been claimed. In the case of Adderley, he is confident that his offseason preparation has put him in a position to have a great season.

"As far as me being ready for my opportunity, I've prepared and I trust my preparation," Adderley said. "I'm confident wherever they want to put me, whether that's free safety, strong safety, nickel. Coach (defensive backs coach Ron) Milus does a great job of making sure we're versatile and learning every single position."

One reason why Adderley feels he's ready to take on all-comers this season is the fact that he is doesn't have any nagging injuries weighing on him

"It's really a blessing just being out here," Adderley said. "I haven't been healthy, fully healthy for a while, just going back to my Grade 3 ankle sprain I had in college right into the hamstring that kept lingering and lingering and getting worse. I'm just thankful to be out here and I'm just not taking any day for granted."

#### Nasir Adderley on Opportunities and "Not Taking Any Day for Granted" in 2020

By Hayley Elwood Chargers.com September 2, 2020

The Bolts announced on Wednesday that Derwin James had successful knee surgery and will be placed on Injured Reserve.

While the situation is tough, and head coach Anthony Lynn said it'll be hard to replace James given his intangibles, it's an opportunity for younger players to step up.

One of those younger guys is Nasir Adderley.

The former second-round pick of the Bolts is feeling confident in approaching whatever comes his way in 2020.

"I'm prepared and I trust my preparation," Adderley said. "I'm confident wherever they want to put me, whether that's free safety, strong safety, nickel. Coach Milo (defensive backs coach Ron Milus) does a great job making sure we're versatile and learning every single position."

The former Blue Hen had a standout career at Delaware amassing 64 tackles, 22 passes defensed, 11 interceptions and four forced fumbles in four years. Additionally, he led the team in interceptions (four) and passes defensed (seven) his senior season.

Unfortunately, a nagging hamstring injury bothered Adderley his rookie year with the Chargers and he was placed on injured reserve in Week 8.

But it's been a long journey back and now fully healthy, he's appreciative of being able to play the game he loves without limitations.

"I was just telling some of the coaches, it's really a blessing just being out here after how long because I haven't been fully healthy for a while just going back to my grade-three ankle sprain I had in college and right into the hamstring that kept lingering and lingering and getting worse," he said. "I'm just thankful to be out here and I'm not taking any day for granted."

Back at the 2020 NFL Scouting Combine, Lynn called 2019 a "redshirt year" for Adderley and was hopeful that sitting out gave him a chance to learn from the veterans. Ask Adderley about 2019 and he'll tell you that the mental reps he took coupled with the veteran guidance he gained helped him tremendously.

"Being off the field was really hard for me 'cause I didn't miss any games my college career. One of my teammates from back in college he told me, when you're off the field, it's a great time to engage mentally and those mental reps could be crucial. I see them benefitting me on the field now ... Especially last year just being around guys like DJ (Derwin James,) Rayshawn (Jenkins,) Desmond (King,) those guys can play anywhere and they taught me a whole lot and I love plaving with these guys."

Even defensive coordinator Gus Bradley noted a shift. As it goes, the biggest jump a player should take in the NFL is from year one to year two, and with Adderley saying that the game has "slowed down a lot," it seems 2020 will be predicated more on doing and not as much on thinking.

"Nas, he's done a really good job," Bradley reflected. "Just his mindset is changed, how he approaches the game. Those things that he's doing and he's showing up on the field in a consistent effort, he's caught our eye. We're fortunate to have a guy like that (who has) really taken a big step from where he was last year to this year."

## 'Better than I've ever been': A Q&A with Chargers safety Nasir Adderley

By Daniel Popper The Athletic August 24, 2020

Chargers safety Nasir Adderley went nearly two years without feeling fully healthy. It started with a high ankle sprain in his senior season at Delaware in the fall of 2018. Then came a hamstring injury he suffered while running the 40-yard dash at his Pro Day in spring of 2019 — an ailment that lingered and worsened throughout the early stages of his rookie year with the Chargers before he was placed on injured reserve in late October.

It was a nightmare of a debut season for the Chargers' 2019 second-round pick, one mostly spent searching for answers. But he has returned for Year 2 with a clear head — confident and ready to prove, finally, that he can play in this league.

I caught up with Adderley to discuss his frustrating 2019, the hamstring injury that derailed it and why he is so excited about his future with the Chargers.

What were your primary goals heading into this offseason?

Coming into this offseason, my goal was just to be healthy. I had a pretty tough two years, just with the high ankle sprain I had and then finally recovering from that, and then just dealing with that hamstring ever since. Pretty much, I just wanted to learn and understand what was really going on, so I've done my own research, reached out to many different doctors and stuff like that, just to figure out what was going on. I just wanted to truly learn about my body.

And so what did you find out through all that research?

So following the season, I actually learned — they told me I had a split in my tendon. So it's not like a traditional hamstring strain. Because I had a hamstring strain before in college, and I was back in like two to three days. So I understood that this was different, and it was hard. I'm not going to lie to you and act like it wasn't extremely frustrating. So basically, I had a split in my hamstring tendon, and it was called hamstring tendinosis, and it's pretty much when your tendons are overworked. Just given the type of person I am, I kept pushing it and and pushing it trying to be out there, and it ultimately ended with me going to IR.

Just how frustrating was last season for you?

The biggest thing that was the frustrating part for me was people not knowing the type of person I am. Like, if I can be out there, I'm going to be out there. I understand soreness. I understand all that. I played through a whole bunch of different stuff. But I think the most frustrating thing was people thinking it was a normal hamstring strain, but in reality that wasn't what it was. So I think that was the biggest thing I had to deal with. But I've moved on, and it's a new year. I feel healthy and better than I've ever been, even in college. So I'm just excited to move forward and get better each day.

What was the process like getting healthy in the offseason? Was it just a matter of giving yourself some rest, or was there more to it?

That was the determining factor, because I tried a whole bunch of different stuff while I'd been dealing with it. And once I was actually able to sit down and let it heal, I felt a lot better. And I got a PRP (platelet-rich plasma injection) done. So pretty much, in your tendon, you don't have a lot of blood flow in that area, and that's why it takes longer for it to heal than a normal hamstring strain. So the PRP pretty much takes your blood and then puts your blood into that area to stimulate the healing process. So we did that, and that actually felt really good. It was really sore and stuff like that, and was still giving me a bunch of pain. It got to a point where I couldn't even squat comfortably. It was hard because I'd never really dealt with injuries to that extent. I would even say that was worse than my Grade 3

high ankle sprain. But I'm grateful I was able to overcome that. It feels good to be back out here. It's been a long time since I've been healthy and able to actually be myself on the field.

Just to get into that a little more, how exciting is it to finally be on the field and healthy? You seem like a different player, just from watching you in practice.

Man, it's an incredible feeling. Even just stepping out here is a blessing. Just being around the guys I'm with, getting coached by these coaches, I'm learning a lot, I'm getting a lot better each day. I'm not satisfied, but I'm comfortable in the sense of, I feel like I can be myself on the field. You know what I mean?

Obviously, there are a lot of moving pieces in this secondary. You've been in that free safety role with the second team. You've been playing a little bit of nickel with the first team. Where do you see yourself fitting in? And also, how big is having that versatility?

I learned versatility is key. I learned that at an early, early age, like in college, just being able to even start off as a corner and even having the background as a safety and even playing nickel, that helped me get to where I am now. Even guys like (former Chargers defensive backs) Adrian Phillips and Jaylen Watkins, guys that moved around, you see the type of production and the stuff they do. So that's one of the biggest things I took from last year. I'm confident in my ability to play wherever, so wherever the team needs me, that's what I'm going to be willing to do. We got a lot of dogs back there, and I know we can make a bunch of plays. And so I'm excited to play alongside those guys, wherever that may be.

How comfortable would you be, hypothetically, at outside corner? I know you haven't gotten any reps there in camp, but you did play there in college.

I'm confident playing anywhere. Obviously, it's going to take some additional learning and just diving into the playbook. That's something, going into Year 2 especially, I'm just trying to focus on other positions and knowing where my help is and what this guy is doing and why we're doing it. That's the biggest thing I learned from just going in from Year 1 to Year 2, just to promote that versatility. If you looked at last year, we had a lot of guys move around and play different positions, and that's only going to make us a better unit.

We got to talk to defensive coordinator Gus Bradley, and he specifically mentioned how you seem more mature this year. What went into that maturation? How much of it was just enduring what you did in 2019?

I just moved on. It was incredibly frustrating. So I pretty much just came in and said, last year is last year, and I'm going to leave that at that. And I'm just going to focus on this year and being the best I can be and be the best teammate I can and just helping out in any way I can. I've been diving in the playbook a lot, too, especially during the offseason. I just wanted to make sure that whenever my opportunity does come, I'm going to be ready, for sure.

#### **JOEY BOSA**

### For Joey Bosa, 'It Means the World' to Stay in Powder Blue

By Chris Hayre Chargers.com August 4, 2020

Joey Bosa waited for his phone to ring from the team hotel parking lot last Tuesday, his bright blue car out of sight from those who would notice it.

The deadline for Chargers veterans to report to 2020 training camp was drawing closer, but Bosa's agent was about to deliver him big news: The Pro Bowl defensive end would be staying in powder blue for the foreseeable future.

"It was hard to contain my emotions coming in there getting [tested with] the swab," he said. "It helped that I had a mask on, probably, because I had a smirk underneath my mask walking in there."

It became official last Saturday: Bosa signed a multi-year extension with the Chargers, a reward for being one of the elite pass rushers in the NFL over the last four years. The 25-year-old will anchor a talented Los Angeles defense for the next several seasons. He'll also have a big say in the team's quest for a Super Bowl championship.

"For them just to believe in me and to want me to be a part of their team and to be kind of the face of the team for the next six years, it means the world," he said.

In four seasons with the Chargers, Bosa has 40 sacks, 53 tackles for loss and 82 quarterback hits – top ten in each category since 2016. Only Rams defensive tackle Aaron Donald (1.98) has hit the quarterback more on a per-game basis than Bosa (1.60) during that time.

Together with fellow defensive end Melvin Ingram, the two have combined for 72.5 sacks since 2016. Only the Vikings' duo of Danielle Hunter and Everson Griffen have had more sacks (83). The Chargers also added to the defense this offseason with the free-agent acquisitions of cornerback Chris Harris Jr. and defensive tackle Linval Joseph.

Perhaps most intriguing, though, is what Bosa and 24-year-old All-Pro safety Derwin James are capable of together for an entire season. The two have only shared the field for 12 regular-season games the past two years.

"I'm just excited to see what these guys can do," Bosa said. "We missed Derwin a hell of a lot last year for a big part of the season. So, hopefully knock on wood we all stay healthy out there, and I think if we get that group out there together it's going to be dangerous."

For the next five months, at least, Bosa will spend nearly every day with his football family, knowing he won't be leaving the franchise he was drafted to any time soon. It's what made last Tuesday's phone call with his immediate family so special.

"I think the best moment for me was when I got that call from my dad," Bosa said. "A lot of screaming. A lot of colorful language, but it was a great moment. ... Really that's what means the most to me, to make my family so proud."

#### Joey Bosa went from stressful car wait to longlasting Charger

By Gilbert Manzaro Orange County Register August 3, 2020

Joey Bosa was under stress last week when his agent and the Chargers were approaching the final hours for striking a deal in time for the first day of training camp. Bosa's father, John, felt the brunt of the jitters.

"All right, calm down," the Chargers' star pass rusher recalled telling his father. "We'll have a good conversation later, hopefully."

The younger Bosa was right. He agreed to terms on a five-year, \$135 million contract extension, but instead of calling his father to deliver the life-changing news, he jumped out of his blue car and hustled to the Irvine hotel where the Chargers were having their training-camp checkins and coronavirus testing.

Bosa made it with a few minutes to spare and hid a story-telling smirk underneath his black face covering.

The real story transpired outside the hotel where Bosa's car was parked. He waited there for about 10 minutes before his agent Brian Ayrault told him it was OK to go inside. Besides the hidden smirk, Bosa contained the emotions that came from receiving a record-setting contract and was tested for the first time this season.

"Got the swab and walked out," Bosa, who has since signed his contract, told reporters Monday in a Zoom news conference. "After that, a rush kinda came over me and made the calls to my parents."

"Best moment was when I got that call from my dad. A lot of screaming. A lot of colorful language. It was a great moment in the car. I was telling him, 'Stop, you're making me cry,' driving home. I was gonna crash, but it was just a great moment."

It's unknown if Bosa would have entered the hotel parking lot without the good-news call from his agent, but luckily for him and the Chargers, the worst-case scenario of a contract holdout didn't transpire.

"I don't have to worry about that," Bosa said.

John Bosa, a former Miami Dolphins defensive end, can now exhale until his younger son, Nick, is eligible for a contract extension in two years. Nick Bosa is already recognized as one of the best defensive ends in the NFL after a memorable rookie season with the San Francisco 49ers in 2019.

"He has his sights set on breaking that (contract) record very soon, which is awesome to be able to say that's even possible," Joey Bosa said about his brother.

Bosa knows his record-setting contract, which includes \$102 million in total guarantees, the most ever for a defensive player, won't stand for long, but he's just happy to reset the edge-rusher contract market and did it without the mess that came from his rookie-contract negotiations.

In 2016, Bosa missed his first training camp and didn't join a practice until Aug. 30 after a tedious contract dispute with the Chargers regarding guaranteed money.

"I think my holdout my rookie year could also have a part to play in it," Bosa said for why there was an emphasis in getting his extension done before training camp. "They know that I know what I bring to the team and I know my own value. ... I think they've seen the body of work I put in, and I don't think either of us wanted to butt heads, and I certainly didn't want to go anywhere else

"I'm super happy here and I'm super happy with this team. (I'm) pumped for the coaches that I have."

Bosa, however, had his doubts about agreeing to an extension before the fifth and final year of his rookie contract. He said there wasn't a lot of dialogue between his agent and the team this offseason because of the uncertainty surrounding the season. Once the league and the NFL Players Association agreed on a deal for playing this season amid a pandemic, that's when negotiations heated up.

"Probably a few days before that, I would have said no way," Bosa said about getting a deal done, "but (last) Tuesday, things were moving pretty fast, and I think we both just wanted to get a deal done. We wanted to focus on the season ahead of us. Until the last few hours, I really didn't know. Even until the last 30 minutes, I didn't know.

"But just to be able to get it done before the season and not have any of that hang over my head or worried ... for it to be such a great contract and record breaking in all aspects, it's pretty shocking."

Bosa thanked the Spanos family for making him the defensive face of the franchise for the next six seasons and credited general manager Tom Telesco for being influential in striking a new deal before training camp.

Now, one of the premier edge rushers in the NFL can focus on helping his star-studded defense, which includes Derwin James, Chris Harris Jr., Casey Hayward and Melvin Ingram, dethrone the defending AFC West and Super Bowl champions, the Kansas City Chiefs.

Chiefs star quarterback Patrick Mahomes recently signed a massive contract that will keep him tied with the Chargers' division rival through the 2031 season. Telesco and the Spanos family can now take some comfort in knowing Bosa will be around for at least six of those years to chase him around.

It's been a strange offseason, but Bosa was on the field Monday for the team's first full workout of training camp. He was reminiscing with rookie defensive end Joe Gaziano about his first game with the Chargers in 2016 against the then-Oakland Raiders.

Many more games to come for Bosa and the Chargers.

### The Chargers gave Joey Bosa exactly what he deserved

By Daniel Popper July 28, 2020 The Athletic

As of 4:50 p.m. Tuesday, Joey Bosa was nowhere to be found. The Chargers' COVID-19 testing window for veteran players, at their team hotel in Irvine, Calif., was closing in 10 minutes. It was no secret that Bosa was in search of a new contract, so his absence in that moment, with the clock ticking, seemed to speak volumes.

Two minutes later, Bosa arrived for his test at the Irvine Marriott. He spoke three words into the camera of the Chargers' social media team: "I made it."

He could have been speaking literally — as in, he made it to training camp. Or he could have been speaking figuratively – as in, he made it as the highest-paid non-quarterback in the history of the NFL.

Because less than two hours after Bosa reported, news broke that he had agreed to a gargantuan contract extension with the Chargers. The agreement was first reported by ESPN and was confirmed later Tuesday by the Chargers. ESPN reported that the extension is worth \$135 million over five new years, including \$78 million fully guaranteed at signing.

The contract has an average annual value of \$27 million. That is a record for a defensive player, beating out Myles Garrett, who signed a five-year, \$125 million extension with Cleveland this month. That is also important because Bosa has proven, through his production, to be at least as good a player as Garrett, if not better. He deserved at least a contract that valuable.

The money guaranteed at signing — \$78 million — also is eye-opening because it means Bosa will be receiving a sizable signing bonus, or money up front, in a time of substantial financial uncertainty, not just in the NFL but around the country and world. Still, we have to wait for the particulars of the deal to surface before we can determine how it affects future salary-cap hits and how much cash Bosa is actually receiving upon signing. For now, it appears Bosa will play the 2020 season on his fifth-year option — \$14.36 million — and his extension will start in

The important thing, for now, is this was a deal the Chargers absolutely had to get done. They passed on giving Melvin Gordon the contract extension he was looking for last offseason, largely with Bosa's extension in mind. Not paying a running back is one thing. Not paying a 25-year-old player at a premium position — edge rusher — is another.

I've detailed the statistics over and over again this offseason to show just how good Bosa has been in his first four seasons. He is one of only 11 players since the NFL started keeping sacks as an official stat in 1982 to total 40 sacks in his first 51 games. Four of those 11 players are in the Hall of Fame. Von Miller is a fifth who will get to Canton when he retires. Bosa is in elite company.

Perhaps more importantly to this contract, Bosa proved himself this past season as a fully rounded player. He missed more than half the season in 2018, but he returned in 2019 to put up huge numbers — 11.5 sacks, 20 TFL, 31 QB hits — in 16 games. He was remarkable both as a pass rusher and a run defender and often was the best player on the field for either team.

Bosa, on more than one Sunday, single-handedly kept the Chargers in games.

He is worthy of this contract in every way, shape and form. The Chargers, to their credit, gave him exactly what he was looking for — and, frankly, what he had earned based on Garrett's market-setting deal.

In classic Tom Telesco fashion, the Chargers general manager kept this close to the vest on a Monday Zoom call with reporters. He claimed to have not heard from Bosa's camp. Several times, he told reporters he did not want to discuss any contract negotiations. He didn't appear like a personnel decision-maker on the verge of inking a career-defining contract.

Credit to him, really.

Telesco did provide a hint, though, when he said he felt the Chargers were "set up pretty well for 2021 no matter what happens." That's even with some lingering uncertainty over what the salary cap will be next season, after COVID-related lost revenues.

Telesco has the ability to finagle his cap sheet — despite the possibility of the cap ceiling dropping to \$175 million next season — because of how many players are slated to come off the books after this season, including Melvin Ingram, Keenan Allen, Hunter Henry, Mike Pouncey, Tyrod Taylor and Denzel Perryman, who account for six of the nine highest cap hits in 2020, according to Over The Cap.

Telesco also has his hopeful 2021 quarterback starter, Justin Herbert, on a rookie deal, adding to the space he has to work with, even in a worst-case scenario. All that made this Bosa extension possible. At the same time, the deal will make it more difficult for the Chargers to keep all of those previously mentioned free agents next season.

But that's that nature of the NFL.

It comes down to this: The Chargers were in a position to get this done. They did. And now they will keep Bosa with the team for six more years.

A win for everyone involved.

#### **BRYAN BULAGA**

# For Bryan Bulaga, a fresh start with Chargers — and, he insists, no hard feelings toward Packers

By Jason Wilde Wisconsin State Journal March 25, 2020

GREEN BAY — Bryan Bulaga will not be taking up surfing. As excited as he and his wife, Abbie, and the couple's two children are about their impending California adventure — whenever that actually begins — and his new job as the Los Angeles Chargers' starting right tackle, he has no intention of riding the waves of the Pacific Ocean or learning how to keep his 6-foot-5, 314-pound frame balanced atop a JS or O'Neill board

"There's no way. No way," the now ex-Green Bay Packers tackle said with a laugh during an interview Tuesday on ESPN Wisconsin. "I'll still golf, but I don't know about the surfing. I don't think those two things would mix well — me and surfing."

Bulaga does believe he and the Chargers will be an excellent fit, however, even though he's a tried-and-true Midwestern guy who grew up outside of Chicago, went to college at Iowa and spent his first 10 NFL seasons in Green Bay. And he's excited about a new challenge with a new team — but with a familiar offensive line coach — after the Packers made it clear to him they were going to go in a different direction at his position.

That same day, Bulaga said the Packers reached out and let him know they appreciated all he'd done during his decade with the team — from helping the Packers win Super Bowl XLV as the youngest player ever to start a Super Bowl, to overcoming a myriad of injuries to anchor the line, to becoming an elder statesman and mentor as other veterans moved on — but had decided not to bring him back.

The Packers then quickly moved to sign ex-University of Wisconsin lineman Ricky Wagner, who'd been cut by the Detroit Lions, to a far less pricey two-year, \$11 million deal (\$3.5 million signing bonus) to serve as Bulaga's replacement in the lineup.

"There was some communication on the first day of the tampering period. I think from that point, we both kind of knew we were going to be going separate ways," Bulaga said. "I don't want anything to come off negative towards Green Bay because it really wasn't that at all. It was moreso that, 'Hey, this is our situation, and this is kind of the direction we're going to go. The organization made a decision and that's what they went with. Obviously, the move they made Monday early during the tampering period showed which direction they were going to go.

"I think we had a pretty good idea this could be the direction it was going to go early on. I wasn't shell-shocked or totally caught off guard. I wasn't blindsided by it. I wish everyone there well. I hope (the Packers) have a great year this year. I still have a lot of really good friends that I want to see do well and succeed and have good success."

Bulaga had an inkling he wasn't in the Packers' plans when Condon didn't hear from the club after the team's season-ending loss to the San Francisco 49ers in the NFC Championship Game on Jan. 19.

"That's the way this thing goes. Business decisions get made," Bulaga said. "That's life in the NFI."

For Bulaga, the transition to a new team will be helped by reuniting with offensive line coach James Campen, who joined Chargers head coach Anthony Lynn's staff earlier this offseason after spending the 2019 season with the Cleveland Browns. Campen was Bulaga's line coach in Green Bay from his rookie season in 2010 through the 2018 season before new coach Matt LaFleur opted to hire Adam Stenavich and part ways with Campen.

Not only was Campen vital to Bulaga's development, but he also understands what the now 31-year-old needs in terms of his practice schedule to stay healthy and sharp with limited work during the week.

"Personally, for me, from a football standpoint, and in my career, that was a big sell to me," Bulaga said of playing for Campen again. "Because of the relationship I have with Coach Campen and being under his tutelage for nine years, and the relationship that we've built, and him understanding the type of player and the type of guy I am. But also, where I'm at (in my career), the maintenance we need to do and what I'll need day-in and day-out in practice.

"That was a big sell to me. Obviously, going to an unfamiliar place and having a familiar face there was a big deal for me. Abbie is really good friends with Coach Campen's wife, so it's a good situation, for sure."

Bulaga said experiencing the transition from excoach Mike McCarthy and his staff to LaFleur and a new offensive system — including a different run-blocking system that relied more heavily on zone schemes — will benefit him as he starts over with a new team.

"I'm excited about it — getting to know a whole new set of guys and building new relationships, experiencing that," Bulaga said. "I've had the same locker for 10 years in Green Bay. It's been the same thing for the last 10 years, so being able to get into a new locker room and get to know new people, yeah, it's a little nervewracking. You want to make sure you fit into the culture that coach Lynn has built out there. But also, for me, just making sure I perform at the highest level I can. When you do that, you'll fit into the culture fine.

"Everyone likes to win. That's the whole point of this thing. With Coach Campen in his first year there too, him and I will be getting to know the pulse of that o-line room together. It's a matter of getting there and getting to know these guys and trying to get on the same page as them as quickly as possible. I kind of felt that way this last year with Coach LaFleur coming in and bringing in a new scheme. Yeah, the guys were the same, but it was a whole new experience learning a new offense and getting comfortable with that. I do have a little experience and the transition in Green Bay to bring out to L.A."

With Bulaga moving on and veteran defensive back Tramon Williams still unsigned, it's possible the Packers will enter the 2020 season with only two holdovers from their Super Bowl XLV-winning 2010 team: quarterback Aaron Rodgers and kicker Mason Crosby. Bulaga mentioned them, as well as left tackle David Bakhtiari, center Corey Linsley, fellow offensive linemen Billy Turner, Elgton Jenkins and Lucas Patrick, and a host of support staffers (equipment staffer Tim Odea, athletic trainers Bryan Engel and Nate Weir) as those he'll miss from his time in Green Bay.

At the same time, he's eager to get started with the Chargers — despite the uncertainty created by the COVID-19 pandemic that has him staying at his offseason home in Florida for the foreseeable future.

"There's absolutely no hard feelings. I had a great 10 years in Green Bay. I loved my time there. Met a lot of great people. A lot of great friendships I'll have for a lifetime," Bulaga said. "That's the way it goes. My wife and I are pretty excited about this new chapter. Heading out west — whenever we get to head out west — we're excited about it. This is going to be something totally different than what we're used to. A definite change of pace but it's something we're definitely looking forward to and I'm ready to experience what the West Coast has to offer.

"But those guys that you're with day in and day out and they're pretty much family because you see them more than you see your family, those are the types of things you miss. Those relationships, it's not that I'm going to replace them, I'm just going to build some new ones. I won't forget my guys in Green Bay."

#### **TEVAUGHN CAMPBELL**

## Chargers' Tevaughn Campbell makes Canadian history with pick-six

By Gilbert Manzano Orange County Register November 24, 2020

Chargers cornerback Tevaughn Campbell had a short walk into the end zone on Sunday against the New York Jets, but there was nothing brief or easy about his path to the NFL.

Campbell only needed to waltz 6 yards after he intercepted quarterback Joe Flacco's pass intended for Jamison Crowder in the first quarter of the Chargers' 34-28 win at SoFi Stadium.

"It looked easy," Campbell said, "but it was definitely something we practiced all week. I seen the look in practice, so I kinda anticipated it "

Campbell, 27, spent four seasons in the Canadian Football League dreaming about making those kinds of plays in the NFL. It was Campbell's first career interception and touchdown in the NFL – and he did it against his former team.

Campbell joined the Jets in 2019 on a reserve/future contract after leaving the Canadian Football League. But he didn't play his first NFL regular-season game until Week 3 of this season against the Carolina Panthers.

"I definitely had a dream and that was to get to the NFL," said Campbell, a native of Scarborough, Canada, near Toronto. "I spent four years in the CFL trying to pursue that dream and thank God I made it here."

The Chargers signed Campbell to their practice squad after he was released by the Jets last season. He was waived a handful of times by the Chargers before making his debut in Week 3.

Campbell worked his way from practice squad player to backup defensive back to starting slot cornerback for the Chargers this season. He became the starter because the Chargers traded Desmond King to the Tennessee Titans and Chris Harris Jr. is nursing a foot injury while on injured reserve.

But Chargers coach Anthony Lynn said Campbell earned his starting role by improving every week since seeing a surge in snaps in Week 8 against the Denver Broncos. Campbell had a season-high 57 defensive snaps against the Jets.

"This young man is just getting better every single game," Lynn said. "He hadn't played a lot of American football, so I like what he's doing and I like how (defensive backs coach) Ron Milus is developing this young man.

"The more football he plays, the better his football instincts is going to be. And you're going to see him make more of those plays."

Campbell became the first Canadian-born defensive player to score a touchdown for the Chargers, according to Elias Sports Bureau. Overall, he was the first Canadian to score a touchdown for the Chargers since wide receiver Ryan Thelwell in 1998.

Campbell is only the second Canadian to play cornerback in an NFL game in the past 50 years, according to the Toronto Sun. The other Canadian cornerback was Davis Sanchez, who played for the Chargers in 2001 and 2002.

Campbell said he hadn't played slot cornerback in his career before this season. He played college football at the University of Regina in Saskatchewan and was drafted by the Calgary Stampeders in the third round of the 2015 CFL Draft

"It was definitely different," Campbell said of playing slot corner. "It was definitely a different position, but we worked on it in training camp. We worked on it all year, so I kinda filled in where I needed to."

Lynn said Campbell will remain in the defensive backs rotation after Harris returns from injured reserve. Harris is close to returning to the active roster, according to Lynn.

"Chris will play the nickel," Lynn said Monday, "but Tevaughn will be on the field at some point."

# Toronto's Tevaughn Campbell presses closer to NFL history as a Chargers cornerback

By John Kryk Toronto Sun October 4, 2020

The most difficult position to master in all of sports, many say, is quarterback in the NFL.

Whether or not that's true, the next most difficult in the NFL is cornerback. That's the position on defence where muscular, average-sized but supremely athletic speedsters cover opposing team's wide receivers.

While dozens of born-and-raised Canadians have played in an NFL game over the past half-century — most frequently along the offensive or defensive line, or as kicker — Tevaughn Campbell of the Los Angeles Chargers on Sunday might have his best chance yet at becoming only the second Canadian since the '60s to take NFL snaps at 'corner.'

"This is something I've been trying to get to my entire life," Campbell, a native Torontonian, told Postmedia on Thursday in a phone interview from Los Angeles.

If he does dress for the Chargers' game at the Tampa Bay Buccaneers, and does get some reps at cornerback, you know which quarterback Campbell would face, right?

Yup. Tom Brady. Welcome to the NFL.

The only other Canadian to crack an NFL roster at corner since the '60s is Davis Sanchez, with the then-San Diego Chargers in 2001 and 2002. (Pro-Football-Refence.com lists Concordia speedster Mark Montreuil as a cornerback drafted by the Chargers in 1995, but he played safety in three NFL seasons.)

The six-foot, 200-pound Campbell is a former University of Regina football and track star, and an ex-CFLer.

Now 27, Campbell was born and raised in eastend Toronto. Specifically, in Scarborough Village. He attended St. Boniface Catholic School through Grade 8, Jean Vanier Catholic Secondary School from Grades 9-11 and Sir Wilfrid Laurier Collegiate Institute in Grade 12.

He played only club football, with Scarborough Minor Football Association and Toronto Thunder of the Ontario Varsity Football League.

From there, in 2011, Campbell was off to the University of Regina. He played on a Rams defence that featured future NFL defensive linemen Akiem Hicks (a native Californian now starring with the Chicago Bears) and fellow Torontonian Stefan Charles, who from 2013-16 played with the Buffalo Bills and Detroit Lions and now is under contract with the CFL's Edmonton Eskimos.

Charles was Campbell's first roommate at U of R, and the mild-mannered big man proved a helpful mentor.

Campbell not only played defensive back with the Rams through 2014, but returned punts and kickoffs too. He turned pro in early 2015. Despite setting a new electronically timed record in the 40-yard dash at the CFL National Combine — in a crazy-fast 4.36 seconds — the CFL Scouting Bureau rated Campbell as only the No. 15 Canadian prospect in its final 2015 pre-draft rankings. It's uncommon for any Canadian prospect not ranked in that bureau's Top 10 to score an NFL rookie-camp tryout after not being drafted south of the border, but Campbell did — twice. Neither the New York Giants nor Washington offered him a contract.

Instead, Campbell opted to both launch a career in the CFL and, in the 2016 and 2017 offseasons, return to U of R in winter semester to run track. Campbell won a slew of Western Canada and national-university sprint medals for the Rams, including a CIS gold in 2016 in the indoor 60-metre dash, in a school-record 6.67 seconds.

In four years as a CFL cornerback, Campbell hop-scotched from the Calgary Stampeders (2015), to the Saskatchewan Roughriders (2016-17), to the Montreal Alouettes (2017-18).

"In my first year, I was just trying to crack the roster," Campbell said. "The second year, I was trying to get a starting job. And in my third and fourth years I felt like I deserved better, for lack of a better term."

In that regard, Campbell is a cornerback to the marrow; without such overflowing self-confidence, one cannot possibly succeed at that position.

Indeed, by early 2019 Campbell felt he needed "to chase something bigger, and I had a lot of coaches and players tell me that I had the skills to play at the NFL level."

The New York Jets signed him, and kept him through spring and summer training-camp practices, before cutting him on the eve of the regular season. Campbell did get to play in Jets preseason games.

Chargers pro scouts took notice, and that club signed him to its practice squad in September 2019, then rotated him between that roster-support unit and the active roster for the remainder of the season. Campbell never dressed for a game, however.

"I was just trying to contribute to the team in any way possible," he said. "I know it's difficult when it comes to roster management for teams. I wasn't complaining. I was just waiting for my shot."

The only other Canadian corner in the NFL in the past half-century, Sanchez, is now a CFL and NFL analyst for TSN. He played in 22 NFL games and started twice for the Chargers from 2001-02, in between starring stints in the CFL with four teams from 1999 to 2011.

In a phone interview this week, Sanchez raved about what Campbell has done.

"He wasn't a star in the CFL by any means," Sanchez said, "even as a Canadian, where you definitely would get more attention and publicity if you're playing a position mostly played by Americans. That, to me, even speaks louder as to just how great his physical gifts are, to jump from there to the NFL."

For Sanchez, even if that were the only NFL taste Campbell ever got, it'd have been "truly phenomenal."

"Tevaughn is an athletic phenom," he said. "Obviously a world-class athlete. I mean, to be able to come from where he did and have really little experience in the CFL, and then go down and make two NFL rosters?

"I haven't talked to anybody on the Chargers staff, but I can promise you they realize how special his gifts are, and they see that they can maybe make a player out of him."

On cut-downs weekend a month ago, the Chargers kept Campbell on the active 53-man roster. He did not dress in L.A.'s first two games (teams may dress a maximum of 48 players) but he made his NFL debut last Sunday, in jersey No. 37, in the Chargers' home-field loss to Carolina.

While he did not play at cornerback on defence, Campbell did get in for eight special-teams plays — which included gunner on punt coverage. Plus, he was backup punt returner and kickoff returner

Did Campbell return kicks in the CFL?

"Surprisingly, no," he said. "I did all through college. But I guess they felt like I wasn't a good enough returner in the CFL.

"But it was just great to get out there last week. It had been a long time since I played in a football game, in last year's preseason games with the Jets. It was definitely good to get out there and re-establish my footing, and prepare for this week."

And this week the Chargers placed veteran cornerback Chris Harris Jr. on injured reserve, with a foot injury, which might increase Campbell's chances to get his first NFL snaps at corner.

While Campbell is officially listed by the Chargers this week as third-string right cornerback on the active roster, he says he backs up Desmond King II at slot corner.

"Right now I'm dressing — starting on special teams. But in terms of defensive back, I think we have to play by ear and see where it goes."

Here are the two gargantuan hurdles Campbell has had to clear to work himself into this unlikely position.

First, speed.

One of the biggest differences between top Canadian and American cornerback prospects is that the latter, in high school and college, are constantly implored to develop more speed by running competitive sprint races.

"Cornerback is all about speed," said Sanchez, a three-time CFL all-star who grew up in Vancouver. "There's no ifs, ands or buts. If you can't really, really run then you can't play corner. The fact is, up here, up north, especially back in the day, track has never been a big focus in Canadian high schools. Me being one of the fastest kids in my province (British Columbia), I never even ran track in high school.

"In the States, that's what up-and-coming corners do. They play football and they run track. Especially in the hotbeds for talent, in Florida,

Texas and California. That's the biggest thing — the lack of speed in most Canadian defensive backs, because track wasn't a big thing for us growing up."

Campbell was a notable, shining exception. And he had to fight to do it.

"I ran track and field all through grade school, and in Grade 12. Then in Regina," he said. "Not doing that definitely is a big factor against a Canadian corner crossing the border. Just because down here, they promote that kind of stuff. They tell their corners in college, 'Hey, in the off-season we want you to be on the university track team.'

"(At the University of Regina), in the off-season they didn't want me to be on the track team. And they made that clear. And I made it clear that I don't care. It got me here, so yeah."

The other big hurdle Campbell has had to clear — and what many would point to as the principal reason for the modern dearth of Canadian corners in the NFL — is the lack of opportunities in the Canadian game to play press-man coverage.

Before discussing that, let's define some cornerback terms.

Traditionally, American football teams field two true cornerbacks on any play, and nowadays usually field a third — a 'nickelback' or 'slot corner' who possesses both top-shelf speed and agility even for corners, in order to cover often speedier, more agile, smurfy receivers who often line up between a wideout and the line, in the 'slot'

A corner generally is employed in one of three manners: (1) in 'press-man' (when he lines up directly in front of a receiver, to press him at the start, then follows him anywhere); (2) in 'off-man' (when he lines up a few yards off the receiver, but still follows him anywhere); or (3) in some type of zone (when he is responsible for a defined coverage area, and picks up any receiver that runs into it).

Dane Brugler of TheAthletic.com, a leading NFL Draft analyst, in an email to Postmedia underscored why cornerback might indeed be the toughest position to play in American football, after QB.

"Not only do you have to be the best athlete on the field, but you also have to be one of the most competitive, resilient and instinctive," Brugler said. "Playing cornerback is like a dance. You have to be extremely coordinated, but the technical aspects are paramount. Other positions can get by with their size or speed, but a cornerback must be disciplined and dialed in, or it doesn't matter. It's also the toughest position to mask mistakes. There's a reason the top corners around the league are among the highest paid."

On that point, 2020 has seen record contract extensions for several of the NFL's top corners, led by the \$100-million deal scored by Jalen Ramsey of the Los Angeles Rams (with \$71.2 million guaranteed), and the \$97.5-million deal (with \$66 million guaranteed) given to Baltimore's Marlon Humphrey just this week.

Thing is, Sanchez points out that whereas a CFL cornerback might line up in press-man coverage "a quarter or a third of the time," an NFL corner now does so "seven or eight times out of 10 — a heck of a lot more."

In other words, it takes a CFL cornerback about three seasons to get as many reps in press-man as his NFL counterpart does in one. And that disparity probably is even more pronounced for a Canadian in high school and in college.

Sanchez said he used to buy into what legendary CFL head coach Mike Riley once said, that if you can cover on the CFL's bigger field you can cover everywhere. Not anymore.

"NFL quarterbacks are so accurate, and the timing is so precise between a quarterback and a receiver, that if you're only close, it's a completion," Sanchez said. "That's the biggest difference, and that's why you have to play press. In the CFL, if I was right there and right on the receiver's hip in off-man coverage, and the quarterback threw the ball, I was probably either going to pick it off or break it up.

"But in the NFL, if you have really great offcoverage, it's a completion. The precision and timing are that good. If you don't disrupt the receiver and get him off the route in press-man, it's a completion regardless of how good your coverage is. That's the difference."

Added Campbell: "In Regina we didn't play much press-man. We played man, but typically it was off. But I was a fast guy so I trusted my speed. Every time I got the opportunity I pressed. Even in the CFL I pressed. If it was 3rd-and-15, man coverage, I'm pressing — because what's the point of playing off if I can just press you?"

Campbell is on a one-year contract with the Chargers that pays him the NFL minimum salary for players without an accrued season of experience: \$610,000 US, according to Spotrac.com.

Contrasting his low-buzz college and CFL careers to where he is now, one can't help but conclude Campbell must possess an unwavering, almost arrogant self-confidence. All those times he was told he just wasn't good enough merely bounced off him.

"You hit it on the head," Campbell said. "That's where I come from all the time. I always try to get better at what I do, and I feel like I really didn't get the shots that I deserved in the past, but that didn't stop me from trying to go for bigger things."

#### **AUSTIN EKELER**

#### Newly extended Chargers RB Austin Ekeler reflects on undrafted past

By Tory Z. Roy ESPN.com August 14, 2020

IRVINE, Calif. - Austin Ekeler was nervous.

In the spring of 2017, the last day of Los Angeles Chargers OTAs, the undrafted rookie out of Western Colorado was sitting in the office of newly minted Chargers head coach Anthony Lynn. His mind was racing. But he had no idea what to say.

He knew he hadn't had the strongest performance, but not because of lack of effort on his part. Ekeler is a self-described gym rat. Growing up in rural Briggsdale, Colorado, he spent his summers pitching fences for his thenstepfather's fencing company from sunrise until sundown. Work ethic has never been an issue. He just wasn't getting reps.

"I wanted to get on the field and show I'm a great athlete. I can run, I can catch, I can tackle. I could do whatever you need me to do," Ekeler recalled recently from his home in Irvine. "And so, I remember going to my running back coach and asking, 'Hey, man, what do I need to do to get more reps?"

It's hard to imagine Ekeler being in that place, considering what he accomplished in his breakout 2019 season. His 92 receptions for 993 yards were behind only Carolina's Christian McCaffrey and his eight touchdown receptions topped all running backs and were the most in one season by an undrafted running back. He also added 557 yards and three touchdowns rushing.

On March 6, the tireless hard work -- ingrained in him from those miserable Colorado summers -- earned him a four-year, \$24.5 million contract extension, with \$15 million guaranteed.

But as one of six running backs in camp in 2017, Ekeler's reps were limited. He would get six or fewer on some days during an entire practice. The team's starting running back was getting almost all of them.

"Melvin Gordon was the No. 1 guy and [former running backs coach Alfredo Roberts] was like, 'I need to get him as many looks as he can get because he's our guy right now.' And that was a little discouraging because I didn't know that going in," Ekeler said.

As he sat in the spotless yet sparsely furnished kitchen of his new home -- which he moved into this spring just as the coronavirus pandemic halted everything, including furniture deliveries - the details from that spring and summer came back easily. For Ekeler, a relentless perfectionist, his disappointing performance was at the forefront.

"I didn't have a perfect camp by any means," he said. "I was making mistakes left and right. I was playing really slow just because I was thinking so much."

The realization of his place in the pecking order was sobering for Ekeler, but it didn't dissuade him. Minicamp and training camp were still ahead; then, there was a month and a half before the regular season began. He had time. He also had nothing to lose.

It's a lesson from Ekeler's journey: It never hurts to ask.

"So when it came to the end of camp," he said, "I was thinking, 'OK, I gave everything I could.' I wanted to make sure that I went and talked to my coaches to see what I needed to work on. I went straight to Coach Lynn. I had never talked to him before."

Ekeler was nervous. Sweaty and shook, with Lynn staring at him, Ekeler struggled to find the words to explain his intentions. Stumbling, he finally settled on: "I like the way you coach!" Even now, three years later, Ekeler can't help but look down, shake his head and laugh about that.

"And then I remember asking, "What do I have to do to make the team?" Ekeler said.

Lynn didn't waste any time, giving Ekeler a brief to-do list. "Protect the quarterback. Hang on to the ball. Go talk to Coach Stew."

Confused, but without losing that youthful, rookie optimism, Ekeler obliged.

"OK, well that doesn't really give me anything," he recalled thinking. "So hopefully I can get something from Coach Stew."

George Stewart, the Chargers' special teams coordinator, has been an NFL coach since 1989; he spent 17 years as a wide receivers coach for the San Francisco 49ers, Atlanta Falcons and Minnesota Vikings. But that isn't why Lynn sent Ekeler his way.

"They'll come to me, but he wasn't passing them off," Stewart said from his office in Costa Mesa. "He just knows that for a young player to have ability to make an impact early on the football team, [it] is through special teams."

Stewart remembers Ekeler's approach vividly.

"When I first saw him," he said, "I thought he was a ball boy coming up to ask me questions about the balls at practice.

"I know what it's like. I was an undrafted free agent coming to league in 1981 [as a guard from Arkansas]. I love my draft choices, but I'm always partial to those guys because it's like they don't get a fair shake sometimes."

The meeting lasted more than 40 minutes, with Stewart laying out in detail his vision for Ekeler that summer.

"He was telling me, 'I could see you on kickoffs, on punt, make sure you're doing this, you need to work on that." Ekeler said. "And so I was writing all this stuff down, and I told my running back coach, I said, 'Look, I'm making this team.' He chuckled and was like, 'Yeah, we got a lot of work to do."

"He was a pest," Stewart said, laughing. "I'm just being real. He wanted to make our team so bad. I heard the old saying, 'Hungry mouth always gets fed.' And he was the guy who had a hungry mouth."

Ekeler emerged from the Chargers' complex free from the nerves that had plagued him the entire afternoon. But as he walked, he read over the notes he made from those meetings: his to-do list. Suddenly, he felt lost.

"I had a little bit of an uneasy feeling," he said. "I understood that it was a long shot for me, but I was willing to do anything it took. I was all-in."

For the following weeks, Ekeler -- the gym rat, the pest -- proved it. He embraced special teams.

"I knew I needed to stand out somehow," Ekeler explained. "People were emphasizing how important special teams were for backups. And so, that caught my focus. I wasn't even on special teams. I was on scout-team special teams."

Word of Ekeler's physical abilities and on-field demeanor quickly began to catch on.

"He's making plays in the punt team and he's heckling people on kickoffs," Stewart recalled. "He's doing a great job returning kicks. I remember talking to Coach Lynn, and I'm saying, 'Coach, we have a guy here that's pretty doggone good. We can't block him. He's a little pest. You think I'm kidding, but this Austin Ekeler's going to make our football team."

At the end of summer 2017, back at Chargers Park in San Diego, the Chargers held their first official team meeting. Lynn took a moment to congratulate the players who made the team. He then singled out Ekeler, the undrafted rookie out of Western Colorado, and signaled for him to stand up.

After a long applause, Lynn looked at Ekeler, who still remembers exactly how his coach introduced him.

"Ekeler came to me and asked me how he could make the team," Lynn shared with the room. "And I didn't even know his name."

On July 28, Ekeler, sporting a powder-blue medical-grade face mask, walked into the Chargers' training facility with the self-assurance of someone who belongs, someone with \$15 million in the bank. The poise to approach coaches as an undrafted rookie, the anxiety and uncertainty that followed and, eventually, the clarity of what he needed to do all contributed to the growth and maturity of his character in only three seasons.

"Looking back, I feel like I did most of the right steps," Ekeler said. "Maybe I could have done something different here and there, but now I try to share that experience with all the young guys coming in. It's about trying to get yourself an opportunity to get on the field, to show coaches that they can trust you, that you can make plays."

"It was just one of those situations that he wanted to make a change for himself as a pro football player, wanted to have opportunities to make something happen," Stewart said. "And he didn't say, 'Running back.' He didn't say, 'I want to be a kicker.' He said, 'I want to play pro football."

Ekeler doesn't like to dwell on those impromptu meetings three years ago. But he looks back at that day fondly, knowing he made his intentions clear, and his intuition was right:

It never hurts to ask.

#### ALOHI GILMAN

## The Chargers' Alohi Gilman's tiny Hawaiian hometown is a football factory

By Daniel Popper The Athletic May 29, 2020

Close your eyes, take a deep breath and join me on a vacation to the north shore of Oahu. We are in the tiny coastal town of Laie. It's 83 degrees.

You are resting on the beach, feet buried in the glistening sand. You can hear the crash of the waves. The water is so clear you can see fish swimming and seaweed milling about. The sun magnifies the vibrant tropical colors around you. The Hawaiian breeze hits your face, and as it blows past you, you can feel, viscerally, your stress being carried along with it.

You sense an unavoidable connection to the island and to this town. You think you know it. The beauty creates that illusion.

But you have to travel inland to truly understand this place. You have to find a grass field with two goalposts and white hashmarks. And you have to see the children of this community — of Laie, a town with a population of 6,111 — running and training, throwing and catching, doing the one thing they were always destined to do.

Playing football.

This is where new Chargers safety Alohi Gilman, a sixth-round pick in last month's draft out of Notre Dame, was born and raised, down the street from his friend and mentor Manti Te'o, whom the Chargers drafted in the second round in 2013 also out of Notre Dame.

"Everybody would always ask me, when I tell them I'm from Hawaii, they would ask, 'Oh, do you surf?'" Te'o said. "But in our town, we grew up playing football."

Gilman is merely the latest example in what Te'o calls a "lineage of excellence in football" among the people of Laie. Utah linebacker Bradlee Anae, who is also from Laie and played at the same high school as Gilman, was also drafted last month in the fifth round by the Cowboys.

"It's not a big town," said Te'o, who played seven NFL seasons and is currently a free agent. "But there's a lot of talent in that little town."

Gilman and Anae are the sixth and seventh players from Laie to make it to the NFL since 2005, according to Pro football Reference. Dozens more have played Division I.

"It runs in the blood," Te'o said. "My grandfather played football. His father played football. Everybody just plays football. So when we're born, it's not like we're going to be baseball players. You're going to play ball."

"We take pride in our football," said Gilman, who is residing in Laie during quarantine. "Everyone out here, we don't really have much, but football is a way for us to escape. We're a culture of a lot of passion."

Gilman was introduced to the game through his father, Asai, a prominent football figure in Laie.

Asai Gilman, who played at Southern Utah, was one of the first people in Hawaii to organize football camps where college coaches could come and get looks at local players.

With his wife and Alohi's mother Keawe, Asai Gilman founded Edu-1st, a non-profit "committed to helping Hawaii's youth better prepare themselves for college and career success." They used the football camps, run by his DB Tech Academy training group, as a vehicle to create higher-education opportunities for the youth of Laie.

"They're one of those families that went out of their way to give a lot of student athletes in our area exposure with some of the camps they used to run back in the day," Te'o said.

"Alohi's father is one of those people who helped to add to the movement, add value and give us young kids a vision of what could be," Te'o added. "We all were told, 'You need to make it to college.' That was the main thing. You need to make it to college. We can't afford to pay for your college, so you're going to play football so that you can get a scholarship so you can go to college. That was the main goal. And his dad was one of those guys who went and sacrificed the things he needed to sacrifice so that he could give his kids the best opportunity and the best chances to go to college."

Alohi Gilman was at those camps, looking on initially because he is six years younger than Te'o.

"I was able to see, at a young age, college coaches coaching high school guys and how that whole dynamic worked," Gilman said.

These camps are simply a byproduct of a rich football culture, one with significant history.

Te'o believes there are two main factors that have allowed such a small town to produce so much talent.

"One is that the Church of Jesus Christ of Latterday Saints (the Mormon church) is huge in that town, so with that there is a family dynamic that is second to none," Te'o said. "The family dynamic that is built in that town is that anchor for that town. Everybody is family oriented. Everybody grows up knowing everybody. I know my neighbor. My auntie lives down the street. My other uncle lives two blocks over. So we all grew up that way, and we all are connected in that way."

"Two is who we call the kapunas," Te'o said. "The kapunas are the OGs. Those are those people that kind of blazed the trail for us."

Kapuna literally translates to "grandpa." But for the youngsters of Laie, it refers to those football players who achieved success before it was commonplace.

The patriarch of this group is Junior Ah You — or "Uncle Junior Ah You" as Te'o calls him. Ah You was born in American Samoa before moving to Hawaii and starring in football at Kahuku High, the public school where both Alohi Gilman and Anae played, and where Asai Gilman coached.

Ah You went on to play for Arizona State, leading the Sun Devils to a Peach Bowl victory in 1970 and a Fiesta Bowl victory in 1971. He then spent a decade in the CFL before finishing his professional career in the USFL.

"That is what makes Laie special," Te'o said. "The kapunas in our community."

"You have this melting pot of cultures and this religious background that kind of brings them altogether," he added. "And then you combine that with the natural abilities that come with being Polynesian and all of the standards and the protocol that comes with being Polynesian, and you mesh that into a huge pot. You get what everybody would consider a pretty good football player. You just stick a pigskin in their hand and teach them fundamentals, and they've already had that foundation of what it takes to play the game. You just have to the lead them."

Alohi Gilman is tasked with upholding this esteemed heritage.

"It means a lot," he said. "Being able to represent my community, represent who we are, not only on the field, but off the field. Being able to inspire the kids in my state and show that sense of pride of our community and where we're from and how we hold ourselves. Hopefully in this next step, I'll be able to inspire some more youth and represent this state to the best of my ability."

#### CHRIS HARRIS JR.

### Chargers happy to have former Broncos nemesis Chris Harris Jr. on their side

By Jeff Miller Los Angeles Times June 25, 2020

His team had trailed 24-0 at halftime, but now he was sprinting uncontested toward the end zone to cap a run of 35 unanswered points and the most unlikely of victories.

By the time Chris Harris Jr. scored, Philip Rivers could be seen in the background growling with anger about the exclamation-point interception he had just thrown.

"I remember at one point in that game he said something like, 'Go back to Arkansas,' " Harris recently recalled, laughing. "Philip had no idea where I was from."

Undrafted out of Kansas, Harris established himself in the NFL in that game. Eight years ago. On "Monday Night Football." In his second season. Against the Chargers, his new team in 2020.

He had shown himself to be a potential full-time starter the year before, as a rookie on a Denver team that was building toward making two Super Bowl appearances in three years.

But, on Oct. 15, 2012, in the Broncos' stirring 35-24 win at Qualcomm Stadium, Harris cemented his future with a pair of interceptions, the second of which ended the scoring in the final three minutes.

"That was the game that showed I should be a regular starter," Harris said. "It was a big game for everyone to see. I think it really proved I didn't have a fluke rookie year."

Entering the 2020 season, through the whims of free agency, Rivers is gone and Harris is a Charger as the team transitions into a new era.

This will be Harris' 10th year in the league, with the veteran cornerback expected to boost a secondary and a defense both forecast to be among the NFL's finest.

"I feel like he still has a lot in the tank," Chargers safety Derwin James said. "Adding him will allow the defense to be very multiple. ... His tape speaks for itself. There's a lot you can learn from a guy like that."

Harris, who just turned 31, was the catalyst behind Denver's "No-Fly Zone," which once dominated opposing passing games.

He is a four-time Pro Bowler and was named All-Pro after the 2016 season. He has won awards for his toughness and for his professionalism. He was the Broncos' Walter Payton Man of the Year nominee three years ago.

"I'm hungry. My mindset now is like I've got to reinvent myself, reprove everything."

With Harris, Denver was routinely a top-five defense against the pass until sliding to the middle the rankings the past two seasons. He can play outside and has lined up at safety but is considered a premiere slot corner.

"My story's not done," Harris said. "I've got a lot of goals I still want to accomplish, starting this year. I'm hungry. My mindset now is like I've got to reinvent myself, reprove everything. That gives me a lot of motivation."

Yes, Harris brings plenty to the Chargers, including the sort of perseverance that enabled him to become a star after being listed as a fourth-stringer for his first NFL exhibition game.

During his four years at Kansas, he went from playing on a team that won 12 games to one that won three. He endured a position switch and a coaching change and, while accumulating nearly 300 tackles, had only three interceptions.

In the 2011 draft, all 32 teams repeatedly passed on Harris — 254 draft selections and no phone call. He was deemed unfit while 53 other defensive backs were taken.

When the Broncos finally signed Harris, they gave him a three-year deal worth up to \$1.3 million but with only his \$2,000 signing bonus guaranteed. He used part of that bonus to treat himself to the newest PlayStation.

Five years ago, in a story for The Players' Tribune, Harris detailed the relentless motivation he gained from not being drafted, noting, "Every play is an opportunity to prove wrong everyone who did not recognize my talent."

He concluded the story by writing, "I know there is only one way to make sure that people never forget my name. Win the Super Bowl." Six months later, Denver beat Carolina in Super Bowl 50

"That was the goal, man," Harris said. "I actually had forgot about that story. But we had such a talented team that it was like, 'We gotta win it this year or we might not ever win it.' "

Harris also brings to the Chargers a notable nickname. He explained that it was his cousin who first called him "Strap." The Broncos were gathered in a tunnel before a game a few years ago when his cousin shouted the nickname from the stands nearby.

"It's like I'm strapping you in and locking you up," Harris said. "A couple cats heard him and from there everyone sort of picked up on it and it stuck."

At the urging of his wife, Leah, Harris has added to his "Strap" persona by occasionally incorporating a celebration where he mimics using a seat belt.

His wild ride in Denver, from undrafted to unparalleled, is over. Now Harris hopes to continue to roll as a reborn, incoming veteran.

"It's a new and uncomfortable situation," he said. "I was a Bronco for so long. I'm going somewhere new and doing something different. But when you're in uncomfortable situations, that's when you can get great growth."

#### CASEY HAYWARD JR.

### Casey Hayward Named AFC Defensive Player of the Week

Chargers Communications September 16, 2020

Los Angeles Chargers cornerback Casey Hayward Jr. today was named the AFC Defensive Player of the Week by the league office. Previously an AFC Defensive Player of the Month recipient, the weekly honor is the first of Hayward's career.

Hayward, voted a captain for the first time in his career, led by example on Sunday, finishing with 12 tackles (all solo) and a pair of passes defensed. The performance made him the first defensive back since at least 2000 to have more than 10 solo tackles and two passes defensed on Kickoff Weekend.

The Vanderbilt product broke up a would-be touchdown pass to A.J. Green in the third quarter and his last tackle prevented a touchdown with less than 20 seconds remaining, preserving Los Angeles' three-point victory. Hayward is 10th player acquired by General Manager Tom Telesco to win player of the week honors.

Los Angeles opens its new SoFi Stadium home on Sunday, Sept. 20, against the Kansas City Chiefs.

#### JUSTIN HERBERT

#### The Real-Life Diet of Chargers Quarterback Justin Herbert, Who Lives on Subway Sandwiches

By Emily Abbate GQ Magazine November 19, 2020

The 2-7 Los Angeles Chargers are not having an amazing season. That having been said, their rookie quarterback Justin Herbert is doing an impressive job under center. He's being touted as the front-runner for offensive rookie of the year, and if you've got him on your fantasy team, you're probably doing a little dance every Sunday. The issue seems to be on the other side of the ball—the Chargers are excelling at blowing leads. Still, the former Oregon Duck says he's just grateful to be doing what he loves every single day.

"I'm honored to be playing for a great organization," he says. "Every week is another opportunity to play the game and I'm ready to get after it." GQ caught up with him recently to chat about his diet, which involves lots of team-catered meals and a steady rotation of fast-food sub sandwiches.

GQ: When are you up in the morning?

Justin Herbert: The day starts out pretty early. I wake up at about 5 a.m., immediately brush my teeth and head out the door. I live about 15 to 20 minutes away from the facility, and I really look forward to the drive because it gives me a chance to just listen to music and unwind.

I can't eat very much in the morning. I kind of have a weak stomach, so maybe I'll reach for a Gatorade protein bar or two. I usually stick with the chocolate peanut butter flavor. We lift at 6 a.m. for about an hour, and then we'll have a couple of meetings. I usually have just the right amount of energy to get through all of this, and then at 9:00 or 10:00, I'll have two slices of bacon, three eggs over easy, and two slices of wheat toast.

Are you big on hydrating?

Definitely. I drink a lot of water throughout the day. Normally it's about five or six bottles. I try to drink at least one right when I wake up. I think hydration is really important, and we've done a good job of integrating that.

When you say "we've done a good job," who is the "we" that you mention?

Well, we have a team nutritionist, but I really just mean the team. We make it a point to drink plenty of water.

Have you ever worked one-on-one with anyone to chat about your nutrition?

When I was training prior to the draft, I used a couple of food services that catered meals and had prepackaged meals ready to go for the day. When I did that, I was focused on low-dairy, low carb diets. It was a lot of protein. Now, since we're in season, I try to maintain my weight, and in that process I need to kick up the carbs a little bit

What's for lunch?

We'll have whatever the team normally caters. So maybe it's a sandwich or it's rice and chicken—something along those lines. In the afternoon, I'll usually stop by the smoothie station that we have at the facility. In my smoothie, I put in strawberries, banana, mango, pineapple, Greek yogurt, and vanilla whey isolate protein powder.

So you're a fruit smoothie but a peanut butter chocolate protein bar guy?

I like to mix it up, you know?

And dinner?

At night after we get off, I normally just honestly stop at Subway. That's kind of what I've been living off for the past couple of weeks. Normally I'll get two sandwiches. One is a steak and cheese and then the other is the chicken bacon ranch, both on their Italian herbs and cheese bread. It's been working for me. It's a good thing to pick up on the way home.

When you're not grabbing Subway, what are some other things you may do for dinner?

If I have enough time, I'm definitely barbecuing. I've got a Traeger grill in my backyard and a bunch of Snake River Farms meats. Any time I get a chance to throw some of those on the grill, it's pretty great.

Do you have a sweet tooth?

I'm a big fan of mint chocolate chip ice cream and peanut butter cookies. But I've done a pretty good job over the past couple of months of staying away from that. Probably because I call it a night pretty soon after dinner, like at 8:10 or so. I get home at about 7:45. So I'll have dinner for like 15 or 20 minutes, and then it's always right around 8:10 that I turn the lights off.

That's pretty impressive.

I'm normally a night person and waking up early in the morning is not easy for me by any means. But it kind of comes with the job. It's something I have to do. So it's something that I've had to practice and it got easier over time. But it's still not easy at all.

### Chargers' Herbert attracts attention for new haircut

By Joe Reedy Associated Press November 18, 2020

COSTA MESA, Calif. (AP) — When Justin Herbert looks back at his rookie season with the Los Angeles Chargers, his biggest mistake might not be any of the interceptions or a fourth-quarter play he would like to have back. It could very well be allowing a strength and conditioning coach to cut his hair.

Herbert displayed a new haircut during his weekly availability Wednesday, shedding his wavy locks for a buzzcut. It didn't take long for the reviews to flow in on social media.

In a year in which Herbert hasn't made many missteps, the quarterback's new look attracted plenty of attention. Comments ranged from people posting their worst haircut pictures to how much younger it made the 22-year old Herbert look.

"I wasn't looking for anything fancy. I was just looking for someone to trim it down," he said.

Herbert said he isn't superstitious and it wasn't done in hopes of snapping the Chargers' three-game losing streak Sunday against the winless New York Jets. Instead, he said it was simply time after letting it grow for at least two years.

"It might look like I am doing it out of superstition, but honestly it was getting too long," he said.

Instead of opting for a barber, John Lott was at the clippers after Lott said he was pretty good at cutting hair.

One person who understood using Lott instead of a barber, especially with the league's strict COVID-19 protocols, is Jets coach Adam Gase.

"I know there's a lot of us that are a little shaggy right now," he said. "But, you know, you're doing what you got to do to push through this and kind of stay within the guidelines."

The Chargers are hoping that the haircut doesn't have a Samson-type effect on Herbert, who is one of the leading contenders for Offensive Rookie of the Year. He is the first rookie quarterback to throw for multiple touchdowns in six straight games and is averaging 291.6 yards passing per game, fifth in the league.

No one will complain though if Herbert can bounce back from Sunday's 29-21 loss at Miami, where he looked very much like a rookie. Herbert had his worst performance to date, going 20 for 32 for 187 yards with two touchdowns and an interception. It was the first time in eight starts that Herbert had passed for less than 250 yards.

If Herbert can throw for a touchdown on Sunday, he would tie George Ratterman as the fourth-fastest player to throw 20 TD passes in NFL history. Patrick Mahomes, Deshaun Watson and Kurt Warner did it in eight games.

The Jets defense is ranked 29th against the pass, but coordinator Gregg Williams likes bringing plenty of pressure packages. New York rushes five or more on 36.6% of its defensive snaps, which is eighth in the league.

Herbert and the Chargers offense struggled last week in recognizing when the Dolphins disguised coverages.

"We've got to be better at finding the check downs and being prepared," Herbert said. "We have to learn from it and get better having gone through it."

#### Killer handshake: How Chargers rookie Justin Herbert learned to cope with losing

By Shelley Smith ESPN.com November 18, 2020

COSTA MESA, Calif. -- Los Angeles Chargers rookie quarterback Justin Herbert was an 18-year-old freshman the year his college team, the Oregon Ducks, were en route to their worst season in 25 years. He would become the starter after the fifth game that season, but the team finished 4-8 and was left out of a bowl game for the first time in more than a decade.

The losses ate at him. In a big way.

"It was really hard on him," his father, Mark Herbert, said.

Oregon's offensive coordinator at the time, Marcus Arroyo, saw Justin's slumping body language and sulking and decided to take action.

"[Arroyo] said 'Come over here, let's talk and figure out how to work things out," Mark said.

And the killer handshake was born.

"I told Justin anytime he gets mad or down about something, to come over and shake my hand as hard as he can and let the anger out," Arroyo said.

Arroyo might have regretted those words at times. Justin has huge hands, his dad, Mark said. "And Coach Arroyo paid the price."

But the tactic worked. Justin was asked about the handshake but said he didn't remember it; although Arroyo still winces when he thinks about it. That Justin says he doesn't remember is a typical teenage move, according to his dad, who said. "You don't know what they remember and what they don't."

But being able to move on past the bad stuff was a huge lesson for Justin which he says has served him well, especially this year with the Chargers, who are 2-7 with all seven of losses coming by one score.

"It's remarkably similar to what he went through at Oregon," Mark said. "And it's the same with [Justin's] attitude and mindset. He believes with all his heart and soul, that we've got to figure this out together and we will."

Justin now has thrown for 2,333 yards with 19 touchdowns and six interceptions while completing 66.8% of his passes (201-for-301). He has become a favorite to win NFL Offensive Rookie of the Year. And he believes his team will get better, win some of these close games, and he will improve in the process.

The sky is not falling. But it's the seven losses that hurt.

He's trying not to think about them, to push forward, look ahead. There was a time when Justin would be "so pissed off in practice" Arroyo worried he would "throw a ball or punch a wall."

Marcus and his wife, Kelly, a psychologist, were quick to provide a family influence for Justin, helping him compartmentalize his on-field frustrations and channel them more constructively. It was just football, after all.

"Not life and death," Mark Herbert said.

"Family has always been important to [Justin]," Arroyo said. "The first time I met his grandfather, I went over to his house and had a beer."

## Rookie QBs were expected to struggle this year. Instead they're setting a record pace.

By Adam Kilgore Washington Post November 12, 2020

Some of the first plays Justin Herbert ran as a professional happened in his backyard. As the league conducted its spring remotely, the meticulous development of rookie quarterbacks required necessary improvisation. Los Angeles Chargers coaches would send him a script of plays and instruct him over video. Herbert would then walk through them outside his house, or maybe at a nearby park if he could find socially distant receivers.

"You have to find a way," Herbert said. "It wasn't easy for anyone. You have to find a way to get time with your guys to throw, get a way to run through the offense. It wasn't normal for anyone."

The 2020 NFL season, supposedly inhospitable to rookie quarterbacks with its irregular offseason and absence of preseason games as a result of the coronavirus pandemic, is staging perhaps the greatest season of rookie quarterbacking in NFL history. Joe Burrow, Tua Tagovailoa and Herbert — chosen first, fifth and sixth in April's draft — have collectively provided one of the year's most cheerful subplots and individually delivered optimism for the Cincinnati Bengals, Miami Dolphins and Chargers, franchises profoundly in need of hope.

Burrow has continued the remarkable ascent he began last year at LSU, announcing himself as a ready-made, top-shelf NFL quarterback. Herbert had to be rushed into his first start after a team doctor punctured starter Tyrod Taylor's lung with an ill-aimed painkilling injection, and he has responded with some of the most thrilling football anyone has played all season. In his second career start Sunday, Tagovailoa moved to 2-0 and outdueled Arizona's Kyler Murray in a 34-31 ode to the sport's future.

The trio has fortified the quarterback wave taking over the NFL, which includes consecutive MVPs who won the award in their second seasons. Their success may also preview another swell of quarterbacks to come.

"This class was a special class," Bengals offensive coordinator Brian Callahan said. "It's going to be talked about for a long time. I certainly don't think it's going to be the last one."

'The NFL game has adapted very well' For 2020 rookies, the limited offseason may have created an unexpected benefit. In normal times, quarterbacks would receive a playbook and start executing it at rookie minicamp. Their first time trying a new offense came immediately after learning it.

"You go from Install 1 to 'On the field in 30 minutes; let's see what you got,' " Bengals quarterbacks coach Dan Pitcher said.

This year, there was no rookie minicamp and no other in-person team activity until training camp. In the allowable time, coaches could install and explain the entire system, watch film of their own and even study the way defenses reacted to similar schemes of other teams. (The Bengals, Pitcher said, even started the process in the time they were permitted to spend with Burrow before the draft, once they decided on taking him.) When Burrow ran through plays on his own, he could text Callahan and Pitcher questions about concepts, such as why certain route combinations ran together. It slowed down the process of learning the offense.

"That urgency didn't exist," Callahan said. "We got to have long and in-depth discussions. ... I think these guys are all mentally ahead more than they would have been normally. ... You got to take your time with no pressure. I think that plays a large role. ... I think it was a unique quarterback class on top of it."

The NFL's new quarterback prototype? There isn't one.

Burrow is on pace for 4,544 passing yards, which would break Andrew Luck's rookie record of 4,374. His 67 percent completion rate would finish second all-time among rookies to Dak Prescott's 67.8 — unless you count Herbert, who this season has completed 67.3 percent of his passes.

Herbert started a week later than Burrow, but he has statistically been just as impressive. Herbert has thrown 17 touchdown passes, which will allow him to challenge the record of 27, set by Baker Mayfield in 2018. His quarterback rating sits at 104.7, a whisker behind Prescott's rookie record of 104.9. Herbert is on pace to throw for 4,599 yards, a handful more than Burrow, even accounting for starting one less game.

All three have played thrilling football without the crushing mistakes that are typical of rookie quarterbacks. Burrow and Herbert currently rank fourth and fifth all-time among rookie quarterbacks in interception percentage. Tagovailoa has not thrown a pick in his first 52 pass attempts.

All three have arrived during an explosion of young quarterbacking talent in the league. The perceived NFL quarterback crisis from the mid-2010s has been replaced by a glut. Patrick Mahomes and Lamar Jackson won MVP honors in their second seasons. Murray, another second-year quarterback, is on the periphery of contention for this year's award.

The NFL is benefiting from how the sport has changed at all levels. Youth league quarterbacks, once resigned to handing off out of the veer or I-formation, now start lining up in the shotgun in Pop Warner. Quarterbacks grow up passing constantly, including in year-round seven-on-seven leagues.

"The passing game preparedness of young quarterbacks is probably much better than it was 10 years ago or 15 years ago," Callahan said.

"These guys come up in the world of throwing the football. That's all they do. They watch all these mobile quarterbacks, and they emulate them. You see young guys who are trying to play like Lamar Jackson and Patrick Mahomes. You're going to see more guys come in ready to play. ... Throwing the football is not new for these guys."

Former Dolphins and Jets front-office executive Mike Tannenbaum, now an ESPN analyst, said: "They're coming into college with a much higher IQ, and they're playing earlier. The NFL game has adapted very well to that."

Marrying the coach to the quarterback'

During the offseason, Bengals coaches watched Burrow's film from his time at LSU. Their system shared fundamental similarities with that of the New Orleans Saints, which Burrow understood because his wunderkind offensive coordinator at LSU, Joe Brady, had come from an apprenticeship under Saints Coach Sean Payton. Callahan asked Burrow what plays and concepts he liked best in their playbook.

"How do we make this like Year 3 at LSU for you instead of Year 1 in the NFL for you?" Callahan asked.

Callahan is certain Chargers and Dolphins coaches have had similar conversations with Herbert and Tagovailoa. The mind-set represents a shift within the NFL that has contributed to early success for quarterbacks. For years, coaches insisted on cramming a quarterback into their system regardless of fit. Younger offensive coaches have grown more flexible in studying and incorporating concepts from college offenses.

Last year, Oklahoma Coach Lincoln Riley pointed out that, even as a rookie, Murray had played in a spread offense almost his entire life, back to his preteen years, which meant he had spent more time playing in Kliff Kingsbury's style of offense than most NFL quarterbacks had been playing in their coaches' systems.

"There's a lot of guys that are a lot more open to what the rest of football is doing," Callahan said.

The recent success of young quarterbacks may influence this year's draft. Clemson's Trevor Lawrence and Ohio State's Justin Fields have long been prized by NFL teams and may be the first two players chosen; their talent and intangibles would make them locks to be chosen early in any era.

But the diversity of styles among ascendant quarterbacks, and NFL coaches' willingness to adapt, has broadened the way front offices evaluate quarterbacks. Another tier of passers — North Dakota State's Trey Lance, BYU's Zach Wilson, Florida's Kyle Trask and possibly Alabama's Mac Jones — could move into the top half of the first round as teams search for not only a long-term franchise anchor but a quarterback capable of injecting immediate excitement.

"It's really marrying the coach to the quarterback, is what's important," Tannenbaum said. "Clearly the success these players are having, you're seeing what I think is really good coaching. It's about taking what you have and maximizing strengths and minimizing weaknesses."

'We gave the keys to him early'

The quarterbacks of this class are part of a trend, but they are extraordinary within it. As Callahan noted, all three entered the league as top-six picks with uncommon experience. Burrow spent five years in college and played 28 games at LSU, including a 15-0, Heisman Trophy-winning senior season. Herbert made 42 starts at Oregon, and Tagovailoa played in 32 games, starting 24.

Coaches talk about Burrow as though he is a football savant for the way he processes a play against a specific defense and how to take advantage of it.

"He has a supernatural sense of where everybody is on a football field," Callahan said.

Tagovailoa is making it easy to forget his mere presence is an accomplishment. Monday will mark the first anniversary of the catastrophic hip injury Tagovailoa suffered on his final collegiate play, which Tagovailoa said threatened his career. Chargers Coach Anthony Lynn studied and met with Tagovailoa during the draft process and came away convinced he would be a 10-year star, based on his instincts and leadership.

"He has a tremendous feel for the game," Dolphins offensive coordinator Chan Gailey said. "That allows him to see some things and do some things and throw the ball in some spots that other people might not do."

Callahan coached Herbert at the Senior Bowl before the draft. He left the week thinking, "This guy is going to be a really good player." Part of that belief came from Herbert being "wired the right way," Callahan said. Part of it came from the belief that his deep passing and play-action ability, which Oregon's offense rarely used, would translate to the NFL.

In another era, the rookie quarterbacks who are excelling now may have been on the bench. Those timelines are relics. In Cincinnati, the Bengals released longtime franchise pillar Andy Dalton, even though he seemed like an ideal mentor for a rookie, the kind of veteran who could hand over the reins. But the Bengals knew immediately that Burrow would be their Day 1 starter. They knew that, in today's NFL, quarterbacks no longer need to wait.

"We gave the keys to him early and kind of said, 'You're going to handle it,' " Callahan said. "We never once thought twice about it. We never once backed off how we wanted to play football. He's only reinforced that."

#### Justin Herbert's misinterpreted personality becomes Chargers' gain

By Gilbert Manzano Orange County Register October 31, 2020

Jana Prikryl, the director of general science at the University of Oregon, didn't realize she had helped Justin Herbert change his major until a peer advisor identified him with a scream.

"Oh, my God, that was Justin Herbert," Prikryl recalled hearing when the 6-foot-6 Oregon quarterback left the office.

Herbert, now a star quarterback for the Chargers, submitted his change-of-major form to switch from biology to general science. Herbert was the second future NFL quarterback that Prikryl had assisted. Marcus Mariota was a general science major at Oregon a few years before Herbert.

"Embarrassingly, I did not know that he was Justin Herbert," Prikryl said in a phone interview last week. "I knew we had Justin Herbert and I knew he was fantastic, but I didn't put the face to the name."

Prikryl shouldn't be embarrassed. Not many knew of Herbert before he became a star at Oregon and the latest NFL rookie sensation.

Even now, as more become familiar with the name, not many truly know Herbert. Although, there were many guesses about his personality in the lead up to the 2020 NFL Draft.

Herbert was described as an introvert, also known as a shy person, and few NFL teams want a shy quarterback. But that didn't stop the Chargers from selecting Herbert with the No. 6 overall pick in April's draft.

They were well aware of Herbert's physical gifts, just like the other 31 teams, but perhaps the Chargers dug deeper in getting to know Herbert as a person.

"I think a lot of introverts get labeled with that word shy, lack of leadership," Chargers coach Anthony Lynn said. "My son is an introvert, so I raised one. I know what the tags are, but you just look at how people respond to them. That's all you need to know."

The Chargers did their personality research on Herbert and are now getting rewarded for it with weekly touchdown passes from his rocket right arm

"Ultimately, this guy is just very talented," said Denver Broncos coach Vic Fangio, whose team hosts Herbert and the Chargers on Sunday. "Looks to me like he's made up of the right stuff to be a quarterback in the NFL, and fortunate for the Chargers) and unfortunate for us, I think they found their quarterback for the next 10 to 15 years."

Herbert has only started five games, but he's played so well that questions are now being asked. How did a quarterback who is enjoying a historic NFL start that rivals Patrick Mahomes and Dan Marino become available at No. 6 for the Chargers?

Why didn't the Washington Football Team take Herbert second overall and why didn't other quarterback-needy teams leapfrog the Chargers in the draft order to take him?

Many draft experts described Herbert as having all the physical tools, but somehow that wasn't enough to shake the introvert label that hung like a dark cloud.

Of course, it wasn't all because of Herbert's quiet demeanor, but it likely played a part in why teams were skeptical, and it goes to show that swagger isn't everything. Sometimes saying less means there's more of other leadership qualities.

Herbert won't say teams got it wrong by passing on him and making him the third quarterback selected – that's not his personality – but he did say the introvert tag was incorrect.

"I wouldn't say that's fairly accurate," Herbert said. "I think on the surface it might appear that way, but when I really get to know people and the team, I think a lot of the guys on the team would tell you differently."

Many draft experts and talking heads have said they got it wrong with Herbert, but the Chargers should thank them because all the personality speculation they provided before the draft became their gain.

Herbert celebrated his first NFL victory against the Jacksonville Jaguars last week by giving star wide receiver Keenan Allen an enthusiastic slap on the behind.

"Yes, sir!" Herbert shouted at Allen.

That doesn't sound like a shy quarterback.

Here's how family members, teammates and former professors described Herbert as a person and leader:

#### THE REAL HERBERT

College recruiters also got it wrong with Herbert.

Herbert was a three-star high school recruit with no Division I FBS scholarship offers heading into his senior year at Sheldon High in Eugene, Ore. Herbert was set on attending Montana State to play with his older brother, Mitchell, before Oregon made an offer.

"He did not go to (football) camps because he practiced with his high school team," said Mark Herbert, Justin's father. "When other guys were looking for exposure to go to colleges, Justin was practicing with the little kid down the street that he'd grown up with or another kid he played middle school football with or somebody else because that was going to be their team in the fall."

Justin Herbert has a reputation for not looking ahead. He prioritizes the present and enjoyed it by playing baseball, basketball and forming a fishing club in high school.

In college, it wasn't all about making it to the NFL. It was also about improving as a biology student. Herbert agreed to be a biology professor's assistant even though it took time away from football.

But helping the little kid down the street and having extracurricular activities didn't help Herbert in the college recruiting process and it was probably ignored by some NFL teams.

Multi-sport prep athletes have become a thing of the past. It's now about specializing in one sport and getting as much exposure as possible by participating in 7-on-7 tournaments, creating Youtube highlight videos and announcing every college offer received on Twitter.

You can't find Herbert on Twitter, although he does have an Instagram account.

"He didn't enroll early (at Oregon) because he wanted to play his senior year of baseball with his buddies," Mark Herbert said.

Justin Herbert stayed in one place before the NFL called, never leaving Oregon while the university's coaching staff changed twice in four years.

Mark Herbert recalled being asked by a local reporter if Herbert would consider transferring if he lost the quarterback job when Willie Taggart replaced Mark Helfrich as head coach in 2017.

"What are you talking about?" the older Herbert remembered asking. "I don't understand the line of question. What's Justin going to do? Get his degree in biology, he's gonna play football and he's gonna go to medical school or he's going to go to the NFL.

"I don't know what he's going to do, but he's not leaving. That's not what Justin does."

Justin Herbert also didn't leave when Mario Cristobal took over in 2018 and then stayed for his senior season, despite being projected as a first-round selection.

Sticking around for an extra year to play with friends gave pundits more time to analyze Herbert as armchair psychologists.

He wasn't viewed as the committed teammate who wanted to help win a Pac-12 championship. Instead, he was the quarterback who struggled against Arizona State and lacked the alpha-male personality to lead an NFL locker room.

But Herbert proved in high school and college that he doesn't run from adversity and makes it work with what he has. Those are the leadership traits that went unnoticed, and he's showing it again in the NFL by elevating undrafted players such as Jalen Guyton, Tyron Johnson and Donald Parham and doing it without his top offensive linemen, Bryan Bulaga and Trai Turner.

Herbert gets everyone involved and is not afraid to ask for advice. But all of that was lost during the lead up to the draft and it became the Herbert family's gain.

Mark and his wife, Holly, were rooting for their son to play for the Chargers. They have family ties to Southern California.

Justin Herbert's paternal grandfather, Roger, played football and ran track for Fullerton College before transferring to Oregon State. Herbert's maternal grandfather, Rich Schwab, grew up in San Diego before playing football at Oregon.

"We looked at (the draft order), 'Hey, Los Angeles all the way." Mark Herbert said. "Oh my goodness, travel-wise, and family-wise, teamwise ... a lot of things pointing to the Chargers."

Mark Herbert credited the grandfathers for Justin's professionalism and said his son got plenty of good qualities from his mother Holly.

"I'd say Justin is fiercely loyal and fiercely focused and dedicated and definitely gets that from her," Mark said.

Justin Herbert's love for science likely came from his father, who was a science and biology teacher for middle school and high school students.

#### HERBERT, THE COMEDIAN

Chargers defensive tackle Linval Joseph played four seasons with recently retired Giants quarterback Eli Manning. The two-time Super Bowl champion was also described as an introvert.

Joseph sees similarities between Manning and Herbert.

"I felt like there was two different types of Elis," Joseph said. "You have funny Eli and then you have 'get the job done' Eli. Two minutes in the quarter, fourth quarter, need this drive and he woke up, and when he woke up, he made those big throws, made those big plays, and I see that in Herbert. I really do.

"I feel like he's going to have a great career and once we put everything in order, he's going to be elite. He's going to be great."

Chargers rookie wide receiver K.J. Hill can attest to Herbert's comedic side. Hill explained why Herbert was shown in a scene of "Hard Knocks" doing a lengthy "whassup" from the popular Budweiser commercials.

"I told him you gotta say the 'whassup' in the huddle," Hill said. "I told him to say it in the huddle before he called a play or something like that. It was something silly like that. He was practicing basically before he did it to get my OK if it was good or not."

Herbert and Hill texted each other after being drafted by the Chargers and have become close friends

"Inside the locker room, (he's) making jokes, talking," Hill said about Herbert. "He has not been a quiet guy since I've been around him. We're always talking about anything and everything, so I feel like he got a great personality and great competitor side that I love about him, too."

Hill said he's a better "Call of Duty" player than Herbert, but he gave his quarterback the edge in golf.

"Justin likes to golf," Hill said. "I told him the only close thing I get to golf is Top Golf."

#### HERBERT, THE TUTOR

Mark Carrier, a professor at Oregon, was in need of a teacher's assistant for his Biology 212 course. Herbert was one of his best students, but Carrier assumed he didn't have time to teach the material to other students for the upcoming quarter.

"I figured no way a football player is going to have the time to do that, but in passing one day, I told him, 'Hey, you know if you weren't so busy being the quarterback of the football team I would definitely offer you this role," Carrier recalled.

Without hesitation, Herbert took the offer and assisted the class of about 200 students.

"It's a pretty interactive class time," Carrier said. "You can tell if people are going to hide what they know or help others along. Justin was the kind of guy who helped the people around him.

"It was clear to the people around him he understood the material more quickly than most.

He didn't struggle as much as people tend to do. It's a very challenging course. He was very helpful to the people around him."

At the time, it wasn't certain that Herbert would be a top NFL draft pick. Carrier said Herbert expressed interest in a career in medicine or becoming a researcher.

"I was just really interested with how everything worked out (in biology) and science and kinda how your body processes things and kinda explaining the natural phenomena that happened around us," Herbert said.

Biology sounds as complex as breaking down NFL defenses. Herbert being able to grasp intricate material at a fast pace while also teaching it is perhaps another leadership sign (and an indicator of future success) that went unnoticed.

"That might be a reach, but it's a good analogy," Herbert said about comparing football to biology. "Having a good understanding of defenses, coverages and things like that. It definitely helps."

Herbert said his top passion has always been football. He'd said he would likely be a coach right now if he wasn't an NFL quarterback.

"Hopefully I'd be coaching the game or somewhere involved in the game," Herbert said. "I just love football too much to not be around it."

That's the real Justin Herbert. Passionate about football, but with other interests. Not the loudest, but a quiet genius with an occasional comedic side

"I think he's more outgoing than what people give him credit for, but that's OK," Lynn said.

The Chargers said that's OK to Herbert's personality and now, as Fangio mused, they stand to reap the rewards for years to come.

#### What do Chargers have in Justin Herbert? QB testing his risk vs. reward limits

By Jeff Miller Los Angeles Times October 18, 2020

The Chargers had 14 seasons of Philip Rivers' on-field bravado, 235 consecutive starts by a quarterback who rarely saw a throwing window too small andeagerly accepted any risk for whatever reward.

After four starts, what do they have in Justin Herbert?

"I think it's too early to decide that," Herbert said. "Obviously, I'd love to complete every pass that I throw. But it's not going to happen. I'm going to make mistakes."

Rivers never shied from taking chances when he saw opportunity. He often shrugged off interceptions, particularly those thrown in desperation late in first halves or at the end of games.

That attitude, buttressed by his unending belief in his right arm, shaped Rivers into the quarterback that he was with the Chargers — a playmaker who also could make crushing mistakes.

The style clashed with the preferences of coach Anthony Lynn, who preaches, above all else, limiting turnovers. The Chargers have dropped their past nine games when losing the turnover battle

"I think I should always be alert and prepared to take care of the football ... make smart decisions," Herbert said. "It should never feel easy or anything like that out there."

Just before the two-minute warning in the second quarter Monday, Herbert was faced with weighing the risk against a potential reward he spied deep down the middle of the field.

On third and 12 from the Chargers' 16-yard line, he scrambled from pressure to the left sideline and, rather than step out of bounds, fired toward a well-covered Jalen Guyton.

The one thing the Chargers didn't need at that point was a turnover to set up New Orleans with a short field. A fumble near the end of the first half already cost them a game-changing touchdown in Week 4 at Tampa Bay.

This time, Herbert threw long enough that the ball sailed over the head of Guyton and the two Saints defenders and fell to the turf just beyond midfield

The Chargers then punted but gave up a 14-yard return, and New Orleans took over at its 49 anyway. Eight plays later, the Saints scored to cut a 17-point deficit to 10 entering halftime.

So Herbert avoided giving away the ball, but the Chargers still couldn't avoid giving up another crucial last-second score.

"I gave him a chance to go make a play," Herbert said. "Yeah, I could have made a better ball. But that's a decision I stuck with. ... Yeah, I could have been more cautious. But I really believe in that guy."

Entering Week 6, Herbert was ninth in the NFL in passer rating at 107.1, just two-tenths of a point behind Patrick Mahomes.

Only Dak Prescott (sidelined for season), Aaron Rodgers and Derek Carr had more completions for 40 or more yards, confirmation that Herbert possesses the ability for the quick strike.

He has an interception rate of 2.1%, which ranked 17th out of the 32 quarterbacks with enough attempts to qualify.

In four years at Oregon, Herbert hardly was reckless. He was picked off 23 times in 1,293 attempts (1.8%). He never had more than eight interceptions in a season or two in a game.

History suggests he'll take care of the ball over attempting to squeeze passes into areas where overriding danger lurks.

But, ultimately, Herbert's precision won't just involve keeping the ball out of the hands of defenders. He'll also need to fine-tune his game to meet what the NFL requires of quarterbacks trying to take over franchises — an exactness he lacked on the final two plays Monday.

Facing third and seven, Herbert missed an open K.J. Hill, throwing well behind the rookie wide receiver on a play that would have gained at least 12 yards.

Herbert then connected with Mike Williams, but his pass was right on Williams rather than slightly ahead of him. Lynn said better ball placement would have secured a first down. Instead, Williams was stopped inches short.

"We did some great things and we did some notso-great things," Herbert said, speaking of the offense in general. "It's all about fixing those notso-great things."

For the third time in his four games, Herbert won a rookie of the week honor Friday. So he's 3-1 in personal recognition but 0-4 in the NFL standings.

He has struggled for wins before. During his freshman year at Oregon, Herbert lost four of his first five starts. By the end of his senior season, the Ducks were going 12-2 and winning the Rose Bowl.

"That freshman year was tough," Herbert recalled. "People kind of splintered off. But, over the course of the years, we stuck together. ... That's what it's all about, sticking together and riding with your guys."

The Chargers are riding with Herbert, both the team and the player still figuring what they have in one another.

#### Chargers' Justin Herbert learning he can't let the perils of running in the NFL slide

By Sam Farmer Los Angeles Times October 15, 2020

Justin Herbert, with his smooth throwing motion and surgical precision, has proven he's already a top-notch NFL passer.

Now, the 6-foot-6 Chargers rookie needs to work on his going-to-the-ground game.

He took off running in his first career game and clobbered Kansas City linebacker Damien Wilson when they collided near the sideline. Whereas Herbert nonchalantly popped to his feet, Wilson appeared knocked out cold.

Two weeks later, Herbert tore off a five-yard run against Tampa Bay and lowered his shoulder on Buccaneers safety Jordan Whitehead. This time, the defensive player got the better of the crash, as Herbert needed a few moments with his hands on his knees to compose himself. Whitehead was flagged for unnecessary roughness.

"Feet-first sliding is probably the best option I should go with," Herbert conceded later. "I grew up playing baseball so I feel like I'm pretty comfortable with sliding. It's a little tough on the grass, your cleats get stuck a little bit, but it's definitely something I've been practicing. Moving forward, I'll be better about it."

Chargers coach Anthony Lynn hopes so. He could be forgiven for watching replays of those collisions through his fingers while covering his eyes.

"Bad coaching by me right there, bad coaching," Lynn said. "I don't want him taking hits like that, like he did from the Chiefs. ... I want him to get down. I don't want him to take those hits in the National Football League."

Theoretically, Herbert could look across town for pointers from another young quarterback. The Rams' Jared Goff, the son of a former Major League Baseball player, has had sliding issues of his own.

In the two years since the NFL made a rule change — stipulating a quarterback doesn't have to slide feet first to be considered giving himself up, and instead is afforded the same defenseless-player protections when he dives forward — Goff has found himself getting "caught in between sometimes."

"I'm used to going feet first, and I have my whole career," Goff said. "And then in the last year or two, I want to go head first. I don't want to lose those three yards. But at the same time, you're kind of trying to figure out where your momentum is."

His father, Jerry Goff, who played catcher in the majors for six years, wishes his son would hit the deck more often, yet understands why he doesn't always do so.

"Do I encourage him to slide? Yeah, 100%," the elder Goff said. "But there are times, like he did in the playoffs against Dallas, and a few times in college, where you've just got to deal with it and go get that first down. You're not going to slide short in that situation. But I would say 90% or more, you're just going to slide and play the next down."

The dilemma is older than Red Grange. Should a quarterback risk injury by fighting for that extra yard, either by dropping a shoulder and delivering a blow, or by diving forward as a human missile?

Or should he sacrifice that extra yard or two and safely slide feet first?

"We've got to coach these quarterbacks out of the macho-man approach," said Hall of Fame personnel executive Bill Polian, who thinks all NFL teams should build sliding pits at their facilities to teach quarterbacks. "Playoffs are one thing; that's a different cat altogether. But in terms of the regular season, never lower your shoulder. Don't take those kinds of blows. The rule is there to protect you: Go slide."

Sometimes, even sliding feet first is unsafe. Last Saturday, Clemson quarterback Trevor Lawrence, the overwhelming favorite to go No. 1 in next spring's NFL draft, took a shot to the helmet from University of Miami safety Amari Carter while sliding. Officials ejected Carter for targeting.

In 2006, Kansas City quarterback Trent Green absorbed a brutal hit to the head from Cincinnati defensive end Robert Geathers while sliding feet first. Green suffered a serious concussion and the replay reverberated throughout the league.

"I remember being like, 'Yeah, see? I don't want that to happen. I would rather dive head first, I'm in control of my head,'" recalled former Seattle Seahawks quarterback Matt Hasselbeck, who took a ribbing from his coaches about his aversion to sliding. "I sort of remember being made fun of by Mike Holmgren and Jim Zorn about how I didn't slide, like I couldn't slide."

So Zorn, the former Seahawks quarterback who later coached the position for the team, unfurled a Slip 'n Slide at practice in hopes of teaching his passers how to avoid big hits by gracefully going to the ground. He even brought in Seattle Mariners first baseman John Olerud as a sliding tutor

"The thing was, we knew how to slide," Hasselbeck said. "It wasn't like we didn't know. We just preferred to dive."

According to NFL rules, a defender must pull up when a runner gives himself up with a feet-first slide. If a defender already has committed himself and makes unavoidable contact with the sliding runner, it is not a foul unless the defender makes forcible contact to the head or neck area of the runner with the helmet, shoulder or forearm, or commits some other act that is unnecessarily rough.

But the runner bears the responsibility of starting his slide with ample time for the defender to pull up and avoid the hit.

"Pursuing a guy, I would give him the benefit of the doubt that he was going to slide," former Rams defensive tackle D'Marco Farr said. "But you'd better start that slide within two or three steps of me. Make it obvious. If not, I'm going to treat you as a runner that's attacking my goal line, which means I'm going to try to knock your teeth out."

The notion of sliding never appealed to Hall of Fame quarterback Steve Young, but not because he sought those extra yards at all costs. He just didn't feel that sliding provided him enough protection.

"My own philosophy was sliding was a nightmare," Young said. "Sliding is saying, 'Just hit me in the face.' I always thought it was much safer to go forward, find a soft spot forward."

What's more, Young said, officials routinely get the placement of the ball wrong when a player slides feet first.

"Inevitably, the referee gives you a spot farther back than you thought it would be, or than it should be," he said. "It's a weird thing. I don't know what sliding does that creates this image that the ball's downed earlier than it was.

"I always thought I got a better spot when I was going forward. It's like an optical illusion for them. When I slid, nine times out of 10 I'd turn around and say, 'Where are you marking that? That's not right.""

Not surprisingly, some of the quarterbacks who had the option of playing pro baseball — notably Seattle's Russell Wilson and Arizona's Kyler Murray — are the most graceful sliders.

"I think playing multiple sports is a very big thing in terms of getting those extra yards, also being smart, getting down," Wilson, selected in two different MLB drafts, told reporters in 2017. "The ability to quickly slide, too. When you hit a ball in the gap, you've got to get to second base and get there fast. You've got to know where to slide, how to get around the tag, and everything else.

"I don't really like sliding head first, never did when I was playing baseball. But sometimes it's necessary. ... You've got to be smart in how you do it "

Not everyone is a pretty slider. Peyton Manning got an earful from his Denver teammates in 2012 when he clomped downfield against Carolina, then executed a hideous slide — think Evel Knievel at Caesars Palace — that excavated a sizeable divot when his left knee brace burrowed into the turf.

"It's not even worth explaining what happened," Manning told reporters at the time. "It looked bad, and the fact that my knee brace got caught, nobody wants to hear that. It is what it is, as they say, and it's right there on film. I'm very aware that it's fair game for criticism and ridicule."

In those hold-your-breath bashes of bodies, it's frequently the quarterback who comes away staggering. There's a reason for that.

"Justin Herbert does no tackling. None," Young said. "And then he's running into people where that's all they do is tackle.

"I used to see smaller guys in the defensive backfield, and I was like, 'OK, I can take that guy on.' But you've got to remember, even those guys, that's all they do is tackle."

When and whether a quarterback should slide often depends on where you're standing, as in, which sideline.

"When it's your own guy, you want him to get down," Farr said. "When Kurt Warner scrambled, I'd be the first one yelling, 'Get down!' And I would tell him, 'Your body doesn't belong to you, it belongs to us.' If he gets tagged, it affects us all "

Young's philosophy: Your most important play is your next one.

"Risks just to show your manhood don't help you get to the next play," he said. "The truth is, if you've still got the ball in your hand, there's been a general failure anyway. Don't compound it by trying to run over somebody to impress someone."

After Herbert's debut, while the Chargers and Chiefs were mingling on the field, Kansas City's Patrick Mahomes offered him some words of advice: "Protect yourself on some of those runs."

Sometimes, staying up requires getting down.

#### Reel talk: Chargers rookie Justin Herbert quietly goes about business, unless it's fishing

By Shelley Smith ESPN.com October 12, 2020

COSTA MESA, Calif. -- By now, it's fairly clear what Los Angeles Chargers rookie quarterback Justin Herbert can do with a football. If you want to see him smile, ask him to launch it 70 yards into the waiting hands of a teammate in the end zone or sling a slant to a guy crossing the field.

But if you want to see Herbert beam -- really beam -- have him cast a line in the ocean and reel in a 22-inch halibut. Then he's just like a little kid, with a grin from ear to ear. He's certainly happy about the touchdown pass, but he's downright giddy when it comes to the halibut.

Herbert was named the Chargers' permanent starter on Thursday after impressing coach Anthony Lynn with his poise, quick thinking and production (77-of-107 passing for 931 yards, five touchdowns, three interceptions) through his first three games. Lynn also likes Herbert's patience, something he learned by throwing line after line into the pond behind Albertsons on Coburg Road in his hometown of Eugene, Oregon.

It was so much a part of Herbert's happiness routine that he formed a fishing club at his high school along with a former teammate, Ryan Phillips, whose father, Les, was one of the football coaches.

Herbert played three sports, "but people were kind of more interested in the fishing club than anything else," Les told the Daily Emerald, the University of Oregon's student newspaper, in 2016. They even made T-shirts.

Before the country shut down in March because of the coronavirus pandemic, former adversary Michael Pittman Jr. (who played for USC and is now a wide receiver with the Indianapolis Colts) and his girlfriend, Kianna Galli, took Herbert to the Huntington Beach Pier in Huntington Beach, California, where they spent an hour hooking bait while Galli filmed their YouTube TV show.

Chargers tight end Hunter Henry hasn't heard the quiet Herbert discuss his fishing prowess, though noted that "he's always got some sort of fishing glove on."

He had a "Toes to the Nose" hat -- a Laguna Beach surfer favorite -- on in February as Pittman tried to play his role as the sophisticated Cali kid to Herbert's more reserved persona. At one point he badgered the chit-chat-challenged Herbert with questions as unknowing fishermen cast lines in between guys who would go on to be the No. 6 and No. 34 picks, respectively, in the 2020 NFL draft.

"So Justin," Pittman said in his not-so-shy outside voice, "how was it winning that ROSE BOWL?"

Silence.

Pittman: "You know the Rose Bowl? When you guys beat Wisconsin, like a month ago?"

Silence.

Pittman: "And then you went to the Senior Bowl and had the MVP honors?"

Silence

Pittman: "Top-10 draft pick?"

Herbert: "WILL YOU SHUT UP?"

Pittman: "Yes, yes sir."

As loud and chatty as Pittman can be (they were taping for his YouTube channel, Michael and Kianna, which now has more than 296,000 followers) Herbert is the nearly the exact opposite -- at least in public -- and always makes sure to say the right thing

"Over the past couple of months," he said a few weeks ago, "I've come to realize that there's nothing else that I'd rather be doing. Playing football for the Chargers is something that I've dreamed about. If I go out there and do everything right, study and work hard, good things will happen."

It's part of the way he was raised, the middle child of three boys, one of whom is in school to become a doctor, the other a tight end at Oregon. They are sons of a former athlete and grandsons of another Duck.

They live a stone's throw from Autzen Stadium, where they went to as many Ducks games as possible growing up, marveling at quarterbacks such as Joey Harrington and Marcus Mariota.

Herbert was a 4.01 biology major and a teaching assistant for one of the toughest biology classes -- Bio 212, organisms -- and came back to school his senior year to finish what he set out to do when he was named the starting quarterback as a freshman in 2016: win a Rose Bowl and avenge a 4-8 freshman season.

But Herbert has never been one for small talk. Yes, he's a rookie, and rookies have to be wary. Whenever Herbert talks to the media these days, it's always honest and with a deference most aren't used to.

Herbert is already beloved in Los Angeles and by a fan base starving for a star, a process that started earlier than almost everyone expected.

Herbert was the backup quarterback in Week 1 and was expected to fill that role again in Week 2 as the Chargers prepared for their SoFi Stadium opener against the defending Super Bowl champion Kansas City Chiefs.

Suddenly, starter Tyrod Taylor was the victim of a pregame "blind" injection, causing his lung to collapse, and Herbert was thrown into the starting spotlight. It was so sudden that Lynn didn't know about Taylor's injury until after the coin flip. Herbert's mother, Holly, missed the first few plays because she was sure that her son wasn't going to see action.

Herbert barely blinked, leading the Chargers to a touchdown on his first NFL drive (which he ran in) and throwing for 311 yards and another score as L.A. took the Chiefs to overtime.

He got stronger the next week, nearly leading a come-from-behind victory over the Carolina Panthers with a final play he says "they practice every day," the hook-and-ladder that Austin Ekeler wasn't able to secure from Keenan Allen.

He improved even more in Week 4, staking his team to a 24-7 first-half lead against the Tampa Bay Buccaneers and Tom Brady. Herbert went 20-for-25 for 290 yards and three touchdown passes against the Bucs -- including 53- and 7-yarders, respectively -- before throwing a late interception to Carlton Davis as he was trying to lead the Chargers to a game-tying score.

"Despite the loss it was an awesome experience," Herbert said. "Just to be out there playing in Tampa Bay alongside my teammates, it doesn't get any better than that. Yeah, we lost, but we're going to learn from it, and I know I'm going to get better from it."

And now it's on to New Orleans to face another legend, the Saints' Drew Brees, on Monday Night Football.

Maybe the Chargers will get over the hump this time and get Herbert his first NFL win as a starter. Just don't ask him to talk too much about it

But he did speak up after catching the halibut with Pittman, the biggest of the day.

"Gonna need some help with this one," he said to Pittman as he lay the fish on the sand.

Not that Herbert is a weakling -- just the opposite. But halibut have teeth. That's all he needs -teeth chomping into his million-dollar fingers.

That wouldn't be good at all.

## Is Justin Herbert the next Philip Rivers for Chargers? 'He doesn't play like a rookie'

By Jeff Miller Los Angeles Times September 8, 2020

He was asked about the Chargers' new offense this season, an offense that is expected to be more ground-bound.

Defensive end Joey Bosa did not hesitate before launching into an answer that offered a counterpoint.

"Who knows?" he said. "Maybe Herbert's going to be an absolute beast out there, throwing dimes left and right, and we could end up relying on his arm more and more throughout the year."

At this point, Bosa was reminded that Justin Herbert isn't the Chargers' current starting quarterback.

The NFL's highest-paid defensive player of all time then went on the offensive, apologizing to Tyrod Taylor and trying to laugh off a funny yet awkward moment.

Here was a normally charging defensive end, a celebrated pass-rushing machine, suddenly backpedaling like a frantic free safety.

That's where the Chargers stand at football's most important position as the 2020 season opener approaches.

They are in full transition, from one franchise icon in Philip Rivers to potentially their next franchise icon in Herbert.

In between is Taylor, a 10th-year veteran who backed up Rivers last season and will be given the chance to lead a team many observers project as a playoff contender.

If Taylor succeeds and the Chargers win, Herbert might not play a meaningful snap all season. If Taylor and the Chargers fail, Herbert and the franchise's future could arrive sooner than scheduled.

"We're trying to develop a quarterback, but a lot of these young guys are trying to develop," coach Anthony Lynn said. "Yes, we want to win at the same time. I understand that we can't rush this process.

"It's going to come to Justin. He's an extremely hard-working young man. I like where he's at right now with his development. ... If he continues this way, then he's going to be just fine."

In April, Herbert was the sixth overall pick in the NFL draft, a lofty position that brought with it a guaranteed \$26.5-million investment and all the expectations attached to that sort of dollar figure. Soon after, he was so eager to begin his professional career that Herbert drove from his family's home in Oregon to Orange County to work with a local quarterback coach during a pandemic that, at times, threatened to shut down all of society.

He traveled a great distance to work on many things, not the least of which was something as basic as the football itself: receiving a snap from center

In four years at Oregon, Herbert threw 1,293 passes. Every one of them originated from the shotgun formation.

Of the first 10 snaps in Herbert's first practice of his first NFL training camp, eight came from under center. Each exchange was flawless.

"He has surpassed my expectations in fundamentally acclimating to the pro game," Chargers quarterbacks coach Pep Hamilton said. "He did an excellent job over the summer of working on things that would be expected once he got here."

In college, Herbert was known for his strong arm and fleet feet. At 6 feet 6 and 236 pounds, he is one inch taller and a few pounds lighter than Cam Newton, a quarterback so large that former NFL defensive tackle Gerald McCoy once said Newton should be ruled illegal for the position.

Appearance-wise, Hamilton said Herbert reminds him of Vinny Testaverde, who is 6-5 and spent two decades as an NFL quarterback. As with Testaverde, Herbert possesses what Hamilton called "a very efficient throwing process."

"You hardly ever see Justin throw a ball that's not a tight spiral," Hamilton said. "He has the ability to attack the entire field with the arm talent that he has."

That talent will be on display at some point for Chargers fans, though no one can be certain when that point will arrive.

Rivers sat for two years before he started. Patrick Mahomes started one game as a rookie. Dak Prescott, Carson Wentz, Russell Wilson and Matt Ryan all started from the first snaps of their first seasons.

Herbert had his moments during his initial NFL training camp, hitting tight end Stephen Anderson on a streaking seam route one day and another day zipping a ball to fellow rookie Joe Reed through the slightest of windows.

"He does a heck of a job of staying in the pocket when the pressure's coming," offensive coordinator Shane Steichen said. "He hasn't flinched yet. So that's a big sign of success down the road as he continues to grow in the system and in this league."

Said defensive coordinator Gus Bradley, "He doesn't play like a rookie quarterback."

Oftentimes after practice, Herbert and fellow backup Easton Stick would remain on the field, tossing passes into nets and attempting to perfect their footwork.

These sorts of quiet moments are a long way from Sunday afternoons at SoFi Stadium but also necessary steps to get there.

For now, it's Taylor starting and Herbert waiting in a Chargers quarterback room where the present and the future must coexist.

"It's all love," Taylor said. "We're on the same team. We're trying to accomplish the same goal ... just natural competition and everyone bringing their best game. That's good for our room, good for our offense and good for our team."

### Justin Herbert Finding Guidance in A Familiar Face

By Hayley Elwood Chargers.com August 27, 2020

Being a rookie in 2020 is virtually – no pun intended – uncharted territory.

Whereas training camp would usually be a checked box in their offseason program schedule, it's become the first time they've gotten to take the field as members of their newest team.

For Justin Herbert, despite having no OTAs or minicamp, he did get an opportunity to work out with some of his teammates before camp began. But in order to further his development, he also turned to someone who came before him for advice on being a pro.

That person Herbert named was former Chargers and Oregon QB, Kellen Clemens.

"One of the guys that I actually ended up talking with was Kellen Clemens who played here a couple years ago," Herbert said. "He's one of those Oregon guys that has been so helpful and is a mentor of mine and I've really looked up to him. He had some great things to offer, a bunch of advice to give, so it was really good to speak with him."

As for that advice?

"He told me your career is never going to be always uphill," Herbert reflected. "There are going to be ups and downs and at the end of the day, you need to get better. You're going to make mistakes along the way. It's not about how high it gets or how low it gets. It's always about climbing back up and doing better the next day, and never letting your past mistakes affect your future. So he really helped me with that."

As a Duck alum and Oregon native and resident, Clemens had a front row seat to Herbert's college career. Back in the spring, he discussed what the Bolts were getting in the player now donning No. 10.

"I'm excited for the Chargers because I think they're getting a really good, solid player," Clemens said. "Obviously, he's got the size, he's got the athleticism. He's obviously smart enough when you look at his GPA. I'm excited for the Chargers because I think he's going to be a good fit

"(Herbert) just does it the right way. You're never going to read his name in the papers for something like (if he) was out at 2:00 a.m. or in the wrong place at the wrong time. You're not going to do that with him. I've got a 10-year-old son, and when he starts to ask me, 'Dad, is this guy a good role model?' I'm trying to steer him in the direction of guys he can emulate both on the field and off the field. Justin was just one of those guys. You watch him in an interview, he's wellspoken. I still am in touch with people at the university and you ask (questions like,) what type of guy he is, is he a good leader? Is he a good teammate? How is he in the community? And Justin was unanimous and checked all the boxes of all of those (questions.)"

Herbert's taken the advice Clemens gave him to heart

With camp now in full swing, he discussed the biggest thing he's learned so far and how it's a lesson he'll keep with him as his career progresses.

"Being a good quarterback does not come down to every single little play," Herbert said. "It's much bigger than that. It's always about putting your team in a position to win. You might throw an incompletion, you might throw an interception, but it's always about coming back on the next one and putting your team back in a position and making up for it and never getting down on a bad play or negative play. But it's always about limiting those and refocusing."

## Johnny Unitas, Dan Fouts and Justin Herbert's Chargers destiny

By Daniel Popper The Athletic August 3, 2020

In the summer of 1973, Dan Fouts was a wideeyed 22-year-old rookie quarterback embarking on what would become a Hall of Fame career.

Earlier that year, the San Diego Chargers drafted Fouts out of Oregon in the third round, 64th overall. He joined a roster that included a 40-year-old Johnny Unitas, who, at that juncture, was unquestionably the greatest quarterback ever. The Chargers traded for Unitas after he spent the first 17 years of his career with the Baltimore Colts, for whom he threw for 39,768 yards and won three titles, including Super Bowl V

Unitas was well past his prime in 1973. But his quarterbacking knowledge was virtually unparalleled.

And that year, Fouts found himself at a bar with Unitas, and the two chatted about football over beers.

"Just a lot of nuances of playing the position," Fouts recalled of that drinking session with Unitas in an interview with The Athletic. "About reading coverages and getting a pre-snap read. It's like in a poker game where you're looking for a tell, and you find the tell through your film study and your scouting reports, and then by watching a guy and what you might know about his background. All of that goes into where you're going to throw the damn ball."

Unitas spilled the secrets. Fouts soaked them up. He still remembers that evening nearly 50 years later.

"I had to buy a lot of beer," Fouts quipped. "But it was fun. I learned a lot."

Now Fouts is anxious to pay those lessons forward to the new face of the Chargers — a wide-eyed 22-year-old rookie quarterback, drafted out of Oregon, now ready to embark on his own NFL career.

Yes, that would be Justin Herbert.

Fouts had planned to be a part of the broadcast team for the Chargers' preseason games, but those have been canceled because of the pandemic. Fouts laments the missed time. He wants to do for Herbert what Unitas did for him, and to be the through-line from one of the game's most iconic players to the future of the organization he represented so admirably for 15 seasons.

"I was hoping to spend a lot of time with him. But that's all gone," Fouts said of Herbert. "I missed out there, and I feel bad about that, because there's a lot I want to share with him about just playing the position."

Publicly, the organization has branded 2020 as A New Era Of Chargers Football. And to some degree, that rings true. Philip Rivers, the team's starting quarterback for the past 14 seasons — and a player just as synonymous with the Chargers as Fouts — is gone, having signed with the Colts as a free agent. The Chargers are moving into a new stadium, finally cementing their transition from San Diego to Los Angeles. And now here is Herbert, with his flowing golden locks and West Coast vibes, to carry the Chargers into this self-proclaimed new era.

And yet the ties to the past are undeniable. The young man tasked with starting this next chapter in franchise history is inseparable from that history, so much so that Herbert, in many ways, has always been destined to be in this spot, with this franchise, writing this future.

Fouts was close friends with Herbert's grandfather, Rich Schwab, an Oregon legend who played receiver for the Ducks in the early 1960s. Schwab died unexpectedly in January 2018.

"Just a fucking great guy," Fouts said of Herbert's grandfather. "You say the word 'Schwabby' around Oregon, everybody knows who you're talking about."

So Fouts always had an eye on Herbert, even if he didn't officially meet him until a "couple years ago" when Herbert was at Oregon.

"Just watching Justin through the years from high school on through his years at Oregon," Fouts said, "there's been a real interest obviously and a connection there."

The connection has only deepened now that Herbert is following Fouts' footsteps even further into life and into the NFL.

"I'm a proud Duck," Fouts said. "And I'm really excited to watch Justin play."

"Mr. Fouts is an incredible person," Herbert said after the draft. "To know that he was such a great man and such a great football player, it's really cool. It's a really special opportunity."

The Chargers ties run even deeper, though.

Growing up in Eugene, Ore., Herbert and his two brothers had no NFL team to root for. So they settled on the Chargers. Herbert specifically mentioned LaDainian Tomlinson as a reason why they gravitated toward the San Diego team.

Herbert would often wear a Chargers T-shirt when he was a kid. And after Herbert was drafted, a Reddit user who claimed to have gone to elementary school with Herbert posted a photo of the new Chargers QB wearing the shirt. Herbert later confirmed it was him in the photo.

"I actually wore that shirt a lot," Herbert said in May. "Kind of funny how it worked out."

It is kind of funny, isn't it?

Or destiny, depending on your perspective.

Herbert grew up a Chargers fan.

In an elementary school worksheet, Herbert predicted he would be playing professional football in Los Angeles.

Herbert went to Oregon, same as Fouts, the Chargers' first homegrown Hall of Fame quarterback.

And same as Fouts, Herbert got drafted by the Chargers at age 22.

It all seems meant to be.

The last link to complete the full circle is that conversation with Fouts — for the Chargers wisdom of yesteryear to find a new home in the mind of the team's bright future.

"There's a lot that I have to share, and I'm anxious to do that," Fouts said. "At some point, I will"

### Justin Herbert's journey from Oregon to NFL has SoCal roots

By Jeff Miller Los Angeles Times April 24, 2020

With the sixth pick in the 2020 NFL draft, the Chargers selected Justin Herbert.

Or was he the one who selected them?

"This is the greatest thing that could have happened," Herbert's father, Mark, said. "It's perfect for Justin. I don't know that I've ever seen him as excited, as focused, as ready as he is now. We couldn't have handpicked anything better."

Shortly after the Chargers drafted the former Oregon standout Thursday, a photo surfaced on the internet of Herbert as a child wearing a Chargers T-shirt. That's just the beginning.

Growing up in Eugene, Ore., where there is no NFL team, Justin and brothers Mitchell and Patrick were Chargers fans. Each had a jersey. There was a David Boston, a Drew Brees and a LaDainian Tomlinson.

There are family roots in Southern California, one grandfather being from San Diego and the other from Fullerton. One set of great-grandparents was from Orange County.

The family has vacationed here plenty and visited more often.

"Justin would go to the moon to play," Mark said. "He didn't care. But, if you did have a say, this just made so much sense."

After a pause, the father added: "I don't want this to be corny. But, you know, the story does sound kind of corny."

That's just how things are today for this newest Charger, a small-town kid and multi-sport prep star who grew up close enough to Autzen Stadium to practically hear the roars and eventually caused those roars himself as Oregon's quarterback.

Being drafted into the NFL might be as big a dream as playing in the league, the made-fortelevision production poignantly capturing the Herbert family and all their emotions when the Chargers — their Chargers — called.

It was a very real version of fantasy football.

"I'm just so happy for the family," said Lane Johnson, Herbert's high school football coach. "I'm telling you, this Herbert family is off the charts. They're as humble and kind as you can get."

Sheldon High was where Herbert, in the months leading up to his senior season, began to emerge as a quarterback.

He already had been an ace pitcher on the statetitle-winning baseball team and soon enough would be averaging a double-double on the basketball court.

But his football prowess had been delayed, especially after Herbert broke his leg early in his junior season.

He had the talent and the arm, Herbert whistling passes with the sort of zip that, later in college, would result in teammates complaining about their palms smarting.

But it wasn't until after the broken leg, after a few months without football, that Herbert began to realize what he really wanted.

Johnson, a math teacher at the time, remembers Herbert coming to his room regularly to share disappointments he was feeling.

"It was still really emotional for him," Johnson said. "He felt like — and this is typical Justin Herbert — he let the team down when he got hurt. I told him, 'Justin, you got hurt. You didn't get kicked off the team for smoking dope.'

"I think he just needed to grow up a little bit and he certainly did. He used to tell me, 'Coach, I like those other sports, but I love football.' That was a big factor, him being injured and the game being taken away from him."

Herbert's only scholarship offer was from Nevada before Oregon became interested. One day in October of his senior season, the Ducks offered and Herbert committed that night.

There was no place he wanted to go other than Oregon, where Herbert's grandfather Rich Schwab had played.

As kids, he and his brothers discovered the Ducks from Section 12 of Autzen Stadium, Rows 32 and 33 — the location of Schwab's four season tickets.

But when he arrived on campus as a Duck, Herbert was buried on the depth chart. Wanting to play his senior baseball season at Sheldon, he wasn't an early enrollee.

But he hardly was unprepared for the chance. Despite his limited time around the football program, Herbert's grasp of the playbook was so thorough that he was able to take over as starter midway through his freshman season.

This is a student-athlete who, while earning his degree, was a three-time Academic All-America first teamer and received A's in every class but one. Without football, Herbert probably would be bound for medical school.

He is an admitted perfectionist, Oregon coach Mario Cristobal calling Herbert "a detailed machine." His handwriting is said to be strikingly precise. Cristobal joked that Herbert's notetaking appears to be "laser printed." But, in his first shot as a college quarterback, he and the Ducks fell woefully short of perfection, going 4-8 and hearing boos in their home stadium.

"It wasn't the Oregon football I was used to," Herbert said, before noting that he went through three head coaches and three offenses with the Ducks. "We fought through and dealt with adversity."

By his senior season, Oregon was going 12-2 and winning the Pac-12 and the Rose Bowl, a championship secured when Herbert overcame a so-so passing day to rush for three touchdowns and earn MVP honors.

Throughout his time at Oregon, he even managed to answer doubts about his leadership ability, doubts that resurfaced again during the pre-draft process and continue as a discussion point.

This despite Herbert winning the William V. Campbell Trophy — which recognizes academic success, football performance and exemplary leadership — in December.

Willie Taggart, Herbert's second coach at Oregon, was among those who publicly prodded him to become a more obvious, more vocal leader. One of his closest friends among the Ducks, center Jake Hanson, once called Herbert "the shiest dude I've ever met."

As for the Chargers, general manager Tom Telesco expressed zero concerns about Herbert's leadership, instead praising the resolve he routinely displayed in leading Oregon back from 4-8 and the Autzen boos.

"No matter what your personality is, you can lead," Telesco said. "We've seen him lead. I've seen him lead on the field with my own eyes. Our scouts have seen him lead."

So, when will Herbert have a chance to lead the Chargers? Veteran Tyrod Taylor is the projected Week 1 starter for 2020, with Herbert expected to be groomed as his eventual replacement and possible long-term franchise quarterback.

In the meantime, this somewhat corny sounding story will be allowed to continue. Because of the COVID-19 restrictions, all five Herberts shared Justin's selection together at the family's home in Eugene.

There was no trip to Las Vegas, no loud NFLsponsored draft party right off the Strip. There was only a quarterback with his parents and two brothers, watching his dream unfold in the most vivid colors possible.

When Herbert's phone buzzed Thursday, he glanced down to notice Telesco's name. One brother, Mitchell, grabbed his arm as his father noticed the caller ID too.

"You go back to getting married, having three boys ... wow, this might be right up there," Mark said. "Winning a Rose Bowl is awesome. Pac-12 championships and state champions, those are great. But this is something else.

"This is an incredible situation, and it's not lost on us or him. I'm just so excited for him because of this opportunity. Hope and opportunity, if you've got those, you're going to be OK."

#### KJ HILL JR.

## Receiver K.J. Hill gets chance to catch Chargers' eyes as rookies report to camp

By Jeff Miller Los Angeles Times July 21, 2020

He prides himself on his route-running. K.J. Hill calls the skill "the biggest thing in my game."

That ability will be tested immediately as the rookie wide receiver attempts to navigate a less-than-traditional route to the start of an NFL career.

First, he had to wait until the third day, the seventh round and the 220th overall pick in April for the Chargers to draft him.

There were 33 receivers selected before Hill, and that's not counting Antonio Gibson, who mostly played wide receiver at Memphis but was drafted by Washington to be primarily a running back

"It was really hard, seeing other receivers go before you," Hill said. "But I got my name called, and that's the most important thing."

Now, Hill is part of a first-year class of players facing the most uphill, against-the-wind challenge to survive in the NFL. Because of the COVID-19 pandemic, rookies across the league missed an offseason of critical on-field work. Rookies report to training camp Tuesday, with veterans scheduled to arrive on July 28.

In the spring, the Chargers recruited Austin Ekeler, their No. 1 running back and one of the NFL's top underdog stories, to address the rookies about the importance of mastering the playbook.

"If you're a great athlete and you can do amazing things, that's great," Ekeler said. "But if you can't be trusted on the field to protect the team, the ball, you're not going to see much playing time." In 2017, Ekeler made the Chargers late in the preseason as an undrafted long shot out of tiny Western State in Colorado. He didn't clinch a roster spot until the fourth exhibition.

The expectation is that at least two preseason games will be eliminated this year as a further concession to the coronavirus. Those lost snaps will affect the rookies, as well as others.

"I hate to say it, but I think you kind of saw it with Melvin last year," Ekeler said, referring to former Chargers running back Melvin Gordon, who held out into late September and then struggled upon returning. "He sat out and he just missed so much time, and that time is so valuable."

Hill joins the Chargers as the all-time receptions leader at Ohio State, an impressive achievement, certainly, but one that was possible because he decided it was better to return for a fourth college season rather than jump early to the NFL.

Despite his production with the Buckeyes, Hill was buried in one of the deepest wide receiver draft classes in recent memory. His 4.6-second speed in the 40-yard dash was an oft-repeated knock.

"He's super smart and instinctive and has a great feel for how to get open, which a lot of inside receivers need to have," Chargers general manager Tom Telesco said. "Excellent hands."

Before Hill was drafted, Las Vegas and Philadelphia each took three wide receivers, and seven other teams selected two players at the position. Even the Chargers picked up Virginia receiver Joe Reed two rounds before adding Hill.

In fact, he was no better than the third wide receiver named K.J. to be taken, coming after KJ Hamler (second round, Denver) and K.J. Osborn (fifth round, Minnesota).

Still, the Chargers were encouraged by what they were able to add, particularly so late in the draft.

"He's a very crafty route-runner," offensive coordinator Shane Steichen said. "You can get matchups inside with him on linebackers. I mean, he was the all-time leading receiver in Ohio State history and that says a lot."

The Chargers, a team generally recognized as possessing a depth of talent, are in need of a receiver they can trust after Keenan Allen and Mike Williams, both of whom topped 1,000 yards in 2019.

The wideout with the third-most catches last year was Dontrelle Inman, who had only eight and appeared in just four games before finishing the season in Indianapolis. Other than Allen and Williams, no Chargers wide receiver reached the end zone.

Hill has a chance to establish himself as the team's third option at the position — an accomplished route-runner trying to find a path that this year keeps winding.

"We had him on our board as a playmaker," coach Anthony Lynn said. "He's had a lot of production. He didn't run extremely fast, but I like the fact that he plays fast. All he does is make plays when he's on the football field."

## 'I ain't going to forget' — 33 receivers will fuel Chargers rookie K.J. Hill

By Daniel Popper The Athletic May 22, 2020

A month ago, the number 33 meant nothing to K.J. Hill.

Now?

"That's a number I ain't going to forget," he said.

The pain is evident in Hill's voice — not the type of pain that overtakes a man and keeps him down, but the type of pain that festers just long enough to turn into anger, then to motivation.

This pain can lift someone to places they never imagined.

A month ago, Hill, like hundreds of other college football players, was preparing to hear his name called in the NFL Draft. The receiver finished his career with the most catches in Ohio State history, 201, more than David Boston and Hall of Famer Cris Carter, a mentor of his.

Hill was overshadowed in one of the deepest and most talented wide receiver classes in recent memory. He was not the biggest, strongest or fastest in the group. Far from it. But his college production, reliable hands and knack for getting open led to relatively favorable projections from draft prognosticators. Dane Brugler of The Athletic had him pegged as a third-round pick with potential as a starting possession slot receiver.

The third round came and went, though, and Hill did not get a call. A day later, the fourth round passed, too. Then the fifth. Then the sixth.

It wasn't that teams didn't want receivers. They were picking them in droves.

They just didn't want Hill.

Finally, the Chargers selected Hill with the 220th pick in the seventh round.

"I was the 34th-picked receiver," Hill said.

In a matter of days, the number 33 took on a massive role in Hill's life.

The league thinks there are 33 rookie receivers better than Hill.

He begs to differ.

"A lot of people skipped on me. A lot of people doubted me," Hill said. "I'm not fast enough. My hands are not big enough. They want to blow up my attributes. They was questioning it.

"All I can do is go out there and prove them wrong."

One of those 33 receivers will be in the same room with him this coming season. The Chargers took Virginia wide receiver Joe Reed in the fifth round. He was the 18th receiver taken.

Reed is on the list.

"I felt it watching the draft," Hill said of his disappointment. "Every receiver that got picked before me, watching it, seeing it happen. I'm just taking that as fuel and putting that in the back of my head and remembering it every time I'm on the field, and remembering where I got picked and the guys that got picked before me."

Hill was already motivated by his family and his city, Little Rock, Ark., where he grew up and is staying during quarantine.

"My family always took care of me, made sacrifices and kept me on the right path," he said.

"A lot of people don't make it from Arkansas," Hill added. "A lot of people don't make it from Little Rock, especially. So just having the whole town behind me, the whole city behind me, it means a lot. Growing up here, there have been challenges I've had to face. But I feel like those challenges got me to the point where I was able to be drafted. I give a lot of credit to my city."

Hill's Instagram bio is as simple as they come.

"Little Rock 501," it reads, referencing his hometown area code, another important number in his life.

"It's rough here," Hill said. "Growing up with people that went down the wrong path. My friends went down the wrong path, and I stayed on the right path. Seeing people struggle. But it just gave me that hunger to make it out."

He didn't need more fuel. But NFL teams delivered it to him, 33 gallons worth.

"A team gave me a chance, and that was the Chargers," Hill said. "They believed in me and drafted me. All I can do is take advantage of the opportunity and make the most of it and prove the doubters wrong."

There were famously six quarterbacks drafted ahead of Tom Brady in the 2000 draft. They became known as the Brady 6.

Brady had it easy, though. He only needed to remember six names.

Hill has to memorize 33.

That's a lot.

"I know," Hill conceded. "But I'll remember that number 33."

#### RAYSHAWN JENKINS

### Chargers like idea of moving safety Rayshawn Jenkins all over the field

By Jeff Miller Los Angeles Times August 20, 2020

He finally emerged last year, Rayshawn Jenkins becoming the Chargers' starting free safety in his third NFL season.

Coach Anthony Lynn credited Jenkins for playing at an "elite" level at one point and then, on a recent podcast, said Jenkins finished the season among the league's top five at the position.

A fourth-round pick out of Miami in 2017, Jenkins promised Thursday that he isn't done climbing.

"I haven't hit my ceiling yet," he said. "I'm still going up."

To aid in his continued ascension, Jenkins said he spent the offseason adjusting his diet, and eliminating fried foods, pasta and rice. He said he dropped his body fat percentage into single digits.

Not that it was easy, particularly for someone born and raised in Florida.

"I'm a Southern guy," Jenkins said. "So, any time you threw some rice with gravy in front of my face, it was over with. That was going down."

Defensive coordinator Gus Bradley has suggested the Chargers could increase Jenkins' responsibilities this season, positioning him at times closer to the line of scrimmage in part to take advantage of his skill set.

Bradley said the adjustment, which would happen only in certain sub packages, also would allow Jenkins to combat the repetitive nature of backpedaling on every snap.

"The biggest battle he has to fight back there is getting bored, just doing the same thing over and over again," Bradley said. "It can get monotonous. We're trying to do some different things with him just to keep him on edge."

Said Jenkins: "It can get, I wouldn't say boring sometimes, but boring sometimes. At the end of the day, you can't get bored with it because you got some elite players in this league ...

"I'm excited about it, just getting to move out of the post, that stationary post position. I should be able to show more of my ability. It will be cool to see how it evolves."

#### **TYRON JOHNSON**

## Chargers WR Tyron Johnson, ex-Warren Easton standout, returns to Superdome after dazzling NFL debut

By Rod Walker The Times-Picayune (New Orleans, La.) October 9, 2020

It was just the fourth play of the game.

But for Los Angeles Chargers receiver Tyron Johnson, it was so much more than that.

It was the first play of his NFL career.

When you spent the previous year bouncing around from one practice squad to another, moments like this mean everything.

Especially for a kid who grew up in the Calliope Projects of New Orleans, where many didn't make it out to even get these chances.

And you just never know when or if the opportunity will come again.

So Johnson made the most of his on Sunday, when he lined up on the right side of the formation and darted right up the middle of the field past the Tampa Bay Buccaneers' secondary to haul in a perfectly thrown Justin Herbert strike for a 53-yard touchdown on his very first NFL reception.

"I waited all my life for that moment," Johnson said. "That's crazy. The route I took and the hard work I had to put in, it was an unbelievable feeling."

It was Johnson's only reception of the day, coming about 24 hours after Chargers' general manager Tom Telesco pulled him to the side and told him he was going to be on the active roster. He'll be active again Monday night, Chargers coach Anthony Lynn said Friday.

"He's come a long way since he arrived here last year," Lynn said. "We just had a real honest conversation that a young man with his size and speed and skill set should not be bouncing around this league. He took it to heart. He's done some things in practice that really impressed. As soon as I got a chance to bring him up, I wanted to, and he produced."

As special as that first game was for Johnson, it likely won't compare to the second one.

The Chargers come to New Orleans on Monday night to play the Saints in the Mercedes-Benz Superdome, just a five-minute drive from Warren Easton High School where Johnson starred.

Johnson played his last high school game in the Dome in 2014, leading Easton to the state championship game for the first time since 1958. Easton lost that game to Neville, but that game and season helped lay the foundation for a school that has become a football powerhouse.

"I remember not holding up that trophy that day," Johnson said, "but I remember a lot of kids on our team signing to go to college. Then more kids after us started signing. That's the upside. Now Easton is pumping out D-I players. That doesn't happen if that team doesn't happen. To have been a part of that is special."

Johnson's long-winding football journey was just beginning. He was rated by some as the best wide receiver in the country when he signed with LSU. He played one season for the Tigers in Les Miles' run-heavy offense before transferring to Oklahoma State. His first reception at Oklahoma State, just like his first one in the NFL, went for a touchdown.

"It was just knowing where it was headed as far as them passing the ball," Johnson said about leaving LSU. "I felt like I couldn't waste my years, so I went to Oklahoma State. It worked out for me. I didn't put up the numbers at Oklahoma State I'm capable of putting up, and that wasn't in my control. But I just controlled what I could control. If I couldn't control it, I didn't stress myself about it. I could control my attitude. I could control my grades. Being on time. How hard I practiced. How I worked. Everything else like me getting targets, I couldn't focus on that. That's when I grew and really knew I could play. My numbers don't reflect the way I play, but I knew I could play. So let's bet on myself."

He did. With a year of eligibility left, Johnson opted to turn pro in 2019. But he didn't hear his name called in last year's draft.

He wasn't discouraged.

Adversity, you see, is nothing new to Johnson.

Johnson was in the eighth grade in 2010 when his big brother, Elie Billy, was killed, the victim of another senseless act of violence in New Orleans.

He knows big brother would be proud of how far he's come. So Johnson is just as thankful now as he was in his senior year of high school, when he had this to say about the people who helped keep him focused and on the right track.

"I'm very thankful," he said. "You know in New Orleans, you can be here one minute and gone the next. Especially when you look at what I went through."

So if he made it through losing a brother, he surely wasn't going to be discouraged by not getting drafted. The people close to him wouldn't let him anyway.

"He knew he could play," said his father, Tyrone Johnson. "I just told him to be patient and keep working. Your time is going to come."

Johnson signed as an undrafted free agent with the Houston Texans after the 2019 draft but was waived in August of that year. He then signed to the Buffalo Bills practice squad and lasted two weeks before heading back to the Texans for just two days. From there, he signed with the Carolina Panthers' practice squad, another stint that lasted just two weeks. Then he went almost two months without a team. He flew around for workouts with the Browns, Titans and Raiders to no avail.

On a trip to Denver to work out for the Broncos, he got a call from the Chargers saying they wanted to sign him.

He has been with them ever since.

"It was really just about staying positive," Johnson said. "I just tried to do stuff different and learn from the teams I was on and try not to make the same mistakes. Just learning the playbook and just staying at it. The Chargers were the first team that really gave me a shot. I was just on all those other teams, but I felt like I never had a shot on them. But now this is a team where I have a lot of opportunity."

His first real opportunity came Sunday.

His second will come in his hometown with the nation watching.

"That's an amazing feeling to be back home for a Monday night game," Johnson said. "That's something you dreamed of as a kid."

#### JOSHUA KELLEY

## The persistent phone calls that saved Joshua Kelley's football career

By Daniel Popper The Athletic May 14, 2020

People told Joshua Kelley he was crazy. They warned him, said he was making a colossal mistake and doubted his skill, his conviction, his plan.

Really, it's hard to blame them. But they didn't know. They didn't see his vision. They didn't believe. They didn't understand or grasp the determination inside him that burned like a flame.

It was early 2017. Kelley had just finished his sophomore season as a running back at UC Davis, where he had a full scholarship. The Aggies, an FCS program, were undergoing a regime change, with new head coach Dan Hawkins taking over.

Kelley had his sights on greater heights. This was his moment.

"I've always had this internal drive, this competitive desire," Kelley said in a phone interview last week. "I always wanted to be playing among the Power 5 conferences."

Kelley was a two-star recruit coming out of Eastside High School in Lancaster, California. UC Davis was his only offer. If he didn't try to make the jump now, he never would.

So he did the unthinkable: He gave up his full ride and stepped into this new chapter, one full of blank pages.

"I just threw myself into this unknown," Kelley said.

The only problem? He had zero interest from any Power 5 programs. The situation was an unknown because he, largely, was an unknown.

"I wasn't a player who had a lot of hype," Kelley said.

So he had to create his own.

He looked up the phone number for UCLA running backs coach DeShaun Foster, a six-year NFL veteran, and called him.

Every day. For weeks.

This is what you need to understand about Josh Kelley.

"He's not going to be denied," Foster said.

In life. And on the football field.

"I called him Monday through Friday," Kelley recalled, chuckling, as he often does. "The five business days of the week, I was calling him. Some days he would answer. Some days he wouldn't. But he knew who I was. He got a clue because of the consistent times: 'Ah, this kid's calling again."

It wasn't just Foster who started identifying Kelley.

"The people in the office, the front-desk girls, they got to know his voice," Foster said. "So it was like, 'Josh Kelley for Coach Foster!"

The conversations went about the same each day.

Kelley: "Coach, anything change? I want to walk on. Is there anything I can do?"

Foster: "I got nothing for you today."

Click.

Wait 24 hours. Do it all over again.

"He would message me on Twitter," Foster said. "He was calling the football office, and then we would call my personal office, too. So it was just how persistent he was about it."

Kelley, meanwhile, started questioning the path he chose — in between phone calls, of course.

"I was just sitting there like, 'Man, did I make the right decision?'" Kelley said. "You do doubt some things."

Kelley leaned on his mother, Jacqueline, during this time. She raised Kelley and his brother, Daniel, as a single parent. Kelley said he learned "discipline, hard work and accountability" from his mom, and this was one of those teaching moments.

"People were telling me, 'You're crazy. It's not something you should do. It's not smart," Kelley said. "But she supported me. She didn't tell me those things. She said, 'If this is really what you want to do, make sure you pray about it, put your faith in God, and go after it. You can't just dip your toe in there.' I had her."

So he persevered.

"The only other time I was getting recruited was when I was coming out of high school," Foster said. "And that's basically what Josh was doing. He was recruiting me, because Josh was calling every day."

Eventually Foster invited Kelley to a tryout camp over the summer.

"He just came out there and performed," Foster said. "The rest is history."

Kelley walked onto the UCLA squad, then coached by Jim Mora, but was forced to sit out in 2017 because of transfer rules.

He spent that season as the scout-team running back in practice.

Foster took notice.

"That's when you saw, 'OK, Josh is probably the best running back in our program right now," Foster said. "He sat that season, and then ran off two years of 1,000 yards."

Kelley rushed for 1,243 yards in his debut season of 2018 for the Bruins, including 289 yards and two touchdowns in an upset win over USC at the Rose Bowl. He followed that up with 1,060 yards and 12 touchdowns as a senior.

Then he heard his name called in the fourth round of April's NFL Draft, pick No. 112 to the Chargers.

Kelley was born in Inglewood, where the Chargers' new stadium soon will open. He moved to Lancaster when he was 4 years old, but made frequent trips to Venice to see his extended family. He's an L.A. kid through and through.

If circumstances allow it, Jacqueline will be in the stands at SoFi Stadium to watch him play this season.

"I'm so juiced about it," Kelley said.

Foster will be there, too.

"The one thing Josh has is consistency," Foster said. "He's going to be the same guy every day. That's huge in the NFL because you're always on display. That's one thing that he's going to do. He's going to show up every day."

Or call you every day.

Whatever is necessary.

#### TY LONG

### Ty Long's Leadership Has the Attention of Teammates, Coaches

By Chris Hayre Chargers.com October 2, 2020

Ty Long was kicking and punting for the BC Lions of the CFL in 2018 – a long way from Los Angeles.

A scouting trip to Canada by general manager Tom Telesco led to Long joining the Chargers. He's quickly become one the of the best punters in the league, with a booming kickoff leg to boot.

But it's Long's combination of toughness and leadership – both on and off the field – that prompted his teammates to vote him as a 2020 team captain.

"Ty's a leader," head coach Anthony Lynn said.
"And guys will follow Ty. He will hold people accountable and that is unusual for a punter."

Long has been at the forefront of the social justice conversation within the team. When the Chargers cancelled their scrimmage at SoFi Stadium on Aug. 27, Long spoke to NFL Network alongside running back Justin Jackson about what he believes needs to change in society.

"We need less followers and more leaders," he said. "It's time to step up. When you know something's wrong, let's point it out and be better."

Since that day, Long said he's in weekly meetings with Lynn and several of his teammates to discuss how they can enact positive change. He's also doing his part to enhance the lives of children with special needs.

For every punt that's downed inside the 20-yard line this season, Long is pledging \$50 to Special Olympics.

### KENNETH MURRAY JR.

## Kenneth Murray is more than just the 'next man up' for the Chargers

By LZ Granderson Los Angeles Times October 23, 2020

"Next man up" is a common phrase heard around the NFL but for a Chargers squad that finished last season with the third most injuries in the league, it's damn near the team slogan. Unfortunately for coach Anthony Lynn, this season started with more of the same as another preseason injury to a key player forced him to lean on a rookie more than expected.

But so far, the kid has risen to the challenge and, no, I'm not talking about quarterback sensation Justin Herbert.

I'm referring to linebacker Kenneth Murray, who is shouldering more than originally planned because of the season-ending knee injury to defensive star Derwin James. And just as fellow first-round pick Herbert has given fans hope for the future, Murray also has shown promising flashes.

"My main focus is to get better every week and as long as I keep doing that, I think I can reach the goals I have for myself and the goals we have as a team," said Murray, the Chargers' second-leading tackler. "It was a blessing [knowing the Chargers traded up to draft him].

"I didn't really communicate a lot with them during the draft process, so when I got that phone call it was definitely a bit of a surprise. But it's one I was so grateful for knowing they believe in me that much. I owe them my all ... to go out there and play elite defense and be that guy in the middle."

Lynn credited Murray for his ability "to pick up all of the little integral parts of the defense and being able to stand in front of the group and call the play" despite a lack of a preseason.

"We ask a lot of our linebackers ... he has a lot on his plate but I like the way he handles that," Lynn said, adding the enthusiastic Murray occasionally beats him to the facility in the morning. "He hasn't been as impactful as his skill set may say he would have been, but he's just touching the surface right now. And despite being all of that he's still the second-leading tackler on the team. He's going to be an outstanding player."

With four consecutive losses — all by a single score, including two in overtime — this off week could not have come at a better time for Lynn and company, especially mentally. The disappointment of blowing back-to-back 17-point leads to future Hall of Famers Tom Brady and Drew Brees can be taxing. And then there's the heartbreaker against Kansas City, a game they didn't trail in until Harrison Butker's gamewinning 58-yard field goal with 1:55 remaining in overtime. Even for someone as optimistic as Murray, a string of those kind of losses can follow you long after the final whistle.

"We came in there with a really good game plan," he said about the matchup against the champs. "We had the right mentality. We just got to be able to get that win late in the fourth quarter. It was good to go out there and compete against those guys, but we're definitely not satisfied with just competing. We want to win those games."

Lynn agrees.

"It's frustrating because we knew this stretch was going to be a little rough, but I do believe we should at least got two out of three," he said. "So I spend a lot of time self-scouting, looking at us and what we can do differently.

"And [Murray] is one of those players we're looking at to help get us over the hump."

That's a lot of pressure. But as the saying goes, pressure will either grind you into dust or turn you into a diamond, and for Murray — more often than not — it's been the latter.

For example in July 2019, while driving home from church one night, he came across a woman who was lying on the sidewalk unconscious, not breathing and bleeding from the head. A friend of the woman arrived shortly before Murray did and was desperately trying to wake her up. That's when Murray, who had received CPR training at church, sprung into action. He was able to revive her. And then as with any unassuming hero, he left once paramedics arrived.

"I thought I got away without anyone seeing me," he said. "Three days later I was sitting at my locker after practice and our media relations guy came up to me after practice and asked if I had given anyone CPR lately. It just so happens a kid from the student newspaper was driving by while all of it was going on."

It wasn't just one budding journalist, but a car full from the OU Daily. They were driving home from dinner and stumbled upon the scene.

"Our design editor immediately spots Kenneth's girlfriend, which makes me think that means Kenneth is around too," according to Caleb McCourry, the paper's sports editor. "Sure enough [Kenneth] was performing CPR on an unconscious woman. I knew it was him right away. Hard to miss a varsity linebacker of his size

"He just took off when the lady was put in an ambulance and OK. He's a real humble guy and didn't want anyone seeing him there. This was right outside the Duck Pond parking lot next to Gaylord Stadium."

Being there for others is something his parents — father a pastor, mother a retired police officer — instilled in him early. His three adopted siblings are all special needs and he was relied upon for help.

"It definitely makes you grow up fast," he said. "That turned out to be a good thing because you have to be a mature player in order to be someone the coaching staff and your teammates can depend on."

And as far as having a mother who was in law enforcement during this unique time in American sports ...

"There are good cops out there, but there are also bad cops out there," he said. "That's one of the biggest things I've seen from having my mom be a police officer. In fact, she struggles with it herself and she gets angry when she sees some of the things police officers do that are not right.

"I'm a guy who stands for what is right and stands against what is wrong. I'm going to fight against social injustice and join with my brothers and sisters around the country in the fight for equality."

Considering he's still about a month away from turning 22, Murray is similar in age to many grass-roots leaders I spoke with who are organizing protests around the city. So it makes sense he would care about these issues as passionately as he does.

Just as his impact on the team makes sense.

The Chargers moved up 14 spots to get him. NFL draft expert Mel Kiper listed him as one of his instant impact players after the draft, following a career at Oklahoma where he collected 335 tackles and nine sacks in three seasons. Now the Missouri City, Texas, native hopes to continue that success for a team that is high on moral victories but only has one actual

"When I first came in, [James] kind of took me under his wing and let me know different things about the team and how to be a great player," he said. "So when he got hurt that was definitely a blow. He's a difference maker. But you always know [getting hurt] is part of the game. So, it's next man up."

Yes it is, Kenneth ... yes it is.

## Kenneth Murray Jr., 'glossy' legs and all, is the Chargers' new man in the middle

By Jeff Miller Los Angeles Times September 9, 2020

The Chargers enter the 2020 season deep at linebacker. Deep, and descriptive.

Though official NFL records are sketchy regarding such matters, this is believed to be the only team in training camp that featured one linebacker referring to another linebacker as "glossy."

That's the word Drue Tranquill said he used with teammate Derwin James in a conversation about Kenneth Murray Jr.

"This guy looks like he could be a bodybuilder with those legs, huh?" Tranquill said he told James during a walk-through. "Just all glossy, man, those things are massive, like redwood trees."

Murray made a first impression a memorable one for the Chargers, the team that in April traded into the first round to draft the former Oklahoma linebacker 23rd overall.

Back in the spring, he promised to bring size and speed to a defense trending toward younger contributors and more athleticism. And that's precisely what Murray — all 6 feet 2, 241 pounds of him — delivered when summer arrived.

"I've seen potential of a great player," defensive end Melvin Ingram said. "He's got instincts. He's physical. He can run. He's going to be a special player in this league, in due time."

Murray amassed 335 tackles — 37 of them for lost yardage — in three years at Oklahoma. He built his game and his name on being able to run from one sideline to the other in pursuit of the football.

The Chargers were so excited to have the opportunity to add Murray that coach Anthony Lynn's voice was audibly heightened during a session with reporters on the first night of the draft.

"He's definitely going to be a physical presence out there," defensive coordinator Gus Bradley said. "He's a run-and-hit guy. Things come natural to him. He understands leverage. The speed of the game ... I think he's adjusting well to that. He's progressing nicely."

Murray was with the No. 1 defense in late August when the Chargers staged their main full-team scrimmage. He started in place of returning veteran Denzel Perryman, who was dealing with a physical issue.

Regardless of how he gets on the field, Murray figures to play plenty as the franchise's most anticipated defensive rookie since James, who emerged in 2018 to become an All-Pro and one of the game's most versatile safeties.

"Things come pretty easy to him," Bradley said of Murray. "If he makes a mistake, he understands that pretty quickly, what he did wrong and what he needs to do to fix it."

The Chargers have become known for building positional versatility on defense, from linemen who can play inside and outside to cornerbacks who can line up on the perimeter or in the slot.

But with Murray, they decided to have him concentrate on middle linebacker during his first NFL training camp, as several fellow linebackers shuffled around.

The idea was to allow Murray to attempt to master one position, and also putting him in a spot where he could most influence the game.

"I think it's smart on their part to just allow me to focus on one position ... " Murray said. "I feel myself playing extremely fast. I think there's definitely a level I can get up to even more. I'm focused on getting to that point."

Turns out, the spot Murray can have his greatest impact — not surprisingly — is directly in the middle of the field, the middle of the defense, the middle of everything.

Bradley explained that starting Murray there permits him to run either right or left, based on what he reads up front. He can first use his speed and then his size to disrupt the offense.

"It appears that he has both," Bradley said. "Now, it's just putting it together and recognizing things."

As a middle linebacker, Murray also often will be responsible for calling signals on the field. The assignment asks for a maturity some rookies might not possess. But Murray is the sort of rookie who took part of the first money he earned as a professional to buy his parents a house.

"You got to be mature because ... you run the huddle, you run the defense really," Ingram said. "You get us lined up. You tell us what the call is. So you have to be mature."

Said Lynn: "I have no problem with him and his maturity and handling that role. He definitely has a presence. He's been a captain. He's been a leader his whole life."

Murray certainly has the body of a grownup and the game to match. His addition is one reason Bradley called this group of linebackers "the strongest" he has had in his four seasons with the Chargers.

In recent years, injuries have decimated the group, particularly in 2018 when Bradley was forced to rely heavily on defensive backs, often employing seven at once.

That shouldn't be an issue in 2020, thanks in part to Murray, who dealt with a minor injury in training camp but appears healthy now after missing some time.

"I hate being out," he said. "I hate being away from the guys. I feel out of place when I'm not in the game. Not being able to participate and standing in the back ... It hurts me. It hurts me because I'm all ball."

## 'It drove me' — How Kenneth Murray turned his bold prediction into reality

By Daniel Popper The Athletic August 7, 2020

On Jan. 10, 2017, Kenneth Murray tweeted a bold proclamation.

At the time, Murray was a three-star linebacker recruit who had committed to Oklahoma a few months prior. Bob Stoops' coaching staff, including Tim Kish, the inside linebackers coach who recruited Murray out of Houston, knew Murray had significant potential. But he was raw. He had plenty of work to do to simply earn a starting job in Norman. Reaching the NFL? As a first-round pick? No one was predicting that kind of leap this early.

Except for Murray, that is.

People learn quickly when they spend time with him.

"He's very strong-minded," Kish said this week in a phone interview with The Athletic. "He's very strong-willed."

A little more than three years after that tweet, Murray's prophecy came true. The Chargers traded back into the first round in April to draft Murray 23rd overall.

Murray's only mistake was the position he forecasted. The Oklahoma staff saw passrushing potential in Murray, but they felt like playing him at the line of scrimmage would detract from his greatest attribute: his relentless and violent pursuit of the football.

"You don't want to slow a guy down who has that type of mentality," Kish said.

When NFL commissioner Roger Goodell announced Murray's name during the virtual draft, he became the first Oklahoma linebacker to be drafted in the first round since Jackie Shipp in 1984

That's an interesting nugget in its own right. But the more telling aspect is that Murray not only knew who Shipp was but also used Shipp's place in OU history as motivation during this college career — motivation to make his 2017 tweet become a reality.

"It drove me every day," Murray said the night he was drafted. "I wanted to be that guy to get OU back on the map defensively."

Shipp and Murray have never met, but they are inextricably linked. Shipp coached the defensive line at Oklahoma from 1999 to 2012. He groomed Gerald McCoy, who, before Murray, was the last OU defensive player to be drafted in the first round, in 2010.

"It would be more of a spiritual connection," Shipp, who now coaches at Nevada, said of Murray in a phone interview with The Athletic. "But he played at Oklahoma. So that's a brotherhood right there."

Murray has never tempered his hopes. He has always gazed farther than other players, dreamed bigger and expected more.

Kish remembers the first time he met with Murray, before the 2017 season when Murray was a freshman who had yet to play a collegiate down

"He came in with very lofty goals," Kish said with a laugh. "He wanted to be first-team All-Big 12. He wanted to be an All-American. And he did mention the fact that he wanted to play in the NFI."

"I smiled and I said, 'Well, we got a lot of work to do,'" Kish added. "But I never, ever want anybody to shortchange their goals. He was all about football. He loved the game."

Pretty much every Division I player has those goals and wants to reach the pinnacle of the sport. But to say it out loud, in the very first meeting with his position coach? That is what set Murray apart.

"That is unique," Kish said. "He was going to set that bar as high as he could set it. That's one of the beauties of the whole thing, is when you have that kind of mentality, the sky is the limit. And we just rolled with him."

"He had a list of goals that he was going to chase, and more power to him," Kish added. "I just wish I had all those guys thinking that way."

Murray earned a starting job at MIKE linebacker as a freshman, beating out several upperclassmen with playing experience. He finished with 68 tackles that season. The following year, he arrived on the national stage, totaling 155 tackles, including 12.5 for losses, and 4.5 sacks.

"It really came into fruition his sophomore year, about halfway through the season, and he just took off," Kish said. "We knew we had something special in him."

The Chargers feel the same way. Head coach Anthony Lynn called him "one of my favorite players in the draft."

For Murray, this is one dream achieved. You can be sure he has compiled a new set of goals. With a spotlight on him now, he likely won't tweet them out. But they are there, pushing him further, lifting him to excellence, resting, always, on the horizon — in sight, but far enough away to make clear the effort necessary to get there.

Shipp paved the way for Murray when he was drafted in the first round in 1984.

The last OU linebacker to make a Pro Bowl was Jerry Tubbs in 1962.

There is more history to be made.

"You never know who might be watching you and what might come of it," Shipp said. "I hope he has a great, outstanding career."

## Kenneth Murray Jr. faced childhood challenges that made him a man on the field

By Mike Digiovanna Los Angeles Times April 14, 2020

Kenneth Murray Jr. used his combination of size, speed, athleticism, instincts and tenacity to develop into a 6-foot-2, 241-pound tackling machine at Oklahoma and one of the top two inside linebackers, along with Louisiana State's Patrick Queen, in the upcoming NFL draft.

Murray does not take any of his attributes for granted. When Kenneth was 11 years old in Missouri City, Tex., his parents — Kenneth Sr., a Baptist pastor, and Dianne, a retired police officer — adopted three children with chromosomal disorders.

Nyia, now 19, can speak and is relatively independent, but she reads at an elementary school level. Lenny, now 14, and James, now 11, are non-verbal and significantly undersized for their age. Lenny is confined to a wheelchair.

"One of the big lessons I learned is to be grateful for life, for the ability I have, for being able to function properly, to be able to speak," Murray, who also has a younger biological sister, said at the NFL combine in February.

"It makes me want to go out there and give my best every time, because literally, on an everyday basis, I see my two little brothers who can't do what everybody else can do. So I try to take advantage of every opportunity."

Murray, a three-year starter at Oklahoma, accumulated 78 tackles and earned co-Big 12 defensive freshman of the year honors in 2017. He racked up 155 tackles, including a school-record 28 in an overtime win over triple-option-running Army, and garnered second-team all-conference honors in 2018.

He was a first-team All-Big 12 pick and third-team All-American last year, when he had 102 tackles, 17 for lost yardage, four sacks and four pass-breakups for the Sooners, who went 12-2 and lost to LSU in the national semifinals.

Murray was one of Oklahoma's most diligent and hardest-working players. He watched five or six hours of film a day and arrived at the school's football facility at 5:45 a.m. Monday through Thursday.

"The only reason why I'm not there on Friday is because we practice on the mornings on Friday," Murray said. "I think my passion for the game is something you're going to see a lot when you watch me play ball."

That Murray is a natural leader, a player who made defensive calls and checks in all three college seasons, and has a reputation as a good teammate is no surprise.

The oldest of five children in his family, Murray assumed many care-giving responsibilities for his adopted siblings, shuttling them to and from doctor's appointments and helping with household chores. As a teenager, he worked as a counselor for kids at a church community center.

"I tell people all the time that I feel like I raised three kids already," Murray said. "That's pretty much how I came up, who I am. It was a very unique situation. I think that's one of the biggest things I learned, just how to be truly selfless and to be able to help."

#### DONALD PARHAM JR.

## Tight End Donald Parham Jr. Looks to Bring Big-Play Ability to Bolts

By Chris Hayre Chargers.com August 28, 2020

In an abbreviated 2020 XFL season, Donald Parham Jr. was among the league's dominant players.

In five games with the Dallas Renegades, the 6-foot-8, 260-pound tight end was tied for fourth in receptions (24), second in targets (43), third in receiving yards (307) and tied for second in touchdowns (4). After a couple of stints on NFL practice squads in 2019, Parham Jr. is back in the league looking to recreate some of that XFL magic with the Chargers.

"It definitely set me up with the confidence to play with higher-level guys," he said of the XFL. "Especially because a lot of the people in the XFL were either ex-NFL players or a lot of guys from bigger schools that didn't quite get the opportunity, but they got that opportunity."

Parham Jr. played college football at Stetson University in DeLand, Fla. – an enrollment of just over 4,000 students. In 30 games, he finished his career as the school's all-time leader in catches (180), receiving yards (2,591), and receiving touchdowns (20). Those eye-popping stats earned him an invite to the 2019 Senior Bowl.

"I was really surprised Donald didn't get drafted a couple of years ago just because he has rare traits," Senior Bowl Executive Director Jim Nagy said. "When you're a scout, you're always looking for things that differentiate you from other players."

Nagy said that Parham Jr. has the wingspan of someone who is approximately 7 foot 1 coupled with a 36-inch vertical jump. That makes for what he called a "rare" and "unusual" catch radius.

Hunter Henry praised Parham Jr. last week for his play so far in training camp, adding that "he has a lot of talent" and "can move really well, too, for how big he is." That encouragement from the Chargers starting tight end hasn't gone unnoticed.

"Hunter Henry's definitely been a great mentor to me," Parham Jr. said. "He's always keeping me uplifted during practice and making sure that I get it in my head that I can do this. He's definitely helped me along the way throughout this whole camp experience."

At 23, Parham Jr.'s early football journey has been filled twists and turns. When asked if he ever thinks about the trajectory of his career and where it can go, he quickly responded.

"Yes, I absolutely do," he said. "Because I never want to plateau. I always want to keep on the steady increase in terms of leveling up my game as well as my career. So, I'm definitely focused on not stepping back, but always taking a step forward."

#### JOE REED

### Reed makes his NFL debut

By Titus Mohler Charlotte (Va.) Gazette September 16, 2020

Sunday, Sept. 13, was a momentous day for Joe Reed, his family, friends and all of Charlotte County.

Reed, who grew up in Charlotte County, made his debut in the National Football League.

It was an occasion that had been intensely anticipated ever since Reed was drafted in the fifth round by the Los Angeles Chargers back in April.

And likely to no one's surprise in Charlotte County, Reed did not simply show up for his first NFL game. He made a play that proved key to helping the Chargers win.

With L.A. trailing 13-7 to the host Cincinnati Bengals late in the third quarter, Reed, with his signature, assured stride, took his first-ever kickoff return 46 yards to give the Chargers offense excellent field position. It set up L.A.'s only touchdown of the game — a 5-yard run by rookie running back Joshua Kelley.

The extra point tied the game at 13-13, and the Chargers went on to win 16-13 at Paul Brown Stadium in Cincinnati.

Sunday's game was unusual because due to safety regulations related to the COVID19 pandemic, the Chargers and Bengals had to play in an empty stadium. Additionally, it was the first playing time either team had seen since last season because the 2020 preseason was canceled due to the pandemic.

However, none of this changed the fact that the game in Cincinnati was a genuine NFL game, Reed's first, and he described what it was like being out there.

"Man, it was definitely a dream come true," he said. "I got off the bus thankful, just thinking about my journey getting to this point. Regardless of not having a preseason and not having fans (in the stands), I just let my drive and hard work take over to get me to this point. So, I'm definitely thankful (for) being in this situation and excited moving forward."

He said his first time on the field in Sunday's game was as a member of the Chargers' special teams for a punt in the first quarter. He estimated that for the game, he had eight on-field appearances with special teams and about the same amount with the offense.

Not lost on Reed is the significance of his football journey that has gone from Charlotte County youth league play, to Randolph-Henry High School, to the University of Virginia to now the highest professional level possible.

"That's something I think about every day, especially talking to former teammates and talking to my friends back at home," he said. "We actually talk about that a lot. I was actually just talking to one of my old teammates about practicing behind the (Early Learning Center) ELC, playing for the (Charlotte County) Patriots."

Reed heard a good bit from his friends back home in Charlotte County after Sunday's game.

"I have a great, great amount of support back home, especially from my former classmates," he said. "They text me before and after the games, and that really helps me a lot, just them reaching out to me."

Reed's family members were not at Sunday's game in person due to the COVID-19 regulations, but they were definitely tuned in back at home, and he talked to his parents right after the game.

"I sent them a couple pictures of me in the uniform, and they're super proud of me too," he said.

His father, Carlton Reed, described Sunday and seeing Joe out on the NFL gridiron for the first time as overwhelming.

"It was a day off for me, but I actually went to work to keep my mind occupied till game time," he said. "I know when the boys were home, that was the thing on Sundays — we'd get to church and be looking at our clock, because (we) can't wait till service is over to go watch the games. I've got a child that's in the NFL now, so the anticipation was overwhelming.

"And as far as watching the game, I watched it like if it was anyone else out there," he said. "I'm not much of an outside cheerer, but I expressed myself inside. I was very happy. I'm very pleased to watch him out there doing something that he dreamed of. Everything's coming together for him." During his press conference Monday, Chargers Head Coach Anthony Lynn gave his appraisal of Joe Reed's first performance, showing some tough love but dwelling more on Reed's positives and promise.

"I don't like the fact that he ran out of bounds on his own and he created a penalty on special teams," Lynn said. "But the one kick return that he had, that's what Joe can do. We needed that field position, and he put the offense in great shape to put points on the board. The coach noted Reed is a threat on special teams

"We want to get him more involved as he grows in this offense, doing some special things," Lynn said. "We love Joe as an athlete, but right now, his primary role is going to be three core special teams guy and backup receiver, and the guy can play some running back as well. Love his versatility."

## Chargers hope fifth-round pick Joe Reed will break their kick return TD drought

By Daniel Popper The Athletic May 18, 2020

Ricky Brumfield was hired as Virginia's special-teams coach in January 2018, and his first order of business was watching every special-teams snap from the previous season. He took notes on his new players and began to mold a plan for the future. During this film marathon, a kickoff return from the Cavaliers' 40-36 win over Georgia Tech popped up on the screen.

A jolt of excitement hit Brumfield as he saw No. 2, Joe Reed, then a sophomore, field the kick at his own 8-yard line, surge through a hole, keep his balance as he collided with one of his blockers, cut to his left, explode down the sideline and win a race to the goal line.

"Yeah," Brumfield remembered thinking to himself. "We got somebody."

He was correct. That was the first kickoff-return touchdown of Reed's college career. He added another later in that 2017 season in a bowl-game loss to Navy, and he took three more kickoffs to the house in his two seasons playing for Brumfield, including a 100-yarder against William and Mary in September.

Reed's five total kickoff-return touchdowns are tied for the ninth most in college football history. He also ranks 10th all-time in kickoff return average at 28.7 yards per return.

He was one of the most prolific kickoff returners the college game has ever seen. And this specific skill appealed to the Chargers as they decided to spend their fifth-round pick, 151st overall, on Reed in last month's NFL Draft.

"It's really just the combination of my size, my speed and my vision," Reed said. "Just being fearless when I'm back there. Catching the ball and going. Not trying to make too much happen or make too many guys miss. Try to break tackles and hit the seam and go."

Consider this: The Chargers haven't returned a kickoff for a touchdown since Tom Telesco took over as general manager in 2013. They are one of five teams without a kickoff return TD during that span. The Chiefs have five.

Desmond King, of course, has provided some juice on punt returns, taking two back for touchdowns, one in each of the last two seasons. But the Chargers haven't recently featured a genuine difference-maker on kickoffs.

Reed, they hope, will be that player. He certainly fits the prototype at 6-foot and 224 pounds with 4.47 speed.

"He is more powerful than people expect, and he's faster than people think he is," Brumfield said. "Being a kick returner, you have to make somebody miss, and he did that on a consistent basis. The first person very, very rarely tackled him. He always ran through arm tackles, and if he ever got in the open, he never got caught. It was always bye-bye."

Reed has been saying so long to kickoff coverage defenders since he was in Pop Warner.

"I honestly don't remember my first one," Reed said. "There's been so many."

One does stick out in his mind, though. He was in eighth grade and playing for the junior varsity team at Randolph-Henry High School in his hometown of Charlotte Court House, Virginia.

On the opening kickoff of the first game of the season, Reed scored.

"Oh man, it's really hard to describe. Just all the adrenaline and, man, running the length of the field," Reed said. "Truly, it's so fun, and turning around and seeing your boys behind you celebrating. It really helps the momentum for your team, and that's really my favorite part about returning kicks, whether it's a touchdown or just a really good return."

Reed said the Bears' Cordarrelle Patterson (6-2, 238 pounds) and former Washington return specialist Brian Mitchell (5-11, 225 pounds) are two players he looks up to and watches their film.

Mitchell returned four kickoffs for touchdowns during his 14-year NFL career from 1990 to 2003. Patterson's seven kickoff return TDs are the third most in NFL history, trailing only Josh Cribbs and Leon Washington, both of whom have eight.

"We really like him in that position with his size," Telesco said of Reed. "(He is) 225 pounds, but he still runs very well and has a great feel for kickoff returning."

Anthony Lynn compared Reed to Cribbs and Brad Smith. He coached both while with the Jets. Smith, a college QB, had four kick-return touchdowns in his nine-year career and also filled a jack-of-all-trades role on offense.

The Chargers believe Reed has the versatility to be a running back/wide receiver hybrid in their revamped offense — with big-play potential.

"He fits that role where you can have a package for this young man each and every week that can extend two or three drives, or put points on the board," Lynn said. "Defensive coordinators, they have to be prepared for stuff like that. We needed a multi-threat like that. I felt like he was the guy."

The Chargers believe in patience with young players. There is a process, a rite of passage, to earning snaps. Start on special teams, prove your worth there, then graduate to offensive or defensive snaps.

That works just fine for Reed, who should make an immediate impact both as a returner and a coverage player.

He'll bring his "fearless" mindset to whatever the Chargers ask of him.

"It's just in my nature," Reed said.

### ISAAC ROCHELL

## Isaac Rochell sees his obligation as a pro athlete extend beyond the gridiron

By Jeff Miller Los Angeles Times May 29, 2020

He's up at 6 a.m. most days, pushing his 6-foot-4, 280-pound body through a lifting regimen inside a gym he has pieced together in his apartment complex.

And Isaac Rochell, defensive lineman with the Chargers, usually has a training partner, one who might seem unlikely: the team's placekicker, Michael Badgley.

"Obviously, I double the weight he's doing in everything," Rochell joked. "Despite him being a kicker, whatever that means, he's actually a really, really good person to work out with."

Badgley mans one of the most niche positions in all of sports, but he's known for his athletic ability. Growing up, he played lacrosse at a high level and also played hockey.

He and Rochell are good friends and neighbors in Huntington Beach, the two teammates spending more time together now given the restrictions of the COVID-19 pandemic.

The past several weeks have been a continuous series of adjustments for athletes all over the world. Rochell also moved to host a few of his fellow Chargers for workouts on the beach.

Defensive linemen Justin Jones and Jerry Tillery, linebacker Uchenna Nwosu and offensive lineman Trent Scott have joined him at different times for the twice-a-week sessions.

"Yeah, we do stand out," Rochell said. "It's funny because random people will come by and try to get in our workouts. We're like, 'Look, we're here to train, not to hang out.'"

With a notable increase in free time these days, Rochell has expanded in areas away from football too.

He recently started "Local Human," an apparel company designed to support various charities and serve the community.

For each T-shirt sold, the company sends a T-shirt to a local foster center. They also donate \$10 per shirt to a designated organization of the month. May's recipient is the American Foundation for Suicide Prevention.

"It started from quarantine," Rochell said. "We had tons of extra time. We also had this want to help people. I think a lot of people in the midst of this feel that way. We said, 'Let's start something to give people a chance to give back.'"

So he partnered with another neighbor, Trevor Beck. The two met because both are dog owners.

"When you're in quarantine and you have a dog and you're at the dog park all the time, those people sort of become your quarantine crew," Rochell said. "We spent so much time together that we decided to do something about it."

They originally planned to call the company "Six Feet Away," a nod to the guidelines of social distancing. But Rochell said they changed their minds because they didn't want to be forever linked to COVID-19.

Instead, he suggested "Local Human" since the name purposely excludes no one.

"Everybody's local to somewhere and everybody's human," Rochell explained. "It's just a very inclusive name."

This isn't Rochell's first venture into promoting a cause. After being a seventh-round pick out of Notre Dame in 2017, he started a campaign called "See You on Sunday."

That movement is designed to encourage people to stay off social media on Saturdays. The program grew from Rochell's own obsession with platforms like Twitter.

"I think I have an obligation," he said. "As a professional athlete, I have a voice. I have enough of a following to share a message. And I like to think I have the education and the mind to do these things.

"With all those things put together it seems like a no-brainer for me to be doing stuff like this. Some athletes would disagree. But, you know, I was fortunate enough to be put in this situation."

## Chargers' Isaac Rochell lends helping hand while in quarantine

By Gilbert Manzaro Orange County Register May 16, 2020

Isaac Rochell entered the NFL determined to use his platform to help people in need.

The Chargers' defensive end isn't a star player with a massive social media following, but that didn't stop Rochell from thinking big. He's an advocate for mental health and has devoted time for community work during his three seasons with the Chargers.

Rochell was ready to take the next step, but he didn't have direction until he met with leaders at Orangewood Foundation, a non-profit organization that provides services to former and current foster youth in Orange County.

The topic of donating used clothes was discussed and that stuck with Rochell.

"They told us they don't accept used clothes for foster youth," Rochell recalled. "Everybody deserves to have a new shirt and the lady said, 'Just because you have less resources and you're underprivileged that doesn't mean you should just always have used clothing."

Then it finally clicked for Rochell while in quarantine because of the coronavirus pandemic. He figured out how to help during a crisis and for the future.

Rochell co-founded Local Human last month with the intention of providing new shirts and funding for many organizations. The group of four had their employer identification number on April 4 and launched their first campaign a week later.

Rochell partnered with Meals on Wheels for the month of April. They sold shirts on the Local Human website, and for each shirt sold, \$10 went to Meals on Wheels, which amounted to three meals for elderly in need in Los Angeles County during the pandemic. Also, with each shirt purchased, a new shirt was donated to the Orangewood Foundation.

"They're packaged, printed on and they are brand new shirts," Rochell said. "I think that's really important to point out because everybody deserves to have a new shirt. ... We fell in love with what they were doing (at Orangewood Foundation), and we said, 'You know what, let's start right here in Orange County by supporting the Orangewood Foundation and hopefully we give them so many shirts that they can't even handle them.' Then we'll move on to the next one and then we can hopefully support on a more national basis for foster centers around the country."

One month after forming Local Human, Rochell assisted with 600 shirts sold and \$6,000 raised for Meals on Wheels. That amounted to 600 wellness checks and more than 1,500 meals. As of Friday, Local Human had funded \$10,510, according to its website.

Local Human partnered with the American Foundation for Suicide Prevention for the month of May. They're following the same model of \$10 donated along with a new shirt. They'll do the same in June with a different organization.

Rochell is in charge of outreach and planning, and his girlfriend, Alli Kucharczyk, is the designer for the shirts. Rochell also got his next door neighbor and teammate involved. Chargers kicker Michael Badgley helps with packaging the shirts

"(Badgley) kinda got stuck doing that, but he loves it and supports it," Rochell said.

Rochell has played in every game for the Chargers the past two seasons. He has plenty of responsibilities on the football field, but he doesn't view his community outreach as extra

"It's fun for us," Rochell said. "It's sort of a challenge. I spend three hours a day lifting and stretching and taking care of my body, and then I have a whole lot of extra time to do things. So it was kind of the perfect storm for us to be able to sit down, figure out a game plan and organize everything. It's been really fun. There's been no stress. It's just been an enjoyable process where we can give back."

Last year, Rochell started his "See You on Sunday" initiative, a campaign to promote mental health while taking a social media detox.

Rochell is constantly looking for ways to help because he feels it's an obligation as an NFL player. But it's become more than an obligation. He's found a passion.

"This is definitely a long term thing," Rochell said. "I think what we've done, because we've had so much time, we've built a really good infrastructure, and we feel good about that and we think it's going to help us a lot moving forward."

### **TYROD TAYLOR**

# Tyrod Taylor ready to start Chargers' hopeful march to playoff spot

By Jeff Miller Los Angeles Times September 9, 2020

He signed a two-year contract in March of 2019 to join a team with a starting quarterback expected to last at least two more years.

Tyrod Taylor walked into his introductory news conference two days later and announced he would do whatever was asked of him to help make the Chargers better.

"I didn't think too much into the future when I made that decision," Taylor recalled Wednesday. "I just thought about what was right for me. ... I felt that coming out here to L.A. was the best fit in my career at the time."

That notion of "best fit" takes on added meaning as the Chargers turn their offense over to Taylor, who, on Sunday, will end Philip Rivers' streak of consecutive starts for the franchise.

But everything changed when the Chargers stumbled to a 5-11 finish, Rivers struggling mightily en route to throwing 20 interceptions.

In February, he and the team decided to end their relationship, opening an opportunity for Taylor to start for the first time since early in the 2018 season, when he was with Cleveland.

"I'm very hungry," Taylor said. "I'm excited to lead this group of men but, at the same time, be able to show what I can do. I know what I'm capable of doing. My teammates know."

Taylor, 31 and entering his 10th season, started three games for the Browns before suffering a concussion and being replaced by Baker Mayfield. He has thrown only seven passes in NFL games since.

His teams are 24-21-1 in his 46 career starts, the first 43 coming with Buffalo, where he was paired with Chargers head coach Anthony Lynn, who was then a Bills assistant.

"I'm excited to see him play," Lynn said. "Our guys really trust and believe in him. I'm just excited for the young man because he's very persistent. He's very patient. He's waited for his turn."

Rivers was the Chargers starter from the 2006 opener, a string of 224 games in the regular season, 235 counting the playoffs. When the streak began, Morten Andersen was still in the NFL. Today, Andersen is 60 years old.

On Sunday in Cincinnati, Taylor will become the first quarterback other than Rivers to start for the franchise since Drew Brees in the 2005 finale.

The game will mark the latest awaited opportunity for a 2011 sixth-round pick who spent four years with Baltimore before being given a chance to start in Buffalo.

"When it comes to my football career," Taylor said, "I've just had to work for everything, like a lot of guys in that locker room and across the league."

Against the Bengals, he'll be backed up by Justin Herbert, the No. 6 overall draft pick in April. With the preseason canceled because of the COVID-19 pandemic, Herbert's only action as a pro has come in practice.

Still, the Chargers are ready to enter the regular season with the rookie on their game-day roster over Easton Stick, a 2019 fifth-round pick who never has been active for a game.

"He's our No. 2," Lynn said of Herbert. "If something happens, he's in."

But for now, this is Taylor's job and his team, the long-recognized leader officially named a team captain Wednesday.

Just like two years ago, Taylor will open the season as the starter as his team's first-round rookie quarterback preps just off stage.

"It doesn't add any extra pressure," Taylor said. "Me and Justin, as well as Easton and the whole quarterback room, we have a great relationship. We all teach each other."

## Tyrod Taylor eager to prove he's more than a bridge quarterback for Chargers

By Jeff Miller Los Angeles Times August 16, 2020

He completed only four of 14 passes, was sacked three times and — on the play before being knocked out of the game because of a concussion — drew a penalty for intentional grounding.

The performance was so epically awful that, nearly two years later, Tyrod Taylor is still trying to bounce back, this career-long underdog again driven to prove he really can be a dawg.

"It was just such an abysmal performance that I think people have him figured all wrong now," ESPN analyst Rex Ryan said. "Everybody has bad games. It's just that nobody forgives Tyrod for that game."

This is the Chargers' new projected starting quarterback and that was his most recent start. On Sept. 20, 2018, on a Thursday night against the New York Jets, Taylor helped sink the Cleveland Browns into a 14-0 hole just before halftime.

The franchise hadn't won in 19 games and 635 days, and five months earlier had invested the No. 1 overall pick in Baker Mayfield.

Just a couple hours later, Mayfield had lifted Cleveland — and the success-starved Browns masses — to a stirring 21-17 victory sealed in the final two minutes. That buried Taylor in Bakermania, a fate from which he finally is poised to emerge.

But it took changing teams in free agency in 2019 and the shockingly sudden breaking of the onceforever bond between the Chargers and icon Philip Rivers to make it possible.

With the team set for training camp practice this week, Taylor is back as a starter ... and the man who gave him his first NFL start is convinced everything will work out this time.

"People are going to be stunned at how well Tyrod plays," said Ryan, who coached Taylor for two seasons in Buffalo. "I think he's a starting NFL quarterback, period. And they're going to win. They're just going to do it differently than Chargers fans are used to."

Before looking at where Taylor and the Chargers might be heading, let's examine how the 31-year-old quarterback arrived here.

Taylor has started 46 games in a career that began with him sitting on the bench behind Joe Flacco in Baltimore for four seasons. As a rookie, he threw as many passes (one) for the Ravens as Ray Rice did. Rice played running back.

Cam Newton was the first quarterback drafted in 2011; Taylor was the next to last, going to Baltimore in the sixth round with the 180th overall pick.

The quarterbacks selected before him included Ryan Mallett, Ricky Stanzi and Nathan Enderle.

"I've felt that I've been underappreciated in the past," Taylor acknowledged. "But that has never moved my focus from going out and leading each and every week. ... Yes, playing with something to prove definitely motivates me, but it's not the only thing. I enjoy going out and leading the guys and doing whatever it takes to help the team."

Ryan said he first tried to acquire Taylor in a trade when he was coaching the Jets but was overruled by management. So it wasn't until March 2015 that the two teamed up, Taylor signing with the Bills as a free agent.

He would go 23-20 in his three years as their starter, helping the franchise end a 17-year playoff drought in 2017, the season after Ryan had been fired in favor of Sean McDermott.

Taylor proved himself to be an efficient passer and effective runner, something that will be a marked departure in 2020 for the Chargers, who, for nearly a decade and a half, knew Rivers wasn't running anywhere.

Taylor did all that, and did even more.

"I knew his skills, but what I didn't know about him is the kind of character he has," Ryan said. "This is a phenomenal person, a phenomenal teammate. He's willing to do whatever it takes for the team.

"I think he's so nice and such a good team guy that it hurts him a little bit. A lot of quarterbacks have that mentality like they're going into an old-fashioned western gun fight. Tyrod's got that inside, but he doesn't have it outside."

Taylor didn't allow himself to become a distraction after losing the starting job to Mayfield in Cleveland. When McDermott benched the Bill for a start in 2017, he said nothing that made screaming headlines.

But to understand how much the latter move stung — the Bills started Nathan Peterman instead, leading to his historically miserable five-interception game against the Chargers — Taylor still prefers not to discuss the episode.

His team-first attitude is as ingrained as his work ethic, and this is an athlete who, among other things, rises before the sun to work out, follows a demanding diet and watches video by the hour — all year long.

"It's refreshing to see someone so committed, who takes so much pride in not letting his teammates down," said Jeff Christensen, a quarterback coach who works with Taylor in the offseason. "It leaves you almost speechless. And all of it with Tyrod is genuine."

Rivers, who started every game for this franchise over the last 14 seasons, won 123 of those 224 consecutive starts. He also led the Chargers to five postseason victories, but only one since 2013.

He is a classic drop-back quarterback, known for daring to sling passes into narrowing windows that can offer big payoffs and massive pitfalls. Behind an injured and often-struggling offensive line last season, Rivers threw 20 interceptions.

In his three seasons as a starter with the Bills, Taylor never threw more than six. During 2019, Rivers threw six in December. This was after he threw seven over back-to-back games in November.

"He takes care of the football," Chargers coach Anthony Lynn said of Taylor. "That's the thing I like about him the most. ... I really believe you lose more games than you win. If you take care of the football, your chances are a lot better. At least that's what the analytics say."

Taylor's career interception percentage is 1.5. The list of other active quarterbacks with percentages below 2.0 includes Dak Prescott, Russell Wilson and Tom Brady.

Right tackle Bryan Bulaga spent nine seasons with Green Bay before signing with the Chargers in March. He said it was so rare for Packers quarterback Aaron Rodgers to turn the ball over that, when it did happen, the sight was jarring.

Rodgers, in 6,061 pass attempts, has a career interception percentage of 1.4.

"He knows what to do with the football," Bulaga said, speaking of Taylor. "That's a positive thing. To be quite frank, the biggest thing that kills teams in this league is turnovers. You turn over the football, bad things are going to happen." While Rivers is more apt to make mistakes, he's also more likely to produce results. Taylor never has thrown for more than 20 touchdowns in a single season; Rivers, as a starter, never has thrown for fewer than 21.

Rivers also has 70 career games with at least 300 yards passing. Taylor has one.

But with wide receivers Keenan Allen and Mike Williams, tight end Hunter Henry and running back Austin Ekeler, Taylor said this Chargers offense is more talented and experienced than any he had in Buffalo.

"There's going to be games and there's going to be situations where you have to take those risks and you push the ball down the field," Taylor said. "But there's also going to be times when you have to manage the game and understand you have a defense that's going to get you the ball back."

Among the talents Taylor does possess is an ability to throw the ball deep with precision. Lynn said he first noticed the skill when he was the running backs coach in Buffalo with Taylor under center.

Lynn explained that Taylor's touch on long passes is simply better than most quarterbacks. Particularly with Williams, the threat of firing deep at any moment should be very real for the 2020 Chargers.

Last season, Rivers frequently lofted higharching hopes in the direction of the 6-foot-4, 218-pound Williams. The frequency with which those hopes connected was reflected in Williams' 20.4-yard-per-catch average, tops in the NFL.

"With the receivers that we have, 50/50 balls ... it's not on the 50/50 side if you're throwing it to Mike," Taylor said. "It's more on the 70/30 side or 80/20. And even with Keenan. Most of the time, he's going to win his match-ups."

That long-ball option plus protecting the football plus the ability to take off and run complete the snapshot of Taylor's game.

As for greater detail on that last quality, Taylor has rushed for 107 first downs in his career. Rivers has rushed for 74.

"Just hold the defense accountable for all 11 guys on the field," Taylor explained. "I think we have enough weapons on the offensive side of the ball for sure to be able to have a bunch of explosive plays."

So now it begins anew for a veteran quarterback again starting in front of a prospect in whom the team has invested a first-round pick.

As with Mayfield in Cleveland, Justin Herbert is expected to eventually take over the starting job.

Until then — and who knows when then might be ... a month from now, a year, somewhere in between — Taylor will be out to prove there's a dawg inside him and that dawg still has its teeth.

"I can't say I've been through it all on this journey of mine, but I think I've been through a lot," he said. "And I think those moments have definitely prepared me for the opportunity that I have now."

### How Tyrod Taylor's Journey "Built Him for This Moment"

By Hayley Elwood Chargers.com August 10, 2020

2020 marks quarterback Tyrod Taylor's tenth season in the NFL.

Though he hasn't started since 2018, he's going to get the opportunity to do so this year with the Bolts, one year after the team acquired him in free agency.

Having been in the system for a season, Taylor said the opportunity to get to start under head coach Anthony Lynn "means everything" as the two spent three years together in Buffalo.

"I respect coach," Taylor said of Lynn. "Of course, I worked with him in Buffalo and I was here last year. I respect him and I respect his leadership. I told guys on my first day out here that they have the right person for the job. I'm excited for the opportunity. I know what I'm capable of as well as my teammates. It's only a matter of time before we get to show the rest of the country what we're capable of as a team."

While he said there are similarities between the Chargers offense and the one he played in with the Bills, what excites Taylor is the talent surrounding him. His year in the system working with those guys certainly helps his rapport with them as does the opportunity he had to work out with them during the offseason. After all, building that camaraderie throughout the month of August is of the utmost importance given the absence of preseason games.

"We were able to keep some of the things in the passing game with the Chargers we were successful at last year and (in) years before," he said. "Of course, we have tremendous wide receiver ability and talent, so you want to keep some of the same things. Not to compare teams, the Buffalo team is very different from this Chargers team across the board. We have a tremendous group at the wide receiver position, tight end position and running backs. Just exciting. It's very similar, but different at the same time.

"You have a veteran receiver in Keenan Allen and an up and coming star in Mike Williams. Two tight ends that have experience. Of course, Hunter (Henry), being the guy who's very versatile. (Austin) Ekeler with a bunch of experience as well and JJ (Justin Jackson) who's bouncing back as well."

Tyrod Taylor: "I Know What I'm Capable Of" Throughout his time in the league, Taylor's had his share of peaks and valleys, but he credits all the experience he's had for making him into the quarterback and person he is today.

He views 2020 and this opportunity as a fresh start, and is eager to take everything he's learned and experienced and mold it into his play as a Charger.

"I can't say I've been through it all in this journey of mine since I've been in the NFL, but I think I've been through a lot. I think those moments definitely have prepared me for the opportunity I have now. Backing up Joe (Flacco) in Baltimore, to also being on a Super Bowl-winning team. How that played out that year, and the leadership it took to get to that goal, to not making the playoffs the following year. To going to Buffalo to break a 17-year playoff (drought,) to getting traded (to Cleveland) the next year, and (then) ending up out here in L.A. I think a lot of those things have built me for this moment and I take those into consideration.

"It's a new year, it's a new beginning. But at the same time, you can learn from the past and continue to push forward and let it make you a better player. I think I've learned a lot from the people I've played with and the coaches I've been around, and I just add it all to my game."

#### JERRY TILLERY

### Jerry Tillery's sophomore surge bolsters Chargers defensive line

By Gilbert Manzano Orange County Register September 24, 2020

COSTA MESA —The Chargers were often mentioned in recent seasons for having one of the best defensive lines in the NFL because of Pro Bowl pass rushers Joey Bosa and Melvin Ingram. But it wasn't known as the best, like the 2017 Philadelphia Eagles or last season's San Francisco 49ers.

Those memorable defensive lines led their teams to the Super Bowl because of depth. The Chargers haven't had that, but they were aware of the lack of production from interior defensive linemen and backup pass rushers.

The Chargers drafted defensive tackles Justin Jones (2018) and Jerry Tillery (2019) and this offseason signed two-time Pro Bowl nose tackle Linval Joseph. They also made former linebacker Uchenna Nwosu a full-time pass rusher.

The plan for depth took longer than expected, but the results are starting to show. The Chargers made Chiefs quarterback Patrick Mahomes look ordinary for three-plus quarters last week and gave Bengals rookie quarterback Joe Burrow a rough debut in Week 1.

Defensive end Isaac Rochell is thinking big after the early results.

"I just think we got extreme depth," Rochell said Thursday. "We have great players with great depth. ... I think having that much depth is rare and I think that much depth can lead to championships."

Two games into the season, the Chargers ranked second in quarterback hurries (19) and quarterback pressures (29). The Pittsburgh Steelers ranked first in both categories with 20 quarterback hurries and 40 quarterback pressures.

The emergence of Tillery this season has allowed Chargers defensive line coach Giff Smith to get creative with his in-game rotations. Tillery's versatility was supposed to give the Chargers depth last season, but the 2019 first-round pick struggled in his rookie season.

Tillery has had a sophomore surge, and he's producing in multiple positions with the starters and second rotation. Tillery has five quarterback pressures, three quarterbacks knockdowns, one sack and one blocked extra-point attempt.

"He's a scary, scary man," Joseph said Wednesday about Tillery.

The Chargers haven't missed a beat with their second defensive line unit of Tillery, Nwosu, Rochell and defensive tackle Damion Square.

Last week, Tillery saw many snaps with the starting unit. He might be asked to start Sunday against the Carolina Panthers if Jones isn't fully recovered from his shoulder injury.

Tillery struggled in his three starts last season. The Chargers aren't worried about him anymore.

"Super proud of Jerry," Rochell said. "He's a guy I've known now for years and he's just matured a lot. You continue to see that process here. The guy is killing it. ... I know he's going to continue to get better."

### TRAI TURNER

### Pro Bowl Guard Trai Turner Ready For 'Fresh Start' with Chargers

By Chris Hayre Chargers.com March 19, 2020

A 26-year-old offensive lineman with 80 starts, five straight Pro Bowl nods and a Super Bowl appearance on his NFL resume is switching teams – and coasts.

On Wednesday, the Chargers acquired guard Trai Turner from the Carolina Panthers in exchange for offensive tackle Russell Okung. A combination of youth and experience, Turner becomes a major piece to a new-look offensive line led by position coach James Campen.

"It's kind of like a fresh start," Turner said. "I get to be in a new facility, new teammates, new coaches, new city. I'm looking at it as like a rejuvenation of my football career."

Turner's credentials are as impressive as any Olineman in the league. A third-round draft pick in 2014, the former LSU standout entered the NFL at 20 years old and started nine games his rookie season.

In 2015, Turner played 98 percent of Carolina's offensive snaps. The Panthers owned the league's highest-scoring offense (31.3 points per game) that season and went 15-1 before losing to the Denver Broncos in Super Bowl 50.

Browse through some photos of the Chargers newly acquired offensive lineman, Trai Turner, a five-time pro bowler who spent the first six years of his career in Carolina.

Leadership comes in multiple forms. Turner's accolades bring instant credibility to a unit that features several young players across the line, including Trey Pipkins, Trent Scott, Dan Feeney, Forrest Lamp and Scott Quessenberry.

"I firmly believe you lead by actions first," Turner said. "I plan to do that by leading with my actions first and foremost, and then see where it goes from there. I just want to come in and lead by example – do what I'm supposed to do in workouts, do what I'm supposed to do in the classroom, and most importantly, do what I'm supposed to do on the field."

Turner said he expects to start at right guard for the Chargers, the position he largely played during his six seasons in Carolina. He's already had a "good conversation" with Campen, who spent 11 seasons as the Green Bay Packers' offensive line coach before joining the Cleveland Browns in 2019.

"I'm excited about getting coached up by him," Turner said. Sharing the field with explosive offensive weapons isn't new to Turner, either. He blocked for Panthers quarterback Cam Newton, helping him to win MVP in 2015. Last season, Christian McCaffrey had 2,392 yards from scrimmage and broke his own NFL record for catches by a running back (116).

Turner said he likes what he's seen from a Chargers offense that includes wide receivers Keenan Allen and Mike Williams, tight end Hunter Henry, and running back Austin Ekeler. He added that he's also heard positive things about quarterback Tyrod Taylor.

Still, with free agency in its early stages and the draft over a month away, the roster continues to evolve

"Whoever may be back there, I'm just ready to do my job so everyone around me can shine – because when they look good, I look better."