

Denver Broncos Weekly Release

3 World Championships • 8 Super Bowls • 10 AFC Title Games 15 AFC West Titles • 22 Playoff Berths • 29 Winning Seasons

Denver Broncos Football Media Relations Staff:

Patrick Smyth, Chief Communications Officer Erich Schubert, Senior Director of Communications & Content Megan Boyle, Strategic Communications Manager Jordan Beasley, Football Communications Manager Tyler Gorse, Public Relations Assistant



Denver Broncos (4-12)

Los Angeles Chargers (10-6)

Sunday, Jan. 8, 2022 • 2:25 p.m. MST Empower Field at Mile High • Denver

BRONCOS WRAP 2022 SEASON AGAINST L.A. CHARGERS AT EMPOWER FIELD AT MILE HIGH



The Denver Broncos (4-12) will wrap the 2022 regular season on Sunday and face the Los Angeles Chargers (10-6) at 2:25 p.m. MST at Empower Field at Mile High. The Broncos, who have 499 regular-season wins and 299 victories at home, are one win away from 500 and 300, respectively, in team annals.

2022 DENVER BRONCOS SCHEDULE

PRESEASON (2-1)

Wk.	Day	Date	Opponent	Site	Time/Score	TV/Rec.
1	Sat.	Aug. 13	DALLAS	Empower Field at Mile High	W, 17-7	1-0
2	Sat.	Aug. 20	at Buffalo	Highmark Stadium	L, 15-42	1-1
3	Sat.	Aug. 27	MINNESOTA	Empower Field at Mile High	W, 23-13	2-1
REC	GULAR	SEASON	(4-12)			
Wk.	Day	Date	Opponent	Site	Time	TV/Rec.
1	Mon.	Sept. 12	at Seattle	Lumen Field	L, 16-17	0-1
2	Sun.	Sept. 18	HOUSTON	Empower Field at Mile High	W, 16-9	1-1
3	Sun.	Sept. 25	SAN FRANCISCO	Empower Field at Mile High	W, 11-10	2-1
4	Sun.	Oct. 2	at Las Vegas	Allegiant Stadium	L, 23-32	2-2
5	Thu.	Oct. 6	INDIANAPOLIS	Empower Field at Mile High	L, 9-12 (OT)	2-3
6	Mon.	Oct. 17	at L.A. Chargers	SoFi Stadium	L, 16-19 (OT)	2-4
7	Sun.	Oct 23	N.Y. JETS	Empower Field at Mile High	L, 9-16	2-5
8	Sun.	Oct. 30	at Jacksonville	Wembley Stadium (London)	W, 21-17	3-5
9	Sun.	Nov. 6	BYE			
10	Sun.	Nov. 13	at Tennessee	Nissan Stadium	L, 10-17	3-6
11	Sun.	Nov. 20	LAS VEGAS	Empower Field at Mile High	L, 16-22	3-7
12	Sun.	Nov. 27	at Carolina	Bank of America Stadium	L, 10-23	3-8
13	Sun.	Dec. 4	at Baltimore	M&T Bank Stadium	L, 9-10	3-9
14	Sun.	Dec. 11	KANSAS CITY	Empower Field at Mile High	L, 28-34	3-10
15	Sun.	Dec. 18	ARIZONA	Empower Field at Mile High	W, 24-15	4-10
16	Sun.	Dec. 25	at L.A. Rams	SoFi Stadium	L, 14-51	4-11
17	Sun.	Jan. 1	at Kansas City	GEHA Field at Arrowhead Stadium	L, 24-27	4-12
18	Sun.	Jan. 8	L.A. CHARGERS	Empower Field at Mile High	2:25 p.m. MST	CBS
	+ A I I A	IFI	l d . d - d O d	- form Marks F 40 Hallets	to be a second division	4 - 41

* - All NFL games scheduled Sundays from Weeks 5-18 are eligible to be moved due to the league's flexible scheduling format; ^ - For Week 18, two Saturday games and the Sunday night game will be announced no later than six days prior to Jan. 7.

ON THE AIRWAVES:

TELEVISION (CBS)

Play-by-Play: Andrew Catalon Analyst: James Lofton Sideline: Aditi Kinkhabwala

LOCAL RADIO (KOA - 850 AM/94.1 FM)

Play-by-Play: Dave Logan Analyst: Rick Lewis Sideline: Susie Wargin

QUICK HITS

The Broncos own a 69-55-1 (.552) all-time regular-season record against the Chargers, including a 43-18-1 (.694) mark at home. **See Page 3**

General Manager **George Paton**, who was awarded the 2022 Best Draft Award in March, enters his second season with the Broncos. **See Page 6**

Quarterback **Russell Wilson**, who has 305 career passing touchdowns, became the fifth-active signal caller to reach 300 for his carer. **See Page 9**

Quarterback **Russell Wilson** has totaled the third-most rushing yards (4.948) among all quarterbacks in NFL history. **See Page 10**

Running back Latavius Murray is 1-of-5 active ball carriers with 6,000+ career rushing yards and 50 or more rushing touchdowns. See Page 11

Wide receiver **Courtland Sutton**, who eclipsed the 3,000-yard career receiving yards plateau in Week 4 at Las Vegas, became the third-fastest Bronco to reach the mark in team history (54 games). **See Page 11**

Wide receiver **Jerry Jeudy** caught three touchdown passes against the Chiefs in Week 14, becoming the first Bronco to accomplish the feat since wide receiver **Demaryius Thomas** in 2014. **See Page 12**

Wide receiver **Jalen Virgil**, who collected a 66-yard touchdown reception in Week 10, became just the seventh Broncos WR to score in his NFL debut and first since Demaryius Thomas in 2010. **See Page 12**

After allowing just 18.9 points per game in 2021, the Broncos' defense has limited opponents to only 20.7 points per game this season which is the sixth-best mark in the AFC. **See Page 13**

The Broncos' D, which led the league in red zone defense in consecutive seasons from 2019-20 ranks fourth in red zone efficiency in 2022 (48.8% — 21 TDs allowed in 43 opponent red zone trips). **See Page 13**

Inside linebacker **Alex Singleton** has recorded the second most 20+ tackle games (2) among all NFL players in league history. **See Page 14**

Safety **Justin Simmons**, who has 27 career interceptions, has totaled the fourth-most INTs by a Broncos safety in team history. **See Page 15**

Safety **Kareem Jackson** is 1-of-3 defensive backs to accumulate 800+ tackles, 20+ interceptions and 100+ PDs since 2010. **See Page 16**

Cornerback **Pat Surtain II** has posted the third-most passes defensed (24) among all Broncos in their first 32 career games. **See Page 16**

Punter **Corliss Waitman** garnered Special Teams Player of the Week honors for Week 3, becoming just the fourth punter in franchise history to garner the distinction. **See Page 17**

Kicker Brandon McManus owns the second-highest FG% in team history (82.0) and ranks second in total points and field goals made. See Page 18



BRONCOS/CHARGERS TEAM COMPARISON (2022)



NFL Top 10 **NFL Bottom 10**



4-12	10-6
4-12	10-0

GENERAL

-1 (T-17th)	TURNOVER MARGIN (RK)	+5 (T-6th)
29:23 (24th)	TIME OF POSSESSION AVG. (RK)	30:35 (8th)

	OFFENSE	
316.0 (24th)	NET YARDS PER GAME (RK)	359.8 (9th)
5.0 (26th)	YARDS PER PLAY (RK)	5.3 (20th)
16.0 (32nd)	POINTS PER GAME (RK)	22.7 (13th)
108.1 (22nd)	NET RUSHING YPG (RK)	91.6 (30th)
207.9 (19th)	NET PASSING YPG (RK)	268.2 (4th)
14 (T-20th)	HAD INTERCEPTED (RK)	10 (T-7th)
8 (T-11th)	FUMBLES LOST (RK)	7 (T-7th)
22 (T-23rd)	GIVEAWAYS (RK)	17 (T-3rd)
61 (32nd)	SACKS ALLOWED (RK)	38 (18th)
28.4% (32nd)	THIRD DOWN PCT. (RK)	43.2% (8th)
54.6% (16th)	RED ZONE PCT. (RK)	52.6% (T-19th)

DEFENSE

318.0 (7th)	NET YARDS PER GAME (RK)	338.3 (19th)
5.0 (5th)	YARDS PER PLAY (RK)	5.8 (27th)
20.7 (10th)	POINTS PER GAME (RK)	22.1 (T-18th)
112.9 (12th)	NET RUSHING YPG (RK)	142.1 (27th)
205.1 (12th)	NET PASSING YPG (RK)	196.3 (6th)
15 (T-6th)	INTERCEPTIONS (RK)	13 (T-13th)
6 (T-25th)	FUMBLE RECOVERIES (RK)	9 (T-11th)
21 (T-13th)	TAKEAWAYS (RK)	22 (12th)
35 (T-21st)	SACKS (RK)	38 (T-15th)
33.0% (2nd)	THIRD DOWN PCT. (RK)	39.0% (16th)
48.8% (T-4th)	RED ZONE PCT. (RK)	52.3% (10th)

SPECIAL TEAMS

46.5 (17th)	GROSS PUNTING AVG. (RK)	42.8 (31st)
41.6 (13th)	NET PUNTING AVG. (RK)	41.0 (16th)
8.8 (18th)	PUNT RETURN AVG. (RK)	11.2 (4th)
7.7 (8th)	PUNT RETURN AVG. AGAINST (RK)	3.4 (1st)

17.5 (32nd) KICKOFF RETURN AVG. (RK) 19.0 (30th) 21.2 (11th) KICKOFF RETURN AVG. AGAINST (RK) 21.1 (9th)

77.1% (28th) 93.5% (3rd) FIELD GOAL PCT. (RK)

PENALTIES

110 (31st) **PENALTIES COMMITTED** 76 (3rd) 101 (5th) **OPPONENT PENALTIES COMMITTED** 77 (30th)

BRONCOS/CHARGERS INDIVIDUAL COMPARISON (2022)

Difortooo/offariation individ	JOHE JOHN HINGON (EULE)		
BRONCOS	CHARGERS		
PASSING	YARDS .		
Wilson	Herbert 4,466		
Wilson 3,241 Rypien 483	Daniel27		
RUSHING			
Murray600	Ekeler881		
Gordon*			
Wilson259	Herbert148		
RECEIVING			
Jeudy818			
Sutton			
Dulcich*	Ekeler686		
POINTS S			
McManus102			
Jeudy36			
Murray26	Hopkins*		
<u>INTERCE</u>	PTIONS		
Simmons6	Callahan		
Three Players 2			
Three Players1	Four Players1		
SAC	<u>KS</u>		
Dre'Mont Jones* 6.5	Mack 8.0		
Chubb* 5.5	Fox6.5		
D. Williams 4.5	Tranquill5.0		
DEFENSIVE TACKLES (PRESS BOX TOTALS)		
Singleton	Tranquill		
Jewell	James109		
Jackson99	Murray		
Mathis	Davis		
Simmons / Surtain II59	Adderley59		
KICKOFF RETU	JRNS (AVG.)		
Washington 18 (18.9)	Carter 26 (19.1)		
PUNT RETUF			
Washington 32 (8.5)	Carter 27 (11.2)		
FIELD G	OALS		
McManus 27/35 (.771)	Dicker 19/20 (.950)		
PUNTS (GROSS/NET AVG.)			
Waitman 91 (46.5/41.6)	Scott 68 (42.8/41.0)		
. 51			

* - Player not currently on active roster



BRONCOS/CHARGERS REGULAR-SEASON SERIES BREAKDOWN

Series Meetings: 125

Broncos Record: 69-55-1 (Home: 43-18-1 / Away: 26-37-0)

First Game: LAC 23, at Den. 19 (10/16/60)

Last Game: at LAC 19, Den. 16 OT (10/17/22)

Current Streak: Lost 2

 Longest Den. Win Streak:
 7 (11/16/75 - 9/17/78)

 Longest LAC Win Streak:
 6 (12/22/63 - 10/30/66)

 Last Den. Home Win:
 at Den. 28, LAC 13 (11/28/21)

 Last Den. Home Loss:
 LAC 23, at Den. 9 (12/30/18)

 Last Den. Road Win:
 Den. 20, at LAC 13 (10/6/19)

 Last Den. Road Loss:
 at LAC 19, Den. 16 OT (10/17/22)

 LAC Shutouts:
 4x, last (10/22/17): at L.A. 21, Den. 0

 Most Den. Points:
 50, (10/6/63): at Den. 50, S.D. 34

 Most LAC Points:
 58, (12/22/63): at S.D. 58, Den. 20

6x, last (10/2/88): Den. 12, at S.D. 0

Total Den. Points: 2,650
Total LAC Points: 2,688
Average Den. Points: 21.2
Average LAC Points: 21.5

Den. Shutouts:

Largest Den. Win: 35, (12/21/97): at Den. 38, S.D. 3

Largest LAC Win: 38, 2x, last (10/7/07): S.D. 41, at Den. 3

Most Pts., Both Teams: 84, (10/6/63): at Den. 50, S.D. 34

Fewest Pts., Both Teams: 7, (10/7/79): at Den. 7, S.D. 0

BRONCOS/CHARGERS ALL-TIME RESULTS

Season (Date)	W/L	Result	Site
1960 (10/16)	L	Los Angeles 23, @Denver 19	Bears Stadium
1960 (12/10)	L	@Los Angeles 41, Denver 33	Los Angeles Coliseum
1961 (10/29)	L	@San Diego 37, Denver 0	Balboa Stadium
1961 (11/12)	L	San Diego 19, @Denver 16	Bears Stadium
1962 (9/7)	W	@Denver 30, San Diego 21	Bears Stadium
1962 (11/4)	W	Denver 23, @San Diego 20	Balboa Stadium
1963 (10/6)	W	@Denver 50, San Diego 34	Bears Stadium
1963 (12/22)	L	@San Diego 58, Denver 20	Balboa Stadium
1964 (10/18)	L	@San Diego 42, Denver 14	Balboa Stadium
1964 (11/8)	L	San Diego 31, @Denver 20	Bears Stadium
1965 (9/11)	L	@San Diego 34, Denver 31	Balboa Stadium
1965 (11/7)	L	San Diego 35, @Denver 21	Bears Stadium
1966 (10/30)	L	@San Diego 24, Denver 17	Balboa Stadium
1966 (11/27)	W	@Denver 20, San Diego 17	Bears Stadium
1967 (10/22)	L	San Diego 38, @Denver 21	Bears Stadium
1967 (11/23)	L	@San Diego 24, Denver 20	Balboa Stadium
1968 (10/20)	L	@San Diego 55, Denver 24	San Diego Stadium
1968 (12/1)	L	San Diego 47, @Denver 23	Bears Stadium
1969 (11/2)	W	@Denver 13, San Diego 0	Bears Stadium
1969 (11/23)	L	@San Diego 45, Denver 24	San Diego Stadium
1970 (11/8)	L	@San Diego 24, Denver 21	San Diego Stadium
1970 (12/13)	T	@Denver 17, San Diego 17	Mile High Stadium
1971 (10/17)	W	@Denver 20, San Diego 16	Mile High Stadium
1971 (12/12)	L	@San Diego 45, Denver 17	San Diego Stadium
1972 (9/24)	L	@San Diego 37, Denver 14	San Diego Stadium
1972 (12/10)	W	@Denver 38, San Diego 13	Mile High Stadium
1973 (11/11)	W	@Denver 30, San Diego 19	Mile High Stadium
1973 (12/9)	W	Denver 42, @San Diego 28	San Diego Stadium
1974 (10/20)	W	@Denver 27, San Diego 7	Mile High Stadium
1974 (12/15)	L	@San Diego 17, Denver 0	San Diego Stadium
1975 (11/16)	W	Denver 27, @San Diego 17	San Diego Stadium

- 20			
1975 (11/30)	W	@Denver 13, San Diego 10 (OT)	Mile High Stadium
1976 (10/3)	W	@Denver 26, San Diego 0	Mile High Stadium
1976 (11/14)	W	Denver 17, @San Diego 0	San Diego Stadium
1977 (11/13)	W	Denver 17, @San Diego 14	San Diego Stadium
1977 (12/11)	W	@Denver 17, San Diego 9	Mile High Stadium
1978 (9/17)	W	@Denver 27, San Diego 14	Mile High Stadium
1978 (10/8)	L	@San Diego 23, Denver 0	San Diego Stadium
1979 (10/7)	W	@Denver 7, San Diego 0	Mile High Stadium
1979 (12/17)	L	@San Diego 17, Denver 7	San Diego Stadium
1980 (9/21)	L	San Diego 30, @Denver 13	Mile High Stadium
1980 (11/9)	W	Denver 20, @San Diego 13	San Diego Stadium
1981 (9/27)	W	@Denver 42, San Diego 24	Mile High Stadium
1981 (11/29)	L	@San Diego 34, Denver 17	Jack Murphy Stadium
1982 (9/12)	L	San Diego 23, @Denver 3	Mile High Stadium
1982 (11/28)	L	@San Diego 30, Denver 20	Jack Murphy Stadium
1983 (10/23)	W	@Denver 14, San Diego 6	Mile High Stadium
1983 (11/27)	L	@San Diego 31, Denver 7	Jack Murphy Stadium
1984 (11/11)	W	@Denver 16, San Diego 13	Mile High Stadium
1984 (12/9)	W	Denver 16, @San Diego 13	Jack Murphy Stadium
1985 (11/3)	L	@San Diego 30, Denver 10	Jack Murphy Stadium
1985 (11/17)	W	@Denver 30, San Diego 24 (OT)	Mile High Stadium
1986 (10/12)	W	Denver 31, @San Diego 14	Jack Murphy Stadium
1986 (11/9)	L	San Diego 9, @Denver 3	Mile High Stadium
1987 (11/29)	W	Denver 31, @San Diego 17	Jack Murphy Stadium
1987 (12/27)	W	@Denver 24, San Diego 0	Mile High Stadium
1988 (9/11)	W	@Denver 34, San Diego 3	Mile High Stadium
1988 (10/2)	W	Denver 12, @San Diego 0	Jack Murphy Stadium
1989 (10/8)	W	@Denver 16, San Diego 10	Mile High Stadium
1989 (12/24)	L	@San Diego 19, Denver 16	Jack Murphy Stadium
1990 (11/11)	L	@San Diego 19, Denver 7	Jack Murphy Stadium
1990 (12/16)	W	@Denver 20, San Diego 10	Mile High Stadium
1991 (9/22)	W	@Denver 27, San Diego 19	Mile High Stadium
1991 (12/22)	W	Denver 17, @San Diego 14	Jack Murphy Stadium
1992 (9/13)	W	@Denver 21, San Diego 13	Mile High Stadium
1992 (10/25)	L	@San Diego 24, Denver 21	Jack Murphy Stadium
1993 (9/12)	W	@Denver 34, San Diego 17	Mile High Stadium
1993 (12/5)	L	@San Diego 13, Denver 10	Jack Murphy Stadium
1994 (9/4)	L	San Diego 37, @Denver 34	Mile High Stadium
1994 (10/23)	W	Denver 20, @San Diego 15	Jack Murphy Stadium
1995 (9/24)	L	@San Diego 17, Denver 6	Jack Murphy Stadium
1995 (11/19)	W	@Denver 30, San Diego 27	Mile High Stadium
1996 (10/6)	W	@Denver 28, San Diego 17	Mile High Stadium
1996 (12/22)	L	@San Diego 16, Denver 10	Jack Murphy Stadium
1997 (11/30)	W	Denver 38, @San Diego 28	Qualcomm Stadium
1997 (12/21)	W	@Denver 38, San Diego 3	Mile High Stadium
1998 (11/8)	W	@Denver 27, San Diego 10	Mile High Stadium
1998 (11/29)	W	Denver 31, @San Diego 16	Qualcomm Stadium
1999 (11/7)	W	Denver 33, @San Diego 17	Qualcomm Stadium
1999 (1/2)	L	San Diego 12, @Denver 6	Mile High Stadium
2000 (10/8)	W	Denver 21, @San Diego 7	Qualcomm Stadium
2000 (11/19)	W	@Denver 38, San Diego 37	Mile High Stadium
2001 (10/21)	L	@San Diego 27, Denver 10	Qualcomm Stadium
2001 (11/11)	W	@Denver 26, San Diego 16	INVESCO Field at Mile High
2002 (10/6)	W	@Denver 26, San Diego 9	INVESCO Field at Mile High
2002 (12/1)	L	@San Diego 30, Denver 27 (OT)	Qualcomm Stadium
2003 (9/14)	W	Denver 37, @San Diego 13	Qualcomm Stadium
2003 (11/16)	W	@Denver 37, San Diego 8	INVESCO Field at Mile High
2004 (9/26)	W	@Denver 23, San Diego 13	INVESCO Field at Mile High
2004 (12/5)	L	@San Diego 20, Denver 17	Qualcomm Stadium



2005 (9/18)	W	@Denver 20, San Diego 17	INVESCO Field at Mile High
2005 (12/31)	W	Denver 23, @San Diego 7	Qualcomm Stadium
2006 (11/19)	L	San Diego 35, @Denver 27	INVESCO Field at Mile High
2006 (12/10)	L	@San Diego 48, Denver 20	Qualcomm Stadium
2007 (10/7)	L	San Diego 41, @Denver 3	INVESCO Field at Mile High
2007 (12/24)	L	@San Diego 23, Denver 3	Qualcomm Stadium
2008 (9/14)	W	@Denver 39, San Diego 38	INVESCO Field at Mile High
2008 (12/28)	L	@San Diego 52, Denver 21	Qualcomm Stadium
2009 (10/19)	W	Denver 34, @San Diego 23	Qualcomm Stadium
2009 (11/22)	L	San Diego 32 @Denver 3	INVESCO Field at Mile High
2010 (11/22)	L	@San Diego 35, Denver 14	Qualcomm Stadium
2010 (1/2)	L	San Diego 33, @Denver 28	INVESCO Field at Mile High
2011 (10/9)	L	San Diego 29, @Denver 24	Sports Authority Field at Mile High
2011 (11/27)	W	Denver 16, @San Diego 13 (0	T) Qualcomm Stadium
2012 (10/15)	W	Denver 35, @San Diego 24	Qualcomm Stadium
2012 (11/18)	W	@Denver 30, San Diego 23	Sports Authority Field at Mile High
2013 (11/10)	W	Denver 28, @San Diego 20	Qualcomm Stadium
2013 (12/12)	L	San Diego 27, @Denver 20	Sports Authority Field at Mile High
2014 (1/12)	W	@Denver 24, San Diego 17*	Sports Authority Field at Mile High
2014 (10/23)	W	@Denver 35, San Diego 21	Sports Authority Field at Mile High
2014 (12/14)	W	Denver 22, @San Diego 10	Qualcomm Stadium
2015 (12/6)	W	Denver 17, @San Diego 3	Qualcomm Stadium
2015 (1/3)	W	@Denver 27, San Diego 20	Sports Authority Field at Mile High
2016 (10/13)	L	@San Diego 21, Denver 13	Qualcomm Stadium
2016 (10/30)	W	@Denver 27, San Diego 19	Sports Authority Field at Mile High
2017 (9/11)	W	@Denver 24, Los Angeles 21	Sports Authority Field at Mile High
2017 (10/22)	L	@Los Angeles 21, Denver 0	StubHub Center
2018 (11/18)	W	Denver 23, @Los Angeles 22	StubHub Center
2018 (12/30)	L	Los Angeles 23, @Denver 9	Broncos Stadium at Mile High
2019 (10/6)	W	Denver 20, @Los Angeles 13	Dignity Health Sports Park
2019 (12/1)	W	@Denver 23, Los Angeles 20	Empower Field at Mile High
2020 (11/1)	W	@Denver 31, Los Angeles 30	Empower Field at Mile High
2020 (12/27)	L	@Los Angeles 19, Denver 16	SoFi Stadium
2021 (11/28)	W	@Denver 28, Los Angeles 13	Empower Field at Mile High
2022 (1/2)	L	@Los Angeles 34, Denver 13	SoFi Stadium
2022 (10/17)	L	@Los Angeles 19, Denver 16 0	T SoFi Stadium
*2013 AFC Divis	ional Play	/off	

Saturday, Jan. 7
Kansas City at Las Vegas1:30 p.m. (PST)
Tennessee at Jacksonville
Sunday, Jan. 8
Minnesota at Chicago
Carolina at New Orleans
Tampa Bay at Atlanta
New England at Buffalo 1 p.m. (EST)
Houston at Indianapolis 1 p.m. (EST)
N.Y. Jets at Miami
Cleveland at Pittsburgh 1 p.m. (EST)
L.A. Rams at Seattle
Arizona at San Francisco
L.A. Chargers at Denver 2:25 p.m. (MST)
N.Y. Giants at Philadelphia
Dallas at Washington
Detroit at Green Bay7:20 p.m. (CST)
Baltimore at CincinnatiTBD

WHAT TO WATCH FOR VS. L.A. CHARGERS

TEAM (499 regular-season wins)

*- Needs one win to become the 17th franchise in NFL history to reach 500 regular-season wins and just the ninth since 1960.

TEAM (299 regular-season wins at home)

*- Needs one win to collect the franchise's 300th home victory, becoming the eighth team to reach the milestone since 1960.

DT D.J. JONES (6 passes defensed in 2022)

*- Needs one pass defensed to tie former Broncos DT Malik Jackson for the most PDs by a Broncos defensive tackle in a single season.

RB LATAVIUS MURRAY (54 career rushing touchdowns)

*- Needs one rushing touchdown to tie RB Melvin Gordon III for the fourth-most rushing TDs (55) by an active running back.

S JUSTIN SIMMONS (27 career interceptions)

*- Needs one interception to tie safety Steve Foley for the second-most interceptions by a Broncos player (28) in his first seven seasons.

ILB ALEX SINGLETON (141 tackles in 2022)

*- Needs 13 tackles to surpass linebacker Michael Brooks for the second-most tackles by a Bronco in a single season.

CB PAT SURTAIN II (24 PDs in first 32 career games)

*- Needs one pass defensed to tie CB Kelly Herndon for the second-most PDs (25) by a Bronco in his first 33 career games.

QB RUSSELL WILSON (4,948 career rushing yards)

*- Needs 52 rushing yards to become the first quarterback in league history to pass for 40,000 yards and rush for 5,000.

2022 BRONCOS ASSISTANT COACHING STAFF

(S) - Sideline; (B) - Booth OFFENSE

Justin Outten (B)	Offensive Coordinator
Zach Azzanni (S)	Wide Receivers
Ramon Chinyoung (B)	
Zach Grossi (B)	Quality Control
Mateo Kambùi (S)	Coaching Fellow
Klint Kubiak (S)	Passing Game/Quarterbacks
Jake Moreland (S)	Tight Ends
Ben Steele (S)	Offensive Line
Tyrone Wheatley (S)	Running Backs

DEFENSE

Ejiro Evero (S)	Defensive Coordinator
Ola Adams (B)	
Dom Capers (B)	Sr. Defensive Assistant
A.C. Carter (B)	
Marcus Dixon (S)	
Peter Hansen (S)	Linebackers
Bill Kollar (S)	
Christian Parker (S)	Defensive Backs
DeAndre Thompson (B)	Coaching Fellow
Bert Watts (S)	Outside Linebackers

SPECIAL TEAMS

Mike Mallory (S).....Special Teams Coach

COACHING SUPPORT STAFF

Derek Haithcock (S)Assistant to Head Coach
John Vieira (B)	Instructional Designer
Brad Miller (B)	Football Strategy Analyst

STRENGTH AND CONDITIONING

OTTLEMA		110	
Loren Landow (S)	Strength	and	Conditioning
Richard Guarasció (S).	Assistant Strength	and	Conditioning
Korey Jones(S)			
Pierre Ngo (S)	Assistant Strength	and	Conditioning



				2022	NFL	STAN	IDINGS	S			
AFC Eas	t										
Team	W	L	Т	Pct	PF	PA	Home	Road	Div	AFC	NFC
Buf. Y	12	3	0	.800	420	263	6-1	6-2	3-2	8-2	4-1
N.E.	8	8	0	.500	341	312	4-4	4-4	3-2	6-5	2-3
Mia.	8	8	0	.500	386	393	5-2	3-6	2-3	6-5	2-3
NYJ	7	9	0	.438	290	305	3-5	4-4	2-3	5-6	2-3
AFC Nor	rth										
Team	W	L	T	Pct	PF	PA	Home	Road	Div	AFC	NFC
Cin. ×	11	4	0	.733	391	306	5-1	6-3	2-3	7-3	4-1
Bal. x	10	6	0	.625	334	288	5-3	5-3	3-2	6-5	4-1
Pit.	8	8	0	.500	280	332	3-4	5-4	2-3	4-7	4-1
Cle.	7	9	0	.438	347	353	4-4	3-5	3-2	4-7	3-2
AFC Sou	ıth										
Team	W	L	Т	Pct	PF	PA	Home	Road	Div	AFC	NFC
Jac.	8	8	0	.500	384	334	4-3	4-5	3-2	7-4	1-4
Ten.	7	9	0	.438	282	339	3-5	4-4	3-2	5-6	2-3
Ind.	4	11	1	.281	258	395	2-5	2-6-1	1-3-1	4-6-1	0-5
Hou.	2	13	1	.156	257	389	0-7-1	2-6	2-2-1	2-8-1	0-5
AFC We	st										
Team	W	L	Т	Pct	PF	PA	Home	Road	Div	AFC	NFC
K.C. y	13	3	0	.813	465	356	7-1	6-2	5-0	8-3	5-0
LAC x	10	6	0	.625	363	353	5-3	5-3	2-3	7-4	3-2
L.V.	6	10	0	.375	382	387	4-3	2-7	3-2	5-6	1-4
Den.	4	12	0	.250	256	331	3-4	1-8	0-5	2-9	2-3
NFC Eas	st										
Team	W	L	Т	Pct	PF	PA	Home	Road	Div	NFC	AFC
Phi.x	13	3	0	.813	455	328	6-2	7-1	3-2	8-3	5-0
Dal. ×	12	4	0	.750	461	316	8-1	4-3	4-1	8-3	4-1
NYG ×	9	6	1	.594	349	349	5-3-1	4-3	1-3-1	4-6-1	5-0
Was.	7	8	1	.469	295	337	3-5	4-3-1	1-3-1	4-6-1	3-2
NFC No	rth										
Team	W	L	T	Pct	PF	PA	Home	Road	Div	NFC	AFC
Min. y	12	4	0	.750	395	414	8-1	4-3	3-2	7-4	5-0
Det.	8	8	0	.500	433	411	5-4	3-4	4-1	6-5	2-3
G.B.	8	8	0	.500	354	351	5-3	3-5	3-2	6-5	2-3
Chi.	3	13	0	.188	313	434	2-6	1-7	0-5	1-10	2-3
NFC Sou	uth										
Team	W	L	T	Pct	PF	PA	Home	Road	Div	NFC	AFC
T.B. ^y	8	8	0	.500	296	328	5-4	3-4	4-1	8-3	0-5
N.O.	7	9	0	.438	323	335	4-4	3-5	2-3	5-6	2-3
Car.	6	10	0	.375	337	367	5-4	1-6	3-2	5-6	1-4
Atl.	6	10	0	.375	335	369	5-3	1-7	1-4	5-6	1-4
NFC We	st										
Team	W	L	T	Pct	PF	PA	Home	Road	Div	NFC	AFC
	12	4	0	.750	412	264	7-1	5-3	5-0	9-2	3-2
S.F. ^y		8	0	.500	388	385	4-4	4-4	3-2	5-6	3-2
S.F. ^y Sea.	8	O									
	8 5	11	0	.313	291	365	4-5	1-6	1-4	3-8	2-3
Sea.					291 327		4-5 1-8	1-6 3-4	1-4 1-4		2-3 1-4

YEAR PRESEASON REG. SEASON PLAYOFFS 1960 0-5 4-9-1 0-0 1961 1-4 3-11 0-0 1962 2-2 .7-7 0-0 1963 2-3 2-11-1 0-0 1964 2-3 2-11-1 0-0 1965 1-4 4-10 0-0 1966 1-3 4-10 0-0 1967 3-1 3-11 0-0 1968 1-4 5-9 0-0 1969 1-4 5-8-1 0-0 1970 3-2 5-8-1 0-0 1971 1-4 4-9-1 0-0 1972 2-3 5-9 0-0 1973 2-3 7-5-2 0-0 1974 4-2 7-6-1 0-0
1960 0-5 4-9-1 0-0 1961 1-4 3-11 0-0 1962 2-2 7-7 0-0 1963 2-3 2-11-1 0-0 1964 2-3 2-11-1 0-0 1965 1-4 4-10 0-0 1966 1-3 4-10 0-0 1967 3-1 3-11 0-0 1968 1-4 5-9 0-0 1970 3-2 5-8-1 0-0 1971 1-4 4-9-1 0-0 1972 2-3 5-9 0-0 1973 2-3 7-5-2 0-0
1962 2-2 .7-7 .0-0 1963 2-3 2-11-1 .0-0 1964 2-3 2-11-1 .0-0 1965 1-4 4-10 .0-0 1966 1-3 4-10 .0-0 1967 3-1 3-11 .0-0 1968 1-4 .5-9 .0-0 1970 3-2 .5-8-1 .0-0 1971 1-4 .4-9-1 .0-0 1972 2-3 .5-9 .0-0 1973 2-3 .7-5-2 .0-0
1963 2-3 2-11-1 0-0 1964 2-3 2-11-1 0-0 1965 1-4 4-10 0-0 1966 1-3 4-10 0-0 1967 3-1 3-11 0-0 1968 1-4 5-9 0-0 1969 1-4 5-8-1 0-0 1970 3-2 5-8-1 0-0 1971 1-4 4-9-1 0-0 1972 2-3 5-9 0-0 1973 2-3 7-5-2 0-0
1964 2-3 2-11-1 0-0 1965 1-4 4-10 0-0 1966 1-3 4-10 0-0 1967 3-1 3-11 0-0 1968 1-4 5-9 0-0 1969 1-4 5-8-1 0-0 1970 3-2 5-8-1 0-0 1971 1-4 4-9-1 0-0 1972 2-3 5-9 0-0 1973 2-3 7-5-2 0-0
1965 1-4 4-10 0-0 1966 1-3 4-10 0-0 1967 3-1 3-11 0-0 1968 1-4 5-9 0-0 1969 1-4 5-8-1 0-0 1970 3-2 5-8-1 0-0 1971 1-4 4-9-1 0-0 1972 2-3 5-9 0-0 1973 2-3 7-5-2 0-0
1966 1-3 4-10 0-0 1967 3-1 3-11 0-0 1968 1-4 5-9 0-0 1969 1-4 5-8-1 0-0 1970 3-2 5-8-1 0-0 1971 1-4 4-9-1 0-0 1972 2-3 5-9 0-0 1973 2-3 7-5-2 0-0
1968 1-4 .5-9 0-0 1969 1-4 5-8-1 0-0 1970 3-2 5-8-1 0-0 1971 1-4 4-9-1 0-0 1972 2-3 .5-9 0-0 1973 2-3 .7-5-2 0-0
1969 1-4 5-8-1 0-0 1970 3-2 5-8-1 0-0 1971 1-4 4-9-1 0-0 1972 2-3 5-9 0-0 1973 2-3 7-5-2 0-0
1970 3-2 5-8-1 0-0 1971 1-4 4-9-1 0-0 1972 2-3 5-9 0-0 1973 2-3 7-5-2 0-0
1971 1-4 4-9-1 0-0 1972 2-3 5-9 0-0 1973 2-3 7-5-2 0-0
1973 2-3
1974 4-2 7-6-1
1975
1976 5-2
1977 5-1
1978 2-2
1979
1980 2-2
1982 4-0
1983 3-1
1984 3-1
1985 2-2
1987
1988
1989 2-2
1990
1991
1993 2-2
1994 2-3
1995
1996
1997
1999 3-2 6-10
2000 4-0
2001
2002
2004 2-3
2005 4-0
2006 3-1
2007 2-2
2008 2-2
2010
2011 2-2
2012
2013 2-2
2014
2016 2-2
2017 4-0
2018 2-2
2019
2021
2022 2-1 4-12 0-0
TOTAL 150-126 (.544) 499-456-10 (.522) 23-19 (.548)



GEORGE PATON ENTERS SECOND YEAR AS BRONCOS GM



George Paton, who was named general manager of the Broncos on Jan. 13, 2021, is the club's 15th top personnel executive since the franchise's first year in 1960.

Executive	<u>Title</u>	Year(s)
Dean Griffing	General Manager	1960-61
Jack Faulkner	General Manager/Head Coach	1962-64
Fred Gehrke	Director of Player Personnel	1965-66
Lou Saban	General Manager/Head Coach	1967-71
John Ralston	General Manager/Head Coach	1972-76
Fred Gehrke	Vice President—General Manager	1977-80
Grady Alderman	General Manager	1981-82
Hein Poulus	Vice President—General Manager	1983
John Beake	General Manager	1984-98
Neal Dahlen	General Manager	1999-2001
Ted Sundquist	General Manager	2002-07
Jim Goodman	V.P. of Football Ops./Player Personnel	2008
Brian Xanders	General Manager	2009-10
John Elway	Exec. V.P. of Football Ops./GM	2011-20
George Paton	General Manager	2021-pres.

BRONCOS WIN 2022 BEST DRAFT AWARD

Following General Manager George Paton's first season at the helm, the Broncos were awarded the 2022 Best Draft Award in March during the 13th annual Inside the League Combine Seminar.

Capturing 31 percent of the 2022 vote, the Broncos edged five other teams (Kansas City, L.A. Chargers, Miami, New England, Pittsburgh) who were named finalists. Denver became just the second AFC club to garner the honor since its inception in 2017.

Cornerback Pat Surtain II (Rd. 1, Pick 9) and running back Javonte Williams (Rd. 2, Pick 35) headlined Paton's first draft class and were named to the Pro Football Writers of America All-Rookie Team. In total, the Broncos' 2021 rookie class appeared in 99 games (42 starts), logging nearly 3,500 combined snaps on offense and defense.

DENVER'S 2021 DRAFT CLASS

Player	Pos.	Rd. (Ovr.	.) School
Pat Surtain II	CB	1 (9)	Alabama
Javonte Williams	RB	2 (35)	North Carolina
Quinn Meinerz	С	3 (98) Wi	sconsin-Whitewater
Baron Browning	LB	3 (105)	Ohio State
Caden Sterns	S	5 (152)	Texas
Jamar Johnson	S	5 (164)	Indiana
Seth Williams	WR	6 (219)	Auburn
Kary Vincent Jr.	CB	7 (237)	LSU
Jonathan Cooper	OLB	7 (239)	Ohio State
Marquiss Spencer	DE	7 (253) I	Mississippi State

2022 BRONCOS ROOKIE DRAFT CLASS

Denver's second draft under General Manager George Paton saw Denver make a total of nine selections, with six of the nine picks used on defensive players. For just the 12th time in team history—and third since 2000—the Broncos were without a first-round draft selection.

DENVER'S 2022 DRAFT CLASS

<u>Player</u>	Pos.	Rd. (Ovr.)	School
Nik Bonitto	OLB	2 (64)	Oklahoma
Greg Dulcich	TE	3 (80)	UCLA
Damarri Mathis	CB	4 (115)	Pittsburgh
Eyioma Uwazurike	DE	4 (116)	Iowa State
Delarrin Turner-Yell	S	5 (152)	Oklahoma
Montrell Washington	WR	5 (162)	Samford
Luke Wattenberg	С	5 (162)	Washington
Matt Henningsen	DT	6 (206)	Wisconsin
Faion Hicks	CB	7 (232)	Wisconsin

PATON FILLS OUT BRONCOS ROSTER

The Broncos' current 2022 53-man roster features 25 players (47.2%) who are new to the team.

NEW PLAYERS ON DENVER'S 53-MAN ROSTER

How Acquired	Total
NFL Draft	7
CFA	2
Free Agency	13
Trade	2
Waivers	1
TOTALS	25

NEW VETERAN PLAYERS ON DENVER'S 53-MAN ROSTER

<u>Player</u>	Pos.	Exp.	How Acq.	Prev. Team
Christian DiLauro	T	2	FA	Washington
Chase Edmonds	RB	5	T	Miami
Lamar Jackson	CB	3	FA	Chicago
D.J. Jones	DT	6	UFA	San Francisco
Jonathan Kongbo	OLB	1	FA	CFL
Marlon Mack	RB	6	FA	San Francisco
Latavius Murray	RB	10	FA	New Orleans
Alex Singleton	ILB	4	UFA	Philadelphia
Freddie Swain	WR	3	FA	Miami
Eric Tomlinson	TE	7	UFA	Baltimore
Billy Turner	OL	9	UFA	Green Bay
Corliss Waitman	Р	2	W	Pittsburgh
K'Waun Williams	CB	8	UFA	San Francisco
Russell Wilson	QB	11	T	Seattle

ROOKIE PLAYERS ON DENVER'S 53-MAN ROSTER

<u>Player</u>	Pos.	How Acq.	School
Nik Bonitto	OLB	2 (64)	Oklahoma
Elijah Garcia	DL	FA	Rice
Jarrett Guarantano	QB	FA	Washington State
Matt Henningsen	DE	6 (206)	Wisconsin
Brandon Johnson	WR	CFA	Central Florida
Damarri Mathis	CB	4 (115)	Pittsburgh
Delarrin Turner-Yell	S	5 (152)	Oklahoma
Eyioma Uwazurike	DL	4 (116)	Iowa State
Jalen Virgil	WR	CFA	Appalachian State
Montrell Washington	WR	5 (162)	Samford
Luke Wattenberg	C	5 (171)	Washington



ROSBURG NAMED INTERIM HEAD COACH

Jerry Rosburg was named the fourth interim head coach in franchise history on Dec. 26, 2022.

Below is a look at the overall records (regular season and playoffs) for all of Denver's head coaches in the club's 62-year history.

BRONCOS ALL-TIME HEAD COACHES' OVERALL RECORDS

Head Coach	Years	W	L	T	Pct.
Frank Filchock	1960-61	7	20	1	.268
Jack Faulkner	1962-64	9	22	1	.297
Mac Speedie*	1964-66	6	19	1	.250
Ray Malavasi*	1966	4	8	0	.333
Lou Saban	1967-71	20	42	3	.331
Jerry Smith*	1971	2	3	0	.400
John Ralston	1972-76	34	33	3	.507
Red Miller	1977-80	42	25	0	.627
Dan Reeves	1981-92	117	79	1	.596
Wade Phillips	1993-94	16	17	0	.485
Mike Shanahan	1995-2008	146	91	0	.616
Josh McDaniels	2009-10	11	17	0	.393
Eric Studesville*	2010	1	3	0	.250
John Fox	2011-14	49	22	0	.690
Gary Kubiak	2015-16	24	11	0	.686
Vance Joseph	2017-18	11	21	0	.344
Vic Fangio	2019-21	19	30	0	.388
Nathaniel Hackett	2022	4	11	0	.267
Jerry Rosburg*	2022	0	1	0	.000

*Interim Head Coach

ROSBURG'S YEAR-BY-YEAR COACHING BREAKDOWN

Year	Position	Team/School	Rec.	Postseason
1979	Assistant	Shanley High School	8-2	
1980	Assistant	Shanley High School	9-3	
1981	Graduate Assistant	Northern Michigan	10-0	Playoffs (1-1)
1982	Graduate Assistant	Northern Michigan	8-2	Playoffs (0-1)
1983	Graduate Assistant	Northern Michigan	8-2	
1984	Graduate Assistant	Northern Michigan	6-4	
1985	Graduate Assistant	Northern Michigan	6-3	
1986	Graduate Assistant	Northern Michigan	5-5	
1987	Linebackers	Western Michigan	5-6	
1988	Linebackers	Western Michigan	9-3	California Bowl (0-1)
1989	Linebackers	Western Michigan	5-6	
1990	Linebackers	Western Michigan	7-4	
1991	Linebackers	Western Michigan	6-5	
1992	Linebackers	Cincinnati	3-8	
1993	Linebackers	Cincinnati	8-3	
1994	Linebackers	Cincinnati	2-8	
1995	Linebackers	Cincinnati	6-6	
1996	Secondary	Minnesota	4-7	
1997	Secondary	Boston College	4-7	
1998	Secondary	Boston College	4-7	
1999	Cornerbacks/ST Coo	rd. Notre Dame	5-7	
2000	Cornerbacks/ST Coo	rd. Notre Dame	9-3	Fiesta Bowl (0-1)
2001	Special teams coord	inator Cleveland	7-9	
2002	Special teams coord	inator Cleveland	9-7	Playoffs (0-1)
2003	Special teams coord	inator Cleveland	5-11	
2004	Special teams coord	inator Cleveland	4-12	
2005	Special teams coord	inator Cleveland	6-10	
2006	Special teams coord	inator Cleveland	4-12	

Special teams coordinator Special teams coordinator Special teams coordinator Special teams coordinator Special teams coordinator Interim Head Coach	Baltimore Baltimore Baltimore	5-11 8-8 9-7 10-6 0-1	Playoffs (0-1)
Special teams coordinator Special teams coordinator Special teams coordinator	Baltimore Baltimore Baltimore	8-8 9-7	, ,
Special teams coordinator Special teams coordinator	Baltimore Baltimore	8-8	
Special teams coordinator	Baltimore		
•		5-11	,
opoolal toallo ocolalilatoi	20		,
Special teams coordinator	Baltimore	10-6	Playoffs (1-1)
Special teams coordinator	Baltimore	8-8	
Special teams coordinator	Baltimore	10-6	Playoffs (4-0)
Special teams coordinator	Baltimore	12-4	Playoffs (1-1)
Special teams coordinator	Baltimore	12-4	Playoffs (1-1)
Special teams coordinator	Baltimore	9-7	Playoffs (1-1)
Special teams coordinator	Baltimore	11-5	Playoffs (2-1)
Special teams coordinator	Atlanta	4-12	
	Special teams coordinator Special teams coordinator Special teams coordinator Special teams coordinator Special teams coordinator Special teams coordinator	Special teams coordinator	Special teams coordinator Baltimore 11-5 Special teams coordinator Baltimore 9-7 Special teams coordinator Baltimore 12-4 Special teams coordinator Baltimore 12-4 Special teams coordinator Baltimore 10-6 Special teams coordinator Baltimore 8-8

BREAKDOWN OF ROSBURG'S RECORD COACHING FOOTBALL Category Pct. Regular season record as an NFL head coach 0 0 .000 1 Postseason record as an NFL head coach 0 0 0 Overall record as an NFL head coach 0 1 0 .000 Regular season record as an NFL assistant coach 143 145 0 .497 Postseason record as an NFL assistant coach 10 7 0 .588 Overall record as an NFL assistant coach 153 152 0 .502 Overall record as an NFL coach 153 153 0 .500 Regular season record as a collegiate assistant coach 120 96 0 .556 Postseason record as a collegiate assistant coach .200 1 4 0 Overall record as a collegiate assistant coach 121 100 .548 Regular season record as a high school asst. coach 5 .773 17 Overall record as a high school assistant coach 17 5 .773 Overall record coaching football 291 258 0 .530

BRONCOS ONE WIN AWAY FROM 500

The Broncos own a 499-456-10 (.522) all-time record, including a 299-177-7 (.628) mark at home. Denver, which is one win away from 500 in team annals, would be the 17th NFL franchise to reach that milestone and the ninth since its inception in 1960.

Denver's 499 regular-season victories ranks ninth since 1960, while its 299 wins at home are the seventh-highest total.

TOTAL WINS, REGULAR SEASON, SINCE 1960

Team	GP	Wins	Losses	Ties	Pct.
Dallas	963	550	407	6	.575
Pittsburgh	963	549	403	11	.576
Green Bay	963	542	406	15	.571
New England	965	537	419	9	.562
Kansas City	965	520	433	12	.545
Minnesota	951	515	425	11	.548
San Francisco	963	510	442	11	.536
Indianapolis	962	506	450	7	.529
Denver	965	499	456	10	.522
Las Vegas	965	497	457	11	.521

TOTAL HOME WINS, REGULAR SEASON, SINCE 1960

Team	GP	Wins	Losses	Ties	Pct.
Pittsburgh	481	320	156	5	.672
Green Bay	481	316	157	8	.666
Dallas	482	306	172	4	.640
Minnesota	477	304	169	4	.642
New England	482	301	175	6	.632
Kansas City	482	300	178	4	.627
Denver	483	299	177	7	.628



BRONCOS RANK SECOND IN SUPER BOWL APPEARANCES

Denver's eight Super Bowl appearances are tied for the second most in NFL history.

MOST SUPER BOWL APPEARANCES, NFL HISTORY

	Team	No.
1.	New England	11
2.	Denver	8
	Dallas	8
	Pittsburgh	8
5.	San Francisco	6

DENVER BRONCOS SUPER BOWL SEASONS/RESULTS

Season	Coach	Opponent	Result
1977	Red Miller	Dallas	L, 27-10
1986	Dan Reeves	N.Y. Giants	L, 39-20
1987	Dan Reeves	Washington	L, 42-10
1989	Dan Reeves	San Francisco	L, 55-10
1997	Mike Shanahan	Green Bay	W, 31-24
1998	Mike Shanahan	Atlanta	W, 34-19
2013	John Fox	Seattle	L, 43-8
2015	Gary Kubiak	Carolina	W, 24-10

DENVER OWNS MOST AFC WEST CROWNS

Denver has won 15 AFC West titles to represent the most among division members.

MOST AFC WEST DIVISION TITLES

<u>Team</u>	<u>No.</u>
1. Denver	15
2. Kansas City	12
3. Oakland / Las Vegas	12
4. S.D. / L.A. Chargers	10
5. Seattle	2

HOME SELLOUT STREAK

Denver owns the NFL home record sellout streak (431 games) for a single city. The streak, which includes 409 regular-season games and 22 playoff contests, began in Week 1 of the 1970 season.

LONGEST CURRENT HOME SELLOUT STREAKS IN A SINGLE CITY (INCLUDES POSTSEASON)

Team Date Started (Opponent)		Streak
1. Denver	Sept. 27, 1970 (vs. Pittsburgh)	431
2. Pittsburgh	Sept. 17, 1972 (vs. Oakland)	423
3. N.Y. Giants	Sept. 15, 1974 (vs. Washington)	390
4. Green Bay	Oct. 2, 1960 (vs. Detroit)	386*

^{*}Does not include 107 home games played in Milwaukee between 1960-94 #Note excludes games played without fans due to COVID-19.

A YEAR FULL OF TRAVEL

In 2022, the Denver Broncos will travel more than 27,000 miles and cross 30+ time zones. The club's total mileage (27,398) and time zones (32), respectively, are the second most behind only Seattle.

TEAM TRAVEL, NFL, 2022

Team	Total Mileage	Time Zones
Seattle	29,446	34
Denver	27,398	32
Jacksonville	25,534	22
Miami	25,178	14
New Orlean	s 24,976	30

BRONCOS COLLEGE ERFE AGENT HISTORY



In 18 of the last 19 years, at least one rookie college free agent has made the Broncos' active roster out of training camp for the first week of the regular season. In 2022, wide receiver Jalen Virgil made Denver's Week 1 roster to give the Broncos 26 such players since 1997.

Virgil, who is a product of Appalachian State, appeared in all three preseason games for the Broncos, totaling nine receptions for 180 yards (20.0 avg.) with one touchdown. His 180 yards receiving were tied for fifth most in the preseason.

This season, Virgil has appeared in eight games (1 start), registering two catches for 75 yards (37.5 avg.) with one touchdown to go along with one kickoff return for 21 yards.

COLLEGE FREE AGENTS TO MAKE DENVER'S 53-MAN ROSTER OUT OF TRAINING CAMP, SINCE 1997

Year	Player	College
1997	DT David Richie	Washington
1998	DE Cyron Brown	Western Illinois
2002	CB Lenny Walls	Boston College
2004	CB Roc Alexander	Washington
2005	TE Wesley Duke	Mercer
2006	RB Mike Bell	Arizona
2007	RB Selvin Young	Texas
2008	P Brett Kern	Toledo
2008	T Tyler Polumbus	Colorado
2008	ILB Wesley Woodyard	Kentucky
2009	DL Chris Baker	Hampton
2010	CB Cassius Vaughn	Mississippi
2011	CB Chris Harris	Kansas
2012	LS Aaron Brewer	San Diego State
2012	LB Steven Johnson	Kansas
2013	RB C.J. Anderson	California
2014	WR Isaiah Burse	Fresno State
2014	RB Juwan Thompson	Duke
2016	NT Kyle Peko	Oregon State
2017	S Jamal Carter	Miami
2018	ILB Alexander Johnson	Tennessee
2018	RB Phillip Lindsay	Colorado
2019	OLB Malik Reed	Nevada
2020	CB Essang Bassey	Wake Forest
2021	OLB Andre Mintze	Vanderbilt
2022	WR Jalen Virgil	Appalachian State



A PROVEN WINNER



On March 16, 2022, the Denver Broncos acquired quarterback Russell Wilson and a 2022 fourth-round draft selection from the Seattle Seahawks in exchange for two first-round picks (2022, '23), two second-round selections (2022, '23), a fifth-round pick (2022), TE Noah Fant. DE Shelby Harris and QB Drew Lock.

Since entering the league in 2012, Wilson has recorded 116 wins (reg. + postseason), the second-most among quarterbacks behind only Tom Brady (146).

MOST QB WINS, REG. + POSTSEASON, SINCE 2012

Games	Wins	Losses	Ties	Pct.
198	146	51	0	.741
188	116	72	0	.617
175	113	62	0	.646
144	89	55	0	.618
179	85	93	1	.475
	198 188 175 144	198 146 188 116 175 113 144 89	198 146 51 188 116 72 175 113 62 144 89 55	198 146 51 0 188 116 72 0 175 113 62 0 144 89 55 0

WILSON SECOND IN GAMES PLAYED SINCE 2012

Broncos quarterback Russell Wilson has been one of the most durable players at his position since making his NFL debut in 2012. He's played and started 188 games in his career (reg. + postseason), trailing only Tom Brady (198) for the most by a QB in that span.

TOTAL GAMES PLAYED, REG. + POSTSEASON, QBs, SINCE 2012

Rk.Player	Team	Games	
1. Tom Brady	N.E. / T.B.	198	
2. Russell Wilson	Sea. / Den.	188	
3. Matt Ryan	Atl. / Ind.	179	
4. Aaron Rodgers	G.B.	175	
5. Matthew Stafford	Det. / LAR	168	

WILSON LEADS ANOTHER GAME WINNER

Trailing 17-14 with 3:57 remaining in the fourth quarter against Jacksonville, QB Russell Wilson engineered a seven-play, 80-yard touchdown drive in two minutes and 11 seconds to give the Broncos a 21-17 lead with 1:47 left to play. Running back Latavius Murray capped the drive with a two-yard rush into the end zone.

Wilson's game-winning drive represented the 39th of his career (37 reg. + 2 post) and third this season. His 39 GWDs are tied with quarterback Matthew Stafford for the most among active QBs since 2012.

MOST GAME-WINNING DRIVES, REG. + POST, ACTIVE QBs, SINCE 2012

<u>Rk</u>	. Player	Team	<u>Total</u>
1.	Russell Wilson	Sea. / Den.	39
	Matthew Stafford	Det. / LAR	39
3.	Tom Brady	N.E. / T.B.	37
4.	Derek Carr	L.V.	33
5.	Matt Ryan	Atl. / Ind.	31

WILSON REACHES 300

Quarterback Russell Wilson collected the 300th regular-season passing touchdown of his career, hitting wide receiver Brandon Johnson on a one-yard pass in the fourth quarter against Carolina in Week 12. Wilson is the seventh-fastest quarterback to reach 300 regular-season passing scores (168 games) and currently ranks 13th all time.

MOST PASSING TOUCHDOWNS, REGULAR SEASON, NFL HISTORY

Rk.	Player	Years	TDs
1.	Tom Brady*	2000-pres.	648
2.	Drew Brees	2011-20	571
3.	Peyton Manning+	1998-2015	539
4.	Brett Favre+	1991-2010	508
5.	Aaron Rodgers*	2005-pres.	474
6.	Philip Rivers	2004-20	421
7.	Dan Marino+	1983-99	420
8.	Ben Roethlisberger	2004-21	418
9.	Matt Ryan*	2008-pres.	381
10.	Eli Manning	2004-19	366
11.	Fran Tarkenton+	1961-78	342
12.	Matthew Stafford*	2009-pres.	333
13.	Russell Wilson*	2012-pres.	305
14.	John Elway+	1983-98	300

^{* =} active players; + = Pro Football Hall of Fame

FASTEST NFL QBs TO REACH 300 CAREER PASSING TOUCHDOWNS

Rk.	. Player	Games	<u>Years</u>
1.	Aaron Rodgers	144	2005-17
2	Peyton Manning	157	1998-2007
	Dan Marino	157	1983-94
4.	Drew Brees	161	2001-12
	Tom Brady	161	2000-11
6.	Brett Favre	167	1991-2002
7.	Russell Wilson	168	2012-22

WILSON'S PASSER RATING CONSISTENLY OVER 100

Since entering the league in 2012, Wilson has recorded the most regular-season games with a passer rating of 100.0 or higher (87) among all NFL signal callers.

For his career, Wilson has totaled a 100.1 career passer rating. He is 1-of-4 passers in NFL history to total a career passer rating of 100 or higher, trailing only Patrick Mahomes (105.7), Aaron Rodgers (103.6) and Deshaun Watson (102.6).

GAMES WITH PASSER RATING OF 100.0 OR HIGHER, QBs, SINCE 2012

KK.	Player	ream	Games
1.	Russell Wilson	Sea. / Den.	87
2.	Aaron Rodgers	G.B.	80
	Tom Brady	N.E. / T.B.	80
4.	Drew Brees	N.O.	77
5.	Matt Ryan	Atl. / Ind.	74

CAREER PASSER RATING OF 100.0 OR HIGHER, QBs, NFL HISTORY

Rk.	Player	Team	Rtg
1.	Patrick Mahomes	K.C.	105.7
2.	Aaron Rodgers	G.B.	103.6
3.	Deshaun Watson	Hou.	102.6
4.	Russell Wilson	Sea. / Den.	100.1



WILSON BACKING UP THE YARDS



During his first 11 seasons in the NFL, quarterback Russell Wilson has totaled a combined 42,059 yards, placing him among the league's leaders in total yards over that span. Since 2012, Wilson has posted 37,111 net passing yards and ranks second with 4,948 rushing yards among all signal callers.

TOTAL YARDS, QBs, SINCE 2012

Players	Teams	Net Pass Yds.	Rush Yds.	Total Yds.
Tom Brady	N.E. / T.B.	47,287	407	47,694
Matt Ryan	Atl. / Ind.	45,814	1,180	46,994
Matthew Stafford	Det. / LAR	41,757	1,053	42,810
Russell Wilson	Sea. / Den	. 37,111	4,948	42,059
Aaron Rodgers	G.B.	38,924	2,273	41,197

WILSON ECLIPSES 40,000 CAREER PASSING YARDS

Quarterback Russell Wilson surpasses 40,000 career passing yards after throwing for 214 yards in Week 16 against the L.A. Rams. Wilson is just the sixth quarterback in NFL history to reach the milestone in 11 seasons, joining Matt Ryan, Peyton Manning, Matthew Stafford, Drew Brees and Dan Marino.

For his career, Wilson has completed 3,358-of-5,194 passes (64.7%) for 40,300 yards. He's 420 passing yards behind Marino for the fifth-most passing yards in a player's first 11 seasons.

MOST PASSING YARDS, QBs, FIRST 11 SEASONS, NFL HISTORY

Rk. Player		Years	Pass Yds.
1.	Matt Ryan	2008-18	46,720
2.	Peyton Manning	1998-2008	45,628
3.	Matthew Stafford	2009-19	41,025
4.	Drew Brees	2001-11	40,742
5.	Dan Marino	1983-93	40,720
6.	Russell Wilson	2012-22	40,300

A DUAL-THREAT QB

Broncos quarterback Russell Wilson has accumulated 893 rushes for 4,948 rushing yards (5.5 avg.) with 26 scores in 172 regular-season games played since making his NFL debut in 2012. His 4,948 yards on the ground are the third-most all time among signal callers, trailing only Mike Vick (6,109) and Cam Newton (5,628).

MOST RUSHING YARDS. QBs. REGULAR SEASON. NFL HISTORY

Rk.	. Player	Games	Rushes	Yds.	Avg.	TDs
1.	Mike Vick	143	873	6,109	7.0	36
2.	Cam Newton	148	1,118	5,628	5.0	75
3.	Russell Wilson	172	893	4,948	5.5	26
4.	Randall Cunningham	162	775	4,928	6.4	35
5.	Lamar Jackson	70	727	4,437	6.1	24

RUSSELL TAKES OFF AGAINST KANSAS CITY

Quarterback Russell Wilson collected four rushes for 57 yards (14.3 avg.) in Denver's Week 14 contest against Kansas City. His 57 yards on the ground are the most he's collected in a single game since rushing for 60 yards against the L.A. Rams on Nov. 15, 2020.

This season, Wilson has totaled 41 rushes for 215 yards (5.2 avg.) with one touchdown. His 215 rushing yards are currently third most by Broncos QB in a single season since 2000.

MOST RUSHING YARDS, BRONCOS QBs,

SINGLE SEASONS, SINCE 2000

Rk	. Player	Year	Rushes	Yds.	Avg.	<u>TDs</u>
1.	Tim Tebow	2011	122	660	5.4	6
2.	Russell Wilson	2022	47	259	5.5	3
3.	Tim Tebow	2010	43	227	5.3	6
4.	Jay Cutler	2007	44	205	4.7	1
	Jake Plummer	2003	37	205	5.5	3

WILSON WITH FIFTH-MOST 3+ TD GAMES SINCE 2012

Broncos quarterback Russell Wilson completed 23-of-36 passes (63.9%) for 247 yards with three touchdowns and one interception (100.1 rtg) in Week 14 versus Kansas City. It marked Wilson's first three-touchdown game since the 2021 season finale against Arizona (1/9/22).

The last Broncos quarterback to pass for at least three touchdowns in a single game was quarterback Teddy Bridgewater who did so on Oct. 17, 2021 against the Raiders. Wilson now has 42 career games with at least three passing scores, which ranks fifth among QBs since 2012.

MOST SINGLE GAMES W/3+ PASSING TDs, QBs, SINCE 2012

Rk	. Player	Games
1.	Aaron Rodgers	58
2.	Tom Brady	56
3.	Drew Brees	54
4.	Matthew Stafford	43
5.	Russell Wilson	42

MISTAKE-FREE FOOTBALL

Broncos quarterback Russell Wilson, who has attempted 5,194 passes in his career, has only thrown 97 career interceptions. Among the 32 signal callers with 5,000 or more passing attempts, Wilson's 97 INTs are the fewest in league history.

Wilson has totaled a 1.9 interception percentage which is the third-lowest mark in league history behind Aaron Rodgers (1.4) and Tom Brady (1.8).

FEWEST INTs, QBs, MIN. 5,000 ATTEMPTS, LEAGUE HISTORY

Rk	. Player	Att.	Comp.	Yds.	TDs	INTs
1.	Russell Wilson	5,194	3,358	40,300	305	97
2.	Aaron Rodgers	7,633	4,984	58,850	474	104
3.	Alex Smith	5,193	3,250	35,650	199	109
4.	Donovan McNabb	5,374	3,170	37,276	234	117
5.	Joe Montana	5.391	3.409	40.551	273	139

LOWEST INTERCEPTION PERCENTAGE, NFL HISTORY

Rk.	Player	TDs	INTs	INT %
1.	Aaron Rodgers	474	104	1.4
2.	Tom Brady	648	212	1.8
3.	Russell Wilson	305	97	1.9



WILSON EXCELS IN BRONCOS DEBUT

Russell Wilson excelled in his first regular-season game with the Broncos, completing 29-of-42 passes (69.0%) for 340 yards with one touchdown (101.3 rtg). Wilson's 29 completions are the most in a Broncos debut among 54 quarterbacks, while his 340 passing yards ranks second for a QB in his first career start with the team.

MOST COMPLETIONS, BRONCOS DEBUT, TEAM HISTORY

<u>Player</u>	Date	Орр.	Att.	Cmp.	%	Yds.	TD	Int.	Rtg.
Russell Wilson	9/12/22	at Sea.	42	29	69.0	340	1	0	101.3
Case Keenum	9/9/18	vs. Sea.	39	25	64.1	329	3	3	84.2
Brian Griese	9/13/99	vs. Mia.	40	24	60.0	270	3	0	105.2
Paxton Lynch	10/9/16	vs. Atl.	35	23	65.7	223	1	1	81.0
Ken Karcher	10/4/87	vs. Hou.	40	22	55.4	226	1	2	59.0

MURRAY 1-OF-5 ACTIVE RBs WITH 6,000 CAREER RUSHING YARDS & 50 RUSHING TOUCHDOWNS



In Week 15 versus Arizona, running back Latavius Murray eclipsed 6,000 career rushing yards after totaling 24 rushes for 130 yards (5.4 avg.) with one touchdown. For his career, Murray has registered 1,466 rushes for 6,149 yards (4.2 avg.) with 54 scores.

Murray is 1-of-5 active running backs to accumulate career totals of at least

6,000 rushing yards and 50 rushing touchdowns, joining Ezekiel Elliott, Derrick Henry, Mark Ingram II and Melvin Gordon III.

ACTIVE RBs W/ 6.000 RUSHING YDS. & 50 RUSHING TDs

<u>. Player</u>	Games	Rushes	<u>Yds.</u>	Avg.	<u>TDs</u>
Ezekiel Elliott	102	1,873	8,252	4.4	68
Derrick Henry	101	1,720	8,226	4.8	78
Mark Ingram II	156	1,817	8,111	4.5	65
Melvin Gordon III	108	1,567	6,462	4.1	55
Latavius Murray	134	1,466	6,149	4.2	54
	Ezekiel Elliott Derrick Henry Mark Ingram II Melvin Gordon III	Ezekiel Elliott 102 Derrick Henry 101 Mark Ingram II 156 Melvin Gordon III 108	Ezekiel Elliott 102 1,873 Derrick Henry 101 1,720 Mark Ingram II 156 1,817 Melvin Gordon III 108 1,567	Ezekiel Elliott 102 1,873 8,252 Derrick Henry 101 1,720 8,226 Mark Ingram II 156 1,817 8,111 Melvin Gordon III 108 1,567 6,462	Ezekiel Elliott 102 1,873 8,252 4.4 Derrick Henry 101 1,720 8,226 4.8 Mark Ingram II 156 1,817 8,111 4.5 Melvin Gordon III 108 1,567 6,462 4.1

MURRAY SHINES AGAINST ARIZONA

Broncos running back Latavius Murray finished Week 15 with 130 rushing yards and one touchdown on 24 carries (5.4 avg.). Murray's 130 yards on the ground are the fourth most he's rushed for in a single game in his career and the most since recording 150 rushing yards against Pittsburgh on Jan. 9, 2022.



Murray's performance against the Cardinals marks the first time a Broncos running back has totaled at least 130 rushing yards since Melvin Gordon III totaled 131 yards on 15 carries (8.7 avg.) at K.C. on Dec. 6, 2020.

MOST RUSHING YARDS, SINGLE GAMES,

BRONCOS RB LATAVIUS MURRAY

Opp. (Date)	Att.	Yds.	Avg.	TDs
vs. Ari. (10/14/18)	24	155	6.5	1
vs. Pit. (1/9/22)	16	150	9.4	1
at Cle. (9/27/15)	26	139	5.3	1
vs. Ari. (12/18/22)	24	130	5.4	1
at Den. (11/29/20)	31	124	6.5	2

MR. 3,000



Wide receiver Courtland Sutton tallied five receptions for 52 yards (10.4 avg.) with one touchdown in Denver's Week 4 contest at Las Vegas. With the performance, Sutton surpassed the 3,000-yard receiving plateau in just 54 career games played.

Sutton is the third-fastest Bronco to eclipse 3,000 career receiving yards, behindwide receiver Demaryius Thomas (46 games) and wide receiver Brandon Marshall (49 games). He is the 15th Bronco all time to record at least 3,000 receiving yards in team history.

FASTEST PLAYERS TO 3,000 CAREER REC. YDS., TEAM HISTORY

Rk.	Player	Games	Rec.	Yds.	Avg.	TDs
1.	Demaryius Thomas	46	203	3,061	15.1	25
2.	Brandon Marshall	49	238	3,027	12.7	16
3.	Courtland Sutton	54	199	3,001	15.1	13
4.	Eric Decker	61	218	3,043	14.0	32
5.	Vance Johnson	61	219	3,040	13.9	19

BIG-PLAY COURT

Wide receiver Courtland Sutton has recorded 236 receptions for 3,454 yards (14.6 avg.) with 13 TDs since being drafted in the second round (40th overall) of the 2018 NFL Draft. For his career, Sutton has totaled 41 "big plays," resulting in gains of 25 yards or more.

Sutton's 41 big plays are the third most among active AFC wide receivers since the start of 2018.

"BIG PLAYS" (25+ YARDS), ACTIVE AFC WRs, SINCE 2018

Rk	. Player	Team	Rec.	Yds.	Avg.	TDs	25+
1.	Tyreek Hill	K.C. / Mia.	460	6,541	14.2	50	67
2.	Mike Williams	LAC	275	4,430	16.1	30	47
3.	Courtland Sutton	Den.	236	3,454	14.6	13	41
4.	Keenan Allen	LAC	465	5,175	11.1	28	31
5.	DeVante Parker	Mia. / N.E.	224	3,279	14.6	17	30

SUTTON COLLECTS FIFTH 100-YARD RECEIVING GAME

Broncos wide receiver Courtland Sutton collected the fifth 100-yard receiving game of his career after recording seven receptions for 122 yards (17.4 avg.) in Denver's Week 2 game against Houston. The 122 receiving yards are the second most in his career, while the seven catches were tied his third-highest output in a single game.

COURTLAND SUTTON 100-YARD RECEIVING GAMES

Opp. (Date)	Rec.	Yds.	Avg.	TDs
vs. Hou. (9/18/22)	7	122	17.4	0
at Pit. (10/10/21)	7	120	17.1	1
at Jac. (9/19/21)	9	159	17.7	0
at Min. (11/17/19)	5	113	22.6	0
at Oak. (9/9/19)	7	120	17.1	0



JELINY WITH THE HAT TRICK



Broncos wide receiver Jerry Jeudy caught eight passes for 73 yards (9.1 avg.) with three touchdowns in Week 14 versus Kansas City. He set single-game career highs in receptions (8) and receiving scores (3), while breaking his previous career high for touchdowns in a single season (6).

Jeudy's three TDs marks the 17th time a Bronco has tallied at least three receiving TDs in a game and the first since former Broncos wide receiver Demaryius Thomas did so in 2014 against Miami (11/23).

3+ RECEIVING TDs, SINGLE GAMES, BRONCOS SINCE 2013

<u>Player</u>	Game (Date)	Rec.	Yds.	TDs
Jerry Jeudy	vs. K.C. (12/11/22)	8	73	3
Demaryius Thomas	vs. Mia. (11/23/14)	10	87	3
Emmanuel Sanders	vs. S.D. (10/23/14)	9	120	3
Julius Thomas	vs. Ind. (9/7/14)	7	104	3
Eric Decker	at K.C. (12/1/13)	8	174	4
Demaryius Thomas	at S.D. (11/10/13)	7	108	3

JEUDY W/ FOURTH-MOST REC. YARDS THRU 40 GAMES

WR Jerry Jeudy, who was drafted by the Broncos in first round (15th overall) of the 2020 NFL Draft, has record 152 receptions for 2,141 yards (14.1 avg.) with nine touchdowns in his career. Jeudy has posted the fourth-most receiving yards (2,141) among all Broncos pass catchers in their first 40 career games.

MOST RECEIVING YARDS, FIRST 39 CAREER GAMES, TEAM HISTORY

Rk.	Player	Years	Rec.	Yds.	Avg.	TDs
1.	Demaryius Thomas	2010-13	168	2,575	15.3	18
2.	Brandon Marshall	2006-08	185	2,437	13.2	13
3.	Courtland Sutton	2018-21	155	2,421	15.6	12
4.	Jerry Jeudy	2020-22	152	2,141	14.1	9
5.	Mark Jackson	1986-88	110	2,026	18.4	9

JEUDY RECORDS FOURTH CAREER 100-YARD REC. GAME

Wide receiver Jerry Jeudy recorded his fourth career 100-yard receiving game—and second this season—after six receptions for 117 yards (19.5 avg.) against the Rams. He totaled 102 receiving yards against the Seahawks in Week 1.

In 2022, Jeudy has recorded career highs in receptions (62) and touchdowns (6), and is 38 receiving yards away from a new single-season career best.

JERRY JEUDY 100-YARD RECEIVING GAMES

Opp.	Date	Rec.	Yds.	Avg.	TDs
at LAR	12/25/22	6	117	19.5	0
at Sea.	9/12/22	4	102	25.5	1
vs. L.V.	1/3/21	5	140	28.0	1
at Atl.	11/8/20	7	125	17.9	1

VIRGIL SCORES IN NFL DEBUT



Wide receiver Jalen Virgil made his NFL debut in Week 10 at Tennessee and collected a 66-yard touchdown reception. He becomes the seventh Broncos wide receiver all time to score in his NFL debut and the first to do so since Demaryius Thomas against Seattle on Sept. 19, 2010.

Virgil's TD is the second-longest touchdown from scrimmage by a Bronco in his NFL debut and longest since wide receiver Rick Upchurch's 90-yard score versus Kansas City on Sept. 21, 1975.

BRONCOS WIDE RECEIVERS TO SCORE IN NFL DEBUT

Name	Opp. (Date)	Rec.	Yds.	Avg.	TDs
Jalen Virgil	at Ten. (11/13/22)	1	66	66.0	1
Demaryius Thomas	vs. Sea. (9/19/10)	8	97	12.1	1
Eddie Royal	at Oak. (9/8/08)	9	146	16.2	1
Rick Massie	vs. Hou. (10/4/87)	3	55	18.3	1
Jack Dolbin	vs. K.C. (9/21/75)	2	51	25.5	1
Rick Upchurch	vs. K.C. (9/21/75)	3	153	51.0	1
Dwight Harrison	vs. Mia. (9/19/71)	2	42	21.0	1

LONGEST TDs FROM SCRIMMAGE IN NFL DEBUT, TEAM HISTORY

Rk	. Player	Opp. (Date)	Yds.	Play
1.	Rick Upchurch	vs. K.C. (9/21/75)	90	Pass
2.	Jalen Virgil	at Ten. (11/13/21)	66	Pass
3.	Greg Dulcich	at LAC (10/17/22)	39	Pass
	Jack Dolbin	vs. K.C. (9/21/75)	39	Pass

DULCICH PAYING DIVIDENDS EARLY



Tight end Greg Dulcich posted four receptions for 87 yards (21.8 avg.) against Jacksonville in Week 8. His 87 yards represented the fourth-most receiving yards by a Broncos rookie tight end in a single game and the most since tight end Noah Fant (113) on Dec. 8, 2019 at Houston.

Dulcich has tallied the most receiving yards by a Broncos rookie tight end in his first 10 career games, totaling 33 receptions for 411 yards (12.5 avg.) with two scores.

RECEIVING YARDS SINGLE GAMES ROOKIE TES TEAM HISTORY

IILU	HEDELVING TANDO, DINGLE GAMED, HOURIE TES, TEAM HOTOITT						
Rk.	Player	Game (Date)	Rec.	Yds.	Avg.	TDs	
1.	Noah Fant	vs. Cle. (11/3/19)	3	115	38.3	1	
2.	Noah Fant	at Hou. (12/8/19)	4	113	28.3	1	
3.	Orson Mobley	vs. Was. (12/13/86)	5	93	18.6	0	
4.	Greg Dulcich	at Jac. (10/30/22)	4	87	21.8	0	
5 .	Greg Dulcich	at Bal. (12/4/22)	6	85	14.2	0	

REC. YDS, TES, FIRST 10 CAREER GAMES, TEAM HISTORY

Rk.	Player	Rec.	Yds.	Avg.	TDs
1.	Greg Dulcich	33	411	12.5	2
2.	Noah Fant	27	360	13.3	2
3.	Riley Odoms	10	179	17.9	1
4.	A.J. Derby	16	160	10.0	0
5.	Tony Scheffler	10	148	14.8	2



STINGY DENVER 'D'



After surrendering the third-fewest points (18.9) in 2021, the team has held it's opponent's to a combined 331 points through the first 17 weeks of the 2022 NFL season. The Broncos 20.7 points per game allowed ranks sixth in the AFC.

FEWEST POINTS PER GAME ALLOWED, AFC, 2022

Rk.	Team	<u>PPG</u>
1.	Buffalo	16.9
2.	Baltimore	18.0
3.	N.Y. Jets	19.1
4.	Cincinnati	19.3
5.	New England	19.5
6.	Denver	20.7

STINGY WITH THE POINTS



Denver's defense limited Arizona to 15 points in Week 15, notching the 10th game this season in which the team has prevented the opposition from scoring 20 or more points. The Broncos opened the season allowing 19 points or fewer in eight of the first nine games.

Among NFL teams in 2022, Denver's 10 such games ranks second in the

league, trailing only San Francisco (12).

GAMES WITH FEWER THAN 20 POINTS ALLOWED. 2022

Team	Games w/ < than 20 points allowed
San Francisco	12
Denver	10
Pittsburgh	10
Baltimore	9
Dallas	9
Three Teams	8

BRONCOS 'D' FEATURES FIFTH-BEST AFC PASS DEFENSE

The Broncos, who have surrendered fewer than 200 net passing yards in eight of 16 games this season, rank fifth the AFC in passing yards allowed per game (205.1). Denver's also ranks third in the AFC in total yards allowed (318.0).

FEWEST PASSING YARDS ALLOWED PER GAME, AFC, 2022

Rk.	Team	Pass Yds.	Rush Yds.	Total Yds.	PPG
1.	N.Y. Jets	192.5	119.1	311.6	19.1
2.	L.A. Chargers	196.3	142.1	338.3	22.1
3.	Cleveland	196.7	134.4	331.1	22.1
4.	Indianapolis	204.3	128.1	332.4	24.7
5.	Denver	205.1	112.9	318.0	20.7

BRONCOS AMONG THE BEST IN THE BED 70NE



In 2019 and '20, Denver produced the league's best red zone defense, becoming the first team since red zone statistics began being tracked in 1995 to lead the league in consecutive seasons. The Broncos' defense ranked third (50.0) in red zone defense in 2021.

In 2022, the Denver defense has surrendered a touchdown on 21 of 43 (48.8%) opponent red zone trips. The 48.8 percent success rate is tied for the fourth lowest in the NFL and the 43 red zone trips are the league's second fewest.

NFL RED ZONE DEFENSE RANKINGS, 2022

<u>Team</u>	RZ Trips	TD	TD%
1. Buffalo	45	20	44.4
2. Baltimore	53	25	47.2
3. L.A. Rams	50	24	48.0
4. Denver	43	21	48.8
New Orleans	43	21	48.8

STOUT ON THIRD DOWN

The Broncos, who have allowed a first down on just 68-of-206 third-down attempts, rank second in the NFL in third-down percentage (33.0). The team's 68 third-down conversions allowed are tied for the third fewest in the league.

Additionally, Denver is among the best at protecting the first down in third-and-10+ situations. The team has faced 57 third-and-10+ situations and have allowed a first-down conversion just six times.

LOWEST THIRD-DOWN PERCENTAGE. 2022

Team	Att.	Conv.	Pct.
1. Washington	192	63	32.8
2. Denver	206	68	33.0
3. Tennessee	214	72	33.6
4. Baltimore	194	68	35.1
N V Giants	191	67	35.1

LOWEST CONVERSION PERCENTAGE, 3RD-AND-10 OR LONGER, 2022

Rk.	Team	Total 3rd Downs	3rd-and-10s	Conv.	Conv. %
1.	Washington	192	49	3	6.1
2.	Denver	206	57	6	10.5
3.	Indianapolis	210	52	6	11.5
4.	Pittsburgh	204	59	7	11.9
5	Houston	208	57	7	12.3



THREE-AND-OUT

In 16 games played this season, the Broncos have totaled 185 defensive series. While being on the field for the third-most defensive series among NFL teams, Denver has produced the most three-and-out drives (52).

The Broncos' 28.1 percent success rate in producing a three-andout is the best mark in the league.

MOST THREE-AND-OUT DEFENSIVE DRIVES, 2022

<u>Team</u>	Series	3-and-out	Pct.
1. Denver	185	52	28.1
2. Tampa Bay	186	52	28.0
3. San Francisco	170	47	27.6
4. Tennessee	180	46	25.6
5. Washington	182	45	24.7

SINGLETON TOTALS FRANCHISE-RECORD 21 TACKLES



Broncos inside linebacker Alex Singleton recorded a career-high 21 tackles (19 solo)in Denver's Week 6 game versus the L.A. Charger. Singleton's 21 tackles were not only a personal single-game best, but it set a team record for the most tackles in a single game.

The last NFL player to record at least 21 tackles in a single game was line-

backer Kwon Alexander in 2016.

MOST TACKLES, SINGLE GAME, BRONCOS HISTORY

Rk	.Player (Pos.)	Solo	Asst.	Total
1.	Alex Singleton (ILB)	19	2	21
2.	Alex Singleton (ILB)	13	7	20
	Eric Brown (S)	14	6	20

SINGLETON A TACKLE MACHINE

Inside linebacker Alex Singleton posted 20 tackles (13 solo) against the Rams in Week 16, marking his second 20+ tackle performance this season. Singleton, who has 141 tackles this season, is 13 defensive stops from surpassing linebacker Michael Brooks (153, 1991) for the second-most tackles by a Bronco in a single season.

Singleton is the first NFL player since at least 1994 to tally at least 20 tackles in multiple games in the same season. He's tied with Pro Football Hall of Fame linebacker Derrick Brooks for the second-most 20+ tackle games (2) by an NFL player in league history.

MOST TACKLES BY A BRONCO, SINGLE SEASON, TEAM HISTORY

Rk.	. Player	Year	Solo	Assisted	Total
1.	Michael Brooks	1992	109	61	170
2.	Michael Brooks	1991	96	57	153
3.	Steve Atwater	1992	73	78	151
4.	Steve Atwater	1991	83	67	150
5.	Alex Singleton	2022	85	56	141
	D.J. Williams	2007	106	35	141
	Steve Awater	1993	80	61	141

MOST 20+ TACKLE GAMES, NFL HISTORY

Rk	. Player	Years	Games
1.	London Fletcher	1998-2013	3
2.	Alex Singleton	2019-22	2
	Derrick Brooks	1995-2008	2

JEWELL RECORDS FIRST CAREER INTERCEPTION

Broncos inside linebacker Josey Jewell intercepted Chiefs quarterback Patrick Mahomes twice in Week 14, noting the first two picks of his career. Jewell's two interceptions marks the 12th time in team history—and first since 2000—in which a linebacker has totaled multiple interceptions in the same game.



The last time a Broncos linebacker recorded multiple interceptions in the same game was Al Wilson against the St. Louis Rams on Sept. 4, 2000.

GAMES WITH MULTIPLE INTERCEPTIONS, BRONCOS LINEBACKERS

<u>Player</u>	Game (Date)	INTs	Yds.
Josey Jewell	vs. K.C. (12/11/22)	2	21
Al Wilson	at Stl. (9/4/00)	2	1
Ricky Hunley	vs. S.D. (12/27/87)	2	64
Karl Mecklenburg	vs. N.E. (12/6/87)	2	25
Randy Gradishar	at K.C. (10/18/81)	2	9
Bob Swenson	vs. Sea. (9/3/79)	2	0
Randy Gradishar	at Sea. (10/29/78)	2	4
Joe Rizzo	at Oak. (10/16/77)	3	49
Tom Jackson	at S.D. (11/14/76)	2	56
Tom Jackson	vs. Cle. (9/26/76)	2	22
Jerry Hopkins	at Hou. (12/20/64)	2	11
Wahoo McDaniel	vs. Bos. (9/29/63)	2	12

D.J. JONES DEFENDING THE LINE OF SCRIMMAGE



Defensive tackle D.J. Jones, who has started all 15 games played for the Broncos this season, has recorded a career high six passes defensed in 2022. His previous career high was one (2017, '20, '21).

Jones' six passes defensed this season ranks T-3rd among defensive tackles. He needs one more PD to tie Malik

Jackson (7) for the most PDs by a Broncos DT in team annals.

MOST PASSES DEFENSED, NFL DEFENSIVE TACKLES, 2022

Rk	. Player	Team	<u>PDs</u>
1.	Derrick Brown	Car.	7
	Jeffery Simmons	Ten.	7
3.	D.J. Jones	Den.	6
	Teair Tart	Ten.	6
	Broderick Washington	Bal.	6

MOST PASSES DEFENSED, DEFENSIVE TACKLES

SINGLE SEASONS, TEAM HISTORY

Rk.	Player	Year	PDs
1.	Malik Jackson	2015	7
2.	D.J. Jones	2022	6
3.	Chester McGlockton	2001	5
	Trevor Pryce	2000	5
	Michael Dean Perry	1995	5
	Shane Dronett	1994	5
	Shane Dronett	1993	5
	Shane Dronett	1992	5



SIMMONS FARNED SECOND CAREER ALL-PRO NOD IN '21



Safety Justin Simmons was selected to his second *Associated Press* All-Pro team in 2021 after garnering second-team honors for the second time (2019) in his seven-year career.

Simmons registered 80 tackles (60 solo), 1.5 sacks (13 yds.), five interceptions (76 yds.) and 12 passes defensed in 2021. He was one-of-three players to record season totals of 75+ tackles, 5+ interceptions and 10+ passes defensed.

Simmons is just the fifth Broncos safety in team annals to be named both an All-Pro and Pro Bowler during his career.

BRONCOS SAFETIES NAMED A PRO BOWLER & ALL-PRO W/TEAM

<u>Player</u>	Pro Bowls	All-Pro Honors	Years W/Denver
Steve Atwater	8	3	1989-98
Dennis Smith	6	1	1981-94
Billy Thompson	3	1	1969-81
Brian Dawkins	2	1	2009-11
Justin Simmons	1	2	2016-pres.

SIMMONS WITH THIRD-MOST INTS IN FIRST SEVEN SEASONS

In Week 17 at Kansas City, safety Justin Simmons recorded his 27th career interception and fifth in his last five games. Simmons, who has six interceptions (51 yds.) in 2022, ranks third for the most interceptions by a Broncos player in his first seven professional seasons, trailing Goose Gonsoulin (43) and Steve Foley (28).

With 20 interceptions over his last four NFL seasons (2019-22), Simmons is the only active player in the NFL to record at least four picks in each of the last four NFL campaigns. Safety Kevin Byard, safety Minkah Fitzpatrick and CB J.C. Jackson are the only players with three such seasons in that span.

MOST INTERCEPTIONS BY A BRONCOS PLAYER IN HIS FIRST SEVEN PROFESSIONAL SEASONS

Rk.	Player	Years	INT
1.	Goose Gonsoulin	1960-66	43
2.	Steve Foley	1976-82	28
3.	Justin Simmons	2016-22	27
4.	Mike Harden	1980-86	25
5.	Bill Thompson	1969-75	21

MOST 4+ INTERCEPTION SEASONS, SINCE 2019

Rk	. Player (Tm.)	4+ INT seasons	Tot. INTs	Yds.
1.	Justin Simmons (Den.)	4	20	247
2.	J.C. Jackson (N.E. / LAC)	3	22	211
3.	Minkah Fitzpatrick (Mia. / F	Pit.) 3	17	319
4.	Kevin Byard (Ten.)	3	15	202

SIMMONS 4TH AMONG BRONCOS SAFETIES WITH 27 INTS

Safety Justin Simmons, who has 27 career interceptions, has recorded the third-most interceptions by a Broncos safety since the AFL/NFL merger. Only Tyrone Braxton (34), Mike Harden (33) and Dennis Smith (30) have more.

MOST CAREER INTERCEPTIONS BY A BRONCOS SAFETY, ALL-TIME

Rk.	Player	Years	INTs
1.	Tyrone Braxton	1987-99	34
2.	Mike Harden	1980-88	33
3.	Dennis Smith	1981-94	30
4.	Justin Simmons	2016-pres.	27
5.	Steve Atwater	1989-98	24
*since 1970 AFL/NFL merger			

SIMMONS RECORDS SEVENTH MULTI-INT SEASON

Broncos safety Justin Simmons picked off quarterback Tyler Huntley and wide receiver James Proche II in Denver's Week 13 contest at Baltimore. Simmons is the first Bronco in team history to post multiple interceptions in each of his first seven seasons.

In 2022, Simmons has posted his second and third career multi-interception games, becoming 1-of-6 Broncos safeties to tally multiple multi-interception games in team history. His three such games ranks T-2nd with Bill Thompson and Steve Foley.

SEASONS WITH MULTIPLE INTS, FIRST SEVENS SEASONS,

TEAM HISTORY

Rk	. Player	Years	Multi-Int Seasons
1.	Justin Simmons	2016-pres.	7
2.	Chris Harris Jr.	2012-17	6
	Steve Atwater	1989-95	6
	Mike Harden	1981-86	6
	Steve Foley	1976-81	6
	Bill Thompson	1969-75	6
	Goose Gonsoulin	1960-65	6

SAFETIES WITH MULTIPLE MULTI-INT GAMES, BRONCOS HISTORY

Rk	. Player	Years	Games
1.	Goose Gonsoulin	1960-67	9
2.	Justin Simmons	2016-pres.	3
	Bill Thompson	1969-81	3
	Steve Foley	1976-86	3
	Dennis Smith	1981-94	2
	Phil Nugent	1961	2

SIMMONS T-1ST IN INTS IN 2022

Safety Justin Simmons has started all 11 games played in 2022, recording 59 tackles (35 solo), six interceptions (51 yds.), seven passes defensed, one forced fumble and one fumble recovery. His six interceptions are tied with three players for the most in the league.

MOST INTERCEPTIONS, 2022

Rk.	Player (Tm.)	INTs	Yds.
1.	Minkah Fitzpatrick	6	94
	C.J. Gardner-Johnson (Phi.)	6	54
	Justin Simmons (Den.)	6	51
	Tariq Woolen (Sea.)	6	47
5.	Jaire Alexander (G.B.)	5	59
	Harrison Smith (Min.)	5	58
	Jalen Pitre (Hou.)	5	57
	Daron Bland (Dal.)	5	19



SIMMONS 1-OF-2 PLAYERS WITH AT LEAST 500 TACKLES & 25 INTS SINCE 2016



For his career, safety Justin Simmons has appeared in 102 career game (92 starts), recording 512 tackles (374 solo), 3.5 sacks (28 yds.), 27 interceptions (403 yds., 1 TD), 56 passes defensed, one forced fumble and two fumble recoveries. Since entering the league in 2016, Simmons is 1-of-2 players with career totals of at least 500 tackles and 25 interceptions.

ACTIVE DBs WITH 500+ TACKLES & 25+ INTs, SINCE 2016

Rk.	Player (Tm.)	Tkls.	INT-Yds.
1.	Kevin Byard (Ten.)	604	27-333
2.	Justin Simmons (Den.)	512	27-403

SIMMONS FOURTH IN PASS DEFENSED AMONG SAFETIES

Broncos safety Justin Simmons has accumulated 56 passes defensed since being drafted by the club in the third round (98th overall) of the 2016 NFL Draft. Among active safeties in that span, Simmons' 56 PDs ranks fourth behind Logan Ryan (68), Kevin Byard (63) and Harrison Smith (58).

MOST PASSES DEFENSED, ACTIVE NFL SAFETIES, SINCE 2016

Rk.	Player	Team	PDs PDs
1.	Logan Ryan	N.E. / Ten. / NYG/ T.B.	68
2.	Kevin Byard	Ten.	63
3.	Harrison Smith	Min.	58
4.	Justin Simmons	Den.	56
5.	Tyrann Mathieu	Ari. / Hou. / K.C. / N.O.	53

JACKSON 1-OF-3 DEFENSIVE BACKS WITH 800 TACKLES, 20 INTS AND 100 PDs SINCE 2010



Since being selected by Houston in the first round (20th overall) of the 2010 NFL Draft, safety Kareem Jackson has totaled 887 tackles (687 solo), 20 interceptions (384 yds.) and 107 PDs.

He is 1-of-3 defensive backs since 2010 with regular-season career totals of 800+ tackles, 20+ interceptions and 100+ PDs, joining safety Malcolm

Jenkins and safety Devin McCourty.

DBs w/ 800+ TACKLES	8, 20+ INTs (& 100 PDs, SIN	CE 2010
Player	Tkls.	INT-Yds.	PDs PDs
Malcolm Jenkins	961	20-576	106
Devin McCourty	933	34-551	108
Kareem Jackson	894	20-384	107

SURTAIN NAMED 2023 PRO BOWL STARTER



Broncos cornerback Pat Surtain II, who has totaled 57 tackles (44 solo), two interceptions, 10 passes defensed and one forced fumble this season, was named a 2023 Pro Bowl starter on Dec. 21.

Surtain is just the sixth Broncos cornerback—and first since Chris Harris in 2018—to be named to the Pro Bowl since its inception in 1970. He joins cornerback Deltha O'Neal as the only corners in team history to be named a Pro Bowler by his second professional season (and the first to be named a starter in Year 2).

Champ Bailey, who has the most Pro Bowl honors among Broncos cornerbacks, was selected eight times followed by Louis Wright with five. Chris Harris and Aqib Talib each have four, while Surtain and O'Neal round out the list with one.

BRONCOS CBs TO BE NAMED TO THE PRO BOWL, SINCE 1970

Player	Pro Bowls	<u>Years</u>
Champ Bailey	8	2004-07, '09-12
Louis Wright	5	1977-79, '83, '85
Chris Harris	4	2014-16, '18
Agib Talib	4	2014-17
Pat Surtain II	1	2022
Deltha O'Neal	1	2001
	Champ Bailey Louis Wright Chris Harris Aqib Talib Pat Surtain II	Champ Bailey 8 Louis Wright 5 Chris Harris 4 Aqib Talib 4 Pat Surtain II 1

SURTAIN KNOCKING IT OUT THE AIR

Cornerback Pat Surtain II notched his 24th career pass defensed in Denver's Week 15 game against Arizona. After recording 14 passes defensed as a rookie in 2021, Surtain has totaled 10 passes defensed this season.

Among players in their first 32 career games, Surtain's 24 passes defensed are the third most by a Bronco in that span and second most by a player in his first two seasons.

MOST PASSES DEFENSED, FIRST 32 CAREER GAMES, TEAM HISTORY

<u>Rk.</u>	Player	Years	<u>PDs</u>
1.	Deltha O'Neal	2000-01	28
2.	Kelly Herndon	2002-04	25
3.	Pat Surtain II	2021-22	24
4.	Bradley Roby	2014-15	23
5.	Domonique Foxworth	2005-06	22

MOST PASSES DEFENSED, FIRST TWO SEASONS, TEAM HISTORY

Rk.	Player	Years	PDs
1.	Deltha O'Neal	2000-01	28
2.	Pat Surtain II	2021-22	24
3.	Bradley Roby	2014-15	23
4.	Domonique Foxworth	2005-06	22
5.	Darrent Williams	2005-06	19



SURTAIN RECORDS THREE INTS IN WEEKS 14-15

Broncos cornerback Pat Surtain II has recorded an interception in each of the last two weeks. He picked off Cardinals quarterback Trace McSorley in the fourth quarter of Week 15 after intercepting Chiefs quarterback Patrick Mahomes the previous week.

Among Bronco cornerbacks all time, Surtain ranks T-4th for the most interceptions (6) in a player's first 32 games, behind Deltha O'Neal (9), Steve Foley (9) and Calvin Jones (9).

Surtain's six interceptions are the most of any player who was selected in the 2020 NFL Draft. There are seven players, including safety Caden Sterns, who have four.

INTERCEPTIONS BY A BRONCOS CB, FIRST 32 CAREER GAMES

Rk	. Player	Years	INTs	Yds.
1.	Deltha O'Neal	2001	9	115
	Steve Foley	1976-78	9	148
	Calvin Jones	1973-75	9	88
4.	Pat Surtain II	2021-22	6	67
	Darrent Williams	2005-06	6	145

WILLIAMS GETTING TO THE QUARTERBACK

Since entering the league in 2014, cornerback K'Waun Williams has ranked near the top in sacks among all NFL cornerbacks. In his first nine NFL seasons from 2014-22, Williams has notched eight sacks (63.5 yds.), ranking him fourth among CBs in that span. Only Mike Hilton (9.5), Desmond King II (8.5) and Jourdan Lewis (8.5) have more.



Since 2014, Williams is 1-of-2 corners (Marlon Humphrey, Bal.) to have recorded at least five sacks and 10 forced fumbles.

SACKS BY A CORNERBACK, SINCE 2014

Rk.	Player	Team	Sacks	Yds.
1.	Mike Hilton	Pit. / Cin.	9.5	75
2.	Jourdan Lewis	Dal.	8.5	46.5
	Desmond King II	LAC / Ten. / Hou.	8.5	27
4.	K'Waun Williams	Cle. / S.F. / Den.	8.0	63.5
	Kenny Moore	Ind.	8.0	47

WILLIAMS KNOCKING IT LOOSE



Cornerback K'Waun Williams, who was signed by the Broncos as an unrestricted free agent on March 23, has appeared in 104 career regular-season games (53 starts), posting 336 tackles (256 solo), eight sacks (63.5 yds.), five interceptions (84 yds.), 34 passes defensed, 11 forced fumbles and three fumble recoveries.

Williams' 11 forced fumbles ranks fifth among active defensive backs since 2014.

MOST FFs, ACTIVE DEFENSIVE BACKS, SINCE 2014

Rk.	Player	Team	No.
1.	Von Bell	N.O. / Cin.	15
2.	Marlon Humphrey	Bal.	13
	Logan Ryan	N.E. / Ten. / NYG / T.B.	13
4.	Marcus Peters	K.C. / LAR / Bal.	12
5.	K'Waun Williams	Cle. / S.F. / Den.	11

WASHINGTON RANKS FIFTH IN AFC IN PUNT RETURN YARDS

Broncos wide receiver Montrell Washington, who was drafted by the Broncos in the fifth round (162nd overall) of the 2022 NFL Draft, has tallied 32 punt returns for 271 yards (8.5 avg.) in his first 14 NFL games. His 271 punt return yards rank fifth in the AFC.

MOST PUNT RETURN YARDS, AFC, 2022

Rk.	Player	Team	Returns	Yds.	Avg.
1.	Marcus Jones	N.E.	26	337	13.0
2.	Trent Taylor	Cin.	31	328	10.6
3.	DeAndre Carter	LAC	27	302	11.2
4.	Desmond King II	Hou.	32	293	9.2
5 .	Montrell Washington	Den.	32	271	8.5

WAITMAN INSIDE THE 20

Through 16 games this season, punter Corliss Waitman has totaled 91 punts for 4,232 yards (46.5 gross / 41.6 net) with 29 punts inside the 20-yard line. His 29 punts inside the 20 ranks third in the AFC behind Cameron Johnston (34) and Ryan Stonehouse (30).

Additionally, his 29 inside the 20 punts ranks tied for second by a Broncos punter in a single season.

MOST PUNTS INSIDE THE 20, AFC, 2022

Rk. Player (Tm.)	Punts	Yds.	Gross	Net	120	TBs
1. Cameron Johnston (Hou.)	84	4,059	48.3	42.8	34	4
2. Ryan Stonehouse (Ten.)	87	4,613	53.0	44.0	30	9
3. Corliss Waitman (Den.)	91	4,232	46.5	41.6	29	6
4. Matt Haack (Ind.)	68	3,016	44.4	40.3	27	3
5. Thomas Morstead (Mia.)	57	2,647	46.4	40.8	26	2
JK Scott (LAC)	68	2,907	42.8	41.0	26	3

MOST PUNTS INSIDE THE 20, SINGLE SEASON, TEAM HISTORY

Rk	. Player (Yr.)	Punts	Yds.	Gross	Net	120	TBs
1.	Britton Colquitt (2011)	101	4,783	47.4	40.2	33	7
2.	Corliss Waitman (2022)	91	4,232	46.5	41.6	29	6
	Colby Wadman (2019)	78	3,464	44.4	39.4	29	4
4.	Riley Dixon (2016)	89	4.068	45.7	41.3	28	6
	Sam Martin (2021)	67	3.083	46.0	42.8	28	3

CORLISS WAITMAN EARNS PLAYER OF THE WEEK HONORS

Broncos punter Corliss Waitman earned AFC Special Teams Player of the Week honors for Week 3 after punting 10 times for 476 yards (47.6 gross / 43.6 net) with six punts inside the 20-yard line and zero touchbacks versus San Francisco. His six punts inside the 20 were a franchise record.

Waitman is the first Broncos punter in 17 years (Todd Sauerbrun, 2005) to be named AFC Special Teams Player of the Week and the only the fourth punter in franchise history to garner the distinction.

MOST PUNTS INSIDE THE 20-YARD LINE, SINGLE GAME, BRONCOS HISTORY

Punts Yds. Avg. Rk. Player Year **Net TBs** 1. Corliss Waitman 9/25/22 (vs. S.F.) 10 476 47.6 43.6 6 2. Britton Colquitt 9/5/13 (vs. Bal.) 7 319 45.6 40.9 5 **Britton Colquitt** 1/1/12 (vs. K.C.) 402 38.0 44.7 5 Riley Dixon 10/2/16 (at T.B.) 7 330 47.1 41.9 5 Tom Rouen 11/22/99 (vs. Oak.) 9 342 38.0 33.6 5 Tom Rouen 11/11/01 (vs. S.D.) 6 319 53.2 52.3 5 Colby Wadman 10/27/19 (at Ind.) 7 276 39.4 38.3



McMANUS SECOND-MOST ACCURATE KICKER IN TEAMHISTORY



Kicker Brandon McManus, who was acquired by the team in trade with the New York Giants in 2014, has connected on 232-of-283 field goal attempts (reg. + postseason) in his career. His 82.0 percent field goal percentage represents the second-best career mark in team history behind kicker Matt Prater (82.9).

BEST OVERALL FIELD GOAL PERCENTAGE, BRONCOS HISTORY, REG. + POSTSEASON, MIN. 20 ATTEMPTS

<u>Player</u>	FGM	FGA	Pct.
 Matt Prater 	150	181	82.9
2. Brandon McManus	232	283	82.0
3. Jason Elam	410	508	80.7
4. David Treadwell	106	138	76.8
5. Rich Karlis	149	211	70.6

McManus Second in Points & Field Goals Made

Broncos kicker Brandon McManus has made 222 regular-season field goals and accumulated 939 points since being acquired by the team via trade in 2014. In team history, McManus currently ranks second in both points and field goals, trailing only Jason Elam.

ALL-TIME SCORING LEADERS, REGULAR SEASON, BRONCOS HISTORY

	Player	Pts.
1.	Jason Elam	1,786
2.	Brandon McManus	939
3.	Jim Turner	742
4.	Matt Prater	682
5	Rich Karlis	655

MOST MADE FIELD GOALS, REGULAR SEASON, BRONCOS HISTORY

	Player	No.
1.	Jason Elam	395
2.	Brandon McManus	222
3.	Jim Turner	151
4.	Matt Prater	141
5.	Rich Karlis	137

McManus Surpasses 900 Career Kicking Points

Kicker Brandon McManus surpassed 900 career regular-season kicking points in Denver's Week 11 contest versus Las Vegas. McManus (939 points) is 1-of-3 active kickers to accumulate 900 or more regular-season kicking points with the same team since 2014.

KICKERS W/ 900 CAREER REG. SEASON KICKING POINTS W/ THE SAME TEAM, SINCE 2014

Player (Tm.)	Points
1. Justin Tucker (Bal.)	1,220
2. Mason Crosby (G.B.)	1,005
3. Brandon McManus (Den.)	939

McManus Breaks team record for most 50+-yard field goals in team history



Kicker Brandon McManus made a pair of 50-yard field goals in Denver's Week 13 contest at Baltimore, representing the 37th and 38th made 50-yard field goals of his career. McManus surpassed Broncos Ring of Fame kicker Jason Elam for the most 50+-yard field goals in team history.

For his career, McManus has made 40 50+-yard field goals in the regular season and 42 including the postseason.

MOST 50+ FIELD GOALS, REGULAR SEASON, BRONCOS HISTORY

Player		No.	
1.	Brandon McManus	40	
2.	Jason Elam	37	
3.	Matt Prater	21	
4.	Rich Karlis	6	
5.	Gene Mingo	5	
	Fred Steinfort	5	

MOST 50+ FIELD GOALS, REG. + POST SEASON, BRONCOS HISTORY

	Player	No.
1.	Brandon McManus	42
2.	Jason Elam	39
3.	Matt Prater	22
4.	Rich Karlis	6
5.	Gene Mingo	5
	Fred Steinfort	5

McManus ranks third in 50+-yard FGs Since '14

Kicker Brandon McManus has made 39 field goals of 50+ yards since making his NFL debut in 2014. His 39 such kicks ranks third in that span, trailing only Matt Prater (50) and Justin Tucker (46).

MOST 50+ FIELD GOALS, REGULAR SEASON, KICKERS, SINCE 2014

Player (Tm.)	<u>No.</u>
1. Matt Prater (Det. / Ari.)	50
2. Justin Tucker (Bal.)	46
3. Brandon McManus (Den.)	40
4. Greg Zuerlein (Stl. / LAR / Dal. / NYJ)	36
5. Graham Gano (Car. / NYG)	29
Jason Myers (Jac. / NYJ / Sea.)	29

McManus Ranks tied for second in NFL History in Multiple 50+ Yard FGs Made in a single game

Broncos kicker Brandon McManus has made multiple 50+-yard field goals in a single game on eight occasions in his career. His eight such games ranks second in NFL history, trailing only kicker Matt Prater (10).

MOST GAMES WITH MULTIPLE 50+ YARD FIELD GOALS, NFL HISTORY

	Player	No.
1.	Matt Prater	10
2.	Brandon McManus	8
	Justin Tucker	8
4.	Graham Gano	6
5.	Greg Zuerlein	5
	Dan Bailey	5

BRONCOS BIG GAMES VS. LOS ANGELES CHARGERS

BRONCOS ALL-TIME 300-YARD PASSING GAMES (12 / 12 reg., 0 post) — vs. L.A. CHARGERS

PLAYER	PERFORMANCE	
Gus Frerotte	. 36-58-4, 462 yds., 5 TD	Nov. 19, 2000, vs. San Diego
Frank Tripucka	. 28-47-2, 376 yds., 2 TD	Sept. 7, 1962, vs. San Diego
John Elway	. 36-46-2, 371 yds., 3 TD	Sept. 4, 1994, vs. San Diego
Jay Cutler	. 36-50-1, 350 yds., 4 TD	Sept. 14, 2008, vs. San Diego
John Elway	. 21-32-1, 347 yds., 3 TD	Nov. 29, 1987, at San Diego
Peyton Manning	. 25-36-0, 330 yds., 4 TD	Nov. 10, 2013, at San Diego
John Elway	. 32-41-1, 323 yds., 4 TD	Oct. 6, 1996, vs. San Diego
Jay Cutler	. 33-49-2, 316 yds., 1 TD	Dec. 28, 2008, at San Diego
Brian Griese	. 26-35-1, 316 yds., 2 TD	Oct. 6, 2002, vs. San Diego
Peyton Manning	. 24-30-1, 309 yds., 3 TD	Oct. 15, 2012, at San Diego
Craig Morton	. 17-18-0, 308 yds., 4 TD	Sept. 27, 1981, vs. San Diego
Steve Tensi	. 19-26-1, 301 yds., 3 TD	Nov. 23, 1969, at San Diego

BRONCOS ALL-TIME 100-YARD RUSHING GAMES (21 / 21 reg., 0 post) — vs. L.A. CHARGERS

PLAYER	. PERFORMANCE	
Terrell Davis	. 26-178, 1 TD	Nov. 30, 1997, at San Diego
Terrell Davis	. 30-176, 1 TD	Nov. 19, 1995, vs. San Diego
Clinton Portis	. 23-159, 2 TD	Dec. 1, 2002, at San Diego
Otis Armstrong	. 18-142, 0 TD	Dec. 15, 1974, at San Diego
Jon Keyworth	. 20-132, 0 TD	Nov. 30, 1975, vs. San Diego
		Sept. 14, 2003, at San Diego
Gaston Green	. 24-127, 3 TD	Sept. 22, 1991, vs. San Diego
Willis McGahee	. 16-125, 0 TD	Oct. 9, 2011, vs. San Diego
Ronnie Hillman	. 15-117, 1 TD	Jan. 3, 2016, vs. San Diego
Willis McGahee	. 23-117, 0 TD	Nov. 27, 2011, at San Diego
Tatum Bell	. 17-116, 0 TD	Dec. 10, 2006, at San Diego
Phillip Lindsay	. 15-114, 1 TD	Oct. 6, 2019, at Los Angeles
Tony Dorsett	. 23-113, 1 TD	Sept. 11, 1988, vs. San Diego
Ronnie Hillman	. 20-109, 0 TD	Oct. 23, 2014, vs. San Diego
Floyd Little	. 22-109, 2 TD	Nov. 11, 1973, vs. San Diego
Olandis Gary	. 30-108, 2 TD	Nov. 7, 1999, at San Diego
Clinton Portis	. 25-106, 0 TD	Nov. 16, 2003, vs. San Diego
Bobby Anderson	. 25-106, 1 TD	Oct. 17, 1971, vs. San Diego
Don Stone	. 17-104, 1 TD	Oct. 6, 1963, vs. San Diego
Clinton Portis	. 20-102, 0 TD	Oct. 6, 2002, vs. San Diego
Bobby Humphrey	. 23-102, 1 TD	Oct. 8, 1989, vs. San Diego

BRONCOS BIG GAMES VS. LOS ANGELES CHARGERS

BRONCOS ALL-TIME 100-YARD RECEIVING GAMES (37 / 37 reg., 0 post) — vs. L.A. CHARGERS

PLAYER	. PERFORMANCE	
Rod Smith	. 11-187, 1 TD	. Nov. 19, 2000, vs. San Diego
Steve Watson	. 8-178, 2 TD	. Sept. 27, 1981, vs. San Diego
Lionel Taylor	. 9-171, 1 TD	.Dec. 10, 1960, at Los Angeles
		.Sept. 14, 2008, vs. San Diego
Shannon Sharpe	. 8-162, 1 TD	. Dec. 21, 1997, vs. San Diego
		Oct. 6, 1996, vs. San Diego
·		. Nov. 19, 2000, vs. San Diego
Lionel Taylor	. 7-142, 2 TD	Oct. 6, 1963, vs. San Diego
Al Denson	. 6-140, 2 TD	Nov. 23, 1969, at San Diego
Shannon Sharpe	. 8-137, 1 TD	. Nov. 19, 1995, vs. San Diego
Ed McCaffrey	. 9-133, 1 TD	Nov. 8, 1998, vs. San Diego
Jimmy Jones	. 8-128, 2 TD	Oct. 20, 1968, at San Diego
Floyd Little	. 7-127, 0 TD	Oct. 20, 1974, vs. San Diego
Ed McCaffrey	. 7-126, 0 TD	Dec. 1, 2002, at San Diego
Al Frazier	. 5-125, 1 TD	. Nov. 12, 1961, vs. San Diego
Demaryius Thomas	. 6-123, 1 TD	Dec. 14, 2014, at San Diego
		Oct. 22, 1967, vs. San Diego
John Embree	. 9-122, 1 TD	Nov. 23, 1969, at San Diego
Shannon Sharpe	. 6-121, 1 TD	Oct. 23, 1994, at San Diego
		Oct. 23, 2014, vs. San Diego
Mike Pritchard	. 5-119, 1 TD	Sept. 4, 1994, vs. San Diego
		. Nov. 12, 1961, vs. San Diego
		Nov. 29, 1987, at San Diego
<u> </u>		Jan. 3, 2016, vs. San Diego
		Nov. 7, 1965, vs. San Diego
		Oct. 6, 2002, vs. San Diego
	•	Oct. 25, 1992, at San Diego
		Nov. 30, 1997, at San Diego
-		Nov. 10, 2013, at San Diego
		Sept. 11, 1965, at San Diego
		Nov. 23, 1967, at San Diego
		Jan. 2, 2000, vs. San Diego
-		Oct. 23, 2014, vs. San Diego
		Dec. 5, 2004, at San Diego
		. Sept. 21, 1980, vs. San Diego
		Oct. 19, 2009, at San Diego
		. Nov. 16, 2003, vs. San Diego
Rod Smith	. 8-101, 1 TD	Nov. 29, 1998, at San Diego

2022 BRONCOS REGULAR SEASON SITUATIONAL RECORDS

SITUATION
when leading after 1st quarter
wins: vs. Ari. (12/18)
losses: at L.V. (10/2), vs. Ind. (10/6), at LAC (10/17), vs. L.V. (11/20), at Bal. (12/4)
when leading after 2nd quarter
wins: Iosses: vs. Ind. (10/6), at LAC (10/17) , at Ten. (11/13), vs. L.V. (11/20), at Bal. (12/4)
when leading after 3rd quarter
wins: at Jac. (10/30), vs. Ari. (12/18)
losses: vs. Ind. (10/6), at Bal. (12/4), at K.C. (1/1)
when trailing after 1st quarter
wins: vs. S.F. (9/25), at Jac. (10/30) Iosses: at Sea. (9/12), vs. NYJ (10/23), at Car. (11/27), vs. K.C. (12/11), at LAR (12/25), at K.C. (1/1)
when trailing after 2nd quarter
wins: vs. S.F. (9/25), at Jac. (10/30), vs. Ari. (12/18)
losses: at Sea. (9/12), at L.V. (10/2), vs. NYJ (10/23), at Car. (11/27), vs. K.C. (12/11), at LAR (12/25), at K.C. (1/1)
when trailing after 3rd quarter 2-7 wins: vs. Hou. (9/18), vs. S.F. (9/25)
losses: at Sea. (9/12), at L.V. (10/2), vs. NYJ (10/23), at Ten. (11/13), at Car. (11/27), vs. K.C. (12/11), at LAR (12/25)
when Denver scores first
wins: vs. Hou. (9/18), vs. Ari. (12/18)
losses: vs. Ind. (10/6), at LAC (10/17), at Ten. (11/13), vs. L.V. (11/20), at Bal. (12/4) when opponent scores first
wins: vs. S.F. (9/25), at Jac. (10/30)
losses: at Sea. (9/12), at L.V. (10/2), vs. NYJ (10/23), at Car. (11/27), vs. K.C. (12/11), at LAR (12/25), at K.C. (1/1)
when tied at the half
wins: vs. Hou. (9/18) losses:
when Denver rushes for 100 yards
wins: vs. Hou. (9/18), vs. S.F. (9/25), at Jac. (10/30), vs. Ari. (12/18)
losses: at Sea. (9/12), vs. Ind. (10/6), vs. NYJ (10/23), at Car. (11/27), vs. K.C. (12/11), at LAR (12/25), at K.C. (1/1)
when opponent rushes for 100 yards
wins: at Jac. (10/30) Iosses: at L.V. (10/2), vs. Ind. (10/6), vs. NYJ (10/23), vs. L.V. (11/20), at Car. (11/27), at Bal. (12/4), at LAR (12/25)
when winning turnover margin
wins: vs. S.F. (9/25), at Jac. (10/30), vs. Ari. (12/18)
losses: at Bal. (12/4), vs. K.C. (12/11)
when losing turnover margin
losses: at Sea. (9/12), at L.V. (10/2), vs. NYJ (10/23), at Car. (11/27), at LAR (12/25)
when Denver passes for 300 yards
wins:
losses: at Sea. (9/12) when opponent passes for 300 yards 0-2
wins:
losses: vs. K.C. (12/11), at K.C. (1/1)
when playing indoors
losses: at L.V. (10/2)
when playing outdoors
wins: vs. Hou. (9/18), vs. S.F. (9/25), at Jac. (10/30), vs. Ari. (12/18)
losses: at Sea. (9/12), vs. Ind. (10/6), at LAC (10/17), vs. NYJ (10/23) , at Ten. (11/13), vs. L.V. (11/20), at Car. (11/27), at Bal. (12/4), vs. K.C. (12/11), at LAR (12/25), at K.C. (1/1)
when playing on an artificial surface
wins:
losses: at Sea. (9/12), at LAC (10/17), at Car. (11/27), at LAR (12/25)
when playing on natural grass. 4-8 wins: vs. Hou. (9/18), vs. S.F. (9/25), at Jac. (10/30), vs. Ari. (12/18)
Nos. vs. 110d. (3/16), vs. 5.1. (3/25), at 3ac. (10/60), vs. Ari. (12/16) Noses: at L.V. (10/2), vs. Ind. (10/6), vs. NYJ (10/23), at Ten. (11/13), vs. L.V. (11/20), at Bal. (12/4), vs. K.C. (12/11), at K.C. (1/1)
when winning the coin toss
wins: vs. Hou. (9/18), vs. S.F. (9/25)
losses: at Sea. (9/12), vs. Ind. (10/6), at LAC (10/17), vs. NYJ (10/23), at Ten. (11/13), vs. L.V. (11/20), at Car. (11/27), vs. K.C. (12/11), at LAR (12/25) when losing the coin toss
wins: at Jac. (10/30), vs. Ari. (12/18)
losses: at L.V. (10/2), at Bal. (12/4), at K.C. (1/1)
when scoring 20 or more points
wins: at Jac. (10/30), vs. Ari. (12/18) Iosses: at L.V. (10/2), vs. K.C. (12/11), at K.C. (1/1)
when yielding 20 or more points
wins:
losses: at L.V. (10/2), vs. L.V. (11/20), at Car. (11/27), vs. K.C. (12/11), at LAR (12/25), at K.C. (1/1)
in overtime games
wins. Iosses: vs. Ind. (10/6), at LAC (10/17), vs. L.V. (11/20)

2022 REGULAR SEASON BRONCOS INDIVIDUAL SINGLE-GAME HIGHS

YARDS RUSHING	
RUSHING ATTEMPTS	24, Latavius Murray, vs. Ari. (12/18/22)
RUSHING TOUCHDOWNS	
YARDS PASSING	340, Russell Wilson, at Sea. (9/12/22)
PASS ATTEMPTS	46, Brett Rypien, vs. NYJ (10/23/22)
PASS COMPLETIONS	29, Russell Wilson, at Sea. (9/12/22)
TOUCHDOWN PASSES	
PASSES HAD INTERCEPTED	
RECEPTIONS	11, Javonte Williams*, at Sea. (9/12/22)
	122, Courtland Sutton, vs. Hou. (9/18/22)
RECEIVING TOUCHDOWNS	
TOTAL YARDS FROM SCRIMMAGE	122, Courtland Sutton, vs. Hou. (9/18/22)
ALL-PURPOSE YARDS	122, Courtland Sutton, vs. Hou. (9/18/22)
FIELD GOALS	
TACKLES	
INTERCEPTIONS	
SACKS	
	52, Latavius Murray, at Car. (11/27/22)
LONGEST PASS COMPLETION	
	67, Jerry Jeudy, at Sea. (9/12/22)
LONGEST INTERCEPTION RETURN	
	29, twice, last: Montrell Washington, at LAR (12/25/22)
LONGEST FIELD GOAL	55, Brandon McManus, vs. S.F. (9/25/22)
*- Not on active roster	

^{*-} Not on active roster

2022 REGULAR SEASON OPPONENTS INDIVIDUAL SINGLE-GAME HIGHS

YARDS RUSHING	. 156, Travis Etienne, at Jac. (10/30/22)
RUSHING ATTEMPTS	
RUSHING TOUCHDOWNS	. 3, Cam Akers, at LAR (12/25/22)
YARDS PASSING	. 352, Patrick Mahomes, vs. K.C. (12/11/22)
PASS ATTEMPTS	.57, Justin Herbert, at LAC (10/17/22)
PASS COMPLETIONS	
TOUCHDOWN PASSES	. 3, twice, last: Patrick Mahomes, at K.C. (1/1/23)
PASSES HAD INTERCEPTED	
RECEPTIONS	. 10, Austin Ekeler, at LAC (10/17/22)
RECEIVING YARDS	
RECEIVING TOUCHDOWNS	
TOTAL YARDS FROM SCRIMMAGE	. 160, Josh Jacobs, vs. L.V. (11/20/22)
ALL-PURPOSE YARDS	
FIELD GOALS	
TACKLES	
INTERCEPTIONS	
SACKS	
LONGEST RUN FROM SCRIMMAGE	
LONGEST PASS COMPLETION	- ,
LONGEST PASS RECEPTION	· · · · · · · · · · · · · · · · · · ·
LONGEST INTERCEPTION RETURN	
LONGEST PUNT RETURN	· · · · · · · · · · · · · · · · · · ·
LONGEST KICKOFF RETURN	,
LONGEST PUNT	
LONGEST FIELD GOAL	. 57, Daniel Carlson, vs. L.V. (11/20/22)

2022 REGULAR SEASON BRONCOS TEAM SINGLE-GAME HIGHS AND LOWS

BRONCOS	HIGHS	LOWS
TOTAL FIRST DOWNS	23, vs. Ari. (12/18/22)	12, twice, last: at Bal. (12/4/22)
TOTAL NET YARDS	433, at Sea. (9/12/22)	
TOTAL OFFENSIVE PLAYS	75, vs. NYJ (10/23/22)	
NET YARDS RUSHING	168, vs. Ari. (12/18/22)	63, at Ten. (11/13/22)
		125, at Car. (11/27/22)
		14, vs. Hou. (9/18/22)
		0, at LAR (12/25/22)
		0, twice, last: at Car. (11/27/22)
		14, vs. S.F. (9/25/22)
		22) 0, 8x, last: at LAR (12/25/22)
		6, at LAC (10/17/22)
		23, at K.C. (1/2/23)
		0, 4x, last: at LAR (12/25/22)
		2) 0, 10x, last: at LAR (12/25/22)
		2)0, 7x, last: at LAR (12/25/22)
TIME OF POSSESSION	34:29, vs. S.F. (9/25/22)	

2022 REGULAR SEASON OPPONENTS TEAM SINGLE-GAME HIGHS AND LOWS

OPPONENTS	. HIGHS	.LOWS
TOTAL FIRST DOWNS	. 26, at LAR (12/25/22)	. 10, vs. NYJ (10/23/22)
	. 431, vs. K.C. (12/11/22)	
TOTAL OFFENSIVE PLAYS	.83, at LAC (10/17/22)	. 49, at Sea. (9/12/22)
	. 212, at L.V. (10/2/22)	
	. 46, at Car. (11/27/22)	
	. 342, vs. K.C. (12/11/22)	
PASS ATTEMPTS	.57, at LAC (10/17/22)	. 19, at Car. (11/27/22)
PASS COMPLETIONS	. 37, at LAC (10/17/22)	. 11, at Car. (11/27/22)
	. 3, twice, last: vs. Ari. (12/18/22)	
TIMES SACKED	. 6, vs. Ind. (10/6/22)	. 0, 3x, last: at K.C. (1/2/23)
	. 66.3, vs. K.C. (12/11/22)	
NET PUNTING AVERAGE	. 52.7, vs. K.C. (12/11/22)	. 37.3, at L.V. (10/2/22)
PUNT RETURNS	. 5, twice, last: at Car. (11/27/22)	. 0, twice, last: vs. NYJ (10/23/22)
PUNT RETURN YARDS	.51, at Ten. (11/13/22)	. 0, at Sea. (9/12/22)
KICKOFF RETURNS	. 3, 3x, last: at Bal. (12/4/22)	. 0, 5x, last: at K.C. (1/2/23)
	.77, at Sea. (9/12/22)	
	. 4, at LAR (12/25/22)	
INTERCEPTION RETURN YARDS	. 113, at LAR (12/25/22)	. 0, 9x, last: at Bal. (12/4/22)
PENALTIES	. 11, vs. NYJ (10/23/22)	. 3, twice, last: at LAR (12/25/22)
	. 98, vs. L.V. (11/20/22)	
FUMBLES	. 4, vs. Ind. (10/6/22)	. 0, 7x, last: at LAR (12/25/22)
FUMBLES LOST	. 2, vs. S.F. (9/25/22)	. 0, 11x. last: at LAR (12/25/22)
SACKS MADE	.7, vs. Ari. (12/18/22)	. 1, vs. NYJ (10/23/22)
	. 2, 3x, last: vs. L.V. (11/20/22)	
FUMBLES RECOVERED	. 2, twice, last: at Car. (11/27/22)	. 0, 9x, last: at LAR (12/25/22)
	. 38:49, at LAC (10/17/22)	

THE LAST TIME IT HAPPENED

(REFLECTS THE LAST TIME EACH INDIVIDUAL STATISTIC OCCURRED IN THE REGULAR SEASON AND PLAYOFFS) - 2022 PERFORMANCES BOLDED; SUPER BOWL PERFORMANCES IN ITALICS

100 YARDS RUSHING:

Broncos: Latavius Murray, 24-130, 1 TD, vs. Arizona, 12/18/22

Playoffs: Terrell Davis, 25-102, vs. Atlanta, 1/31/99

Opponents: Cam Akers, 23-118, 3 TD, at L.A. Rams, 12/25/22

Playoffs: Ray Rice, 30-131, 1 TD, vs. Baltimore, 1/12/13

200 YARDS RUSHING:

Broncos: Knowshon Moreno, 37-224, 1 TD, at New England, 11/24/13

Playoffs: Has never happened

Opponents: Leonard Fournette 29-225, 0 TD, vs. Jacksonville, 9/29/19
Playoffs: Tim Smith, 23-204, 2TD, vs. Washington, 1/31/88

TWO 100-YARD RUSHERS:

Broncos: Willis McGahee (163) and Tim Tebow (118), at Oakland, 11/6/11
Playoffs: Terrell Davis (184) and Derek Loville (103), vs. Jacksonville, 12/27/97
Opponents: Curt Warner (126) and John L. Williams (109), at Seattle, 12/11/88

Playoffs: Has never happened

100-YARD RUSHER AND 100-YARD RECEIVER:Broncos:Phillip Lindsay (101) and Tim Patrick (101), at New England, 10/18/20Playoffs:Terrell Davis (102) and Rod Smith (152), vs. Atlanta, 1/31/99

Playoffs: Terrell Davis (102) and Rod Smith (152), vs. Atlanta, 1/31/99

Opponents: D'Onta Foreman (113) and D.J. Moore (103), at Carolina, 11/27/22

Tim Smith (204) and Ricky Sanders (193), vs. Washington, 1/31/88

100-YARD RUSHER AND TWO 100-YARD RECEIVERS:

Broncos: Ronnie Hillman (111), Demaryius Thomas (111) and Emmanuel Sanders (109), at Cleveland, 10/18/15

Playoffs: Has never happened

Opponents: Ryan Grant (104), Greg Jennings (141) and James Jones (107) vs. Green Bay, 10/29/07 - OT

Playoffs: Has never happened

100-YARD RUSHER, 300-YARD PASSER, 100-YARD RECEIVER:

Broncos: C.J. Anderson (101), Peyton Manning (340), Demaryius Thomas (168), vs. Green Bay, 11/1/15
Playoffs: Terrell Davis (102), John Elway (336), Rod Smith (152), vs. Atlanta, 1/31/99
Opponents: Josh Jacobs (109), Derek Carr (307), Davante Adams (141), vs. Las Vegas, 11/20/22 - OT
Playoffs: Tim Smith (204), Doug Williams (340), Ricky Sanders (193), vs. Washington, 1/31/88

100-YARD RUSHER, 300-YARD PASSER AND TWO 100-YARD RECEIVERS:

Broncos: M. Ball (117), P. Manning (403), E. Decker (174) and D. Thomas (106), at Kansas City, 12/1/13

Playoffs: Has never happened

Opponents: R. Grant (104 rush), B. Favre (331 pass), G. Jennings (141 rec.), J. Jones (107 rec.), vs. Green Bay, 10/29/07 - OT

Playoffs: Has never happened

100-YARD RUSHER AND 300-YARD PASSER:

Broncos: C.J. Anderson (101) and Peyton Manning (340), vs. Green Bay, 11/1/15 Playoffs: Terrell Davis (102) and John Elway (336), vs. Atlanta, 1/31/99 Josh Jacobs (109) and Derek Carr (307), vs. Las Vegas, 11/20/22 Playoffs: Ray Rice (131) and Joe Flacco (331), vs. Baltimore, 1/12/13

100-YARD RECEIVER AND 300-YARD PASSER:

Broncos: Jerry Jeudy (102) and Russell Wilson (340), at Seattle, 9/12/22

Playoffs: Demaryius Thomas (134) and Peyton Manning (400), vs. New England, 1/19/14
Opponents: **Jerick McKinnon (112) and Patrick Mahomes (352), vs. Kansas City, 12/11/22**Playoffs: Rob Gronkowski (144) and Tom Brady (310), vs. New England, 1/24/16

TWO 100-YARD RECEIVERS AND 300-YARD PASSER:

Broncos: Emmanuel Sanders (100), Demaryius Thomas (126) and Trevor Siemian (334), at Tennessee, 12/11/16

Playoffs: Has never happened

Opponents: Stefon Diggs (147), Cole Beasley (112) and Josh Allen (359), vs. Buffalo, 12/19/20 Reggie Wayne (221), Dallas Clark (112) and Peyton Manning (458), at Indianapolis, 1/9/05

THREE 100-YARD RECEIVERS AND 300-YARD PASSER: Broncos: Has never happened

Playoffs: Has never happened

Opponents: Terrance Williams (151), Dez Bryant (141), Jason Witten (121) and Tony Romo (506), at Dallas, 10/6/13

Playoffs: Has never happened

TWO RUSHING TOUCHDOWNS:

Broncos: Russell Wilson, 4-27, 2 TD, at Kansas City, 1/1/23
Playoffs: Mike Anderson, 19-69, 2 TD, vs. New England, 1/14/06
Opponents: Josh Jacobs, 28-144, 2 TD, at Las Vegas, 10/2/22
Playoffs: Jamal Lewis, 30-110, 2 TD, at Baltimore, 12/31/00

THREE RUSHING TOUCHDOWNS:

Broncos: C.J. Anderson, 13-87, 3 TD, vs. Oakland, 12/28/14
Playoffs: Terrell Davis, 30-157, 3 TD, vs. Green Bay, 1/25/98
Opponents: Cam Akers, 23-118, 3 TD, at L.A. Rams, 12/25/22
Playoffs: Napoleon McCallum, 13-81, 3 TD, at L.A. Raiders, 1/9/94

FOUR RUSHING TOUCHDOWNS:

Broncos: Clinton Portis, 22-218, 5 TD, vs. Kansas City, 12/7/03

Playoffs: Has never happened

Opponents: Curt Warner, 23-126, 4 TD, at Seattle, 12/11/88

Playoffs: Has never happened

FIVE RUSHING TOUCHDOWNS:

Broncos: Clinton Portis, 22-218, 5 TD, vs. Kansas City, 12/7/03

Playoffs: Has never happened
Opponents: Has never happened
Playoffs: Has never happened

300 YARDS PASSING:

Broncos: Russell Wilson, 29-42, 340 yds., 1 TD, 0 INT, at Seattle, 9/12/22
Playoffs: Tim Tebow, 10-21, 316 yds., 2 TD, 0 INT, vs. Pittsburgh, 1/8/12
Opponents: Playoffs: Patrick Mahomes, 29-42, 328 yds., 3 TD, 1 INT, at Kansas City, 1/1/23
Tom Brady, 27-56, 310 yds., 1 TD, 2 INT, vs. New England, 1/24/16

400 YARDS PASSING:

Peyton Manning, 34-57, 438 yds., 2 TD, 2 INT, at New England, 11/2/14
Playoffs: Peyton Manning, 32-43, 400 yds., 2 TD, 0 INT, vs. New England, 1/19/14
Opponents: Playoffs: Peyton Manning, 27-33, 458 yds., 4 TD, 2 INT, vs. Pittsburgh, 11/25/18
Peyton Manning, 27-33, 458 yds., 4 TD, 1 INT, at Indianapolis, 1/9/05

THREE TOUCHDOWN PASSES:

Broncos: Playoffs: Peyton Manning, 28-43, 290 yds., 3 TD, 1 INT, vs. Kansas City, 12/11/22
Peyton Manning, 28-43, 290 yds., 3 TD, 2 INT, vs. Baltimore, 1/12/13

Opponents: Playoffs: Patrick Mahomes, 29-42, 328 yds., 3 TD, 1 INT, at Kansas City, 1/1/23

Joe Flacco, 18-34, 331 yds., 3 TD, 0 INT, vs. Baltimore, 1/12/13

FOUR TOUCHDOWN PASSES:

Broncos: Drew Lock, 21-27, 280 yds., 4 TD, 0 INT, at Carolina, 12/13/20

Playoffs: Has never happened

Opponents: Patrick Mahomes, 24-34, 303 yds., 4 TD, 1 INT, at Kansas City, 10/28/18 Playoffs: Tom Brady, 26-34, 363 yds., 6 TD, 1 INT, at New England, 1/14/12

FIVE TOUCHDOWN PASSES:

Broncos: Peyton Manning, 31-44, 340 yds., 5 TD, 2 INT, at Oakland, 11/9/14

Playoffs: Has never happened

Opponents: Tony Romo, 25-36, 506 yds., 5 TD, 1 INT, at Dallas, 10/6/13 Playoffs: Tom Brady, 26-34, 363 yds., 6 TD, 1 INT, at New England, 1/14/12

SIX OR MORE TOUCHDOWN PASSES:

Broncos: Peyton Manning, 27-42, 462 yds., 7 TD, 0 INT, vs. Baltimore, 9/5/13 Playoffs: Has never happened

Opponents: Len Dawson, 23-38, 435 yds., 6 TD, 0 INT, at Kansas City, 11/1/64 Playoffs: Tom Brady, 26-34, 363 yds., 6 TD, 1 INT, at New England, 1/14/12

100 YARDS RECEIVING:

Broncos: Jerry Jeudy, 6-117, at L.A. Rams, 12/25/22
Playoffs: Demaryius Thomas, 13-118, 1 TD, vs. Seattle, 2/2/14
Opponents: Playoffs: Rob Gronkowski, 8-144, 1 TD, vs. New England, 1/24/16

200 YARDS RECEIVING:

Broncos: Demaryius Thomas, 8-226, 2 TD, vs. Arizona, 10/5/14 Playoffs: Demaryius Thomas, 4-204, 1 TD, vs. Pittsburgh, 1/8/12 Opponents: George Kittle 7-210, at San Francisco, 12/9/18 Playoffs: Reggie Wayne, 10-221, 2 TD, at Indianapolis, 1/9/05

TWO 100-YARD RECEIVERS:

Broncos: Emmanuel Sanders, 11-100, 1 TD and Demaryius Thomas, 10-126, 0 TD at Tennessee, 12/11/16

Playoffs: Has never happened

Opponents: Stefon Diggs (11-147) and Cole Beasley (8-112), vs. Buffalo, 12/19/20 Playoffs: Reggie Wayne (221) and Dallas Clark (112), at Indianapolis, 1/9/05

TWO RECEIVING TOUCHDOWNS:

Broncos: KJ Hamler, 2-86, 2 TD, at Carolina, 12/13/20
Owen Daniels, 2-33, 2 TD, vs. New England, 1/24/16
Opponents: Jerick McKinnon, 5-52, 2 TD, at Kansas City, 1/1/23
Playoffs: Keenan Allen, 6-142, 2 TD, vs. San Diego, 1/12/14

THREE RECEIVING TOUCHDOWNS:

Broncos: Jerry Jeudy, 8-73, 3 TD, vs. Kansas City, 12/11/22

Playoffs: Has never happened

Opponents: Dallas Clark, 5-43, 3 TD, at Indianapolis, 12/13/09 Playoffs: Rob Gronkowski, 10-145, 3 TD, at New England, 1/14/12

FOUR RECEIVING TOUCHDOWNS:

Broncos: Eric Decker, 8-174, 4 TD, at Kansas City, 12/1/13

Playoffs: Has never happened

Opponents: Lance Alworth, 9-171, 4 TD, vs. San Diego, 12/1/68

Playoffs: Has never happened

TWO INTERCEPTIONS:

Broncos: Justin Simmons, 2, vs. Arizona, 12/18/22
Playoffs: Darrien Gordon, 2, vs. Atlanta, 1/31/99
Opponents: Cobie Durant, 2, at L.A. Rams, 12/25/22
Playoffs: David Macklin, 2, at Indianapolis, 1/4/04

THE LAST TIME IT HAPPENED

THREE INTERCEPTIONS:

Deltha O'Neal, 4, vs. Kansas City, 10/7/01 Broncos: Playoffs: Has never happened Mark Kelso, 3, at Buffalo, 12/12/92 Opponents:

Playoffs: Has never happened

FOUR INTERCEPTIONS:

Deltha O'Neal, 4, vs. Kansas City, 10/7/01 Broncos:

Playoffs: Has never happened Opponents: Has never happened Playoffs: Has never happened

TWO SACKS:

DeShawn Williams, 2.5, vs. Arizona, 12/18/22 Broncos: Von Miller, 2.5, vs. Carolina, 2/7/16 Playoffs: Larrell Murchison, 2.0, at L.A. Rams, 12/25/22 Opponents: Playoffs: Kony Ealy, 3, vs. Carolina, 2/7/16

THREE SACKS:

Shelby Harris, 3, at Minnesota, 11/17/19 Broncos:

Playoffs: Has never happened

J.J. Watt, 3, vs. Arizona, 12/18/22 Opponents: Playoffs: Kony Ealy, 3, vs. Carolina, 2/7/16

FOUR SACKS:

Elvis Dumervil, 4, vs. Cleveland, 9/20/09 Broncos: Playoffs: Has never happened Khalil Mack, 5, vs. Oakland, 12/13/15 Opponents:

Playoffs: Has never happened

TWO FUMBLE RECOVERIES:

Broncos: Elvis Dumervil, 2, vs. Minnesota, 12/30/07 - OT

Playoffs: Has never happened

Opponents: Michael Jackson, 2, at Seattle, 9/12/22 Playoffs: Randy Hughes, 2, vs. Dallas, 1/15/78

SHUTOUT ON ROAD:

Denver 12, at Cleveland 0, 9/27/92 by Broncos:

Plavoffs:

Has never happened at L.A. Chargers 21, Denver 0, 10/22/17 by Opponents:

Playoffs: Has never happened

SHUTOUT AT HOME:

by Broncos: at Denver 26, N.Y. Jets 0, 9/26/21 Playoffs: Has never happened by Opponents: Has never happened Playoffs: Has never happened

OVERTIME WIN AWAY FROM DENVER:

Denver 26, at Cleveland 23, 10/18/15 Denver 23, at Cleveland 20, 1/11/87 Playoffs: at L.A. Chargers 19, Denver 16, 10/17/22 Opponents:

Playoffs: Has never happened

Denver 17, at Green Bay 17, 9/20/87

OVERTIME WIN IN DENVER:

at Denver 20, Cincinnati 17, 12/28/15 Broncos: Playoffs: at Denver 29, Pittsburgh 23, 1/8/12 Las Vegas 22, at Denver 16, 11/20/22 Opponents: Playoffs: Baltimore 38, at Denver 25, 1/12/13 at Denver 35, Pittsburgh 35, 9/22/74 Tie:

40 POINTS:

at Denver 45 Arizona 10 10/18/18 Broncos: at Denver 42, Jacksonville 17, 12/27/97 Plavoffs: at New England 41, Denver 16, 11/12/17 Opponents: Playoffs: vs. Seattle 43, Denver 8, 2/2/14

50 POINTS:

at Denver 51, Tennessee 28, 12/8/13 Broncos:

Has never happened Playoffs:

at L.A. Rams 51, Denver 14, 12/25/22 Opponents: Playoffs: San Francisco 55, Denver 10, 1/28/90

TWO-POINT CONVERSION:

Broncos: Latavius Murray rushes up the middle, at L.A. Rams, 12/25/22 Playoffs: Peyton Manning pass to Bennie Fowler, vs. Carolina, 2/7/16 Opponents: Derek Carr pass to Darren Waller, vs. Las Vegas, 1/3/21

Playoffs: Has never happened

THREE FIELD GOALS:

Brandon McManus, 3, at Baltimore, 12/4/22 Broncos: Brandon McManus, 3, vs. Carolina, 2/7/16 Playoffs: Matt Gay, 3, at L.A. Rams, 12/25/22 Opponents: Chris Boswell, 3, vs. Pittsburgh, 1/17/16 Playoffs:

FOUR FIELD GOALS:

Brandon McManus, 4, vs. N.Y. Jets, 9/26/21 Broncos: Brandon McManus, 5, vs. Pittsburgh, 1/17/16 Playoffs Opponents: Dustin Hopkins, 4, at L.A. Chargers, 10/17/22

Playoffs: Has never happened

FIVE FIELD GOALS:

Connor Barth, 5, at San Diego, 12/14/14 Broncos: Brandon McManus, 5, vs. Pittsburgh, 1/17/16 Plavoffs: Harrison Butker, 5, at Kansas City, 12/6/20 Opponents:

Playoffs: Has never happened

SIX FIELD GOALS:

Broncos: Brandon McManus, 6, at New England, 10/18/20

Plavoffs: Has never happened

Opponents: Jeff Wilkins, 6, at St. Louis, 9/10/06

Playoffs: Has never happened

PUNT RETURN FOR A TOUCHDOWN:

Diontae Spencer, 83 yds., at Carolina, 12/13/20 Broncos: Trindon Holliday, 90 yds., vs. Baltimore, 1/12/13 Playoffs: Opponents: Jamal Agnew, 64 yds., vs. Detroit, 12/22/19

Playoffs: Has never happened

KICKOFF RETURN FOR A TOUCHDOWN:

Broncos Trindon Holliday, 105 yds., vs. Philadelphia, 9/29/13 Playoffs: Trindon Holliday, 104 yds., vs. Baltimore, 1/12/13 Andre Roberts, 101 yds., at L.A. Chargers, 1/2/22 Opponents: Percy Harvin, 87 yds., vs. Seattle, 2/2/14 Plavoffs:

INTERCEPTION RETURN FOR A TOUCHDOWN:

Pat Surtain II, 70 yds., vs. L.A. Chargers, 11/28/21 Broncos: Playoffs: Has never happened Opponents: Cobie Durant, 85 yds., at L.A. Rams, 12/25/22 Malcolm Smith, 69 yds., vs. Seattle, 2/2/14 . Playoffs:

FUMBLE RETURN FOR A TOUCHDOWN:

Kareem Jackson, 70 yds., at Houston, 12/8/19

Playoffs: Malik Jackson, recovered in end zone, vs. Carolina, 2/7/16

Opponents: Amik Robertson, 68 yds., at Las Vegas, 10/2/22

Plavoffs: Has never happened

MISSED FIELD GOAL RETURN FOR A TOUCHDOWN:

Broncos: Has never happened Playoffs: Has never happened

Opponents: Chris McAlister, 107 yds., at Baltimore, 9/30/02

Playoffs: Has never happened

BLOCKED PUNT:

Broncos: Joe Jones, at Baltimore, 9/23/18

Playoffs: Has never happened

Pat O'Connor, vs. Tampa Bay, 9/27/20 Opponents: Playoffs: Blake Spence, vs. N.Y. Jets, 1/17/99

BLOCKED PUNT RETURN FOR A TOUCHDOWN:

Steven Johnson, vs. Philadelphia, 9/29/13 Broncos: Playoffs: Has never happened Opponents: Alex Bannister, 9 yds., at Seattle, 10/14/01

Travis Davis, 29 yds., vs. Jacksonville, 12/27/97 Playoffs:

BLOCKED FIELD GOAL:

Eyioma Uwazurike, at Kansas City, 1/1/23 Broncos: Plavoffs: Has never happened Opponents: Maxx Crosby, vs Las Vegas, 11/20/22

Playoffs: Has never happened

BLOCKED FIELD GOAL RETURN FOR A TOUCHDOWN:

Louis Wright, 60 yds., vs. San Diego, 11/17/85 Broncos:

Playoffs: Has never happened

Cornelius Bennett, 80 yds., at Buffalo, 9/30/90 Opponents:

Playoffs: Has never happened

MISSED/BLOCKED POINT-AFTER-TOUCHDOWN ATTEMPT:

Broncos: Brandon McManus (wide right), vs. N.Y. Jets, 10/23/22 Playoffs: Jason Elam (Blocked by Clyde Simmons), vs. Jacksonville, 1/4/97

Opponents: Daniel Carlson (wide left), at Las Vegas, 10/2/22

Playoffs: Stephen Gostkowski (kick failed, wide right), vs. New England, 1/24/16

SAFETY:

Jimmy Garoppolo tackled in the end zone by Mike Purcell, vs. San Francisco, 9/25/22 Broncos: Tony Eason sacked in the end zone by Rulon Jones, vs. New England, 1/4/87 Playoffs: Jeff Driskel tackled in the end zone by Shaquil Barrett, vs. Tampa Bay, 9/27/20 Opponents: Playoffs: Knowshon Moreno tackled in the end zone by C. Avril, vs. Seattle, 2/2/14

2022 DENVER BRONCOS NUMERICAL ROSTER

	2022	DEI	M V I		Dr			WERICAL	. RU
No.	Name	Pos.	Ht.	Wt.	Age	Ехр.	College	Hometown	How Acq.
2	Pat Surtain II	СВ	6-2	202	22	2	Alabama	Plantation, Fla.	D1-'21
3 4	Russell Wilson	QB QB	5-11 6-2	215 202	34 26	11 4	Wisconsin Boise State	Cincinnati, Ohio	T-'22 CFA-'19
6	Brett Rypien P.J. Locke	S	5-10	202	25	3	Texas	Spokane, Wash. Beaumont, Texas	FA-'19
8	Brandon McManus	K	6-3	201	31	9	Temple	Lansdale, Pa.	FA-'14
9	Kendall Hinton	WR	6-0	195	25	3	Wake Forest	Durham, N.C.	CFA-'20
10 11	Jerry Jeudy Jarrett Guarantano	WR QB	6-1 6-3	193 219	23 25	3 R	Alabama Washington State	Deerfield Beach, Fla. Lodi, N.J.	D1-'20 FA-'22
12	Montrell Washington	WR	5-10	170	23	R	Samford	Canton, Ga.	D5b-'22
14	Courtland Sutton	WR	6-4	216	27	5	Southern Methodist	Brenham, Texas	D2-'18
15	Jalen Virgil	WR	6-1	210	24	R	Appalachian State	Lawrenceville, Ga.	CFA-'22
17 19	Corliss Waitman Chase Edmonds	P RB	6-2 5-9	210 201	27 26	2 5	South Alabama Fordham	Ghent, Belgium Harrisurg, Pa.	W-'22 T-'22
21	K'Waun Williams	СВ	5-9	185	31	8	Pittsburgh	Paterson, N.J.	UFA-'22
22	Kareem Jackson	S	5-10	183	34	13	Alabama	Macon, Ga.	UFA-'22
25 27	Lamar Jackson Damarri Mathis	CB CB	6-2 5-11	205 195	24 23	3 R	Nebraska Pittsburgh	Elk Grove, Calif. Lakeland, Fla.	FA-'22 D4a-'22
28	Latavius Murray	RB	6-3	230	32	10	Central Florida	Nedrow, N.Y.	FA-'22
31	Justin Simmons	S	6-2	202	29	7	Boston College	Manassas, Va.	D3-'16
32 34	Delarrin Turner-Yell	S	5-11 5-10	200 190	23 24	R 3	Oklahoma	Hempstead, Texas	D5a-'22 W-'22
36	Essang Bassey Tyler Badie	CB RB	5-10	194	23	R	Wake Forest Missouri	Columbus, Ga. New Orleans, La.	FA-'22
37	Marlon Mack	RB	6-0	212	26	6	South Florida	Sarasota, Fla.	FA-'22
40	Justin Strnad	ILB	6-3	235	26	3	Wake Forest	Palm Harbor, Fla.	D5-'20
42 46	Nik Bonitto Jacob Bobenmoyer	OLB LS	6-3 6-2	240 235	23 25	R 3	Oklahoma Northern Colorado	Fort Lauderdale, Fla. Cheyenne, Wyo.	D2-'22 FA-'20
47	Josey Jewell	ILB	6-2	236	28	5	lowa	Decorah, Iowa	D4a-'18
49	Alex Singleton	ILB	6-2	240	29	4	Montana State	Thousand Oaks, Calif.	UFA-'22
53	Jonathon Cooper	OLB	6-4	257	24	2	Ohio State	Gahanna, Ohio	D7b-'21
56 57	Baron Browning Billy Turner	OLB OL	6-3 6-5	240 310	23 31	2 9	Ohio State North Dakota State	Fort Worth, Texas Arden, Minn.	D3b-'21 UFA-'22
60	Luke Wattenberg	C	6-5	300	25	R	Washington	Trabuco Canyon, Calif.	D5c-'22
61	Graham Glasgow	G	6-6	310	30	7	Michigan	Aurora, III.	UFA-'20
66 67	Dalton Risner Christian DiLauro	G T	6-5 6-6	312 300	27 28	4	Kansas State Illinois	Wiggins, Colo.	D2a-'19 FA-'22
73	Cam Fleming	Ť	6-5	320	30	9	Stanford	Uniontown, Ohio Fort Hood, Texas	UFA-'22
75	Quinn Bailey	T	6-6	323	27	4	Arizona State	Gilbert, Ariz.	CFA-'19
76	Calvin Anderson	T	6-5	300	26	4	Texas	Philadelphia, Pa.	FA-'19
77 82	Quinn Meinerz Eric Saubert	G/C TE	6-3 6-5	320 253	24 28	2 6	Wisconsin-Whitewater Drake	Hartford, Wis. Chicago, III.	D3a-'21 FA-'22
83	Andrew Beck	FB/TE	6-3	255	26	4	Texas	Tampa, Fla.	W-'19
85	Albert Okwuegbunam	TE	6-5	258	24	3	Missouri	Springfield, III.	D4-'20
86	Freddie Swain	WR	6-0	199	24	3	Florida	Ocala, Fla.	FA-'22
87 89	Eric Tomlinson Brandon Johnson	TE WR	6-6 6-2	263 195	30 24	7 R	UTEP Central Florida	Oklahoma City, Okla. Fort Lauderdale, Fla.	UFA-'22 FA-'22
90	Jonathan Kongbo	OLB	6-5	255	26	î	Tennessee	Surrey, British Columbia	FA-'22
91	Matt Henningsen	DE	6-3	291	23	R	Wisconsin	Menomonee Falls, Wis.	D6-'22
92 95	Jonathan Harris Elijah Garcia	DL DL	6-5 6-5	295 302	26 24	3 R	Lindenwood Rice	Aurora, III. San Antonio, Texas	W-'19 FA-'22
96	Eyioma Uwazurike	DL	6-6	320	24	R	Iowa State	Detroit, Mich.	D4b-'22
97	D.J. Jones	DT	6-0	305	27	6	Mississippi	Greenville, S.C.	UFA-'22
98	Mike Purcell	DL	6-3	328	31	7	Wyoming	Highlands Ranch, Colo.	FA-'19
99 PRAC	DeShawn Williams TICE SQUAD	DL	6-1	291	30	5	Clemson	Central, S.C.	FA-'20
13	Delonte Hood	СВ	5-11	192	22	R	Peru Sate	Washington, D.C.	FA-'22
16	Tyrie Cleveland	WR	6-2	205	25	3	Florida	Houston , Texas	D7a-'20
29 35	Faion Hicks Ja'Quan McMillian	CB CB	5-10 5-10	192 183	24 22	R R	Wisconsin East Carolina	Miami, Fla. Winston-Salem, N.C.	D7-'22 CFA-'22
38	Devon Key	DB	6-0	208	25	1	Western Kentucky	Lexington, Ky.	FA-'22
39	Tyreik McAllister	RB	5-11	180	24	R	Charleston	Latta, S.C.	FA-'22
41	Kaden Davis	WR	6-1	190	24	R	Nortwest Missouri St.	Ellsworth, Kan.	FA-'22
43 48	Ray Wilborn Dalton Keene	LB TE	6-3 6-4	230 251	25 23	1 2	Ball State Virginia Tech	Lansing, Mich. Littleton, Colo	FA-'22 FA-'22
51	Olakunle Fatukasi	ILB	6-2	240	23	Ř	Rutgers	Far Rockaway, N.Y.	FA-'22
52	Wyatt Ray	LB	6-3	255	26	3	Boston College	Boca Raton, Fla.	FA-'22
65 78	Parker Ferguson Will Sherman	G T	6-5 6-4	290 300	23 23	1 2	Air Force Colorado	Greenwood, Ind. Allen, Texas	FA-'22 FA-'22
84	Victor Bolden	WR	5-8	178	27	3	Oregon State	Rancho Cucamonga, Calif.	FA-'22
	RVE/INJURED						0.08001010	ga, ca	
1	KJ Hamler	WR	5-9	178	23	3	Penn State	Pontiac, Mich.	D2-'20
5 20	Randy Gregory Darius Phillips	OLB CB	6-5 5-10	242 190	30 27	6 5	Nebraska Western Michigan	Jacksonville, Fla. Detroit, Mich.	UFA-'22 FA-'22
23	Ronald Darby	CB	5-11	193	29	8	Florida State	Oxon Hill, Md.	UFA-'21
26	Mike Boone	RB	5-10	206	27	5	Cincinnati	Macclenny, Fla.	UFA-'21
28	Damarea Crockett	RB	5-11	225	25	2	Missouri	Little Rock, Ark.	FA-'22
30 33	Caden Sterns Javonte Williams	S RB	6-1 5-10	207 220	23 22	2	Texas North Carolina	Cibolo, Texas Wallace, N.C.	D5a-'21 D2-'21
45	Christopher Allen	OLB	6-4	242	24	Ŕ	Alabama	Baton Rouge, La.	CFA-'22
48	Mitchell Fraboni	LS	6-2	223	26	1	Arizona State	Phoenix, Ariz.	FA-'22
50 54	Jonas Griffith	ILB OLB	6-4 6-2	250	25	2 5	Indiana State	Louisville, Ky.	T-'21 T-'22
54 59	Jake Martin Dakota Allen	ILB	6-2	242 232	27 27	4	Temple Texas Tech	Aurora, Colo. Dallas, Texas	FA-'22
69	Tom Compton	OL	6-6	315	33	11	South Dakota	Rosemount, Minn.	UFA-'22
72	Garett Bolles	T	6-5	300	30	6	Utah	Walnut Creek, Calif.	D1-'17
79 80	Lloyd Cushenberry III Greg Dulcich	C TE	6-4 6-4	315 245	25 22	3 R	Louisiana State UCLA	Geismar, La. Glendale, Calif.	D3b-'20 D3-'22
81	Tim Patrick	WR	6-4	212	29	5	Utah	San Diego, Calif.	FA-'17
93	Dre'Mont Jones	DE	6-3	281	25	4	Ohio State	Cleveland, Ohio	D3-'19
94	Aaron Patrick	OLB	6-4	245	26	2	Eastern Kentucky	Dayton, Ohio	FA-'21



COACHING STAFF

Coach Title
Jerry RosburgInterim Head Coach
Ejiro Evero Defensive Coordinator
Justin OuttenOffensive Coordinator
Ola Adams Asst. Defensive Backs
Zach Azzanni Wide Receivers
$\textbf{Ramon Chinyoung} Off. \ Quality \ Control$
Dom Capers Sr. Defensive Assistant
A.C. Carter Def. Quality Control
Marcus Dixon Defensive Line
Zack GrossiOff. Quality Control
Richard Guarascio Asst. Strength & Conditioning
Derek Haithcock Asst. to Head Coach
Peter HansenLinebackers
Korey Jones Asst. Strength & Conditioning
Mateo Kambui Coaching Fellow
Bill Kollar Defensive/Special Projects
Klint Kubiak Passing Game Coord./QBs
$\textbf{Loren Landow} \dots \textbf{Strength \& Conditioning}$
Mike Mallory Special Teams Coach
Brad Miller Football Strategy Analyst
Jake MorelandTight Ends
Pierre Ngo Asst. Strength and Conditioning
Christian Parker Defensive Backs
Ben Steele Offensive Line
DeAndre Thompson Coaching Fellow
Bert Watts Outside Linebackers
John Vieira Instructional Designer
Tyrone Wheatley Running Backs

PRONUNCIATION GUIDE								
Name	<u>Pronunciation</u>							
Essang Bassey	EE-sang BASS-ee							
Greg Dulcich	dul-SICH							
Graham Glasgow	GLASS-go							
Jerry Jeudy	Judy							
Josey Jewell	JOE-zee							
Damarri Mathis	DUH-mar-EE							
Quinn Meinerz	minors							
Albert Okwuegbunam								
OH	H-koo-AY-boo-nom							
Dalton Risner	RISE-ner							
Brett Rypien	RIP-en							
Eric Saubert	saw-BERT							
Justin Strnad	stir-NAHD							
Pat Surtain II	sur-TAN							
Delarrin Turner-Yell	DUH-lare-EE-in							
Eyioma Uwazurike								
en-YO-mah c	oo-WAZ-zur-EE-kay							
DeShawn Williams	DEE-shawn							
K'Waun Williams	kay-WAHN							

HOW ACQUIRED KEY

CFA	College Free Agent
D	Draft Pick
FA	Free Agent
T	Trade
UFA Unr	restricted Free Agent
W	Waivers

Roster last updated 1/3/23

2022 DENVER BRONCOS ALPHABETICAL ROSTER

		_ ' ' '	<i>'</i>	` _		JIW	COS ALFI	IADLIICA	7L IV
No.	Name	Pos.	Ht.	Wt.	Age	Ехр.	College	Hometown	How Acq.
76	Anderson, Calvin	T	6-5	300	26	4	Texas	Philadelphia, Pa.	FA-'19
36 75	Badie, Tyler Bailey, Quinn	RB T	5-8 6-6	194 323	23 27	R 4	Missouri Arizona State	New Orleans, La. Gilbert, Ariz.	FA-'22 CFA-'19
34	Bassey, Essang	СВ	5-10	190	24	3	Wake Forest	Columbus, Ga.	CFA-'20
83	Beck, Andrew	FB/TE	6-3	255	26	4	Texas	Tampa, Fla.	W-'19
46 42	Bobenmoyer, Jacob Bonitto, Nik	LS OLB	6-2 6-3	235 240	25 23	3 R	Northern Colorado Oklahoma	Cheyenne, Wyo. Fort Lauderdale, Fla.	FA-'20 D2-'22
56	Browning, Baron	OLB	6-3	240	23	2	Ohio State	Fort Worth, Texas	D3b-'21
53	Cooper, Jonathon	OLB	6-4	257	24	2	Ohio State	Gahanna, Óhio	D7b-'21
67 19	DiLauro, Christian	T RB	6-6	300 201	28 26	2 5	Illinois Fordham	Uniontown, Ohio Harrisurg, Pa.	FA-'22 T-'22
73	Edmonds, Chase Fleming, Cam	T	5-9 6-5	320	30	9	Stanford	Fort Hood, Texas	UFA-'22
95	Garcia, Elijah	DL	6-5	302	24	R	Rice	San Antonio, Texas	FA-'22
61	Glasgow, Graham	G	6-6	310	30	7	Michigan Weshington State	Aurora, III.	UFA-'20
11 92	Guarantano, Jarrett Harris, Jonathan	QB DL	6-3 6-5	219 295	25 26	R 3	Washington State Lindenwood	Lodi, N.J. Aurora, III.	FA-'22 W-'19
91	Henningsen, Matt	DE	6-3	291	23	R	Wisconsin	Menomonee Falls, Wis.	D6-'22
9	Hinton, Kendall	WR	6-0	195	25	3	Wake Forest	Durham, N.C.	CFA-'20
22 25	Jackson, Kareem Jackson, Lamar	S CB	5-10 6-2	183 205	34 24	13 3	Alabama Nebraska	Macon, Ga. Elk Grove, Calif.	UFA-'22 FA-'22
10	Jeudy, Jerry	WR	6-1	193	23	3	Alabama	Deerfield Beach, Fla.	D1-'20
47	Jewell, Josey	ILB	6-2	236	28	5	lowa	Decorah, Iowa	D4a-'18
89 97	Johnson, Brandon Jones, D.J.	WR DT	6-2 6-0	195 305	24 27	R 6	Central Florida Mississippi	Fort Lauderdale, Fla. Greenville, S.C.	FA-'22 UFA-'22
90	Kongbo, Jonathan	OLB	6-5	255	26	1	Tennessee	Surrey, British Columbia	FA-'22
6	Locke, P.J.	S	5-10	202	25	3	Texas	Beaumont, Texas	FA-'19
37	Mack, Marlon	RB	6-0	212	26	6	South Florida	Sarasota, Fla.	FA-'22
27 8	Mathis, Damarri McManus, Brandon	CB K	5-11 6-3	195 201	23 31	R 9	Pittsburgh Temple	Lakeland, Fla. Lansdale, Pa.	D4a-'22 FA-'14
77	Meinerz, Quinn	G/C	6-3	320	24	2	Wisconsin-Whitewater	Hartford, Wis.	D3a-'21
28	Murray, Latavius	RB	6-3	230	32	10	Central Florida	Nedrow, N.Y.	FA-'22
85 98	Okwuegbunam, Albert Purcell, Mike	TE DL	6-5 6-3	258 328	24 31	3 7	Missouri Wyoming	Springfield, Ill. Highlands Ranch, Colo.	D4-'20 FA-'19
66	Risner, Dalton	G	6-5	312	27	4	Kansas State	Wiggins, Colo.	D2a-'19
4	Rypien, Brett	QB	6-2	202	26	4	Boise State	Spokane, Wash.	CFA-'19
82	Saubert, Eric	TE S	6-5	253 202	28 29	6 7	Drake	Chicago, III.	FA-'22
31 49	Simmons, Justin Singleton, Alex	ILB	6-2 6-2	240	29	4	Boston College Montana State	Manassas, Va. Thousand Oaks, Calif.	D3-'16 UFA-'22
40	Strnad, Justin	ILB	6-3	235	26	3	Wake Forest	Palm Harbor, Fla.	D5-'20
2	Surtain II, Pat	CB	6-2	202	22	2	Alabama	Plantation, Fla.	D1-'21
14 86	Sutton, Courtland Swain, Freddie	WR WR	6-4 6-0	216 199	27 24	5 3	Southern Methodist Florida	Brenham, Texas Ocala, Fla.	D2-'18 FA-'22
87	Tomlinson, Eric	TE	6-6	263	30	7	UTEP	Oklahoma City, Okla.	UFA-'22
57	Turner, Billy	OL	6-5	310	31	9	North Dakota State	Arden, Minn.	UFA-'22
32 96	Turner-Yell, Delarrin Uwazurike, Eyioma	S DL	5-11 6-6	200 320	23 24	R R	Oklahoma Iowa State	Hempstead, Texas Detroit, Mich.	D5a-'22 D4b-'22
15	Virgil, Jalen	WR	6-1	210	24	R	Appalachian State	Lawrenceville, Ga.	CFA-'22
17	Waitman, Corliss	Р	6-2	210	27	2	South Alabama	Ghent, Belgium	W-'22
12	Washington, Montrell	WR	5-10	170	23 25	R	Samford	Canton, Ga.	D5b-'22 D5c-'22
60 99	Wattenberg, Luke Williams, DeShawn	C DL	6-5 6-1	300 291	30	R 5	Washington Clemson	Trabuco Canyon, Calif. Central, S.C.	FA-'20
21	Williams, K'Waun	CB	5-9	185	31	8	Pittsburgh	Paterson, N.J.	UFA-'22
3	Wilson, Russell	QB	5-11	215	34	11	Wisconsin	Cincinnati, Ohio	T-'22
84	CTICE SQUAD Bolden, Victor	WR	5-8	178	27	3	Oregon State	Rancho Cucamonga, Calif.	FA-'22
16	Cleveland, Tyrie	WR	6-2	205	25	3	Florida	Houston, Texas	D7a-'20
41	Davis, Kaden	WR	6-1	190	24	R	Nortwest Missouri St.	Ellsworth, Kan.	FA-'22
51 65	Fatukasi, Olakunle Ferguson, Parker	ILB G	6-2 6-5	240 290	23 23	R 1	Rutgers Air Force	Far Rockaway, N.Y. Greenwood, Ind.	FA-'22 FA-'22
29	Hicks, Faion	СВ	5-10	192	24	Ř	Wisconsin	Miami, Fla.	D7-'22
13	Hood, Delonte	CB	5-11	192	22	R	Peru Sate	Washington, D.C.	FA-'22
48 38	Keene, Dalton	TE DB	6-4 6-0	251 208	23 25	2	Virginia Tech	Littleton, Colo	FA-'22 FA-'22
39	Key, Devon McAllister, Tyreik	RB	5-11	180	24	1 R	Western Kentucky Charleston	Lexington, Ky. Latta, S.C.	FA-'22
35	McMillian, Ja'Quan	CB	5-10	183	22	R	East Carolina	Winston-Salem, N.C.	CFA-'22
52	Ray, Wyatt	LB	6-3	255	26	3	Boston College	Boca Raton, Fla.	FA-'22
78 43	Sherman, Will Wilborn, Ray	T LB	6-4 6-3	300 230	23 25	2 1	Colorado Ball State	Allen, Texas Lansing, Mich.	FA-'22 FA-'22
	RVE/INJURED	LD	0 3	250	23	-	Dan State	Larising, when.	17. 22
45	Allen, Christopher	OLB	6-4	242	24	R	Alabama	Baton Rouge, La.	CFA-'22
59 72	Allen, Dakota Bolles, Garett	ILB T	6-1 6-5	232 300	27 30	4 6	Texas Tech Utah	Dallas, Texas Walnut Creek, Calif.	FA-'22 D1-'17
26	Boone, Mike	RB	5-10	206	27	5	Cincinnati	Macclenny, Fla.	UFA-'21
69	Compton, Tom	OL	6-6	315	33	11	South Dakota	Rosemount, Minn.	UFA-'22
28	Crockett, Damarea	RB	5-11	225	25	2	Missouri	Little Rock, Ark.	FA-'22
79 23	Cushenberry III, Lloyd Darby, Ronald	C CB	6-4 5-11	315 193	25 29	3 8	Louisiana State Florida State	Geismar, La. Oxon Hill, Md.	D3b-'20 UFA-'21
80	Dulcich, Greg	TE	6-4	245	22	R	UCLA	Glendale, Calif.	D3-'22
48	Fraboni, Mitchell	LS	6-2	223	26	1	Arizona State	Phoenix, Ariz.	FA-'22
5 50	Gregory, Randy Griffith, Jonas	OLB ILB	6-5 6-4	242 250	30 25	6 2	Nebraska Indiana State	Jacksonville, Fla. Louisville, Ky.	UFA-'22 T-'21
1	Hamler, KJ	WR	5-9	178	23	3	Penn State	Pontiac, Mich.	D2-'20
93	Jones, Dre'Mont	DE	6-3	281	25	4	Ohio State	Cleveland, Ohio	D3-'19
54 94	Martin, Jake Patrick, Aaron	OLB OLB	6-2 6-4	242 245	27 26	5 2	Temple Eastern Kentucky	Aurora, Colo. Dayton, Ohio	T-'22 FA-'21
81	Patrick, Aaron Patrick, Tim	WR	6-4	212	29	5	Utah	San Diego, Calif.	FA- 21 FA-'17
20	Phillips, Darius	CB	5-10	190	27	5	Western Michigan	Detroit, Mich.	FA-'22
30	Sterns, Caden	S	6-1	207	23	2	Texas	Cibolo, Texas	D5a-'21
33	Williams, Javonte	RB	5-10	220	22	2	North Carolina	Wallace, N.C.	D2-'21



COACHING STAFF

Coach	<u>Title</u>
Jerry RosburgInterim	Head Coach
Ejiro EveroDefensive	Coordinator
Justin OuttenOffensive	Coordinator
Ola Adams Asst. Defe	ensive Backs
Zach Azzanni Wid	de Receivers
Ramon ChinyoungOff. Qua	ality Control
Dom CapersSr. Defensi	
A.C. Carter Def. Qu	ality Control
Marcus Dixon De	fensive Line
Zack GrossiOff. Qu	ality Control
Richard Guarascio Asst. Strength	& Conditioning
Derek HaithcockAsst. to	Head Coach
Peter Hansen	Linebackers
Korey Jones Asst. Strength &	Conditioning
Mateo Kambui Coad	ching Fellow
Bill Kollar Defensive/Spe	cial Projects
Klint Kubiak Passing Game	Coord./QBs
Loren Landow Strength & 0	Conditioning
Mike Mallory Special T	eams Coach
Brad Miller Football Stra	
Jake Moreland	Tight Ends
Pierre Ngo Asst. Strength and	Conditioning
Christian Parker Defe	ensive Backs
Ben SteeleOf	fensive Line
DeAndre Thompson Coad	ching Fellow
Bert Watts Outside	Linebackers
John Vieira Instruction	nal Designer
Tyrone Wheatley Ru	nning Backs

PRONUNCIAT	ION GUIDE
Name	Pronunciation
Essang Bassey	EE-sang BASS-ee
Greg Dulcich	dul-SICH
Graham Glasgow	GLASS-go
lerry Jeudy	Judy
losey Jewell	JOE-zee
Damarri Mathis	DUH-mar-EE
Quinn Meinerz	minors
Albert Okwuegbunam	1
O	H-koo-AY-boo-nom
Dalton Risner	RISE-ner
Brett Rypien	RIP-en
Eric Saubert	saw-BERT
lustin Strnad	stir-NAHD
Pat Surtain II	sur-TAN
Delarrin Turner-Yell	DUH-lare-EE-in
Eyioma Uwazurike	
en-YO-mah	oo-WAZ-zur-EE-kay
DeShawn Williams	DEE-shawn
K'Waun Williams	kay-WAHN

HOW ACQUIRED KEY

CFA	College Free Agent
D	Draft Pick
FA	Free Agent
T	Trade
UFA Unr	estricted Free Agent
w	Waivers

Roster last updated 1/3/23

2022 DENVER BRONCOS POSITION-BY-POSITION ROSTER

Updated January 3, 2022

0			

OFFENSE						
QUARTERBACKS (3)						
No. Name	Pos.	Ht.	Wt.	Age	Ехр.	College
11 Guarantano, Jarrett	QB	6-3	219	25	R	Washington State
4 Rypien, Brett	QB	6-2	202	26	4	Boise State
3 Wilson, Russell	QB	5-11	215	34	11	Wisconsin
RUNNING BACKS (4)						
No. Name	Pos.	Ht.	Wt.	Age	Exp.	College
36 Badie, Tyler	RB	5-8	194	23	R	Missouri
19 Edmonds, Chase	RB	5-9	201	26	5	Fordham
37 Marlon Mack	RB	6-0	212	26	6	South Florida
28 Murray, Latavius	RB	6-3	230	32	10	Central Florida
WIDE RECEIVERS (7)						
No. Name	Pos.	Ht.	Wt.	Age	Exp.	College
9 Hinton, Kendall	WR	6-0	195	25	3	Wake Forest
10 Jeudy, Jerry	WR	6-1	193	23	3	Alabama
89 Johnson, Brandon	WR	6-2	195	24	R	Central Florida
14 Sutton, Courtland	WR	6-4	216	27	5	Southern Methodist
86 Swain, Freddie	WR	6-0	199	24	3	Florida
15 Virgil, Jalen	WR	6-1	210	24	R	Appalachian State
12 Washington, Montrell	WR	5-10	170	23	R	Samford
TIGHT ENDS (4)						
No. Name	Pos.	Ht.	Wt.	Age	Exp.	College
83 Beck, Andrew	TE	6-3	255	26	4	Texas
85 Okwuegbunam, Albert	t TE	6-5	258	24	3	Missouri
82 Saubert, Eric	TE	6-5	253	28	6	Drake
87 Tomlinson, Eric	TE	6-6	263	30	7	UTEP
OFFENSIVE LINE (0)						
OFFENSIVE LINE (9)	Des		14/4	A ===	F.v.	College
No. Name 76 Anderson, Calvin	Pos.	Ht. 6-5	Wt. 300	Age 26	Exp.	College Texas
75 Bailey, Quinn	T	6-6	323	26	4	Arizona State
,.						
67 DiLauro, Christian	T	6-6	300	28	2	Illinois
73 Fleming, Cam	T	6-5	320	30	9	Stanford
61 Glasgow, Graham	G C/C	6-6	310	30	7	Michigan
77 Meinerz, Quinn	G/C	6-3	320	24	2	Wisconsin-Whitewater
66 Risner, Dalton	G	6-5	312	27	4	Kansas State
57 Turner, Billy	OL C	6-5	310	31	9	North Dakota State
60 Wattenberg, Luke	С	6-5	300	25	R	Washington

POSITION-BY-POSITION BREAKDOWN

Position	No.	Position	No.
Quarterbacks	3	Defensive Linemen	7
Running Backs	4	Defensive Ends	1
Wide Receivers	7	Defensive Line	6
Tight Ends	4	Linebackers	7
Offensive Linemen	9	Inside Linebackers	3
Centers	1.5	Outside Linebackers	4
Guards	3	Defensive Backs	9
Tackles	4.5	Cornerbacks	5
		Safeties	4

DEFENSE

No. Name	Pos.	Ht.	Wt.	Age	Exp.	College
95 Garcia, Elijah	DL	6-5	302	24	R	Rice
92 Harris, Jonathan	DL	6-5	295	26	3	Lindenwood
91 Henningsen, Matt	DE	6-3	291	23	R	Wisconsin
97 Jones, D.J.	DT	6-0	305	27	6	Mississippi
98 Purcell, Mike	DL	6-3	328	31	7	Wyoming
96 Uwazurike, Eyioma	DL	6-6	320	24	R	Iowa State
99 Williams, DeShawn	DL	6-1	291	30	5	Clemson

LINEBACKERS (7)

No.	Name	Pos.	Ht.	Wt.	Age	Ехр.	College
42	Bonitto, Nik	OLB	6-3	240	23	R	Oklahoma
56	Browning, Baron	OLB	6-3	240	23	2	Ohio State
53	Cooper, Jonathon	OLB	6-4	257	24	2	Ohio State
47	Jewell, Josey	ILB	6-2	236	28	5	Iowa
90	Kongbo, Jonathan	OLB	6-5	255	26	1	Tennessee
49	Singleton, Alex	ILB	6-2	240	29	4	Montana State
40	Strnad, Justin	ILB	6-3	235	26	3	Wake Forest

DEFENSIVE BACKS (9)

No. Name	Pos.	Ht.	Wt.	Age	Exp.	College
34 Bassey, Essang	СВ	5-10	190	24	3	Wake Forest
22 Jackson, Kareem	S	5-10	183	34	13	Alabama
25 Jackson, Lamar	СВ	6-2	205	24	3	Nebraska
6 Locke, P.J.	S	5-10	202	25	3	Texas
27 Mathis, Damarri	СВ	5-11	195	23	R	Pittsburgh
31 Simmons, Justin	S	6-2	202	29	7	Boston College
2 Surtain II, Pat	СВ	6-2	202	22	2	Alabama
32 Turner-Yell, Delarrin	S	5-11	200	23	R	Oklahoma
21 Williams, K'Waun	СВ	5-9	185	31	8	Pittsburgh

SPECIALISTS (3)

No. Name	Pos.	Ht.	Wt.	Age	Exp.	College
46 Bobenmoyer, Jacob	LS	6-2	235	25	3	Northern Colorado
8 McManus, Brandon	K	6-3	201	31	9	Temple
17 Waitman, Corliss	Р	6-2	210	27	2	South Alabama

2022 DENVER BRONCOS UNOFFICIAL DEPTH CHART

Updated January 3, 2022

OTTENSE			
WR	10 Jerry Jeudy	89 Brandon Johnson	
LT	73 Cam Fleming	76 Calvin Anderson	67 Christian DiLauro
LG	66 Dalton Risner	60 Luke Wattenberg	
С	61 Graham Glasgow	60 Luke Wattenberg	
RG	77 Quinn Meinerz	60 Luke Wattenberg	
RT	57 Billy Turner	75 Quinn Bailey	
TE	83 Andrew Beck	82 Eric Saubert	87 Eric Tomlinson 85 Albert Okwuegbunam
WR	9 Kendall Hinton	86 Freddie Swain	12 Montrell Washington
WR	14 Courtland Sutton	15 Jalen Virgil	
RB	28 Latavius Murray	19 Chase Edmonds	37 Marlon Mack <u>36</u> <u>Tyler Badie</u>
QB	3 Russell Wilson	4 Brett Rypien	11 Jarrett Guarantano
DEFENSE			
DE	98 Mike Purcell	91 Matt Henningsen	95 Elijah Garcia
DT	97 D.J. Jones	98 Mike Purcell	91 Matt Henningsen
DE	99 DeShawn Williams	92 Jonathan Harris	96 Eyioma Uwazurike
SLB	53 Jonathon Cooper	90 Jonathan Kongbo	
WLB	56 Baron Browning	42 Nik Bonitto	
ILB	47 Josey Jewell	40 Justin Strnad	
ILB	49 Alex Singleton	40 Justin Strnad	
LCB	2 Pat Surtain II	25 Lamar Jackson	34 Essang Bassey
RCB	27 <u>Damarri Mathis</u>	21 K'Waun Williams	
SS	22 Kareem Jackson	32 Delarrin Turner-Yell	
FS	31 Justin Simmons	6 P.J. Locke	
SPECIAL TEAMS			
PK	8 Brandon McManus		
ко	8 Brandon McManus		
P	17 Corliss Waitman		
Н	17 Corliss Waitman		
LS	46 Jacob Bobenmoyer		
KR	12 Montrell Washington	15 Jalen Virgil	
PR	12 Montrell Washington	9 Kendall Hinton	

Rookies Underlined

PRONUNCIATION GUIDE

Essang Bassey (EE-sang BASS-ee) Jacob Bobenmoyer (BOB-en-meyer) Greg Dulcich (dul-SICH) Graham **Glasgow** (GLASS-gow) Jerry Jeudy (Judy) Josey Jewell (JOE-zee) Damarri Mathis (DUH-mar-EE) Quinn Meinerz (minors)

Michael **Ojemudia** (oh-jay-MOO-dee-uh)

Albert Okwuegbunam (OH-koo-AY-boo-nom)

Dalton Risner (RISE-ner) Brett Rypien (RIP-in) Eric Saubert (saw-BERT) Justin Strnad (stir-NAHD) Pat Surtain II (sur-TAN) Delarrin Turner-Yell (DUH-lare-EE-in)

Eyioma Uwazurike (en-YO-muh oo-WAZ-zur-EE-kay)

DeShawn Williams (DEE-shawn) K'Waun Williams (kay-WAHN)

2022 DENVER BRONCOS ROSTER BY EXPERIENCE

	~~_					ROBIER DI	LAI LINILINGL	
Updated January 3, 2022								
No. Name	Pos.	Ht.	Wt.	Age	Exp.	College 13 (1)	Hometown	How Acq.
22 Jackson, Kareem	S	5-10	183	34	13	Alabama I 1 (1)	Macon, Ga.	UFA-'22
3 Wilson, Russell	QB	5-11	215	34	11	Wisconsin	Cincinnati, Ohio	T-'22
28 Murray, Latavius	RB	6-3	230	32	10	LO (1) Central Florida	Nedrow, N.Y.	FA-'22
					!	9 (3)		
73 Fleming, Cam	Т	6-5	320	30	9	Stanford	Fort Hood, Texas	UFA-'22
8 McManus, Brandon	K	6-3	201	31	9	Temple	Lansdale, Pa.	FA-'14
57 Turner, Billy	OL	6-5	310	31	9	North Dakota State 8 (1)	Arden, Minn.	UFA-'22
21 Williams, K'Waun	СВ	5-9	185	31	8	Pittsburgh 7 (4)	Paterson, N.J.	UFA-'22
61 Glasgow, Graham	G	6-6	310	30	7	Michigan	Aurora, III.	UFA-'20
98 Purcell, Mike	DL	6-3	328	31	, 7	Wyoming	Highlands Ranch, Colo.	FA-'19
31 Simmons, Justin	S	6-2	202	29	7	Boston College	Manassas, Va.	D3-'16
87 Tomlinson, Eric	TE	6-6	263	30	7	UTEP	Oklahoma City, Okla.	UFA-'22
07 Janes D.I	DT	6-0	205	27	6	6 (3)	Greenville, S.C.	UFA-'22
97 Jones, D.J. 37 Mack, Marlon	DT RB	6-0	305 212	26	6	Mississippi South Florida	Sarasota, Fla.	FA-'22
82 Saubert, Eric	TE	6-5	253	28	6	Drake	Chicago, Ill.	FA- 22 FA-'22
82 Saubert, Eric	16	0-3	233	20		5 (4)	Chicago, III.	FA- 22
19 Edmonds, Chase	RB	5-9	201	26	5	Fordham	Harrisurg, Pa.	T-'22
47 Jewell, Josey	ILB	6-2	236	28	5	lowa	Decorah, Iowa	D4a-'18
14 Sutton, Courtland	WR	6-4	216	27	5	Southern Methodist	Brenham, Texas	D2-'18
99 Williams, DeShawn	DL	6-1	291	30	5	Clemson 4 (6)	Central, S.C.	FA-'20
76 Anderson, Calvin	Т	6-5	300	26	4	Texas	Philadelphia, Pa.	FA-'19
75 Bailey, Quinn	Т	6-6	323	27	4	Arizona State	Gilbert, Ariz.	CFA-'19
83 Beck, Andrew	FB/TE	6-3	255	26	4	Texas	Tampa, Fla.	W-'19
66 Risner, Dalton	G	6-5	312	27	4	Kansas State	Wiggins, Colo.	D2a-'19
4 Rypien, Brett	QB	6-2	202	26	4	Boise State	Spokane, Wash.	CFA-'19
49 Singleton, Alex	ILB	6-2	240	29	4	Montana State	Thousand Oaks, Calif.	UFA-'22
24 B 5	CD.	F 40	400	24		3 (10)	Colored Co	W 122
34 Bassey, Essang	CB	5-10	190	24	3	Wake Forest	Columbus, Ga.	W-'22
46 Bobenmoyer, Jacob	LS	6-2	235	25	3	Northern Colorado	Cheyenne, Wyo.	FA-'20
92 Harris, Jonathan	DL	6-5	295	26	3	Lindenwood	Aurora, III.	W-'19
9 Hinton, Kendall 25 Jackson, Lamar	WR CB	6-0 6-2	195 205	25 24	3	Wake Forest Nebraska	Durham, N.C.	CFA-'20 FA-'22
,							Elk Grove, Calif.	
10 Jeudy, Jerry 6 Locke, P.J.	WR S	6-1 5-10	193 202	23 25	3	Alabama	Deerfield Beach, Fla. Beaumont, Texas	D1-'20
			258	24	3	Texas Missouri	Springfield, Ill.	FA-'19 D4-'20
85 Okwuegbunam, Albert	TE	6-5 6-3		26	3	Wake Forest		
40 Strnad, Justin 86 Swain, Freddie	ILB WR	6-0	235 199	24	3	Florida	Palm Harbor, Fla.	D5-'20
oo swaiii, Freduie	VVIN	0-0	133	24		2 (6)	Ocala, Fla.	FA-'22
56 Browning, Baron	OLB	6-3	240	23	2	Ohio State	Fort Worth, Texas	D3b-'21
53 Cooper, Jonathon	OLB	6-4	257	24	2	Ohio State	Gahanna, Ohio	D7b-'21
67 DiLauro, Christian	Т	6-6	300	28	2	Illinois	Uniontown, Ohio	FA-'22
77 Meinerz, Quinn	G/C	6-3	320	24	2	Wisconsin-Whitewater	Hartford, Wis.	D3a-'21
2 Surtain II, Pat	СВ	6-2	202	22	2	Alabama	Plantation, Fla.	D1-'21
17 Waitman, Corliss	Р	6-2	210	27	2	South Alabama	Ghent, Belgium	W-'22
90 Kongbo, Jonathan	OLB	6-5	255	26	1	1 (1) Tennessee	Surrey, British Columbia	FA-'22
					F	R (12)		
36 Badie, Tyler	RB	5-8	194	23	R	Missouri	New Orleans, La.	FA-'22
42 Bonitto, Nik	OLB	6-3	240	23	R	Oklahoma	Fort Lauderdale, Fla.	D2-'22
95 Garcia, Elijah	DL	6-5	302	24	R	Rice	San Antonio, Texas	FA-'22
11 Guarantano, Jarrett	QB	6-3	219	25	R	Washington State	Lodi, N.J.	FA-'22
91 Henningsen, Matt	DE	6-3	291	23	R	Wisconsin	Menomonee Falls, Wis.	D6-'22
89 Johnson, Brandon	WR	6-2	195	24	R	Central Florida	Fort Lauderdale, Fla.	CFA-'22
27 Mathis, Damarri	СВ	5-11	195	23	R	Pittsburgh	Lakeland, Fla.	D4a-'22
32 Turner-Yell, Delarrin	S	5-11	200	23	R	Oklahoma	Hempstead, Texas	D5a-'22
96 Uwazurike, Eyioma	DL	6-6	320	24	R	Iowa State	Detroit, Mich.	D4b-'22
15 Virgil, Jalen	WR	6-1	210	24	R	Appalachian State	Lawrenceville, Ga.	CFA-'22
12 Washington, Montrell	WR	5-10	170	23	R	Samford	Canton, Ga.	D5b-'22
60 Wattonborg Luko	_	6 5	200	2 E	D	Washington	Trabuca Canyon, Calif	DEc '22

60 Wattenberg, Luke

C 6-5 300 25 R

Washington

Trabuco Canyon, Calif.

D5c-'22

HOW THE 2022 BRONCOS WERE BUILT

Updated January 3, 2022

YEAR	DRAFT/CFA	FREE AGENT	TRADE/WAIVERS
2014			K Brandon McManus (T-NYG)
2015			
2016	S Justin Simmons (Rd. 3)		
2017			
2018	ILB Josey Jewell (Rd. 4a) WR Courtland Sutton (Rd. 2)		
2019	G Quinn Bailey (CFA) G Dalton Risner (Rd. 2a) QB Brett Rypien (CFA)	T Calvin Anderson S Kareem Jackson (UFA-Hou.) S P.J. Locke DL Mike Purcell	FB/TE Andrew Beck (T-N.E.) DL Jonathan Harris (Chi.)
2020	WR Jerry Jeudy (Rd. 1) TE Albert Okwuegbunam (Rd. 4) ILB Justin Strnad (Rd. 5)	G Graham Glasgow (UFA-Det.) DL DeShawn Williams LS Jacob Bobenmoyer	
2021	OLB Baron Browning (Rd. 3b) OLB Jonathon Cooper (Rd. 7b) WR Kendall Hinton G/C Quinn Meinerz (Rd. 3a) CB Pat Surtain II (Rd. 1)	TE Eric Saubert (UFA-Jac.)	
2022	OLB Nik Bonitto (Rd. 2) DE Matt Henningsen (Rd. 6) WR Brandon Johnson (CFA) CB Damarri Mathis (Rd. 4a) S Delarrin Turner-Yell (Rd. 5a) DL Eyioma Uwazurike (Rd. 4b) WR Jalen Virgil (CFA) WR Montrell Washington (Rd. 5b) C Luke Wattenberg (Rd. 5c)	RB Tyler Badie T Christian DiLauro T Cam Fleming DL Elijah Garcia QB Jarrett Guarantano CB Lamar Jackson DT D.J. Jones (UFA-S.F.) OLB Jonathan Kongbo RB Marlon Mack RB Latavius Murray ILB Alex Singleton (UFA-Phi.) WR Freddie Swain TE Eric Tomlinson (UFA-Bal.) OL Billy Turner (UFA-G.B.) CB K'Waun Williams (UFA-S.F.)	CB Essang Bassey (W-LAC) RB Chase Edmonds (T-Mia.) P Corliss Waitman (W-Pit.) QB Russell Wilson (T-Sea.)

DENVER BRONCOS 2022-23 TRANSACTIONS — by date/by player (Updated January 3, 2023)

DV D 4 T F			0. 1051 11 11 11 11 11		DI LODANI D
BY DATE			Signed DE Jonathan Harris to practice squad		Placed RB Mike Boone on injured reserve
7/27/22	Signed T Cameron Fleming		Signed CB Faion Hicks to practice squad		Placed S Caden Sterns on injured reserve
	Waived ILB Kadofi Wright		Signed WR Kendall Hinton to practice squad	10/30/22	Promoted RB Devine Ozigbo to active roster
8/3/22	Signed RB Max Borghi		Signed QB Josh Johnson to practice squad		Elevated T Quinn Bailey to active roster
	Placed WR Tim Patrick on injured reserve		Signed OLB Jonathan Kongbo to practice squad		Elevated OLB Jonathan Kongbo to active roster
	Placed RB Damarea Crockett on injured reserve		Signed ILB Kana'l Mauga to practice squad	11/1/22	Acquired RB Chase Edmonds, a 2023 first-round
8/4/22	Signed WR Darrius Shepherd		Signed CB Ja'Quan McMillian to practice squad		pick and a 2024 fourth-round pick in exchange
8/10/22	Signed RB JaQuan Hardy		Signed G Natne Muti to practice squad		for OLB Bradley Chubb and a 2025 fifth-round
	Signed RB Stevie Scott III		Signed RB Devine Ozigbo to practice squad		pick
	Waived/injured RB Tyreik McAllister		Signed TE Dylan Parham to practice squad		Acquired OLB Jacob Martin and a 2024 fifth-
	Placed OLB Christopher Allen on injured reserve		Signed WR Darrius Shepherd to practice squad		round pick in exchange for a 2024 fourth-round
8/15/22	Signed ILB Joe Schobert	9/1/22	Waived CB Essang Bassey		pick
	Released G Ben Braden		Signed CB Darius Phillips to active roster		Signed OLB Zach McCloud to practice squad
8/16/22	Waived RB Max Borghi		Signed T Will Sherman to practice squad		Waived RB Devine Ozigbo
	Waived WR Kaden Davis	9/2/22	Signed CB Essang Bassey to practice squad		Waived ILB Kana'i Mauga from practice squad
	Waived WR Travis Fulgham	9/5/22	Signed WR Vyncint Smith to practice squad	11/2/22	Signed RB Devine Ozigbo to practice squad
	Waived S Jamar Johnson	9/13/22	Signed TE Dominique Dafney to practice squad	11/8/22	Promoted S Anthony Harris to active roster
	Waived TE Rodney Williams		Released TE Dylan Parham from practice squad		Placed C Lloyd Cushenberry III on injured
8/22/22	Signed RB Devine Ozigbo	9/14/22	Placed S Justin Simmons on injured reserve		reserve
	Waived/injured DE Marquiss Spencer		Promoted CB Essang Bassey from practice	11/9/22	Signed WR Kaden Davis to practice squad
8/23/22	Placed OL Tom Compton on Reserve/Physically		squad to active roster	11/12/22	Elevated DL Jonathan Harris to active roster
	Unable to Perform		Signed S Anthony Harris to practice squad		Elevated T Quinn Bailey to active roster
	Waived/injured T Casey Tucker	9/17/22	Elevated WR Kendall Hinton to active roster	11/15/22	Activated OL Tom Compton from
	Waived WR Trey Quinn		Elevated G Netane Muti to active roster		Reserve/Physically Unable to Perform
	Waived RB Stevie Scott III	9/23/22	Elevated WR Kendall Hinton to active roster		Promoted DL Jonathan Harris to active roster
	Released ILB Joe Schobert		Elevated DL Jonathan Harris to active roster		Placed OL Billy Turner on injured reserve
8/25/22	Signed ILB Jeremiah Gemmel	10/1/22	Elevated WR Kendall Hinton to active roster		Signed WR Victor Bolden to practice squad
	Waived/injured ILB Barrington Wade		Elevated G Netane Muti to active roster		Waived WR Tyrie Cleveland
8/29/22	Waived/injured CB Donnie Lewis Jr.	10/3/22	Placed OLB Randy Gregory on injured reserve		Placed LS Mitchell Fraboni on injured reserve
	Waived CB Bless Austin	10/1/00	Placed RB Javonte Williams on injured reserve		Signed WR Tyrie Cleveland to practice squad
	Waived LB Jeremiah Gemmel	10/4/22	Signed RB Latavius Murray to active roster	11/19/22	Activated LS Jacob Bobenmoyer from injured
	Waived T Sebastiant Gutierrez	10/6/22	Signed OLB Jonathan Kongbo to active roster		reserve
	Waived RB JaQuan Hardy		Elevated S Anthony Harris to active roster		Promoted T Quinn Bailey to active roster
0/00/00	Released P Sam Martin	40/40/00	Elevated RB Devine Ozigbo to active roster		Placed ILB Jonas Griffith on injured reserve
8/30/22	Placed WR Brandon Johnson on injured reserve	10/10/22	Signed WR Kendall Hinton to active roster		Elevated WR Brandon Johnson to active roster
	Traded OLB Malik Reed and a seventh-round		Signed I.S. Jacob Roberts var an injured recent	11/01/00	Elevated ILB Harvey Langi to active roster Waived RB Melvin Gordon III
	pick in the 2023 NFL Draft to Pittsburgh for a		Placed LS Jacob Bobenmoyer on injured reserve Placed T Garett Bolles on injured reserve		
	sixth-round pick in the 2023 NFL Draft		,	11/22/22	Signed LB Dakota Allen to active roster
	Waived DL McTelvin Agim Waived T Quinn Bailey		Placed CB Ronald Darby on injured reserve		Signed RB Tyreik McAllister to practice roster Signed LB Ray Wilborn to practice squad
	Waived DL Jonathan Harris	10/11/00	Waived TE Domonique Dafney Signed WR Trinity Benson to practice squad		Placed RB Chase Edmonds on injured reserve
	Waived CB Faion Hicks	10/11/22	Signed LS Mitchell Fraboni to practice squad		Waived LB Harvey Langi
	Waived WR Kendall Hinton		Waived OLB Jonathan Kongbo	11/26/22	Promoted RB Devine Ozigbo to active roster
	Waived G Zack Johnson		Waived WR Darrius Shepherd	11/20/22	Elevated WR Brandon Johnson to active roster
	Waived OLB Jonathan Kongbo		Waived WR Vyncint Smith		Elevated CB Faion Hicks to active roster
	Waived ILB Kana'l Mauga	10/12/22	Signed LS Joe Fortunato to practice squad	11/28/22	Waived RB Devine Ozigbo
	Waived CB Ja'Quan McMillian		Signed OLB Jonathan Kongbo to practice squad		Signed CB Lamar Jackson to practice squad
	Waived G Netane Muti		Signed TE Dalton Keene to practice squad	,	Waived WR Kaden Davis
	Waived G Michael Niese	. 0/ . 0/ 22	Waived LS Joe Fortunato		Waived RB Tyreik McAllister
	Waived RB Devine Ozigbo	10/17/22	Activated TE Greg Dulcich from injured reserve	11/30/22	Signed ILB Harvey Langi to practice squad
	Waived TE Dylan Parham		Activated CB Michael Ojemudia from injured		Signed RB Devine Ozigbo to practice squad
	Waived S J.R. Reed		reserve	12/3/22	Promoted WR Brandon Johnson to active roster
	Waived WR Darrius Shepherd		Activated S Justin Simmons from injured reserve		Elevated CB Faion Hicks to active roster
	Waived WR Seth Williams		Elevated LS Mitchell Fraboni to active roster		Elevated ILB Harvey Langi to active roster
	Released QB Josh Johnson		Elevated S Anthony Harris to active roster		Activated RB Mike Boone from injured reserve
	Released DL Mike Purcell	10/18/22	Signed WR Brandon Johnson to practice squad		Placed WR KJ Hamler on injured reserve
	Released TE Eric Tomlinson		Released TE Dalton Keene from practice squad	12/6/22	Signed WR Kaden Davis to practice squad
8/31/22	Signed DL Mike Purcell to active roster	10/21/22	Placed OLB Aaron Patrick on injured reserve		Signed QB Jarrett Guarantano to practice squad
	Signed TE Eric Tomlinson to active roster		Elevated LS Mitchell Fraboni to active roster		Waived S Anthony Harris
	Placed TE Greg Dulcich on injured reserve		Elevated QB Josh Johnson to active roster		Waived T Quinn Bailey
	Placed CB Michael Ojemudia on injured reserve	10/24/22	Promoted LS Mitchell Fraboni to active roster		Waived OLB Zach McCloud
	Signed DL McTelvin Agim to practice squad		Signed RB Marlon Mack to active roster	12/7/22	Signed DL Elijah Garcia to active roster
	Signed T Quinn Bailey to practice squad		Signed T Christian DiLauro to practice squad	12/8/22	Signed T Quinn Bailey to practice squad

	1	1
12/10/22 Promoted T Quinn Bailey to active roster	BOBENMOYER, Jacob — LS	FULGHAM, Travis — WR
Elevated ILB Harvey Langi to active roster	10/10/22 Placed on injured reserve	8/16/22 Waived
Elevated G Netane Muti to active roster	11/19/22 Activated from injured reserve	GARCIA, Elijah — DL
12/13/22 Placed RB Mike Boone on injured reserve	BOLDEN, Victor — WR	12/7/22 Signed to active roster
Released DL McTelvin Agim from practice squad	11/15/22 Signed to practice squad	GEMMEL, Jeremiah — ILB
12/14/22 Signed WR Freddie Swain to active roster	BOLLES, Garett — T	8/25/22 Signed
Signed RB Tyreik McAllister to active roster	10/10/22 Placed on injured reserve	8/29/22 Waived
Signed LB Wyatt Ray to practice squad	BOONE, Mike — RB	GORDON, Melvin — RB
Placed OLB Jake Martin on injured reserve	10/24/22 Placed on injured reserve	11/21/22 Waived
12/16/22 Signed ILB Olakunle Fatukasi to practice squad	12/3/22 Activated from injured reserve	GREGORY, Randy — OLB
12/17/20 Activated OLB Randy Gregory from injured	12/13/22 Placed on injured reserve	10/3/22 Placed on injured reserve
reserve	BORGHI, Max — RB	12/17/22 Activated from injured reserve
Acrtivated OL Billy Turner from injured reserve	8/3/22 Signed	12/31/22 Placed on injured reserve
Placed DE Dre'Mont Jones on injured reserve	8/16/22 Waived	GRIFFITH, Jonas — ILB
Elevated QB Jarrett Guarantano to active roster	BRADEN, Ben — G	11/19/22 Placed on injured reserve
Elevated RB Devine Ozigbo to active roster	8/15/22 Released	GUARANTANO, Jarrett — QB
12/19/22 Promoted T Christian DiLauro to active roster	CHUBB, Bradley — OLB	12/6/22 Signed to practice squad
Placed ILB Dakota Allen on injured reserve	11/1/22 Traded to Miami	12/17/20 Elevated to active roster
12/20/22 Promoted QB Jarrett Guarantano to active roster	CLEVELAND, Tyrie — WR	12/20/22 Promoted to active roster
Placed CB Darius Phillips on injured reserve	11/15/22 Waived	GUTIERREZ, Sebastian — T
12/22/22 Placed OL Tom Compton on injured reserve	11/17/22 Signed to practice squad	8/29/22 Waived
12/24/22 Activated RB Chase Edmonds from injured	COMPTON, Tom — OL	HAMLER, KJ — WR
reserve	8/23/22 Placed on Reserve/Physically Unable to	12/3/22 Placed on injured reserve
Elevated CB Lamar Jackson to active roster	Perform	HARDY, JaQuan — RB
Elevated LB Wyatt Ray to active roster	11/15/22 Activated from Reserve/Physically Unable	8/10/22 Signed
12/27/22 Signed DB Delonte Hood to practice squad	to Perform	8/29/22 Waived
Signed TE Dalton Keene to practice squad	12/22/22 Placed on injured reserve	HARRIS, Anthony — S
Waived CB Michael Ojemudia	CROCKETT, Damarea — RB	9/14/22 Signed to practice squad
Released RB Devine Ozigbo from practice squad	8/3/22 Placed on injured reserve	10/6/22 Elevated to active roster
12/29/22 Signed RB Tyler Badie to active roster	CUSHENBERRY III, Lloyd — C	10/17/22 Elevated to active roster
12/30/22 Placed TE Greg Dulcich on injured reserve	11/8/22 Placed on injured reserve	11/8/22 Promoted to active roster
12/31/22 Promoted CB Lamar Jackson to active roster	DAFNEY, Dominique — TE	12/6/22 Waived
Promoted OLB Jonathan Kongbo to active roster	9/13/22 Signed to practice squad	HARRIS, Jonathan — DL
Elevated LB Ray Wilhout to active roster	10/10/22 Waived	8/30/22 Waived
Elevated LB Ray Wilborn to active roster	DARBY, Ronald — CB	8/31/22 Signed to practice squad 9/23/22 Elevated to active roster
Placed OLB Randy Gregory on injured reserve	10/10/22 Placed on injured reserve	
BY PLAYER	DAVIS, Kaden — WR 8/16/22 Waived	11/12/22 Elevated to active roster 11/15/22 Promoted to active roster
AGIM, McTelvin — DL	11/9/22 Signed to practice squad	HICKS, Faion — CB
8/30/22 Waived	11/29/22 Waived	8/30/22 Waived
8/31/22 Signed to practice squad	12/6/22 Signed to practice squad	8/31/22 Signed to practice squad
12/13/22 Released from practice squad	DILAURO, Christian — T	11/26/22 Elevated to active roster
ALLEN, Christopher — OLB	10/24/22 Signed to practice squad	12/3/22 Elevated to active roster
8/10/22 Placed on injured reserve	12/19/22 Promoted to active roster	HINTON, Kendall — WR
ALLEN, Dakota — LB	DULCICH, Greg — TE	8/30/22 Waived
11/22/22 Signed to active roster	8/31/22 Placed on injured reserve	8/31/22 Signed to practice squad
12/19/22 Placed on injured reserve	10/17/22 Activated from injured reserve	9/17/22 Elevated to active roster
AUSTIN, Bless — CB	12/30/22 Placed on injured reserve	9/23/22 Elevated to active roster
8/29/22 Waived	EDMONDS, Chase — RB	10/1/22 Elevated to active roster
BAILEY, Quinn — T	11/1/22 Acquired from Miami	10/10/22 Signed to active roster
8/30/22 Waived	11/22/22 Placed on injured reserve	HOOD, Delonte — DB
8/31/22 Signed to practice squad	12/24/22 Activated from injured reserve	12/27/22 Signed to practice squad
10/30/22 Elevated to active roster	FATUKASI, Olakunle — ILB	JACKSON, Lamar — CB
11/12/22 Elevated to active roster	12/16/22 Signed to practice squad	11/29/22 Signed to practice squad
11/19/22 Promoted to active roster	FLEMING, Cam — T	12/24/22 Elevated to active roster
12/6/22 Waived	7/27/22 Signed	12/31/22 Promoted to active roster
12/8/22 Signed to practice squad	FRABONI, Mitchell — LS	JOHNSON, Brandon — WR
12/10/22 Promoted to active roster	10/11/22 Signed to practice squad	8/30/22 Placed on injured reserve
BADIE, Tyler — RB	10/17/22 Elevated to active roster	10/18/22 Signed to practice squad
12/29/22 Signed to active roster	10/22/22 Elevated to active roster	11/19/22 Elevated to active roster
BASSEY, Essang — CB	10/24/22 Promoted to active roster	11/26/22 Elevated to active roster
9/1/22 Waived	11/16/22 Placed on injured reserve	12/3/22 Promoted to active roster
9/2/22 Signed to practice squad	FORTUNATO, Joe — LS	JOHNSON, Jamar — S
9/14/22 Promoted to active roster	10/12/22 Signed to practice squad	8/16/22 Waived
BENSON, Trinity — WR	10/15/22 Waived	
10/11/22 Signed to practice squad		
	1	1

JOHNSON, Josh — QB		OZIGBO, Devin	e — RB
8/30/22 Released		8/22/22	Signed
8/31/22 Signed to p	practice squad	8/30/22	Waived
10/22/22 Elevated to	active roster	8/31/22	Signed to practice squad
JOHNSON, Zack — G		10/6/22	Elevated to active roster
8/30/22 Waived		10/20/22	Promoted to active roster
JONES, Dre'Mont — DE		11/1/22	Waived
12/17/22 Placed on	injured reserve	11/2/22	Signed to practice squad
KEENE, Dalton — TE			Promoted to active roster
10/15/22 Signed to p	·	11/28/22	
10/18/22 Released for	·		Signed to practice squad
12/27/22 Signed to p	•		Elevated to active roster
KONGBO, Jonathan — OLI	В		Released from practice squad
8/30/22 Waived		PARHAM, Dyla	
•	practice squad	8/30/22	
•	active roster	8/31/22	• • •
10/11/22 Waived			Released from practice squad
10/13/22 Signed to p		PATRICK, Aard	
10/30/22 Elevated to			Placed on injured reserve
12/31/22 Promoted	to active roster	PATRICK, Tim 8/3/22	
LANGI, Harvey — ILB	oractica cauad		Placed on injured reserve
10/10/22 Signed to p	•	PHILLIPS, Dar 9/1/22	
11/19/22 Elevated to	active roster		Signed to active roster Placed on injured reserve
11/30/22 Vvalved	oractico cauad	PURCELL, Mik	•
12/3/22 Elevated to	•	8/30/22	
12/3/22 Elevated to		8/31/22	
LEWIS JR., Donnie — CB	active rester	QUINN, Trey -	· ·
	d as waived/injured	8/23/22	Waived
MACK, Marlon — RB	r do warvou/mjarou	RAY, Wyatt —	
10/24/22 Signed to a	active roster		Signed to practice squad
MARTIN, Jacob — OLB			Elevated to active roster
	rom N.Y. Jets		Elevated to active roster
12/14/22 Placed on		REED, J.R. —	
MARTIN, Sam — P	,	8/30/22	
8/29/22 Released		REED, Malik -	
MAUGA, Kana'i — OLB			Traded to Pit.
8/30/22 Waived		SCOTT III, Stev	rie — RB
8/31/22 Signed to p	oractice squad	8/10/22	Signed
11/1/22 Waived		8/23/22	Waived
McALLISTER, Tyreik — RI	В	SCHOBERT, Jo	e — ILB
8/10/22 Designated	d as waived/injured	8/15/22	Signed
11/22/22 Signed to p	oractice squad	8/23/22	Released
11/29/22 Waived		SHEPHERD, Da	arrius — WR
12/14/22 Signed to p	oractice squad	8/4/22	Signed
McCLOUD, Zach — OLB		8/30/22	Waived
11/1/22 Signed to p	practice squad	8/31/22	Signed to practice squad
12/6/22 Waived		10/11/22	Waived
McMILLIAN, Ja'Quan — C	В	SHERMAN, Wi	II — T
8/30/22 Waived		9/1/22	Signed to practice squad
8/31/22 Signed to p	practice squad	SIMMONS, Jus	stin — S
MURRAY, Latavius — RB		9/14/22	•
•	active roster		Activated from injured reserve
MUTI, Netane — G		SMITH, Vyncin	
8/30/22 Waived		9/5/22	Signed to practice squad
•	practice squad	10/11/22	
	active roster	SPENCER, Mai	•
	active roster	8/22/22	Designated as waived/injured
12/10/22 Elevated to	active roster	STERNS, Cade	
NIESE, Michael — G			Placed on injured reserve
8/30/22 Waived	•	SWAIN, Freddi	
OJEMUDIA, Michael — CE			Signed to active roster
8/31/22 Placed on 10/17/22 Activated f	injured reserve	TOMLINSON, E 8/30/22	:ric — TE Released
12/27/22 Waived	rom mjurou reserve	8/31/22	Signed to active roster
ILICIILL WAIVEU		0/31/22	טואַווטע נט מטנועד וטאנדו

TUCKER, Casey — T 8/23/22 Designated as waived/injured TURNER, Billy — OL 11/15/22 Placed on injured reserve 12/17/22 Activated from injured reserve WADE, Barrington — ILB 8/25/22 Designated as waived/injured WILBORN, Ray — LB 11/22/22 Signed to practice squad 12/31/22 Elevated to active roster WILLIAMS, Javonte — RB 10/3/22 Placed on injured reserve ${\bf WILLIAMS,\,Rodney-TE}$ 8/16/22 Waived WILLIAMS, Seth — WR 8/30/22 Waived WRIGHT, Kadofi — ILB 7/27/22 Waived



CALVIN ANDERSON

ACKI

6-5 • 300 • 4TH YR. • TEXAS

BORN: March 25, 1996, in Philadelphia

HIGH SCHOOL: Westlake High School, Austin, Texas

Acquired: Signed off New York Jets' Practice Squad, 2019

NFL YEAR: 4th • YEAR WITH BRONCOS: 4th

NFL GAMES PLAYED/STARTED: 41/12

ANDERSON AT A GLANCE:

- A fifth-year tackle who has appeared in 41 contests (12 starts 11 at LT; 1 at RT) with the Broncos from 2020-22.
- Started three games at left tackle (Weeks 9-10, 12) and notched 172 offensive snaps in 11 games played.
- Appeared in all 16 games (2 starts) for Denver in 2020, logging 132 offensive snaps.
- Spent 12 weeks on Denver's active roster in 2019 after being signed off the Jets' practice squad.
- Started all 14 games at left tackle, earning honorable mention All-Big 12 Conference honors in one season (2018) at the University of Texas after joining the Longhorns as a graduate transfer from Rice University.
- Signed by Denver off the New York Jets' practice squad on Oct. 1, 2019.
- Entered the NFL with New England as a college free agent on May 2, 2019.

<u>CAREER TRANSACTIONS</u>: Signed by New England as a college free agent 5/2/19; Waived by New England 5/13/19; Signed by N.Y. Jets 5/14/19; Waived by N.Y. Jets 8/31/19; Signed by N.Y. Jets (practice squad) 9/1/19; Signed by Denver (active roster) 10/1/19.



2021: Anderson appeared in 11 games (3 starts) for Denver, playing 172 offensive snaps... Started three games at left tackle (Weeks 9-10, 12)... Made first start of the season and second career start at left tackle at Dal. (11/7)... Missed final six games of the season after being placed on injured reserve (ankle, knee) on Dec. 2.

2020: Anderson played in all 16 games with the Broncos, making two starts (1 at RT; 1 at LT)... Made his NFL debut vs. Ten. (9/14)... Collected his first-career NFL start at right tackle at L.V. (11/15)... Posted second-career start and began the game at left tackle at Car. (12/13).

2019: Anderson, who entered the NFL with New England as a college free agent on May 2, spent the first four weeks of the season on the N.Y. Jets' practice squad... Was signed by Denver off of the Jets' practice squad on Oct. 1... Was inactive in Games 5-16.

<u>COLLEGE</u>: Anderson started all 14 games at the University of Texas as a graduate transfer, earning All-Big 12 Conference honors in 2018... Started all 36 games played at Rice University, where he was chosen honorable mention All-Conference-USA in 2016 and '17 by the league's coaches.

PERSONAL: Anderson played football, basketball and tennis at Westlake High School in Austin, Texas...

Marched center snare in the drum line... Calvin Anderson was born on March 25, 1996, in Philadelphia.

ANDERSON'S REGULAR SEASON RECORD

Y	ear	Club	G	S
20	019	Denver	0	0
20	020	Denver	16	2
20)21	Denver	11	3
20)22	Denver	14	7
C	ARFI	ER TOTALS	41	12



TYLER BADIE

RUNNING BACK

5-8 • 197 • ROOKIE • MISSOURI

BORN: Feb 7, 1999, in New Orleans, La.

HIGH SCHOOL: Briarcrest Christian (Tenn.) High School

Acquired: Draft #6 (196th overall), 2022

NFL YEAR: 1st • YEAR WITH BRONCOS: 1st

NFL GAMES PLAYED/STARTED: 0/0



BADIE AT A GLANCE:

- A rookie running back from the University of Missouri appeared in 46 games during his four seasons at the University of Missouri (2018-21), rushing 513 times for 2,740 yards (5.3 avg.) with 23 touchdowns in addition to catching 126 passes for 1,149 yards (9.1 avg.) with 11 scores.
- Set a program record for single-season rushing yards (1,604) while also setting career highs in rushes (268), rushing average (6.0) and rushing touchdowns (14) as a senior, earning All-SEC and *PFF* All-America honors.
- Had a team-high 928 all-purpose yards as a sophomore and also led the team with 32 catches for 356 yards (11.1 avg.) and 457 rushing yards.
- Named to the SEC All-Freshman team after posting 809 all-purpose yards, including 437 on the ground with two touchdowns.
- Attended Briarcrest Christian (Tenn.) High School, where he was a Division 2 Class AAA Mr.
 Football nominee and amassed 1,186 rushing yards on 193 carries (6.1 avg.) with 18 touchdowns as a senior.
- · Selected by the Ravens in the sixth round (196th overall) of the 2022 NFL Draft.
- Acquired by Denver off of Baltimore's practice squad on Dec. 29, 2022.

CAREER TRANSACTIONS: Signed by Baltimore as a draft choice 5/5/22; Waived by Baltimore 8/30/22; Signed by Baltimore (practice squad) 8/31/22; Signed by Denver (active roster) 12/29/22.



COLLEGE: Badie appeared in 46 games during his four seasons at the University of Missouri (2018-21), rushing 513 times for 2,740 yards (5.3 avg.) with 23 touchdowns in addition to catching 126 passes for 1,149 yards (9.1 avg.) with 11 scores... Set a program record for single-season rushing yards (1,604) while also setting career highs in rushes (268), rushing average (6.0) and rushing touchdowns (14) as a senior, earning All-SEC and PFF All-America honors... Had a team-high 928 all-purpose yards as a sophomore and also led the team with 32 catches for 356 yards (11.1 avg.) and 457 rushing yards... Named to the SEC All-Freshman team after posting 809 all-purpose yards, including 437 on the ground with two touchdowns.

PERSONAL: Badie attended Briarcrest Christian (Tenn.) High School, where he was a Division 2 Class AAA Mr. Football nominee and amassed 1,186 rushing yards on 193 carries (6.1 avg.) with 18 touchdowns as a senior... Accumulated six games of 100+ yards his senior season and helepd guide Briarcrest to a state quarterfinal appearance... Also played basketball... Tyler Badie was born on Feb. 7, 199, in New Orleans, La.


BADIE'S REGULAR SEASON RECORD

				RUSHING			RECEIVING			SCORING							
Year Club	G	S	No.	Yds.	Avg.	LG	TD	No.	Yds.	Avg.	LG TD	TD	TDr	TDp	TDrt	2pt F	Pts.
2022 Bal./Den.	0	0	0	0	_	_	0	0	0	_	— 0	0	0	0	0	0	0
Career Totals	0	0	0	0	_	_	0	0	0	_	— 0	0	0	0	0	0	0



TYLER BADIE'S 2022 GAME-BY-GAME

2022 B	022 BAL. (10-6) / DE		2)	RU	JSHIN	G			RE	CEIVI	NG		SCOR	ING
Date	Opponent	P/S	No.	Yds.	Avg.	LG	TD	No.	Yds.	Avg.	LG	TD	2pt.	Pts.
Sept 11	at N. Y. Jets*				PF	RACTICE	E SQUA	.D		_			-	
Sept 18	vs. Miami						E SQUA							
Sept 25	at New England*				PF	RACTICE	E SQUA	.D						
Oct 2	vs. Buffalo				PF	RACTICE	E SQUA	.D						
Oct 9	vs. Cincinnati*				PF	RACTICE	E SQUA	.D						
Oct 16	at N.Y. Giants				PF	RACTICE	E SQUA	.D						
Oct 23	vs. Cleveland*				PF	RACTICE	E SQUA	.D						
Oct 27	at Tampa Bay*				PF	RACTICE	E SQUA	.D						
Nov 7	at New Orleans*													
Nov 20	vs. Carolina*				PF	RACTICE	E SQUA	.D						
Nov 27	at Jacksonville						E SQUA							
Dec 4	vs. Denver*				PF	RACTIC	e squa	.D						
Dec 11	at Pittsburgh*				PF	RACTIC	e squa	.D						
Dec 17	at Cleveland						E SQUA							
Dec 24	vs. Atlanta*						E SQUA							
		SIG	ENED E	BY DENV	/ER OFF I	BALTIM	ORE'S	PRACT	ICE SQ	UAD ON	DEC. 29			
Jan 1	at Kansas City				IN	ACTIVE								
Season 1	eason Totals		0	0	_	_	0	0	0	_	_	0	0	0



QUINN BAILEY

TACKLE

6-6 • 323 • 4TH YR. • ARIZONA STATE BORN: Oct. 18, 1995, in Gilbert, Ariz.

HIGH SCHOOL: Higley High School, Gilbert, Ariz.

Acquired: College Free Agent, 2019
NFL Year: 4th • Year with Broncos: 4th

NFL GAMES PLAYED/STARTED: 13/0



BAILEY AT A GLANCE:

- A fourth-year offensive lineman who has appeared in 13 career regular-season games for the Broncos from 2019-2022.
- Appeared in four games for Denver in 2021, playing a combined 55 snaps on offense and special teams.
- Spent the 2020 campaign primarily on the Broncos' practice squad, appearing in one regular-season contest.
- Competed on the Broncos' practice squad for the first 16 weeks of the season in 2019 before being promoted to the active roster and playing in the regular-season finale.
- Appeared in 43 games (34 starts) for Arizona State University, earning All-Pacific-12 Conference honorable mention honors as a redshirt senior.
- Entered the NFL with Denver as a college free agent on April 30, 2019.

CAREER TRANSACTIONS: Signed by Denver as a college free agent 4/30/19; Waived by Denver 8/31/19; Signed by Denver (practice squad) 9/1/19; Signed by Denver (active roster) 12/24/19; Waived by Denver 9/5/20; Signed by Denver (practice squad) 9/6/20; Signed by Denver (active roster) 1/4/21; Signed by Denver (practice squad) 9/1/21; Signed by Denver (active roster) 1/7/22.



2021: Bailey appeared in four games, playing a combined 55 snaps on offense and special teams... Made his season debut in Week 10 vs. Phi. (11/14)... Also saw action vs. LAC (11/28), at LAC (1/2) and vs. K.C. (1/8).

2020: Bailey spent the 2020 campaign primarily on the Broncos' practice squad, playing in one regular-season contest... Elevated to the active roster on Nov. 14 and saw action vs. L.V. (11/15).

2019: Bailey, who entered the NFL as a college free agent with Denver on April 30, appeared in one game with the Broncos... Spent time on Denver's practice squad before being signed to the active roster on Dec. 24... Made his NFL debut vs. Oak. (12/29).

COLLEGE: Bailey appeared in 43 games (34 starts) during his five seasons at Arizona State University... Earned All-Pacific-12 Conference honorable mention honors as a redshirt senior after opening all 13 games at right tackle and being credited with just one sack allowed... Opened 21-of-25 games played at right tackle between 2016-17 after playing five games as a reserve guard during his redshirt freshman season.

PERSONAL: Bailey attended Higley High School in Gilbert, Ariz., where he earned first-team Arizona All-State Division III honors from the *Arizona Republic* as a senior... Quinn Bailey was born on Oct. 18, 1995.

	BA	ILEY	'S REGULAR SEASON RECORD
Year Club	G	S	
2019 Denver	1	0	
2020 Denver	1	0	
2021 Denver	4	0	
2022 Denver	7	0	
CADEED TOTAL C	12	ń	



ESSANG BASSEY

CORNERBACK

5-10 • 190 • 3RD YR. • WAKE FOREST BORN: Aug. 12, 1998, in Columbus, Ga. HIGH SCHOOL: Columbus (Ga.) High School Acquired: College Free Agent, 2020 NFL YEAR: 3rd • YEAR WITH BRONCOS: 3rd

NFL GAMES PLAYED/STARTED: 27/3



BASSEY AT A GLANCE:

- A third-year cornerback from Wake Forest University who became Denver's 24th college free agent since 1997 to make the 2020 Week 1 active roster out of training camp.
- Played 27 career regular-season games (3 starts) with the Broncos (2020-22) and L.A. Chargers (2021), recording 31 tackles (27 solo), one interception (26 yds.), three passes defensed and one fumble recovery.
- Saw action in 12 games (3 starts) in his initial season, collecting 22 tackles (20 solo), one interception (26 yds.), two passes defensed, one fumble recovery and one special-teams stop before sustaining a season-ending knee injury in Week 13 at Kansas City.
- Appeared in 52 games during his collegiate career for the Demon Deacons, totaling 228 career tackles (162 solo), five interceptions (31 yds., 1 TD), one sack (8 yds.), 50 passes defensed, one forced fumble and three fumble recoveries.
- Elected team captain and received First Team all-state Class 5-A honors by the Columbus Ledger-Enquirer, Atlanta Journal-Constitution and Georgia Sports Writers Association at Columbus (Ga.) High School.
- Entered the NFL with Denver as a college free agent on April 26, 2020.

CAREER TRANSACTIONS: Signed by Denver as a college free agent 4/26/20; Waived by Denver 12/18/21; Acquired by LAC via waivers (Den.) 12/20/21; Waived by LAC 1/8/22; Acquired by Denver via waivers (LAC) 2/15/22; Waived by Denver 9/1/22; Signed by Denver (practice squad) 9/5/22; Signed by Denver (active roster) 9/14/22.



2022: Bassey posted two tackles and a pass defensed along with two special-teams tackles at Ten. (11/13). 2021: Bassey spent the first nine weeks of the NFL season on the reserve/physically unable to perform while recovering from a season-ending knee injury suffered last season... Activated from the reserve/PUP list on Nov. 13... Appeared in his first game action for the Broncos vs. L.A. Chargers (11/28)... Acquired by the Chargers via waivers (12/20)... Made his Chargers debut, recording one solo tackle at Hou. (12/26).

2020: Bassey, who entered the NFL with Denver as a college free agent, appeared in 12 games (3 starts) with the Broncos, finishing with 22 tackles (20 solo), one interception (26 yds.), two passes defensed, one fumble recovery and one special-teams stop before sustaining a season-ending knee injury (ACL) in Week 13 at Kansas City... Recorded a career-high five tackles (all solo) in his NFL debut vs. Ten. (9/14)... Made his first career start at NYJ (10/1) and recorded three solo tackles... Posted first career special-teams tackle at N.E. (10/18)... Garnered first career fumble recovery vs. K.C. (10/25)... Notched four solo tackles and registered his first career pass defensed at Atl. (11/8)... Collected first career interception (26 yds.) and added a pass defensed vs. N.O. (11/29).

COLLEGE: Bassey appeared in 52 games with Wake Forest, finishing his career with 228 career tackles (162 solo), five interceptions (31 yds., 1 TD), one sack (8 yds.), 50 passes defensed, one forced fumble and three fumble recoveries... Elected as a team captain for the 2019 season... Finished his senior season with 60 tackles (41 solo), one interception (1 yd.), 11 passes defensed and one fumble recovery... Earned second-team All-Atlantic Coast Conference honors in 2018 after recording 74 tackles (53 solo), one sack (8 yds.), one interception, 16 passes defensed and one fumble recovery (51 yds.)... Startèd all 13 games playèd as a sophomore, totaling 75 tackles (52 solo), three interceptions (30 yds., 1 TD) and 19 passes defensed... Earn honorable mention All-ACC recognition after ranking second in the conference in passes defensed (19) in 2017... Named ACC Defensive Back of the Week at Boston College (9/9/17)... Saw action at corner and on special teams in all 13 games played as a true freshman.

PERSONAL: Bassey prepped at Columbus (Ga.) High School, where he was elected team captain and received First Team all-state Class 5-A honors by the Columbus Ledger-Enquirer, Atlanta Journal-Constitution and Georgia Sports Writers Association... Totaled 50 tackles, one interception and three fumble recoveries on defense as a senior, while also rushing for 536 yards with two touchdowns and recording 21 receptions for 577 yards with four touchdowns... Essang Bassey (pronounced: EE-sang BASS-ee) was born on Aug. 12. 1998 in Columbus, Ga.



BASSEY'S REGULAR SEASON RECORD

Year Club	G	S	UT	Α	TT	S-Yds.	I-Yds.	PD	FF	FR	TD-Int.	TD-FR	S	Pts.
2020 Denver	12	3	20	2	22	0-0	1-26	2	0	1	0	0	0	0
2021 Den./LAC	2	0	1	0	1	0-0	0-0	0	0	0	0	0	0	0
2022 Denver	13	0	6	2	8	0-0	0-0	1	0	0	0	0	0	0
CARFER TOTALS	27	3	27	4	31	0-0	1-26	3	n	- 1	n	n	n	Π

ADDITIONAL STATISTICS: Special-teams tackles — 2020 (1), 2022 (4), TOTAL (5).


BASSEY'S SINGLE-GAME HIGHS

(Postseason in parentheses)

 $\begin{array}{l} \textbf{Tackles} \ -5, \ \text{vs. Tennessee}, \ 9/14/20 \ (\text{none}). \ \textbf{Interceptions} \ -1, \ \text{vs. New Orleans}, \ 11/29/20 \ (\text{none}). \ \textbf{Interceptions} \ -1, \ \text{vs. New Orleans}, \ 11/29/20 \ (\text{none}). \ \textbf{Passes Defensed} \ -1, \ 3x, \ last \ at \ Tennessee, \ 11/13/22 \ (\text{none}). \ \textbf{Fumble Recoveries} \ -1, \ \text{vs. Kansas City}, \ 10/25/20 \ (\text{none}). \ \textbf{Special-teams tackles} \ -1, \ \text{at New England}, \ 10/18/20 \ (\text{none}). \end{array}$

ESSANG BASSEY'S 2022 GAME-BY-GAME

2022 D	ENVER (4-12)		TΑ	CKLE	S						
Date	Opponent	P/S	UT	Α	TT	S-Yds.	I-Yds.	PD	FF	FR	
Sept 12	at Seattle				PR	ACTICE SQL	JAD				
Sept 18	vs. Houston*	P	0	0	0	0-0	0-0	0	0	0	
Sept 25	vs. San Francisco*	Р	0	0	0	0-0	0-0	0	0	0	
Oct 2	at Las Vegas	P	0	0	0	0-0	0-0	0	0	0	
Oct 6	vs. Indianapolis	P	0	1	1	0-0	0-0	0	0	0	
Oct 17	at L.A. Chargers	Р	0	0	0	0-0	0-0	0	0	0	
Oct 23	vs. N.Y. Jets					INACTIVE					
Oct 30	at Jacksonville*					INACTIVE					
Nov 13	at Tennessee	Р	1	1	2	0-0	0-0	1	0	0	
Nov 20	vs. Las Vegas	Р	1	0	1	0-0	0-0	0	0	0	
Nov 27	at Carolina	Р	1	0	1	0-0	0-0	0	0	0	
Dec 4	at Baltimore	Р	3	0	3	0-0	0-0	0	0	0	
Dec 11	vs. Kansas City	Р	0	0	0	0-0	0-0	0	0	0	
Dec 18	vs. Arizona*	Р	0	0	0	0-0	0-0	0	0	0	
Dec 25	at L.A. Rams	Р	0	0	0	0-0	0-0	0	0	0	
Jan 1	at Kansas City	Р	0	0	0	0-0	0-0	0	0	0	
Season 1	otals	13/0	6	2	8	0-0	0-0	1	0	0	



ANDREW BECK

FULLBACK / TIGHT END

6-3 • 255 • 4TH YR. • TEXAS BORN: May 15, 1996, in Tampa. Fla.

HIGH SCHOOL: H.B. Plant High School, Tampa, Fla.

AcquireD: Waivers (New England), 2019

NFL YEAR: 4th • YEAR WITH BRONCOS: 4th
NFL GAMES PLAYED/STARTED: 50/10



BECK AT A GLANCE:

- A fourth-year fullback/tight end from the University of Texas who has appeared in 50 games (10 starts 6 at TE; 4 at FB) with Denver (2019-22) after spending the entire 2019 preseason with New England.
- Contributed 14 catches for 159 yards (11.4 avg.) with one touchdown and three rushes for three yards (1.0 avg.) in his first four seasons with the Broncos.
- Played 51 games (30 starts) at UT, catching 40 passes for 440 yards (11.0 avg.) with four scores.
- Claimed by the Broncos off waivers from New England on Sep. 1, 2019.
- Entered the NFL with New England as a college free agent on May 2, 2019.

CAREER TRANSACTIONS: Signed by New England 5/2/19; Waived by New England 8/31/19; Claimed off waivers by Denver 9/1/19.



2022: Beck posted a career-high 52 receiving yards on two catches at Sea. (9/12).

2021: Beck appeared in 12 games, logging 244 snaps combined on offense and special teams... Missed the final three games of the season after being placed on injured reserve (elbow) on Dec. 21.

2020: Beck appeared in 10 games with the Broncos in 2020 as a fullback and reserve tight end... Missed Games 7-11 after being placed on injured reserve with a hamstring injury on Oct. 31.

2019: Beck, who entered the NFL with New England as a college free agent, appeared in 16 games (6 starts - 2 at TE; 4 at FB) with Denver as a rookie... Contributed nine catches for 90 yards (10.0 avg.) with one touchdown and one rush for three yards in addition to one special-teams tackle... Was claimed off waivers (N.E.) by Denver on Sep. 1... Made his NFL debut at Oak. (9/9) and first career start at tight end at G.B. (9/22)... Collected a 10-yard reception at LAC (10/6)... Totaled 18 yards on one reception at Buf. (11/24)... Recorded one reception for 29 yards at Hou. (12/8)... Posted 13 yards on two receptions (6.5 avg.) at K.C. (12/15)... Scored his first career touchdown on a one-yard pass and added another catch for seven yards vs. Oak. (12/29).

<u>COLLEGE</u>: Beck started 30-of-51 games played at the University of Texas, catching 40 passes for 440 yards (11.0 avg.) with four touchdowns... Opened all 14 games played his redshirt senior season, totaling 28 catches for 281 yards (10.0 avg.) with one touchdown... Named first-team All-Big 12 Conference following the season... Redshirted his senior season with an injury... Appeared in all 12 games (3 starts) as a junior, tallying four catches for 82 yards (20.5 avg.)... Saw action in all 13 games (10 starts) his sophomore season, collecting 77 yards on eight receptions (9.6 avg.).

PERSONAL: Beck attended H.B. Plant High School in Tampa, Fla. where he was a four-year letterman and two-year starter at linebacker... Was selected first-team 8A All-State by the *Associated Press* in 2013... Was a member of the Plant team that won the 2011 8A State Championship... Andrew Beck was born on May 15, 1996 in Tampa, Fla.

		BE	CK'S	REC	JULA	R SE	EASC	ON RE	COR	D			
				RE	CEIVING					SCOR	ING		
Year Club	G	S	No.	Yds.	Avg.	LG	TD	TD	TDr	TDp	TDrt	2pt	Pts.
2019 Denver	16	6	9	90	10.0	29	1	1	0	ì	0	0	6
2020 Denver	10	0	0	0	_	_	0	0	0	0	0	0	0
2021 Denver	12	0	0	0	_	_	0	0	0	0	0	0	0
2022 Denver	12	4	5	69	13.8	27	0	0	0	0	0	0	0
CAREER TOTALS	50	10	14	159	11.4	29	1	1	Ō	1	Ó	Ó	6

ADDITIONAL STATISTICS: Rushing — 2019 (1 for 3 yards, 3.0 avg., 3 LG, 0 TD), 2022 (2 for 0 yards, 0.0 avg.,

1 LG, 0 TD), TOTAL (3 for 3 yards, 1.0 avg., 3 LG, 0 TD). Passing — 2019 (1 for 6 yards, 6.0 avg. 0 TD), TOTAL (1 for 6 yards, 6.0 avg. 0 TD). Special-teams tackles — 2019 (1), 2021 (1), 2022 (1), TOTAL (3). Miscellaneous tackles — 2019 (1), TOTAL (1).



ANDREW BECK'S 2022 GAME-BY-GAME

2022 D	ENVER (4-12)			RU	SHIN	IG			REC	EIVII	NG		SCOR	ING
Date	Opponent	P/S	No.	Yds.	Avg.	LG	TD	No.	Yds.	Avg.	LG	TD	2pt.	Pts.
Sept 12	at Seattle	S	0	0	_	_	0	2	52	26.0	27	0	0	0
Sept 18	vs. Houston*	Р	1	-1	-1.0	-1	0	0	0	_	_	0	0	0
Sept 25	vs. San Francisco*	Р	0	0	_	_	0	0	0	_	_	0	0	0
Oct 2	at Las Vegas	Р	0	0	_	_	0	0	0	_	_	0	0	0
Oct 6	vs. Indianapolis	S	0	0	_	_	0	0	0	_	_	0	0	0
Oct 17	at L.A. Chargers	S	0	0	_	_	0	1	7	7.0	7	0	0	0
Oct 23	vs. N.Y. Jets	S	0	0	_	_	0	0	0	_	_	0	0	0
Oct 30	at Jacksonville*	Р	0	0	_	_	0	0	0	_	_	0	0	0
Nov 13	at Tennessee					IN.	IACTIVE							
Nov 20	vs. Las Vegas					IN.	IACTIVE							
Nov 27	at Carolina	Р	0	0	_	_	0	0	0	_	_	0	0	0
Dec 4	at Baltimore					IN.	IACTIVE							
Dec 11	vs. Kansas City					IN.	IACTIVE							
Dec 18	vs. Arizona*	Р	1	1	1.0	1	0	0	0	_	_	0	0	0
Dec 25	at L.A. Rams	Р	0	0	_	_	0	0	0	_	_	0	0	0
Jan 1	at Kansas City	Р	0	0	_	_	0	2	10	5.0	6	0	0	0
Season 1	Totals	12/4	2	0	0.0	1	0	5	69	11.4	27	0	0	0



JACOB BOBENMOYER

LONG SNAPPER

6-2 • 235 • 3rd Yr. • Northern Colorado

Born: May 28, 1997, in Cheyenne, Wyo.

HIGH SCHOOL: Cheyenne (Wyo.) East High School

Acquired: Free Agent, 2020

NFL Year: 3rd • Year with Broncos: 3rd

NFL GAMES PLAYED/STARTED: 45/0



BOBENMOYER AT A GLANCE:

- A third-year long snapper who has appeared in 45 games with the Broncos (2020-22), totaling one fumble recovery and 10 special-teams tackles during his career.
- Appeared in all 17 games for Denver in 2021, logging 133 special-teams snaps and four special-teams tackles.
- Collected one fumble recovery and three special-teams tackles while appearing in all 16 games during his rookie season in 2020.
- Played collegiately as a long snapper and edge rusher/linebacker at the University of Northern Colorado, where he saw action on kick and punt coverage and return teams in addition to handling long snapping duties.
- Participated in the Broncos' rookie mini camp and veteran mini camp in 2019 on a tryout basis.
- Joined the Broncos as a free agent on March 11, 2020.

CAREER TRANSACTIONS: Signed by Denver as a free agent 3/11/20.



2021: Bobenmoyer appeared in all 17 games, logging 133 special-teams snaps and four special-teams snaps... Collected one special-teams tackle vs. Bal. (10/3)... Nabbed fifth special-teams stop of his career (second of season) vs. Was. (10/31)... Tallied one special-teams tackle in his second consecutive game at Dal. (11/7)... Totaled his seventh career special-teams stop vs. K.C. (1/8).

2020: Bobenmoyer, who entered the NFL as a free agent with Denver, appeared in all 16 games with the Broncos in 2020, seeing action exclusively on special teams... Posted one fumble recovery and three special-teams stops in his rookie campaign... Made his NFL and Broncos debut in the season opener vs. Ten. (9/14).

COLLEGE: Bobenmoyer played in 31 games in three seasons at Northern Colorado... Was credited with 24 tackles (10 solo) and blocked one punt during his career with the Bears... Was voted a Phil Steele fourth-team All-America long snapper in 2018.

PERSONAL: Bobenmoyer attended Cheyenne (Wyo.) East High School where he was an all-state linebacker, all conference tight end and track athlete (shotput and discuss; 4x100 relay team)... Jacob Bobenmoyer (pronounced: BOB-en-meyer) was born on May 28, 1997.

BOBENMOYER'S REGULAR SEASON RECORD

Year	Club	G	S
2020	Denver	16	0
2021	Denver	17	0
2022	Denver	12	0
CARE	R TOTALS	45	0

ADDITIONAL STATISTICS: Special-teams tackles — 2020 (3), 2021 (4), 2022 (3), TOTAL (10). Fumble recoveries — 2020 (1), TOTAL (1).



NIK BONITTO

OUTSIDE LINEBACKER

6-3 • 240 • ROOKIF • OKI AHOMA

BORN: Sept. 26, 1999, in Fort Lauderdale, Fla.

HIGH SCHOOL: St. Thomas Aquinas High School, Fort Lauderdale, Fla.

Acquired: Draft #2 (64th overall), 2022

NFL Year: 1st • Year with Broncos: 1st

NFL GAMES PLAYED/STARTED: 14/1

BONITTO AT A GLANCE:

- An outside linebacker who has appeared in 14 games (1 start) with the Broncos in his rookie season, recording 13 tackles (5 solo), 1.5 sacks (13.5 yds.) and one forced fumble.
- Appeared in 39 career games (30 starts) over four seasons at the University of Oklahoma from 2018-21.
- Totaled 117 tackles (68 solo), 18.5 sacks (119 yds.), one interception, seven passes defensed, one forced fumble and three fumble recoveries during his career.
- Finished his collegiate career ranked 13th in school history—and third among linebackers—in career sacks (18.5).
- Garnered numerous awards and distinctions following the 2021 season, including Pro Football Focus 2021 Big 12 Defensive Player of the Year, second-team All-Big 12 honors and semifinalist recognition for the Chuck Bednarik Award.
- Started all 12 games played in 2021, recording 39 tackles (23 solo), seven sacks (39 yds.), one pass defensed, one forced fumble and three fumble recoveries.
- Registered 32 tackles (18 solo), eight sacks (44 yds.) and two passes defensed in 10 games played (all starts) in 2020.
- Appeared in 14 games—starting the final eight—in 2019, posting 43 tackles (25 solo), 3.5 sacks (36 yds.), one interception and four passes defensed.
- Played three games and tallied three tackles in 2018 before being redshirted.
- Attended St. Thomas Aquinas High School in Fort Lauderdale Fla., where he recorded over 140 tackles during his high school career to go along with 17 sacks, two interceptions, two forced fumbles and three fumble recoveries.
- Selected by the Broncos in the second round (64th overall) of the 2022 NFL Draft.



2022: Bonitto tallied his first career sack vs. NYJ (10/23), bringing down QB Zach Wilson with the help of DL Mike Purcell... Tallied his first strip sack on QB Trevor Lawrence and added two solo tackles at Jac. (10/30)... Made his first career start at K.C. (1/1).

COLLEGE: Bonitto totaled 117 tackles (68 solo), 18.5 sacks (119 yds.), one interception, seven passes defensed, one forced fumble and three fumble recoveries during his career at Oklahoma... Awarded All-Big 12 second-team honors after starting all 12 games played in 2021, recording 39 tackles (23 solo) seven sacks (39 yds.), one pass defensed, one forced fumble and three fumble recoveries... Was a PFF first-team selection and was a second-team *Associated Press* All American as a junior when he registered 32 tackles (18 solo), eight sacks (44 yds.), and two passes defensed in 10 games played (all starts)... Appeared in all 14 games as a sophomore, starting the final eight... Totaled 43 tackles (25 solo), 3.5 sacks (36 yds.), one interception and four passes defensed.

PERSONAL: Bonitto attended St. Thomas Aquinas High School (Fort Lauderdale, Fla.), where he recorded over 140 tackles during his high school career to go along with 17 sacks, two interceptions, two forced fumbles and three fumble recoveries... Touted as ESPN's No. 197 overall recruit in the country and the seventh ranked outside linebacker... Named an Under Armour All-American... Majored in communication at Oklahoma... Nik Bonitto (pronounced: bo-NEE-toe) was born on Sept. 26. 1999.

	В	ON	ITT	o's	RE	GULAF	RSEA	501	V R	EC	ORD			
Year Club	G	S	UT	Α	TT	S-Yds.	I-Yds.	PD	FF	FR	TD-Int.	TD-FR	S	Pts.
2022 Denver	14	1	5	8	13	1.5-13.5	0-0	0	- 1	0	0	0	0	0
CAREER TOTALS	14	1	5	8	13	1.5-13.5	0-0	0	1	0	0	0	0	0

ADDITIONAL STATISTICS: Special-teams tackles — 2022 (1), TOTAL (1).



NIK BONITTO'S 2022 GAME-BY-GAME

				,		,					
2022 D	ENVER (4-12)		TΔ	CKLE	S						
Date	Opponent	P/S	UT	Α	TT	S-Yds.	I-Yds.	PD	FF	FR	
Sept 12	at Seattle				DI	D NOT PLAY					
Sept 18	vs. Houston*					INACTIVE					
Sept 25	vs. San Francisco*	Р	1	0	1	0-0	0-0	0	0	0	
Oct 2	at Las Vegas	Р	0	0	0	0-0	0-0	0	0	0	
Oct 6	vs. Indianapolis	Р	0	1	1	0-0	0-0	0	0	0	
Oct 17	at L.A. Chargers	Р	0	1	1	0-0	0-0	0	0	0	
Oct 23	vs. N.Y. Jets	Р	0	1	1	0.5-0.5	0-0	0	0	0	
Oct 30	at Jacksonville*	Р	2	0	2	1-13	0-0	0	1	0	
Nov 13	at Tennessee	Р	1	1	2	0-0	0-0	0	0	0	
Nov 20	vs. Las Vegas	Р	0	1	1	0-0	0-0	0	0	0	
Nov 27	at Carolina	Р	1	0	1	0-0	0-0	0	0	0	
Dec 4	at Baltimore	Р	0	0	0	0-0	0-0	0	0	0	
Dec 11	vs. Kansas City	Р	0	1	1	0-0	0-0	0	0	0	
Dec 18	vs. Arizona*	Р	0	1	1	0-0	0-0	0	0	0	
Dec 25	at L.A. Rams	Р	0	1	1	0-0	0-0	0	0	0	
Jan 1	at Kansas City	S	0	0	0	0-0	0-0	0	0	0	
Season 1	Totals	14/1	5	8	13	1.5-13.5	0-0	0	1	0	



BARON BROWNING

OUTSIDE LINEBACKER

6-3 • 240 • 2ND YR. • OHIO STATE

BORN: Feb. 19, 1999, in Fort Worth, Texas HIGH SCHOOL: Kennedale (Texas) High School ACQUIRED: Draft #3b (105th overall), 2021 NFL YEAR: 2nd • YEAR WITH BRONCOS: 2nd

NFL GAMES PLAYED/STARTED: 27/17



BROWNING AT A GLANCE:

- A second-year outside linebacker who appeared in 27 games (17 starts) for the Broncos from 2021-22, posting 78 tackles (43 solo), 4.0 sacks (27.5 yds.) and four passes defensed.
- Recorded 110 tackles (65 solo), seven sacks (37 yds.), three pass breakups, two forced fumbles and two fumble recoveries during his four collegiate seasons (2017-20) at Ohio State.
- Earned third-team All-Big Ten honors in 2020 after posting 30 tackles (20 solo), one sack (6 yds.), two pass breakups, two forced fumbles and two fumble recoveries in seven games played.
- Posted career bests in tackles (43), sacks (5) and sack yards (25) while adding one pass breakup in 12 games played in 2019.
- Appeared in 12 games (3 starts) in 2018, tallying 23 tackles (12 solo) and one sack (6 yds.).
- Saw action in 12 games during his true freshman season in 2017, collecting 14 tackles (7 solo).
- Prepped at Kennedale (Texas) High School, where he was a two-time first-team all-state honoree and the *Associated Press* 4A Defensive Player of the Year.
- Selected by the Broncos in the third round (105th overall) of the 2021 NFL Draft.

CAREER TRANSACTIONS: Signed by Denver as a draft choice 7/23/21.



2022: Browning tallied his first sacks of his career, bringing down QB Matt Ryan for 1.5 sacks (13.5 yds.) along with five tackles (2 solo) and six QB hits vs. Ind. (10/6)... Notched a sack and an interception against QB Justin Herbert at LAC (10/17), becoming the first Bronco since OLB Von Miller in 2018 to do so... Sacked QB Tyler Huntley (6 yds.) and nabbed two unassisted tackles at Bal. (12/4)... Posted a sack with an assist by DL DeShawn Williams vs. Ari. (12/18).

2021: Browning, who was selected by Denver in the third round (105th overall) of the 2021 NFL Draft, appeared in 14 games (9 starts) during his rookie campaign, posting 57 tackles (32 solo) and two passes defensed... Made his NFL debut in Week 1 at NYG (9/12)... Recorded one special-teams tackle at Pit. (10/10)... Made first career start, recording a team-leading and eight tackles (5 solo) vs. Was. (10/31)... Added six tackles (4 solo) at Dal. (11/7)... Notched first career pass breakup and added seven tackles (5 solo) vs. LAC (11/28)... Totaled eight tackles (7 solo) at K.C. (12/5)... Led the team with a career-high 10 defensive stops (6 solo) vs. Cin. (12/19)... Had nine tackles (1 solo) at L.V. (12/26)... Registered his second career pass defensed and added five tackles (3 solo) vs. K.C. (1/8).

COLLEGE: Browning appeared in 43 games (9 starts) over his four seasons (2017-20) at Ohio State, totaling 110 tackles (65 solo), seven sacks (37 yds.), three pass breakups, two forced fumbles and two fumble recoveries... Started 6-of-7 games played in 2020, finishing his senior season with 30 tackles (20 solo), one sack (6 yds.), two pass breakups, two forced fumbles and two fumble recoveries... Earned third-team All-Big Ten honors following his senior season... Played in 12 of 14 games as a junior in 2019, recording career bests in tackles (43), sacks (5) and sack yards (25) while adding one pass breakup... Collected 23 tackles (12 solo) and one sack (6 yds.) in 12 games (3 starts) played during his sophomore season in 2018... Appeared in 12 games during his true freshman season in 2016, nabbing 14 tackles (7 solo).

<u>PERSONAL</u>: Browning attended Kennedale (Texas) High School, where he was a two-time first-team all-state honoree and the *Associated Press* Defensive Player of the Year... Named a U.S. Army All-American and a finalist for the 2016 high school Butkus Award which is given to the nation's top linebacker... Tallied 81 tackles and 10 pass breakups as a senior while leading the team an 11-4 record and the Texas 4A state semifinals for the first time in school history... Also named to the Fort Worth Star Telegram all-area team following his senior campaign... Baron Browning was born on Feb. 19, 1999 in Fort Worth, Texas.

	В	ROV	VNII	NG'S	5 RI	EGULA	R SE	ASC	N	REC	CORE			
Year Club	G	S	UT	Α	TT	S-Yds.	I-Yds.	PD	FF	FR	TD-Int.	TD-FR	S	Pts.
2021 Denver	14	9	32	25	57	0-0	0-0	2	0	0	0	0	0	0
2022 Denver	13	8	11	10	21	4.0-27.5	16	2	0	1	0	0	0	0
CADEED TOTALS	27	17	12	25	70	4 0-27 E	16	1	ń	- 4	n	ń	n	n

ADDITIONAL STATISTICS: Special-teams tackles — 2021 (1), TOTAL (1).



BROWNING'S SINGLE-GAME HIGHS

(Postseason in parentheses)

Tackles — 10, vs. Cincinnati, 12/19/21 (none). Sacks — 1.5, vs. Indianapolis, 10/6/22 (none). Sack yards — 13.5, vs. Indianapolis, 10/6/22 (none). Interceptions — 1, at L.A. Chargers, 10/17/22 (none). Pass defensed — 2, at L.A. Chargers, 10/18/22 (none).

BARON BROWNING'S 2022 GAME-BY-GAME

2022 D	ENVER (4-12)		T₽	CKLE	ES						
Date	Opponent	P/S	UT	Α	TT	S-Yds.	I-Yds.	PD	FF	FR	
Sept 12	at Seattle	Р	1	0	1	0-0	0-0	0	0	0	
Sept 18	vs. Houston*	Р	0	0	0	0-0	0-0	0	0	0	
Sept 25	vs. San Francisco*	Р	0	0	0	0-0	0-0	0	0	0	
Oct 2	at Las Vegas	Р	1	1	2	0-0	0-0	0	0	0	
Oct 6	vs. Indianapolis	Р	2	3	5	1.5-13.5	0-0	0	0	0	
Oct 17	at L.A.Chargers	S	3	0	3	1-7	16	2	0	1	
Oct 23	vs. N.Y. Jets	S	0	0	0	0-0	0-0	0	0	0	
Oct 30	at Jacksonville*					INACTIVE					
Nov 13	at Tennessee					INACTIVE					
Nov 20	vs. Las Vegas	Р	2	2	4	0-0	0-0	0	0	0	
Nov 27	at Carolina	S	0	1	1	0-0	0-0	0	0	0	
Dec 4	at Baltimore	S	1	1	2	1-6	0-0	0	0	0	
Dec 11	vs. Kansas City	S	0	1	1	0-0	0-0	0	0	0	
Dec 18	vs. Arizona*	S	0	1	1	0.5-1	0-0	0	0	0	
Dec 25	at L.A. Rams	S	1	0	0	0-0	0-0	0	0	0	
Jan 1	at Kansas City					INACTIVE					
Season 1	Totals	13/8	11	10	21	4.0-27.5	16	2	0	1	



JONATHON COOPER

OUTSIDE LINEBACKER

6-4 • 257 • 2ND YR. • OHIO STATE BORN: Jan. 8, 1998, in Gahanna, Ohio

HIGH SCHOOL: Lincoln High School, Gahanna, Ohio Acquired: Draft #7b (239th overall), 2021

NFL YEAR: 2nd • YEAR WITH BRONCOS: 2nd

NFL GAMES PLAYED/STARTED: 29/13



COOPER AT A GLANCE:

- A second-year outside linebacker who has played 29 games (13 starts) for the Broncos from 2021-22, nabbing 78 tackles (41 solo), 4.5 sacks (35 yds.) and one fumble recovery.
- Played 45 games (25 starts) at Ohio State (2016-20), collecting 75 tackles (44 solo), 10 sacks (66 vds.), two pass breakups, one forced fumble and two fumble recoveries.
- Selected as an all-Big Ten honoree on two occasions, including third-team recognition in 2020.
- Became the first player in Ohio State history to wear the "Block O" jersey which is given to the player who best represents the legacy of former Buckeye Bill Willis and exhibits selfless. player-driven leadership qualities.
- Started all eight games played in 2020, tallying 24 tackles (12 solo), 3.5 sacks (29 yds.), one pass breakup and one forced fumble.
- Limited to just four games (all starts) as a true senior in 2019 before suffering a season-ending injury and electing to redshirt.
- Opened all 13 games in 2018, posting a career-high 25 tackles (14 solo) to go along with 2.5 sacks (9 vds.) and one fumble recovery.
- Tallied 15 tackles (11 solo), two sacks (17 yds.) and one fumble recovery in 14 games played in 2017.
- Appeared in six games as a true freshman, adding six tackles (2 solo) and one sack (5 yds.).
- Prepped at Lincoln High School in Gahanna. Ohio. where he was named the state's Defensive Player of the Year while being selected to the All-USA Ohio football team as a senior.
- Selected by the Broncos in the seventh round (239th overall) of the 2021 NFL Draft.

CAREER TRANSACTIONS: Signed by Denver as a draft choice 6/15/21.



2022: Cooper made his first start of the season in the win at Jac. (10/30), tallying five tackles (1 solo)... Produced seven tackles (5 solo) along with a QB hit vs. L.V. (11/20)... Notched his first sack of the season against Ravens QB Lamar Jackson (6 yds.) along with five tackles (1 solo) at Bal. (12/4)... Picked up a sack in a second-straight game after taking down QB Patrick Mahomes while also logging two tackles (1 solo) vs. K.C. (12/11)... Tied a career high 7 tackles (3 solo) at LAR (12/25).

2021: Cooper, who was selected by the Broncos in the seventh round (239th overall) of the 2021 NFL Draft, appeared in 16 games (5 starts), totaling 37 tackles (22 solo), 2.5 sacks (22 yds.), and one fumble recovery... Made his NFL debut in Week 1 at NYG (9/12)... Collected first career tackle vs. NYJ (9/26)... Recorded five tackles (2 solo) and a career-high three quarterback hits at Cle. (10/21)... Collected first career start, tallying two assisted tackles vs. Was. (10/31)... Registered the first two sacks of his career and tallied two quarterback takedowns (20 yds.) and four tackles (3 solo) at Dal. (11/7)... Posted five tackles (4 solo) vs. Phi. (11/14)... Registered first career fumble recovery and added five solo tackles vs. Det. (12/12)... Totaled 0.5 sacks (2 yds.) and had a career-high six tackles (4 solo) vs. Cin. (12/19).

COLLEGE: Cooper served as a two-year captain and started 25-of-45 games played over his five seasons (2016-20) at Ohio State... Selected as an all-Big Ten honoree on two occasions, including third-team recognition in 2020... Became the first player in Ohio State history to wear the "Block O" jersey which is given to the player who best represents the legacy of former Buckeye Bill Willis and exhibits selfless, player-driven leadership qualities... Started all eight games played in his final collegiate campaign in 2020, compiling 24 tackles (12 solo), 3.5 sacks (29 yds.), one pass breakup and one forced fumble... Limited to just four games (all starts) during his true senior season in 2019 before suffering a season-ending injury and electing to redshirt... Opened all 13 games in 2018, compiling 25 tackles (24 solo), 2.5 sacks (9 yds.) and one fumble recovery... Tallied 15 tackles (11 solo), two sacks (17 yds.) and one fumble recovery in 14 games played in 2017... Appeared in six games as true freshman in 2016, garnering six tackles (2 solo) and one sack (5 yds.).



<u>PERSONAL:</u> Cooper attended Lincoln High School in Gahanna, Ohio, where he was named *USA Today's* Ohio Defensive Player of the Year while being selected to the All-USA Ohio football team as a senior... Selected to the *Associated Press* all-state team as a senior... Jonathon Cooper was born on Jan. 8, 1998, in Gahanna, Ohio.

	COOPER'S REGULAR SEASON RECORD														
Year Club	G	S	UT	Α	TT	S-Yds.	I-Yds.	PD	FF	FR	TD-Int.	TD-FR	S	Pts.	
2021 Denver	16	5	22	15	37	2.5-22	0-0	0	0	1	0	0	0	0	
2022 Denver	13	8	19	22	39	2-13	0-0	0	0	0	0	0	0	0	
CAREER TOTALS	29	13	41	37	78	4.5-35	0-0	0	0	- 1	0	0	0	0	

ADDITIONAL STATISTICS: Special-teams tackles — 2021(1), 2022 (4), TOTAL (5).

JONATHON COOPER'S 2022 GAME-BY-GAME

2022 D	ENVER (4-12)		T/	ACKLE	ES						
Date	Opponent	P/S	UT	Α	TT	S-Yds.	I-Yds.	PD	FF	FR	
Sept 12	at Seattle	Р	1	0	1	0-0	0-0	0	0	0	
Sept 18	vs. Houston*	Р	0	0	0	0-0	0-0	0	0	0	
Sept 25	vs. San Francisco*					INACTIVE					
Oct 2	at Las Vegas					INACTIVE					
Oct 6	vs. Indianapolis					INACTIVE					
Oct 17	at L.A. Chargers	Р	2	0	2	0-0	0-0	0	0	0	
Oct 23	vs. N.Y.Jets	Р	1	1	2	0-0	0-0	0	0	0	
Oct 30	at Jacksonville*	S	1	4	5	0-0	0-0	0	0	0	
Nov 13	at Tennessee	S	1	2	3	0-0	0-0	0	0	0	
Nov 20	vs. Las Vegas	S	5	2	7	0-0	0-0	0	0	0	
Nov 27	at Carolina	S	1	1	2	0-0	0-0	0	0	0	
Dec 4	at Baltimore	S	1	3	4	1-6	0-0	0	0	0	
Dec 11	vs. Kansas City	Р	1	1	2	1-7	0-0	0	0	0	
Dec 18	vs. Arizona*	S	0	2	2	0-0	0-0	0	0	0	
Dec 25	at L.A. Rams	S	3	4	7	0-0	0-0	0	0	0	
Jan 1	at Kansas City	S	2	2	4	0-0	0-0	0	0	0	
Season Totals		13/8	19	22	39	2-13	0-0	0	0	0	



CHRISTIAN DILAURO

6-6 • 300 • 2nd Yr. • Illinois Born: Nov 11, 1994, in Uniontown, Ohio High School: Green (Ohio) High School

Acquired: Free Agent, 2022

NFL Year: 2nd • Year with Broncos: 1st

NFL GAMES PLAYED/STARTED: 3/0



DILAURO AT A GLANCE:

- A second-year offensive tackle who appeared in three games with Tennessee (2021) and Denver (2022).
- Started 38-of-48 games he appeared in at Illinois, earning Big Ten All-Freshman team honors during his redshirt freshman season in 2014 and All-Big Ten honors in 2016.
- Attended Green (Ohio) High School, where he earned first-team All-Suburban League honors as a defensive lineman and tight end in his junior and senior seasons.
- Signed by Denver as a free agent on Oct. 24, 2022.
- Entered the NFL with Cleveland as a college free agent on May 4, 2018.

CAREER TRANSACTIONS: Signed by Cleveland as a college free agent 5/4/22; Waived by Cleveland 9/1/18; Signed by Cleveland (practice squad) 9/2/18; Released by Cleveland 9/4/18; Signed by San Francisco (practice squad) 9/26/18; Signed by San Francisco (practice squad) 9/26/18; Signed by San Francisco 8/21/19; Signed by Houston 8/25/19; Waived by Houston 8/25/19; Waived by Houston 10/1/19; Signed by Pittsburgh (practice squad) 10/15/19; Signed by Pittsburgh (active roster) 12/30/19; Waived by Pittsburgh 9/5/19; Signed by Tennessee (active roster) 5/26/19; Waived by Tennessee 8/31/19; Signed by Tennessee (practice squad) 9/1/21; Released by Tennessee 9/10/21; Signed by Tennessee (practice squad) 9/3/21; Waived by Tennessee 9/17/21; Signed by Tennessee (practice squad) 9/20/21; Signed by Tennessee 10/4/22; Waived by Tennessee 8/30/22; Signed by Tennessee (practice squad) 9/21/22; Released by Tennessee 10/4/22; Signed by Washington (practice squad) 10/5/22; Released by Denver (practice squad) 10/24/22; Signed by Denver (active roster) 12/19/22.



2021: DiLauro appeared in one game with Tennessee, playing in four special-teams snaps.

COLLEGE: DiLauro started 38-of-48 games he appeared in at Illinois, earning Big Ten All-Freshman team honors during his redshirt freshman season in 2014 and All-Big Ten honors in 2016.

PERSONAL: DiLauro attended Green (Ohio) High School, where he earned first-team All-Suburban League honors as a defensive lineman and tight end in his junior and senior seasons... Had 21 catches for 198 yards (9.4 avg.) with a touchdown along with 27 tackles, five TFLs, one interception and two passes defensed as a senior... Christian DiLauro was born on November 11, 1994, in Uniontown, Ohio.

DILAURO'S REGULAR SEASON RECORD

Year	Club	G	S
2021	Denver	1	0
2022	Denver	2	0
CADE	ED TOTAL C	2	n



CHASE EDMONDS

RUNNING BACK

19

5-9 • 201 • 5TH **Y**R. • **FORDHAM BORN:** April 13, 1996, in Harrisburg, Pa.

HIGH SCHOOL: Central Dauphin East High School, Harrisburg, Pa.

Acquired: Trade (Mia.), 2022

NFL Year: 5th • Year with Broncos: 1st

NFL Games Played/Started: 69/18

EDMONDS AT A GLANCE:

- A fifth-year running back from Fordham who has appeared in 69 games (18 starts) with Arizona (2018-21), Miami (2022) and Denver (2022), recording 392 rushes for 1,751 yards (4.5 avg.) with 11 touchdowns and 144 receptions for 1,078 yards (7.5 avg.) with six scores.
- Totaled career highs in rushes (116) and rushing yards (592) to go along with 311 receiving yards on 43 catches (7.2 avg.) in 12 games played (11 starts) with Arizona in 2021.
- Posted 448 yards on 97 carries (4.6 avg.) with one touchdown along with a career-high 402 receiving yards on 53 receptions (7.6 avg.) in 2020.
- Notched 303 yards on 60 rush attempts (5.1 avg.) with a career-high four scores and also tallied 105 receiving yards on 12 catches (8.8 avg.) in 2019.
- Finished his rookie season with 208 yards and two touchdowns on 60 carries (3.5 avg.) along with 20 catches for 103 yards (5.2 avg.).
- Finished his collegiate career as the Patriot League all-time leading rusher and fifth in FCS history with 5,862 yards and also had the most rushing touchdowns (67), total touchdowns (74) and all-purpose yards (7,374) in Patriot League history.
- Honored as a consensus All-American, first-team All-Patriot League and first-team All-ECAC as a junior during the 2016 season.
- Named a consensus All-American and Patriot League and ECAC Offensive Player of the Year in 2015.
- Recipient of the Jerry Rice Award as the top NCAA FCS rookie, CFPA National Rookie of the Year, consensus All-American and Patriot League and ECAC Rookie of the Year in 2014.
- Accumulated 2,378 total yards and 25 touchdowns, including 1,984 rushing yards, as a senior, garnering consensus first-team All-State honors and named Mid-Penn Player of the Year at Central Dauphin East.
- Acquired by the Broncos via trade (Miami) during the 2022 season.

CAREER TRANSACTIONS: Signed by Arizona as a draft choice 5/11/18; Signed with Miami as a free agent 3/16/22; Traded to Denver 11/1/22.



2022: Edmonds posted two touchdowns along with 21 yards on six carries (3.5 avg.) vs. Buf. (9/25).

2021: Edmonds posted career highs in rushes (116) and rushing yards (592) with two rushing scores along with 311 receiving yards on 43 catches (7.2 avg.)... Tallied 63 yards on 12 rush attempts (5.3 avg.) and caught four passes for 43 yards (10.8 avg.) at Ten. (9/12)... Posted a season-high 120 rushing yards on 12 carries (10.0 avg.) along with four catches for 19 yards (4.8 avg.) at LAR (10/3)... Finished with 81 rushing yards on 15 carries (5.4 avg.) vs. Hou. (10/24)... Averaged 8.8 yards per rush (54 yards, 6 carries) at Det. (12/19)... Tallied his second rushing score of the season along with 56 yards on 16 rushes (3.5 avg.) vs. Ind. (12/25)... Finished the regular-season with 53 vards on 18 carries (2.9 avg.) at Dal. (1/2).

2020: Edmonds had a career-high 402 receiving yards on 53 receptions (7.6 avg.) and 448 yards on 97 carries (4.6 avg.) with one touchdown... Tallied a 29-yard rushing touchdown along with 36 yards on three carries (12.0 avg.) at NYJ (10/11)... Finished with 58 yards on five rushes (11.6 avg.) vs. Sea. (10/25)... Carried the ball 25 times for 70 yards (2.8 avg.) vs. Mia. (11/8)... Had 56 yards on eight rush attempts (7.0 avg.) vs. Buf. (11/15).

2019: Edmonds notched 303 yards on 60 rush attempts (5.1 avg.) with a career-high four scores and also tallied 105 receiving yards on 12 catches (8.8 avg.)... Tallied 68 yards on eight rushes (8.5 avg.), including a 37-yard touchdown run, at Cin. (10/6)... Produced his first career 100-yard game, tallying career highs in rushes (27), rush yards (126) and rushing touchdowns (3) at NYG (10/20).

2018: Edmonds had 208 yards and two touchdowns on 60 carries (3.5 avg.) along with 20 catches for 103 yards during his rookie season... Had 53 yards on five carries (10.6 avg.) and scored his first two career rushing touchdowns at G.B. (12/2).

COLLEGE: Edmonds had a prolific career at Fordham University, where he finished his career as the Patriot League all-time leader in rushing yards (5,862), all-purpose yards (7,374), rushing touchdowns (67) and total touchdowns (74)... Ranked fourth in the Patriot League in rushing yards (577) and named second-team All-League despite missing four games due to injury as a senior... Named first-team All-American and All-League after posting 257 rushes for 1,799 yards and 19 touchdowns along with 25 catches for 272 yards and returned two kickoff returns for touchdowns as a junior in 2016... Led the FCS in rushing yards per game (163.5) in 2016... Named second-team Associated Press All-American along with Patriot League and ECAC Offensive Player of the Year as a sophomore in 2015 after tallying 251 rush attempts for 1,648 yards and 20 touchdowns while also catching 31 passes for 383 yards and five score... Led the league in rushing yards, rushing touchdowns, all-purpose yards per game (184.2) and points per game (12.5)... Named the 2014 Jerry Rice Award winner for NCAA FCS Rookie of the Year and also named Patriot League and ECAC Rookie of the Year as a freshman after leading the league in rushes (294), rushing yards (1,838) and touchdowns (23)... Also caught 19 passes for 121 yards and a score and returned 24 kickoffs for 514 yards his freshman season.

PERSONAL: Edmonds attended Central Dauphin East (Pa.) High School, where he was named first-team All-State and Mid-Penn Player of the Year after totaling 2,378 total yards and 25 touchdowns, including 1,984 rushing yards, as a senior... Also lettered in basketball... Chase Edmonds was born on April 13, 1996, in Harrisburg, Pa.

	EDMONDS' REGULAR SEASON RECORD																		
RUSHING									RE	CEIVIN	IG				SCORING				
Year	Club	G	S	No.	Yds.	Avg.	LG	TD	No.	Yds.	Avg.	LG	TD	TD	TDr	TDp	TDrt	2pt	Pts.
2018	Arizona	16	0	60	208	3.5	29	2	20	103	5.2	13	0	2	2	Ö	0	0	12
2019	Arizona	13	2	60	303	5.1	37t	4	12	105	8.8	31	1	5	4	1	0	0	30
2020	Arizona	16	2	97	448	4.6	32	1	53	402	7.6	30	4	5	1	4	0	0	30
2021	Arizona	12	11	116	592	5.1	54	2	43	311	7.2	36	0	2	2	0	0	0	12
2022	Mia./Den.	12	3	59	200	3.4	28	2	16	157	9.9	27	1	3	2	1	0	0	18
Caree	r Totals	69	18	392	1,751	4.5	54	11	144	,078	7.5	36	6	17	11	6	0	0	102
ADDIT	TONAL STA	TISTIC	S: Ki	ckoff ret	urns —	- 2018	3 (3 fc	or 48,	16.0 at	g., 18	LG, 0	TD)	2020	(18 f	or 417	, 23.2	? avg.,	54 L	_G, 0
TD) T	OTAL (21 fo	or 465	22 1	ava 3	1 I G 0	TD) I	Aisce.	llaneo	us Tack	iles —	- 2022	(1)	TOTAL	(1)					

EDMONDS' SINGLE-GAME HIGHS

(Postseason in parentheses)

 $\begin{array}{l} \textbf{Rushes} = 27, \text{ at N.Y. Giants, } 10/20/19 \text{ (8, at L.A. Rams, } 1/17/22). \textbf{Rushing yards} = 126, \text{ at N.Y. Giants, } 10/20/19 \text{ (28, at L.A. Rams, } 1/17/22). \textbf{Rushing touchdowns} = 3, \text{ at N.Y. Giants, } 10/20/19 \text{ (none).} \textbf{Receptions} = 8, \text{ vs. Indianapolis, } 12/25/21 \text{ (none).} \textbf{Receiving yards} = 87, \text{ vs. Seattle, } 10/25/20 \text{ (none).} \textbf{Longest reception} = 36, \text{ at Tennessee, } 9/12/21 \text{ (none).} \textbf{Receiving touchdowns} = 1, \text{ 6x, last: at Cincinnati, } 9/29/22 \text{ (none).} \textbf{Total touchdowns} = 3, \text{ at N.Y. Giants, } 10/20/19 \text{ (none).} \end{array}$

CHASE EDMONDS' 2022 GAME-BY-GAME

					(-/						
Sept 11			ING											
Date	Opponent	P/S	No.	Yds.	Avg.	LG	TD	No.	Yds.	Avg.	LG	TD	2pt.	Pts.
Sept 11	vs. New England*	S	12	25	2.1	7	0	4	40	10.0	15	0	. 0	0
Sept 18	at Baltimore*	Р	5	33	6.6	28	0	1	8	8.0	8	0	0	0
	vs. Buffalo*	S	6	21	3.5	8	2	1	6	6.0	6	0	0	12
Sept 29		Р	5	6	1.2	4	0	2	14	7.0	7t	- 1	0	6
Oct 9	at N.Y. Jets	Р	1	1	1.0	1	0	0	0	_	_	0	0	0
Oct 16	vs. Minnesota	Р		3	1.5	2	0	2	28	14.0	14	0	0	0
Oct 23			7				0	0	0	_	_	0	0	0
Oct 30	at Detroit*	Р	4	14	3.5	8	0	0	0	_	_	0	0	0
				T	RADED	TO DEN	VER FF	ROM M	IO IMAI	I NOV. 1				
	at Tennessee		2			10	0	1	0	0.0	0	0		0
Nov 20	vs. Las Vegas	Р	2	6	3.0	4	0	0	0	_	_	0	0	0
Nov 27	at Carolina					IN.	JURED	RESE	RVE					
Dec 4	at Baltimore													
Dec 11														
Dec 18	vs. Arizona					IN.	IJURED) RESE	RVE					
Dec 25	at L.A. Rams				5.2	25	0					0	0	0
Jan 1	at Kansas City	S	7	34	4.9	10	0	3	39	13.0	27	0	0	0
Season 1	Totals	12/3	59	200	3.4	28	2	16	157	9.8	27	1	0	18



CAMERON FLEMING

TACKLE

6-6 • 325 • 9TH YR. • STANFORD BORN: Sept. 3, 1992, in Fort Hood, Texas HIGH SCHOOL: Cypress Creek High School, Houston

Acquired: Unrestricted Free Agent, 2022
NFL Year: 9th • Year with Broncos: 2nd

NFL GAMES PLAYED/STARTED: 110/60 • POSTSEASON GP/GS: 11/2



FLEMING AT A GLANCE:

- A ninth-year tackle who has played 110 career regular-season games (60 starts) and 11 post-season contests (2 starts) during his career with New England (2014-17), Dallas (2018-19), N.Y. Giants (2020) and Denver (2021-22).
- Made five appearances (4 starts at RT) in his first season with Denver, totaling 285 offensive snaps.
- Started all 16 games (all at RT) with the Giants in 2020, playing a career-high 911 (89.9%) offensive snaps.
- Saw action in 28 games (6 starts) and played a combined 491 offensive plays during his two seasons with the Cowboys (2018-19).
- Played four seasons (2014-17) with the Patriots, appearing in 47 regular-season games (20 starts) and nine postseason contests (2 starts) while starting at least 12 games from 2015-17.
- Was a member of New England's Super Bowl LI-winning team in 2016.
- Logged three collegiate seasons (2011-13) at Stanford, playing 42 games while earning second team All-Pac 12 honors during his senior season in 2013.
- Selected by the Patriots in the fourth round (140th overall) of the 2014 NFL Draft.
- Signed by the Broncos as an unrestricted free agent on May 20, 2021.

<u>CAREER TRANSACTIONS</u>: Signed by New England as a draft choice 5/15/14... Waived by New England 9/6/15... Signed by New England (practice squad) 9/8/15... Signed by New England 4/10/17... Signed by Dallas 3/26/18... Signed by N.Y. Giants 3/18/20... Signed by Denver 5/20/21... Re-signed by Denver 7/27/22.



2021: Fleming made five appearances (4 starts at RT) in his first season with Denver, totaling 285 offensive snaps.

2020: Fleming started all 16 games (all at RT) with the Giants, playing a career-high 911 (89.9%) offensive snaps.

2019: Fleming played 14 games (3 starts) with the Cowboys... Blocked for an offense that ranked second in net passing yards per game (296.9) while averaging the fifth-most rushing yards (134.6) per contest.

2018: Fleming saw action in 14 games (3 starts) with Dallas... Tied his career best with 1.5 sacks allowed... Appeared in both of the Cowboys' playoff contests.

2017: Fleming played 12 regular-season games (6 starts) and three postseason contests (2 starts) with New England... Reached the Super Bowl for the second-consecutive season.

2016: Fleming saw action in all 16 regular-season games (5 starts) and three postseason contests with the Patriots... Was a member of the Patriots Super Bowl LI-winning team... Was part of a team that ranked fourth in net passing yards per game (269.3) and seventh in rushing yards per contest (117.0)... Accumulated just one penalty and allowed zero sacks in 283 offensive plays.

2015: Fleming started 7-of-12 games played with New England.

2014: Selected by the Patriots in the fourth round (140th overall) of the 2014 NFL Draft, Fleming appeared in seven games (2 starts)... Made his first career start at Minnesota (9/14).

COLLEGE: Fleming saw action in 42 games during his collegiate career at Stanford University (2011-13)... Earned All-Pac 12 second team honors during his senior season... Was part of one of the top offensive lines in the nation in 2013, ranking 11th in sacks allowed per game (1.14) and 22nd in rushing offense (207.4 ypg).

PERSONAL: Fleming attended Cypress Creek High School in Houston, where he earned three varsity letters... Was a two-time unanimous first team Texas 15-5A all-district honoree... Named to the 2009 Texas Super Team first team after anchoring an offensive line that averaged 40 points and 420 yards of total offense... Cameron Fleming was born on Sept. 3, 1992 in Fort Hood, Texas.

FLEMING'S REGULAR SEASON RECORD

Year	Club	G	S
2014	New England	7	2
2015	New England	12	7
2016	New England	16	5
2017	New England	12	6
2018	Dallas	14	3
2019	Dallas	14	3
2020	N.Y. Giants	16	16
2021	Denver	5	4
2022	Denver	14	14
CARE	ER TOTALS	110	60

ADDITIONAL STATISTICS: Miscellaneous tackles — 2015 (1), 2020 (1), 2022 (2), TOTAL (4).

FLEMING'S POSTSEASON RECORD

Year	Club	G	S
2014	New England	2	0
2015	New England	1	0
2016	New England	3	0
2017	New England	3	2
2018	Dallas	2	0
CARE	ER TOTALS	11	2



ELIJAH GARCIA

DEFENSIVE LINEMAN

6-5 • 302 • ROOKIE • RICE

BORN: March 11, 1998, in San Antonio, Texas HIGH SCHOOL: Stevens High School, San Antonio, Texas

Acquired: Free Agent, 2022

NFL YEAR: 1st • YEAR WITH BRONCOS: 1st

NFL GAMES PLAYED/STARTED: 1/0



GARCIA AT A GLANCE:

- A defensive lineman who recorded 190 tackles (76 solo), 6.5 sacks (58 yds.), 14.5 TFLs, four passes defensed, one forced fumble and one fumble recovery during his five collegiate seasons (2017-21) at Rice University.
- Earned all-conference honors after notching career-best marks in tackles (67), sacks (5), sack yards (44) and TFLs (47) in 2021.
- Posted the second-most tackles (28) along with two QB hurries in 2020.
- Prepped at Stevens (Texas) High School, where he was named second-team All-San Antonio as a senior after making 100 tackles along with six sacks and eight QB hurries.
- Signed by the L.A. Rams as a college free agent on May 4, 2022.
- Signed by the Broncos from the Rams practice squad on Dec. 7, 2022.

CAREER TRANSACTIONS: Signed by the L.A. Rams as a college free agent 5/4/22; Waived by the L.A. Rams 8/30/22; Signed by the L.A. Rams (practice squad) 8/31/22; Signed by Denver (active roster) 12/7/22.



2022: Garcia made his NFL debut in Week 17 at Kansas City (1/1).

COLLEGE: Garcia recorded 190 tackles (76 solo), 6.5 sacks (58 yds.), 14.5 TFLs, four passes defensed, one forced fumble and one fumble recovery during his five collegiate seasons (2017-21) at Rice University... Earned all-conference honors after notching career-best marks in tackles (67), sacks (5), sack yards (44) and TFLs (47) in 2021... Posted the second-most tackles (28) along with two QB hurries in 2020... Also averaged the second-highest tackles per game mark (5.8) among C-USA defensive linemen in 2020.

PERSONAL: Garcia attended Stevens (Texas) High School, where he was named second-team All-San Antonio as a senior after making 100 tackles along with six sacks and eight QB hurries... Elijah Garcia was born on March 11, 1998, in San Antonio, Texas.

GARCIA'S REGULAR SEASON RECORD														
Year Club	G	S	UT	Α	TT	S-Yds.	I-Yds.	PD	FF	FR	TD-Int.	TD-FR	S	Pts.
2022 LAR/Den.	1	0	0	0	0	0-0	0-0	0	0	0	0	0	0	0
CAREER TOTALS	1	0	0	0	0	0-0	0-0	0	0	0	0	0	0	0

ELIJAH GARCIA'S 2022 GAME-BY-GAME

(Victories asterisked) 2022 LAR (5-11) / DEN. (4-12) TACKLES Date Opponent P/S UT S-Yds. I-Yds. PD FR Sept 8 vs. Buffalo PRACTICE SQUAD Sept 18 vs. Atlanta* PRACTICE SQUAD Sept 25 at Arizona* PRACTICE SQUAD PRACTICE SQUAD Oct 3 at San Francisco Oct 9 PRACTICE SQUAD vs Dallas Oct 16 vs. Carolina* PRACTICE SQUAD Oct 30 vs. San Francisco PRACTICE SQUAD Nov 6 at Tampa Bay PRACTICE SQUAD Nov 13 vs. Arizona PRACTICE SQUAD Nov 20 at New Orleans PRACTICE SQUAD PRACTICE SQUAD Nov 27 at Kansas City Dec 4 vs. Seattle PRACTICE SQUAD SIGNED BY DENVER OFF OF L.A. RAMS PRACTICE SQUAD ON DEC. 7 Dec 11 vs. Kansas City INACTIVE Dec 18 vs. Arizona* INACTIVE Dec 25 at L.A. Rams INACTIVE Jan 1 at Kansas City 0 0 n 0-0 0-0 0 0 n 1/0 0 n-n N-N n n n Season Totals



GRAHAM GLASGOW

GUARD

6-6 • 310 • 7TH YR. • MICHIGAN BORN: Aug. 19, 1992, in Aurora, Ill.

HIGH SCHOOL: Marmion Academy, Aurora, III.

ACQUIRED: Unrestricted Free Agent, 2020

NFL YEAR: 7th • YEAR WITH BRONCOS: 3rd

NFL GAMES PLAYED/STARTED: 98/90 • POSTSEASON GP/GS: 1/0



GLASGOW AT A GLANCE:

- A seventh-year guard who has played 98 regular-season games (90 starts) and one postseason contest with Detroit (2016-19) and Denver (2020-22).
- Logged 384 offensive snaps and started all seven games he appeared in for the Broncos in 2021.
- Opened all 13 games played with Denver in 2020.
- Started 15 games (14 at RG; 1 at C) in his fourth season with Detroit in 2019.
- Was one of eight NFL interior offensive linemen to not allow a sack (Pro Football Focus, min. 700 snaps) and was called for just three penalties in 2019.
- Was a four-year starter at Michigan after beginning his collegiate career as a walk-on.
- Selected by the Lions in the third round (95th overall) of the 2016 NFL Draft.
- Signed by the Broncos as an unrestricted free agent (Detroit) on March 18, 2020.

<u>CAREER TRANSACTIONS</u>: Signed by Detroit as a draft choice 5/6/16; Signed by Denver as an unrestricted free agent 3/18/20.



2021: Glasgow started all seven games played at right guard, logging 384 offensive snaps... Missed the final nine weeks of the season after being placed on injured reserve (ankle) on Nov. 9.

2020: Glasgow, who was signed by Denver as an unrestricted free agent on March 18, appeared in 13 games with the Broncos, starting each contest at right guard... Surrendered just two sacks for the third consecutive season... Made his Broncos debut vs. Ten. (9/14).

2019: Glasgow started 14-of-15 games played at right guard and one at center for Detroit... Was one of eight NFL interior offensive linemen to not allow a sack (Pro Football Focus, min. 700 snaps).

2018: Glasgow started all 16 games played at center for Detroit.

2017: Glasgow started all 16 games played with the Lions at both left guard and center.

2016: Selected by Detroit in the third round (95th overall) of the 2016 NFL draft, Glasgow appeared in 15 games (11 starts) with the Lions as a rookie... Made his first career start vs. LAR (10/16), and began the game at left quard... Started at center in games 13-16.

<u>COLLEGE</u>: Glasgow appeared in 42 games (37 starts) during his collegiate career at the University of Michigan... Joined the team as a walk-on in 2011, earning a scholarship in the spring of 2013... Was a four-year letterman and eared Academic All-Big Ten honors in three seasons (2013-15)... Was awarded 2015 All-Big Ten honorable mention and the 2015 Hugh R. Rader Memorial Trophy, which is given to the Michigan's best lineman in his fifth-year senior season.

PERSONAL: Glasgow attended Marmion Academy in Aurora, III. where he played offensive tackle... Brother, Ryan, is a defensive tackle for the Saints... Brother, Jordan, is a linebacker for the Colts... Graham Glasgow (pronounced: GLASS-gow) was born on Aug. 19, 1992 in Aurora, III.


GLASGOW'S REGULAR SEASON RECORD

Year	Club	G	S
2016	Detroit	15	11
2017	Detroit	16	16
2018	Detroit	16	16
2019	Detroit	15	15
2020	Denver	13	13
2021	Denver	7	7
2022	Denver	16	12
CARF	ER TOTALS	QR.	an

ADDITIONAL STATISTICS: Miscellaneous tackles — 2017 (4), 2020 (3), TOTAL (7). Miscellaneous FR — 2020 (1), TOTAL (1).

		I RECORD

Year	Club	G	S
2016	Detroit	1	- 1
CARE	ER TOTALS	1	- 1



JARRETT GUARANTANO

QUARTERBACK

6-2 • 202 • R • Washington State

BORN: November 14, 1997, in Lodi, N.J.

HIGH SCHOOL: Bergen Catholic (N.J.) High School

Acquired: Free Agent, 2022

NFL YEAR: 1st • YEAR WITH BRONCOS: 1st

NFL GAMES PLAYED/STARTED: 0/0

GUARANTANO AT A GLANCE:

- A rookie quarterback who appeared in four games (2 starts) with Washington State after transferring from Tennessee.
- Completed 22-of-49 passes for 304 yards and one touchdown with Washington State in 2021.
- Started 32-of-41 games he appeared in at Tennessee, going 494-of-808 passing for 6,174 yards with 38 touchdowns and 17 interceptions while also rushing for five scores.
- · Acquired by Denver as a free agent on Dec. 6, 2022.
- Entered the NFL with Arizona as a college free agent on May 16, 2022.

CAREER TRANSACTIONS: Signed by Arizona as a college free agent 5/16/22; Waived by Arizona 8/30/22; Signed by Arizona (practice squad) 9/7/22; Released by Arizona 10/4/22; Signed by Denver (practice squad) 12/6/22; Signed by Denver (active roster) 12/20/22.



COLLEGE: Guarantano who appeared in four games (2 starts) with Washington State after transferring from Tennessee... Completed 22-of-49 passes for 304 yards and one touchdown with Washington State in 2021... Started 32-of-41 games he appeared in at Tennessee, going 494-of-808 passing for 6,174 yards with 38 touchdowns and 17 interceptions while also rushing for five scores... Left Tennessee ranked sixth in program history in passing touchdowns (38) and seventh in passing yards (6,174), completions (494) and total offense (6,122)... Appeared in seven games as a redshirt senior, going 103-of-166 for 1,112 yards and six touchdowns with four interceptions while rushing for four rushing touchdowns... Appeared in all 13 games (7 starts) in 2019, completing 152-of-257 for 2,158 yards with 16 touchdowns... Led SEC with 14.2 yards-per-completion... Started all 12 games in 2018, going 153-of-246 passing for 1,907 yards with 12 touchdowns and three interceptions... Set school record with 166 pass attempts without an interception.

PERSONAL: Guarantano attended Bergen Catholic (N.J.) High School, where he threw for 3,028 yards with 28 touchdowns along with 523 rushing yards and 12 scores on the ground... Named first-team All-County as a senior... Jarrett Guarantano (pronounced: gar-an-TAHN-o) was born on Nov. 14, 1997 in Lodi, N.J.

GUARANTANO'S REGULAR SEASON RECORD PASSING Year Club G S Att. Comp. Pct. Yds. Yds./Att. TD Int. % LG Sack/Yds. Rtg. 2022 Denver Ō 0 0 0 0 0/0 0 ň ň ň CAREER TOTALS n n n n 0/0 SCORING RUSHING Year Club Att. Yds. LG TD TD TDr TDp TDrt 2pt Pts. Avg. 2022 Denver 0 U U 0 0 n CAREER TOTALS 0 0 0 0 0 0 0 N 0

JARRETT GUARANTANO'S 2022 GAME-BY-GAME

					(Victories a	steriske	ed)						
2022 ARI. (4-12)	DEN	I. (4-12	:)	P	ASSING					RUS	HIN	3	
Opponent vs. K.C. (9/11) at L.V. (9/18)* vs. LAR (9/25) at Car. (10/2)*	P/S	Att.	Comp.	Yds.	Pct. TD INT PRACTIC PRACTIC PRACTIC PRACTIC	E SQUA E SQUA E SQUA	D D D	Rtg.	Att.	Yds.	Avg.	LG	TD
		R	ELEASE	D BY	ARIZONA FROI	I PRAC	TICE SQ	UAD ON (OCT. 4				
Weeks 5-13					NOT ON	ГЕАМ							
		SI	GNED E	BY DEI	NVER (PRACTI	CE SQU	AD) ON	DEC. 6					
vs. K.C. (12/11)					PRACTIC	E SQUA	D						
vs. Ari. (12/18)*					DID NOT	PLAY							
at LAR (12/25)					INAC	TIVE							
at K.C. (1/1)					INAC	TIVE							
Season Totals	N/N	Π	n	n	— n n		N/N		n	Π		_	Π



JONATHAN HARRIS

DEFENSIVE LINE

6-5 • 295 • 3rd Yr. • LINDENWOOD

BORN: Aug. 4, 1996, in Aurora, III.

HIGH SCHOOL: Waubonsie Valley, Aurora, Ill. Acquired: Waivers (Chicago), 2019

Acquired: Waivers (Chicago), 2019

NFL Year: 3rd • Year with Broncos: 3rd

NFL GAMES PLAYED/STARTED: 15/3



HARRIS AT A GLANCE:

- A third-year defensive lineman who played in 15 games (3 starts) with Chicago (2019) and Denver (2019, '21-22), recording 38 tackles (24 solo).
- Appeared in three games for Denver in 2021, recording 10 tackles (7 solo).
- Missed the entire 2020 campaign after being placed on the reserve/non-football injury list on Aug. 13.
- Played five games with the Bears and Broncos in 2019, posting eight tackles (4 solo).
- Totaled 183 tackles (88 solo), 22 sacks (127 yds.), one interception (7 yds.), two passes defensed, four forced fumbles and two fumble recoveries during his four seasons at Lindenwood University from 2015-18.
- Claimed by the Broncos off waivers from Chicago on Oct. 23, 2019.
- Entered the NFL as a college free agent with Chicago after spending time on the Bears' practice squad.

CAREER TRANSACTIONS: Signed by Chicago as a college free agent 5/2/19; Waived by Chicago 8/31/19; Signed by Chicago (practice squad) 9/1/19; Signed by Chicago (active roster) 9/28/19; Waived by Chicago 10/22/19; Claimed off waivers by Denver 10/23/19; Waived by Denver 9/1/21; Signed by Denver (practice squad 9/2/21; Signed by Denver (active roster) 1/3/22.



2022: Harris started his first career game in Week 3 vs. S.F. (9/25)... Totaled four tackles (2 solo) at LAR (12/25)... Collected a season-high five tackles (4 solo) at K.C. (1/1).

2021: Harris, who competed on Denver's practice squad for the first 17 weeks of the season, was promoted from the practice squad to the active roster on Jan. 3... Appeared in three games, recording 10 tackles (7 solo)... Made his season debut in Week 9 at Dal. (11/7)... Recorded a career-high eight tackles (5 solo) at LAC (1/2).

2020: Harris missed the entire 2020 season after being placed on the reserve/non-football injury list on Aug. 13.

2019: Harris, who entered the NFL with Chicago as a college free agent on May 2, played five games with Denver (3) and Chicago (2)... Finished the season with eight tackles (4 solo)... Claimed off waivers by Denver on Oct. 23... Was inactive in Games 8-13... Collected four tackles (2 solo) at K.C. (12/15)... Made three tackles (2 solo) vs. Det. (12/22)... Played vs. Oak. (12/29).

COLLEGE: Harris appeared in 43 games for Lindenwood and totaled 183 tackles, 22 sacks, four forced fumbles, one interception and one fumble recovery. He is one of four Lindenwood players (DeDe Dorsey, Brian Schaefering and Pierre Desir) to appear in an NFL regular-season game.


PERSONAL: Harris attended Waubonsie Valley High in Aurora, III., where he was recognized as an All-State performer as a senior and a two time all-conference and all-area selection... Was also an all-state discus thrower and all-sectional and all-conference thrower is discus and shot put... Jonathan Harris was born on Aug. 4. 1996 in Aurora. III.

	HARRIS' REGULAR SEASON RECORD														
Year Cl	ub	G	S	UT	Α	TT	S-Yds.	I-Yds.	PD	FF	FR	TD-Int.	TD-FR	S	Pts.
2019 Ch	ni./Den.	5	0	4	4	8	0-0	0-0	0	0	0	0	0	0	0
2020 De	enver				RE	SERVE	/NON FOOT	BALL INJU	JRY LIS	T					
2021 De	enver	3	0	7	3	10	0-0	0-0	0	0	0	0	0	0	0
2022 De	enver	7	3	13	7	20	0-0	0-0	0	0	0	0	0	0	0
CAREER	TOTALS	15	3	24	14	38	0-0	0-0	0	0	0	0	0	0	0



JONATHAN HARRIS' 2022 GAME-BY-GAME

2022 D	ENVER (4-12)		TA	CKLE	S						
Date	Opponent	P/S	UT	Α	TT	S-Yds.	I-Yds.	PD	FF	FR	
Sept 12	at Seattle				PR/	ACTICE SQU	IAD				
Sept 18	vs. Houston*				PR/	ACTICE SQU	IAD				
Sept 25	vs. San Francisco*	S	0	0	0	0-0	0-0	0	0	0	
Oct 2	at Las Vegas				PR/	ACTICE SQU	IAD				
Oct 6	vs. Indianapolis					ACTICE SQU					
Oct 17	at L.A. Chargers					ACTICE SQU					
Oct 23	vs. N.Y. Jets	PRACTICE SQUAD									
Oct 30	at Jacksonville*	PRACTICE SQUAD									
Nov 13	at Tennessee	Р	3	1	4	0-0	0-0	0	0	0	
Nov 20	vs. Las Vegas	Р	1	0	1	0-0	0-0	0	0	0	
Nov 27	at Carolina					NACTIVE					
Dec 4	at Baltimore				I	NACTIVE					
Dec 11	vs. Kansas City	Р	2	2	4	0-0	0-0	0	0	0	
Dec 18	vs. Arizona*	P 1 1 2 0-0 0-0 0 0									
Dec 25	at L.A. Rams	S	2	2	4	0-0	0-0	0	0	0	
Jan 1	at Kansas City	S	4	1	5	0-0	0-0	0	0	0	
Season Totals 7/3 13 7 20 0-0 0-0 0 0											



MATT HENNINGSEN

DEFENSIVE END

6-3 • 291 • ROOKIE • WISCONSIN

BORN: July 9, 1999, in Menomonee Falls, Wisc. HIGH SCHOOL: Menomonee Falls (Wisc.) High School

Acquired: Draft #6 (206th overall), 2022

NFL Year: 1st • Year with Broncos: 1st

NFL GAMES PLAYED/STARTED: 16/0

HENNINGSEN AT A GLANCE:

- A defensive end who has appeared in 16 games with the Broncos in 2022, totaling 19 tackles (8 solo) and one sack (7 yds.).
- Saw action in 42 career games (29 starts) in four seasons at the University of Wisconsin, recording 89 tackles (35 solo), eight sacks (70 yds.), four passes defensed and three fumble recoveries (2 TDs) during his four seasons with the Badgers.
- Named to the CoSIDA Academic All-American first team on two occasions (2020-21) and was a National Football Foundation (NFF) National Scholar-Athlete in 2021.
- Started all 13 games played in 2021, recording 31 tackles (12 solo), three sacks (23 yds.) and one pass defensed.
- Tallied two tackles (1 solo) in two games played (1 start) in 2020.
- Appeared in 14 games (5 starts) in 2019, registering 24 tackles (14 solo), four sacks (33 yds.), two passes defensed and three forced fumbles (2 TDs).
- Opened 10-of-13 games played as a redshirt freshman in 2018, garnering 32 tackles (8 solo), one sack (14 yds.) and one pass defensed.
- Became the first Wisconsin walk-on since at least 1990 to start a season opener as a freshman.
- Prepped at Menomonee Falls (Wisc.) High School, where he was named first-team all-state by the Wisconsin Football Coaches Association as both an offensive and defensive lineman.
- Selected by the Broncos in the seventh round (206th overall) of the 2022 NFL Draft.

2022: Henningsen collected his first career sack (7 yds.) and added two tackles (1 solo) at LAC (10/17).

COLLEGE: Henningsen appeared in 42 career games (29 starts) at the University of Wisconsin (2018-21), recording 89 tackles (35 solo), eight sacks (70 yds.), four passes defensed and three fumble recoveries (2 TDs) during his four seasons with the Badgers... Garnered consensus third-team All-Big Ten honors when he started all 13 games played in 2021, recording 31 tackles (12 solo), three sacks (23 yds.) and one pass defensed... Appeared in two games (1 start) and totaled two tackles (1 solo)... Named All-Big Ten honorable mention after playing 14 games (5 starts) in 2019, tallying 24 tackles (14 solo), four sacks (33 yds.), two passes defensed and three forced fumbles (2 TDs)... Became the first Wisconsin walk-on since at least 1990 to start a season opener as a freshman in 2018.

PERSONAL: Henningsen prepped at Menomonee Falls (Wisc.) High School, where he was named first-team all-state by the Wisconsin Football Coaches Association as both an offensive and defensive lineman...Named Greater Metro Conference Offensive Lineman of the Year and Defensive Lineman of the Year as a senior... Lettered in basketball and track & field... Named a high honor roll student during all four years... Majored in electrical engineering at Wisconsin... Pursuing a master's degree in electrical & computer engineering, specializing in machine learning and signal processing... Matt Henningsen was born on July 9, 1999, in Menomonee Falls. Wisc.

HENNINGSEN'S REGULAR SEASON RECORD

Year Club	G	S	UT	Α	TT	S-Yds.	I-Yds.	PD	FF	FR	TD-Int.	TD-FR	S	Pts.
2022 Denver	16	0	8	11	19	1-7	0-0	0	0	0	0	0	0	0
CAREER TOTALS	16	0	8	11	19	1-7	0-0	0	0	0	0	0	0	0



MATT HENNINGSEN'S 2022 GAME-BY-GAME

2022 D	ENVER (4-12)		T/	CKLE	ES						
Date	Opponent	P/S	UT	Α	TT	S-Yds.	I-Yds.	PD	FF	FR	
Sept 12	at Seattle	Р	0	0	0	0-0	0-0	0	0	0	
Sept 18	vs. Houston*	Р	1	0	1	0-0	0-0	0	0	0	
Sept 25	vs. San Francisco*	Р	0	0	0	0-0	0-0	0	0	0	
Oct 2	at Las Vegas	Р	0	1	1	0-0	0-0	0	0	0	
Oct 6	vs. Indianapolis	Р	0	2	2	0-0	0-0	0	0	0	
Oct 17	at L.A. Chargers	Р	1	0	1	1-7	0-0	0	0	0	
Oct 23	vs. N.Y. Jets	Р	3	0	3	0-0	0-0	0	0	0	
Oct 30	at Jacksonville*	Р	2	1	3	0-0	0-0	0	0	0	
Nov 13	at Tennessee	Р	0	1	1	0-0	0-0	0	0	0	
Nov 20	vs. Las Vegas	Р	0	3	3	0-0	0-0	0	0	0	
Nov 27	at Carolina	Р	1	1	2	0-0	0-0	0	0	0	
Dec 4	at Baltimore	Р	0	1	1	0-0	0-0	0	0	0	
Dec 11	vs. Kansas City	Р	0	0	0	0-0	0-0	0	0	0	
Dec 18	vs. Arizona*	Р	0	1	1	0-0	0-0	0	0	0	
Dec 25	at L.A. Rams	Р	0	0	0	0-0	0-0	0	0	0	
Jan 1	at Kansas City	Р	0	0	0	0-0	0-0	0	0	0	
Season 1	Totals	16/0	8	11	19	1-7	0-0	0	0	0	



KENDALL HINTON

WIDE RECEIVER

6-0 • 195 • 3RD YR. • WAKE FOREST BORN: Feb. 19, 1997, in Durham, N.C.

HIGH SCHOOL: Southern Durham High School, Durham, N.C.

Acquired: Free Agent, 2020

NFL YEAR: 3rd • YEAR WITH BRONCOS: 3rd

NFL GAMES PLAYED/STARTED: 29/6



9

HINTON AT A GLANCE:

- A third-year wide receiver who has appeared in 29 games (6 starts) with the Broncos (2020-21), totaling 39 catches for 486 yards (12.5 avg.) with one touchdown to go along with five punt returns for 61 yards (12.2 avg.).
- Totaled 15 receptions for 175 yards (11.7 avg.) with one touchdown in 16 games played (1 start) with the Broncos in 2021.
- Appeared in one regular-season contest with the Broncos in 2020, completing one pass (13 yds.) and tallying two rushes for seven yards (3.5 avg.).
- Saw action in 34 games (16 starts 11 at WR; 5 at QB) in five seasons at Wake Forest University (2015-19) as a quarterback and wide receiver.
- Began his collegiate career at quarterback, completing 133-of-253 passes (52.6%) for 1,504 yards with eight touchdowns and seven interceptions (107.4 rtg.) from 2015-18.
- Transitioned to wide receiver full time in 2019, recording 73 receptions for 1,001 yards (13.7 avg.) with four touchdowns.
- Totaled 79 receptions for 1,062 yards (13.4 avg.) with four touchdowns and rushed for 881 yards with 12 scores on the ground during his collegiate career.
- Signed by the Broncos as a college free agent on April 26, 2020.

CAREER TRANSACTIONS: Signed by Denver as a college free agent 4/26/20; Waived by Denver 9/5/20; Signed by Denver (practice squad) 11/4/20; Signed by Denver (active roster) 11/29/20; Signed by Denver (practice squad) 11/30/20; Signed by Denver 1/4/21.



2022: Hinton produced a new career high 62 yards on four catches (15.5 avg.) at Ten. (11/13)... Tallied 57 yards on three catches (19.0 avg.), including a 32-yard grab to help set up the first score of the game vs. L.V. (11/20)... Collected three punt returns for 37 yards (12.3 avg.) at K.C. (1/1).

2021: Hinton appeared in 16 games (1 start), totaling 15 receptions for 175 yards (11.7 avg.) with one touchdown... Signed to the active roster on Sept. 14 after spending the first week of the season on the team's practice squad... Made season debut at Jac. (9/19)... Registered first career touchdown on a two-yard catch and added two receptions for 25 yards (12.5 avg.) at Pit. (10/10)... Had a career-high five catches for 37 yards vs. L.V. (10/17)... Tallied one catch for a career-long 40 yards at Dal. (11/7)... Made his first career start, recording two catches for 23 yards at LAC (1/2).

2020: Hinton, who was originally signed by the Broncos as a college free agent on April 26, appeared in one regular-season contest after competing with the team in training camp and signing with the club's practice squad on Nov. 4... Completed one pass (13 yds.) and had two rushes for seven yards (3.5 avg.) vs. N.O. (11/29).

<u>COLLEGE:</u> Hinton appeared in 34 games (16 starts) in five seasons at Wake Forest University (2015-19)... Began his collegiate career as a quarterback before transitioning to wide receiver full time in 2019... Completed 133-of-253 passes (52.6%) for 1,504 yards with eight touchdowns and seven interceptions (107.4 rtg.) as a quarterback from 2015-18... Caught 79 passes for 1,062 yards with four touchdowns and rushed for 881 yards with 12 scores on the ground during his collegiate career... Started all 11 games played at wide receiver as a redshirt senior and led the team in receptions (73) and receiving yards (1,001) while adding four touchdowns... Added 12 punt returns for 91 yards (7.6 avg.) and seven kick returns for 142 yards (20.3 avg.) as a redshirt senior in 2019.

PERSONAL: Hinton attended Durham Southern High School in Durham, N.C.... Named 3-A Big Eight Conference Player of the Year at quarterback during his junior and senior campaigns... Kendall Hinton was born on Feb. 19, 1997 in Durham, N.C.

HINTON'S REGULAR SEASON RECORD

	RECEIVING									SCORING				
Year Club	G	S	No.	Yds.	Avg.	LG	TD	TD	TDr	TDp	TDrt	2pt	Pts.	
2020 Denver	1	0	0	0	_	_	0	0	0	Ö	0	0	0	
2021 Denver	16	1	15	175	11.7	40	1	1	1	0	0	0	6	
2022 Denver	12	5	24	311	13.0	35	0	0	0	0	0	0	0	
CARFER TOTALS	29	6	39	486	12.5	40	1	1	- 1	Π	Π	Π	6	

ADDITIONAL STATISTICS: Punt returns — 2021 (2 for 24, 12.0 avg., 15 LG, 0 TD), 2022 (3 for 37, 12.3 avg., 17 LG, 0 TD), TOTAL (2 for 24, 12.0 avg., 15 LG, 0 TD). Rushes — 2020 (2 for 7 yds, 3.5 avg., 5 LG), 2022 (1 for 13, 13.0 avg., 13 LG), TOTAL (3 for 20 yds, 6.7 avg., 13 LG). Completed one pass for 13 yards vs. N.O. (11/29). Completed one pass for one yard at LAC (1/2).

HINTON'S SINGLE GAME HIGHS

(Postseason in parentheses)

 $\begin{array}{l} \textbf{Receptions} - 5, 3x, \text{ last: vs. Kansas City, } 12/11/22 \text{ (none).} & \textbf{Receiving yards} - 62, \text{ at Tennessee, } 11/13/22 \text{ (none).} & \textbf{Longest reception} - 40, \text{ at Dallas, } 11/7/21 \text{ (none).} & \textbf{Receiving touchdowns} - 1, \text{ at Pittsburgh, } 10/10/21 \text{ (none).} \\ \end{array}$

KENDALL HINTON'S 2022 GAME-BY-GAME

2022 DE	ENVER (4-12)			REC	EIVIN	IG		SCOR	ING	
Date	Opponent	P/S	No.	Yds.		LG	TD	2pt.	Pts.	
Sept 12	at Seattle			P	RACTIC	E SQL	JAD			
Sept 18	vs. Houston*	S	1	20	20.0	20	0	0	0	
Sept 25	vs. San Francisco*	S S	1	27	27.0	27	0	0	0	
Oct 2	at Las Vegas	Р	2	39	19.5	35	0	0	0	
Oct 6	vs. Indianapolis			Р	RACTIC	E SQL	JAD			
	·	SIGN	ED FROM	VI PRAC	CTICE S	QUAD	TO AC	CTIVE ROSTE	R ON OC	Г. 10
Oct 17	at L.A. Chargers	Р	1	8	8.0	8	0	0	0	
Oct 23	vs. N.Y. Jets	Р	1	14	14.0	14	0	0	0	
Oct 30	at Jacksonville*	Р	0	0	_	_	0	0	0	
Nov 13	at Tennessee	Р	4	62	15.5	35	0	0	0	
Nov 20	vs. Las Vegas	Р	3	57	19.0	32	0	0	0	
Nov 27	at Carolina	Р	5	35	7.1	14	0	0	0	
Dec 4	at Baltimore	Р	1	11	11.0	11	0	0	0	
Dec 11	vs. Kansas City	S	5	38	7.6	17	0	0	0	
Dec 18	vs. Arizona*			11	VACTIVI	Ξ				
Dec 25	at L.A. Rams	INACTIVE								
Jan 1	at Kansas City	Р	0	0	_	_	0	0	0	
Season To	otals	12/5	24	311	13.0	35	0	0	0	



KAREEM JACKSON

SAFETY



Hіgh School: Westside High School, Macon, Ga.

Acquired: Unrestricted Free Agent (Houston), 2019
NFL YEAR: 13th • YEAR WITH BRONCOS: 4th

NFL GAMES PLAYED/STARTED: 192/184 • POSTSEASON GP/GS: 8/8

JACKSON AT A GLANCE:

- A 13th-year defensive back who has started 184-of-192 regular-season games and eight postseason contests during his NFL career with Houston (2010-18) and Denver (2019-22).
- Totaled 894 tackles (694 solo), three sacks (17 yds.), 20 interceptions (384 yds., 3 TDs), 107 passes defensed, six forced fumbles and six fumble recoveries during his career.
- One-of-two active defensive backs (Devin McCourty, N.E.) with career totals of at least 800 tackles, 20 INTs and 100 passes defensed.
- Recorded a team-leading 88 tackles (62 solo) and added one sack, one interception (7 yds.) and two passes defensed in 15 games played (all starts) in 2021.
- Started all 16 games with the Broncos in 2020, finishing the year with a career-high 89 tackles (67 solo), one interception (13 yds.), four passes defensed and two fumble recoveries while playing a career-best 1,083 defensive snaps.
- Started all 13 games played during his first year with Denver in 2019, totaling 71 tackles (48 solo), two interceptions (28 yds.), 10 passes defensed, one forced fumble and a fumble returned for a touchdown.
- Chosen as the AFC Defensive Player of the Week (Week 14, at Hou., 12/8/19) after recording 11 tackles (6 solo), one interception (4 yds.), three passes defensed and a fumble returned 70 yards for a touchdown against his former team.
- Recorded 589 tackles (489 solo), two sacks (17 yds.), 16 interceptions (336 yds.), three
 interceptions returned for a touchdown, 88 passes defensed, five forced fumbles and three
 fumble recoveries during his nine years in Houston.
- Added 33 tackles (24 solo) and four passes defensed in eight postseason games with the Texans.
- Finished his Texans career ranked second in franchise history in interceptions (16) and passes defensed (88).
- Started all 16 games (12 at CB; 4 at S) for the Texans in 2018, tying for third in the NFL with a career-high-tying 17 passes defensed in addition to posting 87 tackles (70 solo).
- Opened 40-of-41 games played at the University of Alabama, registering 159 tackles (106 solo), five interceptions (164 yds.), 34 passes defensed, one fumble recovery and one forced fumble.
- Joined the Broncos as an unrestricted free agent (Houston) on March 13, 2019.
- Selected by Houston in the first round (20th overall) of the 2010 NFL Draft.

CAREER TRANSACTIONS: Signed by Houston as a draft choice 7/30/10; Signed by Denver as an unrestricted free agent 3/13/19; Signed by Denver 3/23/21.



2022: Jackson helped ice the game vs. S.F. (9/25), recovering a fumble in the dying moments while also tallying six tackles (2 solo) and a pass defensed in the game... Produced eight tackles (6 solo) in the win at Jac. (10/30)... Notched five tackles (4 solo) and a pass defensed at Ten. (11/13)... Made six tackles (3 solo) at Bal. (12/4)... Produced his eighth career game with double-digit tackles after finishing with 10 tackles (7 solo), including a TFL, vs. K.C. (12/11)... Made five tackles (4 solo) vs. Ari. (12/18)... Tied the team-high with seven tackles (6 solo) at K.C. (1/1).

2021: Jackson appeared in 15 games (all starts), totaling a team-high 88 tackles (62 solo), one sack, one interception and two passes defensed... Missed the final game of the season and was placed on injured reserve (back) on Jan. 5... Collected the 20th interception of his career (7 yds.) and led the team with six tackles (4 solo) at Jac. (9/19)... Recorded seventh career game with 10 or more tackles, posting a season-high 11 defensive stops (9 solo) vs. Bal. (10/3)... Posted first sack of the season (third of career) and added six tackles (4 solo) vs. L.V. (10/17)... Led the team in tackles and posted nine defensive stops (6 solo) at Cle. (10/21)... Collected seven tackles (6 solo) vs. Was. (10/31)... Notched a team-leading nine tackles (7 solo) at Dal. (11/7)... Posted seven tackles (5 solo) vs. Phi. (11/14)... Tallied five tackles (3 solo) and one pass defensed

vs. Det. (12/12)... Registered eight tackles (7 solo) at LAC (1/2).

2020: Jackson concluded his second season with the Broncos totaling a career-high 89 tackles (67 solo), one interception (13 yds.), four passes defensed and two fumble recoveries... Played a career-high 1,083 defensive snaps... Posted six tackles (5 solo) and a pass defensed in the season opener vs. Ten. (9/14)... Made four tackles (3 solo) and recovered a fumble at Pit. (9/20)... Totaled six tackles in three consecutive games (vs. T.B., 9/27; at NYJ, 10/1; at N.E., 10/18)... Registered his first double-digit tackle game of the season (fifth of his career) and notched a career-high 12 defensive stops (8 solo) vs. LAC (11/1)... Posted 10 tackles (8 solo) and one pass defensed at K.C. (12/6) for his second double-digit tackle game of the season and the sixth of his career... Tied for the team lead in tackles and had seven solo tackles at Car. (12/13)... Notched nine tackles (7 solo) vs. Buf. (12/19)... Tallied his first interception of the season (13 yds.) and the 19th of his career, posted his second fumble recovery of the season (fifth of his career) and had one pass defensed in the season finale vs. L.V. (1/3).

2019: Jackson started all 13 games played with Denver, totaling 71 tackles (48 solo), two interceptions (28 yds.), 10 passes defensed, one forced fumble and one fumble returned for a touchdown... Registered seven tackles (5 solo) and two passes defensed at Oak. (9/9)... Tallied 10 tackles (8 solo) and one forced fumble at the goal line at LAC (10/6)... Recorded one interception (24 yds.) and one solo tackle vs. Ten. (10/13)... Totaled six tackles (5 solo) at Ind. (10/27)... Totaled seven tackles (4 solo) at Buf. (11/24)... Notched six tackles (5 solo) vs. LAC (12/1)... Chosen as the AFC Defensive Player of the Week after recording 11 tackles (6 solo), one interception (4 yds.), three passes defensed and a fumble returned for 70 yards and a touchdown at Hou. (12/8)... Was placed on the reserve/suspended list on Dec. 17 and missed the final two games of the season.

2018: Jackson started all 16 games for Houston for the second time in his career, finishing with 87 tackles (70 solo) and a career-high-tying 17 passes defensed... Added one sack (13 yds.), two forced fumbles and one fumble recovery on the season... Opened 12 games at cornerback and four games at safety... Recorded a team-high eight solo tackles and a career-best two forced fumbles at N.E. (9/9)... Tied for the team lead with nine total tackles (eight solo), and had one sack (13 yds.) and one pass defensed at Was. (11/18)... Finished with 11 total tackles (nine solo) and two passes defensed vs. Ind. (12/9)... Contributed four tackles (3 solo) in Houston's AFC Wild Card Game vs. Ind. (1/5).

2017: Jackson played all 16 games (14 starts) for Houston, tallying 73 tackles (54 solo), 10 passes defensed, one forced fumble, one interception (2 yds.) and one sack (4 yds.)... Ranked fifth among NFL cornerbacks in total tackles and was tied for fifth in tackles for loss (4)... Had nine games with five or more tackles, which tied for the third-most among all cornerbacks... Led the team with seven tackles, recorded his first career sack (4 yds.) and had one forced fumble at Cin. (9/14)... Made his 100th career start vs. Ind. (11/5).

2016: Jackson started 13-of-14 regular-season games played and two postseason contests as Houston won their second consecutive AFC South title... Totaled 62 tackles (51 solo), one interception (42 yds., TD) and four passes defensed... Contributed eight tackles (4 solo) in two postseason games... Intercepted Blake Bortles and returned it 42 yards for his third career touchdown at Jac. (11/13)... Made four tackles (1 solo) in Houston's AFC Wild Card victory vs. Oak. (1/7)... Notched four tackles (3 solo) in Houston's AFC Divisional Playoff Game at N.E. (1/14).

2015: Jackson appeared in 12 games (10 starts) while opening one postseason game as Houston won it's first AFC South title in three seasons... Posted 58 tackles (52 solo), two interceptions (77 yds., 1 TD), six passes defensed, one forced fumble and one fumble recovery... Missed Games 7-11 with an ankle injury... Intercepted Drew Brees and returned it 50 yards vs. N.O. (11/29)... Forced a fumble that led to a touchdown at Ten. (12/27)... Returned an interception 27 yards for his second career touchdown vs. Jac. (1/3)... Registered a postseason-best seven tackles (6 solo) and added a pass defensed in Houston's AFC Wild Card Game vs. K C. (1/9)

2014: Jackson started all 13 games played and ended the season with 57 tackles (48 solo), three interceptions (97 yds.) and nine passes defensed... Intercepted a pass and returned it for a career-long 65 yards at Oak. (9/14)... Posted nine tackles at Dal. (10/5)... Picked off Joe Flacco twice (32 yds.) for his first career multi-interception game vs. Bal. (12/21).

2013: Jackson started all 14 games played, notching 56 tackles (51 solo), nine passes defensed and one fumble recovery... Made five or more tackles in four games while posting multiple passes defensed vs. Ten. (9/15) and vs. Den. (12/22).

2012: Jackson played all 16 games (15 starts) and opened both postseason contests as Houston captured the AFC South crown for the second consecutive season... Tallied career highs in interceptions (4) and passes defensed (17)... Added 53 tackles (47 solo) while notching multiple passes defensed in six games... Produced six tackles (4 solo) and two passes defensed in two postseason contests... Picked off Ryan Tannehill and made five tackles (4 solo) vs. Mia. (9/9).... Registered his first career pick-six (63 yds.) vs. Ten. (9/30)... Sealed a Texans victory with a fourth-quarter interception vs. NYJ (10/8)... Made four total tackles (two solo) in Houston's AFC Divisional Playoff Game at N.E. (1/13).

2011: Jackson started 13-of-15 regular-season games played and two postseason contests as the Texans won the AFC South Division and made the playoffs for the first time in franchise history... Finished the season with 40 tackles (35 solo), one interception, six passes defensed and one forced fumble... Contributed eight tackles (7 solo) and one pass defensed in two postseason games... Tied for the team lead with eight tackles (7 solo) at N.O. (9/25)... Made four tackles (3 solo) in his postseason debut in the Texans' AFC Wild Card

Game vs. Cin. (1/7)... Registered four solo tackles and one pass defensed in Houston's AFC Divisional Playoff Game at Bal. (1/15).

2010: Selected by Houston in the first round (20th overall) of the 2010 NFL Draft, Jackson started all 16 games as a rookie... Ended his initial NFL campaign with 70 tackles (57 solo), two interceptions (23 yds.) and 10 passes defensed... Recorded his first career interception (23 yds.) vs. NYG (10/10)... Picked off Philip Rivers and made six tackles (5 solo) vs. S.D. (11/7)... Forced his first career fumble at Den. (12/26).

COLLEGE: Jackson opened 40-of-41 games played at the University of Alabama (2006-09), registering 159 tackles (106 solo), five interceptions (164 yds.), 34 passes defensed, one fumble recovery and one forced fumble... Added a pair of blocked kicks... Started all 14 games on Alabama's 2009 BCS Championship team, contributing 49 tackles, one interception and 14 passes defensed.

PERSONAL: Jackson attended Westside High School in Macon, Ga., and compiled 1,436 rushing yards with 20 touchdowns and nine receptions for 256 yards with two scores as a senior.. Concluded a three-year varsity career with 3,447 rushing yards and 46 touchdowns... Kareem Jackson was born on April 10, 1988 in Macon, Ga.

JACKSON'S REGULAR SEASON RECORD														
Year Club	G	S	UT	Α	TT	S-Yds.	I-Yds.	PD	FF	FR	TD-Int.	TD-FR	S	Pts.
2010 Houston	16	16	57	13	70	0-0	2-23	10	0	0	0	0	0	0
2011 Houston	15	13	35	5	40	0-0	1-0	6	1	0	0	0	0	0
2012 Houston	16	15	47	6	53	0-0	4-71	17	0	0	1	0	0	6
2013 Houston	14	14	51	5	56	0-0	0-0	9	0	1	0	0	0	0
2014 Houston	13	13	48	9	57	0-0	3-97	9	0	0	0	0	0	0
2015 Houston	12	10	52	6	58	0-0	2-77	6	1	1	1	0	0	6
2016 Houston	14	13	51	11	62	0-0	1-42	4	0	0	1	0	0	6
2017 Houston	16	14	54	19	73	1-4	1-2	10	1	0	0	0	0	0
2018 Houston	16	16	70	17	87	1-13	2-24	17	2	1	0	0	0	0
2019 Denver	13	13	48	23	71	0-0	2-28	10	1	0	0	1	0	6
2020 Denver	16	16	67	22	89	0-0	1-13	4	0	2	0	0	0	0
2021 Denver	15	15	62	26	88	1-0	1-7	2	0	0	0	0	0	0
2022 Denver	16	16	52	38	90	0-0	0-0	3	0	1	0	0	0	0
CAREER TOTALS	192	184	694	200	894	3-17	20-384	107	6	6	3	1	0	24

ADDITIONAL STATISTICS: Special-teams tackles — 2011 (2), TOTAL (2).

Ougstarbook

JACKSON'S POSTSEASON RECORD														
Year Club	G	S	UT	Α	TT	S-Yds.	I-Yds.	PD	FF	FR	TD-Int.	TD-FR	S	Pts.
2011 Houston	2	2	7	1	8	0-0	0-0	1	0	0	0	0	0	0
2012 Houston	2	2	4	2	6	0-0	0-0	2	0	0	0	0	0	0
2015 Houston	1	1	6	1	7	0-0	0-0	1	0	0	0	0	0	0
2016 Houston	2	2	4	4	8	0-0	0-0	0	0	0	0	0	0	0
2018 Houston	1	1	3	1	4	0-0	0-0	0	0	0	0	0	0	0
CAREER TOTALS	8	8	24	9	33	0-0	0-0	4	0	Ó	O	Ó	O	0

JACKSON'S SINGLE-GAME HIGHS

(Postseason in parentheses)

Tackles — 12, vs. L.A. Chargers, 11/1/20 (7, vs. Kansas City, 1/9/16). Interceptions — 2, vs. Baltimore, 12/21/14 (none). Interception return yards — 65, at Oakland, 9/14/14 (none). Passes defensed — 3, twice, last vs. Jacksonville, 12/30/18 (2, vs. Cincinnati, 1/5/13). Sacks — 1, 3x, last: vs. Las Vegas, 10/17/21 (none). Sack yards — 13, at Washington, 11/18/18 (none). Forced fumbles — 2, at New England, 9/9/18 (none). Fumble recoveries — 1, 6x, last vs. San Francisco, 9/25/22 (none).

JACKSON'S INTERCEPTIONS BY QUARTERBACK (20)


Intercentione

Quarternack interceptions	Quarternack interceptions
Joe Flacco	Mark Sanchez1
Blake Bortles2	Matt Hasselbeck1
Derek Carr2	Deshaun Watson1
Ryan Tannehill2	Jay Cutler1
Eli Manning1	Nathan Peterman1
Philip Rivers 1	Drew Brees1
Matt Ryan 1	
Dak Prescott 1	Trevor Lawrence1



KAREEM JACKSON'S 2022 GAME-BY-GAME

2022 D	ENVER (4-12)		T₽	CKLE	ES						
Date	Opponent	P/S	UT	Α	TT	S-Yds.	I-Yds.	PD	FF	FR	
Sept 12	at Seattle	S	2	1	3	0-0	0-0	0	0	0	
Sept 18	vs. Houston*	S	3	3	6	0-0	0-0	0	0	0	
Sept 25	vs. San Francisco*	S	2	4	6	0-0	0-0	1	0	1	
Oct 2	at Las Vegas	S	5	2	7	0-0	0-0	0	0	0	
Oct 6	vs. Indianapolis	S	3	4	7	0-0	0-0	0	0	0	
Oct 17	at L.A. Chargers	S	3	5	8	0-0	0-0	1	0	0	
Oct 23	vs. N.Y. Jets	S	1	1	2	0-0	0-0	0	0	0	
Oct 30	at Jacksonville*	S	6	2	8	0-0	0-0	0	0	0	
Nov 13	at Tennessee	S	4	1	5	0-0	0-0	1	0	0	
Nov 20	vs. Las Vegas	S	1	1	2	0-0	0-0	0	0	0	
Nov 27	at Carolina	S	1	4	5	0-0	0-0	0	0	0	
Dec 4	at Baltimore	S	3	3	6	0-0	0-0	0	0	0	
Dec 11	vs. Kansas City	S	7	3	10	0-0	0-0	0	0	0	
Dec 18	vs. Arizona*	S	4	1	5	0-0	0-0	0	0	0	
Dec 25	at L.A. Rams	S	1	2	3	0-0	0-0	0	0	0	
Jan 1	at Kansas City	S	6	1	7	0-0	0-0	0	0	0	
Season 1	Totals	16/16	52	38	90	0-0	0-0	3	0	1	



LAMAR JACKSON

CORNERBACK

6-2 • 208 • 3rd Yr. • Nebraska

BORN: April 13, 1998, in Elk Grove, Calif. HIGH SCHOOL: Franklin (Calif.) High School

Acquired: Free Agent, 2022

NFL YEAR: 3rd • YEAR WITH BRONCOS: 1st

NFL GAMES PLAYED/STARTED: 21/6

JACKSON AT A GLANCE:

- A cornerback who has appeared in 21 games (6 starts) with the N.Y. Jets (2020-21), Chicago (2022) and Denver (2022), posting 30 tackles (29 solo) and four passes defensed.
- Totaled 27 tackles (26 solo) and two passes defensed during his rookie season with the Jets in 2020.
- Appeared in 49 games at Nebraska, totaling 123 tackles (92 solo), five interceptions (12 yds.),
 27 passes defensed, 2 sacks (15 yds.), six TFLs, three forced fumbles and one fumble recovery.
- Prepped at Franklin (Calif.) High School, where he was named first-team all-state by USA Today after totaling 28 tackles and a pass defensed as a senior.
- Also played quarterback at Franklin, totaling 544 yards with four touchdowns while also rushing for 664 yards and nine scores as a senior and threw for 1,428 yards and 17 touchdowns, while running for 565 yards and five touchdowns as a sophomore
- Signed by the N.Y. Jets as a college free agent on May 6, 2020.
- Signed by Denver as a free agent on Nov. 29, 2022.

CAREER TRANSACTIONS: Signed by the N.Y. Jets as a college free agent 5/6/20; Waived by the N.Y. Jets 9/5/20; Signed by the N.Y. Jets (practice squad) 9/6/20; Signed by the N.Y. Jets (active roster) 10/13/20; Waived by the N.Y. Jets 8/30/21; Signed by the N.Y. Jets (practice squad) 9/1/21; Released by the N.Y. Jets 1/17/22; Signed by Chicago 1/19/22; Waived by Chicago 11/26/22; Signed by Denver (practice squad) 11/29/22; Signed by Denver (active roster) 12/31/22.



2022: Jackson set a career-high two passes defensed along with three solo tackles at K.C. (1/1).

2021: Jackson appeared in one game, playing in five special teams snaps.

2020: Jackson totaled 27 tackles (26 solo) and two passes defensed during his rookie season with the Jets... Had two tackles and a pass defensed in his NFL debut vs. Den. (10/1)... Made a career-high six solo tackles vs. Ari. (10/11)...Tallied five solo tackles vs. Mia. (11/29)...Had five solo tackles and a pass defensed at N.E. (1/3).

COLLEGE: Jackson appeared in 49 games at Nebraska, totaling 123 tackles (92 solo), five interceptions (12 yds.), 27 passes defensed, 2 sacks (15 yds.), six TFLs, three forced fumbles and one fumble recovery... Named second-team All-Big Ten as a senior after totaling 40 tackles (30 solo), three interceptions (12 yds.), 1 sack (4 yds.), 15 passes defensed, 3.5 TFLs, two forced fumbles and one fumble recovery... Notched 28 tackles (21 solo), two interceptions, nine passes defensed and a forced fumble in 2018 as a junior... Made 38 tackles (27 solo) and three passes defensed in 2017.

PERSONAL: Jackson played defensive back and quarterback at Franklin (Calif.) High School, totaling 544 yards with four touchdowns while also rushing for 664 yards and nine scores as a senior... Also made first-team all-state by *USA Today* after making 28 tackles and a pass defensed as a senior... As a sophomore, threw for 1,428 yards and 17 touchdowns, while running for 565 yards and five touchdowns... Lamar Jackson was born on April 13, 1998, in Elk Grove, Calif.

	JACKSON'S REGULAR SEASON RECORD													
Year Club	G	S	UT	Α	TT	S-Yds.	I-Yds.	PD	FF	FR	TD-Int.	TD-FR	S	Pts.
2020 N.Y. Jets	13	6	26	1	27	0-0	0-0	2	0	0	0	0	0	0
2021 N.Y. Jets	1	0	0	0	0	0-0	0-0	0	0	0	0	0	0	0
2022 Chi./Den.	7	0	3	0	3	0-0	0-0	2	0	0	0	0	0	0
CAREER TOTALS	21	6	29	1	30	0-0	0-0	4	Ó	Ó	Ó	Ó	Ó	Ó



LAMAR JACKSON'S 2022 GAME-BY-GAME

2022 CHI. (3-13) / DEN. (4-12) TACKLES											
Date	Opponent	P/S	UT	Α	TT	S-Yds.	I-Yds.	PD	FF	FR	
Sept 11	vs. San Francisco*	Р	0	0	0	0-0	0-0	0	0	0	
Sept 18	at Green Bay					INACTIVE					
Sept 25	vs. Houston*	Р	0	0	0	0-0	0-0	0	0	0	
Oct 2	at N.Y. Giants	Р	0	0	0	0-0	0-0	0	0	0	
Oct 9	at Minnesota	Р	0	0	0	0-0	0-0	0	0	0	
Oct 13	vs. Washington					INACTIVE					
Oct 24	at New England*					INACTIVE					
Oct 30	at Dallas					INACTIVE					
Nov 6	vs. Miami					INACTIVE					
Nov 13	vs. Detroit	Р	0	0	0	0-0	0-0	0	0	0	
Nov 20	at Atlanta					INACTIVE					
		WAIVED B	Y CHICAG	O ON NOV		SIGNED BY I		RACTICE	SQUAD) ON NOV.	29
Dec 4	at Baltimore					RACTICE SQL					
Dec 11	vs. Kansas City					RACTICE SQL					
Dec 18	vs. Arizona*	_	_	_		RACTICE SQL		_	_	_	
Dec 25	at L.A. Rams	P	0	0	0	0-0	0-0	0	0	0	
Jan 1	at Kansas City	Р	3	0	3	0-0	0-0	2	0	0	
Season 1	Totals	7/0	3	0	3	0-0	0-0	2	0	0	



JERRY JEUDY

WIDE RECEIVER

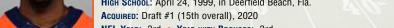
6-1 • 193 • 3rd Yr. • ALABAMA

BORN: April 24, 1999, in Deerfield Beach, Fla.

HIGH SCHOOL: April 24, 1999, in Deerfield Beach, Fla.

NFL YEAR: 3rd • YEAR WITH BRONCOS: 3rd

NFL GAMES PLAYED/STARTED: 40/32



JEUDY AT A GLANCE:

- A third-year wide receiver who has appeared in 40 games (32 starts) with the Broncos (2020-22), posting 152 receptions for 2,141 yards (14.1 avg.) with nine touchdowns during his career.
- Appeared in 10 games (5 starts) in 2021, totaling 38 receptions for 467 yards (12.3 avg.).
- Started 14-of-16 games with the Broncos in 2020, finishing with 52 catches for 856 yards (16.5) avg.) with three touchdowns and two 100-yard receiving contests.
- Ranked fifth among first-year pass catchers with 856 receiving yards in 2020 and concluded his initial campaign with the second-most receptions (52) and receiving yards (856) in a single-season by a Broncos rookie (Eddie Royal, 2008).
- Appeared in 42 games (27 starts) at the University of Alabama, totaling 159 receptions for 2,742 yards (17.2 avg.) with 26 touchdowns during his collegiate career (2017-19).
- Chosen as the 2018 Biletnikoff Award (nation's top WR) recipient following his sophomore season after posting 68 receptions for 1,315 yards (19.3 avg.) with 14 touchdowns.
- Attended Deerfield Beach (Fla.) High School, where he recorded 76 receptions for 1.054 vards and 15 touchdowns as a senior.
- Selected by the Broncos in the first round (15th overall) of the 2020 NFL Draft.

CAREER TRANSACTIONS: Signed by Denver as a draft choice 7/23/20.



2022: Jeudy posted his third career 100-yard receiving game after catching four passes for 102 yards, including a 67-yard touchdown pass from QB Russell Wilson, at Sea. (9/12)... Čaught his second touchdown pass of the season from Wilson in the dying minutes of the first half along with a team-high 53 yards on four catches (13.3 avg.) at L.V. (10/2)... Led the team in receptions (3) and receiving yards (54) at LAC (10/17)... Tallied a team-high 96 yards on seven receptions vs. NYJ (10/23)... Had a game-high six receptions for 63 yards (10.5 avg.), including grabbing a pitch from QB Russell Wilson and ran it six yards for the score, at Jac. (10/30)... Netted 65 yards on four catches (16.3 avg.), including a game-high 40-yard connection between him and Wilson, at Bal. (12/4)... Became the first Bronco since former Broncos WR Demaryius Thomas in 2014 (vs. Mia., 11/23/14) to post three receiving touchdowns in a single game after pulling in three scores on eight receptions along with 73 yards (9.1 avg.) vs. K.C. (12/11)... Tallied a team-high 76 yards on seven receptions vs. Ari. (12/18)... Produced his fourth career 100-yard game and became the fourth-fastest Bronco to reach 2,000 career receiving yards (39 games) after tallying 117 yards on six catches (19.5 avg.) at LAR (12/25).

2021: Jeudy appeared in 10 games (5 starts), totaling 38 receptions for 467 yards (12.3 avg.)... Tied for the team lead in catches and yards, posting six receptions for 72 yards (12.0 avg.) at NYG (9/12) before leaving the game with a lower leg injury... Missed Weeks 2-7 after being placed on injured reserve on Sept. 14 with an ankle injury... Returned from injury, posting four receptions for 39 yards (9.8 avg.) vs. Was. (10/31)... Surpassed 1,000 receiving yards for his career, tallying a team-leading six catches for 69 yards (11.5 avg.) at Dal. (11/7)... Led the team in catches, posting six receptions for 48 yards (8.0 avg.) vs. Phi. (11/14)... Registered a season high 77 yards on four receptions (19.3 avg.) at K.C. (12/5)... Recorded three receptions for 60 yards (20.0 avg), including a season-long 40-yard catch, at L.V. (12/26).

2020: Selected in the first round (15th overall) of the 2020 NFL Draft, Jeudy started 14-of-16 games played during his rookie season and finished the campaign with 52 catches for 856 yards (16.5 avg.) with three touchdowns and two 100-yard receiving games... Collected the second-most receptions (52) and receiving yards (856) ever by a Broncos rookie, and his 856 yards ranked fifth behind all first-year pass catchers in 2020... Totaled 56 yards on four receptions (14.0 avg.) in his NFL debut vs. Ten. (9/14)... Made his first career start at Pit. (9/20) and posted 62 yards on four receptions (15.5 avg.)... Hauled in five receptions and was tied for the team lead in catches vs. Tampa Bay (9/27)... Collected first career touchdown on a 48-yard catch and score at NYJ (10/1)... Notched four receptions for 73 yards (18.3 avg.) vs. LAC (11/10... Collected first 100-yard receiving game of his career, tallied his second career touchdown, led the team in receptions and receiving yards and set a career-highs in catches (7) at Atl. (11/8)... His 125 receiving yards against the

JEUDY STANDS OUT DURING ROOKIE SEASON

NFL ROOKIE RECEIVING YARDS LEADERS, 2020

Player (Tm.)	Rec.	Yds.	Avg.	TDs
 Justin Jefferson (Min.) 	88	1,400	15.9	7
2. CeeDee Lamb (Dal.)	74	935	12.6	5
3. Tee Higgins (Cin.)	67	908	13.6	6
4. Chase Claypool (Pit.)	62	873	14.1	9
5. Jerry Jeudy	52	856	16.5	3

MOST REC. YARDS BY A BRONCOS ROOKIE. SINGLE SEASON

	Player	Year	Rec.	Yds.	TDs
1.	Eddie Royal	2008	91	980	5
2.	Jerry Jeudy	2020	52	856	3
3.	Mark Jackson	1986	38	738	1
4.	Vance Johnson	1985	51	721	3
5.	Courtland Sutton	2018	42	704	4

Falcons represented the sixth most by a Broncos rookie in a single game... Tied for the team lead in catches (4) and led the team in receiving yards (68) at L.V. (11/15)... Tied for the team lead in catches (6) for the second consecutive game and recorded six receptions for 61 yards (10.2 avg.) at LAC (12/27)... Registered his second 100-yard receiving contest of the season, tallied five catches for a career-high 140 yards (28.0 avg.) and collected a 92-yard catch and run touchdown in the season finale vs. L.V. (1/3)... His 92-yard reception was the third-longest by a Broncos rookie and the sixth-longest passing play in franchise annals.

COLLEGE: Jeudy appeared in 42 games (27 starts) at the University of Alabama, totaling 159 receptions for 2,742 yards (17.2 avg.) with 26 touchdowns during his collegiate career (2017-19)... Finished his collegiate career ranked second and fourth on the Crimson Tide's career touchdown reception (26) and receiving yardage (2,742) list, respectively... Averaged 17.2 yards per catch for his career, a number that is second in Alabama records behind only College & Pro Football Hall of Famer Ozzie Newsome's 20.3 yards per catch... Started all 13 games played during his junior season and led the team with 77 catches for 1.163 yards (15.1 avg.) with 10 touchdowns... Selected as a semifinalist for the Biletnikoff Award (nation's top WR) and the Maxwell Player of the Year (best all-around player) after his junior season in 2019... Was a first-team All American and was named first-team All-Southeastern Conference by the league's coaches... Registered five 100-yard and three 200-yard receiving games during his junior campaign... Named the Citrus Bowl MVP after collecting a career-high 204 yards on six catches (34.0 avg.) against Michigan... Was chosen as the Biletnikoff Award recipient following his sophomore season in 2018 after posting 68 receptions for 1,315 yards (19.3 avg.) with 14 touchdowns... Named a consensus first-team All-American and first-team All-SEC after posting the second-most receiving yards (1,315) in Alabama program history... Recorded the second-most single-season receiving touchdowns (14) in school history while leading the SEC and finishing third nationally... Recorded a team-high five 100-yard performances... Saw action in 14 games as a true freshman in 2017, recording 14 catches for 264 yards (18.9 avg.) with two touchdowns as a member of Alabama's 2018 National Championship Team... Played in both of Alabama's College Football Playoff games against Clemson (1/1/18) and Georgia (1/8/18).

<u>PERSONAL:</u> Jeudy played wide receiver at Deerfield Beach (Fla.) High School, where he combined to catch 117 passes for 1,554 yards (13.2 avg.) with 25 touchdowns between his junior and senior seasons... Participated in the Under Armour All-America Game, Nike's 2016 "The Opening" and the Rivals100 Five-Star Challenge following as a senior in high school... Jerry Jeudy (pronounced: Judy) was born on April 24, 1999 in Deerfield Beach, Fla.

JEUDY'S REGULAR SEASON RECORD

				RECEIVING			RUSHING				SCORING							
Year Club	G	S	No.	Yds.	Avg.	LG	TD	No.	Yds.	Avg.	LG	TD	TD	TDr	TDp	TDrt	2pt	Pts
2020 Denver	16	14	52	856	16.5	92t	3	0	0	_	_	0	3	3	Ö	0	0	18
2021 Denver	10	5	38	467	12.3	40	0	2	3	1.5	3	0	0	0	0	0	0	0
2022 Denver	14	13	62	818	13.2	67t	6	1	1	1.0	1	0	6	6	0	0	0	36
CAREER TOTALS	40	32	152	2,141	14.1	92t	9	3	4	1.3	3	0	9	9	0	0	0	54

ADDITIONAL STATISTICS: Miscellaneous tackles — 2020 (4), 2022 (1), TOTAL (5).

JEUDY'S SINGLE-GAME HIGHS


(Postseason in parentheses)

Receptions — 8, vs. Kansas City, 12/11/22 (none). Receiving yards — 140, vs. Las Vegas, 1/3/21 (none). Longest reception — 92t, vs. Las Vegas, 1/3/21 (none). Receiving touchdowns — 3, vs. Kansas City, 12/11/22 (none).



JERRY JEUDY'S 2022 GAME-BY-GAME

2022 DI	ENVER (4-12)		RECEIVING					SCORING		
Date	Opponent	P/S	No.	Yds.	Avg.	LG	TD	2pt.	Pts.	
Sept 12	at Seattle	S	4	102	25.5	67t	1	0	6	
Sept 18	vs. Houston*	S	1	11	11.0	11	0	0	0	
Sept 25	vs. San Francisco*	S	2	17	8.5	16	0	0	0	
Oct 2	at Las Vegas	S	4	53	13.3	32	1	0	6	
Oct 6	vs. Indianapolis	S	3	53	17.7	37	0	0	0	
Oct 17	at L.A. Chargers	S	3	54	18.0	37	0	0	0	
Oct 23	vs. N.Y. Jets	S	7	96	13.7	45	0	0	0	
Oct 30	at Jacksonville*	S	6	63	10.5	25	1	0	6	
Nov 13	at Tennessee	S	0	0	_	_	0	0	0	
Nov 20	vs. Las Vegas				VACTIV					
Nov 27	at Carolina			- 11	VACTIV	Ε				
Dec 4	at Baltimore	Р	4	65	16.3	40	0	0	0	
Dec 11	vs. Kansas City	S	8	73	9.1	18t	3	0	18	
Dec 18	vs. Arizona*	S	7	76	10.9	19	0	0	0	
Dec 25	at L.A. Rams	S	6	117	19.5	36	0	0	0	
Jan 1	at Kansas City	S	7	38	5.4	11	0	0	0	
Season T	otals	14/13	62	818	13.2	67t	6	0	36	



JOSEY JEWELL

INSIDE LINEBACKER

6-1 • 236 • 5TH YR. • IOWA

BORN: Dec. 25, 1994, in Decorah, Iowa HIGH SCHOOL: Decorah (Iowa) School ACQUIRED: Draft #4a (106th overall), 2018 NFL YEAR: 5th • YEAR WITH BRONCOS: 5th NFL GAMES PLAYED/STARTED: 61/42



JEWELL AT A GLANCE:

- A fifth-year linebacker who has played 61 games (42 starts) with Denver from 2018-22, totaling 327 tackles (188 solo), six sacks (49 yds.), two interceptions (21 yds.), 12 passes defensed, three forced fumbles, three fumble recoveries and 13 special-teams stops.
- Opened the first two games of the season and recorded seven tackles (6 solo) and one pass defensed before being placed on injured reserve (pectoral) on Sept. 21.
- Started all 16 games with the Broncos in 2020, collecting his first 100-tackle season and totaling 112 defensive stops (66 solo), two sacks (16 yds.), four passes defensed and one special-teams tackle.
- Appeared in 15 games (3 starts) in 2019, recording 34 tackles (18 solo), 1.5 sacks (5 yds.) and three special-teams stops.
- Started 43-of-50 games played at the University of Iowa (2013-17) and was selected by his teammates a three-time permanent captain.
- Finished his collegiate career with 433 tackles (211 solo), 10 sacks (92 yds.), six interceptions (100 yds.), 26 passes defensed, four forced fumbles and one fumble recovery.
- Named a consensus first-team All-American and the Big Ten Conference's Nagurski-Woodson Defensive Player of the Year as a redshirt senior in 2017.
- Led the conference in tackles (136) and added 4.5 sacks (44 yds.), two interceptions (37 yds.) and 11 passes defensed in 2017.
- Selected by the Broncos in the fourth round (109th overall) of the 2018 NFL Draft.

CAREER TRANSACTIONS: Signed by Denver as a draft choice 5/10/18: Re-signed by Denver 3/15/22.



2022: Jewell made his season debut vs. S.F. (9/25), posting nine tackles (5 solo), one sack (10 yds.) and one fumble recovery in the game... Became the first Bronco LB to record a sack and a fumble recovery in the same games since 2019... Tied a career-high 14 tackles (7 solo) at L.V. (10/2)... Tallied seven assisted tackles along with 0.5 sacks (9 yds.) and a forced fumble vs. Ind. (10/6)... Produced a team-high nine tackles (7 solo) along with two TFLs in the win at Jac. (10/30)... Notched a team-high nine tackles (6 solo) at Ten. (11/13)... Had a team-high 11 tackles (4 solo) along with a nine-yard sack of QB Derek Carr and a pass defensed vs. L.V. (11/20)... Had eight tackles (7 solo), including a tackle for loss, and forced a fumble at Car. (11/27)... Set a career-high and tied ILB Alex Singleton for a team-high 17 tackles (7 solo) at Bal. (12/4)... Became just the second Bronco since at least 1994 with 10+ tackles and multiple interceptions in a single game and the first Broncos linebacker with multiple interceptions in a game when he picked off QB Patrick Mahomes twice and made 10 tackles (9 solo) vs. K.C. (12/11)... Posted his fifth double-digit tackle game in a six-game stretch after tallying 10 tackles (5 solo) vs. Ari. (12/18)... Recorded his fourth double digit tackle game in a row and his seventh of the season after making 10 tackles (5 solo) at LAR (12/25)... Tied for the team-high with seven tackles (4 solo) and also broke up a pass at K.C. (1/1).

2021: Jewell started the first two games of the season, recording seven tackles (6 solo) and one pass defensed... Missed the final 15 games of the season after being placed on injured reserve (pectoral) on Sept. 21... Recorded his first career forced fumble and added four solo tackles and one pass defensed at NYG (9/12).

2020: Jewell collected his first 100-tackle season and posted 112 defensive stops (66 solo), two sacks (16 yds.), four passes defensed and a special-teams tackle in 16 games played (all starts)... Recorded eight tackles (5 solo) in the season opener vs. Ten. (9/14)... Posted a career-high two sacks (16 yds.) and added a season-high 10 tackles (8 solo) and one pass defensed at NYJ (10/1)... Became the second Bronco since 1994 and the first since OLB Von Miller (vs. K.C., 11/27/16) to record at least 10 tackles and two sacks in a single game... Recorded his second double-digit tackle game of the season and totaled 10 defense stops (6 solo) vs. LAC (11/1)... Garnered second consecutive game with 10 or more tackles and posted 10 stops (9 solo) at Atl. (11/8)... Registered his third straight game with double-digit tackles and had 10 defensive stops (5 solo) at L.V. (11/15)... Posted his 100th tackle of the season at LAC (12/27) and had a career-high two passes defensed... Notched his fifth double-digit tackle effort of the season (sixth of his career), and had

season-high-tying 10 stops (5 solo) and a pass defensed in the season finale vs. L.V. (1/3).

2019: Jewell appeared in 15 games (3 starts), totaling 34 tackles (18 solo), 1.5 sacks (5 yds.) and four special-teams tackles... Paced all players with a career-best 14 tackles (7 solo) at Oak. (9/9)... Collected six tackles (3 solo) vs. Chi. (9/15)... Recorded seven tackles (5 solo) at G.B. (9/22)... Posted a half sack (2 yds.) at Ind. (10/27)... Registered two tackles (1 solo), one sack (3 yds.) and a special-teams tackle at Hou. (12/8).

2018: Selected by the Broncos in the fourth round (109th overall) of the 2018 NFL Draft, Jewell totaled 51 tackles (33 solo), three passes defensed and seven special-teams stops in his rookie season... Made his NFL debut on defense and special teams vs. Sea. (9/9)... Earned his first NFL start at Bal. (9/23), finishing with six tackles (3 solo), one pass defensed and two special-teams stops... Contributed five tackles (3 solo) and one pass defensed at LAC (11/18)... Registered five tackles (3 solo) and one pass defensed at S.F. (12/9)... Tied for the team lead with five tackles (4 solo) and added one special-teams stop at Oak. (12/24)... Recorded five tackles (4 solo) including a tackle for loss vs. LAC (12/30).

COLLEGE: Jewell started 43-of-50 games played at lowa (2013-17) and was selected a three-time permanent captain by his teammates... Was named a consensus first-team All-American and the Big Ten Conference's Nagurski-Woodson Defensive Player of the Year after leading the conference and ranking fourth nationally in tackles (136)... Selected as one of five finalists for the Butkus Award (nation's top linebacker) in 2016 and earned second-team All-Big Ten accolades that season... Was chosen second-team All-Big Ten in 2015 as well after leading the team with 126 tackles (62 solo) and posting 2.5 sacks (29 yds.), four interceptions (63 yds.), one forced fumble and one fumble recovery... Became the first sophomore under Head Coach Kirk Ferentz to be selected as a permanent team captain... Appeared in 11 games (4 starts) as a redshirt freshman and finished with 51 tackles (22 solo) and one sack (11 yds.).

PERSONAL: Jewell attended Decorah (Iowa) High School, where he was named first-team all-state by *The Des Moines Register* and the *Iowa Newspaper Association* as a senior... Played running back and linebacker, recording 310 tackles (190 solo) and rushing 166 times for 1,314 yards (7.9 avg.) with 21 touchdowns... Led his school to a perfect 14-0 record and a state championship as a senior... Competed in basketball, baseball and track throughout his prep career... Josey (pronounced: JOE-zee) Jewell was born on Dec. 25, 1994 in Decorah. Iowa.

		JE	WEL	L'S	REC	JULAR	SEA	501	I RI	EC	ORD			
Year Club	G	S	UT	Α	TT	S-Yds.	I-Yds.	PD	FF	FR	TD-Int.	TD-FR	S	Pts.
2018 Denve	er 16	9	33	18	51	0-0	0-0	3	0	0	0	0	0	0
2019 Denve	er 15	3	18	16	34	1.5-5	0-0	0	0	2	0	0	0	0
2020 Denve	er 16	16	66	46	112	2-16	0-0	4	0	0	0	0	0	0
2021 Denve	er 2	2	6	- 1	7	0-0	0-0	1	1	0	0	0	0	0
2022 Denve	er 12	12	65	58	123	2.5-28	2-21	4	2	1	0	0	0	0
CAREER TOT	ALS 61	42	188	139	327	6-49	2-21	12	3	3	0	0	0	0

ADDITIONAL STATISTICS: Special-teams tackles — 2018 (7), 2019 (4), 2020 (1), 2021 (1), TOTAL (13).

JEWELL'S SINGLE-GAME HIGHS

(Postseason in parentheses)

Tackles — 18, at Baltimore, 12/4/22 (none). Sacks — 2, at N.Y. Jets, 10/1/20 (none). Sack yards — 16 at N.Y. Jets, 10/1/20 (none). Interceptions — 2, vs. Kansas City, 12/11/22 (none). Passes defensed — 2, twice, last: vs. Kansas City, 12/11/22 (none). Forced Fumbles — 1, twice, last vs. Indianapolis, 10/6/22 (none). Fumble Recoveries — 1, 3x, last vs. San Francisco, 9/25/22 (none).

JOSEY JEWELL'S 2022 GAME-BY-GAME

2022 D	ENVER (4-12)		T/	ACKL	ES						
Date	Opponent	P/S	UT	Α	TT	S-Yds.	I-Yds.	PD	FF	FR	
Sept 12	at Seattle					INACTIVE					
Sept 18	vs. Houston*					INACTIVE					
Sept 25	vs. San Francisco*	S	5	4	9	1-10	0-0	0	0	1	
Oct 2	at Las Vegas	S	7	7	14	0-0	0-0	0	0	0	
Oct 6	vs. Indianapolis	S	0	7	7	0.5-9	0-0	0	1	0	
Oct 17	at L.A. Chargers					INACTIVE					
Oct 23	vs. N.Y. Jets					INACTIVE					
Oct 30	at Jacksonville*	S	7	2	9	0-0	0-0	0	0	0	
Nov 13	at Tennessee	S	5	5	10	0-0	0-0	0	0	0	
Nov 20	vs. Las Vegas	S	4	7	11	1-9	0-0	1	0	0	
Nov 27	at Carolina	S	7	1	8	0-0	0-0	0	1	0	
Dec 4	at Baltimore	S	8	10	18	0-0	0-0	0	0	0	
Dec 11	vs. Kansas City	S	8 5	2 5	10	0-0	2-21	2	0	0	
Dec 18	vs. Arizona*	S			10	0-0	0-0	0	0	0	
Dec 25	at L.A. Rams	S	5	5	10	0-0	0-0	0	0	0	
Jan 1	at Kansas City	S	4	3	7	0-0	0-0	1	0	0	
Season 1	Totals	12/12	65	58	123	2.5-28	2-21	4	2	1	



BRANDON JOHNSON

WIDE RECEIVER

6-2 • 195 • ROOKIE • CENTRAL FLORIDA

BORN: July 26, 1998, in Fort Lauderdale, Fla. HIGH SCHOOL: American Heritage (Fla.) High School

Acquired: College Free Agent, 2022 NFL YEAR: 1st . YEAR WITH BRONCOS: 1st

NFL GAMES PLAYED/STARTED: 6/1



JOHNSON AT A GLANCE:

- A wide receiver who has appeared in six games (1 start) with the Broncos (2022), tallying six catches for 42 yards (7.0 avg.) with one touchdown.
- Appeared in 13 career (12 starts) games in his lone season at the University of Central Florida.
- Plaved five seasons at the University of Tennessee (2016-20) prior to transferring to UCF, totaling 79 receptions for 969 yards with one touchdown over 46 career games (15 starts).
- Totaled 19 catches for 231 yards (12.2 avg.) in nine games played in 2020.
- Prepped at American Heritage High School, where he was a PrepStar All-Southeast Region selection during his tenure and tallied 20 receptions for 237 yards with three scores in 2015.
- Signed by the Broncos as a college free agent in 2022.



2022: Johnson caught his first career NFL touchdown at Car. (11/27) on QB Russell Wilson's 300th career touchdown pass... Posted a career-high 30 yards on three catches (10.0 avg.) vs. Ari. (12/18).

COLLEGE: Johnson started 12-of-13 games played in his lone season at the University of Central Florida... Tallied 38 receptions for 565 yards (14.9 avg.) with 11 scores as a redshirt senior in 2021... Collected the eighth-most touchdowns (11) in program history in a single season, while ranking first on the team, second in the American Athletic Conference and 16th in the nation in touchdown catches... Played five seasons at the University of Tennessee (2016-20) prior to transferring to UCF... Tallied 79 receptions for 969 yards with one touchdown over 46 career games (15 starts) with the Volunteers... Totaled 19 catches for 231 yards (12.2 avg.) in nine games played in 2020... Appeared in four games in 2019 before electing to redshirt for the remainder of the season... Played all 12 games (2 starts) in 2018, recording 14 catches for 132 yards (9.4 avg.)... Started 7-of-12 games played in 2017, collecting 37 receptions for 482 yards (13.0 avg.) with one score... Saw action in nine game as a freshman, adding seven catches for 93 yards (13.3 avg.).

PERSONAL: Johnson prepped at American Heritage High School (Plantation, Fla.), where he was a PrepStar All-Southeast Region selection during his tenure... Tallied 20 receptions for 237 yards with three scores as a senior in 2015... Brandon Johnson was born on July 26, 1998.

JOHNSON'S REGULAR SEASON RECORD

				RE	CEIVII	NG			RUSH	HING			SCOF	RING			
Year Club	G	S	No.	Yds.	Avg.	LG	TD	No.	Yds.	Avg.	LG TD	TD	TDr	TDru	TDrt	2pt F	Pts.
2022 Denver	6	1	6	42	7.0	9	- 1	0	0	Ō	0 0	- 1	- 1	0	0	0	6
CAREER TOTALS	6	1	6	42	7.0	9	- 1	0	0	0	0 0	- 1	- 1	0	0	0	6

BRANDON JOHNSON'S 2022 GAME-BY-GAME

2022 DE	ENVER (4-12)			REC	EIVIN	IG		SCOR	ING	
Date	Opponent	P/S	No.	Yds.	Avg.	LG	TD	2pt.	Pts.	
Sept 12	at Seattle				OT ON					
Sept 18	vs. Houston*			N	OT ON	TEAM				
Sept 25	vs. San Francisco*			N	OT ON	TEAM				
Oct 2	at Las Vegas			N	OT ON	TEAM				
Oct 6	vs. Indianapolis				OT ON					
Oct 17	at L.A. Chargers				OT ON					
Oct 23	vs. N.Y. Jets				RACTIO					
Oct 30	at Jacksonville*				RACTIO					
Nov 13	at Tennessee			P	RACTIO	E SQU	AD			
Nov 20	vs. Las Vegas	Р	1	2	2.0	0	0	0	0 0	
Nov 27	at Carolina	Р	2	10	5.0	9	1	0		
Dec 4	at Baltimore	Р	0	0	_	_	0	0	0	
Dec 11	vs. Kansas City	Р	0	0	_	_	0	0	0	
Dec 18	vs. Arizona*	S	3	3.0	10.0	12	0	0	0	
Dec 25	at L.A. Rams			11	NACTIVI	Ε				
Jan 1	at Kansas City	Р	0	0	_	_	0	0	0	
Season To	otals	6/1	6	42	7.0	9	1	0	6	



D.J. JONES

DEFENSIVE TACKLE

6-0 • 305 • 6TH YR. • MISSISSIPPI

BORN: Jan. 19, 1995, in Greenville, S.C.

HIGH SCHOOL: Wren High School, Piedmont, S.C.

ACQUIRED: Unrestricted Free Agent (S.F.), 2022

NFL YEAR: 6th • YEAR WITH BRONCOS: 1st

NFL GAMES PLAYED/STARTED: 76/61 • POSTSEASON GP/GS: 3/3



JONES AT A GLANCE:

- A sixth-year defensive tackle who has appeared in 76 career regular-season games (61 starts) and three postseason contests (all starts) with San Francisco (2017-21) and Denver (2022).
- Totaled 160 tackles (114 solo), nine sacks (7.0 yds.), nine passes defensed and three forced fumbles during his career.
- Tallied eight tackles (four solo) and one sack (13 yds.) in three postseason contests.
- Recorded the fifth-most tackles for loss (17) among all defensive tackles from 2020-21.
- Started all 17 games for the 49ers in 2021, posting a career-high 56 tackles (40 solo), two sacks (20 yds.), one pass defensed and career-high two forced fumbles.
- Opened all 14 games in 2020, nabbing 20 tackles (14 solo), career-high three sacks (16 yds.) and one pass defensed.
- Registered 23 tackles (19 solo), two sacks (17 yds.), and one forced fumble in 11 games played (all starts) in 2019.
- Played 10 games (4 starts) in 2018, collecting 17 tackles (11 solo).
- Appeared in nine games during his rookie season (2017) and totaled 10 tackles (8 solo) and one pass defensed for San Francisco.
- Started 15-of-25 games played at the University of Mississippi (2015-16), registering 70 tackles (34 solo), six sacks (33 yds.), one interception, one forced fumble and one fumble recovery.
- Signed by the Broncos as an unrestricted free agent (S.F.) on March 16, 2022.
- Selected by the 49ers in the sixth round (198th overall) of the 2017 NFL Draft.

CAREER TRANSACTIONS: Signed by San Francisco as a draft choice 5/4/17; Re-signed by San Francisco 3/22/21; Signed by Denver 3/16/22.



2022: Jones produced four tackes (3 solo) and a pass defensed in his Broncos debut at Sea. (9/12)... Posted his first sack (8 yds.) as a Bronco along with three tackles (2 solo) and a pass defensed at L.V. (10/2)... Tallied a sack in back-to-back games for the first time in his career after bringing down QB Matt Ryan vs. Ind. (10/6) along with five tackles (4 solo)... Batted a pass down from QB Ryan Tannehill and made three tackles (2 solo) at Ten. (11/13)... Had a pass defensed and an assisted tackles vs. L.V. (11/20)... Produced his sixth pass defensed of the season, the most by a Broncos defensive tackle in a single season since former Broncos DT Malik Jackson (7) in 2015, and had two tackles (1 solo) vs. Ari. (12/18).

2021: Jones started all 17 regular-season games played for San Francisco, totaling a career-high 56 tackles (40 solo), two sacks (20 yds.), one pass defensed and career-high two forced fumbles... Tallied one forced fumble and had three tackles (2 solo) vs. Sea. (10/3)... Recorded one sack (14 yds.) and added four solo tackles at Ari. (10/10)... Posted a career-high eight tackles (4 solo) vs. Ari. (11/15)... Nabbed seven solo tackles and his second forced fumble of the season at Sea. (12/5)... Collected one sack (6 yds.) and one pass defensed in the season finale at LAR (1/9)... Started all three of San Francisco's postseason contests, tallying eight tackles (4 solo) and one sack (13 yds.)... Had one sack (13 yds.) in the NFC Wild Card Game at Dal. (1/16)... Added four tackles (2 solo) in the divisional round at G.B. (1/22)... Posted three tackles (1 solo) in the NFC Championship Game at LAR (1/30).

2020: Jones tallied 20 tackles (14 solo), career-high three sacks (16 yds.) and one pass defensed while starting all 14 games played... Posted one sack (1 yd.) and one pass defensed vs. Ari. (9/13)... Collected one sack (7 yds.) vs. Phi. (10/4)... Collected his third sack (8 yds.) of the season at Ari. (12/26)...Registered a career-high four tackles (2 solo) in the season finale vs. Sea. (1/3).

2019: Jones started all 11 games played, recording 23 tackles (19 solo), two sacks (17 yds.) and one forced fumble... Totaled season-high five tackles (4 solo) and one sack (10 yds.) vs. Car. (10/27)... Added one sack (7 yds.) vs. Sea. (11/11)... Had one forced fumble and added two tackles (1 solo) at N.O. (12/8).

2018; Jones played 10 games (4 starts), totaling 17 tackles (11 solo)... Made his first career start and post-

ed a season-high four tackles (2 solo) vs. Den. (12/9)... Recorded three tackles in three consecutive weeks (Weeks 15-17) to conclude the season.

2017: Jones, who was selected by the 49ers in the sixth round (198th overall) of the 2017 NFL Draft, appeared in nine games, tallying 10 tackles (8 solo) and one pass defensed... Made his NFL debut and had one solo tackle vs. Car. (9/10)... Recorded his first career pass defensed at Sea. (9/17)... Posted a season-high four solo tackles vs. Dal. (10/22).

COLLEGE: Jones started 15-of-25 games played during his final two collegiate seasons at Ole Miss (2015-16)... Registered 70 tackles (34 solo), six sacks (33 yds.), one interception, one forced fumble and one fumble recovery... Began his collegiate career at East Mississippi Community College (Scooba, Miss.)... Was a two-year starter who helped guide East Mississippi to a 24-0 record and two National Junior College Athletic Association (NJCAA) national championships during his tenure... Earned Mississippi Association of Community and Junior Colleges (MACJC) all-region and all-state honors as a sophomore in 2014.

PERSONAL: Jones attended Wren High School (Piedmont, S.C.), where he was a three-sport athlete... Played football in addition to playing basketball and throwing discus and shot put on the track & field team... Named David Oliver Jones, D.J. was born on Jan. 19, 1995.

	Onvoi conco,													
		J	ONE	5′ R	EGU	JLAR S	SEAS	ON	RE	COF	RD			
Year	Club G	S	UT	Α	TT	S-Yds.	I-Yds.	PD	FF	FR	TD-Int.	TD-FR	S	Pts.
2017	San Francisco 9	0	8	2	10	0-0	0-0	1	0	0	0	0	0	0
2018	San Francisco 10	4	11	6	17	0-0	0-0	0	0	0	0	0	0	0
2019	San Francisco 11	11	19	4	23	0-0	0-0	0	1	0	0	0	0	0
2020	San Francisco 14	14	14	6	20	3-16	0-0	1	0	0	0	0	0	0
2021	San Francisco 17	17	40	16	56	2-20	0-0	1	2	0	0	0	0	0
2022	Denver 15	15	22	12	34	2-14	0-0	6	0	0	0	0	0	0
CARE	R TOTALS 76	61	114	46	160	9-67	0-0	9	3	0	0	0	0	0
			JON	IES	PO	STSE	ASON	I RE	CO	RD				
Year	Club G	S	UT	Α	TT	S-Yds.	I-Yds.	PD	FF	FR	TD-Int.	TD-FR	S	Pts.
2021	San Francisco 3	3	4	4	8	1-13	0-0	0	0	0	0	0	0	0
CARE	R TOTALS 3	3	4	4	8	1-13	0-0	0	0	0	0	0	0	0
			JO	NE	s' si	INGLE	-GAM	IE H	IGH	IS				

(Postseason in parentheses)

Tackles — 8, vs. Arizona, 11/7/21 (4, at Green Bay, 1/22/22). **Sacks** — 1, 9x, last: vs. Indianapolis, 10/6/22 (1, at Dallas, 1/16/22). **Sack yards** — 14, at Arizona, 10/210/21 (13, at Dallas, 1/16/22). **Passes Defensed** — 1, 9x, last: vs. Arizona, 12/18/22 (none). **Forced Fumbles** — 1, 3x, last: at Seattle, 12/5/21 (none).

		D.J. J	ONE	ES' 20	22 G <i>A</i>	ME-B	Y-GAM	E			
				(Victor	ries astei	risked)					
2022 D	ENVER (4-12)		T/	ACKLE	S						
Date	Opponent	P/S	UT	Α	TT	S-Yds.	I-Yds.	PD	FF	FR	
Sept 12	at Seattle	S	3	1	4	0-0	0-0	1	0	0	
Sept 18	vs. Houston*	S	2	1	3	0-0	0-0	0	0	0	
Sept 25	vs. San Francisco*	S	0	0	0	0-0	0-0	1	0	0	
Oct 2	at Las Vegas	S	2	1	3	1-8	0-0	1	0	0	
Oct 6	vs. Indianapolis	S	4	1	5	1-6	0-0	0	0	0	
Oct 17	at L.A. Chargers	S	1	1	2	0-0	0-0	0	0	0	
Oct 23	vs. N.Y. Jets	S	2	1	3	0-0	0-0	0	0	0	
Oct 30	at Jacksonville*	S	2	1	3	0-0	0-0	0	0	0	
Nov 13	at Tennessee	S	2	1	3	0-0	0-0	1	0	0	
Nov 20	vs. Las Vegas	S	0	1	1	0-0	0-0	1	0	0	
Nov 27	at Carolina	S	2	1	3	0-0	0-0	0	0	0	
Dec 4	at Baltimore	S	1	1	2	0-0	0-0	0	0	0	
Dec 11	vs. Kansas City	S	0	0	0	0-0	0-0	0	0	0	
Dec 18	vs. Arizona*	S	1	1	2	0-0	0-0	1	0	0	
Dec 25	at L.A. Rams	S	0	0	0	0-0	0-0	0	0	0	
Jan 1	at Kansas City			INA	CTIVE						
Season 1	otals	15/15	22	12	34	2-14	0-0	6	0	0	



JONATHAN KONGBO

OUTSIDE LINEBACKER

6-5 • 255 • 1st Yr. • Tennessee

BORN: March 19, 1996, in Surrey, British Columbia

HIGH SCHOOL: Holy Cross (B.C.) High School

Acquired: Free Agent, 2022

NFL YEAR: 1st • YEAR WITH BRONCOS: 1st

NFL GAMES PLAYED/STARTED: 3/0



KONGBO AT A GLANCE:

- A first-year outside linebacker who has appeared in three games for the Broncos (2022).
- Posted 28 tackles and four sacks in 26 games with the Winnipeg Blue Bombers (2019, 2021) of the Canadian Football League.
- Played in 30 games at Tennessee over three seasons, totaling 51 tackles (20 solo), 5.5 tackles for loss, 3.5 sacks, 2 interceptions (69 yards, 1 TD) and 2 passes defensed.
- Saw time at Arizona Western College, where he was named first-team in the Arizona Community College Athletic Conference and Western States Football League after producing 55 tackles, 16 tackles for loss and 11 sacks.
- Prepped at Holy Cross (British Columbia, Canada) High School, where he was was selected first-team Provincial All-Star.
- Signed by the Broncos as a free agent on Jan. 12, 2022.

CAREER TRANSACTIONS: Signed by San Francisco as a college free agent 2/5/20; Waived by San Francisco 9/4/20; Signed by Denver 1/12/22; Waived by Denver 8/30/22; Signed by Denver (practice squad) 8/31/22; Signed by Denver (active roster) 10/6/22; Waived by Denver 10/11/22; Signed by Denver (practice squad) 10/13/22; Signed by Denver (active roster) 12/31/22.



CANADIAN FOOTBALL LEAGUE: Kongbo played in 26 games with the Winnipeg Blue Bombers (2019, '21), amassing 28 tackles and four sacks in his two years with the team.

COLLEGE: Kongbo played in 30 games at Tennessee over three seasons, totaling 51 tackles (20 solo), 5.5 tackles for loss, 3.5 sacks, 2 interceptions (69 yards, 1 TD) and 2 passes defensed... Saw time at Arizona Western College, where he was named first-team in the Arizona Community College Athletic Conference and Western States Football League after producing 55 tackles, 16 tackles for loss and 11 sacks... Redshirted his freshman season at the University of Wyoming.

PERSONAL: Kongbo prepped at Holy Cross High School in Surrey, British Columbia, Canada and was named a first-team Provinvial All-Star.. Also competed in basketball and track and field... Jonathan Kongbo was born on March 19, 1996, in Surrey, British Columbia.

	K	ON	IGBO	o's	REC	JULAF	RSEA	501	1 R	EC	ORD			
Year Club	G	S	UT	Α	TT	S-Yds.	I-Yds.	PD	FF	FR	TD-Int.	TD-FR	S	Pts.
2022 Denver	3	0	1	0	1	0-0	0-0	0	0	0	0	0	0	0
CAREER TOTALS	3	0	1	0	1	0-0	0-0	0	0	0	0	0	0	0

JONATHAN KONGBO'S 2022 GAME-BY-GAME

2022 D	ENVER (4-12)		T₽	CKLE	S						
Date	Opponent	P/S	UT	Α	TT	S-Yds.	I-Yds.	PD	FF	FR	
Sept 12	at Seattle					ACTICE SQL					
Sept 18	vs. Houston*					ACTICE SQL					
Sept 25	vs. San Francisco*					ACTICE SQL					
Oct 2	at Las Vegas					ACTICE SQL					
Oct 6_	vs. Indianapolis	Р	0	0	0	0-0	0-0	0	0	0	
Oct 17	at L.A. Chargers					ACTICE SQL					
Oct 23	vs. N.Y. Jets	_		_	PR/	ACTICE SQL		_	_	_	
Oct 30	at Jacksonville*	Р	1	0	1	0-0	0-0	0	0	0	
Nov 13	at Tennessee					ACTICE SQL					
Nov 20	vs. Las Vegas					ACTICE SQL					
Nov 27	at Carolina					ACTICE SQL					
Dec 4	at Baltimore					ACTICE SQL					
Dec 11	vs. Kansas City					ACTICE SQL					
Dec 18	vs. Arizona*					ACTICE SQL					
Dec 25	at L.A. Rams	_				ACTICE SQL			_	_	
Jan 1	at Kansas City	Р	0	0	0	0-0	0-0	0	0	0	
Season 7	Totals	3/0	1	0	1	0-0	0-0	0	0	0	



P.J. LOCKE III

SAFETY

6

5-10 • 202 • 3RD YR. • TEXAS

BORN: Feb. 12, 1997, in Beaumont, Texas

HIGH SCHOOL: Central High School, Beaumont, Texas

Acquired: Practice Squad Signee, 2019 NFL YEAR: 3rd . YEAR WITH BRONCOS: 3rd

NFL GAMES PLAYED/STARTED: 46/0

LOCKE III AT A GLANCE:

- A third-year safety who has appeared in 46 career regular-season games for the Broncos from 2020-22, recording 12 tackles (9 solo), one pass defensed, one forced fumble and 18 special-teams stops.
- Tallied one solo tackle and five special-teams stops in 16 games played in 2021.
- Recorded one solo tackle and two special-teams stops in 15 games played with Denver in 2020.
- Spent two weeks on the Broncos' practice squad in 2019 after competing with Pittsburgh during training camp.
- Appeared in 47 games (31 starts) at the University of Texas (2015-18), totaling 163 tackles (116 solo). 1.5 sacks (7 vds.), three interceptions (24 vds.), 15 passes defensed, four forced fumbles and one fumble recovery.
- Earned honorable mention All-Big 12 honors as a senior after finishing the season third on the team with 77 tackles (57 solo).
- Attended Central High School in Beaumont, Texas, where he was all-state and a two-time all-district honoree.
- Signed by Denver to the practice squad on Dec. 17, 2019
- Originally entered the NFL as a college free-agent signee of Pittsburgh on April 29, 2019.

CAREER TRANSACTIONS: Signed by Pittsburgh as a college free agent 4/29/19; Waived by Pittsburgh 8/31/19; Signed by Denver (practice squad) 12/17/19; Signed by Denver (active roster) 12/31/19; Waived by Denver 9/5/20; Signed by Denver (practice squad) 9/6/20; Signed by Denver (active roster) 9/14/20; Signed by Denver (practice squad) 9/15/20; Signed by Denver (active roster) 9/24/20.



2022: Locke made three tackles (2 solo) and forced the game-winning fumble to clinch the win vs. S.F. (9/25)... Recorded his first career pass defensed and also notched two solo tackles and two special-teams tackles at Ten. (11/13).

2021: Locke appeared in 16 games for the Broncos, playing primarily on special teams... Recorded at least one special-teams tackle on four occasions... Led the team with two special-teams tackles at LAC (1/2).

2020: Locke appeared in 15 games, finishing the season with a defensive stop and two special-teams tackles... Made his NFL and Broncos debut in vs. Ten. (9/14)... Collected first career tackle vs. T.B. (9/27)... Tallied a special-teams tackle vs. LAC (11/1)... Garnered à special-teams stop at Car. (12/13).

2019: Locke, who was signed by Denver on Dec. 17, spent two weeks on the Broncos' practice squad after competing with Pittsburgh in training camp.

COLLEGE: Locke played four seasons at the University of Texas (2015-18), recording 163 tackles (116 solo), 1.5 sacks (7 yds.), three interceptions (24 yds.), 15 passes defensed, four forced fumbles and one fumble recovery in 47 games (31 starts)... Named honorable mention All-Big 12 as a senior after finishing the season third on the team with 77 tackles (57 solo)... Selected as a team captain prior to his junior campaign.

PERSONAL: Locke attended Central High School in Beaumont. Texas, where he was an all-state and twotime all-district honoree... Selected as a finalist for the 2014 Defensive Willie Ray Smith Award, honoring the top high school player in the Beaumont area... Chosen first-team 5A All-State by the Texas Sports Writers Association and second-team by the Associated Press in 2014... Father, James A. Locke Jr., played defensive back for Oklahoma State... P.J. Locke III was born on Feb. 12, 1997, in Beaumont, Texas.

		L	00	KE II	ľS	RE	GULAR	SEA	102	N R	ECC	ORD			
Year	Club	G	S	UT	Α	TT	S-Yds.	I-Yds.	PD	FF	FR	TD-Int.	TD-FR	S	Pts.
2020	Denver	15	0	1	0	1	0-0	0-0	0	0	0	0	0	0	0
2021	Denver	16	0	1	0	1	0-0	0-0	0	0	0	0	0	0	0
2022	Denver	15	0	7	3	10	0-0	0-0	1	2	0	0	0	0	0
CAREE	R TOTALS	46	0	9	3	12	0-0	0-0	1	2	0	0	0	0	0
ADDIT	TONAL STAT	ISTICS	: Spec	ial-teams	s tack	les —	2020 (2), 20	021 (5), 2	022 (11). TOT	TAL (18)).			



P.J. LOCKE III'S 2022 GAME-BY-GAME

2022 D	ENVER (4-12)		TA	CKLE	S						
Date	Opponent	P/S	UT	Α	TT	S-Yds.	I-Yds.	PD	FF	FR	
Sept 12	at Seattle	Р	0	0	0	0-0	0-0	0	0	0	
Sept 18	vs. Houston*	Р	0	1	1	0-0	0-0	0	0	0	
Sept 25	vs. San Francisco*	Р	2	1	3	0-0	0-0	0	1	0	
Oct 2	at Las Vegas	Р	0	0	0	0-0	0-0	0	0	0	
Oct 6	vs. Indianapolis					INACTIVE					
Oct 17	at L.A. Chargers	Р	0	0	0	0-0	0-0	0	0	0	
Oct 23	vs. N.Y.Jets	Р	1	0	1	0-0	0-0	0	0	0	
Oct 30	at Jacksonville*	Р	0	0	0	0-0	0-0	0	0	0	
Nov 13	at Tennessee	Р	2	0	2	0-0	0-0	1	1	0	
Nov 20	vs. Las Vegas	Р	0	0	0	0-0	0-0	0	0	0	
Nov 27	at Carolina	Р	2	0	2	0-0	0-0	0	0	0	
Dec 4	at Baltimore	Р	0	0	0	0-0	0-0	0	0	0	
Dec 11	vs. Kansas City	Р	0	0	0	0-0	0-0	0	0	0	
Dec 18	vs. Arizona*	Р	0	0	0	0-0	0-0	0	0	0	
Dec 25	at L.A. Rams	Р	0	1	1	0-0	0-0	0	0	0	
Jan 1	at Kansas City	Р	0	0	0	0-0	0-0	0	0	0	
Season 1	Totals	15/0	7	3	10	0-0	0-0	1	2	0	



MARLON MACK

RUNNING BACK

5-11 • 210 • 6TH YR. • **SOUTH FLORIDA BORN:** March 7, 1996, in Sarasota, Fla.

HIGH SCHOOL: Booker High School, Sarasota, Fla...

Acquired: Free Agent, 2022

NFL YEAR: 6th • YEAR WITH BRONCOS: 1st

NFL GAMES PLAYED/STARTED: 55/23

The second

MACK AT A GLANCE:

- A sixth-year running back from South Florida who has appeared in 55 games (23 starts) with Indianapolis (2017-21) and San Francisco (2022), recording 583 rushes for 2,568 yards (4.4 avg.) with 21 touchdowns to go along with 65 receptions for 547 yards (8.4 avg.) with three scores.
- Totaled 101 yards on 28 carries (3.6 avg.) and caught two passes for eight yards (4.0 avg.) during the 2021 season.
- Was 1-of-16 NFL players to break 1,000 yards rushing on the season on 247 rushes (4.4 avg.) with eight touchdowns and had 82 yards on 14 receptions (5.9 avg.) in 2019.
- Produced 908 rushing yards on 195 attempts (4.7 avg.) with a career-high nine touchdowns along with 17 receptions for 103 yards (6.1 avg.) and a score in 2018.
- Played in 14 games as a rookie, tallying 358 yards on 93 carries (3.8 avg.) with three scores and 21 catches for a career-high 225 yards (10.7 avg.) with a touchdown in 2017.
- Attended South Florida, where he posted 3,609 yards on 586 carries (6.2 avg.) with 32 touch-downs along with 498 yards on 65 receptions (7.7 avg.) with one score.
- Finished his collegiate career as the South Florida record holder for most rushing yards (3,609), all-purpose yards (4,107) and career touchdowns (33).
- Was a three-time first-team All-AAC honoree and 2014 American Conference Rookie of the Year recipient during his time at South Florida.
- Rushed for 1,527 yards and 19 touchdowns and caught eight passes for 139 yards and three touchdowns while also posting 110 tackles, 12 tackles for loss and four interceptions as a safety at Booker High School in Sarasota, Fla.
- Entered the NFL as a fourth-round draft pick of Indianapolis in the 2017 NFL Draft.
- Signed by the Broncos as a free agent from San Francisco's practice squad in 2022.

CAREER TRANSACTIONS: Signed by Indianapolis as a draft choice 5/17/17; Re-signed with Indianapolis 3/17/21; Signed with Houston 4/11/22; Released by Houston 8/30/22; Signed with Houston (practice squad) 8/31/22; Released by Houston 9/5/22; Signed with San Francisco (practice squad) 9/14/22; Signed with San Francisco (active roster) 9/21/22; Released by San Francisco 10/11/22; Signed with San Francisco (practice squad) 10/12/22; Signed with Denver (active roster) 10/24/22.



2021: Mack posted 101 yards on 28 carries (3.6 avg.) along with eight yards on two receptions (4.0 avg.)... Had 47 yards on five carries (9.4 avg.) at Bal. (10/11)... Had a career-long 66-yard touchdown reception from QB Russell Wilson vs. K.C. (12/11) to go along with three rushes for 15 yards (5.0 avg.)... His 66-yard touchdown catch was the longest by a Broncos running back since form Broncos RB Kapri Bibbs' 69-yarder at Oak. (11/6/16)... Scored his first touchdown on the ground of the season on five carries for 37 yards (7.4 avg.) and caught four passes for 26 yards (6.5 avg.) vs. Ari. (12/18).

2020: Mack finished the year appearing in one game at Jac. (9/13), totaling 26 yards on four carries (6.4 avg.) along with three catches for 30 yards (10.0 avg.).

2019: Mack was 1-of-16 NFL players to break 1,000 yards rushing on the season on 247 rushes (4.4 avg.) with eight touchdowns and had 82 yards on 14 receptions (5.9 avg.)... His 1,091 rushing yards were the most by a Colts running back in a single season since Dominic Rhodes in 2001 (1,104)... Rushed for a career-high 174 yards on 25 carries (7.0 avg.) with one touchdown at the LAC (9/8)... Had 51 yards on 20 carries (2.6 avg.) at Ten. (9/15)... Carried the ball 16 times for 74 yards (4.6 avg.) with a score along with two catches for 14 yards (7.0 avg.) vs. Atl. (9/22)... Posted his second 100-yard rushing performance of the season, totaling 132 yards on 29 rushes (4.6 avg.) and caught 3 passes for 16 yards (5.3 avg.) at K.C. (10/6)...Finished with 76 yards on 19 rush attempts (4.0 avg.) with a touchdown vs. Den. (10/27)... Carried the ball 21 times for 89 yards (4.2 avg.) at Pit. (11/3)... Produced 74 yards on 19 attempts (3.9 avg.) vs. Mia. (11/10)... Notched his third 100-plus yard rushing game of the season with 109 yards on 14 carries (7.8 avg.) with a score vs. Jac. (11/17)... Scored a rushing touchdown with 95 yards on 16 rushing attempts (5.9 avg.) vs. Car. (12/22)...

37

Finished the regular season with 77 yards on 15 carries with two scores at Jac. (12/29).

2018: Mack produced 908 rushing yards on 195 attempts (4.7 avg.) with a career-high nine touchdowns along with 17 receptions for 103 yards (6.1 avg.) and a score... Carried the ball 12 times for 89 yards (7.4 avg.) at NYJ (10/14)... Logged 19 carries for 126 yards (6.6 avg.) with one rushing touchdown as well as two receptions for 33 yards with a receiving touchdown vs. Buf. (10/21)... Tallied 132 yards on 25 carries (5.3 avg.) with two touchdowns along with two catches for 17 yards (8.5 avg.) at Oak. (10/28)... Totaled a season-high 139 rushing yards on 27 carries (5.1 avg.) with two rushing touchdowns vs. Dal. (12/16)... Rushed for 119 yards on 25 rushes (4.8 avg.) with one touchdown at Ten. (12/30)... Rushed 24 times for 148 yards (6.2 avg.) with one touchdown in his first NFL Postseason game at Hou. (1/5).

2017: Mack appeared in 14 games as a rookie, tallying 358 yards on 93 carries (3.8 avg.) with three scores and 21 catches for a career-high 225 yards (10.7 avg.) with a touchdown... Had a season-high 91 rushing yards on nine carries (10.1 avg.) vs. S.F. (10/8)... Made four catches for a season-high 40 receiving yards along with five rushes for 26 yards (5.2 avg.) vs. Jac. (10/22).

COLLEGE: Mack played at the University of South Florida, where he set school records for rushing yards (3,609), all-purpose yards (4,107) and career touchdowns (33)... In his career, tallied 3,609 yards on 586 carries (6.2 avg.) with 32 touchdowns along with 498 yards on 65 receptions (7.7 avg.) with one score... Became the first three-time first-team all-conference selection in program history after tallying 1,187 rushing yards on 174 attempts (6.8 avg.) with 15 scores along with 227 yards on 28 catches (8.1 avg.) in 2016... Became the first player in program history to rush for 1,000 yards in three consecutive seasons... Named first-team all-conference after setting a school record with 1,381 rushing yards on 210 carries (6.6 avg.) with eight touchdowns and also tallied 16 catches for 111 yards (6.9 avg.) with a score in 2015... Named AAC Rookie of the Year and a first-team all-conference selection after finishing his freshman year with 1,041 yards on 202 rushes (5.2 avg.) with nine scores along with 160 yards on 21 receptions (7.6 avg.).

PERSONAL: Mack attended Booker (Fla.) High School, where he rushed for 1,527 yards and 19 touchdowns and caught eight passes for 139 yards and three touchdowns... Also posted 110 tackles, 12 tackles for loss and four interceptions as a safety... Marlon Mack was born on March 7, 1996, in Sarasota, Fla.

		N	IACH	('S F	REC	JUI	LAF	SE	AS	ON	R	EC	OR	D				
				RUSI	HING				RE	CEIVIN	IG				SCOR	ING		
Year	Club G	S	No.	Yds.	Avg.	LG	TD	No.	Yds.	Avg.	LG	TD	TD	TDru	TDre	TDrt	2pt	Pts.
2017	Indianapolis 14	0	93	358	3.8	35	3	21	225	10.7	34	1	4	3	1	0	0	24
2018	Indianapolis 12	10	195	908	4.7	49	9	17	103	6.1	29t	1	10	9	1	0	0	60
2019	Indianapolis 14	12	247	1091	4.4	63t	8	14	82	5.9	14	0	8	8	0	0	0	48
2020	Indianapolis 1	1	4	26	6.5	18	0	3	30	10.0	19	0	0	0	0	0	0	0
2021	Indianapolis 6	0	28	101	3.6	22	0	2	8	4.0	7	0	0	0	0	0	0	0
2022	S.F./Den. 8	0	16	84	5.3	17	1	8	99	12.4	66t	1	2	- 1	1	0	0	6
Caree	r Totals 55	23	583	2,568	4.4	63t	21	65	547	8.4	66t	3	24	21	3	0	0	144
ADDIT	TIONAL STATISTI	CS: Ki	ckoff re	turns –	- 201	7 (3 1	or 69,	23.0 a	vg., 34	4 LG, () TD)	, TO	TAL (3	for 6	9, 23.0	avg.,	34 L	G, 0
TD)						•			-		,		•			-		

MACK'S SINGLE-GAME HIGHS

(Postseason in parentheses)

Rushes — 29, at Kansas City, 10/6/19 (24, at Houston, 1/5/19). Rushing yards — 174, at L.A. Chargers, 9/8/19 (148, at Houston, 1/5/19). Longest rush — 63t, at L.A. Chargers, 9/8/19 (29, at Houston, 1/5/19). Rushing touchdowns — 2, 3x, last: at Jacksonville, 12/29/19 (1, at Houston, 1/5/19). Receptions — 4, vs. Jacksonville, 10/22/17 (2, at Houston, 1/5/19). Receiving yards — 62, vs. Kansas City, 12/11/22 (6, at Houston, 1/5/19). Longest reception — 66t, vs. Kansas City, 12/11/22 (6, at Houston, 1/5/19). Receiving touchdowns — 1, 3x, last: vs. Kansas City, 12/11/22 (none). Total touchdowns — 2, 4x, last: at Jacksonville, 12/29/19 (1, at Houston, 1/5/19).

MARLON MACK'S 2022 GAME-BY-GAME

2022 S	.F. (12-4) / DEN	. (4-12)		RU	JSHIN	IG			REC	EIVII	NG		SCOR	ING
Date	Opponent	P/S	No.	Yds.	Avg.	LG	TD	No.	Yds.	Avg.	LG	TD	2pt.	Pts.
Sept 18	vs. Seattle*				PI	RACTIC	E SQUA	۸D						
Sept 25	at Denver	Ρ	0	0	_	_	0	0	0	_	_	0	0	0
Oct 3	vs. L.A. Rams*	Р	0	0	_	_	0	0	0	_	_	0	0	0
Oct 9	at Carolina*				IN.	IACTIVE								
Oct 16	at Atlanta					RACTIC								
Oct 23	vs. Kansas City					RACTIC								
				S				(ACTIV	E ROST	ER) ON	OCT. 24	ļ		
Oct 30	at Jacksonville*					IACTIVE								
Nov 13	at Tennessee					IACTIVE								
Nov 20	vs. Las Vegas					IACTIVE								
Nov 27	at Carolina	Р	2	7	3.5	7	0	1	5	5.0	5	0	0	0
Dec 4	at Baltimore	Р	2	3	1.5	4	0	1	6	6.0	6	0	0	0
Dec 11	vs. Kansas City	Р	3	15	5.0	6	0	2	62	31.0	66t	- 1	0	6
Dec 18	vs. Arizona*	Р	5	37	7.4	17	1	4	26	6.5	10	0	0	6
Dec 25	at L.A. Rams	Р	4	22	5.5	7	0	0	0	_	_	0	0	0
Jan 1	at Kansas City	Р	0	0	_	_	0	0	0	_	_	0	0	0
Season 7	Totals	8/0	16	84	5.3	17	1	8	99	12.4	66t	1	0	12



DAMARRI MATHIS

CORNERBACK

5-11 • 195 • ROOKIE • PITTSBURGH

BORN: April 12, 1999, in Lakeland, Fla. HIGH SCHOOL: Lakeland (Fla.) Senior High School

Acquired: Draft #4 (115th overall), 2022

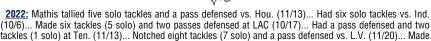
NFL Year: 1st • Year with Broncos: 1st

NFL GAMES PLAYED/STARTED: 16/11



MATHIS AT A GLANCE:

- A cornerback who has appeared in 16 games (11 starts) with the Broncos during his rookie season, posting 65 tackles (54 solo) and seven passes defensed.
- Saw action in 49 career games (25 starts) over four seasons at the University of Pittsburgh, recording 87 tackles (66 solo), five interceptions (65 yds., 1 TD) and 19 passes defensed during his collegiate career.
- Started all 13 games played in 2021, registering 44 tackles, (32 solo), two interceptions (50 yds., 1 TD) and six passes defensed.
- Did not see action in 2020 after suffering a season-ending injury in preseason.
- Opened 10-of-13 games played in 2019, collecting 23 tackles (19 solo), two interceptions (15 yds.) and 11 passes defensed.
- Totaled 18 tackles (13 solo), one interception and one pass defensed in 14 games (2 starts) played in 2018.
- Appeared in nine games in a reserve role in 2017, totaling two solo tackles and one pass defensed.
- Prepped at Lakeland (Fla.) Senior High School, where he compiled 73 tackles, five interceptions and 27 pass breakups during his varsity career.
- Selected by the Broncos in the fourth round (115th overall) of the 2022 NFL Draft.



tackles (1 solo) at Ten. (11/13)... Notched eight tackles (7 solo) and a pass defensed vs. L.V. (11/20)... Made six tackles (5 solo) at Car. (11/27)... Totaled six solo tackles at Bal. (12/4)... Broke up a pass from QB Patrick Mahomes and totaled five unassisted tackles vs. K.C. (12/11)... Tallied his seventh pass defensed on the year and made three tackles (1 solo) vs. Ari. (12/18)... Made five tackles (3 solo) at LAR (12/25).

<u>COLLEGE</u>: Mathis appeared in 49 career games (25 starts) over four seasons (2017-19, '21) at the University of Pittsburgh... Named Honorable Mention All-ACC following his final collegiate campaign after starting all 13 games played for Pittsburgh, totaling 44 tackles (32 solo), two interceptions (50 yds., 1 TD) and six passes defensed... Started 10-of-13 games played in 2019, recording 23 tackles (19 solo), two interceptions (15 yds.) and 11 passes defensed.


PERSONAL: Mathis attended Lakeland (Fla.) Senior High School, where he was a three-year starter at corner-back... Compiled 73 tackles, five interceptions and 27 pass breakups during his varsity career... Totaled a 28-7 (.800) mark in his three seasons as a starter and helped the school reach the Florida Class 7A playoffs each season... Earned his bachelor's degree in communication and is pursuing a second major in administration of justice... Damarri Mathis was born on April 12, 1999, in Lakeland, Fla.

		MA	тні	s' R	EGU	JLAR	SEAS	ON	RE	CO	RD			
Year Club	G	S	UT	Α	TT	S-Yds.	I-Yds.	PD	FF	FR	TD-Int.	TD-FR	S	Pts.
2022 Denver	16	11	54	11	65	0-0	0-0	7	0	0	0	0	0	0
CAREER TOTALS	16	11	54	11	65	0-0	0-0	7	0	0	0	0	0	0



DAMARRI MATHIS' 2022 GAME-BY-GAME

2022 D	ENVER (4-12)		T/	CKLE	S						
Date	Opponent	P/S	UT	Α	TT	S-Yds.	I-Yds.	PD	FF	FR	
Sept 12	at Seattle	Р	0	0	0	0-0	0-0	0	0	0	
Sept 18	vs. Houston*	Р	5	0	5	0-0	0-0	1	0	0	
Sept 25	vs. San Francisco*	Р	0	0	0	0-0	0-0	0	0	0	
Oct 2	at Las Vegas	Р	1	0	1	0-0	0-0	0	0	0	
Oct 6	vs. Indianapolis	Р	6	0	6	0-0	0-0	0	0	0	
Oct 17	at L.A. Chargers	S	5	1	6	0-0	0-0	2	0	0	
Oct 23	vs. N.Y. Jets	S	3	1	4	0-0	0-0	0	0	0	
Oct 30	at Jacksonville*	S	3	1	4	0-0	0-0	0	0	0	
Nov 13	at Tennessee	S	1	1	2	0-0	0-0	1	0	0	
Nov 20	vs. Las Vegas	S	7	1	8	0-0	0-0	1	0	0	
Nov 27	at Carolina	S	5	1	6	0-0	0-0	0	0	0	
Dec 4	at Baltimore	S	6	0	6	0-0	0-0	0	0	0	
Dec 11	vs. Kansas City	S	5	0	5	0-0	0-0	1	0	0	
Dec 18	vs. Arizona*	S	1	2	3	0-0	0-0	1	0	0	
Dec 25	at L.A. Rams	S	3	2	5	0-0	0-0	0	0	0	
Jan 1	at Kansas City	S	3	1	4	0-0	0-0	0	0	0	
Season 1	Totals	16/11	54	11	65	0-0	0-0	7	0	0	



BRANDON McManus

KICKER

6-3 • 201 • 9TH YR. • TEMPLE BORN: July 25, 1991, in Philadelphia

HIGH SCHOOL: North Penn High School, Lansdale, Pa.

Acquired: Free Agent, 2014

NFL YEAR: 9th • YEAR WITH BRONCOS: 9th

NFL GAMES PLAYED/STARTED: 143/0 • POSTSEASON GP/GS: 4/0

The second

8

McManus at a glance:

- A ninth-year kicker who has appeared in 143 regular-season games and four postseason contests with Denver from 2014-22, connecting on 222-of-273 (81.3%) regular-season field goals.
- Totaled Denver's second-highest overall (regular season + postseason) field goal percentage, connecting on 232-of-283 attempts (82.0%) during his career.
- Ranks first in team history in 50+ yard field goals (40) and second regular-season field goals (2221), and points scored (939) in team annals.
- Accounted for the sixth-most kicking points (972) among active kickers (reg. + postseason) since entering the league in 2014.
- Is tied for the second-most games with multiple 50+-yard field goals (8) in NFL history behind K Matt Prater (9).
- Played all 17 games in 2021, connecting on 26-of-31 (83.9%) field goal attempts and 33-of-34 PATs for 111 points.
- Made 28-of-34 field goal attempts (82.4%) and 24-of-27 PATs in 15 games played in 2020.
- Connected on a league-high 10 field goals of 50+ yards in 2020, which set a single-season franchise record.
- Notched a career-high and single-game franchise record for the most made field goals, finishing a perfect 6-for-6 on field goal attempts (45, 44, 27, 52, 20, 54) on Oct. 18, 2020 at New England.
- Knocked in 29-of-34 attempts (85.3%) and converted 25-of-26 extra points (96.2%) in 2019.
- Hit 20-of-25 field goals (80.0%) in 2018 and converted all 35 extra point attempts.
- Made 24-of-32 field goal attempts (75.0%) and was a perfect 27-for-27 on extra points in 2017.
- Connected on 29-of 34 field goals (85.3%) in 2016 and made 32-of-33 extra point attempts.
- Finished the 2015 season tied for third in team annals with a career-high 30 made field goals, while making 35-of-36 extra point attempts (97.2%).
- Named AFC Special Teams Player of the Month (October, 2015) after converting 10-of-11 field goals, including the first two game-winning kicks of his career.
- Totaled the second-most made field goals all-time in a single postseason (10-for-10) during Denver's Super Bowl 50-winning playoff run.
- Received the 2012 College Football Performance Awards Specialist Trophy as the nation's best overall kicker following his senior year at Temple University.
- Holds Temple career records for points scored (338), field goals made (60) and punting average (45.4).
- Joined the Broncos on Aug. 26, 2014 in a trade with the N.Y. Giants.
- Entered the NFL as a college free agent with Indianapolis on April 30, 2013.

CAREER TRANSACTIONS: Signed by Indianapolis as a college free agent 4/30/13; Waived by Indianapolis 8/25/13; Signed to a future contract by N.Y. Giants on 1/2/14; Traded to Denver 8/26/14; Waived by Denver 11/25/14; Signed by Denver (practice squad) 12/5/14; Signed by Denver (active roster) 12/6/14; Re-signed by Denver 4/18/16; Re-signed by Denver 6/14/17; Re-signed by Denver 9/11/20.



2022: McManus knocked in 3-of-4 field goal attempts and connected on a PAT for 10 points in the season opener at Sea. (9/12)... Achieved 200 career field goals made after going 3-of-3 vs. Hou. (9/18), becoming just the ninth active kicker at the time to achieve that feat and second in team history... Reached 900 career regular-season points and hit from 50+ yards for the 36th time after going 3-of-4 vs. L.V. (11/20)... Broke the franchise record for most 50+-yard field goals after hitting from deep twice at Bal. (12/4) and finished the game 3-of-4 on his attempts.



McManus Among Most Accurate Kickers in Team History

BEST OVERALL (REG. SEASON + POSTSEASON) FIELD GOAL PERCENTAGE, BRONCOS HISTORY

	Player	FGM	FGA	PCT.
1.	Matt Prater	150	181	82.9
2.	Brandon McManus	232	283	82.0
3.	Jason Elam	410	508	80.7
4.	David Treadwell	106	138	76.8
5.	Rich Karlis	149	211	70.6

2021: McManus appeared in all 17 games, connecting on 26-of-31 field goal attempts and 33-of-34 PATs... Accounted for 111 of Denver's points in 2021... Made 2-of-2 field goals, connected on all three extra points and accounted for nine points at NYG (9/12)... Surpassed K Jim Turner for the second-most points in franchise history (746) after totaling 11 points on 3-of-3 field goals and two extra points at Jac. (9/19)... Accounted for 14 points vs. NYJ (9/26), connecting on 4-of-4 field goals and two extra points... Earned AFC Special Teams Player of the Week for Week 14 after making a 52-yard field goal and knocking in all five extra points vs. Det. (12/12)... Poured in a career-long 61-yard field goal at LAC (1/2), marking the longest field goal in a road game in franchise history.

2020: McManus made 28-of-34 field goal attempts (82.4%), while connecting on 24-of-27 extra points (88.9%)... Made his first two field goals of the season at Pit. (9/20), surpassing K Matt Prater for third all time in regular-season made field goals in Broncos history... Kicked a go-ahead 53-yard field goal at NYJ (10/1)... Played in 100th career game at N.E. (10/18), set a career high and single-game franchise record with six made field goals (45, 44, 27, 52, 20, 54) and connected on multiple 50-yard field goals for the sixth time in his career... Earned AFC Special Teams Player of the Week honors for Week 4 and Week 6 after connecting on 3-of-3 field goals (40, 54, 53) and 4-of-4 PATs for 13 points against the Jets and 6-of-6 field goals (45, 44, 27, 52, 20, 54) for 18 points at N.E. (10/18)... Tied K Matt Prater for the third-most total points in franchise history after connecting on 2-of-2 field goals (43, 41) and 3-of-3 PATs for nine points at Atl. (11/8)... Surpassed kicker Matt Prater for the third-most points in franchise history after converting both field goal attempts (50, 33) at L.V. (11/15)... Made his seventh field goal of 50+ yards and nailed a career-long 58-yard field goal vs. N.O. (11/29)... Made 3-of-4 field goal attempts at LAC (12/27), recorded his ninth and 10th field goal of 50+ yards this season and made multiple 50+yard field goals in a single game for the seventh time in his career, tying the NFL record.

2019: Connected on 29-of-34 attempts (85.3%), including 4-of-7 (57.1%) from 50+ yards, and converted 25-of-26 extra points... Made all three field goal attempts (53 LG) vs. Ten. (10/13)... Connected on all three field goal attempts vs. LAC (12/1), had makes from 52 and 53 yards and notched his sixth career game-tying or game-winning field goal in the last two minutes of the fourth quarter or overtime... Became the second Broncos kicker (K Matt Prater vs. Chi., 12/11/11) and sixth NFL kicker all-time to kick multiple 50-yard field goals with five minutes or less remaining in the fourth quarter/overtime of a single game in Week 13 against the Chargers... Moved into a tie for third place in franchise history with 141 made field goals while connecting on 3-of-4 attempts (75%) vs. Oak.

2018: McManus connected on 20-of-25 field goals (80.0%) for Denver and converted all 35 extra point attempts... Made a pair of 50-yard field goals (51, 53) vs. Sea. (9/19), giving him three career games with multiple 50+yard field goals...Posted his fourth-career game-winning kick (36 yds.) with 0:06 remaining vs. Oak. (9/16)... Kicked a 30-yard field goal to give him 100 made field goals for his career at NYJ (10/7), moving him past David Treadwell for fifth on the franchise's all-time field goal list... Kicked his fifth career game-winning field goal (34 yds.) at LAC (11/18).

2017: McManus ended the season 24-of-32 (75.0%) on field goal attempts and a perfect 27-for-27 on extra point attempts... Had four games with three made field goals... Finished the season with three field goals of 50-plus yards... Connected on all six extra point attempts vs. Dal. (9/17)... Made all three field goals (38, 35, 28) at Buf. (9/24)... Nailed a pair of 50-plus yard attempts (52, 53) at Phi. (11/5)... Connected on all three field goal attempts (39, 33, 36) vs. N.E. (11/12).

2016: McManus connected on 29 field goals—three from 50-plus yards—on 34 attempts (85.3%) and made 32-of-33 extra point attempts (97.0%)... Finished 4-of-5 on field goals (23, 43, 33, 35) vs. Ind. (9/18)... Kicked three field goals (35, 46, 45) vs. Atl. (10/9)... Kicked two field goals—including a 55-yard field goal as time expired in the first half—at Oak. (11/6)... Connected on 3-of-4 field goal attempts—including his seventh career 50-yard field goal to give him the third most in team history—and made a special-teams stop at N.O. (11/13)... Surpassed 300 points in his career against N.E. to become the 12th player (sixth fastest) in team history to reach that mark... Kicked a 52-yard field goal in the second quarter—his third 50-yard field goal of the season—in addition to running for six yards on a fake field goal attempt at K.C. (12/25).

2015: McManus tied for third in franchise history with a career-high 30 made field goals (35 attempts), including three game-winning kicks, and added 35 extra points (36 attempts) for 125 total points... Totaled 55 touchbacks on 78 kickoffs for the league's fourth-best percentage (70.5)... Was a perfect 10-for-10 on field goals in Denver's three postseason games to represent the second-most made field goals all-time in a single postseason... Began the season with 13 consecutive field goals, which tied for second in Broncos history to start a season... Was a perfect 4-for-4 (57, 56, 43, 33) vs. Bal. (9/13), becoming the second kicker in NFL history to convert two field goals of 56 yards or longer in the same game... Named AFC Special Teams Player for the Month for October after connecting on 10-of-11 field goals, including the first two game-winning kicks of his career... Kicked the game-winning 37-yard field goal on the first possession of overtime vs. Cin. (12/28)...

Tied an NFL postseason record with five made field goals (28, 41, 51, 41, 45) in Denver's AFC Divisional Playoff Game vs. Pit. (1/17)... Tied K Matt Prater with his seventh made field goal of the season (including postseason) from 50-plus yards, and connected on both of his attempts (52, 31) in Denver's AFC Championship Game vs. N.E. (1/24)... Drilled three field goals (34, 33, 30) in Denver's Super Bowl 50 victory vs. Car. (2/7).

2014: McManus, who spent the preseason with the N.Y. Giants before being traded to Denver on Aug. 26, appeared in 15 regular-season games and one playoff contest for the Broncos... Connected on 9-of-13 (.692) field goals and converted all 41 PATs in addition to ranking fourth in the NFL in touchback percentage (70.3 / 64-of-91)... Waived on Nov. 25 before being signed back to the active roster on Dec. 6 to handle kickoff duties for the remainder of the season.

2013: McManus, who entered the NFL with Indianapolis as a college free agent, competed with the Colts during the preseason before being waived on Aug. 26.

<u>COLLEGE</u>: McManus holds Temple University career records for points scored (338), field goals made (60) and attempted (83) and punting average (45.4)... Named the recipient of the 2012 College Football Performance Awards Specialist Trophy as the nation's best overall kicker after converting 14-of-17 field goals and 32-of-33 extra point tries for 74 points... Punted 54 times for 2,433 yards (45.1 avg.), including 15 kicks of 50-plus yards as a senior... Earned All-Big East first-team honors as a punter and was a second-team choice as a kicker.

PERSONAL: McManus was a four-year letter winner as a kicker and punter at North Penn High School in Lansdale, Pa.... Selected to play in the 2009 Big 33 All-Star Game... Named a first-team All-Suburban One Conference selection and a first-team *Times-Herald* All-Area pick as a senior... Scored 229 career points and helped his team win district championships in 2005 and 2008 and conference titles in 2006 and 2008... Majored in biology/pre-med at Temple... Co-founded the Anti Bully Squad to create a permanent solution to bullying through education, advocation, awareness and prevention.... Received the Broncos Community Ambassador Award for 2019... Brandon Tyler McManus was born on July 25, 1991 in Philadelphia.

McMANUS' REGULAR SEASON RECORD

				FIEL	D GOALS	5				PA	IS	
Club	G	1-19	20-29	30-39	40-49	50-59	60+	TOTAL	Pct.	Md./Att.	Pct.	Pts.
Denver	15	0/0	5/5	2/3	2/3	0/2	0/0	9/13	.692	41/41	1.000	68
Denver	16	0/0	12/12	8/8	5/8	5/7	0/0	30/35	.857	35/36	.972	125
Denver	16	0/0	9/9	10/10	7/9	3/5	0/1	29/34	.853	32/33	.970	119
Denver	16	0/0	6/8	11/12	4/6	3/5	0/1	24/32	.750	27/27	1.000	99
Denver	16	0/0	5/5	6/6	7/7	2/6	0/1	20/25	.800	35/35	1.000	95
Denver	16	0/0	6/6	9/9	10/12	4/6	0/1	29/34	.853	25/26	.962	112
Denver	15	0/0	6/6	4/5	8/8	10/13	0/2	28/34	.824	24/27	.889	108
Denver	17	0/0	7/8	6/6	8/8	4/8	1/1	26/31	.839	33/34	.970	111
Denver	16	0/0	6/7	3/5	10/10	8/11	0/2	27/35	.771	21/23	.913	96
ER TOTALS	143	0/0	62/66	59/64	61/71	39/63	1/9	222/273	.813	273/282	.968	939
	Denver	Denver 15 Denver 16 Denver 16 Denver 16 Denver 16 Denver 16 Denver 15 Denver 17 Denver 16	Denver	Denver	Club G 1-19 20-29 30-39 Denver 15 0/0 5/5 2/3 Denver 16 0/0 12/12 8/8 Denver 16 0/0 9/9 10/10 Denver 16 0/0 6/8 11/12 Denver 16 0/0 6/6 9/9 Denver 15 0/0 6/6 9/9 Denver 17 0/0 6/6 4/6 Denver 17 0/0 6/7 3/5 Denver 16 0/0 6/7 3/5	Club G 1-19 20-29 30-39 40-49 Denver 15 0/0 5/5 2/3 2/3 Denver 16 0/0 12/12 8/8 5/8 Denver 16 0/0 9/9 10/10 7/9 Denver 16 0/0 6/8 11/12 4/6 Denver 16 0/0 5/5 6/6 7/9 10/12 Denver 15 0/0 6/6 9/9 10/12 Denver 17 0/0 7/8 6/6 8/8 Denver 16 0/0 6/7 3/5 10/10	Denver 15 0/0 5/5 2/3 2/3 0/2 Denver 16 0/0 12/12 8/8 5/8 5/7 Denver 16 0/0 9/9 10/10 7/9 3/5 Denver 16 0/0 6/8 11/12 4/6 3/5 Denver 16 0/0 5/5 6/6 7/7 2/6 Denver 16 0/0 6/6 9/9 10/12 4/6 Denver 15 0/0 6/6 4/5 8/8 10/13 Denver 17 0/0 7/8 6/6 8/8 4/8 Denver 16 0/0 6/7 3/5 10/10 8/11	Club G 1-19 20-29 30-39 40-49 50-59 60+ Denver 15 0/0 5/5 2/3 2/3 0/2 0/0 Denver 16 0/0 12/12 8/8 5/8 5/7 0/0 Denver 16 0/0 9/9 10/10 7/9 3/5 0/1 Denver 16 0/0 6/8 11/12 4/6 3/5 0/1 Denver 16 0/0 5/5 6/6 7/7 2/6 0/1 Denver 16 0/0 6/6 9/9 10/12 4/6 0/1 Denver 15 0/0 6/6 4/5 8/8 10/13 0/2 Denver 17 0/0 7/8 6/6 8/8 4/8 1/1 Denver 16 0/0 6/7 3/5 10/10 8/11 0/2	Club G 1-19 20-29 30-39 40-49 50-59 60+ TOTAL Denver 15 0/0 5/5 2/3 2/3 0/2 0/0 9/10 9/13 Denver 16 0/0 12/12 8/8 5/8 5/7 0/0 30/35 Denver 16 0/0 9/9 10/10 7/9 3/5 0/1 29/34 Denver 16 0/0 6/8 11/12 4/6 3/5 0/1 24/32 Denver 16 0/0 6/6 9/9 10/12 4/6 0/1 29/34 Denver 15 0/0 6/6 9/9 10/12 4/6 0/1 29/34 Denver 15 0/0 6/6 9/9 10/12 4/6 0/1 29/34 Denver 15 0/0 6/6 4/5 8/8 10/13 0/2 28/34 Denver 17 0/0 7/8	Club G 1-19 20-29 30-39 40-49 50-59 60+ TOTAL Pct. Denver 15 0/0 5/5 2/3 2/3 0/2 0/0 9/0 9/13 .692 Denver 16 0/0 12/12 8/8 5/8 5/7 0/0 30/35 .853 Denver 16 0/0 6/8 11/12 4/6 3/5 0/1 29/34 .853 Denver 16 0/0 5/5 6/6 7/7 2/6 0/1 24/22 .750 Denver 16 0/0 6/6 9/9 10/12 4/6 0/1 29/34 .853 Denver 15 0/0 6/6 8/9 10/12 4/6 0/1 29/34 .853 Denver 15 0/0 6/6 8/9 10/12 4/6 0/1 29/34 .853 Denver 17 0/0 7/8 6/6 8/8	Club G 1-19 20-29 30-39 40-49 50-59 60+ TOTAL Pct. Md./Att. Denver 15 0/0 5/5 2/3 2/3 0/2 0/0 9/13 .692 41/41 Denver 16 0/0 12/12 8/8 5/8 5/7 0/0 30/35 857 35/36 Denver 16 0/0 9/9 10/10 7/9 3/5 0/1 29/34 .853 32/33 Denver 16 0/0 6/8 11/12 4/6 3/5 0/1 24/32 .750 22/727 Denver 16 0/0 5/5 6/6 7/7 2/6 0/1 29/34 .853 25/26 Denver 15 0/0 6/6 9/9 10/12 2/6 0/1 29/34 .853 25/26 Denver 15 0/0 6/6 8/8 18/1 10/13 0/2 28/34 .824	Club G 1-19 20-29 30-39 40-49 50-59 60+ TOTAL Pct. Md./Att. Pct. Denver 15 0/0 5/5 2/3 2/3 0/2 0/0 9/13 692 41/41 1.000 Denver 16 0/0 12/12 8/8 5/8 5/7 0/0 30/35 .853 32/33 .970 Denver 16 0/0 9/9 10/10 7/9 3/5 0/1 29/34 .853 32/33 .970 Denver 16 0/0 6/8 11/12 4/6 3/5 0/1 24/32 .750 27/27 1.000 Denver 16 0/0 5/5 6/6 7/7 2/6 0/1 29/34 .853 25/26 .962 Denver 16 0/0 6/6 9/9 10/12 4/6 0/1 29/34 .853 25/26 .962 Denver 15 0/0

ADDITIONAL STATISTICS: Kickoffs — 2014 (91 for 5,981 yards, 65.7 avg., 64 TBs), 2015 (78 for 5,012 yards, 64.3 avg., 55 TBs), 2016 (75 for 4,776 yards, 63.7 avg., 50 TBs), 2017 (65 for 4,114 yards, 63.3 avg., 45 TBs), 2018 (69 for 4,431 yards, 60.9 avg., 42 TBs), 2019 (72 for 4,634 yards, 64.4 avg., 55 TBs), 2020 (69 for 4,480 yards, 64.9 avg., 54 TBs), 2021 (76 for 4,950 yards, 65.1 avg., 62 TBs), 2022 (65 for 4,169 yards, 64.1 avg., 45 TB), TOTAL (660 for 42,547 yds., 64.5 avg., 472 TBs). Punts — 2015 (15 or 41) yards, 41.0 avg., 21.0 net, 1 TB), 2017 (1 for 26 yards, 26.0 avg., 26.0 net, 0 TB), TOTAL (2 for 67 yards, 33.5 avg., 23.5 net, 1 TB). Special-Teams tackles— 2015 (1), 2016 (3), 2017 (1), 2018 (1), 2019 (1), 2020 (1), 2021 (1), TOTAL (9). Carried one time for 6 yards at K.C. (12/25/16).

McMANUS' POSTSEASON RECORD

				FIEL	D GOALS	3				PA	Ts	
Year Club	G	1-19	20-29	30-39	40-49	50-59	60+	TOTAL	Pct.	Md./Att.	Pct.	Pts.
2014 Denver	1	0/0	0/0	0/0	0/0	0/0	0/0	0/0	.000	0/0	0.0	0
2015 Denver	3	0/0	1/1	4/4	3/3	2/2	0/0	10/10	1.000	3/3	100.0	33
CAREER TOTALS	4	0/0	1/1	4/4	3/3	2/2	0/0	10/10	1.000	3/3	100.0	33

ADDITIONAL STATISTICS: Kickoffs — 2014 (4 for 235 yards, 58.8 avg., 2 TBs), 2015 (17 for 1,102 yards, 64.8 avg., 14 TBs), TOTAL (21 for 1,337 yards, 63.7 avg., 16 TBs).

McMANUS' SINGLE-GAME HIGHS

(Postseason in parentheses)

Field goals made — 6, at New England, 10/18/20 (5 vs. Pittsburgh, 1/17/16). Field goals attempted — 6, twice, last vs. Las Vegas, 1/3/21 (5 vs. Pittsburgh, 1/17/16). Longest field goal made — 61, at L.A. Chargers, 1/2/22 (52 vs. New England, 1/24/16). 50+yard made — 2, 8x, last: at Baltimore, 12/4/22 (none). PATs made — 6, 3x, last at Arizona, 10/18/18 (2 vs. New England, 1/24/16). Points scored — 18, at New England, 10/18/20 (15 vs. Pittsburgh, 1/17/16).

McMANUS' GAME-WINNING KICKS (6)

Date	Opponent	Down/Tied	Distance	Time Left	Drive/T.O.P.
10/4/15	vs. Minnesota	20-20, 4th	39 yards	1:54, 4th	9-55/3:20
10/18/15	at Cleveland	23-23, OT	34 yards	4:57, OT	13-72/6:42
12/28/15	vs. Cincinnati	17-17, OT	37 yards	10:05, OT	14-61/5:00
9/16/18	vs. Oakland	19-17, 4th	36 yards	0:10, 4th	10-62/1:52
11/18/18	at L.A. Chargers	22-20, 4th	34 yards	0:03. 4th	7-76/1:51
12/1/19	vs I A Charners	20-20 4th	53 yards	0:03 4th	1-37/0:14



BRANDON McMANUS' 2022 GAME-BY-GAME

2022 E	DENVER (4-12))		F	IELD	GOA	LS				PA'	Ts	
Date	Opponent	P/S	10-19	20-29	30-39	40-49	50-59	60+	TOTAL	Pct.	Md./Att.	Pct.	Pts.
Sept 12		Ρ	0/0	1/1	1/1	1/1	0/0	0/1	3/4	.750	1/1	1.000	10
Sept 18	vs. Houston*	Ρ	0/0	2/2	0/0	0/0	1/1	0/0	3/3	1.000	1/1	1.000	10
Sept 25	vs. San Francisco	* P	0/0	0/0	0/0	0/0	1/2	0/0	1/2	.500	0/0	.000	3
Oct 2	at Las Vegas	Ρ	0/0	1/1	0/0	0/0	0/0	0/0	1/1	1.000	2/3	1.000	5
Oct 6	vs. Indianapolis	Ρ	0/0	0/0	1/2	2/2	0/0	0/0	3/4	.750	0/0	.000	9
Oct 17	at L.A. Chargers	Ρ	0/0	1/1	0/0	1/1	1/1	0/0	3/3	1.000	1/1	1.000	10
Oct 23	vs. N.Y. Jets	Ρ	0/0	0/0	0/0	1/1	0/1	0/0	1/2	.500	0/1	.000	3
Oct 30	at Jacksonville*	Ρ	0/0	0/0	0/0	0/0	0/0	0/0	0/0	.000	3.3	1.000	3
Nov 13	at Tennessee	Ρ	0/0	0/0	1/1	0/0	0/0	0/0	1/1	1.000	1/1	1.000	4
Nov 20	vs. Las Vegas	Ρ	0/0	0/1	0/0	2/2	1/1	0/0	3/4	.750	1/1	1.000	10
Nov 27	at Carolina	Ρ	0/0	1/1	0/0	0/0	0/1	0/0	1/2	.500	1/1	1.000	4
Dec 4	at Baltimore	Ρ	0/0	0/0	0/0	1/1	2/2	0/1	3/4	.750	0/0	.000	9
Dec 11	vs. Kansas City	Ρ	0/0	0/0	0/0	0/0	0/0	0/0	0/0	.000	4/4	1.000	4
Dec 18	vs. Arizona*	Ρ	0/0	0/0	0/1	0/0	1/1	0/0	1/2	.500	3/3	1.000	6
Dec 25	at L.A. Rams	Ρ	0/0	0/0	0/0	1/1	1/1	0/0	2/2	1.000	0/0	.000	6
Jan 1	at Kansas City	Ρ	0/0	0/0	0/0	1/1	0/0	0/0	1/1	1.000	3/3	1.000	6
Season	Totals	15/0	0/0	6/7	3/5	10/10	8/11	0/2	27/35	.771	21/23	.913	102



QUINN MEINERZ

GUARD/CENTER

6-3 • 320 • 2ND YR. • WISCONSIN-WHITEWATER

BORN: Nov. 15, 1998, in Hartford, Wis.
HIGH SCHOOL: Hartford (Wis.) Union High School
ACQUIRED: Draft #3a (98th overall), 2021
NFL YEAR: 2nd • YEAR WITH BRONCOS: 2nd

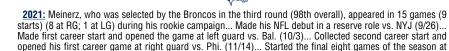
NFL GAMES PLAYED/STARTED: 27/21



MEINERZ AT A GLANCE:

- A second-year interior offensive lineman who started 21-of-27 games played at right guard for Denver from 2021-22.
- Appeared in 31 games (29 starts) over three seasons (2017-19) at the University of Wisconsin-Whitewater.
- Became the fifth Division-III player to be selected in the top 100 of an NFL draft.
- Started all 15 games in 2019, helping the Warhawks lead the Wisconsin Intercollegiate Athletic Conference in rushing (195.7 ypg) and first downs (310), while averaging 30.1 points and 376.7 yards per game.
- Earned All-Wisconsin Intercollegiate Athletic Conference, *Associated Press* and American Football Coaches Association first-team honors in 2019.
- Opened all 14 games in 2018, helping an offensive line that led the WIAC in scoring (39.2 ppg), rushing (240.5 ypg) and total offense (435.8 ypg), while ranking in the top 25 in scoring, first downs (260) and passing yards per completion (15.1).
- Played two games during his true freshman season at Wisconsin-Whitewater in 2017, earning WIAC Scholastic Honor Roll honors.
- Prepped at Hartford (Wis.) Union High School, where he competed in football, track & field and wrestling, while earning honorable mention all-state for offensive and defensive linemen.
- Selected by the Broncos in the third round (98th overall) of the 2021 NFL Draft.

CAREER TRANSACTIONS: Signed by Denver as a draft choice 7/24/21.



COLLEGE: Meinerz's 2020 collegiate season was canceled due to the COVID-19 pandemic... Started all 15 games played for Wisconsin-Whitewater in 2019, earning All-Wisconsin Intercollegiate Athletic Conference, Associated Press and American Football Coaches Association first-team honors... Helped the Warhawks lead the WIAC in rushing (195.7 ypg) and first downs (310), while averaging 30.1 points and 376.7 yards per game... Aided the team in advancing to Stagg Bowl XLVII, the Division-III national championship game... Won the team's Glen Wills Offensive Lineman Award along with the Most Valuable Player award... Named to WIAC Scholastic Honor Roll... Opened all 14 games for the Warhawks during his sophomore season in 2018... Named first team All-Wisconsin Intercollegiate Athletic Conference and was a National Strength and Conditioning Association All-American for his commitment to strength and conditioning... Helped the team lead the conference in scoring (39.2 ppg), rushing (240.5 ypg) and total offense (435.8 ypg), while ranking in the top 25 in scoring, first downs (260) and passing yards per completion (15.1)... Played two games during his true freshman season in 2017... Named to the WIAC Scholastic Honor Roll.

PERSONAL: Meinerz attended Hartford (Wis.) Union High School, where he was named honorable mention all state for offensive and defensive linemen during his tenure... Competed in football, track & field and wrestling... Participated in the 2021 Senior Bowl... Quinn Meinerz (pronounced: minors) was born on Nov. 15, 1998, in Hartford, Wis.


MEINERZ'S REGULAR SEASON RECORD

 Year
 Club
 G
 S

 2021
 Denver
 15
 9

 2022
 Denver
 12
 12

 CAREER TOTALS
 27
 21



LATAVIUS MURRAY

RUNNING BACK

6-3 • 230 • 10TH • **C**ENTRAL FLORIDA **B**ORN: Jan. 18, 1990, in Nedrow, N.Y.

HIGH SCHOOL: Onondaga Central (N.Y.) High School

Acquired: Free Agent, 2022

NFL YEAR: 10th • YEAR WITH BRONCOS: 1st

NFL GAMES PLAYED/STARTED: 134/75



MURRAY AT A GLANCE:

- A 10th-year running back from the University of Central Florida who has appeared in 134 games (75 starts), totaling 6,149 yards on 1,466 rushes (4.2 avg.) with 54 touchdowns along with 221 catches for 1,486 yards (6.7 avg.) with two touchdowns.
- Has posted the sixth-most rushing yards (6,149) among all active players and the eighth-most scrimmage yards (7,635) among all active running backs.
- Tallied 501 yards on 119 rushes (4.2 avg.) with six touchdowns with Baltimore in 2021.
- Had a career-high 12 rushing touchdowns with 788 yards on 195 rushes (4.0 avg.) along with 264 yards on 33 catches in 2016 with Oakland.
- Broke 1,000 yards (1,066) on 266 rushes (4.0 avg.) with six touchdowns along with 41 catches for 232 yards (5.7 avg.) in 2015.
- Totaled 2,424 yards on 453 rushes (5.4 avg.) with 37 touchdowns along with 524 yards on 50 catches (10.5 avg.) in four seasons (2008-12) with Central Florida.
- Accumulated 5,833 rushing yards with 72 touchdowns in three seasons at Onondaga Central High School in Nedrow, N.Y.
- Selected by the Raiders in the sixth round (181st overall) of the 2013 NFL Draft.

CAREER TRANSACTIONS: Signed by Oakland as a draft choice 6/7/13; Signed with Minnesota 3/16/17; Signed with New Orleans 3/13/19; Released by New Orleans 9/10/12; Signed by Baltimore 9/10/21; Signed by New Orleans (practice squad) 9/13/22; Signed by Denver 10/4/22.



2022: Posted 57 yards on 11 rushes (5.2 avg.) with one touchdown when he was elevated vs. Min. (10/2)... Signed by Denver on Oct. 4... Totaled a team-high 46 yards on 14 carries (3.3 avg.) and scored the game-winning touchdown from two yards out with 1:47 remaining at Jac. (10/30)... Had a team-high 49 rushing yards on 17 carries (2.9 avg.) with a one-yard rushing score while also tallying four catches for 23 yards (5.8 avg.) vs. L.V. (11/20)... Posted a season-high 92 yards on 13 carries (7.1 avg.) along with one catch for six yards (6.0 avg.) at Car. (11/27)... His 7.1 rushing average against the Panthers was the second-highest in a single game his career (min. 10 carries)... Posted a team-high 47 yards on 17 carries (2.8 avg.) along with four catches for 14 yards (3.5 avg.) at Bal. (12/4)... Posted a season-high 130 rushing yards on 24 rushes (5.4 avg.) with a 10-yard rushing touchdown and also caught a 12-yard reception vs. Ari. (12/18)... Had a team-high 56 yards on 12 carries (4.7 avg.) and four catches for 16 yards (4.0 avg.) at K.C. (1/1).

2021: Murray totaled 501 yards on 199 carries (4.2 avg.) with six touchdowns along with 10 catches for 75 yards (7.7 avg.) in 14 games (6 starts) with Baltimore... Rushed for a touchdown along with 28 yards on 10 attempts (2.8 avg.) at L.V. (9/13)... Scored his second rushing touchdown in back-to-back games after finding the endzone on nine rushes for 36 yards vs. K.C. (9/19)... Rushed for 59 yards and a touchdown on 18 rushes (3.3 avg.) at Den. (10/3)...Totaled 44 yards on nine rushes (4.9 avg.) with one touchdown vs. LAC (10/17)... Had a season-high 150 rushing yards on 16 carries (9.4 avg.) with a touchdown vs. Pit. (1/9).

2020: Murray saw action in 15 games (7 starts), producing 656 yards on 146 carries (4.5 avg.) with four touchdowns while also making 23 catches for 176 yards (7.7 avg.) with one touchdown with New Orleans... Tallied 64 yards on 14 rushes (4.6 avg.) with two touchdowns at Det. (10/4)... Had a season-high 124 yards on 19 carries (6.5 avg.) with two touchdowns at Den. (11/29)... Notched 72 yards on 12 rushes vs. Min. (12/25).

2019: Murray rushed 146 times for 637 yards (4.4 avg.) with five touchdowns and also tallied 235 receiving yards on 34 catches (6.9 avg.) with one touchdown in 16 games (8 starts)... Recorded his first touchdown of the season vs. Hou (9/9) along with 43 yards on six carries (7.2 avg.)... Had 119 rushing yards on 27 carries (4.4 avg.) along with two touchdowns at Chi. (10/20)... Produced his second consecutive 100-yard rushing game when he notched 102 yards on 21 carries (4.9 avg.) with one touchdown... Had 64 yards on seven carries (9.1 avg.) with one touchdown vs. Car. (11/24).

2018: Murray started 6-of-16 games, recording 578 yards on 140 rushes (4.1 avg.) with six touchdowns and also brought in 22 catches for 141 yards (4.1 avg.) with Minnesota... Began a four-game scoring streak when he set a career-high 155 rushing yards on 24 carries (6.5 avg.) with one touchdown vs. Ari. (10/14)... Had 69 yards on 15 rush attempts (4.6 avg.) with two touchdowns the next week at NYJ (10/21)... Scored in

his third straight game after going 56 rushing yards on 13 attempts (4.3 avg.) with one score... Post a score in his fourth consecutive game when he reached the endzone as well as 31 yards on 10 carries (3.1 avg.) vs. Det. (11/4)... Had 68 yards on 15 carries (4.5 avg.) with a score vs. Mia. (12/16).

2017: Murray rushed 216 times for 842 yards (3.9 avg.) with eight touchdowns and made 15 receptions for 103 yards (6.9 avg.) in 16 games (11 starts)... Had 113 yards on 18 rushes (6.3) with a touchdown vs. Bal. (10/22)... Notched a score along with 68 yards on 17 carries (4.0 avg.) at Was. (11/12)... Had two touchdowns when he carried the ball 15 times for 95 yards (6.3 avg.) vs. LAR (11/19)... Scored in his third consecutive game along with 84 yards on 20 rushes (4.2 avg.) at Det. (11/23)... Totaled 20 rushes for 76 yards (3.8 avg.) with a score vs. Cin. (12/17)... Reached the endzone twice vs. Chi. (12/31) while also tallying 111 yards on 20 rush attempts (5.6 avg.).

2016: Murray appeared in 14 games (12 starts) with Oakland, totaling 788 yards on 195 carries (4.0 avg.) with a career-high 12 touchdowns while also totaling 264 yards on 33 catches (8.0 avg.)... Began the season with a 59-yard, one touchdown performance on 14 rushes (4.2 avg.) at N.O. (9/11)... Had his second score in as many games when he carried the ball eight times for 57 yards (7.1 avg.) vs. Atl. (9/18)... Rushed 10 times for 37 yards (3.7 avg.) with a third score in as many games at Ten. (9/25)... Scored twice when he rushed 18 times for 59 yards (3.3 avg.) at Jac. (10/23)... Set a career-high in touchdowns (3) when he totaled 114 yards on 20 carries (5.7 avg.) vs. Den. (11/6)... Had 45 yards on 19 rushes (2.4 avg.) with a score vs. Car. (11/27)... Had his third multi-score game of the season vs. Buf. (12/4) along with 82 yards on 20 rush attempts (4.1 avg.)... Reached the endzone for the third straight game after rushing 22 times for 103 yards (4.7 avg.) and a score at K.C. (12/8).

2015: Murray posted career highs in rushing yards (1,066) and rushes (266) with six touchdowns while also having a career-high 41 receptions for 232 yards (5.7 avg.) while starting all 16 games... Rushed 15 times for 65 yards (4.3 avg.) with a score vs. Bal. (9/20)... Had his first 100-yard game of the season when he totaled 139 yards on 26 rush attempts (4.3 avg.) with a score at Cle. (9/27)... Had 85 rushing yards on 15 attempts (5.7 avg.) with a score at S.D. (10/25)... Notched his second 100-yard performance on the ground of the season after rushing 20 times for 113 yards (5.7 avg.) vs. NYJ (11/1)... Had 79 yards on 19 rushes (4.2 avg.) with a score vs. S.D. (12/24).

2014: Murray made 15 appearances (3 starts) and notched 424 yards on 82 rushes (5.2 avg.) with two touchdowns and also totaled 17 receptions for 143 yards (8.4 avg.)...Posted his first 100-yards rushing game and multi-score game of his career vs. K.C. (11/20), totaling 112 yards on four rushes (28.0 avg.) with two scores... Had 76 yards on 23 carries (3.3 avg.) vs. S.F. (12/7)... Carried the ball 23 times for 86 yards (3.7 avg.) vs. Buf. (12/21).

COLLEGE: Murray appeared in 45 games at the University of Central Florida, totaling 2,424 yards on 453 rushes (5.4 avg.) with 37 touchdowns and had 50 catches for 524 yards (10.5 avg.) with six touchdowns... Finished his career with the second-most overall touchdowns (44) and third in rushing touchdowns in school history... Named First-Team All-C-USA after rushing for 1,106 yards on 198 yards with 15 touchdowns during his senior season... Became the first player in school history to record a touchdown in nine straight games... Named team MVP following a season in which he produced 549 yards on 98 rushes with eight touchdowns and caught 17 passes for 242 yards with one touchdown.

PERSONAL: Murray attended Onondaga Central High School in Nedrow, N.Y.... Named the 2007 Gatorade Football Player of the Year in the state of New York after rushing for 175 times for 2,194 yards and 28 touchdowns... Also posted 78 tackles, three forced fumbles and returned two interceptions for touchdowns as a senior... Garnered first-team all-state honors after tallying 2,030 yards and 30 touchdowns on 193 carries during his junior season... Latavius Murray was born on Jan. 18, 1990 in Nedrow, N.Y.

			м	JRR	AY'S	RE	EGL	مار	R S	EΑ	SOI	N F	RE	COF	RD				
					RUS	HING				RE	CEIVIN	G				SCOR	ING		
Year	Club	G	S	No.	Yds.	Avg.	LG	TD	No.	Yds.	Avg.	LG	TD	TD	TDr	TDre	TDrt	2pt	Pts.
2014	Oakland	15	3	82	424	5.2	90t	2	17	143	8.4	46	0	2	2	0	0	0	12
2015	Oakland	16	16	266	1,066	4.0	54	6	41	232	5.7	23	0	6	6	0	0	0	36
2016	Oakland	14	12	195	788	4.0	42	12	33	264	8.0	39	0	12	12	0	0	0	72
2017	Minnesota	16	11	216	842	3.9	46	8	15	103	6.9	28	0	8	8	0	0	0	48
2018	Minnesota	16	6	140	578	4.1	38t	6	22	141	6.4	16	0	6	6	0	0	0	36
2019	New Orleans	16	8	146	637	4.4	30t	5	34	235	6.9	30	1	6	5	1	0	0	36
2020	New Orleans	15	7	146	656	4.5	36t	4	23	176	7.7	25	1	5	4	1	0	0	30
2021	Baltimore	14	6	119	501	4.2	46t	6	10	75	7.5	18	0	6	6	0	0	0	36
2022	N.O. / Den.	12	6	156	657	4.2	52	5	26	117	4.5	14	0	5	5	0	0	0	30
Caree	r Totals 1	34	75	1,466	6,149	4.2	90t	54	221	1,486	6.7	46	2	56	54	2	0	0	324
ADD11	TIONAL STATI	STIC	S: K	ickoff re	turns -	2014	(19 fo	r 429.	22.6 a	va., 38	3 LG. C	(DT C	. TO	TAL (15	9 for -	429. 2	2.6 av	a 38	3 LG.

MURRAY'S SINGLE GAME HIGHS

0 TD). Fumble Recoveries - 2015 (1), TOTAL (1).

(Postseason in parentheses)

Rushes — 27, at Chicago, 10/20/19 (19, vs. New Orleans, 1/14/18). Rushing yards — 155, vs. Arizona, 10/14/18 (50, vs. New Orleans, 1/14/18). Longest rush — 90t, vs. Kansas City, 11/20/14 (18, at Houston, 1/7/17). Rushing touchdowns — 3, vs. Denver, 11/6/16 (1, twice, last: vs. New Orleans, 1/14/18). Receptions — 9, vs. Arizona, 10/27/19 (2, 3x, last: vs. Chicago, 1/10/21). Receiving yards — 60, at Denver, 12/28/14 (17, vs. New Orleans, 1/14/18). Longest reception — 46, at Denver, 12/28/14 (13, vs. New Orleans, 1/14/18). Receiving touchdowns — 1, twice, last: vs. Kansas City, 12/20/20 (1, vs. Chicago, 1/10/21). Total touchdowns — 3, vs. Denver, 11/6/16 (1, 3x, last: vs. Chicago, 1/10/21)




MURRAY'S POSTSEASON RECORD

					RUSI	HING				RE	CEIVIN	G				SCOR	ING		
Year	Club	G	S	No.	Yds.	Avg.	LG	TD	No.	Yds.	Avg.	LG	TD	TD	TDr	TDp	TDrt	2pt	Pts.
2016	Oakland	1	1	12	39	3.3	18	1	1	12	12.0	12	0	1	- 1	Ö	0	0	6
2017	Minnesota	2	2	25	68	2.7	14	1	4	28	7.0	13	0	1	- 1	0	0	0	6
2019	New Orleans	1	0	5	21	4.2	8	0	1	4	4.0	4	0	0	0	0	0	0	0
2020	New Orleans	1	1	4	9	2.3	4	0	2	11	5.5	6t	1	1	0	- 1	0	0	6
Caree	r Totals	5	4	46	137	3.0	18	2	8	55	6.9	13	- 1	3	2	- 1	0	0	18

LATAVIUS MURRAY'S 2022 GAME-BY-GAME

2022 N	I.O (7-9) / DEN.	(4-12)		RU	SHIN	G			REC	EIVII	NG		SCOR	ING
Date	Opponent	P/S	No.	Yds.	Avg.	LG	TD	No.	Yds.	Avg.	LG	TD	2pt.	Pts.
Sept 18	vs. Tampa Bay				PF	RACTIC	E SQUA	۸D		•				
Sept 25	at Carolina				PF	RACTIC	E SQUA	۸D						
Oct 2	vs. Minnesota	Р	11	57	5.2	10	1	1	8	8.0	8	0	0	6
		SIG	ENED E	BY DENV	/ER FRO	M NEW	ORLE.	ans Pf	RACTICE	SQUAD	ON OC	T. 4		
Oct 6	vs. Indianapolis				IN	ACTIVE								
Oct 17	at L.A. Chargers	Р	15	66	4.4	14	0	1	-2	-2.0	-2	0	0	0
Oct 23	vs. N.Y. Jets	Р	8	24	3.0	4	1	2	-1	-0.5	1	-	0	6
Oct 30	at Jacksonville*	Р	14	46	3.3	9	1	1	13	13.0	13	0	0	6
Nov 13	at Tennessee	Р	9	24	2.7	10	0	3	23	7.7	14	0	0	0
Nov 20	vs. Las Vegas	Р	17	49	2.9	12	1	4	23	5.8	15	0	0	6
Nov 27	at Carolina	S	13	92	7.1	52	0	1	6	6.0	6	0	0	0
Dec 4	at Baltimore	S	17	47	2.8	7	0	4	14	3.5	6	0	0	0
Dec 11	vs. Kansas City	S	8	32	4.0	8	0	3	-1	-0.3	2	0	0	0
Dec 18	vs. Arizona*	S	24	130	5.4	35	1	1	12	12.0	12	0	0	6
Dec 25	at L.A. Rams	S	8	34	4.3	10	0	1	6	6.0	6	0	0	0
Jan 1	at Kansas City	S	12	56	4.7	19	0	4	16	4.0	8	0	0	0
Season 1	Totals	12/6	156	657	4.2	52	5	26	117	4.5	14	0	0	30



ALBERT OKWUEGBUNAM 85

TIGHT END

6-5 • 258 • 3RD YR. • MISSOURI BORN: April 25. 1998. in Springfield. III.

HIGH SCHOOL: Sacred Heart-Griffin High School, Springfield, III.

Acquired: Draft #4 (118th overall), 2020
NFL Year: 3rd • Year with Broncos: 3rd

NFL GAMES PLAYED/STARTED: 25/7

OKWUEGBUNAM AT A GLANCE:

- A third-year tight end who has appeared in 25 games (7 starts) for the Broncos (2020-22), recording 54 receptions for 546 yards (10.1 avg.) with four touchdowns in his career.
- Appeared in 14 games (6 starts) in 2021, totaling 33 receptions for 330 yards (10.0 avg.) with two touchdowns.
- Played four games for the Broncos in 2020, recording 11 receptions for 121 yards (11.0 avg.) with one score before being placed on injured reserve on Nov. 10 with a season-ending knee injury.
- Started 33 games (24 starts) during his collegiate career at the University of Missouri, totaling 98 receptions for 1,187 yards (12.1 avg.) with 23 touchdowns.
- Led all Missouri receivers in touchdown catches as a redshirt junior in 2019 with six scores on 26 receptions to go along with 306 yards (11.8 avg.).
- Was named a finalist for the John Mackey Award in 2018 while playing with Broncos quarterback Drew Lock, who set a then-SEC record for touchdown passes in a single-season (44).
- Spent two seasons (2017-18) with Lock, catching 72 passes for 881 yards (12.2 avg.) with 17 touchdowns during that time.
- Attended Sacred-Heart Griffin in Springfield, III., where he was a two-time state champion as a sophomore and junior.
- Selected by the Broncos in the fourth round (118th overall) of the 2019 NFL Draft.

CAREER TRANSACTIONS: Signed by Denver as a draft pick 7/22/20.



2022: Okwuegbunam set a season-high 45 yards on three catches, including a 25-yard touchdown catch from QB Russel Wilson, at Kansas City (1/1).

2021: Okwuegbunam appeared in 14 games (6 starts), totaling 33 receptions for 330 yards (10.0 avg.) with two touchdowns... Collected his second career touchdown on a four-yard pass, and added three receptions for 16 yards (5.3 avg.) at NYG (9/12)... Made first career start vs. Bal. (10/3)... Missed Weeks 5-7 after being placed on injured reserve on Oct. 9 with a hamstring injury... Returned to the lineup in Week 8, recording three catches for 34 yards (11.3 avg.) vs. Was. (10/31)... Led the team in receiving yards, garnered a career-long 64-yard catch, and collected three receptions for a career-high 77 yards (25.7 avg.) vs. Phi. (11/14)... Tallied his third career touchdown and added five receptions for 41 yards (8.2 avg.) vs. Det. (12/12).

2020: Okwuegbunam, who was drafted by the Broncos in the fourth round (118th overall) of the 2020 NFL Draft, appeared in four games as a rookie, collecting 11 receptions for 121 yards (11.0 avg.) with one touchdown.. Placed on injured reserve on Nov. 10 after sustaining a season-ending right knee injury (torn ACL)... Made his NFL debut at N.E. (10/18), collecting two receptions for 45 yards (22.5 avg.), including a season-long 27-yard grab in the second quarter... Caught all seven targets vs. K.C. (10/25) and recorded season highs in catches (7) and yards (60)... Registered his first career NFL touchdown on a nine-yard grab in the fourth quarter vs. LAC (11/1)... Posted a seven-yard grab at Atl. (11/8) before leaving the game with a knee injury.

COLLEGE: Okwuegbunam appeared in 11 games (9 starts) as a redshirt junior at the University of Missouri... Caught 26 passes for 306 yards (11.8 avg.) with six touchdowns... Notched two touchdown receptions vs. West Virginia (9/7) to mark his sixth career game with multiple touchdowns, the most among Missouri tight ends... Started all nine games in 2018, recording a career-high 43 receptions for 466 (10.8 avg.) and six touchdowns prior to suffering a season-ending injury... Was named a finalist for the John Mackey Award while playing with quarterback Drew Lock, who set a then-Southeastern Conference record for touchdown passes in a single-season (44)... Started 6-of-13 games played during his redshirt freshman season totaling 29 receptions for 415 yards (14.3 avg.)... Tallied 11 touchdowns during the season to lead the SEC as well as all tight ends and freshman receivers in the country... Earned second-team All-SEC and Freshman All-SEC honors... Logged four games with at least two touchdowns, including a three-touchdown performance vs. Idaho (10/21).

PERSONAL: Okwuegbunam attended Sacred Heart-Griffin High School in Springfield, Ill., where he was a standout basketball player and wide receiver... Named an All-State Special Mention from the News-Gazette

as a senior after hauling in 44 passes for 891 yards (20.3 per catch) with 17 touchdowns at the Class 6A level... Helped lead Sacred-Heart Griffin to Class 5A State Championships in both 2013 and 2014... Hauled in 31 catches for 568 yards (18.3 avg.) with 11 touchdowns as a junior... Albert Okwuegbunam (pronounced: (OWE-kwoo-AY-boo-nom) was born on April 25, 1998 in Springfield, III.

0	KWU	JEG	BUN	IAM'	S RE	GUL	AR S	EASC	N R	ECC	RD		
				REC	CEIVING					SCOR	ING		
Year Club	G	S	No.	Yds.	Avg.	LG	TD	TD	TDre	TDru	TDrt	2pt	Pts.
2020 Denver	4	0	11	121	11.0	27	1	1	1	0	0	.0	6
2021 Denver	14	6	33	330	10.0	64	2	2	2	0	0	0	12
2022 Denver	7	1	10	95	9.5	25t	1	1	1	0	0	0	6
CAREER TOTALS	25	7	54	546	10.1	64	4	4	4	0	0	0	24

OKWUEGBUNAM'S SINGLE-GAME HIGHS

(Postseason in parentheses)

 $\begin{array}{l} \textbf{Receptions} - 7, \text{ vs. Kansas City, } 10/25/20 \text{ (none)}. & \textbf{Receiving yards} - 77, \text{ vs. Philadelphia, } 11/14/21 \text{ (none)}. & \textbf{Longest reception} - 64, \text{ vs. Philadelphia, } 11/14/21 \text{ (none)}. & \textbf{Receiving touchdowns} - 1, 4x, \text{ last: at Kansas City, } 1/1/23 \text{ (none)}. \\ \end{array}$

ALBERT OKWUEGBUNAM'S 2022 GAME-BY-GAME

2022 DI	ENVER (4-12)		1	REC	EIVIN	IG		SCOR	ING
Date	Opponent	P/S	No.	Yds.	Avg.	LG	TD	2pt.	Pts.
Sept 12	at Seattle	Р	5	33	6.6	12	0	0	0
Sept 18	vs. Houston*	Р	0	0	_	_	0	0	0
Sept 25	vs. San Francisco*	Р	1	12	12.0	12	0	0	0
Oct 2	at Las Vegas	Р	0	0	_	_	0	0	0
Oct 6	vs. Indianapolis	Р	1	5	5.0	5	0	0	0
Oct 17	at L.A. Chargers			11	VACTIVE				
Oct 23	vs. N.Y. Jets				VACTIVE				
Oct 30	at Jacksonville*				VACTIVE				
Nov 13	at Tennessee				ID NOT				
Nov 20	vs. Las Vegas				ID NOT				
Nov 27	at Carolina			11	VACTIVE				
Dec 4	at Baltimore			11	VACTIVE				
Dec 11	vs. Kansas City	Р	0	0	_	_	0	0	0
Dec 18	vs. Arizona*				VACTIVE				
Dec 25	at L.A. Rams			11	VACTIVE	Ξ			
Jan 1	at Kansas City	S	3	45	15.0	25t	1	0	6
Season T	otals	7/1	10	95	9.5	25t	1	0	6



MIKE PURCELL

DEFENSIVE LINE

6-3 • 328 • 7TH YR. • WYOMING

BORN: April 20, 1991 in Highlands Ranch, Colo.
HIGH SCHOOL: Highlands Ranch (Colo.) High School

Acquired: Free Agent, 2019

NFL YEAR: 7th • YEAR WITH BRONCOS: 4th NFL GAMES PLAYED/STARTED: 73/34



PURCELL AT A GLANCE:

- A seventh-year defensive lineman who has appeared in 73 career games (34 starts) with the 49ers (2014-16) and Broncos (2019-22) in addition to competing on practice squads with San Francisco (2013), Chicago (2017), Carolina (2017), New England (2017) and Kansas City (2017).
- Totaled 183 tackles (105 solo), three sacks (16 yds.), one pass defensed, one forced fumble and two fumble recoveries during his career.
- Appeared in 13 games (10 starts) in 2021, totaling 33 tackles (17 solo), one pass defensed and one fumble recovery.
- Started all six games played with the Broncos in 2020, totaling 15 tackles (10 solo) and one sack (10 yds.) before being placed on injured reserve with a season-ending foot injury.
- Started 7-of-13 games played with Denver in 2019, recording a career-best 48 tackles (28 solo).
- Totaled 14 tackles (13 solo) and three sacks in eight regular season games played with the Salt Lake Stallions of the Alliance of American Football.
- Appeared in 15 games (5 starts) with the 49ers in 2016, registering 26 tackles (17 solo) and one forced fumble.
- Played 42 games (36 starts) at the University of Wyoming, posting 197 tackles, four sacks, three forced fumbles and two fumble recoveries in his four-year collegiate career.
- Joined the Broncos as a free agent on April 22, 2019.
- Entered the NFL with the 49ers as a college free agent on May 7, 2013.

CAREER TRANSACTIONS: Signed by San Francisco as a college free agent 5/7/13; Waived by San Francisco 8/31/13; Signed by San Francisco (practice squad) 9/2/13; Signed by San Francisco (active roster) 1/21/14; Waived by San Francisco 8/30/14; Signed by San Francisco (practice squad) 8/31/14; Signed by San Francisco (active roster) 12/19/14; Released by San Francisco 5/2/17; Claimed off waivers by L.A. Rams 5/3/17; Released by L.A. Rams 9/2/17; Signed by Chicago (practice squad) 9/19/17; Released by Chicago 10/6/17; Signed by Carolina (practice squad) 10/10/17; Released by Carolina 10/14/17; Signed by New England (practice squad) 10/25/17; Released by New England 10/26/17; Signed by New England (practice squad) 11/2/17; Released by Kansas City 4/30/18; Signed by Kansas City 7/27/18; Released by Kansas City 9/1/18; Signed by Denver 4/22/19; Re-signed by Denver 4/17/20; Re-signed by Denver 8/31/22.



2022: Purcell picked up five solo tackles and ran QB Jimmy Garoppolo out of the end zone to pick up a safety in the 11-10 win vs. S.F. (9/25)... His safety was the first by a Broncos since the 2015 season... Had five tackles (3 solo) and recovered a fumble at Ten. (11/13).

2021: Purcell appeared in 13 games (10 starts), totaling 33 tackles (17 solo), one pass defensed and one fumble recovery... Recorded five tackles (4 solo) vs. Bal. (10/3)... Collected his first career pass defensed at Pit. (10/10)... Nabbed four tackles (2 solo) vs. L.V. (10/17)... Tied career high with six tackles (5 solo) at Cle. (10/21)... Posted first career fumble recovery and added three assisted tackles at L.V. (12/26)... Added four tackles (1 solo) vs. K.C. (1/8).

2020: Purcell started all six games played with the Broncos, totaling 15 tackles (10 solo) and a sack (10 yds.) before being placed on injured reserve on Oct. 27 with a foot injury (fractured foot)... Posted a season-high five tackles (4 solo) vs. Ten. (9/14)... Notched his first sack of the season (10 yds.) and the second of his career at Pit. (9/20)... Tied season-high with five defensive stops (3 solo) at NYJ (10/1)... Started Denver's Week 7 game vs. K.C. (10/25) before leaving the game with a foot injury.

2019: Purcell saw action in 13 games (7 starts) with Denver and recorded a career-best 48 tackles (28 solo)... Began the year with the Salt Lake Stallions of the Alliance of American Football, recording 14 tackles (13 solo) in eight games... Made his Broncos debut at Oak. (9/9)... Was inactive in four games before seeing action in Week 5 at LAC (10/6)... Posted five solo tackles, including two for loss vs. Ten. (10/13)... Collected



five tackles (4 solo) vs. K.C. (10/17)... Totaled five tackles (4 solo) at Min. (11/17)... Recorded five tackles (2 solo) at K.C. (12/15), vs. Det. (12/22) and vs. Oak. (12/29).

2018: Purcell spent training camp with Kansas City before being released on Sep. 1.

2017: Purcell spent the season competing on practice squads with Chicago, Carolina, New England and Kansas City.

2016: Purcell saw action in a career-high 15 games (5 starts) with San Francisco and totaled 26 tackles (17 solo) and one forced fumble... Had a career-high six tackles (all solo) at Sea. (9/25)... Forced a fumble and made two tackles at Buf. (10/16).

2015: Purcell played in eight games (3 starts) with San Francisco and recorded 15 tackles (11 solo) and one sack (4 yds.)... Sacked Carson Palmer (4 yds.) vs. Ari. (11/29).

2014: Purcell spent the first 14 weeks of the season on San Francisco's practice squad before being signed to the active roster on Dec. 19... Played in the final two games of the season and recorded one tackle.

2013: Purcell, who entered the NFL as a college free agent with San Francisco on May 7, spent his rookie season on the club's practice squad.

<u>COLLEGE</u>: Purcell played 42 games (36 starts) at the University of Wyoming and totaled 197 tackles, four sacks, three forced fumbles and two fumble recoveries in his four-year career... Earned first-team All-Mountain West Conference honors as a senior after recording 83 tackles, 1.5 sacks and two forced fumbles... Registered 48 tackles, two sacks and one fumble recovery as a junior... Totaled 57 tackles, a half sack and one forced fumble as a sophomore... Recorded nine tackles as a freshman.

PERSONAL: Purcell attended Highlands Ranch (Colo.) High School, where he earned second-team all-state honors as a senior... Mike Purcell was born on April 20, 1991 in Highlands Ranch, Colo.

	PURCELL'S REGULAR SEASON RECORD														
Year	Club	G	S	UT	Α	TT	S-Yds.	I-Yds.	PD	FF	FR	TD-Int.	TD-FR	S	Pts.
2014	San Francisc	2	0	1	0	1	0-0	0-0	0	0	0	0	0	0	0
2015	San Francisc	8 0	3	11	4	15	1-4	0-0	0	0	0	0	0	0	0
2016	San Francisc	15	5	17	9	26	0-0	0-0	0	1	0	0	0	0	0
2019	Denver	13	7	28	20	48	0-0	0-0	0	0	0	0	0	0	0
2020	Denver	6	6	10	5	15	1-10	0-0	0	0	0	0	0	0	0
2021	Denver	13	10	17	16	33	0-0	0-0	1	0	1	0	0	0	0
2022	Denver	16	3	21	24	45	1.5-2.5	0-0	0	0	1	0	0	0	0
CARE	ER TOTALS	73	34	105	78	183	3.5-16.5	0-0	1	- 1	2	0	0	0	0

MIKE PURCELL'S 2022 GAME-BY-GAME

2022 D	ENVER (4-12)		T/	CKLE	ES						
Date	Opponent	P/S	UT	Α	TT	S-Yds.	I-Yds.	PD	FF	FR	
Sept 12	at Seattle	Р	0	1	1	0-0	0-0	0	0	0	
Sept 18	vs. Houston*	Р	1	1	2	0-0	0-0	0	0	0	
Sept 25	vs. San Francisco*	Р	4	1	5	1-2	0-0	0	0	0	
Oct 2	at Las Vegas	Р	3	1	4	0-0	0-0	0	0	0	
Oct 6	vs. Indianapolis	S	1	1	2	0-0	0-0	0	0	0	
Oct 17	at L.A. Chargers	Р	1	2	3	0-0	0-0	0	0	0	
Oct 23	vs. N.Y. Jets	Р	0	5	5	0.5-0.5	0-0	0	0	0	
Oct 30	at Jacksonville*	Р	1	1	2	0-0	0-0	0	0	0	
Nov 13	at Tennessee	S	3	2	5	0-0	0-0	0	0	1	
Nov 20	vs. Las Vegas	Р	1	1	2	0-0	0-0	0	0	0	
Nov 27	at Carolina	Р	1	1	2	0-0	0-0	0	0	0	
Dec 4	at Baltimore	Р	1	1	2	0-0	0-0	0	0	0	
Dec 11	vs. Kansas City	Р	1	3	4	0-0	0-0	0	0	0	
Dec 18	vs. Arizona*	Р	1	2	3	0-0	0-0	0	0	0	
Dec 25	at L.A. Rams	Р	1	0	1	0-0	0-0	0	0	0	
Jan 1	at Kansas City	S	1	1	2	0-0	0-0	0	0	0	
Season T	otals	16/3	21	24	45	1.5-2.5	0-0	0	0	1	



DALTON RISNER

THARR

6-5 • 312 • 4TH YR. • KANSAS STATE
BORN: July 13, 1995, in Branson, Mo.
HIGH SCHOOL: Wiggins (Colo.) High School
ACQUIRED: Draft #2 (41st overall), 2019
NFL YEAR: 4th • YEAR WITH BRONCOS: 4th

NFL GAMES PLAYED/STARTED: 62/62

in, Mo. igh School

RISNER AT A GLANCE:

- A fourth-year offensive lineman from Kansas State University who has started all 62 games played with Denver (2019-22).
- Logged 832 offensive snaps while starting all 15 games played at left guard in 2021.
- Opened all 16 games at left guard for the Broncos in 2020, allowing zero sacks and having no penalties called against him.
- Named to the All-Rookie Team after starting 16 games at left guard as a rookie with Denver in 2019.
- Finished as one of 10 rookies in the NFL to start all 16 games and ranked eighth among the league's rookies with 1,035 snaps played.
- Ended his initial season as the first interior lineman in team history to start all 16 games as a rookie (G Tom Glassic started all 14 games played in 1976).
- Opened all 50 games played (38 at RT; 12 at C) during his five-year collegiate career at Kansas State (2014-18).
- Earned first-team All-Big 12 Conference honors in three consecutive seasons (2016-18), becoming just the fourth offensive lineman in conference history to earn that distinction.
- Selected by the Broncos in the second round (41st overall) of the 2019 NFL Draft. CAREER TRANSACTIONS: Signed by Denver as a draft choice 7/16/19.



2021: Started 15 games played, logging the third-most offensive snaps (832) among the offensive line... Missed the final game of the season and was placed on injured reserve (elbow) on Jan. 5.

2020: Started all 16 games for the second consecutive year, allowing zero sacks and having no penalties called against him.

2019: Selected by Denver in the second round (41st overall) of the 2019 NFL Draft, Risner was named to the PFWA's All-Rookie Team after starting all 16 games at left guard... Finished the season as one of 10 rookies in the NFL to start all 16 games and ranked eighth among the league's rookies with 1,035 snaps played... Became the first interior lineman in team history to start all 16 games as a rookie (G Tom Glassic started all 14 games played in 1976).

<u>COLLEGE</u>: Risner started all 50 games played (38 at RT; 12 at C) during his five-year collegiate career at Kansas State University (2014-18)... Earned a number of on-field recognitions, including first-team All-American and Big-12 Conference as well as the league's Offensive Lineman of the Year as a redshirt senior... Honored for his off-the-field leadership and character by being named a finalist for the Lombardi Award, Jason Witten Collegiate Man of the Year, William V. Campbell Trophy, Wuerffel Trophy and Senior CLASS Award... Opened all 12 games at right tackle in 2017, earning first-team All-Big 12 honors for the second consecutive season... Started all 13 games at right tackle in 2016 and was selected first-team All-Big 12.

PERSONAL: Risner attended Wiggins (Colo.) High School, where he was selected to *The Denver Post's* All-Colorado team as a junior and senior... Also competed in track (shot put) and basketball in high school... Graduated from Kansas State with a communication studies degree... Was named the Broncos 2019 Community Rookie of the Year after volunteering at nearly 20 community events and speaking to students across Colorado about the importance of having a positive attitude, being a good teammate and continuing to positively impact others through love and kindness through his RisnerUp Foundation. Dalton Risner (pronounced RISE-ner) was born on July 13, 1995 in Branson, Mo.

RISNER'S REGULAR SEASON RECORD

Year	Club	G	S
2019	Denver	16	16
2020	Denver	16	16
2021	Denver	15	15
2022	Denver	15	15
CARF	R TOTALS	62	62

ADDITIONAL STATISTICS: Miscellaneous tackles — 2019 (1), 2020 (2), TOTAL (3).



BRETT RYPIEN

QUARTERBACK

6-2 • 202 • 4TH YR. • BOISE STATE BORN: July 9, 1996, in Columbia, Mo.

HIGH SCHOOL: Shadle Park High School, Spokane, Wash.

Acquired: College Free Agent, 2019
NFL Year: 4th • Year with Broncos: 4th

NFL GAMES PLAYED/STARTED: 8/3

RYPIEN AT A GLANCE:

- A fourth-year quarterback who has appeared in eight career regular-season games (3 starts) with Denver (2020-22), completing 80-of-130 passes (61.5%) for 778 yards with four touchdowns and eight interceptions (62.9 rtg.) in his career.
- Appeared in one game in a reserve role in 2021, logging three offensive snaps.
- Played in three games (1 start) with the Broncos in 2020, completing 27-of-40 passes (67.5%) for 295 yards with two touchdowns and four interceptions (66.1 rtg.).
- Started 49-of-50 games played at Boise State and led the Broncos to a 37-12 record as their starting quarterback during his collegiate career.
- Was named MWC Offensive Player of the Year and earned his third selection to the All-Mountain West first team following his senior season.
- Entered the NFL with Denver as a college free agent on May 2, 2019.

CAREER TRANSACTIONS: Signed by Denver as a college free agent 5/2/19; Waived by Denver 8/31/19; Signed by Denver (practice squad) 9/1/19; Signed by Denver (active roster) 11/1/19; Waived by Denver 11/30/19; Signed by Denver (practice squad) 12/2/19; Signed by Denver (active roster) 12/31/19; Waived by Denver 9/5/20; Signed by Denver (practice squad) 9/6/20; Signed by Denver (active roster) 9/25/20; Waived by Denver 8/31/21; Signed by Denver (practice squad) 9/1/21; Promoted from practice squad to active roster 9/28/21.



2022: Rypien made his season debut vs. NYJ (10/23/22), going 24-of-46 for 225 yards (56.9 rtg.)... Came in relief vs. K.C. (12/11), finishing the game with 16 yards and a touchdown on 4-of-8 passing (56.2 rtg.)... Started his second game of the season, completing 21-of-26 passes for 197 yards with one touchdown and one interception (95.0 rtg.)... His 80.8 completion percentage was tied for the ninth-highest in a single game among Broncos signal-callers.

2021: Rypien, who was promoted from the practice squad to the active roster on Sept. 28, appeared in one game, logging three offensive snaps... Competed on the team's practice squad for the first three weeks of the season... Made his season debut in Week 17 at LAC (1/2).

2020: Rypien appeared in three games (1 start) with the Broncos, completing 27-of-40 passes (67.5%) for 295 yards with two touchdowns and four interceptions (66.1 rtg.)... Made his NFL debut vs. T.B. (9/27), entering the game in relief and completing 8-of-9 passes (88.9%) for 53 yards with one interception (51.6 rtg.)... Made his first career start, led first career fourth quarter comeback and captured first win as a starter while completing 19-of-31 passes (61.3%) for 242 yards with two touchdowns and three interceptions (67.6 rtg.) in a 37-28 victory at NYJ (10/1).

2019: Rypien, who entered the NFL with Denver as a college free agent, spent the first eight weeks of the season on the team's practice squad before being promoted to the active roster on Nov. 1... Did not play in Games 9-11... Spent the final five weeks on Denver's practice squad.

COLLEGE: Rypien started 49-of-50 games played and led the Broncos to a 37-12 record as their starting quarterback... Completed 1,036-of-1,618 passes (64.0%) for 13,581 yards with 90 touchdowns and 29 interceptions (149.3 rtg.) in addition to adding five touchdowns (3 rushing, 2 receiving)... Finished his career as the Mountain West Conference's all-time leader in passing yards (13,581), completions (1,036), and 300-yard passing games (21)... Named MWC Offensive Player of the Year and earned his third selection to the All-Mountain West first team following his senior season... Ended his final collegiate campaign with personal bests in passing yards (3,705), completions (301), attempts (447), touchdown passes (30) and passer rating (156.0)... Completed 218-of-348 passes (62.6%) for 2,877 yards with 16 touchdowns and six interceptions (143.8 rtg.) during his junior season... Chosen to the MWC first team for the second time in his career... Led the MWC in passing yards (3,646) and was second in touchdown passes (24) on 394 attempts (61.9% / 155.7).

4



rtg.) as a sophomore... Chosen as the MWC Freshman of the Year and was named first-team all-conference after his freshman season... Started 10-of-11 games in 2015, completing 273-of-429 passes (63.6%) for 3,353 yards with 20 touchdowns and eight interceptions (140.9 rtg.).

PERSONAL: Rypien concluded his high school career at Shadle Park High School in Spokane, Wash., as the state's all-time passing leader with 13,044 yards and 134 touchdowns... Named the Washington State Player of the Year as a high school senior by the Seattle Times, the Tacoma News Tribune and the Associated Press... His uncle, former NFL quarterback Mark Rypien, was named Super Bowl XXVI MVP with Washington... Brett Rypien (pronounced: RIP-en) was born on July 9, 1996 in Spokane, Wash.

RYPIEN'S CAREER GAME-WINNING DRIVES IN 4TH QTR. OR OVERTIME (I)

Date	Opponent	Down/Tied	Won	Game-Winning Play	Time Left	Drive/T.O.P.	Rypien's Drive Stats
10/1/20	at N.Y. Jets	28-27	37-28	McManus 53 FG	3:13	9-40/3:15	2-5-38


RYPIEN'S REGULAR SEASON RECORD

PASSING													
Year Club	G	S	Att. C	omp.	Pct.	Yds.	Yds./Att.	TD	%	Int.	% LG	Sack/Yds.	Rtg.
2019 Denver	0	0	0	0	0.0	0	_	0	0.0	0	0 0	0/0	_
2020 Denver	3	1	40	27	67.5	295	7.4	2	5.0	4	10.0 48t	1/0	66.
2021 Denver	1	0	0	0	0.0	0	_	0	0.0	0	0.0	0/0	_
2022 Denver	4	2	88	53	60.2	438	5.5	2	2.5	4	4.5 45	8/47	63.8
CAREER TOTALS	8	3	130	80	61.6	733	6.0	4	3.3	8	6.2 48t	9/47	62.9

		SCORING									
Year Club	Att.	Yds.	Avg.	LG	TD	TD	TDr	TDp	TDrt	2pt	Pts.
2019 Denver	0	0	0.0	_	0	0	0	Ö	0	0	0
2020 Denver	5	-5	-1.0	-1	0	2	0	2	0	0	12
2022 Denver	6	7	1.2	6	0	0	0	0	0	0	0
CAREER TOTALS	11	2	0.2	6	0	2	0	0	0	0	12

BRETT RYPIEN'S 2022 GAME-BY-GAME

(Victories asterisked)															
2022 DENVER	R (4-12)			P	ASSI	NG						RUS	HING	3	
Opponent	P/S	Att.	Comp.	Yds.	Pct.	TD	INT	LG	S/Yds.	Rtg.	Att.	Yds.	Avg.	LG	TD
at Sea. (9/12)								PLAY							
vs. Hou. (9/18)*						N DIC	IOT I	PLAY							
vs. S.F. (9/25)*)ID N	IOT I	PLAY							
at L.V. (10/2)								PLAY							
vs. Ind. (10/6)								PLAY							
at LAC (10/17)						N DIC	IOT I	PLAY							
vs. NYJ (10/23)	S	46	24	225	52.2	0	1	45	1/6	56.9	3	9	3.0	6	0
at Jac. (10/30)*								PLAY							
at Ten. (11/13)					_			PLAY							
vs. L.V. (11/20)					_			PLAY							
at Car. (11/27)								PLAY							
at Bal. (12/4)						DID N	IOT	PLAY							
vs. K.C. (12/11)	Р	8	4	16	50.0	1	1	7t	0/0	56.2	1	0	0.0	0	0
vs. Ari. (12/18)*	S	26	21	197	80.8	1	1	19	7/41	95.0	2	-2	-1.0	-1	0
at LAR (12/25)	Р	8	4	45	50.0	0	_1	19	0/0	27.6	0	0	_	_	0
at K.C. (1/1)						DID N	IOT I	PLAY							
Season Totals	4/2	88	53	483	60.2	2	4	45	8/47	63.8	6	7	1.2	6	0



ERIC SAUBERT

TIGHT END

6-5 • 253 • 5TH Yr. • DRAKE BORN: May 9, 1994, in Chicago

HIGH SCHOOL: Hoffman Estates (III.) High School

Acquired: Free Agent, 2021

NFL YEAR: 5th • YEAR WITH BRONCOS: 2nd NFL GAMES PLAYED/STARTED: 73/14

The state of the s

SAUBERT AT A GLANCE:

- A fifth-year tight end who has played 73 career regular-season games (14 starts) with Atlanta (2017-18), Chicago (2019), Jacksonville (2020) and Denver (2021-22).
- Recorded 33 catches for 280 yards (8.5 avg.) and two touchdowns to go along with 12 special-teams tackles during his career.
- Appeared in all 17 games (4 starts) for Denver in 2021, totaling eight receptions for 47 yards (5.9) with one touchdown.
- Appeared in eight games (4 starts) with the Jaguars in 2020, posting three catches for 16 yards (5.3 avg.) and two special-teams stops.
- Saw action in two games with the Bears in 2019, tallying two receptions for 21 yards (10.5 avg.).
- Played 30 games (1 start) with the Falcons (2017-18), registering five catches for 48 yards (9.6 avg.).
- · Signed by Denver as a free agent on May 3, 2021.
- Selected by the Falcons in the fifth round (174th overall) of the 2017 NFL Draft.

CAREER TRANSACTIONS: Signed by Atlanta as a draft pick 5/11/17; Traded from Atlanta to New England 8/12/19; Waived by New England 8/31/19; Signed by Oakland (practice squad) 9/2/19; Signed by Chicago (practice squad) 11/30/19; Waived by Chicago 9/16/20; Signed by Jacksonville (practice squad) 9/19/20; Signed by Denver 5/3/21; Re-Signed by Denver 5/4/22.



2022; Saubert posted his second career touchdown after catching the game-winning pass from QB Russell Wilson vs. Hou. (9/18).

2021: Saubert, who signed with the Broncos as a free agent on May 3 2021, appeared in all 17 games (4 starts), totaling eight receptions for 47 yards (5.9 avg.) with one touchdown... Made his first start of the season at Pit. (10/10)... Set season highs in catches (3), receiving yards (23) and longest catch (11) vs. L.V. (10/17)... Recorded his first career touchdown on a one-yard catch vs. LAC (11/28).

2020: Saubert appeared in eight games (4 starts) with Jacksonville... Recorded three catches for 16 yards (5.3 avg.) to go along with two special-teams tackles.

2019: Saubert saw action in two games with Chicago... Posted two catches for 21 yards (10.5 avg.).

2018: Saubert played all 16 games (1 start) with Atlanta... Collected five catches for 48 yards (9.6 avg.) in addition to tallying three special-teams stops.

2017: Saubert, who was drafted by the Falcons in the fifth round (174th overall) of the 2017 NFL Draft, played 14 games and recorded one special-teams tackle.

COLLEGE: Saubert saw action in 41 games over four collegiate seasons (2013-16) at Drake University... Recorded 190 catches for 2,253 yards (11.9 avg.) with 21 touchdowns during his collegiate career... Earned his fourth All-PFL (Pioneer Football League) accolade and was named first-team PFL after posting 56 receptions for 776 yards (13.9 avg.) with 10 scores during his senior season... Finished the 2016 campaign with the 19th most touchdowns in the nations (10) while ranking second among tight ends with 70.5 receiving yards per contest.

PERSONAL: Saubert attended Hoffman Estates (III.) High School, where he was a two-year football and basketball letter winner... Selected to the Mid-Suburban League all-conference team and the *Daily Herald* all-area team as a senior... Earned a spot on the A-Honor Roll as well as the Outstanding Service Award from Hoffman Estates High School... Eric Saubert (pronounced: saw-BERT) was born on May 9, 1994 in Chicago.

SAUBERT'S REGULAR SEASON RECORD													
	SCORING												
Year Club	G	S	No.	Yds.	Avg.	LG	TD	TD	TDr	TDp	TDrt	2pt	Pts.
2017 Atlanta	14	0	0	0	_	_	0	0	0	Ö	0	0	0
2018 Atlanta	16	1	5	48	9.6	17	0	0	0	0	0	0	0
2019 Chicago	2	0	2	21	10.5	11	0	0	0	0	0	0	0
2020 Jacksonville	8	4	3	16	5.3	9	0	0	0	0	0	0	0
2021 Denver	17	4	8	47	5.9	11	1	1	0	1	0	0	6
2022 Denver	16	5	15	148	9.9	25	1	1	0	1	0	0	6
CAREER TOTALS	73	14	33	280	8.5	25	2	2	0	2	0	0	12




DENVER BRONCOS

ADDITIONAL STATISTICS: Special-teams tackles — 2017 (1), 2018 (3), 2020 (2), 2021 (1), 2022 (5), TOTAL (12). Kickoff returns — 2022 (1 for 15, 15.0 avg., 15 LG, 0 TD). Miscellaneous tackles — 2020 (1), 2021 (1), 2022 (2), TOTAL (4).

ERIC SAUBERT'S 2022 GAME-BY-GAME

2022 DE	2022 DENVER (4-12)			RECI	EIVIN	IG		SCOR		
Date	Opponent	P/S	No.	Yds.	Avg.	LG	TD	2pt.	Pts.	
Sept 12	at Seattle	Р	0	0	_	_	0	0	0	
Sept 18	vs. Houston*	S	1	22	22.0	22t	1	0	6	
Sept 25	vs. San Francisco*	Р	0	0	_	_	0	0	0	
Oct 2	at Las Vegas	S	1	25	25.0	25	0	0	0	
Oct 6	vs. Indianapolis	Р	5	36	7.2	10	0	0	0	
Oct 17	at L.A. Chargers	Р	0	0	_	_	0	0	0	
Oct 23	vs. N.Y.Jets	Р	0	0	_	_	0	0	0	
Oct 30	at Jacksonville*	Р	0	0	_	_	0	0	0	
Nov 13	at Tennessee	Р	1	12	12.0	12	0	0	0	
Nov 20	vs. Las Vegas	S	2	16	8.0	9	0	0	0	
Nov 27	at Carolina	S	0	0	_	_	0	0	0	
Dec 4	at Baltimore	S	0	0	_	_	0	0	0	
Dec 11	vs. Kansas City	Р	1	2	2.0	2	0	0	0	
Dec 18	vs. Arizona*	Р	1	5	5.0	5	0	0	0	
Dec 25	at L.A. Rams	Р	0	0	_	_	0	0	0	
Jan 1	at Kansas City	Р	3	30	10.0	24	0	0	0	
Season To	otals	16/5	15	148	9.9	25	1	0	6	



JUSTIN SIMMONS

6-2 • 202 • 7th Yr. • Boston College

BORN: Nov. 19. 1993. in Manassas. Va.

HIGH SCHOOL: Martin County High School, Stuart, Fla.

Acquired: Draft #3 (98th overall), 2016 NFL YEAR: 7th • YEAR WITH BRONCOS: 7th

NFL GAMES PLAYED/STARTED: 102/92



SIMMONS AT A GLANCE:

· A seventh-year player who is just the fifth safety in Broncos' history to be named a Pro Bowler (2020) and an All-Pro (second-team, 2019, '21) while with the team.

• Played 102 games (92 starts) during his first seven seasons with Denver (2016-22), posting 512 tackles (373 solo), 3.5 sacks (28 yds.), 27 interceptions (403 vds., 1 TD), 56 passes defensed, two fumble recoveries.

31's TROPHY CASE

All-Pro (Second Team)2019, '21 Pro Bowl (1)2020

one forced fumble, two blocked field goals, one blocked extra point and 12 special-teams stops.

- Chosen as the Broncos nomination for the Walter Payton NFL Man of the Year Award for three consecutive years (2019-21) while also becoming the first three-time winner of the Darrent Williams Good Guy Award for (2017, '19-20) as voted on by the team's local media.
- Selected as the inaugural winner of the Demarvius Thomas Team MVP Award, as voted on by the Denver Chapter of the Pro Football Writers of America.
- Has the third-most interceptions (27) among Broncos safeties in team history and became the first Bronco player to accumulate multiple interceptions in each of his first seven seasons since the 1970 AFL/NFL merger.
- Is tied with S Kevin Byard for the most interceptions by an active safety (27) since 2016.
- Became the only player in the NFL to posted at least four interceptions in each of the last four seasons (2019-22).
- Recognized as one of two active defensive backs (Kevin Byard, Ten.) to record totals of least 400 tackles and 20 interceptions since 2016.
- Tabbed as the only defender to play 100% of his team's defensive snaps from 2018-20. logging 3,211 consecutive plays in that span.
- Started all 17 games played in 2021, totaling 80 tackles (60 solo), 1.5 sacks (13 yds.), five interceptions (76 yds.) and 12 passes defensed
- Totaled career highs in interceptions (5) and interception return yards (90) to go along with 96 tackles (77 solo), nine passes defensed and one fumble recovery in 2020.
- Became the 13th safety since 1991 to record at least 90 tackles (93), four interceptions and 15 passes defensed in a single season in 2019.
- Registered a career-high 98 tackles (71 solo), three interceptions (8 yds.) and four passes defensed in 16 games played (all starts) in 2018.
- Started all 13 games played during his second NFL season in 2017, totaling 63 tackles (46 solo), one sack (6 yds.), two interceptions (65 yds., TD) and five passes defensed.
- Played 13 games (3 starts) during his rookie season in 2016, recording 24 tackles (20 solo). one sack (9 yds.), two interceptions (83 yds.), and four passes defensed.
- Opened 32-of-50 career games at Boston College, posting 229 tackles (165 solo), eight interceptions (50 yds.), 22 passes defensed, four forced fumbles, four fumble recoveries and one sack (15 yds.).
- Attended Martin County High School in Stuart, Fla., earning All-Area Defensive Player of the Year honors in addition to being named second-team All-Florida.
- Selected by the Broncos in the third round (98th overall) of the 2016 NFL Draft. CAREER TRANSACTIONS: Signed by Denver as a draft choice 5/13/16.





SIMMONS AN EVERY-SNAP PLAYER

NFL DEFENDERS, PCT. OF DEFENSIVE SNAPS PLAYED, 2018-2020

Player (Tm.)	Pct. of Team Snaps	Snaps
1. Justin Simmons (Den.)	100.0%	3,211
2. Kevin Byard (Ten.)	99.1%	3,230
Jesse Bates (Cin.)	98.9%	3,213
4. Kyle Fuller (Den.)	98.3%	3,128
5. Malcolm Jenkins (N.O. / Phi.)	97.8%	3,077

NFL DEFENDERS, PCT. OF DEFENSIVE SNAPS PLAYED, 2020

Player (Tm.)	Pct. of Team Snaps	Snaps
1. Justin Simmons (Den.)	100.0%	1,085
Anthony Harris (Min.)	100.0%	1,067
Vonn Bell (Cin.)	100.0%	1,057
John Johnson (LAR)	100.0%	1,023
5. Marcus Maye (NYJ)	99.9%	1,136
*- Snap counts according to Sport	Radar 360 (inc. plays with pe	nalties)

2022: Simmons tied for the team high with nine tackles (2 solo) and also recovered a fumble forced by OLB Randy Gregory at Sea. (9/12)... Picked off QB Trevor Lawrence in the second quarter and alos tallied five tackles (3 solo) and a pass defensed in the win at Jac. (10/30)... Had a team-high nine tackles (4 solo) at Car. (11/27)... Intercepted two passes along with five tackles (4 solo), a tackle for loss, a forced fumble and two passes defensed at Bal. (12/4)... Simmons became the first Bronco to tally multiple interceptions in each of his first seven NFL seasons... Notched five tackles (4 solo), incuding a TFL, vs. K.C. (12/11)... Produced his second multi-int game of the season vs. Ari (12/18), becoming the first Bronco to post multiple multi-interception games in a single season since Pro Football Hall of Fame CB Champ Bailey in 2006 and the first Bronco safety to do so since Broncos Ring of Fame S Billy Thompson in 1974... Totaled nine tackles (6 solo) at LAR (12/25)... Notched his 27th career interception and his sixth of the season, a career high, after picking off Chiefs QB Patrick Mahomes at K.C. (1/1).

2021: Simmons started all 17 games played, totaling 80 tackles (60 solo), 1.5 sacks (13 yds.), five interceptions (76 yds.) and 12 passes defensed... Tied for the team lead in tackles and recorded six solo defensive stops at NYG (9/12)... Registered his 17th career interception (35 yds.) and added two tackles (1 solo) and one pass defensed vs. NYJ (9/26)... Recorded his 12th career game with multiple passes defensed (2) and added a season-high eight tackles (6 solo) vs. Bal. (10/3)... Tied for the team lead in tackles, posting eight defensive stops (5 solo) at Pit. (10/10)... Totaled five tackles (3 solo) and one pass defensed at Cle. (10/21)... Registered his first career multi-interception game, recording two interceptions (24 yds.) to go along with two passes defensed and seven solo tackles vs. Was. (10/31)... Collected two passes defensed for the second consecutive game and added two solo tackles at Dal. (11/7)... Recorded six tackles (4 solo) and tallied his 20th career interception (17 yds.) vs. Phi. (11/14)...Tied season high with eight tackles (7 solo) and added two passes defensed vs. LAC (11/28)... Recorded one pass defensed and had six tackles (5 solo) vs. Det. (12/12)... Tallied a career-high 1.5 sacks (13 yds.) and collected four tackles (2 solo) vs. Cin. (12/19).

2020: Simmons, who started all 16 games for the third consecutive season, set career highs in interceptions (5) and interception return yards (90) to go with 96 tackles (77 solo), nine passes defensed and a fumble recovery... Tied for fourth (Quandre Diggs, Sea.; Harrison Smith, Min.) among all defensive backs with five interceptions in 2020... Collected eight tackles (7 solo), two passes defensed and an interception (37 yds.) at Pit. (9/20)... Added eight tackles (7 solo) vs. T.B. (9/27)... Collected his first career fumble recovery and added eight tackles (all solo) at N.E. (10/18)... Nabbed his second interception of the season (46 yds.) and added five tackles (4 solo) and a pass defensed vs. LAC (11/1)... Posted his third interception of the campaign and added five tackles (4 solo) and two passes defensed at Atl. (11/8)... Registered a season-high nine tackles (5 solo) at L.V. (11/15)... Led the team in tackles with seven stops (6 solo), had two passes defensed and registered his 15th career interception vs. Mia (11/22)... Tied for the team lead in tackles and had seven defensive stops (all solo) at Car. (12/13)... Posted two passes defensed and tallied his 16th career interception vs. L.V. (1/3), surpassing former Bronco Deltha O'Neal for the second-most interceptions by a player through his first five seasons with the team.

2019: Simmons was named second-team All-Pro by the *Associated Press* after posting 93 tackles (65 solo), four interceptions (30 yds.) and 15 passes defensed... Tied for second on the team in tackles... Became the 13th safety since 1991 to record at least 90 tackles, four interceptions and 15 passes defensed... Was one of five defensive players to play 100 percent (1,049 snaps) of their team's defensive snaps... Totaled nine tackles (8 solo) and two passes defensed vs. Chi. (9/15)... Collected seven tackles (4 solo) and two passes defensed

SIMMONS AMONG THE GREAT BRONCOS SAFETIES

MOST CAREER INTERCEPTIONS BY A BRONCOS SAFETY, ALL-TIME Player Years INTS

1. Tyrone Braxton	1987-99	34
2. Mike Harden	1980-88	33
3. Dennis Smith	1981-94	30
4. Justin Simmons	2016-pres.	27
Steve Atwater	1989-98	24

SIMMONS AN ALL-PRO & PRO BOWL SAFETY

BRONCOS SAFET	IES NAMED	A PRO BOWLER AND	ALL PRO W/ TEA
Player	Pro Bowls	All-Pro Honors	Years w/ Denver
 Steve Atwater 	8	3	1989-98
Dennis Smith	6	1	1981-94
3. Billy Thompson	3	1	1969-81
4. Brian Dawkins	2	1	2009-11
5 Justin Simmons	1	2	2016-pres

against Jac. (9/29)... Registered four tackles (2 solo), one interception (17 yds.) and one pass defensed at LAC (10/6)... Picked off QB Marcus Mariota (5 yds.) and added four solo tackles vs. Ten. (10/13)... Tallied eight tackles (7 solo) and two passes defensed vs. K.C. (10/17)... Recorded seven tackles (5 solo) and one pass defensed at Ind. (10/27)... Collected eight tackles (6 solo) vs. Cle. (11/3)... Notched eight tackles (7 solo), one pass defensed and one interception (8 yds.) at Buf. (11/24)... Made six tackles (2 solo) and recorded three passes defensed at Hou. (12/8)... Tallied eight tackles (6 solo) and one interception at K.C. (12/15)... Posted four tackles (2 solo) and one pass defensed vs. Oak. (12/29).

2018: Simmons started all 16 games and ranked second on the team with 97 tackles (71 solo) to go along with three interceptions and four passes defensed... Was one of three players in the NFL to start 100 percent of his team's defensive snaps... Intercepted QB Russell Wilson in addition to posting four tackles (3 solo) vs. Sea. (9/9)... Led the team with nine tackles (8 solo) vs. Oak. (9/16)... Blocked a field goal and made five solo tackles at Bal. (9/23)... Paced the team with eight tackles (7 solo) vs. K.C. (10/1)... Led the team with seven tackles (4 solo) at NYJ (10/7)... Intercepted QB Patrick Mahomes in addition to posting five tackles (4 solo) at K.C. (10/28)... Tied for the team lead with 10 tackles (5 solo) and added one pass defensed at LAC (11/18)... Blocked one field goal and posted eight tackles (6 solo) vs. Pit. (11/25)... Intercepted Jeff Driskel (8 yds.) in addition to making nine tackles (7 solo) at Cin. (12/2)... Led the team with seven tackles (4 solo) vs. Cle (12/15)

2017: Simmons opened all 13 games played before suffering a season-ending ankle injury in Week 14... Finished with 63 tackles (46 solo), one sack (6 yds.), two interceptions (65 yds., TD) and five passes defensed... Recorded six tackles apiece vs. LAC (9/11) and vs. Dal. (9/17)... Intercepted QB EJ Manuel to seal Denver's victory vs. Oak (10/1)... Led the team with a career-high 11 tackles (all solo) and posted two passes defensed vs. NYG (10/15)... Tallied two solo tackles and a career-high four special-teams stops at Phi. (11/5)... Tied for the team lead with 10 tackles (6 solo) and sacked QB Tom Brady (6 yds.) vs. N.E. (11/12)... Intercepted QB Jay Cutler and returned it 65 yards for a touchdown in addition to finishing with five tackles (3 solo) and two special-teams stops at Mia. (12/3).

2016: Selected by the Broncos in the third round (98th overall) of the 2016 NFL Draft, Simmons played 13 games (3 starts) and recorded 24 tackles (20 solo), one sack (9 yds.), two interceptions (83 yds.), four passes defensed, one blocked extra point and five special-teams stops... Posted one solo tackle in his NFL debut vs. Car. (9/8)... Blocked an extra point with 1:22 remaining at N.O. (11/13) that was returned for the game-winning defensive two-point conversion... Earned AFC Special Teams Player of the Week recognition for his contributions... Made his first career start and finished with two tackles (1 solo) vs. N.E. (12/18).

COLLEGE: Simmons opened 32-of-50 games at Boston College, racking up 229 tackles (165 solo), eight interceptions (50 yds.), 22 passes defensed, four forced fumbles, four fumble recoveries and one sack (15 yds.)... Started all 12 games at safety for the nation's top-ranked defense (254.3 ypg.) as a senior... Finished with 67 tackles (49 solo), five interceptions (28 yds.), seven passes defensed, two forced fumbles and three fumble recoveries, earning All-Atlantic Coast Conference second team honors... Opened all 13 games in his junior campaign, starting the first seven contests at safety before moving to cornerback for the final six games... Led the team with 76 tackles (63 solo) and added two interceptions (20 yds.), seven passes defensed and one sack (15 yds.)... Saw action in all 13 games as a sophomore, recording 34 tackles (22 solo), three passes defensed and one fumble recovery... Appeared in all 12 games as a true-freshman, starting six contests at safety and one at cornerback.

PERSONAL: Simmons attended Martin County High School in Stuart, Fla., where he earned All-Area Defensive Player of the Year honors from *Scripps Treasure Coast Newspapers...* Majored in communications at Boston College and was presented with the Jay McGillis Memorial Scholarship... Selected as the Broncos 2019 and '20 Walter Payton Man of the Year... Selected as Pop Warner's 2021 Inspiration to the Youth Award winner... Chosen as a Broncos Community Ambassador Award winner in 2017 after making 16 community visits, highlighted by his work with children from the Boys & Girls Clubs of Metro Denver... Justin Simmons was born on Nov. 19, 1993 in Manassas, Va.

	SIMMONS' REGULAR SEASON RECORD														
Year	Club	G	S	UT	Α	TT	S-Yds.	I-Yds.	PD	FF	FR	TD-Int.	TD-FR	S	Pts.
2016	Denver	13	3	20	4	24	1-9	2-83	4	0	0	0	0	0	0
2017	Denver	13	13	46	17	63	1-6	2-65	5	0	0	1	0	0	6
2018	Denver	16	16	71	26	97	0-0	3-8	4	0	0	0	0	0	0
2019	Denver	16	16	65	28	93	0-0	4-30	15	0	0	0	0	0	0
2020	Denver	16	16	77	19	96	0-0	5-90	9	0	1	0	0	0	0
2021	Denver	17	17	60	20	80	1.5-13	5-76	12	0	0	0	0	0	0
2022	Denver	11	11	35	24	59	0-0	6-51	7	- 1	1	0	0	0	0
CARE	R TOTALS	101	91	374	138	512	3.5-28	27-403	56	1	2	1	0	0	6



ADDITIONAL STATISTICS: Special-teams tackles — 2016 (6), 2017 (6), TOTAL (12). Blocked an extra point at N.O., 11/13/16. Blocked a field goal at Bal., 9/23/18. Blocked a field goal vs. Pit., 11/25/18.

SIMMONS' SINGLE-GAME HIGHS


(Postseason in parentheses)

SIMMONS' INTERCEPTIONS BY QUARTERBACK (27)

Quarterback Interceptions	Quarterback Interceptions
Patrick Mahomes 3	Marcus Mariota1
Taylor Heinicke 2	Josh Allen1
Alex Smith 1	Ben Roethlisberger1
Connor Cook 1	Justin Herbert1
EJ Manuel 1	Matt Ryan1
Jay Cutler 1	Ryan Fitzpatrick1
Russell Wilson1	Derek Carr1
Jeff Driskel 1	Zach Wilson1
Philip Rivers 1	Jalen Hurts1
Jared Goff1	Trevor Lawrence1
Tyler Huntley1	James Proche1
Trace McSorley 1	Colt McCov 1

JUSTIN SIMMONS' 2022 GAME-BY-GAME

2022 D	2022 DENVER (4-12) TACKLES												
Date	Opponent	P/S	UT	Α	TT	S-Yds.	I-Yds.	PD	FF	FR			
Sept 12	at Seattle	S	2	7	9	0-0	0-0	0	0	1			
Sept 18	vs. Houston*		INJURED RESERVE										
Sept 25	vs. San Francisco					Jured Rese							
Oct 2	at Las Vegas				IN.	Jured Rese	RVE						
Oct 6	vs. Indianapolis				IN.	JURED RESE	RVE						
Oct 17	at L.A. Chargers	S	5	1	6	0-0	0-0	1	0	0			
Oct 23	vs. N.Y. Jets	S	3	0	3	0-0	0-0	0	0	0			
Oct 30	at Jacksonville*	S	3	2	5	0-0	1-0	1	0	0			
Nov 13	at Tennessee					INACTIVE							
Nov 20	vs. Las Vegas	S	1	1	2	0-0	0-0	0	0	0			
Nov 27	at Carolina	S	4	5	9	0-0	0-0	0	0	0			
Dec 4	at Baltimore	S	4	1	5	0-0	2-8	2	1	0			
Dec 11	vs. Kansas City	S	4	2	6	0-0	0-0	0	0	0			
Dec 18	vs. Arizona*	S	2	2	4	0-0	2-43	2	0	0			
Dec 25	at L.A. Rams	S	6	3	9	0-0	0-0	0	0	0			
Jan 1	at Kansas City	S	1	0	1	0-0	1-0	1	0	0			
Season 7	Totals	11/11	35	24	59	0-0	6-51	7	1	1			



ALEX SINGLETON

INSIDE LINEBACKER

6-2 • 240 • 4TH YR. • MONTANA STATE

BORN: Dec. 7, 1993, in Thousand Oaks, Calif. HIGH SCHOOL: Thousand Oaks (Calif.) High School Acquired: Unrestricted Free Agent (Phi.), 2022 NFL YEAR: 4th . YEAR WITH BRONCOS: 1st

NFL Games Played/Started: 58/30 • Postseason GP/GS: 2/1



SINGLETON AT A GLANCE:

- A fourth-year inside linebacker from Montana State University who has appeared in 58 career regular-season games (30 starts) and two postseason contests (1 start) with Philadelphia (2019-21) and Denver (2022).
- Registered 385 tackles (233 solo), two sacks (8 yds.), two interceptions (59 yds., 2 TDs), eight passes defensed, one forced fumble and three fumble recoveries during his career.
- Only NFL player since at least 1994 to have totaled multiple games of 20+ tackles in a single season.
- Led the Eagles in tackles in each of the previous two seasons (2020-21).
- Tallied career-high 130 tackles (76 solo), one interception (29 yds., 1 TD), four passes defensed, one forced fumble and one fumble recovery in 16 games played (8 starts) with Philadelphia in 2021.
- Started 11-of-16 games played in 2020, tallying 114 tackles (72 solo), two sacks (8 yds.), one interception (30 yds., 1 TD), one pass defensed and two fumble recoveries.
- Played three seasons (2016-18) with the CFL's Calgary Stampeders, amassing 311 tackles, four sacks, one interception, six forced fumbles and 17 special-teams tackles in 54 career games played.
- Appeared in 38 games over four seasons (2011-14) at Montana State, recording 275 tackles (173 solo), 4.5 sacks (18 vds.), five interceptions (31 vds., 1 TD), nine passes defensed and three forced fumbles.
- Signed by the Broncos as an unrestricted free agent on March 20, 2022.
- Entered the NFL with Seattle as a college free agent on May 2, 2015.

CAREER TRANSACTIONS: Signed by Seattle as a college free agent 5/2/15: Waived by Seattle 8/5/15: Signed by Seattle 8/14/15; Waived by Seattle 9/5/15; Signed by New England (practice squad) 9/9/15; Released from New England's practice squad 9/16/15; Signed by Seattle (practice squad)11/26/15; Released from Seattle's practice squad 12/15/15; Signed by Minnesota (practice squad) 12/22/15; Signed by Minnesota 1/11/16; Waived by Minnesota 4/13/16; Signed by Philadelphia 2/6/19; Waived by Philadelphia 8/30/19; Signed by Philadelphia (practice squad) 9/1/19; Re-signed by Philadelphia 3/25/21; Signed by Denver 3/20/22.



2022: Singleton tied S Justin Simmons for the team high in tackles in his Broncos debut at Sea. (9/12)... Totaled the most special-teams tackles by a Bronco (3) since Josh Watson vs. L.V. (11/15/20) at S.F. (9/25)... Set a career high in tackles with 21 at LAC (10/17), which also marks as the most tackles made by a Bronco in a single game and the most by any player since LB Kwon Alexander had 21 for Tampa Bay at Dal. (12/18/16)... Totaled seven tackles (4 solo) and a special-teams tackle at Ten. (11/13)... Tied for a team-high 11 tackles (8 solo) along with one tackle for loss and one QB hit vs. L.V. (11/20)... Totaled seven tackles (4 solo) at Car. (11/27)... Reached the 100 tackles mark for the third-straight season after notching 17 (9 solo) at Bal. (12/4)... Produced six tackles (2 solo) and two special-teams tackles vs. K.C. (12/11)... Totaled eight tackles (5 solo) and two special-team's tackles vs. Ari. (12/18)... Became the first NFL player's since at least 1994 to have produced multiple 20+ tackle games in a season after finishing with 20 tackles (13 solo) at LAR (12/25)... Tied for the team high in tackles (7) and forced a fumble on a punt that set up a 16-yard rushing score by QB Russell Wilson at K.C. (1/1).

2021: Singleton led the Eagles in tackles for the second consecutive year, totaling a career-high 130 tackles (76 solo) to go along with one interception (29 yds., 1 TD), four passes defensed, one forced fumble and one fumble recovery in 16 games (8 starts) played... Finished the season ranked tied for 10th in tackles among NFC linebackers... Recorded 11 tackles (5 solo) vs. S.F. (9/19)... Nabbed second consecutive double-digit tackle performance, posting 10 tackles (5 solo) at Dal. (9/27)... Tallied 13 tackles (9 solo) at Car. (10/10)... Tied regular-season career high with 15 tackles (8 solo) and added one pass defensed vs. T.B. (10/14)... Had one fumble recovery, three tackles (2 solo) and career-high three special-teams stops vs. LAC (11/7)... Totaled seven tackles (4 solo) and one pass defensed vs. N.O. (11/21)... Collected one pass defensed in his second

consecutive game and had 11 tackles (7 solo) at NYG (11/28)... Forced his first career fumble and accumulated eight tackles (4 solo) vs. Was. (12/21)... Totaled his second career interception return for touchdown (29 yds.) and added 11 tackles (9 solo), one pass defensed and one special-teams stop vs. NYG (12/26)... Registered a career-high 16 tackles (10 solo), one sack (4 yds.) and four tackles for loss in the Eagles' Wild Card Game at T.B. (1/16).

2020: Singleton, who lead the Eagles in tackles, tallied 114 tackles (72 solo), two sacks (8 yds.), one interception (30 yds., 1 TD), one pass defensed and career-high two fumble recoveries in 16 games (11 starts) played... Amassed his first career interception, returning it 30 yards for a touchdown and added two solo tackles and one pass defensed at S.F. (10/11)... Set regular-season career high with 15 tackles (8 solo) at NYG (11/22)... Nabbed his first career fumble recovery and added 11 tackles (8 solo) and one sack at Cle. (11/15)... Recorded 11 tackles in three consecutive weeks (Weeks 13-15) and collected his second career fumble recovery at Ari. (12/20)... Registered 14 tackles (8 solo) and one sack (8 yds.) in the season finale vs. Was. (1/3).

2019: Singleton appeared in 10 games, logging 198 special-teams snaps and five special-teams tackles... Made his NFL debut in Week 7 at Dal. (10/20) after spending the first six weeks on the team's practice squad... Appeared in the Eagles' Wild Card Game vs. Sea. (1/5).

CANADIAN FOOTBALL LEAGUE: Singleton played three seasons (2016-18) with the CFL's Calgary Stampede after being selected by the team with the sixth overall pick in 2016 CFL Draft... Amassed 311 tackles, four sacks, one interception, six forced fumbles and 17 special-teams tackles in 54 career games played.

2015: Singleton, who was signed by Seattle as a college free agent on May 2, competed with the Seahawks in training camp and was part of the Patriots, Seahawks and Vikings practice squads that season.

<u>COLLEGE</u>: Singleton appeared in 38 career games over four seasons at Montana State (2011-14), totaling 275 tackles (173 solo), 4.5 sacks (18 yds.), five interceptions (31 yds., 1 TD), nine passes defensed and three forced fumbles... Entered the 2014 season on the CFPA National Watch List as one of the top players in the FCS at his position.

PERSONAL: Singleton prepped at Thousand Oaks (Calif.) High School, where he received all-conference and all-county honors... Named to the All-CIF (California Interscholastic Federation) Northern Division team and earned defensive MVP honors... Started the "Tackling Inclusive" initiative in 2020 which raised money for Special Olympics Pennsylvania programs... Alex Singleton was born on Dec. 7, 1993, in Thousand Oaks, Calif.

SINGLETON'S REGULAR SEASON RECORD Club S UT S-Yds. I-Yds. PD FF FR TD-Int. TD-FR Year Α TT S Pts. 0 0-0 0 0 2019 Philadelphia 10 0 0 0 0 0 0 0 2020 Philadelphia 16 11 72 42 114 2-8 1-30 1 0 2 1 0 0 6 76 2021 Philadelphia 16 1-29 8 54 130 0-0 4 1 1 1 0 6 2022 85 56 141 0-0 0-0 3 0 0 0 0 Denver 16 11 0 152 385 8 3 2 CAREER TOTALS 58 30 233 2-8 2-59 1 N N 12

ADDITIONAL STATISTICS: Special-teams tackles — 2019 (5), 2020 (6), 2021 (7), 2022 (10), TOTAL (28). Special-teams forced fumbles — 2022 (1), TOTAL (1).

SINGLETON'S POSTSEASON RECORD														
Year Club	G	S	UT	Α	TT	S-Yds.	I-Yds.	PD	FF	FR	TD-Int.	TD-FR	S	Pts.
2019 Philad	elphia 1	0	0	0	0	0-0	0-0	0	0	0	0	0	0	0
2021 Philad	elphia 1	1	10	6	16	1-4	0-0	0	0	0	0	0	0	0
CAREER TOTA	ALS 2	1	10	6	16	1-4	0-0	0	0	0	0	0	0	0

SINGLETON'S SINGLE-GAME HIGHS

(Postseason in parentheses)

Tackles — 21, at L.A Chargers, 10/17/22 (16, at Tampa Bay, 1/16/22). Sacks — 1, twice: last: vs. Washington, 1/3/21 (1, at Tampa Bay, 1/16/22). Sack yards — 8, vs. Washington, 1/3/21 (4, at Tampa Bay, 1/16/22). Interceptions — 1, twice, last: vs. N.Y. Giants, 12/26/21 (none). Interception yards — 30, at San Francisco, 10/4/20 (none). Interceptions TDs — 1, twice, last: vs. N.Y. Giants, 12/26/21 (none). Pass defensed — 2, vs. Houston, 9/18/22 (none). Forced fumbles — 1, vs. Washington, 12/21/21 (none). Fumble Recoveries — 1, 3x, last: vs. L.A. Chargers, 11/7/21 (none).



ALEX SINGLETON'S 2022 GAME-BY-GAME

2022 D	ENVER (4-12)		T/	ACKL	ES						
Date	Opponent	P/S	UT	Α	TT	S-Yds.	I-Yds.	PD	FF	FR	
Sept 12	at Seattle	S	4	5	9	0-0	0-0	0	0	0	
Sept 18	vs. Houston*	S	1	4	5	0-0	0-0	2	0	0	
Sept 25	vs. San Francisco*	Р	0	0	0	0-0	0-0	0	0	0	
Oct 2	at Las Vegas	Р	0	0	0	0-0	0-0	0	0	0	
Oct 6	vs. Indianapolis	Р	5	4	9	0-0	0-0	0	0	0	
Oct 17	at L.A. Chargers	S	19	2	21	0-0	0-0	1	0	0	
Oct 23	vs. N.Y. Jets	S	4	7	11	0-0	0-0	0	0	0	
Oct 30	at Jacksonville*	P	3	1	4	0-0	0-0	Ó	0	0	
Nov 13	at Tennessee	S	4	3	7	0-0	0-0	0	0	0	
Nov 20	vs. Las Vegas	S	8	3	11	0-0	0-0	0	0	0	
Nov 27	at Carolina	Š	4	3	7	0-0	0-0	Ō	Ö	Ō	
Dec 4	at Baltimore	S	8	8	16	0-0	0-0	0	0	0	
Dec 11	vs. Kansas Citv	S	2	4	6	0-0	0-0	0	0	0	
Dec 18	vs. Arizona*	Š	5	3	8	0-0	0-0	Õ	Ö	Ō	
Dec 25	at L.A. Rams	Š	14	6	20	0-0	0-0	Ō	Ō	Ō	
Jan 1	at Kansas City	P	4	3	7	0-0	0-0	Ö	Ō	Ō	
Season 1	Totals	16/11	85	56	141	0-0	0-0	3	0	0	



JUSTIN STRNAD

LINEBACKER

6-2 • 235 • 3RD YR. • WAKE FOREST BORN: Aug. 21, 1996, in Palm Harbor, Fla.

HIGH SCHOOL: East Lake High School, Tarpon Springs, Fla.

Acquired: Draft #5 (178th overall), 2020 NFL Year: 3rd • Year with Broncos: 3rd

NFL GAMES PLAYED/STARTED: 32/5



STRNAD AT A GLANCE:

- A third-year linebacker who has appeared in 32 games (5 starts) with the Broncos, tallying 32 tackles (19 solo) and nine special-teams tackles during his career.
- Missed the entire 2020 season after being placed on injured reserve on Aug. 31, 2020 with a season-ending wrist injury.
- Started 20-of-47 games played at Wake Forest University, totaling 244 tackles (145 solo), eight sacks (46 yds.), four interceptions (44 yds.), 10 passes defensed, three forced fumbles and one fumble recovery.
- Earned honorable-mention All-Atlantic Coast Conference honors as a redshirt senior after finishing with 69 tackles (38 solo), two sacks (18 yds.), one interception and four passes defensed in eight games (7 starts).
- Ended his redshirt junior season leading the Deacons with 105 tackles (63 solo), 1.5 sacks (6 yds.), five passes defensed and one forced fumble to earn All-ACC honorable mention honors.
- Was a first-team All-Pinellas County selection by the *Tampa Tribune* and the *Tampa Bay Times* as a senior at East Lake High School.
- Selected by the Broncos in the fifth round (178th overall) of the 2020 NFL Draft.

CAREER TRANSACTIONS: Signed by Denver as a draft choice 7/22/20.

ADDITIONAL STATISTICS: Special-teams tackles — 2021 (4), 2022 (5), TOTAL (9).



2021: Strnad appeared in 16 games (5 starts), totaling 32 tackles (19 solo) and four special teams tackles... Made his NFL debut and collected one special-teams tackle at NYG (9/12)... Collected a career-high six defensive stops (3 solo) and one special-teams tackle at Jac. (9/19)... Made first career start and recorded four tackles (2 solo) vs. NYJ (9/26)... Tied career high with six tackles (3 solo) at Pit. (10/10)... Recorded a season-high-tving six tackles (2 solo) at Cle. (10/21).

2020: Strnad, who was selected by the Broncos in the fifth round (178th overall) of the 2020 NFL Draft, missed his entire rookie season after sustaining a wrist injury in training camp... Placed on injured reserve on Aug. 31.

COLLEGE: Strnad played in eight games (7 starts) as a redshirt senior, recording 69 tackles (38 solo), two sacks (18 yds.), one interception and four passes defensed before suffering a season-ending injury... Received All-Atlantic Coast Conference honorable-mention honors... Elected as team captain for the season by his teammates... Secured the game-winning interception, led the team with 12 tackles (9 solo) vs. Utah State (8/30), and was named to the Pro Football Focus ACC Team of the Week... Led the team with 13 tackles (9 solo) at Boston College (9/28)... Started all 13 games played in 2018, collecting 105 tackles (63 solo), 1.5 sacks (6 yds.), five passes defensed and one forced fumble... Earned honorable-mention All-ACC honors for the first time in his collegiate career... Logged seven tackles (3 solo) and one sack in his first career start at Tulane (8/30)... Recorded six games with 10 or more tackles, including a nine-solo tackle (11 total) performance vs. Memphis in the Jared Birmingham Bowl (12/22)... Saw action in all 13 games in 2017, recording 51 tackles (32 solo), 4.5 sacks (22 yds.), three interceptions (44 yds), one pass defensed, two forced fumbles and one fumble recovery as a redshirt sophomore... Led the team in special-teams tackles (10), interceptions (3) and interception return yards (44)... Played in all 13 games as a redshirt freshman in 2016, tallying 19 tackles (12 solo).


<u>PERSONAL:</u> Strnad prepped at East Lake High School in Tarpon Springs, Fla., and was chosen to the All-Pinellas County first team by both the *Tampa Tribune* and *Tampa Bay Times* as a senior... Finished his final high school campaign with 81 tackles, eight passes defensed, three sacks and three interceptions... Helped the team win both league and district championships in 2013 and 2014... Justin Strnad (pronounced: STIR-nad) was born on Aug. 21. 1996 in Palm Harbor. Fla.

	9	STR	NAI	o's	REG	ULAR	SEA	SON	IR	ECC	ORD			
Year Club	G	S	UT	Α	TT	S-Yds.	I-Yds.	PD	FF	FR	TD-Int.	TD-FR	S	Pts.
2020 Denver				IN	JURED	RESERVE								
2021 Denver	16	5	19	13	32	0-0	0-0	0	0	0	0	0	0	0
2022 Denver	16	0	0	0	0	0-0	0-0	0	0	0	0	0	0	0
CAREER TOTALS	32	5	19	13	32	0-0	0-0	0	0	0	0	0	0	0



JUSTIN STRNAD'S 2022 GAME-BY-GAME

2022 D	ENVER (4-12)		TA	CKLE	S						
Date	Opponent	P/S	UT	Α	TT	S-Yds.	I-Yds.	PD	FF	FR	
Sept 12	at Seattle	Р	0	0	0	0-0	0-0	0	0	0	
Sept 18	vs. Houston*	Р	0	0	0	0-0	0-0	0	0	0	
Sept 25	vs. San Francisco*	Р	0	0	0	0-0	0-0	0	0	0	
Oct 2	at Las Vegas	Р	0	0	0	0-0	0-0	0	0	0	
Oct 6	vs. Indianapolis	Р	0	0	0	0-0	0-0	0	0	0	
Oct 17	at L.A. Chargers	Р	0	0	0	0-0	0-0	0	0	0	
Oct 23	vs. N.Y.Jets	Р	0	0	0	0-0	0-0	0	0	0	
Oct 30	at Jacksonville*	Р	0	0	0	0-0	0-0	0	0	0	
Nov 13	at Tennessee	Р	0	0	0	0-0	0-0	0	0	0	
Nov 20	vs. Las Vegas	Р	0	0	0	0-0	0-0	0	0	0	
Nov 27	at Carolina	Р	0	0	0	0-0	0-0	0	0	0	
Dec 4	at Baltimore	Р	0	0	0	0-0	0-0	0	0	0	
Dec 11	vs. Kansas City	Р	0	0	0	0-0	0-0	0	0	0	
Dec 18	vs. Arizona*	Р	0	0	0	0-0	0-0	0	0	0	
Dec 25	at L.A. Rams	Р	0	0	0	0-0	0-0	0	0	0	
Jan 1	at Kansas City	Р	0	0	0	0-0	0-0	0	0	0	
Season T	otals	16/0	0	0	0	0-0	0-0	0	0	0	



PAT SURTAIN II

CORNERBACK

6-2 • 202 • 2BD Yr. • ALABAMA

BORN: April 14, 2000, in Plantation, Fla.

HIGH SCHOOL: American Heritage High School, Plantation, Fla.

Acquired: Draft #1 (9th overall), 2021

NFL Year: 2nd • Year with Broncos: 2nd

NFL GAMES PLAYED/STARTED: 32/31

SURTAIN II AT A GLANCE:

 A second-year cornerback who has started 31-of-32 games with the Broncos, posting 117 tackles (90 solo), six interceptions (67 yds., 1 TD), one forced fumble and 24 passes defensed.

- Played 42 games (39 starts) at the University of Alabama, totaling 117 tackles (82 solo), four interceptions (69 yds., 1 TD), 27 pass breakups, four forced fumbles and two fumble recoveries during his collegiate career (2018-20).
- Contributed to Alabama's 2020 national championship team while being named SEC Defensive Player of the Year, first-team All-SEC, a unanimous first-team All-American and the Rose Bowl's Defensive Most Valuable Player during his final collegiate campaign.
- Named a finalist for the Lott IMPACT and Bronko Nagurski trophies along with the Chuck Bednarik and Jim Thorpe awards.
- Started all 13 games played in 2020, tallying 38 tackles, one interception (25 yds., 1TD), 12 pass breakups and one fumble recovery.
- Collected 42 tackles (32 solo), two interceptions (24 yds.), eight pass breakups, three forced fumbles and one fumble recovery in 2019 while starting all 13 games for the Crimson Tide.
- Started 12-of-15 games as a true freshman, registering 37 tackles (28 solo), one interception (20 yds.), seven pass breakups and one force fumble.
- Attended American Heritage High School in Plantation, Fla., where he led the school to back-to-back 5A state titles during his junior and senior seasons.
- Selected by the Broncos in the first round (9th overall) of the 2021 NFL Draft.



2022: Surtain II allowed no receptions on six targets, defended two passes and also posted a tackle in the 11-10 win vs. S.F. (9/25)... Posted multiple passes defensed in his second-consecutive game along with a career-high eight tackles (6 solo) at L.V. (10/2)... Had seven tackles (4 solo) and recorded his first career forced fumble vs. Ind. (0ct. 6)... Tallied five tackles (3 solo) and a TFL in the win at Jac. (10/30)... Batted down his sixth pass of the season and made three tackles (2 solo) at Ten. (11/13)... Made five unassisted tackles and had a pass defensed at Car. (11/27)... Broke up a pass and made six solo tackles at Bal. (12/4)... Intercepted QB Patrick Mahomes, which set up a Denver touchdown with under two-minutes to play in the first half, and had two tackles (1 solo) vs. K.C. (12/11)... Picked off QB Trace McSorley to ice the game vs. Ari. (12/18) and also produced six tackles (4 solo) in the win.

2021: Surtain II, who was selected by the Broncos in the first round (9th overall) of the 2021 NFL Draft, appeared in 16 games (15 starts), totaling 58 tackles (45 solo), four interceptions (70 yds., 1TD) and 14 passes defensed... His 14 passes defensed are the second-most by a Broncos rookie and his four interceptions rank tied for third by a rookie in team history... Made his NFL debut at NYG (9/12)... Recorded his first career start at Jac. (9/19), tallying four tackles (2 solo), one pass defensed and his first career interception... Tied for the team lead in tackles and totaled five solo stops and one pass defensed vs. NYJ (9/26)... Collected a career-high six solo tackles vs. Bal. (10/3)... Totaled three solo tackles and one pass defensed at Pit. (10/10)... Tallied four solo tackles and one pass defensed vs. LV. (10/17)... Recorded a season-high two passes defensed and added two tackles (1 solo) at Cle. (10/21)... Tallied at least one pass defensed in the fourth consecutive game and added two tackles (1 solo) vs. Was. (10/31)... Extended his passes defensed streak to six games, collecting one pass breakup and three solo tackles vs. Phi. (11/14)... Posted his first career multi-interception game and first interception return for a touchdown as well as five tackles (4 solo), two interceptions (70 yds., 1TD) and two passes defensed... Registered a season-high-tying six tackles (4 solo) and two passes defensed at LAC (1/2).

COLLEGE: Surtain II started 38-of-41 games played at the University of Alabama, totaling 117 tackles (82 solo), four interceptions (69 yds., 1TD), 27 pass breakups, four forced fumbles and two fumble recoveries... Started all 13 games played in 2020, totaling 38 tackles (22 solo), one interception (25 yds., 1TD), 12 pass breakups and one fumble recovery... Contributed to Alabama's 2020 national championship team while being named SEC Defensive Player of the Year, first-team All-SEC, a unanimous first-team All-American and the Rose Bowl's Most Valuable Player... Named a finalist for the Lott IMPACT and Bronko Nagurski trophies and

SURTAIN II IMPRESSES DURING ROOKIE SEASON

MOST PASSES DEFENSED BY A ROOKIE, BRONCOS HISTORY (data since 1999)

Rk.	Player	Year	PD	GP	GS	Int.
1.	Domonique Foxworth	2005	16	16	7	2
2.	Pat Surtain II	2021	14	16	15	4
	Perrish Cox	2010	14	15	9	1
4.	Bradley Roby	2014	13	16	2	2
5	Darrent Williams	2005	10	12	q	2

MOST INTS BY A BRONCOS ROOKIE

Player	Year	No
1. Goose Gonsoulin	1960	11
2. Phil Nugent	1961	7
3. Pat Surtain II	2021	4
Calvin Jones	1973	4
Charlie Greer	1968	4
Jack Lentz	1967	4

the Chuck Bednarik and Jim Thorpe Awards... Tallied first career pick six and returned one interception for 25 yards vs. Mississippi State (10/31)... Garnered Defensive Most Valuable Player honors after his performance in the Rose Bowl vs. Notre Dame (1/1)... Registered three tackles (2 solo) in the CFP National Championship Game vs. Ohio State (1/11)... Opened all 13 games in 2019, posting 42 tackles (32 solo), two interceptions (24 yds.), eight pass breakups, three forced fumbles and one fumble recovery... Nabbed a career-high eight tackles (6 solo) at South Carolina (9/14)... Totaled seven tackles (3 solo) in the Citrus Bowl vs. Michigan (1/1)... Started 12-of-15 games during his true freshman season in 2018, posting 37 tackles (28 solo), one interception (20 yds.), seven pass breakups and one forced fumble... Named a Freshman All-American by *The Athletic* and earned SEC All-Freshman Team honors by league coaches... Recorded three solo tackles in the Iron Bowl vs. Oklahoma (12/29)... Had one solo tackle in the CFP National Championship Game vs. Clemson (1/7).

PERSONAL: Surtain II attended American Heritage High School in Plantation, Fla., where he helped lead the school to back-to-back 5A state titles in his junior and senior seasons... Selected to the Sun Sentinel All-County first team in Broward during his final two years of prep football... Named a 2018 U.S. Army All-American and was selected to the 2017 All-USA Florida Football Team following his senior campaign... Father, Patrick Surtain Sr., played 11 NFL seasons with Miami (1998-2004) and Kansas City (2005-08) while being named a Pro Bowler on three occasions... Pat Surtain II (pronounced: sur-TAIN) was born on April 14, 2000, in Plantation, Fla.

	S	URI	TAIN	11'5	RE	GULA	RSE	450	N F	REC	ORD			
Year Club	G	S	UT	Α	TT	S-Yds.	I-Yds.	PD	FF	FR	TD-Int.	TD-FR	S	Pts.
2021 Denver	16	15	45	13	58	0-0	4-70	14	0	0	1	0	0	6
2022 Denver	16	16	45	14	59	0-0	23	10	1	0	0	0	0	0
CAREER TOTALS	S 31	30	90	27	117	0-0	6-67	24	- 1	0	1	0	0	6

SURTAIN II'S SINGLE-GAME HIGHS

(Postseason in parentheses)

Tackles — 8, at Las Vegas, 10/2/22 (none). **Interceptions** — 2, vs. L.A. Chargers, 11/28/21 (none). **Passes Defensed** — 2, 5x, last at Las Vegas, 10/2/22 (none). **Forced Fumbles** — 1, vs. Indianapolis, 10/6/22 (none).

PAT SURTAIN II'S 2022 GAME-BY-GAME

2022 D	ENVER (4-12)		T₽	CKLE	S						
Date	Opponent	P/S	UT	Α	TT	S-Yds.	I-Yds.	PD	FF	FR	
Sept 12	at Seattle	S	3	1	4	0-0	0-0	0	0	0	
Sept 18	vs. Houston*	S	2	0	2	0-0	0-0	0	0	0	
Sept 25	vs. San Francisco*	S	1	0	1	0-0	0-0	2	0	0	
Oct 2	at Las Vegas	S	6	2	8	0-0	0-0	2	0	0	
Oct 6	vs. Indianapolis	S	4	3	7	0-0	0-0	0	1	0	
Oct 17	at L.A. Chargers	S	0	0	0	0-0	0-0	1	0	0	
Oct 23	vs. N.Y. Jets	S	3	0	3	0-0	0-0	0	0	0	
Oct 30	at Jacksonville*	S	3	2	5	0-0	0-0	0	0	0	
Nov 13	at Tennessee	S	2	1	3	0-0	0-0	1	0	0	
Nov 20	vs. Las Vegas	S	2	0	2	0-0	0-0	0	0	0	
Nov 27	at Carolina	S	5	0	5	0-0	0-0	1	0	0	
Dec 4	at Baltimore	S	6	1	7	0-0	0-0	1	0	0	
Dec 11	vs. Kansas City	S	1	1	2	0-0	1-0	1	0	0	
Dec 18	vs. Arizona*	S	4	2	6	0-0	13	1	0	0	
Dec 25	at L.A. Rams	S	2	0	2	0-0	0-0	0	0	0	
Jan 1	at Kansas City	S	1	1	2	0-0	0-0	0	0	0	
Season 1	Totals	16/16	45	24	59	0-0	23	10	1	0	



COURTLAND SUTTON

WIDE RECEIVER

6-4 • 216 • 5TH YR. • SOUTHERN METHODIST

BORN: Oct. 10, 1995, in Brenham, Texas HIGH SCHOOL: Brenham (Texas) High School Acquired: Draft #2 (40th overall), 2018 NFL YEAR: 5th • YEAR WITH BRONCOS: 5th

NFL YEAR: 5th • YEAR WITH BRONCOS: NFL GAMES PLAYED/STARTED: 64/54



14

SUTTON AT A GLANCE:

• A Pro Bowl wide receiver who has appeared in 64 career regular-season games (54 starts) with Denver (2018-22), catching 236 passes for 3,454 yards (14.6 avg.) and 13 touchdowns to go with one two-point conversion and five rushes for 21 yards (4.2 avg.).

14's TROPHY CASE

Pro Bowls (1) 2019

- Surpassed 3,000 receiving yards in his 54th career game, becoming the third-fastest Bronco to accomplish the feat.
- Recorded 58 catches for 776 yards (13.4 avg.) with two touchdowns in 17 games played (16 starts) in 2021.
- Appeared in one game with the Broncos in 2020 before being placed on injured reserve on Sept. 21 with a season-ending knee injury.
- Registered the most receiving yards (1,816) and receiving touchdowns (10) in Broncos history through a player's first two seasons.
- Named to the Pro Bowl in 2019 after finishing with 72 catches for 1,112 yards (15.4 avg.) and six touchdowns, becoming just the third player in team annals to record a 1,000-yard receiving season by his second year.
- Totaled the fourth-most receiving yards (704) by a rookie in Broncos history in 2018.
- Started 37-of-39 games played at Southern Methodist University, catching 195 passes for 3,220 yards (16.5 avg.) with 31 touchdowns.
- Ended his collegiate career ranked second in school history in touchdowns (31), third in receiving yards (3,220) and sixth in receptions (195).
- Named to the Associated Press All-America second team and to the All-American Athletic Conference first team as a redshirt junior in 2017, finishing with 68 catches for 1,085 yards (16.0 avg.) with 12 touchdowns.
- Selected by the Broncos in the second round (40th overall) of the 2018 NFL Draft.

CAREER TRANSACTIONS: Signed by Denver as a draft choice 5/10/18.



2022: Sutton notched his fifth 100-yard game vs. Hou (9/18), tallying 122 yards on 7 receptions (17.4 avg.) to help Denver to the 16-9 win... Totaled 97 yards on eight receptions (12.1 avg.) vs. S.F. (9/25)... Had five catches for 52 yards (10.4 avg.), including a touchdown grab, at L.V. (10/2)... Notched a team-high 74 yards on 5 catches (14.8 avg.) vs. Ind. (10/6)... Totaled 66 yards on six catches (11.0 avg.) at Ten. (11/13)... Tallied a team-high 80 yards on five receptions (16.0 avg.) vs. L.V. (11/20)... Totaled a team-high 75 yards on six catches (12.5 avg.) at Car. (11/27)... Recorded five receptions for 64 yards (12.8 avg.) at LAR (12/25).

2021: Sutton appeared in 17 games (16 starts), totaling 58 receptions for 776 yards (13.4 avg.) with two touchdowns... Posted one reception for 14 yards in the season opener at NYG (9/12)... Tallied third career 100-yard receiving effort, set career highs in receptions (9) and yards (159), nabbed the second-longest reception of his career (55 yds.) and tallied the most receiving yards by a Bronco since 2016 at Jac. (9/19)... Posted his second 100-yard receiving effort of the season, collected his first touchdown of 2021 (11th of

SUTTON ECLIPSES 3,000 CAREER RECEIVING YARDS

FEWEST GAMES TO 3,000 CAREER REC. YDS., BRONCOS HISTORY

	Player	Games
1.	Demaryius Thomas	46
2.	Brandon Marshall	49
3.	Courtland Sutton	54
4.	Eric Decker	61
	Vance Johnson	61

SUTTON OFF TO A FAST START TO HIS CAREER

MOST REC. YARDS Player 1. Courtland Sutton	THROUGH Years 2018-19	FIRST TWO Rec.	SEASONS, Yds. 1.816	, BRONCOS TDs 10
			,	
Brandon Marshall	2006-07	122	1,634	9
Eddie Royal	2008-09	128	1,325	5
 Ricky Nattiel 	1987-88	77	1,204	3
Mark Jackson	1986-87	64	1,174	3
MOST REC. TDs Th	IROUGH F	IRST TWO S	SEASONS, E	BRONCOS
Player	Years	Rec.	Yds.	TDs
1. Courtland Sutton	2018-19	114	1,816	10
2. Brandon Marshall	2006-07	122	1,634	9
Eric Decker	2010-11	50	718	9

67

835

949

9

career), and led the team in receptions (7) and yards (120) for a 17.1 avg. with one score at Pit. (10/10)... Recorded a touchdown in his second consecutive game and posted eight catches for 94 yards (11.8 avg.) with one touchdown vs. L.V. (10/17).

2006-07

1972-73

Tony Scheffler

5. Riley Odoms

2020: Sutton appeared in one game with the Broncos before being placed on injured reserve on Sept. 21 with a season-ending knee injury (ACL tear)... Broke the 3,000 career receiving yards mark in his 54th career game at L.V. (10/2), totaling five receptions for 52 yards and a score in the game.

2019: Sutton became just the third player in franchise history to record a 1,000-yard receiving season by his second year, finishing with 72 catches for 1,112 yards (15.4 avg.) with 10 touchdowns in 16 games (14 starts)... Named to his first career Pro Bowl... Ranked third in the AFC and 10th in the NFL in yards per catch (15.4 avg.), while ending the season tied for second in the league with 16 big-play receptions (25+ yds.)... Registered his first-career 100-yard game at Oak. (9/9), recording a career-high seven receptions for a career-high 120 yards... Tallied five receptions for 87 yards (17.4 avg.) at G.B. (9/22)... Totaled 62 receiving yards and two touchdowns on six receptions (10.3 avg.) vs. Jac. (9/29)... Registered four receptions for 92 yards (23.0 avg.), including a 70-yard touchdown catch at LAC (10/6)... Made four catches for 76 yards (19.0 avg.) vs. Ten. (10/13)... Collected 87 yards on six receptions (14.5 avg.) vs. K.C. (10/17)... Recorded three receptions for 72 yards (24.0 avg.) at Ind. (10/27)... Led the Broncos with five receptions (56 yds.) and had a 21-yard touchdown catch in the first quarter vs. Cle. (11/3)... Recorded 113 yards on five receptions (22.6 avg.) with 10 rushing yards on two attempts (5.0 avg.) and a completed pass for 38 yards at Min. (11/17)... Posted four receptions for 74 yards (18.5 avg.) and two touchdowns vs. LAC (12/1)... Recorded five receptions for 34 yards (6.8 avg.) at Hou. (12/8)... Collected 79 yards on four receptions (19.8 avg.) at K.C. (12/15) to pass 1,000 receiving yards on the season.

2018: Selected by Denver in the second round (40th overall) of the 2018 NFL Draft, Sutton played all 16 games (9 starts), recording 42 receptions for 704 yards (16.8 avg.) with four touchdowns... Totaled the fourth most receiving yards (704) by a rookie in Broncos history... Caught two passes for 45 yards (22.5 avg.) in his NFL debut vs. Sea. (9/9)... Scored his first career touchdown on an 8-yard reception at NYJ (10/7)... Caught a 28-yard touchdown passes from wide receiver Emmanuel Sanders at Ari. (10/18)... Recorded four receptions for 85 yards and scored on a 30-yard touchdown reception at Cin. (12/2)... Passed Ricky Nattiel for the fourthmost receiving yards by a rookie in team history after catching a six passes for 65 yards (10.8 avg.) with one touchdown at Oak. (12/24).

COLLEGE: Started 37-of-39 games played at SMU catching 195 passes for 3,220 yards (16.5 avg.) with 31 touchdowns... Ended his collegiate career ranked second in school history in touchdowns (31), third in receiving yards (3,220) and sixth in receptions (195)... Started all 13 games played and was named to the Associated Press' All-American second team and to the All-American Athletic Conference's first team as a redshirt junior... Opened all 12 games played as a redshirt sophomore and became the first SMU receiver to garner first-team all-conference honors in five seasons... Led the team in receptions (76), receiving yards (1,246) and receiving touchdowns (10)... Started all 12 games as a redshirt freshman, finishing the season with 49 catches for 862 yards (17.6 avg.) with nine touchdowns... Completed two passes for 75 yards (37.5 avg.). Set the SMU freshman record for receiving yards with 862... Appeared in two games in 2014 and made two catches for 27 yards (13.5 avg.) before being granted a medical redshirt.

PERSONAL: Sutton attended Brenham (Texas) High School, where he was named all-district as a tight end and safety during his senior season... Helped his team to a 14-2 record and an appearance in the 4A State Championship Game... Averaged 15.2 points per game in basketball as a senior... Courtland Sutton was born on Oct. 10, 1995 in Brenham. Texas.

SUTTON'S REGULAR SEASON RECORD

					REC	CEIVING					SCOR	ING		
Year	Club	G	S	No.	Yds.	Avg.	LG	TD	TD	TDr	TDp	TDrt	2pt	Pts.
2018	Denver	16	9	42	704	16.8	42	4	4	0	4	0	0	24
2019	Denver	16	14	72	1,112	15.4	70t	6	6	0	6	0	0	36
2020	Denver	1	1	3	66	22.0	45	0	0	0	0	0	0	0
2021	Denver	17	16	58	776	13.4	55	2	2	0	2	0	1	14
2022	Denver	14	14	61	796	13.0	51	1	1	0	1	0	0	6
CAREE	R TOTALS	64	54	236	3,454	14.6	70t	13	13	0	13	0	- 1	80

ADDITIONAL STATISTICS: Special-teams tackles — 2018 (1), TOTAL (1). Miscellaneous tackles — 2018 (1), 2019 (1), 2020 (1), 2022 (4), TOTAL (7), Rushing — 2018 (1 for -1 yards, -1.0 avg., -1.1.6, 0 TD), 2019 (3 for 17 yards, 5.7 avg., 9 LG, 0 TD), 2022 (1 for 5 yards, 5.0 avg., 5 LG, 0 TD) TOTAL (5 for 21 yards, 4.2 avg., 9 LG, 0 TD). Completed a 38-yard pass at Min. (11/17/19).

SUTTON'S SINGLE-GAME HIGHS

(Postseason in parentheses)

Receptions — 9, at Jacksonville, 9/19/21 (none). Receiving yards — 159, at Jacksonville, 9/19/21 (none). Longest reception — 70t, at L.A. Chargers, 10/6/19 (none). Receiving touchdowns — 2, twice, last: vs. L.A. Chargers, 12/1/19 (none).

COURTLAND SUTTON'S 2022 GAME-BY-GAME

				•			,		
2022 DE	ENVER (4-12)		1	REC	EIVIN	IG		SCOR	ING
Date	Opponent	P/S	No.	Yds.	Avg.	LG	TD	2pt.	Pts.
Sept 12	at Seattle	S	4	72	18.0	30	0	0	0
Sept 18	vs. Houston*	S	7	122	17.4	35	0	0	0
Sept 25	vs. San Francisco*	S	8	97	12.1	34	0	0	0
Oct 2	at Las Vegas	S	5	52	10.4	18	1	0	6
Oct 6	vs. Indianapolis	S	5	74	14.8	51	0	0	0
Oct 17	at L.A. Chargers	S	2	14	7.0	9	0	0	0
Oct 23	vs. N.Y. Jets	S	3	23	7.7	11	0	0	0
Oct 30	at Jacksonville*	S	1	13	13.0	13	0	0	0
Nov 13	at Tennessee	S	6	66	11.0	17	0	0	0
Nov 20	vs. Las Vegas	S	5	80	16.0	23	0	0	0
Nov 27	at Carolina	S	6	75	12.5	22	0	0	0
Dec 4	at Baltimore	S	0	0	_	_	0	0	0
Dec 11	vs. Kansas City				NACTIV				
Dec 18	vs. Arizona*			11	NACTIV	Ξ			
Dec 25	at L.A. Rams	S	5	64	12.8	20	0	0	0
Jan 1	at Kansas City	S	4	44	11.0	18	0	0	0
Season To	otals	14/14	61	796	13.0	51	1	0	6



FREDDIE SWAIN

WIDE RECEIVER

6-0 • 199 • 3RD YR. • FLORIDA BORN: Aug. 4, 1998, in Ocala, Fla.

HIGH SCHOOL: North Marion High School, Ocala, Fla.

Acquired: Free Agent, 2022

NFL YEAR: 3rd • YEAR WITH BRONCOS: 1st NFL Games Played/Started: 36/10

The second

SWAIN AT A GLANCE:

- A third-year wide receiver who has appeared in 36 games (10 starts) with the Seahawks (2020-21), Dolphins (2022) and Broncos (2022), totaling 39 catches for 511 yards (13.1 avg.) with six touchdowns to go along with five rushes for 32 yards (6.4 avg.).
- Has also returned 22 punts for 189 yards (8.6 avg.) and six kickoffs for 137 yards (22.8 avg.).
- Finished his second seasons in the NFL with career highs in yards (343), receptions (25), receiving average (13.7) and touchdowns (4) in 2021.
- Saw action in all 16 games (1 start) as a rookie in 2020, totaling 159 yards on 13 catches (12.2. avg.) with two scores.
- Played college football at Florida, appearing in 47 games and racking up 996 yards on 68 catches (14.6 avg.) with 15 scores along with four rushes for 27 yards (6.8 avg.) in four seasons.
- Also tallied 308 yards on 39 punt returns and finished with 1,387 all-purpose yards.
- Had a career season his final year, producing 517 yards on 38 catches (13.6 avg.) with seven receiving touchdowns.
- Totaled 120 receptions for 2,070 yards (17.3 avg.) with 19 touchdowns in his final three seasons at North Marion (Fla.) High School.
- Signed by Seattle as a draft choice on June 8, 2020.
- Signed by the Broncos as a free agent on Dec. 14, 2022.

CAREER TRANSACTIONS: Signed by Seattle as a draft choice 6/8/20; Waived by Seattle 8/30/22; Signed by Miami (practice squad) 9/2/22; Released by Miami 10/25/22; Signed by Miami (practice squad) 11/28/22; Signed by Denver 12/14/22.



2021: Swain finished his second seasons in the NFL with career highs in yards (343), receptions (25), receiving average (13.7) and touchdowns (4) in 2021... Set career highs in receptions (5), yards (95) and scored a 68-yard touchdown vs. Ten. (9/19)... Made three catches for 20 yards (6.7 avg.) with a score at S.F. (10/3)... Had a 32-yard touchdown at Was. (11/29)... Scored in the last game of the regular season, taking it in from 25 yards out at Ari. (1/9)... Finished with one catch of 28 yards in his first NFL playoff game vs. LAR (1/9).

2020: Swain played in all 16 games (1 start), totaling 159 yards on 13 catches (12.2. avg.) with two scores... Caught his first touchdown pass of 21 yards vs. N.E. (9/20)... Made two catches for 32 yards (16.0 avg.) at Mia. (10/4)... Had 37 yards on three receptions (12.3 avg.) at LAR (11/15)... Scored his second career touchdown on two catches for 22 yards (11.0 avg.) vs. NYJ (12/13).

COLLEGE: Swain Played college football at Florida, appearing in 47 games and racking up 996 yards on 68 catches (14.6 avg.) with 15 scores along with four rushes for 27 yards (6.8 avg.) in four seasons... Also tallied 308 yards on 39 punt returns and finished with 1,387 all-purpose yards... Had a career season his final year, producing 517 yards on 38 catches (13.6 avg.) with seven receiving touchdowns... Recorded 265 yards on 14 catches (18.9 avg.) with five touchdowns and returned 22 punts for 224 yards and one score during his junior season... Finished with 118 yards on eight catches as a true freshman in 2016.

PERSONAL: Swain attended North Marion (Fla.) High School... Totaled 120 receptions for 2,070 yards (17.3 avg.) with 19 touchdowns in his final three seasons... Named third-team Class 5A All-State as a senior and second-team All-State during his junior season... Finished his senior season with 43 catches for 648 yards (15.1 avg.) with seven touchdowns... Totaled 841 yards and six scores on 52 receptions (16.2 avg.)... Freddie Swain was born on Aug. 4, 1998 in Ocala, Fla.



SWAIN'S REGULAR SEASON RECORD

				RE	CEIVING					SCOR	ING		
Year Club	G	S	No.	Yds.	Avg.	LG	TD	TD	TDr	TDp	TDrt	2pt	Pts.
2020 Seattle	16	1	13	159	12.2	23	2	2	2	Ö	0	.0	12
2021 Seattle	17	8	25	343	13.7	68t	4	4	4	0	0	0	24
2022 Mia/Den.	3	1	2	20	10.0	11	0	0	0	0	0	0	0
CAREER TOTALS	36	10	40	522	13.1	68t	6	6	6	0	0	0	36

ADDITIONAL STATISTICS: Punt returns — 2021 (22 for 189, 8.6 avg., 22 LG, 0 TD), TOTAL (22 for 189, 8.6 avg., 22 LG, 0 TD). Kickoff returns — 2020 (6 for 137, 22.8 avg., 28 LG, 0 TD), TOTAL (6 for 137, 22.8 avg., 28 LG, 0 TD). Rushes — 2021 (5 for 32, 6.4 avg., 11 Lg.), TOTAL (5 for 32, 6.4 avg., 11 Lg.).

SWAIN'S SINGLE-GAME HIGHS

(Postseason in parentheses)

Receptions — 5, vs. Tennessee, 9/19/21 (1, vs. LAR, 1/9/21). **Receiving yards** — 95, vs. Tennessee, 9/19/21 (28, vs. LAR, 1/9/21). **Longest reception** — 68t, vs. Tennessee, 9/19/21 (28, vs. LAR, 1/9/21). **Receiving touchdowns** — 1, 6x, last: at Arizona, 1/9/22 (none).

FREDDIE SWAIN'S 2022 GAME-BY-GAME

2022 M	IA. (8-8) / DEN. (4-12)	F	REC	EIVIN	IG		SCOF	RING	
Date	Opponent	P/S	No.	Yds.	Avg.	LG	TD	2pt.	Pts.	
Sept 11	vs. New England*			Р	RACTIC	E SQL	JAD			
Sept 18	at Baltimore*				RACTIO					
Sept 25	vs. Buffalo*			Р	RACTIC	E SQL	JAD			
Sept 29	at Cincinnati			Р	RACTIC	E SQL	JAD			
Oct 9	at N.Y. Jets				RACTIO					
Oct 16	vs. Minnesota				RACTIC					
Oct 23	vs. Pittsburgh*				RACTIC					
Oct 30	at Detroit*				RACTIC					
Nov 6	at Chicago*				RACTIC					
Nov 13	vs. Cleveland*			P	RACTIC	E SQL	JAD			
Nov 27	vs. Houston*				RACTIC					
Dec 4	at San Francisco			P	RACTIC	E SQL	JAD			
Dec 11	at L.A. Chargers	Р	0	0	_	_	0	0	0	
			ED BY DI					R ON DEC. 14		
Dec 18	vs. Arizona*	S	1	9	9.0	9	0	0	0	
Dec 25	at L.A. Rams	Р	1	11	11.0	11	0	0	0	
Jan 1	at Kansas City			- 11	NACTIV	E				
Season T	otals	3/1	2	20	10.0	11	0	0	0	



ERIC TOMLINSON

TIGHT END

6-6 • 263 • 7TH YR. • UTEP

BORN: April 22, 1992, in Oklahoma City, Okla. HIGH SCHOOL: Klein (Texas) High School ACQUIRED: Unrestricted Free Agent (Bal.), 2022

NFL YEAR: 7th • YEAR WITH BRONCOS: 1st

NFL GAMES PLAYED/STARTED: 84/52 • POSTSEASON GP/GS: 2/1



TOMLINSON AT A GLANCE:

- A seventh-year tight end from the University of Texas at El Paso (UTEP) who has appeared in 84 career regular-season games (52 starts) and two postseason contests (1 start) with the N.Y. Jets (2016-18), N.Y. Giants (2019, '20), New England (2019), Oakland (2019), Baltimore (2020-21) and Denver (2022).
- Totaled 26 receptions for 277 yards (10.7 avg.) and two touchdowns during his career.
- Appeared in 17 games (7 starts) last season with the Ravens, logging 319 snaps on offense and 165 snaps on special teams.
- Played 15 games (5 starts) with four teams from 2019-20.
- Started 12-of-15 games with the Jets in 2018, tallying eight catches for 72 yards (9.0 avg.).
- Recorded eight catches for 121 yards (15.1 avg.) with one touchdown in 14 games played (12 starts) with the Jets in 2017.
- Tallied 53 receptions for 464 yards (14.1 avg.) with two touchdowns over three seasons (2012-14) at UTEP.
- Signed with the Broncos as an unrestricted free agent on March 16, 2022.
- Entered the NFL as a college free agent on May 2, 2015.

CAREER TRANSACTIONS: Signed by Philadelphia as a college free agent 5/2/15; Waived by Philadelphia 9/5/15; Signed by Houston (practice squad) 9/8/15; Signed by Houston 1/11/16; Waived by Houston 9/3/16; Signed by Houston (practice squad) 9/4/16; Signed by N.Y. Jets from Houston's practice squad 11/5/16; Re-signed by N.Y. Jets 3/14/18; Re-signed by N.Y. Jets 3/19/19; Waived by N.Y. Jets 8/31/19; Acquired by N.Y. Giants via waivers 9/1/19; Waived by N.Y. Giants 9/24/19; Signed by New England 10/15/19; Waived by N.Y. Giants 9/5/20; Signed by N.Y. Giants 9/5/20; Signed by N.Y. Giants 9/6/20; Released by N.Y. Giants 10/2/20; Signed by N.Y. Giants (practice squad) 10/3/20; Released by N.Y. Giants 11/13/20; Signed by Baltimore (practice squad) 11/23/20; Re-signed by Baltimore 2/10/21; Released by Baltimore 8/31/21; Signed by Baltimore 9/1/21; Released by Baltimore (practice squad) 11/2/21; Signed by Baltimore 9/3/22; Released by Denver 8/30/22; Signed by Denver 8/31/22.



2022: Tomlinson made his second career touchdown catch from QB Brett Rypien along with three catches for a season-high 28 yards (9.3 avg.) vs. Ari. (12/18).

2021: Tomlinson appeared in all 17 games (7 starts) with Baltimore, logging 319 offensive snaps and 165 special-teams plays... Tallied five special-teams tackles and added one catch for seven yards (7 yds.).

2020: Tomlinson saw action in seven games (2 starts) with the N.Y. Giants and Baltimore... Signed with the Ravens' practice squad on Nov. 23 after appearing in one game with the Giants... Started the Ravens' Week 12 and Week 16 games at Pit. (12/2) and vs. N.Y. Giants (12/27), respectively.

2019: Tomlinson played eight games (3 starts) with N.Y. Giants, New England and Oakland... Appeared in three games with the Giants before being signed by the Patriots on Oct. 15... Started both games played with New England before being signed by Oakland on Dec. 11... Appeared in three games with the Raiders from Week 15 to Week 17.

2018: Tomlinson saw time in 15 games (12 starts) with the N.J. Jets, posting 72 yards on a career-high-tying eight receptions (9.0 avg.) on 353 offensive snaps... Also tallied one special-teams tackle.

2017: Tomlinson appeared in 14 games (12 starts), setting a career-high in receiving yards with 121 and one touchdown on eight receptions (15.1 avg.) and made two special-teams tackles... Caught a 20-yard touchdown pass from QB Josh McCown for his first career touchdown vs. Atl. (10/29).

2016: Tomlinson played in seven games (5 starts) with the N.Y. Jets, logging 135 offensive plays and 68 special-teams snaps... Competed on Houston's practice squad for the first eight weeks of the season... Was signed by the Jets off of Houston's practice squad on Nov. 5... Made his NFL debut in Week 10 vs. the L.A. Rams (11/13).

COLLEGE: Tomlinson appeared in 45 games at the University of Texas-El Paso, posting 59 receptions for

547 yards (9.3 avg.) and four touchdowns... Earned All-Conference USA honorable mention as a senior in 2014 after totaling 134 yards and one touchdown on 19 receptions... Named All-Conference USA honorable mention when he caught 30 passes for 304 yards (10.1 avg.) and one touchdown during his junior season.

PERSONAL: Tomlinson prepped at Klein (Texas) High School, where he played both tight end and defensive end... Was named second-team All-District 13-5A at defensive end in both his junior and senior seasons... Also participated in basketball and was a member of the National Honor Society.

	TOMLINSON'S REGULAR SEASON RECORD														
					SCORING										
Year	Club	G	S	No.	Yds.	Avg.	LG	TD	TD	TDre	TDru	TDrt	2pt	Pts.	
2016	N.Y. Jets	7	5	0	0	_	_	0	0	0	0	0	0	0	
2017	N.Y. Jets	14	12	8	121	15.1	34	1	1	1	0	0	0	6	
2018	N.Y. Jets	15	12	8	72	9.0	24	0	0	0	0	0	0	0	
2019	NYG/N.E./Oal	k. 8	3	1	1	1.0	1	0	0	0	0	0	0	0	
2020	NYG/Bal.	7	2	0	0	_	_	0	0	0	0	0	0	0	
2021	Baltimore	17	7	1	7	7.0	7	0	0	0	0	0	0	0	
2022	Denver 1	6411	8	76	9.5	18	1	1	1	0	0	0	6		
CARE	ER TOTALS	83	52	26	277	10.7	34	2	2	2	0	0	0	12	

ADDITIONAL STATISTICS: Special teams tackles — 2017 (2), 2018 (4), 2019 (1), 2020 (1), 2021 (5), TOTAL (13). Kickoff return — 2018 (1 for 10 yards, 10.0 avg., 10 LG, 0 TD), TOTAL (1 for 10 yards, 10.0 avg., 10 LG, 0 TD).

	T	OM	ILIN	SON	S PC	STS	SEAS	ON R	ECO	RD				
RECEIVING SCORING														
Year Club	G	S	No.	Yds.	Avg.	LG	TD	TD	TDr	TDp	TDrt	2pt	Pts.	
2020 Baltimore	2	1	0	0	_	_	0	0	0	Ö	0	0	0	
CAREER TOTALS 2 1 0 0 — — 0 0 0 0 0 0													0	

ERIC TOMLINSON'S 2022 GAME-BY-GAME

2022 DI	ENVER (4-12)			REC	EIVIN	IG		SCOR	IN
Date	Opponent	P/S	No.	Yds.	Avg.	LG	TD	2pt.	Pts.
Sept 12	at Seattle	S	0	0	_	_	0	0	0
Sept 18	vs. Houston*	Р	0	0	_	_	0	0	0
Sept 25	vs. San Francisco*	S	0	0	_	_	0	0	0
Oct 2	at Las Vegas	S	0	0	_	_	0	0	0
Oct 6	vs. Indianapolis	S	0	0	_	_	0	0	0
Oct 17	at L.A. Chargers	S	1	16	16.0	16	0	0	0
Oct 23	vs. N.Y. Jets	S	2	21	10.5	13	0	0	0
Oct 30	at Jacksonville*	S	0	0	_	_	0	0	0
Nov 13	at Tennessee	Р	0	0	_	_	0	0	0
Nov 20	vs. Las Vegas	S	0	0	_	_	0	0	0
Nov 27	at Carolina	Р	0	0	_	_	0	0	0
Dec 4	at Baltimore	S	0	0	_	_	0	0	0
Dec 11	vs. Kansas City	S	2	11	5.5	7	0	0	0
Dec 18	vs. Arizona*	Р	3	28	9.3	18	1	0	6
Dec 25	at L.A. Rams	S	0	0	_	_	0	0	0
Jan 1	Jan 1 at Kansas City		0	0	_	_	0	0	0
Season T	otals	16/11	8	76	9.5	18	1	0	6



BILLY TURNER

OFFENSIVE LINEMAN

6-5 • 310 • 9th Yr. • North Dakota State

BORN: Oct. 17, 1991, in Shoreview, Minn.

HIGH SCHOOL: Mounds View High School, Arden Hills, Minn.

Acquired: Unrestricted Free Agent (Green Bay), 2022

NFL YEAR: 9th • YEAR WITH BRONCOS: 4th

NFL GAMES PLAYED/STARTED: 90/74 • POSTSEASON GP/GS: 5/5

TURNER AT A GLANCE:

- A ninth-year offensive lineman who appeared in 90 games (74 starts) with Miami (2014-16), Baltimore (2016), Denver (2016-18, '22) and Green Bay (2019-21).
- Started in all 13 games at RT he played in with Green Bay in 2021.
- Started all 14 games he appeared in (7 RT, 4 RG, 3 LT) with Green Bay in 2020, helping the team reach the NFC Championship game for a second-straight season.
- Started all 16 games at RG in his first season with Green Bay in 2019, helping the Packers get to the NFC title game.
- Played all 16 games and started 11 contests (4 at RT, 7 at RG) with Denver in 2018.
- Appeared in one game with Denver in 2017 before suffering a season-ending hand injury.
- Played three games for the Broncos and another five contests (2 starts) for Miami in 2016.
- Was a member of three FCS National Championship teams at North Dakota State University, starting 56-of-57 games played and earning FCS All-America honors as a junior and senior.
- Signed by the Broncos as an unrestricted free agent on Oct. 17, 2016.
- Selected by the Dolphins in the third round (67th overall) of the 2016 NFL Draft.

CAREER TRANSACTIONS: Signed by Miami as a draft choice 7/23/14; Waived by Miami 10/11/16; Claimed off waivers by Baltimore 10/12/16; Waived by Baltimore 10/15/16; Claimed off waivers by Denver 10/17/16; Re-Signed by Denver 3/17/18; Signed by Green Bay 3/14/19; Released by Green Bay 3/14/22; Signed by Denver 3/28/22.



2021: Turner started 13 games at right tackle for Green Bay, missing the last four games of the season... Helped Green Bay to their third-straight NFC North Division Championship and the No. 1 seed in the NFC with a 13-4 record.

2020: Turner started 14 games (7 at RT, 4 at RG, 3 at LT) with Green Bay... Made starts at right tackle at N.O. (9/27), vs. Atl. (10/5), at T.B. (10/18), at S.F. (11/5), vs. Jac. (11/15), at Ind. (11/22) and vs. Chi. (11/29)... Started at right guard vs. Phi. (12/6), at Det. (12/13), vs. Car. (12/19) and vs. Ten. (12/27)... Had starts at left tackle at Hou. (10/25), vs. Min. (11/1) and at Chi. (1/3)... Helped Green Bay to their second-consecutive NFC Championship appearance, starting at left tackle vs. T.B. (1/24).

2019: Turner started all 16 games at right guard in his first season with Green Bay, appearing in 1,076 snaps the Packers' offense had... Helped lead Green Bay to an NFC Championship game appearance and started at right guard at S.F. (1/19).

2018: Turner played all 16 games and started 11 contests (4 at RT, 7 at RG) with Denver... Saw action on offense and special teams vs. Sea. (9/9)... Played 35 snaps on offense after entering the game in relief at right tackle vs. Oak. (9/16)... Saw action on special teams at Bal. (9/23)... Entered the game in relief at right tackle and played 44 snaps vs. K.C. (10/1)... Started at right tackle at NYJ (10/7), vs. LAR (10/14), at Ari. (10/18) and at K.C. (10/28)... Saw action along the offensive line vs. Hou. (11/4)... Started at left guard at LAC (11/18), vs. Pit. (11/25), at Cin. (12/2), at S.F. (12/9), vs. Cle. (12/15), at Oak. (12/24) and vs. LAC (12/30).

2017: Turner played one game for the Broncos before suffering a season-ending hand injury... Made his season debut vs. NYG (10/15).

2016: Turner played eight games (2 starts) with Denver and Miami and spent one week on Baltimore's active roster... Appeared in five games (1 start at LG; 1 start at LT) with Miami before being waived on Oct. 11... Claimed off waivers by Baltimore before being waived on Oct. 15... Claimed off waivers by Denver on Oct. 17... Made his Broncos debut vs. N.E. (12/18)... Saw action on offense at K.C. (12/25) and vs. Oak. (1/1).

2015: Turner started 12 consecutive games (Week 6-17) at right guard for Miami... Made his first NFL start at Ten. (10/18)... Was a gameday inactive from Weeks 2-5.

2014: Selected by the Dolphins in the third round (67th overall) of the 2014 NFL Draft, Turner appeared in the final two games of his rookie season... Made his NFL debut vs. Min. (12/21)... Was a gameday inactive for the first 14 games of the season.

5

<u>COLLEGE</u>: Turner started 56-of-57 games played at North Dakota State University... Was a member of three FCS national championship teams and was named an FCS All-American and All-Missouri Valley Conference first team choice as a junior and senior... Opened 44 consecutive games at left tackle after starting his first 12 collegiate games at right tackle.

<u>PERSONAL:</u> Turner attended Mounds View High School in Arden Hills, Minn., where he was an all-state lineman... Helped his high school to a 26-8 record and three state playoff appearances... His father, Maurice Turner, played four seasons with Minnesota (1984-85), Green Bay (1985) and the N.Y. Jets (1987)... His brother, Bryan Kehl, played six seasons with the N.Y. Giants (2008-10), St. Louis (2010-11), Kansas City (2012) and Washington (2012-13)... Turner was born on Oct. 17, 1991, in Shoreview, Minn.

vvasi	iiigtoii (201	2 10) 1	ullici	was born on oct. 17, 1931, in onorcolow, winn.
		TUF	RNE	R'S REGULAR SEASON RECORD
Year	Club	G	S	
2014	Miami	2	0	
2015	Miami	13	12	
2016	Mia./Den.	8	2	
2017	Denver	1	0	
2018	Denver	16	11	
2019	Green Bay	16	16	
	Green Bay	14	14	
2021	Green Bay	13	13	
2022	Denver	7	6	
CARE	ER TOTALS	90	74	

		TURN	ER'	S POSTSEASON SEASON RECORD
Year	Club	G	S	
2019	Green Bay	2	2	
2020	Green Bay	2	2	
2021	Green Bay	1	1	
CARF	FR TOTALS	5	5	



DELARRIN TURNER-YELL 32

5-11 • 200 • ROOKIE • OKLAHOMA

BORN: Dec. 16, 1999, in Hempstead, Texas
HIGH SCHOOL: Hempstead (Texas) High School
AcquireD: Draft #5 (152nd overall), 2022
NFL YEAR: 1st • YEAR WITH BRONCOS: 1st

NFL GAMES PLAYED/STARTED: 13/0



TURNER-YELL AT A GLANCE:

- A safety who has appeared in 13 games during his rookie season with the Broncos, postinG eight special-teams stops and one special-teams fumble recovery.
- Started 31-of-40 games played at the University of Oklahoma from 2018-21.
- Totaled 191 tackles (134 solo), 0.5 sacks (4 yds.), four interceptions (42 yds.), six pass breakups and one forced fumble during his four collegiate seasons.
- Earned second-team All-Big 12 honors in 2021 after starting all 10 games played and totaling 52 tackles (35 solo), three interceptions and one pass breakup.
- Started 8-of-10 games played in 2020, recording 52 tackles (32 solo), 0.5 sacks (4 yds.), one interception (42 yds.) and one pass breakup.
- Opened all 13 games played in 2019, posting 75 tackles (60 solo), three pass breakups and one forced fumble.
- Appeared in seven games as a true freshman in 2018, nabbing 12 tackles (7 solo) and one pass breakup.
- Prepped at Hempstead (Texas) High School, where he was named the District 12-3A Defensive MVP as a junior.
- Selected by the Broncos in the fifth round (152nd overall) of the 2022 NFL Draft.



2022: Turner-Yell recovered a muffed punt, helping set up a field goal at Car. (11/27).

COLLEGE: Turner-Yell started 31-of-40 games played at the University of Oklahoma (2018-21), totaling 191 tackles (134 solo), 0.5 sacks (4 yds.), four interceptions (42 yds.), six pass breakups and one forced fumble... Started all 10 games played during his final collegiate campaign and earned second-team All-Big 12 honors after tallying 52 tackles (35 solo), three interceptions and one pass breakup... Totaled a career-high 11 tackles (9 solo) vs. Iowa State (11/20)... Tallied five tackles (4 solo) in Oklahoma's 47-32 victory over Oregon in the Valero Alamo Bowl (12/29)... Appeared in 10 games (8 starts) in 2020, registering 52 tackles (32 solo), 0.5 sacks (4 yds.), one interception (42 yds.) and one pass breakup... Started all 13 games played, collecting 75 tackles (60 solo), three pass breakups and one forced fumble.

PERSONAL: Turner-Yell attended Hempstead (Texas) High School, where he was rated as a three-star recruit by multiple publications/outlets... Named District 12-3A Defensive MVP as a junior... Majored in human relations at the University of Oklahoma... Delarrin (pronounced: duh-LARE-ee-in) Turner-Yell was born on Dec. 16, 1999, in Hempstead, Texas.

TURNER-YELL'S REGUALR SEASON RECORD

S-Yds. Pts. Year Club 2022 Denver G UT TT I-Yds. PD FF FR TD-Int. TD-FR S 13 0 0-0 0-0 0 0 0 0 CAREER TOTALS 13 Ó Ó 0-0 0-0 Ó 0 ń Ò

ADDITIONAL STATISTICS: Special teams tackles — 2022 (8), TOTAL (8). Special teams fumble recoveries — 2022 (1), TOTAL (1).



DELARRIN TURNER-YELL'S 2022 GAME-BY-GAME

2022 D	ENVER (4-12)		TA	CKLE	ES						
Date	Opponent	P/S	UT	Α	TT	S-Yds.	I-Yds.	PD	FF	FR	
Sept 12	at Seattle					INACTIVE					
Sept 18	vs. Houston*	Р	0	0	0	0-0	0-0	0	0	0	
Sept 25	vs. San Francisco*					INACTIVE					
Oct 2	at Las Vegas	Р	0	0	0	0-0	0-0	0	0	0	
Oct 6	vs. Indianapolis	Р	0	0	0	0-0	0-0	0	0	0	
Oct 17	at L.A. Chargers					INACTIVE					
Oct 23	vs. N.Y. Jets	Р	0	0	0	0-0	0-0	0	0	0	
Oct 30	at Jacksonville*	Р	0	0	0	0-0	0-0	0	0	0	
Nov 13	at Tennessee	Р	0	0	0	0-0	0-0	0	0	0	
Nov 20	vs. Las Vegas	Р	0	0	0	0-0	0-0	0	0	0	
Nov 27	at Carolina	Р	0	0	0	0-0	0-0	0	0	0	
Dec 4	at Baltimore	Р	0	0	0	0-0	0-0	0	0	0	
Dec 11	vs. Kansas City	Р	0	0	0	0-0	0-0	0	0	0	
Dec 18	vs. Arizona*	Р	0	0	0	0-0	0-0	0	0	0	
Dec 25	at L.A. Rams	Р	0	0	0	0-0	0-0	0	0	0	
Jan 1	at Kansas City	Р	0	0	0	0-0	0-0	0	0	0	
Season 1	Season Totals		0	0	0	0-0	0-0	0	0	0	



EYIOMA UWAZURIKE

DEFENSIVE LINEMAN

96

6-6 • 320 • ROOKIE • IOWA STATE BORN: May 6, 1998, in Detroit

HIGH SCHOOL: Southfield-Lathrup High School, Lathrup Village, Mich.

Acquired: Draft #4 (116th overall), 2022

NFL Year: 1st • Year with Broncos: 1st

NFL GAMES PLAYED/STARTED: 7/0

UWAZURIKE AT A GLANCE:

- A defensive lineman who has appeared in seven games with the Broncos (2022), tallying 13 tackles (8 solo) and one pass defensed.
- Recorded 144 tackles (70 solo), 15 sacks (104 yds.), three passes defensed, two fumble recoveries and two blocked kicks during his five collegiate seasons (2017-21) at lowa State University.
- Earned first-team All-Big 12 (2021), second-team Academic All-Big 12 (2021) and honorable mention All-Big 12 (2019-20) accolades during his collegiate career.
- Started all 13 games played in 2021, posting 42 tackles (16 solo), nine sacks (74 yds.), one pass defensed and one blocked kick.
- Tallied 27 tackles (16 solo), three sacks (18 yds.), one pass defensed and one blocked kick while starting all 12 games played in 2020.
- Opened all 13 games played in 2019, recording 32 tackles (19 solo), 1.5 sacks (8 yds.), one pass defensed and two fumble recoveries (1 TD).
- Started 8-of-9 games played in 2018, collecting 27 tackles (12 solo) and one sack (1 yd.).
- Appeared in 13 games during his redshirt freshman season in 2017, totaling 16 tackles (7 solo) and one half sack (3 yds.).
- Prepped at Southfield-Lathrup High School (Lathrup Village, Mich.), where he was a two-time team defensive MVP, a *Detroit Free Press* first-team All-North honoree and an Oakland Athletic Association All-Association selection during his tenure.
- Selected by the Broncos in the fourth round (116th overall) of the 2022 NFL Draft.



2022: Uwazurike tallied a career-high five tackles (4 solo) at Car. (11/27)... Recorded his first pass defensed along with two tackles (1 solo) vs. Ari. (12/18)... Blocked a field goal attempt by Chiefs K Harrison Butker at the end of the first half at K.C. (1/1).

COLLEGE: Uwazurike recorded 144 tackles (70 solo), 15 sacks (104 yds.), three passes defensed, two fumble recoveries and two blocked kicks during his five collegiate seasons (2017-21) at lowa State University... Started all 13 games played during his final collegiate season at lowa State, earning first-team All-Big 12 accolades after posting 42 tackles (16 solo), nine sacks (74 yds.), one pass defensed and one blocked kick... Ranked fourth in the Big 12 and 30th nationally in sacks (9)... Was an honorable mention All-Big 12 selection for the second consecutive season after starting all 12 games played in 2020, totaling 27 tackles (16 solo), three sacks (18 yds.), one pass defensed and one blocked kick... Started all 13 games played in 2019, nabbing 32 tackles (19 solo), 1.5 sacks (8 yds.), one pass defensed and two fumble recoveries... Named honorable mention All-Big 12 following the season... Led the team and ranked fifth in the Big 12 in fumble recoveries (2).

PERSONAL: Uwazurike attended Southfield-Lathrup High School (Lathrup Village, Mich.), where he was named a *Detroit Free Press* first-team All-North honoree and an Oakland Athletic Association All-Association selection in 2015... Was a two-time team defensive MVP... Tallied 50 tackles, 12 TFL and six sacks as a senior... Majored in communication studies at Iowa State... Eyioma Uwazurike (pronounced: EN-yo-MAH OO-waz-zur-EE-kay) was born on May 6, 1998, in Detroit.

S REGULAR SEA	

Year Club UT S-Yds. I-Yds. FR TD-Int. TD-FR Pts. 2022 5 Ō Denver 0-0 0 8 13 0 0 0 **CAREER TOTALS** n 8 5 13 0-0 0-0 Λ Λ Λ

ADDITIONAL STATISTICS: Blocked a field goal at K.C. (1/1/23).



EYIOMA UWAZURIKE' 2022 GAME-BY-GAME

2022 D	ENVER (4-12)		TA	CKLE	ES						
Date Sept 12	Opponent at Seattle	P/S	UT	Α	TT	S-Yds. Inactive	I-Yds.	PD	FF	FR	
Sept 18	vs. Houston*					INACTIVE					
Sept 25 Oct 2	vs. San Francisco* at Las Vegas					INACTIVE INACTIVE					
Oct 6	vs. Indianapolis	Р	0	3	3	0-0	0-0	0	0	0	
Oct 17 Oct 23	at L.A. Chargers vs. N.Y. Jets	Р	0	0	0	INACTIVE 0-0	0-0	0	0	0	
Oct 30	at Jacksonville*	г	U	U	U	INACTIVE	0-0	U	U	U	
Nov 13	at Tennessee					INACTIVE INACTIVE					
Nov 20 Nov 27	vs. Las Vegas at Carolina	Р	4	1	5	0-0	0-0	0	0	0	
Dec 4	at Baltimore	Р	1	0	1	0-0	0-0	0	0	0	
Dec 11 Dec 18	vs. Kansas City vs. Arizona*	Р	1	1	2	INACTIVE 0-0	0-0	1	0	0	
Dec 25	Dec 25 at L.A. Rams		2	0	2	0-0	0-0	0	0	0	
Jan 1 Season 1	at Kansas City	P 7/0	0 8	0 5	0 13	0-0 0-0	0-0 0-0	0	0	0 0	
Season	lutais	1/0	0	9	10	0-0	0-0		U	U	



JALEN VIRGIL

WIDE RECEIVER

6-1 • 210 • ROOKIE • APPALACHIAN STATE
BORN: July 13, 1998, in Lawrenceville, Ga.

Нідн School: Mountain View (Ga.) High School

Acquired: College Free Agent, 2022
NFL YEAR: 1st • YEAR WITH BRONCOS: 1st

NFL GAMES PLAYED/STARTED: 8/1



VIRGIL AT A GLANCE:

- A wide receiver who has appeared in eight games (1 start) with the Broncos (2022), tallying two catches for 75 yards (37.5 avg.) with a touchdown along with four special-teams stops.
- Appeared in 61 career (13 starts) games in five seasons at Appalachian State from 2017-21.
- Recorded 98 receptions for 1,436 yards (14.7 avg.) with 11 touchdowns as well as 37 kickoff returns for 1,142 yards (30.9 avg.) with three scores.
- Named second-team All-Sun Belt as a return specialist in 2021 when he returned 25 kickoffs for 781 yards (31.2 avg.) with two scores.
- Tallied 225 yards with three scores on 22 receptions in 2020 and was named All-Sun Belt third team as a return specialist.
- Prepped at Mountain View (GA.) High School, where he totaled 41 catches for 614 yards with five touchdowns as a senior.
- Signed by the Broncos as a college free agent in 2022.



<u>2022:</u> Virgil caught one pass in his NFL debut, taking it 66 yards for the touchdown at Ten. (11/13)... His score was the second-longest touchdown from scrimmage by a Bronco in his NFL debut, behind WR Rick Upchurch's 90-yard reception in 1975.

COLLEGE: Virgil appeared in 61 career games (13 starts) over five seasons (2017-21) with Appalachian State, recording 98 receptions for 1,436 yards (14.7 avg.) with 11 touchdowns, and added 16 rushes for 55 yards (3.4 avg.) with one score... Also tallied 37 kick returns for 1,142 yards (31.7 avg.) with three touchdowns during his career... Selected to the All-Sun Belt second team as a return specialist and kick returner after appearing in 12 games (1 start) in 2021, collecting 15 catches for 226 yards (15.1 avg.) with one touchdown and 25 kick returns for 781 yards (31.2 avg.) with two scores... Totaled 1,006 all-purpose yards for the season and ranked seventh nationally in kickoff return average (31.2)... Named to the All-Sun Belt third team as a return specialist when he started 6-of-9 games played in 2020, posting 22 receptions for 225 yards (10.2 avg.) with three scores... Recorded 383 yards on 24 catches (16.0 avg.) with four touchdowns in 14 games played (5 starts) in 2019.

PERSONAL: Prepped at Mountain View High School (Lawrenceville, Ga.), where he played football and ran track... Totaled 41 catches for 614 yards with five touchdowns as a senior... Jalen Virgil was born on July 13, 1998.


VIRGIL'S REGULAR SEASON RECORD

RECEIVING RUSHING SCORING																		
Year Club	G	S	No.	Yds.	Avg.	LG	TD	No.	Yds.	Avg.	LG	TD '	TD T	Dr	TDru	TDrt	2pt	Pts.
2022 Denver	8	1	2	75	37.5	66t	1	0	0	Ō	0	0	1	1	0	0	0	6
CAREER TOTALS	8	1	2	75	37.5	66t	- 1	0	0	0	0	0	1	1	0	0	0	6
ADDITIONAL ST	ATIS	TICS:	K	ickoff	retu	rns	_	2022	(1	for	21,	21.0	avg.	,	21	LG,	0	TD),
TOTAL (1 for	21	21 0	ava	21	I G	Ω	TD)	Sn	cial-ti	ame	tac	klec —	- 20	122	(4)	TO	ΓΔΙ	(4)



JALEN VIRGIL'S 2022 GAME-BY-GAME

2022 DE	ENVER (4-12)			REC	EIVIN	IG		SCOR	DNI	
Date	Opponent	P/S	No.	Yds.	Avg.		TD	2pt.	Pts.	
Sept 12	at Seattle				VACTIV					
Sept 18	vs. Houston*			11	VACTIV	E				
Sept 25	vs. San Francisco*				VACTIV					
Oct 2	at Las Vegas				NACTIV					
Oct 6	vs. Indianapolis			11	VACTIV	E				
Oct 17	at L.A. Chargers				VACTIV					
Oct 23	vs. N.Y. Jets				NACTIV					
Oct 30	at Jacksonville*			D	ID NOT	PLAY	,			
Nov 13	at Tennessee	Р	1	66	66.0	66t	1	0	6	
Nov 20	vs. Las Vegas	Р	0	0	_	_	0	0	0	
Nov 27	at Carolina	Р	0	0	_	_	0	0	0	
Dec 4	at Baltimore	Р	0	0	_	_	0	0	0	
Dec 11	vs. Kansas City	Р	1	9	9.0	9	0	0	0	
Dec 18	vs. Arizona*	Р	0	0	_	_	0	0	0	
Dec 25	at L.A. Rams	Р	0	0	_	_	0	0	0	
Season To	otals	7/1	2	75	37.5	66t	1	0	6	



CORLISS WAITMAN

PUNTER

6-2 • 210 • 2ND YR. • SOUTH ALABAMA BORN: July 21, 1995, in Ghent, Belgium HIGH SCHOOL: Milton High School, Milton, Ga ACQUIRED: Waivers (Pittsburgh), 2022 NFL YEAR: 2nd • YEAR WITH BRONCOS: 1st

NFL GAMES PLAYED/STARTED: 18/0

WAITMAN AT A GLANCE:

- A second-year player who has appeared in 18 games with Pittsburgh (2021) and Denver (2022), punting 98 times for 4,597 yards (46.9 avg. / 41.7 net) with 30 punts inside the 20-yard line and seven touchbacks.
- Punted 158 times for 6,740 yards (41.2 avg.) with 50 punts inside the 20-yard line, 37 punts of 50 or more yards and seven touchbacks at South Alabama.
- Named first-team All-Sun Belt Conference as a junior after recording 3,167 yards on 70 punts for a school record 45.2 average in 2017.
- Claimed off waivers by Denver from Pittsburgh on Feb. 15, 2022.
- Entered the NFL as a college free agent with Pittsburgh in 2020.

CAREER TRANSACTIONS: Signed by Pittsburgh as a college free agent 4/26/20; Waived by Pittsburgh 9/5/20; Signed by Pittsburgh (practice squad) 9/6/20; Signed by Pittsburgh 1/14/21; Waived by Pittsburgh 5/3/21; Signed by Las Vegas 7/26/21; Waived by Las Vegas 8/23/21; Signed by New England (practice squad) 11/23/21; Signed by Pittsburgh (active roster) 12/25/21; Waived by Pittsburgh 1/15/22; Claimed off waivers by Denver 2/15/22.



2022: Waitman set a franchise record for most punts inside the 20-yard line (6) and was named AFC Special Teams player of the week after totaling 476 yards on 10 punts (47.6 avg. / 43.6 net) vs. S.F. (9/25)... Had two punts inside the 20-yard line on seven punts totaling 288 yards (41.1 avg. / 40.7 net) at Bal. (12/4)... Had three punts inside the 20 on five punts for 224 yards (44.8 avg. / 42.6 net) vs. Ari. (12/18)... Put two punts inside of the 20-yard line and had one touchback on five punts for 257 yards (51.4 avg. / 44.6 net) at K.C. (1/1).

2021: Waitman appeared in two games with Pittsburgh after competing on New England's practice squad, recording 7 punts for 365 yards (52.1 avg. / 42.6 net) with one punt inside the 20 and one touchback... Had two punts for 121 yards (60.5 avg. / 41.5 net) in his NFL debut at K.C. (12/26)... Punted five times for 244 yards (58.8 avg. / 43.0 net) with one punt inside the 20 vs. Cle. (1/3).

<u>COLLEGE:</u> Waitman appeared in 40 games at South Alabama, where he finished with 158 punts for 6,740 yards (42.7 avg.), 50 punts inside the 20-yard line, 37 punts of 50 or more yards and seven touchbacks... Totaled 2,792 yards on 67 punts (41.2 avg.) with 19 punts inside the 20-yard line and 15 punts of 50 or more yards during his senior season... Named first-team All-Sun Belt Conference and an honorable mention on the inaugural All-American Punter team after recording 3,167 yards on 70 punts for a school record 45.2 average in 2017... Also tallied 26 punts inside the 20-yard line and led the conference with 21 punts of 50 or more yards.

PERSONAL: Waitman prepped at Milton (Ga.) High School, where he was named first-team All-State as a senior after punting 43 times for a 44.0 average... Also connected on 8-of-10 field goal attempts and made 15-of-16 on extra point attempts... Lettered in football, basketball, soccer and track... Corliss Waitman was born on July 21, 1995, in Ghent, Belgium.

WAITMAN'S REGULAR SEASON RECORD

Year	Club	G	S	No.	Yds.	Avg.	Net.	TB	In 20	LG	Blk.
2021	Pittsburgh	2	0	7	365	52.1	42.6	1	1	63	0
2022	Denver	16	0	91	4,232	46.5	41.6	6	29	58	0
CARF	FR TOTALS	18	0	98	4.597	46.9	41.7	7	30	63	0



CORLISS WAITMAN'S 2022 GAME-BY-GAME

2022 D	ENVER (4-12)				PUI	NTING						
Date	Opponent	P/S	No.	Yds.	Avg.	Net.	TB	In 20	LG	Blk.	Opp. Ret.	Ret. Yds.
Sept 12	at Seattle	Р	1	36	36.0	36.0	0	1	36	0	0	0
Sept 18	vs. Houston*	Р	5	214	42.8	33.4	2	1	50	0	1	7
Sept 25	vs. San Francisco*	Р	10	476	47.6	43.6	0	6	57	0	5	40
Oct 2	at Las Vegas	Р	5	241	48.2	42.8	1	2	55	0	3	7
Oct 6	vs. Indianapolis	Р	5	229	45.8	41.4	0	1	52	0	3	22
Oct 17	at L.A. Chargers	Р	7	323	46.1	40.6	0	4	58	0	3	39
Oct 23	vs. N.Y. Jets	Р	6	240	40.0	40.0	0	3	46	0	0	0
Oct 30	at Jacksonville*	Р	6	306	51.0	46.8	0	1	54	0	4	25
Nov 13	at Tennessee	Р	9	411	45.7	37.8	1	0	58	0	4	51
Nov 20	vs. Las Vegas	Р	4	187	46.8	39.8	0	0	54	0	4	28
Nov 27	at Carolina	Р	7	367	52.4	46.1	0	2	58	0	5	44
Dec 4	at Baltimore	Ρ	7	288	41.1	40.7	0	2	46	0	1	3
Dec 11	vs. Kansas City	Р	7	333	47.6	41.6	1	0	51	0	4	22
Dec 18	vs. Arizona*	Р	5	224	44.8	42.6	0	3	56	0	2	11
Dec 25	at L.A. Rams	Ρ	2	100	50.0	44.0	0	1	56	0	1	12
Jan 1	at Kansas City	Р	5	257	51.4	44.6	1	2	57	0	2	14
Season 1	Totals	16/0	91	4,232	46.5	41.6	6	29	58	0	42	325



MONTRELL WASHINGTON 2

WIDE RECEIVER

5-10 • 170 • ROOKIE • SAMFORD

BORN: March 14, 1999, in Canton, Ga.

HIGH SCHOOL: Cherokee High School, Canton, Ga. Acquired: Draft #5 (162nd overall), 2022

NFL YEAR: 1st • YEAR WITH BRONCOS: 1st

NFL GAMES PLAYED/STARTED: 15/1



WASHINGTON AT A GLANCE:

- A wide receiver who has appeared in 15 games (1 start) during his rookie campaign with Denver, tallying four catches for two yards (0.5 avg.) and five rushes for 30 yards (6.0 avg.).
- Notched 32 punt returns for 271 yards (8.5 avg.) and 18 kickoff returns for 340 yards (18.9 avg.) in his rookie season.
- Appeared in 49 career games (30 starts) at Samford University, totaling 148 receptions for 1,883 yards (12.7 avg.) with 17 touchdowns to go along with 101 rushes for 520 yards (5.1 avg.) with eight scores.
- Collected 48 kick returns for 1,075 yards (22.4 avg.) with one touchdown and 47 punt returns for 771 yards (16.4 avg.) with four scores.
- Named a consensus FCS All-American and first-team All-SoCon in 2021 after leading the nation in all-purpose yards per game (176.2) and totaling 18 total touchdowns (9 receiving, 6 rushing, 2 punt return, 1 kick return).
- Started all seven games played in 2020, earned first and second-team All-SoCon honors as a return specialist and wide receiver, respectively, and totaled 27 catches for 406 yards (15.0 avg.) with four touchdowns and 18 punt returns for 200 yards (11.1 avg.) with one score.
- Honored with first-team All-American (return specialist) accolades in 2019, tallying 28 catches for 405 yards (14.5 avg.) with three touchdowns, 32 rushes for 191 yards (6.0 avg.) with two scores and a combined 483 kick and punt return yards with one touchdown.
- Selected by the Broncos in the fifth round (162nd overall) of the 2022 NFL Draft.



2022: Washington set a career-high 29 yard kickoff return along with a 21-yard punt return vs. K.C. (12/11). COLLEGE: Washington appeared in 49 career games (30 starts) at Samford University, totaling 148 receptions for 1,883 yards (12.7 avg.) with 17 touchdowns to go along with 101 rushes for 520 yards (5.1 avg.) with eight scores... Also collected 48 kick returns for 1,075 yards (22.4 avg.) with one touchdown and 47 punt returns for 771 yards (16.4 avg.) with four scores... Played in 11 games, earning consensus FCS All-American honors while being named first-team All-SoCon in 2021... Led the nation in all-purpose yards per game (176.2) and ranked second in the nation in punt return average (17.4)... Collected 60 receptions for 813 yards (13.6 avg.) with nine touchdowns and added 19 rushes for 140 yards (7.4 avg.) with six scores... Started all seven games played and earned first and second-team All-SoCon honors as a return specialist and wide receiver, respectively, tallying 406 receiving yards on 27 catches (15.0 avg.) with four touchdowns... Posted 18 punt returns for 200 yards (11.1 avg.) with two scores... Named first-team All-American by STATS and second-team All-SoCon as a return specialist as a sophomore when he nabbed 15 punt returns for 328 yards (21.9 avg.) with one score and had seven kick returns for 155 yards (22.1 avg.)

PERSONAL: Washington prepped at Cherokee High School (Canton, Ga.), where he broke the school record for single-season all-purpose yards with 2,265 as a senior... Named first-team All-County, Region and State, and was named the team's MVP and the region's offensive player of the year... Majored in Human Development & Family Science at Samford University... Montrell Washington was born on March 14, 1999, in Canton, Ga.

WASHINGTON'S REGUALR SEASON RECORD

RECEIVING RUSHING SCORING Club No. Avg. LG TD No. Yds. Avg. LG TD TD TDr TDru TDrt 2pt Pts. Yds. 2022 Denver 15 4 2 0.5 4 0 5 30 6.0 19 0 0 0 0 0 0 4 2 0.5 4 Ŏ 5 Ŏ **CAREER TOTALS** 1 30 19 0 n 15 6.0

ADDITIONAL STATISTICS: Kickoff returns — 2022 (18 for 340, 18.9 avg., 29 LG, 0 TD), TOTAL (18 for 340, 18.9 avg., 29 LG, 0 TD). Punt returns — 2022 (32 for 271, 8.5 avg., 30 LG, 0 TD), TOTAL (32 for 271, 8.5 avg., 30 LG, 0 TD).



MONTRELL WASHINGTON'S 2022 GAME-BY-GAME

2022 DI	ENVER (4-12)			REC	EIVIN	IG		SCOR	ING
Date	Opponent	P/S	No.	Yds.	Avg.	LG	TD	2pt.	Pts.
Sept 12	at Seattle	Р	0	0	_	_	0	0	0
Sept 18	vs. Houston*	Р	0	0	_	_	0	0	0
Sept 25	vs. San Francisco*	Р	0	0	_	_	0	0	0
Oct 2	at Las Vegas	Р	1	4	4.0	4	0	0	0
Oct 6	vs. Indianapolis	Р	0	0	_	_	0	0	0
Oct 17	at L.A. Chargers	Р	1	0	0.0	0	0	0	0
Oct 23	vs. N.Y. Jets	Р	0	0	_	_	0	0	0
Oct 30	at Jacksonville*	Р	1	1	1.0	1	0	0	0
Nov 13	at Tennessee	Р	0	0	_	_	0	0	0
Nov 20	vs. Las Vegas	Р	0	0	_	_	0	0	0
Nov 27	at Carolina	S	1	-3	-3.0	-3	0	0	0
Dec 4	at Baltimore	Р	0	0	_	_	0	0	0
Dec 11	vs. Kansas City	Р	0	0	_	_	0	0	0
Dec 18	vs. Arizona*	Р	0	0	_	_	0	0	0
Dec 25	at L.A. Rams	Р	0	0	_	_	0	0	0
Jan 1	at Kansas City			11	VACTIVI				
Season T	otals	15/1	4	2	0.5	4	0	0	0



LUKE WATTENBERG

CENTER

6-5 • 300 • ROOKIE • WASHINGTON

BORN: Sept. 10, 1997, in Trabuco Canyon, Calif.

HIGH SCHOOL: JSerra Catholic High School, San Juan Capistrano, Calif.

Acquired: Draft #5 (171st overall), 2022

NFL Year: 1st • Year with Broncos: 1st

NFL GAMES PLAYED/STARTED: 7/1

WATTENBERG AT A GLANCE:

- A center who has appeared in seven games (1 start) in his rookie season with Denver (2022).
- Started 48-of-54 games played at the University of Washington from 2017-21.
- Named All-Pac-12 honorable mention in 2021 after starting all 12 games played at center.
- Earned All-Pac-12 honorable mention recognition after starting at center in all four games played in 2020.
- Opened all 13 games played at left guard in 2019, helping Washington post a Top-5 Pac-12 ranking in points per game (32.0).
- Started all 14 games played in 2018, opening each contest at left guard.
- Appeared in 11 games (5 starts) as a redshirt freshman in 2017, earning Academic All-Pac-12 second team honors.
- Prepped at JSerra Catholic High School (San Juan Capistrano, Calif.), where he was named the *Los Angeles Times* All-Area first team, *Orange County Register* All-County first team and Trinity League Co-Lineman of the Year in 2015.
- Selected by the Broncos in the fifth round (171st overall) of the 2022 NFL Draft.



COLLEGE: Wattenberg started 48-of-54 games played at the University of Washington (2017-21)... Started all 12 games played at center in 2021, earning All-Pac-12 honorable mention accolades... Named All-Pac-12 honorable mention after starting at center in all four games played in 2020... In 2019, opened all 13 games played at left guard... Started all 14 games played at left guard in 2018.


PERSONAL: Wattenberg prepped at JSerra Catholic High School (San Juan Capistrano, Calif.), where he was named to the Los Angeles Times All-Area first team and the Orange County Register All-County first team in 2015... Selected as Trinity League Co-Lineman of the Year in 2015... Majored in civil engineering at the University of Washington... Luke Wattenberg was born on Sept. 10, 1997, in Trabuco Canyon, Calif.

WATTENBERG'S REGULAR SEASON RECORD

 Year
 Club
 G
 S

 2022
 Denver
 7
 1

 CAREER TOTALS
 7
 1



DESHAWN WILLIAMS

DEFENSIVE END

6-1 • 292 • 5TH YR. • CLEMSON BORN: Dec. 29, 1992, in Central, S.C.

HIGH SCHOOL: Daniel High School, Central, S.C.

Acquired: Free Agent, 2020

NFL YEAR: 5th • YEAR WITH BRONCOS: 4th NFL GAMES PLAYED/STARTED: 48/33



WILLIAMS AT A GLANCE:

- A fifth-year defensive lineman who has played 49 games (33 starts) with the Bengals (2016) and Broncos (2020-22).
- Competed on practice squads with Cincinnati (2015, '17), Denver (2018, '19, '20), Miami (2018) and Indianapolis (2018).
- Totaled 115 tackles (59 solo), eight sacks (20 yds.), one interception (1 yd.) and eight passes defensed during his career.
- Notched a career-high 39 tackles (17 solo) and added one sack (1 yd.) and two passes defensed in 15 games played (8 starts) in 2021.
- Saw action in 14 games (11 starts) with the Broncos in 2020, recording 37 tackles (20 solo), two sacks (7 yds.), one interception (1 yd.) and three passes defensed.
- Posted two tackles and a half sack (1 yd.) with Cincinnati in 2016.
- Appeared in 53 games (17 starts) at Clemson University, totaling 161 tackles, five sacks, four passes defensed, one fumble recovery and two blocked kicks.
- Joined the Broncos as a free agent on Aug. 15, 2020.
- Entered the NFL with Cincinnati as a college free agent on May 8, 2015.

CAREER TRANSACTIONS: Signed by Cincinnati as a college free agent 5/8/15; Waived by Cincinnati 9/5/15; Signed by Cincinnati (practice squad) 9/6/15; Signed by Cincinnati (active roster) 1/6/16; Waived by Cincinnati 11/26/16; Signed by Cincinnati (active roster) 11/28/16; Waived by Cincinnati 9/2/17; Signed by Cincinnati (practice squad) 9/3/17; Waived by Cincinnati 1/8/18; Signed by Denver (active roster) 1/17/18; Waived by Denver 9/11/18; Signed by Denver 9/11/18; Signed by Denver 9/11/18; Signed by Miami 10/31/18; Signed by Miami (practice squad) 11/2/18; Waived by Miami 12/4/18; Signed by Indianapolis (practice squad) 12/10/18; Waived by Indianapolis 4/30/19; Signed by Denver 5/13/19; Waived by Denver 8/15/20; Waived by Denver 9/5/20; Signed by Denver (practice squad) 9/6/20; Signed by Denver (active roster) 9/25/20.



2022: Williams tallied four tackles (3 solo) in the 11-10 win vs. S.F. (9/25)... Produced a pass defensed along with four tackles (2 solo) at Ten. (11/13)... Notched his third pass defensed of the season and three tackles (1 solo) vs. L.V. (11/20)... Tallied his first sacks of the season with two sacks (4 yds.) along with four tackles (2 solo) and a tackle for loss at Bal. (12/4)... Set a new career-high 2.5 sacks (5 yds.) along with five tackles (2 solo) vs. Ari. (12/18)... His second multi-sack game against the Cardinals marked the first time in his career he has posted multible multi-sack games in a season in his career.

2021: Williams appeared in 15 games (8 starts), recording a career-high 39 tackles (17 solo), one sack (3 yds.) and two passes defensed... Missed the final two games of the season and placed on injured reserve (elbow) on Dec. 28... Recorded four tackles (1 solo) at Cle. (10/21)... Made his first start of the season, tallying four tackles (2 solo) vs. Was. (10/31)... Registered a career-high six tackles (1 solo) and one pass defensed at K.C. (12/5)... Added one pass defensed vs. Det. (12/12)... Tied his career high with six tackles (1 solo) at L.V. (12/26).

2020: Williams played in 14 games (11 starts) for the Broncos, totaling 37 tackles (20 solo), two sacks (7 yds.), one interception (1 yd.), and three passes defensed... Played in his first game in four seasons vs. T.B. (9/27), contributing two tackles (1 solo) and one pass defensed... Posted four tackles (1 solo) vs. NYJ (10/1)... Collected his first career interception in his first career start at N.E. (10/18), becoming the 19th player in franchise history and second defensive lineman to accomplish that feat... Registered career-high five tackles (4 solo) at Atl. (11/18)... Led the team in sacks and recorded his first career game with two full sacks (7 yds.) vs. Mia. (11/22)... Tied career-high with five tackles (3 solo) vs. Buf. (12/19).

2019: Williams competed in training camp with Denver before being waived on Aug. 31.

2018: Williams competed on practice squads with Denver, Miami and Indianapolis after spending training camp with the Broncos.

2017: Williams spent the season competing on Cincinnati's practice squad.



2016; Williams played four games with Cincinnati, posting two tackles (1 solo) an a half sack (1 yd.)... Made his NFL debut vs. Phi. (12/4).

2015: Williams, who entered the NFL as a college free agent with Cincinnati on May 8, spent his rookie season on the club's practice squad.

COLLEGE: Williams started 17-of-53 games played at Clemson University, amassing 161 tackles, five sacks, four passes defensed, one fumble recovery and two blocked kicks... Posted 54 tackles and three sacks during his senior season... Amassed 37 tackles and recovered one fumble as a junior... Notched 50 tackles, two sacks, one pass defensed and one blocked kick as a sophomore.

PERSONAL: Williams attended Daniel High School in Central, S.C., where he registered 106 tackles, seven sacks, three passes defensed and one interception as a senior... His first name is pronounced dee-SHAWN... DeShawn (pronounced: dee-SHAWN) Williams was born on Dec. 29, 1992 in Central, S.C.

	WILLIAMS' REGULAR SEASON RECORD														
Year	Club	G	S	UT	Α	TT	S-Yds.	I-Yds.	PD	FF	FR	TD-Int.	TD-FR	S	Pts.
2016	Cincinnati	4	0	1	1	2	0.5-1	0-0	0	0	0	0	0	0	0
2020	Denver	14	11	20	17	37	2-7	1-1	3	0	0	0	0	0	0
2021	Denver	15	8	17	22	39	1-3	0-0	2	0	0	0	0	0	0
2022	Denver	16	14	21	16	37	4.5-9	0-0	3	0	0	0	0	0	0
CARE	R TOTALS	49	33	59	56	115	8-20	1-1	8	0	Ó	Ó	Ō	Ó	Ó

WILLIAMS' SINGLE GAME HIGHS

(Postseason in parentheses)

Tackles — 6, twice, last: at Las Vegas, 12/26/21 (none). Interceptions — 1, at New England, 10/18/20 (none). Interception return yards — 1, at New England, 10/18/20 (none). Passes defensed — 1, 8x, last: vs. Las Vegas, 11/20/22 (none). Sacks — 2.5, vs. Arizona, 12/18/22 (none). Sack yards — 7, vs. Miami, 11/22/20 (none).

DESHAWN WILLIAMS' 2022 GAME BY GAME

2022 D	ENVER (4-12)		TA	CKLE	S						
Date	Opponent	P/S	UT	Α	TT	S-Yds.	I-Yds.	PD	FF	FR	
Sept 12	at Seattle	S	0	3	3	0-0	0-0	0	0	0	
Sept 18	vs. Houston*	S	0	1	1	0-0	0-0	0	0	0	
Sept 25	vs. San Francisco*	S	3	1	4	0-0	0-0	0	0	0	
Oct 2	at Las Vegas	P	1	0	1	0-0	0-0	0	0	0	
Oct 6	vs. Indianapolis	S	1	0	1	0-0	0-0	0	0	0	
Oct 17	at L.A. Chargers	S	1	0	1	0-0	0-0	1	0	0	
Oct 23	vs. N.Y. Jets	S	0	0	0	0-0	0-0	0	0	0	
Oct 30	at Jacksonville*	Р	0	0	0	0-0	0-0	0	0	0	
Nov 13	at Tennessee	S	2	1	3	0-0	0-0	1	0	0	
Nov 20	vs. Las Vegas	S	1	2	3	0-0	0-0	1	0	0	
Nov 27	at Carolina	S	3	1	4	0-0	0-0	0	0	0	
Dec 4	at Baltimore	S	2	2	4	2-4	0-0	0	0	0	
Dec 11	vs. Kansas City	S	0	1	1	0-0	0-0	0	0	0	
Dec 18	vs. Arizona*	S	2	3	5	2.5-5	0-0	0	0	0	
Dec 25	at L.A. Rams	S	3	0	3	0-0	0-0	0	0	0	
Jan 1	at Kansas City	S	2	1	3	0-0	0-0	0	0	0	
Season T	otals	16/14	21	16	37	4.5-9	0-0	3	0	0	



K'WAUN WILLIAMS

CORNERBACK

5-9 • 185 • 8TH YR. • PITTSBURGH

BORN: July 12, 1991, in Paterson, N.J.

HIGH SCHOOL: Saint Joseph Regional High School, Montvale, N.J.

Acquired: Unrestricted Free Agent (S.F.), 2022

NFL YEAR: 8th • YEAR WITH BRONCOS: 1st

NFL Games Played/Started: 104/53 • Postseason GP/GS: 6/3

WILLIAMS AT A GLANCE:

- An eighth-year cornerback from the University of Pittsburgh who has appeared in 104 career regular-season games (53 starts) and six postseason contests (3 starts) with Cleveland (2014-15), San Francisco (2017-21) and Denver (2022).
- Recorded 336 tackles (256 solo), eight sacks (63.5 yds.), five interceptions (84 yds.), 34 passes defensed, 11 forced fumbles and three fumble recoveries during his career.
- Notched 23 tackles (20 solo), one sack (10 yds.), one interception, four passes defensed and one forced fumble in six postseason games (2019, '21) with the 49ers.
- Appeared in 14 games (8 starts) for San Francisco in 2021, posting 52 tackles (40 solo), one sack (14 yds.), one interception (4 yds.), four passes defensed and one forced fumble.
- Tallied 22 tackles (17 solo), two sacks (15 yds.), four passes defensed and one forced fumble in eight games played (4 starts) in 2020.
- Collected 51 tackles (35 solo), one sack (10.5 yds.), career-high two interceptions (53 yds.), two passes defensed and career-high four forced fumbles in 15 games played (8 starts) in 2019.
- Started 11-of-14 games played in 2018, recording 45 tackles (40 solo) and two passes defensed.
- Totaled career-high 54 tackles (42 solo), one sack (3 yds.), one interception (27 yds.), five passes
 defensed, two forced fumbles and one fumble recovery in 14 games played (5 starts) in 2017.
- Played 13 games (6 starts) for Cleveland in 2015, nabbing 38 tackles (30 solo), one sack (8 yds.), three forced fumbles and career-high two fumble recoveries.
- Registered career-high eight passes defensed and added 31 tackles (23 solo) and one sack (6 yds.) in 13 games played (4 starts) during his rookie campaign.
- Appeared in 48 collegiate games over four seasons (2010-13) with the Panthers, tallying 161 tackles (128 solo), one half sack (2 yds.), seven interceptions (5 yds.), 17 passes defensed, three forced fumbles and one fumble recovery.
- Signed by the Broncos as an unrestricted free agent (S.F.) on March 23, 2022.
- Entered the NFL with Cleveland as a college free agent on May 20, 2014.

CAREER TRANSACTIONS: Signed by Cleveland as a college free agent 5/20/14; Waived by Cleveland 8/29/16; Claimed off waivers by Chicago 8/30/16; Waived by Chicago 9/1/16; Signed by San Francisco 2/22/17; Re-Signed by San Francisco 9/29/17; Re-Signed by San Francisco 3/24/21; Signed by Denver 3/23/22.



2022: Williams tallied five tackles (2 solo) in the 11-10 win vs. S.F. (9/25)... Posted his eighth-career sack after taking down QB Derek Carr at L.V. (10/2)... Recorded his fifth-career interception off QB Trevor Lawrence along with two passes defensed to help clinch the win at Jac. (10/30)... Broke up a pass and made four tackles (2 solo) vs. K.C. (12/11)... Made five tackles (3 solo) at LAR (12/25).

2021: Williams appeared in 14 games (8 starts) with San Francisco, posting 52 tackles (40 solo), four passes defensed, one interception for four yards, one sack and one forced fumble... Also recorded eight tackles (seven solo), four passes defensed and one interception in three playoff games (2 starts)... Registered seven tackles (4 solo) and two tackles for loss in a win at Chi. (10/31)... Totaled four tackles (2 solo) and one pass defensed at Jac. (11/21)... Tallied five tackles (4 solo) along with one interception for four yards, one forced fumble and one pass defensed at Sea. (12/5)... Made seven tackles (5 solo), including one sack for 14 yards, and also notched one tackle for loss at Cin. (12/12)... Picked-off Cowboys' QB Dak Prescott and also totaled two solo tackles and one passes defensed in San Francisco's NFC Wild Card win at Dal. (1/16)... Produced two passes defensed and three solo tackles in the NFC Divisional Game win at G.B. (1/22).

2020: Williams played in eight games (4 starts) with San Francisco, totaling 22 tackles (17 solo), career highs of four passes defensed and two sacks along with one forced fumble... Registered five tackles (3 solo) and one pass defensed at NYG (9/27)... Posted an eight-yard sack along with two tackles for loss at Sea. (11/1)... Tallied six tackles (5 solo), one sack, one pass defensed and one forced fumble at Ari. (12/26).

2019: Williams started in eight of the 15 games he appeared in for San Francisco, racking up 51 tackles (35 solo), a team-high four forced fumbles, a career-high two interceptions, two passes defensed and one sack...

WILLIAMS AMONG NFL CB'S IN FORCED FUMBLES SINCE 2014

Player	Team	Years	Fumble Forced
 Josh Norman 	Car./Was./Buf./S.F.	2014-21	20
2. Marlon Humphrey	Bal.	2017-22	13
3. Marcus Peters	K.C./LAR/Bal.	2015-22	12
4. K'Waun Williams	Cle./S.F./Den.	2014-22	11
Bashaud Breeland	Was./G.B./K.C./Min.	2014-21	10
Terrance Mitchell	6 Teams	2014-22	10

Also totaled 15 tackles (13 solo), one sack and one forced fumble in three postseason games (1 start), helping the 49ers reach Super Bowl LIV... Notched seven tackles (3 solo) at Cin. (9/15)... Registered a four-yard interception along with one pass defensed and two tackles (1 solo) vs. Pit. (9/22)... Had a 49-yard interception with 1 pass defensed, two assisted tackles and 0.5 sacks vs. Cle. (10/7)... Posted career highs of nine tackles (6 solo) and two forced fumbles along with 0.5 sacks vs. Sea. (11/11)... Forced a fumble and made five tackles (4 solo) at LAR (12/21)... Totaled seven unassisted tackles, including one sack, and forced a fumble in the NFC Championship Game vs. G.B. (1/19)... Had six tackles (5 solo) in Super Bowl LIV vs. K.C. (2/2).

- **2018**: Williams played in 14 games (11 starts), tallying 45 tackles (40 solo) and two passes defensed with San Francisco... Notched three unassisted tackles and one pass defensed at Min. (9/9)... Totaled six unassisted tackles at LAC (9/30)... Made five unassisted tackles and one tackle for loss vs. NYG (11/12)... Had five tackles (3 solo) vs. Chi. (12/23)... Produced five tackles (4 solo) at LAR (12/30).
- 2017: Williams appeared in 14 games (5 starts), posting a career-high 54 tackles (42 solo) along with five passes defensed, a team-high-tying two forced fumbles, one interception, one fumble recovery and one sack in his first season with San Francisco... Tallied six tackles (4 solo) and two passes defensed at Sea. (9/17)... notched seven tackles (6 solo) vs. LAR (10/1)... Produced eight tackles (5 solo) at Ari. (10/1)... Forced a fumble and also made four tackles (3 solo) at Ind. (10/8)... Had a forced fumble for the second consecutive game and also registered five solo tackles at Was. (10/15)... Recorded his first career interception and also broke up two passes and had five tackles (3 solo) vs. Jac. (12/24)... Recorded four tackles (3 solo) and a pass defensed at LAR (12/31).
- 2015: Williams produced a career-high two fumble recoveries along with 38 tackles (30 solo), a team-high three forced fumbles, two passes defensed and one sack in 13 games (6 starts) with Cleveland... Recorded his first career forced fumble along with two assisted tackles at Bal. (10/11)... Notched the first fumble recovery of his career and set a career-high two forced fumbles along with two passes defensed and three tackles (2 solo) vs. Ari. (11/1)... Made five solo tackles and recovered a fumble at Pit. (11/15)... Had four tackles (3 solo) and broke up a pass at K.C. (12/27).
- **2014**: Williams played in 13 games (4 starts) in his rookie season with Cleveland, recording a career-high eight passes defensed along with 31 tackles (23 solo) and one sack... Recorded his first-career pass defensed and sack along with six solo tackles at Ten. (10/5)... Set a career-high two passes defensed vs. Pit. (10/12)... Registered two passes defensed and four tackles (1 solo) at Cin. (11/6)... Made seven tackles (4 solo) and broke up a pass vs. Hou. (11/16).
- **COLLEGE:** Williams attended the University of Pittsburgh, totaling 161 tackles, 17 passes defensed, 11.5 tackles for loss, seven interceptions and one fumble recovery in 48 games (38 starts)... Started all 13 games as a senior in 2013 and led the team with seven passes defensed while ranking second on the team with two interceptions... Also added 36 tackles (30 solo) and four tackles for loss... As a sophomore, started all 13 games he appeared in and posted a career-high 64 tackles (49 solo) along with six passes defensed, five tackles for loss, one interception, one fumble recovery and 0.5 sacks.

PERSONAL: Williams prepped at St. Joseph Regional (N.J.) High School, where he played running back, receiver and cornerback... Named All-New Jersey, All-New Jersey Non-Public and All-Bergen County... Helped lead the team to back-to-back state championships in his junior and senior seasons... As a senior, registered 32 tackles, two interceptions, two fumble recoveries and scored eight touchdowns... Also notched 243 yards on 33 carried (7.4 avg.) and 16 catches for 231 yards (14.4 avg.)... K'Waun (pronounced: kay-WAUN) Williams was born on July 12, 1991 in Paterson, N.J.

WILLIAMS AMONG NFL CB'S IN SACKS SINCE 2014

	Player	Team	Years	Sacks	Sack Yds.
1.	Mike Hilton	Pit. / Cin.	2017-22	9.5	75
2.	Desmond King II	LAC / Ten. / Hou.	2017-22	8.5	27
	Jourdan Lewis	Dal.	2017-22	8.5	46.5
4.	K'Waun Williams	Cle. / S.F./ Den.	2014-22	8	63.5
	Kenny Moore	Ind.	2017-22	8	47

	WILLIAMS' REGULAR SEASON RECORD														
Year	Club	G	S	UT	Α	TT	S-Yds.	I-Yds.	PD	FF	FR	TD-Int.	TD-FR	S	Pts.
2014	Cleveland	13	4	23	8	31	1-6	0-0	8	0	0	0	0	0	0
2015	Cleveland	13	6	30	8	38	1-8	0-0	2	3	2	0	0	0	0
2017	San Francisco	14	5	42	12	54	1-3	1-27	5	2	1	0	0	0	0
2018	San Francisco	14	11	40	5	45	0-0	0-0	2	0	0	0	0	0	0
2019	San Francisco	15	8	35	16	51	1-10.5	2-53	2	4	0	0	0	0	0
2020	San Francisco	8	4	17	5	22	2-15	0-0	4	1	0	0	0	0	0
2021	San Francisco	14	8	40	12	52	1-14	1-4	4	1	0	0	0	0	0
2022	Denver	13	7	29	14	43	1-7	1-0	7	0	0	0	0	0	0
CARE	ER TOTALS 1	04	53	256	80	336	8-63.5	5-84	34	11	3	0	0	0	0

ADDITIONAL STATISTICS: Special-teams tackles — 2014 (7), 2015 (1), TOTAL (8).

	WILLIAMS' POSTSEASON RECORD														
Year	Club	G	S	UT	Α	TT	S-Yds.	I-Yds.	PD	FF	FR	TD-Int.	TD-FR	S	Pts.
2019	San Francisco	3	1	13	2	15	1-10	0-0	0	1	0	0	0	0	0
2021	San Francisco	3	2	7	1	8	0-0	1-0	4	0	0	0	0	0	0
CAREE	R TOTALS	6	3	20	3	23	1-10	1-0	4	1	0	0	0	0	0


WILLIAMS' SINGLE-GAME HIGHS

(Postseason in parentheses)

Tackles — 9, vs. Seattle, 11/11/19 (7, vs. Green Bay, 1/19/20). Interceptions — 1, 4x, last at Seattle, 12/5/21 (1, at Dallas, 1/16/22). Sacks — 1, 7x, last: at Las Vegas, 10/2/22 (1, vs. Green Bay, 1/19/20). Sack yards — 14, at Cincinnati, 12/12/21 (10, vs. Green Bay, 1/19/20). Interception return yards — 49, vs. Cleveland, 10/7/19 (0, at Dallas, 1/16/22). Passes Defensed — 2, 4x, last vs. Jacksonville, 12/24/17 (2, at Green Bay, 1/22/22). Forced Fumbles — 2, twice, last vs. Seattle, 11/11/19 (1, vs. Green Bay, 1/19/20). Fumble Recoveries — 1, 3x, last at L.A. Rams, 12/31/17 (none).

K'WAUN WILLIAMS' 2022 GAME-BY-GAME

2022 D	ENVER (4-12)		T/	ACKLE	S						
Date	Opponent	P/S	UT	Α	TT	S-Yds.	I-Yds.	PD	FF	FR	
Sept 12	at Seattle	Р	2	0	2	0-0	0-0	0	0	0	
Sept 18	vs. Houston*	Р	3	1	4	0-0	0-0	0	0	0	
Sept 25	vs. San Francisco*	S	2	3	5	0-0	0-0	0	0	0	
Oct 2	at Las Vegas	S	5	0	5	1-7	0-0	0	0	0	
Oct 6	vs. Indianapolis	S	3	2	5	0-0	0-0	1	0	0	
Oct 17	at L.A. Chargers	P	4	1	5 5	0-0	0-0	0	0	0	
Oct 23	vs. N.Y. Jets	Р	2	0	2	0-0	0-0	1	0	0	
Oct 30	at Jacksonville*	S	1	0	1	0-0	1-0	2	0	0	
Nov 13	at Tennessee	P	0	1	1	0-0	0-0	1	0	0	
Nov 20	vs. Las Vegas					INACTIVE					
Nov 27	at Carolina					INACTIVE					
Dec 4	at Baltimore					INACTIVE					
Dec 11	vs. Kansas Citv	S	2	2	4	0-0	0-0	1	0	0	
Dec 18	vs. Arizona*	S	2	2	4	0-0	0-0	0	0	0	
Dec 25	at L.A. Rams	S	3	2	5	0-0	0-0	0	0	0	
Jan 1	at Kansas City	Š	Ö	Ō	Ö	0-0	0-0	Ť	Ö	Ö	
Season 1	Totals	13/7	29	14	43	1-7	1-0	7	0		



RUSSELL WILSON

QUARTERBACK

3's TROPHY CASE

All-Pro (Second Team) 2019

Pro Bowls (9) 2012-15, '17-21

Pro Bowl MVP 2015

Walter Payton Man of the Year 2020

5-11 • 215 • 11th Yr. • Wisconsin

BORN: Nov. 29, 1988, in Cincinnati

HIGH SCHOOL: Collegiate School, Richmond, Va.

Acquired: Trade (Sea.), 2022

NFL YEAR: 11th . YEAR WITH BRONCOS: 1st

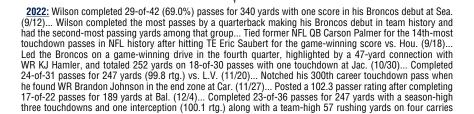
NFL GAMES PLAYED/STARTED: 172/172 • POSTSEASON GP/GS: 16/16



- A nine-time Pro Bowl quarterback from the University of Wisconsin who started all 172 regular-season games and 16 postseason contests with Seattle (2012-21) and Denver (2022).
- Completed 3,358-of-5,194 passes (64.7%) for 40,300 yards with 305 touchdowns and 97 interceptions (100.1 rtg) during his first 11 NFL seasons.
- Tallied 893 rushes for 4,948 yards (5.5 avg.) with 26 touchdowns and five receptions for 21 yards (4.2 avg.) with one score in his career.
- Recognized as the lone quarterback in NFL history to accumulate 40,000+ passing yards and 4,500 or more rushing yards for his career.
- Started all 16 postseasons games in his career, completing 275-of-451 passes (61.0%) for 3,786 yards with 25 touchdowns and 12 interceptions (95.3 rtg).
- Posted Top-10 rankings in touchdown passes (305—3rd), passer rating (100.1—4th), completions (3,358—5th) and passing yds. (40,300—5th) among active guarterbacks since 2012.
- Has posted the third-most rushing yards (4,948) among NFL quarterbacks in league history.
- Collected 108 regular-season wins since 2012, ranking him first among active quarterbacks.
- Amassed a 100 or higher passer rating in seven of his 10 seasons and is one of four quarterbacks (Patrick Mahomes, K.C.; DeShaun Watson, Hou.; Aaron Rodgers, G.B.) to have a career passer rating of 100 or higher.
- Registered eight 3,000-yard, 25-passing touchdown seasons and has four 30-touchdown, 100-passer rating seasons.
- Opened all 14 games played with Seattle in 2021, completing 259-of-400 passes (64.8%) for 3.113 yards with 25 touchdowns and six interceptions (103.1 rtg).
- Posted career highs in completions (384), completion percentage (68.8), passing yards (4.212) and touchdowns (40) in 2020.
- Nabbed his third career 4,000-yard passing season (4,110), threw a career-low five interceptions (5) and had 31 touchdowns (106.3 rtg) in 2019.
- Totaled a career-high 110.9 passer rating in 2018, and completed 280-of-427 passes (65.6%) for 3.448 yards with 35 touchdowns and seven interceptions.
- Completed 339-of-553 passes (61.3%) for 3,983 yards with 34 touchdowns and 11 interceptions (95.4 rtg) in 2017.
- Recorded a career-high 4,219 passing yards in 2016 to go along with 21 touchdowns and 11 interceptions (92.6 rtg).
- Became the first Seahawks quarterback to lead the NFL in passer rating (110.1) and was first quarterback in NFL history to pass for 4,000+ yards (4,024), rush for 500+ yards (553) and have 30 or more touchdown passes in 2015.
- Registered a career highs in rushes (118), rushing yards (849) and rushing touchdowns (6) in 2014 while completing 285-of-452 passes (63.1%) for 3,475 yards with 20 scores and seven interceptions (95.0 rtg).
- Completed 18-of-25 passes (72.0%) for 206 yards with two touchdowns and became the third-youngest quarterback in NFL history to win the Super Bowl, leading Seattle to a 43-8 win over Denver in Super Bowl XLVIII.
- Started all 16 games in his second season, completing 257-of-407 passes (63.1%) for 3,357 vards with 26 touchdowns and nine interceptions (101.2 rtg).



- Tied Pro Football Hall of Fame quarterback Peyton Manning's 1998 record for most touchdown passes by a rookie (26) in 2012, and became the first rookie in NFL history to lead his team to an undefeated home record.
- Appeared in 51 games over four seasons at North Carolina (2008-10) and Wisconsin (2011), completing 907-of-1,489 passes (60.9%) for 11,720 yards with 109 touchdowns and 30 interceptions (147.2 rtg).
- Acquired by Denver via trade (Sea.) on March 8, 2022.
- Selected by the Seahawks in the third round (75th overall) of the 2012 NFL Draft.
 CAREER TRANSACTIONS: Signed by Seattle as a draft choice 5/7/12; Traded to Denver 3/16/22.



(4,928) by a quarterback in league history and recorded his third career multi-rushing touchdown game at K.C. (1/1)... Finished the game against the Chiefs throwing for 222 yards with one touchdown and one interception on 26-of-38 passing (81.2 rtg.).

2021: Wilson started all 14 games played for Seattle in 2021, totaling 3,113 yards while completing 259-of-400 passes (64.8%) with 25 touchdowns and six interceptions (103.1 rtg)... Rushed 43 times for 183 yards

(14.3 avg.) vs. K.C. (12/11)... Surpassed former NFL QB Randall Cunningham for the third-most rushing yards

(4.3 avg.) with two scores... Completed at least 70 percent of his passes in each of the first three games of the season... Completed 18-of-23 passes (78.3%) for 254 yards with a season-high four touchdowns and zero interceptions (152.3 rtg) at Ind. (9/12)... Threw for a season-high 343 yards and completed 22-of-31 passes (71.0 %) with two touchdowns and zero interceptions (128.8 rtg) vs. Ten. (9/19)... Set season highs in completions (30) and completion percentage (81.1) vs. S.F. (12/5)... Tied season high with four touchdown

passes and posted a 133.0 passer rating vs. Det. (1/2).

2020: Wilson collected his fourth 4,000-yard passing season (4,212) and set single-season career highs in completions (384), completion percentage (68.8) and touchdown passes (40)... Broke his own single-season club record for touchdowns, completions and completion percentage, while leading and offense to a franchise-record 459 points... Rushed 83 times for 513 yards (6.2 avg.) with two scores... Completed 31-of-35 passes (88.6%) for 322 yards with four touchdowns and zero interceptions (season-high 143.1 rtg) at Atl. (9/13)... Became the second quarterback in NFL history to record 30,000 passing yards and 4,000 rushing yards, while becoming just the fifth quarterback to reach 4,000 rushing yards... His 88.6 completion percentage at Atl. was the third-highest in NFL history (min. 30 att.)... Passed for a career-high-tying five touchdowns in consecutive weeks (Weeks 2-3), becoming the first Seahawks player and fifth NFL player to accomplish that feat... Became the fourth-fastest quarterback to 100 combined wins (reg. + postseason) after defeating Minnesota in Week 5... Tallied a career-high 33 completions and threw for 388 yards at Ari. (10/25)... Completed 28-of-41 passes for a season-high 390 yards with two touchdowns and two interceptions (94.6 rto) at Buf. (11/8).

2019: Wilson posted his third 4,000-yard passing season and completed 341-of-516 passes (66.1%) for 4,110 yards with 31 touchdowns and a career-low five interceptions (106.5 rtg)... Rushed 75 times for 342 yards (4.6 avg.) with three scores... Joined Pro Football Hall of Fame QB Peyton Manning as the only quarter-backs in NFL history to pass for at least 3,000 yards and 20 touchdowns in each of their first eight seasons... Set season highs in completions (32) and passing yards (406) and added two rushing scores vs. N.O. (9/22)... Completed 17-of-23 passes for 268 yards with four touchdowns and zero interceptions (season-high 151.8 rtg) vs. L.A. Rams... Posted 131.7 passer rating after completing 14-of-20 passes (70.0%) for 182 yards with two touchdowns and zero interceptions at Atl. (10/27)... Tied career high with five passing touchdowns and registered a 133.7 passer rating vs. T.B. (11/3)... Completed 20-of-26 passes (76.9%) for 286 yards with two touchdowns and zero interceptions (137.7 rtg) at Car. (12/15).

WILSON'S PASSING OFFENSE AMONG NFL QB'S GAMES WITH 100+ PASSER RATING SINCE 2012 Player Team Years **Total Games** 1. Russell Wilson Sea. / Den. 2012-22 87 2. Aaron Rodgers G.B. 2012-22 80 N.E. / T.B. 2012-22 Tom Brady 80 4. Drew Brees N.O. 2012-20

WILSON AMONG BEST DUAL THREAT QBs In NFL HISTORY

QBs WITH 30,000 PASS YDS. & 4,000 RUSH YDS., NFL HISTORY Pass Yds. Rush Yds. Player Team Years Russell Wilson Sea. / Den. 40,300 T.B. / S.F. 33,124 4.239 2. Steve Young 1985-99 3 Cam Newton Car. / N.E. 2011-21 32 382 5 628

	TOTAL GAMES W	/ITH 300+ YDS.		YDS. RUSHING
	Player	Team	Years	Total Games
1.	Steve Young	T.B. / S.F.	1985-99	8
2.	Josh Allen	Buf.	2018-22	6
3.	Russell Wilson	Sea. / Den.	2012-22	4
	Michael Vick	Atl. / Phi. / NYJ / Pit	2001-15	4
5.	Cam Newton	Car. / N.E.	2011-21	3
	Jalen Hurts	Phi.	2020-22	3
	Patrick Mahomes	K.C.	2017-22	3

2018: Wilson completed 280-of-427 passes (65.6%) for 3,448 yards with 35 touchdowns and seven interceptions... Tallied a single-season career-high 110.9 passer rating... Rushed 67 times for 376 yards (5.6 avg.)... Pushed his passing touchdown total to 196 which was the most in club history and the third most in a quarterback's first seven seasons... Had 10 games with a passer rating of 100 or higher, including a career-high 158.3 passer rating at Det. (10/28).

2017: Wilson completed 339-of-553 passes (61.3%) for 3,983 yards with 34 touchdowns and 11 interceptions (95.4 rtg)... Rushed 95 times for 586 yards (6.2 avg.) with three scores... Led the NFL and tied his then franchise record with 34 touchdowns... Threw 19 touchdown passes in the fourth quarter which set an NFL record... Became the first quarterback in NFL history with at least 30 touchdowns and 500 rushing yards in multiple seasons... Threw for a career high 452 yards with four touchdowns and one interception (season-high 123.2 rtg) vs. Hou. (10/29).

2016: Wilson completed 353-of-546 passes (64.7%) for a single-season career-high 4,219 yards with 21 touchdowns and 11 interceptions (92.6 rtg)... Rushed 72 times for 259 yards (3.6 avg.) with one score... Completed 23-of-32 passes (71.9%) for 309 yards with three touchdowns and zero interceptions (133.5 rtg) at N.Y. Jets (10/2)... Recorded a season-high 137.0 passer rating after completing 20-of-26 passes (76.9%) for 282 yards with two touchdowns and zero interceptions vs. Buf. (11/7)... Completed 25-of-37 passes (67.6%) for 348 yards with three touchdowns and zero interceptions (124.6 rtg) at N.E. (11/13)... Registered season highs in completions (29) and passing yards (350) and nabbed a 117.8 passer rating vs. Ari. (12/24).

2015: Wilson posted the first 4,000-yard passing season of his career, completing 329-of-483 passes (68.1%) for 4,024 yards with 34 touchdowns and eight interceptions (110.1 rtg)... Became the first Seahawks quarterback to lead the NFL in passer rating (110.1)... Registered his first career 4,000-yard passing, 500-yard rushing season and was the first quarterback in NFL history to post totals of at least 4,000 yards passing, 500 yards rushing and 30 passing touchdowns... Completed a season-high 32 passes in the season opener at Stl. (9/13)... Completed 20-of-26 passes (76.9%) for 286 yards with one touchdown and zero interceptions (125.0 rtg) vs. Det. (10/5)... Totaled a passer rating of 125 or higher in Weeks 11-15... Completed 24-of-29 passes (season-high 82.8%) for 260 yards with three touchdowns and zero interceptions (138.5 rtg) vs. S.F. (11/22)... Recorded a season-high 147.5 passer rating after completing 21-of-30 passes (70.0%) for a season-high 345 yards with a career-high-tying five touchdowns and zero interceptions vs. Pit. (11/29)... Completed 21-of-27 passes (77.8%) for 274 yards with three touchdowns and zero interceptions (146.0 rtg) at Min. (12/6)... Tied career high with five passing touchdowns and completed 23-of-32 passes (71.9%) for 292 yards (139.6%) at Bal. (12/13)... Completed 21-of-30 passes (70.0%) for 249 yards with three touchdowns and zero interceptions (128.3 rtg) at Cle. (12/20).

2014: Wilson threw for 3,475 yards, completing 285-of-452 passes (63.1%) with 20 touchdowns and seven interceptions (95.0 rtg)... Set single-season career highs in rushes (118), rushing yards (849) and rushing touchdowns (six)... Completed 41-of-72 passes (56.9%) for 724 yards with six touchdowns and five interceptions (90.3 rtg) en route to his second consecutive Super Bowl appearance.

2013: Wilson completed 257-of-407 passes (63.1%) for 3,357 yards with 26 touchdowns and nine interceptions (101.2 rtg)... Posted 100.0 or higher passer rating in nine of the 16 games and threw for 300 or more yards on two occasions... Passed for 524 yards with three touchdowns and zero interceptions (101.6 rtg) on 43-of-68 passing (63.2%) in three playoff games... Became the third youngest quarterback in NFL history to win a Super Bowl, completing 18-of-25 passes (72.0%) for 206 yards with two touchdowns (123.1 rtg) in a 43-8 victory over the Broncos in Super Bowl XLVIII.

WILSON AMONG THE TOP QB'S

TOTAL PASSING TOUCHDOWNS SINCE 2012

Player	Team	Years	Passing TDs
 Tom Brady 	N.E. / T.B.	2012-22	348
Aaron Rodgers	G.B.	2012-22	342
3. Russell Wilson	Sea. / Den.	2012-22	305
Drew Brees	N.O.	2012-20	290
Matt Ryan	Atl. / Ind.	2012-22	285



WILSON A LEADER IN TOTAL OFFENSE

TOTAL OFFENSE SINCE 2012, ALL NFL PLAYERS Rushing Player Team N.E. / T.B. Years 2012-22 **Passing** Sacks **Total Offense** 2 Tom Brady 407 49,151 1,864 47,694 Matt Ryan 2012-22 3. Atl. / Ind. 48,554 1,180 2,740 46.994 3. Matthew Stafford Det. / LAR 2012-22 44,242 1,053 2,485 42,810 4. Russell Wilson Sea. / Den. 2012-22 40.300 4.948 3.189 42.059 41,484 2,273 2,560 Aaron Rodgers G.B. 2012-22 41.197

2012: Selected by Seattle in the third round (75th overall) of the 2012 NFL Draft, Wilson started all 16 games during his rookie season, completing 252-of-393 passes (64.1%) for 3,118 yards with 26 touchdowns and 10 interceptions (100.0 rtg)... Rushed 94 times for 489 yards (5.2 avg.) with four scores... Tied Pro Football Hall of Fame QB Peyton Manning's 1998 record for most touchdown passes by a rookie (26)... Became the first rookie in NFL history to lead his team to an undefeated home record... Set a club record with a 100.0 passer rating which was the second best by an NFL rookie QB... Posted a 64.1% completion percentage which ranked third all time among rookie QBs.

COLLEGE: Wilson started 50 consecutive games, completing 907-of-1,489 passes (60.9%) for 11,720 yards with 109 touchdowns and 30 interceptions (147.2 rtg.)... Established an NCAA FBS record after throwing 379 consecutive passes without an interception... Rushed 441 times for 1,421 yards (3.2 avg.) with 23 scores... Became the fifth player in NCAA FBS history to record totals of at least 5,000 passing yards and 1,000 rushing yards during his career... Played 36 games at North Carolina State (2008-10), completing 682-of-1,180 passes (57.8%) for 8,545 yards with 76 touchdowns and 25 interceptions... Posted 362 rushes for 1,083 yards (2.9 avg.) with 17 scores over his three seasons with the Wolfpack... Completed 225-of-309 passes (72.8%) for 3,175 yards with 33 touchdowns and four interceptions, and carried the ball 79 times for 338 yards (4.2 avg.) with six scores in his lone season at Wisconsin (2011).

PERSONAL: Wilson was honored with the 2022 Bart Starr Award which is given annually to an NFL player who best exemplifies outstanding character and leadership in the home, on the field, and in the community... Started the Why Not You Foundation and Why Not You Academy, a nonprofit high school dedicated to fighting poverty through education... Selected as the 2020 Walter Payton NFL Man of the Year which honors a player's volunteer and charity work, as well as his excellence on the field... Attended Collegiate School (Richmond, Va.), playing football and baseball... Earned all state, all-region and all-district honors, and was named the 2005 Richmond Times-Dispatch Player of the Year as a junior... Led Collegiate School to an 11-0 record and a state title as a junior after throwing for 3,287 yards and 40 touchdowns, and rushing for 634 yards and 15 scores... Passed for 3,009 yards with 34 touchdowns as a senior, earning all-state, all-conference and conference player of the year accolades... Selected by the Colorado Rockies in the fourth round of the 2010 Major League Baseball Draft after playing shortstop and batting .467 as a high school senior... Russell Wilson was born on Nov. 29, 1988, in Cincinnati, Ohio.

WILSON'S CAREER GAME-WINNING DRIVES IN 4TH QTR. OR OT (37)

Date	Opponent	Down/Tied	Won	Game-Winning Play	Time Left	Drive/T.O.P.	Wilson Drive Stats
9/24/12	vs. Green Bay	12-7	14-12	24t pass to Tate	0:00	6-46/0:46	2-6-46
10/14/12	vs. New England	17-23	24-17	46t pass to Rice	1:27	4-57/1:20	1-2-46
12/2/12	at Chicago	17-17	23-17	13t pass to Rice	_	12-80/7:27	3-3-38
12/30/12	vs. St. Louis	13-13	20-13	1t run by Wilson	1:45	10-90/3:32	2-2-48
1/6/13	at Washington	13-14	24-14	27t run by Lynch	7:20	8-79/3:45	2-4-29
9/8/13	at Carolina	6-7	12-7	43t pass to Kearse	10:21	6-74/2:45	3-4-60
9/29/13	at Houston	20-20	23-20	Hauschka 45 FG	_	8-42/3:27	1-2-7
10/13/13	vs. Tennessee	10-10	20-13	Hauschka 29 FG	11:26	7-69/3:37	1-1-55
11/3/13	vs. Tampa Bay	24-24	27-24	Hauschka 27 FG	_	9-51/4:53	1-1-10
1/19/14	vs. San Francisco	13-17	23-17	35t pass to Kearse	13:52	8-62/4:03	3-5-63
9/21/14	vs. Denver	20-20	26-20	6t run by Lynch	_	13-80/5:46	4-6-35
10/26/14	at Carolina	6-9	13-9	23t pass to L. Wilson	0:53	9-80/3:50	4-4-53
11/9/14	vs. N.Y. Giants	17-17	38-17	3t run by Lynch	12:51	7-58/2:52	1-2-11
12/28/14	vs. St. Louis	6-6	20-6	9t run by Lynch	12:12	6-54/2:44	2-3-38
1/18/15	vs. Green Bay	22-22	28-22	35t pass to Kearse	_	6-87/3:19	3-3-80
11/1/15	at Dallas	10-12	13-12	Hauschka 24 FG	1:10	17-79/5:35	5-7-53
11/29/15	vs. Pittsburgh	26-27	39-30	30t pass to Baldwin	8:20	6-73/3:28	3-3-59
1/10/16	at Minnesota	7-9	10-9	Hauschka 46 FG	8:09	7-12/2:33	1-4-8
9/11/16	vs. Miami	6-10	12-10	2t pass to Baldwin	0:35	14-75/3:37	6-9-55
10/16/16	vs. Atlanta	17-24	26-24	Hauschka 44 FG	2:02	7-24/1:51	2-4-17
11/13/16	at New England	22-24	31-24	Hauschka 23 FG	8:59	8-58/4:04	3-4-58
9/17/17	vs. San Francisco	6-9	12-9	9t pass to Richardson	7:13	10-82/4:30	3-5-23
10/29/17	vs. Houston	34-38	41-38	18t pass to Graham	0:26	3-80/1:18	3-3-85
9/30/18	at Arizona	17-17	20-17	Janikowski 52 FG	0:04	7-31/1:50	2-3-15
11/15/18	vs. Green Bay	20-24	27-24	15t pass to Dickerson	5:11	7-75/3:15	4-5-73
11/25/18	at Carolina	20-27	30-27	Janikowski 31 FG	0:04	7-45/1:40	2-4-48
9/8/19	vs. Cincinnati	14-17	21-20	44t pass to Lockett	15:00	4-64/2:08	2-2-69
10/3/19	vs. L.A. Rams	24-29	30-29	5t pass to Carson	2:34	12-75/6:51	2-4-17
10/13/19	at Cleveland	25-28	32-28	1t run by Carson	3:33	9-79/5:32	3-5-31



11/3/19	vs. Tampa Bay	34-34	40-34	10t pass to Hollister	_	10-75/3:38	5-9-70
11/11/19	at San Francisco	24-24	27-24	Myers 42 FG	0:00	7-40/1:25	3-3-15
9/27/20	vs. Dallas	30-31	38-31	29t pass to Metcalf	1:55	8-75/2:12	4-6-66
10/11/20	vs. Minnesota	21-26	27-26	6t pass to Metcalf	0:20	13-94/1:42	4-12-77
1/3/21	at San Francisco	6-16	26-23	4t pass to Lockett	2:26	14-85/5:26	3-6-25
1/9/22	at Arizona	24-24	38-30	4t run by R. Wilson	13:22	3-10/1:45	0-0-0
9/18/22	vs. Houston	6-9	16-9	22t pass to Saubert	12:42	6-62/3:56	3-3-62
9/25/22	vs. San Francisco	5-10	11-10	1t run by Gordon	4:13	12-80/6:04	5-7-58
10/30/22	at Jacksonville	14-17	21-17	2t run by Murray	1:47	7-80/2:11	1-2-47

^{* -} represents final play of overtime

WILSON'S REGULAR SEASON RECORD

	PASSING													
Year	Club	G	S	Att.	Comp.	Pct.	Yds.	Yds./Att.	TD	%	Int.	%	LG	Sack/Yds. Rtg.
2012	Seattle	16	16	393	252	64.1	3,118	7.9	26	6.6	10	2.5	67	33/203 100.0
2013	Seattle	16	16	407	257	63.1	3,357	8.2	26	6.4	9	2.2	80t	44/272 101.2
2014	Seattle	16	16	452	285	63.1	3,475	7.7	20	4.4	7	1.5	80t	42/242 95.0
2015	Seattle	16	16	483	329	68.1	4,024	8.3	34	7.0	8	1.7	80t	45/265 110.1
2016	Seattle	16	16	546	353	64.7	4,219	7.7	21	3.8	11	2.0	59	41/293 92.6
2017	Seattle	16	16	553	339	61.3	3,983	7.2	34	6.1	11	2.0	74t	43/322 85.4
2018	Seattle	16	16	427	280	65.6	3,448	8.1	35	8.2	7	1.6	66	51/355 110.9
2019	Seattle	16	16	516	341	66.1	4,110	8.0	31	6.0	5	1.0	60t	48/319 106.3
2020	Seattle	16	16	558	384	68.8	4,212	7.5	40	7.2	13	2.3	62	47/301 105.1
2021	Seattle	14	14	400	259	64.8	3,113	7.8	25	6.3	6	1.5	69t	33/266 103.1
2022	Denver	14	14	459	279	60.8	3,241	7.1	13	2.8	10	2.2	67t	53/351 82.5
CARE	ER TOTALS	172	172	5,194	3,358	64.7	40,300	7.8	305	5.9	97	1.9	80t	480/3,189 100.1

			RUSHIN	IG			SCORING							
Year	Club	Att.	Yds.	Avg.	LG	TD	TD	TDr	TDp	TDrt	2pt	Pts.		
2012	Seattle	94	489	5.2	25t	4	30	4	26	0	0	180		
2013	Seattle	96	539	5.6	27	1	27	1	26	0	0	162		
2014	Seattle	118	849	7.2	55	6	26	6	20	0	0	156		
2015	Seattle	103	553	5.4	24	1	35	1	34	0	0	210		
2016	Seattle	72	259	3.6	18	1	22	1	21	0	0	132		
2017	Seattle	95	586	6.2	31	3	37	3	34	0	0	222		
2018	Seattle	67	376	5.6	40	0	35	0	35	0	0	210		
2019	Seattle	75	342	4.6	21	3	34	3	31	0	0	204		
2020	Seattle	83	513	6.2	38	2	42	2	40	0	0	252		
2021	Seattle	43	183	4.3	17	2	27	2	25	0	0	162		
2022	Denver	47	259	5.5	19	3	9	1	8	0	0	54		
CARE	ER TOTALS	893	4,948	5.5	55	26	324	24	300	0	0	1,944		
4000	TIONAL CTATIC	TICC. D.	aantiana	0010/	1 for 11	110000	1110 OTD) 00	11C /0 for	11 7000	~ 4E+1	C 4 TD	0014		

ADDITIONAL STATISTICS: Receptions — 2018 (1 for -11, -11.0 avg., -11.LG, 0 TD), 2016 (2 for 14, 7.0 avg., 15t.LG, 1 TD), 2014 (1 for 17, 17.0 avg., 17.LG, 0 TD), 2022 (1 for 1, 1.0 avg., 1 LG, 0 TD), TOTAL (15 for 21, 4.2 avg., 17.LG, 1 TD). Miscellaneous tackles — 2020 (1), 2019 (1), 2017 (3), 2016 (1), 2015 (5), 2014 (1), 2013 (2), 2012 (1), TOTAL (15). Miscellaneous FR — 2022 (4), 2021 (3), 2019 (2), 2018 (4), 2017 (6), 2016 (4), 2015 (2), 2014 (6), 2013 (5), 2012 (3), TOTAL (39)

	WILSON'S POSTSEASON RECORD														
	PASSING														
Year	Club	G	S	Att.	Comp.	Pct.	Yds.	Yds./Att.	TD	%	Int.	%	LG	Sack/Yds.	. Rtg.
2012	Seattle	2	2	62	39	62.9	572	9.2	3	4.8	1	1.6	34		102.4
2013	Seattle	3	3	68	43	63.2	524	7.7	3	4.4	0	0.0	51		101.6
2014	Seattle	3	3	72	41	56.9	724	10.1	6	8.3	5	6.9	63t	10/58	90.3
2015	Seattle	2	2	74	44	59.5	508	6.9	4	5.4	3	4.1	35	7/54	81.4
2016	Seattle	2	2	60	40	66.7	449	7.5	4	6.7	2	3.3	42	6/31	97.2
2018	Seattle	1	1	27	18	66.7	233	8.6	1	3.7	0	0.0	53	1/7	105.9
2019	Seattle	2	2	61	39	63.9	602	9.9	2	3.3	0	0.0	53t	6/19	107.4
	Seattle	1	1	27	11	40.7	174	6.4	2	7.4	1	3.7	51t	5/32	72.1
CARE	ER TOTALS	16	16	451	275	61.0	3,786	8.4	25	5.5	12	2.7	63t	49/271	95.3
RUSHING								SCORING							
									_						
Year	Club	At	t.	Yds.	Avg.	LG	TD				TDr	TDp	TDr		Pts.
2012	Seattle	1	t. 5	Yds . 127	Avg. 8.5	28	TD 1			4	1	TDp 3	TDr	0	24
2012 2013	Seattle Seattle	1 1	t. 5 1	Yds. 127 42	Avg. 8.5 3.8	28 16	TD 1 0				TDr 1 0	TDp 3 3	TDr (0 0	24 18
2012 2013 2014	Seattle Seattle Seattle	1 1 1	t. 5 1 7	Yds. 127 42 86	Avg. 8.5 3.8 5.1	28 16 17	1 0 1			4	1 0 1	TDp 3 3 6	TDr (0 0 0	24 18 42
2012 2013 2014 2015	Seattle Seattle Seattle Seattle	1 1 1	t. 5 1 7	Yds. 127 42 86 53	8.5 3.8 5.1 6.6	28 16 17 14	1 0 1 0			4 3 7 4	1 0 1 0	TDp 3 3 6 4	TDr (((0 0 0 0 0 0	24 18 42 24
2012 2013 2014 2015 2016	Seattle Seattle Seattle Seattle Seattle	1 1 1	t. 5 1 7 8 9	Yds. 127 42 86 53 46	Avg. 8.5 3.8 5.1 6.6 5.1	28 16 17 14 14	1 0 1			4 3 7 4 4	1 0 1	TDp 3 3 6	TDr () () ()	0 0 0 0 0 0 0	24 18 42 24 24
2012 2013 2014 2015 2016 2018	Seattle Seattle Seattle Seattle Seattle Seattle	1 1 1	t. 5 1 7 8 9	Yds. 127 42 86 53 46 14	Avg. 8.5 3.8 5.1 6.6 5.1 4.7	28 16 17 14 14 7	1 0 1 0			4 3 7 4 4 2	1 0 1 0 0	TDp 3 3 6 4 4	TDr (((((0 0 0 0 0 0 0 0 0	24 18 42 24 24 12
2012 2013 2014 2015 2016 2018 2019	Seattle Seattle Seattle Seattle Seattle Seattle Seattle	1 1 1	t. 5 1 7 8 9 3 6	Yds. 127 42 86 53 46 14 109	Avg. 8.5 3.8 5.1 6.6 5.1 4.7 6.8	28 16 17 14 14 7 22	1 0 1 0 0 1			4 7 4 4 2 2	1 0 1 0 0 1	TDp 3 3 6 4 4 1 2	TDr () () ()	0 0 0 0 0 0 0 0 0	24 18 42 24 24 12
2012 2013 2014 2015 2016 2018 2019 2020	Seattle Seattle Seattle Seattle Seattle Seattle Seattle Seattle Seattle	1 1 1	t. 5 1 7 8 9 3 6 4	Yds. 127 42 86 53 46 14 109 50	8.5 3.8 5.1 6.6 5.1 4.7 6.8 12.5	28 16 17 14 14 7 22 23	1 0 1 0 0 1 0			4 3 7 4 4 2 2 2	1 0 1 0 0 1 0	TDp 3 3 6 4 4 1 2 2	TDr (((((0 0 0 0 0 0 0 0 0	24 18 42 24 24 12 12
2012 2013 2014 2015 2016 2018 2019 2020 CARE	Seattle	1 1 1	t. 5 1 7 8 9 3 6 4	Yds. 127 42 86 53 46 14 109 50 527	8.5 3.8 5.1 6.6 5.1 4.7 6.8 12.5 6.3	28 16 17 14 14 7 22 23 28	1 0 1 0 0 1 0 0 3	M4 (4) TO	2	4 3 7 4 4 2 2 2 8	1 0 1 0 0 1 0 0 3	TDp 3 3 6 4 1 2 2 25	TDr () () () () () () ()	0 0 0 0 0 0 0 0 0 0 0 0 0 0 0 0 0 0 0	24 18 42 24 24 12 12 12 168
2012 2013 2014 2015 2016 2018 2019 2020 CARE ADDI	Seattle Seattle Seattle Seattle Seattle Seattle Seattle Seattle Seattle	1 1 1	t. 5 1 7 8 9 3 6 4	Yds. 127 42 86 53 46 14 109 50 527	8.5 3.8 5.1 6.6 5.1 4.7 6.8 12.5 6.3	28 16 17 14 14 7 22 23 28	1 0 1 0 0 1 0 0 3	014 (1), TO	2	4 3 7 4 4 2 2 2 8	1 0 1 0 0 1 0 0 3	TDp 3 3 6 4 1 2 2 25	TDr () () () () () () ()	0 0 0 0 0 0 0 0 0 0 0 0 0 0 0 0 0 0 0	24 18 42 24 24 12 12 12 168



WILSON'S SINGLE-GAME HIGHS

(Postseason in parentheses)

Pass attempts — 50, at Arizona, 10/25/20 (48, at Carolina, 1/17/16). Pass completions — 33, at Arizona, 10/25/20 (31, at Carolina, 1/17/16). Passing yards — 452, vs. Houston, 10/29/17 (385, at Atlanta, 1/13/13). Longest pass completion — 80, 3x, last: vs. Pittsburgh, 11/29/15 (63t, vs. Carolina, 1/10/15). Touchdown passes — 5, 5x, last: vs. Dallas, 9/27/20 (3, xt, last: at Carolina, 1/17/16). Total Touchdowns — 5, 5x, last: vs. Dallas, 9/27/20 (3, 3x, last: at Carolina, 1/17/16). Passer rating (min. 10 attempts) — 158.3, at Detroit, 10/28/18 (149.2, vs. Carolina, 1/10/15). Rushing attempts — 14, vs. N.Y. Giants, 11/9/14 (9, at Philadelphia, 1/5/20). Rushing yards — 122, at Washington, 10/6/14 (67, at Washington, 1/6/13). Longest rush — 55, at Arizona, 12/21/14 (28, at Washington, 1/6/13). Rushing touchdowns — 3, at Buffalo, 12/16/12 (1, 3x, last: at Dallas, 1/5/19).

RUSSELL WILSON'S 2022 GAME-BY-GAME

2022 DENVER	(4-12)			P/	ASSI	N	3				RUSHING					
Opponent	P/S	Att.	Comp.	Yds.	Pct.	TD	INT	LG	S/Yds.	Rtg.	Att.	Yds.	Avg.	LG	TD	
at Sea. (9/12)	S	42	29	340	69.0	1	0	67t	2/10	101.3	1	2	2.0	2	0	
vs. Hou. (9/18)*	S	31	14	219	45.2	1	1	35	3/18	66.5	2	3	1.5	4	0	
vs. S.F. (9/25)*	S	33	20	184	60.6	0	0	34	4/24	75.8	6	17	2.8	12	0	
at L.V. (10/2)	S	25	17	237	68.0	2	0	55	3/23	124.9	4	29	7.3	13	1	
vs. Ind. (10/6)	S	39	21	274	53.8	0	2	51	4/24	54.9	4	22	5.5	18	0	
at LAC (10/17)	S	28	15	188	53.6	1	0	47	4/28	86.6	4	23	5.8	10	0	
vs. NYJ (10/23)		INACTIVE														
at Jac. (10/30)*	S	30	18	252	60.0	1	1	47	3/22	84.3	4	17	4.3	10	0	
at Ten. (11/13)	S	42	21	286	50.0	1	1	66t	6/38	70.1	7	8	1.1	9	0	
vs. L.V. (11/20)	S	31	24	247	77.4	0	0	32	3/21	99.8	1	8	8.0	8	0	
at Car. (11/27)	S	35	19	142	54.3	1	0	22	3/17	73.7	2	8	4.0	6	0	
at Bal. (12/4)	S	22	17	189	77.3	0	0	40	2/5	102.3	2	21	10.5	17	0	
vs. K.C. (12/11)	S	23	36	247	63.9	3	1	66t	6/49	100.1	4	57	14.3	19	0	
vs. Ari. (12/18)*							11	NACT	IVE							
at LAR (12/25)	S	27	15	214	55.6	1	3	36	6/40	54.2	2	17	8.5	15	0	
at K.C. (1/1)	S	38	26	222	68.4	1	1	27	4/32	81.3	4	27	6.8	16t	1	
Season Totals	14/14	459	279	3,241	60.8	13	10	67t	53/351	82.5	47	259	5.5	19	3	

Won 4, Lost 12	2								Rushing		No.		Yds	Ava	Long	TD
•									L.Murray		145		600	4.1	52	4
9/12/2022	L	16 -			at Seattl				M.Gordon		90		318	3.5	17	2
9/18/2022	W	16 - 9			Houston				R.Wilson J.Williams		47 47		259 204	5.5 4.3	19 17	3 0
9/25/2022	W	11 - 1 23 - 1			San Fra				M.Boone		24		102	4.3	18	0
10/2/2022 10/6/2022	L L	9 - 12			at Las V ndianar				M.Mack		16		84	5.3	17	1
10/17/2022	Ĺ	16 -			at Los A			ers	C.Edmonds		17		80	4.7	25	0
10/23/2022	L	9 - 10	3		New Yor	-			M.Washington		5		30	6.0	19	0
10/30/2022	W	21 -			at Jacks			rs	K.Hamler		2		23	11.5	14	0
11/13/2022	L	10 -			at Tenne				K.Hinton B.Rypien		2 6		13 7	6.5 1.2	13 6	0 0
11/20/2022 11/27/2022	L L	16 - 2 10 - 2			∟as Veg at Caroli				C.Sutton		1		5	5.0	5	0
12/4/2022	Ĺ	9 - 10			at Baltin				D.Ozigbo		3		4	1.3	4	0
12/11/2022	Ĺ	28 - 3			Kansas				J.Jeudy		1		1	1.0	1	0
12/18/2022	W	24 -	15		Arizona				A.Beck		2		0	0.0	1	0
12/25/2022	L	14 - :			at Los A				Team Opponents		408 416		1730 1807	4.2 4.3	52 62t	10 12
1/1/2023	L	24 - 2	27	á	at Kansa	-			• •							
Total First Dow	me				De	enver 278	Oppo	onent 303	Receiving		No.		Yds	Avg	_	TD
Rushing	nio					93		106	J.Jeudy C.Sutton		62 61		818 796	13.2 13.0	67t 51	6 1
Passing						158		163	G.Dulcich		33		411	12.5	39t	2
Penalty						27		34	M.Gordon		25		223	8.9	24	0
3rd Down: Mad	de/Att					2/218		3/206	L.Murray		25		109	4.4	14	0
3rd Down Pct.						8.4%	3	3.0%	K.Hinton		24		311	13.0	35	0
4th Down: Mac	de/Att					11/23		9/14	J.Williams		16		76	4.8	13	0
4th Down Pct. Possession Av	va					7.8% 29:23		4.3% 30:37	E.Saubert		15		148	9.9	25	1
Total Net Yards	-					5056		5088	A.Okwuegbunar M.Boone	11	10 9		95 96	9.5 10.7	25t 34	1 0
Avg. Per Game						316.0		318.0	M.Mack		8		99	12.4	66t	1
Total Plays						1016		1012	E.Tomlinson		8		76	9.5	18	1
Avg. Per Play						5.0		5.0	K.Hamler		7		165	23.6	55	0
Net Yards Rus	-					1730		1807	C.Edmonds		6		61	10.2	27	0
Avg. Per Game Total Rushes	Э					108.1 408		112.9 416	B.Johnson		6		42	7.0	12	1
Net Yards Pas	sina					3326		3281	A.Beck M.Washington		5 4		69 2	13.8 0.5	27 4	0 0
Avg. Per Game	_					207.9		205.1	J.Virgil		2		75	37.5	66t	1
Sacked/Yards	Lost				6	1/398	3	5/240	T.Cleveland		2		28	14.0	16	0
Gross Yards						3724		3521	F.Swain		2		20	10.0	11	0
Attempts/Comp		3				7/332		1/362	D.Ozigbo		1		3	3.0	3	0
Completion Pc Had Intercepte					6	0.7% 14	6	4.5% 15	R.Wilson		1		1	1.0	1	0
Punts/Average					91	/46.5	80	/51.2	Team Opponents		332 362		3724 3521	11.2 9.7	67t 63t	15 17
Net Punting Av					٠.	41.6		44.8	• •							
Penalties/Yard	s				110	0/934	10	1/888	Interceptions J.Simmons		No . 6		Yds 51	Avg 8.5	Long	TD 0
Fumbles/Ball L	.ost					23/8		20/6	C.Sterns		2		25	12.5	23 23	0
Touchdowns Rushing						25 10		32 12	J.Jewell		2		21	10.5	21	0
Passing						15		17	P.Surtain		2		-3	-1.5	0	0
Returns						0		3	J.Griffith		1		1	1.0	1	0
Score By Perio	ods		Q1	Q2	Q3	Q4	ОТ	Pts	K.Williams		1		0	0.0	0	0
Team			48	87	36	85	0	256	B.Browning		1 15		-6 89	-6.0 5.9	-6 23	0 0
Opponents			70	116	42	91	12	331	Team Opponents		14		255	18.2	85t	2
Scoring	Т			Rt	PAT	FG				NI. Y						
B.McManus		0 0		0	21/23	27/35	0	102	Punting C.Waitman	No Yo 91 423			Net 41.6	TB I		B 0
J.Jeudy L.Murray		6 C		0	0/0 0/0	0/0 0/0	0 1	36 26	Team	91 423			41.6	6 2		
R.Wilson		3 3		0	0/0	0/0	0	18	Opponents	80 409			44.8	10 3		
G.Dulcich		2 (0	0/0	0/0	0	12					Yds			
M.Gordon		2 2		0	0/0	0/0	0	12	Punt Returns M.Washington		Ret 32	FC 14	271	8.5	Long 30	TD 0
M.Mack		2 1		0	0/0	0/0	0	12	K.Hinton		3	2	37	12.3	17	0
C.Sutton E.Saubert		1 0		0	0/0	0/0	0	6	Team		35	16	308	8.8	30	0
E.Tomlinson		1 0		0	0/0 0/0	0/0 0/0	0	6 6	Opponents		42	27	325	7.7	21	0
B.Johnson		1 0		0	0/0	0/0	0	6	Kickoff Returns		No.		Yds	Avg	Long	TD
J.Virgil		1 0		0	0/0	0/0	0	6	M.Washington		18		340	18.9	29	0
A.Okwuegbuna		1 0		0	0/0	0/0	0	6	E.Saubert		2		21	10.5	15	0
M.Purcell		0 0		0	0/0	0/0	0	2	T.Cleveland		2		18	9.0	10	0
Team		5 10		0	21/23		1	256	J.Virgil		1		21	21.0	21	0
Opponents		2 12		3		37/39	0	331	M.Mack Team		1 24		20 420	20.0 17.5	20 29	0 0
2-Pt. Conversion Sacks: D.Jone						5 B Pr^	wning	140	Opponents		24 21		445	21.2	32	0
J.Jewell 2.5, R							-					00				
1.5, M.Purcell									Field Goals	1-1		-29	30-3			50+
Team: 35.0, O					-,-		5		B.McManus Team			6/7 6/7		' 5 10/ ' 5 10 /		8/ 13 8/ 13
									Opponents	0/		3/6	13/ 1		10	9/ 10
									Fumbles Lost: R							
									M.Washington 1				_, ъ.г.у	PICIT I, J	.vviillall	IJ I,

M.Washington 1, J.Virgil 1 Total: 8
Opponent Fumble Recoveries: K.Jackson 1, M.Purcell 1,
J.Simmons 1, E.Saubert 1, J.Jewell 1, D.Turner-Yell 1 Total: 6

Passing	Att	Cmp	Yds	Cmp%	Yds/Att	TD	TD%	Int	Int%	Long	Sack	Lost	Rating
R.Wilson	459	279	3241	60.8%	7.1	13	2.8%	10	2.2%	67t	53/	351	82.5
B.Rypien	88	53	483	60.2%	5.5	2	2.3%	4	4.5%	45	8/	47	63.8
Team	547	332	3724	60.7%	6.8	15	2.7%	14	2.6%	67t	61/	398	79.5
Opponents	561	362	3521	64.5%	6.3	17	3.0%	15	2.7%	63t	35/	240	81.0

(based on press box totals) **PLAYER** TT UT ΑT Sk. Yds. Int. Yds. TFL QBH PD FF FR Alex Singleton Josey Jewell 2.5 Kareem Jackson Damarri Mathis -3 Pat Surtain II **Justin Simmons** 6.5 Dre'Mont Jones Mike Purcell 2.5 1.5 K'Waun Williams Jonas Griffith Jonathon Cooper 4.5 DeShawn Williams D.J. Jones **Bradley Chubb** 5.5 43.5 27.5 -6 **Baron Browning** Caden Sterns Jonathan Harris Matt Henningsen Ronald Darby Eyioma Uwazurike 1.5 13.5 Nik Bonitto Randy Gregory P.J. Locke **Essang Bassey** Jake Martin Lamar Jackson Wyatt Ray Jonathan Kongbo **TOTALS**

DENVER BRONCOS 2022 DEFENSIVE STATISTICS

		SPECIAL	TEAMS S	TATISTIC	CS (based	l on pres	s box tot	als)
PLAYER	TT	UT	AT	FF	FR	BK	BP	TD
P.J. Locke	11	4	7	1	0	0	0	0
Alex Singleton	11	8	3	1	0	0	0	0
Delarrin Turner-Yell	8	6	2	0	1	0	0	0
Mitchell Fraboni	5	3	2	0	0	0	0	0
Jonas Griffith	5	2	3	0	0	0	0	0
Eric Saubert	5	3	2	0	1	0	0	0
Justin Strnad	5	4	1	0	0	0	0	0
Essang Bassey	4	3	1	0	0	0	0	0
Jonathon Cooper	4	3	1	0	0	0	0	0
Jalen Virgil	4	3	1	0	0	0	0	0
Jacob Bobenmoyer	3	2	1	0	0	0	0	0
Tyrie Cleveland	3	2	1	0	0	0	0	0
Aaron Patrick	3	3	0	0	0	0	0	0
Mike Boone	2	2	0	0	0	0	0	0
Darius Phillips	2	1	1	0	0	0	0	0
Andrew Beck	1	1	0	0	0	0	0	0
Nik Bonitto	1	1	0	0	0	0	0	0
Harvey Langi	1	1	0	0	0	0	0	0
Caden Sterns	1	1	0	0	0	0	0	0
Eyioma Uwazurike	0	0	0	0	0	1	0	0
Montrell Washington	0	0	0	0	3	0	0	0
TOTALS	79	53	26	2	5	1	0	0

MIS. TACKLES: Sutton 4, Saubert 2, Fleming 2, Jeudy 1, Anderson 1, Edmonds 1

MIS. FUMBLE RECOVERIES: Wilson 4, Rypien 3, Gordon 1, Bailey 1, Meinerz 1

MIS. FORCED FUMBLES: None

TWO-POINT CONVERSION STOPS: Team (vs. Ari. 12/18)

DEFENSIVE TOUCHDOWNS: None **BLOCKED PUNTS:** None

BLOCKED KICKS: Uwazurike (1)

						BRO	NCOS	2022	GAME-	BY-G <i>A</i>	ME P	ARTICI	PATIO	N								
	.	(8)	2)	_	_	(2	53)	6	œ	20)	(2		Ê	(8)	2)							
	Sea. (9/12)	. Hou. (9/18)	. S.F. (9/25)	at L.V. (10/2)	. Ind.(10/6)	at LAC (10/17)	. NYJ (10/23)	at Jac. (10/30)	at Ten. (11/13)	. L.V. (11/20)	at Car. (11/27)	Bal. (12/4)	. K.C. (12/11)	. Ari. (12/18)	at LAR (12/25)	K.C. (1/1)	. LAC (1/8)				DNP	¥
Allen, Dakota	NWT	₩T	ÿ NWT	NML	₩T	NWT	₩T	NML	TWN	¥ NWT	F F	HNA H	INA	ÿ P	IR	₹6 IR	ķ.	2	- 0	-	0	- <u>8</u>
Anderson, Calvin Badie, Tyler	P NWT	P NWT	P NWT	P NWT	P NWT	LT NWT	P NWT	LT NWT	LT NWT	LT NWT	LT NWT	LT NWT	LT NWT	P NWT	INA NWT	INA INA			- 7 - 0	-	0	- 2
Bailey, Quinn	PS	PS	PS	PS	PS	PS	PS	DNP	P	P	P	P	P	INA	P	P		7	- 0	-	1	- 1
Bassey, Essang Beck, Andrew	PS TE	P P	P P	P P	P TE	P TE	INA TE	INA P	P INA	P INA	P P	P INA	P INA	P P	P P	P P			- 0 - 4	-	0	- 2 - 4
Bobenmoyer, Jacob	P	P	Р	Р	Р	IR	IR	IR	IR	P	P	P	P	P	Р	P			- 0	-	0	- 0
Bolles, Garett Bonitto, Nik	LT DNP	LT INA	LT P	LT P	LT P	IR P	IR P	IR P	IR P	IR P	IR P	IR P	IR P	IR P	IR P	IR WLB		<u> </u>	- 5 - 1	-	0	- 0
Boone, Mike	P	P	P	P	P	P	P	IR	IR	IR	IR	P	P	IR	IR	IR			- 0	-	0	- 0
Browning, Baron Chubb, Bradley	P SLB	P SLB	P SLB	P SLB	P SLB	WLB SLB	WLB SLB	INA SLB	INA NWT	WLB NWT	WLB NWT	WLB NWT	WLB NWT	WLB NWT	WLB NWT	INA NWT			- 8	-	0	- 3
Cleveland, Tyrie	Р	Р	INA	INA	Р	Р	Р	INA	Р	PS	PS	PS	PS	PS	PS	PS			- 0	-	0	- 3
Compton, Tom Cooper, Jonathon	PUP P	PUP P	PUP	PUP	PUP	PUP P	PUP P	PUP OLB	PUP OLB	DNP SLB	DNP SLB	DNP SLB	DNP P	P SLB	IR SLB	IR SLB			- 0	-	0	- 0
Cushenberry III, Lloyd	С	С	С	С	С	С	С	С	IR	IR	IR	IR	IR	IR	IR	IR		-	- 8		0	- 0
Darby, Ronald DiLauro, Christian	RCB NWT	RCB NWT	RCB NWT	RCB NWT	RCB NWT	IR NWT	IR NWT	IR PS	IR PS	IR PS	IR PS	IR PS	IR PS	IR PS	IR P	IR P		5 2	- 5 - 0	-	0	- 0
Dulcich, Greg	IR	IR	IR	IR	IR	Р	Р	TE	TE	TE	Р	Р	TE	TE	TE	IR		10	- 6	-	0	- 0
Edmonds, Chase Fleming, Cam	NWT RT	NWT RT	NWT RT	NWT RT	NWT RT	NWT RT	NWT LT	NWT	P INA	P RT	IR RT	IR RT	IR RT	IR LT	P LT	RB LT		14	- 1	-	0	- 0 - 2
Fraboni, Mitchell	NWT	NWT	NWT	NWT	NWT	Р	Р	Р	Р	IR	IR	IR	IR	IR	IR	IR			- 0	-	0	- 0
Garcia, Elijah Glasgow, Graham	NWT P	NWT RG	NWT RG	NWT RG	NWT RG	NWT P	NWT P	NWT P	NWT C	NWT C	NWT C	NWT C	INA C	INA C	INA C	P CB		16	- 0 - 12	-	0	- 3
Gordon III, Melvin	P	Р	Р	Р	RB	RB	RB	RB	RB	RB	NWT	NWT	NWT	NWT	NWT	NWT		10	- 6	-	0	- 0
Gregory, Randy Griffith, Jonas	WLB ILB	WLB ILB	P ILB	OLB ILB	IR P	IR ILB	IR ILB	IR ILB	IR ILB	IR IR	IR IR	IR IR	IR IR	P IR	P IR	IR IR		, i	- 8	-	0	- 0
Guarantano, Jarrett	NWT	NWT	NWT	NWT	NWT	NWT	NWT	NWT	NWT	NWT	NWT	NWT	PS	DNP	INA	INA		, i	- 0	-	1	- 2
Harris, Anthony Harris, Jonathan	PS PS	PS PS	PS DL	PS PS	P PS	P PS	PS PS	PS PS	P P	INA P	INA	INA	NWT P	NWT P	NWT DL	NWT DL		7	- 0	-	0	- 3
Hamler, KJ	Р	INA	Р	Р	Р	Р	Р	Р	INA	INA	INA	IR	IR	IR	IR	IR			- 0	-	0	- 4
Henningsen, Matt Hicks, Faion	PS PS	PS PS	P PS	PS PS	P PS	PS PS	P PS	PS PS	P PS	P PS	P P	P P	P PS	PS PS	P PS	P PS		16	- 0	-	0	- 0
Hinton, Kendall	PS	WR	WR	P	PS	P	P	P	P	P	WR	WR	WR	INA	INA	P		12	- 5	-	0	- 2
Jackson, Kareem Jackson, Lamar	SS NWT	SS NWT	SS NWT	SS NWT	SS NWT	SS NWT	SS NWT	SS NWT	SS NWT	SS NWT	SS NWT	SS PS	SS PS	SS PS	SS P	SS P			- 16	-	0	- 0
Jeudy, Jerry	WR INA	WR INA	WR ILB	WR ILB	WR ILB	WR INA	WR INA	WR	WR	INA	INA	Р	WR ILB	WR	WR	WR		14 12	- 13		0	- 2 - 4
Jewell, Josey Johnson, Brandon	NWT	NWT	NWT	NWT	NWT	NWT	PS	ILB PS	ILB PS	ILB P	ILB P	ILB P	P	ILB WR	ILB INA	ILB P			- 12 - 1	-	0	- 1
Johnson, Josh Jones, D.J.	PS DT	PS DT	PS DT	PS DT	PS DT	PS DT	DNP DT	PS DT	PS DT	PS DT	PS DT	PS DT	NWT	NWT	NWT	NWT		0 15	- 0 - 15	-	1	- 0
Jones, Dre'Mont	DE	DE	DE	DE	DE	DE	DE	DE	DE	DE	DE	DE	DE	IR	IR	IR			- 13		0	- 0
Kongbo, Jonathan Langi, Harvey	PS NWT	PS NWT	PS NWT	PS NWT	P NWT	PS PS	PS PS	P PS	PS PS	PS P	PS NWT	PS P	PS P	PS PS	PS NWT	P NWT		U	- 0	-	0	- 0
Locke, P.J.	Р	Р	Р	Р	INA	Р	Р	Р	Р	Р	Р	Р	Р	Р	Р	Р		16	- 0	-	0	- 1
Mack, Marlon Martin, Jacob	NWT NWT	NWT	NWT NWT	NWT NWT	NWT NWT	NWT NWT	NWT NWT	INA NWT	INA P	INA P	P P	P P	P P	P IR	P IR	P IR		·	- 0	-	0	- 3
Mathis, Damarri	Р	Р	Р	Р	Р	RCB	RCB	RCB	RCB	RCB	RCB	RCB	RCB	RCB	RCB	RCB		16	- 11	-	0	- 0
McManus, Brandon Meinerz, Quinn	P LG	P INA	P DNP	P INA	INA	P RG	P RG	P RG	P RG	P RG	P RG	P RG	P RG	P RG	P RG	P RG			- 0 - 12		1	- 0
Murray, Latavius	NWT	NWT	NWT	NWT	INA	Р	Р	Р	Р	Р	RB	RB	RB	RB	RB	RB		11	- 6		0	- 1
Muti, Netane Ojemudia, Michael	PS IR	DNP IR	PS IR	DNP IR	PS IR	PS P	PS P	PS P	PS P	PS DNP	PS INA	PS INA	P INA	NWT	NWT INA	NWT NWT			- 0	-	2	- 0 - 5
Okwuegbunam, Albert	Р	P	P	Р	Р	INA	INA	INA	DNP	DNP	INA	INA	P	INA	INA	TE			- 1		2	- 7
Ozigbo, Devine Patrick, Aaron	PS P	PS P	PS P	PS P	INA	PS P	PS IR	P IR	PS IR	PS IR	P IR	PS IR	PS IR	P IR	PS IR	NWT IR			- 0	-	0	- 0 - 1
Phillips, Darius	Р	Р	INA	INA	INA	INA	Р	Р	INA	Р	Р	Р	Р	Р	IR	IR		_	- 0		0	- 5
Purcell, Mike Ray, Wyatt	P NWT	P NWT	P NWT	P NWT	DL NWT	P NWT	P NWT	P NWT	DL NWT	P NWT	P NWT	P NWT	P NWT	P PS	P P	DE P			- 3	-	0	- 0
Risner, Dalton	LG	LG	LG	LG	LG	LG	LG	LG	LG	LG	LG	LG	INA	LG	LG	LG			- 15		0	- 1
Rypien, Brett Saubert, Eric	DNP P	DNP TE	DNP P	DNP TE	DNP P	DNP P	QB P	DNP P	DNP P	DNP TE	DNP TE	DNP TE	P P	QB P	P P	DNP P			- 2 - 5	-	12 0	- 0
Simmons, Justin	FS	IR ILB	IR P	IR P	IR P	FS ILB	FS ILB	FS P	INA ILB	FS ILB	FS	FS ILB	FS ILB	FS	FS ILB	FS P			- 11 - 11		0	- 1 - 0
Singleton, Alex Sterns, Caden	ILB P	S	P	S	FS	INA	INA	IR	IR	IR	ILB IR	IR	IR	ILB IR	IR	IR			- 3		0	- 2
Strnad, Justin Surtain II, Pat	P LCB	P LCB	P LCB	P LCB	P LCB	P LCB	P LCB	P LCB	P LCB	P LCB	P LCB	P LCB	P LCB	P LCB	P LCB	P LCB			- 0 - 16	- i -	0	- 0 - 0
Sutton, Courtland	WR	WR	WR	WR	WR	WR	WR	WR	WR	WR	WR	WR	INA	INA	WR	WR		14	- 14		0	- 2
Swain, Freddie Tomlinson, Eric	NWT TE	NWT P	NWT TE	NWT TE	NWT TE	NWT TE	NWT TE	NWT TE	NWT P	NWT TE	NWT P	NWT TE	NWT TE	WR P	P TE	INA P		_	- 1 - 11	-	0	- 1 - 0
Turner, Billy	INA	INA	INA	INA	DNP	Р	RT	RT	RT	IR	IR	IR	IR	RT	RT	RT		7	- 6	-	1	- 4
Turner-Yell, Delarrin Uwazurike, Eyioma	INA INA	P INA	INA INA	P INA	P P	INA	P P	P INA	P INA	P INA	P P	P P	P INA	P P	P P	P P		10	- 0	-	0	- 3 - 9
Virgil, Jalen	INA	INA	INA	INA	INA	INA	INA	DNP	WR	Р	Р	Р	Р	Р	Р	Р		8	- 1	-	1	- 7
Waitman, Corliss Washington, Montrell	P P	P P	P P	P P	P P	P P	P P	P P	P P	P P	P WR	P P	P P	P P	P P	P INA			- 0 - 1	-	0	- 0 - 1
Wattenberg, Luke	Р	DNP	DNP	DNP	Р	Р	Р	Р	Р	DNP	DNP	DNP	LG	Р	DNP	DNP		8	- 1	-	8	- 0
Wilborn, Ray Williams, DeShawn	NWT DE	NWT DE	NWT DE	NWT P	NWT DE	NWT DE	NWT DE	NWT P	NWT DL	NWT DE	PS DE	PS DE	PS DE	PS DE	PS DE	P DE		16	- 0 - 14	-	0	- 0
Williams, Javonte Williams, K'Waun	RB P	RB P	RB CB	RB CB	IR CB	IR P	IR P	IR CB	IR P	IR INA	IR INA	IR INA	IR CB	IR CB	IR P	IR CB		4	- 4 - 7		0	- 0
Wilson, Russell	QB	QB	QB	QB	QB	QB	INA	QB	QB	QB	QB	QB	QB	INA	QB	QB			- / - 14	-	0	- 2
			KEY	/: IR -injure	d reserve;	INA-Inacti	ve; DNP- d	id not play	; NWT- not	with team;	PS-practi	ce squad;	PUP-reser	ve/PUP; RO	-reserve/0	COVID-19						

2022 GAME-BY-GAME STARTERS

OFFENSE											
GAME	WR	LT	LG	C	RG	RT	TE	WR	WR	RB	QB
at Sea. (9/12)	Sutton	Bolles	Meinerz	Cushenberry III	Risner	Fleming	Beck	Jeudy	Tomlinson (TE)	J. Williams	Wilson
vs. Hou. (9/18)	Sutton	Bolles	Risner	Cushenberry III	Glasgow	Fleming	Saubert	Jeudy	Hinton	J. Williams	Wilson
vs. S.F. (9/25)	Sutton	Bolles	Risner	Cushenberry III	Glasgow	Fleming	Tomlinson	Jeudy	Hinton	J. Williams	Wilson
at L.V. (10/2)	Sutton	Bolles	Risner	Cushenberry III	Glasgow	Fleming	Tomlinson	Jeudy	Saubert (TE)	J. Williams	Wilson
vs. Ind. (10/6)	Sutton	Bolles	Risner	Cushenberry III	Glasgow	Fleming	Tomlinson	Jeudy	Beck (TE)	Gordon III	Wilson
at LAC (10/17)	Sutton	Anderson	Risner	Cushenberry III	Meinerz	Fleming	Tomlinson	Jeudy	Beck (TE)	Gordon III	Wilson
vs. NYJ (10/23)	Sutton	Fleming	Risner	Cushenberry III	Meinerz	Turner	Tomlinson	Jeudy	Beck (TE)	Gordon III	Rypien
at Jac. (10/30)	Sutton	Anderson	Risner	Cushenberry III	Meinerz	Turner	Tomlinson	Jeudy	Dulcich (TE)	Gordon III	Wilson
at Ten. (11/13)	Sutton	Anderson	Risner	Glasgow	Meinerz	Turner	Dulcich	Jeudy	Virgil	Gordon III	Wilson
vs. L.V. (11/20)	Sutton	Anderson	Risner	Glasgow	Meinerz	Fleming	Dulcich	Saubert (TE)	Tomlinson (TE)	Gordon III	Wilson
at Car. (11/27)	Sutton	Anderson	Risner	Glasgow	Meinerz	Fleming	Saubert	Hinton	M. Washington	Murray	Wilson
at Bal. (12/4)	Sutton	Anderson	Risner	Glasgow	Meinerz	Fleming	Saubert	Hinton	Tomlinson (TE)	Murray	Wilson
vs. K.C. (12/11)	Hinton	Anderson	Wattenberg	Glasgow	Meinerz	Fleming	Tomlinson	Jeudy	Dulcich (TE)	Murray	Wilson
vs. Ari. (12/18)	Swain	Fleming	Risner	Glasgow	Meinerz	Turner	Dulcich	Jeudy	Johnson	Murray	Rypien
at LAR (12/25)	Sutton	Fleming	Risner	Glasgow	Meinerz	Turner	Dulcich	Jeudy	Tomlinson (TE)	Murray	Wilson
at K.C. (1/1)	Sutton	Fleming	Risner	Glasgow	Meinerz	Turner	Okwuegbunam	Jeudy	Edmonds (RB)	Murray	Wilson
vs. LAC (1/8)											
DEFENSE											
GAME	DE	DT	DE	SLB	WLB	ILB	ILB	LCB	RCB	SS	FS
GAME at Sea. (9/12)	DE D. Jones	DT D.J. Jones	DE D. Williams	SLB Chubb	WLB Gregory	ILB Griffith	ILB Singleton	LCB Surtain II	RCB Darby	SS K. Jackson	FS Simmons
at Sea. (9/12)	D. Jones	D.J. Jones	D. Williams	Chubb	Gregory	Griffith	Singleton	Surtain II	Darby	K. Jackson	Simmons
at Sea. (9/12) vs. Hou. (9/18)	D. Jones D. Jones	D.J. Jones D.J. Jones	D. Williams D. Williams	Chubb	Gregory Gregory	Griffith Griffith	Singleton Singleton	Surtain II Surtain II	Darby Darby	K. Jackson K. Jackson	Simmons Sterns
at Sea. (9/12) vs. Hou. (9/18) vs. S.F. (9/25)	D. Jones D. Jones D. Jones	D.J. Jones D.J. Jones D.J. Jones	D. Williams D. Williams D. Williams	Chubb Chubb Chubb	Gregory Gregory J. Harris (DL)	Griffith Griffith Griffith	Singleton Singleton Jewell	Surtain II Surtain II Surtain II	Darby Darby Darby	K. Jackson K. Jackson K. Jackson	Simmons Sterns K. Williams (CB)
at Sea. (9/12) vs. Hou. (9/18) vs. S.F. (9/25) at L.V. (10/2)	D. Jones D. Jones D. Jones D. Jones	D.J. Jones D.J. Jones D.J. Jones D.J. Jones	D. Williams D. Williams D. Williams K. Williams (CB)	Chubb Chubb Chubb	Gregory Gregory J. Harris (DL) Gregory	Griffith Griffith Griffith	Singleton Singleton Jewell Jewell	Surtain II Surtain II Surtain II Surtain II	Darby Darby Darby Darby	K. Jackson K. Jackson K. Jackson K. Jackson	Simmons Sterns K. Williams (CB) Sterns
at Sea. (9/12) vs. Hou. (9/18) vs. S.F. (9/25) at L.V. (10/2) vs. Ind. (10/6)	D. Jones D. Jones D. Jones D. Jones D. Jones D. Jones	D.J. Jones D.J. Jones D.J. Jones D.J. Jones D.J. Jones	D. Williams D. Williams D. Williams K. Williams (CB) D. Williams	Chubb Chubb Chubb Chubb	Gregory Gregory J. Harris (DL) Gregory Purcell (DL)	Griffith Griffith Griffith Griffith K. Williams (CB)	Singleton Singleton Jewell Jewell Jewell	Surtain II Surtain II Surtain II Surtain II	Darby Darby Darby Darby Darby	K. Jackson K. Jackson K. Jackson K. Jackson K. Jackson	Simmons Sterns K. Williams (CB) Sterns Sterns
at Sea. (9/12) vs. Hou. (9/18) vs. S.F. (9/25) at L.V. (10/2) vs. Ind. (10/6) at LAC (10/17)	D. Jones	D.J. Jones	D. Williams D. Williams D. Williams K. Williams (CB) D. Williams D. Williams	Chubb Chubb Chubb Chubb Chubb Chubb	Gregory Gregory J. Harris (DL) Gregory Purcell (DL) Browning	Griffith Griffith Griffith Griffith K. Williams (CB)	Singleton Singleton Jewell Jewell Jewell Singleton	Surtain II Surtain II Surtain II Surtain II Surtain II Surtain II	Darby Darby Darby Darby Darby Mathis	K. Jackson K. Jackson K. Jackson K. Jackson K. Jackson	Simmons Sterns K. Williams (CB) Sterns Sterns Sterns Simmons
at Sea. (9/12) vs. Hou. (9/18) vs. S.F. (9/25) at L.V. (10/2) vs. Ind. (10/6) at LAC (10/17) vs. NYJ (10/23)	D. Jones	D.J. Jones	D. Williams D. Williams D. Williams K. Williams (CB) D. Williams D. Williams D. Williams	Chubb Chubb Chubb Chubb Chubb Chubb Chubb	Gregory Gregory J. Harris (DL) Gregory Purcell (DL) Browning Browning	Griffith Griffith Griffith Griffith K. Williams (CB) Griffith	Singleton Singleton Jewell Jewell Jewell Singleton Singleton	Surtain II	Darby Darby Darby Darby Mathis Mathis	K. Jackson	Simmons Sterns K. Williams (CB) Sterns Sterns Simmons Simmons
at Sea. (9/12) vs. Hou. (9/18) vs. S.F. (9/25) at L.V. (10/2) vs. Ind. (10/6) at LAC (10/17) vs. NYJ (10/23) at Jac. (10/30)	D. Jones	D.J. Jones	D. Williams D. Williams D. Williams K. Williams (CB) D. Williams D. Williams D. Williams K. Williams (CB)	Chubb Chubb Chubb Chubb Chubb Chubb Chubb Chubb	Gregory Gregory J. Harris (DL) Gregory Purcell (DL) Browning Browning Cooper	Griffith Griffith Griffith K. Williams (CB) Griffith Griffith	Singleton Singleton Jewell Jewell Jewell Singleton Singleton Jewell	Surtain II	Darby Darby Darby Darby Mathis Mathis	K. Jackson	Simmons Sterns K. Williams (CB) Sterns Sterns Simmons Simmons Simmons
at Sea. (9/12) vs. Hou. (9/18) vs. S.F. (9/25) at L.V. (10/2) vs. Ind. (10/6) at LAC (10/17) vs. NYJ (10/23) at Jac. (10/30) at Ten. (11/13)	D. Jones	D.J. Jones	D. Williams D. Williams D. Williams K. Williams (CB) D. Williams D. Williams D. Williams K. Williams K. Williams (CB)	Chubb	Gregory Gregory J. Harris (DL) Gregory Purcell (DL) Browning Browning Cooper Cooper	Griffith Griffith Griffith K. Williams (CB) Griffith Griffith Griffith	Singleton Singleton Jewell Jewell Singleton Singleton Jewell Jewell	Surtain II	Darby Darby Darby Darby Mathis Mathis Mathis	K. Jackson	Simmons Sterns K. Williams (CB) Sterns Sterns Simmons Simmons Simmons Simmons Singleton (ILB)
at Sea. (9/12) vs. Hou. (9/18) vs. S.F. (9/25) at L.V. (10/2) vs. Ind. (10/6) at LAC (10/17) vs. NYJ (10/23) at Jac. (10/30) at Ten. (11/13) vs. L.V. (11/20)	D. Jones	D.J. Jones	D. Williams D. Williams D. Williams K. Williams (CB) D. Williams D. Williams D. Williams C. Williams K. Williams (CB) D. Williams D. Williams	Chubb	Gregory Gregory J. Harris (DL) Gregory Purcell (DL) Browning Browning Cooper Cooper Browning	Griffith Griffith Griffith K. Williams (CB) Griffith Griffith Griffith Griffith Griffith Singleton	Singleton Singleton Jewell Jewell Singleton Singleton Jewell Jewell Jewell	Surtain II	Darby Darby Darby Darby Mathis Mathis Mathis Mathis	K. Jackson	Simmons Sterns K. Williams (CB) Sterns Sterns Simmons Simmons Simmons Singleton (ILB) Simmons
at Sea. (9/12) vs. Hou. (9/18) vs. S.F. (9/25) at L.V. (10/2) vs. Ind. (10/6) at LAC (10/17) vs. NYJ (10/23) at Jac. (10/30) at Ten. (11/13) vs. L.V. (11/20) at Car. (11/27)	D. Jones	D.J. Jones	D. Williams D. Williams D. Williams K. Williams (CB) D. Williams D. Williams D. Williams C. Williams D. Williams C. Williams D. Williams D. Williams D. Williams	Chubb Choper Cooper	Gregory Gregory J. Harris (DL) Gregory Purcell (DL) Browning Browning Cooper Cooper Browning Browning	Griffith Griffith Griffith K. Williams (CB) Griffith Griffith Griffith Griffith Sriffith Singleton	Singleton Singleton Jewell Jewell Singleton Singleton Jewell Jewell Jewell Jewell	Surtain II	Darby Darby Darby Darby Mathis Mathis Mathis Mathis Mathis	K. Jackson	Simmons Sterns K. Williams (CB) Sterns Sterns Simmons Simmons Simmons Singleton (ILB) Simmons
at Sea. (9/12) vs. Hou. (9/18) vs. S.F. (9/25) at L.V. (10/2) vs. Ind. (10/6) at LAC (10/17) vs. NYJ (10/23) at Jac. (10/30) at Ten. (11/13) vs. L.V. (11/20) at Car. (11/27) at Bal. (12/4)	D. Jones	D.J. Jones	D. Williams D. Williams D. Williams K. Williams (CB) D. Williams D. Williams D. Williams K. Williams K. Williams C. Williams D. Williams D. Williams D. Williams D. Williams	Chubb Chubc Chubb Chubc Chubc Cooper Cooper	Gregory Gregory J. Harris (DL) Gregory Purcell (DL) Browning Browning Cooper Cooper Browning Browning Browning	Griffith Griffith Griffith K. Williams (CB) Griffith Griffith Griffith Griffith Griffith Singleton Singleton	Singleton Singleton Jewell Jewell Singleton Singleton Jewell Jewell Jewell Jewell Jewell	Surtain II	Darby Darby Darby Darby Mathis Mathis Mathis Mathis Mathis Mathis	K. Jackson	Simmons Sterns K. Williams (CB) Sterns Sterns Simmons Simmons Simmons Singleton (ILB) Simmons Simmons Simmons
at Sea. (9/12) vs. Hou. (9/18) vs. S.F. (9/25) at L.V. (10/2) vs. Ind. (10/6) at LAC (10/17) vs. NYJ (10/23) at Jac. (10/30) at Ten. (11/13) vs. L.V. (11/20) at Car. (11/27) at Bal. (12/4) vs. K.C. (12/11)	D. Jones	D.J. Jones	D. Williams D. Williams D. Williams K. Williams (CB) D. Williams D. Williams D. Williams CD. Williams	Chubb M.Purcell (DL) Cooper Cooper Cooper K. Williams (CB)	Gregory Gregory J. Harris (DL) Gregory Purcell (DL) Browning Browning Cooper Cooper Browning Browning Browning Browning	Griffith Griffith Griffith K. Williams (CB) Griffith Griffith Griffith Griffith Singleton Singleton Singleton	Singleton Singleton Jewell Jewell Singleton Singleton Jewell Jewell Jewell Jewell Jewell Jewell Jewell	Surtain II	Darby Darby Darby Darby Mathis Mathis Mathis Mathis Mathis Mathis Mathis Mathis	K. Jackson	Simmons Sterns K. Williams (CB) Sterns Sterns Simmons Simmons Simmons Singleton (ILB) Simmons Simmons Simmons Simmons
at Sea. (9/12) vs. Hou. (9/18) vs. S.F. (9/25) at L.V. (10/2) vs. Ind. (10/6) at LAC (10/17) vs. NYJ (10/23) at Jac. (10/30) at Ten. (11/13) vs. L.V. (11/20) at Car. (11/27) at Bal. (12/4) vs. K.C. (12/11) vs. Ari. (12/18)	D. Jones C. Jones D. Jones D. Jones C. Jones D. Jones D. Jones D. Jones C. Jones D. Jones D. Jones C. K. Williams (CB)	D.J. Jones	D. Williams D. Williams D. Williams K. Williams (CB) D. Williams D. Williams D. Williams C. Williams D. Williams	Chubb M.Purcell (DL) Cooper Cooper Cooper K. Williams (CB) Couper	Gregory Gregory J. Harris (DL) Gregory Purcell (DL) Browning Browning Cooper Cooper Browning Browning Browning Browning Browning Browning	Griffith Griffith Griffith K. Williams (CB) Griffith Griffith Griffith Griffith Singleton Singleton Singleton Singleton Singleton	Singleton Singleton Jewell Jewell Singleton Singleton Jewell Jewell Jewell Jewell Jewell Jewell Jewell Jewell	Surtain II	Darby Darby Darby Darby Darby Mathis	K. Jackson	Simmons Sterns K. Williams (CB) Sterns Sterns Simmons Simmons Simmons Singleton (ILB) Simmons Simmons Simmons Simmons Simmons

DENVER BRONCOS 2022 PLAY COUNTS												
					Quarte	rbacks						
Name Russell Wilson	Pos QB	G 14	GS 14	OffPI 896	OffPI/G 64.0	OffPI% 97.1	DefPI 0	DefPI/G 0.0	DefPI% 0.0	SpTmPl 0	SpTmPI/G 0.0	SpTmPI% 0.0
Brett Rypien	QB QB	4	2	175	43.8	61.0	0	0.0	0.0	0	0.0	0.0
	_	_			Running							
Name Latavius Murray	Pos RB	G 11	GS 6	OffPI 382	OffPI/G 34.7	OffPI% 52.1	DefPI 0	DefPI/G 0.0	DefPl% 0.0	SpTmPl 0	SpTmPI/G 0.0	SpTmPl% 0.0
Melvin Gordon III	RB	10	6	284	28.4	41.8	0	0.0	0.0	0	0.0	0.0
Javonte Williams	RB	4	4	142	35.5	53.6	0	0.0	0.0	0	0.0	0.0
Mike Boone Chase Edmonds	RB RB	9 4	0 1	126 87	14.0 21.8	21.0 31.0	0	0.0 0.0	0.0 0.0	77 0	8.6 0.0	30.6 0.0
Marlon Mack	RB	6	0	64	10.7	16.4	0	0.0	0.0	1	0.2	0.6
Devine Ozigbo	RB	4	0	11	2.8 Recei	4.2 ivers	0	0.0	0.0	47	11.8	40.9
Name	Pos	G	GS	OffPI	OffPI/G	OffPI%	DefPl	DefPI/G	DefPl%	SpTmPl	SpTmPI/G	SpTmPl%
Courtland Sutton Jerry Jeudy	WR WR	14 14	14 13	821 650	58.6 46.4	88.3 68.6	0	0.0 0.0	0.0 0.0	0	0.0	0.0
Greg Dulcich	TE	10	6	497	49.7	75.0	0	0.0	0.0	0	0.0	0.0
Kendall Hinton	WR	12	5	461	38.4	57.9	0	0.0	0.0	40	3.3	11.6
Eric Tomlinson Eric Saubert	TE TE	16 16	11 5	382 373	23.9 23.3	35.7 34.8	0	0.0 0.0	0.0 0.0	57 313	3.6 19.6	12.7 69.7
KJ Hamler	WR	7	0	224	32.0	48.3	0	0.0	0.0	0	0.0	0.0
Brandon Johnson	WR	6	1	197	32.8	50.8	0	0.0	0.0	7	1.2	4.0
Andrew Beck Albert Okwuegbunam	FB/TE TE	12 7	4 1	175 161	14.6 23.0	21.8 33.5	0	0.0 0.0	0.0 0.0	235 0	19.6 0.0	70.6 0.0
Freddie Swain	WR	2	1	88	44.0	64.7	0	0.0	0.0	0	0.0	0.0
Montrell Washington	WR	15	1	78	5.2	7.8	0	0.0	0.0	198	14.1	50.3
Tyrie Cleveland Jalen Virgil	WR WR	6 8	0 1	76 72	12.7 9.0	17.8 13.5	0	0.0 0.0	0.0 0.0	104 89	17.3 11.1	63.8 38.9
Jaien viigii	VVIC	8	_	72	Offensive		0	0.0	0.0	83	11.1	36.5
Name	Pos	G	GS	OffPI	OffPI/G	OffPI%	DefPl	DefPI/G	DefPl%	SpTmPl	SpTmPI/G	SpTmPl%
Dalton Risner Cam Fleming	G T	15 14	15 14	967 911	64.5 65.1	96.8 98.0	0	0.0 0.0	0.0 0.0	27 53	1.8 3.8	6.5 13.5
Graham Glasgow	G	16	12	864	54.0	80.7	0	0.0	0.0	33	2.1	7.3
Quinn Meinerz	G	12	12	687	57.3	86.0	0	0.0	0.0	28	2.3	8.4
Lloyd Cushenberry III Calvin Anderson	C T	8 14	8 7	502 439	62.8 31.4	93.7 47.0	0	0.0 0.0	0.0 0.0	0 52	0.0 3.7	0.0 13.2
Billy Turner	OL	7	6	418	59.7	86.4	0	0.0	0.0	0	0.0	0.0
Garett Bolles	T	5	5	325	65.0	96.2	0	0.0	0.0	19	3.8	14.0
Quinn Bailey Luke Wattenberg	T C	7 7	0 1	97 90	13.9 12.9	20.8 18.6	0	0.0 0.0	0.0 0.0	24 18	3.4 2.6	11.9 9.4
Tom Compton	OL	1	0	30	30.0	43.5	0	0.0	0.0	0	0.0	0.0
Netane Muti	G	1	0	28	28.0	38.9	0	0.0	0.0	0	0.0	0.0
Christian DiLauro	Т	2	0	0	0.0 Defensive	0.0	0	0.0	0.0	6	3.0	10.9
Name	Pos	G	GS	OffPI	OffPI/G	OffPI%	DefPl	DefPI/G	DefPI%	SpTmPl	SpTmPI/G	SpTmPl%
Dre'Mont Jones	DE	13	13	0	0.0	0.0	716	55.1	80.8	9	0.7	2.5
DeShawn Williams D.J. Jones	DL DT	16 15	14 15	0	0.0 0.0	0.0 0.0	564 560	35.3 37.3	52.4 55.1	72 31	4.5 2.1	16.0 7.4
Mike Purcell	DL	16	3	1	0.1	0.1	491	30.7	45.6	127	7.9	28.3
Matt Henningsen	DE	16	0	0	0.0	0.0	212	13.3	19.7	173	10.8	38.5
Jonathan Harris Eyioma Uwazurike	DL DT	7 7	3 0	0	0.0 0.0	0.0 0.0	172 135	24.6 19.3	38.9 29.0	10 30	1.4 4.3	5.0 15.2
Elijah Garcia	DL	1	0	0	0.0	0.0	7	7.0	11.7	0	0.0	0.0
Name	Pos	G	GS	OffPI	Lineba	ockers OffPl%	DefPl	D-fpl/C	DefPI%	SpTmPl	CTDI /C	SpTmPl%
Name Josey Jewell	ILB	12	12	0	OffPI/G 0.0	0.0	758	DefPI/G 63.2	94.0	3p1mP1 7	SpTmPI/G 0.6	2.0
Alex Singleton	ILB	16	11	0	0.0	0.0	704	44.0	65.4	189	11.8	42.1
Baron Browning Bradley Chubb	OLB OLB	13 8	8 8	0	0.0 0.0	0.0 0.0	530 409	40.8 51.1	60.1 74.1	30 38	2.3 4.8	8.2 17.3
Jonathon Cooper	OLB	13	8	0	0.0	0.0	400	30.8	46.2	252	19.4	70.4
Jonas Griffith	ILB	9	8	0	0.0	0.0	336	37.3	54.7	141	15.7	56.6
Nik Bonitto Randy Gregory	OLB OLB	14 6	1 3	0	0.0 0.0	0.0 0.0	330 189	23.6 31.5	34.4 49.9	59 13	4.2 2.2	14.6 8.2
Jake Martin	OLB	5	0	0	0.0	0.0	108	21.6	32.3	93	18.6	63.7
Jonathan Kongbo	OLB	3	0	0	0.0	0.0	60	20.0	28.4	33	11.0	38.4
Wyatt Ray Aaron Patrick	OLB OLB	2 5	0	0	0.0 0.0	0.0 0.0	23 2	11.5 0.4	18.4 0.6	41 102	20.5 20.4	74.5 75.6
Justin Strnad	ILB	16	0	0	0.0	0.0	0	0.0	0.0	379	23.7	84.4
Harvey Langi	ILB	3	0	0	0.0	0.0	0	0.0	0.0	72	24.0	82.8
Dakota Allen Ray Wilborn	ILB LB	2 1	0	0	0.0 0.0	0.0 0.0	0	0.0 0.0	0.0 0.0	31 14	15.5 14.0	53.4 48.3
,					Defensiv	e Backs						
Name Kareem Jackson	Pos S	G 16	GS 16	OffPI 0	OffPI/G 0.0	OffPI% 0.0	DefPI 1,071	DefPI/G 66.9	DefPl% 99.5	SpTmPl 0	SpTmPI/G 0.0	SpTmPl% 0.0
Pat Surtain II	CB	16	16	0	0.0	0.0	1,071	64.9	96.5	11	0.0	2.4
Damarri Mathis	CB	16	11	0	0.0	0.0	795	49.7	73.9	66	4.1	14.7
Justin Simmons	S	11	11	0	0.0	0.0	741	67.4	100.0	7	0.6	2.3
K'Waun Williams Ronald Darby	CB CB	13 5	7 5	0 0	0.0 0.0	0.0 0.0	590 281	45.4 56.2	67.7 85.7	11 4	0.8 0.8	3.0 2.9
Caden Sterns	S	5	3	0	0.0	0.0	275	55.0	83.8	14	2.8	10.3
Essang Bassey P.J. Locke	CB S	13 15	0	0	0.0 0.0	0.0	178 111	13.7 7.4	20.0 11.1	239 315	18.4 21.0	63.6 75.4
Lamar Jackson	CB	2	0	0	0.0	0.0	41	20.5	32.8	10	4.0	18.2
Darius Phillips	СВ	9	0	0	0.0	0.0	6	0.7	1.0	119	13.2	48.8
Michael Ojemudia	CB	4	0	0	0.0	0.0	2	0.5	0.7	23	5.8	20.4
Delarrin Turner-Yell Anthony Harris	S S	13 3	0	0 0	0.0 0.0	0.0 0.0	0	0.0 0.0	0.0 0.0	229 43	17.6 14.3	61.6 47.8
Faion Hicks	СВ	2	0	0	0.0	0.0	0	0.0	0.0	30	15.0	53.6
Name	Pos	G	GS	OffPI	Special OffPI/G	Teams OffPI%	DefPl	DefPI/G	DefPl%	SpTmPl	SpTmPI/G	SpTmPl%
Corlis Waitman	P	16	0	0	0.0	0.0	0	0.0	0.0	3 р 1 т Р1	9.3	33.2
Brandon McManus	K	16	0	0	0.0	0.0	0	0.0	0.0	125	7.8	27.8
Jacob Bobenmoyer	LS	12	0	0	0.0	0.0	0	0.0	0.0	109	9.1	32.4
Mitchell Fraboni	LS	4	0	0	0.0	0.0	0	0.0	0.0	40	10.0	35.4

				BRON	COS 202	2 SEAS	ON GAM	E-BY-GA	ME STA	TISTICS								
First Downs	at Sea. (9/12)	vs. Hou. (9/18)	vs. S.F. (9/25)	at L.V. (10/2)	vs. Ind.(10/6)	at LAC (10/17)	vs. NYJ (10/23)	at Jac. (10/30)	at Ten. (11/13)	vs. L.V. (11/20)	at Car. (11/27)	at Bal. (12/4)	vs. K.C. (12/11)	vs. Ari. (12/18)	at LAR (12/25)	at K.G. (1/1)	vs. LAC (1/8)	TOTALS
Total	20 5	20	14	12	18	13	21 7	18 7	18	19 6	14	12	17	23 12	18	21		278
Rushing Passing Penalty	13	5 11 4	5 8 1	5 7 0	6 11 1	3 8 2	10	11 0	5 10 3	11	4 8 2	7	10		7 11 0	6 12 3		93 158 27
Third-Down Efficiency Converted	8	3	6	3	2	4	5	2	4	3	4	2	6		3	3		62
Attempts	15	12	19	11	15	14	16	11	17	12	14	12	17	11	10	12		218
Efficiency Fourth-Down Efficiency	53.3%	25.0%	31.6%	27.3%	13.3%	28.6%	31.3%	18.2%	23.5%	25.0%	28.6%	16.7%	35.3%	36.4%	30.0%	25.0%		28.4%
Converted Attempts	<u>0</u> 1	1 1	0	1 2	1 2	0	1 3	3	3	0	0 1	0	1 2	0	1 3	1 2		11 23
Efficiency Total Offense	0.0%	100.0%	0.0%	50.0%	50.0%	0.0%	33.3%	66.7%	66.7%	0.0%	0.0%	0.0%	50.0%	0.0%	33.3%	50.0%		47.8%
Net Yards Plays	433 64	350 65	261 70	299 48	375 71	258 55	324 75	331 61	313 73	320 62	246 57	272 52	320 69	324 67	323 61	307 66		5056 1016
Avg./play Rushing	6.8	5.4	3.7	6.2	5.3	4.7	4.3	5.4	4.3	5.2	4.3	5.2	4.6	4.8	5.3	4.7		5.0
Net Yards Attempts	103 20	149 31	101 33	85 20	125 28	98 23	105 28	101 28	65 25	94 28	121 19	88 28	106 19	168 34	104 20	117 24		1730 408
Avg./rush	5.2	4.8	3.1	4.3	4.5	4.3	3.8	3.6	2.6	3.4	6.4	3.1	5.6	4.9	5.2	4.9		4.2
TFL - yds. Passing	3-4	3-6	2-9	3-6	2-3	1-1	0-0	0-0	4-5	3-6	1-3	4-5	0-0	3-7	2-4	1-1		32-60
Net Yards Sacks	330	201 3	160 4	214 3	250 4	160 4	219 1	230	248 6	226 3	125 3	184 2	214 6		219 6	190 4		3326 61
Yds. Lost Gross Yds.	10 340	18 219	24 184	23 237	24 274	28 188	6 225	22 252	38 286	21 247	17 142	5 189	49 263	41 197	40 259	32 222		398 3724
Attempts Compl.	42 29	31 14	33 20	25 17	39 21	28 15	46 24	30 18	42 21	31 24	35 19	22 17	44 27	26 21	35 19	38 26		547 332
Pct. Int.	69.0% 0	45.2% 1	60.6%	68.0% 0	53.8%	53.6% 0	52.2% 1	60.0%	50.0%	77.4% 0	54.3% 0	77.3% 0	61.4% 2	80.8%	54.3% 4	68.4% 1		60.7% 14
Avg./play Kickoffs	7.5	5.9	4.3	7.6	5.8	5.0	4.7	7.0	5.2	6.6	3.3	7.7	4.3	4.7	5.3	4.5		5.6
No. In End Zone-TB	4 3-1	5 4-4	3 2-1	5 4-3	5 5-5	4 3-2	3-3	4 3-2	3 2-2	6 3-3	3 2-2	4 3-1	5 5-5	5 5-4	3 2-2	5 5-5		67 54-45
Punts																		
No. Yards	1 36	5 214	10 476	5 241	5 229	7 323	6 240	6 307	9 411	4 187	7 367	7 288	333	5 224	100	5 257		91 4233
Avg. Net Avg.	36.0 36.0	42.8 33.4	47.6 43.6	48.2 42.8	45.5 41.4	46.1 40.6	40.0 40.0	51.2 47.0	45.7 37.8	46.8 39.8	52.4 46.1	41.1 40.7	47.6 41.6	44.8 42.6	50.0 44.0	51.4 44.6		46.5 41.6
Had Blocked Kicks, Had Blocked	0	0	0	0	1	0	0	0	0	1	0	0	0	0	0	0		2
Field Goals-PATs Punt Returns	0-0	0-0	0-0	0-0	1-0	0-0	0-0	0-0	0-0	1-0	0-0	0-0	0-0	0-0	0-0	0-0		2-0
No. Yards	1 3	4 59	1 9	3 66	2 6	2	1 2	4 22	3 14	2 27	1 0	3 19	1 21	4 23	0	3 37		35 308
Avg. Kickoff Returns	3.0	14.8	9.0	22.0	3.0	0.0	2.0	5.5	4.7	13.5	0.0	6.3	21.0	5.8	0.0	12.3		8.8
No. Yards	3 51	17	1 14	0	1 20	1 26	0	2 35	2	3 41	3 69	3 32	1 29	19	1 29	1 20		24 420
Avg.	17.0	17.0	14.0	0.0	20.0	26.0	0.0	17.5	9.0	13.7	23.0	10.7	29.0	19.0	29.0	20.0		17.5
Interception Returns No.	0	0	1	0	2	1	0	2	0	0	0	2	3		0	1		15
Yards Avg.	0.0	0.0	1.0	0.0	25 12.5	-6.0	0.0	0.0	0.0	0.0	0.0	4.0	21 7.0	40 13.3	0.0	0.0		89 5.9
Penalties No.	12	13	5	7	7	10	4	12	8	5	4	4	6	4	6	3		110
Yds. Lost Fumbles	106	100	30	50	49	151	34	81	50	45	44	48	38	31	55	23		935
No. Lost	2	0	2	1	2	3	1 0	0	3	2	2	0	1	3	0	1		23 8
Touchdowns Total TDs	1	1	1	3	0	1	1	3	1	1	1	0	4		1	3		25
Rush Pass	0	0	1 0	1 2	0	0	1 0	2	0	1 0	0	0	0	2	0	2		10 15
Returns	0	0	0	0	0	0	0	0	0	0	0	0	0	0	0	0		0
Fumble Returns Interception Returns	0	0	0	0	0	0	0	0	0	0		0	0		0	0		0
Extra Points Made-Attempts	1-1	1-1	0-1	2-3	0-0	1-1	0-1	3-3	1-1	1-1	1-1	0-0	4-4	3-3	1-1	3-3		22-25
Kicking MdAtt. Rushing MdAtt.	1-1 0-0	1-1 0-0	0-0 0-0	2-3 0-0	0-0 0-0	1-1 0-0	0-1 0-0	3-3 0-0	1-1 0-0	1-1 0-0	1-1 0-0	0-0 0-0	4-4 0-0	3-3 0-0	0-0 1-1	3-3 0-0		21-23 1-1
Passing MdAtt. Field Goals	0-0	0-0	0-1	0-0	0-0	0-0	0-0	0-0	0-0	0-0	0-0	0-0	0-0	0-0	0-0	0-0		0-1
Made-Attempts Red Zone Efficiency	3-4	3-3	1-2	1-1	3-4	3-3	1-2	0-0	1-1	3-4	1-2	3-4	0-0	1-2	2-2	1-1		27-35
Scored-Attempts Efficiency	0-4	0-2	1-1 100.0%	2-3 67.0%	0-4	0-1	1-2	3-3 100.0%	0-0	1-2 50.0%	1-2 50.0%	0-0	3-3	3-3 100.0%	1-1	2-2 100.0%		18-33 54.5%
Goal-to-Go Efficiency																		
Scored-Attempts Efficiency	0.0%		1-1 100.0%		0-1			3-3 100.0%	0-0	1-1		0-0	2-2 100.0%		0-0	1-1		15-22 68.2%
Safeties Total Points	0 16	0 16	1 11	0 23	9	0 16	9	0-0 21	10	0 16	0 10	9	0 28	0 24	0 14	0 24		256
Time of Poss. Avg.	33:39	32:33	34:29	25:08	32:51	28:33	32:23	25:56	33:57	28:57	22:57	27:31	29:47	32:58	23:25	33:06		29:23

				OPI	PONENT	S 2022 S	SEASON	GAME-B	Y-GAME	STATIS	TICS							
	at Sea. (9/12)	vs. Hou. (9/18)	vs. S.F. (9/25)	at L.V. (10/2)	vs. Ind.(10/6)	at LAC (10/17)	vs. NYJ (10/23)	at Jac. (10/30)	at Ten. (11/13)	vs. L.V. (11/20)	at Car. (11/27)	at Bal. (12/4)	vs. K.C. (12/11)	vs. Ari. (12/18)	at LAR (12/25)	at K.C. (1/1)	vs. LAC (1/8)	TOTALS
First Downs Total	19	15	13	25	19	24	10	24	14	20	19	20	20	13	26	22		303
Rushing	3	7	3	14	4	7	4	12	2	8	10	9	5	4	11	3		106
Passing Penalty	9 7	6 2	9	11	14 1	10 7	5 1	6	<u>11</u> 1	10 2	9	3	15 0	8	14 1	18 1		163 34
Third-Down Efficiency	0	0		7	4	- 44	0		0	0	0	0	0	0	0	0		
Converted Attempts	6 11	13	10	7 14	16	11 22	14	11	6 16	3 11	12	13	6 12	12	10	9		68 206
Efficiency Fourth-Down Efficiency	54.5%	15.4%	10.0%	50.0%	25.0%	50.0%	21.4%	36.4%	37.5%	27.3%	16.7%	23.1%	50.0%	16.7%	60.0%	22.2%		33.0%
Converted	0	1	0	0	0	1	0	0	0	0	2	3	0	0	1	1		9
Attempts Efficiency	0.0%	33.3%	0.0%	0.0%	0.0%	33.3%	0.0%	0.0%	0.0%	0.0%	100.0%	100.0%	0.0%	0.0%	100.0%	100.0%		14 64.3%
Total Offense													0.076					
Net Yards Plays	253 49	234 59	267 52	385 74	306 73	297 83	260 53	305 65	307 60	407 62	349 65	285 69	431 67	240 59	388 64	374 58		5088 1012
Avg./play	5.2	4.0	5.1	5.2	4.2	3.6	4.9	4.7	5.1	6.6	5.4	4.1	6.4	4.1	6.1	6.4		5.0
Rushing Net Yards	76	80	88	212	106	73	155	191	63	109	185	103	89	73	158	46		1807
Attempts	19	18	19	38	26	24	24	32	23	24	46	28	23	20	36	16		416
Avg./rush TFL - yds.	4.0 0-0	4.4 2-6	4.6 1-1	5.6 4-11	4.1 3-4	3.0 3-3	6.5 0-0	6.0 2-3	2.7 1-3	4.5 2-2	4.0 2-4	3.7 1-1	3.9 0-0	3.7 0-0	4.4 1-2	2.9 0-0		4.3 22-40
Passing																		
Net Yards Sacks	177 2	154 3	179 4	173 2	200	224	105 3	114	244	298 1	164 0	182 4	342	167 3	230	328 0		3281 35
Yds. Lost	18	23	32	15	51	14	16	19	11	9	0	16	10	6	0	0		240
Gross Yds. Attempts	195 28	177 38	211 29	188 34	251 41	238 57	121 26	133 31	255 36	307 37	164 19	198 37	352 42	173 36	230 28	328 42		3521 561
Compl.	23	19	18	21	26	37	16	18	19	23	11	30	28	20	24	29		362
Pct. Int.	82.1% 0	50.0%	62.1%	61.8%	63.4%	64.9%	61.5%	58.1% 2	52.8% 0	62.2%	57.9% 0	81.1%	66.7%	55.6% 3	85.7% 0	69.0%		64.5% 15
Avg./play	5.9	3.8	5.4	4.8	4.3	3.8	3.6	3.5	6.6	7.8	8.6	4.4	7.8	4.3	8.2	7.8		5.7
Kickoffs No.	4	4	4	7	5	6	4	4	4	5	6	3	7	4	10	5		82
In End Zone-TB	3-1	3-3	3-3	6-6	5-4	5-5	4-4	3-2	2-2	3-2	4-3	0-0	7-6	3-3	9-9	5-4		65-57
Punts No.	2	5	7	4	7	4	8	6	8	4	5	6	3	6	0	5		80
Yards	101	268	362	215	310	176	438	287	432	187	255	303	199	299	0	263		4095
Avg. Net Avg.	50.5 49.0	53.6 41.8	51.7 44.7	53.8 37.3	44.3	44.0 44.0	54.8 47.0	47.8 40.8	54.0 47.3	46.8	51.0 51.0	50.5 47.3	66.3 52.7	49.8 46.0	0.0	52.6 45.2		51.2 44.8
Had Blocked	0	0	0	0	0	0	0	0	0	0	0	0	0	0	0	0		0
Kicks, Had Blocked Field Goals-PATs	0-0	0-0	0-0	0-0	0-0	0-0	0-0	0-0	0-0	0-0	0-0	0-0	0-0	0-0	0-0	1 1-0		1 1-0
Punt Returns	•					_	_											
No. Yards	0	7	5 40	7	13	39	0	<u>4</u> 25	<u>4</u> 51	28	5 44	1 3	22	2 11	1 12	2 14		41 316
Avg.	0.0	7.0	8.0	2.3	6.5	13.0	0.0	6.3	12.8	7.0	8.8	3.0	5.5	5.5	12.0	7.0		7.7
No.	3	1	2	2	0	2	0	2	1	3	0	3	0	1	1	0		21
Yards Avg.	77 25.7	22 22.0	23 11.5	49 24.5	0.0	45 22.5	0.0	51 25.5	17 17.0	69 23.0	0.0	62 20.7	0.0	23 23.0	7 7.0	0.0		445 21.2
Interception Returns	20.7	22.0	11.5	24.3	0.0	22.3	0.0	20.0	17.0	23.0	0.0	20.7	0.0	23.0	7.0	0.0		21.2
No. Yards	0	1 0	0	0	2 35	0	1 27	1 0	1 0	0	0	0	2 53	1	4 113	1 25		14 254
Avg.	0.0	0.0	0.0	0.0	17.5	0.0	27.0	0.0	0.0	0.0	0.0	0.0	26.5	1.0	28.3	25.0		0.0
Penalties No.	5	8	7	4	8	9	11	5	9	9	4	3	4	7	3	5		101
Yds. Lost	77	94	40	25	64	89	85	54	60	98	34	15	70	46	6	31		888
Fumbles No.	3	2	3	0	4	0	0	1	2	0	2	1	0	0	1	1		20
Lost	1	0	2	0	0	0	0	0	1	0	1	0	0	0	0	1		6
Touchdowns Total TDs	2	0	1	3	0	1	1	2	2	2	2	1	4	1	6	4		32
Rush	0	0	0	2	0	1	1	1	0	0	1	1	0	1	3	1		12
Pass Returns	0	0	0	0	0	0	0	0	0	<u>2</u>	1 0	0	<u>3</u>	0	0	3 0		17 0
Fumble Returns	0	0	0	1	0	0	0	0	0	0	0	0	0	0	0	0		1
Interception Returns Extra Points	0	0	0	0	0	0	0	0	0	0	0	0	1	0	1	0		2
Made-Attempts	2-2	0-0	1-1	2-3	0-0	1-1	1-1	2-2	2-2	1-1	2-2	1-1	4-4	0-1	6-6	3-4		28-31
Kicking MdAtt. Rushing MdAtt.	2-2 0-0	0-0 0-0	1-1 0-0	2-3 0-0	0-0	1-1 0-0	1-1 0-0	2-2 0-0	2-2 0-0	1-1 0-0	2-2 0-0	1-1 0-0	4-4 0-0	0-0 0-0	6-6 0-0	3-3 0-1		28-29 0-1
Passing MdAtt.	0-0	0-0	0-0	0-0	0-0	0-0	0-0	0-0	0-0	0-0	0-0	0-0	0-0	0-1	0-0	0-0		0-1
Field Goals Made-Attempts	1-1	3-3	1-1	4-4	4-4	4-4	3-3	1-1	1-1	3-4	3-3	1-1	2-2	3-3	3-3	0-1		37-39
Red Zone Efficiency																		
Scored-Attempts Efficiency	0.0%	0-1	1-1 100.0%	2-5 40.0%	0-2	1-4 25.0%	0-1	1-3 33.0%	1-2 50.0%	0-1	2-4 50.0%	1-2 50.0%	2-3 66.7%	1-1 100.0%	5-6 83.3%	4-5 80.0%		21-43 48.8%
Goal-to-Go Efficiency																		
Scored-Attempts Efficiency	0.0%	0-1	1-1 100.0%	1-2 50.0%	0-0	0-0	0-0	1-2 50.0%	1-1 100.0%	0-1	2-3 66.7%	1-1 100.0%	2-2 100.0%	1-1	4-4 100.0%	3-4 75.0%		17-23 73.9%
Safeties	0	0	0	0	0	0	0	0	0	0	0	0	0	0	0	0		0
Total Points Time of Poss. Avg.	17 26:21	9 27:27	10 25:31	32 34:52	12 34:36	19 38:49	16 27:37	17 34:04	17 26:03	22 32:39	23 37:03	10 32:29	34 30:13	15 27:02	51 36:35	27 26:54		331 30:37
y.	_01		_3.01		200	230		2 1	_2.00	00	200			2	2 3.00	_5.0 .		

DENVER BRONCOS 2022 TIME SPENT IN LEAD CHART

		LE	ED	тп	ED	ВЕН	IND
GAME	W/L	TIME	PCT	TIME	PCT	TIME	PCT
at Sea. (9/12)	L, 16-17	0:00:00	0.0%	6:44:00	11.2%	53:16:00	88.8%
vs. Hou. (9/18)	W, 16-9	15:48:00	26.3%	26:16:00	43.8%	17:56:00	29.9%
vs. S.F. (9/25)	W, 11-10	4:10:00	6.9%	7:04:00	11.8%	48:46:00	81.3%
at L.V. (10/2)	L, 23-32	5:59:00	10.0%	11:20:00	18.9%	42:41:00	71.1%
vs. Ind. (10/6)	L, 9-12	48:51:00	72.4%	15:19:00	22.7%	3:17:00	4.9%
at LAC (10/17)	L, 16-19	31:42:00	47.1%	35:35:00	52.9%	0:00:00	0.0%
vs. NYJ (10/23)	L, 9-16	3:37:00	6.0%	7:26:00	12.4%	48:57:00	81.6%
at Jac. (10/30)	W, 21-17	17:56:00	29.9%	7:20:00	12.2%	34:44:00	57.9%
at Ten. (11/13)	L, 10-17	18:07:00	30.2%	21:39:00	36.1%	20:14:00	33.7%
vs. L.V. (11/20)	L, 16-22	36:49:00	59.8%	24:47:00	40.2%	0:00:00	0.0%
at Car. (11/27)	L, 10-23	0:00:00	0.0%	14:30:00	24.2%	45:30:00	75.8%
at Bal. (12/4)	L, 9-10	48:17:00	80.5%	11:15:00	18.8%	0:28:00	0.8%
vs. K.C. (12/11)	L, 28-34	0:00:00	0.0%	4:04:00	6.8%	55:56:00	93.2%
vs. Ari. (12/18)	W, 24-15	35:50:00	59.7%	15:08:00	25.2%	9:02:00	15.1%
at LAR (12/25)	L, 14-51	0:00:00	0.0%	6:34:00	10.9%	53:26:00	89.1%
at K.C. (1/1)	I, 24-27	10:28:00	0.0%	7:25:00	12.4%	42:07:00	70.2%
vs. LAC (1/8)							
	TOTAL	277:34:00	28.4%	222:26:00	22 00/	476:20:00	40 0 0/
	AVERAGE	17:20:53	20.4 70	13:54:08	22.8%	29:46:15	48.8%

BRONCOS 2022 TD DRIVE ANALYSIS											
	TD	TD Drive									
Yards	Length	Length	Possession Time	TDs	Plays	TDs					
1-9 yards	14	1	00:00-00:59	3	1	1					
10-19 yards	4	1	01:00-01:59	4	2	1					
20-29 yards	3	-	02:00-02:59	5	3	1					
30-39 yards	1	1	03:00-03:59	5	4	2					
40-49 yards	-	1	04:00-04:59	3	5	2					
50-59 yards	-	1	05:00-05:59	2	6	5					
60-69 yards	3	3	06:00-06:59	3	7	4					
70-79 yards	-	10	07:00-07:59	-	8	1					
80-89 yards	-	5	08:00-08:59	-	9	1					
90-99 yards	-	2	09:00-09:59	-	10	-					
			10:00-10:59	-	11	1					
			11:00-11:59	-	12	4					
			12:00-12:59	-	13	1					
			13:00-13:59	-	14	1					
			14:00-14:59	-	15	-					
			15:00 +	-	16+	-					
TOTAL	25	25		25		25					

2022 SC	ORING	DRI	VE LEN	GTH
BRO	NCOS		OPPO	NENT
TD	FG		TD	FG
-	-		-	-
1	3		-	3
1	1		2	2
-	-		-	3
1	4		2	5
1	8		1	3
1	4		-	11
3	2		4	8
10	5		16	2
5	-		2	-
2	-		2	-
25	27		29	37
		•		
	BROI TD - 1 1 - 1 1 1 1 3 10 5	BRONCOS TD FG 1 3 1 1 1 4 1 8 1 4 3 2 10 5 5 - 2 -	BRONCOS TD FG 1 3 1 1 1 4 1 8 1 4 3 2 10 5 5 - 2 -	TD FG TD - - - 1 3 - 1 1 2 - - - 1 4 2 1 8 1 1 4 - 3 2 4 10 5 16 5 - 2 2 - 2

2022 LONGEST/SHORTEST SCORING DRIVES

MOST PLAYS		
Broncos:	15	(at Sea., Sept. 12, FG, 72 yds., 6:37)
Opponent:	16	(at Bal., Dec. 4, TD, 91 yds., 4:34)
FEWEST PLAYS		
Broncos:	1	(at K.C., Jan. 1, TD, 16 yds., 0:05)
Opponent:	2	(at LAR., Dec. 25, TD, 11 yds., 0:27)
MOST YARDS		
Broncos:	98	(at Jac., Oct. 30, TD, 9 plays, 4:22)
Opponent:	91	(at Bal, Dec. 3, TD, 16 plays, 4:34)
FEWEST YARDS		
Broncos:	0	(twice, last: at LAC, Oct. 17, FG, 4 plays, 2:07)
Opponent:	6	(at LAR, Dec. 25, FG, 4 plays, 2:14)
MOST TIME		
Broncos:	6:46	(at K.C., Jan. 1, FG, 14 plays, 49 yds.)
Opponent:	9:08	(at LAR, Dec. 25, FG, 15 plays, 68 yds.)
LEAST TIME		
Broncos:	0:05	(at K.C., Jan. 1, TD, 1 play, 16 yds.)
Opponent:	0:27	(at LAR, Dec. 25, TD, 2 plays, 11 yds.)

20	22 G/	AME-	OPENII	NG DR	IVES	
		BRONC	os	(OPPONEN	IT
	Pts.	FD	Yds.	Pts.	FD	Yds.
at Sea. (9/12)	3	3	77	7	2	70
vs. Hou. (9/18)	0	2	44	0	0	8
vs. S.F. (9/25)	0	0	3	0	1	16
at L.V. (10/2)	0	1	10	3	3	60
vs. Ind. (10/6)	3	3	49	0	0	8
at LAC (10/17)	3	2	46	0	2	36
vs. NYJ (10/23)	0	1	26	0	0	0
at Jac. (10/30)	0	0	-3	0	1	14
at Ten. (11/13)	0	1	35	0	0	7
vs. L.V. (11/20)	7	5	92	0	2	36
at Car. (11/27)	0	0	-1	0	1	19
at Bal. (12/4)	3	3	49	0	0	5
vs. K.C. (12/11)	0	3	32	3	3	58
vs. Ari. (12/18)	3	3	41	0	0	4
at LAR (12/25)	0	0	1	3	3	38
at K.C. (1/1)	0	0	5	7	5	65
vs. LAC (1/8)	-	-	-	-	-	-
TOTAL	22	27	506	23	23	444

2022	ZZNU	HAL	r-UPEI	NING L	JKIVE	8
		BRONC	os		OPPONEN	IT
	Pts.	FD	Yds.	Pts.	FD	Yds.
at Sea. (9/12)	0	3	78	0	3	37
vs. Hou. (9/18)	0	0	-6	3	4	39
vs. S.F. (9/25)	0	0	-4	0	1	7
at L.V. (10/2)	0	1	12	0	1	6
vs. Ind. (10/6)	0	1	11	3	2	34
at LAC (10/17)	0	0	8	3	4	60
vs. NYJ (10/23)	0	1	23	0	1	32
at Jac. (10/30)	7	5	98	0	2	29
at Ten. (11/13)	0	0	5	0	0	4
vs. L.V. (11/20)	0	0	-1	3	1	20
at Car. (11/27)	0	0	8	7	5	72
at Bal. (12/4)	0	2	19	0	1	17
vs. K.C. (12/11)	7	2	75	0	0	-1
vs. Ari. (12/18)	7	5	80	3	3	38
at LAR (12/25)	0	2	37	3	5	68
at K.C. (1/1)	0	1	19	0	0	2
vs. LAC (1/8)	-	-	-	-	-	-
TOTAL	21	23	462	25	33	464

		BR	ONCOS	2022	GAME	-BY-GAME SCORING DRIVES	
Opponent	Plays	Yards	Time	Res.	Qtr	Scoring Play	Quarterback
at Sea. (9/12)	9	77	4:31	FG	1	McManus 30 yd. Field Goal	Wilson
	3	75	1:46	TD	2	Jeudy 67 yd. pass from Wilson	Wilson
	9	57	2:24	FG	2	McManus 40 yd. Field Goal	Wilson
	15	72	6:37	FG	4	McManus 26 yd. Field Goal	Wilson
vs. Hou (9/18)	8	63	2:18	FG	1	McManus 20 yd. Field Goal	Wilson
	9	70	3:44	FG	2	McManus 24 yd. Field Goal	Wilson
	6	62	3:56	TD	4	Saubert 22 yd. pass from Wilson	Wilson
	12	54	6:12	FG	4	McManus 50 yd. Field Goal	Wilson
vs. S.F. (9/25)	8	57	3:11	FG	2	McManus 55 yd. Field Goal	Wilson
-+1.1/ (40/2)	12	80	6:04	TD	4	Gordon 1 yd. run	Wilson
at L.V. (10/2)	4	34	2:09	TD	1	Sutton 5 yd. pass from Wilson	Wilson
	7 5	39 75	3:43	FG	2	McManus 28 yd. Field Goal	Wilson Wilson
	5 6	75 75	1:51 2:34	TD TD	4	Jeudy 20 yd. pass from Wilson Wilson 3 yd. run	Wilson
vs. Ind. (10/6)	10	49	4:09	FG	1	McManus 33 yd. Field Goal	Wilson
vs. IIIu. (10/6)	10	49	4:14	FG	2	McManus 44 yd. Field Goal	Wilson
	4	0	0:19	FG	3	McManus 45 yd. Field Goal	Wilson
at LAC (10/17)	8	46	5:11	FG	1	McManus 51 yd. Field Goal	Wilson
ut 15 to (10/17)	7	84	3:41	TD	1	Dulcich 39 yd. pass from Wilson	Wilson
	, 7	66	0:53	FG	2	McManus 27 yd. Field Goal	Wilson
	4	0	2:07	FG	4	McManus 48 yd. Field Goal	Wilson
vs. NYJ (10/23)	13	75	6:01	TD	1	L.Murray 2 yd. run	Rypien
(25, 25,	11	73	6:05	FG	2	McManus 44 yd. Field Goal	Rypien
at Jac. (10/30)	11	75	5:59	TD	2	Jeudy 6 yd. pass from Wilson	Wilson
, , ,	9	98	4:22	TD	3	Gordon 1 yd. run	Wilson
	7	80	2:11	TD	4	Murray 2 yd. run	Wilson
at Ten. (11/13)	6	80	3:00	TD	2	Virgil 66 yd. pass from Wilson	Wilson
	9	41	3:55	FG	2	McManus 39 yd. Field Goal	Wilson
vs. L.V. (11/20)	7	92	3:30	TD	1	Murray 1 yd. run	Wilson
	8	34	3:07	FG	2	McManus 48 yd. Field Goal	Wilson
	9	38	4:39	FG	4	McManus 52 yd. Field Goal	Wilson
	8	52	3:36	FG	4	McManus 48 yd. Field Goal	Wilson
at Car. (11/27)	5	18	2:35	FG	2	McManus 27 yd. Field Goal	Wilson
	14	77	5:40	TD	4	Johnson 1 yd. pass from Wilson	Wilson
at Bal. (12/4)	11	49	5:57	FG	1	McManus 52 yd. Field Goal	Wilson
	8	70	2:18	FG	2	McManus 41 yd. Field Goal	Wilson
	4	8	2:01	FG	3	McManus 50 yd. Field Goal	Wilson
vs. K.C. (12/11)	4	42	1:18	TD	2	Jeudy 18 yd. pass from Wilson	Wilson
	7	60	0:57	TD	2	Jeudy 5 yd. pass from Wilson	Wilson
	5	75	1:57	TD	3	Mack 66 yd. pass from Wilson	Wilson
	12	75	4:49	TD	4	Jeudy 7 yd. pass from Rypien	Wilson/Rypien
vs. Ari. (12/18)	10	41	4:33	FG 	1	McManus 52 yd. Field Goal	Rypien
	7	80	2:57	TD	3	Mack 3 yd. run	Rypien
	6	56	2:55	TD	4	Murray 10 yd. run	Rypien
	2	5	0:41	TD	4	Tomlinson 3 yd. pass from Rypien	Rypien
at LAR (12/25)	8	39	4:06	FG	1	McManus 54 yd. Field Goal	Wilson
	7	44	1:06	FG	2	McManus 49 yd. Field Goal	Wilson
at V C (1/1)	12	75	4:01	TD	4	Dulcich 11 yd. pass from Wilson	Wilson
at K.C. (1/1)	14 1	49 16	6:46 0:05	FG TD	2 2	McManus 49 yd. Field Goal Wilson 16 yd. run	Wilson Wilson
	6	63	3:48	TD	3	Okwuegbunam 25 yd. pass from Wilson	Wilson
	12	63 75	3:48 6:22	TD	3 4	Wilson 4 yd. run	Wilson
vs. LAC (1/8)	-	-	-	- -	-	vviison + yu. run	Notitive
, , ,				ı			
AVERAGE	8.0	56.3	3:30				
TD AVG.	7.4	64.4	3:18				
FG AVG.	8.6	46.1	3:42				

Category	Player	AFC Rank	AFC Leader	NFL Rank	NFL Leader
coring	Brandon McManus - 102	13th	Justin Tucker, Bal 132	T-22nd	Brett Maher, Dal 137
tushing Yards	Latavius Murray - 657	16th	Josh Jacobs, L.V 1,608	40th	Josh Jacobs, L.V 1,608
assing Yards	Russell Wilson - 2,805	8th	Patrick Mahomes, K.C 5,048	14th	Patrick Mahomes, K.C 5,048
asser Rating	Russell Wilson - 85.0	13th	Tua Tagovailoa, Mia 105.5	28th	Tua Tagovailoa, Mia 105.5
eceiving Yards	Jerry Jeudy - 818	16th	Tyreek Hill, Mia 1,687	30th	Justin Jefferson, Min 1,771
eceptions	Jerry Jeudy - 62	22nd	Tyreek Hill, Mia 117	T-44th	Justin Jefferson, Min 124
ross Punting Avg	Corliss Waitman - 46.5	9th	Ryan Stonehouse, Ten 53.0	19th	Ryan Stonehouse, Ten 53.0
et Punting Avg	Corliss Waitman - 41.6	7th	Tommy Townsend, K.C 45.5	14th	Tommy Townsend, K.C 45.5
nterceptions	Justin Simmons - 6	T-1st	Simmons, Den./Fitzpatrick, Pit 6	T-1st	Four Players - 6
acks	Dre'Mont Jones - 6.5	T-22nd	Matthew Judon, N.E 15.5	T-47th	Nick Bosa, S.F 17.5
ickoff Ret. Avg	Montrell Washington - 18.9	18th	Dallis Flowers, Ind 33.0	39th	Dallis Flowers, Ind 33.0
Punt Ret. Avg	Montrell Washington - 8.5	12th	Marcus Jones, N.E 13.0	20th	Avery Williams, Atl 16.2

HOW THE BRONCOS RANK IN THE AFC AND NFL — 2022 SEASON Offense Total **AFC Rank AFC** Leader **NFL Rank NFL** Leader Points Per Game Kansas City - 29.1 Kansas City - 29.1 16.0 16th 32nd Kansas City - 417.7 Total Yards Per Game 316.0 12th Kansas City - 417.7 24th Yards Per Play 5.0 13th Kansas City - 6.4 26th Kansas City - 6.4 Rushing Yards Per Game 108.1 9th Baltimore - 163.1 22nd Chicago - 181.0 Net Passing Yds. Per Game 207.9 9th Kansas City - 305.1 19th Kansas City - 305.1 Interceptions Thrown (fewest) 14 T-10th Jacksonville - 9 T-20th N.Y. Giants - 6 First Downs Per Game 17.4 Kansas City - 24.2 Kansas City - 24.2 13th 27th Third-Down Efficiency 28.4% Buffalo - 49.7% 32nd Buffalo - 49.7% 16th Fourth-Down Efficiency 47.8% 10th Kansas City - 75.0% 18th L.A. Rams - 77.8% Philadelphia - 72.2% Red-Zone Efficiency 54.6% 7th Kansas City - 68.7% 16th Kickoff Ret. Avg. 17.5 16th 32nd Indianapolis - 28.4 Indianapolis - 28.4 Punt Ret. Avg. 8.8 9th LAC - 11.2 18th Atlanta - 16.2 **AFC Rank AFC** Leader Defense **NFL Rank NFL** Leader Total Points Per Game Buffalo - 17.5 10th San Francisco - 16.5 20.7 6th Total Yards Per Game 318.0 3rd N.Y. Jets - 311.6 6th Philadelphia - 302.6 Philadelphia - 4.8 Yards Per Play 5.0 3rd N.Y. Jets - 4.9 5th Rushing Yards Per Game 112.9 10th Tennessee - 80.5 12th San Francisco - 78.8 Net Passing Yds. Per Game 205.1 5th N.Y. Jets - 192.5 11th Philadelphia - 181.3 Interceptions (most) T-3rd Pittsburgh/New England - 18 Pittsburgh/New England - 18 15 T-6th First Downs Per Game N.J. Jets - 18.3 Washington - 17.3 18.9 6th 10th Third-Down Efficiency 33.0% 1st Denver - 33.0% 2nd Washington - 32.8% Jacksonville - 28.6% Fourth-Down Efficiency Jacksonville - 28.6% 64.3% 14th 29th Red-Zone Efficiency 48.8% 3rd Buffalo - 44.4% T-4th Buffalo - 44.4%

9th

6th

Houston - 18.6

L.A. Chargers - 3.4

11th

8th

Houston - 18.6

L.A. Chargers - 3.4

Kickoff Ret. Avg.

Punt Ret. Avg.

21.2

7.7

2022 DENVE	R BRONCO	S WEEK-BY	-WEEK NFL	RANKINGS				
		OFFENSE		DEFENSE				
Game	Total	Rush	Pass	Total	Rush	Pass		
at Seattle Seahawks (9/12)	433.0 (4th)	103.0 (T-16th)	330.0 (3rd)	253.0 (4th)	76.0 (T-8th)	177.0 (6th)		
vs. Houston Texans (9/18)	391.5 (7th)	126.0 (10th)	265.5 (8th)	243.5 (3rd)	78.0 (T-5th)	165.5 (5th)		
vs. San Francisco 49ers (9/25)	348.0 (16th)	117.7 (12th)	230.8 (18th)	251.3 (3rd)	81.3 (6th)	170.0 (3rd)		
at Las Vegas Raiders (10/2)	335.8 (21st)	109.5 (18th)	226.3 (T-19th)	284.8 (4th)	114.0 (18th)	170.8 (5th)		
vs. Indianapolis Colts (10/6)	343.6 (18th)	112.6 (19th)	231.0 (19th)	289.0 (3rd)	112.4 (15th)	176.6 (1st)		
at Los Angeles Chargers (10/17)	329.3 (22nd)	110.2 (19th)	219.2 (21st)	290.3 (3rd)	105.8 (13th)	184.5 (5th)		
vs. New York Jets (10/23)	328.6 (23rd)	109.4 (19th)	219.1 (21st)	286.0 (2nd)	112.9 (15th)	173.1 (2nd)		
at Jacksonville Jaguars (10/30)	328.9 (23rd)	108.4 (22nd)	220.5 (19th)	288.4 (2nd)	122.6 (20th)	165.8 (1st)		
at Tennessee Titans (11/13)	327.1 (22nd)	103.6 (25th)	223.6 (15th)	290.4 (1st)	116.0 (13th)	174.4 (1st)		
vs. Las Vegas Raiders (11/20)	326.4 (21st)	102.6 (25th)	223.8 (15th)	302.1 (3rd)	115.3 (14th)	186.8 (3rd)		
at Carolina Panthers (11/27)	319.1 (26th)	104.3 (24th)	214.8 (20th)	306.4 (3rd)	121.6 (19th)	184.7 (3rd)		
at Baltimore Ravens (12/4)	315.2 (27th)	102.9 (24th)	212.3 (21st)	304.6 (3rd)	120.1 (18th)	184.5 (3rd)		
vs. Kansas City Chiefs (12/11)	315.5 (27th)	103.2 (25th)	212.4 (22nd)	314.3 (7th)	117.7 (17th)	196.6 (7th)		
vs. Arizona Cardinals (12/18)	316.1(27th)	107.8 (23rd)	208.4 (22nd)	309.0 (5th)	114.5 (14th)	194.5 (T-5th)		
at Los Angeles Rams (12/25)	316.6 (26th)	107.5 (23rd)	209.1 (21st)	314.3 (5th)	117.6 (16th)	196.6 (6th)		
at Kansas City Chiefs (1/1)	316.0 (24th)	108.1 (22nd)	207.9 (19th)	318.0 (6th)	112.9 (12th)	205.1 (11th)		
vs. Los Angeles Chargers (1/8)	-	-	-	-	-	-		

					¬	
	BRONCO	S RUSHIN	G (10+Yard	ds)		BRON
Game	Qtr.	Time	Yards	Player	Game	Qt
at Sea. (9/12)	1	2:55	13	Williams	at Sea. (9/12)	2
	3	12:14	13	Gordon III	1 1	2
	1 2	9:04 2:19	10 10	Williams Williams	1 1	1
vs. Hou. (9/18)	1	7:09	19	Washington	vs. Hou. (9/18)	4
(, ,	2	7:38	17	Williams		2
	3	2:33	17	Williams	1 1	4
						1
vs. S.F. (9/25)	2	6:04	16	Williams	vs. S.F. (9/25)	<u>4</u> 1
(0,20)	4	6:28	12	Wilson	10. 0.1. (0,20)	4
						2 2 4
at L.V. (10/2)	2	2:32	13	Williams	at L.V. (10/2)	4
İ	3 4	12:29	13 13	Boone		2
	4	9:11	13	Wilson		1
						2 1 2
vs. Ind. (10/6)	1	10:59	18	Wilson	vs. Ind. (10/6)	3
	4	4:42	18	Boone		0
	4	6:47	17	Gordon		3
at LAC (10/17)	4	3:58	14	Murray	at LAC (10/17)	0.
al LAG (10/17)	4	3.56 12:56	10	Wilson	at LAG (10/17)	2
	7	12.00	10	VVIISOIT		1
vs. NYJ (10/23)	1	4:14	15	Boone	vs. NYJ (10/23)	2
	3	2:07	14	Hamler		
at Jac. (10/30)	4	2:10	10	Wilson	at Jac. (10/30)	4
					1 1	3
						2
at Ten. (11/13)	2	11:26	11	Gordon III	at Ten. (11/13)	2
at 1611. (11/13)	2	14:28	10	Murray	at 1611. (11/10)	1
	3	3:36	10	Edmonds		
vs. L.V. (11/20)	4	3:01	12	Murray	vs. L.V. (11/20)	1
	2	10:51	10	Gordon III		3
						1 3 2 4
at Car. (11/27)	2	4:42	52	Murray	at Car. (11/27)	2
, ,	2	12:46	13	Hinton		
	1	0:07	11	Murray		
at Bal. (12/4)	4	0:16	17	Wilson	at Bal. (12/4)	2
	3	11:06	10	Boone		4
vs. K.C. (12/11)	2	0:48	19	Wilson	vs. K.C. (12/11)	<u>2</u> 3
(12,11)	4	12:16	14	Wilson	(12, 11)	4
	2	0:57	13	Wilson	1 1	2
	1	1:36	11	Wilson		
vs. Ari. (12/18)	3	8:50	35	Murray	vs. Ari. (12/18)	
	2 4	3:50	21 17	Murray Mack		
	4	11:46 11:05	10	Murray		
at LAR (12/25)	4	2:20	25	Edmonds	at LAR (12/25)	4
	2	0:40	15	Wilson	(. , ,	1
	2	9:36	10	Murray		2
						1
at K.C. (1/1)	3	8:34	19	Murray	at K.C. (1/1)	2
	2 4	4:45	16 11	Wilson Murray		3
	3	12:32 3:44	10	Edmonds		3
vs. LAC (1/8)			-	- Lumonus	vs. LAC (1/8)	

	BRONCO	S PASSIN	G (20+Ya	irds)
Game	Qtr.	Time	Yards	QB/Receiver
at Sea. (9/12)	2	5:46	67	Wilson/Jeudy
	2	0:48	30	Wilson/Sutton
	1	9:43	27	Wilson/Beck
vs. Hou. (9/18)	<u>1</u> 4	11:18 15:00	25 35	Wilson/Beck Wilson/Sutton
vs. nou. (9/10)	2	2:00	33 34	Wilson/Sutton
	4	12:42	22	Wilson/Saubert
	i	12:24	21	Wilson/Sutton
	4	7:38	20	Wilson/Hinton
vs. S.F. (9/25)	1	0:07	34	Wilson/Sutton
	4	8:16	27	Wilson/Hinton
at L.V. (10/2)	<u>2</u> 4	4:43 7:54	<u>22</u> 55	Wilson/Gordon Wilson/Hamler
at L. V. (10/2)	2	1:36	35	Wilson/Hinton
	2	11:01	32	Wilson/Jeudy
	1	4:54	25	Wilson/Saubert
	2	1:29	20	Wilson/Jeudy
vs. Ind. (10/6)	3	8:12	51	Wilson/Sutton
	OT	5:16	37	Wilson/Jeudy
	3	0:30	34	Wilson/Boone
	OT	5:50	24	Wilson/Gordon
at LAC (10/17)	2	0:50	47	Wilson/Hamler
	1 1	1:57 2:40	39 37	Wilson/Dulcich Wilson/Jeudy
vs. NYJ (10/23)	2	8:31	45	Rypien/Jeudy
V3. 1410 (10/20)	-	0.01	40	Ttypicii/ocady
at Jac. (10/30)	4	3:49	47	Wilson/Hamler
(,,,,,	3	6:24	38	Wilson/Dulcich
	2	3:23	25	Wilson/Jeudy
	3	8:27	22	Wilson/Dulcich
at Ten. (11/13)	2	8:30	66	Wilson/Virgil
	1	13:17	35	Wilson/Hinton
vs. L.V. (11/20)	1	6:41	32	Wilson/Hinton
VS. L.V. (11/20)	3	3:26	23	Wilson/Sutton
	2	1:15	21	Wilson/Sutton
	4	5:19	21	Wilson/Gordon
at Car. (11/27)	2	0:10	22	Wilson/Sutton
at Bal. (12/4)	2	2:55	40	Wilson/Jeudy
at Dai. (12/4)	4	6:55	30	Wilson/Dulcich
	2	1:27	22	Wilson/Dulcich
vs. K.C. (12/11)	3	13:16	66	Wilson/Mack
	4	13:01	23	Wilson/Dulcich
	2	6:49	20	Wilson/Boone
vo Ari (19/10)		Mona		
vs. Ari. (12/18)		None		
ĺ				
at LAR (12/25)	4	9:12	36	Wilson/Jeudy
ĺ	1	2:44	23	Wilson/Jeudy
	2	0:09	22	Wilson/Jeudy
ot V C (1/4)	1	4:07	20	Wilson/Sutton
at K.C. (1/1)	2 3	0:54 6:41	27 25	Wilson/Edmonds Wilson/Okwuegbunam
	ა 3	14:01	23 24	Wilson/Saubert
ĺ	J	17.01	47	WINSON/ SAUDEI L
vs. LAC (1/8)	-	-	-	-

	OPPONEN	T RUSHIN	IG (10+Yarı	(ab		OPPONEI	NΤ
Game	Qtr.	Time	Yards	Player	Game	Qtr.	
t Sea. (9/12)	2	11:01	28	Penny	at Sea. (9/12)	1	_
	3	0:40	14	Smith		1	
	11	5:33	12	Penny		2	
s. Hou. (9/18)	1	5:24	12	Pierce	vs. Hou. (9/18)	4	
	3	13:37	11	Pierce		2	
	3	13:00	11	Pierce		4	
s. S.F. (9/25)		3:13	10	Mills Wilson	vs. S.F. (9/25)	4	_
S. S.F. (9/20)	1 3	4:13 5:13	37 18	Wilson	VS. 3.F. (9/23)	2 4	
	3	3.13	10	WIISOII		i	
t L.V. (10/2)	43	6:00	3	Jacobs	at L.V. (10/2)	<u> </u>	_
(-, ,	22	2:53	4	White	, ,		
	20	0:17	2	Carr			
	11	4:30	4	Jacobs			
	10	11:53	2	Jacobs			
s. Ind. (10/6)	4	0:47	17	Jackson	vs. Ind. (10/6)	1	
	2	7:03	15	Lindsay		4	
	3	10:19	13	Jackson			
1.00 (40 (47)	4	14:07	12	Jackson	-1140 (40/47)		_
LAC (10/17)	4	6:42	22	Michel	at LAC (10/17)	1	
	4	8:21	17	Ekeler			
. NYJ (10/23)	<u>3</u>	13:27 7:44	11 62	Ekeler Hall	vs. NYJ (10/23)	2	_
. N 13 (10/23)	3	0:00		Berrios	VS. N13 (10/23)	2	
	3 2	3:11	25 18	Wilson			
Jac. (10/30)	2	10:48	49	Etienne	at Jac. (10/30)	4	_
Jac. (10/50)	1	9:48	15	Etienne	at sac. (10/50)	1	
	2	14:24	12	Etienne		'	
	3	10:14	12	Hasty			
	4	6:24	11	Etienne			
Ten. (11/13)	2	0:29	16	Tannehill	at Ten. (11/13)	3	_
(11,12)	3	13:12	10	Henry		4	
				. ,		1	
s. L.V. (11/20)	3	12:52	15	Jacobs	vs. L.V. (11/20)	4	_
	1	5:34	14	Jacobs		OT	
	4	3:01	12	Jacobs		OT	
	2	6:32	11	Jacobs		2	
						2	
						1	
						4	
Car. (11/27)	2	10:11	18	Foreman	at Car. (11/27)	4	
	1	3:24	15	Foreman		1	
	3	11:39	12	Hubbard		3	
Bal. (12/4)	<u>3</u> 3	0:11	10 14	Foreman	at Bal. (12/4)	2	_
val. (12/4)	3	3:10 6:31	14 12	Huntley Drake	al Dal. (12/4)	4	
	3 2	8:54	10	Duvernay		4	
. K.C. (12/11)	2	9:23	10	Pacheco	vs. K.C. (12/11)	2	-
(12/11)	4	2:00	10	Pacheco	10. 10. (12,11)	1	
			. •	. 20.1000		3	
						2	
						2	
						4	
. Ari. (12/18)	3	11:15	14	Conner	vs. Ari. (12/18)	4	
LAR (12/25)	3	11:33	21	Akers	at LAR (12/25)	1	_
	4	14:55	17	Brown		2	
	1	13:23	16	Akers			
	3	12:16	10	Akers			
K.C. (1/1)		None			at K.C. (1/1)	2	
						2	
						2	
						2 3	

	OPPONEN	IT PASSIN	IG (20+Y	ards)
Game	Qtr.	Time	Yards	QB/Receiver
at Sea. (9/12)	1	11:37	38	Smith/Dissly
	1	6:40	28	Smith/Fant
uo Hou (0/10)	<u>2</u> 4	2:31	25	Smith/Parkinson
vs. Hou. (9/18)	4 2	12:37 9:45	29 25	Mills/Collins Mills/Cooks
	4	3:10	23	Mills/Cooks
	4	3:36	20	Mills/Collins
vs. S.F. (9/25)	2	11:51	32	Garoppolo/Samuel
	4	12:28	24	Garoppolo/Juszczyk
-1 V (40/0)		11:07	20	Garoppolo/Aiyuk
at L.V. (10/2)	1	13:23	20	Carr/Adams
vs. Ind. (10/6)	1	9:28	21	Ryan/Jackson
	4	13:03	21	Ryan/Lindsay
at LAC (10/17)	1	0:24	24	Herbert/Parham
vs. NYJ (10/23)	2	2:00	37	Wilson/Carter
at Jac. (10/30)	4	7:06	25	Lawrence/Kirk
	1	7:46	22	Lawrence/Engram
at Ten. (11/13)	3	5:25	63	Tannehill/Westbrook-Ikhine
	4	4:07	41	Tannehill/Okonkwo
vs. L.V. (11/20)	<u>1</u> 4	7:16	25	Tannehill/Westbrook-Ikhine
VS. L.V. (11/20)	0T	0:57 8:31	43 35	Carr/Jacobs Carr/Adams
	OT	9:13	33	Carr/Morneau
	2	5:44	31	Carr/Adams
	2	9:07	23	Carr/Adams
	1	13:32	21	Carr/Adams
-1.0 (44/07)	4	1:23	21	Carr/Cole
at Car. (11/27)	4 1	15:00 4:03	52 26	Darnold/Moore Darnold/Moore
	3	10:17	20	Darnold/Moore
	O	10.17	20	Darnola/Moore
at Bal. (12/4)	2	10:22	22	Huntley/Andrews
	4	3:09	20	Huntley/Andrews
vs. K.C. (12/11)	2	14:28	56	Mahomes/McKinnon
10. R.O. (12/11)	1	4:30	36 37	Mahomes/Kelce
1	3	3:48	25	Mahomes/Gray
1	2	10:47	24	Mahomes/McKinnon
1	2	1:25	20	Mahomes/Smith-Schuster
A.: (40/40)	4	3:19	20	Mahomes/Valdes-Scantling
vs. Ari. (12/18) at LAR (12/25)	4	8:51 7:01	29	McSorley/McBride
al LAN (12/23)	1 2	7:01 2:47	22 21	Mayfield/Hopkins Mayfield/Higbee
	۷	2.41	۷.	iviaynoid/11iguee
at K.C. (1/1)	2	9:31	38	Mahomes/Toney
	2	3:08	28	Mahome/McKinnon
	2	4:40	27	Mahomes/Toney
	2	0:11	27	Mahomes/Ju.Watson
1.00 (4/0)	3	0:34	22	Mahomes/Vales-Scantling
vs. LAC (1/8)	-	-	-	-

		DEN	VER BRON	ICOS 2	022 TA	KEAWAY	CHART			
			Ī		NCOS				NENTS	
GAME	W/L	+/-	INT	FUM	Total	Pts.	INT	FUM	Total	Pts.
at Sea. (9/12)	L	-1	0	1	1	0	0	2	2	0
vs. Hou. (9/18)	W	-1	0	0	0	0	1	0	1	3
vs. S.F. (9/25)	W	3	1	2	3	0	0	0	0	0
at L.V. (10/2)	L	-1	0	0	0	0	0	1	1	7
vs. Ind. (10/6)	L	0	2	0	2	3	2	0	2	3
at LAC (10/17)	L	0	1	0	1	3	0	1	1	3
vs. NYJ (10/23)	L	-1	0	0	0	0	1	0	1	3
at Jac. (10/30)	W	1	2	0	2	0	1	0	1	7
at Ten. (11/13)	L	0	0	1	1	0	1	0	1	0
vs. L.V. (11/20)	L	0	0	0	0	0	0	0	0	0
at Car. (11/27)	L	-1	0	1	1	3	0	2	2	3
at Bal. (12/4)	L	2	2	0	2	3	0	0	0	0
vs. K.C. (12/11)	L	1	3	0	3	14	2	0	2	7
vs. Ari. (12/18)	W	1	3	0	3	7	1	1	2	3
at LAR (12/25)	L	-4	0	0	0	0	4	0	4	24
at K.C. (1/1)	L	0	1	1	2	7	1	1	2	7
vs. LAC (1/8)	-	-	-	-	-	-	-	-	-	-
TOTALS	4-12	-1	15	6	21	40	14	8	22	70

DENVER BRONCOS 2022 TURNOVER LOG (-1)

TA	KEAV	VAYS	(21 TO	T., 15	INT, 6 FUM,	40 pts.)	
Game	Qtr.	Time	Takeaw	ay	Player	Field Pos.	Pts.
at Sea. (9/12)	3	5:41	Fumble		Gregory	SEA 49	0
vs. Hou. (9/18)					None		
vs. S.F. (9/25)	3	12:44	Fumble		N/A	50	0
	4	2:13	Intercep	tion	Griffith	DEN 41	0
	4	1:15	Fumble		Locke	SF 24	0
at L.V. (10/2)					None		
vs. Ind. (10/6)	2	5:50	Intercep	tion	Sterns	DEN 38	0
	3	3:44	Intercep	tion	Sterns	IND 27	3
at LAC (10/17)	4	10:41	Intercep	tion	Browning	LAC 24	3
vs. NYJ (10/23)					None		
at Jac. (10/30)	2	12:48	Intercep	tion	Simmons	DEN 20	0
	4	1:43	Intercep	tion	K. Williams	JAC 35	0
at Ten. (11/13)	4	7:39	Fumble		Purcell	DEN 38	0
vs. L.V. (11/20)					None		
at Car. (11/27)	2	12:56	Fumble		Turner-Yell	CAR 27	3
at Bal. (12/4)	3	6:06	Intercep	tion	Simmons	BAL 40	3
(, ,	4	12:23	Intercep		Simmons	DEN 20	0
vs. K.C. (12/11)	2	2:59	Intercep		Jewell	KC 42	7
,	2	1:10	Intercep		Surtain	DEN 40	7
	4	6:00	Intercep		Jewell	DEN 46	0
vs. Ari. (12/18)	1	2:35	Intercep		Simmons	ARI 27	0
(1=,11)	4	10:18	Intercep		Simmons	ARI 5	7
	4	1:03	Intercep		Surtain	ARI 37	0
at LAR (12/25)			•		None		
at K.C. (1/1)	2	7:57	Intercep	tion	Simmons	DEN 20	0
	2	4:59	Fumble		Singleton	KC 16	7
vs. LAC (1/8)	-	-	-		-	-	-
BRONCOS T	INT	FUM	Totals	Pts.			
Simmons	6	0	6	10			
Jewell	2	0	2	7			
Surtain II	2	0	2	7			
Sterns	2	0	2	3			
Singleton	0	1	1	7			
Browning	1	0	1	3			
Turner-Yell	0	1	1	3			
K. Williams	1	0	1	0			
Griffith	1	0	1	0			
Gregory	0	1	1	0			
Locke	0	1	1	0			
Purcell	0	1	1	0			
N/A	0	1	1	0			
TOTALS	15	6	21	40			

			\ /				
GIV	/EAV	VAYS	(22 T0)	T., 14	INT, 8 FUM,	70 pts.)	
Game	Qtr.		Giveaw		Player	Field Pos.	Pts.
at Sea. (9/12)	3	7:42	Fumble	•	Gordon III	SEA 2	0
(,	3	3:08	Fumble		Williams	SEA 3	0
vs. Hou. (9/18)	3	13:47	Intercep	tion	Wilson	DEN 45	3
vs. S.F. (9/25)					None		
at L.V. (10/2)	2	3:15	Fumble		Gordon III	TD	7
vs. Ind. (10/6)	4	14:20	Intercep	tion	Wilson	IND 39	0
vs. IIIu. (10/0)	4	2:19	Intercep		Wilson	Touchback	3
at LAC (10/17)	OT.	4:58	Fumble	tion	Washington	DEN 28	3
vs. NYJ (10/23)	3	1:33	Intercep	tion	Rypien	DEN 37	3
at Jac. (10/30)	1	10:43	Intercep		Wilson	DEN 37	7
ur ouo. (. o, oo)	·					22.10.	•
at Ten. (11/13)	4	0:20	Intercep	tion	Wilson	TEN 1	0
vs. L.V. (11/20)					None		
at Car. (11/27)	2	4:02	Fumble		Wilson	CAR 21	0
	4	13:24	Fumble		Virgil	DEN 35	3
at Bal. (12/4)					None		
vs. K.C. (12/11)	2	4:43	Intercep	tion	Wilson	TD	7
V3. 14.0. (12/11)	4	4:34	Intercep		Wilson	KC 15	0
	•	1.01	птогоор		Wilcom	110 10	Ü
vs. Ari. (12/18)	2	0:42	Fumble		Rypien	ARI 49	3
, ,	3	0:01	Intercep	tion	Rypien	ARI 2	0
			-				
at LAR (12/25)	1	7:47	Intercep		Wilson	DEN 34	7
	1	5:20	Intercep	tion	Wilson	DEN 11	7
	3	13:06	Intercep	tion	Wilson	LAR 20	3
	4	4:21	Intercep	tion	Rypien	TD	7
at K.C. (1/1)	2	0:16	Fumble		Wilson	KC 40	0
	4	14:50	Intercep	tion	Wilson	DEN 17	7
vs. LAC (1/8)	-	-	-		-	-	-
DDONGOG G	· IV/E	A 147 A 37	LEADI	-DC			
BRONCOS G							
Player	INT	FUM	Totals	Pts.			
Wilson	10	2	12	44			
Gordon III	0	2	2	7			
Rypien	4	1	5	13			
Virgil	0	1	1	3			
Washington	0	1	1	3			
Williams	0	1	1	0			
TOTALS	14	8	22	70			

	2022 SEAS(INI NC	DIVIDUAL GAME-	BY-C	ij.	AME STATISTIC	s —	;	RONCOS LEAD	DERS			
	SCORING		RUSHES			RUSH YDS			RECEPTION	S	l	REC. YDS	
Game													
at Sea. (9/12)	McManus	10	Gordon	12		Gordon	58		J. Williams	11		J. Williams	65
vs. Hou. (9/18)	McManus	10	J. Williams	15		J. Williams	75		Sutton	7		Sutton	122
vs. S.F. (9/25)	Gordon	6	J. Williams	15		J. Williams	58		Sutton	8		Sutton	97
at L.V. (10/2)	Three Players	6	J. Williams	10		J. Williams	28		Sutton	5		Sutton	52
vs. Ind. (10/6)	McManus	9	Gordon	15		Gordon	54		Sutton/Saubert	5		Sutton	74
at LAC (10/17)	McManus	10	Murray	15		Murray	66		Jeudy	3		Jeudy	54
vs. NYJ (10/23)	Murray	6	Gordon	11		Gordon	33		Jeudy	7		Jeudy	96
at Jac. (10/30)	Three Players	6	Murray	14		Murray	46		Jeudy	6		Dulcich	87
at Ten. (11/13)	Virgil	6	Murray	9		Murray/Gordon	24		Sutton	6		Sutton	66
vs. L.V. (11/20)	McManus	10	Murray	17		Murray	49		Sutton/Gordon	5		Sutton	80
at Car. (11/27)	Johnson	6	Murray	13		Murray	92		Sutton	6		Sutton	75
at Bal. (12/4)	McManus	9	Murray	17		Murray	47		Dulcich	6		Dulcich	85
vs. K.C. (12/11)	Jeudy	18	Murray	8		Wilson	57		Jeudy	8		Jeuedy	73
vs. Ari. (12/18)	Four Players	6	Murray	24		Murray	130		Jeudy	7		Jeudy	76
at LAR (12/25)	McManus/Dulcich	6	Murray	8		Murray	34		Jeudy	6		Jeudy	117
at K.C. (1/1)	Wilson	12	Murray	12		Murray	56		Jeudy	7		Okwuegbunam	45
vs. LAC (1/8)		-		-			-			-			-
Game	TACKLES		SACKS			INTS			PASSES DEF			ST. TACKLES	S
at Sea. (9/12)	Singleton / Simmons	9	Chubb	2		None	0		Darby / D. L. Jones	1		Three Players	1
` ′	Sterns	5	D. Jones	2		None	0		Darby / D.J. Jones	2		Three Players Turner-Yell/Patrick	
vs. Hou. (9/18)	Jewell/Purcell	5		1		Griffith	1		Singleton Surtain II	2			1 3
vs. S.F. (9/25)		7	Four Players			None	0			2		Singleton	
at L.V. (10/2)	Jewell		K. Williams/ D.J. Jones	1			2		Surtain II	3		Four Players	1
vs. Ind. (10/6)	Singleton	9	Chubb	2.5		Sterns	1		Sterns	2		Three Players	1
at LAC (10/17)	Singleton	21	Browning/Henningsen	1		Browning	0		Browning/Mathis			Bassey None	2
vs. NYJ (10/23)	Singleton	11	D. Jones	2		None			Williams	1			0
at Jac. (10/30)	Jewell	9	D.Jones/N.Bonitto	1		Simmons/K.Williams	1		K. Williams	2		J.Strnad	2
at Ten. (11/13)	Jewell	6	Martin	1		None	0		Eight Players	1		Bassey	2
vs. L.V. (11/20)	Jewell/Singleton	11	Jewell	1		None	0		Four Players	1		Turner-Yell	2
at Car. (11/27)	Jewell	7	None	0		None	0		Surtain II	1		Locke/Virgil	1
at Bal. (12/4)	Jewell	18	D. Williams	2		Simmons	2		Simmons	2		Virgil/Locke	2
vs. K.C. (12/11)	Jewell/Jackson	10	D.Jones/Cooper	1		Jewell	2		Jewell	2		Singleton	2
vs. Ari. (12/18)	Jewell	10	D. Williams	2.5		Simmons	2		Simmons	2		Singleton	2
at LAR (12/25)	Singleton	20	None	0		None	0		None	0		Bonitto/Turner-Yell	1
at K.C. (1/1)	Three Players	7	None	0		Simmons	1		L. Jackson	2		Singleton/Turner-Yel	1
vs. LAC (1/8)	PUNT RET.	-	PR YDS	-		KICKOFF RET.	-		KOR YDS	-		PUNTS	
Game													
at Sea. (9/12)	Washington	1	Washington	3		Washington	3		Washington	51		Waitman	1
vs. Hou. (9/18)	Washington	4	Washington	59		Washington	1		Washington	17		Waitman	5
vs. S.F. (9/25)	Washington	1	Washington	9		Washington	1		Washington	14		Waitman	10
at L.V. (10/2)	Washington	3	Washington	66		Touchback	0		None	0		Waitman	5
vs. Ind. (10/6)	Washington	2	Washington	6		Washington	1		Washington	20		Waitman	5
at LAC (10/17)	Washington	2	Washington	0		Washington	1		Washington	26		Waitman	7
vs. NYJ (10/23)	Washington	1	Washington	2		None	0		None	0		Waitman	6
at Jac. (10/30)	Washington	4	Washington	22		Washington/Saubert	1		Washington	20		Waitman	6
at Ten. (11/13)	Washington	3	Washington	14		Cleveland	2		Cleveland	18		Waitman	9
vs. L.V. (11/20)	Washington	2	Washington	27		Washington	3		Washington	41		Waitman	4
at Car. (11/27)	Washington	1	Washington	0		Washington	2		Washington	48		Waitman	7
at Bal. (12/4)	Washington	3	Washington	19		Washington	2		Washington	26		Waitman	7
vs. K.C. (12/11)	Washington	1	Washington	21		Washington	1		Washington	29		Waitman	7
vs. Ari. (12/18)	Washington	4	Washington	23		Washington	1		Washington	19		Waitman	5
at LAR (12/25)	None	0	None	0		Washington	1		Washington	29		Waitman	2
at K.C. (1/1)	Hinton	3	Hinton	37		Mack	1		Mack	20		Waitman	5
		۷		٥,					1		Ш		U

	2022 SEASON I	NDIV	IDUAL GAME-	BY-G/	AME STATISTIC	cs — c	PPONENTS LE	ADER	S	
	SCORING		RUSHES		RUSH YDS	3	RECEPTIONS	S	REC. YDS	
Game										
at Sea. (9/12)	Dissly / Parkinson	6	Penny	12	Penny	60	Metcalf	7	Dissly / Parkinson	43
vs. Hou. (9/18)	Fairbairn	9	Pierce	15	Pierce	69	Collins/Cooks	4	Collins	58
vs. S.F. (9/25)	Aiyuk	6	Wilson	12	Wilson	75	Samuel	5	Samuel	73
at L.V. (10/2)	l -	14	J. Jacobs	28	J. Jacobs	144	D. Adams	9	D. Adams	101
vs. Ind. (10/6)	McLaughlin	12	Jackson	13	Jackson	52	Pierce	8	Pierce	81
at LAC (10/17)	I -	13	Ekeler	14	Ekeler	36	Ekeler	10	Palmer	57
vs. NYJ (10/23)	Zuerlein	10	Carter	13	Hall	72	Two Players	4	Carter	45
at Jac. (10/30)	Etienne/Engram	6	Etienne	24	Etienne	156	Engram	4	Engram	55
at Ten. (11/13)	Westbrook-Ikhine	12	Henry	19	Henry	53	Westbrook-Ikhine	5	Westbrook-Ikhine	119
vs. L.V. (11/20)	Adams	12	Jacobs	24	Jacobs	109	Adams	7	Adams	141
at Car. (11/27)	Pineiro	11	Foreman	24	Foreman	113	Moore	4	Moore	103
at Bal. (12/4)	Huntley	6	Huntley	10	Huntley	41	Robinson	7	Andrews	53
vs. K.C. (12/11)	McKinnon	12	Pacheco	13	Pacheco	70	Smith-Schuster	9	McKinnon	112
vs. Ari. (12/18)	Prater	9	Conner	16	Conner	63	Hopkins	7	Hopkins	60
at LAR (12/25)	Akers	18	Akers	23	Akers	118	Higbee	9	Higbee	94
at K.C. (1/1)	Pacheco	12	Pacheco	9	Pacheco	31	Kelce	7	Toney	71
vs. LAC (1/8)		-		-		-		-		-
	TACKLES		SACKS		INTS		PASSES DEF		ST. TACKLE	S
Game										
at Sea. (9/12)	Brooks	12	Barton / Nwosu	1	None	0	Four Players	1	Muse	2
vs. Hou. (9/18)	Stingley	8	Green	1.5	Kirksey	1	Stingley	2	Stewart	2
vs. S.F. (9/25)	Greenlaw/Moseley	5	Four Players	1	None	0	Five Players	1	None	0
at L.V. (10/2)	Perryman/Crosby	4	Crosby	2	None	0	Hobbs	1	Butler	2
vs. Ind. (10/6)	Okereke/Franklin	9	Buckner	2	Gilmore/Thomas	1	Gilmore/Thomas	2	Three Players	1
at LAC (10/17)	James	10	Tranquill	2	None	0	Three Players	1	Gilman	1
vs. NYJ (10/23)	Gardner	10	Two Players	0.5	Joyner	1	Two Players	3	Hardee	1
at Jac. (10/30)	Oluokun	9	Smoot	1.5	Campbell	1	Five Players	1	Three Players	1
at Ten. (11/13)	Mitchell	7	Walker/Weaver	1.5	Mitchell	1	Mitchell/Kalu	3	Avery	2
vs. L.V. (11/20)	Billings	7	Crosby	2	None	0	None	0	Masterson	3
at Car. (11/27)	Luvu	7	Burns	2	None	0	Haynes	2	Three Players	1
at Bal. (12/4)	R. Smith	11	Humphrey/Oweh	1	None	0	Bowser	1	Worley/Seymour	2
vs. K.C. (12/11)	Bolton	9	Four Players	1	Gay/Sneed	1	Sneed	2	Johnson	2
vs. Ari. (12/18)	Thompson	9	Watt	3	Baker	1	Baker	2	Washington	2
at LAR (12/25)	Wagner	8	Murchison	2	Durant	2	Ramsey	3	McCutcheon	1
at K.C. (1/1)	Bolton	10	Four Players	1	Sneed	1	Five Players	1	Johnson	2
vs. LAC (1/8)		-		-		-		- 1		-
	PUNT RET.		PR YDS		KICKOFF RE	T.	KOR YDS		PUNTS	
Game										
at Sea. (9/12)	N/A	0	N/A	0	Dallas	3	Dallas	77	Dickson	2
vs. Hou. (9/18)	D. King	1	D. King	7	T. Smith	1	T. Smith	22	C. Johnston	5
vs. S.F. (9/25)	McCloud	5	McCloud	40	McCloud	2	McCloud	23	Wishnowsky	7
at L.V. (10/2)	K. Cole	2	K. Cole	7	Bolden	1	Bolden	32	A. Cole	4
vs. Ind. (10/6)	Rodgers	2	Rodgers	13	Touchback	5	None	0	Haack	7
at LAC (10/17)	Carter	3	Carter	39	Carter	2	Carter	45	Scott	4
vs. NYJ (10/23)	None	0	None	0	None	0	None	0	Mann	8
at Jac. (10/30)	Kirk	4	Kirk	25	Hasty/Claybrooks	1	Hasty	29	Cooke	6
at Ten. (11/13)	Board	4	Board	51	Haskins	1	Haskins	17	Stonehouse	8
vs. L.V. (11/20)	K. Cole	4	K. Cole	28	Abdullah	3	Abdullah	69	A. Cole	4
at Car. (11/27)	Blackshear	5	Blackshear	44	None	0	Nones	0	Hekker	5
at Bal. (12/4)	Duvernay	1	Duvernay	3	Duvernay	3	Duvernay	62	Stout	6
vs. K.C. (12/11)	Watson	4	Watson	22	None	0	None	0	Townsend	3
vs. Ari. (12/18)	Dortch	2	Dortch	11	Dortch	1	Dortch	23	Lee	6
at LAR (12/25)	Powell	1	Powell	12	Higbee	1	Higbee	7	None	0
at K.C. (1/1)	Toney	2	Toney	14	None	0	None	0	Townsend	5
· ·	-,	-		-		-		·	1	-
vs. LAC (1/8)		-				-		-		

	at Sea. (9/12)	vs. Hou. (9/18)	vs. S.F. (9/25)	at L.V. (10/2)	vs. Ind.(10/6)	at LAC (10/17)	vs. NYJ (10/23)	at Jac. (10/30)	at Ten. (11/13)	vs. L.V. (11/20)	at Car. (11/27)	at Bal. (12/4)	vs. K.C. (12/11)	vs. Ari. (12/18)	at LAR (12/25)	at K.C. (1/1)	vs. LAC (1/8)
	ıt Sea	2. 문	.S.	# L.V	. Ind	ıt LAC	ß. NY	ıt Jac.	rt Ten	7. L.	ıt Car.	nt Bal.	ß. K.(s. Ari	t LAB	I K.C	ß. LA
lex Singleton	9	- 5	0	0	9	21	11	4	7	11	7	16	6	8	20	7	-
osey Jewell	0	0	9	14	7	0	0	9	10	11	8	18	10	10	10	7	
areem Jackson	3	6	6	7	7	8	2	8	5	2	5	6	10	5	3	7	
amarri Mathis	0	5	0	1	6	6	4	4	2	8	6	6	5	3	5	4	
ıstin Simmons	9	0	0	0	0	6	3	5	0	2	9	5	6	4	9	1	
at Surtain II	4	2	1	8	7	0	3	5	3	2	5	7	2	6	2	2	
re'Mont Jones	1	6	3	4	1	5	4	7	2	0	7	2	5	0	0	0	
ike Purcell	1	2	5	4	2	3	5	2	5	2	2	2	4	3	1	2	
Waun Williams	2	4	5	5	5	5	2	1	1	0	0	0	4	4	5	0	
nas Griffith	3	3	3	8	4	11	6	3	0	0	0	0	0	0	0	0	
onathon Cooper	1	0	0	0	0	2	2	5	3	7	2	4	2	2	7	4	
eShawn Williams	3	1	4	1	1	1	0	0	3	3	4	4	1	5	3	3	
J. Jones	4	3	0	3	5	2	3	3	3	1	3	2	0	2	0	0	
radley Chubb	5	0	2	3	7	3	4	2	0	0	0	0	0	0	0	0	
aron Browning	1	0	0	2	5	3	0	0	0	4	1	2	1	1	1	0	
aden Sterns	1	6 0	4 0	6 0	3	0	0	0	0 4	0 1	0	0	0	0	0	0	
onathan Harris latt Henningsen	0	1	0	1	0 2	0 1	3	3	4	3	0 2	0 1	4	2 1	4 0	5 0	
onald Darby	6	1	3	2	2	0	0	0	0	0	0	0	0	0	0	0	
ik Bonitto	0	0	1	0	1	1	1	2	2	1	1	0	1	1	1	0	
yioma Uwazurike	0	0	0	0	3	0	0	0	0	0	5	1	0	2	2	0	
andy Gregory	1	3	3	2	0	0	0	0	0	0	0	0	0	1	2	0	
.J. Locke	0	1	3	0	0	0	1	0	2	0	2	0	0	0	1	0	
ssang Bassey	0	0	0	0	1	0	0	0	2	1	1	3	0	0	0	0	
acob Martin	0	0	0	0	0	0	0	0	1	1	1	2	1	0	0	0	
ickson, Lamar	0	0	0	0	0	0	0	0	0	0	0	0	0	0	0	3	
Vyatt Ray	•	•						0	0	0	0	0	0	0	1	1	
	0	0	Ω	()													
	0	0	0	0	0	0	0									0	
onathan Kongbo	0	0	0	0	0	0	0	1	0	0	0	0	0	0	0	0 46	
onathan Kongbo			0 52	0 71	0 78	0 78		1 64	0 56	0 60	0 71	0 81	0 62			0 46	
onathan Kongbo	0 54	0 49	52 BR0	0 71	0 78 S 20	0 78 22 G	0 54	1 64 -BY-	0 56	60 IE S/	0 71 ACK	81	K.C. (12/11) 65	60	0 77	46	. LAC (1/8)
onathan Kongbo OTALS	at Sea. (9/12) 55 0	0	05 SE. (9/25) 88. 8. 8. 8. 9. 9. 9. 9. 9. 9. 9. 9. 9. 9. 9. 9. 9.	0 71	Ns. Ind.(10/6)	0 78	0 54	1 64	0 56	0 60	0 71	0 81	62 RT	0	0		vs. LAC (1/8)
onathan Kongbo OTALS	0 54	vs. Hou. (9/18)	52 BR0	0 71	78 S 20	0 78 22 G	O 54 AME (10/23) AME	1 64 -BY-	0 56	60 IE S/	0 71 ACK	81	K.C. (12/11) 65	60	0 77	46	vs. LAC (1/8)
onathan Kongbo OTALS Gradley Chubb Dre'Mont Jones	at Sea. (9/12) 55 0	0 49	05 SE. (9/25) 88. 8. 8. 8. 9. 9. 9. 9. 9. 9. 9. 9. 9. 9. 9. 9. 9.	0 71	Ns. Ind.(10/6)	0 78 22 G	0 54	1 64 (10/30) at Jac (10/30)	0 56	60 IE S/	0 71 ACK	at Bal. (12/4)	K.C. (12/11) 65	vs. Ari. (12/18)	0 77	46	vs. LAC (1/8)
onathan Kongbo OTALS Bradley Chubb Ore'Mont Jones DeShawn Williams	at Sea. (9/12) 55 0	vs. Hou. (9/18)	05 SE. (9/25) 88. 8. 8. 8. 9. 9. 9. 9. 9. 9. 9. 9. 9. 9. 9. 9. 9.	0 71	0 78 S 20 S 20 (9/01):pul 30, 2.5 0.5	at LAC (10/17)	O 54 AME (10/23) AME	1 64 (10/30) at Jac (10/30)	0 56	60 IE S/	0 71 ACK	0 81 CHAI	K.C. (12/11) 65	00 00 00 00 00 00 00 00 00 00 00 00 00	0 77	46	vs. LAC (1/8)
onathan Kongbo OTALS Bradley Chubb Ore'Mont Jones DeShawn Williams Baron Browning	at Sea. (9/12) 55 0	vs. Hou. (9/18)	05 S.F. (9/25) 88. 8. 8. 9. 9. 9. 9. 9. 9. 9. 9. 9. 9. 9. 9. 9.	0 71	78 S 20	0 78 22 G	O 54 AME (10/23) AME	1 64 (10/30) at Jac (10/30)	0 56	60 IE S/	0 71 ACK	at Bal. (12/4)	K.C. (12/11) 65	vs. Ari. (12/18)	0 77	46	vs. LAC (1/8)
onathan Kongbo OTALS Bradley Chubb Ore'Mont Jones DeShawn Williams Baron Browning Oosey Jewell	at Sea. (9/12) 55 0	vs. Hou. (9/18)	DRO (9/26)	0 71	0 78 S 20 (9/01) rpul .vs. 1.5	at LAC (10/17)	O 54 AME (10/23) AME	1 64 (10/30) at Jac (10/30)	0 56	vs. L.V. (11/20) 09	0 71 ACK	0 81 CHAI	K.C. (12/11) 65	00 00 00 00 00 00 00 00 00 00 00 00 00	0 77	46	vs. LAC (1/8)
eradley Chubb Eradley Chubb Description Jones Deshawn Williams Baron Browning Dosey Jewell D.J. Jones Bandy Gregory	at Sea. (9/12) 55 0	vs. Hou. (9/18)	DRO (9/26)	o 71 NCO (10/2)	0 78 S 20 (9/01) pul vs. 2.5 0.5 0.5	at LAC (10/17)	O 54 AME (10/23) AME	1 64 (10/30) at Jac (10/30)	0 56	vs. L.V. (11/20) 09	0 71 ACK	0 81 CHAI	K.C. (12/11) 65	00 00 00 00 00 00 00 00 00 00 00 00 00	0 77	46	vs. LAC (1/8)
orathan Kongbo COTALS Bradley Chubb Ore'Mont Jones DeShawn Williams Baron Browning Bosey Jewell J.J. Jones Bandy Gregory Honathon Cooper	at Sea. (9/12) 55 0	0 49 49 2	0 52 BRO (92/6) (9/52)	o 71 NCO (10/2)	0 78 S 20 (9/01) pul vs. 2.5 0.5 0.5	at LAC (10/17)	0 54 AME (10/23) 8. AME 2	1 64 (10/30) at Jac (10/30)	0 56	vs. L.V. (11/20) 09	0 71 ACK	0 81 CHAI	K.C. (12/11) 65	00 00 00 00 00 00 00 00 00 00 00 00 00	0 77	46	vs. LAC (1/8)
oradley Chubb Ore'Mont Jones DeShawn Williams Josey Jewell D.J. Jones Jandy Gregory Jonathon Cooper Mike Purcell	at Sea. (9/12) 55 0	0 49 49 2	0 52 BRO	o 71 NCO (10/2)	0 78 S 20 (9/01) pul vs. 2.5 0.5 0.5	at LAC (10/17)	0 54 AME (62/01) (1/10/23) 2 2 0.5	1 64 -BY-	0 56	vs. L.V. (11/20) 09	0 71 ACK	0 81 CHAI	US. K.C. (12/11)	00 00 00 00 00 00 00 00 00 00 00 00 00	0 77	46	vs. LAC (1/8)
COTALS Gradley Chubb Dre'Mont Jones DeShawn Williams Baron Browning Dosey Jewell D.J. Jones Randy Gregory Honathon Cooper Wike Purcell	at Sea. (9/12) 55 0	0 49 49 2	0 52 BRO (92/6) (9/52)	0 71 NCO	0 78 S 20 (9/01) pul vs. 2.5 0.5 0.5	at LAC (10/17)	0 54 AME (10/23) 8. AME 2	1 64 (10/30) at Jac (10/30)	0 56	vs. L.V. (11/20) 09	0 71 ACK	0 81 CHAI	US. K.C. (12/11)	00 00 00 00 00 00 00 00 00 00 00 00 00	0 77	46	vs. LAC (1/8)
Bradley Chubb Dre'Mont Jones Beshawn Williams Beson Jewell D.J. Jones Bendy Gregory Bonathon Cooper Alike Purcell Bik Bonitto	at Sea. (9/12) 55 0	0 49 49 2	0 52 BRO (92/6) (9/52)	o 71 NCO (10/2)	0 78 S 20 (9/01) pul vs. 2.5 0.5 0.5	0 78 22 G (1/01/10 17 18 1	0 54 AME (62/01) (1/10/23) 2 2 0.5	1 64 -BY-	0 56	vs. L.V. (11/20) 09	0 71 ACK	0 81 CHAI	US. K.C. (12/11)	00 00 00 00 00 00 00 00 00 00 00 00 00	0 77	46	vs. LAC (1/8)
orathan Kongbo OTALS Gradley Chubb Ore'Mont Jones Jeshawn Williams Jeson Browning Osey Jewell J.J. Jones Jendy Gregory Conathon Cooper Jendike Purcell Jik Bonitto C'Waun Williams Matt Henningsen	at Sea. (9/12) 55 0	0 49 49 2	0 52 BRO (92/6) (9/52)	0 71 NCO	0 78 S 20 (9/01) pul vs. 2.5 0.5 0.5	at LAC (10/17)	0 54 AME (62/01) (1/10/23) 2 2 0.5	1 64 -BY-	at Fen. (11/13) at Fen. (11/13)	vs. L.V. (11/20) 09	0 71 ACK	0 81 CHAI	US. K.C. (12/11)	00 00 00 00 00 00 00 00 00 00 00 00 00	0 77	46	vs. LAC (1/8)
Bradley Chubb Ore'Mont Jones DeShawn Williams Baron Browning Boosey Jewell D.J. Jones Bondy Gregory Bonathon Cooper Alike Purcell Bik Bonitto C'Waun Williams Matt Henningsen Bacob Martin	O 24 Sea. (9/12)	0 49 49 2 2 2 1	0 52 BRO (926) 4'8' 8'4 1	0 71 NCO	0 78 S 20 (9/01) 107 (10/04) 2.5 0.5 1.5 0.5	0 78 22 G (10/11) 24 T F 1	0 54 AME (82/01) (87/01) 54 2 2 0.5	1 64 64 64 64 64 64 64 64 64 64 64 64 64	o 56 GAM (11/13) at ten. (11/13)	0 60 IE S. (11/20) 1 1 1 1 1 1 1 1 1 1 1 1 1 1 1 1 1 1 1	O 71 ACK (12/11) . reg 1 re	0 81 CHAI (t/z) reg te	U WS. K.C. (12/11)	0 60 60 8. Au. (12/18)	at LAR (12/26)	at K.C. (1/1)	vs. LAC (1/8)
Bradley Chubb Ore'Mont Jones DeShawn Williams Baron Browning Boosey Jewell D.J. Jones Bondy Gregory Bonathon Cooper Alike Purcell Bik Bonitto C'Waun Williams Matt Henningsen Bacob Martin	at Sea. (9/12) 55 0	0 49 49 2	0 52 BRO (92/6) (9/52)	0 71 NCO	0 78 S 20 (9/01) pul vs. 2.5 0.5 0.5	0 78 22 G (1/01/10 17 18 1	0 54 AME (62/01) (1/10/23) 2 2 0.5	1 64 -BY-	at Fen. (11/13) at Fen. (11/13)	vs. L.V. (11/20) 09	0 71 ACK	0 81 CHAI	US. K.C. (12/11)	00 00 00 00 00 00 00 00 00 00 00 00 00	0 77	46	vs. LAC (1/8)
orathan Kongbo OTALS Tradley Chubb Ire'Mont Jones IeShawn Williams Ire Browning Ire J. Jones Ire J. Jones Ire Purcell Ire Purcell Ire Purcell Ire Waun Williams Ire Henningsen Ire Hennin	2 at Sea. (9/12)	0 49 (9/18) 2 2 1	0 52 BRO (958) 1 1 1 1 1 4	0 71 NCO	0 78 S 20 (9(10) 19 19 25 5 5 5 5 5 5 5 5 5 5 5 5 5 5 5 5 5 5	0 78 22 G (LV0L) at LAC (10T)	0 54 AME (62/01) FAN '9 2 0.5 0.5 0.5	1 64	at Ten. (11/13) at Ten. (11/13)	0 60 E S/ (11/20) 1 1 1 1	0 71 ACK (12/1). as tear (1/1/21)	0 811 CHAI (b/Zt) 1881 te 2 1	0 62 RT (12/11) 1 1 1 1	0 60 60 2.5 0.5 0.5 0.5 0.5 0.5 0.5 0.5 0.5 0.5 0	at LAR (12/26)	at K.C. (1/1)	vs. LAC (1/8)
radley Chubb re'Mont Jones eShawn Williams aron Browning ossey Jewell .J. Jones andy Gregory onathon Cooper like Purcell ik Bonitto "Waun Williams latt Henningsen acob Martin	2 at Sea. (9/12)	0 49 (9/18) 2 2 1	0 52 BRO (926) 4'8' 8'4 1	0 71 NCO	0 78 S 20 (9(10) 19 19 25 5 5 5 5 5 5 5 5 5 5 5 5 5 5 5 5 5 5	0 78 22 G (LV0L) at LAC (10T)	0 54 AME (62/01) FAN '9 2 0.5 0.5 0.5	1 64	at Ten. (11/13) at Ten. (11/13)	0 60 E S/ (11/20) 1 1 1 1	0 71 ACK (12/1). as tear (1/1/21)	0 811 CHAI (b/Zt) 1881 te 2 1	0 62 RT (15/11) 1 1 2 2	0 60 60 2.5 0.5 0.5 0.5 0.5 0.5 0.5 0.5 0.5 0.5 0	at LAR (12/26)	at K.C. (1/1)	vs. LAC (1/8)
radley Chubb re'Mont Jones eShawn Williams aron Browning ossey Jewell .J. Jones andy Gregory onathon Cooper like Purcell ik Bonitto "Waun Williams latt Henningsen acob Martin	2 at Sea. (9/12)	0 49 (9/18) 2 2 1	0 52 BRO (958) 1 1 1 1 1 4	0 71 NCO	0 78 S 20 (9(10) 19 19 25 5 5 5 5 5 5 5 5 5 5 5 5 5 5 5 5 5 5	0 78 22 G (LV0L) at LAC (10T)	0 54 AME (62/01) FAN '9 2 0.5 0.5 0.5	1 64	at Ten. (11/13) at Ten. (11/13)	0 60 E S/ (11/20) 1 1 1 1	0 71 ACK (12/1). as tear (1/1/21)	0 811 CHAI (b/Zt) 1881 te 2 1	0 62 RT (15/11) 1 1 2 2	0 60 60 2.5 0.5 0.5 0.5 0.5 0.5 0.5 0.5 0.5 0.5 0	at LAR (12/26)	at K.C. (1/1)	vs. LAC (1/8)
orathan Kongbo OTALS Tradley Chubb Ire'Mont Jones IeShawn Williams Ire Browning Ire J. Jones Ire J. Jones Ire Purcell Ire Purcell Ire Purcell Ire Waun Williams Ire Henningsen Ire Hennin	2 at Sea. (9/12)	0 49 (81/6) 1001 (81/6) 1	0 52 BRO (958) 1 1 1 1 1 4	1 1 S 20	0 78 S 20 (9/01) pur si 2.5 0.5 1.5 0.5 1	0 78 22 G (LV01) 24 T E 1 1 2 AME	0 54 AME (82/01) FAM: 93 2 0.5 0.5 3	1 64 64 6-BY- (00:01) at Par 1 1 1	0 56 GAM 1 1 E IN	0 60 E S. (11/50) TER(0	0 71 ACK (12/12) at Car. (11/27)	0 811 CHAI (b/Zt) 1881 te 2 1	0 62 RT (15/11) 1	0 60 60 82 WH. (12/18)	at LAR (12/25)	at K.C. (1/1)	vs. LAC (1/8)
orathan Kongbo OTALS Gradley Chubb Ire'Mont Jones JeShawn Williams Jeron Browning Josey Jewell J.J. Jones Jendy Gregory Jenathon Cooper Jike Purcell Jik Bonitto Jenes	0 54 (3/15) 2 at Sea. (9/17)	0 49 (81/6) 1001 (81/6) 1	0 52 BRO (9/5) -1 8 9 1 1 1 1 1 1 MCO	1 1 S 20	0 78 S 20 (9/01) pur si 2.5 0.5 1.5 0.5 1	0 78 22 G (LV01) 24 T E 1 1 2 AME	0 54 AME (82/01) FAM: 93 2 0.5 0.5 3	1 64 64 6-BY- (00:01) at Par 1 1 1	0 56 GAM 1 1 E IN	0 60 E S. (11/50) TER(0	0 71 ACK (12/12) at Car. (11/27)	0 81 CHAI (b/21) leg te 2 1	0 62 RT (15/11) 1	0 60 60 82 WH. (12/18)	at LAR (12/25)	at K.C. (1/1)	
Bradley Chubb Ore'Mont Jones DeShawn Williams Baron Browning Boosey Jewell D.J. Jones Bondy Gregory Bonathon Cooper Alike Purcell Bik Bonitto C'Waun Williams Matt Henningsen Bacob Martin	0 54 (3/15) 2 at Sea. (9/17)	0 49 (81/6) 1001 (81/6) 1	0 52 BRO (9/5) -1 8 9 1 1 1 1 1 1 MCO	1 1 S 20	0 78 S 20 (9/01) pur si 2.5 0.5 1.5 0.5 1	0 78 22 G (LV01) 24 T E 1 1 2 AME	0 54 AME (82/01) FAM: 93 2 0.5 0.5 3	1 64 64 6-BY- (00:01) at Par 1 1 1	0 56 GAM 1 1 E IN	0 60 E S. (11/50) TER(0	0 71 ACK (12/12) at Car. (11/27)	0 81 CHAI (b/21) leg te 2 1	0 62 RT (15/11) 1	0 60 60 82 WH. (12/18)	at LAR (12/25)	at K.C. (1/1)	
Bradley Chubb Dre'Mont Jones DeShawn Williams Baron Browning Jo. J. Jones Bondy Gregory Bonathon Cooper Mike Purcell Wiki Bonitto C'Waun Williams Matt Henningsen Bacob Martin	0 54 (3/15) 2 at Sea. (9/17)	0 49 (81/6) 1001 (81/6) 1	0 52 BRO (9/5) -1 8 9 1 1 1 1 1 1 MCO	1 1 S 20	0 78 S 20 (9/01) pur si 2.5 0.5 1.5 0.5 1	0 78 22 G (LV01) 24 T E 1 1 2 AME	0 54 AME (82/01) FAM: 93 2 0.5 0.5 3	1 64 64 6-BY- (00:01) at Par 1 1 1	0 56 GAM 1 1 E IN	0 60 E S. (11/50) TER(0	0 71 ACK (12/12) at Car. (11/27)	0 81 CHAI (b/21) leg te 2 1	0 62 RT (15/11) 1	0 60 60 82 WH. (12/18)	at LAR (12/25)	at K.C. (1/1)	
Gradley Chubb Gradley Chubb GreyMont Jones Geshawn Williams Group Growning Gosey Jewell Go.J. Jones Grandy Gregory Gonathon Cooper Alike Purcell Grwaun Williams Matt Henningsen Gradb Martin GOTALS	2 at Sea. (9/12)	0 49 (9/18) 2 2 1	0 52 BRO (958) 1 1 1 1 1 4	0 71 NCO	0 78 S 20 (9(10) 19 19 25 5 5 5 5 5 5 5 5 5 5 5 5 5 5 5 5 5 5	0 78 22 G (LV0L) at LAC (10T)	0 54 AME (62/01) FAN '9 2 0.5 0.5 0.5	1 64 BY- (00/01) or 1 to 1 2 GAM (00/01) or 1 to 1 2	at Ten. (11/13) at Ten. (11/13)	0 60 E S/ (11/20) 1 1 1 1	0 71 ACK (12/1). as tear (1/1/21)	0 81 CHAI (b/21) reg te 2 1 1 4 10N	0 62 RT (15/11) 1 1 2 2	ws. Ari. (12/18) 82 C 7 C 7 C 7 C 7 C 7 C 7 C 7 C 7 C 7 C	at LAR (12/26)	at K.C. (1/1) at K.C. (1/1)	vs. LAC (1/8)
Bradley Chubb Dre'Mont Jones DeShawn Williams Baron Browning Josey Jewell D.J. Jones Randy Gregory Jonathon Cooper Mike Purcell Witwaun Williams Matt Henningsen Jacob Martin TOTALS	0 54 (3/15) 2 at Sea. (9/17)	0 49 (81/6) 1001 (81/6) 1	0 52 BRO (9/5) -1 8 9 1 1 1 1 1 1 MCO	1 1 S 20	0 78 S 20 (9/01) pur si 2.5 0.5 1.5 0.5 1	0 78 22 G (LV01) 24 T E 1 1 2 AME	0 54 AME (82/01) FAM: 93 2 0.5 0.5 3	1 64 64 6-BY- (00:01) at Par 1 1 1	0 56 GAM 1 1 E IN	0 60 E S. (11/50) TER(0	0 71 ACK (12/12) at Car. (11/27)	0 81 CHAI (b/21) leg te 2 1	ws. K.C. (12/11) 23 CHA	0 60 60 72 ws. Ari. (12/18) 3	at LAR (12/25)	at K.C. (1/1)	
Bradley Chubb Dre'Mont Jones DeShawn Williams Baron Browning Josey Jewell D.J. Jones Randy Gregory Jonathon Cooper Mike Purcell Wik Bonitto ("Waun Williams Matt Henningsen Jacob Martin TOTALS	0 54 (3/15) 2 at Sea. (9/17)	0 49 (81/6) 1001 (81/6) 1	0 52 BRO (9/5) -1 8 9 1 1 1 1 1 1 MCO	1 1 S 20	0 78 S 20 (9/01) 14 S 2.5 0.5 1.5 0.5 1 6 22 G	0 78 22 G (LV01) 24 T E 1 1 2 AME	0 54 AME (82/01) FAM: 93 2 0.5 0.5 3	1 64 BY- (00/01) or 1 to 1 2 GAM (00/01) or 1 to 1 2	0 56 GAM 1 1 E IN	0 60 E S. (11/50) TER(0	0 71 ACK (12/12) at Car. (11/27)	0 81 CHAI (b/21) reg te 2 1 1 4 10N	0 62 RT (15/11) 1	ws. Ari. (12/18) 82 C 7 C 7 C 7 C 7 C 7 C 7 C 7 C 7 C 7 C	at LAR (12/25)	at K.C. (1/1) at K.C. (1/1)	
Bradley Chubb Dre'Mont Jones DeShawn Williams Baron Browning Losey Jewell D.J. Jones Randy Gregory Lonathon Cooper Mike Purcell Mik Bonitto ("Waun Williams Matt Henningsen Lacob Martin FOTALS	0 54 (3/15) 2 at Sea. (9/17)	0 49 (81/6) 1001 (81/6) 1	0 52 BRO (9/5) -1 8 9 1 1 1 1 1 1 MCO	1 1 S 20	0 78 S 20 (9/01) pur si 2.5 0.5 1.5 0.5 1	0 78 22 G (LV01) 24 T E 1 1 2 AME	0 54 AME (82/01) FAM: 93 2 0.5 0.5 3	1 64 BY- (00/01) or 1 to 1 2 GAM (00/01) or 1 to 1 2	0 56 GAM 1 1 E IN	0 60 E S. (11/50) TER(0	0 71 ACK (12/12) at Car. (11/27)	0 81 CHAI (b/21) reg te 2 1 1 4 10N	0 62 RT (1/21) 1 2 CHA 1 2 CHA1 1 2 CHA1 1	0 60 60 72 ws. Ari. (12/18) 3	at LAR (12/25)	at K.C. (1/1) at K.C. (1/1)	
Bradley Chubb Dre'Mont Jones DeShawn Williams Baron Browning Bosey Jewell D.J. Jones Brandy Gregory Bonathon Cooper Mike Purcell Wike Purcell Wike Bonitto C'Waun Williams Matt Henningsen Blacob Martin FOTALS Dustin Simmons Pat Surtain II Caden Sterns Blosey Jewell	0 54 (3/15) 2 at Sea. (9/17)	0 49 (81/6) 1001 (81/6) 1	0 52 BRO (9/5) -1 8 9 1 1 1 1 1 1 MCO	1 1 S 20	0 78 S 20 (9/01) 14 S 2.5 0.5 1.5 0.5 1 6 22 G	0 78 22 G (LV01) 24 T E 1 1 2 AME	0 54 AME (82/01) FAM: 93 2 0.5 0.5 3	1 64 -BY- (00(01) : set to 1 1 2 GAM	0 56 GAM 1 1 E IN	0 60 E S. (11/50) TER(0	0 71 ACK (12/12) at Car. (11/27)	0 81 CHAI (b/21) reg te 2 1 1 4 10N	ws. K.C. (12/11) 23 CHA	0 60 60 72 ws. Ari. (12/18) 3	at LAR (12/25)	at K.C. (1/1) at K.C. (1/1)	
Gradley Chubb Gradley Chubb Gre'Mont Jones DeShawn Williams Baron Browning Bosey Jewell J. J. Jones Randy Gregory Conathon Cooper Alike Purcell Hik Bonitto C'Waun Williams Matt Henningsen Hacob Martin COTALS Date Surtain II Caden Sterns Hoosey Jewell C'Waun Williams	0 54 (3/15) 2 at Sea. (9/17)	0 49 (81/6) 1001 (81/6) 1	0 52 BRO (9/5) -1 8 9 1 1 1 1 1 1 MCO	1 1 S 20	0 78 S 20 (9/01) 14 S 2.5 0.5 1.5 0.5 1 6 22 G	0 78 22 G (LV01) ONT IR 1 2 AME	0 54 AME (82/01) FAM: 93 2 0.5 0.5 3	1 64 BY- (00/01) or 1 to 1 2 GAM (00/01) or 1 to 1 2	0 56 GAM 1 1 E IN	0 60 E S. (11/50) TER(0	0 71 ACK (12/12) at Car. (11/27)	0 81 CHAI (b/21) reg te 2 1 1 4 10N	0 62 RT (1/21) 1 2 CHA 1 2 CHA1 1 2 CHA1 1	0 60 60 72 ws. Ari. (12/18) 3	at LAR (12/25)	at K.C. (1/1) at K.C. (1/1)	
oradley Chubb re'Mont Jones deShawn Williams aron Browning osey Jewell J.J. Jones dandy Gregory onathon Cooper flike Purcell lik Bonitto "Waun Williams fatt Henningsen acob Martin OTALS ustin Simmons at Surtain II daden Sterns osey Jewell "Waun Williams aron Browning	0 54 (3/15) 2 at Sea. (9/17)	0 49 (81/6) 1001 (81/6) 1	0 52 BRO (9/5) -1 8: 8: 4 NCO	1 1 S 20	0 78 S 20 (9/01) 14 S 2.5 0.5 1.5 0.5 1 6 22 G	0 78 22 G (LV01) 24 T E 1 1 2 AME	0 54 AME (82/01) FAM: 93 2 0.5 0.5 3	1 64 -BY- (00(01) : set to 1 1 2 GAM	0 56 GAM 1 1 E IN	0 60 E S. (11/50) TER(0	0 71 ACK (12/12) at Car. (11/27)	0 81 CHAI (b/21) reg te 2 1 1 4 10N	0 62 RT (1/21) 1 2 CHA 1 2 CHA1 1 2 CHA1 1	0 60 60 72 ws. Ari. (12/18) 3	at LAR (12/25)	at K.C. (1/1) at K.C. (1/1)	
Bradley Chubb Dre'Mont Jones DeShawn Williams Baron Browning Josey Jewell D.J. Jones Randy Gregory Jonathon Cooper Mike Purcell Wik Bonitto ("Waun Williams Matt Henningsen Jacob Martin TOTALS	0 54 (3/15) 2 at Sea. (9/17)	0 49 (81/6) 1001 (81/6) 1	0 52 BRO (9/5) -1 8 9 1 1 1 1 1 1 MCO	1 1 S 20	0 78 S 20 (9/01) 14 S 2.5 0.5 1.5 0.5 1 6 22 G	0 78 22 G (LV01) ONT IR 1 2 AME	0 54 AME (82/01) FAM: 93 2 0.5 0.5 3	1 64 -BY- (00(01) : set to 1 1 2 GAM	0 56 GAM 1 1 E IN	0 60 E S. (11/50) TER(0	0 71 ACK (12/12) at Car. (11/27)	0 81 CHAI (b/21) reg te 2 1 1 4 10N	0 62 RT (1/21) 1 2 CHA 1 2 CHA1 1 2 CHA1 1 2 CHA1 1 2 CHA1 1 2 CHA1 1 1 2 CH	0 60 60 72 ws. Ari. (12/18) 3	at LAR (12/25)	at K.C. (1/1) at K.C. (1/1)	

GAME								ON
	W/L	KICKOFF	LENGTH	ATTN.	TEMP.	TV	BROADCAST CREW	OFFICIALS
at Sea. (9/12)	L, 16-17	5:15 PM PDT	2:57	68,965	74° F	ESPN	Joe Buck Troy Aikman Lisa Salters	REF: Clete Blakeman (34); UMP: Tab Slaughter (110); DJ: Dana McKenzie (8); LJ: Julian Mapp (10); FJ: Terry Brown (43); SJ: Lo van Pham (99); BJ: Perry Paganelli (46); RO: Chad Adams
vs. Hou. (9/18)	W, 9-16	2:25 PM MDT	3:04	76,191	77° F	CBS	Andrew Catalon James Lofton Michael Grady	REF: Carl Cheffers (51); UMP: Brandon Cruse (22); DJ: Mike Carr (63); LJ: Jeff Seeman (45); FJ: Nate Jones (33); SJ: Eugene Hall (103); BJ: Matt Edwards (96); RO: Kevin Brown
vs. S.F. (9/25)	W, 10-11	6:20 PM MDT	3:05	77,021	73° F	NBC	Mike Turico Cris Collinsworth Melissa Stark	REF: Shawn Hochuli (83); UMP: Terry Killens Jr. (77); DJ: Patrick Holt (106); LJ: Greg Bradley (98); FJ: Anthony Flemming (90); SJ: Chad Hill (125); BJ: Rich Martinez (39); RO: Tyler Cerimeli
at L.V. (10/2)	L, 23-32	1:25 PM PDT	3:09	62,332	Indoors	CBS	Kevin Harlan Trrent Green Melanie Collins	REF: Land Clark (130); UMP: Paul King (121); DJ: Tom Stephan (68); LJ: Brian Bolinger (40); FJ: Michael Banks (72); SJ: Dominique Pender (114); BJ: Greg Meyer (78); RO: Randy Campbell
vs. Ind. (10/6)	L, 9-12	6:15 PM MDT	3:30	76,667	69° F	Prime Video	Al Michaels Kirk Herbstreit Kaylee Hartung	REF: Brad Rodgers (126); UMP: Carl Paganelli (124); DJ: Kent Payne (79); LJ: Thomas Eaton (70); FJ: Aaron Santi (50); SJ: Anthony Jeffries (36); BJ: Greg Steed (12); RO: Bob Hubbell
at LAC (10/17)	L, 16-19	5:15 PM PDT	3:19	70,240	69° F	ESPN	Joe Buck Troy Aikman Lisa Salters	REF: Ron Torbert (62); UMP: Mark Pellis (131); DJ: Max Causey (84); LJ: Tim Podraza (47); FJ: Ryan Dickerson (25); SJ: Keith Washington (7); BJ: Tony Josselyn (67); RO: Denise Crudup
vs. NYJ (10/23)	L, 9-16	2:05 PM MDT	3:18	76,624	64° F	CBS	lan Eagle Charles Davis Evan Washburn	REF: Bill Vinovich (52); UMP: Alex Moore (49); DJ: Jerry Bergman (91); LJ: Mark Perlman (9); FJ: Joe Blubaugh (57); SJ: Jimmy Buchanan (86); BJ: Jimmy Russell (82); RO: Mark Butterworth
vs. Jac. (10/30)	W, 21-17	1:30 PM GMT	2:58	86,215	61° F	ESPN+	Steve Levy Louis Riddick Dan Orlovsky Laura Rutledge	REF: Adrian Hill (29); UMP: Roy Ellison (81); DJ: David Oliver (24); LJ: Kevin Codey (16); FJ: Mearl Robinson (31); SJ: Jim Quirk (5); BJ: Keith Ferguson (61); RO: Roddy Ames
at Ten. (11/13)	L, 10-17	12:00 PM CST	3:20	69,240	35° F	CBS	Andrew Catalon James Lofton Amanda Renner	REF: Scott Novak (1); UMP: Bryan Neale (92); DJ: Derick Bowers (74); LJ: Walt Coleman IV (65); FJ: Trawick Boger (2); SJ: David Meslow (118); BJ: Dino Paganelli (105); RO: Matt Sumstine
vs. L.V. (11/20)	L, 16-22	2:05 PM MST	3:11	76,054	46° F	FOX	Adam Amin Mark Schlereth Kristina Pink	REF: Shawn Smith (14); UMP: Bryan Neale (92); DJ: Mark Hittner (28); LJ: Mike Dolce (123); FJ: Dyrol Prioleau (109); SJ: Clay Reynard (18); BJ: Dino Paganello (105); RO: Mike Wimmer
at Car. (11/27)	L, 10-23	1:00 PM EST	3:06	70,644	65° F	FOX	Chris Myers Robert Smith Jen Hale	REF: Clay Martin (19); UMP: Fred Bryan (11); DJ: Jerod Phillips (6); LJ: Maia Chaka (100); FJ: James Coleman (95); SJ: Dave Hawkshaw (107); BJ: Greg Wilson (119): RO: Brian Matoren
at Bal. (12/4)	L, 9-10	1:00 PM EST	2:56	70,443	43° F	CBS	Kevin Harlan Trent Green Melanie Collins	REF: Alex Kemp (55); UMP: Mike Morton (89); DJ: Danny Short (113); LJ: Jeff Bergman (32); BJ: Scott Helverson (93); FJ: John Jenkins (117); SJ: Dale Shaw (104); RO: Mike Chase
vs. K.C. (12/11)	L, 28-34	2:05 PM MST	3:11	76,076	62° F	CBS	lan Eagle Charles Davis Evan Washburn	REF: Craig Wrolstad (4); UMP: Steve Woods (54); DJ: Jim Mello (48); LJ: Tripp Sutter (37); FJ: Jeff Shears (60); SJ: Jeff Lamberth (21); BJ: Grantis Bell (27); RO: Kevin Stine
vs. Ari. (12/18)	W, 24-15	2:05 PM MST	2:58	75,179	39° F	FOX	Chris Myers Robert Smith Jen Hale	REF: Jerome Boger (23); UMP: Barry Anderson (20); DJ: Frank LeBlanc (44); LJ: Rusty Baynes (59); FJ: Mike Weatherford (116); SJ: Jonah Monroe (120); BJ: Steve Patrick (17); RO: Saleem Choudhry
at LAR (12/25)	L, 14-51	1:30 PM PST	2:58	71,525	82° F	CBS/Nickelodeon	Jim Nantz Tony Romo Tracy Wolfson	REF: Ron Torbert (62); UMP: Barry Anderson (20); DJ: Frank LeBlanc (44); LJ: Maia Chaka (100); FJ: Alonzo Ramsey III (80); SJ: Anthony Jeffries (36); BJ: Greg Yette (38); RO: Denise Crudup
at K.C. (1/1)	L, 24-27	12:00 PM CST	3:04	73,571	53° F	CBS	Greg Gumble Andrew Archuleta AJ Ross	REF: Tra Blake (33); UMP: Tony Michalek (115); DJ: Patrick Turner (13); LJ: Mark Stewart (75); FJ: Tom Hill (97); SJ: Don Willard (58); BJ: Todd Prukop (30); RO: Andrew Lambert
vs. LAC (1/8)	-	2:25 PM MST	-	-	-	CBS	-	-





Seahawks 17, Broncos 16

Monday, Sept. 12, 2022 • 5:15 p.m. PDT • Lumen Field • Seattle

WEATHER: Sunny, 74°, Wind E 6 mph • TIME: 2:57 • ATTENDANCE: 68,965

The Denver Broncos and new Head Coach Nathaniel Hackett opened the season on the road at Seattle, taking on the Seahawks on *Monday Night Football*.

Brand new quarterback Russell Wilson made his Broncos debut against his old team and put up impressive stats in a hostile environment, completing 29-of-42 passes (69.0%) for 340 yards with one score for a 101.3 passer rating.

Wide receiver Jerry Jeudy had an impressive day for Denver, catching four of Wilson's passes for 102 yards, the third 100-yard receiving game of his career to this point. Jeudy's highlight came in the second half, grabbing a ball from a Seahawks' defender and turning it into a 67-yard touchdown reception in the second quarter.

On defense, safety Justin Simmons and inside linebacker Alex Singleton led the charge in tackles with each registering nine on the day. Outside linebacker Bradley Chubb also made his presence known to Seattle, sacking Seahawks quarterback Geno Smith twice in the fourth quarter, including a strip-sack, for his fifth-career multi-sack game.

The Seahawks got on the board early, taking the opening drive down the length of the field and was capped off by a 38-yard pass from Smith to tight end Will Dissly to grab the 7-0 lead.

Denver would respond right back with a scoring drive of their own, going 77 yards in nine plays and was wrapped up by a field goal by kicker Brandon McManus to make the score 7-3.

It looked as though Seattle was about to extend their lead on their second drive of the game, but the Broncos defense stood up to the challenge, denying the Seahawks on a fourth down and one from the Denver seven-yard line.

Seattle would convert on their next opportunity to score points though, kicking a field goal on their first possession of the second quarter to make the score 10-3.

It would not take too long for Denver to respond, driving 75 yards on three plays to tie the game after Wilson connected with Jeudy on a 67-yard pass for the score.

Seattle responded right back again, going 75 yards on seven plays to give themselves the lead again, this time at 17-10. A field goal at the end of the half by Denver would cut the lead to 17-13 at half.

The second half got off to a rough start for the Broncos, who would fumble twice at the goal line for Seattle, both of which proved to be costly at the end.

Denver's defense stepped it up in the second half though to keep the Broncos in the game, allowing only 34 total yards in the final two quarters.

The game would come down to the last play of the game, as McManus, who was 3-of-3 to this point, would miss the 64-yard attempt with 0:15 remaining in the game, sealing the win for Seattle.

OFFICIALS:

Referee — Clete Blakeman (34); Umpire — Tab Slaughter (110); Down Judge — Dana McKenzie (8); Line Judge — Julian Mapp (10); Field Judge — Terry Brown (43); Side Judge — Lo van Pham (99); Back Judge — Perry Paganelli (46): Replay — Chad Adams

DENVER BRONCOS

OFFE	MCE		DEFEN	ICE .	
			DELL	IOL	
WR	14	C. Sutton	DE	93	D. Jones
TE	83	A. Beck	DT	97	Dj. Jones
LT	72	G. Bolles	DE	99	D. Williams
LG	66	D. Risner	SLB	55	B. Chubb
C	79	L. Cushenberry	WLB	5	R. Gregory
RG	77	Q. Meinerz	ILB	49	A. Singleton
RT	73	C. Fleming	ILB	50	J. Griffith
TE	87	E. Tomlinson	LCB	2	P. Surtain
WR	10	J. Jeudy	RCB	23	R. Darby
RB	33	J. Williams	SS	22	K. Jackson
QB	3	R. Wilson	FS	31	J. Simmons

BRONCOS SUBSTITUTIONS: WR 1 K.Hamler, S 6 P.Locke, K 8 B.McManus, WR 12 M.Washington, WR 16 T.Cleveland, P 17 C.Waitman, CB 20 D.Phillips, CB 21 K.Williams, RB 25 M.Gordon, RB 26 M.Boone, CB 27 D.Mathis, S 30 C.Sterns, ILB 40 J.Stradd, LS 46 J.Bobenmoyer, OLB 53 J.Cooper, LB 56 B.Browning, C 60 L.Wattenberg, G 61 G.Glasgow, T 76 C.Anderson, TE 82 E.Saubert, TE 85 A.Okwuegbunam, DE 91 M.Henningsen, OLB 94 A.Patrick, DL 98 M.Purcell DID NOT PLAY: OB 4 B.Rypien, OLB 42 N.Boniti INACTIVE: WR 15 J.Virgil, S 32 D.Turmer-Yell, ILB 47 J.J.ewell, OL 57 B.Turmer, DL 96 E.Uwazurika.

SEATTLE SEAHAWKS

OFFE	NSE		— DEFEN	ISE -	
WR	14	D. Metcalf	OLB	10	U. Nwosu
LT	67	C. Cross	DE	93	S. Harris
LG	60	P. Haynes	NT	99	A. Woods
C	63	A. Blythe	DE	97	P. Ford
RG	66	G. Jackson	OLB	52	D. Taylor
RT	72	A. Lucas	ILB	56	J. Brooks
TE	89	W. Dissly	ILB	57	C. Barton
WR	16	T. Lockett	LCB	30	M. Jackson
QB	7	G. Smith	RCB	27	T. Woolen
TE	87	N. Fant	SS	33	J. Adams
RB	20	R. Penny	FS	6	Q. Diaas

SEAHAWKS SUBSTITUTIONS: WR 1 D.Eskridge, P 4 M.Dickson, K 5 J.Myers, CB 8 C.Bryant, WR 11 M.Goodwin, SS 13 J.Jones, WR 19 P.Hart, CB 28 J.Jones, BR 25 T.Homer, SS 26 R.Neal, CB 28 J.Coleman, RB 31 D.Dallas, FS 35 J.Blount, DE 40 D.Johnson, LB/FB 44 N.Bellore, LS 46 C.Tinker, LB 53 B.Mafe, LB 58 T.Muse, C/G 61 K.Fuller, DE 77 O.Jefferson, T78 S.Forsythe, WR 35 D.Young, TE 84 C.Parkinson, DT 90 B.Mone DID NOT PLAY: QB 2 D.Lock, T74 J.Curhan INACTIVE: RB 9 K.Walker, CB 21 A.Burns, CB 24 I.Dunn, G 68 D.Lewis, LS 69 T.Ott, DT 95 M.Adams.

	1 2 3 4 OT TOTAL							FIELD GOALS	S (made () & mi	ssed)		
	Denver B Seattle S	roncos eahawks	3 7	10 10	0 0	3 0	0 0	16 17		B. McManus J. Myers	(30) (40 (49)) (26) 6	4WL
Team	Qtr	Clock Time	PLAY DE	SCRIPTIO	N (Extra Po	oint) (Driv	e Info)				1	SC(Visitor	ORE Home
Seahawks	1	11:26	W.Dissly 3	88 yd. pass	from G.Smit	ı (J.Myers l	(ick) (6-70	, 3:34)				0	7
Broncos	1	6:55	B.McMani	ıs 30 yd. Fie	ld Goal (9-7	7, 4:31)						3	7
Seahawks	2	7:20	J.Myers 4	9 yd. Field G	ioal (9-50, 5	54)						3	10
Broncos	2	5:34	J.Jeudy 67	7 yd. pass fr	om R.Wilson	n (B.McMan	us kick) (3	1-75, 1:46)				10	10
Seahawks	2	2:24	C.Parkinso	n 25 yd. pa	ss from G.S.	nith (J.Mye	rs kick) (7-	-75, 3:10)				10	17
Broncos	2	0:00	B.McManu	ıs 40 yd. Fie	ld Goal (9-5	7, 2:24)						13	17
Broncos	4	6:13	B.McManu	ıs 26 vd. Fie	ld Goal (15-	72. 6:37)						16	17

									~										
							FINA	L IN	DIVIDU	JAL STATISTIC	CS								
		D	enve	er Bro	ncos								S	eattle S	Seaha	awks			
RUSHING		ATT		YDS		AVG		LG	TD	RUSHING		1	ATT	YD	S	AVG	- 1	LG	TD
M.Gordon		12		58		4.8		13	0	R.Penny			12	6	0	5.0		26	0
J.Williams		7		43		6.1		13	0	G.Smith			6		4	2.3		14	0
R.Wilson		1		2		2.0		2	0	T.Homer			1		2	2.0		2	0
TOTAL		20		103		5.2		13	0	TOTAL			19	7	6	4.0		26	0
					TKD/										TK				
PASSING	ATT	CMP	YE		YD	TD	LG	IN	Rtg.	PASSING	A1		MP	YDS		D TO		IN	Rtg.
R.Wilson	42	29	34	40	2/10	1	67t	0	101.3	G.Smith	2	28	23	195	2/1	8 2	2 38t	0	119.5
TOTAL	42	29	34	40	2/10	1	67t	0	101.3	TOTAL	2	28	23	195	2/1	8 2	2 38t	0	119.5
PASS RECEIVING		TAR			YDS		VG	LG	TD	PASS RECEIVING		1	TAR	NO		YDS	AVG	LG	TD
J.Williams		12		11	65		5.9	13	0	D.Metcalf			7	7		36	5.1	15	0
A.Okwuegbunam		6		5	33	6	6.6	12	0	W.Dissly			3	3		43	14.3	38t	1
J.Jeudy		7		4	102	25	5.5	67t	1	T.Lockett			4	3		28	9.3	17	0
C.Sutton		7		4	72	18	3.0	30	0	N.Fant			4	3		16	5.3	13	0
A.Beck		3		2	52	26	5.0	27	0	C.Parkinson			2	2		43	21.5	25t	1
M.Gordon		2		2	14	7	7.0	8	0	M.Goodwin			2	2		22	11.0	16	0
M.Boone		1		1	2	2	2.0	2	0	R.Pennv			3	2		7	3.5	4	0
K.Hamler		1		0	0		_	_	0	D.Eskridge			2	1		0	0.0	0	0
E.Saubert		1		0	0		_	_	0										
E.Tomlinson		1		0	0		_	_	0										
TOTAL		41		29	340	11	.7	67t	1	TOTAL			27	23		195	8.5	38t	2
INTERCEPTIONS			NO .	YE		AVG		LG	TD	INTERCEPTIONS				NO ZO	YDS		VG	LG	TD
TOTAL			0		0	0.0		0	0	TOTAL				0	0		0.0	0	0
PUNTING	NO	YD)S	AVG		NET	TB	IN20	LG	PUNTING		NO		YDS	AVG	NE	т тв	IN20) LG
C.Waitman	1		36	36.0		36.0	0	1	36	M.Dickson		2		101	50.5	49.			
TOTAL	1		36	36.0		6.0	Ō	1	36	TOTAL		2		101	50.5	49.		Ċ	
PUNT RETURNS		1	10	YDS	A۱	/G	FC	LG	TD	PUNT RETURNS				NO	YDS	AVG	FC	LO	a TD
M.Washington			1	3	3	.0	0	3	0	T.Lockett				0	0	_	. 0	_	- 0
[DOWNED]			1	ō	0	.0	Ō	0	0					-	-		-		-
TOTAL			1	3	3	.0	Ō	3	0	TOTAL				0	0	_	. 0	_	- 0
KICKOFF RETURNS		ı	10	YDS	A۱	/G	FC	LG	TD	KICKOFF RETURN	S			NO	YDS	AVG	FC	LG	a TD
M.Washington			3	51	17	.0	0	21	0	C.Board				3	77	25.7	. 0	30	0 0
[TOUCHBACK]			1	0		.0	0	-0	0	[TOUCHBACK]				1	0	0.0		(
TOTAL			3	51	17	.0	0	21	0	TOTAL				3	77	25.7	0	30	0 0
Denver Broncos		Own				Орр.			Out	Seattle Seahawks		0	wn			0	pp.		Out
FUMBLES Fun	ı Lost	Rec.	Yds	TD	FF	Rec.	Yds	TD	Bnds			Lost R		Yds	TD		րբ. ec. Yo	ls TD	
M.Gordon		Hec.	0	0	0	Hec.	rus O	0	Bnus O	D.Metcalf	rum 1	LOST H	0	0	0	0		0 (
J.Williams		0	0	0	0	0	0	0	0	R.Penny	1	0	0	0	0	0	-	0 (
		0	0	0	1	0	-	0	0		1	0	-	0	0	0		0 (
			0		1		0			G.Smith	0		0			0			
		0	-	0		0	0	0	0	A.Blythe		0		0	0	-		0 0	
	0	0	0	0	1	0	0	0	0	C.Cross	0	0	1	0	0	0		0 0	
J.Simmons	0 0	0	0	0	0	1	17	0	0	Q.Diggs	0	0	0	0	0	1	-	0 0	
																			0 0
										U.Nwosu	0	0	0	0	0	1		0 0	
TOTAL	2 2	0	0	0	3	1	17	0	0	U.Nwosu M.Jackson TOTAL	0 0 3	0 0 1	0	0	0	1 0 2	2	8 (0

	F	INAL TEAM	STATISTICS		
	BRONCOS	SEAHAWKS		BRONCOS	SEAHAWKS
TOTAL FIRST DOWNS	20	19	FGs - PATs Had Blocked	0-0	0-0
By Rushing	5	3	Net Punting Average	36.0	49.0
By Passing	13	9	TOTAL RETURN YARDAGE (Not Including Kickoffs)	3	0
By Penalty	2	7	No. and Yards Punt Returns	1-3	0-0
THIRD DOWN EFFICIENCY	8-15-53.3%	6-11-54.5%	No. and Yards Kickoff Returns	3-51	3-77
FOURTH DOWN EFFICIENCY	0-1-0.0%	0-1-0.0%	No. and Yards Interception Returns	0-0	0-0
TOTAL NET YARDS	433	253	PENALTIES Number and Yards	12-106	5-77
Total Offensive Plays (inc. times thrown passing)		49	FUMBLES Number and Lost	2-2	3-1
Average gain per offensive play	6.8	5.2	TOUCHDOWNS	1	2
NET YARDS RUSHING	103	76	Rushing	0	0
Total Rushing Plays	20	19	Passing	. 1	2
Average gain per rushing play	5.2	4.0	EXTRA POINTS Made-Attempts	1-1	2-2
Tackles for a loss-number and yards	3-4	0-0	Kicking Made-Attempts	1-1	2-2
NET YARDS PASSING	330	177	FIELD GOALS Made-Attempts	3-4	1-1
Times thrown - yards lost attempting to pass	2-10	2-18	RED ZONE EFFICIENCY	0-4-0.0%	0-2-0.0%
Gross yards passing	340	195	GOAL TO GO EFFICIENCY	0-3-0.0%	0-0-0.0%
PASS ATTEMPTS-COMPLETIONS-HAD INTERCEPT		28-23-0	SAFETIES	.0	.0
Avg gain per pass play (inc.# thrown passing)	7.5	5.9	FINAL SCORE	16	1/
KICKOFFS Number-In End Zone-Touchbacks	4-3-1	4-3-1	TIME OF POSSESSION	33:39	26:21
PUNTS Number and Average	1-36.0	2-50.5			
Had Blocked	0	0			

					В	RONG	COSE)EFEN	ISIVE STATI	STICS							
							(4	Press B	ox Totals)								
PLAYER	UT	Α	TT	S-YDS	- 1	PD	FF	FR	PLAYER	UT	Α	TT	S-YDS	- 1	PD	FF	FR
A.Singleton	3	6	9	0-0	0	0	0	0	D.Williams	0	2	2	0-0	0	0	0	0
J.Simmons	2	7	9	0-0	0	0	0	1	D.Jones	1	0	1	0-0	0	0	0	0
R.Darby	5	1	6	0-0	0	1	1	0	J.Cooper	1	0	1	0-0	0	0	0	0
B.Chubb	4	2	6	2-18	0	0	1	0	B.Browning	1	0	1	0-0	0	0	0	0
Dj.Jones	3	1	4	0-0	0	1	0	0	R.Gregory	0	1	1	0-0	0	0	1	0
P.Surtain	3	1	4	0-0	0	0	0	0	C.Sterns	0	1	1	0-0	0	0	0	0
J.Griffith	3	0	3	0-0	0	0	0	0	M.Purcell	0	1	1	0-0	0	0	0	0
K.Jackson	2	1	3	0-0	0	0	0	0	Team Totals	30	24	54	2-18	0	2	3	1
K.Williams2	2	0	2	0-0	0	0	0	0									



Broncos 16, Texans 9

Sunday, Sept. 18, 2022 • 2:25 p.m. MDT • Empower Field at Mile High • Denver

WEATHER: Sunny, 77°, Wind N 11 mph • TIME: 3:04 • ATTENDANCE: 76,191

The Broncos fought hard in their home opener to pick up their first win of the season and first win in Head Coach Nathaniel Hackett's career, defeating the Texans 16-9.

In a defensive struggle throughout most of the first part of the game, Denver opened it up in the fourth guarter, scoring 10 unanswered points after entering the final frame trailing by 3.

WR Courtland Sutton was the headline for the offense, totaling 122 receiving yards, the second-most in his career at the time, on seven catches (17.4 avg.). TE Eric Saubert caught the game-winning touchdown pass from QB Russell Wilson in the fourth quarter for the second score of his career while RB Javonte Williams broke the 1,000-yard rushing mark for his career with his 75-yard game.

DE Dre'Mont Jones led the defensive effort, posting his fifth-career multi-sack game while OLB Randy Gregory got in on the action, posting a strip-sack of his own late in the fourth guarter. Denver did not allow a touchdown in the game, marking the first time that has happened since Week 3 of last season vs. NYJ (9/26/21). The defense also held Houston to 2-of-13 (15.4%) on third down

K Brandon McManus went 3-for-3 on the day, getting him over the 200 career field goals made mark and making him the ninth active kicker at the time to reach that mark and second in Broncos history.

The game would get off to a slow start as both teams would fail to convert on any points on the first few drives, but Denver would get on the board first with a McManus 20-yard field goal.

Houston would return the favor, making a 40-yard kick of their own when they got the ball. The Texans took a 6-3 lead on their next drive after K Ka'imi Fairbairn nailed another attempt from 44 yards.

The Broncos would get on the board right before the half to tie the game as McManus would hit from 24 yards with 0:23 remaining in the half.

While Denver got off on the wrong foot in the second half after a LB Christian Kirksey interception, Wilson would be on point the rest of the game, going 8-of-11 for 126 yards with 1 touchdown to help lead the team to the win.

Houston would only manage another field goal after starting in Denver territory and the defenses for both teams would keep the offenses in check for the remainder of the quarter.

It would not take long for the Broncos to get back in front at the start of the fourth quarter, as Wilson found Saubert for the 22-yard score, which would prove to be the game-winning touchdown

McManus ended the scoring on Denver's next drive, hitting from

50 yards to wrap a 12-play, 54-yard drive that took up 6:12. The defense held steady to seal the win, including a strip-sack by Gregory which put Houston behind the sticks and put more pressure on Texans QB Davis Mills.

Another punt by the Broncos and three incompletions by Mills wrapped up the game and gave Denver their first win for the 2022 season.

OFFICIALS:

Referee — Carl Cheffers (51); Umpire — Brandon Cruse (22); Down Judge — Mike Carr (63); Line Judge — Jeff Seeman (45); Field Judge — Nathan Jones (42); Side Judge — Eugene Hall (103); Back - Matt Edwards (96); Replay - Kevin Brown

DENVER BRONCOS

OFFE	MCE		DEFEN	IGE -	
			DELL	IOL	
WR	14	C. Sutton	DE	93	D. Jones
LT	72	G. Bolles	DT	97	Dj. Jones
LG	66	D. Risner	DE	99	D. Williams
C	79	L. Cushenberry	SLB	55	B. Chubb
RG	61	G. Glasgow	WLB	5	R. Gregory
RT	73	C. Fleming	ILB	49	A. Singleton
TE	83	E. Saubert	ILB	50	J. Griffith
WR	9	K. Hinton	LCB	2	P. Surtain
WR	10	J. Jeudy	RCB	23	R. Darby
RB	33	J. Williams	SS	22	K. Jackson
QB	3	R. Wilson	FS	30	C. Sterns

BRONCOS SUBSTITUTIONS: S 6 P.Locke, K 8 B.McManus, WR 12 M.Washington, WR 16 T.Cleveland, P 17 C.Waitman, CB 20 D.Phillips, CB 21 K.Williams, RB 25 M.Gordon, RB 26 M.Boone, CB 27 D.Mathis, S 32 D.Turner-Yell, CB 34 E.Bassey, ILB 40 J.Strnad, LS 46 J.Bobenmoyer, OLB 53 J.Cooper, LB 56 B.Browning, T 76 C.Anderson, FB/TE 83 A.Beck, TE 85 A.Okwuegbunam, TE 87 E.Tomlinson, DE 91 M.Henningsen, OLB 94 A.Patrick, DL 98 M.Purcell DIN NOT PLAY OR 4 B. Ryvien, G.52 M.Witt, C.60 J. Wattenberg DID NOT PLAY: QB 4 B.Rypien, G 52 N.Muti, C 60 L.Wattenberg INACTIVE: WR 1 K.Hamler. WR 15 J.Virgil. OLB 42 N.Bonitto. ILB 47 J.Jewell, OL 57 B.Turner, G/C 77 Q.Meinerz, DL 96 E.Uwazurike.

HOUSTON TEXANS

OFFE	NSE		DEFEN	ISE -	
		B. Cooks			J. Greenard
TE	83	O. Howard	DL	96	M. Collins
LT	78	L. Tunsil	DL	91	R. Lopez
LG	59	K. Green	DE	55	J. Hughes
C	54	S. Quessenberry	LB	51	K. Grugier-Hill
RG	60	A. Cann	LB	58	C. Kirksey
RT	71	T. Howard	CB	24	D. Stingley
TE	85	P. Brown	CB	25	D. King
TE	9	B. Jordan	CB	21	S. Nelson
RB	31	D. Pierce	S	5	J. Pitre
QB	10	D. Mills	S	36	J. Owens

TEXANS SUBSTITUTIONS: DB 1 T.Smith, QB 6 J.Driskel, K 7 TEXANS SUBSTITUTIONS: DB 1 T.Smith, QB 6 J.Driskel, K 7 K.Fairbairn, P 11 C.Johnston, WR 12 N.Collins, WR 15 C.D.More, WR 18 C.Conley, DB 20 I.Viadom, DB 23 E.Murray, RB 28 R.Burkhead, DB 29 M.Stewart, RB 33 D.Ogunbowale, FB 34 T.Hairston, LB 43 N.Hewitt, LB 44 J.Reeves-Maybin, DL 45 O.Okoronkwo, LS 46 J.Weeks, DL 50 M.Dwumfour, LB 53 B.Cashman, DL 56 T.Booker, LB 57 K.Pierre-Louis, OL 64 J.McCray, OL 67 C.Heck, DL 92 R.Green, DL 93 K.Hinish DID NOT PLAY: DL 76 A.Deculus INACTIVE: QB 3 K.Allen, WR 4 P.Dorsett, WR 14 T.Johnson, LB 32 G.Wallow, LB 49 J.Hansen, OL 68 J.Britt, DL 94 D.Harris.

	1 2 3 4 OT TOTAL						Т	FIELD GOALS	(made () &	mis	sed)		
VISITOR HOME	Houston Denver B		3 3	3	3 0	0 10	0	9 16		K. Fairburn B. McManus	(40) (44) (24) (20) (24) (50)		
Team	Qtr	Clock Time			N (Extra P				1	B. Welviando	(-) () (COI	RE Home
Broncos	1	5:30	B.McManus	20 yd. Fie	ld Goal (8-6	3, 2:18)						0	3
Texans	1	2:19	K.Fairbairn	40 yd. Fiel	d Goal (10-5	64, 3:11)						3	3
Texans	2	7:20	K.Fairbairn	44 yd. Fiel	d Goal (10-5	4, 5:32)						6	3
Broncos	2	0:20	B.McManus	24 yd. Fie	ld Goal (9-7	0, 3:44)						6	6
Texans	3	8:33	K.Fairbairn	24 yd. Fiel	d Goal (11-3	9, 5:09)						9	6
Broncos	4	12:37	E.Saubert 2	2 yd. pass	from R.Wils	son (B.McM	anus kick)	(6-62, 3:56)				9	13
Broncos	4	3:36	B.McManus	50 vd. Fie	ld Goal (12-	54. 6:12)	,					9	16

										7										
								FINA	AL IN	DIVIDL	JAL STATISTIC	CS								
			De	nver	Bro	ncos								ı	lousto	n Texa	ıns			
RUSHING			ATT		YDS		AVG		LG	TD	RUSHING			ATT	YD	S	AVG	L	G	TD
J.Williams			15		75		5.0		17	0	D.Pierce			15	6	9	4.6	1	2	0
M.Gordon			10		47		4.7		9	0	J.Driskel			1	1	0	10.0	1	0	0
M.Washington			1		19		19.0		19	0	D.Mills			2		1	0.5		2	0
C.Sutton			1		5		5.0		5	0										
R.Wilson			2		3		1.5		4	0										
J.Jeudy			1		- 1		1.0		1	0										
A.Beck			1		-1		-1.0		-1	0										
TOTAL			31		149		4.8		19	0	TOTAL			18	8	0	4.4	1	2	0
						TKD/										TKE)/			
PASSING	ATT	C	MP	YDS	3	YD	TD	LG	IN	Rtg.	PASSING	A	TT (CMP	YDS	YE) TD	LG	IN	Rtg.
R.Wilson	31		14	219	9	3/18	1	35	1	66.5	D.Mills		38	19	177	3/23	3 0	29	0	63.2
TOTAL	31		14	219)	3/18	1	35	1	66.5	TOTAL		38	19	177	3/23	3 0	29	0	63.2
PASS RECEIVING		1	AR	NC)	YDS	ı	VG	LG	TD	PASS RECEIVING			TAR	NO	Y	DS	AVG	LG	TD
C.Sutton			11	7		122		7.4	35	0	N.Collins			9	4		58	14.5	29	0
T.Cleveland			3	2		28		4.0	16	0	B.Cooks			10	4		54	13.5	25	0
F.Saubert			2	1		22		2.0	22t	1	P.Brown			5	3		24	8.0	18	0
K.Hinton			1	1	i	20	2	0.0	20	0	C.Moore			4	2		14	7.0	9	0
J.Jeudy			3	1	i	11		1.0	11	0	R.Burkhead			3	2		9	4.5	5	0
J.Williams			4	1	i	10		0.0	10	0	B.Jordan			4	2		3	1.5	4	0
M.Gordon			1	1	ĺ	6		6.0	6	0	D.Pierce			1	1		8	8.0	8	0
A.Okwuegbunam			2	()	0		_	_	0	O.Howard			1	1		7	7.0	7	0
M.Washington			1	()	0		_	_	0										
TOTAL			28	14		219		156	35	1	TOTAL			37	19	1	177	9.3	29	0
INTERCEPTIONS			N	0	YE	os	AV	ì	LG	TD	INTERCEPTIONS			1	10	YDS	AV(LG	TD
											C.Kirksey				1	0	0.0		0	0
TOTAL				0		0	0.)	0	0	TOTAL				1	0	0.0)	0	0
PUNTING	N		YDS		AVG		NET	TB	IN20	LG	PUNTING		NO		YDS	AVG	NET	TB	IN20	LG
C.Waitman		5	214		42.8	3	3.4	2	1	50	C.Johnston		5		268	53.6	41.8	0	2	
TOTAL		5	214		42.8	3	3.4	2	1	50	TOTAL		5		268	53.6	41.8	0	2	64
PUNT RETURNS			NO	1	YDS	A۱	G	FC	LG	TD	PUNT RETURNS				NO	YDS	AVG	FC	LG	TD
M.Washington			4		59	14	.8	1	19	0	D.King				1	7	7.0	1	7	0
											[DOWNED]				1	0	0.0	0	0	0
											[TOUCHBACK]				2	0	0.0	0	0	0
TOTAL			4	ļ	59	14	.8	1	19	0	TOTAL				1	7	7.0	1	7	0
KICKOFF RETURNS			NO	1	YDS	A۱	G	FC	LG	TD	KICKOFF RETURN	S			NO	YDS	AVG	FC	LG	TD
M.Washington			1		17	17	.0	0	17	0	T.Smith				1	22	22.0	0	22	. 0
[TOUCHBACK]			3		0		.0	0	0	0	[TOUCHBACK]				4	0	0.0	0	0	
TOTAL			1		17	17	.0	0	17	0	TOTAL				1	22	22.0	0	22	. 0
		Ov	/n				Орр			Out	Houston Texans		0	lwn			Орр			Out
Denver Broncos							Rec	Yds	TD	Bnds	FUMBLES	F	Lost F	200	Yds	TD	FF Rec	. Yds	. TD	Bnds
	n Los	t Re	ec. Y	/ds	TD	FF	nec				LOIMBLE 2	Fum	LOST		TUS	ıυ	rr nei	. TOS	עו	
FUMBLES Fur		at Re	ec. 1	rds 0	TD 0	FF 1	nec.		0	0	D.Mills	rum 2	0	0	o o	0		. rus		
FUMBLES Fur R.Gregory	0							0									0		0	0

	F	INAL TEAN	1 STATISTICS		
	BRONCOS	TEXANS		BRONCOS	TEXANS
TOTAL FIRST DOWNS	20	15	FGs - PATs Had Blocked	0-0	0-0
By Rushing	5	7	Net Punting Average	33.4	41.8
By Passing	11	6	TOTAL RETURN YARDAGE (Not Including Kickoffs)	59	7
By Penalty	4	2	No. and Yards Punt Returns	4-59	1-7
THIRD DOWN EFFICIENCY	3-12-25.0%	2-13-15.4%	No. and Yards Kickoff Returns	1-17	1-22
FOURTH DOWN EFFICIENCY	1-1-100.0%	1-3-33.3%	No. and Yards Interception Returns	0-0	1-0
TOTAL NET YARDS	350	234	PENALTIES Number and Yards	13-100	8-94
Total Offensive Plays (inc. times thrown passing)		59	FUMBLES Number and Lost	0-0	2-0
Average gain per offensive play	5.4	4.0	TOUCHDOWNS	1	0
NET YARDS RUSHING	149	80	Rushing	0	0
Total Rushing Plays	31	18	Passing	1	0
Average gain per rushing play	4.8	4.4	EXTRA POINTS Made-Attempts	1-1	0-0
Tackles for a loss-number and yards	3-6	2-6	Kicking Made-Attempts	1-1	0-0
NET YARDS PASSING	201	154	FIELD GOALS Made-Attempts	3-3	3-3
Times thrown - yards lost attempting to pass	3-18	3-23	RED ZONE EFFICIENCY	0-2-0%	0-1-0%
Gross yards passing	219	177	GOAL TO GO EFFICIENCY	0-2-0%	0-1-0%
PASS ATTEMPTS-COMPLETIONS-HAD INTERCEPT		38-19-0	SAFETIES	.0	0
Avg gain per pass play (inc.# thrown passing)	5.9	3.8	FINAL SCORE	16	9
KICKOFFS Number-In End Zone-Touchbacks	5-4-4	4-3-3	TIME OF POSSESSION	32:33	27:27
PUNTS Number and Average	5-42.8	5-53.6			
Had Blocked	0	0			

					В	RONG	COSE	EFEN	ISIVE STATI	STICS							
							(1	Press B	ox Totals)								
PLAYER	UT	Α	TT	S-YDS	- 1	PD	FF	FR	PLAYER	UT	Α	TT	S-YDS	- 1	PD	FF	FR
C.Sterns	5	1	6	0-0	0	0	0	0	R.Darby	1	0	1	0-0	0	1	0	0
D.Jones	4	2	6	2-14	0	0	1	0	M.Purcell	1	0	1	0-0	0	0	0	0
K.Jackson	3	3	6	0-0	0	0	0	0	M.Henningsen	1	0	1	0-0	0	0	0	0
D.Mathis	5	0	5	0-0	0	1	0	0	D.Williams	0	1	1	0-0	0	0	0	0
A.Singleton	2	3	5	0-0	0	2	0	0	P.Locke	0	1	1	0-0	0	0	0	0
K.Williams	3	1	4	0-0	0	0	0	0	B.Chubb	0	0	0	0-0	0	0	0	0
J.Griffith	3	0	3	0-0	0	0	0	0	D.Turner-Yell	0	0	0	0-0	0	0	0	0
R.Gregory	2	1	3	1-9	0	0	1	0	A.Patrick	0	0	0	0-0	0	0	0	0
Dj.Jones	2	1	3	0-0	0	0	0	0	Team Totals	34	14	48	3-23	0	4	2	0
P.Surtain	2	0	2	0-0	0	0	0	0									









Broncos 11, 49ers 10

Sunday, Sept. 25, 2022 • 6:20 p.m. MDT • Empower Field at Mile High • Denver

WEATHER: Clear, 73°, Wind NW 8 mph • TIME: 3:05 • ATTENDANCE: 77,021

On Sunday Night Football, the Broncos were able to pull out a nail-biter that came down to the final moments of the game, defeating San Francisco 11-10.

In a defensive gem of a game, Denver limited the 49ers to their lowest total yardage since the 2020 season, allowing only 267 yards (88 rush, 179 pass) while also forcing three total turnovers. The front seven also brought pressure all night, racking up four sacks for 32 yards in the contest.

ILB Josey Jewell made his return from injury and made an impact immediately, racking up nine total tackles (5 solo) along with one sack (10 yds), two TFLs and one fumble recovery. OLB Randy Gregory, OLB Bradley Chubb and DL Mike Purcell also joined in, recording sacks of their own with Purcell forcing 49ers QB Jimmy Garoppolo out of the end zone for the safety.

Offensively, Denver posted its fourth consecutive game with at least 100 yards rushing, dating back to the season finale last year against Kansas City. WR Courtland Sutton also helped lead the offense, posting 97 yards on eight receptions (12.1 avg.).

P Corliss Waitman was the star on special teams, punting 10 times (47.6 gross / 43.6 net) and downing six punts inside of the 20-yard line, a franchise record.

In a game that was defined by its defense, both teams traded punts to begin the game before San Francisco got the early lead after Garoppolo found WB Brandon Ajvuk from three yards out. While the Broncos were unable to respond right away, the defense held its ground and prevented the 49ers from entering Denver territory for the rest of the quarter.

K Brandon McManus got the Broncos on the board in the second quarter, nailing a kick from 55 yards out to post the 34th 50+-yard field goal of his career to bring the score to 7-3. The defenses would hold firm after the score, keeping it to a 7-3 game to halftime.

A Denver punt gave San Francisco the ball at their own 43, but a bad snap that was fumbled was recovered by Jewell at the 50-yard line, giving the Broncos the ball.

Another punt, this time downed at the 49ers' 1-yard line, would lead to Purcell chasing Garoppolo out of the end zone and for the safety, bringing the game to a 7-5 score.

Denver would threaten again before the end of the frame, but a McManus 51-yard field goal attempt went wide right, keeping the score at 7-5.

San Francisco got their five-point lead back at the beginning of the quarter after K Robbie Gould nailed a field goal from 51 yards away

After the teams traded punts again, Denver would sustain a drive, going 80 yards on 12 plays and was wrapped by RB Melvin Gordon III 1-yard touchdown run.

Denver's defense stood tall to close the game as ILB Jonas Griffith would intercept a pass and S Kareem Jackson would recover a fumble to ice the game.

OFFICIALS:

Referee — Land Clark (130); Umpire — Paul King (121); Down Judge — Tom Stephan (68); Line Judge — Brian Bolinger (40); Field Judge — Michael Banks (72); Side Judge — Dominique Pender (114); Back Judge — Greg Meyer (78); Replay — Randy Campbell

DENVER BRONCOS

OFFE	MCE		DEFEN	IGE -	
UIIL	NOL		DELL	IOL	
WR	10	J. Jeudy	DL	92	J. Harris
LT	72	G. Bolles	DT	97	Dj. Jones
LG	66	D. Risner	DE	99	D. Williams
C	79	L. Cushenberry	DE	93	D. Jones
RG	61	G. Glasgow	SLB	55	B. Chubb
RT	73	C. Fleming	ILB	47	J. Jewell
TE	87	E. Tomlinson	ILB	50	J. Griffith
WR	9	K. Hinton	LCB	2	P. Surtain
WR	14	C. Sutton	CB	21	K. Williams
RB	33	J. Williams	RCB	23	R. Darby
QB	3	R. Wilson	SS	22	K. Jackson

BRONCOS SUBSTITUTIONS: WR 1 K. Hamler, OLB 5 R. Gregory, S 6 P. Locke, K 8 B. McManus, WR 12 M. Washington, P. 17 C. Waitman, RB 25 M. Gordon, RB 26 M. Boone, GB 27 D. Mathis, S 30 C. Sterns, CB 34 E. Bassey, ILB 40 J. Strnad, OLB 42 N. Bonitto, LS 46 J. Bobenmoyer, ILB 49 A. Singleton, LB 56 B. Browning, T 76 C. Anderson, TE 82 E. Saubert, FB/TE 83 A. Beck, TE 85 A. Okwuegbunam, DE 91 M. Henningsen, OLB 94 A. Patrick, DL 98 M. Purcell DID NOT PLAY: OB 4 B. Rypien, C 60 L. Wattenberg, G/C 77 O. Meinerz INACTIVE: WR 15 J. Virgil, WR 16 T. Okevator, D. Phillips, S 32 D. Turner-Yell, OLB 53 J. Cooper, OL 57 B. Turner, DL 96 E. Uwazurike.

SAN FRANCISCO 49ERS

NFFF	NSF		DEFEN	ISF -	
_					N. D.
IE	85	G. Kittle	KDE	97	N. Bosa
LT	71	T. Williams	LDT	99	J. Kinlaw
LG	65	A. Banks	DL	90	K. Givens
C	64	J. Brendel	LDE	56	S. Ebukam
RG	74	S. Buford	LB	51	A. Al-Shaair
RT	69	M. McGlinchey	MIKE	54	F. Warner
FB	44	K. Juszczyk	WILL	57	D. Greenlaw
WR	11	B. Aiyuk	LCB	4	E. Moseley
WR	19	D. Samuel	RCB	7	C. Ward
RB	22	J. Wilson	FS	29	T. Hufanga
QB	10	J. Garoppolo	FS	31	T. Gipson

49ERS SUBSTITUTIONS: WR 3 R.McCloud, WR 6 D Gray, K 9 R.Gould, WR 15 J.Jennings, P 18 M.Wishnowsky, CB 20 A.Thomas, RB 23 M.Mack, RB 24 J.Mason, CB 26 S.Womack, S 30 G.Odum, DB 33 T.Moore, DB 38 D.Lenoir, LB 45 D.FlanniqanFowles, LS 46 T.Pepper, LB 48 0.Burks, DL 55 A.Spence, OL 61 B.Hance, OL 68 C.McKivitz, OL 76 J.Moore, TE 82 R.Dwelley, TE 89 C.Woerner, DL 92 K.Hyder, DL 94 C.Omenihu, DL 95 D.Jackson, DL 98 H.Ridgeway DID NOT PLAY: OB 13 B.Purdy INACTIVE: RB 32 T.Davis-Price, DL 53 K.Turay, OL 60 D.Brunskill, OL 63 N.Zakelj, TE 81 T.Kroft, DL 91 A.Armstead

			1	2	3	4	OT	TOTAL	Т	FIELD GOALS	(made () &	miss	sed)
VISITOR Home	San Fran Denver E	icisco 49ers Froncos	7 0	0 3	0 2	3 6	0 0	10 11		R. Gould B. McManus	(51) (55) 53WR		
Team	Qtr	Clock Time	PLAY DE	SCRIPTION	N (Extra P	oint) (Driv	e Info)				Visit	SCOF or	RE Home
49ers	1	7:56	B.Aiyuk 3	yd. pass fror	n J.Garopp	olo (R.Gould	kick) (6-7	75, 3:11)				7	0
Broncos	2	11:56	B.McMan	ıs 55 yd. Fiel	ld Goal (8-5	7, 3:11)						7	3
Broncos	3	9:53	J.Garoppo	lo sacked ou	it of bounds	in end zone	by M.Pur	rcell for a Safe	ety			7	5
49ers	4	14:10	R.Gould 5	1 yd. Field G	oal (4-8, 1:	19)						10	5
Broncos	4	4:10	M.Gordon	1 vd. run (p.	ass failed) (12-80, 6:04)					10	11

						FIN	AL IN	DIVID	JAL STATISTIC	CS								
		De	nver E	Bronco	s							Sa	n Frai	icisco	49ers			
RUSHING		ATT	Υ	DS	AVG		LG	TD	RUSHING			ATT	Υ	DS	AVG	L	G	TD
J.Williams		15		58	3.9		16	0	J.Wilson			12		75	6.36	3	7	0
M.Gordon		12		26	2.2		6	1	J.Mason			1		7	7.0		7	0
R.Wilson		6		17	2.8		12	0	D.Samuel			5		6	1.2		3	0
									J.Garoppolo			1		0	0.0		0	0
TOTAL		33	1	01	3.1		16	1	TOTAL			19		88	4.6	3	7	0
				TKI)/									T	(D/			
PASSING	ATT	CMP	YDS	YD		LG	IN	Rtg.	PASSING		TT	CMP	YDS		D TD	LG	IN	Rtg.
R.Wilson	33	20	184	7/24	0	34	0	75.8	J.Garoppolo		29	18	211			32	1	81.2
TOTAL	33	20	184	7/24	0	34	0	75.8	TOTAL		29	18	211	4/3	32 1	32	1	81.2
PASS RECEIVING		TAR	NO	YDS		AVG	LG	TD	PASS RECEIVING			TAR	N	0	YDS	AVG	LG	TD
C.Sutton		10	8	97		12.1	34	0	D.Samuel			8		5	73	14.6	32	0
M.Gordon		6	5	29		5.8	22	0	G.Kittle			5		4	28	7.0	11	0
J.Williams		5	3	2		0.7	2	0	B.Aiyuk			8		3	39	13.0	20	1
J.Jeudy		6	2	17		8.5	16	0	J.Wilson			3		3	31	10.3	16	0
K.Hinton		1	1	27		27.0	27	0	K.Juszczyk			1		1	24	24.0	24	0
A.Okwuegbunam		2	1	12		12.0	12	0	R.McCloud			1		1	11	11.0	11	0
M.Boone		1	0	0		_	_	0	J.Jennings			3		1	5	5.0	5	0
E.Saubert		. 1	0	0		_	_	0										
TOTAL		32	20	184		9.2	34	0	TOTAL			29	1		211	11.7	32	1
INTERCEPTIONS J.Griffith		N	0 1	YDS 1	AV 1.		LG 1	TD 0	INTERCEPTIONS				NO	YDS	AV	i	LG	TD
TOTAL			1	1	1.		1	0	TOTAL				0	0	0.		0	0
PUNTING	NO	YDS		AVG	NET .	U TB	IN20	LG	PUNTING		NO		YDS	AVG	NET	TB	IN20	LG
C.Waitman	10	476		17.6	43.6	0	6	57	M.Wishnowsky		7		362	51.7	44.7	2	3	74
TOTAL	10	476		17.6	43.6	0	6	57	TOTAL		7		362	51.7	44.7	2	3	74
PUNT RETURNS M.Washington		NO.		DS 9	AVG 9.0	FC 0	LG 9	TD 0	PUNT RETURNS R.McCloud				NO 5	YDS 40	AVG 8.0	FC 3	LG 18	TD 0
IDOWNED1				0	0.0	0	0	0	[DOWNED]				2	0	0.0	0	0	0
[OUT OF BOUNDS]				0	0.0	0	0	0	[DOWNED]				2	U	0.0	U	U	U
[TOUCHBACK]				0	0.0	0	0	0										
TOTAL				9	9.0	0	9	0	TOTAL				5	40	8.0	3	18	0
KICKOFF RETURNS		NO) VI	DS	AVG	FC	LG	TD	KICKOFF RETURN	2			NO	YDS	AVG	FC	LG	TD
M.Washington					14.0	0	14	0	R.McCloud				2	23	11.5	0	15	0
[TOUCHBACK]				0	0.0	0	0	Ö	ITOUCHBACK1				1	0	0.0	Ö	0	Ö
TOTAL		-			14.0	Ö	14	ō	TOTAL				2	23	11.5	Ö	15	Ō
Denver Broncos		Own			Opr			Out	San Francisco 49			Own			Opt			Out
	ı Lost		Yds .	TD F	ՄPI F Rec		TD	Bnds		ers Fum	Lost		Yds	TD	FF Re		: TD	Bnds
M.Gordon 2		1	0		0 (0	R.McCloud	1	0	1	0	0		0 (0
R.Wilson (1	0		0 (Ö	J.Garoppolo	1	1	0	Ö	0		0 0		0
P.Locke (-	0	0) (0	J.Wilson	1	1	0	0	0	-	0 0		0
K.Jackson (0	0		0			Ö	C.Ward	0	0	0	Ö	0		0 0		0
J.Jewell (0	0	0		0			0	S.Womack	0	0	0	0	0	1	0 0		0
TOTAL	2 0	2	Ō	0	1 :	2 0		ō	TOTAL	3	2	1	Ō	Ō	2	0 (Ō
			-															

	F	INAL TEAN	1 STATISTICS		
	BRONCOS	49ERS	1	BRONCOS	49ERS
TOTAL FIRST DOWNS	14	13	FGs - PATs Had Blocked	0-0	0-0
By Rushing	5	3	Net Punting Average	43.6	44.7
By Passing	8	9	TOTAL RETURN YÄRDAGE (Not Including Kickoffs)	10	40
By Penalty	1	1	No. and Yards Punt Returns	1-9	5-40
THIRD DOWN EFFICIENCY	6-19-31.6%	1-10-10.0%	No. and Yards Kickoff Returns	1-14	2-23
FOURTH DOWN EFFICIENCY	0-0-0.0%	0-0-0.0%	No. and Yards Interception Returns	1-1	0-0
TOTAL NET YARDS	261	267	PENALTIES Number and Yards	5-30	7-40
Total Offensive Plays (inc. times thrown passing		52	FUMBLES Number and Lost	2-0	3-2
Average gain per offensive play	3.7	5.1	TOUCHDOWNS	1	1
NET YARDS RUSHING	101	88	Rushing	1	0
Total Rushing Plays	33	19	Passing	0	1
Average gain per rushing play	3.1	4.6	EXTRA POINTS Made-Attempts	0-1	1-1
Tackles for a loss-number and yards	2-9	1-1	Kicking Made-Attempts	0-0	1-1
NET YARDS PASSING	160	179	Passing Made-Attempts	0-1	0-0
Times thrown - yards lost attempting to pass	4-24	4-32	FIELD GOALS Made-Attempts	1-2	1-1
Gross yards passing	184	211	RED ZONE EFFICIENCY	1-1-100%	1-1-100%
PASS ATTEMPTS-COMPLETIONS-HAD INTERCEP		29-18-1	GOAL TO GO EFFICIENCY	1-1-100%	1-1-100%
Avg gain per pass play (inc.# thrown passing)	4.3	5.4	SAFETIES	1	0
KICKOFFS Number-In End Zone-Touchbacks	3-2-1	4-3-3	FINAL SCORE	11	10
PUNTS Number and Average	10-47.6	7-51.7	TIME OF POSSESSION	34:29	25:31
Had Blocked	0	0			

					В	RONG	cos E	DEFEN	ISIVE STAT	ISTICS							
							(Press B	ox Totals)								
PLAYER	UT	Α	TT	S-YDS	- 1	PD	FF	FR	PLAYER	UT	Α	TT	S-YDS	- 1	PD	FF	FR
J.Jewell	5	4	9	1-10	0	0	0	1	B.Chubb	1	1	2	1-12	0	0	0	0
K.Jackson	2	4	6	0-0	0	1	0	1	D.Jones	0	2	2	0-0	0	0	0	0
M.Purcell	5	0	5	1-2	0	0	0	0	P.Surtain	1	0	1	0-0	0	2	0	0
K.Williams	2	3	5	0-0	0	0	0	0	N.Bonitto	1	0	1	0-0	0	0	0	0
D.Williams	3	1	4	0-0	0	0	0	0	Dj.Jones	0	0	0	0-0	0	1	0	0
C.Sterns	2	2	4	0-0	0	1	0	0	A.Singleton	0	0	0	0-0	0	0	0	0
R.Gregory	3	0	3	1-8	0	0	0	0	J.Strnad	0	0	0	0-0	0	0	0	0
P.Locke	2	1	3	0-0	0	0	1	0	Team Totals	30	21	51	4-32	1	6	1	2
R.Darby	2	1	3	0-0	0	0	0	0									
J.Griffith	1	2	3	0-0	1	1	0	0									







Raiders 32, Broncos 23

Sunday, Oct. 2, 2022 • 1:25 p.m. PDT • Allegiant Stadium • Las Vegas

WEATHER: Indoors • TIME: 3:09 • ATTENDANCE: 62,332

The Denver Broncos fell to the Las Vegas Raiders in their first divisional matchup of the season by the score of 32-23.

Denver had another solid performance by WR Courtland Sutton, who surpassed 3,000 career receiving yards on the day after catching five passes for 52 yards (10.4 avg.) with a touchdown. WR Jerry Jeudy got in on the action as we, posting 53 yards on four receptions (13.3 avg.) with one touchdown.

QB Russell Wilson had a solid performance, posting a 124.9 passer rating after totaling 237 yards on 17-of-25 passing (68.0%) with two touchdowns. Wilson also ran the ball well, racking up a team-high 29 yards on four carries (7.3 avg.) with one touchdown.

Defensively, ILB Josey Jewell tallied a career-high-tying 14 tackles (7 solo) while DT D.J. Jones and CB K'Waun Williams were able to bring down QB Derek Carr behind the line of scrimmage. CB Pat Surtain continued his stellar start to the season, posting another two passes defensed while tallying a career-high eight tackles (6 solo).

The Raiders got on the board early as they drove down the field on their opening possession, but were stopped in the red zone and held to only a field goal.

Both teams would trade punts before WR Montrell Washington, who would total 66 punt return yards on three returns, returned a punt from P AJ Cole 30 yards to set the Broncos up with good field position. Denver would take advantage, taking four plays to drive 34 yards and take the 7-3 lead after Wilson found Sutton in the back of the endrone

The second quarter would see a barrage of scoring, starting with an answer by Las Vegas, traveling 75 yards and finished with a RB Josh Jacobs 10-yard run into the end zone.

K Brandon McManus answered right back for Denver, as he would hit from 28 yards out on the next drive to tie the game at 10. The Raiders would retake the lead soon after though, as CB Amik

The Halders would retake the lead soon after though, as UB AMIK Robertson would recover a fumble by RB Melvin Gordon III and take it 68 yards for the score, but a missed PAT by Daniel Carlson kept it to a six-point game.

Denver would answer on the next drive as the Broncos moved down the field, going 75 yards on five plays and led to Wilson finding Jeudy for the 20-yard score with 1:29 remaining in the half. A bad snap though on the point after prevented the Broncos from taking the lead and the score remained tied at 16.

The Raiders would get a field goal from Carlson at the end of the end of the half to retake the lead going into the intermission and would not look back. Las Vegas would get two more field goals the next half before Wilson drove the Broncos 6-plays, 75-yards and ran it in from three yards out to make it 25-23 with 7:16 left.

The Raiders would ice the game on their next drive though, as a 5:14 drive would be ended by another Jacobs score to make it 32-23, giving Denver its second loss on the season.

OFFICIALS:

Referee — Land Clark (130); Umpire — Paul King (121); Down Judge — Tom Stephan (68); Line Judge — Brian Bolinger (40); Field Judge — Michael Banks (72); Side Judge — Dominique Pender (114); Back Judge — Greg Meyer (78); Replay — Randy Campbell

DENVER BRONCOS

OFFE	MCE		DEFEN	ICE.	
WR	10	J. Jeudy	DE	93	D. Jones
LT	72	G. Bolles	DT	97	Dj. Jones
LG	66	D. Risner	SLB	55	B. Chubb
C	79	L. Cushenberry	OLB	5	R. Gregory
RG	61	G. Glasgow	ILB	50	J. Griffith
RT	73	C. Fleming	ILB	47	J. Jewell
TE	87	E. Tomlinson	LCB	2	P. Surtain
TE	82	E. Saubert	RCB	23	R. Darby
WR	14	C. Sutton	CB	21	K. Williams
RB	33	J. Williams	S	30	C. Sterns
QB	3	R. Wilson	SS	22	K. Jackson

BRONCOS SUBSTITUTIONS: WR 1 K.Hamler, S 6 P.Locke, K 8 B.McManus, WR 9 K.Hinton, WR 12 M.Washington, P.17 C.Waitman, RB 25 M.Gordon, RB 26 M.Boone, CB 27 D.Mathis, S 32 D.Turner-Yell, CB 34 E.Bassey, ILB 40 J.Strnad, OLB 42 N.Bonitto, LS 46 J.Bobnemoyer, ILB 49 A.Singleton, LB 56 B.Browning, T 76 C.Anderson, FB/TE 83 A.Beck, TE 85 A.Okwuegbunam, DE 91 M.Henningsen, OLB 94 A.Patrick, D. 19 M. Purcell, D. L. 99 D. Williams DID NOT PLAY: QB 4 B.Rypien, G 52 N.Muti, C 60 L.Wattenberg INACTIVE: WR 15 J.Virgil, WR 16 T.Cleveland, CB 20 D.Phillips, OLB 53 J.Cooper, OL 57 B.Turner, G/C 77 C.Meinerz, D. 19 G.LIwazurike.

LAS VEGAS RAIDERS

NEER	NSF		DEFEN	ISF.	
		M. Hollins			M. Crosby
		K. Miller			B. Nichols
		A. Bars			A. Billings
C	68	A. James			J. Hankins
RG	66	D. Parham	DE	55	C. Jones
RT	72	J. Eluemunor	OLB	5	D. Deablo
TE	83	D. Waller	LB	52	D. Perryman
WR	17	D. Adams	CB	39	N. Hobbs
QB	4	D. Carr	CB	21	A. Robertson
WR	84	K. Cole	S	24	J. Abram
RB	28	J. Jacobs	S	30	D. Harmon

RAIDERS SUBSTITUTIONS: WR 1 T.Johnson, K 2 D.Carlson, P 6 A.Cole, RB 22 A.Abdullah, S 25 T.Moehrig, CB 27 S.Webb, DB 31 J.Guidyh, S 33 R.Teamer, RB 34 B.Bolden, RB 35 Z.White, S 41 M.Farley, FB 45 J.Johnson, LS 47 T.Sieg, LB 50 J.Brown, DE 51 M.Koonce, LB 58 D.Butler, LB 59 L.Masterson, G 67 L.Cotton, T 11 J.Herron, T 77 T.Munford, TE 80 J.Horsted, DT 94 M.Butler, DT 95 K.Vickers, DE 99 C.Ferrell DID NOT PLAY: QB 3 J.Stidham, CB 23 N.Robey INACTIVE: WR 13 H.Renfrow, CB 26 R.Va-Sin, RB 38 B.Brown, G 76 J.Simpson, TE 87 F.Moreau, DT 92 N.Farrell, DE 96 T.Bower.

			1	2	3	4	OT	TOTAL	Т	FIELD GOALS	(made () & m	issed)
VISITOR Home	Denver B Las Vega	roncos is Raiders	7 3	9 16	0 3	7 10	0 0	23 32		B. McManus D. Carlson	(28) (26) (39) (22)	(30)
Team	Qtr	Clock Time	PLAY D	ESCRIPTION	N (Extra P	oint) (Driv	re Info)				SC Visitor	ORE Home
Raiders	1	9:52	D.Carlson	n 26 yd. Field	Goal (11-6	0, 5:08)					0	3
Broncos	1	2:45	C.Sutton	5 yd. pass fro	m R.Wilso	n (B.McMar	nus kick) (4	-34, 2:09)			7	3
Raiders	2	11:46	J.Jacobs	10 yd. run (D	.Carlson ki	ck) (11-75,	5:59)				7	10
Broncos	2	8:03	B.McMar	nus 28 yd. Fiel	ld Goal (7-3	39, 3:43)					10	10
Raiders	2	3:15	A.Robert	son 68 yd. fur	mble return	(kick failed,	, wl)				10	16
Broncos	2	1:24	J.Jeudy 2	20 yd. pass fro	om R.Wilso	n (kick shor	rt) (5-75, 1:	51)			16	16
Raiders	2	0:00	D.Carlson	n 39 yd. Field	Goal (10-5	4, 1:24)					16	19
Raiders	3	2:27	D.Carlson	n 22 yd. Field	Goal (10-7	7, 4:42)					16	22
Raiders	4	9:50	D.Carlson	n 30 yd. Field	Goal (6-38	, 3:15)					16	25
Broncos	4	7:16	R.Wilson	3 yd. run (B.	McManus I	kick) (6-75, 1	2:34)				23	25
Raiders	4	2:02	J.Jacobs	7 yd. run (D.	Carlson kic	k) (10-75, 5	:14)				23	32

										7	~~~										
								FIN	AL IN	DIVID	JAL STATISTIC	S									
			D	enve	er Bro	oncos	3							L	as V	egas	Raid	ers			
RUSHING			ATT		YDS		AVG	i	LG	TD	RUSHING			ATT		YDS		AVG	L	G	TD
R.Wilson			4		29		7.3	3	13	1	J.Jacobs			28		144		5.1	4	3	2
J.Williams			10		28		2.8	3	13	0	D.Carr			7		40		5.7	2	0	0
M.Boone			3		20		6.7	,	13	0	Z.White			2		24		12.0	2	2	0
M.Gordon			3		8		2.7	,	7	0	D.Adams			- 1		4		4.0		4	0
TOTAL			20		85		4.3	3	13	1	TOTAL			38		212		5.6	4	3	2
						TKD	/										TKD/				
PASSING	ATT		CMP	YE	os	YD	TD	LG	IN	Rtg.	PASSING	ATT	Г	CMP	YI	os	YD	TD	LG	IN	Rtg.
R.Wilson	25	,	17	23	37	3/23	2	55	0	124.9	D.Carr	34	4	21	1	88	2/15	0	20	0	76.6
TOTAL	25	i	17	2	37	3/23	2	55	0	124.9	TOTAL	34	1	21	1	88	2/15	0	20	0	76.6
PASS RECEIVING			TAR	N	10	YDS		AVG	LG	TD	PASS RECEIVING			TAR		NO	YD	S	AVG	LG	TD
C.Sutton			7		5	52		10.4	18	1	D.Adams			13		9	10	1	11.2	20	0
J.Jeudy			5		4	53		13.3	32	1	J.Jacobs			6		5	3	1	6.2	12	0
K.Hinton			3		2	39		19.5	35	0	M.Hollins			5		3	3	3	11.0	16	0
K.Hamler			1		1	55		55.0	55	0	D.Waller			5		3	2	4	8.0	13	0
E.Saubert			2		1	25		25.0	25	0	B.Bolden			1		1		1	-1.0	-1	0
M.Boone			3		1	9		9.0	9	0											
M.Washington			1		1	4		4.0	4	0											
R.Wilson			1		1	1		1.0	1	0											
J.Williams			1		1	-1		-1.0	-1	0											
M.Gordon			1		0	0		_	_	0											
TOTAL			25		17	237		13.9	55	2	TOTAL			30		21	18	8	9.0	20	0
INTERCEPTIONS				NO	Υ	DS	A	VG	LG	TD	INTERCEPTIONS				NO	YE	os	AVO	ì	LG	TD
TOTAL				0		0	- (0.0	0	0	TOTAL				0		0	0.0)	0	0
PUNTING	N	0	YD	S	AVO	3	NET	TB	IN20	LG	PUNTING		NO		YDS	Α	VG	NET	TB	IN20	LG
C.Waitman		5	24	11	48.2	2	42.8	1	2	55	A.Cole		4		215	5	3.8	37.3	0	1	62
TOTAL		5	24	11	48.2	2	42.8	1	2	55	TOTAL		4		215	5	3.8	37.3	0	1	62
PUNT RETURNS			N	10	YDS	ı	AVG	FC	LG	TD	PUNT RETURNS				NO	YD	S	AVG	FC	LG	TD
M.Washington				3	66	2	2.0	0	30	0	K.Cole				2		7	3.5	1	7	0
[DOWNED]				1	0		0.0	0	0	0	T.Johnson				1		0	0.0	0	0	0
											[TOUCHBACK]				1		0	0.0	0	0	0
TOTAL				3	66	2	2.0	0	30	0	TOTAL				3		7	2.3	1	7	0
KICKOFF RETURNS			N	10	YDS	ı	AVG	FC	LG	TD	KICKOFF RETURNS	S			NO	YD	S	AVG	FC	LG	TD
[TOUCHBACK]				6	0		0.0	0	0	0	B.Bolden				1	3	2	32.0	0	32	. 0
											A.Abdullah				1	1	7	17.0	0	17	0
											[TOUCHDBACK]				3		0	0.0	0	0	0
TOTAL				0	0		0.0	0	0	0	TOTAL				2	4	9	24.5	0	32	. 0
Denver Broncos		(Own				01	op.		Out	Las Vegas Raiders			Own				Орр	. –		Out
FUMBLES Fu	n Lo	st	Rec.	Yds	TD	FF			TD:	Bnds			Lost	Rec.	Yds	TD	F			TD:	Bnds
								0 (0	D.Harmon	0	0	0	0				0 0		
M.Gordon	1	1	0	0	0	·															
M.Gordon	1	1	U	U	U	(,	0 (U	A.Robertson	0	0	0	0				1 68		

	F	INAL TEAN	I STATISTICS		
	BRONCOS	RAIDERS		BRONCOS	RAIDERS
TOTAL FIRST DOWNS	12	25	FGs - PATs Had Blocked	0-0	0-0
By Rushing	5	14	Net Punting Average	42.8	37.3
By Passing	7	11	TOTAL RETURN YARDAGE (Not Including Kickoffs)	66	7
By Penalty	0	0	No. and Yards Punt Returns	3-66	3-7
THIRD DOWN EFFICIENCY	3-11-27.3%	7-14-50.0%	No. and Yards Kickoff Returns	0-0	2-49
FOURTH DOWN EFFICIENCY	1-2-50.0%	0-0-0.0%	No. and Yards Interception Returns	0-0	0-0
TOTAL NET YARDS	299	385	PENALTIES Number and Yards	7-50	4-25
Total Offensive Plays (inc. times thrown passing		74	FUMBLES Number and Lost	1-1	0-0
Average gain per offensive play	6.2	5.2	TOUCHDOWNS	3	3
NET YARDS RUSHING	85	212 38	Rushing	I	2
Total Rushing Plays Average gain per rushing play	20 4.3	5.6	Passing Fumbles	2	1
Tackles for a loss-number and yards	3-6	4-11	EXTRA POINTS Made-Attempts	2-3	2-3
NET YARDS PASSING	214	173	Kicking Made-Attempts	2-3	2-3
Times thrown - yards lost attempting to pass	3-23	2-15	FIELD GOALS Made-Attempts	1-1	4-4
Gross yards passing	237	188	RED ZONE EFFICIENCY	2-3-67%	2-5-40.0%
PASS ATTEMPTS-COMPLETIONS-HAD INTERCEPT		34-21-0	GOAL TO GO EFFICIENCY	2-2-100%	1-2-50.0%
Avg gain per pass play (inc.# thrown passing)	7.6	4.8	SAFETIES	0	0
KICKOFFS Number-In End Zone-Touchbacks	5-4-3	7-6-6	FINAL SCORE	23	32
PUNTS Number and Average	5-48.2	4-53.8	TIME OF POSSESSION	25:08	34:52
Had Blocked	0	0			

							(1	Press B	ox Totals)								
PLAYER	UT	Α	тт	S-YDS	- 1	PD	FF	FR	PLAYER	UT	Α	TT	S-YDS	1	PD	FF	FR
J.Jewell	7	7	14	0-0	0	0	0	0	R.Darby	2	0	2	0-0	0	0	0	0
P.Surtain	6	2	8	0-0	0	2	0	0	R.Gregory	1	1	2	0-0	0	0	0	0
J.Griffith	5	3	8	0-0	0	0	0	0	B.Browning	1	1	2	0-0	0	0	0	0
K.Jackson	5	2	7	0-0	0	0	0	0	D.Mathis	1	0	1	0-0	0	0	0	0
C.Sterns	5	1	6	0-0	0	0	0	0	D.Williams	1	0	1	0-0	0	0	0	0
K.Williams	5	0	5	1-7	0	0	0	0	M.Henningsen	0	1	1	0-0	0	0	0	0
D.Jones	4	0	4	0-0	0	0	0	0	Team Totals	48	32	71	2-15	0	4	0	0
M.Purcell	3	1	4	0-0	0	0	0	0									
Dj.Jones	2	1	3	1-8	0	1	0	0									
B.Chubb	0	3	3	0-0	0	1	0	0									



Colts 12, Broncos 9

'hursday, Oct. 6, 2022 • 6:15 p.m. MDT • Empower Field at Mile High • Denver

WEATHER: Partly Cloudy, 69°, Wind NW 6 mph • TIME: 3:30 • ATTENDANCE: 76,667

The Denver Broncos fell to the Indianapolis Colts in overtime by the score of 12-9 on *Thursday Night Football*.

The defense stepped up in a big way, allowing only 200 or fewer net yards passing in their fifth straight game of the season, the first time a Denver team has accomplished that in as long of a stretch since the 2010 season. The Broncos also posted six sacks in the game, the most by the team since vs. Mia. (11/22/20).

OLB Bradley Chubb posted 2.5 sacks for 13.5 yards in the game, his second multi-sack game of the season and the sixth of his career to bring his season total to 5.5. S Caden Sterns also had a career game, intercepting two of QB Matt Ryan's passes for 25 yards to notch his first career multi-interception game. OLB Baron Browning also notched his first sacks of his career, totaling 1.5 sacks for 13.5 yards.

WR Courtland Sutton led the offense again, recording 74 yards on five catches (14.8 avg.) and had a game-high 51-yard catch from QB Russell Wilson in the third guarter.

Denver got on the board early in the game, as the defense would force a three-and-out and the offense would start at their own 36-yard line. Wilson would help guide the offense down the field, going 49 yards in 10 plays to set up a K Brandon McManus 33-yard field goal to go up 3-0.

That would prove to be the only score of the quarter as both teams would trade punts for the remainder of the frame.

Denver would strike again early in the second quarter though as Wilson would again help lead the offense down the field in 10 plays, going 40 yards to set up McManus from 44 yards out to extend the Broncos lead to six.

Both teams would struggle for field position again for most of the half until the Colts were able to break through and go 52 yards to set up K Chase McLaughlin from 52 yards out to cut the deficit in half right before the break.

The third quarter started the same as the Colts would tie the game with another field goal after forcing Denver to punt on its first possession.

The Broncos would answer right back with a field goal to make it 9-6 after Sterns intercepted Ryan for the second time of the game on the Colts' 27-yard line.

Indianapolis would go on and tie the game late in the fourth quarter after traveling 67 yards on 10 plays to kick the field goal with 0:08 seconds remaining.

The Colts would kick one last field goal in overtime before Denver would storm down the field and get to the Indianapolis five-yard line. The fourth-down attempt by the Broncos would be broken up, giving the Colts the win.

OFFICIALS:

Referee — Brad Rodgers (126); Umpire — Carl Paganelli (124); Down Judge — Kent Payne (79); Line Judge — Thomas Eaton (70); Field Judge — Aaron Santi (50); Side Judge — Anthony Jeffries (36); Back Judge — Greg Steed (12); Replay — Bob Hubbell

DENVER BRONCOS

OFFE	MCE		DEFEN	ICE -	
OFFE	NOE		DELEI	IOE	
WR	10	J. Jeudy	DE	93	D. Jones
LT	72	G. Bolles	DT	97	Dj. Jones
LG	66	D. Risner	DL	98	M. Purcell
C	79	L. Cushenberry	DE	99	D. Williams
RG	61	G. Glasgow	SLB	55	B. Chubb
RT	73	C. Fleming	ILB	47	J. Jewell
TE	87	E. Tomlinson	LCB	2	P. Surtain
TE	83	A. Beck	RCB	23	R. Darby
WR	14	C. Sutton	CB	21	K. Williams
RB	25	M. Gordon	FS	30	C. Sterns
QB	3	R. Wilson	SS	22	K. Jackson

BRONCOS SUBSTITUTIONS: WR 1 K.Hamler, K 8 B.McManus, WR 12 M.Washington, WR 16 T.Cleveland, P 17 C.Waitman, RB 26 M.Boone, CB 27 D.Mathis, S 32 D.Turner-Yell, CB 34 E.Bassey, RB 36 D.Ozigbo, ILB 40 J.Strnad, S 41 A.Harris, O.LB 42 M.Bonitto, LS 46 J.Bobenmoyer, ILB 49 A.Singleton, ILB 50 J.Griffith, LB 56 B.Browning, C 60 L.Wattenberg, T 76 C.Anderson, TE 82 E.Saubert, TE 85 A.Okwuegbunam, OLB 90 J.Kongbo, DE 91 M.Henningsen, DL 96 E.Uwazurike DID NOT PLAY: OB 4 B.Rypien, OL 57 B.Turner INACTIVE: S 6 P.Locke, WR 15 J.Virgil, CB 20 D.Phillips, RB 28 L.Murray, OLB 53 J.Cooper, G/C 77 O.Meinerz, OLB 94 A.Patrick.

INDIANAPOLIS COLTS

OFFE	NSF		DEFEN	ISF -	
		M. Pittman			K. Paye
VVII	1.1	IVI. I ILLIIIAII			
TE	81	M. Alie-Cox	DT	99	D. Buckner
LT	79	B. Raimann	NT	90	G. Stewart
LG	56	Q. Nelson	DE	91	Y. Ngakoue
C	78	R. Kelly	WLB	58	B. Okereke
RG	72	B. Smith	SAM	44	Z. Franklin
RT	69	M. Pryor	LB	45	E. Speed
WR	1	P. Campbell	CB	5	S. Gilmore
WR	14	A. Pierce	CB	23	K. Moore
QB	2	M. Ryan	S	25	R. Thomas
RB	21	N. Hines	S	26	R. McLeod

COLTS SUBSTITUTIONS: P 6 M.Haack, K 7 C.McLaughlin, WR 16 A.Dulin, WR 17 M.Strachan, S 20 N.Cross, RB 30 P.Lindsay, CB 31 B.Facyson, CB 33 D.Flowers, CB 34 I.Roddgers, RB 35 D.Jackson, CB 38 T.Brown, LB 41 G.Stuard, LS 46 L.Rhodes, DE 52 B.Banogu, DE 54 D.Odeyingbo, LB 57 J.Domann, DE 59 I.Odenigbo, CB 30 P.Inter, T73 D.Kelly, G7 T5 W.Fries, TE 80 J.Woods, TE 38 K.Granson, DT 98 E.Johnson, DT 95 C. Williams, DT 96 B.Cowart DID NOT PLAY: QB 9 N.Foles INACTIVE: QB 4 S.Ehlinger, RB 28 J.Taylor, S 32 J.Backmon, LB 53 S.Leonard, C 62 W.French, T 76 L.Tenuta, DE 94 T.Lewis.

			1	2	3	4	OT	TOTAL	FIELD GOAL	LS (made () & m	issed)
VISITOR	Indianap	olis Colts	0	3	3	3	3	12	C. McLaugh	ilin (52) (51) (31) (48)
HOME	Denver B	roncos	3	3	3	0	0	9	B. McManus	s (33) (44) 34B (4	45)
Team	Qtr	Clock Time	PLAY DES	CRIPTIO	N (Extra P	oint) (Driv	e Info)			SC Visitor	ORE Home
Broncos	1	9:28	B.McManu:	s 33 yd. Fie	ld Goal (10-	49, 4:09)				0	3
Broncos	2	10:58	B.McManu:	s 44 yd. Fie	ld Goal (10-	40, 4:14)				0	6
Colts	2	0:12	C.McLaugh	lin 52 yd. F	ield Goal (1	4-52, 3:36)				3	6
Colts	3	8:51	C.McLaugh	lin 51 yd. F	ield Goal (9	-34, 3:57)				6	6
Broncos	3	3:19	B.McManu	s 45 yd. Fie	ld Goal (4-0	, 0:19)				6	9
Colts	4	0:05	C.McLaugh	lin 31 yd. F	ield Goal (1	0-67, 2:08)				9	9
Colts	5	5:50	C.McLaugh	lin 48 yd. F	ield Goal (8	-45, 4:10)				12	9

										7										
								FINA	L IN	DIVID	JAL STATISTIC	S								
			D	enve	r Bron	cos								li	ndiana	apolis	Colts			
RUSHING			ATT		YDS	1	AVG		LG	TD	RUSHING			ATT	١	rds	AVG	L		TD
M.Gordon			15		54		3.6		17	0	D.Jackson			13		62	4.8	1		0
M.Boone			7		38		5.4		18	0	P.Lindsay			11		40	3.6	1		0
R.Wilson			4		22		5.5		18	0	N.Hines			- 1		3	3.0		3	0
M.Washington			1		9		9.0		9	0	M.Ryan			- 1		1	1.0		1	0
D.Ozigbo			1		2		2.0		2	0										
TOTAL			28		125		4.5		18	0	TOTAL			26		106	4.1	1	7	0
						TKD/											(D/			
PASSING		ATT	CMP	YD		YD	TD	LG	IN	Rtg.	PASSING			CMP	YDS		'D TD	LG	IN	Rtg.
R.Wilson		39	21	27		/24	0	51	2	54.9	M.Ryan		41	26	251			21	2	60.1
TOTAL		39	21	27	4 4	/24	0	51	2	54.9	TOTAL		41	26	251	I 6/	51 0	21	2	60.1
PASS RECEIVING	3		TAR	N		DS		/G	LG	TD	PASS RECEIVING			TAR	N		YDS	AVG	LG	TD
C.Sutton			11			74	14		51	0	A.Pierce			9		8	81	10.1	17	0
E.Saubert			7			36		7.2	10	0	M.Pittman			8		5	59	11.8	19	0
J.Jeudy			8			53	17		37	0	D.Jackson			4		4	29	7.3	21	0
M.Gordon			3			49	16		24	0	P.Lindsay			4		3	14	4.7	.7	0
M.Boone			3			47	15		34	0	P.Campbell			3		2	22	11.0	12	0
K.Hamler			2		1	10		0.0	10	0	A.Dulin			1		1	18	18.0	18 16	0
A.Okwuegbunam E.Tomlinson			1		0	5		5.0	5	0	K.Granson M.Alie-Cox			1		1	16 7	16.0 7.0	16 7	0
			1		0	0		_	_	0	N.Hines			2		1	5		5	0
A.Beck T.Cleveland			1		0	0		_	_	0	J.Woods			1		0	0	5.0	0	0
TOTAL			38			274	13	_	51	0	TOTAL			36		26	251	9.7	21	0
INTERCEPTIONS				NO 2	YDS		AVG	.0	LG	TD	INTERCEPTIONS				NO 2	YDS	AVI		LG	TD
C.Sterns				2	25		12.5		23	.0	R.Thomas				1	35	35.		35	0
0.0101110				-		•					S.Gilmore				1	0	0.		0	ő
TOTAL				2	25	5	12.5		23	0	TOTAL				2	35	17.		35	ō
PUNTING		NO	YD	S	AVG	١	IET	TB	IN20	LG	PUNTING		NO		YDS	AVG	NET	TB	IN20	LG
C.Waitman		5	22		45.8	4	1.4	0	1	52	M.Haack		7		310	44.3	40.6	1	3	54
TOTAL		5	22	9	45.8	4	1.4	0	1	52	TOTAL		7		310	44.3	40.6	1	3	54
PUNT RETURNS				10	YDS	AV		FC	LG	TD	PUNT RETURNS				NO	YDS	AVG	FC	LG	TD
M.Washington				2	6	3.		2	3	0	I.Rodgers				2	13	6.5	0	13	0
[DOWNED]				1	0	0.		0	0	0	D.Flowers				1	9	9.0	0	9	
[OUT OF BOUND:	S]			1	0	0.		0	0	0	[DOWNED]				1	0	0.0	0	0	0
[TOUCHBACK] TOTAL				1	0 6	0. 3 .		0 2	0 3	0	TOTAL				3	22	7.3	1	13	0
KICKOFF RETUR	NS			10	YDS	AV		FC	LG	TD	KICKOFF RETURNS	3			NO	YDS	AVG	FC	LG	TD
M.Washington				1	20	20.		0	20	0	[TOUCHBACK]				5	0	0.0	0	0	0
[TOUCHBACK]				4	0 20	0. 20 .		0	0 20	0	TOTAL				0	0	0.0	0	0	0
TUTAL					20	20.	U	U	20	U	TUTAL				U	U	0.0	U	U	U
Denver Broncos	_		0wn				Opp.			Out	Indianapolis Colts)wn			Орр			Out
		Lost	Rec.	Yds	TD	FF	Rec.	Yds	TD	Bnds		um	Lost		Yds	TD	FF Red			
M.Washington	1	0	1	0	0	0	0	0	0	0	M.Ryan	2	0	1	0	0		0 0		0
R.Wilson	1	0	1	0	0	0	0	0	0	0	I.Rodgers	1	0	1	0	0		0 0		0
B.Chubb	0	0	0	0	0	1	0	0	0	0	A.Pierce	1	0	0	0	0		0 0 0 0		0
J.Jewell	0	0	0	0	0	1	0	0	0	0	P.Campbell	0	0	1	0	0		0 0		0
P.Surtain	U	U	U	U	U	1	0	0	Ú	U	Q.Nelson D.Buckner	0	0	1	0	0		0 0		0
											D.Buckner D.Flowers	0	0	0	0	0		0 0		0
TOTAL	2	0	2	0	0	3	0	0	0	0	TOTAL	4	0	4	0	0		0 0		0
IUIAL		U		U	U	J	U	U	U	U	IUIAL	4	U	4	U	U	2	U U	U	U

	F	INAL TEAN	I STATISTICS		
	BRONCOS	COLTS	1	BRONCOS	COLTS
TOTAL FIRST DOWNS	18	19	FGs - PATs Had Blocked	1-0	0-0
By Rushing	6	4	Net Punting Average	41.4	40.6
By Passing	11	14	TOTAL RETURN YARDAGE (Not Including Kickoffs)	31	57
By Penalty	1	1	No. and Yards Punt Returns	2-6	3-22
THIRD DOWN EFFICIENCY	2-15-13.3%	4-16-25.0%	No. and Yards Kickoff Returns	1-20	0-0
FOURTH DOWN EFFICIENCY	1-2-50.0%	0-0-0.0%	No. and Yards Interception Returns	2-25	2-35
TOTAL NET YARDS	375	306	PENALTIES Number and Yards	7-49	8-64
Total Offensive Plays (inc. times thrown passing		73	FUMBLES Number and Lost	2-0	4-0
Average gain per offensive play	5.3	4.2	TOUCHDOWNS	0	0
NET YARDS RUSHING	125	106	Rushing	0	0
Total Rushing Plays	28	26	Passing	0	0
Average gain per rushing play	4.5	4.1	EXTRA POINTS Made-Attempts	0-0	0-0
Tackles for a loss-number and yards	2-3	3-4	Kicking Made-Attempts	0-0	0-0
NET YARDS PASSING	250	200	FIELD GOALS Made-Attempts	3-4	4-4
Times thrown - yards lost attempting to pass	4-14	6-51	RED ZONE EFFICIENCY	0-4-0%	0-2-0%
Gross yards passing	274	251	GOAL TO GO EFFICIENCY	0-1-0%	0-0-0%
PASS ATTEMPTS-COMPLETIONS-HAD INTERCEPT		41-26-2	SAFETIES	0	.0
Avg gain per pass play (inc.# thrown passing)	5.8	4.3	FINAL SCORE	- 9	. 12
KICKOFFS Number-In End Zone-Touchbacks	5-5-5	5-5-4	TIME OF POSSESSION	32:51	34:36
PUNTS Number and Average	5-45.8	7-44.3			
Had Blocked	0	0			

							(1	Press B	ox Totals)								
PLAYER	UT	Α	TT	S-YDS	- 1	PD	FF	FR	PLAYER	UT	Α	TT	S-YDS	- 1	PD	FF	FR
A.Singelton	5	4	9	0-0	0	0	0	0	C.Sterns	1	2	3	0-0	2	3	0	0
B.Chubb	4	3	7	2.5-13.5	0	0	1	0	E.Uwazurike	0	3	3	0-0	0	0	0	0
P.Surtain	4	3	7	0-0	0	0	1	0	R.Darby	2	0	2	0-0	0	1	0	0
K.Jackson	3	4	7	0-0	0	0	0	0	M.Purcell	1	1	2	0-0	0	0	0	0
J.Jewell	0	7	7	0.5-9	0	0	1	0	M.Henningsen	0	2	2	0-0	0	0	0	0
D.Mathis	6	0	6	0-0	0	0	0	0	D.Williams	1	0	1	0-0	0	0	0	0
Dj.Jones	4	1	5	1-6	0	0	0	0	D.Jones	0	1	1	0.5-9	0	0	0	0
K.Williams	3	2	5	0-0	0	1	0	0	N.Bonitto	0	1	1	0-0	0	0	0	0
B.Browning	2	3	5	1.5-13.5	0	0	0	0	E.Bassey	0	1	1	0-0	0	0	0	0
J.Griffith	2	2	4	0-0	0	0	0	0	Team Totals	38	40	78	6-51	2	5	3	0





Chargers 19, Broncos 16

Monday, Oct. 17, 2022 • 5:15 p.m. PDT • SoFi Stadium • Inglewood, Calif.

WEATHER: Mostly Sunny, 69°, Wind WSW 4 mph • TIME: 3:19 • ATTENDANCE: 70,240

The Denver Bronco's lost in overtime in the second straight game, this time falling to the Los Angeles Chargers 19-16 on Monday Night Football.

The Broncos defense led the way once again, holding Chargers QB Justin Herbert to his second-lowest passer rating (66.3) in his career and prevented him from throwing a touchdown pass for just the second time in his career.

OLB Baron Browning again led the charge for Denver, posting a sack and an interception of Herbert, becoming the first Bronco since OLB Von Miller did so in 2018. ILB Alex Singleton also had a career game, totaling 21 tackles (19 solo), the most in team history and by in the NFL since Kwon Alexander in 2016. DE Matt Henningsen also had a noteworthy game, posting his first sack of his career.

Denver got off to a fast start, forcing a Chargers' punt on their first possession and then taking their first drive 46 yards in eight plays to set up a K Brandon McManus field goal. After another punt, the Broncos drove 84 yards on seven plays and ended when QB Russell Wilson found TE Greg Dulcich for the 39-yard score.

That score signified Dulchich's first in the NFL and marked him as just the third Broncos TE to tally a receiving touchdown in his NFL debut.

Los Angeles would answer right back, getting 10 unanswered points of their own as the second quarter began, but Denver would not finish the half without an answer. With five second remaining in the half, McManus nailed a 51-yard field goal, the 37th-career 50+-yard field goal in his career.

The xChargers would answer back early in the second half, as K Dustin Hopkins would nail the 31-yard attempt to even the scoring again early in the second half.

Both teams would remain that way until early in the fourth quarter, when a pass by Herbert was intercepted by Browning and brought to the Chargers' 30-yard line. The Broncos would not be able to capitalize on the good field position though, as three plays later they would attempt and get the 48-yard field goal by McManus.

Los Angeles would waste no time though evening the score again, this time going 58 yards on 10 plays to set up a 35-yard field goal attempt by Hopkins, that he would nail through the uprights.

Both teams were unable to get anything going through the remainder of the regulation time, forcing overtime.

In OT, Denver and Los Angeles went back and forth until a fumbled punt by WR Montrell Washington set up the Chargers at the Denver 28.

The Chargers took advantage of their opportunity, setting up Hopkins for the 39-yard game-winning field goal to give Los Angeles the win.

OFFICIALS:

Referee — Ron Torbert (62); Umpire — Mark Pellis (131); Down Judge — Max Causey (48); Line Judge — Tim Podraza (47); Field Judge — Ryan Dickerson (25); Side Judge — Keith Washington (7); Back Judge — Tony Josselyn (67); Replay — Denise Crudup

DENVER BRONCOS

OFFE	MCE		DEFEN	ICE.	
OIIL	NOL		DELL	IOL	
WR	10	J. Jeudy	DE	93	D. Jones
LT	76	C. Anderson	DT	97	Dj. Jones
LG	66	D. Risner	DE	99	D. Williams
C	79	L. Cushenberry	SLB	55	B. Chubb
RG	77	Q. Meinerz	WLB	56	B. Browning
RT	73	C. Fleming	ILB	49	A. Singleton
TE	87	E. Tomlinson	ILB	50	J. Griffith
TE	83	A. Beck	LCB	2	P. Surtain
WR	14	C. Sutton	RCB	27	D. Mathis
RB	25	M. Gordon	FS	31	J. Simmons
QB	3	R. Wilson	SS	22	K. Jackson

BRONCOS SUBSTITUTIONS: WR 1 K.Hamler, S 6 P.Locke, K 8 B.McManus, WR 9 K.Hinton, WR 12 M.Washington, CB 13 M.Ojemudia, WR 16 T.Cleveland, P.17 C.Waitman, CB 21 K.Williams, RB 26 M.Boone, RB 28 L.Murray, CB 34 E.Bassey, ILB 40 J.Strnad, DB 41 A.Harris, OLB 42 N.Bonitto, LS 48 M.Fraboni, OLB 53 J.Cooper, OL 57 B.Turner, C 60 L.Wattenberg, G 61 G.Glasgow, TE 80 G. Dulcich, TE 82 E.Saubert, DE 91 M.Henningsen, OLB 94 A.Patrick, DL 98 M.Purcell DID NOT PLAY: OB 4 B.Rypien INACTIVE: WR 15 J.Virgil, CB 20 P.DHillips, S 30 C.Sterns, S 32 D.Turner-Yell, ILB 47 J.Jewell, TE 85 A.Okwuegbunam, DL 96 E.Uwazurike.

LOS ANGELES CHARGERS

OFFE	NSF		_ DEFEN	ISF.	
_					
WR	5	J. Palmer	EDGE	8	L. Van Noy
TE	88	T. McKitty	DL	98	A. Johnson
LT	68	J. Slayer	DL	69	S. Joseph
LG	71	M. Feiler	EDGE	52	K. Mack
C	76	W. Clapp	LB	49	D. Tranquil
RG	77	Z. Johnson	LB	9	K. Murray
RT	79	T. Pipkin	LB	56	M. Fox
WR	81	M. Williams	CB	27	J. Jackson
QB	10	J. Herbert	CB	26	A. Samuel
FB	40	Z. Horvath	S	24	N. Adderley
RB	30	A. Ekeler	S	3	D. James

CHARGERS SUBSTITUTIONS: WR 1 D.Carter, K 6 D.Hopkins, TE 7 G.Everett, WR 11 J.Moore, P 16 J.Scott, RB 20 S.Michel, CB 23 B.Callahan, RB 25 J.Kelley, LB 31 N.Niemann, S 32 A.Gilman, DB 33 D.Leonard, DB 36 J.Taylor, LB 42 T.Reeder, CB 43 M.Davis, LS 47 J.Harris, LB 57 A.Ogbongbemiga, OLB 59 D.Tuszka, G/T 64 B.Jaimes, T 73 F.Sarell, T 74 S.Norton, WR 83 M.Bandy, TE 89 D.Parham, DL 93 O.Ogbonnia, OLB 94 C.Rumph, DL 99 J.Tillery DID NOT PLAY: OB 4 C.Daniel INACTIVE: OB 2 E.Stick, WR 13 K.Allen, S 22 J.Woods, RB 28 I.Spiller, C 63 C.Linsley, TE 82 R.Rodgers, DL 95 C.Covington.

			1	2	3	4	OT	TOTAL	FIELD GOALS (made () & missed)
VISITOR Home	Denver B Los Ange	roncos les Charge	10 rs 0	3 10	0 3	3 3	0 3	16 19	B. McManus (51) (27) (48) D. Hopkins (37) (31) (35) (39)
Team	Qtr	Clock Time	PLAY D	ESCRIPTIO	N (Extra Po	oint) (Driv	e Info)		SCORE Visitor Home
Broncos	1	7:20 1:49		ius 51 yd. Fie			anus kirk)	(7-84 3:41)	3 0 10 0

Team	Utr	Time	PLAY DESCRIPTION (Extra Point) (Drive Into)	Visitor	Home
Broncos	1	7:20	B.McManus 51 yd. Field Goal (8-46, 5:11)	3	0
Broncos	1	1:49	G.Dulcich 39 yd. pass from R.Wilson (B.McManus kick) (7-84, 3:41)	10	0
Chargers	2	9:09	A.Ekeler 6 yd. run (D.Hopkins kick) (15-82, 7:40)	10	7
Chargers	2	0:53	D.Hopkins 37 yd. Field Goal (14-69, 6:36)	10	10
Broncos	2	0:00	B.McManus 27 yd. Field Goal (7-66, 0:53)	13	10
Chargers	3	9:08	D.Hopkins 31 yd. Field Goal (9-60, 4:19)	13	13
Broncos	4	8:21	B.McManus 48 yd. Field Goal (4-0, 2:07)	16	13
Chargers	4	3:58	D.Hopkins 35 yd. Field Goal (10-58, 4:23)	16	16
Chargers	5	2:38	D.Hopkins 39 yd. Field Goal (4-7, 2:08)	16	19

											Y -184										
								FIN	AL IN	DIVID	JAL STATISTIC	S									
			D	enve	r Bro	ncos								Los	S Ange	eles C	harç	jers			
RUSHING			ATT		YDS		AVG		LG	TD	RUSHING			ATT	,	YDS	А	VG	L	3	TD
L.Murray			15		66		4.4		14	0	A.Ekeler			14		36	:	2.6	1	1	1
R.Wilson			4		23		5.8		10	0	S.Michel			8		28		3.5		7	0
M.Gordon			3		8		2.7		4	0	J.Herbert			2		9		4.5		5	0
M.Boone			1		1		1.0		1	0											
TOTAL			23		98		4.3		14	0	TOTAL			24		73		3.0	1	1	1
						TKD/											TKD/				
PASSING	AT	т	CMP	YD	S	YD	TD	LG	IN	Rta.	PASSING		ΛTT	CMP	YD	s	YD	TD	LG	IN	Rtg.
R.Wilson	2		15	18		4/28	1	47	0	86.6	J.Herbert		57	37	23		/14	0	24	1	66.3
TOTAL	2		15	18		4/28	1	47	0	86.6	TOTAL		57	37	23		/14	0	24	1	66.3
PASS RECEIVING			TAR	N	0	YDS		AVG	LG	TD	PASS RECEIVING			TAR		10	YDS		AVG	LG	TD
J.Jeudy			7		3	54		18.0	37		A.Fkeler			16		10	47		4.7	9	0
G.Dulcich			3		2	44		22.0	39	1	J.Palmer			12		9	57		6.3	14	0
K.Hamler			3		2	44		22.0	47	0	G.Everett			7		5	29		5.8	9	0
C.Sutton			3		2	14		7.0	9	0	D.Parham			3		3	53		17.7	24	0
E.Tomlinson			1		1	16		16.0	16	0	D.Carter			5		3	17		5.7	7	0
K.Hinton			1		1	8		8.0	8	0	S.Michel			3		3	14		4.7	6	
						7			7	0				6		2					0
A.Beck			1		1			7.0			M.Williams						17		8.5	9	0
M.Boone			4		1	3		3.0	3	0	M.Bandy			2		1	4		4.0	4	0
M.Washington			1		1	0		0.0	0	0	Z.Horvath			1		1	0		0.0	0	0
L.Murray			1		1	-2		-2.0	-2	0											
TOTAL			25		15	188		12.5	47	1	TOTAL			55		37	238		6.4	24	0
INTERCEPTIONS				NO	Y	DS	AV		LG	TD	INTERCEPTIONS				NO	YDS		AVG		LG	TD
B.Browning				1		-6	-6		-6	0											
TOTAL				1		-6	-6.		-6	0	TOTAL				0	0		0.0		0	0
PUNTING	-	NO	YI		AVG		NET	TB	IN20	LG	PUNTING		NO		YDS	AV	-	NET	TB	IN20	LG
C.Waitman		7		23	46.1		40.6	0	4	58	J.Scott		4		176	44.		44.0	0	1	54
TOTAL		7	3:	23	46.1		40.6	0	4	58	TOTAL		4		176	44.	0	44.0	0	1	54
PUNT RETURNS			- 1	NO	YDS	Α	VG	FC	LG	TD	PUNT RETURNS				NO	YDS		AVG	FC	LG	TD
M.Washington				2	0		0.0	2	0	0	D.Carter				3	39		13.0	3	19	0
											[DOWNED]				1	0		0.0	0	0	0
TOTAL				2	0	- 1	0.0	2	0	0	TOTAL				3	39	1	13.0	3	19	0
KICKOFF RETURNS			- 1	NO	YDS	А	VG	FC	LG	TD	KICKOFF RETURN	S			NO	YDS		AVG	FC	LG	TD
M.Washington				1	26	2	6.0	0	26	0	D.Carter				2	45	:	22.5	0	27	0
[TOUCHBACK]				5	0		0.0	0	0	0	[TOUCHBACK]				2	0		0.0	0	0	0
TOTAL				1	26	2	6.0	0	26	0	TOTAL				2	45	- 2	22.5	0	27	0
Denver Broncos			Own				Орј).		Out	Los Angeles Char	jers		Own				Орр.			Out
FUMBLES Fu	n Lo	nst	Rec.	Yds	TD	FF			TD:	Bnds		Fum	Lost	Rec.	Yds	TD	FF	Rec.	Yds	TD	Bnds
	2	1	1	0	0	0				0	J.Palmer	0	0	0	0	0	- 1	0			0
5	1	0	1	0	0	0) (0	D.Leonard	0	0	0	0	0	0	1			0
	3	1	2	0	0	0		0 (0	TOTAL	0	0	0	0	0	1	1			0
TOTAL	u	•	-	U	U	U			. 0	U	TOTAL	U	U	U	J	U				U	U

	F	INAL TEAN	I STATISTICS		
	BRONCOS	CHARGERS		BRONCOS	CHARGERS
TOTAL FIRST DOWNS	13	24	FGs - PATs Had Blocked	0-0	0-0
By Rushing	3	7	Net Punting Average	40.6	44.0
By Passing	8	10	TOTAL RETURN YARDAGE (Not Including Kickoffs)	-6	39
By Penalty	2	7	No. and Yards Punt Returns	2-0	3-39
	4-14-28.6%	11-22-50.0%	No. and Yards Kickoff Returns	1-26	2-45
FOURTH DOWN EFFICIENCY	0-0-0.0%	1-3-33.3%	No. and Yards Interception Returns	12	0-0
TOTAL NET YARDS	258		PENALTIES Number and Yards	10-151	9-89
Total Offensive Plays (inc. times thrown passing)			FUMBLES Number and Lost	3-1	0-0
Average gain per offensive play	4.7	3.6	TOUCHDOWNS	1	1
NET YARDS RUSHING	98		Rushing	0	1
Total Rushing Plays	23		Passing	1	0
Average gain per rushing play	4.3		EXTRA POINTS Made-Attempts	1-1	1-1
Tackles for a loss-number and yards	1-1	3-3	Kicking Made-Attempts	1-1	1-1
NET YARDS PASSING	160		FIELD GOALS Made-Attempts	3-3	4-4
Times thrown - yards lost attempting to pass	4-28		RED ZONE EFFICIENCY	0-1-0.0%	1-4-25.0%
Gross yards passing	188		GOAL TO GO EFFICIENCY	0-1-0.0%	0-0-0.0%
PASS ATTEMPTS-COMPLETIONS-HAD INTERCEPT			SAFETIES	.0	.0
Avg gain per pass play (inc.# thrown passing)	5.0		FINAL SCORE	16	19
KICKOFFS Number-In End Zone-Touchbacks	4-3-2		TIME OF POSSESSION	28:33	38:49
PUNTS Number and Average	7-46.1	4-44.0			
Had Blocked	0	0			

							- (Press B	ox Totals)								
PLAYER	UT	Α	П	S-YDS	1	PD	FF	FR	PLAYER	UT	Α	тт	S-YDS	1	PD	FF	FR
A.Singleton	19	2	21	0-0	0	1	0	0	J.Cooper	2	0	2	0-0	0	0	0	0
J.Griffith	7	3	10	0-0	0	0	0	0	Dj.Jones	1	1	2	0-0	0	0	0	0
K.Jackson	3	5	8	0-0	0	1	0	0	M.Henningsen	1	0	1	1-7	0	0	0	0
D.Mathis	5	1	6	0-0	0	2	0	0	D.Williams	1	0	1	0-0	0	1	0	0
J.Simmons	5	1	6	0-0	0	1	0	0	N.Bonitto	0	1	1	0-0	0	0	0	0
K.Williams	4	1	5	0-0	0	0	0	0	P.Surtain	0	0	0	0-0	0	1	0	0
D.Jones	3	2	5	0-0	0	0	0	0	Team Totals	56	21	77	2-14	1	9	0	1
B.Browning	3	0	3	1-7	1	2	0	1									
M.Purcell	1	2	3	0-0	0	0	0	0									
B.Chubb	1	2	3	0-0	0	0	0	0									



Jets 16, Broncos 9

Sunday, Oct. 23, 2022 • 2:05 p.m. MDT • Empower Field at Mile High • Denver

WEATHER: Mostly Sunny, 64°, Wind S 15 mph • TIME: 3:13 • ATTENDANCE: 76,624

The Broncos fell for the fourth-straight game, this time by the score of 16-9 against the New York Jets.

The defense again stood tall for Denver, allowing only 10 first downs all game, the fewest allowed in a game by the Broncos since allowing six vs. NYJ (12/1/17).

Denver also limited Jets' QB Zach Wilson to 105 net yards passing, the fourth-fewest allowed in a single game since 2017. The defense also prevented an opponent from passing for over 225 yards in the seventh-straight game, the longest such streak by a Denver team since 2009.

DE Dre'Mont Jones had a stellar game, posting his second multi-sack game of the season and sixth of his career when he took down Wilson on back-to-back plays. OLB Nik Bonitto also got on the board, posting his first sack of his career with the help of DI Mike Purcell

With QB Russell Wilson out with an injury, QB Brett Rypien took over the reins, finishing the game 24-of-46 passing for 225 yards and one interception (56.9 rat.).

WR Jerry Jeudy broke out, racking up 96 yards on seven receptions (13.7 avg.), including a 45 yard catch in the second quarter.

The Jets got on the board first after Denver forced a pair of threeand-outs to start the game. RB Breece Hall carried the ball 62 yards on New York's third possession to take the early 7-0 lead.

Denver answered right back on their next possession, taking the ball 75 yards on 13 plays and wrapped up when RB Latavius Murray scored from two yards out for his first score as a Bronco. A missed PAT though would keep Denver down by the score of 7-6.

After both defenses forced punts by both teams, Denver got the ball back with 9:42 remaining in the half. The Broncos were able to drive down the field, going 73 yards in 11 plays to set up a 44-yard field goal by K Brandon McManus to take their first lead of the day.

The Jets would answer right back though, going 48 yards in 10 plays to get a field goal of their own and take the 10-9 lead into the balf.

The third quarter proved to be more of the defensive struggle seen in the first half as both teams prevented the other from getting to the other side of the field until an interception by Jets' S Lamarcus Joyner have New York the ball on Denver's 37.

The Jets were able to grab two more field goals in the fourth quarter to stretch the lead to 16-9, but allowed the Broncos a shot to get back into the game with a score. Denver gave the ball over on down with just under two minutes left.

The defense forced a Jets three-and-out to get the ball with 1:30 remaining, but the offense could not convert on the last drive and gave the ball back after a turnover on downs, sealing New York's win.

OFFICIALS:

Referee — Bill Vinovich (52); Umpire — Alex Moore (49); Down Judge — Jeff Bergman (32); Line Judge — Mark Perlman (9); Field Judge — Joe Blubaugh (57); Side Judge — Jimmy Buchanan (86); Back Judge — Jimmy Russell (82); Replay — Mark Butterworth

DENVER BRONCOS

OFFE	MCE		DEFEN	ICE	
WR	10	J. Jeudy	DE	93	D. Jones
LT	73	C. Fleming	DT	97	Dj. Jones
LG	66	D. Risner	DE	99	D. Williams
C	79	L. Cushenberry	SLB	55	B. Chubb
RG	77	Q. Meinerz	WLB	56	B. Browning
RT	57	B. Turner	ILB	49	A. Singleton
TE	87	E. Tomlinson	ILB	50	J. Griffith
TE	83	A. Beck	LCB	2	P. Surtain
WR	14	C. Sutton	RCB	27	D. Mathis
RB	25	M. Gordon	FS	31	J. Simmons
QB	4	B. Rypien	SS	22	K. Jackson

BRONCOS SUBSTITUTIONS: WR 1 K.Hamler, S 6 P.Locke, K 8 B.McManus, WR 9 K.Hinton, WR 12 M.Washington, CB 13 M.Ojemudia, WR 16 T.Cleveland, P 17 C.Waitman, CB 20 D.Phillips, CB 21 K.Williams, RB 26 M.Boone, RB 28 L.Murray, S 32 D.Turner-Yell, ILB 40 J.Strnad, O.LB 42 N.Bonitto, LS 48 M.Fraboni, LB 53 Cooper, C 60 L.Wattenberg, G 61 G.Glagow, T 76 C.Anderson, E 80 G.Dulcich, TE 82 E.Saubert, DE 91 M.Henningsen, DL 96 E.Uwazurike, DL 98 M.Purcell DID NOT PLAY: QB 11 J.Johnson INACTIVE: QB 3 R.Wilson, WR 15 J.Virgii, S 30 C.Sterns, CB 34 E.Bassey, ILB 47 J.Jewell, TE 85 A.Okwuegbunam.

NEW YORK JETS

OFF	ENSE		DEFEN	ISF	
		G. Wilson			J. Franklin-Myers
LT	71	D. Brown	DL	98	S. Rankins
LG	78	L. Tomlinson	DL	95	Q. Williams
C	60	C. McGovern	EDGE	58	C. Lawson
RG	65	N. Herbig	LB	56	Qu. Williams
RT	75	A. Vera-Tucker	LB	57	C. Mosley
TE	87	C. Uzomah	CB	30	M. Carter
TE	83	T. Conklin	CB	4	D. Reed
WR	84	C. Davis	CB	1	A. Gardner
QB	2	Z. Wilson	S	29	L. Joyner
RB	20	Br. Hall	S	3	J. Whitehead

JETS SUBSTITUTIONS: K 6 G.Zuerlein, P 7 B.Mann, LB 9 K.Alexander, WR 10 B.Berrios, WR 11 D.Mims, WR 16 J.Smith, S 22 T.Adams, RB 25 T.Johnson, CB 26 B.Echols, RB 32 Mi.Carter, CB 34 J.Hardee, LB 36 M.Harris, S 39 W.Parks, LS 42 T.Hennessy, LB 44 J.Sherwood, DL 47 B.Huff, DL 54 J.Martin, DL 67 D.Feeney, OL 70 C.Ogbuehi, DL 72 M.Clemons, TE 88 K.Yeboah, DL 94 S.Thomas, DL 97 N.Shepherd, DL 99 V.Curry DID NOT PLAY: OB 19 J.Flacco, OL 68 M.Remmers IMACTIVE: OB 5 M.White, WR 8 E.Moore, S 21 A.Davis, CB 37 B.Hall, DE 52 J.Johnson, TE 89 J.Ruckert.

			1	2	3	4	OT	TOTAL	FIELD GOALS (mai	de () & m	issed)
VISITOR	New York	k Jets	7	3	0	6	0	16	G. Zeurlein (45)	(33) (40)	
HOME	Denver B	roncos	6	3	0	0	0	9	B. McManus 56W	Ŕ (44)	
Team	Qtr	Clock Time	PLAY DE	SCRIPTIO	N (Extra Po	oint) (Driv	e Info)			SC Visitor	ORE Home
Jets	1	7:34	Br.Hall 62	yd. run (G.2	Zuerlein kick) (3-73, 1:0	6)			7	0
Broncos	1	1:33	L.Murray 2	yd. run (ki	ck failed, wr	(13-75, 6:	01)			7	6
Broncos	2	3:37	B.McManu	s 44 yd. Fie	ld Goal (11-	73, 6:05)				7	9
Jets	2	0:00	G.Zuerlein	45 yd. Field	Goal (10-48	8, 3:37)				10	9
Jets	4	12:49	G.Zuerlein	33 yd. Field	l Goal (7-21,	3:35)				13	9
Jets	4	4:35	G.Zuerlein	40 vd. Field	I Goal (10-5)	0. 6:12)				16	9

										(-184								
							FINA	AL IN	DIVIDL	JAL STATISTIC	S							
		[)enve	er Bro	ncos								New	York J	lets			
RUSHING		ATT		YDS		AVG		LG	TD	RUSHING		ATT	١ ١	/DS	AVG	L	G	TE
M.Gordon		11		33		3.0		7	0	Br.Hall		4		72	18.0	62	2t	1
L.Murray		8		24		3.0		5	1	Mi.Carter		13	3	29	2.2		5	(
M.Boone		4		23		5.8		15	0	B.Berrios		2	2	27	13.5	2	5	(
K.Hamler		- 1		14		14.0		14	0	Z.Wilson		4		24	6.0	1	8	(
B.Rypien		3		9		3.0		6	0	T.Johnson		1		3	3.0		3	(
M.Washington		1		2		2.0		2	0									
TOTAL		28		105		3.8		15	1	TOTAL		24		155	6.5	6	2t	1
					TKD/										KD/			
PASSING	ATT	CMP	YE		YD	TD	LG	IN	Rtg.	PASSING	ATT	CMF			YD TD	LG	IN	Rtg.
B.Rypien	46	24	2	25	1/6	0	45	1	56.9	Z.Wilson	26	16	121	I 3/	16 0	37	0	72.8
TOTAL	46	24	27	25	1/6	0	45	1	56.9	TOTAL	26	16	121	I 3/	16 0	37	0	72.8
PASS RECEIVING		TAR	N	10	YDS	F	VG	LG	TD	PASS RECEIVING		TAF	R N	0	YDS	AVG	LG	TD
J.Jeudy		11		7	96	1	3.7	45	0	G.Wilson			5	4	24	6.0	12	C
G.Dulcich		9		6	51		8.5	16	0	T.Conklin		6	3	4	22	5.5	8	C
C.Sutton		9		3	23		7.7	11	0	B.Berrios		4	1	3	15	5.0	8	0
E.Tomlinson		2		2	21	1	0.5	13	0	Mi.Carter		2	2	2	45	22.5	37	C
M.Gordon		4		2	17		8.5	13	0	T.Johnson		1		1	6	6.0	6	0
L.Murray		3		2	-1		0.5	1	0	C.Uzomah		2		1	5	5.0	5	0
K.Hinton		1		1	14	1	4.0	14	0	D.Mims		2	2	1	4	4.0	4	0
K.Hamler		4		1	4		4.0	4	0	C.Davis		1		0	0	0.0	0	0
E.Saubert		1		0	0		0.0	0	0	J.Smith		1		0	0	0.0	0	0
A.Beck		1		0	0		0.0	0	0									
TOTAL		45			225		9.4	45	0	TOTAL		24		16	121	7.6	37	0
INTERCEPTIONS			NO	YE	IS	AVC	ì	LG	TD	INTERCEPTIONS			NO	YDS	AV		LG	TD
										L.Joyner			1	27	27.		27	0
TOTAL PUNTING	NO	v	DS	AVG	-6	-6.0 NET	J TB	-6 IN20	0 LG	TOTAL PUNTING		0	1 YDS	27 AVG	27. NET	U TB	27 IN20	LG
C.Waitman	6		40	40.0		40.0	0	3	46	B.Mann	IV	8	438	54.8		3	1N2U 2	
TOTAL	6		40 40	40.0		40.0 40.0	0	3	46 46	TOTAL		8	438 438	54.8		3	2	
PUNT RETURNS			NO	YDS		VG	FC	LG	TD	PUNT RETURNS			NO	YDS	AVG	FC	LG	
M.Washington			1	2		2.0	1	2	0	B.Berrios			0	100	0.0	3	0	
IDOWNED1			1	0		0.0	0	0	0	IDOWNED1			2	0	0.0	0	0	
IOUT OF BOUNDS1			2	0		0.0	0	0	0	IOUT OF BOUNDS1			1	0	0.0	0	0	
[TOUCHBACK]			3	0		0.0	0	0	0	[OUT OF BOOMBO]			'	U	0.0	U	U	
TOTAL			1	2		2. 0	1	2	0	TOTAL			0	0	0.0	3	0	
KICKOFF RETURNS			NO	YDS	Δ	VG	FC	LG	TD	KICKOFF RETURNS	:		NO	YDS	AVG	FC	LG	TD
ITOUCHBACK1			4	0		0.0	0	0	0	ITOUCHBACK1	•		3	0	0.0	0	0	
TOTAL			0	Ö		0.0	Ö	0	0	TOTAL			Ō	Ö	0.0	0	0	
Denver Broncos		Own				0			Out	New York Jets		Own			0			Out
			V.1	TD		Opp		TP					V-1.	TD	Opj			
FUMBLES Fum		Rec.	Yds	TD	FF				Bnds	FUMBLES F	um Los	st Rec	. Yds	TD	FF Re	c. Yd:	s iD	Bnds
B.Rypien 1 TOTAL 1		1	0	0 0	0	0		0	0 0	TOTAL	0	0 () 0	0	1	1 (0	0
											-	•						

	F	INAL TEAN	I STATISTICS		
	BRONCOS	JETS		BRONCOS	JETS
TOTAL FIRST DOWNS	21	10	FGs - PATs Had Blocked	0-0	0-0
By Rushing	7	4	Net Punting Average	40.0	47.0
By Passing	10	5	TOTAL RETURN YÄRDAGE (Not Including Kickoffs)	2	27
By Penalty	4	1	No. and Yards Punt Returns	1-2	0-0
THIRD DOWN EFFICIENCY	5-16-31.3%	3-14-21.4%	No. and Yards Kickoff Returns	0-0	0-0
FOURTH DOWN EFFICIENCY	1-3-33.3%	0-0-0.0%	No. and Yards Interception Returns	0-0	1-27
TOTAL NET YARDS	324	260	PENALTIES Number and Yards	4-34	11-85
Total Offensive Plays (inc. times thrown passing		53	FUMBLES Number and Lost	1-0	0-0
Average gain per offensive play	4.3	4.9	TOUCHDOWNS	1	1
NET YARDS RUSHING	105	155	Rushing	1	1
Total Rushing Plays	28	24	Passing	0	0
Average gain per rushing play	3.8	6.5	EXTRA POINTS Made-Attempts	0-1	1-1
Tackles for a loss-number and yards	0-0	0-0	Kicking Made-Attempts	0-1	1-1
NET YARDS PASSING	219	105	FIELD GOALS Made-Attempts	1-2	3-3
Times thrown - yards lost attempting to pass	1-6	3-16	RED ZONE EFFICIENCY	1-2-50.0%	0-1-0.0%
Gross yards passing	225	121		1-1-100.0%	0-0-0.0%
PASS ATTEMPTS-COMPLETIONS-HAD INTERCEP		26-16-0	SAFETIES	0	0
Avg gain per pass play (inc.# thrown passing)	4.7	3.6	FINAL SCORE	9	16
KICKOFFS Number-In End Zone-Touchbacks	3-3-3	4-4-4	TIME OF POSSESSION	32:23	27:37
PUNTS Number and Average	6-40.0	8-54.8			
Had Blocked	0	0			

							-	Dunne D	av Tatala)								
							(4	Press b	ox Totals)								
PLAYER	UT	Α	TT	S-YDS	- 1	PD	FF	FR	PLAYER	UT	Α	TT	S-YDS	- 1	PD	FF	FR
A.Singleton	4	7	11	0-0	0	0	0	0	K.Williams	2	0	2	0-0	0	1	0	0
J.Griffith	2	4	6	0-0	0	0	0	0	J.Cooper	1	1	2	0-0	0	0	0	0
M.Purcell	1	4	5	0.5-0.5	0	0	0	0	K.Jackson	1	1	2	0-0	0	0	0	0
D.Mathis	3	1	4	0-0	0	0	0	0	P.Locke	1	0	1	0-0	0	0	0	0
B.Chubb	3	1	4	0-0	0	0	0	0	N.Bonitto	0	1	1	0.5-0.5	0	0	0	0
P.Surtain	3	0	3	0-0	0	0	0	0	Team Totals	31	22	53	3-16	0	1	0	0
M.Henningsen	3	0	3	0-0	0	0	0	0									
J.Simmons	3	0	3	0-0	0	0	0	0									
D.Jones	2	1	3	2-15	0	0	0	0									
Dj.Jones	2	1	3	0-0	0	0	0	0									





Broncos 21, Jaguars 17

Sunday, Oct. 30, 2022 • 1:30 p.m. GMT • Wembley Stadium • London

WEATHER: Mostly Cloudy, 61°, Wind SSW 11 mph • TIME: 2:58 • ATTENDANCE: 86,215

The Broncos returned to London, England for the first time since 2010 and picked up their first win in a regular-season international game, beating the Jacksonville Jaguars 21-17.

Its third game in team history at historic Wembley Stadium, Denver was able to get back on track and in the win column as the offense found its rhythm in the second half.

QB Russell Wilson was able get the offense rolling, going 18-of-30 for 252 yards with a touchdown while rookie TE Greg Dulcich had his best game to date, bringing in 87 yards on four catches. Dulcich's 87 yards are the fourth-most by a Bronco rookie tight end in a single game at the time.

RB Latavius Murray and RB Melvin Gordon III both reached the endzone in the game as well, with Murray's being his second score in London in 2022 on his second team this season.

DE Dre'Mont Jones tallied seven tackles (5 solo), a sack (6 yds.) and three TFLs in the match while OLB Nik Bonitto got a sack in his second-consecutive game, becoming the first Bronco rookie to go so since OLB Bradlev Chubb in 2018.

The game did not start out well for the offense, as they would would not be able to pick up a first down on the first three possessions.

Jacksonville took advantage after CB Tyson Campbell picked off Wilson on the second drive of the game, leading to the first score of the game. Lawrence found TE Evan Engram, taking the early 7-0 lead.

The Jaguars were threatening to take a 14-0 lead with the ball on the Denver one yardline, but S Justin Simmons came up big with the pick to stop the bleeding.

Jacksonville would still get a field goal the next drive to go up 10-0, but Denver swung the momentum with the next drive as it would drive 75 plays in 11 yards and finished with a quick pitch from Wilson to WR Jerry Jeudy, who ran six yards for the score.

On their first possession in the second half, the Broncos were pinned at their two yardline, but Dulcich would be the star of the drive. The rookie tight end would get 78 yards through the air and Gordon would find the endzone from one yard out to give Denver its first lead of the game.

Both team would trade punts until late in the fourth quarter until a short field would help Jacksonville again for their second touchdown, this time coming from RB Travis Etienne.

The Broncos answered right back with the help of a 47-yard connection between Wilson and WR KJ Hamler. Denver would take advantage and score with 1:47 left with a Murray two-yard run.

The Jaguars still had time, but that would be quickly extinguished when CB K'Waun Williams intercepted Lawrence and helped ice the game for Denver.

OFFICIALS:

Referee — Adrian Hill (29); Umpire — Roy Ellison (81); Down Judge — David Oliver (24); Line Judge — Kevin Codey (16); Field Judge — Mearl Robinson (31); Side Judge — Jim Quirk (5); Back Judge — Keith Ferguson (61); Replay — Roddy Ames

Broncos

DENVER BRONCOS

OFFE	MCE		DEFEN	ICE.	
OIIL	IVOL		DELLE	IOL	
WR	10	J. Jeudy	DE	93	D. Jones
LT	76	C. Anderson	DT	97	Dj. Jones
LG	66	D. Risner	SLB	55	B. Chubb
C	79	L. Cushenberry	OLB	53	J. Cooper
RG	77	Q. Meinerz	ILB	47	J. Jewell
RT	57	B. Turner	ILB	50	J. Griffith
TE	87	E. Tomlinson	CB	21	K. Williams
TE	80	G. Dulcich	LCB	2	P. Surtain
WR	14	C. Sutton	RCB	27	D. Mathis
RB	25	M. Gordon	FS	31	J. Simmons
QB	3	R. Wilson	SS	22	K. Jackson

BRONCOS SUBSTITUTIONS: WR 1 K.Hamler, S 6 P.Locke, K 8 B.McManus, WR 9 K.Hinton, WR 12 M.Washington, CB 13 M.Ojemudia, P 17 C.Waitman, CB 20 D.Phillips, RB 28 L.Murray, S 32 D.Turner-Yell, RB 36 D.Ozigbo, ILB 40 J.Stmad, OLB 42 N.Bonitto, S 48 M.Fraboni, ILB 49 A.Singleton, C 60 L.Wattenberg, 6 61 G.Glasgow, TE 82 E.Saubert, FB/TE 83 A.Beck, OLB 90 J.Kongbo, DE 91 M.Henningsen, DL 98 M. Purcell, D. 99 D.Williams DID NOT PLAY: QB 4 B.Rypien, WR 15 J.Virgil, T 75 O.Bailey INACTIVE: WR 16 T.Cleveland, CB 34 E.Bassey, RB 37 M.Mack, LB 56 B.Browning, T 73 C.Fleming, T E 85 A.Okwuegbunam, DL 96 E.Uwazurike.

JACKSONVILLE JAGUARS

OFFE	NSE		DEFEN	ISE -	
WR	11	M. Jones	WILL	41	J. Allen
WR	13	C. Kirk	DE	94	F. Fatukasi
LT	74	C. Robinson	NT	52	D. Hamilton
LG	69	T. Shatley	DE	95	R. Robertson-Harris
C	79	L. Fortner	SAM	44	T. Walker
RG	68	B. Scherff	LB	23	F. Oluokun
RT	75	J. Taylor	LB	33	D. Lloyd
TE	17	E. Engram	CB	31	D. Williams
WR	7	Z. Jones	CB	32	T. Campbell
QB	16	T. Lawrence	FS	5	A. Cicso
RB	1	T. Etienne	SS	2	R. Jenkins

JAGUARS SUBSTITUTIONS: CB 6 C.Claybrooks, P 9 L.Cooke, K 10 R.Patterson, WR 15 T.Jones, S 20 D.Thomas, RB 22 J.Hasty, RB 24 S.Conner, CB 30 Mo.Brown, CB 37 T.Herndon, S 24 A.Wingard, LS 46 R.Matiscik, OLB 47 D.Dixon, LB 48 C.Muma, OLB 49 A.Key, LB 50 S.Quarterman, LB 57 C.Johnson, OL 67 J.Miller, OL 70 C.Van Lanen, OL 72 W.Little, TE 48 C.Manhertz, TE 85 D.Arnold, TE 89 L.Farrell, DL 91 D.Smoot, DL 98 C.Peters DID NOT PLAY: OB 3 C.Beathard, WR 14 D.Smoot, DL 98 C.Peters DID NOT PLAY: OB 3 C.Beathard, WR 39 J.Agnew, DL 96 A.Gotsis.

17

			1	2	3	4	OT	TOTAL	Τ	FIELD GOALS	(made () & mi	ssed)
VISITOR	Denver B	roncos	0	7	7	7	0	21		B. McManus			
HOME	Jackson	rille Jaguars	7	3	0	7	0	17		R. Patterson	(37)		
Team	Qtr	Clock Time	PLAY D	ESCRIPTION	l (Extra P	oint) (Driv	re Info)					SCC Visitor	RE Home
Jaguars	1	7:40	E.Engran	22 yd. pass t	from T.Law	rence (R.Pa	tterson kic	k) (5-37, 2:56)			0	7
Jaguars	2	8:43	R.Patters	on 37 yd. Fiel	d Goal (6-5	4, 2:09)						0	10
Broncos	2	2:44	J.Jeudy 6	yd. pass fror	n R.Wilson	(B.McManu	us kick) (11	-75, 5:59)				7	10
Broncos	3	5:07	M.Gordo	n 1 yd. run (B	.McManus	kick) (9-98,	4:22)					14	10
Jaquars	4	3:54	T.Ftienne	1 vd. run (R.	Patterson k	ick) (6-47. 3	3:12)					14	17

L.Murray 2 vd. run (B.McManus kick) (7-80, 2:11)

											(S										
								FIN	AL IN	DIVID	UAL STATISTI	CS									
			[Denve	er Br	oncos	3							Ja	cksonv	ille Ja	agua	ırs			
RUSHING			ATT	Г	YDS	3	AVG	i	LG	TD	RUSHING			ATT	Υ	DS	ΑV	G	L	ì	TD
L.Murray			14	ļ	46	3	3.3	3	9	1	T.Etienne			24	1	56	6	.5	4	9	1
M.Gordon			9)	29	9	3.2	2	9	1	T.Lawrence			3		15	5	.0		9	0
R.Wilson			4	ļ	17	7	4.3	3	10	0	J.Hasty			4		13	3	.3	13	2	0
K.Hamler			1		9	9	9.0)	9	0	Z.Jones			1		7	7	.0		7	0
TOTAL			28	3	101	1	3.6	i	10	2	TOTAL			32	1	91	6	.0	4	9	1
						TKD	/									TH	(D/				
PASSING		ATT	CMP	YI	os	YD	TD	LG	IN	Rtg.	PASSING	ı	TT	CMP	YDS	١	ď	TD	LG	IN	Rtg.
R.Wilson		30	18	2	52	3/22	- 1	47	1	84.3	T.Lawrence		31	18	133	2/	19	1	25	2	52.2
TOTAL		30	18	2	52	3/22	1	47	1	84.3	TOTAL		31	18	133	2/	19	1	25	2	52.2
PASS RECEIVING			TAR	1	10	YDS		AVG	LG	TD	PASS RECEIVING			TAR	N)	YDS		AVG	LG	TD
J.Jeudy			7		6	63		10.5	25	1	E.Engram			6		4	55		13.8	22	1
G.Dulcich			5		4	87		21.8	38	0	C.Kirk			7		3	40		13.3	25	0
M.Gordon			4		3	23		7.7	12	0	Z.Jones			3		3	28		9.3	17	0
K.Hamler			3		2	52		26.0	47	0	T.Etienne			3		3	6		2.0	6	0
C.Sutton			4		1	13		13.0	13	0	J.Hasty			4		3	-3		-1.0	3	0
L.Murray			2		1	13		13.0	13	0	D.Arnold			1		1	8		8.0	8	0
M.Washington			1		1	1		1.0	1	0	C.Manhertz			1		1	-1		-1.0	-1	0
											M.Jones			3		0	0		0.0	0	0
TOTAL			26		18	252		14.0	7	1	TOTAL			28	1	В	133		7.4	25	1
INTERCEPTIONS				NO	1	YDS	Α	VG	LG	TD	INTERCEPTIONS				NO	YDS		AVG		LG	TD
J.Simmons				1		0		0.0	0	0	T.Campbell				1	0		0.0		0	0
K.Williams				1		0		0.0	0	0											
TOTAL				2		0		0.0	0	0	TOTAL				1	0		0.0		0	0
PUNTING		NO		DS	AV	G	NET	TB	IN20	LG	PUNTING		NO		YDS	AVG		NET	TB	IN20	LG
C.Waitman		6	3	307	51.	.2	47.0	0	1	54	L.Cooke		6		287	47.8		40.8	1	4	63
TOTAL		6	3	807	51.	2	47.0	0	1	54	TOTAL		6		287	47.8	4	10.8	1	4	63
PUNT RETURNS				NO	YDS		AVG	FC	LG	TD	PUNT RETURNS				NO	YDS	A	VG	FC	LG	TD
M.Washington				4	22	!	5.5	0	12	0	C.Kirk				4	25		6.3	2	10	0
[DOWNED]				1	0		0.0	0	0	0											
[TOUCHBACK]				1	0	1	0.0	0	0	0											
TOTAL				4	22	!	5.5	0	12	0	TOTAL				4	25	-	6.3	2	10	0
KICKOFF RETURN	S			NO	YDS		AVG	FC	LG	TD	KICKOFF RETURN	IS			NO	YDS	А	VG	FC	LG	TD
M.Washington				1	20	1 2	0.0	0	20	0	J.Hasty				1	29	2	9.0	0	29	0
E.Saubert				1	15	1	5.0	0	15	0	C.Claybrooks				1	22	2	2.0	0	22	0
[TOUCHBACK]				2	0	1	0.0	0	0	0	[TOUCHBACK]				2	0		0.0	0	0	0
TOTAL				2	35	1	7.5	0	20	0	TOTAL				2	51	2	5.5	0	29	0
Denver Broncos			Own				01	op.		Out	Jacksonville Jagu	ıars		Own				Орр.			Out
FUMBLES FL	ım	Lost	Rec.	Yds	TD	FF			s TD	Bnds	FUMBLES	Fum	Lost	Rec.	Yds	TD	FF	Rec.	Yds	TD	Bnds
N.Bonitto	0	0	0	0	0			0 (0	T.Lawrence	1	0	0	0	0	0	0	0		0
											T.Shatley	0	0	1	0	0	0	0	0	0	0
TOTAL	0	0	0	0	0	1		0 (0 0	0	TOTAL	1	0	1	0	0	0	0	0	0	0

	F	INAL TEAN	1 STATISTICS		
	BRONCOS	JAGUARS		BRONCOS	JAGUARS
TOTAL FIRST DOWNS	18	24	FGs - PATs Had Blocked	0-0	0-0
By Rushing	7	12	Net Punting Average	47.0	40.8
By Passing	11	6	TOTAL RETURN YÄRDAGE (Not Including Kickoffs)	22	25
By Penalty	0	6	No. and Yards Punt Returns	4-22	4-25
THIRD DOWN EFFICIENCY	2-11-18.2%	4-11-36.4%	No. and Yards Kickoff Returns	2-35	2-51
FOURTH DOWN EFFICIENCY	2-3-66.7%	0-0-0.0%	No. and Yards Interception Returns	2-0	1-0
TOTAL NET YARDS	331	305	PENALTIES Number and Yards	12-81	5-54
Total Offensive Plays (inc. times thrown passing)		65	FUMBLES Number and Lost	0-0	1-0
Average gain per offensive play	5.4	4.7	TOUCHDOWNS	3	2
NET YARDS RUSHING	101	191	Rushing	2	1
Total Rushing Plays	28	32	Passing	1	1
Average gain per rushing play	3.6	6.0	EXTRA POINTS Made-Attempts	3-3	2-2
Tackles for a loss-number and yards	0-0	2-3	Kicking Made-Attempts	3-3	2-2
NET YARDS PASSING	230	114	FIELD GOALS Made-Attempts	0-0	1-1
Times thrown - yards lost attempting to pass	3-22	2-19		3-3-100.0%	1-3-33.3%
Gross yards passing	252	133		3-3-100.0%	1-2-50.0%
PASS ATTEMPTS-COMPLETIONS-HAD INTERCEPT		31-18-2	SAFETIES	0	0
Avg gain per pass play (inc.# thrown passing)	7.0	3.5	FINAL SCORE	21	17
KICKOFFS Number-In End Zone-Touchbacks	4-3-2	4-3-2	TIME OF POSSESSION	25:56	34:04
PUNTS Number and Average	6-51.2	6-47.8			
Had Blocked	0	0			

	BRONCOS DEFENSIVE STATISTICS																
	(Press Box Totals)																
PLAYER	UT	Α	TT	S-YDS	- 1	PD	FF	FR	PLAYER	UT	Α	TT	S-YDS	- 1	PD	FF	FR
J.Jewell	7	2	9	0-0	0	0	0	0	N.Bonitto	2	0	2	1-13	0	0	1	0
K.Jackson	8	0	8	0-0	0	0	0	0	B.Chubb	2	0	2	0-0	0	0	0	0
D.Jones	5	2	7	1-6	0	0	0	0	J.Griffith	1	1	2	0-0	0	0	0	0
J.Simmons	3	2	5	0-0	1	1	0	0	M.Purcell	1	1	2	0-0	0	0	0	0
P.Surtain	3	2	5	0-0	0	0	0	0	J.Kongbo	1	0	1	0-0	0	0	0	0
J.Cooper	1	4	5	0-0	0	0	0	0	K.Williams	0	1	1	0-0	1	2	0	0
A.Singleton	3	1	4	0-0	0	0	0	0	Team Totals	44	19	63	2-19	2	3	1	0
D.Mathis	3	1	4	0-0	0	0	0	0									
Dj.jones	2	1	3	0-0	0	0	0	0									
M.Henningsen	2	1	3	0-0	0	0	0	0									



Titans 17, Broncos 10

Sunday, Nov. 13, 2022 • 12:00 p.m. CST • Nissan Stadium • Nashville

WEATHER: Cloudy, 35°, Wind NNE 7 mph • TIME: 3:20 • ATTENDANCE: 69,240

The Broncos returned from the bye week, traveling to Nashville and losing another close game, this time to the Titans by the score of 17-10.

The defense, despite missing some key players, still put together a tremendous effort, keeping Titans star RB Derrick Henry to 53 yards on 19 carries (2.8) while limiting eighth-ranked rushing offense in the NFL to a total of 63 rushing yards on 23 attempts (2.7 avg.).

ILB Josey Jewell led the way with a team-high nine tackles (6 solo) while newly acquired OLB Jacob Martin made his Broncos debut in a big way, sacking Titans QB Ryan Tannehill for 11 yards.

The defense also posted eight passes defensed, the second most this season, and recovered a fumble when DL Mike Purcell jumped on the loose hall

Offensively, WR Jalen Virgil made his NFL debut and made a mark, catching his first career pass for 66 yard and the score. The touchdown marked the longest touchdown by a Bronco in his NFL debut since WR Rick Upchurch's 90-yard score in 1975.

The game got off to a slow start as both defenses imposed their will on the other team and preventing the other team from crossing midfield in the first quarter except for four plays.

Denver finally broke things open midway through the second quarter, as QB Russell Wilson looked left and found Virgil wide open, hitting him in stride as Virgil took it 66 yards to give the Broncos the 7-0 lead.

After a three and out by the Titans offense, Denver drove the field once again but had to settle for a K Brandon McManus field goal after going 41 yards in nine plays to take a 10-0 lead.

The Titans would not be denied before the end of the half though, as Tennessee drove 75 yards in 13 plays in 2:11 and ended with a Tannehill pass to WR Nick Westbrook-lkhine in the corner of the endzone to make the score 10-7 at half.

The Titans would strike again with some trickery midway through the third quarter as Tennessee would try a flea flicker and hit Westbrook-Ikhine again, this time for a 63-yard score to take the 14-10 lead with 5:25 remaining in the third frame.

The fourth quarter began with more stout defensive efforts on both sides. On Tennessee's first possession of the frame, DL Mike Purcell jumped on the loose football to give Denver the ball back.

Tennessee would still get a field goal the next drive, making it a seven-point game with 3:02 left to play.

Deriver would not be able to capitalize on their final drive though, getting to the Titans' 20 yard line before an interception by CB Terrance Mitchell on fourth down ended the comeback by Deriver.

OFFICIALS:

Referee — Scott Novak (1); Umpire — Bryan Neale (92); Down Judge — Derick Bowers (74); Line Judge — Walt Colemand IV (65); Field Judge — Trawick Boger (2); Side Judge — David Meslow (118); Back Judge — Dino Paganelli (105); Replay — Matt Sumstine

DENVER BRONCOS

OFFE	MCE		DEFEN	ICE	
OLLE	NOE		DELEI	IOE	
WR	10	J. Jeudy	DE	93	D. Jones
LT	76	C. Anderson	DT	97	Dj. Jones
LG	66	D. Risner	DL	99	D. Williams
C	61	G. Glasgow	DL	98	M. Purcell
RG	77	Q. Meinerz	OLB	53	J. Cooper
RT	57	B. Turner	ILB	49	A. Singleton
TE	80	G. Dulcich	ILB	47	J. Jewell
WR	15	J. Virgil	ILB	50	J. Griffith
WR	14	C. Sutton	LCB	2	P. Surtain
RB	25	M. Gordon	RCB	27	D. Mathis
QB	3	R. Wilson	SS	22	K. Jackson

BRONCOS SUBSTITUTIONS: S 6 P.Locke, K 8 B.McManus, WR 9 K.Hinton, WR 12 M.Washington, CB 13 M.Ojemudia, WR 16 T.Cleveland, P 17 C.Waitman, RB 19 C.Edmonds, CB 21 K.Williams, RB 28 L.Murray, S 32 D.Turmer-Yell, CB 34 E.Bassey, ILB 40 J.Strnad, S 41 A.Harris, ClB 24 N. Bornitt, LS 48 M. Fraboni, OLB 54 J.Martin, C 60 L.Wattenberg, T 75 O.Bailey, TE 82 E.Saubert, TE 87 E.Tomlinson, DE 91 M.Henningsen, DL 92 J.Harris DID NOT PLAY: OB 4 B. Rypien, TE 85 A.Okwuegbunam INACTIVE: WR 1 K.Hamler, CB 20 D.Phillips, S 31 J.Simmons, RB 37 M.Mack, OLB 56 B.Browning, T 73 C.Fleming, FB/TE 83 A.Beck, DL 96 E.Vuazurike.

TENNESSEE TITANS

OFFE	NSF		DEFEN	ISF -	
WK	2	R. Woods	DE	94	M. Edwards
TE	87	G. Swaim	DE	97	K. Strong
LT	71	D. Daley	NT	93	T. Tart
LG	55	A. Brewer	OLB	96	D. Autry
C	60	D. Jones	ILB	51	D. Long
RG	64	N. Davis	LB	56	M. Rice
RT	78	N. Petit-Frere	CB	21	R. McCreary
TE	85	C. Okonkwo	S	31	K. Byard
WR	15	N. Westbrook-I	khine S	47	A. Adams
QB	17	R. Tannehill	CB	39	T. Mitchell
RB	22	D. Henry	CB	24	E. Molden

TITANS SUBSTITUTIONS: CB 3 C.Farley, P 4 R.Stonehouse, QB 7 M.Willis, WR 8 C.Hollister, K 14 R.Bullock, WR 16 T.Burks, CB 20 L.Johnson, RB 25 H.Haskins, DB 28 J.Akalu, CB 30 T.Avery, RB 40 D.Hilliard, LB 42 J.Jones, FB 44 T.Carter, LS 46 M.Cox, LB 53 D.Cole, DT 59 S.Okuayinonu, T 61 L.Clark, C/G 62 C.Levin, WR 80 C. Board, TE 81 A.Hooper, TE 86 K.Rader, DT 90 N.Jones, DL 91 L.Murchison, DL 95 D.Walker, OLB 99 R.Weaver DID NOT PLAY: OL 75 D.Radunz IMACTIVE: WR 19 C.Conley, CB 26 K.Fulton, DB 37 A.Hooker, OLB 48 B.Dupree, G 70 J.Roos, DT 98 J.Simmons.

			1	2	3	4	OT	TOTAL	Т	FIELD GOALS (made () & missed)			
VISITOR	Denver B		0	10	0	0	0	10		B. McManus	(39)		
HOME	Tennesse	ee Titans	0	/	1	3	0	1/		R. Bullock	(35)		
Team	Qtr	Clock Time	PLAY DE	SCRIPTIO	N (Extra Po	oint) (Driv	e Info)					SC0 Visitor	ORE Home
Broncos	2	8:21	J.Virgil 66	yd. pass fro	om R.Wilson	(B.McManu	us kick) (6-	80, 3:00)				7	0
Broncos	2	2:23	B.McManı	ıs 39 yd. Fie	ld Goal (9-4	1, 3:55)						10	0
Titans	2	0:12	N.Westbro	ok-Ikhine 9	yd. pass fro	m R.Tannel	nill (R.Bullo	ck kick) (13-	75, 2	:11)		10	7
Titans	3	5:14	N.Westbro	ok-Ikhine 6	3 yd. pass fr	om R.Tanne	ehill (R.Bull	lock kick) (3-	80, 1	:39)		10	14
Titans	4	2:59	R.Bullock	35 yd. Field	Goal (10-63	, 3:52)						10	17

										~	Cal Bri			_							
								FINA	L IN	DIVID	JAL STATISTI	CS									
				enve	r Bro	ncos								1	Tennes	see T	itans	:			
RUSHING			ATT		YDS		AVG		LG	TD	RUSHING			ATT	Υ	DS	AV	G	LG	i	TD
L.Murray			9		24		2.7		10	0	D.Henry			19		53	2.	8	10	1	0
M.Gordon			7		24		3.4		11	0	R.Tannehill			2		12	6.	0	11		0
C.Edmonds			2		9		4.5		10	0	D.Hilliard			1		2	2.	0	2	!	0
R.Wilson			7		8		1.1		9	0	M.Willis			1		-4	-4.		-4		0
TOTAL			25		65		2.6		11	0	TOTAL			23		63	2.	7	11		0
						TKD/											(D/				
PASSING	ı	ATT	CMP	YD		YD	TD	LG	IN	Rtg.	PASSING	F	\TT	CMP	YDS			TD	LG	IN	Rtg.
R.Wilson		42	21	28		6/38	1	66t	1	70.1	R.Tannehill		36	19	255			2	63t	0	94.1
TOTAL		42	21	28	16	6/38	1	66t	1	70.1	TOTAL		36	19	255	1/	11	2	63t	0	94.1
PASS RECEIVING			TAR	N		YDS		VG	LG	TD	PASS RECEIVING			TAR	N		YDS		AVG	LG	TD
C.Sutton			11		6	66		1.0	17	0	N.Westbrook-Ikh	ine		8		5	119	:	23.8	63t	2
K.Hinton			5		4	62		5.5	35	0	A.Hooper			7		5	41		8.2	17	0
M.Gordon			6		4	46		1.5	17	0	T.Burks			6		3	24		8.0	15	0
L.Murray			3		3	23		7.7	14	0	D.Henry			3		2	14		7.0	7	0
J.Virgil			1		1	66		6.0	66t	1	R.Woods			7		2	10		5.0	6	0
E.Saubert			1		1	12		2.0	12	0	C.Okonkwo			2		1	41	4	41.0	41	0
G.Dulcich			4		1	11		1.0	11	0	D.Hilliard			2		1	6		6.0	6	0
C.Edmonds			2		1	0		0.0	0	0	G.Swaim			1		0	0		0.0	0	0
T.Cleveland			3		0	0		0.0	0	0											
E.Tomlinson			1		0	0		0.0	0	0											
M.Washington			1		0	0		0.0	0	0											
J.Jeudy			1 39		0	0		0.0	0 66t	0 1	TOTAL			36	1	•	255		13.4	63t	
TOTAL INTERCEPTIONS			39	NO 4		286 DS	AVG	3.6	LG	TD	INTERCEPTIONS				NO I	YDS	200	AVG		LG	TD
INTERCEPTIONS				NU	T	D9	AVU		LG	ID	T. Mitchell				NU 1	0		0.0		0	0
TOTAL				0		0	0.0		0	0	TOTAL				1	Ō		0.0		Ō	Ō
PUNTING		NO	YI	os	AVG		NET	TB	IN20	LG	PUNTING		NO		YDS	AVG	- 1	NET	TB	IN20	LG
C.Waitman		9	4	11	45.7		37.8	1	0	58	R.Stonehouse		8		432	54.0	4	17.3	2	3	74
TOTAL		9	4	11	45.7	. ;	37.8	1	0	58	TOTAL		8		432	54.0	4	7.3	2	3	74
PUNT RETURNS				NO	YDS		VG	FC	LG	TD	PUNT RETURNS				NO	YDS		VG	FC	LG	TD
M.Washington				3	14		4.7	1	8	0	C.Board				4	51		2.8	3	17	0
[DOWNED]				2	0		0.0	0	0	0	[DOWNED]				1	0		0.0	0	0	0
[TOUCHBACK]				2	0		0.0	0	0	0	[TOUCHBACK]				1	0		0.0	0	0	0
TOTAL				3	14	- 4	1.7	1	8	0	TOTAL				4	51	12	2.8	3	17	0
KICKOFF RETURNS	S			NO.	YDS		VG	FC	LG	TD	KICKOFF RETUR	NS			NO	YDS		V G	FC	LG	TD
T.Cleveland				2	18		9.0	0	10	0	H.Haskins				1	17		7.0	0	17	0
[TOUCHBACK]				2	0		0.0	0	0	0	[TOUCHBACK]				2	0		0.0	0	0	0
TOTAL				2	18	,	9.0	0	10	0	TOTAL				1	17	17	7.0	0	17	0
Denver Broncos			0wn				Opp			Out	Tennessee Titan			0wn				Opp.			Out
FUMBLES Fu		Lost	Rec.	Yds	TD	FF		Yds	TD	Bnds	FUMBLES	Fum		Rec.	Yds	TD	FF	Rec.	Yds		Bnds
R.Wilson	3	0	2	-4	0	0	0	0	0	0	C.Board	1	0	1	0	0	0	0	0	0	0
Q.Bailey	0	0	1	0	0	0	0	0	0	0	M.Willis	1	1	0	0	0	0	0	0	0	0
P.Locke	0	0	0	0	0	1	0	0	0	0	R.Weaver	0	0	0	0	0	1	0	0	0	0
M.Purcell	0	0	0	0	0	0	1	0	0	0		_			_	_		_	_	_	_
TOTAL	3	0	3	-4	0	1	1	0	0	0	TOTAL	2	1	1	0	0	1	0	0	0	0

	F	INAL TEAN	1 STATISTICS		
	BRONCOS	TITANS		BRONCOS	TITANS
TOTAL FIRST DOWNS	18	14	FGs - PATs Had Blocked	0-0	0-0
By Rushing	5	2	Net Punting Average	37.8	47.3
By Passing	10	11	TOTAL RETURN YARDAGE (Not Including Kickoffs)	14	52
By Penalty	3	1	No. and Yards Punt Returns	3-14	4-51
THIRD DOWN EFFICIENCY	4-17-23.5%	6-16-37.5%	No. and Yards Kickoff Returns	2-18	1-17
FOURTH DOWN EFFICIENCY	2-3-66.7%	0-0-0%	No. and Yards Interception Returns	0-0	1-1
TOTAL NET YARDS	313	307	PENALTIES Number and Yards	8-50	9-60
Total Offensive Plays (inc. times thrown passing)		60	FUMBLES Number and Lost	3-0	2-1
Average gain per offensive play	4.3	5.1	TOUCHDOWNS	1	2
NET YARDS RUSHING	65	63	Rushing	0	0
Total Rushing Plays	25	23	Passing	1	2
Average gain per rushing play	2.6	2.7	EXTRA POINTS Made-Attempts	1-1	2-2
Tackles for a loss-number and yards	4-5	1-3	Kicking Made-Attempts	1-1	2-2
NET YARDS PASSING	248	244	FIELD GOALS Made-Attempts	1-1	1-1
Times thrown - yards lost attempting to pass	6-38	1-11	RED ZONE EFFICIENCY	0-0-0%	1-2-50.0%
Gross yards passing	286	255	GOAL TO GO EFFICIENCY	0-0-0%	1-1-100.0%
PASS ATTEMPTS-COMPLETIONS-HAD INTERCEPT		36-19-0	SAFETIES	0	0
Avg gain per pass play (inc.# thrown passing)	5.2	6.6	FINAL SCORE	10	17
KICKOFFS Number-In End Zone-Touchbacks	3-2-2	4-2-2	TIME OF POSSESSION	33:57	23:03
PUNTS Number and Average	9-45.7	8-54.0			
Had Blocked	0	0			

							(1	Press B	ox Totals)								
PLAYER	UT	Α	тт	S-YDS	- 1	PD	FF	FR	PLAYER	UT	Α	TT	S-YDS	1	PD	FF	FR
J.Jewell	6	3	9	0-0	0	0	0	0	E.Bassey	1	1	2	0-0	0	1	0	0
A.Singleton	4	3	7	0-0	0	0	0	0	D.Mathis	1	1	2	0-0	0	1	0	0
K.Jackson	4	1	5	0-0	0	1	0	0	N.Bonitto	1	1	2	0-0	0	0	0	0
M.Purcell	3	2	5	0-0	0	0	0	1	D.Jones	0	2	2	0-0	0	0	0	0
J.Harris	3	1	4	0-0	0	0	0	0	J.Martin	1	0	1	1-11	0	0	0	0
Dj.Jones	2	2	4	0-0	0	1	0	0	K.Williams	0	1	1	0-0	0	1	0	0
D.Williams	2	2	4	0-0	0	1	0	0	Team Totals	33	23	56	1-11	0	8	0	1
P.Surtain	2	1	3	0-0	0	1	0	0									
J.Cooper	1	2	3	0-0	0	0	0	0									
P.Locke	2	0	2	0-0	0	1	0	0									



Sunday, Nov. 20, 2022 • 2:05 p.m. MST • Empower Field at Mile High • Denver

WEATHER: Sunny, 46°, Wind W 8 mph • TIME: 3:11 • ATTENDANCE: 76,056

Denver fell in their third AFC West game of the season and to the Raiders for the second time in 2022, losing 22-16 in overtime at Empower Field at Mile High.

The Broncos offensively were led by QB Russell Wilson, who finished the game throwing 24-of-31 for 247 yards (99.8 rtg.). His 77.4 completion percentage was the highest as a Bronco this season.

WR Courtland Sutton also posted a solid game, finishing with 80 yards on five catches (16.0 avg.). RB Latavius Murray found the endzone again, marking his fourth this season and third since inining the Broncos.

Defensively, ILB Josey Jewel and ILB Alex Singleton led the way, finishing tied for a team-high 11 tackles each while Jewell also notched a nine-yard sack of Raiders QB Derek Carr and a pass defensed. CB Damarri Mathis, DL DeShawn Williams and DT D.J. Jones also got in on the action, tallying a pass defensed each.

The game got off to a good start for Denver as they forced the Raiders to punt of their first possession.

The Broncos' offense then made an early statement, going 92 yards on their first drive to take the early 7-0 lead after a 32-yard connection between Wilson and WR Kendall Hinton set up a one-yard score by Murray with 6:22 remaining in the opening frame.

After a K Daniel Carlson field goal miss from 46 yards, Denver extended their lead on a K Brandon McManus 48-yard kick, which capped off an eight-play, 34-yard drive.

The Raiders would not go quietly though, as Las Vegas would answer back on the next drive, going 75 yards on eight plays and ended when Carr found Raiders WR Davante Adams for the 31-yard score.

The Broncos would try to extend their lead again, but a field goal attempt by McManus at the end of the half would be blocked and the teams entered the break with Denver up 10-7.

The Broncos would go three-and-out on their first possession of the second half and Las Vegas would tie the game with a Carlson kick from 52 yards out

the second han and Las vegas would be the game with a Canson kick from 52 yards out.

That is how the third quarter would end, but not before Denver would help set up a McManus 52-yard kick to retake the lead on the

first play of the final quarter.

The Raiders would tie the game with another field goal with 7:11 remaining, but another McManus field goal would retake the three-

remaining, but another incomanus field goal would retake the threepoint lead with 3:34 left.

After a pair of punts. Las Vegas took their final drive 71-vards and

tied the game with a field goal with 16 second left.

Las Vegas would win the coin toss in overtime and take advantage, only needing three plays to go 67 yards and end with another Adams touchdown from 35 yards out to give Las Vegas the 22-16 win.

OFFICIALS:

Referee — Shawn Smith (14); Umpire — Bryan Neale (92); Down Judge — Mark Hittner (28); Line Judge — Mike Dolce (123); Field Judge — Dyrol Prioleau (109); Side Judge — Clay Reynard (18); Back Judge — Dino Paganelli (105); Replay — Mike Wimmer

DENVER BRONCOS

Raiders 22, Broncos 16

OFFE	MCE		DEFEN	ICE.	
UIIL	IVOL		DELLI	IOL	
WR	14	C. Sutton	DE	93	D. Jones
LT	73	C. Fleming	DT	97	Dj. Jones
LG	66	D. Risner	DL	99	D. Williams
C	61	G. Glasgow	SLB	53	J. Cooper
RG	77	Q. Meinerz	WLB	56	B. Browning
RT	76	C. Anderson	ILB	49	A. Singleton
TE	80	G. Dulcich	ILB	47	J. Jewell
TE	82	E. Saubert	LCB	2	P. Surtain
TE	87	E. Tomlinson	RCB	27	D. Mathis
RB	25	M. Gordon	SS	22	K. Jackson
QB	3	R. Wilson	FS	31	J.Simmons

BRONCOS SUBSTITUTIONS: S 6 P.Locke, K 8 B.McManus, WR 9 K.Hinton, WR 12 M.Washington, WR 15 J.Virgil, P 17 C.Waitman, RB 19 C.Edmonds, CB 20 D.Phillips, RB 28 L.Murray, S 32 D.Turner-Yell, CB 34 E.Bassey, ILB 40 J.Strnad, OLB 42 N.Bonitto, LB 43 H.Langi, LS 46 J.Bobenmoyer, OLB 54 J.Martin, T 75 O.Bailey, WR 89 B.Johnson, DE 91 M.Henningsen, DL 92 J.Harris, DL 98 M.Purcell DID NOT PLAY: QB 4 B.Rypien, CB 13 M.Ojemudia, C 60 L.Wattenberg, OL 69 T.Compton, TE 85 A.Okwuegbunam INACTIVE: WR 1 K.Hamler, WR 10 J.Jeudy, CB 21 K.Williams, RB 37 M.Mack, S 41 A.Harris, FB/TE 83 A.Beck, DL 96 E.Dwazurike.

LAS VEGAS RAIDERS

OFFE	NSF		DEFEN	ISF.	
WR	17	D. Adams	DE	55	C. Jones
LT	82	J. Eluemunor	DT	97	A. Billings
LG	66	D. Parham	DT	91	C. Nichols
C	68	A. James	DE	98	M. Crosby
RG	64	A. Bars	OLB	59	L. Masterson
RT	77	T. Munford	OLB	50	J. Brown
TE	87	F. Morneau	CB	27	S. Webb
WR	10	M. Hollins	CB	26	R. Ya-Sin
QB	4	D. Carr	S	33	R. Teamer
FB	45	J. Johnson	FS	25	T. Moehrig
RB	28	J. Jacobs	SS	30	D. Harmon

RAIDERS SUBSTITUTIONS: K 2 D.Carlson, P 6 A.Cole, WR 19 D.Turner, S 20 I.Pola-Mao, CB 21 A.Robertson, RB 22 A.Abdullah, CB 29 A.Averett, RB 34 B.Bolden, I.B 36 C.Bolton, CB 37 T.Hall, RB 38 B.Brown, S 41 M.Farley, LS 47 T.Sieg, DE 51 M.Koonce, LB 52 D.Perryman, LB 58 D.Butler, G 67 L.Cotton, G 75 J.Simpson, T8 J.Barton, TE 80 J.Horsted, WR 84 K.Cole, DL 90 J.Tillery, DT 92 N.Farrell, DE 96 T.Bower, DE 99 C.Ferrell DID NOT PLAY: OB 3 J.Stidham INACTIVE: CB 31 S.Jones, RB 35 Z.White, T 74 K.Miller, TE 88 J.Hollister, DT 94 M.Butler, DT 95 K.Vickers.

Home Denver Broncos 7 3 0 6 0 16 B. McManus (48) 25B (52) (48)				1	2	3	4	OT	TOTAL	Т	FIELD GOALS	(made () & mi	issed)
Team	VISITOR	Las Vega	s Raiders	0	7	3	6	6	22		D. Carlson	46WR (52) (57)	(25)
Team Otr Time PLAY DESCRIPTION (Extra Point) (Drive Info) Visitor Home Broncos 1 6:22 L.Murray 1 Vg. run (B.McManus kick) (7:92, 3:30) 0 7 Broncos 2 9:19 B.McManus 48 vd. Field Goal (8:34, 3:07) 0 11 Raiders 2 5:36 D.Adams 31 yd. pass from D.Carr (D.Carlson kick) (8-75, 3:43) 7 10 Raiders 3 10:37 D.Carlson 52 yd. Field Goal (5:20, 2:15) 10 11 Raiders 4 7:06 D.Carlson 57 yd. Field Goal (10:26, 4:56) 13 15 Broncos 4 3:30 B.McManus 48 yd. Field Goal (6:22, 3:36) 13 15 Raiders 4 0:16 D.Carlson 25 yd. Field Goal (7:71, 1:27) 16 16	HOME	Denver B	roncos	7	3	0	6	0	16		B. McManus		
Broncos 1 6:22 LMurray 1 yd. run (B.McManus kick) (7-92, 3:30) 0 1 Broncos 2 9:19 B.McManus 48 yd. Field Goal (8:34, 3:07) 0 11 Raiders 2 5:36 D.Adams 31 yd. pass from D.Carr (D.Carlson kick) (8-75, 3:43) 7 1 Broncos 3 10:37 D.Carlson 52 yd. Field Goal (5-20, 2:15) 10 10 Broncos 4 14:56 B.McManus 52 yd. Field Goal (9:38, 4:39) 10 11 Raiders 4 7:06 D.Carlson 57 yd. Field Goal (10:26, 4:56) 13 11 Broncos 4 3:30 B.McManus 48 yd. Field Goal (7-71, 1:27) 16 16	Toom	Otr		DI AV DE	SCRIPTIO	N (Evtra D	nint) (Driv	o Info)					
Broncos 2 9:19 B.McManus 48 yd. Field Goal (8-34, 3:07) 0 10 Raiders 2 5:36 D.Adams 31 yd. pass from D.Carr (D.Carlson kick) (8-75, 3:43) 7 11 Raiders 3 10:37 D. Carlson 52 yd. Field Goal (5-20, 2:15) 10 11 Broncos 4 14:56 B.McManus 52 yd. Field Goal (9-38, 4:39) 10 13 Raiders 4 7:06 D.Carlson 57 yd. Field Goal (10-26, 4:56) 13 11 Broncos 4 3:30 B.McManus 48 yd. Field Goal (6-52, 3:36) 13 16 Raiders 4 0:16 D.Carlson 25 yd. Field Goal (7-71, 1:27) 16 16	Italii	QII	Time	PLAT DE	ounir Hu	N (EXIIA FI	טווונ) (טווע	e iiiiu)				Visitor	Home
Raiders 2 5:36 D. Adams 31 yd. pass from D.Carr (D.Carlson kick) (8-75, 3:43) 7 10 Raiders 3 10:37 D.Carlson 52 yd. Field Goal (2-0, 2:15) 10 11 Broncos 4 14:56 B.McManus 52 yd. Field Goal (9:38, 4:39) 10 13 Raiders 4 7:06 D.Carlson 57 yd. Field Goal (10-26, 4:56) 13 13 13 Broncos 4 3:30 B.McManus 48 yd. Field Goal (8-52, 3:36) 13 16 Raiders 4 0:16 D.Carlson 25 yd. Field Goal (7-71, 1:27) 16 16	Broncos	1	6:22	L.Murray 1	yd. run (B	.McManus ki	ick) (7-92,	3:30)				0	7
Raiders 3 10:37 D. Carlson 52 yd. Field Goal (5-20, 2:15) 10 11 Broncos 4 14:56 B.McManus 52 yd. Field Goal (9-38, 4:39) 10 13 Raiders 4 7:06 D. Carlson 57 yd. Field Goal (10-28, 4:56) 13 11 Broncos 4 3:30 B.McManus 48 yd. Field Goal (8-52, 3:36) 13 11 Raiders 4 0:16 D. Carlson 52 yd. Field Goal (7-71, 1:27) 16 16	Broncos	2	9:19	B.McManu	is 48 yd. Fie	ld Goal (8-3	4, 3:07)					0	10
Broncos 4 14:56 B.McManus 52 yd. Field Goal (9-38, 4:39) 10 13 Raiders 4 7:06 D.Carlson 57 yd. Field Goal (10-26, 4:56) 13 13 13 Broncos 4 3:30 B.McManus 48 yd. Field Goal (6-52, 3:36) 13 16 Raiders 4 0:16 D.Carlson 25 yd. Field Goal (7-71, 1:27) 16 16	Raiders	2	5:36	D.Adams 3	31 yd. pass	from D.Carr	(D.Carlson	kick) (8-75	5, 3:43)			7	10
Raiders 4 7:06 D.Carlson 57 yd. Field Goal (10-26, 4:56) 13 11 Broncos 4 3:30 B.McManus 48 yd. Field Goal (8-52, 3:36) 13 14 Raiders 4 0:16 D.Carlson 25 yd. Field Goal (7-71, 1:27) 16 16 1 1 1 1 1 1	Raiders	3	10:37	D.Carlson	52 yd. Field	Goal (5-20,	2:15)					10	10
Broncos 4 3:30 B.McManus 48 yd. Field Goal (8-52, 3:36) 13 16 Raiders 4 0:16 D.Carlson 25 yd. Field Goal (7-71, 1:27) 16 16	Broncos	4	14:56	B.McManu	is 52 yd. Fie	ld Goal (9-3	8, 4:39)					10	13
Raiders 4 0:16 D.Carlson 25 yd. Field Goal (7-71, 1:27) 16 16	Raiders	4	7:06	D.Carlson	57 yd. Field	Goal (10-26	, 4:56)					13	13
	Broncos	4	3:30	B.McManu	is 48 yd. Fie	ld Goal (8-5	2, 3:36)					13	16
Raiders OT 8:24 D.Adams 35 yd. pass from D.Carr (3-67, 1:36) 22 16	Raiders	4	0:16	D.Carlson	25 yd. Field	Goal (7-71,	1:27)					16	16
	Raiders	0T	8:24	D.Adams 3	35 yd. pass	from D.Carr	(3-67, 1:36	i)				22	16

										7	Cass.									
								FINA	AL INI	DIVIDU	JAL STATIST	TICS								
			D	enve	r Bro	ncos	;							L	as Ve	gas Ra	iders			
RUSHING			ATT		YDS		AVG		LG	TD	RUSHING			ATT		YDS	AVG	ι	G	TE
L.Murray			17		49		2.9		12	1	J.Jacobs			24		109	4.5	1	5	(
M.Gordon			8		31		3.9		10	0										
R.Wilson			1		8		8.0		8	0										
C.Edmonds			2		6		3.0		4	0										
TOTAL			28		94		3.4		12	1	TOTAL			24		109	4.5	1	5	0
						TKD/										Ti	KD/			
PASSING		ATT	CMP	YD	S	YD	TD	LG	IN	Rtg.	PASSING		ATT	CMP	YD	s '	YD TD	LG	IN	Rtg.
R.Wilson		31	24	24	17	3/21	0	32	0	99.8	D.Carr		37	23	30	7 1	/9 2	43	0	106.5
TOTAL		31	24	24	17	3/21	0	32	0	99.8	TOTAL		37	23	30	7 1	/9 2	43	0	106.5
PASS RECEIVIN	IG		TAR	N	0	YDS	А	VG	LG	TD	PASS RECEIVIN	NG		TAR	1	NO	YDS	AVG	LG	TD
C.Sutton			7		5	80	1	6.0	23	0	D.Adams			13		7	141	21.1	35t	2
M.Gordon			5		5	39		7.8	21	0	M.Hollins			9		6	52	8.7	18	0
G.Dulcich			5		4	30		7.5	15	0	J.Jacobs			4		3	51	17.0	43	0
L.Murray			4		4	23		5.8	9	0	A.Abdullah			4		3	5	1.7	5	0
K.Hinton			3		3	57	1	9.0	32	0	F.Morneau			3		1	33	33.0	33	0
E.Saubert			2		2	16		8.0	9	0	K.Cole			2		1	21	21.0	21	0
B.Johnson			2		1	2	2	2.0	2	0	B.Bolden			1		1	4	4.0	4	0
											J.Johnson			1		1	0	0.0	0	0
TOTAL			28	2	24	247	10	0.3	32	0	TOTAL			37		23	307	13.3	43	2
INTERCEPTION	S			NO	YE	os	AVG		LG	TD	INTERCEPTION	S			NO	YDS	A	/G	LG	TD
TOTAL				0		0	0.0		0	0	TOTAL				0	0	0	.0	0	0
PUNTING		NO	YI	os	AVG		NET	TB	IN20	LG	PUNTING		NO		YDS	AVG	NE	г тв	IN20	l LG
C.Waitman		4	18	87	46.8		39.8	0	0	54	A.Cole		4		187	46.8	40.	0 0	1	58
TOTAL		4	18	B7	46.8		39.8	0	0	54	TOTAL		4	ļ	187	46.8	40.	0	1	58
PUNT RETURNS	3		-	NO	YDS	А	VG	FC	LG	TD	PUNT RETURN	S			NO	YDS	AVG	FC	LG	TD
M.Washington				2	27	1	3.5	2	18	0	K.Cole				4	28	7.0	0	12	2 0
TOTAL				2	27	1	3.5	2	18	0	TOTAL				4	28	7.0	0	12	2 0
KICKOFF RETU	RNS		- 1	NO	YDS	А	VG	FC	LG	TD	KICKOFF RETU	RNS			NO	YDS	AVG	FC	LG	i TO
M.Washington				3	41	1	3.7	0	17	0	A.Abdullah				3	69	23.0	0	28	3 (
TOTAL				3	41	1	3.7	0	17	0	TOTAL				3	69	23.0	0	28	3 0
Denver Broncos	,		Own				Орр.			Out	Las Vegas Raid	dore		Own			01	ın		Out
FUMBLES		Lost	Rec.	Yds	TD	FF		Yds	TD	Bnds	FUMBLES	Fum	Lost	Rec.	Yds	TD	FF R	•	s TD	
M.Gordon	1	0	0	0	0			0	0	0	M.Crsoby	0	0	0	0	0	1		0 0	
M.Washington	1	0	0	0	0	0		0	0	1	J.Horsted	0	0	0	0	0	1		0 0	
Q.Meinerz	0	0	1	0	0	0		0	0	0										
TOTAL	2	0	1	0	0	0	0	0	0	1	TOTAL	0	0	0	0	0	2	0	0 0) 0
			•						-	•					3	•	-	-	- "	

	F	INAL TEAN	1 STATISTICS		
	BRONCOS	RAIDERS		BRONCOS	RAIDERS
TOTAL FIRST DOWNS	19	20	FGs - PATs Had Blocked	1-0	0-0
By Rushing	6	8	Net Punting Average	39.8	40.0
By Passing	11	10	TOTAL RETURN YÄRDAGE (Not Including Kickoffs)	27	28
By Penalty	2	2	No. and Yards Punt Returns	2-27	4-28
THIRD DOWN EFFICIENCY	3-12-25.0%	3-11-27.3%	No. and Yards Kickoff Returns	3-41	3-69
FOURTH DOWN EFFICIENCY	0-0-0.0%	0-0-0.0%	No. and Yards Interception Returns	0-0	0-0
TOTAL NET YARDS	320	407	PENALTIES Number and Yards	5-45	9-98
Total Offensive Plays (inc. times thrown passing		62	FUMBLES Number and Lost	2-0	0-0
Average gain per offensive play	5.2	6.6	TOUCHDOWNS	1	2
NET YARDS RUSHING	94	109	Rushing	1	0
Total Rushing Plays	28	24	Passing	0	2
Average gain per rushing play	3.4	4.5	EXTRA POINTS Made-Attempts	1-1	1-1
Tackles for a loss-number and yards	3-6	2-2	Kicking Made-Attempts	1-1	1-1
NET YARDS PASSING	226	298	FIELD GOALS Made-Attempts	3-4	3-4
Times thrown - yards lost attempting to pass	3-21	1-9	RED ZONE EFFICIENCY	1-2-50.0%	0-1-0.0%
Gross yards passing	247	307		1-1-100.0%	0-1-0.0%
PASS ATTEMPTS-COMPLETIONS-HAD INTERCEPT		37-23-0	SAFETIES	0	0
Avg gain per pass play (inc.# thrown passing)	6.6	7.8	FINAL SCORE	16	22
KICKOFFS Number-In End Zone-Touchbacks	6-3-3	5-3-2	TIME OF POSSESSION	28:57	32:39
PUNTS Number and Average	4-46.8	4-46.8			
Had Blocked	0	0			

							(Press B	ox Totals)								
PLAYER	UT	Α	TT	S-YDS	- 1	PD	FF	FR	PLAYER	UT	Α	TT	S-YDS	- 1	PD	FF	FR
A.Singleton	8	3	11	0-0	0	0	0	0	J.Simmons	1	1	2	0-0	0	0	0	0
J.Jewell	4	7	11	1-9	0	1	0	0	J.Harris	1	0	1	0-0	0	0	0	0
D.Mathis	7	1	8	0-0	0	1	0	0	E.Bassey	1	0	1	0-0	0	0	0	0
J.Cooper	5	2	7	0-0	0	0	0	0	Dj.Jones	0	1	1	0-0	0	1	0	0
B.Browning	2	2	4	0-0	0	0	0	0	J.Martin	0	1	1	0-0	0	0	0	0
D.Williams	1	2	3	0-0	0	1	0	0	N.Bonitto	0	1	1	0-0	0	0	0	0
M.Henningsen	0	3	3	0-0	0	0	0	0	D.Jones	0	0	0	0-0	0	0	0	0
P.Surtain	2	0	2	0-0	0	0	0	0	Team Totals	34	26	60	1-90	0	4	0	0
K.Jackson	1	1	2	0-0	0	0	0	0									
M.Purcell	1	1	2	0-0	0	0	0	0									



Panthers 23, Broncos 10

Sunday, Nov. 27, 2022 • 1:00 p.m. EST • Bank of America Stadium • Charlotte, N.C.

WEATHER: Cloudy, 65°, Wind SSW 11 mph • TIME: 3:06 • ATTENDANCE: 70,644

Denver hit the road for their first of a back-to-back game road trip on the east coast, falling to the Carolina Panthers by the score of 10-23 in Charlotte.

S Justin Simmons led the way for the Broncos in the game, totaling nine total tackles (4 solo) in the game while ILB Josey Jewell forced a fumble and CB Pat Surtain II tallied a pass defensed.

Overall, Denver allowed fewer than 200 passing yards total in the game, the eighth time they have done so in the season. That mark ties the Dallas Cowboys for the most such games at this point in 2022.

Offensively, QB Russell Wilson notched his 300th career passing touchdown, finding WR Brandon Johnson in the end zone for his first career NFL receiving score.

Wilson became just the fifth active NFL QB to reach 300 career passing scores and the seventh-fastest to reach that milestone in NFL history.

The first quarter got off to a slow start as both offenses were forced to punt on their first two possessions of the game.

That changed on Carolina's third possession, where they were able to break through with the help of a couple of long plays from WR D.J. Moore and RB D'Onta Foreman. QB Sam Darnold found Moore in the back of the end zone for the score, giving Carolina the lead.

The Broncos were able to answer back with a drive of their own to bring the score to 7-3 after a muffed punt by Carolina that was recovered by S Delarrin Turner-Yell gave Denver another shot.

Carolina answered with a field goal of their own though on their next drive and the teams would trade punts before going into half-time with the score 10-3.

After a Broncos punt, Carolina was able to drive down the field to extend their lead to 17-3 after Moore caught another long pass and set up a one-yard run by Darnold.

Denver was unable to answer back the remainder of the quarter, allowing Carolina to take a larger lead, kicking a field goal to make it 20-3 then recovering a fumble on the ensuing kickoff that led to another field goal.

Denver was able to then get on the score sheet again, driving77 yards on 14 plays in 5:40 in the fourth quarter and was completed when Wilson found Johnson in the end zone for the score. Johnson became the third Broncos rookie to post their first receiving score. ioining WR Jalen Virgil and TE Gree Dulcich.

The Broncos were able to recover the onside kick, but that would not prove to be enough as Carolina was able to stop them and seal the game at 23-10.

OFFICIALS:

Referee — Clay Martin (19); Umpire — Fred Bryan (11); Down Judge — Jerod Phillips (6); Line Judge — Maia Chaka (100); Field Judge — James Coleman (95); Side Judge — Dave Hawkshaw (107); Back Judge — Greg Wilson (119); Replay — Brian Matoren

DENVER BRONCOS

OFFE	MCE		DEFEN	ICE	
WR	14	C. Sutton	DE	93	D. Jones
LT	76	C. Anderson	DT	97	Dj. Jones
LG	66	D. Risner	DL	99	D. Williams
C	61	G. Glasgow	SLB	53	J. Cooper
RG	77	Q. Meinerz	WLB	56	B. Browning
RT	73	C. Fleming	ILB	49	A. Singleton
TE	82	E. Saubert	ILB	47	J. Jewell
WR	9	K. Hinton	LCB	2	P. Surtain
WR	12	M. Washington	RCB	27	D. Mathis
RB	28	L. Murray	SS	22	K. Jackson
QB	3	R. Wilson	FS	31	J.Simmons

BRONCOS SUBSTITUTIONS: S 6 P.Locke, K 8 B.McManus, WR 15 J.Virgil, P 17 C.Waitman, CB 20 D.Phillips, CB 29 F.Hicks, S 32 D.Turner-Yell, CB 34 E.Bassey, RB 36 D.Ozigbo, RB 37 M.Mack, ILB 40 J.Stmad, OLB 42 N.Bonitto, LS 46 J.Bobenmoyer, OLB 54 J.Martin, LB 59 D.Allen, T 75 O.Bailey, TE 80 G.Dulcich, FB/TE 83 A.Beck, TE 87 E.Tomlinson, WR 89 B.Johnson, DE 91 M.Henningsen, DL 96 E.Jwazurike, DL 98 M.Purcell DID NOT PLAY: OB 4 B.Rypien, C 60 L.Wattenberg, OL 69 T.Compton INACTIVE: WR 1 K.Hamler, WR 10 J.Jeudy, CB 13 M.Ojemudia, CB 21 K.Williams, S 41 A.Harris, TE 85 A.Okwuegbunam, DL 92 J.Harris.

CAROLINA PANTHERS

OFFE	NSF		DEFEN	ISF -	
		T. Marshall			B. Burns
LT	79	I. Ekwonu	DT	95	D. Brown
LG	70	B. Christensen	DT	93	B. Roy
C	56	B. Bozeman	DE	97	Y. Gross-Matos
RG	63	A. Corbett	SAM	7	S. Thompson
RT	72	T. Moton	WILL	49	F. Luvu
TE	80	I. Thomas	CB	24	C. Henderson
WR	2	D. Moore	CB	8	J. Horn
QB	14	S. Darnold	S	42	S. Franklin
FB	64	C. Mays	FS	21	J. Chinn
RB	33	D. Foreman	SS	25	X. Woods

PANTHERS SUBSTITUTIONS: K 4 E.Pineiro, P 10 J.Hekker, WR 12 S.Smith, WR 15 L.Shenault, RB 20 R.Blackshear, CB 27 T.Carrie, CB 28 K.Taylor, RB 30 C.Hubbard, CB 32 T.Hayes, S 34 S.Chandler, LB 40 B.Smith, LS 44 J.Jansen, LB 50 C.Wooten, LB 52 J.Jyjegbunilwe, DT 54 D.Nixon, LB 57 D.Wilson, G 73 M.Jordan, T 75 C.Erving, DT 78 M.McCall, TE 82 T.Tremble, TE 84 S.Sullivan, DE 90 A.Barno, DE 91 K.Jones, DE 98 M.Haynes DID NOT PLAY: QB 6 B.Mayfield, WR 17 R.Higgins INACTIVE, QB 11 P.Walker, S 31 J.Burts, DB 33 M.Hartsfield, TE 45 G.Ricci, LB 55 C.Littleton, T 74 L.Coleman, DT 99 M.Ioannidis.

			1	2	3	4	OT	TOTAL		FIELD GOALS	(made () & mi	issed)
VISITOR	Denver B	roncos	0	3	0	7	0	10		B. McManus	(27) 56WL	
HOME	Carolina	Panthers	7	3	7	6	0	23		E. Pineiro	(42) (26) (36)	
Team	Qtr	Clock Time	PLAY DE	SCRIPTIO	N (Extra Po	oint) (Driv	e Info)				SC(Visitor	ORE Home
Panthers	1	0:30	D.Moore 5	yd. pass fr	om S.Darnol	d (E.Pineiro	kick) (11-	71, 7:00)			0	7
Broncos	2	10:1	1 B.McMar	nus 27 yd. F	ield Goal (5	-18, 2:35)					3	7
Panthers	2	4:42	E.Pineiro 4	2 yd. Field	Goal (10-51,	5:29)					3	10
Panthers	3	7:21	S.Darnold	2 yd. run (E	.Pineiro kick) (10-72, 6	13)				3	17
Panthers	4	13:33	E.Pineiro 2	6 yd. Field	Goal (7-67, 2	2:19)					3	20
Panthers	4	8:59	E.Pineiro 3	6 yd. Field	Goal (7-17,	1:25)					3	23
Broncos	4	3:19	B.Johnson	1 yd. pass	from R.Wils	on (B.McMa	anus kick)	(14-77, 5:40)		10	23

									7	Cass.									
							FIN/	L IN	DIVIDU	JAL STATISTI	CS								
			De	nver	Bronc	os							C	Carolii	na Pan	thers			
RUSHING			ATT	Υ	DS	AVG		LG	TD	RUSHING			ATT	,	YDS	AVG		.G	TI
L.Murray			13		92	7.1		52	0	D.Foreman			24		113	4.7		18	(
K.Hinton			1		13	13.0		13	0	C.Hubbard			17		65	3.8		12	0
R.Wilson			2		8	4.0		6	0	S.Darnold			3		3	1.0		2	1
M.Mack			2		7	3.5		7	0	L.Shenault			1		2	2.0		2	(
M.Washington			1		1	1.0		1	0	S.Chandler			1		2	2.0		2	(
TOTAL			19	1	121	6.4		52	0	TOTAL			46		185	4.0		18	1
					TK	D/									Т	KD/			
PASSING		ATT	CMP	YDS	YI) TD	LG	IN	Rtg.	PASSING	ı	TT	CMP	YD:	s ·	YD TO	LG.	IN	Rtg.
R.Wilson		35	19	142	3/1	7 1	22	0	73.7	S.Darnold		19	11	16	4 (0/0 1	52	0	103.8
TOTAL		35	19	142	3/1	7 1	22	0	73.7	TOTAL		19	11	16	4 (0/0 1	52	0	103.8
PASS RECEIVIN	IG		TAR	NO	YDS	3	AVG	LG	TD	PASS RECEIVING	3		TAR	ı	10	YDS	AVG	LG	TD
C.Sutton			8	6	7	5	12.5	22	0	D.Moore			6		4	103	25.8	52	1
K.Hinton			9	5	3	5	7.0	14	0	I.Thomas			2		2	21	10.5	15	0
G.Dulcich			3	2	- 11	I	5.5	9	0	L.Shenault			2		2	19	9.5	14	0
B.Johnson			4	2	10)	5.0	9	1	R.Blackshear			2		1	11	11.0	11	0
L.Murray			1	1		6	6.0	6	0	T.Marshall			3		1	8	8.0	8	0
M.Mack			1	1		5	5.0	5	0	T.Tremble			2		1	2	2.0	2	0
D.Ozigbo			1	1	;	3	3.0	3	0										
M.Washington			3	1	-	3	-3.0	-3	0										
J.Virgil			2	0)	0.0	0	0										
TOTAL			32	19	14	2	7.5	22	1	TOTAL			17		11	164	14.9	52	1
INTERCEPTION	S		N	0	YDS	AV	G	LG	TD	INTERCEPTIONS				NO	YDS	A	VG	LG	TD
TOTAL				0	0	0		0	0	TOTAL				0	0		0.0	0	0
PUNTING		NO	YDS		AVG	NET	TB	IN20	LG	PUNTING		NO		YDS	AVG			IN20	
C.Waitman		7	367		52.4	46.1	0	2	58	J.Hekker		5		255	51.0			4	
TOTAL		7	367	' !	52.4	46.1	0	2	58	TOTAL		5		255	51.0	51.	0 0	4	59
PUNT RETURNS	S		N		DS	AVG	FC	LG	TD	PUNT RETURNS				NO	YDS	AVG		LG	
M.Washington					0	0.0	2	0	0	R.Blackshear				5	44	8.8	-	21	
[DOWNED]					0	0.0	0	0	0	S.Smith				0	0	0.0		(
[OUT OF BOUN	DS]				0	0.0	0	0	0	[DOWNED]				1	0	0.0		(
TOTAL					0	0.0	2	0	0	TOTAL				5	44	8.8		21	
KICKOFF RETU	RNS		N		DS	AVG	FC	LG	TD	KICKOFF RETUR	NS			NO	YDS	AVG		LG	
M.Washington					48	24.0	0	25	0	[TOUCHBACK]				2	0	0.0	0	(0 0
J.Virgil					21	21.0	0	21	0										
[TOUCHBACK]				3	0	0.0	0	0	0										
TOTAL				3	41	13.7	0	17	0	TOTAL				0	0	0.0	0	() (
Denver Bronco			0wn			Op			Out	Carolina Panthei			0wn				op.		Out
FUMBLES		Lost				FF Red		TD	Bnds	FUMBLES	Fum	Lost		Yds	TD		ec. Yo		Bnds
J.Virgil	1	1	0	0	0	-	0 0	0	0	S.Darnold	1	0	- 1	0	0	0		0 0	
R.Wilson	- 1	1	0	0	0		0 0	0	0	R.Blackshear	1	1	0	0	0	0		0 0	
				0	0	1	0 0	0	0	T.Carrie	0	0	0	0	0	1	1	0 0	
	0	0	0																
	0	0	0	0	0		1 0	0	0	B.Burns	0	0	0	0	0	1		0 0	
J.Jewell D.Turner-Yell	-		-			0	1 0	0	0	B.Burns Y.Gross-Matos TOTAL	0 0 2	0 0 1	0 0 1	0	0 0	1 0 2	1	0 0	0

	F	INAL TEAN	STATISTICS		
	BRONCOS	PANTHERS		BRONCOS	PANTHERS
TOTAL FIRST DOWNS	14	19	FGs - PATs Had Blocked	0-0	0-0
By Rushing	4	10	Net Punting Average	46.1	51.0
By Passing	8	9	TOTAL RETURN YARDAGE (Not Including Kickoffs)	0	44
By Penalty	2	0	No. and Yards Punt Returns	1-0	5-44
THIRD DOWN EFFICIENCY		2-12-16.7%	No. and Yards Kickoff Returns	3-69	0-0
FOURTH DOWN EFFICIENCY	0-1-0.0%	2-2-100.0%	No. and Yards Interception Returns	0-0	0-0
TOTAL NET YARDS	246	349	PENALTIES Number and Yards	4-44	4-34
Total Offensive Plays (inc. times thrown passing)		65	FUMBLES Number and Lost	2-2	2-1
Average gain per offensive play	4.3	5.4	TOUCHDOWNS	1	2
NET YARDS RUSHING	121	185	Rushing	0	1
Total Rushing Plays	19	46	Passing	1	1
Average gain per rushing play	6.4	4.0	EXTRA POINTS Made-Attempts	1-1	2-2
Tackles for a loss-number and yards	1-3	2-4	Kicking Made-Attempts	1-1	2-2
NET YARDS PASSING	125	164	FIELD GOALS Made-Attempts	1-2	3-3
Times thrown - yards lost attempting to pass	3-17	0-0		1-2-50.0%	2-4-50.0%
Gross yards passing	142	164		-1-100.0%	2-3-66.7%
PASS ATTEMPTS-COMPLETIONS-HAD INTERCEPT		19-11-0	SAFETIES	.0	_0
Avg gain per pass play (inc.# thrown passing)	3.3	8.6	FINAL SCORE	10	23
KICKOFFS Number-In End Zone-Touchbacks	3-2-2	6-4-3	TIME OF POSSESSION	22:57	37:03
PUNTS Number and Average	7-52.4	5-51.0			
Had Blocked	0	0			

							(1	Press B	ox Totals)								
									,								
PLAYER	UT	Α	TT	S-YDS		PD	FF	FR	PLAYER	UT	Α	TT	S-YDS		PD	FF	FR
J.Simmons	4	5	9	0-0	0	0	0	0	P.Locke	2	0	2	0-0	0	0	0	0
J.Jewell	7	1	8	0-0	0	0	1	0	M.Henningsen	1	1	2	0-0	0	0	0	0
A.Singleton	4	3	7	0-0	0	0	0	0	J.Cooper	1	1	2	0-0	0	0	0	0
D.Jones	3	4	7	0-0	0	0	0	0	M.Purcell	1	1	2	0-0	0	0	0	0
D.Mathis	5	1	6	0-0	0	0	0	0	N.Bonitto	1	0	1	0-0	0	0	0	0
P.Surtain	5	0	5	0-0	0	1	0	0	E.Bassey	1	0	1	0-0	0	0	0	0
E.Uwazurike	4	1	5	0-0	0	0	0	0	J.Martin	0	1	1	0-0	0	0	0	0
D.Williams	3	1	4	0-0	0	0	0	0	B.Browning	0	1	1	0-0	0	0	0	0
K.Jackson	1	3	4	0-0	0	0	0	0	Team Totals	45	25	70	0-0	0	1	1	0
Dj.Jones	2	1	3	0-0	0	0	0	0									





Ravens 10, Broncos 9

Sunday, Dec. 4, 2022 • 1:00 p.m. EST • M&T Bank Stadium • Baltimore

WEATHER: Clear, 43°, Wind NW 3 mph • TIME: 2:56 • ATTENDANCE: 70,443

The Broncos finished their two-game road trip in Baltimore on a clear day, but were unable to hold off the Ravens at the very end of the game, falling 10-9.

Denver's defense came up with another stellar performance, preventing Baltimore from scoring until their last drive of the game. The defense also limited the Ravens to 3-of-13 (23.1%) on third down and notched four sacks and two takeaways.

Leading the defensive effort was S Justin Simmons, who came up with two picks while also forcing a fumble and making five tackles (2 solo).

ILB Alex Singleton and ILB Josey Jewell tied for the team high in tackles, getting 17 each. Singleton's 17 tackles got him to the century mark on the season, his third consecutive year with at least 100 tackles.

OLB Baron Browning and OLB Jonathon Cooper both posted sacks in the game while DL DeShawn Williams tied his career high with two sacks in the contest.

QB Russell Wilson posted his 86th career game with a 100-plus passer rating (102.3), finishing the game with 189 yards on 17-of-22 passing.

TE Greg Dulcich led all receivers, finishing with six catches for 85 yards (14.2 avg.) while WR Jerry Jeudy tallied 65 yards on four receptions (16.3 avg.).

Denver struck early in the game as they were able to take their opening possession 49 yards on 11 plays to help set up a Brandon McManus 52-yard field goal to take the 3-0 lead.

Baltimore would have to wait to respond as teams traded punts the remainder of the quarter, but the Ravens answered with a field goal of their own in the second frame with a K Justin Tucker 26-yard attempt.

McManus would get on the board again as a 41-yard kick went through the uprights with 0:42 remaining in the half and would end with a Broncos 6-3.

McManus would hit from 50-plus again, giving the Broncos a 9-3 lead in the third quarter. McManus' kick marked a new franchise record for most 50-plus yard field goals in Broncos' history (38), eclipsing the previous record held by Broncos Ring of Fame K Jason Elam (37).

The teams would not be able to do anything for most of the game until the very end as Simmons would intercept another pass in the end zone, but the Ravens would capitalize at the end when they drove 91 yards and scored to take the lead with 0:31 remaining in the game

Denver tried to drive the field at the end for a field goal, but the 63-yard attempt fell short and ended the game.

OFFICIALS:

Referee — Alex Kemp (55); Umpire — Mike Morton (89); Down Judge — Danny Short (113); Line Judge — Jeff Bergman (32); Field Judge — John Jenkins (117); Side Judge — Dale Shaw (104); Back Judge — Scott Helverson (93); Replay — Mike Chase

DENVER BRONCOS

OFFE	MCE		DEFEN	IGE -	
OFFE	NOE		DELEI	ISE	
WR	14	C. Sutton	DE	93	D. Jones
LT	76	C. Anderson	DT	97	Dj. Jones
LG	66	D. Risner	DL	99	D. Williams
C	61	G. Glasgow	SLB	53	J. Cooper
RG	77	Q. Meinerz	WLB	56	B. Browning
RT	73	C. Fleming	ILB	49	A. Singleton
TE	82	E. Saubert	ILB	47	J. Jewell
TE	87	E. Tomlinson	LCB	2	P. Surtain
WR	9	K. Hinton	RCB	27	D. Mathis
RB	28	L. Murray	SS	22	K. Jackson
QB	3	R. Wilson	FS	31	J.Simmons

BRONCOS SUBSTITUTIONS: S 6 P. Locke, K 8 B. McManus, WR 10 J. Jueudy, WR 12 M. Washington, WR 15 J. Virgil, P 17 C. Waitman, CB 20 D. Phillips, RB 26 M. Boone, CB 29 F. Hicks, S 32 D. Turrner-Yell, CB 34 E. Bassey, RB 37 M. Mack, LB 33 H. Langi, ILB 40 J. Strnad, O.LB 42 N. Bonitt, D. S 46 J. Bobenmoyer, OLB 54 J. Martin, T 75 O. Balley, TE 80 G. Dulcich, WR 89 B. Johnson, DE 91 M. Henningsen, DL 96 E. Uwazurike, DL 98 M. Purcell DID NOT PLAY: OB 4 B. Rypien, C 60 L. Wattenberg, OL 69 T. Compton INACTIVE: CB 13 M. Ojemudia, CB 21 M. Williams, S 41 A. Harris, LB 59 D. Allen, FB/TE 83 A. Beck, TE 85 A. Okwuegbunam, DL 92 J. Harris.

BALTIMORE RAVENS

NEEE	NSF		DEFEN	ISF.	
TE	84	J. Oliver	DT	92	J. Madubuike
LT	65	P. Mekari	NT	96	B. Washington
LG	72	B. Powers	DE	93	C. Campbell
C	64	T. Linderbaum	OLB	54	T. Bowser
RG	70	K. Zeitler	MLB	18	R. Smith
RT	78	M. Moses	WLB	6	P. Queen
TE	89	M. Andrews	RUSH	4	J. Pierre-Paul
WR	13	D. Duvernay	CB	44	M. Humphrey
QB	8	L. Jackson	CB	24	M. Peters
FB	42	P. Ricard	SS	36	C. Clark
RR	35	G Edwards	FS	26	G Stone

RAVENS SUBSTITUTIONS: QB 2 T.Huntley, WR 3 J.Proche, K 9 J.Tucker, WR 10 D.Robinson, P 11 J.Stout, S 14 K.Hamilton, WR 15 D.Jackson, RB 17 K.Drake, QB 21 B.Stephens, CB 25 K.Seymour, S 29 A.Washington, ILB 40 M.Harrison, CB 41 D.Worley, RB 43 J.Hill, LS 46 N.Moore, OLB 50 J.Houston, LB 57 K.Welch, G 66 B.Cleveland, T 77 D.Faallel, FE 80 I.Likely, WR 81 B.Victor, TE 86 N.Boyle, DE 97 B.Urban, DT 98 T.Jones, OLB 99 O.Oweh DID NOT PLAY: C/G 63 T.Colon INACTIVE: CB 22 Da.Williams, RB 28 M.Davis, LB 53 D.Phillips, ILB 56 J.Bynes, T 79 R.Stanley, TE 88 C.Kolar, OLB 90 D.Ojabo.

			1	2	3	4	OT	TOTAL	ī	FIELD GOALS	(made	() & mi	ssed)
VISITOR Home	Denver B Baltimore		3 0	3 3	3 0	0 7	0 0	9 10		B. McManus J.Tucker	(52) (4 ⁻ (26)	1) (50) 6	3SH
Team	Qtr	Clock Time	PLAY DE	SCRIPTIO	N (Extra Po	oint) (Driv	e Info)					SCO Visitor	ORE Home
Broncos	1	9:03	B.McManu	s 52 yd. Fie	ld Goal (11-	49, 5:57)						3	0
Ravens	2	5:55	J.Tucker 2	6 yd. Field (Goal (10-62,	5:02)						3	3
Broncos	2	0:37	B.McManu	s 41 yd. Fie	ld Goal (8-7)	0, 2:18)						6	3
Broncos	3	3:58	B.McManu	s 50 yd. Fie	ld Goal (4-8	, 2:01)						9	3
Ravens	4	0:28	T.Huntley	2 yd. run (J.	Tucker kick)	(16-91, 4:	34)					9	10

							FIN/	AL IN	DIVID	JAL STATISTI	CS									
)enve	er Bror	cos								E	Baltimo	re Ra	vens				
RUSHING		ATT		YDS	-	AVG		LG	TD	RUSHING			ATT	Y	DS	AVG		LG		TD
L.Murray		17		47		2.8		7	0	T.Huntley			10		41	4.1		14		1
R.Wilson		2		21	1	10.5		17	0	K.Drake			7		29	4.1		12		0
M.Boone		6		18		3.0		10	0	G.Edwards			6		12	2.0		4		0
M.Mack		2		3		1.5		4	0	D.Duvernay			2		9	4.5		10		0
M.Washington		1		-1		-1.0		-1	0	L.Jackson			- 1		9	9.0		9		0
										J.Hill			1		2	2.0		2		0
										M.Andrews			- 1		1	1.0		- 1		0
TOTAL		28		88		3.1		17	0	TOTAL			28	1	03	3.7		14		1
					TKD/										TK					
PASSING	ATT	CMP	YI		YD	TD	LG	IN	Rtg.	PASSING	- 1	ATT	CMP	YDS	Y			.G	IN	Rtg.
R.Wilson	22	17	1	89	2/5	0	40	0	102.3	T.Huntley		32	27	187	2/			22	1	78.0
										L.Jackson		4	3	11	2/1		0	5	0	77.1
										J.Proche		1	0	0	0/		0	0	1	0.0
TOTAL	22	17	1	89	2/5	0	40	0	102.3	TOTAL		37	30	198	4/1	6	0 :	22	2	66.4
PASS RECEIVING		TAR	1		DS		VG	LG	TD	PASS RECEIVING	i		TAR	NO		YDS	A۱		LG	TD
G.Dulcich		8		6	85	14	1.2	30	0	D.Robinson			8	7		41		.9	10	0
J.Jeudy		4		4	65	16	5.3	40	0	D.Duvernay			6	- (3	34	5	.7	13	0
L.Murray		4		4	14	3	3.5	6	0	M.Andrews			7	4	1	53	13	.3	22	0
K.Hinton		- 1		1	11	11	1.0	11	0	I.Likely			4	4	1	30	7	.5	12	0
M.Boone		1		1	8	8	3.0	8	0	K.Drake			3	2	2	17	8	.5	13	0
M.Mack		1		1	6	6	6.0	6	0	D.Jackson			3	2	2	10	5	.0	5	0
C.Sutton		1		0	0	(0.0	0	0	J.Proche			2	2	2	9	4	.5	7	0
M.Washington		1		0	0	(0.0	0	0	J.Hill			2	2	2	4	2	.0	5	0
										P.Ricard			1		1	0	0	.0	0	0
TOTAL		21			189		.1	40	0	TOTAL			36	30		198		.6	22	0
INTERCEPTIONS			NO	YD		AVG		LG	TD	INTERCEPTIONS				NO	YDS	ı	IVG		LG	TD
J.Simmons			2		8	4.0		8	0					_	_				_	_
TOTAL	NO		2 DS	AVG	8	4.0		8 IN20	0 LG	TOTAL PUNTING		NO		O YDS	O AVG		0.0		0 IN20	LG
PUNTING		-				IET	TB									NI		TB		
C.Waitman	7 7	_	88	41.1		0.7	0	2	46 46	J.Stout		6 6		303	50.5	47		0	5 5	63 63
TOTAL	- 1		88	41.1	41	0.7			40	TOTAL		0		303	50.5	47	.3	U	0	
PUNT RETURNS			NO	YDS	AV		FC	LG	TD	PUNT RETURNS				NO	YDS	AV		C	LG	TD
M.Washington			3	19	6.		2	14	0	D.Duvernay				1	3	3.0	-	3	3	0
[DOWNED]			1	0	0.	-	0	0	0	[DOWNED]				3	0	0.0		0	0	0
TOTAL			3	19	6.	3	2	14	0	TOTAL				1	3	3.	0	3	3	0
KICKOFF RETURNS			NO	YDS	AV		FC	LG	TD	KICKOFF RETUR	NS			NO	YDS	AV		C	LG	TD
M.Washington			2	26	13.		0	15	0	D.Duvernay				3	62	20.		0	23	0
E.Saubert			1	6	6.		0	6	0	[TOUCHBACK]				1	0	0.0		0	0	0
TOTAL			3	32	10.	7	0	15	0	TOTAL				3	62	20.	7	0	23	0
Denver Broncos		Own				Орр.			Out	Baltimore Raven	s		Own			0	lpp.			Out
	Lost	Rec.	Yds	TD	FF	Rec.	Yds	TD	Bnds	FUMBLES	Fum	Lost	Rec.	Yds	TD		Rec.	Yds	TD	Bnds
J.Simmons (0 0	0	0	0	1	0	0	0	0	J.Hill	- 1	0	0	0	0	0	0	0	0	1
TOTAL (0	0	0	0	1	0	0	0	0	TOTAL	- 1	0	0	0	0	0	0	0	0	1
'		-		-			٠		_					-	-	-	-	,		

	F	INAL TEAN	1 STATISTICS		
	BRONCOS	RAVENS		BRONCOS	RAVENS
TOTAL FIRST DOWNS	12	20	FGs - PATs Had Blocked	0-0	0-0
By Rushing	4	9	Net Punting Average	40.7	47.3
By Passing	7	8	TOTAL RETURN YÄRDAGE (Not Including Kickoffs)	27	3
By Penalty	1	3	No. and Yards Punt Returns	3-19	1-3
THIRD DOWN EFFICIENCY		3-13-23.1%	No. and Yards Kickoff Returns	3-32	3-62
FOURTH DOWN EFFICIENCY	0-0-0.0%	3-3-100.0%	No. and Yards Interception Returns	2-8	0-0
TOTAL NET YARDS	272	285	PENALTIES Number and Yards	4-48	3-15
Total Offensive Plays (inc. times thrown passing)		69	FUMBLES Number and Lost	0-0	1-0
Average gain per offensive play	5.2	4.1	TOUCHDOWNS	0	1
NET YARDS RUSHING	88	103	Rushing	0	1
Total Rushing Plays	28	28	Passing	0	0
Average gain per rushing play	3.1	3.7	EXTRA POINTS Made-Attempts	0-0	1-1
Tackles for a loss-number and yards	4-5	1-1	Kicking Made-Attempts	0-0	1-1
NET YARDS PASSING	184	182	FIELD GOALS Made-Attempts	3-4	1-1
Times thrown - yards lost attempting to pass	2-5	4-16	RED ZONE EFFICIENCY	0-0-0.0%	1-2-50.0%
Gross yards passing	189	198	GOAL TO GO EFFICIENCY	0-0-0.0%	1-1-100.0%
PASS ATTEMPTS-COMPLETIONS-HAD INTERCEPT		37-30-2	SAFETIES	0	0
Avg gain per pass play (inc.# thrown passing)	7.7	4.4	FINAL SCORE	9	10
KICKOFFS Number-In End Zone-Touchbacks	4-3-1	3-0-0	TIME OF POSSESSION	27:31	32:29
PUNTS Number and Average	7-41.1	6-50.5			
Had Blocked	0	0			

							,	n n	T-4-1-1								
							(1	Press B	ox Totals)								
PLAYER	UT	Α	TT	S-YDS	- 1	PD	FF	FR	PLAYER	UT	Α	TT	S-YDS	- 1	PD	FF	FR
A.Singleton	9	8	17	0-0	0	0	0	0	J.Martin	2	0	2	0-0	0	0	0	0
J.Jewell	7	10	17	0-0	0	0	0	0	M.Purcell	1	1	2	0-0	0	0	0	0
P.Surtain	6	0	6	0-0	0	1	0	0	Dj.Jones	1	1	2	0-0	0	0	0	0
D.Mathis	6	0	6	0-0	0	0	0	0	D.Jones	1	0	1	0-0	0	0	0	0
K.Jackson	3	3	6	0-0	0	0	0	0	E.Uwazurike	1	0	1	0-0	0	0	0	0
J.Simmons	4	1	5	0-0	2	2	1	0	Team Totals	49	30	79	4-16	2	3	1	0
J.Cooper	1	4	5	1-6	0	0	0	0									
D.Williams	2	2	4	2-4	0	0	0	0									
E.Bassey	3	0	3	0-0	0	0	0	0									
B.Browning	2	0	2	1-6	0	0	0	0									



Chiefs 34, Broncos 28

Sunday, Dec. 11, 2022 • 2:05 p.m. MST • Empower Field at Mile High • Denver

WEATHER: Sunny, 62°, Wind S 15 mph • TIME: 3:11 • ATTENDANCE: 76,072

The Broncos fell behind early, but made a strong comeback attempt that ended up just short in the end as they fell to the Chiefs by the score of 34-28.

QB Russell Wilson finished the game with three passing scores to go along with 247 yards on 23-of-36 passing for a 100.1 passer rating. It was Wilson's second-consecutive game with a 100+ passer rating, the first such streak of his since 12/26/21-9/12/2 (4 games).

WR Jerry Jeudy also came up big in the game, notching his first multi-score game of his career and became the first Bronco player to record 3+ receiving touchdowns in a game since former Broncos WR Demaryius Thomas had three vs. Mia (11/23/14).

RB Marion Mack posted a long touchdown catch, taking the screen from Wilson 66 yards to post his longest-career catch and the longest touchdown catch by a Broncos running back since former Broncos RB Kapri Bibbs' 69-yarder at Oak. (11/6/16).

ILB Josey Jewell picked off two passes from Chiefs QB Patrick Mahomes, becoming the first Broncos linebacker with multiple interceptions in a game since former Broncos LB Al Wilson has two at Stl. (9/4/00). Jewell also posted a team-high 10 tackles in the game, his second-straight game with double-digit tackles.

CB Pat Surtain II got his first pick of the season coming with less than two minutes left in the first half and led to a touchdown for the Broncos right before the half.

The game got off to a rough start for Denver as the Chiefs converted the first five scores of the game to take the 27-0 lead late in the first half

After forcing the Chiefs to settle for two field goals to start the game, Mahomes made a highlight reel underhand pass for the first touchdown of the game to Chiefs RB Jerick McKinnon for 59 yards. McKinnon also took the ball 10 yards on a screen the next drive for the score.

Chiefs LB Willie Gay intercepted a Wilson pass and took it 47 yards for the touchdown, but then the Broncos began to mount their comeback.

Jewell intercepted a pass by Mahomes on the next Kansas City drive to help set up a 42-yard drive by Denver for the first touchdown, then Surtain added another pick to set up another score with nine seconds remaining in the half to make the score 27-14.

The Broncos opened up hot in the second half with Mack's 66-yard touchdown score, but both defenses would calm things down as both teams would punt on their next two drives.

A score by Chiefs WR JuJu Smith-Schuster seemed to put Kansas City ahead for good, but a late touchdown pass from Denver QB Brett Rypien to Jeudy made it a one score game.

That would be it though, as Denver could not convert late to tie the game and Kansas City would take the close victory, 34-28.

OFFICIALS:

Referee — Craig Wrolstad (4); Umpire — Steve Woods (54); Down Judge — Jim Mello (48); Line Judge — Tripp Sutter (37); Field Judge — Jeff Shears (60); Side Judge — Jeff Lamberth (21); Back Judge — Grantis Bell (27); Replay — Kevin Stine

DENVER BRONCOS

OFFE	MCE		DEFEN	ICE	
			DELEI	IOE	
WR	10	J. Jeudy	DE	93	D. Jones
LT	76	C. Anderson	DT	97	Dj. Jones
LG	61	L. Wattenberg	DL	99	D. Williams
C	61	G. Glasgow	WLB	56	B. Browning
RG	77	Q. Meinerz	ILB	49	A. Singleton
RT	73	C. Fleming	ILB	47	J. Jewell
TE	80	G. Dulcich	CB	21	K. Williams
TE	87	E. Tomlinson	LCB	2	P. Surtain
WR	9	K. Hinton	RCB	27	D. Mathis
RB	28	L. Murray	SS	22	K. Jackson
QB	3	R. Wilson	FS	31	J.Simmons

BRONCOS SUBSTITUTIONS: QB 4 B.Rypien, S 6 P.Locke, K 8 B.McManus, WR 12 M.Washington, WR 15 J.Virgil, P17 C.Waitman, CB 20 D.Phillips, RB 26 M.Boone, S 32 D.Turner-Yell, CB 34 E.Bassey, RB 37 M.Mack, LB 38 H.Langi, ILB 40 J.Strnad, Q1B 42 B.Sassey, RB 37 M.Mack, LB 38 H.Langi, ILB 40 J.Strnad, Q1B 42 B.Santon, J. Cooper, Q1B 54 J.Martin, T 75 Q.Bailey, TE 82 E.Saubert, TE 85 A.Okwuegbunam, WR 89 B.Johnson, DE 91 M.Henningsen, DL 92 J.Harris, DL 98 M.Purcell DID NOT PLAY: Q1 G9 T.Compton INACTIVE: QB 13 M.Ojemudia, WR 14 C.Sutton, LB 59 D.Allen, G 66 D.Risner, DL 71 E.Garcia, FBTE 83 A.Beck, DL 96 E.Uwazurike.

KANSAS CITY CHIEFS

OFFE	NSF	D	EFEN	ISF -	
					0 14 1 411
I E	87	T. Kelce	DE	56	G. Karlaftis
LT	57	O. Brown	DT	91	D. Nnadi
LG	62	J. Thuney	DT	95	C. Jones
C	52	C. Humphrey	DE	55	F. Clark
RG	65	T. Smith	LB	32	N. Bolton
RT	77	A. Wylie	LB	50	W. Gay
WR	84	Ju. Watson	LB	54	L. Chenal
WR	11	M. Valdes-Scantling	CB	38	L. Sneed
WR	9	J. Smith-Schuster	CB	21	T. McDuffie
QB	15	P. Mahomes	S	22	J. Thornhill
RB	10	I. Pacheco	S	20	J. Reid

CHIEFS SUBSTITUTIONS: RB 1 J.McKinnon, P 5 T.Townsend, S 6 B.Cook, K 7 H.Butker, DE 8 C.Dunlap, S 13 N.Johnson, DB 23 J.Williams, WR 24 S.Moore, B 02 50 B.Buth, GE 29 C.Lammons, CB 35 Ja.Watson, LS 41 J.Winchester, LB 43 J.Cochrane, FB 45 M.Burton, LB 47 D.Harris, DE 51 M.Danna, DT 66 B.Williams, OL 67 L.Niang, T 70 P.Wanogho, G 73 N.Allegreiti, WR 82 I.Smith-Marsette, TE 83 N.Gray, TE 88 J.Fortson, DT 99 K.Saunders DID NOT PLAY: RB 2 R.Jones, OB 4 C.Henne INACTIVE: OB 12 S.Buechele, WR 19 K.Toney, DE 59 J.Kaindoh, T 74 G.Christian, T 75 D.Kinnard, DE 94 M.Herring.

			1	2	3	4	OT	TOTAL		FIELD GOALS	G (made ()	& mi	ssed)
VISITOR Home	Kansas C Denver B	ity Chiefs roncos	6 0	21 14	7 7	0 7	0 0	34 28		H. Butker B. McManus	(35) (45)		
Team	Qtr	Clock Time	PLAY DE	SCRIPTIO	N (Extra Poi	nt) (Driv	re Info)				Vis	SC(itor	ORE Home
Chiefs	1	10:56	H.Butker 3	35 yd. Field (Goal (8-58, 4:0	04)						3	0
Chiefs	1	2:53	H.Butker 4	15 yd. Field (Goal (6-53, 2:1	18)						6	0
Chiefs	2	14:16	J.McKinno	on 56 yd. pa	ss from P.Mal	nomes (H	Butker kick	(4-78, 1:41))			13	0
Chiefs	2	7:16	J.McKinno	on 10 yd. pa	ss from P.Mal	nomes (H	Butker kick	(12-76, 4:5	3)			20	0
Chiefs	2	4:32	W.Gay 47	yd. intercep	tion return (H.	.Butker ki	ck)					27	0
Broncos	2	1:35	J.Jeudy 1	yd. pass fr	om R.Wilson	(B.McMai	nus kick) (4	-42, 1:18)				27	7
Broncos	2	0:09	J.Jeudy 5	yd. pass fro	m R.Wilson (E	B.McManı	ıs kick) (7-6	60, 0:57)				27	14
Broncos	3	13:03	M.Mack 6	6 yd. pass fi	rom R.Wilson	(B.McMa	nus kićk) (5	5-75, 1:57)				27	21
Chiefs	3	0:38	J.Smith-S	chuster 4 yo	I. pass from P	Mahome	s (H.Butker	kick) (9-72, 4	1:28)			34	21
Broncos	4	10:49	J.Jeudy 7	vd. pass fro	m B.Rypien (E	3.McMani	is kick) (12	-75, 4:49)				34	28

										(~sv										
							FIN	AL IN	DIVID	JAL STATISTIC	S									
		D)enve	r Bro	ncos	3							Kar	ısas C	ity C	hief	S			
RUSHING		ATT		YDS		AVG		LG	TD	RUSHING		А	TT	YD	S	ΑV	G	L	G	TD
R.Wilson		4		57		14.3		19	0	I.Pacheco			13	7	0	5	.4	1	0	0
L.Murray		8		32		4.0		8	0	J.McKinnon			6	2	2	3	.7		7	0
M.Mack		3		15		5.0		6	0	M.Burton			1		0	0	.0		0	0
M.Boone		3		2		0.7		1	0	P.Mahomes			3	-	3	-1	.0	-	1	0
B.Rypien		1		0		0.0		0	0											
TOTAL		19		106		5.6		19	0	TOTAL			23	8	9	3	.9	1	0	0
					TKD,	/									TK	D/				
PASSING	ATT	CMP	YD		YD	TD	LG	IN	Rtg.	PASSING	ATT		MP	YDS	Y		TD	LG	IN	Rtg.
R.Wilson	36	23	24	17	6/49	3	66t	1	100.1	P.Mahomes	42		28	352	2/1	0	3	56t	3	86.6
B.Rypien	8	4	1	16	0/0	1	7t	1	56.2											
TOTAL	44	27	26	63	6/49	4	66t	2	89.5	TOTAL	42		28	352	2/1	0	3	56t	3	86.6
PASS RECEIVING		TAR	N	0	YDS		AVG	LG	TD	PASS RECEIVING		T.	AR	NO	1	YDS		AVG	LG	TD
J.Jeudy		9		8	7.3		9.1	18t	3	J.Smith-Schuster			11	9		74		8.2	20	1
K.Hinton		6		5	38		7.6	14	0	J.McKinnon			9	7		112		16.0	56t	2
G.Dulcich		8		3	42		14.0	23	0	T.Kelce			9	4		71		17.8	37	0
L.Murray		5		3	-1		-0.3	2	0	N.Gray			3	3		45		15.0	25	0
M.Mack		3		2	62	;	31.0	66t	1	I.Pacheco			3	3		23		7.7	17	0
M.Boone		2		2	27		13.5	20	0	M.Valdes-Scantling			3	1		20		20.0	20	0
E.Tomlinson		3		2	11		5.5	7	0	S.Moore			2	1		7		7.0	7	0
J.Virgil		1		1	9		9.0	9	0	Ju.Watson			2	0		0		_	_	0
E.Saubert		2		1	2		2.0	2	0											
B.Johnson		4		0	0		_	_	0											
TOTAL		43	2	27	263		9.7	66t	4	TOTAL			42	28		352		12.6	56t	3
INTERCEPTIONS			NO	Υ	DS	AV	G	LG	TD	INTERCEPTIONS			NO)	YDS		AVG		LG	TD
J.Jewell			2		21	10.	.5	21	0	W.Gay				1	47		47.0		47t	1
P.Surtain			1		0	0.	.0	0	0	L.Sneed				1	6		6.0		6	0
TOTAL			3		21	7.	.1	21	0	TOTAL			- 1	2	53		26.5		47t	1
PUNTING	NO	ΥI	os	AVG	i	NET	TB	IN20	LG	PUNTING		NO	Υ	DS	AVG		NET	TB	IN20	LG
C.Waitman	7	3	33	47.6	;	41.6	1	0	51	T.Townsend		3	1	99	66.3		52.7	1	1	76
TOTAL	7	3	33	47.6	i	41.6	1	0	51	TOTAL		3	1	99	66.3		52.7	1	1	76
PUNT RETURNS		- 1	NO	YDS	ı	AVG	FC	LG	TD	PUNT RETURNS			N	ו ס	/DS	А	VG	FC	LG	TD
M.Washington			1	21	2	21.0	0	21	0	Ju.Watson				4	22		5.5	1	7	0
[OUT OF BOUNDS]			1	0		0.0	0	0	0	[OUT OF BOUNDS]				1	0		0.0	0	0	0
[TOUCHBACK]			1	0		0.0	0	0	0	[TOUCHBACK]				1	0		0.0	0	0	0
TOTAL			1	21	2	1.0	0	21	0	TOTAL				4	22		5.5	1	7	0
KICKOFF RETURNS			NO	YDS	-	AVG	FC	LG	TD	KICKOFF RETURNS			N	ו 0	/DS	А	VG	FC	LG	TD
M.Washington			1	29	2	9.0	0	29	0	[TOUCHBACK]				5	0		0.0	0	0	0
[TOUCHBACK]			6	0		0.0	0	0	0	,										
TOTAL			1	29	2	9.0	0	29	0	TOTAL				0	0	-	0.0	0	0	0
Denver Broncos		Own				Opp	,		Out	Kansas City Chiefs		Ov	/n				Орр.			Out
FUMBLES Fum	Lost	Rec.	Yds	TD	FF			TD:	Bnds		um Lo	ost Re		Yds -	TD	FF	Rec.	Yds	, TN	Bnds
B.Rypien 1		1	-5	0			n (0	1 OMDELO I	unn Li	ot III		ıuə			1166.	Tua	, 10	Dilus
TOTAL (-	Ó	0	0	1		0 (0	TOTAL	1	0	0	0	0	0	0	(0	1

	F	INAL TEAN	I STATISTICS		
	BRONCOS	CHIEFS		BRONCOS	CHIEFS
TOTAL FIRST DOWNS	17	20	FGs - PATs Had Blocked	0-0	0-0
By Rushing	6	5	Net Punting Average	41.6	52.7
By Passing	10	15	TOTAL RETURN YARDAGE (Not Including Kickoffs)		75
By Penalty	1	0	No. and Yards Punt Returns	1-21	4-22
THIRD DOWN EFFICIENCY	6-17-35.3%		No. and Yards Kickoff Returns	1-29	0-0
FOURTH DOWN EFFICIENCY	1-2-50.0%	0-0-0.0%	No. and Yards Interception Returns	3-21	2-53
TOTAL NET YARDS	320	431	PENALTIES Number and Yards	6-38	4-70
Total Offensive Plays (inc. times thrown passing		67	FUMBLES Number and Lost	1-0	0-0
Average gain per offensive play	4.6	6.4	TOUCHDOWNS	4	4
NET YARDS RUSHING	106	89	Rushing	0	0
Total Rushing Plays	19	23	Passing	4	3
Average gain per rushing play	5.6	3.9	Interceptions	. 0	. 1
Tackles for a loss-number and yards	0-0	0-0	EXTRA POINTS Made-Attempts	4-4	4-4
NET YARDS PASSING	214	342	Kicking Made-Attempts	4-4	4-4
Times thrown - yards lost attempting to pass	6-49	2-10	FIELD GOALS Made-Attempts	0-0	2-2
Gross yards passing	263	352		3-3-100.0%	2-3-66.7%
PASS ATTEMPTS-COMPLETIONS-HAD INTERCEP		42-28-3		2-2-100.0%	2-2-100.0%
Avg gain per pass play (inc.# thrown passing) KICKOFFS Number-In End Zone-Touchbacks	4.3	7.8	SAFETIES	28	U
	5-5-5	7-7-6	FINAL SCORE		34
PUNTS Number and Average Had Blocked	7-47.6 0	3-66.3 0	TIME OF POSSESSION	29:47	30:13

					В	RON	COS	DEFEN	ISIVE STAT	ISTICS							
							(4	Press B	ox Totals)								
PLAYER	UT	Α	TT	S-YDS	- 1	PD	FF	FR	PLAYER	UT	Α	TT	S-YDS	- 1	PD	FF	FR
J.Jewell	9	1	10	0-0	2	2	0	0	P.Surtain	1	1	2	0-0	1	1	0	0
K.Jackson	7	3	10	0-0	0	0	0	0	J.Martin	1	0	1	0-0	0	0	0	0
A.Singleton	2	4	6	0-0	0	0	0	0	B.Browning	0	1	1	0-0	0	0	0	0
D.Mathis	5	0	5	0-0	0	1	0	0	D.Williams	0	1	1	0-0	0	0	0	0
J.Simmons	4	1	5	0-0	0	0	0	0	N.Bonitto	0	1	1	0-0	0	0	0	0
D.Jones	1	4	5	1-3	0	0	0	0	Team Totals	36	25	61	2-10	3	5	0	0
K.Williams	2	2	4	0-0	0	1	0	0									
J.Harris	2	2	4	0-0	0	0	0	0									
M.Purcell	1	3	4	0-0	0	0	0	0									
J.Cooper	1	1	2	1-7	0	0	0	0									





Broncos 24, Cardinals 15

unday, Dec. 18, 2022 • 2:05 p.m. MST • Empower Field at Mile High • Denver

WEATHER: Partly Cloudy, 39°, Wind W 6 mph • TIME: 2:58 • ATTENDANCE: 75,179

Denver got back on the winning track after making a third-quarter comeback to defeat the Arizona Cardinals 24-15.

The Broncos defense held the Cardinals to only 13 first downs in the game and picked off Arizona three times, giving them their first back-to-back games with three interceptions since 2000.

Denver was also able to hold Arizona to 2-of-12 (16.7%) on third down.

The offense picked it up in the second half, scoring 21 unanswered points starting in the third quarter to help propel Denver to the win.

S Justin Simmons led the charge defensively, picking off another two passes in the game to give him five total this season. He became the only player in the NFL to pick off at least four passes in each of the last four years and became the first Bronco since Champ Bailey in 2006 to post multiple multi-pick games in a single season.

CB Pat Surtain II also go in on the action, making another interception in his second-straight game while ILB Josey Jewell made 10 tackles (5 solo) to lead the team.

QB Brett Rypien stepped in for an injured QB Russell Wilson and was able to throw for 197 yards on 21-of-26 passing with one touchdown and one interception (95.0 rtg.). His 80.8 completion percentage is tied for the ninth-highest in a single game by a Broncos signal caller.

RB Latavius Murray also had a career day, finishing with 130 rushing yards and a rushing score on 24 carries (5.4 avg.). His performance helped him eclipse 6,000 career rushing yards, becoming the sixth active RB to do so, and became the only player in the NFL with at least 500 rushing yards in each of the last eight years.

Denver got off to a quick start as they were able to take the opening kick down the field to set up K Brandon McManus' 39th career 50+-yard field goal to take the 3-0 lead.

The offense would not be able to get anything going the rest of the half though as Arizona would take the opportunity to get three field goals of their own to take the 9-3 lead early in the third quarter.

Denver would answer right back though, as they would take the next drive 80 yards to retake the lead off of a RB Marlon Mack 3-yard touchdown run to make it 10-9.

Denver would not take the foot off the gas as Murray would find the end zone from 10 yards out early in the fourth quarter and an interception by Simmons would set up a 3-yard touchdown pass from Rypien to TE Eric Tomlinson.

The Cardinals would answer with a score of their own, but a failed two-point conversion would keep it 24-15.

The Cardinals would take over just under the two-minute mark, but an interception by Surtain would close the book on any come-back and give Denver the win.

OFFICIALS:

Referee — Jerome Boger (23); Umpire — Barry Anderson (20); Down Judge — Frank LeBlanc (44); Line Judge — Rusty Baynes (59); Field Judge — Mike Weatherford (116); Side Judge — Jonah Monroe (120); Back Judge — Steve Patrick (17); Replay — Saleem Choudhry

DENVER BRONCOS

OFFE	MCE		DEFEN	GE -	
WR	10	J. Jeudy	DT	97	Dj. Jones
LT	73	C. Fleming	DE	99	D. Williams
LG	66	D. Risner	SLB	53	J. Cooper
C	61	G. Glasgow	WLB	56	B. Browning
RG	77	Q. Meinerz	ILB	49	A. Singleton
RT	57	B. Turner	ILB	47	J. Jewell
TE	80	G. Dulcich	CB	21	K. Williams
WR	89	B. Johnson	LCB	2	P. Surtain
WR	86	F. Swain	RCB	27	D. Mathis
RB	28	L. Murray	SS	22	K. Jackson
QB	4	B. Rypien	FS	31	J.Simmons

BRONCOS SUBSTITUTIONS: OLB 5 R. Gregory, S 6 P.Locke, K 8 B.McManus, WR 12 M.Washington, WR 15 J.Virgil, P 17 C.Waitman, CB 20 D.Phillips, S 32 D.Turner-Yell, CB 34 E.Bassey, RB 36 D.Ozigbo, RB 37 M.Mack, ILB 40 J.Strnad, OLB 42 N.Bonitto, LS 46 J.Bobennoyer, LB 59 D.Allen, C 60 L.Wattenberg, OL 69 T.Compton, T 76 C.Anderson, TE 82 E.Saubert, FB/TE 83 A.Beck, TE 87 E.Tomilisson, DE 91 M.Henningsen, DL 92 J.Harris, DL 96 E.Uwazurike, DL 98 M.Purcell DID NOT PLAY: OB 11 J.Guarantano INACTIVE: OB 3 R.Wilson, WR 9 K.Hinton, CB 13 M.Ojemudia, WR 14 C.Sutton, T 75 Q.Balley, TE 85 A.Okwuegbunam, DL 95 E.Garcia.

ARIZONA CARDINALS

NEFE	NSF		DEFEN	ISF.	
		D. Hopkins	וע	90	L. Fotu
TE	85	T. McBride	DE	93	J. Ledbetter
LT	79	J. Jones	DE	99	J. Watt
LG	75	M. Garcia	LB	56	B. Neimann
C	53	B. Price	ILB	9	I.Simmons
RG	76	W. Hernandez	ILB	25	Z. Collins
RT	68	K. Beachum	OLB	44	M. Golden
WR	2	M. Brown	CB	39	J. Whittaker
WR	18	A. Green	CB	35	C. Matthew
QB	12	C. McCoy	S	34	J. Thompson
RB	6	J. Conner	S	3	B. Baker

CARDINALS SUBSTITUTIONS: K 5 M.Prater, P 14 A.Lee, QB 19 T.McSorley, RB 23 C.Clement, CB 27 N.Hairston, S 28 C.Washington, RB 30 K.Ingram, S 31 C.Banjo, QLB 41 M.Sanders, QLB 43 J.Luketa, QLB 45 D.Gardeck, LS 46 A.Brewer, ILB 47 E.Turner, ILB 51 T.Vallejo, QLB 52 V.Dimukeje, QL 54 L.Smith, ILB 57 K.Grugier-Hill, QL 64 S.Harlow, QL 72 C.Ford, WR 81 R.Anderson, WR 83 G.Dortch, TE 87 M.Williams, TE 89 S.Anderson, DT 96 M.Jones, QLB 97 C.Thomas, DT 98 T.Hill INACTIVE: CB 7 B.Murphy, QB 17 D.Blough, CB 20 M.Wilson, CB 33 A.Hamilton, QL 65 R.Coward, QL 66 W.Davis, DE 94 Z.Allen.

			1	2	3	4	OT	TOTAL	FIELD GO	ALS (made () & mi	ssed)
VISITOR Home	Arizona (Denver B		0 3	6 0	3 7	6 14	0 0	15 24	M. Prater B. McMai		(45) (50) (55) (52) 38WR	
Team	Qtr	Clock Time	PLAY DE	SCRIPTIO	N (Extra P	oint) (Driv	re Info)				SC(Visitor)RE Home
Broncos	1	10:27	B.McManu	s 52 yd. Fie	ld Goal (10-	-41, 4:33)					0	3
Cardinals	2	10:35	M.Prater 4	5 yd. Field (Goal (11-45	, 4:57)					3	3
Cardinals	2	0:00	M.Prater 5	0 yd. Field (Goal (4-19,	0:38)					6	3
Cardinals	3	8:55	M.Prater 5	5 yd. Field (Goal (11-38	6:05)					9	3
Broncos	3	5:58	M.Mack 3	yd. run (B.I	AcManus ki	ck) (7-80, 2	:57)				9	10
Broncos	4	11:00	L.Murray 1	0 yd. run (l	3.McManus	kick) (6-56	2:55)				9	17
Broncos	4	9:29						(2-5, 0:41)			9	24
Cardinals	4	6:01			ss failed) (, , , , ,			15	24

										~	Ca BRO	141									
								FIN	AL IN	DIVID	JAL STATISTIC	S									
			D	enve	r Bro	ncos								ı	Arizon	a Card	linal	s			
RUSHING			ATT		YDS		AVG		LG	TD	RUSHING			ATT	,	YDS	A	VG	LG	i	TD
L.Murray			24		130		5.4		35	1	J.Conner			16		63	3	3.9	14		1
M.Mack			5		37		7.4		17	0	T.McSorlev			- 1		8		3.0	8	3	0
D.Oziabo			2		2		1.0		4	0	C.McCov			2		2	1	0	1		0
A.Beck			1		1		1.0		1	0	K.Ingram			1		0	(0.0	0)	0
B.Rypien			2		-2		-1.0		-1	0											
TOTAL			34		168		4.9		35	2	TOTAL			20		73	3	3.7	14	ļ.	1
						TKD/										Т	KD/				
PASSING	AT	Т	CMP	YD	S	YD	TD	LG	IN	Rtg.	PASSING	А	TT	CMP	YD	S	YD	TD	LG	IN	Rtg.
B.Rypien	2	6	21	19	97	7/41	- 1	19	1	95.0	C.McCov		21	13	7	8 :	2/4	0	16	1	49.3
											T.McSorely		15	7	9	5	1/2	0	29	2	27.8
TOTAL	2	6	21	19	97	7/41	1	19	1	95.0	TOTAL		36	20	17		3/6	Ō	29	3	33.7
PASS RECEIVING			TAR	N	0	YDS		AVG	LG	TD	PASS RECEIVING			TAR		10	YDS		AVG	LG	TD
J.Jeudy			8		7	76		10.9	19	0	D.Hopkins			11		7	6.0		8.6	18	0
M.Mack			4		4	26		6.5	10	0	T.McBride			5		4	55		13.8	29	0
B.Johnson			4		3	30		10.0	12	ō	M.Brown			8		4	19		4.8	9	0
F.Tomlinson			3		3	28		9.3	18	1	J.Conner			5		3	28		9.3	16	0
L.Murray			1		1	12		12.0	12	0	M.Williams			2		2	11		5.5	6	0
G.Dulcich			2		1	11		11.0	11	0	R.Anderson			2		0			J.J	0	0
F.Swain			1		1	9		9.0	9	0	A.Green			2		0	_		_	0	0
E.Saubert			2		1	5		5.0	5	0	A.dieeli					U			_	U	U
A.Beck			1		0	_		5.0	0	0											
TOTAL			26		21	197		9.4	19	1	TOTAL			35		20	173		8.7	29	0
INTERCEPTIONS				NO 2	: I YI		AV		LG	TD	INTERCEPTIONS			30	NO	YDS	1/3	AVG	8.7	LG	TD
				NU 2											NU 1	1 1				1	0
J.Simmons						43	21.		23	0	B.Baker				1	- 1		1.0		- 1	U
P.Surtain				1		-3	-3.		-3	0											_
TOTAL				3		40	13.	_	23	0	TOTAL				1	1		1.0		1	0
PUNTING		NO	YD		AVG		NET	TB	IN20	LG	PUNTING		NO		YDS	AVG		NET	TB	IN20	LG
C.Waitman		5	22		44.8		42.6	0	3	56	A.Lee		6		299	49.8		46.0	0	2	
TOTAL		5	22	4	44.8		42.6	0	3	56	TOTAL		6		299	49.8	3	46.0	0	2	59
PUNT RETURNS				10	YDS		VG	FC	LG	TD	PUNT RETURNS				NO	YDS	1	AVG	FC	LG	
M.Washington				4	23		5.8	1	8	0	G.Dortch				2	11		5.5	1	8	0
[DOWNED]				4	0	(0.0	0	0	0	[DOWNED]				1	0		0.0	0	0	0
											[OUT OF BOUNDS]				1	0		0.0	0	0	0
TOTAL				4	23		5.8	1	8	0	TOTAL				2	11		5.5	1	8	0
KICKOFF RETURNS			N	10	YDS	A	VG	FC	LG	TD	KICKOFF RETURNS	S			NO	YDS	-	AVG	FC	LG	TD
M.Washington				1	19	15	9.0	0	19	0	G.Dortch				1	23	2	23.0	0	23	0
[TOUCHBACK]				3	0	(0.0	0	0	0	[TOUCHBACK]				4	0		0.0	0	0	0
TOTAL				1	19	19	9.0	0	19	0	TOTAL				1	23	2	23.0	0	23	0
Denver Broncos			Own				Opi	J.		Out	Arizona Cardinals			Own				Opp.			Out
FUMBLES Fur	n I	ost	Rec.	Yds	TD	FF			TD:	Bnds		um	Lost		Yds	TD	FF	Rec.	Yds	TD	
	2	1	1	0		0		0 (0	J.Watt	0	0	0	0	0	- 1	0	0	0	
	1	ò	i	0	0	0		0 (-	0	M.Sanders	0	0	0	0	0	0	1	0	0	-
	3	1	2	0	o	0		0 (0	TOTAL	0	Ö	0	0	0	1	1	0	Ö	
IVIAL	U		~	U	U	U				U	IUIAL	U	U	U	U	U			U	U	

	F	INAL TEA	NI S	STATISTICS		
	BRONCOS	CARDINALS	Т		BRONCOS	CARDINALS
TOTAL FIRST DOWNS	23	13	11	FGs - PATs Had Blocked	0-0	0-0
By Rushing	12	4		Net Punting Average	42.6	46.0
By Passing	10	8		TOTAL RETURN YARDAGE (Not Including Kickoffs)	63	12
By Penalty	1	1		No. and Yards Punt Returns	4-23	2-11
THIRD DOWN EFFICIENCY		2-12-16.7%		No. and Yards Kickoff Returns	1-19	1-23
FOURTH DOWN EFFICIENCY	0-0-0.0%	0-0-0.0%		No. and Yards Interception Returns	3-40	1-1
TOTAL NET YARDS	324	240		PENALTIES Number and Yards	4-31	7-46
Total Offensive Plays (inc. times thrown passing		59		FUMBLES Number and Lost	3-1	0-0
Average gain per offensive play	4.8	4.1		TOUCHDOWNS	3	1
NET YARDS RUSHING	168	73		Rushing	2	1
Total Rushing Plays	34	20		Passing	1	0
Average gain per rushing play	4.9	3.7		EXTRA POINTS Made-Attempts	3-3	0-1
Tackles for a loss-number and yards	3-7	0-0		Kicking Made-Attempts	3-3	0-0
NET YARDS PASSING	156	167		Passing Made-Attempts	0-0	0-1
Times thrown - yards lost attempting to pass	7-41	3-6		FIELD GOALS Made-Attempts	1-2	3-3
Gross yards passing	197	173			3-3-100.0%	1-1-100.0%
PASS ATTEMPTS-COMPLETIONS-HAD INTERCEP		36-20-3			3-3-100.0%	1-1-100.0%
Avg gain per pass play (inc.# thrown passing)	4.7	4.3		SAFETIES	_0	.0
KICKOFFS Number-In End Zone-Touchbacks	5-5-4	4-3-3		FINAL SCORE	24	15
PUNTS Number and Average Had Blocked	5-44.8 0	6-49.8 0		TIME OF POSSESSION	32:58	27:02

							(Press B	ox Totals)								
PLAYER	UT	Α	TT	S-YDS	- 1	PD	FF	FR	PLAYER	UT	Α	TT	S-YDS	- 1	PD	FF	FR
J.Jewell	5	5	10	0-0	0	0	0	0	E.Uwazurike	1	1	2	0-0	0	1	0	0
A.Singleton	5	3	8	0-0	0	0	0	0	J.Harris	1	1	2	0-0	0	0	0	0
P.Surtain	4	2	6	0-0	1	1	0	0	J.Cooper	0	2	2	0-0	0	0	0	0
K.Jackson	4	1	5	0-0	0	0	0	0	B.Browning	0	1	1	0.5-1	0	0	0	0
D.Williams	2	3	5	2.5-5	0	0	0	0	R.Gregory	0	1	1	0-0	0	0	0	0
J.Simmons	2	2	4	0-0	2	2	0	0	M.Henningsen	0	1	1	0-0	0	0	0	0
K.Williams	2	2	4	0-0	0	0	0	0	N.Bonitto	0	1	1	0-0	0	0	0	0
M.Purcell	1	2	3	0-0	0	0	0	0	Team Totals	29	31	60	3-6	3	6	0	0
D.Mathis	1	2	3	0-0	0	1	0	0									
Dj.Jones	1	1	2	0-0	0	1	0	0									



Rams 51, Broncos 14

Sunday, Dec. 25, 2022 • 1:30 p.m. PST • SoFi Stadium • Inglewood, Calif.

WEATHER: Sunny, 82°, Wind SW 5 mph • TIME: 2:58 • ATTENDANCE: 71,525

Denver fell on Christmas day to the Los Angeles Rams at Sofi Stadium by the score of 51-14.

The Broncos were not able to sustain much success on either side of the ball as the Rams were able to dictate much of the game to score the most points against Denver in 2022.

WR Jerry Jeudy had another outstanding performance, posting his fourth career 100-yard performance as he brought in six receptions for 117 yards (19.5 avg.).

WR Courtland Sutton also had a solid day on the outside, posting 64 yards on five receptions (12.8 avg.) while TE Greg Dulcich brought in the only touchdown for Denver to go along with 39 yards on four catches (9.8 avg.)

On the defensive side, ILB Alex Singleton had another stand-out performance, tallying his second 20+ tackle game of the season and of his career. He became the first NFL player since at least 1994 to post multiple games of 20+ tackles in a single season.

ILB Josey Jewell also posted double digit tackles for the seventh time of the season, tied for the ninth-most such games by an NFL player since at least 1994 in a player's first 11 games of a season.

The Rams got off to a quick start, going 38 yards in 11 plays to set up K Matt Gay for the 55-yard field goal and the 3-0 lead.

Denver gave the ball back after QB Russell Wilson was picked off by CB Cobie Durant, which helped set up a TE Tyler Higbee touchdown from QB Baker Mayfield to take the 10-0 lead.

After another interception, this time by LB Bobby Wagner, the Rams took a commanding 17-0 lead with a RB Cam Akers 2-yard touchdown score.

Denver was able to get on the board the next possession though, getting to the Rams' 36 yard line to set up a K Brandon McManus 54-yard field goal to make it 17-3.

The Rams would answer right back though, as Mayfield would find Higbee again, this time from seven yards out, to make the score 24-3 early in the second quarter

After a punt by Denver, Los Angeles would score again from Akers, as he would find the end zone from two yards out to make the score 31-3.

McManus would get another field goal right before half, making the score 31-6 going into the break.

Los Angeles would get that back out of the break, intercepting a pass and helping set up a Matt Gay 30-yard field goal.

TE Greg Dulcich would find the end zone for the Broncos late in the fourth quarter and RB Latavius Murray would get the two point conversion, but another Akers score and a pick-six by Durant would keep the Rams in front and give Denver its 11th loss this season.

OFFICIALS:

Referee — Ron Torbert (62); Umpire — Barry Anderson (20); Down Judge — Frank LeBlanc (44); Line Judge — Maia Chaka (100); Field Judge — Alonzo Ramsey III (80); Side Judge — Anthony Jeffries (36); Back Judge — Greg Yette (38); Replay — Denise Crudup

DENVER BRONCOS

OFFE	MOE		DEFEN	ICE	
ULLE	NOE		DELEI	IOE -	
WR	14	C. Sutton	DL	92	J. Harris
LT	73	C. Fleming	DT	97	Dj. Jones
LG	66	D. Risner	DE	99	D. Williams
C	61	G. Glasgow	SLB	53	J. Cooper
RG	77	Q. Meinerz	WLB	56	B. Browning
RT	57	B. Turner	ILB	49	A. Singleton
TE	80	G. Dulcich	ILB	47	J. Jewell
TE	87	E. Tomlinson	LCB	2	P. Surtain
WR	10	J. Jeudy	RCB	27	D. Mathis
RB	28	L. Murray	SS	22	K. Jackson
QB	3	R. Wilson	FS	31	J.Simmons

BRONCOS SUBSTITUTIONS: OB 4 B. Rypien, Olla 5 R. Gregory, S. 6 P. Locke, K. 8 B. McManus, WR 12 M. Washington, WR 15 J. Virgil. P. 17 C. Waitman, RB 19 C. Edmonds, CB 21 K. Williams, CB 26 L. Jackson, S. 32 D. Turner-Yell, CB 34 E. Bassey, RB 37 M. Mack, ILB 40 J. Strand, OLB 42 N. Bonitto, LS 45 J. Bobenmoyer, OLB 52 W. Ray, 67 C. DiLauro, T. 75 O. Bailey, TE 82 E. Saubert, FB/TE 83 A. Beck, WR 86 F. Swain, De 91 M. Henningsen, D. 19 6 E. Uwazurike, DL 98 M. Purcell DID NOT PLAY: C 60 L. Wattenberg INACTIVE: WR 9 K. Hinton, CB 11 J. Guarantano, De 13 M. Olgemulá, T. 76 C. Anderson, TE 85 A. Okwuegbunam, WR 89 B. Johnson, DL 95 E. Garcia.

LOS ANGELES RAMS

OFFE	NSF	:	DEFEN	ISF.	
		V. Jefferson			J. Williams
		B. Powell			G. Gaines
		T. Nsekhe			M. Hoecht
		M. Skura			E. Brown
C	65	C. Shelton	OLB	54	L. Floyd
RG	63	O. Aboushi	ILB	53	E. Jones
RT	79	R. Havenstein	ILB	45	B. Wagner
TE	89	T. Higbee	CB	2	T. Hill
WR	15	T. Atwell	RCB	5	J. Ramsey
QB	17	B. Mayfield	SS	24	T. Rapp
RB	3	C. Akers	FS	33	N. Scott

RAMS SUBSTITUTIONS: CB 6 D.Kendrick, K 8 M.Gay, P 11 R.Dixon, DB 14 D.Durant, DB 16 B.Perkins, CB 20 T.Carter, S 21 R.Yeast, DB 22 D.Long, RB 23 K.Williams, RB 30 R.Rivers, DB 31 R.Rochell, S 37 Q.Lake, OLB 40 B.Thomas, RB 41 M.Brown, LS 42 M.Orzech, OLB 44 D.Hardy, DT 52 L.Murchison, LB 5C.Rozeboom, OT 57 Z.Thomas, OT 61 A.Arcuri, DT 71 B.Evans, WB 81 A.Trammell, WR 82 L.McCutcheon, TE 88 B.Hopkins, DT 95 B.Brown, OLB 96 K.Thomas INACTIVE: DB 13 J.Wolford, WR 18 B.Skowronek, ILB 32 T.Howard, DB 38 S.Jolly, C 55 B.Allen, DT 91 81 M.Copeland, DL 99 A.Donald

			1	2	3	4	OT	TOTAL	FIELD GOALS	S (made () & mi	ssed)
VISITOR Home	Denver B Los Ange	roncos les Rams	3 17	3 14	0 3	8 17	0 0	14 51	B. McManus M. Gay	(54) (49) (55) (30)		
Team	Qtr	Clock Time	PLAY D	ESCRIPTION	l (Extra P	oint) (Driv	re Info)			V	SC(isitor	ORE Home
Rams	1	8:26	M.Gay 55	yd. Field Goa	ıl (11-38, 6	:34)					0	3
Rams	1	6:19	T.Higbee	9 yd. pass fro	m B.Mayfi	eld (M.Gay I	kick) (3-34,	1:16)			0	10
Rams	1	4:45	C.Akers 2	yd. run (M.G	ay kick) (2	-11, 0:27)					0	17
Broncos	1	0:39	B.McMar	ius 54 yd. Fiel	d Goal (8-3	39, 4:06)					3	17
Rams	2	9:42	T.Higbee	7 yd. pass fro	m B.Mayfi	eld (M.Gay I	kick) (11-7	5, 5:57)			3	24
Rams	2	1:06	C.Akers 2	yd. run (M.G	ay kick) (1	2-90, 6:06)					3	31
Broncos	2	0:00	B.McMar	ius 49 yd. Fiel	d Goal (7-4	14, 1:06)					6	31
Rams	3	3:49	M.Gay 30	yd. Field Goa	al (15-68, 9	:08)					6	34
Rams	4	12:31	C.Akers 4	yd. run (M.G	ay kick) (8	-60, 4:47)					6	41
Broncos	4	8:30	G.Dulcich	11 yd. pass	from R.Wils	son (L.Murr	ay run) (12	2-75, 4:01)			14	41
Rams	4	6:16	M.Gay 53	yd. Field Goa	al (4-6, 2:14	4)					14	44
Rams	4	4:08	D.Durant	85 yd. interce	eption retur	n (M.Gay ki	ck)				14	51

										~											
								FIN/	AL IN	DIVID	JAL STATISTI	CS									
			D	enve	r Bror	icos								L	os Ang	jeles l	Ram	18			
RUSHING			ATT		YDS		AVG		LG	TD	RUSHING			ATT	Υ	DS	A۱	/G	L	G	TD
L.Murray			8		34		4.3		10	0	C.Akers			23	1	18	5	5.1	2	1	3
C.Edmonds			6		31		5.2		25	0	M.Brown			2		19	9	9.5	- 1	7	0
M.Mack			4		22		5.5		7	0	K.Williams			6		18	3	3.0		7	0
R.Wilson			2		17		8.5		15	0	B.Powell			2		3	- 1	.5		3	0
											B.Mayfield			2		2	- 1	.0		2	0
											B.Perkins			1		-2	-2	2.0	-	2	0
TOTAL			20		104		5.2		25	0	TOTAL			36	1	58	4	.4	2	1	3
						TKD/										TI	(D/				
PASSING	Α	TT	CMP	YD	S	YD	TD	LG	IN	Rtg.	PASSING		ATT	CMP	YDS	١	ď	TD	LG	IN	Rtg.
R.Wilson		27	15	21	4 6	/40	1	36	3	54.2	B.Mayfield		28	24	230	0	/0	2	22	0	124.7
B.Rypien		8	4	4	15	0/0	0	19	1	27.6											
TOTAL		35	19	25	i9 6	/40	1	36	4	48.1	TOTAL		28	24	230	0	/0	2	22	0	124.7
PASS RECEIVING			TAR	N	0 1	/DS	А	VG	LG	TD	PASS RECEIVING	3		TAR	N	0	YDS		AVG	LG	TD
J.Jeudy			10		6	117	1	9.5	36	0	T.Higbee			- 11		9	94		10.4	21	2
C.Sutton			7		5	64	1	2.8	20	0	B.Hopkins			3		3	57		19.0	22	0
G.Dulcich			8		4	39		9.8	11	1	V.Jefferson			5		3	19		6.3	11	0
C.Edmonds			2		2	22	1	1.0	19	0	B.Powell			3		3	12		4.0	8	0
F.Swain			2		1	11	1	1.0	11	0	C.Akers			2		2	29		14.5	17	0
L.Murray			3		1	6		6.0	6	0	T.Atwell			2		2	14		7.0	7	0
J.Virgil			1		0	0		0.0	0	0	K.Williams			1		1	3		3.0	3	0
M.Mack			1		0	0		0.0	0	0	M.Brown			1		1	2		2.0	2	0
TOTAL			34	1	9	259	13	3.6	36	1	TOTAL			28	2	4	230		9.6	22	2
INTERCEPTIONS				NO	YD	S	AVG		LG	TD	INTERCEPTIONS				NO	YDS		AVG		LG	TD
											D.Durant				2	100		50.0		85	1
											B.Wagner				1	13		13.0		13	0
											J.Ramsey				1	0		0.0		0	0
TOTAL				0		0	0.0		0	0	TOTAL				4	113		28.3		85	0
PUNTING		NO	YI		AVG		NET	TB	IN20	LG	PUNTING		NO		YDS	AVG		NET	TB	IN20	LG
C.Waitman TOTAL		2 2		00 00	50.0 50.0		44.0 14.0	0	1	56 56	TOTAL		0		0	0.0		0.0	0	0	0
		-															-				
PUNT RETURNS				NO	YDS	A	VG	FC	LG	TD	PUNT RETURNS B.Powell				NO 1	YDS 12		AVG 12.0	FC 1	LG 12	
TOTAL				0	0	(0.0	0	0	0	TOTAL				1	12		2.0	1	12	
KICKOFF RETURNS			_	NO	YDS		VG	FC	LG	TD	KICKOFF RETUR	ме			NO	YDS		AVG	FC	LG	
M.Washington				1	29		9.0	0	29	0	T.Higbee	No			1	7		7.0	0	7	
[TOUCHBACK]				9	0		0.0	0	29	0	[TOUCHBACK]				2	0		0.0	0	,	
TOTAL				1	29	29		0	29	0	TOTAL				1	7		7.0	0	7	
				-										_	-						
Denver Broncos			0wn				Opp.			Out	Los Angeles Rar			0wn				Opp.			Out
FUMBLES Fui	m I	Lost	Rec.	Yds	TD	FF	Rec.	Yds	TD	Bnds	FUMBLES	Fum		Rec.	Yds	TD	FF	Rec.	Yds		Bnds
	_						_	_			B.Mayfield	1	0	1	-13	0	0	0	0		
TOTAL	0	0	0	0	0	0	0	0	0	0	TOTAL	1	0	1	-13	0	0	0	0	0	0

	F	INAL TEAN	STATISTICS		
	BRONCOS	RAMS		BRONCOS	RAMS
TOTAL FIRST DOWNS	18	26	FGs - PATs Had Blocked	0-0	0-0
By Rushing	7	11	Net Punting Average	44.0	0.0
By Passing	11	14	TOTAL RETURN YARDAGE (Not Including Kickoffs)		125
By Penalty	0	1	No. and Yards Punt Returns	0-0	1-12
	3-10-30.0%		No. and Yards Kickoff Returns	1-29	1-7
FOURTH DOWN EFFICIENCY	1-3-33.3%		No. and Yards Interception Returns	0-0	4-113
TOTAL NET YARDS	323	388	PENALTIES Number and Yards	6-55	3-6
Total Offensive Plays (inc. times thrown passing)	61	64	FUMBLES Number and Lost	0-0	1-0
Average gain per offensive play	5.3	6.1	TOUCHDOWNS	1	6
NET YARDS RUSHING	104	158	Rushing	0	3
Total Rushing Plays	20	36	Passing	1	2
Average gain per rushing play	5.2	4.4	Interceptions	. 0	. 1
Tackles for a loss-number and yards	2-4	1-2	EXTRA POINTS Made-Attempts	1-1	6-6
NET YARDS PASSING	219	230	Kicking Made-Attempts	0-0	6-6
Times thrown - yards lost attempting to pass	6-40	0-0	Rushing Made-Attempts	1-1	0-0
Gross yards passing	259	230	FIELD GOALS Made-Attempts	2-2	3-3
PASS ATTEMPTS-COMPLETIONS-HAD INTERCEPT		28-24-0		-1-100.0%	5-6-83.3%
Avg gain per pass play (inc.# thrown passing) KICKOFFS Number-In End Zone-Touchbacks	5.3 3-2-2	8.2	GOAL TO GO EFFICIENCY	0-0-0.0%	4-4-100.0%
		10-9-9	SAFETIES FINAL SCORE	14	51
PUNTS Number and Average Had Blocked	2-50.0	0-0.0 0	FINAL SCORE TIME OF POSSESSION	23:25	36:36
ridu biockeu	U	U	TIME OF FUSSESSION	23.23	30.30

	(Press Box Totals)																
	(Fress Dux Tutals)																
PLAYER	UT	Α	TT	S-YDS	- 1	PD	FF	FR	PLAYER	UT	Α	TT	S-YDS	- 1	PD	FF	FR
A.Singleton	13	7	20	0-0	0	0	0	0	P.Surtain	2	0	2	0-0	0	0	0	0
J.Jewell	5	5	10	0-0	0	0	0	0	R.Gregory	1	1	2	0-0	0	0	0	0
J.Simmons	6	3	9	0-0	0	0	0	0	W.Ray	1	0	1	0-0	0	0	0	0
J.Cooper	3	4	7	0-0	0	0	0	0	B.Browning	1	0	1	0-0	0	0	0	0
K.Williams	3	2	5	0-0	0	0	0	0	M.Purcell	1	0	1	0-0	0	0	0	0
D.Mathis	3	2	5	0-0	0	0	0	0	N.Bonitto	0	1	1	0-0	0	0	0	0
J.Harris	2	2	4	0-0	0	0	0	0	P.Locke	0	1	1	0-0	0	0	0	0
D.Williams	3	0	3	0-0	0	0	0	0	Team Totals	47	30	77	0-0	0	0	0	0
K.Jackson	1	2	3	0-0	0	0	0	0									
E.Uwazurike	2	0	2	0-0	0	0	0	0									



Chiefs 27, Broncos 24

Sunday, Jan. 1, 2022 • 12:00 p.m. CST • GEHA Field at Arrowhead Stadium • Kansas City, Mo.

WEATHER: Partly Cloudy, 39°, Wind W 6 mph • TIME: 3:04 • ATTENDANCE: 73,571

The Broncos went into GEHA Field at Arrowhead Stadium in Kansas City and almost knocked off the Chiefs on New Years Day, eventually falling 27-24.

QB Russell Wilson made history in the game, surpassing former NFL QB Randall Cunningham for the third-most rushing yards by an NFL quarterback (4,948) in league history. Wilson finished the game with four carries for 27 yards (6.8 avg.) and his third-career multi rushing score game with two.

In the air, Wilson finished with 222 yards and one touchdown on 27-of-38 passing for an 81.2 passer rating.

TE Albert Okwuegbunam recorded his first touchdown on the season, pulling in a 25-yard pass from Wilson in the third quarter to go along with three catches for a team-high 45 yards (15.0 avg.).

Defensively, ILB Alex Singleton, ILB Josey Jewell and S Kareem Jackson led the charge with seven tackles each to lead the team in the category

CB Lamar Jackson also totaled a career high two passes defensed to go along with three solo tackles. S Justin Simmons kept his hot season going, picking off Chiefs QB Patrick Mahomes in the second quarter for a career-high sixth interception this season.

After forcing a Denver three-and-out on their first possession, the Chiefs took the ball down the field for the early score when Chiefs RB Isiah Pacheco took it in from five yards out. A bad snap though would prevent the point after, keeping the score at 6-0.

The Broncos would get on the board early in the second quarter though as a 14-play drive would set up a K Brandon McManus 49-yard field goal attempt to cut the Kanas City lead in half.

After a Simmons pick of Mahomes in the end zone, Denver caught a break as Singleton forced a fumble on Chiefs WR Kadarius Toney and was recoverd by TE Eric Saubert. Wilson would take advantage of the situation and run the ball in from 16-yards out, breaking Cunningham's rushing mark in the process.

The Chiefs would answer right back though as Mahomes found Chiefs RB Jerick McKinnon for the six-yard receiving score to retake the six point lead. Kansas City would try to expand that lead going into half, but DL Eyioma Uwazurike blocked a Chiefs K Harrison Butker kick at the end of the half.

Okwuegbunam would get the lead back for the Broncos midway through the third quarter, catching the 25-yard pass from Wilson to take the 17-13 lead, but Kansas City got the lead back on the first play of the fourth quarter on a pass to Chiefs TE Blake Bell.

A Wilson interception set up a Chiefs field goal, but would get it back with a four-yard run for another score, making it 27-24.

It back with a four-yard run for another score, making it 27-24.

The Broncos made a comeback attempt, but the fourth-down pass would be incomplete, giving Kansas City the win.

OFFICIALS:

Referee — Tra Blake (33); Umpire — Tony Michalek (115); Down Judge — Patrick Turner (13); Line Judge — Mark Stewart (75); Field Judge — Tom Hill (97); Side Judge — Don Willard (58); Back Judge — Todd Prukop (30); Replay — Andrew Lambert

DENVER BRONCOS

OFFE	MCE		DEFEN	ICE .	
UIIL	NOL				
WR	14	C. Sutton	DE	98	M. Purcell
LT	73	C. Fleming	DL	92	J. Harris
LG	66	D. Risner	DE	99	D. Williams
C	61	G. Glasgow	SLB	53	J. Cooper
RG	77	Q. Meinerz	WLB	42	N. Bonitto
RT	57	B. Turner	ILB	47	J. Jewell
TE	85	A. Okwuegbunam	CB	21	K. Williams
WR	10	J. Jeudy	LCB	2	P. Surtain
RB	19	C. Edmonds	RCB	27	D. Mathis
RB	28	L. Murray	SS	22	K. Jackson
QB	3	R. Wilson	FS	31	J.Simmons

BRONCOS SUBSTITUTIONS: S 6 P.Locke, K 8 B.McManus, WR 9 K.Hinton, WR 15 J.Virgil, P 17 C.Waitman, CB 25 L.Jackson, S 32 D.Turner-Yell, CB 34 E.Bassey, RB 37 M.Mack, ILB 40 J.Strnadt, LB 48 R.Willborn, LS 46 J.Bobenmoyer, ILB 49 A.Singleton, OLB 52 W.Ray, T 67 C.DiLauro, T 75 O.Bailey, TE 82 E.Saubert, FB/TE 83 A.Beck, TE 87 E.Tomlinson, WR 89 B.Johnson, OLB 90 J.Kongbo, DE 91 M.Henningsen, DI 95 E. Garcia, D. 196 E. Uwazurike DID NOT PLAY: OB 4 B.Rypien, C 60 L.Wattenberg INACTIVE: OB 11 J.Guarantano, WR 12 M.Washington, RB 36 T.Badie, OLB 56 B.Browning, T 76 C.Anderson, WR 86 F.Swain, DT 97 O.Jones.

KANSAS CITY CHIEFS

OFFE	NSF	n	EFEN	ISF.	
		J. Smith-Schuster			G Karlaftis
		T. Kelce			D. Nnadi
LT	57	O. Brown	DT	95	C. Jones
LG	62	J. Thuney	DE	55	F. Clark
		C. Humphrey	LB	32	N. Bolton
RG	65	T. Smith	LB	50	W. Gay
RT	77	A. Wylie	CB	35	Ja. Watson
WR	11	M. Valdes-Scantling	CB	38	L. Sneed
WR	19	K. Toney	CB	21	T. McDuffie
QB	15	P. Mahomes	S	22	J. Thornhill
RB	10	I. Pacheco	S	20	J. Reid

CHIEFS SUBSTITUTIONS: RB 1 J.McKinnon, RB 2 R.Jones, P 5 T.Townsend, S 6 B.Cook, K 7 H.Butker, DE 8 C.Dunlap, S 13 N.Johnson, DB 23 J.Williams, WR 24 S.Moore, DB 26 D.Bush, CB 29 C.Lammons, LS 41 J.Winchester, LB 43 J.Cochrane, FB 45 M.Burton, LB 47 D.Harris, DE 51 M.Danna, LB 54 L.Chenal, DT 66 B.Williams, OL 67 L.Niang, T 70 P.Wanogho, G 73 N.Allegretti, TE 81 B.Bell, TE 83 N.Gray, WR 84 Ju.Watson, DT 99 K.Saunders DID NOT PLAY: QB 4 C.Henne INACTIVE: QB 12 S.Buechele, DE 59 J.Kaindoh, T 74 G.Christian, T 75 L.Kinnard, DE 94 M.Herring.

			1	2	3	4	OT	TOTAL		FIELD GOALS	(made	() & mi	ssed)
VISITOR	Denver B	roncos	0	10	7	7	0	24		B. McManus	(49)		
HOME	Kansas C	ity Chiefs	6	7	0	14	0	27		H. Butker	51B		
Team	Qtr	Clock Time	PLAY DE	SCRIPTIO	N (Extra P	oint) (Driv	re Info)					SCO Visitor	ORE Home
Chiefs	1	7:35	I.Pacheco	5 yd. run (r	un failed) (1	0-65, 5:42)						0	6
Broncos	2	10:46	B.McManu	us 49 yd. Fie	ld Goal (14	-49, 6:46)						3	6
Broncos	2	4:40	R.Wilson	16 yd. run (l	B.McManus	kick) (1-16,	, 0:05)					10	6
Chiefs	2	1:02	J.McKinno	on 6 yd. pas	s from P.Ma	ahomes (H.E	Butker kick)	(7-75, 3:38)				10	13
Broncos	3	6:35	A.Okwueg	bunam 25 y	d. pass fror	n R.Wilson	(B.McManu	s kick) (6-63,	3:48)			17	13
Chiefs	4	14:50	B.Bell 17	vd. pass from	n P.Mahom	es (H.Butke	r kick) (6-6	5, 3:06)				17	20
Chiefs	4	12:36	J.McKinno	on 3 yd. pas	s from P.Ma	ahomes (H.E	Butker kick)	(4-17, 1:55)				17	27
Broncos	4	6:14	R.Wilson	4 yd. run (B.	McManus k	rick) (12-75,	, 6:22)					24	27

								FIN	AL IN	DIVID	JAL STATISTIC	S									
			D	enve	er Bro	ncos								K	ansas	City C	hie	is			
RUSHING			ATT		YDS		AVG		LG	TD	RUSHING			ATT	١	DS	A۱	/G	LG	ì	TD
L.Murray			12		56		4.7		19	0	I.Pacheco			9		31		.4	6		1
C.Edmonds			7		34		4.9		10	0	P.Mahomes			4		8	2	.0	4	1	0
R.Wilson			4		27		6.8		16	2	J.McKinnon			2		4	2	.0	4	1	0
K.Hinton			1		0		0.0		0	0	R.Jones			1		3	3	1.0	3	3	0
TOTAL			24		117		4.9		19	2	TOTAL			16		46	2	.9	6	ì	1
						TKD/										T)	(D/				
PASSING		ATT	CMP	YD	S	YD	TD	LG	IN	Rtg.	PASSING	ı	ITΤ	CMP	YDS		D D	TD	LG	IN	Rtg.
R.Wilson		38	26	22	22	4/32	1	27	1	81.2	P.Mahomes		42	29	328	. 0	/0	3	38	1	106.1
TOTAL		38	26	22	22	4/32	1	27	1	81.2	TOTAL		42	29	328	0	/0	3	38	1	106.1
PASS RECEIVIN	G		TAR	N	10	YDS		AVG	LG	TD	PASS RECEIVING			TAR	N	0	YDS		AVG	LG	TD
J.Jeudy			8		7	38		5.4	11	0	T.Kelce			10		7	43		6.1	12	0
C.Sutton			6		4	44		11.0	18	0	J.McKinnon			6		5	52		10.4	28	2
L.Murrav			6		4	16		4.0	8	0	K.Tonev			4		4	71		17.8	38	0
A.Okwuegbunam	1		6		3	45		15.0	25	1	S.Moore			4		3	33		11.0	18	0
C.Edmonds			3		3	39		13.0	27	0	M.Valdes-Scantling	1		7		2	28		14.0	22	0
E.Saubert			3		3	30		10.0	24	0	J.Smith-Schuster	•		3		2	21		10.5	11	0
A.Beck			2		2	10		5.0	6	0	I.Pacheco			2		2	18		9.0	9	0
K.Hinton			2		0	0		0.0	0	0	Ju.Watson			2		1	27		27.0	27	0
											B.Bell			1		1	17		17.0	17	1
											N.Gray			1		1	12		12.0	12	0
											P.Mahomes			1		1	6		6.0	6	0
TOTAL			36	2	26	222		8.5	27	1	TOTAL			41	2	9	328		11.3	38	3
INTERCEPTIONS	3			NO	YE	os	AV	G	LG	TD	INTERCEPTIONS				NO	YDS		AVG		LG	TD
J.Simmons				1		0	0.	0	0	0	L.Sneed				1	25		25.0		25	0
TOTAL				1		0	0.	0	0	0	TOTAL				1	25		25.0		25	0
PUNTING		NO	YE	S	AVG		NET	TB	IN20	LG	PUNTING		NO		YDS	AVG		NET	TB	IN20	LG
C.Waitman		5	25	57	51.4	4	14.6	1	2	57	T.Townsend		5		263	52.6		45.2	0	1	60
TOTAL		5	25	57	51.4	4	14.6	1	2	57	TOTAL		5		263	52.6		45.2	0	1	60
PUNT RETURNS			1	10	YDS	A۱	/G	FC	LG	TD	PUNT RETURNS				NO	YDS	F	VG	FC	LG	TD
K.Hinton				3	37	12	2.3	2	17	0	K.Toney				2	14		7.0	2	7	0
											[TOUCHBACK]				1	0		0.0	0	0	0
TOTAL				3	37	12	.3	2	17	0	TOTAL				2	14		7.0	2	7	0
KICKOFF RETUR	RNS		1	10	YDS	A۱	/G	FC	LG	TD	KICKOFF RETURNS	S			NO	YDS	F	VG	FC	LG	TD
M.Mack				1	20	20	0.0	0	20	0	[TOUCHBACK]				5	0		0.0	0	0	0
[TOUCHBACK]				4	0	(0.0	0	0	0											
TOTAL				1	20	20	.0	0	20	0	TOTAL				0	0		0.0	0	0	0
Denver Broncos			Own				Opp).		Out	Kansas City Chiefs			Own				Орр.			Out
		Lost	Rec.	Yds	TD	FF	Rec		TD.	Bnds		Fum	Lost		Yds	TD	FF	Rec.	Yds	TD	Bnds
R.Wilson	1	1	0	0	0	0				0	K.Toney	1	1	0	0	0	0	0	0	0	0
A.Singleton	0	0	0	0	0	1) (-	0	T.McDuffie	0	0	0	0	0	1	0	0	0	0
E.Saubert	0	0	0	0	0	0				0	G.Karlaftis	0	0	0	0	0	0	1	0		0
TOTAL	1	1	Ö	Ö	o	1		1 (Ö	TOTAL	1	1	0	Ö	o	1	1	Ö	Ö	Ö
			-	,	-					•		•		,		•					

		INIAI TEAN	// STATISTICS		
		INAL IEAD	II STATISTICS		
	BRONCOS	CHIEFS		BRONCOS	CHIEFS
TOTAL FIRST DOWNS	21	22	FGs - PATs Had Blocked	0-0	1-0
By Rushing	6	3	Net Punting Average	44.6	45.2
By Passing	12	18	TOTAL RETURN YARDAGE (Not Including Kickoffs)	37	39
By Penalty	3	1	No. and Yards Punt Returns	3-37	2-14
THIRD DOWN EFFICIENCY	3-12-25.0%	2-9-22.2%	No. and Yards Kickoff Returns	1-20	0-0
FOURTH DOWN EFFICIENCY	1-2-50.0%	1-1-100.0%	No. and Yards Interception Returns	1-0	1-25
TOTAL NET YARDS	307	374	PENALTIES Number and Yards	3-23	5-31
Total Offensive Plays (inc. times thrown passing		58	FUMBLES Number and Lost	1-1	1-1
Average gain per offensive play	4.7	6.4	TOUCHDOWNS	3	4
NET YARDS RUSHING	117	46	Rushing	2	1
Total Rushing Plays	24	16	Passing	1	3
Average gain per rushing play	4.9	2.9	EXTRA POINTS Made-Attempts	3-3	3-4
Tackles for a loss-number and yards	1-1	0-0	Kicking Made-Attempts	3-3	3-3
NET YARDS PASSING	190	328	Rushing Made-Attempts	0-0	0-1
Times thrown - yards lost attempting to pass	4-32	0-0	FIELD GOALS Made-Attempts	1-1	0-1
Gross yards passing	222	328		-2-100.0%	4-5-80.0%
PASS ATTEMPTS-COMPLETIONS-HAD INTERCEPT		442-29-1		-1-100.0%	3-4-75.0%
Avg gain per pass play (inc.# thrown passing)	4.5	7.8	SAFETIES	.0	_0
KICKOFFS Number-In End Zone-Touchbacks	5-5-5	5-5-4	FINAL SCORE	24	27
PUNTS Number and Average	5-51.4	5-52.6	TIME OF POSSESSION	33:06	26:54
Had Blocked	0	0			

	BRONCOS DEFENSIVE STATISTICS																
	(Press Box Totals)																
PLAYER	UT	Α	TT	S-YDS	- 1	PD	FF	FR	PLAYER	UT	Α	TT	S-YDS	- 1	PD	FF	FR
K.Jackson	6	1	7	0-0	0	0	0	0	J.Simmons	1	0	1	0-0	1	1	0	0
J.Jewell	4	3	7	0-0	0	1	0	0	W.Ray	0	1	1	0-0	0	0	0	0
A.Singleton	4	3	7	0-0	0	0	0	0	K.Williams	0	0	0	0-0	0	1	0	0
J.Harris	4	1	5	0-0	0	0	0	0	Team Totals	31	15	46	0-0	1	5	0	0
D.Mathis	3	1	4	0-0	0	0	0	0									
J.Cooper	2	2	4	0-0	0	0	0	0									
L.Jackson	3	0	3	0-0	0	2	0	0									
D.Williams	2	1	3	0-0	0	0	0	0									
M.Purcell	1	1	2	0-0	0	0	0	0									
P.Surtain	1	1	2	0-0	0	0	0	0									

National Football League Game Summary

NFL Copyright © 2022 by The National Football League. All rights reserved. This summary and play-by-play is for the express purpose of assisting media in their coverage of the game; any other use of this material is prohibited without the written permission of the National Football League.

Date: Sunday, 1/1/2023 Denver Broncos at Kansas City Chiefs Start Time: 12:02 PM CST

at GEHA Field at Arrowhead Stadium, Kansas City, MO

— Game Day Weather —————

Temp: 53° F (11.7° C) Humidity: 71%, Wind: E 8 mph

Played Open Stadium on Turf: Natural Grass

Officials -

Referee: Blake, Tra (3) Umpire: Michalek, Tony (115) Down Judge: Turner, Patrick (13) Line Judge: Stewart, Mark (75) Field Judge: Hill, Tom (97) Side Judge: Willard, Don (58)

Back Judge: Prukop, Todd (30) Replay Official: Lambert, Andrew (0)

- Lineups -

	Denve	r Broncos				Kansas Ci	ty Chiefs	
	Offense		Defense			Offense		Defense
WR	14 C.Sutton	DE	98 M.Purcell	WR	9	J.Smith-Schuster	DE	56 G.Karlaftis
LT	73 C.Fleming	DL	92 J.Harris	TE	87	T.Kelce	DT	91 D.Nnadi
LG	66 D.Risner	DE	99 D.Williams	LT	57	O.Brown	DT	95 C.Jones
С	61 G.Glasgow	SLB	53 J.Cooper	LG	62	J.Thuney	DE	55 F.Clark
RG	77 Q.Meinerz	WLB	42 N.Bonitto	C	52	C.Humphrey	LB	32 N.Bolton
RT	57 B.Turner	ILB	47 J.Jewell	RG	65	T.Smith	LB	50 W.Gay
TE	85 A.Okwuegbunam	СВ	21 K.Williams	RT	77	A.Wylie	СВ	35 Ja.Watson
WR	10 J.Jeudy	LCB	2 P.Surtain	WR	11	M.Valdes-Scantling	СВ	38 L.Sneed
QB	3 R.Wilson	RCB	27 D.Mathis	WR	19	K.Toney	СВ	21 T.McDuffie
RB	28 L.Murray	SS	22 K.Jackson	QB	15	P.Mahomes	S	22 J.Thornhill
RB	19 C.Edmonds	FS	31 J.Simmons	RB	10	I.Pacheco	S	20 J.Reid

Substitutions — Substitutions – Substitutions

S 6 P.Locke, K 8 B.McManus, WR 9 K.Hinton, WR 15 J.Virgil, P 17 C.Waitman, CB 25 L.Jackson, S 32 D.Turner-Yell, CB 34 E.Bassey, RB 37 M.Mack, ILB 40 J.Strnad, LB 43 R.Wilborn, LS 46 J.Bobenmoyer, ILB 49 A.Singleton, OLB 52 W.Ray, T 67 C.DiLauro, T 75 Q.Bailey, TE 82 E.Saubert, FB/TE 83 A.Beck, TE 87 E.Tomlinson, WR 89 B.Johnson, OLB 90 J.Kongbo, DE 91 M.Henningsen, DL 95 E.Garcia, DL 96 E.Uwazurike

RB 1 J.McKinnon, RB 2 R.Jones, P 5 T.Townsend, S 6 B.Cook, K 7 H.Butker, DE 8 C.Dunlap, S 13 N.Johnson, DB 23 J.Williams, WR 24 S.Moore, DB 26 D.Bush, CB 29 C.Lammons, LS 41 J.Winchester, LB 43 J.Cochrane, FB 45 M.Burton, LB 47 D.Harris, DE 51 M.Danna, LB 54 L.Chenal, DT 66 B.Williams, OL 67 L.Niang, T 70 P.Wanogho, G 73 N.Allegretti, TE 81 B.Bell, TE 83 N.Gray, WR 84 Ju.Watson, DT 99 K.Saunders

_____ Did Not Play _____ Did Not Play _____

QB 4 B.Rypien, C 60 L.Wattenberg QB 4 C.Henne

Not Active Not Active

QB 11 J.Guarantano, WR 12 M.Washington, RB 36 T.Badie, OLB 56 B.Browning, T 76 C.Anderson, WR 86 F.Swain, DT 97 Dj.Jones

QB 12 S.Buechele, DE 59 J.Kaindoh, T 74 G.Christian, T 75 D.Kinnard, DE 94 M.Herring

_ Field	Goals	(made	()	&	missed) _

B.McManus	(49)	H.Butker			51B		
		1	2	3	4	ОТ	Total
VISITOR:	Denver Broncos	0	10	7	7	0	24
HOME:	Kansas City Chiefs	6	7	0	14	0	27

Scoring Plays -

Team	Qtr	Time	Play Description (Extra Point) (Drive Info)	Visitor	Home
Chiefs	1	7:35	I.Pacheco 5 yd. run (run failed) (10-65, 5:42)	0	6
Broncos	2	10:46	B.McManus 49 yd. Field Goal (14-49, 6:46)	3	6
Broncos	2	4:40	R.Wilson 16 yd. run (B.McManus kick) (1-16, 0:05)	10	6
Chiefs	2	1:02	J.McKinnon 6 yd. pass from P.Mahomes (H.Butker kick) (7-75, 3:38)	10	13
Broncos	3	6:35	A.Okwuegbunam 25 yd. pass from R.Wilson (B.McManus kick) (6-63, 3:48)	17	13
Chiefs	4	14:50	B.Bell 17 yd. pass from P.Mahomes (H.Butker kick) (6-65, 3:06)	17	20
Chiefs	4	12:36	J.McKinnon 3 yd. pass from P.Mahomes (H.Butker kick) (4-17, 1:55)	17	27
Broncos	4	6:14	R.Wilson 4 yd. run (B.McManus kick) (12-75, 6:22)	24	27
5	70 -71			- -	2.04

Paid Attendance: 73,571 Time: 3:04

Denver Broncos vs Kansas City Chiefs 1/1/2023 at GEHA Field at Arrowhead Stadium

Final Individual Statistics

RUSHING L.Murray C.Edmonds R.Wilson K.Hinton Total PASSING R.Wilson Total PASS RECEIVING J.Jeudy C.Sutton L.Murray A.Okwuegbunam C.Edmonds E.Saubert	ATT 38 38	CMP 26 26 TAR	12 7 4 1 24 YDS 222 222	56 34 27 0 117 SK/YD 4/32		19 10 16 0 19	0 0 2 0 2	I.Pach P.Mahe J.McKi R.Jone Total	eco omes nnon				9 4 2	31 8 4	3.4 2.0 2.0	LG 6 4 4	1
C.Edmonds R.Wilson K.Hinton Total PASSING R.Wilson Total PASS RECEIVING J.Jeudy C.Sutton L.Murray A.Okwuegbunam C.Edmonds	38	26 26 TAR	7 4 1 24 YDS 222	34 27 0 117 SK/YD 4/32	4.9 6.8 0.0 4.9	10 16 0 19	0 2 0	P.Mah J.McKi R.Jone	omes				4	8	2.0	4	
R.Wilson K.Hinton Total PASSING R.Wilson Total PASS RECEIVING J.Jeudy C.Sutton L.Murray A.Okwuegbunam C.Edmonds	38	26 26 TAR	4 1 24 YDS 222	27 0 117 SK/YD 4/32	6.8 0.0 4.9	16 0 19	2 0	J.McKi R.Jone	nnon								0
K.Hinton Total PASSING R.Wilson Total PASS RECEIVING J.Jeudy C.Sutton L.Murray A.Okwuegbunam C.Edmonds	38	26 26 TAR	1 24 YDS 222	0 117 SK/YD 4/32	0.0 4.9 TD L G	0 19	0	R.Jone					2	4	2.0	4	
Total PASSING R.Wilson Total PASS RECEIVING J.Jeudy C.Sutton L.Murray A.Okwuegbunam C.Edmonds	38	26 26 TAR	24 YDS 222	117 SK/YD 4/32	4.9 TD L G	19			es				_				
PASSING R.Wilson Total PASS RECEIVING J.Jeudy C.Sutton L.Murray A.Okwuegbunam C.Edmonds	38	26 26 TAR	YDS 222	SK/YD 4/32	TD LO		2	Total					1	3	3.0	3	
R.Wilson Total PASS RECEIVING J.Jeudy C.Sutton L.Murray A.Okwuegbunam C.Edmonds	38	26 26 TAR	222	4/32		IN							16	46	2.9	6	1
Total PASS RECEIVING J.Jeudy C.Sutton L.Murray A.Okwuegbunam C.Edmonds		26 TAR					RT	PASS	ING		ATT	СМР	YDS	SK/YD	TD L	G IN	RT
PASS RECEIVING J.Jeudy C.Sutton L.Murray A.Okwuegbunam C.Edmonds	38	TAR	222	4/22	1 27	7 1	81.2	P.Mah	omes		42	29	328	0/0	3 3	88 1	106.1
J.Jeudy C.Sutton L.Murray A.Okwuegbunam C.Edmonds				4/32	1 27	7 1	81.2	Total			42	29	328	0/0	3 3	88 1	106.1
C.Sutton L.Murray A.Okwuegbunam C.Edmonds		0	REC	YDS	AVG	LG	TD	PASS	RECE	IVING		TAR	REC	YDS	AVG	LG	TD
L.Murray A.Okwuegbunam C.Edmonds		8	7	38	5.4	11	0	T.Kelc	e			10	7	43	6.1	12	0
A.Okwuegbunam C.Edmonds		6	4	44	11.0	18	0	J.McKi	nnon			6	5	52	10.4	28	2
C.Edmonds		6	4	16	4.0	8	0	K.Tone	ey			4	4	71	17.8	38	0
		6	3	45	15.0	25	1	S.Moo	re			4	3	33	11.0	18	0
E.Saubert		3	3	39	13.0	27	0	M.Valo	des-Sc	antling		7	2	28	14.0	22	0
		3	3	30	10.0	24	0	J.Smit	h-Schu	ıster		3	2	21	10.5	11	0
A.Beck		2	2	10	5.0	6	0	I.Pach	eco			2	2	18	9.0	9	0
K.Hinton		2	0	0	0.0	0	0	Ju.Wa	tson			2	1	27	27.0	27	0
								B.Bell				1	1	17	17.0	17	1
								N.Gray	/			1	1	12	12.0	12	0
								P.Mah	omes			1	1	6	6.0	6	0
Total		36	26	222	8.5	27	1	Total				41	29	328	11.3	38	3
INTERCEPTIONS			NO	YDS	AVG	LG	TD	INTER	RCEP1	TIONS			NO	YDS	AVG	LG	TD
J.Simmons			1	0	0.0	0	0	L.Snee	ed				1	25	25.0	25	0
Total			1	0	0.0	0	0	Total					1	25	25.0	25	0
PUNTING	NO	YDS	AVG	NET	ТВ	IN20	LG	PUNT	ING		NO	YDS	AVG	NET	ТВ	IN20	LG
C.Waitman	5	257	51.4	44.6	1	2	57	T.Tow	nsend		5	263	52.6	45.2	0	1	60
Total	5	257	51.4	44.6	1	2	57	Total			5	263	52.6	45.2	0	1	60
PUNT RETURNS		NO	YDS	AVG	FC	LG	TD	PUNT	RETU	IRNS		NO	YDS	AVG	FC	LG	TD
K.Hinton		3	37	12.3	2	17	0	K.Tone	ey			2	14	7.0	2	7	0
								[TOUC	CHBAC	K]		1	0	0.0	0	0	0
Total		3	37	12.3	2	17	0	Total				2	14	7.0	2	7	0
KICKOFF RETURNS		NO	YDS	AVG	FC	LG	TD	KICK	OFF R	ETURNS		NO	YDS	AVG	FC	LG	TD
M.Mack		1	20	20.0	0	20	0	[TOUC	CHBAC	K]	-	5	0	0.0	0	0	0
[TOUCHBACK]		4	0	0.0	0	0	0										
Total		1	20	20.0	0	20	0	Total				0	0	0.0	0	0	0
Denver Bro	ncos																
FUMBLES				FUM	LOST	01	WN-REC	YDS	TD	FORCED	OPP	-REC	YDS	TD	OUT-I	BDS	
R.Wilson				1	1		0	0	0	0		0	0	0		0	
A.Singleton				0	0		0	0	0	1		0	0	0		0	
E.Saubert				0	0		0	0	0	0		1	0	0		0	
Total				1	1		0	0	0	1		1	0	0		0	
Kansas City FUMBLES	Chiefs			FUM	LOST	OI	WN-REC	YDS	TD	FORCED	OPP	-REC	YDS	TD	OUT-I	BDS	
K.Toney				1			0		0	0		0	0	0		0	
T.McDuffie				0			0		0	1		0	0	0		0	
G.Karlaftis				0			0		0	0		1	0	0		0	
Total				1			0		0	1		1	0	0		0	

Denver Broncos vs Kansas City Chiefs 1/1/2023 at GEHA Field at Arrowhead Stadium

Final Team Statistics

TOTAL FIRST DOWNS 21 2 By Rushing 6 3 By Passing 16 3 By Penalty 13 1 By Penalty 312:25 2 By Penalty 312:25 42-82:27 FOURTH DOWN EFFICIENCY 12-50.0% 11-110.0% TOTAL NET YARDS 307 3 TOTAL NET YARDS (Inc. simes thrown passing) 66 58 Average gain per unshing play 4.7 66 Average gain per unshing play 4.7 66 Average gain per unshing play 4.9 2.9 Tockles for a loss-number and yards 1.1 0.0 MET YARDS FASSING 10 328 Times thrown-yards lost attempting to pass 4.32 0.0 Goss yards passing 22 328 PSSS ATTEMPTS-COMPLETIONS-HAD INTERCEPTED 38-26 4.22 Aya gain per pass play (in.£ thrown passing) 4.5 5.5 KICKOFFS Number-in End Zone-Touchbacks 5.5 4.5 FOLDES Name and Average 5.5		Visitor	Home
By Rushing 6 3 By Passing 12 18 By Penalty 3 1 THIRD DOWN EFFICIENCY 3-12-250% 2-9-22-28 FOURTH DOWN EFFICIENCY 12-500% 11-10-00-20 TOTAL NET YARDS 307 374 TOTAL NET YARDS 307 6 Nevarage gain per offensive play 4.7 6.4 NET YARDS RUSHING 117 4.6 Avarage gain per trashing play 4.9 2.9 Tackles for lose-number and yards 4.9 2.9 Tackles for lose-number and yards 4.9 2.9 Tackles for lose-number and yards 4.9 2.9 Tackles for lose-sumber and yards 4.9 2.9 Tackles for lose-sumber and yards 4.3 4.0 Gross yards passing 2.9 4.0 Gross yards passing 2.9 4.0 MCKOFFS Number and Let thrown possing) 4.5 5.5 KICKOFFS Number-in End Zone-Touchbacks 5.5 5.5 PUNTS Number and Vareage 5.1 <th></th> <th>Broncos</th> <th>Chiefs</th>		Broncos	Chiefs
By Passing 12 18 18 19 18 12	TOTAL FIRST DOWNS	21	22
By Penalty 31 1 TIRIRD DOWN EFFICIENCY 31-25-00 29-22-22 FOURTH DOWN EFFICIENCY 12-50.00 11-10.00% TOTAL NET YARDS 307 3-37 Total Offensive Plays (inc. times throw passing) 64 6-58 Average gain per offensive play 64 6-68 NET YARDS RUSHING 117 4-66 Average gain per unshing play 4-9 2-9 Tackles for a loss-number and yards 11-1 4-0 NET YARDS PASSING 10 3-2 Times thrown yards lost attempting to pass 4-10 4-0 Oross yards passing 2-22 3-2 Times thrown yards lost attempting to pass 4-22 4-0 Oross yards passing 2-22 3-2 PASS ATTEMPTS-COMPLETIONS-HAD INTERCEPTED 38-26 4-2-2-2 Aveg gain per pass play (inc.# thrown passing) 4-5 5-5 KICKOFFS Number-in End Zone-Touchbacks 5-5 5-5 FUNTS Number and Average 4-6 4-5 Had Blocked 5-5 4-5<	By Rushing	6	3
THIRD DOWN EFFICIENCY 31-2-50.0% 2-9-22.2% FOURTH DOWN EFFICIENCY 12-50.00% 1-1-100.0% TOTAL NET YARDS 307 367 TOTAL PET YARDS (linic times thrown passing) 668 58-86 Average gain per offensive play 47 6-68 NET YARDS RUSHING 117 4-68 Total Rushing Plays 49 2-29 Tackles for a loss-number and yards 49 2-20 I stakes for a loss-number and yards 49 2-22 PASS ATTEMPTS-COMPLETIONS-HAD INTERCEPTED 38-25 4-22-21 A (CKOFFS Number-In End Zone-Touchbacks 55-15 5-55 5-55 KICKOFFS Number-In End Zone-Touchbacks 55-14 5-52 5-54 PUNTS Number and Average 55-15 5-52 5-52 5-52 FOR - PATS Had Blocked <td>By Passing</td> <td>12</td> <td>18</td>	By Passing	12	18
FOURTH DOWN EFFICIENCY 12-50.0% 11-100.0% TOTAL NET YARDS 307 373 Total Offensive Plays (in. Limes thrown passing) 66 58 Average gain per offensive play 4.7 6.6 NET YARDS RUSHING 117 4.6 Total Rushing Plays 4.9 2.2 Average gain per rushing play 4.9 2.0 RET YARDS PASSING 101 0.0 NET YARDS PASSING 101 0.0 Times thrown - yards lost attempting to pass 4.23 0.0 Gossos yards passing 4.22 0.0 Times thrown - yards lost attempting to pass 4.3 0.0 Gross yards passing 4.22 0.0 PASS ATTEMPTS-COMPLETIONS-HAD INTERCEPTED 38-26 5.5 5.5 Average pass play (inc.# thrown passing) 4.5 5.5 5.5 5.5 6.5 5.5 PUNTS Number-in End Zone-Touchbacks 5.5 5.5 5.5 6.5 5.5 7.5 4.0 6.0 6.0 6.0 6.0 6.0	By Penalty	3	1
TOTAL NET YARDS 307 374 Total Offensive Plays (inc. times thrown passing) 66 58 Average gain per offensive play 47 64 NET YARDS RUSHING 117 48 Total Rushing Plays 24 16 Average gain per rushing play 41 0-0 Tackles for a loss-number and yards 11 0-0 NET YARDS PASSING 190 328 Times thrown - yards lost attempting to pass 432 0-0 Gross yards passing 292 328 PASS ATTEMPTS-COMPLETIONS-HAD INTERCEPTED 38-261 42-29-1 Ay gain per pass play (inc.# thrown passing) 4.5 7.8 KICKOFFS Number-in End Zone-Touchbacks 55-14 55-54 PUNTS Number and Average 55-14 55-54 PUNTS Number and Average 45 55-54 Figs - PATS Had Blocked 30 60 Figs - PATS Had Blocked (Not Including Kickoffs) 37 39 No. and Yards Punt Returns 3-3 2-1 No. and Yards Kickoff Returns 3-1	THIRD DOWN EFFICIENCY	3-12-25.0%	2-9-22.2%
Total Offensive Plays (inc. times thrown passing) 66 68 Average gain per offensive play 47 6.44 NET YARDS RUSHING 117 66 Total Rushing Plays 24 16 Average gain per rushing play 49 229 Tackles for a loss-rumber and yards 11 00 NET YARDS PASSING 191 322 Times thrown - yards lost attempting to pass 4-32 0-00 Gross yards passing 222 328 PASS ATTEMPTS-COMPLETIONS-HAD INTERCEPTED 38-26 4-22-91 Avg gain per pass play (inc.# thrown passing) 4.5 5-5-4 KICKOFFS Number-in End Zone-Touchbacks 5-5 5-5-4 PUNTS Number and Average 4.6 5-5-2 PUNTS Number and Average 4.6 4-5-2 Fos - PATS Had Blocked 0 0 No. and Yards Plate Ruturs 3-37 2-14 No. and Yards Ruturs 3-37 2-14 No. and Yards Kickoff Returns 3-3 3-3 FURALTIES Number and Lost 1-1	FOURTH DOWN EFFICIENCY	1-2-50.0%	1-1-100.0%
Average gain per offensive play 4.6 NET YARDS RUSHING 117 4.6 Total Rushing Plays 4.9 6.2 Average gain per rushing play 4.9 6.2 Tackles for a loss-number and yards 1.1 0.0 NET YARDS PASSING 1.0 3.2 Times thrown - yards lost attempting to pass 4.32 0.0 Gross yards passing 2.22 3.28 PASS ATTEMPTS-COMPLETIONS-HAD INTERCEPTED 38-26-1 4.22.9-1 Average in per pass play (inc.# thrown passing) 5.5 5.5 KICKOFFS Number-in End Zone-Touchbacks 5.5 5.5 PURTS Number and Average 5.51 6.2 Had Blocked 0 0 1.0 FGs - PATS Had Blocked 0 1.0 1.0 FOR - PATS Had Blocked (Not Including Kickoffs) 3.7 3.9 No. and Yards Punt Returns 3.3 2.2 No. and Yards Interception Returns 1.0 1.2 No. and Yards Interception Returns 3.1 1.1 TOTAL RETURN YARD (Molt Attempts	TOTAL NET YARDS	307	374
NET YARDS RUSHING 111 46 Total Rushing Plays 24 16 Average gain per rushing play 43 20 Tackles for a loss-number and yards 11 00 NET YARDS PASSING 190 328 Imes thrown - yards lost attempting to pass 432 00 Gross yards passing 38-261 4229-1 Avg gain per pass play (inc.# thrown passing) 45 5-56 AVIS JAMINER I End Zone-Touchbacks 5-5-5 5-5-4 FUNTS Number-in End Zone-Touchbacks 5-5-5 5-5-4 PAS ATEMPTS-COMPLETIONS-HAD INTERCEPTED 38-26-1 4-29-9 Avg gain per pass play (inc.# thrown passing) 45 5-5-5 5-5-6 MCKICKOFFS Number-in End Zone-Touchbacks 5-5-5 5-5-6 4-6-6 PUNTS Number and Average 5-5-5 5-5-6 4-6-6 Had Blocked 0 0 0 FOS ATS Had Blocked 0 0 1-0 No. and Yards Returns 3-3 3 3 No. and Yards Interception Returns	Total Offensive Plays (inc. times thrown passing)	66	58
Total Rushing Plays 24 16 Average gain per rushing play 4.9 2.9 Tackles for a loss-number and yards 11 0.0 NET YARDS PASSING 190 208 Times thrown - yards lost attempting to pass 4.32 0.0 Gross yards passing 222 328 PASS ATTEMPTS-COMPLETIONS-HAD INTERCEPTED 38-26 42-29-1 Avg gain per pass play (inc.# thrown passing) 4.5 7.8 KICKOFFS Number and Average 5-51 5-5-4 PUNTS Number and Average 5-51.4 5-52 FGs - PATS Had Blocked 0 0 0 FGs - PATS Had Blocked 0 0 1.0 No. and Yards Blocked (Not Including Kickoffs) 37 2.2 No. and Yards Kickoff Returns 3.7 2.2 No. and Yards kinkerception Returns 1.2 0 No. and Yards Interception Returns 3.2 5.3 FUNBLES Number and Lost 1.1 1.1 TOUCHODWNS 3.3 3.3 Rushing 2.3	Average gain per offensive play	4.7	6.4
Average gain per rushing play	NET YARDS RUSHING	117	46
Tackles for a loss-number and yards 1-1 0-0 NET YARDS PASSING 190 288 Times thrown - yards lost attempting to pass 4-32 0-0 Gross yards passing 223 288 PASS ATTEMPTS-COMPLETIONS-HAD INTERCEPTED 38-26-1 42-29-1 Avg gain per pass play (inc.# thrown passing) 4.5 5-5-5 KICKOFFS Number-In End Zone-Touchbacks 5-5-5 5-5-4 PUNTS Number and Average 5-5-1 6-5-5 Had Blocked 0-0 0-0 FS - PATS Had Blocked 0-0 0-0 No. and Yards Punt Returns 3-7 3-0 No. and Yards Punt Returns 3-7 2-14 No. and Yards Kickoff Returns 1-20 0-0 No. and Yards Interception Returns 1-20 0-0 PEMALTIES Number and Lost 1-1 1-1 TOUCHDOWNS 3-3 3-4 Rushing 2-1 3-3 EXTRA POINTS Made-Attempts 3-3 3-4 Kicking Made-Attempts 3-0 3-0 R	Total Rushing Plays	24	16
NET YARDS PASSING 190 328 Times thrown - yards lost attempting to pass 4432 0.00 Gross yards passing 222 328 PASS ATTEMPTS-COMPLETIONS-HAD INTERCEPTED 38-261 42-221 Aygain per pass play (inc.# thrown passing) 4.5 6-6-48 KICKOFFS Number-In End Zone-Touchbacks 55-56 6-6-48 PUNTS Number and Average 5-51.4 6-6-52 FGs - PATS Had Blocked 0.0 0 FG - PATS Had Blocked 0.0 1-0 FG - PATS Had Blocked 0.0 0 No. and Yards Blocked Including Kickoffs) 37 2-1 No. and Yards Kickoff Returns 3-37 2-1 No. and Yards Punt Returns 3-37 2-1 No. and Yards Kickoff Returns 3-37 2-1 PUND Line S Number and Lost 3-1 3-2 FUND LINE S Number and Lost 3-1 3-1 FUND LINE S Number and Lost 3-1 3-1 EXTRA POINTS Made-Attempts 3-3 3-3 EXTRA POINTS Made-Attempts 3-3	Average gain per rushing play	4.9	2.9
Times thrown - yards lost attempting to pass 4-32 0.0 Gross yards passing 222 328 PASS ATTEMPTS-COMPLETIONS-HAD INTERCEPTED 38-26-1 42-29-1 Avg gain per pass play (inc.# thrown passing) 4.5 5-5-5 KICKOFFS Number-In End Zone-Touchbacks 5-5-5 5-5-4 PUNTS Number and Average 5-51.4 5-52.6 Had Blocked 0 0 0 F6s - PATS Had Blocked 0 0 10 Net Punting Average 44.6 45.2 45.2 Net Putniting Average 44.6 45.2 45.2 No. and Yards Punt Returns 3.7 3 2.2 No. and Yards Kickoff Returns 1.2 0 0 No. and Yards Interception Returns 3.2 5-31 1.2 FENALTIES Number and Lost 1.1 1.1 1.1 TOUCHDOWNS 3.3 3 3 EXTRA POINTS Made-Attempts 3.3 3 3 EXTRA POINTS Made-Attempts 3.1 0 3	Tackles for a loss-number and yards	1-1	0-0
Gross yards passing 222 328 PASS ATTEMPTS-COMPLETIONS-HAD INTERCEPTED 38-26-1 42-29-1 Avg gain per pass play (inc.# thrown passing) 4.5 7.8 KICKOFFS Number-In End Zone-Touchbacks 5-5-5 5-5-5 PUNTS Number and Average 5-51 5-5-26 PUNTS Number and Average 5-51 6-6-2 Had Blocked 0-0 0-10-1 Net Punting Average 446 4-52 TOTAL RETURN YARDAGE (Not Including Kickoffs) 37 3-3 No. and Yards Kickoff Returns 3-37 2-14 No. and Yards kinkoff Returns 1-20 0-0 No. and Yards Interception Returns 3-2 5-3 FUNBLES Number and Yards 3-3 3-3 FUNBLES Number and Lost 1-1 1-1 TOUCHDOWNS 3 3-4 Rushing 3-3 3-4 Passing 3-3 3-4 EXTRA POINTS Made-Attempts 3-3 3-3 Kicking Made-Attempts 3-1 3-2 Rushing Made-Attempts </td <td>NET YARDS PASSING</td> <td>190</td> <td>328</td>	NET YARDS PASSING	190	328
PASS ATTEMPTS-COMPLETIONS-HAD INTERCEPTED 38-26-1 42-29-1 Avg gain per pass play (inc.# thrown passing) 4.5 7.8 KICKOFFS Number-in End Zone-Touchbacks 5-5-5 5-5-54 PUNTS Number and Average 5-51-1 6 5-5-2 PUNTS Number and Average 6-5-1 6 6-5-2 FGS - PATS Had Blocked 0 1-0 1-0 Ret Punting Average 44-6 6-5-2 4-5-2 TOTAL RETURN YARDAGE (Not Including Kickoffs) 3-7 2-14 No. and Yards Vent Returns 3-3 2-14 No. and Yards kickoff Returns 3-3 2-14 No. and Yards Interception Returns 3-3 3-3 FUNDLIES Number and Yards 3-3 3-3 FUNDLIES Number and Yards 3-3 3-4 Rushing 3-3 3-4 Passing 3-3 3-4 Passing 3-3 3-4 EXTRA POINTS Made-Attempts 3-3 3-4 Rushing Made-Attempts 3-1 0-1 RED ZONE EFFICIENCY	Times thrown - yards lost attempting to pass	4-32	0-0
Avg gain per pass play (inc.# thrown passing) 4.5 7.8 KICKOFFS Number-In End Zone-Touchbacks 5-5-5 5-5-4 PUNTS Number and Average 5-51.4 5-52.6 Had Blocked 0 0 FGs - PAT's Had Blocked 0 1-0 Net Punting Average 44.6 45.2 TOTAL RETURN YARDAGE (Not Including Kickoffs) 37 33 No. and Yards Punt Returns 3-37 2-14 No. and Yards Kickoff Returns 1-20 0-0 No. and Yards Interception Returns 1-20 0-0 PENALTIES Number and Yards 3-23 5-31 FUMBLES Number and Lost 1-1 1-1 TOUCHDOWNS 3-3 4 3-3 Rushing 2 1-1 3-3 Passing 3-3 3-3 3-3 EXTRA POINTS Made-Attempts 3-3 3-3 3-3 Kicking Made-Attempts 3-3 3-3 3-3 Red DONLE EFFICIENCY 2-2-100 4-5-80 GOAL TO GO EFFICIENCY 3-4-75 <td>Gross yards passing</td> <td>222</td> <td>328</td>	Gross yards passing	222	328
KICKOFFS Number-in End Zone-Touchbacks 5-5-5. 5-5-5. PUNTS Number and Average 5-51.4 5-52.6 Had Blocked 0 0 FGS - PATS Had Blocked 0-0 1-0 Net Punting Average 44.6 45.2 TOTAL RETURN YARDAGE (Not Including Kickoffs) 37 2-14 No. and Yards Punt Returns 3-37 2-14 No. and Yards Unterception Returns 1-20 0-0-0 No. and Yards Interception Returns 1-20 0-0-0 No. and Yards Interception Returns 1-20 0-0-1 PENALTIES Number and Vards 3-23 5-31 FUMBLES Number and Lost 1-1 1-1 TOUCHDOWNS 3 3 4 Rushing 2 1 3 Passing 3 3 3 EXTRA POINTS Made-Attempts 3-3 3-3 Kicking Made-Attempts 3-3 3-3 Rushing Made-Attempts 1-1 0-1 FIELD GOALS Made-Attempts 1-1 0-1 G	PASS ATTEMPTS-COMPLETIONS-HAD INTERCEPTED	38-26-1	42-29-1
PUNTS Number and Average 5-51.4 5-52.6 Had Blocked 0 0 FGs - PATS Had Blocked 0-0 1-0 Net Punting Average 44.6 45.2 TOTAL RETURN YARDAGE (Not Including Kickoffs) 37 2-1 No. and Yards Punt Returns 3-37 2-1 No. and Yards Kickoff Returns 1-20 0-0 No. and Yards Interception Returns 1-20 0-0 No. and Yards Interception Returns 3-2 5-31 FUMBLES Number and Vards 3-2 5-31 FUMBLES Number and Lost 1-1 1-1 TOUCHDOWNS 3 3 Rushing 2 1 Passing 3 3 EXTRA POINTS Made-Attempts 3-3 3-3 Rushing Made-Attempts 3-3 3-3 Rushing Made-Attempts 3-1 0-1 FIELD GOALS Made-Attempts 1-1 0-1 RED ZORLE FFICIENCY 2-2-100 4-5-80 GOAL TO GO EFFICIENCY 1-1-100 3-4-75 <t< td=""><td>Avg gain per pass play (inc.# thrown passing)</td><td>4.5</td><td>7.8</td></t<>	Avg gain per pass play (inc.# thrown passing)	4.5	7.8
Had Blocked 0 0 FGs - PATs Had Blocked 0.0 1.0 Net Punting Average 44.6 45.2 TOTAL RETURN YARDAGE (Not Including Kickoffs) 37 38 No. and Yards Punt Returns 3-37 2-14 No. and Yards Kickoff Returns 1-20 0-0 No. and Yards Kickoff Returns 1-20 0-0 No. and Yards Interception Returns 1-0 1-25 PENALTIES Number and Yards 3-23 5-31 FUNDLES Number and Lost 1-1 1-1 TOUCHDOWNS 3 9 4-1 Rushing 2 1-1 1-1 Passing 3 3 4-1 EXTRA POINTS Made-Attempts 3-3 3-3 3-3 Kicking Made-Attempts 3-3 3-3 3-3 Rushing Made-Attempts 3-1 9-1 9-1 Red Zonke EFFICIENCY 2-2-100 4-5-80 GOAL TO GO EFFICIENCY 1-1-100 4-5-80 SAFETIES 0 0	KICKOFFS Number-In End Zone-Touchbacks	5-5-5	5-5-4
FGS - PATS Had Blocked 0-0 1-0 Net Punting Average 44.6 45.2 TOTAL RETURN YARDAGE (Not Including Kickoffs) 37 38 No. and Yards Punt Returns 3-37 2-14 No. and Yards Kickoff Returns 1-20 0-0 No. and Yards Interception Returns 1-20 0-0 No. and Yards Interception Returns 1-10 0-0 PENALTIES Number and Yards 3-23 5-31 FUMBLES Number and Lost 1-1 0-1 TOUCHDOWNS 3 0-2 Rushing 2 1-1 Passing 1 3-3 EXTRA POINTS Made-Attempts 3-3 3-3 Kicking Made-Attempts 3-3 3-3 Rushing Made-Attempts 3-3 3-3 Red Zonke Efficiency 2-2-100 4-5-80 GOAL TO GO EFFICIENCY 1-1-100 3-4-75% SAFETIES 3-0 3-4-75% SAFETIES 3-0 3-4-75%	PUNTS Number and Average	5-51.4	5-52.6
Net Punting Average 44.6 45.2 TOTAL RETURN YARDAGE (Not Including Kickoffs) 37 39 No. and Yards Punt Returns 3-37 2-14 No. and Yards Kickoff Returns 1-20 0-0 No. and Yards Interception Returns 1-20 1-25 PENALTIES Number and Yards 3-23 5-31 FUMBLES Number and Lost 1-1 1-1 TOUCHDOWNS 3 4 Rushing 2 1 Passing 3 3 EXTRA POINTS Made-Attempts 3-3 3-3 Kicking Made-Attempts 3-3 3-3 Rushing Made-Attempts 3-3 3-3 FIELD GOALS Made-Attempts 3-3 3-3 Red ZONE EFFICIENCY 2-2-100 4-5-80% GOAL TO GO EFFICIENCY 3-4-75% 3-4-75% SAFETIES 0 0 FINAL SCORE 2-2 2-0	Had Blocked	0	0
TOTAL RETURN YARDAGE (Not Including Kickoffs) 37 38 No. and Yards Punt Returns 3-37 2-14 No. and Yards Kickoff Returns 1-20 0-0 No. and Yards Interception Returns 1-20 1-25 PENALTIES Number and Yards 3-23 5-31 FUMBLES Number and Lost 1-1 1-1 TOUCHDOWNS 3 4 Rushing 2 1 Passing 1 3 EXTRA POINTS Made-Attempts 3-3 3-3 Kicking Made-Attempts 3-3 3-3 Rushing Made-Attempts 3-3 3-3 Rushing Made-Attempts 3-3 3-3 FIELD GOALS Made-Attempts 1-1 0-1 RED ZONE EFFICIENCY 2-2-100% 4-5-80% GOAL TO GO EFFICIENCY 1-1-100% 3-4-75% SAFETIES 0 0 FINAL SCORE 2-2 4-2	FGs - PATs Had Blocked	0-0	1-0
No. and Yards Punt Returns 3-37 2-14 No. and Yards Kickoff Returns 1-20 0-0 No. and Yards Interception Returns 1-0 1-25 PENALTIES Number and Yards 3-23 5-31 FUMBLES Number and Lost 1-1 1-1 TOUCHDOWNS 3 4 Rushing 2 1 Passing 1 3 EXTRA POINTS Made-Attempts 3-3 3-3 Kicking Made-Attempts 3-3 3-3 Rushing Made-Attempts 0-0 0-1 FIELD GOALS Made-Attempts 1-1 0-1 RED ZONE EFFICIENCY 2-2-100% 4-5-80% GOAL TO GO EFFICIENCY 1-1-100% 3-4-75% SAFETIES 0 0 FINAL SCORE 2-2 0 0	Net Punting Average	44.6	45.2
No. and Yards Kickoff Returns 1-20 0-0-0 No. and Yards Interception Returns 1-0-0 1-25 PENALTIES Number and Yards 3-23 5-31 FUMBLES Number and Lost 1-1 1-1 TOUCHDOWNS 3 4 Rushing 2 1 Passing 1 3 EXTRA POINTS Made-Attempts 3-3 3-3 Kicking Made-Attempts 3-3 3-3 Rushing Made-Attempts 0-0 0-1 FIELD GOALS Made-Attempts 1-1 0-1 RED ZONE EFFICIENCY 2-2-100% 4-5-80% GOAL TO GO EFFICIENCY 1-1-100% 3-4-75% SAFETIES 0 0 FINAL SCORE 24 0	TOTAL RETURN YARDAGE (Not Including Kickoffs)	37	39
No. and Yards Interception Returns 1-0 1-25 PENALTIES Number and Yards 3-23 5-31 FUMBLES Number and Lost 1-1 1-1 TOUCHDOWNS 3 4 Rushing 2 1 Passing 1 3 EXTRA POINTS Made-Attempts 3-3 3-3 Kicking Made-Attempts 3-3 3-3 Rushing Made-Attempts 0-0 0-1 FIELD GOALS Made-Attempts 1-1 0-1 RED ZONE EFFICIENCY 2-2-100% 4-5-80% GOAL TO GO EFFICIENCY 1-1-100% 3-4-75% SAFETIES 0 0 FINAL SCORE 24 2-2-100	No. and Yards Punt Returns	3-37	2-14
PENALTIES Number and Yards 3-23 5-31 FUMBLES Number and Lost 1-1 1-1 TOUCHDOWNS 3 4 Rushing 2 1 Passing 1 3 EXTRA POINTS Made-Attempts 3-3 3-3 Kicking Made-Attempts 3-3 3-3 Rushing Made-Attempts 0-0 0-1 FIELD GOALS Made-Attempts 1-1 0-1 RED ZONE EFFICIENCY 2-2-100% 4-5-80% GOAL TO GO EFFICIENCY 1-1-100% 3-4-75% SAFETIES 0 0 FINAL SCORE 24 2-2-100%	No. and Yards Kickoff Returns	1-20	0-0
FUMBLES Number and Lost 1-1 1-1 TOUCHDOWNS 3 4 Rushing 2 1 Passing 1 3 EXTRA POINTS Made-Attempts 3-3 3-4 Kicking Made-Attempts 3-3 3-3 Rushing Made-Attempts 0-0 0-1 FIELD GOALS Made-Attempts 1-1 0-1 RED ZONE EFFICIENCY 2-2-100% 4-5-80% GOAL TO GO EFFICIENCY 1-1-100% 3-4-75% SAFETIES 0 0 FINAL SCORE 24 27	No. and Yards Interception Returns	1-0	1-25
TOUCHDOWNS 3 4 Rushing 2 1 Passing 1 3 EXTRA POINTS Made-Attempts 3-3 3-4 Kicking Made-Attempts 3-3 3-3 Rushing Made-Attempts 0-0 0-1 FIELD GOALS Made-Attempts 1-1 0-1 RED ZONE EFFICIENCY 2-2-100% 4-5-80% GOAL TO GO EFFICIENCY 1-1-100% 3-4-75% SAFETIES 0 0 FINAL SCORE 24 2-2	PENALTIES Number and Yards	3-23	5-31
Rushing 2 1 Passing 1 3 EXTRA POINTS Made-Attempts 3-3 3-4 Kicking Made-Attempts 3-3 3-3 Rushing Made-Attempts 0-0 0-1 FIELD GOALS Made-Attempts 1-1 0-1 RED ZONE EFFICIENCY 2-2-100% 4-5-80% GOAL TO GO EFFICIENCY 1-1-100% 3-4-75% SAFETIES 0 0 FINAL SCORE 24 2-2	FUMBLES Number and Lost	1-1	1-1
Passing 1 3 EXTRA POINTS Made-Attempts 3-3 3-4 Kicking Made-Attempts 3-3 3-3 Rushing Made-Attempts 0-0 0-1 FIELD GOALS Made-Attempts 1-1 0-1 RED ZONE EFFICIENCY 2-2-100% 4-5-80% GOAL TO GO EFFICIENCY 1-1-100% 3-4-75% SAFETIES 0 0 FINAL SCORE 24 27	TOUCHDOWNS	3	4
EXTRA POINTS Made-Attempts 3-3 3-4 Kicking Made-Attempts 3-3 3-3 Rushing Made-Attempts 0-0 0-1 FIELD GOALS Made-Attempts 1-1 0-1 RED ZONE EFFICIENCY 2-2-100% 4-5-80% GOAL TO GO EFFICIENCY 1-1-100% 3-4-75% SAFETIES 0 0 FINAL SCORE 24 27	Rushing	2	1
Kicking Made-Attempts 3-3 3-3 Rushing Made-Attempts 0-0 0-1 FIELD GOALS Made-Attempts 1-1 0-1 RED ZONE EFFICIENCY 2-2-100% 4-5-80% GOAL TO GO EFFICIENCY 1-1-100% 3-4-75% SAFETIES 0 0 FINAL SCORE 24 27	Passing	1	3
Rushing Made-Attempts 0-0 0-1 FIELD GOALS Made-Attempts 1-1 0-1 RED ZONE EFFICIENCY 2-2-100% 4-5-80% GOAL TO GO EFFICIENCY 1-1-100% 3-4-75% SAFETIES 0 0 FINAL SCORE 24 27	EXTRA POINTS Made-Attempts	3-3	3-4
FIELD GOALS Made-Attempts 1-1 0-1 RED ZONE EFFICIENCY 2-2-100% 4-5-80% GOAL TO GO EFFICIENCY 1-1-100% 3-4-75% SAFETIES 0 0 FINAL SCORE 24 27	Kicking Made-Attempts	3-3	3-3
RED ZONE EFFICIENCY 2-2-100% 4-5-80% GOAL TO GO EFFICIENCY 1-1-100% 3-4-75% SAFETIES 0 0 FINAL SCORE 24 27	Rushing Made-Attempts	0-0	0-1
GOAL TO GO EFFICIENCY 1-1-100% 3-4-75% SAFETIES 0 0 FINAL SCORE 24 27	FIELD GOALS Made-Attempts	1-1	0-1
SAFETIES 0 0 FINAL SCORE 24 27	RED ZONE EFFICIENCY	2-2-100%	4-5-80%
FINAL SCORE 24 27	GOAL TO GO EFFICIENCY	1-1-100%	3-4-75%
	SAFETIES	0	0
TIME OF POSSESSION 33:06 26:54	FINAL SCORE	24	27
	TIME OF POSSESSION	33:06	26:54

Denver Broncos vs Kansas City Chiefs 1/1/2023 at GEHA Field at Arrowhead Stadium

Ball Possession And Drive Chart

Denver	Broncos
--------	---------

#	Time Recd	Time Lost		How Ball Obtained	Drive Began	# Play	Yds Gain	Yds Pen	Net Yds	1st Down	Last Scrm	How Given Up
1	15:00	13:17	1:43	Kickoff	DEN 17	3	5	0	5	0	DEN 22	Punt
2	7:35	5:24	2:11	Kickoff	DEN 25	5	16	0	16	1	DEN 41	Punt
3	2:32	10:46	6:46	Punt	DEN 21	14	44	5	49	4	KC 30	Field Goal
4	7:51	4:45	3:06	Interception	DEN 20	6	21	0	21	1	DEN 41	Punt
5	4:45	4:40	0:05	Fumble	KC 16	1	16	0	16	1	* KC 16	Touchdown
6	1:02	0:11	0:51	Kickoff	DEN 25	6	35	0	35	2	KC 28	Fumble
7	14:01	11:18	2:43	Punt	DEN 24	5	29	-10	19	1	DEN 43	Punt
8	10:23	6:35	3:48	Punt	DEN 37	6	59	4	63	3	KC 25	Touchdown
9	5:34	2:56		Punt	DEN 17	3	9	-8	1	0	DEN 18	Punt
10	14:50	14:31		Kickoff	DEN 25	1	0	0	0	0	DEN 25	Interception
11	12:36	6:14	6:22	Kickoff	DEN 25	12	63	12	75	7	* KC 4	Touchdown
12	3:53	1:19	2:34	Punt	DEN 26	5	10	0	10	1	DEN 45	Downs

(346) Average DEN 29

Kansas (Citv	Chiefs
----------	------	--------

#	Time Recd	Time Lost		How Ball Obtained	Drive Began	# Play	Yds Gain	Yds Pen	Net Yds	1st Down	Last Scrm	How Given Up
1	13:17	7:35	5:42	Punt	KC 35	10	65	0	65	5	* DEN 5	Touchdown
2	5:24	2:32	2:52	Punt	KC 9	5	21	0	21	1	KC 30	Punt
3	10:46	7:51	2:55	Kickoff	KC 25	7	65	0	65	3	* DEN 10	Interception
4	4:40	1:02	3:38	Kickoff	KC 25	7	80	-5	75	4	* DEN 6	Touchdown
5	0:11	0:00	0:11	Fumble	KC 40	2	27	0	27	1	DEN 33	Missed FG
6	15:00	14:01	0:59	Kickoff	KC 25	3	2	0	2	0	KC 27	Punt
7	11:18	10:23	0:55	Punt	KC 20	3	4	0	4	0	KC 24	Punt
8	6:35	5:34	1:01	Kickoff	KC 25	3	2	0	2	0	KC 27	Punt
9	2:56	14:50	3:06	Punt	KC 35	6	65	0	65	4	* DEN 17	Touchdown
10	14:31	12:36	1:55	Interception	DEN 17	4	17	0	17	2	* DEN 3	Touchdown
11	6:14	3:53	2:21	Kickoff	KC 25	5	16	0	16	1	KC 41	Punt
12	1:19	0:00	1:19	Downs	DEN 36	4	10	0	10	1	DEN 25	End of Game

(411) Average KC 34

^{*} inside opponent's 20

Time of	Possession by Quarter	1st	2nd	3rd	4th	ОТ	Total
Visitor	Denver Broncos	6:26	8:16	9:09	9:15		33:06
Home	Kansas City Chiefs	8:34	6:44	5:51	5:45		26:54

Chiefs: 5 - KC 25

Kickoff Drive No.-Start AverageBroncos: 5 - DEN 23

Denver Broncos vs Kansas City Chiefs 1/1/2023 at GEHA Field at Arrowhead Stadium

Final Defensive Statistics

Denver Broncos			Re	egular	Defens	ive Pl	ays					S	pecial '	Геаm	S			Misc		
	TKL	AST	СОМВ	SK	/ YDS	TFL	Q	IN	PD	FF	FR	TKL	AST	FF	FR	BL	TKL	AST	FF	FR
K.Jackson	6	1	7	0	0	0	0	0	0	0	0	0	0	0	0	0	0	0	0	0
J.Jewell	4	3	7	0	0	0	0	0	1	0	0	0	0	0	0	0	0	0	0	0
A.Singleton	4	3	7	0	0	0	0	0	0	0	0	1	0	1	0	0	0	0	0	0
J.Harris	4	1	5	0	0	0	0	0	0	0	0	0	0	0	0	0	0	0	0	0
D.Mathis	3	1	4	0	0	0	0	0	0	0	0	0	0	0	0	0	0	0	0	0
J.Cooper	2	2	4	0	0	0	1	0	0	0	0	0	0	0	0	0	0	0	0	0
L.Jackson	3	0	3	0	0	0	0	0	2	0	0	0	0	0	0	0	0	0	0	0
D.Williams	2	1	3	0	0	0	1	0	0	0	0	0	0	0	0	0	0	0	0	0
M.Purcell	1	1	2	0	0	0	1	0	0	0	0	0	0	0	0	0	0	0	0	0
P.Surtain	1	1	2	0	0	0	0	0	0	0	0	0	0	0	0	0	0	0	0	0
J.Simmons	1	0	1	0	0	0	0	1	1	0	0	0	0	0	0	0	0	0	0	0
W.Ray	0	1	1	0	0	0	0	0	0	0	0	0	0	0	0	0	0	0	0	0
K.Williams	0	0	0	0	0	0	0	0	1	0	0	0	0	0	0	0	0	0	0	0
D.Turner-Yell	0	0	0	0	0	0	0	0	0	0	0	1	0	0	0	0	0	0	0	0
E.Saubert	0	0	0	0	0	0	0	0	0	0	0	0	0	0	1	0	0	0	0	0
E.Uwazurike	0	0	0	0	0	0	0	0	0	0	0	0	0	0	0	1	0	0	0	0
C.Sutton	0	0	0	0	0	0	0	0	0	0	0	0	0	0	0	0	1	0	0	0
Total	31	15	46	0	0	0	3	1	5	0	0	2	0	1	1	1	1	0	0	0

TKL = Tackle AST = Assist COMB = Combined QH=QB Hit IN = Interception PD = Pass Defense FF = Forced Fumble FR = Fumble Recovery

Kansas City Chiefs			Re	egular	Defens	ive Pla	ays					S	pecial '	Team	S			Misc		
	TKL	AST	СОМВ	SK	/ YDS	TFL	QН	IN	PD	FF	FR	TKL	AST	FF	FR	BL	TKL	AST	FF	FR
N.Bolton	4	6	10	0	0	0	0	0	1	0	0	0	0	0	0	0	0	0	0	0
Ja.Watson	6	1	7	0	0	0	0	0	0	0	0	0	0	0	0	0	0	0	0	0
W.Gay	5	2	7	0	0	0	0	0	0	0	0	0	0	0	0	0	0	0	0	0
T.McDuffie	4	3	7	1	12	0	1	0	0	1	0	0	0	0	0	0	0	0	0	0
J.Thornhill	3	3	6	0	0	1	0	0	0	0	0	0	0	0	0	0	0	0	0	0
F.Clark	4	0	4	0	0	0	1	0	0	0	0	0	0	0	0	0	0	0	0	0
C.Jones	3	0	3	1	9	1	1	0	0	0	0	0	0	0	0	0	0	0	0	0
K.Saunders	2	1	3	1	8	1	1	0	0	0	0	0	0	0	0	0	0	0	0	0
J.Reid	1	2	3	0	0	0	1	0	1	0	0	0	0	0	0	0	0	0	0	0
L.Chenal	1	2	3	0	0	0	0	0	0	0	0	1	1	0	0	0	0	0	0	0
L.Sneed	2	0	2	0	0	0	0	1	1	0	0	0	0	0	0	0	0	0	0	0
G.Karlaftis	1	1	2	1	3	1	1	0	0	0	1	0	0	0	0	0	0	0	0	0
B.Cook	1	1	2	0	0	0	0	0	1	0	0	0	0	0	0	0	0	0	0	0
D.Harris	1	1	2	0	0	0	0	0	0	0	0	0	0	0	0	0	0	0	0	0
C.Dunlap	1	0	1	0	0	1	1	0	1	0	0	0	0	0	0	0	0	0	0	0
D.Nnadi	1	0	1	0	0	0	0	0	0	0	0	0	0	0	0	0	0	0	0	0
M.Danna	0	0	0	0	0	0	1	0	0	0	0	0	0	0	0	0	0	0	0	0
N.Johnson	0	0	0	0	0	0	0	0	0	0	0	2	0	0	0	0	0	0	0	0
M.Burton	0	0	0	0	0	0	0	0	0	0	0	0	1	0	0	0	0	0	0	0
Total	40	23	63	4	32	5	8	1	5	1	1	3	2	0	0	0	0	0	0	0

Denver Broncos vs Kansas City Chiefs 1/1/2023 at GEHA Field at Arrowhead Stadium

First Half Summary

PERIOD SCORES

TIME OF POSSESSION

		Scoring Flays	
		Scoring Plays —	
Chiefs	6 7 = 13	Chiefs	15:18
Broncos	0 10 = 10	Broncos	14:42

Team	Qtr	Time	Play Description (Extra Point) (Drive Info)	Visitor	Home
Chiefs	1	7:35	I.Pacheco 5 yd. run (run failed) (10-65, 5:42)	0	6
Broncos	2	10:46	B.McManus 49 yd. Field Goal (14-49, 6:46)	3	6
Broncos	2	4:40	R.Wilson 16 yd. run (B.McManus kick) (1-16, 0:05)	10	6
Chiefs	2	1:02	J.McKinnon 6 yd. pass from P.Mahomes (H.Butker kick) (7-75, 3:38)	10	13

	Denver Broncos	Kansas City Chiefs
TOTAL FIRST DOWNS	9	14
First Downs Rushing-Passing-by Penalty	3 - 5 - 1	1 - 12 - 1
THIRD DOWN EFFICIENCY	3-8-37.5%	1-4-25.0%
TOTAL NET YARDS	137	258
Total Offensive Plays	34	30
NET YARDS RUSHING	49	19
NET YARDS PASSING	88	239
Gross Yards Passing	103	239
Times thrown-yards lost attempting to pass	2-15	0-0
Pass Attempts-Completions-Had Intercepted	20 - 12 - 0	24 - 19 - 1
Punts-Number and Average	3 - 48.7	1 - 60.0
Penalties-Number and Yards	1 - 5	2 - 15
Fumbles-Number and Lost	1 - 1	1 - 1
Red Zone Efficiency	1-1-100%	2-3-67%
Average Drive Start	DEN 32	KC 27

	D	enver	Bronco	s						Kar	ısas Cit	y Chie	fs				
RUSHING			ATT	YDS	AV	G	LG	TD	RUSHING			ATT	YDS	AV	G	LG	TD
R.Wilson			3	23	7.	7	16	1	I.Pacheco			4	16	4.	0	6	1
L.Murray			6	14	2.	3	4	0	R.Jones			1	3	3.	0	3	0
C.Edmonds			3	12	4.	0	5	0	J.McKinnon			1	0	0.	0	0	0
Total			12	49	4.	1	16	1	Total			6	19	3.	2	6	1
PASSING	ATT	СМР	YDS	SK/YD	TD	LG	IN	RT	PASSING	ATT	СМР	YDS	SK/YD	TD	LG	IN	RT
R.Wilson	20	12	103	2/15	0	27	0	73.5	P.Mahomes	24	19	239	0/0	1	38	1	104.7
Total	20	12	103	2/15	0	27	0	73.5	Total	24	19	239	0/0	1	38	1	104.7
PASS RECEIVING		TAR	REC	YDS	AV	G	LG	TD	PASS RECEIVING		TAR	REC	YDS	AV	G	LG	TD
C.Sutton		5	4	44	11.	0	18	0	T.Kelce		6	5	35	7.	0	12	0
C.Edmonds		3	3	39	13.	0	27	0	J.McKinnon		4	4	49	12.	3	28	1
J.Jeudy		3	3	10	3.	3	4	0	K.Toney		3	3	68	22.	7	38	0
A.Beck		2	2	10	5.	0	6	0	S.Moore		2	2	27	13.	5	18	0
A.Okwuegbunam		3	0	0	0.	0	0	0	Ju.Watson		2	1	27	27.	0	27	0
L.Murray		2	0	0	0.	0	0	0	N.Gray		1	1	12	12.	0	12	0
									I.Pacheco		1	1	9	9.	0	9	0
									M.Valdes-Scantling		2	1	6	6.	0	6	0
									P.Mahomes		1	1	6	6.	0	6	0
									J.Smith-Schuster		1	0	0	0.	0	0	0
Total		18	12	103	8.	6	27	0	Total		23	19	239	12.	6	38	1

Denver Broncos			Re	egular	Defens	ive Pl	ays					Spe	cial Te	ams				Misc		
	TKL	AST	СОМВ	SK	/ YDS	TFL	Q	IN	PD	FF	FR	TKL	AST	FF	FR	BL	TKL	AST	FF	FR
J.Jewell	4	1	5	0	0	0	0	0	0	0	0	0	0	0	0	0	0	0	0	0
J.Harris	4	0	4	0	0	0	0	0	0	0	0	0	0	0	0	0	0	0	0	0
D.Mathis	3	1	4	0	0	0	0	0	0	0	0	0	0	0	0	0	0	0	0	0
A.Singleton	2	2	4	0	0	0	0	0	0	0	0	1	0	1	0	0	0	0	0	0
Total	13	4	17	0	0	0	0	0	0	0	0	1	0	1	0	0	0	0	0	0

Denver Broncos vs Kansas City Chiefs 1/1/2023 at GEHA Field at Arrowhead Stadium

First Half Summary

Kansas City Chiefs			R	egular	Defens	ive Pla	ays					9	pecial	Team	ıs			Misc		
	TKL	AST	СОМВ	SK	/ YDS	TFL	QH	IN	PD	FF	FR	TKL	AST	FF	FR	BL	TKL	AST	FF	FR
N.Bolton	4	1	5	0	0	0	0	0	1	0	0	0	0	0	0	0	0	0	0	0
T.McDuffie	2	2	4	1	12	0	1	0	0	1	0	0	0	0	0	0	0	0	0	0
Ja.Watson	2	0	2	0	0	0	0	0	0	0	0	0	0	0	0	0	0	0	0	0
W.Gay	2	0	2	0	0	0	0	0	0	0	0	0	0	0	0	0	0	0	0	0
Total	10	3	13	1	12	0	1	0	1	1	0	0	0	0	0	0	0	0	0	0

Denver Broncos vs Kansas City Chiefs at GEHA Field at Arrowhead Stadium First Quarter **Play By Play** 1/1/2023 KC wins the coin toss and elects to defer. DEN elects to Receive, and KC elects to defend the west goal. H.Butker kicks 68 yards from KC 35 to DEN -3. M.Mack to DEN 17 for 20 yards (N.Johnson). Denver Broncos at 15:00, (1st play from scrimmage 14:55) 1-10-DEN 17 (14:55) (Shotgun) L.Murray up the middle to DEN 21 for 4 yards (N.Bolton). 2-6-DEN 21 (14:09) L.Murray right end to DEN 22 for 1 yard (G.Karlaftis; T.McDuffie). 3-5-DEN 22 (13:27) (Shotgun) R. Wilson pass incomplete short right to A.Okwuegbunam. 4-5-DEN 22 (13:23) C. Waitman punts 43 yards to KC 35, Center-J. Bobenmoyer, fair catch by K. Toney. Kansas City Chiefs at 13:17 1-10-KC 35 (13:17) (Shotgun) I.Pacheco up the middle to KC 37 for 2 yards (J.Harris). (12:42) (Shotgun) P.Mahomes pass short right to M.Valdes-Scantling to KC 43 for 6 yards (D.Mathis). 2-8-KC 37 (12:04) (Shotgun) P.Mahomes pass short left to T.Kelce to KC 47 for 4 yards (D.Mathis). P1 3-2-KC 43 1-10-KC 47 (11:33) R.Jones left guard to 50 for 3 yards (D.Williams). 2-7-50 (10:58) (Shotgun) P.Mahomes pass short left to P.Mahomes pushed ob at DEN 44 for 6 yards (A.Singleton). 3-1-DEN 44 (10:18) (Shotgun) J.McKinnon up the middle to DEN 44 for no gain (M.Purcell). 4-1-DEN 44 (9:39) (Shotgun) P.Mahomes pass short left to T.Kelce to DEN 34 for 10 yards (J.Jewell). P2 (9:04) P.Mahomes pass short left to J.McKinnon to DEN 23 for 11 yards (A.Singleton; P.Surtain). 1-10-DEN 34 P3 (8:24) (Shotgun) P.Mahomes pass short right to S.Moore to DEN 5 for 18 yards (K.Jackson). 1-10-DEN 23 P4 (7:42) I.Pacheco right tackle for 5 yards, TOUCHDOWN. 1-5-DEN 5 R5 (Kick formation) TWO-POINT CONVERSION ATTEMPT. T.Townsend rushes right end. ATTEMPT FAILS. DEN 0 KC 6, 10 plays, 65 yards, 5:42 drive, 7:25 elapsed H.Butker kicks 65 yards from KC 35 to end zone, Touchback. Denver Broncos at 7:35, (1st play from scrimmage 7:34) 1-10-DEN 25 (7:34) R. Wilson pass short right to C. Sutton ran ob at DEN 32 for 7 yards (L. Sneed). 2-3-DEN 32 (7:00) (Shotgun) L.Murray up the middle to DEN 36 for 4 yards (F.Clark). R1 (6:26) (Shotgun) R.Wilson pass incomplete short right to L.Murray (C.Dunlap). 1-10-DEN 36 2-10-DEN 36 (6:22) (Shotgun) R.Wilson right end to DEN 41 for 5 yards (L.Sneed). 3-5-DEN 41 (5:41) (Shotgun) R. Wilson pass incomplete deep left. Penalty on DEN-C.Fleming, Offensive Holding, declined. 4-5-DEN 41 (5:31) C. Waitman punts 50 yards to KC 9, Center-J. Bobenmoyer, fair catch by K. Toney. Kansas City Chiefs at 5:24 1-10-KC 9 (5:24) (Shotgun) P.Mahomes pass short right to T.Kelce to KC 12 for 3 yards (J.Harris). 2-7-KC 12 (4:44) (Shotgun) P.Mahomes pass short left to I.Pacheco to KC 21 for 9 yards (A.Singleton; D.Mathis). P6 (4:06) P.Mahomes pass short middle to T.Kelce to KC 27 for 6 yards (J.Jewell). 1-10-KC 21 2-4-KC 27 (3:26) (Shotgun) I.Pacheco left tackle to KC 30 for 3 yards (J.Harris). 3-1-KC 30 (2:48) (Shotgun) P.Mahomes pass incomplete short middle to T.Kelce [M.Purcell]. 4-1-KC 30 (2:42) T.Townsend punts 60 yards to DEN 10, Center-J.Winchester. K.Hinton to DEN 21 for 11 yards (L.Chenal). Denver Broncos at 2:32

P2

P3

1-10-DEN 21	(2:32) L.Murray right end to DEN 23 for 2 yards (T.McDuffie; L.Chenal).

2-8-DEN 23	(2:06) (Shotgun) R.Wilson pass short left to A.Beck to DEN 29 for 6 yards (L.Chena	1).
------------	--	-----

3-2-DEN 29 (1:25) (Shotgun) R.Wilson pass short right to J.Jeudy pushed ob at DEN 33 for 4 yards (J.Thornhill).

(:53) (Shotgun) L.Murray right tackle to DEN 35 for 2 yards (K.Saunders). 1-10-DEN 33

2-8-DEN 35 (:16) R. Wilson pass short middle to C. Edmonds to DEN 46 for 11 yards (N. Bolton).

END OF QUARTER		Time	F	irst D	owns		Efficiencies				
	Score	Poss	R	P	X	T	3 Down	4 Down			
Denver Broncos	0	6:26	1	2	0	3	1/3	0/0			
Kansas City Chiefs	6	8:34	1	5	0	6	1/3	1/1			

Second Quarter Play By Play 1/1/2023 Denver Broncos continued. 1-10-DEN 46 (15:00) C.Edmonds right end pushed ob at KC 49 for 5 yards (J.Thornhill). 2-5-KC 49 (14:20) (Shotgun) R.Wilson pass short right to J.Jeudy pushed ob at KC 46 for 3 yards (T.McDuffie). 3-2-KC 46 (13:38) (Shotgun) L.Murray up the middle to KC 45 for 1 yard (D.Harris). 4-1-KC 45 (13:09) R. Wilson up the middle to KC 43 for 2 yards (C. Jones). R4 1-10-KC 43 (12:34) R.Wilson pass short left to A.Beck to KC 39 for 4 yards (D.Harris; K.Saunders). 2-6-KC 39 (11:48) R. Wilson pass incomplete deep right. X5 PENALTY on KC-Ja. Watson, Defensive Holding, 5 yards, enforced at KC 39 - No Play. 1-10-KC 34 (11:40) C.Edmonds up the middle to KC 30 for 4 yards (N.Bolton). KC-N.Bolton was injured during the play. His return is Probable. 2-6-KC 30 (11:04) R. Wilson pass incomplete short right. 3-6-KC 30 (10:58) (Shotgun) R.Wilson pass incomplete short right to A.Okwuegbunam (B.Cook) [J.Reid]. 4-6-KC 30 (10:51) B.McManus 49 yard field goal is GOOD, Center-J.Bobenmoyer, Holder-C.Waitman. DEN 3 KC 6, 14 plays, 49 yards, 1 penalty, 6:46 drive, 4:14 elapsed B.McManus kicks 65 yards from DEN 35 to end zone, Touchback. Kansas City Chiefs at 10:46 1-10-KC 25 (10:46) I.Pacheco up the middle to KC 31 for 6 yards (J.Harris). 2-4-KC 31 (10:11) (Shotgun) P.Mahomes pass short right to S.Moore to KC 40 for 9 yards (J.Jewell). (9:31) (Shotgun) P.Mahomes pass deep right to K.Toney to DEN 22 for 38 yards (K.Jackson; J.Jewell). **P8** 1-10-KC 40 1-10-DEN 22 (8:38) (Shotgun) P.Mahomes pass short left to T.Kelce to DEN 10 for 12 yards (D.Mathis). DEN-D.Mathis was injured during the play. His return P9 is Questionable. 1-10-DEN 10 (8:10) (Shotgun) P.Mahomes pass incomplete short left to J.Smith-Schuster. 2-10-DEN 10 (8:01) (Shotgun) P.Mahomes pass incomplete short right to M.Valdes-Scantling (L.Jackson). 3-10-DEN 10 (7:57) (Shotgun) P.Mahomes pass short left intended for Ju.Watson INTERCEPTED by J.Simmons at DEN -5. Touchback. **Denver Broncos at 7:51** 1-10-DEN 20 (7:51) (Shotgun) R.Wilson pass short right to J.Jeudy pushed ob at DEN 23 for 3 yards (W.Gay). 2-7-DEN 23 (7:10) R. Wilson sacked at DEN 20 for -3 yards (G. Karlaftis). 3-10-DEN 20 (6:28) (Shotgun) R.Wilson pass deep middle to C.Sutton to DEN 38 for 18 yards (Ja.Watson) [M.Danna]. Р6 1-10-DEN 38 (5:50) R. Wilson pass incomplete short right to L. Murray (J. Reid). (5:45) (Shotgun) C.Edmonds left end to DEN 41 for 3 yards (W.Gay). 2-10-DEN 38 3-7-DEN 41 (5:05) (Shotgun) R.Wilson pass incomplete short left to C.Sutton (N.Bolton). 4-7-DEN 41 (4:59) C.Waitman punts 53 yards to KC 6, Center-J.Bobenmoyer. K.Toney to KC 13 for 7 yards (A.Singleton). FUMBLES (A.Singleton), RECOVERED by DEN-E.Saubert at KC 16. **Denver Broncos at 4:45** 1-10-KC 16 (4:45) (Shotgun) R.Wilson left end for 16 yards, TOUCHDOWN. R7 B.McManus extra point is GOOD, Center-J.Bobenmoyer, Holder-C.Waitman. DEN 10 KC 6, 1 plays, 16 yards, 0:05 drive, 10:20 elapsed B.McManus kicks 65 yards from DEN 35 to end zone, Touchback. Kansas City Chiefs at 4:40 1-10-KC 25 (4:40) (Shotgun) P.Mahomes pass deep right to K.Toney ran ob at DEN 48 for 27 yards. P10 1-10-DEN 48 (4:04) (Shotgun) I.Pacheco right end to DEN 47 for 1 yard (D.Williams, J.Harris). PENALTY on KC-T.Smith, Offensive Holding, 10 yards, enforced at DEN 48 - No Play. 1-20-KC 42 (3:44) (Shotgun) P.Mahomes pass short left to N.Gray pushed ob at DEN 46 for 12 yards (A.Singleton). 2-8-DEN 46 (3:08) (Shotgun) P.Mahomes pass deep right to J.McKinnon to DEN 18 for 28 yards (P.Surtain). P11 1-10-DEN 18 (2:21) (Shotgun) P.Mahomes pass short middle to K.Toney to DEN 15 for 3 yards (K.Jackson). Two-Minute Warning 2-7-DEN 15 (2:00) (Shotgun) P.Mahomes pass incomplete short middle. 3-7-DEN 15 (1:57) (Shotgun) P.Mahomes pass incomplete short right to J.Smith-Schuster. PENALTY on DEN-E.Bassey, Defensive Holding, 5 yards, enforced at DEN 15 - No Play. X12 (1:52) (Shotgun) P.Mahomes pass short left to J.McKinnon to DEN 6 for 4 yards (J.Jewell). 1-10-DEN 10 2-6-DEN 6 P13 (1:08) (Shotgun) P.Mahomes pass short right to J.McKinnon for 6 yards, TOUCHDOWN. H.Butker extra point is GOOD, Center-J.Winchester, Holder-T.Townsend.

DEN 10 KC 13, 7 plays, 75 yards, 1 penalty, 3:38 drive, 13:58 elapsed

Denver Broncos vs Kansas City Chiefs at GEHA Field at Arrowhead Stadium

H.Butker kicks 65 yards from KC 35 to end zone, Touchback.

Denver Broncos at 1:02

	1-10-DEN 25	(1:02) (Shotgun) R.Wilson pass short right to C.Edmonds pushed ob at DEN 26 for 1 yard (B.Cook).	
	2-9-DEN 26	(:57) (Shotgun) R.Wilson pass incomplete short right to A.Okwuegbunam.	
	3-9-DEN 26	(:54) (Shotgun) R.Wilson pass short middle to C.Edmonds to KC 47 for 27 yards (N.Bolton).	P8
		Timeout #1 by DEN at 00:43.	
	<u>1-10-KC 47</u>	(:43) (Shotgun) R.Wilson pass short left to C.Sutton to KC 39 for 8 yards (Ja.Watson).	
		Timeout #2 by DEN at 00:36.	
	2-2-KC 39	(:36) (Shotgun) R.Wilson pass short right to C.Sutton to KC 28 for 11 yards (N.Bolton; B.Cook).	P9
	<u>1-10-KC 28</u>	(:16) (No Huddle, Shotgun) R.Wilson sacked at KC 36 for -8 yards (T.McDuffie). FUMBLES (T.McDuffie) [T.McDuffie], RECOVERED by KC-G.Karlaftis at KC 40.	
		The Replay Official reviewed the fumble ruling, and the play was Upheld. The ruling on the field stands.	
K	ansas City Chiefs a	t 0:11	

Kansas City Chiefs at 0:11

1-10-KC 40	(:11) (Shotgun) P.Mahomes pass deep right to Ju. Watson ran ob at DEN 33 for 27 yards [J.Cooper].	P14
	The Replay Official reviewed the pass completion ruling, and the play was Upheld. The ruling on the field stands.	

(:05) H.Butker 51 yard field goal is BLOCKED (E.Uwazurike), Center-J.Winchester, Holder-T.Townsend. 1-10-DEN 33

END OF QUARTER		Time	F	irst D	owns		Effici	encies
	Score	Poss	R	P	X	T	3 Down	4 Down
Denver Broncos	10	8:16	2	3	1	6	2/5	1/1
Kansas City Chiefs	13	6:44	0	7	1	8	0/1	0/0

Play By Play Third Quarter 1/1/2023

KC elects to Receive, and DEN elects to defend the West goal.

B.McManus kicks 65 yards from DEN 35 to end zone, Touchback.

Kansas	City	Chiefe	of.	15.00
Kansas	UIIIV	Unieis	aı	15:00

1-10-KC 25	(15:00) I.Pacheco left end to KC 27 for 2 yards (K.Jackson).
2-8-KC 27	(14:21) (Shotgun) P.Mahomes pass incomplete deep right to S.Moore.
3-8-KC 27	(14:16) (Shotgun) P.Mahomes pass incomplete deep right to M.Valdes-Scantling (K.Williams) [D.Williams]. KC-J.Thuney was injured during the play. His return is Probable.
4-8-KC 27	(14:09) T.Townsend punts 49 yards to DEN 24, Center-J.Winchester, fair catch by K.Hinton.

Denver Broncos at 14:01

1-10-DEN 24	(14:01) (Shotgun) R.Wilson pass short middle to E.Saubert to DEN 48 for 24 yards (T.McDuffie; W.Gay).	P10
1-10-DEN 48	(13:17) C.Edmonds right end ran ob at KC 40 for 12 yards (J.Reid).	
	PENALTY on DEN-E.Saubert, Offensive Holding, 10 yards, enforced at KC 48.	
1-16-DEN 42	(12:50) (Shotgun) R.Wilson pass short right to L.Murray to DEN 42 for no gain (F.Clark).	
2-16-DEN 42	(12:11) (Shotgun) R.Wilson pass incomplete short middle to K.Hinton.	
3-16-DEN 42	(12:04) (Shotgun) R.Wilson pass short right to L.Murray to DEN 43 for 1 yard (F.Clark).	

Kansas City Chiefs at 11:18

4-15-DEN 43

1-10-KC 20	(11:18) (Shotgun) P.Mahomes pass incomplete short right to M.Valdes-Scantling.
2-10-KC 20	(11:14) (Shotgun) P.Mahomes pass incomplete deep left to M.Valdes-Scantling.
3-10-KC 20	(11:08) (Shotgun) P.Mahomes scrambles right end pushed ob at KC 24 for 4 yards (J.Cooper).
4-6-KC 24	(10:33) T.Townsend punts 48 yards to DEN 28, Center-J.Winchester. K.Hinton to DEN 37 for 9 yards (L.Chenal; M.Burton).

(11:27) C. Waitman punts 57 yards to end zone, Center-J. Bobenmoyer, Touchback.

Denver Broncos at 10:23

1-10-DEN 37	(10:23) (Shotgun) L.Murray left guard to DEN 42 for 5 yards (D.Nnadi).	
2-5-DEN 42	(10:01) R.Wilson pass short middle to L.Murray to DEN 49 for 7 yards (N.Bolton; L.Chenal).	P11
<u>1-10-DEN 49</u>	(9:18) R.Wilson pass short right to E.Saubert to DEN 47 for -2 yards (J.Thornhill).	
2-12-DEN 47	(8:34) (Shotgun) L.Murray up the middle to KC 34 for 19 yards (J.Reid; J.Thornhill).	R12
<u>1-10-KC 34</u>	(7:55) L.Murray right end to KC 29 for 5 yards (J.Thornhill; N.Bolton).	
2-5-KC 29	(7:09) PENALTY on KC-C. Jones, Neutral Zone Infraction, 4 yards, enforced at KC 29 - No Play.	
2-1-KC 25	(6:41) R.Wilson pass deep middle to A.Okwuegbunam for 25 yards, TOUCHDOWN.	P13
	B.McManus extra point is GOOD, Center-J.Bobenmoyer, Holder-C.Waitman.	

DEN 17 KC 13, 6 plays, 63 yards, 1 penalty, 3:48 drive, 8:25 elapsed

B.McManus kicks 65 yards from DEN 35 to end zone, Touchback.

Kansas City Chiefs at 6:35

1-10-KC 25	(6:35) (Shotgun) P.Mahomes pass incomplete short left to T.Kelce (L.Jackson).
2-10-KC 25	(6:30) (Shotgun) P.Mahomes pass incomplete deep right to T.Kelce (J.Jewell).
3-10-KC 25	(6:23) (Shotgun) P.Mahomes scrambles right end to KC 27 for 2 yards (J.Cooper).
4-8-KC 27	(5:42) T.Townsend punts 56 yards to DEN 17, Center-J.Winchester, fair catch by K.Hinton.

Denver Broncos at 5:34

1-10-DEN 17	(5:34) L.Murray up the middle to DEN 16 for -1 yards (C.Dunlap).
2-11-DEN 16	(4:55) K.Hinton right end to DEN 16 for no gain (W.Gay).
3-11-DEN 16	(4:17) (Shotgun) R.Wilson pass deep right to C.Sutton to KC 40 for 44 yards (Ja.Watson).
	PENALTY on DEN-C.Sutton, Offensive Pass Interference, 8 yards, enforced at DEN 16 - No Play.
3-19-DEN 8	(3:44) (Shotgun) C.Edmonds up the middle to DEN 18 for 10 yards (T.McDuffie).
4-9-DEN 18	(3:05) C.Waitman punts 54 yards to KC 28, Center-J.Bobenmoyer. K.Toney pushed ob at KC 35 for 7 yards (D.Turner-Yell).

Kansas City Chiefs at 2:56

1-10-KC 35	(2:56) (Shotgun) P.Mahomes pass short left to S.Moore to KC 41 for 6 yards (K.Jackson).	
2-4-KC 41	(2:27) (Shotgun) I.Pacheco right guard to KC 47 for 6 yards (D.Williams).	R15
<u>1-10-KC 47</u>	(1:48) (Shotgun) P.Mahomes scrambles left end to 50 for 3 yards (A.Singleton).	
2-7-50	(1:08) (Shotgun) P.Mahomes pass short right to J.Smith-Schuster pushed ob at DEN 39 for 11 yards (L.Jackson).	P16
1-10-DEN 39	(:34) (Shotgun) P.Mahomes pass deep left to M.Valdes-Scantling to DEN 17 for 22 yards (L.Jackson).	P17

Denver Broncos vs Kansas City Chiefs at GEHA Field at Arrowhead Stadium

END OF QUARTER		Time	First Downs				Efficiencies	
	Score	Poss	R	P	X	T	3 Down	4 Down
Denver Broncos	17	9:09	1	3	0	4	0/2	0/0
Kansas City Chiefs	13	5:51	1	2	0	3	0/3	0/0

Play By Play

Fourth Quarter

1/1/2023

Kansas City Chiefs continued.

1-10-DEN 17 (15:00) P.Mahomes pass short middle to B.Bell for 17 yards, TOUCHDOWN.

P18

H.Butker extra point is GOOD, Center-J.Winchester, Holder-T.Townsend.

DEN 17 KC 20, 6 plays, 65 yards, 3:06 drive, 0:10 elapsed

H.Butker kicks 65 yards from KC 35 to end zone, Touchback.

Denver Broncos at 14:50

1-10-DEN 25 (14:50) R.Wilson pass deep left intended for J.Jeudy INTERCEPTED by L.Sneed [C.Dunlap] at DEN 42. L.Sneed to DEN 17 for 25 yards

(C.Sutton). KC-L.Sneed was injured during the play. His return is Questionable.

Kansas City Chiefs at 14:31

4 40 DENTAG	(1101) (01	1 1 1
1-10-DEN 17	(14:31) (Shotgun) P.Mahomes pass short left to I.Pache	eco pushed ob at DEN 8 for 9 vards (K. Jackson).

2-1-DEN 8 (14:02) I.Pacheco up the middle to DEN 6 for 2 yards (A.Singleton; J.Cooper).

R19

1-6-DEN 6 (13:21) (Shotgun) P.Mahomes pass short right to K.Toney to DEN 3 for 3 yards (A.Singleton, W.Ray).

(12:40) (Shotgun) P.Mahomes pass short left to J.McKinnon for 3 yards, TOUCHDOWN.

H.Butker extra point is GOOD, Center-J.Winchester, Holder-T.Townsend.

P20

DEN 17 KC 27, 4 plays, 17 yards, 1:55 drive, 2:24 elapsed

H.Butker kicks 65 yards from KC 35 to end zone, Touchback.

Denver Broncos at 12:36

2-10-DEN 36

2-3-DEN 3

-10-DEN 25 (12:36) (Shotgun) L.Murray up t	e to DEN 36 for 11 yards (W.Gay, J.Reid).	R1
-10-DEN 25 (12:36) (Shotgun) L.Murray up t	to DEN 36 for 11 yards (W.Gay, J.Reid).	I

1-10-DEN 36 (12:02) (Shotgun) R.Wilson pass incomplete short right to K.Hinton.

(11:57) (Shotgun) R.Wilson pass short right to A.Okwuegbunam to DEN 40 for 4 yards (Ja.Watson) [F.Clark].

3-6-DEN 40 (11:09) (Shotgun) R.Wilson pass incomplete short middle to J.Jeudy.

PENALTY on KC-J.Williams, Defensive Pass Interference, 7 yards, enforced at DEN 40 - No Play. X15

1-10-DEN 47 (11:05) (Shotgun) R.Wilson pass short right to J.Jeudy to KC 43 for 10 yards (Ja.Watson).

P16

1-10-KC 43 (10:28) (Shotgun) L.Murray right tackle to KC 40 for 3 yards (W.Gay).

2-7-KC 40 (9:46) (Shotgun) R.Wilson sacked at KC 48 for -8 yards (K.Saunders).

3-15-KC 48 (9:03) (Shotgun) R.Wilson pass short left to L.Murray to KC 40 for 8 yards (W.Gay; N.Bolton).

4-7-KC 40 (8:10) (Shotgun) R.Wilson pass short left intended for L.Murray INTERCEPTED by N.Bolton [F.Clark] at KC 30. N.Bolton pushed ob at KC 38

for 8 yards (Q.Bailey).

PENALTY on KC-J.Williams, Illegal Use of Hands, 5 yards, enforced at KC 40 - No Play.

X17

1-10-KC 35 (7:56) (Shotgun) R.Wilson pass short right to J.Jeudy pushed ob at KC 28 for 7 yards (Ja.Watson).

2-3-KC 28 (7:32) (Shotgun) R.Wilson pass short left to E.Saubert to KC 20 for 8 yards (T.McDuffie).

P18

1-10-KC 20 (7:07) (No Huddle, Shotgun) R.Wilson pass incomplete deep left to C.Sutton.

2-10-KC 20 (7:02) (Shotgun) R.Wilson pass short right to A.Okwuegbunam to KC 4 for 16 yards (Ja.Watson; N.Bolton).

P19 R20

B.McManus extra point is GOOD, Center-J.Bobenmoyer, Holder-C.Waitman.

(6:21) (Shotgun) R.Wilson scrambles right end for 4 yards, TOUCHDOWN.

DEN 24 KC 27, 12 plays, 75 yards, 2 penalties, 6:22 drive, 8:46 elapsed

B.McManus kicks 65 yards from DEN 35 to end zone, Touchback.

Kansas City Chiefs at 6:14

1-4-KC 4

1-10-KC 25	(6:14) (Shotgun) J.McKinnon left end to KC 29 for 4 yards (J.Harris; J.Jewell).
1 10 110 23	(0.17) (Shotgan) siliteramon left end to the 25 for 1 juices (silitaris, sile wen).

2-6-KC 29 (5:36) (Shotgun) P.Mahomes pass short right to J.Smith-Schuster pushed ob at KC 39 for 10 yards (L.Jackson).

P21

1-10-KC 39 (4:57) (Shotgun) P.Mahomes pass short right to T.Kelce to KC 41 for 2 yards (J.Simmons).

2-8-KC 41 (4:12) (Shotgun) P.Mahomes pass incomplete short right to J.McKinnon.

3-8-KC 41 (4:07) (Shotgun) P.Mahomes pass incomplete short left to M.Valdes-Scantling.

4-8-KC 41 (4:03) T.Townsend punts 50 yards to DEN 9, Center-J.Winchester. K.Hinton to DEN 26 for 17 yards (N.Johnson). DEN-P.Locke was injured during the play. His return is Questionable.

Denver Broncos at 3:53

1-10-DEN 26 (3.53) (Shotgun) R Wilson pass short left to Lleudy to DEN 37 for 11 yards (N Bolton: I Tho	rnhill)

P21

1-10-DEN 37 (3:06) (Shotgun) C.Edmonds up the middle to DEN 42 for 5 yards (F.Clark).

2-5-DEN 42 (2:34) (Shotgun) R.Wilson pass short right to J.Jeudy to DEN 42 for no gain (Ja.Watson).

Two-Minute Warning

3-5-DEN 42	(2:00) (Shotgun) C.Edmonds right guard to DEN 45 for 3 yards (C.Jo	ones)
3-3-DLN 4 2	(2.00) (Shotgan) C.Lamonas right guard to DEN 43 for 3 yards (C.5)	mes).

4-2-DEN 45 (1:21) (Shotgun) R.Wilson sacked at DEN 36 for -9 yards (C.Jones).

Denver Broncos vs Kansas City Chiefs at GEHA Field at Arrowhead Stadium

Kansas City Chiefs at 1:19

1-10-DEN 36	(1:19) I.Pacheco up the middle to DEN 34 for 2 yards (D.Williams; M.Purcell).	
	Timeout #1 by DEN at 01:14.	
2-8-DEN 34	(1:14) I.Pacheco up the middle to DEN 31 for 3 yards (J.Cooper; J.Jewell).	
	Timeout #2 by DEN at 01:10.	
3-5-DEN 31	(1:10) (Shotgun) P.Mahomes pass short left to T.Kelce to DEN 25 for 6 yards (K.Jackson).	P22
	Timeout #3 by DEN at 00:41.	
1-10-DEN 25	(:41) P.Mahomes kneels to DEN 26 for -1 yards.	

END OF QUARTER		Time	F	irst D	owns		Efficiencies		
	Score	Poss	R	P	X	T	3 Down	4 Down	
Denver Broncos	24	9:15	2	4	2	8	0/2	0/1	
Kansas City Chiefs	27	5:45	1	4	0	5	1/2	0/0	

Miscellaneous Statistics Report

Denver Broncos vs Kansas City Chiefs 1/1/2023 at GEHA Field at Arrowhead Stadium

Ten Longest Plays for Denver Broncos

Yards	Qtr	Play Start	Play Description
27	2	3-9-DEN 26	(:54) (Shotgun) R.Wilson pass short middle to C.Edmonds to KC 47 for 27 yards (N.Bolton).
25	3	2-1-KC 25	(6:41) R.Wilson pass deep middle to A.Okwuegbunam for 25 yards, TOUCHDOWN.
24	3	1-10-DEN 24	(14:01) (Shotgun) R.Wilson pass short middle to E.Saubert to DEN 48 for 24 yards (T.McDuffie; W.Gay).
19	3	2-12-DEN 47	(8:34) (Shotgun) L.Murray up the middle to KC 34 for 19 yards (J.Reid; J.Thornhill).
18	2	3-10-DEN 20	(6:28) (Shotgun) R.Wilson pass deep middle to C.Sutton to DEN 38 for 18 yards (Ja.Watson) [M.Danna].
16	2	1-10-KC 16	(4:45) (Shotgun) R.Wilson left end for 16 yards, TOUCHDOWN.
16	4	2-10-KC 20	(7:02) (Shotgun) R.Wilson pass short right to A.Okwuegbunam to KC 4 for 16 yards (Ja.Watson; N.Bolton).
11	1	2-8-DEN 35	(:16) R.Wilson pass short middle to C.Edmonds to DEN 46 for 11 yards (N.Bolton).
11	2	2-2-KC 39	(:36) (Shotgun) R.Wilson pass short right to C.Sutton to KC 28 for 11 yards (N.Bolton; B.Cook).
11	4	1-10-DEN 25	(12:36) (Shotgun) L.Murray up the middle to DEN 36 for 11 yards (W.Gay, J.Reid).

Ten Longest Plays for Kansas City Chiefs

Touchdown Scoring Information

KC

KC

B.Bell

H.Butker

Yards	Qtr	Play Start	Play Description
38	2	1-10-KC 40	(9:31) (Shotgun) P.Mahomes pass deep right to K.Toney to DEN 22 for 38 yards (K.Jackson; J.Jewell).
28	2	2-8-DEN 46	(3:08) (Shotgun) P.Mahomes pass deep right to J.McKinnon to DEN 18 for 28 yards (P.Surtain).
27	2	1-10-KC 25	(4:40) (Shotgun) P.Mahomes pass deep right to K.Toney ran ob at DEN 48 for 27 yards.
27	2	1-10-KC 40	(:11) (Shotgun) P.Mahomes pass deep right to Ju.Watson ran ob at DEN 33 for 27 yards [J.Cooper].
22	3	1-10-DEN 39	(:34) (Shotgun) P.Mahomes pass deep left to M.Valdes-Scantling to DEN 17 for 22 yards (L.Jackson).
18	1	1-10-DEN 23	(8:24) (Shotgun) P.Mahomes pass short right to S.Moore to DEN 5 for 18 yards (K.Jackson).
17	4	1-10-DEN 17	(15:00) P.Mahomes pass short middle to B.Bell for 17 yards, TOUCHDOWN.
12	2	1-10-DEN 22	(8:38) (Shotgun) P.Mahomes pass short left to T.Kelce to DEN 10 for 12 yards (D.Mathis). DEN-D.Mathis was injured during
12	2	1-20-KC 42	(3:44) (Shotgun) P.Mahomes pass short left to N.Gray pushed ob at DEN 46 for 12 yards (A.Singleton).
11	1	1-10-DEN 34	(9:04) P.Mahomes pass short left to J.McKinnon to DEN 23 for 11 yards (A.Singleton; P.Surtain).

VISITOR	R Denver Broncos					3 4		0		0					
HOME	Kansas City Chiefs							0	0						
Player S	Scoring Information														
Club Pl	layer	TD	Rush TD	Rec KO) TD	Punt In	t TD	Fum TD	Misc TD	FG	ХP	2Pt Rush	2Pt Rec	Sfty	Points
DEN R.	.Wilson	0	2	0	0	0	0	0	0	0	0	0	0	0	12
DEN A.	.Okwuegbunam	0	0	1	0	0	0	0	0	0	0	0	0	0	6
DEN B.	.McManus	0	0	0	0	0	0	0	0	1	3	0	0	0	6
KC J.I	McKinnon	0	0	2	0	0	0	0	0	0	0	0	0	0	12
KC I.I	Pacheco	0	1	0	0	0	0	0	0	0	0	0	0	0	6

0

0

0

0

0

0

3

Offense

Defense Special Teams

0

6

3

Possession Detail	First Ha	alf	Second	Half	Game			
	Visitor	Home	Visitor	Home	Visitor	Home		
Largest Lead	4	6	4	10	4	10		
Drives Leading	1	3	1	5	2	8		
Time of Possession Leading	0:05	5:58	2:38	7:29	2:43	13:27		
Largest Deficit	-6	-4	-10	-4	-10	-4		
Drives Trailing	4	1	5	2	9	3		
Time of Possession Trailing	12:54	3:38	15:46	4:07	28:40	7:45		
Times Score Tied Up		0		0		0		
Lead Changes		3		2		5		

Playtime Percentage

Percent of playtime per player on offense, defense and special teams (Unofficial)

Percent of playtime per player on offense, defense and special teams (Unofficial Denver Broncos Kansas Cit							<i>Inofficial)</i> Isas City Chi	efs			
		Offense	Defense	Special T	eams			Offense	Defense	Special	Teams
C Fleming	Т	70 100%		4	14%	A Wylie	G	60 100%		5	17%
G Glasgow	G	70 100%		4	14%	C Humphrey	С	60 100%		5	17%
Q Meinerz	G	70 100%		4	14%	O Brown	Т	60 100%		5	17%
R Wilson	QB	70 100%				T Smith	G	60 100%		5	17%
B Turner	Т	70 100%				P Mahomes	QB	60 100%			
J Jeudy	WR	62 89%				T Kelce	TE	52 87%			
C Sutton	WR	57 81%				M Valdes-Scantling	WR	50 83%			
L Murray	RB	42 60%				J Thuney	G	41 68%			
D Risner	G	41 59%				J Smith-Schuster	WR	39 65%			
C Edmonds	RB	41 59%				N Gray	TE	33 55%		20	69%
A Okwuegbunam	TE	37 53%				J McKinnon	RB	29 48%		12	41%
K Hinton	WR	33 47%		9	31%	I Pacheco	RB	27 45%		5	17%
Q Bailey	T	29 41%		4	14%	J Watson	WR	22 37%		3	10%
E Saubert	TE	24 34%		14	48%	K Toney	WR	19 32%		5	17%
E Tomlinson	TE	23 33%		9	31%	N Allegretti	G	19 32%		5	17%
B Johnson	WR	14 20%		3	10%	S Moore	WR	15 25%			
A Beck	TE	13 19%		15	52%	B Bell	TE	8 13%		5	17%
J Virgil	WR	4 6%		19	66%	R Jones	RB	4 7%			
J Jewell	LB		60 100%	1	3%	M Burton	FB	2 3%		16	55%
J Simmons	FS		60 100%	1	3%	T McDuffie	СВ		70 100%	5	17%
P Surtain	CB		60 100%	1	3%	J Reid	SS		70 100%	4	14%
K Jackson	SS		60 100%		200/	J Thornhill	FS		70 100%		
J Cooper	LB		46 77%	11	38%	N Bolton	LB		69 99%	4	14%
D Williams	DT		43 72%	6	21%	L Sneed	СВ		56 80%		
J Harris	DE		42 70%	7	240/	F Clark	DE		53 76%		
L Jackson	CB		41 68%	7	24% 34%	C Jones	DT		49 70%		
A Singleton K Williams	LB CB		40 67% 39 65%	10	34%	J Watson	СВ		48 69%	10	34%
N Bonitto	LB		39 65% 37 62%	1 1	3%	W Gay	LB		44 63%		
M Purcell	NT		36 60%	9	31%	G Karlaftis	DE		36 51%	4	14%
J Kongbo	DE		20 33%	9	31%	K Saunders	DT		35 50%	4	14%
E Uwazurike	DE		19 32%	6	21%	C Dunlap	LB		35 50%		
D Mathis	СВ		19 32%	1	3%	M Danna	DE		34 49%	4	14%
W Ray	DE		15 25%	19	66%	L Chenal	LB		22 31%	24	83%
M Henningsen	DE		12 20%	18	62%	B Williams	NT		20 29%		
E Garcia	DT		7 12%			B Cook	SS		19 27%	20	69%
E Bassey	СВ		3 5%	19	66%	J Williams	СВ		14 20%	14	48%
J Strnad	LB			24	83%	D Nnadi	DT		14 20%	4	14%
P Locke	FS			24	83%	D Harris	LB		12 17%	19	66%
D Turner-Yell	SS			19	66%	C Lammons	СВ			24	83%
R Wilborn	LB			14	48%	J Cochrane	LB			20	69%
B McManus	K			9	31%	D Bush	SS			18	62%
C Waitman	Р			9	31%	J Winchester	LS			10	34%
J Bobenmoyer	LS			9	31%	H Butker	K			10	34%
C DiLauro	Т			4	14%	N Johnson	DB			10	34%

M Mack	RB	1	1 39	%	T Townsend	Р	10	0	34%
					P Wanogho	Т	į	5	17%
					L Niang	Т	!	5	17%