

BYE WEEK RELEASE



GAME RELEASE

714.540.7100 * chargers.com * @chargers



Josh.Rupprecht@chargers.nfl.com Brock.Anderson@chargers.nfl.com Jennifer.Rojas@chargers.nfl.com Lauren.Meyer@chargers.nfl.com Jamaal.LaFrance@chargers.nfl.com

Danny, Markino@chargers.nfl.com

BOLTS ENTER THE BREAK ATOP

The Los Angeles Chargers enter the bye week tied for the best record in the division for the first time since the team went into its Week 6 bye week tied for the AFC West lead in 2012. The Bolts are 2-0 against division opponents, joining the Tennessee Titans as the only AFC squads to win multiple divisional games so far this season.

After a record-setting rookie season, quarterback Justin Herbert has continued to showcase his talents as one of the best in football. He has completed 161 passes of 246 attempts this season (65.4 pct.) for 1,771 yards and 14 touchdowns with four interceptions (98.8 rating). Herbert has orchestrated three come-from-behind victories in the fourth quarter and topped 300 passing yards in three games, setting the record for most 300-yard performances in the first two seasons of a career.

The offense also features four players with at least 20 receptions on the year headlined by wide receivers Keenan Allen (39 catches) and Mike Williams (33). Allen has continued to be one of the NFL's most dangerous receivers on third down and ranks third in the AFC in receptions. Williams' six touchdown grabs are a conference-best and ranks third in receiving yards (498).

Los Angeles tight end Jared Cook has 21 catches on the season, including a pair of touchdowns. The team's Swiss-Army knife is running back Austin Ekeler, who has put up 598 yards from scrimmage and seven touchdowns. He has hauled in 27 passes, including three scores, and is one receiving score from becoming the youngest running back in the common draft era (since 1967) to reach 20 career touchdown catches.

Defensively, outside linebacker Joey Bosa has 3.5 sacks on the year and became the fastest Charger to reach 50 career sacks, doing so in 67 games. Meanwhile, safety Derwin James Jr., is the only AFC defender this season to post 50 tackles, an interception and multiple sacks. He is just the third defensive back since 2000 to do so in a team's first six games of a season. Rookie cornerback Asante Samuel Jr., and linebacker Kyzir White each have two interceptions on the year. Samuel won NFL Defensive Rookie of the Month for September for his performance during the month.

The Bolts are back on the gridiron on Halloween, hosting the New England Patriots at SoFi Stadium. The team is slated to play a pair of primetime home games in the back half of the schedule - Sunday Night Football on Nov. 21 against Pittsburgh and Thursday Night Football on Dec. 16 against Kansas City.

- The Chargers pass defense is ranked No. 3 in the NFL this season, allowing just 201.8 net passing yards per game. The Bolts have ended the season with a top-three pass defense just twice in the last decade (2017 and 2010).
- This season, the Bolts have scored 59 points in the fourth quarter, the most in the NFL in 2021. Of those fourth-quarter points, 26 of them came in the Week 5 win over Cleveland, good for the fourth-most points scored in a single fourth quarter in Chargers history.
- QB Justin Herbert eclipsed 6,000 career passing yards in his 21st NFL game, becoming the second-fastest player to do so in history.
- In his 67th NFL game, OLB Joey Bosa reached 50 career sacks. He became the fourth Charger since sacks became an official statistic in 1982 to eclipse 50 sacks and did so faster than any Charger in history.

	6E A	-		-
PRE	SEA	50 1	N (I	-2)

Wk	Date	Opponent	TV	Result
1	Sat., Aug. 14	at L.A. Rams	KCBS	W, 13-6
2	Sun., Aug. 22	SAN FRANCISCO	KCBS	L, 15-10
3	Sat., Aug. 28	at Seattle	KCBS	L, 27-0

REGULAR SEASON (4-2)

Wk	Date	Opponent	TV	Time*/Res.
1	Sun., Sept. 12	at Washington	CBS	W, 20-16
2	Sun., Sept. 19	DALLAS	CBS	L, 20-17
3	Sun., Sept. 26	at Kansas City	CBS	W, 30-24
4	Mon., Oct. 4	LAS VEGAS	ESPN	W, 28-14
5	Sun., Oct. 10	CLEVELAND	CBS	W, 47-42
6	Sun., Oct. 17	at Baltimore	CBS	L, 34-6
7	_	BYE	_	_
8	Sun., Oct. 31	NEW ENGLAND	CBS	1:05 p.m.
9	Sun., Nov. 7	at Philadelphia	CBS	1:05 p.m.
10	Sun., Nov. 14	MINNESOTA	FOX	1:05 p.m.
11	Sun., Nov. 21	PITTSBURGH	NBC	5:20 p.m.
12	Sun., Nov. 28	at Denver	CBS	1:05 p.m.
13	Sun., Dec. 5	at Cincinnati	FOX	10:00 a.m.
14	Sun., Dec. 12	N.Y. GIANTS	FOX	1:05 p.m.
15	Thurs., Dec. 16	KANSAS CITY	FOX	5:20 p.m.
16	Sun., Dec. 26	at Houston	CBS	10:00 a.m.
17	Sun., Jan. 2	DENVER	CBS	1:05 p.m.
18	Sun., Jan. 9	at Las Vegas	CBS	1:25 p.m.
			*A/	ll Times Pacific

HOME GAMES IN CAPS

Team	W	L	T	Pct.	PF	PA
L.A. Chargers	4	2	0	.667	148	150
Las Vegas	4	2	0	.667	147	144
Denver	3	3	0	.500	126	110
Kansas City	3	3	0	.500	185	176

Content	Page	Content	Page
The 2021 Schedule.	2	Austin Ekeler Notes	s22
Bolts at the Break .	3	Mike Williams Note	s 24
Tom Telesco	4	Joey Bosa Notes	25
Brandon Staley	6	Other Player Notes	27
Assistant Coaches.	7	2021 Statistics	28
Team Notes	8	2021 Game Summa	ries30
Uniform Records		Rosters & Transaction	ons33
Justin Herbert Note	s12	Media Information .	38
Keenan Allen Notes	19		

	SERIES BREAKDOWN	2021 RECORD	NOTES
SON	ALL-TIME: 5-7-0 HOME: 3-2-0 AWAY: 2-5-0 LAST: W, 20-16 — 2021 at Washington	OVERALL: 2-4-0 HOME: 1-3-0 AWAY: 1-1-0 2020 POSTSEASON: NFC W.C.	The Chargers have won four of the last five matchups in the series with Washington. Every game in the series since 1980 has seen the Bolts top 20 points scored, including the 17-point home victory in 2017 that saw the Los Angeles offense sport a 300-yard passer and a pair of 100-yard receivers.
	ALL-TIME: 5-7-0 HOME: 2-5-0 AWAY: 3-2-0 LAST: L, 20-17 — 2021 vs. Cowboys	OVERALL: 5-1-0 HOME: 3-0-0 AWAY: 2-1-0 2020 POSTSEASON: N/A	The Bolts are riding a three-game winning streak in the series, most recently winning by 22 points in Dallas on Thanksgiving in 2017. That game saw Keenan Allen register a touchdown and 172 yards on 11 catches — the most receptions by any player in history against the Cowboys on Thanksgiving.
	ALL-TIME: 57-64-1 HOME: 31-28-1 AWAY: 26-36-0 LAST: W, 30-24 — 2021 at Chiefs	OVERALL: 3-3-0 HOME: 1-2-0 AWAY: 2-1-0 2020 POSTSEASON: Super Bowl	Six of the past 11 games at Kansas City have been decided by seven or fewer points. The Chargers have won nine of the past 17 home games against the Chiefs. The Bolts have played the Chiefs three times on Thursday, holding a 2-1 advantage in those games.
RAIDERS	ALL-TIME: 56-65-2 HOME: 28-33-1 AWAY: 28-32-1 LAST: W, 28-14 — 2021 vs. Raiders	OVERALL: 4-2-0 HOME: 2-1-0 AWAY: 2-1-0 2020 POSTSEASON: N/A	The Chargers have won 12 of the past 18 home contests against the Raiders, scoring 20-plus points in all but five of those matchups. After a come-frombehind overtime victory on <i>Thursday Night Football</i> last year, Los Angeles has won 12 of the past 17 games against the Raiders on the road.
	ALL-TIME: 18-9-1 HOME: 9-4-0 AWAY: 9-5-1 LAST: W, 47-42 — 2021 vs. Browns	OVERALL: 3-3-0 HOME: 2-1-0 AWAY: 1-2-0 2020 POSTSEASON: AFC Div.	Winners of 12 of the last 16 matchups with Cleveland, the Chargers hold a 17-9-1 advantage in the regular-season series against the Browns. The Bolts have won each home game in the series since 1995 and are also undefeated in all 12 matchups when scoring 25-plus points against the Browns.
B	ALL-TIME: 5-8-0 HOME: 4-4-0 AWAY: 1-4-0 LAST: L, 34-6 — 2021 at Ravens	OVERALL: 5-1-0 HOME: 3-0-0 AWAY: 2-1-0 2020 POSTSEASON: AFC Div.	The matchup against the Ravens will mark the 13th regular-season meeting between the teams, with Baltimore holding a 7-5 advantage in the series. The Chargers beat the Ravens in the 2018 AFC Wild Card matchup, 23-17, after the defense posted a postseason franchise-record-tying seven sacks.
, se	ALL-TIME: 14-23-2 HOME: 6-11-1 AWAY: 8-12-1 LAST: L, 45-0 — 2020 vs. Patriots	OVERALL: 2-4-0 HOME: 0-4-0 AWAY: 2-0-0 2020 POSTSEASON: N/A	Los Angeles will host New England for the second-straight season. The Bolts defeated the Patriots for the 1963 AFL title that saw running back Keith Lincoln post pro football's lone postseason performance with 200 rushing yards and 100 receiving yards.
	ALL-TIME: 7-5-0 HOME: 5-2-0 AWAY: 2-3-0 LAST: L, 26-24 — 2017 vs. Eagles	OVERALL: 2-4-0 HOME: 0-3-0 AWAY: 2-1-0 2020 POSTSEASON: N/A	The Bolts play in the City of Brotherly Love for the first time since a three-point win in 2013. Of the 12 matchups in series history between the teams, 10 were decided by one score. The Chargers hold a 6-1 mark all-time against the Eagles when scoring at least 20 points.
	ALL-TIME: 6-7-0 HOME: 3-2-0 AWAY: 3-5-0 LAST: L, 39-10 — 2019 vs. Vikings	OVERALL: 3-3-0 HOME: 2-1-0 AWAY: 1-2-0 2020 POSTSEASON: N/A	The matchup will mark the fourth home game for the Bolts against Minnesota since 1981. The series record with the Vikings is 6-7, but the Chargers hold a 3-2 advantage when playing at home. Los Angeles has scored 24 points or more in four of the five home matchups against Minnesota.
Steelers	ALL-TIME: 8-23-0 HOME: 6-9-0 AWAY: 2-14-0 LAST: L, 24-17 — 2019 vs. Steelers	OVERALL: 3-3-0 HOME: 2-2-0 AWAY: 1-1-0 2020 POSTSEASON: AFC W.C.	The Chargers play Pittsburgh for the 32nd matchup in history, with the teams splitting the last four bouts. Each of the last four games have been decided by seven or fewer points, including the 2018 <i>Sunday Night Football</i> win by three points that saw the Bolts overcome a 16-point deficit in the second half.
The state of the s	ALL-TIME: 53-68-1 HOME: 35-26-0 AWAY: 18-42-1 LAST: W, 19-16 — 2020 vs. Broncos	OVERALL: 3-3-0 HOME: 1-3-0 AWAY: 2-1-0 2020 POSTSEASON: N/A	Nine of the last 11 matchups in the Mile High City have been decided by one score, including five of them by less than seven points. The Bolts hold a 35-26 regular-season home record against Denver. The Chargers have posted 20-plus points in 10 of the past 15 home contests against the Broncos.
18	ALL-TIME: 21-14-0 HOME: 11-7-0 AWAY: 10-7-0 LAST: W, 16-13 — 2020 at Bengals	OVERALL: 4-2-0 HOME: 2-1-0 AWAY: 2-1-0 2020 POSTSEASON: N/A	The game will mark the second matchup between the Chargers and Bengals in as many seasons, as Los Angeles won in the season opener at Cincinnati last season, 16-13. The Week 1 contest brought the Bolts to a 21-14 record against the Bengals, including 10-7 on the road.
ny	ALL-TIME: 7-5-0 HOME: 3-2-0 AWAY: 4-3-0 LAST: W, 27-22 — 2017 at Giants	OVERALL: 1-5-0 HOME: 0-3-0 AWAY: 1-2-0 2020 POSTSEASON: N/A	The matchup marks the 13th in history, with the Bolts sporting a 7-5 advantage. The Chargers are riding a four-game winning streak in the series, winning by an average of 12 points in those games. When hosting New York in the last 20 seasons, the Bolts hold a 2-0 record, topping 35 points in each matchup.
5	ALL-TIME: 5-2-0 HOME: 2-2-0 AWAY: 3-0-0 LAST: 1 27-20 — 2019 vs Texans	OVERALL: 1-5-0 HOME: 1-2-0 AWAY: 0-3-0 2020 POSTSEASON: N/A	The matchup will be just the eighth between the two teams. The Bolts have a better winning percentage against Houston than any other team. Los Angeles has eclipsed 20 points in every game against the Texans. Each of the past four contests in the series have been decided by one score or less.

LAST: L, 27-20 — 2019 vs. Texans **2020 POSTSEASON:** N/A

the past four contests in the series have been decided by one score or less.

BOLTS AT THE BREAK



TEAM RANKINGS

4-2 T-1st (AFC West)

OFFENSE

Category	Stat	Ranking
Points Per Game	.24.7	T-11th
Net Yds. Per Game	.377.5	12th
Net Rush. Yds. Per Game	.94.7	22nd
Net Pass. Yds. Per Game	.282.8	7th
Scrimmage Yds. Per Play	.5.71	17th
Opp. INT/Return Yds	.4/0	T-10th
Sacks Allowed/Yds	.11/-74	T-12th
Fumbles/Lost	.5/2	T-8th
Third Down Pct	.45.0%	6th
Red Zone TD Pct	.61.5%	T-18th
Time of Possession Avg	.29:06	22nd
Giveaways	.6	T-20th

DEFENSE (NFL RANK)

Category	Stat	Ranking
Points Per Game	25.0	21st
Net Yds. Per Game	364.3	19th
Net Rush. Yds. Per Game	162.5	32nd
Net Pass. Yds. Per Game	201.8	3rd
Scrimmage Yds. Per Play	5.80	20th
INT/ Return Yds	6/63	T-6th
Sacks/Yds	13/-89	T-14th
Opp. Fumbles/Lost	11/3	T-7th
Third Down Pct	43.9%	
Red Zone TD Pct	68.2%	22nd
Takeaways	9	T-7th

SPECIAL TEAMS (NFL RANK)

Category Stat R	anking
Punts-Avg. Yds. (Gross)	12th
Punts-Avg. Yds. (Net)	5th
Punt Returns-Avg. Per	22nd
Punt Returns-Avg. Per Allowed9.1	21st
KO Returns-Avg. Per	32nd
KO Returns-Avg. Per Allowed24.3	25th
FG Made/Attempted	. T-12th

TURNOVER MARGIN.....+3.....T-7th

PENALTIES (NFL RANK)

Category	Stat	Ranking
Penalties Against/Yds.		T-26th

INDIVIDUAL LEADERS

DASSING VADDS

QB Justin Herbert1,771	
RUSHING YARDS	
RB Austin Ekeler	
RECEIVING YARDS	
WR Mike Williams	
POINTS SCORED	
RB Austin Ekeler	
INTERCEPTIONS	
CB Asante Samuel Jr. 2 LB Kyzir White. 2 S Derwin James Jr. 1 S Alohi Gilman. 1	
SACKS	
OLB Joey Bosa 3.5 OLB Kyler Fackrell 2.0 S Derwin James Jr. 1.5 DL Jerry Tillery 1.5	
TACKLES (SOLO)	
S Derwin James Jr. 50 (35) LB Kyzir White. .35 (23) S Nasir Adderley .35 (28) LB Drue Tranquill .26 (17)	
KICKOFF RETURNS (AVG.)	
RB Larry Rountree III 7 (16.7)	
WR KJ Hill Jr	
WR KJ Hill Jr	
PUNT RETURNS (AVG.); FC	
PUNT RETURNS (AVG.); FC WR KJ Hill Jr	
PUNT RETURNS (AVG.); FC WR KJ Hill Jr	

TOM TELESCO



IN-SEASON RECOGNITION

Telesco has acquired 10 players since 2013 to win AFC Player of the Week recognition and one to win AFC Player of the Month. **Joey Bosa** twice earned NFL Defensive Rookie of the Month in 2016 (October and December) en route to winning conensus Defensive Rookie of the Year honors.

In 2020, **Justin Herbert** was named the NFL Offensive Rookie of the Month for October and November, tossing 10-plus touchdowns in both months. He posting a 122.2 passer rating in October — the best by a rookie in the month in NFL history (min. 50 attemps). He was widely recognized after his record-setting season as Offensive Rookie of the Year.

This year, second-round rookie **Asante Samuel Jr.**, earned NFL Defensive Rookie of the Month for September — becoming just the third Chargers rookie to win the award and the first-ever in September, joining Joey Bosa (October and December 2016) and Paul Bradford (November 1997).

CHARGERS TO WIN AFC PLAYER OF THE WEEK/MONTH OR NFL ROOKIE OF THE MONTH, ACQUIRED SINCE 2013

Player	<u>Phase</u>	Month/Week
P Drew Kaser	Special Teams	Week 6 vs. Den.
LB Denzel Perryman	Defense	Week 7 at Atl.
DE Joey Bosa	NFL Def. Rookie	October
RB Melvin Gordon III	Offense	Week 9 vs. Ten.
DE Joey Bosa	NFL Def. Rookie	December
RB Melvin Gordon III	Offense	Week 5 at NYG
WR Travis Benjamin	Special Teams	Week 7 vs. Den.
CB Casey Hayward Jr.	Defense	November
CB Desmond King II	Defense	Week 9 at Sea.
CB Desmond King II	Special Teams	Week 13 at Pit.
K Michael Badgley	Special Teams	Week 14 vs. Cin.
WR Mike Williams	Offense	Week 15 at K.C.
P Ty Long	Special Teams	Week 1 vs. Ind.
DE Joey Bosa	Defense	Week 8 at Chi.
CB Casey Hayward Jr.	Defense	Week 1 at Cin.
QB Justin Herbert	NFL Off. Rookie	October
QB Justin Herbert	NFL Off. Rookie	November
CB Asante Samuel Jr.	NFL Def. Rookie	September
	P Drew Kaser LB Denzel Perryman DE Joey Bosa RB Melvin Gordon III DE Joey Bosa RB Melvin Gordon III WR Travis Benjamin CB Casey Hayward Jr. CB Desmond King II CB Desmond King II K Michael Badgley WR Mike Williams P Ty Long DE Joey Bosa CB Casey Hayward Jr. QB Justin Herbert QB Justin Herbert	P Drew Kaser LB Denzel Perryman DE Joey Bosa RB Melvin Gordon III DE Joey Bosa RB Melvin Gordon III Offense RB Melvin Gordon III WR Travis Benjamin CB Casey Hayward Jr. CB Desmond King II CB Desmond King II CB Desmond King II K Michael Badgley WR Mike Williams P Ty Long DE Joey Bosa DE Joey Bosa CB Casey Hayward Jr. QB Justin Herbert QB Justin Herbert Defense Special Teams Offense P Ty Long Defense Defense Defense Defense NFL Off. Rookie

TELESCO'S PRO BOWLERS

Throughout his tenure with the Chargers, **Telesco** has acquired or extended 11 players that went on to earn Pro Bowl nods, including five players that were acquired via draft pick.

BOLTS PRO BOWLERS ACQUIRED OR EXTENDED, SINCE 2013

<u>Year</u>	Player	Transaction	Pro Bowls
2013	WR Keenan Allen	Drafted (3-76)	4
2014	S Adrian Phillips	UDFA	1
	CB Jason Verrett	Drafted (1-25)	1
2015	RB Melvin Gordon III	Drafted (1-15)	2
	QB Philip Rivers	Extended	3
2016	DE Joey Bosa	Drafted (1-3)	3
	CB Casey Hayward Jr.	UFA (G.B.)	2
2017	DE Melvin Ingram III	Extension	3
	T Russell Okung	UFA (Den.)	1
2018	S Derwin James Jr.	Drafted (1-17)	1
	C Mike Pouncey	FA	1
Totals	11 Players		22
	5 Drafted Players		11

TELESCO'S PFWA SUPERLATIVES

Selections made by **Telesco** have garnered league-wide recognition. He has drafted 10 players that were named All-Rookie by the *Professional Football Writers of America*.

Three picks by Telesco earned *PFWA* Rookie of the Year honors — **Keenan Allen** for offense in 2013, **Joey Bosa** for defense in 2016 and **Justin Herbert** overall and for offense in 2020.

Derwin James Jr. was named All-NFL by the *PFWA* as a rookie while Bosa also has been named to the organization's All-AFC team in three of his five pro seasons, tying for the most over that span.

Below is a look at Telesco's draft picks that have been recognized by the *PFWA* as All-NFL, All-AFC or All-Rookie:

CHARGERS DRAFT PICK SUPERLATIVES FROM PFWA WHILE WITH TEAM. SINCE 2013

<u>Drafted</u>	Player	All-NFL	All-AFC	All-Rookie
2013	Keenan Allen	0	1	1
	D.J. Fluker	0	0	1
2016	Joey Bosa	0	3	1
	Jatavis Brown	0	0	1
	Hunter Henry	0	0	1
2017	Dan Feeney	0	0	1
2018	Derwin James Jr.	1	1	1
2019	Drue Tranquill	0	0	1
2020	Justin Herbert	0	0	1
	Kenneth Murray Jr.	0	0	1
Totals	10 Players	1	5	10

TOM TELESCO DRAFT HISTORY



Chargers General Manager **Tom Telesco** has drafted 61 players since joining the team in 2013. Those draft picks have combined to play 1,874 games and make 1,010 starts in the regular season (43 games played with 26 starts in the postseason) for the Bolts.

2021 CHARGERS DRAFT SELECTIONS

		Reg. S	eason	Postseason		
Pos.	Player	Drafted	GP	GS	GP	GS
T	Rashawn Slater	1-13	6	6	0	0
CB	Asante Samuel Jr.	2-47	6	6	0	0
WR	Josh Palmer	3-77	6	0	0	0
TE	Tre' McKitty	3-97	0	0	0	0
OLB	Chris Rumph II	4-118	6	0	0	0
G/T	Brenden Jaimes	5-159	0	0	0	0
LB	Nick Niemann	6-185	6	0	0	0
RB	Larry Rountree III	6-198	5	0	0	0
DB	Mark Webb Jr.	7-241	6	0	0	0
TOTALS			41	12	0	0

2020 CHARGERS DRAFT SELECTIONS

			Reg. Season		Postseasor	
Pos.	Player	Drafted	GP	GS	GP	GS
QB	Justin Herbert	1-6	21	21	0	0
LB	Kenneth Murray Jr.	1-23	19	19	0	0
RB	Joshua Kelley	4-112	16	0	0	0
WR	Joe Reed	5-151	11	0	0	0
S	Alohi Gilman	6-186	21	2	0	0
WR	KJ Hill Jr.	7-220	21	0	0	0
TOTA	LS		109	42	0	0

2019 CHARGERS DRAFT SELECTIONS

			Reg. Season		Postseason	
Pos.	Player	Drafted	GP	GS	GP	GS
DL	Jerry Tillery	1-28	37	20	0	0
S	Nasir Adderley	2-60	24	19	0	0
T	Trey Pipkins III	3-91	32	8	0	0
LB	Drue Tranquill	4-130	21	6	0	0
QB	Easton Stick	5-166	1	0	0	0
OLB	Emeke Egbule	6-200	30	0	0	0
DL	Cortez Broughton	7-242	11	0	0	0
TOTA	LS		156	53	0	0

2018 CHARGERS DRAFT SELECTIONS

			Reg. Season		Postseason	
Pos.	Player	Drafted	GP	GS	GP	GS
S	Derwin James Jr.	1-17	27	27	2	2
OLB	Uchenna Nwosu	2-48	51	15	2	0
DL	Justin Jones	3-84	41	25	2	2
LB	Kyzir White	4-119	36	26	0	0
C/G	Scott Quessenberry	5-155	53	9	2	0
WR	Dylan Cantrell	6-191	0	0	0	0
RB	Justin Jackson	7-251	34	5	2	0
TOTA	LS		242	107	10	4

2017 CHARGERS DRAFT SELECTIONS

			Reg. S	eason	Posts	eason
Pos.	Player	Drafted	GP	GS	GP	GS
WR	Mike Williams	1-7	62	38	2	2
G	Forrest Lamp	2-38	25	18	0	0
C/G	Dan Feeney	3-71	63	57	2	2
S	Rayshawn Jenkins	4-113	61	32	2	2
DB	Desmond King II	5-151	53	23	2	2
Τ	Sam Tevi	6-190	58	44	2	2
DE	Isaac Rochell	7-225	51	9	2	0
TOTA	LS		372	221	12	10

2016 CHARGERS DRAFT SELECTIONS

			Reg. S	eason	Posts (eason
Pos.	Player	Drafted	GP	GS	GP	GS
OLB	Joey Bosa	1-3	69	65	2	2
TE	Hunter Henry	2-35	55	49	1	1
С	Max Tuerk	3-66	0	0	0	0
LB	Joshua Perry	4-102	15	1	0	0
LB	Jatavis Brown	5-175	56	23	0	0
Р	Drew Kaser	6-179	36	0	0	0
FB	Derek Watt	6-198	64	13	2	0
G	Donavon Clark	7-224	0	0	0	0
TOTA	LS		295	151	5	3

2015 CHARGERS DRAFT SELECTIONS

			Reg. Season		Postseason	
Pos.	Player	Drafted	GP	GS	GP	GS
RB	Melvin Gordon III	1-15	67	63	2	2
LB	Denzel Perryman	2-48	69	51	0	0
CB	Craig Mager	3-83	24	10	0	0
LB	Kyle Emanuel	5-153	63	32	2	0
DE	Darius Philon	6-192	54	19	2	0
TOTA	LS		277	175	6	2

2014 CHARGERS DRAFT SELECTIONS

			Reg. S	eason	Postseason	
Pos.	Player	Drafted	GP	GS	GP	GS
СВ	Jason Verrett	1-25	25	21	0	0
LB	Jeremiah Attaochu	2-50	38	13	0	0
G	Chris Watt	3-89	17	8	0	0
DT	Ryan Carrethers	5-165	24	3	0	0
RB	Marion Grice	6-201	0	0	0	0
WR	Tevin Reese	7-240	0	0	0	0
TOTA	LS		104	45	0	0

2013 CHARGERS DRAFT SELECTIONS

		Reg. S	Season	Posts:	eason	
Pos.	Player	Drafted	GP	GS	GP	GS
Т	D.J. Fluker	1-11	59	59	2	2
LB	Manti Te'o	2-38	38	34	2	2
WR	Keenan Allen	3-76	106	101	4	3
CB	Steve Williams	5-145	31	4	0	0
LB	Tourek Williams	6-179	44	6	2	0
QB	Brad Sorensen	7-221	0	0	0	0
TOTA	LS		278	204	10	7

Current Chargers are bolded in Powder Blue

Current practice squad players are in italics

BRANDON STALEY

A DEFENSIVE MASTERMIND

One of the brightest and most progressive and innovative defensive minds in football, **Brandon Staley** has been around some of the top-producing defenses since entering the NFL. Twice he has been part of a defensive staff on the best scoring defense in football, including last season as the coordinator.



Each of the defenses that Staley has been on staff for has allowed no more than an average of 20.0 points per game for the season. The Bolts have posted a defensive average of 20.0 points per game or less just four times in the last 15 seasons (2006-20).

RANKINGS OF STALEY'S NFL DEFENSES — Defensive Ranks —

<u>Season</u>	<u>Team</u>	Staley Pos.	<u>Overall</u>	Rush	Pass	<u>Scoring</u>
2017	Chi.	OLBs	10th	11th	7th	9th
2018	Chi.	OLBs	3rd	1st	7th	1st
2019	Den.	OLBs	12th	16th	11th	10th
2020	LAR	Def. Coord.	1st	3rd	1st	1st
2021	LAC	Head Coach	19th	32nd	3rd	21st

A BEAST IN THE EAST

Brandon Staley led the Bolts to a win in the Eastern Time Zone in his first career game as an NFL head coach. Not only did he coach the team to a victory out East, but it was in the early time slot as well. It was the first season-opening win for the Chargers in the Eastern Time Zone and early time slot since 2002.

HEAD COACH WINS IN EASTERN TIME ZONE, PACIFIC TIME ZONE TEAMS, REGULAR SEASON, 2021

Rank	Coach (Team)	Wins	Losses	Ties	Pct.
1.	Sean McVay (LAR)	2	0	0	1.000
	Kyle Shanahan (S.F.)	2	0	0	1.000
3.	Brandon Staley (LAC)	1	1	0	.500
	Pete Carroll (Sea.)	1	1	0	.500
5.	Rich Bisaccia (L.V.)	0	0	0	1.000

AROUND THE WORLD IN 8 GAMES

Since the 2017 season, the Chargers have ranked among the league's most-traveled teams and are the only NFL team to travel at least once around the world in every season from 2017-20.

MOST MILES TRAVELED, SINGLE SEASON, REG. AND POSTSEASON COMBINED, 2017-19

<u>Rank</u>	Team	Year	E.C./Lond	on Record Miles
1.	Seattle	2018	3-0	41,236
2.	L.A. Chargers	2018	5-1	40,605
3.	Oakland	2019	2-1	40,188

In 2021, Chargers are scheduled to travel 25,387 miles for road contests. It marks the fifth-straight season that the team will travel more than the distance around the world (approx. 25,000 miles). The Bolts are the only team in the NFL to travel 'around the world' in each season from 2017-21.

SCHEDULED MILES TO TRAVEL, 2021 SEASON

Rk.	Team	Head Coach	Miles To Travel
1.	San Francisco 49ers	Kyle Shanahan	28,260
2.	Seattle Seahawks	Pete Carroll	28,050
3.	Jacksonville Jaguars	Urban Meyer	26,707
4.	Los Angeles Rams	Sean McVay	25,760
5.	Los Angeles Chargers	Brandon Staley	25,467

ASSISTANT COACHES



RENALDO HILL

DEFENSIVE COORDINATOR

14TH NFL SEASON

1ST SEASON WITH CHARGERS



DERIUS SWINTON II

SPECIAL TEAMS COORDINATOR

12TH NFL SEASON

1ST SEASON WITH CHARGERS



CHRIS BEATTY
WIDE RECEIVERS
1ST NFL SEASON
1ST SEASON WITH CHARGERS



SHANE DAY

PASSING GAME COORDINATOR/QUARTERBACKS

13TH NFL SEASON

1ST SEASON WITH CHARGERS



DERRICK FOSTER
RUNNING BACKS
1ST NFL SEASON
1ST SEASON WITH CHARGERS



JAY RODGERS

RUN GAME COORDINATOR/OUTSIDE LINEBACKERS
13TH NFL SEASON
1ST SEASON WITH CHARGERS



DAN SHAMASH
OFFENSIVE ASSISTANT
13TH NFL SEASON
5TH SEASON WITH CHARGERS



FRANK SMITH

RUN GAME COORDINATOR/OFFENSIVE LINE

12TH NFL SEASON

1ST SEASON WITH CHARGERS



JUHN TIMU

ALEX G. SPANOS COACHING FELLOW

4TH NFL SEASON

1ST SEASON WITH CHARGERS



MICHAEL WILHOITE
LINEBACKERS
10TH NFL SEASON
1ST SEASON WITH CHARGERS



JOE LOMBARDI
OFFENSIVE COORDINATOR
16TH NFL SEASON
1ST SEASON WITH CHARGERS



DERRICK ANSLEY
SECONDARY
2ND NFL SEASON
1ST SEASON WITH CHARGERS



MAYUR CHAUDHARI

ASSISTANT SPECIAL TEAMS
4TH NFL SEASON
1ST SEASON WITH CHARGERS



TOM DONATELL

ASSISTANT SECONDARY

5TH NFL SEASON
1ST SEASON WITH CHARGERS



KEVIN KOGER
TIGHT ENDS
3RD NFL SEASON
1ST SEASON WITH CHARGERS



SHAUN SARRETT

ASSISTANT OFFENSIVE LINE
10TH NFL SEASON
1ST SEASON WITH CHARGERS



ISAAC SHEWMAKER
DEFENSIVE QUALITY CONTROL
1ST NFL SEASON
1ST SEASON WITH CHARGERS



GIFF SMITH
DEFENSIVE LINE
11TH NFL SEASON
6TH SEASON WITH CHARGERS



CHANDLER WHITMER

OFFENSIVE QUALITY CONTROL

1ST NFL SEASON
1ST SEASON WITH CHARGERS




ANTHONY LOMANDO

DIRECTOR OF SPORTS PERFORMANCE
13TH NFL SEASON
1ST SEASON WITH CHARGERS

TEAM NOTES

WELCOME TO LA.



24 players on Los Angeles' active roster are new this season.

HOW NEW CHARGERS	WERE ACQUIRED
How Acquired	New Players
Draft Selections	9
Undrafted Free Agents	2
Veteran Free Agents	10
Practice Squad Signings	1
Trades	0
Waiver Claims	2
Totals	24

NEW CHARGERS ON THE ACTIVE ROSTER

Pos.	Player	Exp.	How Acq.
TE	Jared Cook	13	UFA (New Orleans)
DL	Christian Covington	7	Free Agent
QB	Chase Daniel	12	Free Agent
OLB	Kyler Fackrell	6	UFA (N.Y. Giants)
G	Matt Feiler	5	UFA (Pittsburgh)
CB	Kemon Hall	1	Waivers (Dallas)
G/T	Brenden Jaimes	R	Draft Selection (5-159)
G	Senio Kelemete	9	PS (San Francisco)
С	Corey Linsley	8	UFA (Green Bay)
DB	Trey Marshall	3	Waivers (Denver)
TE	Tre' McKitty	R	Draft Selection (3-97)
DL	Forrest Merrill	R	Undrafted Free Agent
LB	Nick Niemann	R	Draft Selection (6-185)
LB	Amen Ogbongbemiga	R	Undrafted Free Agent
LS	Matt Overton	9	Free Agent
WR	Joshua Palmer	R	Draft Selection (3-77)
RB	Larry Rountree III	R	Draft Selection (6-198)
OLB	Chris Rumph II	R	Draft Selection (4-118)
CB	Asante Samuel Jr.	R	Draft Selection (2-47)
G/T	Michael Schofield III	8	Free Agent
Т	Rashawn Slater	R	Draft Selection (1-13)
CB	Ryan Smith	6	UFA (Tampa Bay)
K	Tristan Vizcaino	1	Free Agent
DB	Mark Webb Jr.	R	Draft Selection (7-241)

COACH LOCATIONS

For the 2021 season, 13 members of the Chargers coaching staff will be down on the sideline while eight others will be up in the booth. The location of each coach can be seen below:

CHARGERS COACHES DOWN ON THE SIDELINE (13)

Name Pos	ition
Brandon StaleyHead C	Coach
Derrick AnsleySecon	ndary
Derius Swinton II Special Teams Coordi	nator
Chris Beatty Wide Rece	eivers
Cody Cejda Special Assistant to the Head C	Coach
Shane DayPassing Game Coordinator/Quarter	oacks
Derrick Foster Running E	3acks
Kevin KogerTight	Ends
Jay Rodgers Run Game Coordinator/Outside Lineba	ckers
Frank SmithRun Game Coordinator/Offensive	
Giff Smith Defensive	Line
John TimuAlex G. Spanos Coaching F	ellow
Michael WilhoiteLineba	ckers

CHARGERS COACHES UP IN THE BOOTH (8)

Position
Defensive Coordinator
Offensive Coordinator
Assistant Special Teams
Assistant Secondary
Assistant Offensive Line
Offensive Assistant
Defensive Quality Control
. Offensive Quality Control

TELEVISION RATINGS

Los Angeles' 2021 home opener at SoFi Stadium on Sept. 19 garnered 24.3 million viewers. It was the most-watched television show in America that week and ranks as the fifth most-watched regular-season NFL game since the start of the 2020 season.

MOST-WATCHED REGULAR SEASON NFL GAMES SINCE 2020 Date Time (ET) Game **Network Viewers** Nov. 26, 2020 4:30 p.m. 30.7 M Was, at Dal. FOX Sept. 13, 2020 4:25 p.m. T.B. at N.O. FOX 26.3 M Oct. 3, 2021 8:20 p.m. T.B. at N.E. **NBC** 26.7 M Sept. 9, 2021 8:20 p.m. Dal. at T.B. **NBC** 24.8 M Sept. 19, 2021 4:25 p.m. **CBS** 24.3 M Dal. at LAC Nov. 22, 2020 4:25 p.m. FOX 24.3 M G.B. at Ind.

MOST-WATCHED TV TELECASTS, SEPT. 13-SEPT. 19, 2021

Rank	Date	Program	Network	Viewership
1.	Sept. 19	Dal. at LAC	CBS	24.3 M
2.	Sept. 19	K.C. at Bal.	NBC	19.8 M
3.	Sept. 19	Atl. at T.B.	FOX	18.5 M
4.	Sept. 13	Bal. at L.V.	ABC/ESPN/ESPN	2 15.3 M
5.	Sept. 19	L.V. at Pit.	CBS	14.2 M

Despite only being viewable to 37 percent of the country, the Week 3 contest at Kansas City had 14.3 million viewers — the third-most-watched television broadcast of the week.

MOST	-WATCHE	D TV TELECA	STS, SEPT. 20-SEP	Г. 26, 2021
Rank	Date	Program	Network V	iewership/
1.	Sept. 26	T.B. at LAR	FOX	22.6 M
2.	Sept. 26	G.B. at S.F.	NBC	19.7 M
3.	Sept. 26	LAC at K.C.	CBS	14.3 M
4.	Sept. 20	Det. at G.B.	ABC/ESPN/ESPN2	2 13.8 M
5.	Sept. 26	Chi. at Cle.	FOX	12.6 M

DIAMONDS IN THE ROUGH



In each season from 2008-21, at least one undrafted rookie has made the Chargers active roster for the Week 1 game. Seven of those players appeared in every regular-season contest for the team, 12 made a start and eight started multiple times as a rookie.

UNDRAF	TED ROOKIES ON KICKOFF	WEEKEND ROSTER	R, SINCE 2008
<u>Season</u>	Player	College GF	as Rookie*
2021	LB Amen Ogbongbemiga	Oklahoma State	4 (1 start)
2020	FB Gabe Nabers**	Florida State	16 (5 starts)
2019	DE Chris Peace	Virginia	1
	S Roderic Teamer	Tulane	7 (6 starts)
2018	LB Emmanuel Ellerbee***	Rice	3
	CB Brandon Facyson	Virginia Tech	15
	WR JJ Jones	West Georgia	3
	RB Detrez Newsome	Western Carolina	9
2017	TE Sean Culkin	Missouri	1
	RB Austin Ekeler	Western State Co	olorado 16
	LB Nigel Harris	South Florida	5 (1 start)
	K Younghoe Koo	Georgia Southern	1 4
	LB James Onwualu	Notre Dame	9
2016	RB Kenneth Farrow	Houston	13 (2 starts)
	S Dexter McCoil	Tulsa	16 (2 starts)
	C/G Spencer Pulley	Vanderbilt	16
2015	LB Nick Dzubnar	Cal Poly-San Luis	Obispo 16
	WR Tyrell Williams	Western Oregon	7
2014	CB Chris Davis	Auburn	12 (1 start)
	RB Branden Oliver	Buffalo	14 (7 starts)
	DT Tenny Palepoi	Utah	16
2013	S Jahleel Addae	Central Michigan	16 (2 starts)
	DT Kwame Geathers	Georgia	7
2012	G Mike Harris	UCLA	15 (9 starts)
2011	LB Darryl Gamble	Georgia	5
2010	LB Brandon Lang	Troy	10
2009	S C.J. Spillman	Marshall	5 (1 start)
2008	RB Mike Tolbert	Coastal Carolina	13 (7 starts)

*Number of games played as rookie for Chargers **Part of 55-man active roster for Week 1 (2020 standard elevation) ***Claimed off waivers from Seattle following final cuts

TEAM NOTES

CONVERTING IN CRUNCH TIME

The Chargers offense this season is among the best at moving the chains on third and fourth down. The team ranks No. 5 in the NFL with 36 third-down conversions and is sixth in the league this season with a 45.0 third down percentage.

The Bolts are one of just three teams in the NFL this year to convert at least seven attempts on fourth down. The team is 8-for-12 (66.7 pct.) on fourth down attempts this year, good for the sixth-best percentage in the NFL.

THIRD DOWN OFFENSE, NFL, 2021

Rank	Team	Att.	Conv.	Conv. Pct.
1.	Kansas City	68	41	60.3
2.	Buffalo	82	41	50.0
3.	Tampa Bay	79	39	49.4
4.	Dallas	75	35	46.7
5.	Atlanta	72	33	45.8
6.	L.A. Chargers	80	36	45.0
7.	Houston	84	37	44.0

FOURTH DOWN OFFENSE, NFL, 2021

Rank	Team	Att.	Conv.	Conv. Pct.
1.	Arizona	4	4	100.0
2.	Baltimore	4	3	75.0
	Cincinnati	8	6	75.0
	Denver	12	9	75.0
5.	Carolina	7	5	71.4
6.	L.A. Chargers	12	8	66.7
	L.A. Rams	6	4	66.7
	New England	3	2	66.7

STINGY DEFENSE AGAINST VEGAS

In the first quarter of Week 4, the Chargers defense allowed zero net yards. It marked the first time a Bolts defensive unit allowed zero or fewer net yards in an opening quarter since 2001.

The Los Angeles defense allowed just one first down in the first half of the Monday night victory, good for the second-fewest allowed by the Chargers in a first half since 2006.

HONOR ROLL

Already this season, **Justin Herbert** and **Asante Samuel Jr.**, have received widespread recognition for their play.

CHARGERS AWARDS, 2021 SEASON

Player	<u>Awards</u>
QB Justin Herbert	Two Awards
FedEx Air NFL Player of t	he Week (W3 at K.C.)
FedEx Air NFL Player of th	ne Week (W5 vs. Cle.)

CB Asante Samuel Jr. Three Awards

NFL Defensive Rookie of the Month (September)

Pepsi Zero Sugar Rookie of the Week (W2 vs. Dal.)

Pepsi Zero Sugar Rookie of the Week (W3 at K.C.)

FOURTH QUARTER RALLIES

The Chargers offense this season leads the NFL with 59 points in the fourth quarter. The team put up 26 of those points in the fourth quarter of the Week 5 victory over Cleveland, good for the most by an offense since 2013. It was the fourth-most points in a single fourth quarter by a Chargers team in history.

FOURTH QUARTER POINTS SCORED, NFL, 2021

Rank	Team	Points Scored
1.	Los Angeles Chargers	59
2.	Tampa Bay Buccaneers	57
3.	Tennessee Titans	56
4.	Buffalo Bills	55
	Dallas Cowboys	55
	Detroit Lions	55
	Kansas City Chiefs	55
	Philadelphia Eagles	55

FOURTH QUARTER POINTS, SINGLE GAMES, CHARGERS HISTORY

Rank	Season	Week	Opp.	Result	Points
1.	1991	16	vs. Mia.	W, 38-30	28
	1966	5	vs. Mia.	W, 44-10	28
3.	1960	13	at Oak.	W, 41-17	27
4.	2021	5	vs. Cle.	W, 47-42	26
5.	2008	4	at Oak.	W. 28-18	25

UNIFORM RECORDS

NEW UNIFORM RECORD

In April 2020, the Bolts unveiled new, sleek uniforms to make the best uniform in sports even better — marking a new era of Chargers football as the team moved into SoFi Stadium. Below is the team's record for the uniform colors as well as combinations.

RECORD BY UNIFORM, PANTS AND COMBOS, SINCE 2020

Uniform Color	Home	Road	<u>Overall</u>
Powder Blue Uniform	. 5-1	0-2	5-3
White Uniform	. 0-3	5-3	5-6
Navy Blue Color Rush	. 0-1	0-1	0-2
Royal Blue Color Rush	. 1-0	0-0	1-0

Pants Color	Home	Road	<u>Overall</u>
Gold Pants	. 1-2	3-3	4-5
White Pants	. 4-2	2-2	6-4
Navy Blue Color Rush	. 0-1	0-1	0-2
Royal Blue Color Rush	. 1-0	0-0	1-0

Uniform/Pant Combos	Home	Road	Overall
Powder Uni/Gold Pants	1-1	0-1	1-2
Powder Uni/White Pants	4-0	0-1	4-1
White Uni/Gold Pants	0-1	3-2	3-3
White Uni/White Pants	0-2	2-1	2-3
Navy Blue Color Rush	0-1	0-1	0-2
Royal Blue Color Rush	1-0	0-0	1-0















UNIFORM RECORD SINCE THE MERGER

Since the 1970 NFL-AFL Merger, the Bolts have donned several different uniforms. Below is a look since 1970 of the team's record in specific uniform and pant colors as well as uniform combinations:

RECORD BY UNIFORM, PANTS AND COMBOS, SINCE 1970

Uniform Color	Home	Road	Overall
Powder Blue Uniform	29-34-2	4-6-1	33-40-3
White Uniform	63-38	138-207-2	201-245-2
Navy Blue Uniform	103-88	16-18	119-106
Royal Blue Uniform	18-21	6-4	24-25

Pants Color Home	Road	Overall
Gold Pants 57-50-2	45-69-3	102-119-5
White Pants 130-113	46-68	176-181
Navy Blue Pants 22-17	73-98	95-115
Royal Blue Pants 4-1	0-0	4-1

Uniform/Pant Combos	Home	Road	Overall
Powder Uni/Gold Pants	. 6-14-2	1-4-1	7-18-3
Powder Uni/White Pants	. 22-20	3-2	25-22
White Uni/Gold Pants	. 36-16	38-61-2	74-77-2
White Uni/White Pants	. 10-9	28-49	38-58
Royal Uni/Royal Pants	. 4-1	0-0	4-1
Navy Uni/Navy Pants	. 5-4	1-1	6-5
Royal Uni/Gold Pants	. 14-20	6-4	20-24
Navy Uni/White Pants	. 98-84	15-17	113-101
White Uni/Navy Pants	. 17-13	72-97	89-110

Helmet Color and Combos	Home	Road	<u>Overall</u>
White Helmet	. 83-68-2	61-81-3	144-149-5
White Uni/White Pants	. 6-6	13-8	19-14
White Uni/Gold Pants	. 6-2	7-19-2	13-21-2
Powder Uni/Gold Pants	. 7-14-2	1-4-1	8-18-3
Powder Uni/White Pants	. 22-20	3-2	25-22
Navy Uni/Navy Pants	. 5-3	1-1	6-4
Royal Uni/Royal Pants	. 4-1	0-0	4-1
White Uni/Navy Pants	. 9-6	32-40	41-16
Navy Uni/White Pants	. 24-16	4-7	28-23
Navy Helmet	. 130-113	103-154	233-267
Navy Uni/Navy Pants	. 0-1	0-0	0-1
Navy Uni/White Pants	. 74-68	11-10	85-78
Royal Uni/Gold Pants	. 14-20	6-4	20-24
White Uni/Gold Pants	. 30-14	31-42	61-56
White Uni/Navy Pants	. 8-7	40-57	48-64
White Uni/White Pants	. 4-3	15-41	19-44

THREADING THE NEEDLE ON THIRD DOWN

In his 21 career starts, **Justin Herbert** has been the best passer at moving the chains on third down in the NFL. He has completed 138 passes on 220 attempts (62.7 pct.) for 1,711 yards and 18 touchdowns with seven interceptions (100.8 passer rating).

Herbert kicked off last season by tying for the league lead in touchown passes on third down. The 14 touchdown passes on third down were the most by a rookie in the last 40 seasons. He has added four this season, giving him a league-leading 18 third-down scoring throws since entering the professional ranks. Herbert has 101 passing first downs on third down to lead the NFL over the past two seasons.

THIRD DOWN PASSING TOUCHDOWNS, NFL, SINCE 2020

Rank	Team	Player	Passing Touchdowns
1.	LAC	QB Justin Herbert	18
	T.B.	QB Tom Brady	18
3.	G.B.	QB Aaron Rodgers	16
	K.C.	QB Patrick Mahome	s 16
5.	Buf.	QB Josh Allen	15

THIRD DOWN PASSING FIRST DOWNS, NFL, SINCE 2020

Rank	Team/s	Player	Passing First Downs
1.	LAC	QB Justin Herbert	104
2.	Pit.	QB Ben Roethlisberge	er 100
3.	Atl.	QB Matt Ryan	99
4.	K.C.	QB Patrick Mahomes	94
5.	LAR/Det.	QB Jared Goff	90

Herbert also threw for 12 third-down conversions in the Week 1 win at Washington, the most passing first downs in a single game on third down since Andrew Luck did so in 2012. Herbert sports a league-leading 31 passing first downs on third down this season. A whopping 48.4 percent of Herbert's passing attempts on third down result in a first down, which ranks No. 7 in the NFL and fourth in the AFC this year (min. 30 third-down attempts).

THIRD DOWN PASSING FIRST DOWNS, NFL, 2021

Rank	Team	Player	Passing First Downs
1.	LAC	QB Justin Herbert	31
2.	Atl.	QB Matt Ryan	30
	Min.	QB Kirk Cousins	30
3.	K.C.	QB Patrick Mahomes	29
	Pit.	QB Ben Roethlisberg	jer 29



CAPTAIN CLUTCH

Justin Herbert has been clutch late in games dating back to his rookie season. In his career, Herbert has engineered six gamewinning drives in the fourth quarter or overtime, including four that capped off come-from-behind victories. Below is a list of Herbert's comeback wins in the fourth quarter or overtime:

HERBERT'S FOURTH QUARTER/OVERTIME COMEBACK WINS				
Date	Opponent	4Q/OT Def	icit Result	
Dec. 17, 2020	at Las Vegas	24-27	W, 30-27 (OT)	
Sept. 12, 2021	at Washington	13-16	W, 20-16	
Sept. 26, 2021	at Kansas City	21-24	W, 30-24	
Oct. 10, 2021	vs. Cleveland	35-42	W, 47-42	

Herbert posted a game-winning drive in the fourth quarter or overtime of three-straight games in 2020, becoming just the third rookie to do so since the 1970 NFL-AFL merger. The two others — Ben Roethlisberger (2004) and Vince Young (2008) — also won Offensive Rookie of the Year honors from *The Associated Press*.

THREE CONSECUTIVE GAME-WINNING DRIVES, ROOKIE QBs. SINCE 1970

<u>Season</u>	<u>Team</u>	Player	Consecutive Games
2020	LAC	Justin Herbert*	3 (Dec. 13 — Dec. 27)
2006	Ten.	Vince Young*	3 (Nov. 26 — Dec. 10)
2004	Pit.	Ben Roethlisberger*	3 (Dec. 5 — Dec. 18)
		*Won AP Offen	sive Rookie of the Year

BACK FOR AN ENCORE

Since entering the NFL in 2020, **Justin Herbert** ranks No. 3 in passing yards per game (min. 600 attempts) and tied for second in passing completions.

PASSING YARDS/GAME, MIN. 600 ATT., NFL, SINCE 2020

Rank	Team	Player	Passing Yards/Game
1.	K.C.	QB Patrick Mahomes	315.6
2.	T.B.	QB Tom Brady	304.4
3.	LAC	QB Justin Herbert	290.8
4.	Buf.	QB Josh Allen	284.9

PASSING COMPLETIONS LEADERS, NFL, SINCE 2020

Rank	Team	Player	Completions
1.	T.B.	QB Tom Brady	584
2.	LAC	QB Justin Herbert	557
	K.C.	QB Patrick Mahomes	557
4.	Pit.	QB Ben Roethlisberger	552

On his second touchdown pass in Week 5, Herbert hit **Mike Williams** on a the 72-yard score, marking the quarterback's third career passing touchdown of 70-plus yards and fifth of 50 or more — both of which pace the league since he entered the NFL in 2020.

MOST TOUCHDOWN PASSES OF 70-PLUS YARDS, FIRST TWO SEASONS, NFL, SINCE 1991

Seasons	Team	Player	Passing TDs
2020-21	LAC	QB Justin Herbert	3
2018-19	K.C.	QB Patrick Mahomes	3
2016-17	Dal.	QB Dak Prescott	3
2008-09	Bal.	QB Joe Flacco	3

PASSING TOUCHDOWNS OF 70-PLUS YARDS, NFL, SINCE 2020

Rank	Team	Player	Passing TDs
1.	LAC	QB Justin Herbert	3
2.	_	Eight Other Players	2

PASSING TOUCHDOWNS OF 50-PLUS YARDS, NFL, SINCE 2020

Rank	Team	Player	Passing TDs
1.	LAC	QB Justin Herbert	5
	Sea.	QB Russell Wilson	5
3.	_	Four Other Players	4

TOP OF THE CHARTS

In his sophomore campaign, **Justin Herbert** continues to be among the top performers at the quarterback position. This season, he ranks No. 4 in the NFL and second in the AFC with 161 completions. Herbert's 1,771 yards on the year is good for third in the conference and sixth in the NFL.

Herbert is also tied for the sixth-most passing touchdowns in the NFL and ranks third in the AFC in passer rating among players with at least 200 passing attempts.

PASSING COMPLETIONS LEADERS, NFL, 2021

Rank	Team	Player	Completions
1.	T.B.	QB Tom Brady	183
2.	K.C.	QB Patrick Mahomes	167
3.	Min.	QB Kirk Cousins	166
4.	LAC	QB Justin Herbert	161
5.	Det.	QB Jared Goff	159

PASSING YARDS LEADERS, NFL, 2021

Rank	Team	Player	Passing Yards
1.	T.B.	QB Tom Brady	2,064
2.	L.V.	QB Derek Carr	1,946
3.	K.C.	QB Patrick Mahomes	1,887
4.	LAR	QB Matthew Stafford	1,838
5.	Dal.	QB Dak Prescott	1,813
6.	LAC	QB Justin Herbert	1,771
7.	Min.	QB Kirk Cousins	1,769

PASSING TOUCHDOWNS, NFL, 2021

Rank	Team	Player	Passing TDs
1.	K.C.	QB Patrick Mahomes	18
2.	T.B.	QB Tom Brady	17
3.	Dal.	QB Dak Prescott	16
	LAR	QB Matthew Stafford	16
5.	Buf.	QB Josh Allen	15
6.	LAC	QB Justin Herbert	14
	Ari.	QB Kyler Murray	14
	Cin.	QB Joe Burrow	14

PASSING RATING LEADERS, MIN. 200 ATT., AFC, 2021

Rank	Team	Player	Passer Rating
1.	Buf.	QB Josh Allen	103.6
2.	K.C.	QB Patrick Mahomes	103.1
3.	LAC	QB Justin Herbert	98.8
4.	L.V.	QB Derek Carr	97.7
5.	N.E.	QB Mac Jones	89.6



MR. OCTOBER

In October last year, **Justin Herbert** set an NFL record by recording a 122.2 passer rating in the month — the best by a rookie quarterback in October (min. 50 att.). His stellar play during the month continued into the 2021 season, making Herbert one of the top quarterbacks in the month of October since entering the NFL.

Herbert's 110.1 career passer rating in October is the best in NFL history during the month among players with at least 150 passing attempts. His 18 passing touchdowns are the second-most by any quarterback over the last two Octobers.

PASSER RATING, MIN. 150 ATT., OCTOBER, NFL HISTORY

Rank	Team	Player	Passer Rating
1.	Hou.	QB Deshaun Watson	113.6
2.	LAC	QB Justin Herbert	110.1
3.	G.B.	QB Aaron Rodgers	108.1
4.	Ari.	QB Kyler Murray	104.8
5.	Sea.	QB Russell Wilson	102.5

PASSING TOUCHDOWNS, OCTOBER, NFL, SINCE 2020

<u>Rank</u>	Team	Player	Passing TDs
1.	T.B.	QB Tom Brady	19
2.	LAC	QB Justin Herbert	18
3.	K.C.	QB Patrick Mahomes	16
	Ari.	QB Kyler Murray	16
5.	Cle.	QB Baker Mayfield	14
	Dal.	QB Dak Prescott	14
	G.B.	QB Aaron Rodgers	14

PASSER RATING, ROOKIE QBs, MIN. 50 ATT., OCTOBER, NFL HISTORY

Rank	Year	Team	Player	Passer Rating
1.	2020	LAC	Justin Herbert	122.2
2.	2004	Pit.	Ben Roethlisberge	r 116.7
3.	2017	Hou.	Deshaun Watson	116.0

SETTING THE PACE

The Week 4 win over the Raiders marked **Justin Herbert's** 19th career start in the NFL. He eclipsed 500 completions in the contest, becoming the first quarterback in the Super Bowl era (since 1966) to do so before 20 career starts. A week later, Herbert tossed four touchdowns to give him 44 career passing scores through his first 20 career starts, ranking fourth in NFL history.

FEWEST QUARTERBACK STARTS TO 500 COMPLETIONS, SUPER BOWL ERA (SINCE 1966)

<u>Rank</u>	Team	Player	<u>Starts</u>
1.	LAC	Justin Herbert	19
2.	K.C.	Patrick Mahomes	21
3.	Phi.	Carson Wentz	22
	Was.	Kirk Cousins	22

MOST PASSING TOUCHDOWNS, FIRST 20 STARTS, NFL HISTORY

Rank	Team	Player	Passing TDs
1.	K.C.	QB Patrick Mahomes	60
2.	StL	QB Kurt Warner	51
3.	Mia.	QB Dan Marino	47
4.	LAC	QB Justin Herbert	44

Herbert kicked off his career with a pair of historic streaks. As a rookie, he tossed a touchdown pass in each of the first 10 games of his career, just one less than the all-time record. Herbert's streak of games with 250-plus passing yards to start a career ended at seven contests, ranking second in NFL history to Patrick Mahomes' 10-game streak.

PLAYERS WITH A PASSING TOUCHDOWN, CONSECUTIVE GAMES TO START CAREER, NFL HISTORY

Rank	Team	Player	Consecutive Games
1.	Was.	QB Mark Rypien	11
2.	LAC	QB Justin Herbert	10
3.	Den.	QB Jav Cutler	9

PLAYERS WITH 250 PASSING YARDS, CONSECUTIVE GAMES TO START CAREER, NFL HISTORY

Rank	Team	Player	Consecutive Games
1.	K.C.	QB Patrick Mahomes	10
2.	LAC	QB Justin Herbert	7
3.	_	Seven Other Players	2

Last season, Herbert threw 31 touchdowns, eclipsing 30 in the season finale. At 22 years, 299 days of age that day, he became the youngest player in history to register 30 touchdown passes in a single season, besting a mark set by Ravens QB Lamar Jackson.

YOUNGEST PLAYERS TO THROW 30 TOUCHDOWN PASSES, SINGLE SEASON, NFL HISTORY

Rank	Year	Team	Player	Age (Years-Days)
1.	2020	LAC	Justin Herbert	22-299
2.	2019	Bal.	QB Lamar Jackso	on 22-339

SCORING IN BUNCHES

In nine career games, **Justin Herbert** has thrown for at least three touchdowns, tied for the third-most over a player's first two seasons in history. His six three-touchdown performances in 2020 were the most ever by a rookie.

GAMES WITH THREE-PLUS PASSING TOUCHDOWNS, FIRST TWO PROFESSIONAL SEASONS. NFL HISTORY

Rank	Team	Player	Games
1.	Mia.	QB Dan Marino	13
2.	K.C.	QB Patrick Mahomes	10
3.	LAC	QB Justin Herbert	9
	StL	QB Kurt Warner	9

THREE-TOUCHDOWN PASSING OUTPUTS - 9

Date	Орр.	Cmp-Att	Yards	TD	Rating
Oct. 4, 2020	at T.B.	20-25	290	3	137.9
Oct. 12, 2020	at N.O.	20-34	264	4	122.7
Oct. 25, 2020	vs. Jax.	27-43	347	3	111.3
Nov. 1, 2020	at Den.	29-43	278	3	89.1
Nov. 22, 2020	vs. NYJ	37-49	366	3	116.5
Jan. 3, 2021	at K.C.	22-31	302	3	134.1
Sept. 26, 2021	at K.C.	26-38	281	4	125.0
Oct. 4, 2021	vs. L.V.	25-38	222	3	107.6
Oct. 10, 2021	vs. Cle.	26-43	398	4	122.0

TARGET ACQUIRED

Justin Herbert has thrown touchdowns to 10 players, including eight with multiple scores. The first of his career went to **Jalen Guyton**, who caught the first touchdown of his career on the play.

HERBERT'S CAREER TOUCHDOWN PASSES BY RECEIVER

Receiver	Touchdown Passes
WR Mike Williams	11
WR Keenan Allen	9
RB Austin Ekeler	
TE Donald Parham Jr	5
TE Hunter Henry	4
WR Jalen Guyton	
WR Tyron Johnson	
TE Jared Cook	2
FB Gabe Nabers	
TE Virgil Green	<u></u>
Total (10 Receivers)	45

HERBERT HITTING 300

Justin Herbert has topped 300 passing yards 11 times in his career, good for the most by any player through their first two seasons in NFL history. His eight such performances in 2020 were the most ever by a rookie.

GAMES WITH 300-PLUS PASSING YARDS, FIRST TWO PROFESSIONAL SEASONS, NFL HISTORY

Rank	Team	Player	Games
1.	LAC	QB Justin Herbert	11
2.	K.C.	QB Patrick Mahomes	10
	Mia.	QB Dan Marino	10

300-YARD PASSING OUTPUTS - 11

<u>Date</u>	Орр.	Cmp-Att	<u>Yards</u>	TD	<u>Rating</u>
Sept. 20, 2020	vs. K.C.	22-33	311	1	94.4
Sept. 27, 2020	vs. Car.	35-49	330	1	88.0
Oct. 25, 2020	vs. Jax.	27-43	347	3	111.3
Nov. 8, 2020	vs. L.V.	28-42	326	2	105.9
Nov. 22, 2020	vs. NYJ	37-49	366	3	116.5
Nov. 29, 2020	at Buf.	31-52	316	1	75.5
Dec. 17, 2020	at L.V.	22-32	314	2	121.1
Jan. 3, 2021	at K.C.	22-31	302	3	134.1
Sept. 12, 2021	at Was.	31-47	337	1	85.2
Sept. 19, 2021	vs. Dal.	31-41	338	1	87.2
Oct. 10, 2021	vs. Cle.	26-43	398	4	122.0

MONDAY NIGHT MONSTER

After setting the *Monday Night Football* rookie record last year for single-game touchdown passes, **Justin Herbert** added three passing scores in the Week 4 win against the Raiders. The performance gave Herbert seven touchdown passes in his two starts on *Monday Night Football*, making him just the fourth player to have seven or more touchdown passes in their first two starts on *Monday Night Football* since the program began in 1970:

MOST TOUCHDOWN PASSES, FIRST TWO CAREER STARTS ON MONDAY NIGHT FOOTBALL, ALL-TIME

Rank	Team	Player	Passing TDs
1.	Buf.	Josh Allen	8
2.	LAC	Justin Herbert	7
	K.C.	Patrick Mahomes	7
	K.C.	Len Dawson	7

MOST SINGLE-GAME TOUCHDOWN PASSES, ROOKIE QBS, MONDAY NIGHT FOOTBALL HISTORY

Rank	Season	Team	Player	Passing TD
1.	2020	LAC	Justin Herbert	4
2.	2016	Dal.	Dak Prescott	3
	2013	NYJ	Geno Smith	3
	1983	Mia.	Dan Marino	3

A ROOKIE CAMPAIGN FOR THE AGES

AWARDS

- The Associated Press Offensive Rookie of the Year
- · Professional Football Writers of America Rookie of the Year
- · PFWA Offensive Rookie of the Year
- PFWA All-Rookie Selection
- NFL Offensive Rookie of the Month (October)
- NFL Offensive Rookie of the Month (November)
- FedEx NFL Air Player of the Week Week 11 vs. NYJ (fan vote)
- Voted by fans as the Pepsi Zero Sugar Rookie of the Year
- Nine-time Pepsi Zero Sugar Rookie of the Week (voted by fans)

RECORDS AT THE TIME

- Most passing touchdowns by a rookie quarterback ever (31).
- · Most total touchdowns by a rookie in NFL history (36).
- Most consecutive games by a rookie quarterback with multiple passing touchdowns in NFL history (seven).
- Most performances by a rookie quarterback with 300-plus passing yards in NFL history (eight).
- Most performances by a rookie quarterback with three-plus touchdowns in NFL history (six).
- Most games by a rookie quarterback with multiple touchdown passes in NFL history (10).
- Most completions ever by a rookie quarterback (396).
- Youngest player ever to throw 30 touchdowns in a single season, doing so at 22 years, 299 days old.
- Tied for the longest streak of game-winning drives (three games) in the fourth quarter or overtime by a rookie quarterback in the Super Bowl era (since 1966).
- Recorded the first win in pro football history by a rookie quarterback while posting 300 passing yards, three touchdown passes, a rushing score and no interceptions.
- Most passing touchdowns by a rookie quarterback in a game (four) and a half (three) in Monday Night Football history.
- Tied for the longest streak of games with three-plus touchdown passes by a rookie quarterback in NFL history (four).
- Tied for the most 300-yard passing performances in a player's first two career games (two).
- Became the first player since at least 1970 to register over 1,500 passing yards and a 100-plus passer rating through the first five games of a career.
- Set marks for the most passing attempts, completions, passing yards and touchdown passes by a rookie quarterback in Chargers history.
- Recorded the most single-game rushing yards by a quarterback in team annals (66 in Week 7 vs. Jax.).

ACCOMPLISHMENTS AND OTHER NOTES AT THE TIME

- Ranked second among rookie quarterbacks in NFL history with 4.336 passing yards on the season.
- Joined Patrick Mahomes as the only players in history to eclipse 4,000 passing yards in the first 14 starts of a career.
- Became the second player in NFL history to top 250 passing yards in each of the first seven games of a career (Mahomes).
- Threw a touchdown pass in each of his first 10 games played, the second-longest streak to open an career in NFL history.
- Threw for 277 yards in the first half of Week 11, the most by any rookie quarterback in a first half over the last 40 seasons.
- Became the third quarterback in NFL history to have 300 passing yards and a rushing score in a debut.
- Threw for the fourth-most passing yards in a debut since 1970.
- Became the first quarterback to throw a touchdown and run for a score in the first half of a debut since 1954.

OFFENSIVE ROOKIE OF THE YEAR

Justin Herbert earned widespread recognition as the Offensive Rookie of the Year, including as the 10th quarterback in history to win the honor from *The Associated Press*. Herbert was also selected by *Professional Football Writers of America* as Rookie of the Year and Offensive Rookie of the Year — becoming the second and seventh quarterback to win those awards, respectively. He is the first player in history to be recognized with all three honors.

QBs TO WIN AP OFFENSIVE ROOKIE OF THE YEAR

Season	Team	Player	Total TDs
2020	LAC	Justin Herbert	36
2019	Ari.	Kyler Murray	24
2016	Dal.	Dak Prescott	29
2012	Was.	Robert Griffin III	27
2011	Car.	Cam Newton	35
2010	StL	Sam Bradford	19
2008	Atl.	Matt Ryan	17
2006	Ten.	Vince Young	19
2004	Pit.	Ben Roethlisberger	18
1970	Buf.	Dennis Shaw	10



WHAT A START TO A CAREER

Justin Herbert topped 300 passing yards and threw a touchdown for the second-straight game in 2020's Week 3. The performance made Herbert just the third quarterback in NFL history to throw for 300-plus yards in each of his first two career games. The other two (Cam Newton and Kyler Murray) won Offensive Rookie of the Year honors from *The Associated Press*.

PLAYERS WITH 300-PLUS PASSING YARDS, FIRST TWO CAREER GAMES, NFL HISTORY

Season	Team	Player	Pass Yds	300-Yd Games
2020	LAC	Justin Herbert*	641	2
2019	Ari.	Kyler Murray*	657	2
2011	Car.	Cam Newton*	854	2

*Won AP Offensive Rookie of the Year

In his NFL debut in Week 2 last season, Herbert made the first start of his career, leading the team on an eight-play, 79-yard game-opening drive capped by his own four-yard touchdown run. Herbert's scoring run made him the first quarterback since at least the 1970 merger to start in an NFL debut and run in a touchdown on the team's opening drive.

Later in the half, Herbert found WR **Jalen Guyton** for a 14-yard score. With that score, Herbert became the first player since Giants QB Bob Clatterbuck to have a rushing score and a passing touchdown in the first half of an NFL debut.

PLAYERS WITH RUSHING AND PASSING TD, FIRST HALF, NFL DEBUT, SINCE 1954

Year	Team	Player	Rush TD	Pass TD
2020	LAC	Justin Herbert	1	1
1954	NYG	Bob Clatterbuck	1	1

Herbert finished the day with 311 yards, a touchdown and an interception on 22-of-33 passing (66.7 pct.) for a 94.4 passer rating. His 311 yards were the fourth-most by a quarterback in an NFL debut since the 1970 merger. With the rushing score, Herbert became the just the third player to throw for 300-plus yards and rush for a touchdown in a debut in NFL history.

PLAYERS WITH 300 PASSING YARDS AND A RUSHING TD, NFL DEBUT, NFL HISTORY

<u>Year</u>	Team	Player	Passing Yds	Rush TD
2020	LAC	Justin Herbert*	311	1
2011	Car.	Cam Newton*	422	1
1950	Cle.	Otto Graham	346	1

MOST PASSING YARDS IN AN NFL DEBUT, 1970-2020

<u>Rank</u>	Season	Team	Player	Passing Yds
1.	2011	Car.	Cam Newton*	422
2.	1987	Was.	Ed Rubbert	334
3.	2012	Was.	Robert Griffin III*	320
4.	2020	LAC	Justin Herbert*	311
5.	2005	StL	Ryan Fitzpatrick	310
			*Won AP Offensive Roo	okie of the Year

A BIG-TIME ROOKIE

In 2020, **Justin Herbert** posted the most passing touchdowns (31) and total touchdowns (36) by a rookie quarterback in NFL history.

He also registered a rookie-record five games with three-plus touchdowns. Four of those games were in a row, joining Deshaun Watson as the only rookie quarterbacks in NFL history with three or more consecutive games of three-plus touchdown passes.

Herbert had a seven-game streak with multiple touchdown passes, good for the longest by a rookie quarterback in NFL history and tied for the third-best in team history. He finished the year with a rookie-record 10 multi-touchdown games.

PASSING TOUCHDOWNS, ROOKIE QBs, NFL HISTORY

<u>Rank</u>	Year	Team	Player	Passing TDs
1.	2020	LAC	Justin Herbert	31
2.	2018	Cle.	Baker Mayfield	27
3.	2012	Sea.	Russell Wilson	26
	1998	Ind.	Peyton Manning	26

TOTAL TOUCHDOWNS, ROOKIE QBs, NFL HISTORY

Rank	Year	Team	Player	Total TDs
1.	2020	LAC	Justin Herbert	36
2.	2011	Car.	Cam Newton	35
3.	2012	Sea.	Russell Wilson	30

GAMES WITH MULTIPLE PASSING TOUCHDOWNS, ROOKIE QUARTERBACKS, NFL HISTORY

Rank	Year	Team	Player	Games
1.	2020	LAC	Justin Herbert	10
2.	2018	Cle.	Baker Mayfield	9

With 4,336 passing yards, Herbert ended the season with the secondmost passing yards in NFL history among rookie quarterbacks. Herbert completed 396 passes and tossed for 300-plus yards in eight games, the most by a rookie quarterback in history.

PASSING YARDS, ROOKIE QBs, NFL HISTORY

Rank	Year	Team	Player	Passing Yards
1.	2012	Ind.	Andrew Luck	4,374
2.	2020	LAC	Justin Herbert	4,336
3.	2011	Car.	Cam Newton	4,051
4.	2015	T.B.	Jameis Winston	4,042

GAMES WITH 300-PLUS PASSING YARDS, ROOKIE QUARTERBACKS, NFL HISTORY

Rank	Year	Team	Player	<u>Games</u>
1.	2020	LAC	Justin Herbert	8
2.	2012	Ind.	Andrew Luck	6

COMPLETIONS, ROOKIE QBs, NFL HISTORY

Rank	Year	Team	Player	Completions
1.	2020	LAC	Justin Herbert	396
2.	2016	Phi.	Carson Wentz	379
3.	2010	StL	Sam Bradford	354

EFFICIENCY AT ITS FINEST

With a 98.3 passer rating in 2020, **Justin Herbert** had the No. 5 rating by a rookie quarterback in NFL history (min. 200 att.).

Herbert's 66.6 completion percentage was the second-best and his 288.1 passing yards per game ranked No. 1 in NFL history among rookie QBs with at least 200 passing attempts.

PASSER RATING, ROOKIE QBs, MIN. 200 ATT., NFL HISTORY

Rank	Year	Team	Player	Passer Rating
1.	2016	Dal.	Dak Prescott*	104.9
2.	2017	Hou.	Deshaun Watson	103.0
3.	2012	Was.	Robert Griffin III*	102.4
4.	2012	Sea.	Russell Wilson	100.0
5.	2020	LAC	Justin Herbert*	98.3
6.	2004	Pit.	Ben Roethlisberge	r* 98.1
7.	1983	Mia.	Dan Marino	96.0

COMPLETION PCT., ROOKIE QBs, MIN. 200 ATT., 1920-2020

Rank	Year	Team	Player	Comp. Pct.
1.	2016	Dal.	Dak Prescott*	67.8
2.	2020	LAC	Justin Herbert*	66.6
3.	2004	Pit.	Ben Roethlisberger*	66.4
4.	2012	Was.	Robert Griffin III*	65.6
5.	2020	Cin.	Joe Burrow	65.3

PASSING YARDS/GAME, ROOKIE QBs, MIN. 200 ATT., NFL HISTORY

Rank	Year	Team	Player	Passing Yds/Game
1.	2020	LAC	Justin Herbe	rt* 289.1
2.	2012	Ind.	Andrew Luck	273.4
3.	2020	Cin.	Joe Burrow	268.8
4.	2018	Cle.	Baker Mayfie	ld 266.1
5.	2011	Car.	Cam Newton	* 253.2
			*Won AP Offensi	ve Rookie of the Year

ROOKIE SENSATION

Justin Herbert tossed three touchdowns and 347 yards while adding a rushing score in 2020's Week 7 win over Jacksonville. The performance gave him the first win in history by a rookie quarterback while posting 300 passing yards, three touchdown passes, a rushing score and no interceptions.

ROOKIE QBs WITH 300 PASSING YDS, THREE PASSING TDS AND A RUSHING TD, SINGLE GAMES, PRO FOOTBALL HISTORY

Season (Wk)	Team	Player	INTs	Result
2020 (7)	LAC	Justin Herbert	0	W, 39-29
2020 (7)	Cin.	Joe Burrow	1	L, 37-34
1969 (2)	Cin.	Greg Cook	1	W, 34-20

TWO-MONTH TEAR

In October and November 2020, Justin Herbert recorded two of the greatest months by a rookie quarterback in history, earning recognition as the NFL's Offensive Rookie of the Month in each.

Herbert's two NFL Offensive Rookie of the Month awards made him the first quarterback to win the accolade multiple times in a season since Robert Griffin III in 2012. He also became the first passer to do so in consecutive months since 2010 when Sam Bradford won in October and November. Both Griffin and Bradford went on to win Offensive Rookie of the Year honors from *The Associated Press* in each of their respective seasons.

PASSER RATING, ROOKIE QBs, MIN. 50 ATT., OCTOBER, NFL HISTORY

Rank	Year	Team	Player I	Passer Rating
1.	2020	LAC	Justin Herbert*	122.2
2.	2004	Pit.	Ben Roethlisberger	* 116.7
3.	2017	Hou.	Deshaun Watson	116.0

PASSING YARDS/ATTEMPT, ROOKIE QBs, MIN. 50 ATT., OCTOBER. NFL HISTORY

Rank	Year	Team	Player	Passing Yds/Att.
1.	1970	Buf.	Dennis Shaw*	10.0
2.	2017	Hou.	Deshaun Watso	on 9.4
3.	2020	LAC	Justin Herbert	8.8
			*Won AP Offensive	Rookie of the Year

PASSING TDs, ROOKIE QBs, NOVEMBER, NFL HISTORY

Rank	Year	Team	Player	Passing TDs
1.	2020	LAC	Justin Herbert	11
2.	1998	Ind.	Peyton Manning	10
3.	_	_	Four Other Players	9

PASSING YARDS/GAME, ROOKIE QBs, MIN. 50 ATT., NOVEMBER, NFL HISTORY

Rank	Year	Team	Player Pas	sing Yds/Game
1.	2012	Ind.	Andrew Luck	308.5
2.	2020	LAC	Justin Herbert	294.6
3.	2006	Ari.	Matt Leinart	284.7

KEENAN ALLEN



A PERENNIAL PRO BOWLER

With prolific campaigns each of the last four seasons, **Keenan Allen** earned four-straight Pro Bowl nods as one the top receivers in football. He is one of four receivers to be named an all-star each of the last four seasons, joining Davante Adams, Tyreek Hill and DeAndre Hopkins. Allen topped 95 receptions in each of those seasons, becoming just the the fourth player in NFL history to do so in four-straight years.

CONSECUTIVE SEASONS WITH 95-PLUS RECEPTIONS, NFL HISTORY

Rank	Team	Player	No. of Seasons
1.	Pit.	WR Antonio Brown	6 (2013-18)
2.	LAC	WR Keenan Allen	4 (2017-Present)
	Hou./Ari.	WR DeAndre Hopkins	4 (2017-Present)
	Ind.	WR Marvin Harrison*	4 (1999-2002)
	S.F.	WR Jerry Rice*	4 (1993-96)
		*Pro Foo	tball Hall of Famer

Since 2017, Allen ranks No. 2 in the NFL in receptions and sixth in receiving yards. He is one of just two players with over 420 receptions in that span.

RECEPTIONS LEADERS, NFL, SINCE 2017

Rank	Team/s	Player	Receptions
1.	Hou./Ari.	WR DeAndre Hopkins	456
2.	LAC	WR Keenan Allen	442
3.	G.B.	WR Davante Adams	429
4.	K.C.	TE Travis Kelce	426
5.	N.O.	WR Michael Thomas	418

RECEIVING YARDS LEADERS, NFL, SINCE 2017

Rank	Team/s	Player	Receiving Yards
1.	Hou./Ari.	WR DeAndre Hopkin	s 5,889
2.	Atl./Ten.	WR Julio Jones	5,549
3.	K.C.	TE Travis Kelce	5,487
4.	K.C.	WR Tyreek Hill	5,390
5.	G.B.	WR Davante Adams	5,310
6.	LAC	WR Keenan Allen	5,199

A HISTORIC TRACK RECORD

Keenan Allen hauled in nine passes in his 99th career game in 2020's Week 14 win against Atlanta, setting an all-time record for the most catches through the first 100 games of a career. Allen added a catch in the 100th game of his career to add to his record-setting mark. Allen had 556 catches in his first 90 career games, good for the third-most in NFL history.

RECEPTIONS, FIRST 100 CAREER GAMES, NFL HISTORY

Rank	Team/s	Player	Rec.
1.	LAC	WR Keenan Allen	624
2.	Pit.	WR Antonio Brown	622
3.	Atl.	WR Julio Jones	619
4.	Ari./Bal.	WR Anquan Boldin	614
5.	Ind.	WR Marvin Harrison	591

With a team-record 16 receptions in last year's Week 11 win against the New York Jets, Allen tied as the fastest player in NFL history to reach 600 career receptions with Antonio Brown (96 games). This season, Allen tied Brown and Julio Jones for the fastest player ever to reach 650 career catches (104 games).

FEWEST GAMES TO 600 RECEPTIONS, NFL HISTORY

<u>Rank</u>	Team/s	Player	Games
1.	LAC	WR Keenan Allen	96
	Pit.	WR Antonio Brown	96
3.	Atl.	WR Julio Jones	97
4.	Ari./Bal.	WR Anquan Boldin	98

TOP OF THE CHARTS

After ranking in the top four in receptions in the AFC each of the past two seasons, **Keenan Allen** currently ranks third in the conference in catches and 11th in receiving yards.

RECEPTIONS LEADERS, AFC, 2021

<u>Rank</u>	Team	Player	<u>Receptions</u>
1	K.C.	WR Tyreek Hill	46
2.	Hou.	WR Brandin Cooks	40
3.	LAC	WR Keenan Allen	39
4.	K.C.	TE Travis Kelce	38
5.	Buf.	WR Stefon Diggs	37
	Mia.	WR Jaylen Waddle	37

KEENAN ALLEN

THIRD-DOWN PHENOM

Keenan Allen has been the NFL's top receiver on third down since 2017, totaling 130 catches for 1,745 yards and moving the chains on 107 of those receptions — all of which are NFL highs. He ranks tied for No. 4 over that span with 12 touchdown grabs on third down.

This season, Allen has continued his third-down dominance. He has 11 catches for 162 yards on third down, with nine of those receptions moving the chains — all are top 10 in the NFL in 2021.

THIRD DOWN RECEPTIONS, NFL, SINCE 2017

Rank	Team/s	Player	Receptions
1.	LAC	WR Keenan Allen	130
2.	Hou./Ari.	WR DeAndre Hopkins	110
3.	G.B.	WR Davante Adams	103
	LAR	WR Cooper Kupp	103

THIRD DOWN RECEIVING YARDS, NFL, SINCE 2017

Rank	Team/s	Player	Receiving Yards
1.	LAC	WR Keenan Allen	1,745
2.	G.B.	WR Davante Adams	1,555
3.	LAR	WR Cooper Kupp	1,537
4.	K.C.	WR Tyreek Hill	1,417
5.	Atl./Ten.	WR Julio Jones	1,349

RECEIVING FIRST DOWNS, THIRD DOWN, NFL, SINCE 2017

Rank	Team/s	Player	Rec. First Downs
1.	LAC	WR Keenan Allen	107
2.	Hou./Ari.	WR DeAndre Hopkin	s 88
3.	G.B.	WR Davante Adams	81
	K.C.	TE Travis Kelce	81
	LAR	WR Cooper Kupp	81

RECEIVING FIRST DOWNS, THIRD DOWN, NFL, 2021

Rank	Team	Player	Rec. First Downs
1.	Min.	WR Justin Jefferson	13
2.	K.C.	WR Tyreek Hill	12
3.	Buf.	WR Stefon Diggs	11
	Hou.	WR Brandin Cooks	11
5.	LAC	WR Keenan Allen	9
6.	_	Seven Other Players	8

THE TOP TARGET

In 2020, Keenan Allen not only made team history with a recordsetting 16 catches in the Bolts' Week 11 win, he also set an NFL record by registering his sixth career game of 13-plus receptions. Allen also became the fifth player in NFL history with multiple performances of 15 or more catches.

MOST GAMES WITH 13-PLUS RECEPTIONS, NFL HISTORY

Rank	Team	Player	Games
1.	LAC	WR Keenan Allen	6
2.	N.E.	WR Wes Welker	5
	Pit.	WR Antonio Brown	5

MOST GAMES WITH 15-PLUS RECEPTIONS, NFL HISTORY

Rank	Team	Player	Games
1.	LAC	WR Keenan Allen	2
	Dal.	TE Jason Witten	2
	Den.	WR Brandon Marshall	2
	N.E.	WR Wes Welker	2
	Pit.	WR Antonio Brown	2



KEENAN ALLEN

TRIPLE-THREAT

From Weeks 11-13 in 2017, **Keenan Allen** became the first player in NFL history to post a streak of three-consecutive games with 10-plus receptions, 100-plus receiving yards and at least one TD catch.

KEENAN ALLEN RECEIVING STATS, WEEK 11-13, 2017

Week	Date	Opp.	Rec.	Yds	Avg.	Lg	TD
11	Nov. 19, 2017	vs. Buf.	12	159	13.3	29	2
12	Nov. 23, 2017	at Dal.	11	172	15.6	42t	1
13	Dec. 3, 2017	vs. Cle.	10	105	10.5	26	1

Allen capped off the season with an INT in the road finale at the New York Jets. The pick made him the first player in NFL history to have 90-plus catches and an INT in the same season. Allen also joined Hall of Famers Don Hutson (1942) and Randy Moss (2009) as the third player in league annals to register 1,000-plus receiving yards and an INT in the same season.

PLAYERS WITH 1,000 RECEIVING YARDS AND AN INT, SINGLE SEASON, NFL HISTORY

Year	Team	Player	Rec.	Rec. Yds	<u>INTs</u>
2017	LAC	Keenan Allen	102	1,393	1
2009	N.E.	Randy Moss*	83	1,264	1
1942	G.B.	Don Hutson*	74	1,211	7

*Pro Football Hall of Famer

KEENAN KEEPS CLIMBING

Keenan Allen's first catch in Week 10 of the 2020 season made him the franchise leader in receptions among wide receivers, passing Hall of Famer **Charlie Joiner** in the process. Allen now ranks No. 2 in team annals behind **TE Antonio Gates** with 663 career receptions.

In Week 2 of this season, Allen moved to fourth on the team's receiving yards list. He currently sits at No. 2 among Chargers in history for games with 100-plus receiving yards and has a franchise-record 12 games with 10-plus receptions.

CAREER RECEPTIONS, CHARGERS HISTORY

Rank	Years	Player	Receptions
1.	2003-18	TE Antonio Gates	955
2.	2013-Present	WR Keenan Allen	663
3.	1976-86	WR Charlie Joiner*	586
4.	1979-87	TE Kellen Winslow*	541
5.	2001-09	RB LaDainian Tomlinson*	530
6.	1962-70	WR Lance Alworth*	493
		*Pro Football I	Hall of Famer

CAREER RECEIVING YARDS, CHARGERS HISTORY

Rank	Years	Player	Receiving Yards
1.	2003-18	TE Antonio Gates	11,841
2.	1962-70	WR Lance Alworth	9,584
3.	1976-86	WR Charlie Joiner	9,203
4.	2013-Present	WR Keenan Allen	7,816
5.	1966-76	WR Gary Garrison	7,533

KEEPING IT 100

Keenan Allen registered his second 100-yard performance of the year in Week 2. It gave him 29 games with 100-plus yards for his career, tying for the fourth-most since he entered the NFL in 2013.

GAMES WITH 100-PLUS RECEIVING YARDS, NFL, SINCE 2013

Rank	Team/s	Player	Games
1.	Atl./Ten.	WR Julio Jones	50
2.	Pit./T.B.	WR Antonio Brown	42
3.	Hou./Ari.	WR DeAndre Hopkins	37
4.	LAC	WR Keenan Allen	29
	Ind.	WR T.Y. Hilton	29

Allen's seven 100-yard games in 2017 were the most by a Charger in a single season since 1980. He became the first Chargers rookie to top 100 receiving yards in a postseason contest.

REGULAR-SEASON 100-YARD RECEIVING GAMES — 29

Date	Opp.	Rec.	Yds	Avg.	Lg	TD
Oct. 6, 2013	at Oak.	6	115	19.2	30	1
Oct. 14, 2013	vs. Ind.	9	107	11.9	22t	1
Nov. 3, 2013	at Was.	8	128	16.0	22	1
Nov. 24, 2013	at K.C.	9	124	13.8	29	0
Dec. 1, 2013	vs. Cin.	8	106	13.3	22	0
Sept. 28, 2014	vs. Jax.	10	135	13.5	24	0
Nov. 23, 2014	vs. StL	6	104	17.3	35	1
Nov. 30, 2014	at Bal.	11	121	11.0	23t	2
Sept. 13, 2015	vs. Det.	15	166	11.1	21	0
Sept. 27, 2015	at Min.	12	133	11.1	34t	2
Oct. 18, 2015	at G.B.	14	157	11.2	38	0
Sept. 17, 2017	vs. Mia.	9	100	11.1	24	0
Oct. 1, 2017	vs. Phi.	5	138	27.6	50	0
Nov. 19, 2017	vs. Buf.	12	159	13.3	29	2
Nov. 23, 2017	at Dal.	11	172	15.6	42t	1
Dec. 3, 2017	vs. Cle.	10	105	10.5	26	1
Dec. 10, 2017	vs. Was.	6	111	18.5	51	0
Dec. 31, 2017	vs. Oak.	9	133	14.8	28	1
Sept. 9, 2018	vs. K.C.	8	108	13.5	23	1
Nov. 4, 2018	at Sea.	6	124	20.7	54	0
Dec. 2, 2018	at Pit.	14	148	10.6	21	1
Sept. 8, 2019	vs. Ind.	8	123	15.4	28t	1
Sept. 22, 2019	vs. Hou.	13	183	14.1	34	2
Sept. 27, 2020	vs. Car.	13	132	10.2	22	1
Oct. 25, 2020	vs. Jax.	10	125	12.5	27	0
Nov. 8, 2020	vs. L.V.	9	103	11.4	27t	1
Nov. 22, 2020	vs. NYJ	16	145	9.1	21	1
Sept. 12, 2021	at Was.	9	100	11.1	17	0
Sept. 19, 2021	vs. Dal.	4	108	27.0	42	0

POSTSEASON 100-YARD RECEIVING GAMES — 1

Date	Орр.	Rec.	Yds	Avg.	Lg	TD
Jan. 12, 2014*	at Den.	6	142	23.7	49	2
				*ΔF	C Divis	ional

AUSTIN EKELER



HANDS TEAM

Austin Ekeler is one of the most dynamic receiving backs in the NFL. In the Week 4 win, he set the record for most receiving scores by an undrafted running back in the common draft era (since 1967).

With three more receiving touchdowns this year, Ekeler can set the NFL record for the most scoring grabs by a running back in their first five seasons in the common draft era.

RECEIVING TDS THROUGH FIRST FIVE SEASONS, RBs, NFL, COMMON DRAFT ERA (SINCE 1967)

Rank	Team	Player	Receiving TDs
1.	Min.	Chuck Foreman	21
2.	LAC	Austin Ekeler	19
	N.E.	James White	19
4.	N.O.	Alvin Kamara	18
	Phi.	Brian Westbrook	18

Ekeler has now hauled in at least two receiving scores in each of his five seasons, joining Hall of Famer Marcus Allen as the only running backs to do so since the 1970 NFL-AFL Merger. There has not been a running back over that span to have two or more receiving scores in each of their first six pro seasons.

SEASONS WITH MULTIPLE RECEIVING TDs, FIRST FIVE PROFESSIONAL SEASONS, RBs, NFL, SINCE 1970

Rank	Team	Player	No. of Seasons
1.	Chargers	Austin Ekeler	5
	Raiders	Marcus Allen	5
3.	_	16 Other Players	4

AN OLD HEAD ON YOUNG SHOULDERS

With the 15th touchdown reception of his career in the Week 16 victory last year, **Austin Ekeler** became the fourth running back in the common draft era (since 1967) to eclipse 15 receiving scores before turning 26-years-old. He has a chance to be the second running back in that span to haul in 20 career touchdowns before turning 27-years-old.

YOUNGEST TO REACH 20 CAREER RECEIVING TDs, RUNNING BACKS, COMMON DRAFT ERA (SINCE 1967)

Rank	Team	Player	Age (Years-Days)
1.	Min.	Chuck Foreman	26-333
_	LAC	Austin Ekeler	26-167*

*Age as of Oct. 31, 2021

RBs TO REACH 15 CAREER RECEIVING TDs BEFORE TURNING 26-YEARS-OLD. COMMON DRAFT ERA (SINCE 1967)

Season	Team	Player	Age (Years-Days)
1975	Min.	Chuck Foreman	25-42
1983	Buf.	Joe Cribbs	25-312
2019	Car.	Christian McCaffrey	23-170
2020	LAC	Austin Ekeler	25-224

SIGNED, SEALED, DELIVERED

In the fourth quarter of the Week 5 win against Cleveland, **Austin Ekeler** hauled in a receiving score and ran in two others to seal the victory. He became the first player in over a decade and just the fifth since at least 1991 to have three scrimmage touchdowns in a single fourth quarter.

PLAYERS WITH THREE-PLUS SCRIMMAGE TOUCHDOWNS IN A FOURTH QUARTER, NFL, SINCE 1991

<u>Season</u>	Week	Team	Player	Scrimmage TDs
2021	5	LAC	RB Austin Ekeler	3
2009	8	Hou.	RB Ryan Moats	3
2008	12	Atl.	RB Michael Turner	3
2002	1	K.C.	RB Priest Holmes	3
1991	16	S.D.	RB Rod Bernstine	3

A NOSE FOR THE END ZONE

Austin Ekeler leads the AFC with seven scrimmage touchdowns this season, just four shy of his career-best set in 2019.

SCRIMMAGE TOUCHDOWNS LEADERS, NFL, 2021

Rank	Team	Player	Scrimmage TDs
1.	Ten.	RB Derrick Henry	10
2.	LAC	RB Austin Ekeler	7
	LAR	WR Cooper Kupp	7
4.	LAC	WR Mike Williams	6
	Ari.	WR DeAndre Hopkins	6
	Dal.	RB Ezekiel Elliott	6
	G.B.	RB Aaron Jones	6

AUSTIN EKELER

100 MILES AND RUNNIN'

In the team's 45-10 win over Jacksonville last season, **Austin Ekeler** recorded the 35th 100-yard rushing and 100-yard receiving performance in league annals on just 12 offensive touches — the fewest in a 100/100 performance in NFL history.

Ekeler's effort was the fourth such performance by an undrafted running back in the common draft era (since 1967) and the third in team history (second by a Charger in the regular season.)

PLAYERS WITH 100 RUSHING YARDS AND 100 RECEIVING YARDS, SINGLE GAMES, MAX. 15 TOUCHES, NFL HISTORY

<u>Year</u>	Team	Player	Rush Yds	Rec. Yds	Touches
2019	LAC	Austin Ekeler	101	112	12
1986	Dal.	Herschel Walker	122	170	15
1954	ChiC*	Ollie Matson	115	161	15
				*Chicago	Cardinals

PLAYERS WITH 100 RUSHING YARDS AND 100 RECEIVING YARDS, SINGLE GAMES, CHARGERS HISTORY

Year	Player	Rush Att	Rush Yds	Rec.	Rec. Yds
2019	Austin Ekeler	8	101	4	112
1985	Lionel James	12	127	5	118
1963	Keith Lincoln*	13	206	7	123

*Only postseason 100/100 performance in pro football history

ELECTRIC EKELER

Now in his fifth season, **Austin Ekeler** has established himself as one of the best receiving running backs in Chargers history. He has already set the all-time Chargers record for receiving touchdowns by a running back and can continue to move further up the team record books for receptions and receiving yards by a running back.

CAREER RECEPTIONS, RBs, CHARGERS HISTORY

Rank	Years	Player	Receptions
1.	2001-09	LaDainian Tomlinson	530
2.	1990-95	Ronnie Harmon	378
3.	1995-2002	Terrell Fletcher	259
4.	2017-Present	Austin Ekeler	239
5.	2015-19	Melvin Gordon III	224

CAREER RECEIVING YARDS, RBs, CHARGERS HISTORY

Rank	Years	Player	Receiving Yards
1.	2001-09	LaDainian Tomlinso	n 3,955
2.	1990-95	Ronnie Harmon	3,939
3.	2017-Present	Austin Ekeler	2,321
4.	1990-95	Ronnie Harmon	1.978

KEEPING IT 100

Austin Ekeler registered the second 100-yard rushing performance of his career on Monday nigh, setting a single-game career high for rushing yards in the process. In 2019, he posted three games with 100-plus receiving yards to set a team record for career 100-yard receiving games by a running back.

100-YARD RUSHING OUTPUTS - 2

Date	Opp.	Att	Yds	Avg.	Lg	TD
Dec. 8, 2019	at Jax.	8	101	12.6	35	0
Oct. 4, 2021	vs. L.V.	15	117	7.8	20	1

100-YARD RECEIVING OUTPUTS — 3

<u>Date</u>	Орр.	Rec.	Yds	Avg.	Lg	TD
Oct. 20, 2019	at Ten.	7	118	16.9	41t	1
Nov. 18, 2019	vs. K.C.	8	108	13.5	37	0
Dec. 8, 2019	at Jax.	4	112	28.0	84t	1



MIKE WILLIAMS

LOOK UP AT THE LEADERBOARD

This season, **Mike Williams** is having a breakout season. He's currenlty tied for No. 2 in the NFL with a conference-best six touchdown receptions. Williams ranks second in the AFC and tied for fourth in the NFL in scrimmage scores, while ranking No. 3 in the conference in receptions.

RECEIVING TOUCHDOWNS LEADERS, NFL, 2021

Rank	Team	Player	Receiving TDs
1.	LAR	WR Cooper Kupp	7
2.	LAC	WR Mike Williams	6
	Ari.	WR DeAndre Hopkins	6
4.	Bal.	WR Marquise Brown	5
	Buf.	TE Dawson Knox	5
	Cin.	WR Ja'Marr Chase	5
	K.C.	WR Tyreek Hill	5
	Min.	WR Adam Thielen	5
	Sea.	WR DK Metcalf	5

SCRIMMAGE TOUCHDOWNS LEADERS, NFL, 2021

Rank	Team	Player	Scrimmage TDs
1.	Ten.	RB Derrick Henry	10
2.	LAC	RB Austin Ekeler	7
	LAR	WR Cooper Kupp	7
4.	LAC	WR Mike Williams	6
	Ari.	WR DeAndre Hopkins	6
	Dal.	RB Ezekiel Elliott	6
	G.B.	RB Aaron Jones	6

RECEIVING YARDS LEADERS, AFC, 2021

Rank	Team	Player	Receiving Yards
1.	K.C.	WR Tyreek Hill	592
2.	Cin.	WR Ja'Marr Chase	553
5.	LAC	WR Mike Williams	498
4.	Bal.	WR Marquise Brown	486
5.	Hou.	WR Brandin Cooks	481



WILLIAMS ABOVE AVERAGE

Since entering the NFL in 2017, wide receiver **Mike Williams** has 184 catches for 3,014 yards for a career receiving average of 16.4 yards. His career average is the second-best in the NFL since 2017 among players with at least 150 catches. Williams' 20.4 average in 2019 is still the best in a single-season over that span (min. 40 rec.).

RECEIVING AVG. LEADERS, MIN. 150 REC., NFL, SINCE 2017					
Rank	Team	Player	Receiving Avg.		
1.	Det./NYG	WR Kenny Golladay	16.8		
2.	LAC	WR Mike Williams	16.4		
3.	T.B.	WR Mike Evans	15.7		

RECEIVING AVERAGE LEADERS, SINGLE SEASON, MIN. 40 RECEPTIONS, NFL, SINCE 2017

Rank	Season	Team	Player	Rec. Avg.
1.	2019	LAC	WR Mike Williams	20.4
2.	2019	Ten.	WR A.J. Brown	20.2
3.	2018	T.B.	WR DeSean Jackson	18.9

KEEPING IT 100

Mike Williams has topped 100 receiving yards in six career games — including two already this season. He has hauled in at least one touchdown in each of his last four 100-yard performances.

100-YARD RECEIVING OUTPUTS - 6

Date	Opp.	Rec.	Yds	Avg.	Lg	TD
Nov. 3, 2019	vs. G.B.	3	111	37.0	56	0
Dec. 1, 2019	at Den.	5	117	23.4	52	0
Oct. 12, 2020	at N.O.	5	109	21.8	64t	2
Jan. 3, 2021	at K.C.	6	108	18.0	48t	1
Sept. 26, 2021	at K.C.	7	122	17.4	43	2
Oct. 10, 2021	vs. Cle.	8	165	20.6	72t	2

INFY ROSA



NOT YOUR AVERAGE JOEY

Since entering the NFL in 2016, **Joey Bosa** has been an absolute force, recording the fifth-best sacks-per-game over that span (min. 60 games played).

SACKS PER GAME, MIN. 60 GAMES PLAYED, SINCE 2016

Rank	Team	Player	GP	Sacks/Game
1.	Ari.	OLB Chandler Jones	74	0.89
2.	Pit.	LB T.J. Watt	67	0.84
3.	LAR	DT Aaron Donald	84	0.82
4.	Min.	DE Danielle Hunter	70	0.78
5.	LAC	OLB Joey Bosa	69	0.74
6.	Den.	OLB Von Miller	69	0.73

Bosa has also been one of the top-producing pass rushers since entering the NFL. His 50.0 career sacks rank No. 7 over that span.

SACKS LEADERS, NFL, SINCE 2016

Rank	Team	Player	Sacks
1.	LAR	DT Aaron Donald	69.0
2.	Ari.	OLB Chandler Jones	66.0
3.	Oak./Chi.	LB Khalil Mack	57.5
4.	Pit.	LB T.J. Watt	56.5
5.	N.O.	DE Cameron Jordan	55.5
6.	Min.	DE Danielle Hunter	54.5
7.	LAC	OLB Joey Bosa	51.0
8.	Cle.	DE Myles Garrett	50.5
	Den.	OLB Von Miller	50.5

ONE OF A KIND

With 8.5 sacks in his first eight games of 2017, **Joey Bosa** brought his career total to 19.0 sacks over his first 20 career games. That topped the previous NFL record of 18.5 set by Aldon Smith in 2012.

SACKS, FIRST 20 CAREER GAMES, NFL HISTORY

Rank	Team	Player	Sacks
1.	Chargers	DE Joey Bosa	19.0
2.	49ers	LB Aldon Smith	18.5
3.	Packers	LB Clav Matthews	17.0

A PRO BOWL PASS RUSHER

In 2020, **Joey Bosa** was named a Pro Bowler for the third time in his career. Despite missing a pair of games, Bosa's 15 tackles for loss and 27 QB hits each ranked No. 2 in the AFC that season. Bosa became the third Charger defender to be selected to three Pro Bowls over the first five seasons of a career.

MOST PRO BOWL SELECTIONS, FIRST FIVE SEASONS, DEFENSIVE PLAYERS, CHARGERS HISTORY

Rank	Years	Player	Pro Bowis
1.	1990-94	LB Junior Seau	4
2.	2016-20	DE Joey Bosa	3
	2005-09	LB Shawne Merriman	3

A CAREER-BEST PERFORMANCE

In 2020's Week 12 matchup at Buffalo, **Joey Bosa** set numerous single-game career highs — nine tackles (eight solo), three sacks, six tackles for loss, five quarterback hits, a fumble recovery and a pass defensed. He became just the second player to post three sacks, five tackles for loss, five QB hits and recover a fumble since tackles for loss became a stat in 2008.

PLAYERS WITH THREE SACKS, FIVE QB HITS, FIVE TFLS, FUMBLE RECOVERY, SINGLE GAMES, SINCE 2008

<u>Season</u>	<u>Team</u>	Player	<u>Game</u>
2020	LAC	DE Joey Bosa	Nov. 29 at Buf.
2018	LAR	DT Aaron Donald	Oct. 21 at S.F.

YOUNG AND RESTLESS

Joey Bosa has a shot to be one of the youngest players to reach 60 sacks in history. Arizona's J.J. Watt set the record for the youngest player to reach 60 career sacks in 2015 while with the Texans at 26 years, 182 days. If Bosa records 12.5 sacks over the course of this season, he will be the youngest player in NFL history to eclipse 60 career sacks.

YOUNGEST PLAYERS TO REACH 60 SACKS, NFL HISTORY

Rank	Team	Player	Age (Years-Days)
1.	Texans	DE J.J. Watt	26-182
2.	Chiefs	LB Derrick Thomas	26-275
3.	Broncos	OLB Von Miller	26-283
4.	Eagles	DE Reggie White	26-316
_	Chargers	OLB Joey Bosa	26-112*

*Age as of Oct. 31, 2021

JOEY BOSA

BOSA'S SACKS BY OUARTERBACK

Joey Bosa now has 51.0 career sacks. He has sacked Las Vegas QB Derek Carr seven times in his career, more than he's sacked any other quarterback. Bosa has brought down 32 different passers in his career, including 13 more than once. Below is a look at his career regular-season sacks by quarterback:

BOSA'S REGULAR-SEASON CAREER SACKS BY QB (51.0)

Sacks	Player	Most Recent Sack
7.0	Derek Carr	Oct. 4, 2021 vs. L.V.
3.5	Trevor Siemian	Oct. 22, 2017 vs. Den.
2.5	Gardner Minshew II	Oct. 25, 2020 vs. Jax.
	Josh Rosen	Sept. 29, 2019 at Mia.
2.0	Josh Allen	Nov. 29, 2020 at Buf.
	Robert Griffin III	Dec. 24, 2016 at Cle.
	Eli Manning	Oct. 8, 2015 at NYG
	Matt Ryan	Oct. 23, 2016 at Atl.
	Alex Smith	Sept. 24, 2017 vs. K.C.
	Ryan Tannehill	Oct. 20, 2019 at Ten.
	Mitchell Trubisky	Oct. 27, 2019 at Chi.
1.5	Lamar Jackson	Oct. 17, 2021 at Bal.
	Aaron Rodgers	Nov. 3, 2019 vs. G.B.
	Patrick Mahomes	Sept. 26, 2021 at K.C.
1.0	Matt Barkley	Nov. 29, 2020 at Buf.
	Blake Bortles	Nov. 12, 2017 at Jax.
	Tom Brady	Oct. 29, 2017 at N.E.
	Drew Brees	Oct. 12, 2020 at N.O.
	Teddy Bridgewater	Sept. 27, 2020 vs. Car.
	Jacoby Brissett	Sept. 8, 2019 vs. Ind.
	Joe Burrow	Sept. 13, 2020 at Cin.
	Jeff Driskel	Dec. 9, 2018 vs. Cin.
	Joe Flacco	Oct. 6, 2019 vs. Den.
	Ryan Fitzpatrick	Sept. 12, 2021 at Was.
	Case Keenum	Dec. 30, 2017 at Den.
	DeShone Kizer	Dec. 3, 2017 vs. Cle.
	Cam Newton	Dec. 11, 2016 at Car.
	Ben Roethlisberger	Dec. 2, 2018 at Pit.
	Tyrod Taylor	Nov. 19, 2017 vs. Buf.
	Jameis Winston	Dec. 4, 2016 vs. T.B.
0.5	Brock Osweiler	Nov. 27, 2016 at Hou.
	Deshaun Watson	Sept. 22, 2019 vs. Hou.

BRING THE HEAT

Joey Bosa ranks fourth for sacks in team history after reaching 50 for his career. He eclipsed 50 in his 67th game of his career, setting the mark for the fastest by any player in Chargers history.

CAREER SACKS LEADERS, CHARGERS HISTORY SINCE 1982

Rank	Years	Player	Sacks
1.	1986-95	DE Leslie O'Neal	105.5
2.	2004-12	LB Shaun Phillips	69.5
3.	1984-90	DE Lee Williams	65.5
4.	2016-Present	OLB Joey Bosa	51.0
5.	2012-20	DE Melvin Ingram III	49.0
6.	1990-2002	LB Junior Seau	47.0

FEWEST GAMES TO 50 SACKS, CHARGERS HISTORY

Rank	Years	Player	Games
1.	2016-21	OLB Joey Bosa	67
2.	1986-91	DE Leslie O'Neal	70
3.	1984-89	DE Lee Williams	75
4.	2004-10	LB Shaun Phillips	96



OTHER PLAYER NOTES

TAKE YOUR PICK



In the season opener, rookie **CB Asante Samuel Jr.**, became the first Chargers rookie cornerback to start in his NFL debut since Sammy Davis did so in 2003 at Kansas City.

Samuel picked off Dak Prescott in Week 2 for his first career interception. He became the first Chargers defensive back since Antoine Cason in 2008 to register his first interception within his first two career games. At 21 years, 351 days of age, Samuel was the youngest Charger to pick off a pass in the last 25 seasons.

In a diving effort in the first half, Samuel intercepted his second career pass. He became the second player since 1982 that wasn't a first-round draft choice with multiple picks before turning 22-years-old. Samuel is the third Charger since the 1970 NFL-AFL Merger to have multiple picks through the first three games of a career.

YOUNGEST CHARGERS WITH AN INTERCEPTION, LAST 25 SEASONS (SINCE 1996)

Rank	Season	Player	Age (Years-Days)
1.	2021	CB Asante Samuel Jr.	21-351
2.	2021	CB Asante Samuel Jr.	21-358
3.	2018	S Derwin James	22-51
4.	2008	CB Antoine Cason	22-67
5.	2018	S Derwin James	22-114

MOST INTERCEPTIONS, FIRST THREE CAREER GAMES, CHARGERS, SINCE 1970

Rank	Season	Player	Interceptions
1.	2021	CB Asante Samuel Jr.	2
	1982	S Andre Young	2
	1981	S Bob Gregor	2

A FUMBLE FACTORY

Of Los Angeles' three first-half takeaways in the Week 3 win at Kansas City, two were fumbles forced by **CB Tevaughn Campbell** and both were recovered by **CB Michael Davis**.

Campbell's two forced fumbles were the most in a first half by a Charger since Melvin Ingram in Week 15 of the 2016 season. Meanwhile, the pair of recoveries by Davis were the most in the first half by a Charger since Corey Liuget in 2014.

A NOSE FOR THE BALL

This season, **S Derwin James Jr.**, is the only AFC defender to have 50 tackles, an interception and multiple sacks. He is also the only defensive back to achieve those numbers within the team's first six games of a season since at least 2000.

DBs WITH 45 TACKLES, INT AND MULTIPLE SACKS, TEAM'S FIRST SIX GAMES OF A SEASON, NFL, SINCE 2000

<u>Season</u>	Team	Player	Sacks	INTs	Tackles
2021	LAC	S Derwin James Jr.	1.5	1	50
2020	Ari.	S Budda Baker	2.0	1	45
2002	StL	S Adam Archuleta	1.5	1	33

In Week 5, he posted 16 tackles (nine solo) and a sack on the day, including 13 tackles (press box totals) in the first half. James is the just the second defensive back since 2000 to record a game with 16 tackles and a sack, while his 16 tackles were the most by a Charger in a single game since Eric Weddle posted 16 in 2010.

FINDING THE END ZONE

Out of **TE Donald Parham Jr.'s** 15 career receptions, five have gone for touchdowns. He is the sixth undrafted tight end to have five-plus receiving scores through the first 20 games of a career.

MOST RECEIVING TOUCHDOWNS, UNDRAFTED TIGHT ENDS, FIRST 20 CAREER GAMES, NFL, SINCE 1970

Rank	Team	Player	Receiving TDs
1.	Lions	Joseph Fauria	7
2.	Giants	Bob Tucker	6
3.	Chargers	Donald Parham Jr.	5
	Chargers	Antonio Gates	5
	Buccaneers	Timothy Wright	5
	Saints	Eddie Williams	5

WHITE PICKS OFF A PAIR

Kyzir White forced two fumbles in the Week 1 win at Washington to record the most forced fumbles by a Charger in a season opener since at least 2000. It also tied for the most in a single game on Kickoff Weekend over that span.

He picked off a pair of passes in Week 6 to become the first Chargers linebacker to have multiple interceptions in a single game since 2008. White is the only player in the NFL this season to have a sack, multiple forced fumbles and multiple interceptions.

MULTIPLE INTERCEPTIONS, SINGLE GAMES, CHARGERS LINEBACKERS, SINCE 1990

Season	Week	Opp.	Player	Interceptions
2021	6	at Bal.	Kyzir White	2
2008	14	vs. Oak.	Stephen Cooper	2
2004	14	vs. T.B.	Donnie Edwards	2
1996	5	vs. K.C.	Junior Seau	2
1993	3	vs. Hou.*	Junior Seau	2

*Houston Oilers

2021 LOS ANGELES CHARGERS OFFENSIVE STATISTICS

Won 4, Lost 2									Rushing				No		Yds	Δνα	Long	TD
,									A.Ekeler				73		356	4.9	20	4
9/12/2021	W	20 - 1	16	at	Mach	ington F	ootha	all.	J.Herbert				21		72	3.4	11	1
9/12/2021	vv	20 -	10		am	ingloiri	OOLD	all	L.Rountre	9			24		60	2.5	13	0
9/19/2021	L	17 - 2	20			owboys			J.Guyton				4	1	32	8.0	21	0
9/26/2021	W	30 - 2				as City C		;	J.Kelley				6	3	24	4.0	14	0
10/4/2021	W	28 - 1				as Raid			J.Jackson				10)	22	2.2	7	0
10/10/2021	W	47 - 4			_	nd Brow			G.Nabers				1	l	2	2.0	2	0
10/17/2021	L	6 - 34	1	at	Baltim	ore Rav	vens		Team				139)	568	4.1	21	5
				L	os Ang	aeles	Opp	onent	Opponent	S			179)	975	5.4	52t	8
						rgers			Receiving				No		Yds	Ava	Long	TD
Total First Dov	wns					138		138	K.Allen				39		419	10.7	42	1
Rushing						39		55	M.Williams	3			33	3	498	15.1	72t	6
Passing						87		68	A.Ekeler				27	7	242	9.0	20	3
Penalty						12		15	J.Cook				21	1	235	11.2	29	2
3rd Down: Mad	de/Att					36/80		29/66	J.Guyton				9		121	13.4	22	0
3rd Down Pct.					4	5.0%	4	3.9%	D.Parham				7		75	10.7	22t	2
4th Down: Mad	de/Att				0	8/12	_	3/8	J.Jackson				7		34	4.9	8	0
4th Down Pct. Possession A						6.7% 29:06		37.5% 30:54	J.Palmer				6		58	9.7	17	0
Total Net Yard	_					2265		2186	S.Anderso	n			5		43	8.6	34	0
Avg. Per Game	-					377.5		364.3	K.Hill				3		30 17	10.0	19 8	0 0
Total Plays	-				•	397	•	377	G.Nabers L.Rountree	,			1		-1	5.7 -1.0	0	0
Avg. Per Play						5.7		5.8	T.Campbe				Ċ		0	0.0	0	0
Net Yards Rus	shing					568		975	Team	"			161		1771	11.0	72t	14
Avg. Per Game	_					94.7		162.5	Opponent	s			127		1300	10.2	71t	9
Total Rushes						139		179										
Net Yards Pas	sing					1697		1211	Intercepti	ons			No		Yds	_	Long	TD
Avg. Per Game						282.8		201.8	A.Samuel K.White				2		26 22	13.0 11.0	26 22	0
Sacked/Yards I	Lost					11/74		13/89	D.James				1		15	15.0	15	0
Gross Yards	.1.0					1771	40	1300	A.Gilman				1		0	0.0	0	0
Attempts/Comp						7/161 5.00/		5/127	Team				6		63	10.5	26	Õ
Completion Pc Had Intercepte					О	5.2% 4	О	8.6% 6	Opponent	s			4		0	0.0	0	Ö
Punts/Average					20	/47.0	15	5/47.3			NI.	Vda	۸.		Nat	TD I		ь
Net Punting A						40.1		43.2	Punting T.Long		No 19	Yds 908	A v 47	-	Net 40.8	TB I	n Lg 7 69	B 0
Penalties/Yard	_				43	3/432	3	8/339	T.Vizcaino		19	32	32		40.8 26.0		, 69 1 32	
Fumbles/Ball	Lost					5/2		11/3	Team		20	940	47		40.1		8 69	Õ
Touchdowns						19		17	Opponent	s	15	709	47		43.2		5 56	Ō
Rushing						5		8	Don't Date			_	4		V-I-	A		TD
Passing						14		9	Punt Retu K.Hill	rns		r	et 6	FC 3	Yds 41	6.8	Long 12	TD 0
Returns	_					0		0	J.Guyton				0	1	0	0.0	0	0
Score By Peri	ods		Q1	Q2	Q3	Q4	OT	Pts	Team				6	4	41	6.8	12	ő
Team			24 27	54 36	11 52	59 35	0 0	148 150	Opponent	s			13	2	118	9.1	17	Ō
Opponents	TD	ъ							• •				NI-		V-I-	A		TD
Scoring A.Ekeler	TD 7	Ru 4	Pa 3	Rt 0	PAT 0/0	FG 0/0	2Pt 1	Pts 44	Kickoff Re L.Rountree				No.	_	Yds 117	Avg 16.7	Long 24	TD 0
M.Williams	6	0	6	0	0/0	0/0	1	38	K.Hill	7			3		50	16.7	18	0
T.Vizcaino	0	0	0		10/15	6/7	Ó	28	N.Adderle	/			3		48	16.0	19	0
D.Parham	2	Ö	2	0	0/0	0/0	1	14	J.Guyton	,			2		32	16.0		0
J.Cook	2	0	2	0	0/0	0/0	0	12	Team				15		247	16.5		0
K.Allen	1	0	1	0	0/0	0/0	0	6	Opponent	s			18	3	438	24.3	47	0
J.Herbert	1	1	0	0	0/0	0/0	0	6	Field Goa	le		1-19	20	-29	30-3	9 40	./0	50+
Team	19	5	14		10/15	6/7	3	148	T.Vizcaino	15		0/0		3/ 3	2/		/ 2	0/0
Opponents	17	8	9			10/12	1	150	Team			0/ 0		3/3	2/		/ 2	0/ 0
2-Pt. Conversion									Opponent	s		0/ 0		0/ 0	6/		2/2	2/4
Sacks: J.Bosa	,			,			,		Fumbles L		Ekok							
L.Joseph 1.0, U						White 1	.0,					,					1 Total	
D.Tranquill 0.5	leam:	13.0, 0	Oppon	ents:	11.0				Opponent	rumbi	e ĸe	coveri	es: IVI	.Davi	S ∠, K.	гаскген	ı ıotai:	3
Passing				Cmp				Yds/A		TD%				•	•	Lost	Rat	
J.Herbert			246	161	1771			7.		5.7%			1.6%	72				8.8
T.Long			1	0 464	0 4774		0%	0.		0.0%			0.0%	72				9.6
Team Opponents			247 185	161 127	1771 1300			7. 7.		5.7% 4.9%			1.6% 3.2%	72 71				8.4 1.3
Opponents			100	121	1300	00.	J /0	7.	u a	→. 370		٠,	J.Z 70	7 1	. 13	, 09	9	1.3

2021 LOS ANGELES CHARGERS DEFENSIVE STATISTICS

Official Press Box Totals — Confirmed by league review.

	— Tackles	_		— Fumbles —						
Player Solo	Assisted	Total	Sacks	Yards '	Tackles for Loss	QB Hits	Interceptions	Passes Def.	Forced	Recoveries
Derwin James Jr35	15	50	1.5	9	2	3	1	2	2	0
Kyzir White23	12	35	1	1	3	2	2	2	1	0
Nasir Adderley28	7	35	0	0	1	0	0	2	0	0
Linval Joseph 12	14	26	1	10	2	2	0	0	0	0
Drue Tranquill 17	9	26	0.5	4	3	2	0	0	0	0
Michael Davis 19	6	25	0	0	0	0	0	0	1	2
Asante Samuel Jr 15	5	20	0	0	1	0	2	5	0	0
Joey Bosa 13	6	19	3.5	27	2	8	0	0	2	0
Jerry Tillery 8	11	19	1.5	15	2	7	0	0	0	0
Christian Covington 14	5	19	1	6	2	1	0	0	0	0
Kenneth Murray Jr 11	8	19	0	0	1	0	0	0	0	1
Alohi Gilman 12	4	16	0	0	0	0	1	1	0	0
Uchenna Nwosu6	5	11	1	8	1	6	0	0	0	0
Tevaughn Campbell 7	1	8	0	0	0	0	0	2	2	0
Amen Ogbongbemiga3	5	8	0	0	0	0	0	0	0	0
Kyler Fackrell6	1	7	2	9	1	2	0	1	1	0
Chris Harris Jr4	2	6	0	0	0	1	0	0	0	0
Joe Gaziano3	1	4	0	0	0	0	0	0	0	0
Nick Niemann2	2	4	0	0	0	0	0	0	0	0
Chris Rumph II3	1	4	0	0	0	0	0	0	0	0
Forrest Merrill 2	1	3	0	0	0	0	0	0	0	0
Eric Banks0	1	1	0	0	0	0	0	0	0	0
Kemon Hall1	0	1	0	0	0	0	0	0	0	0
Justin Jones1	0	1	0	0	1	0	0	0	0	0
Trey Marshall 0	1	1	0	0	0	0	0	0	0	0
Mark Webb Jr1	0	1	0	0	0	0	0	0	0	0
Totals246	123	369	13	89	22	34	6	15	9	3
Defensive Backs 104	<i>35</i>	139	1.5	9	4	4	4	12	5	2
Linebackers 48	24	72	1.5	5	7	4	2	2	1	1
Outside Linebackers 16	11	27	6.5	44	6	14	0	1	3	0
Defensive Line37	30	67	3.5	31	5	12	0	0	0	0

SPECIAL TEAMS T	ACKLES
Player	Total Tackles
Alohi Gilman	6
Nick Niemann	6
Kemon Hall	5
Ryan Smith	3
Stephen Anderson	2
Tevaughn Campbell	2
Justin Jackson	2
Gabe Nabers	2
Chris Rumph II	2
Drue Tranquill	2
Kyler Fackrell	
Matt Feiler	
Amen Ogbongbemiga	
Matt Overton	
Larry Rountree III	
Tristan Vizcaino	
Mark Webb Jr	
Totals	40

2021 GAME SUMMARIES

WEEK 1 AT WASHINGTON



CHARGERS 20 WASHINGTON 16



Sunday, Sept. 12, 2021 FedExField — Landover, Md.

GAME STATISTICS

TEAM	1	2	3	4	ОТ	F
L.A. Chargers	7	6	0	7	_	20
Washington	3	6	7	0	_	16

SCORING SUMMARY

Team	Q	Time	Play
Chargers	1	9:14	A.Ekeler 3 yd. run (T.Vizcaino kick) (10-75, 5:46)
WFT	1	2:57	D.Hopkins 30 yd. Field Goal (6-36, 3:07)
WFT	2	13:36	D.Hopkins 43 yd. Field Goal (7-46, 2:49)
Chargers	2	9:06	T.Vizcaino 33 yd. Field Goal (10-76, 4:30)
Chargers	2	0:45	T.Vizcaino 27 yd. Field Goal (18-65, 7:52)
WFT	2	0:00	D.Hopkins 48 yd. Field Goal (5-45, 0:45)
WFT	3	11:20	L.Thomas 11 yd. pass from T.Heinicke
			(D.Hopkins kick) (8-81, 3:40)
Chargers	4	11:21	M.Williams 3 yd. pass from J.Herbert
			(T.Vizcaino kick) (3-3, 0:45)

TEAM STATISTICS

	LAC	WAS
FIRST DOWNS:		15
TOTAL NET YARDS:	424	
NET RUSHING YARDS:	90	126
NET PASSING YARDS:	334	133
PENALTIES/YARDS:	6-94	8-57
3RD DOWN EFFICIENCY (%):	. 14-19 (73.7%)	3-10 (30.0%)
SCORING DRIVES (%):	4-9 (44.4%)	4-9 (44.4%)
PUNTS/NET AVERAGE:	2-36.0	3-45.0
SACKS/YARDS:	1/2	2/3
FUMBLES/LOST:	2/1	3/1
POINTS OFF TURNOVERS:		
AVG. DRIVE START:	OWN 30	OWN 26
TIME OF POSSESSION:	36:03	23:57

INDIVIDUAL TOP PERFORMERS



		 ASSI	NG	

	CMP	ATT	YDS	TD	INT	RT		CMP	ATT	YDS	TD	IN1	r RT
J.Herbert	31	47	337	1	1	85.2	T.Heinicke R.Fitzpatrick				-	-	

RUSHING

	ATT	YDS	AVG	LG	TD		ATT	YDS	AVG	LG	TD
A.Ekeler	15	57	3.8	14	1	A.Gibson	20	90	4.5	27	0
L.Rountree III	8	27	3.4	13	0	T.Heinicke	3	17	5.7	9	0
RECEIVING											

	REC	YDS	AVG	LG	TD		REC	YDS	AVG	LG	TD
K.Allen	9	100	11.1	17	0	T.McLaurin	4	62	15.5	34	0
M.Williams	8	82	10.3	20	1	L.Thomas	3	30	10.0	12	1
J.Cook	5	56	11.2	23	0	A.Gibson	3	18	6.0	11	0
J.Guyton	3	49	16.3	22	0	A.Humphries	2	10	5.0	6	0

TACKLES (SOLO) - LAC: K.Murray Jr. 10 (6), D.James Jr. 7 (6), Samuel 5 (4); **WAS:** C.Holcomb 11 (8), B.McCain 10 (7), J.Bostic 8 (5).

SACKS - LAC: J.Bosa 1-2; WAS: J.Allen 1-3, M.Sweat 1-0.

INTERCEPTIONS - LAC: None; WAS: W.Jackson III 1-0-0.

STARTERS

STARTERS										
WR K.Allen	DLJ.Tillery	WR T.McLaurin	DE C.Young							
LT R.Slater	DL L.Joseph	LT C.Leno	DT J.Allen							
LG O.Aboushi	DLJ.Jones	LG E.Flowers	DTD.Payne							
C C.Linsley	OLBJ.Bosa	C C.Roullier	DE M.Sweat							
RG M.Feiler	LB K.Murray Jr.	RG B.Scherff	LB C.Holcomb							
RT B.Bulaga	LBK.White	RT S.Cosmi	LB J.Bostic							
TE J.Cook	CBM.Davis	TE L.Thomas	CB W.Jackson							
WR M.Williams	CB A.Samuel Jr.	WR A.Humphries	CBW.Fuller							
WR J.Guyton	CB C.Harris Jr.	WR D.Brown	S L.Collins							
QB J.Herbert	S D.James Jr.	QB R.Fitzpatrick	SK.Curl							
RB A.Ekeler	S N.Adderley	RB A.Gibson	CBB.McCain							

WFFK 2 vs DALLAS



COWBOYS 20 CHARGERS 17



Sunday, Sept. 19, 2021
SoFi Stadium — Inglewood, Calif.

GAME STATISTICS

TEAM	1	2	3	4	ОТ	F
Dallas	14	0	0	6	_	20
L.A. Chargers	3	8	3	3	_	17

SCORING SUMMARY

Team	Q	Time	Play
Cowboys	1	8:09	T.Pollard 4 yd. run (G.Zuerlein kick) (15-78, 6:51)
Chargers	1	3:32	T.Vizcaino 46 yd. Field Goal (5-17, 2:24)
Cowboys	1	0:17	E.Elliott 5 yd. run (G.Zuerlein kick) (7-75, 3:15)
Chargers	2	9:49	M.Williams 12 yd. pass from J.Herbert
			(A.Ekeler run) (10-75, 5:28)
Chargers	3	9:22	T.Vizcaino 32 yd. Field Goal (13-61, 5:38)
Cowboys	4	10:25	G.Zuerlein 34 yd. Field Goal (10-64, 4:40)
Chargers	4	3:54	T.Vizcaino 29 yd. Field Goal (12-64, 6:31)
Cowboys	4	0:00	G.Zuerlein 56 yd. Field Goal (11-49, 3:54)

TEAM STATISTICS

	DAL	LAC
FIRST DOWNS:	25	24
TOTAL NET YARDS:	419	408
NET RUSHING YARDS:		95
NET PASSING YARDS:		313
PENALTIES/YARDS:		12-99
3RD DOWN EFFICIENCY (%):	. 6-10 (60.0%)	5-12 (41.7%)
SCORING DRIVES (%):	4-8 (50.0%)	4-7 (57.1%)
PUNTS/NET AVERAGE:	1-44.0	0-0.0
SACKS/YARDS:		2/16
FUMBLES/LOST:	1/0	0/0
POINTS OFF TURNOVERS:		
AVG. DRIVE START:	OWN 25	OWN 29
TIME OF POSSESSION:		30:57

INDIVIDUAL TOP PERFORMERS

	_	_

PASSING

	CMP	ATT	YDS	TD	INT	RT		CMP	ATT	YDS	TD	INT	RT
J.Herbert	31	41	338	1	2	87.2	D.Prescott	23	27	237	0	1	87.8

RUSHING

T.Pollard

oloueksell.	•		0.0	•	•			, .					
RECEIVING													
	REC	YDS	AVG	LG	TD		REC	YDS	AVG	LG	TD		
K.Allen	4	108	27.0	42	0	C.Lamb	8	81	10.1	34	0		
M.Williams	7	91	13.0	27	1	T.Pollard	3	37	12.3	20	0		
A.Ekeler	9	61	6.8	20	0	B.Jarwin	3	31	10.3	13	0		
I Cook	7	28	9.3	12	0	E Elliott	2	26	13 O	1/	0		

TACKLES (SOLO) - LAC: N.Adderley 9 (8), D.James Jr. 7 (5), Murray Jr. 7 (5); **DAL:** J.Smith 9 (6), L. Vander Esch 7 (4), T.Diggs 6 (6).

SACKS - LAC: K.Fackrell 1-6, James Jr. 0.5-5, Tillery 0.5-5; **DAL:** M.Parsons 1-18, L.Vander Esch 1-7.

INTERCEPTIONS - LAC: Samuel Jr. 1-26-0; DAL: T.Diggs 1-0-0, D.Kazee 1-0-0.

STARTER

SIAKIEKS										
WR K.Allen	OLBU.Nwosu	WR A.Cooper	RDED.Armstrong							
LT R.Slater	DL C.Covington	LT T.Smith	RDT C. Watkins							
LG M.Feiler	DL L.Joseph	LG C.Williams	LDTO.Odighizuwa							
C C.Linsley	DLJ.Tillery	C T.Biadasz	OLB M.Parsons							
RG O.Aboushi	OLBJ.Bosa	RG Z.Martin	MLBJ.Smith							
RT S.Norton	LB K.Murray Jr.	RT T.Steele	OLBL.Vander Esch							
TE J.Cook	LBK.White	TE B.Jarwin	RLB T.Diggs							
TE D.Parham	CBM.Davis	TE D.Schultz	LCB A.Brown							
WR M.Williams	CB A.Samuel Jr.	WR C.Lamb	FSD.Kazee							
QB J.Herbert	S D.James Jr.	QB D.Prescott	S M.Hooker							
RB A.Ekeler	S N.Adderley	RB E.Elliott	S J.Kearse							

A.Ekeler

2021 GAME SUMMARIES

WEEK 3 AT KANSAS CITY



CHARGERS 30 CHIEFS 24



Sunday, Sept. 26, 2021

GEHA Field at Arrowhead Stadium - Kansas City, Mo.

GAME STATISTICS

TEAM	1	2	3	4	ОТ	F
L.A. Chargers	0	14	0	16	_	30
Kansas City	0	3	14	7	_	24

SCORING SUMMARY

Team	Q	Time	Play
Chargers	2	13:57	K.Allen 4 yd. pass from J.Herbert (kick failed, wl) (9-51, 3:51)
Chargers	2	7:36	A.Ekéler 16 yd. pass from J.Herbert (J.Herbert-M.Williams pass) (6-53, 3:19)
Chiefs	2	0:19	H.Butker 34 yd. Field Goal (11-70, 2:14)
Chiefs	3	0:19 9:15	J.Fortson 2 yd. pass from P.Mahomes
			(H.Butker kick) (12-75, 5:45)
Chiefs	3	3:35	C.Edwards-Helaire 10 yd. pass from P.Mahomes
			(H.Butker kick) (10-70, 4:09)
Chargers	4	13:39	M.Williams 20 yd. pass from J.Herbert
Chiefe	4	C. 47	(T.Vizcaino kick) (11-75, 4:56)
Chiefs	4	6:43	M.Hardman 8 yd. pass from P.Mahomes
Chargors	1	2.14	(H.Butker kick) (12-72, 6:56) T.Vizcaino 24 yd. Field Goal (10-69, 4:29)
Chargers Chargers	7	0.23	M.Williams 4 yd. pass from J.Herbert
Chargers	4	0.32	(kick failed, wl) (8-59, 1:10)
			······································

TEAM STATISTICS

	LAC	KC
FIRST DOWNS:		15
TOTAL NET YARDS:		437
NET RUSHING YARDS:		
NET PASSING YARDS:	275	251
PENALTIES/YARDS:		
3RD DOWN EFFICIENCY (%):		
SCORING DRIVES (%):	5-10 (50.0%) 4-10	(40.0%)
PUNTS/NET AVERAGE:		
SACKS/YARDS:		
FUMBLES/LOST:	0/0	2/2
POINTS OFF TURNOVERS:		
AVG. DRIVE START:		
TIME OF POSSESSION:	27:29	32:31

INDIVIDUAL TOP PERFORMERS









PASSING

<u>CMP ATT YDS TD INT RT</u> J.Herbert 26 38 281 4 0 125.0 P.Mahomes 27 44 260 3 2 81.6

RUSHING

	ATT	YDS	AVG	LG	TD	ATT	YDS	AVG	LG	TD
A.Ekeler	11	55	5.0	11	0	C.Edwards-Helaire 17	100	5.9	14	0
J.Herbert	4	16	4.0	9	0	P.Mahomes 4	45	11.3	21	0

RECEIVING

REC	YDS	AVG	LG	TD		REC	YDS	AVG	LG	TD
7	122	17.4	43	2	T.Kelce	7	104	14.9	28	0
6	52	8.7	16	1	T.Hill	5	56	11.2	18	0
8	50	6.3	15	1	M.Hardman	3	33	11.0	15	1
2	27	13.5	21	0	D.Robinson	2	17	8.5	11	0
	7	7 122 6 52 8 50	7 122 17.4 6 52 8.7 8 50 6.3	7 122 17.4 43 6 52 8.7 16 8 50 6.3 15	7 122 17.4 43 2 6 52 8.7 16 1 8 50 6.3 15 1	7 122 17.4 43 2 T.Kelce 6 52 8.7 16 1 T.Hill 8 50 6.3 15 1 M.Hardman	7 122 17.4 43 2 T.Kelce 7 6 52 8.7 16 1 T.Hill 5 8 50 6.3 15 1 M.Hardman 3	7 122 17.4 43 2 T.Kelce 7 104 6 52 8.7 16 1 T.Hill 5 56 8 50 6.3 15 1 M.Hardman 3 33	7 122 17.4 43 2 T.Kelce 7 104 14.9 6 52 8.7 16 1 T.Hill 5 56 11.2 8 50 6.3 15 1 M.Hardman 3 33 11.0	7 122 17.4 43 2 T.Kelce 7 104 14.9 28 6 52 8.7 16 1 T.Hill 5 56 11.2 18 8 50 6.3 15 1 M.Hardman 3 33 11.0 15

TACKLES (SOLO) - LAC: N.Adderley 9 (7), D.Tranquill 8 (6), K.White 8 (5); **KC:** D.Sorensen 7 (5), N.Bolton 7 (3), L.Sneed 6 (5).

SACKS - LAC: K.White 1-1, J.Bosa 0.5-4, D.Tranquill 0.5-4; **KC:** M.Danna 1-6.

INTERCEPTIONS - LAC: A.Samuel 1-0-0, A.Gilman 1-0-0; KC: None.

STARTERS

JIAKIEKS										
OLBJ.Bosa	WR T.Hill	LDE C.Jones								
DLJ.Tillery	LT O.Brown	LDT J.Reed								
DL L.Joseph	LG J.Thuney	RDT D.Nnadi								
OLBU.Nwosu	C C.Humphrey	RDE M.Danna								
LB K.Murray Jr.	RG T.Smith	LBN.Bolton								
LBK.White	RT L.Niang	LB A.Hitchens								
CBM.Davis	TE T.Kelce	LBN.Bolton								
CB T.Campbell	WR M.Hardman	LCB R.Fenton								
S N.Adderley	WR D.Robinson	RCBL.Sneed								
S D.James Jr.	QB P.Mahomes	S D.Sorensen								
CB A.Samuel Jr.	RB C.Edwards-Helaire	ST.Mathieu								
	OLBJ.Bosa DLJ.Tillery DLL.Joseph OLBU.Nwosu LBK.Murray Jr. LBK.White CBK.Davis CBT.Campbell SN.Adderley SD.James Jr.	OLBJ.Bosa WR T.Hill DLJ.Tillery LT O.Brown DLBL.Joseph OLB J.Thuney CL C.Humphrey LBK.White RT L.Niang CBM.Davis CBM.Davis CBM.Adderley WR M.Hardman WR D.Robinson								

WEEK 4 vs. LAS VEGAS



CHARGERS 28 RAIDERS 14



Monday, Oct. 4, 2021

SoFi Stadium – Inglewood, Calif.

GAME STATISTICS

TEAM	1	2	3	4	ОТ	F
Las Vegas	0	0	14	0	_	14
L.A. Chargers	7	14	0	7	_	28

SCORING SUMMARY

n 4 yd. pass from J.Herbert
no kick) (12-75, 6:59) Dyd. pass from J.Herbert no kick) (6-80, 3:35)
14 yd. pass from J.Herbert
no kick) (9-69, 2:15) w 10 yd. pass from D.Carr on kick) (11-78. 5:59)
3 yd. pass from D.Carr on kick) (6-81, 2:55)
11 yd. run (T.Vizcaino kick) :18)

TEAM STATISTICS

	LV	LAC
FIRST DOWNS:	13	25
TOTAL NET YARDS:	213	
NET RUSHING YARDS:	48	168
NET PASSING YARDS:		212
PENALTIES/YARDS:		7-105
3RD DOWN EFFICIENCY (%): 4	-13 (30.8%) 4	-13 (30.8%)
SCORING DRIVES (%):	2-12 (16.7%) 4	-12 (33.3%)
PUNTS/NET AVERAGE:	5-51.2	6-42.2
SACKS/YARDS:		4/31
FUMBLES/LOST:	2/0	Ó/O
POINTS OFF TURNOVERS:	0	0
AVG. DRIVE START:	OWN 24	OWN 34
TIME OF POSSESSION:	25:18	34:42

INDIVIDUAL TOP PERFORMERS



PASSING

	CMP	AII	105	עו	IN	I KI		CMP	AII	TUS	טו	INI	K I
J.Herbert T.Long				-	-	107.6 39.6	D.Carr	21	34	196	2	1	84.9

RUSHING ATT YDS AVG LG TD

		100	710				<u> </u>	100	710		
A.Ekeler	15	117	7.8	20	0	J.Jacobs	13	40	3.1	10	0
L.Rountree III	11	31	2.8	9	0	P.Mahomes	3	6	2.0	3	0
RECEIVING											
	REC	YDS	AVG	LG	TD		REC	YDS	AVG	LG	TD

	KEC	TUS	AVG	LG	עו		REC	YUS	AVG	LG	עו
J.Cook	6	70	11.7	22	1	H.Ruggs III	3	60	20.0	51	0
K.Allen	7	36	5.1	9	0	D.Waller	4	50	12.5	21	1
S.Anderson	1	34	34.0	34	0	H.Renfrow	6	45	7.5	12	1
A.Ekeler	3	28	9.3	14	1	J.Jacobs	5	17	3.4	9	0

TACKLES (SOLO) - LAC: D.James Jr. 6 (3), M.Davis 5 (4), D.Tranquill 5 (3); **LV:** C.Littleton 12 (8), D.Perryman 12 (8), J.Abram 8 (4).

SACKS - LAC: J.Bosa 1-12, C.Covington 1-6, K.Fackrell 1-3, J.Tillery 1-10; **LV:** D.Philon 2-10.

INTERCEPTIONS - LAC: James Jr. 1-15-0; LV: None.

STARTER

SIARIERS											
WR K.Allen	OLBJ.Bosa	WR H.Ruggs III	DE M.Crosby								
LT R.Slater	DLJ.Tillery	LT K.Miller	DT Q.Jefferson								
LG M.Feiler	DL L.Joseph	LG J.Simpson	NT J.Hankins								
C C.Linsley	OLBU.Nwosu	C A.James	DE Y.Ngakoue								
RG O.Aboushi	LBD.Tranquill	RG J.Eluemunor	MLBD.Perryman								
RT S.Norton	LBK.White	RT A.Leatherwood	WLB C.Littleton								
TE J.Cook	CBM.Davis	TE D.Waller	LCBT.Mullen								
WR J.Guyton	S A.Gilman	WR B.Edwards	RCBC.Hayward Jr.								
WR M.Williams	S N.Adderley	WR H.Renfrow	CB N.Hobbs								
QB J.Herbert	S D.James Jr.	QB D.Carr	FST.Moehrig								
RB A.Ekeler	CB A.Samuel Jr.	RB J.Jacobs	SS J.Abram								

ATT YDS AVG LG TD

WEEK 5 vs. CLEVELAND



CHARGERS 47 BROWNS 42



Sunday, Oct. 10, 2021

SoFi Stadium – Inglewood, Calif.

GAME STATISTICS

TEAM	1	2	3	4	ОТ	F
Cleveland	3	17	14	15	_	42
L.A. Chargers	7	6	8	26	_	47

SCORING SUMMARY

Team	Q	Time	Play
Browns	1	7:39	C.McLaughlin 35 yd. Field Goal (10-75, 6:32)
Chargers	1	2:44	D.Parham 22 yd. pass from J.Herbert
			(T.Vizcaino kick) (10-85, 4:55)
Browns	2	12:46	R.Higgins 7 yd. pass from B.Mayfield
	_		(C.McLaughlin kick) (8-72, 4:58)
Chargers	2	11:43	M.Williams 72 yd. pass from J.Herbert
_	_		(kick failed, wl) (4-82, 1:03)
Browns	2	0:54	K.Hunt 3 yd. run (C.McLaughlin kick) (11-53, 6:00)
Browns	2	0:00	C.McLaughlin 31 yd. Field Goal (4-9, 0:38)
Browns	3	12:18	N.Chubb 52 yd. run (C.McLaughlin kick) (5-75, 2:42)
Chargers	3	0:00 12:18 6:25	J.Herbert 9 yd. run (J.Herbert-D.Parham pass) (14-84, 5:53)
Chargers	4	11:22	M.Williams 42 yd. pass from J.Herbert
			(T.Vizcaino kick) (4-61, 1:29)
Browns	4	10:40	D.Njoku 71 yd. pass from B.Mayfield
			(B.Mayfield-A.Hooper pass) (2-78, 0:42)
Chargers	4	7:24	A.Ekeler 4 yd. run (T.Vizcaino kick) (11-75, 3:16)
Browns	4	4:45	K.Hunt 8 yd. run (C.McLaughlin kick) (5-75, 2:39)
Chargers	4	3:15	A.Ekeler 19 yd. pass from J.Herbert
			(kick failed, wl) (6-75, 1:30)
Chrargers	4	1:31	A.Ekeler 3 yd. run (run failed) (5-48, 0:31)

TEAM STATISTICS

CLE	LAC
25	27
	493
230	112
301	721
7-77	6-49
4-12 (33.3%) 6-1	3 (46.2%)
7-12 (58.3%) 7-1	2 (58.3%)
3-44.7	3-53.0
2/17	1/4
1/ <u>0</u>	2/1
	0
OW <u>N</u> 29	.OW <u>N</u> <u>27</u>
	23:32
	25 25 30 301 7-77 4-12 (33.3%) 6-1 7-12 (58.3%) 7-1 (3-44.7 7-1 1/0 1/0 0WN 29 36:28

INDIVIDUAL TOP PERFORMERS





PASSING

	CMP	ATT	YDS	TD	INT	RT		CMP	ATT	YDS	TD	INT	RT
J.Herbert	26	43	398	4	0 12	22.0	B.Mayfield	23	32	305	2	0 1	122.5

RUSHING

	ATT	YDS	AVG	LG	TD		ATT	YDS	AVG	LG	TD
A.Ekeler	17	66	3.9	9	2	N.Chubb	21	161	7.7	52t	1
J.Herbert	4	29	7.3	11	1	K.Hunt	12	61	5.1	12	2

RECEIVING

	REC	YDS	AVG	LG	TD		REC	YDS	AVG	LG	TD
M.Williams	8	165	20.6	72t	2	D.Njoku	7	149	21.3	71t	1
K.Allen	6	75	12.5	37	0	D.Peoples-Jones	5	70	14.0	42	0
A.Ekeler	5	53	10.6	19t	1	R.Higgins	3	29	9.7	16	1
J.Guyton	2	35	17.5	21	0	K.Hunt	5	28	5.6	13	0

TACKLES (SOLO) - LAC: D.James 17 (9), D.Tranquill 10 (6), N.Adderley 8 (7); CLE: G.Williams 10 (7), A.Walker 6 (2), A.Green 5 (4).

SACKS - LAC: D.James 1-4; CLE: M.McDowell 1-10, M.Garrett 1-7.

INTERCEPTIONS - LAC: None; KC: None.

	STAR	TERS	
WR K.Allen	OLBJ.Bosa	WR O.Beckham	DEM.Garrett
LT R.Slater	DLJ.Tillery	LT B.Hance	DTM.Jackson
LG M.Feiler	DL L.Joseph	LG J.Bitonio	DTM.McDowell
C C.Linsley	DL C.Covington	C J.Tretter	DE T.McKinley
RG O.Aboushi	OLBU.Nwosu	RG W.Teller	LBJ.Owusu-Koramoah
RT S.Norton	LBK.White	RT J.Conklin	LBA.Walker
TE J.Cook	LBD.Tranquill	TE D.Njoku	CBD.Ward
TE D.Parham	CBM.Davis	TE A.Hooper	CBG.Williams
WR M.Williams	S N.Adderley	TE H.Bryant	CBT.Hill
QB J.Herbert	S D.James Jr.	QB B.Mayfield	SR.Harrison
RB A.Ekeler	CB A.Samuel Jr.	RB N.Chubb	S J.Johnson

WEEK 6 AT BALTIMORE



RAVENS 34 CHARGERS 6



Sunday, Oct. 17, 2021 M&T Bank Stadium - Baltimore, Md.

GAME STATISTICS

TEAM	1	2	3	4	ОТ	F
L.A. Chargers	7	6	0	0	_	6
Baltimore	7	10	10	7	_	34

SCORING SUMMARY

Team	Q	Time	Play
Ravens	1	5:12	L.Murray 14 yd. run (J.Tucker kick) (12-90, 6:39)
Ravens	2	13:24	L.Bell 2 yd. run (J.Tucker kick) (8-74, 4:55)
Ravens	2	7:03	J.Tucker 52 yd. Field Goal (4-5, 2:06)
Chargers	2	4:04	J.Cook 1 yd. pass from J.Herbert
			(kick failed, wr) (2-27, 0:16)
Ravens	3	7:39	M.Andrews 9 yd. pass from L.Jackson
			(J.Tucker kick) (12-52, 7:21)
Ravens	3	5:02	J.Tucker 39 yd. Field Goal (4-[-3], 0:53)
Ravens	4	14:55	D.Freeman 9 yd. run (J.Tucker kick) (9-65, 4:45)

TEAM STATISTICS

	LAC	BAL
FIRST DOWNS:		27
TOTAL NET YARDS:	208	327
NET RUSHING YARDS:	26	87
NET PASSING YARDS:		140
PENALTIES/YARDS:		2-15
3RD DOWN EFFICIENCY (%):	3-12 (25.0%)	6-11 (54.5%)
SCORING DRIVES (%):	1-11 (0.9%)	6-11 (54.5%)
PUNTS/NET AVERAGE:		
SACKS/YARDS:	3/27	2/13
FUMBLES/LOST:	0/0	2/0
POINTS OFF TURNOVERS:	6	0
AVG. DRIVE START:	OWN 29	OWN 37
TIME OF POSSESSION:	21:53	38:07

INDIVIDUAL TOP PERFORMERS



PASSING

	CMF	' Al I	102	עו	INI	KI		CMP	AII	YUS	עו	IN	I KI
J.Herbert	22	39	195	1	1	67.8	L.Jackson	19	27	167	1	2	68.0
l													

RUSHING ATT YDS AVG LG

	DEC	VDC	AVG	 	IVING	DEC	VDC	AVC	
A.Ekeler	6	7	1.2		L.Jackson	8	51	6.4	 o

	REC	YDS	AVG	LG	ID		REC	YDS	AVG	LG	ΙD
K.Allen	5	50	10.0	21	0	M.Andrews	5	68	13.6	21	1
A.Ekeler	4	48	12.0	18	0	M.Brown	4	35	8.8	20	0
M.Williams	2	27	13.5	26	0	R.Bateman	4	29	7.3	11	0
J.Cook	4	25	6.3	11	1	D.Duvernay	2	15	7.5	8	0

TACKLES (SOLO) - LAC: D.James 8 (7), K.White 8 (5), A.Ogbongbemiga 8 (5); **BAL:** A.Averett 6 (5), J.Bynes 6 (3), C.Clark 5 (3).

SACKS - LAC: L.Joseph 1-10, J.Bosa, 1-9, U.Nwosu 1-8; BAL: J.Houston 1-7, D.Elliott 1-6.

INTERCEPTIONS - LAC: K.White 2-22-0; BAL: D.Elliott 1-0-0.

	SIAR	IERS	
WR K.Allen	OLBJ.Bosa	WR M.Brown	DTJ.Madubuike
LT R.Slater	DL L.Joseph	LT C.Leno	NTB.Williams
LG M.Feiler	DLJ.Tillery	LG A.Villanueva	DEC.Cambpell
C C.Linsley	OLBU.Nwosu	C B.Bozeman	RUSHJ.Houston
RG M.Schofield III	OLBK.Fackrell	RG K.Zeitler	WLBP.Queen
RT S.Norton	LBA.Ogbongbemiga	RT P.Mekari	MLBJ.Bynes
TE D.Parham	LBK.White	TE E.Tomlinson	SAM T.Bowser
WR M.Williams	CBM.Davis	WR D.Duvernay	CB A.Averett
FB G.Nabers	CB A.Samuel Jr.	FB P.Ricard	SSC.Clark
QB J.Herbert	CB C.Harris Jr.	QB L.Jackson	FSD.Elliott
RB A Fkeler	S D James Ir	RR I Murray	CB M Humphrey

ATT YDS AVG LG

2021 LOS ANGELES CHARGERS NUMERICAL ROSTER

ACTI\ No.	/E ROSTER Name	Pos.	Ht.	Wt.	Age	Exp.	College	Hometown	How Acq.
1	Ty Long	Р	6-2	205	28	3	Alabama-Birmingham	Roswell, Ga.	FA-'19
2	Easton Stick	QB	6-1	224	26	3	North Dakota State	Omaha, Neb.	D5-'19
4 5	Chase Daniel	QB	6-0	229	35	12	Missouri	Southlake, Texas	FA-'21
10	Joshua Palmer Justin Herbert	WR QB	6-1 6-6	210 236	22 23	R 2	Tennessee Oregon	Brampton, Ontario, Canada Eugene, Ore.	D3a-'21 D1a-'20
13	Keenan Allen	WR	6-2	211	29	9	California	Greensboro, N.C.	D3-'13
15	Jalen Guyton	WR	6-1	212	24	2	North Texas	Allen, Texas	FA-'19
16	Tristan Vizcaino	K	6-2	205	25	1	Washington	Chino Hills, Calif.	FA-'21
20	Tevaughn Campbell	CB	6-0	200	28	2	Regina	Toronto, Ontario, Canada	FA-'19
22	Justin Jackson Rvan Smith	RB CB	6-0 5-11	200 189	25 28	4 6	Northwestern North Carolina Central	Carol Stream, III. Upper Marlboro, Md.	D7-'18 UFA (TB)-'21
23 24	Nasir Adderley	S	6-0	206	24	3	Delaware	Philadelphia, Pa.	D2-'19
25	Chris Harris Jr.	СВ	5-10	199	32	11	Kansas	Bixby, Okla.	UFA (Den)-'20
26	Asante Samuel Jr.	CB	5-10	180	22	R	Florida State	Fort Lauderdale, Fla.	D2-'21
27	Joshua Kelley	RB	5-11	212	23	2	UCLA	Lancaster, Calif.	D4-'20
29	Mark Webb Jr.	DB	6-1	207	23	Ŗ	Georgia	Philadelphia, Pa.	D7-'21
30 31	Austin Ekeler	RB LB	5-10 6-3	200	26	5 R	Western State Colorado	Eaton, Colo.	FA-'17 D6a-'21
32	Nick Niemann Alohi Gilman	S	5-10	234 201	23 24	2	lowa Notre Dame	Sycamore, III. Laie, Hawaii	D6-'20
33	Derwin James Jr.	S	6-2	215	25	4	Florida State	Haines City, Fla.	D1-'18
35	Larry Rountree III	RB	5-10	211	22	Ŕ	Missouri	Raleigh, N.C.	D6b-'21
36	Trey Marshall	DB	6-0	207	25	3	Florida State	Lake City, Fla.	W (Den)-'21
37	Kemon Hall	CB	5-11	190	24	1	North Texas	Calhoun City, Miss.	W (Dal)-'21
40	Gabe Nabers	FB	6-3	235	23	2	Florida State	Hahira, Ga.	FA-'20
42 43	Uchenna Nwosu Michael Davis	OLB CB	6-2 6-2	251 196	24 26	4 5	Southern California Brigham Young	Carson, Calif. Glendale, Calif.	D2-'18 FA-'17
44	Kyzir White	LB	6-2	216	25	4	West Virginia	Macungie, Pa.	D4-'18
49	Drue Tranquill	LB	6-2	234	26	3	Notre Dame	Fort Wayne, Ind.	D4-'19
52	Kyler Fackrell	OLB	6-5	245	29	6	Utah State	Mesa, Ariz.	UFA (NYG)-'21
54	Matt Overton	LS	6-1	243	36	9	Western Washington	Tracy, Calif.	FA-'21
57	Amen Ogbongbemiga	LB C/C	6-0	231	23	R	Oklahoma State	Calgary, Alberta, Canada	FA-'21
61 63	Scott Quessenberry Corey Linsley	C/G C	6-3 6-3	310 301	26 30	4 8	UCLA Ohio State	La Costa, Calif. Boardman, Ohio	D5-'18 UFA (GB)-'21
64	Brenden Jaimes	G/T	6-5	300	22	R	Nebraska	Austin, Texas	D5-'21
68	Senio Kelemete	G, .	6-3	301	31	9	Washington	Seattle, Wash.	PS (SF)-'21
70	Rashawn Slater	T	6-4	315	22	R	Northwestern	Sugar Land, Texas	D1-'21
71	Matt Feiler	G _	6-6	330	29	5	Bloomsburg	Strasburg, Pa.	UFA (Pit)-'21
72	Michael Schofield III	G/T	6-6	301	30	8	Michigan	Orland Park, III.	FA-'21
74 79	Storm Norton Trey Pipkins III	T T	6-7 6-6	317 307	27 25	2 3	Toledo Sioux Falls	Toledo, Ohio Apple Valley, Minn.	FA-'20 D3-'19
81	Mike Williams	WR	6-4	218	27	5	Clemson	Santee, S.C.	D1-'17
82	Stephen Anderson	TE	6-3	230	28	4	California	San Jose, Calif.	FA-'19
84	KJ Ħill Jr.	WR	6-0	196	24	2	Ohio State	Little Rock, Ark.	D7-'20
87	Jared Cook	TE	6-5	254	34	13	South Carolina	Suwanee, Ga.	UFA (NO)-'21
88	Tre' McKitty	TE	6-4	246	22	R	Georgia	Wesley Chapel, Fla.	D3b-'21
89 91	Donald Parham Jr. Forrest Merrill	TE DL	6-8 6-0	237 322	24 25	2 R	Stetson Arkansas State	Lakeland, Fla. Willard, Mo.	FA-'20 FA-'21
92	Joe Gaziano	DL	6-4	280	25	1	Northwestern	Scituate, Mass.	FA-'20
94	Chris Rumph II	OLB	6-2	244	23	Ŕ	Duke	Gainesville, Fla.	D4-'21
95	Christian Covington	DL	6-2	300	28	7	Rice	Vancouver, British Columbia, C	
97	Joey Bosa	OLB	6-5	280	26	6	Ohio State	Fort Lauderdale, Fla.	D1-'16
98	Linval Joseph	DL	6-4	329	33	12	East Carolina	Christiansted, U.S. Virgin Island	
99	Jerry Tillery	DL	6-6	295	25	3	Notre Dame	Shreveport, La.	D1-'19
	RVE/INJURED	_			_	_			
No.	Name	Pos.	Ht.	Wt.	Age	Exp.	College	Hometown	How Acq.
9	Kenneth Murray Jr.	LB	6-2	241	22	2	Oklahoma	Houston, Texas	D1b-'20
53	Damon Lloyd	LB	6-0	235	23	1	Indiana (Pa.)	Avingdon, Md.	FA-'21
75 76	Bryan Bulaga	T G	6-5	314	32	12 9	lowa	Barrington, III.	UFA (GB)-'20
93	Oday Aboushi Justin Jones	DL	6-5 6-3	315 309	30 25	4	Virginia North Carolina State	Brooklyn, N.Y. Austell, Ga.	UFA (Det)-'21 D3-'18
		DL	0-3	309	25	4	North Carollila State	Austen, Ga.	D3- 10
PRAC No.	TICE SQUAD Name	Pos.	Ht.	Wt.	Age	Exp.	College	Hometown	How Acq.
11	Jason Moore Jr.	WR	6-3	215	26	2 2	Findlay	Oberlin, Ohio	FA-'19
34	Darius Bradwell	RB	6-0	235	24	1	Tulane	Tallahassee, Fla.	FA-19 FA-'20
38	Kiondre Thomas	CB	6-0	190	23	Ŕ	Kansas State	Fort Smith. Ark.	FA-'21
46	Ben DeLuca	DB	6-1	202	23	R	Charlotte	Orlando, Fla.	FA-'21
47	Hunter Kampmoyer	TE	6-4	243	23	R	Oregon	Bishop, Calif.	FA-'21
50	Cole Christiansen	LB	6-1	230	24	1_	Army	Suffolk, Va.	FA-'20
51	Emeke Egbule	OLB	6-2	245	25	3	Houston	Houston, Texas	D6-'19
56 65	Josh Watson	LB	6-2 6-4	240	25 24	3 1	Colorado State	Blue Springs, Mo.	FA-'21 FA-'20
65 67	Nate Gilliam Ryan Hunter	G G	6-4 6-3	310 316	24 26	1	Wake Forest Bowling Green	Knoxville, Tenn. North Bay, Ontario, Canada	FA-'20 FA-'20
73	Foster Sarell	T	6-6	322	23	R	Stanford	Tacoma, Wash.	FA- 20 FA-'21
80	Maurice Ffrench	WR	5-11	200	23	î	Pittsburgh	New Brunswick, N.J.	FA-'21
83	Michael Bandy	WR	5-10	190	23	1	San Diego	La Mirada, Calif.	FA-'21
86	Austin Proehl	WR	5-10	185	26	1_	North Carolina	Charlotte, N.C.	W (SF)-'21
90	Andrew Brown	DL	6-3	290	25	3	Virginia	Chesapeake, Va.	FA-'21
96	Breiden Fehoko	DL	6-3	300	25	1	Louisiana State	Honolulu, Hawaii	FA-'20
	TICE SQUAD; INJURED		ш	14/2-	Ams	Eve	Collogo	Uamataum	Ценг ≜
No.	Name	Pos.	Ht.	Wt.	Age	Exp.	College	Hometown	How Acq.
12	Joe Reed	WR	6-0	224	23	2	Virginia	Charlotte Court House, Va.	D5-'20

2021 LOS ANGELES CHARGERS ALPHABETICAL ROSTER

No.	/E ROSTER Name	Pos.	Ht.	Wt.	DOB	Exp.	College	Hometown	How Acq
24	Adderley, Nasir	S	6-0	206	5/31/97	3	Delaware	Philadelphia, Pa.	D2-'19
13	Allen, Keenan	WR	6-2	211	4/27/92	9	California	Greensboro, N.C.	D3-'13
82	Anderson, Stephen	TE	6-3	230	1/30/93	4	California	San Jose, Calif.	FA-'19
97 20	Bosa, Joey Campbell, Tevaughn	OLB CB	6-5 6-0	280 200	7/11/95 6/14/93	6 2	Ohio State Regina	Fort Lauderdale, Fla. Toronto, Ontario, Canada	D1-'16 FA-'19
87	Cook, Jared	TE	6-5	254	4/7/87	13	South Carolina	Suwanee, Ga.	UFA (NO)-'2'
95	Covington, Christian	DL	6-2	300	10/16/93	7	Rice	Vancouver, British Columbia, Car	nada FÁ-'2'
4	Daniel, Chase	QB	6-0	229	10/7/86	12	Missouri	Southlake, Texas	FA-'2'
43 30	Davis, Michael	CB RB	6-2 5-10	196 200	1/6/95	5 5	Brigham Young	Glendale, Calif.	FA-'17 FA-'17
52	Ekeler, Austin Fackrell, Kyler	OLB	5-10 6-5	245	5/17/95 11/25/95	6	Western State Colorado Utah State	Eaton, Colo. Mesa, Ariz.	UFA (NYG)-'2'
71	Feiler, Matt	G	6-6	330	7/7/92	5	Bloomsburg	Strasburg, Pa.	UFA (Pit)-'2'
92	Gaziano, Joe	DL	6-4	280	9/27/96	1	Northwestern	Scituate, Mass.	FA-'20
32	Gilman, Alohi	S	5-10	201	9/17/97	2	Notre Dame	Laie, Hawaii	D6-'20
15 37	Guyton, Jalen	WR	6-1	212	6/7/97	2	North Texas	Allen, Texas	FA-'19
25	Hall, Kemon Harris Jr., Chris	CB CB	5-11 5-10	190 199	6/2/97 6/18/89	1 11	North Texas Kansas	Calhoun City, Miss. Bixby, Okla.	W (Dal)-'2' UFA (Den)-'20
10	Herbert, Justin	QB	6-6	236	3/10/98	2	Oregon	Eugene, Ore.	D1a-'20
84	Hill Jr., KJ	WR	6-0	196	9/15/97	2	Ohio State	Little Rock, Ark.	D7-'20
22	Jackson, Justin	RB	6-0	200	4/22/96	4	Northwestern	Carol Stream, III.	D7-'18
64	Jaimes, Brenden	G/T	6-5	300	5/28/99	R	Nebraska	Austin, Texas	D5-'2'
33 98	James Jr., Derwin	S DL	6-2 6-4	215 329	8/3/96 10/10/88	4 12	Florida State	Haines City, Fla.	D1-'18 FA-'20
68	Joseph, Linval Kelemete, Senio	G	6-3	329 301	5/10/90	9	East Carolina Washington	Christiansted, U.S. Virgin Islands Seattle, Wash.	PS (SF)-'2'
27	Kelley, Joshua	RB	5-11	212	11/20/97	2	UCLA	Lancaster, Calif.	D4-'20
63	Linsley, Corey	C	6-3	301	7/27/91	8	Ohio State	Boardman, Ohio	UFA (GB)-'2'
1	Long, Ty	Р	6-2	205	4/6/93	3	Alabama-Birmingham	Roswell, Ga.	FA-'19
36	Marshall, Trey	DB	6-0	207	2/13/96	3	Florida State	Lake City, Fla.	W (Den)-'2'
88 91	McKitty, Tre' Merrill. Forrest	TE DL	6-4 6-0	246 322	1/12/99 8/15/96	R R	Georgia	Wesley Chapel, Fla.	D3b-'2' FA-'2'
40	Nabers, Gabe	FB	6-3	235	11/5/97	2	Arkansas State Florida State	Willard, Mo. Hahira, Ga.	FA- 20
31	Niemann, Nick	LB	6-3	244	12/2/97	Ŕ	lowa	Sycamore, III.	D6a-'2'
74	Norton, Storm	T	6-7	317	5/16/94	2	Toledo	Toledo, Ohio	FA-'20
42	Nwosu, Uchenna	OLB	6-2	251	12/28/96	4	Southern California	Carson, Calif.	D2-'18
57	Ogbongbemiga, Amen	LB	6-0	231	9/4/98	R	Oklahoma State	Calgary, Alberta, Canada	FA-'2'
54 5	Overton, Matt	LS WR	6-1	243	7/6/85	9	Western Washington	Tracy, Calif.	FA-'2'
89	Palmer, Joshua Parham Jr., Donald	TE	6-1 6-8	210 237	9/22/99 8/16/97	R 2	Tennessee Stetson	Brampton, Ontario, Canada Lakeland, Fla.	D3a-'2' FA-'20
79	Pipkins III, Trey	Τ̈́	6-6	307	9/5/96	3	Sioux Falls	Apple Valley, Minn.	D3-'19
61	Quessenberry, Scott	C/G	6-3	310	3/23/95	4	UCLA	La Costa, Calif.	D5-'18
35	Rountree III, Larry	RB	5-10	211	2/13/99	R	Missouri	Raleigh, N.C.	D6b-'2'
94	Rumph II, Chris	OLB	6-2	244	10/19/98	R	Duke	Gainesville, Fla.	D4-'2'
26 72	Samuel Jr., Asante	CB G/T	5-10 6-6	180 301	10/3/99 11/15/90	R 8	Florida State	Fort Lauderdale, Fla.	D2-'2' FA-'2'
70	Schofield III, Michael Slater, Rashawn	T	6-4	315	3/26/99	o R	Michigan Northwestern	Orland Park, III. Sugar Land, Texas	D1-'2'
23	Smith, Ryan	ĊВ	5-11	189	9/7/93	6	North Carolina Central	Upper Marlboro, Md.	UFA (TB)-'2'
2	Stick, Easton	QB	6-1	224	9/15/95	3	North Dakota State	Omaha, Neb.	D5-'19
99	Tillery, Jerry	DL	6-6	295	10/8/96	3	Notre Dame	Shreveport, La.	D1-'19
49	Tranquill, Drue	LB	6-2	234	8/15/95	3	Notre Dame	Fort Wayne, Ind.	D4-'19
16 29	Vizcaino, Tristan	K DB	6-2 6-1	205 207	7/31/96 9/10/98	1 R	Washington Georgia	Chino Hills, Calif. Philadelphia, Pa.	FA-'2' D7-'2'
44	Webb Jr., Mark White, Kyzir	LB	6-2	216	3/24/96	4	West Virginia	Macungie, Pa.	D7-2 D4-'18
81	Williams, Mike	WR	6-4	218	10/4/94	5	Clemson	Santee, S.C.	D1-'17
	RVE/INJURED	_				_			
No.	Name	Pos.	Ht.	Wt.	DOB	Exp.	College	Hometown	How Acq
76	Aboushi, Oday	G	6-5	315	6/5/91	9	Virginia	Brooklyn, N.Y.	UFA (Det)-'2'
75 93	Bulaga, Bryan	T	6-5	314	3/21/89	12	lowa	Barrington, III. Austell, Ga.	UFA (GB)-'20
53	Jones, Justin Lloyd, Damon	DL LB	6-3 6-0	309 235	8/28/96 5/8/98	4 1	North Carolina State Indiana (Pa.)	Avingdon, Md.	D3-'18 FA-'2'
9	Murray Jr., Kenneth	LB	6-2	241	11/16/98	2	Oklahoma	Houston, Texas	D1b-'20
PRAC	TICE SQUAD								
No.	Name	Pos.	Ht.	Wt.	DOB	Exp.	College	Hometown	How Acq.
83	Bandy, Michael	WR	5-10	190	12/5/97	1	San Diego	La Mirada, Calif.	FA-'2'
34	Bradwell, Darius	RB	6-0	235	5/15/97	1	Tulane	Tallahassee, Fla.	FA-'20
90	Brown, Andrew	DL	6-3	290	12/30/95	3	Virginia	Chesapeake, Va.	FA-'2'
50	Christiansen, Cole	LB	6-1	230	7/30/97 4/9/98	1	Army	Suffolk, Va.	FA-'20
46 51	DeLuca, Ben Egbule, Emeke	DB OLB	6-1 6-2	202 245	4/9/98 10/13/96	R 3	Charlotte Houston	Orlando, Fla. Houston, Texas	FA-'2' D6-'19
96	Fehoko, Breiden	DL	6-3	300	10/15/96	1	Louisiana State	Honolulu, Hawaii	FA-'20
80	Ffrench, Maurice	WR	5-11	200	1/1/98	i	Pittsburgh	New Brunswick, N.J.	FA-'2'
65	Gilliam, Nate	G	6-4	310	7/6/97 4/1/95 2/6/98	1	Wake Forest	Knoxville, Tenn.	FA-'20
67	Hunter, Ryan	G_	6-3	316	4/1/95	1	Bowling Green	North Bay, Ontario, Canada	FA-'20
47	Kampmoyer, Hunter	TE	6-4	243	2/6/98	R	Oregon	Bishop, Calif.	FA-'2'
11 96	Moore Jr., Jason	WR	6-3 5-10	215	6/23/95	2	Findlay North Carolina	Oberlin, Ohio	FA-'19 W (SE)-'2'
86 73	Proehl, Austin Sarell, Foster	WR T	5-10 6-6	185 322	10/11/95 8/28/98	1 T	North Carolina 6-6	Charlotte, N.C. 322	W (SF)-'2' FA-'2'
73 38	Thomas, Kiondre	СВ	6-0	190	2/7/98	Ŕ	Kansas State	Fort Smith, Ark.	FA-'2'
56	Watson, Josh	LB	6-2	240	5/20/96	3	Colorado State	Blue Springs, Mo.	FA-'2'
PRAC	TICE SQUAD; INJURED)							
	. ,		LIA	Wt.	DOB	Exp.	College	Hometown	How Ace
No.	Name Reed, Joe	Pos. WR	Ht. 6-0	224	1/4/98	2	Virginia	Charlotte Court House, Va.	How Acq

2021 LOS ANGELES CHARGERS POSITION ROSTER

	RTERBACKS (3)				_	_			
No.	Name	Pos.	Ht.	Wt.	Age	Exp.	College	Hometown	How Acq.
2 4	Easton Stick Chase Daniel	QB QB	6-1 6-0	224 229	26 35	3 12	North Dakota State Missouri	Omaha, Neb. Southlake, Texas	D5-'19 FA-'21
10	Justin Herbert	QB	6-6	236	23	2	Oregon	Eugene, Ore.	D1a-'20
	IING BACKS (5)						A. III		
No.	Name	Pos.	Ht.	Wt.	Age	Exp.	College	Hometown	How Acq.
22 27	Justin Jackson Joshua Kelley	RB RB	6-0 5-11	200 212	25 23	4 2	Northwestern UCLA	Carol Stream, III. Lancaster, Calif.	D7-'18 D4-'20
30	Austin Ekeler	RB	5-10	200	26	5	Western State Colorado	Eaton, Colo.	FA-'17
35	Larry Rountree III	RB	5-10	211	22	Ř	Missouri	Raleigh, N.C.	D6b-'21
40	Gabe Nabers	FB	6-3	235	23	2	Florida State	Hahira, Ga.	FA-'20
WIDE No.	RECEIVERS (5) Name	Pos.	Ht.	Wt.	Age	Exp.	College	Hometown	How Acq.
5	Joshua Palmer	WR	6-1	210	22	R	Tennessee	Brampton, Ontario, Canada	D3a-'21
13	Keenan Allen	WR	6-2	210	22	9	California	Greensboro, N.C.	D3a- 21 D3-'13
15	Jalen Guyton	WR	6-1	212	24	2	North Texas	Allen, Texas	FA-'19
81	Mike Williams	WR	6-4	218	27	5	Clemson	Santee, S.C.	D1-'17
84	KJ Hill Jr.	WR	6-0	196	24	2	Ohio State	Little Rock, Ark.	D7-'20
	T ENDS (4)			1471			A. II.		
No.	Name Stanban Andonson	Pos.	Ht.	Wt.	Age	Exp.	College	Hometown San Jaco Calif	How Acq.
82 87	Stephen Anderson Jared Cook	TE TE	6-3 6-5	230 254	28 34	4 13	California South Carolina	San Jose, Calif. Suwanee. Ga.	FA-'19 UFA (NO)-'21
88	Tre' McKitty	TE	6-4	246	22	R	Georgia	Wesley Chapel, Fla.	D3b-'21
89	Donald Parham Jr.	ΤĒ	6-8	237	24	2	Stetson	Lakeland, Fla.	FA-'20
OFFE	NSIVE LINEMEN (9)								
No.	Name	Pos.	Ht.	Wt.	Age	Exp.	College	Hometown	How Acq.
61	Scott Quessenberry	C/G	6-3	310	26	4	UCLA	La Costa, Calif.	D5-'18
63	Corey Linsley	C	6-3	301	30	8	Ohio State	Boardman, Ohio	UFA (GB)-'21
64 68	Brenden Jaimes Senio Kelemete	G/T G	6-5 6-3	300 301	22 31	R 9	Nebraska Washington	Austin, Texas Seattle, Wash.	D5-'21 PS (SF)-'21
70	Rashawn Slater	Ť	6-4	315	22	R	Northwestern	Sugar Land, Texas	D1-'21
71	Matt Feiler	Ġ	6-6	330	29	5	Bloomsburg	Strasburg, Pa.	UFA (Pit)-'21
72	Michael Schofield III	G/T	6-6	301	30	8	Michigan	Orland Park, III.	FA-'21
74 79	Storm Norton Trey Pipkins III	T T	6-7 6-6	317 307	27 25	2 3	Toledo Sioux Falls	Toledo, Ohio Apple Valley, Minn.	FA-'20 D3-'19
	• .	•	0-0	307	23	3	SIOUX I diis	Apple valley, Milli.	D3-13
DEFEI No.	NSIVE LINEMEN (5) Name	Pos.	Ht.	Wt.	Age	Exp.	College	Hometown	How Acq.
91	Forrest Merrill	DL	6-0	322	25	R	Arkansas State	Willard, Mo.	FA-'21
92	Joe Gaziano	DL	6-4	280	25	1_	Northwestern	Scituate, Mass.	FA-'20
95	Christian Covington	DL	6-2	300	28	7	Rice	Vancouver, British Columbia, C	
98 99	Linval Joseph Jerry Tillery	DL DL	6-4 6-6	329 295	33 25	12 3	East Carolina Notre Dame	Christiansted, U.S. Virgin Island Shreveport, La.	ds FA-'20 D1-'19
LINES	BACKERS (4)								
No.	Name	Pos.	Ht.	Wt.	Age	Exp.	College	Hometown	How Acq.
31	Nick Niemann	LB	6-3	234	23	R	lowa	Sycamore, III.	D6a-'21
44	Kyzir White	LB	6-2	216	25	4	West Virginia	Macungie, Pa.	D4-'18
49	Drue Tranquill	LB	6-2	234	26	3	Notre Dame	Fort Wayne, Ind.	D4-'19
57	Amen Ogbongbemiga	LB	6-0	231	23	R	Oklahoma State	Calgary, Alberta, Canada	FA-'21
	SIDE LINEBACKERS (4)						A. II.		
No.	Name	Pos.	Ht.	Wt.	Age	Exp.	College	Hometown	How Acq.
42 52	Uchenna Nwosu Kyler Fackrell	OLB OLB	6-2 6-5	251 245	24 25	4 6	Southern California Utah State	Carson, Calif. Mesa. Ariz.	D2-'18 UFA (NYG)-'21
94	Chris Rumph II	OLB	6-2	244	23	R	Duke	Gainesville, Fla.	D4-'21
97	Joey Bosa	OLB	6-5	280	26	6	Ohio State	Fort Lauderdale, Fla.	D1-'16
DEFE	NSIVE BACKS (11)								
No.	Name	Pos.	Ht.	Wt.	Age	Exp.	College	Hometown	How Acq.
20	Tevaughn Campbell	CB	6-0	200	28	2	Regina	Toronto, Ontario, Canada	FA-'19
23	Ryan Smith	СВ	5-11	189	28	6	North Carolina Central	Upper Marlboro, Md.	UFA (TB)-'21
24 25	Nasir Adderley Chris Harris Jr.	S CB	6-0 5-10	206 199	24 32	3 11	Delaware Kansas	Philadelphia, Pa. Bixby, Okla.	D2-'19 UFA (Den)-'20
26	Asante Samuel Jr.	CB	5-10	180	22	R	Florida State	Fort Lauderdale, Fla.	D2-'21
29 32 33	Mark Webb Jr.	S	6-1	207	23	R	Georgia	Philadelphia, Pa.	D7-'21
32	Alohi Gilman	S	5-10	201	24	2	Notre Dame	Laie, Hawaii	D6-'20
33	Derwin James Jr.	S	6-2	215	25	4	Florida State	Haines City, Fla.	D1-'18
36 37	Trey Marshall Kemon Hall	DB CB	6-0 5-11	207 190	25 24	3 1	Florida State North Texas	Lake City, Fla. Calhoun City, Miss.	W (Den)-'21 W (Dal)-'21
43	Michael Davis	CB	6-2	196	26	5	Brigham Young	Glendale, Calif.	FA-'17
SPEC	IALISTS (3)								
No.	Name	Pos.	Ht.	Wt.	Age	Exp.	College	Hometown	How Acq.
1	Ty Long	P	6-2	205	28	3	Alabama-Birmingham	Roswell, Ga.	FA-'19
16 54	Tristan Vizcaino Matt Overton	K LS	6-2 6-1	205 243	25 36	1 9	Washington Western Washington	Chino Hills, Calif. Tracy, Calif.	FA-'21 FA-'21
54	Matt Overtoll	LJ	0-1	243	30	9	western wasnington	rracy, cam.	FA- 21

2021 LOS ANGELES CHARGERS DEPTH CHART

Depth Chart is unofficial and compiled by Chargers Communications

OFFENSE

WR	13	Keenan Allen	15	Jalen Guyton	84	KJ Hill Jr.
LT	<u>70</u>	Rashawn Slater	79	Trey Pipkins III		
LG	71	Matt Feiler	<u>64</u>	Brenden Jaimes		
С	63	Corey Linsley	61	Scott Quessenberry		
RG	72	Michael Schofield III	68	Senio Kelemete		
RT	74	Storm Norton	79	Trey Pipkins III		
TE	87	Jared Cook	89	Donald Parham Jr.	82	Stephen Anderson
					88	Tre' McKitty
WR	81	Mike Williams	<u>5</u>	Joshua Palmer		
QB	10	Justin Herbert	4	Chase Daniel	2	Easton Stick
FB	40	Gabe Nabers				
RB	30	Austin Ekeler	22	Justin Jackson	27	Joshua Kelley
					<u>35</u>	Larry Rountree III

DEFENSE

EDGE DL DL DL	97 99 98 95	Joey Bosa Jerry Tillery Linval Joseph Christian Covington	94 92 <u>91</u> 92	Chris Rumph II Joe Gaziano Forrest Merrill Joe Gaziano		
EDGE	42	Uchenna Nwosu — OR —	52	Kyler Fackrell		
LB	49	Drue Tranquill	<u>31</u>	Nick Niemann		
LB	44	Kyzir White	57	Amen Ogbongbemiga		
СВ	43	Michael Davis	26	Asante Samuel Jr.	37	Kemon Hall
S	24	Nasir Adderley	29	Mark Webb Jr.		
S	33	Derwin James Jr.	32	Alohi Gilman	36	Trey Marshall
СВ	25	Chris Harris Jr.	20	Tevaughn Campbell		

SPECIALISTS

K	16	Tristan Vizcaino				
P	1	Ty Long				
КО	16	Tristan Vizcaino				
Н	1	Ty Long				
LS	54	Matt Overton				
KR	24	Nasir Adderley	<u>35</u>	Larry Rountree III	15	Jalen Guyton
PR	84	KJ Hill Jr.	15	Jalen Guyton		

NOTE: Rookies are underlined

2021 LOS ANGELES CHARGERS PRONUNCIATION GUIDE

Nasir Adderley nah-SEER ADD-er-lee	Kemon HallKEY-mahn	Austin Proehl PROLL
Tevaughn Campbelltuh-VAUGHN	Brenden Jaimes	Scott Quessenberry QWES-sin-bear-ee
Emeke Egbule eh-MEH-keh egg-BOO-leh	Senio KelemeteSENN-ee-oh KEL-uh-MEH-tay	Rashawn Slaterruh-SHAWN
Austin EkelerECK-ler	Nick Niemann KNEE-min	Michael Schofield III SKO-field
Breiden Fehoko BRAY-dun fuh-HO-ko	Uchenna Nwosu oo-CHEN-uh noo-WOE-sue	Kiondre Thomas KEY-ahn-dray
Matt Feiler FEYE-luhr	Amen Ogbongbemiga	Tristan Vizcaino
Nate Gilliam	AY-men awg-BONG-buh-mee-guh	Kyzir White kie-ZEER
Alohi Gilmanuh-LOW-hee	Donald Parham Jr par-HAM	

2021 TRANSACTIONS BY DATE

- Jan. 4 Signed RB Darius Bradwell, CB John Brannon, P Lachlan Edwards, DL Breiden Fehoko, G Nate Gilliam, G Ryan Hunter, WR John Hurst, WR Jason Moore Jr., DL Frederick Smith Jr., and CB Donte Vaughn to Reserve/Future contracts.
- Jan. 7 Activated WR Keenan Allen and TE Hunter Henry from Reserve/COVID-19. Activated S Derwin James Jr., from Reserve/ COVID-19 and remains on Reserve/Injured.
- Feb. 26 Re-signed CB Tevaughn Campbell.
- March 5 Signed K Tristan Vizcaino.
- March 12 Released G Trai Turner. Waived LB Malik Jefferson.
- March 17 Re-signed K Michael Badgley, CB Michael Davis and P Ty Long.
- March 18 Re-signed G/T Tyree St. Louis.
- March 19 Signed G Matt Feiler and C Corey Linsley. Re-signed CB Brandon Facyson.
- March 22 Re-signed TE Stephen Anderson.
- March 23 Signed G Oday Aboushi and TE Jared Cook.
- March 26 Signed OLB Kyler Fackrell.
- March 31 Signed QB Chase Daniel and CB Ryan Smith.
- May 5 Claimed CB Kemon Hall off Waivers.
- May 11 Signed DL Christian Covington.
- May 14 Signed DB Ben DeLuca, DL Jared Goldwire, T Darius Harper, G/T Brenden Jaimes, TE Hunter Kampmoyer, K Alex Kessman, LS Ryan Langen, DL Forrest Merrill, LB Nick Niemann, LB Amen Ogbongbemiga, RB Larry Rountree III, CB Asante Samuel Jr., T Kyle Spalding, DB Mark Webb Jr.
- May 18 Signed OLB Chris Rumph II. Claimed WR Austin Proehl off Waivers.
- June 21 Signed WR Michael Bandy, LB Damon Lloyd, TE Matt Seybert and DL Willie Yarbary.
- July 23 Signed WR Joshua Palmer.
- July 27 Signed TE Tre' McKitty and T Rashawn Slater. Placed RB Justin Jackson on Reserve/COVID-19. Declared WR John Hurst Physically Unable to Perform.
- July 29 Activated RB Justin Jackson from Reserve/COVID-19.
- Aug. 1 Signed QB KJ Costello.
- Aug. 5 Placed DL Jared Goldwire on Reserve/ Retired.
- Aug. 7 Signed DL Chris Okoye and CB KJ Sails.
- Aug. 10 Removed WR John Hurst from Active/ Physically Unable to Perform.
- Aug. 16 Signed LS Matt Overton. Released P Lachlan Edwards. Waived WR Michael Bandy and K Alex Kessman.
- Aug. 17 Signed OLB Davin Bellamy. Waived QB KJ Costello and TE Matt Seybert.
- Aug. 20 Signed WR Michael Bandy. Placed S Nasir Adderley and CB Ryan Smith on Reserve/ COVID-19.
- Aug. 21 Signed TE Matt Seybert.

- Aug. 24 Activated S Nasir Adderley from Reserve/COVID-19. Waived LS Ryan Langan, WR Austin Proehl, TE Matt Seybert and T Kyle Spalding. Waived/Injured LB Damon Lloyd and DL Chris Okoye.
- Aug. 25 Signed LB Nate Evans. Waived DL Frederick Smith Jr. Placed LB Damon Lloyd and DL Chris Okoye on Reserve/Injured.
- Aug. 30 Waived OLB Davin Bellamy, LB Nate Evans, T Darius Harper, WR John Hurst, OLB Jessie Lemonier, CB KJ Sails, TE Matt Sokol, CB Donte Vaughn, DL Willie Yarbary. Waived/Injured LS Cole Mazza and G/T Tyree St. Louis.
- Aug. 31 Waived K Michael Badgley, WR Michael Bandy, RB Darius Bradwell, CB John Brannon III, DL Cortez Broughton, LB Cole Christiansen, DB Ben DeLuca, OLB Emeke Egbule, DL Breiden Fehoko, OLB Joe Gaziano, G Nate Gilliam, G Ryan Hunter, WR Tyron Johnson, TE Hunter Kampmoyer, WR Jason Moore Jr., and WR Joe Reed.
- Sept. 1 Claimed DL Eric Banks and DB Trey Marshall off Waivers. Waived CB Brandon Facyson and DL Forrest Merrill. Placed LS Cole Mazza and G/T Tyree St. Louis on Reserve/Injured. Signed WR Michael Bandy, RB Darius Bradwell, LB Cole Christiansen, DB Ben DeLuca, OLB Emeke Egbule, DL Breiden Fehoko, DL Joe Gaziano, G Nate Gilliam, G Ryan Hunter, TE Hunter Kampmoyer, WR Jason Moore Jr., and WR Joe Reed to practice squad.
- Sept. 2 Signed WR Austin Proehl to practice squad. Waived DL Chris Okoye and G/T Tyree St. Louis via injury settlements.
- Sept. 3 Activated CB Ryan Smith from Reserve/COVID-19. Waived CB Kemon Hall. Signed CB Brandon Facyson and DL Forrest Merrill to practice squad.
- Sept. 6 Signed CB Kiondre Thomas to practice squad.
- Sept. 7 Signed CB Kemon Hall. Placed CB Ryan Smith on Reserve/Injured.
- Sept. 8 Waived LS Cole Mazza via injury settlement.
- Sept. 15 Signed WR Maurice Ffrench to practice squad. Placed WR Joe Reed on Practice Squad; Injured.
- Sept. 17 Signed G/T Michael Schofield III. Placed T Bryan Bulaga on Reserve/Injured.
- Sept. 18 Activated DL Joe Gaziano (standard elevation) from practice squad.
- Sept. 20 Reverted DL Joe Gaziano to practice squad.
- Sept. 25 Activated OLB Emeke Egbule (standard elevation) and DL Joe Gaziano (standard elevation) from practice squad.

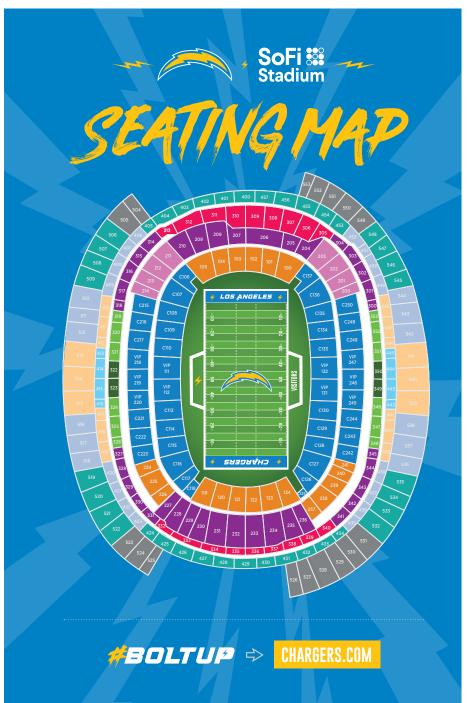
- Sept. 27 Reverted OLB Emeke Egbule and DL Joe Gaziano to practice squad.
- Sept. 29 Designated CB Ryan Smith for return from Reserve/Injured.
- Sept. 30 Waived DL Eric Banks.
- Oct. 1 Signed DL Joe Gaziano to active roster.
- Oct. 4 Signed DL Forrest Merrill to active roster. Placed DL Justin Jones and LB Kenneth Murray Jr., on Reserve/Injured. Activated DL Breiden Fehoko (standard elevation) from practice squad.
- Oct. 5 Signed DL Andrew Brown and LB Josh Watson to practice squad. Reverted DL Breiden Fehoko to practice squad. CB Brandon Facyson terminated practice squad contract.
- Oct. 9 Activated CB Ryan Smith from Reserve/ Injured; Designated for Return
- Oct. 12 Signed G Senio Kelemete to the active roster off San Francisco's practice squad. Placed G Oday Aboushi on Reserve/Injured.
- Oct. 13 Signed LB Nate Hall to practice squad. Released DL Andrew Brown from practice squad.
- Oct. 14 Signed DL Andrew Brown and T Foster Sarell to practice squad. Released LB Nate Hall from practice squad.
- Oct. 16 Activated LB Cole Christiansen (standard elevation) and DL Breiden Fehoko (standard elevation) from practice squad.
- Oct. 18 Reverted LB Cole Christiansen and DL Breiden Fehoko to practice squad.

2021 LOS ANGELES CHARGERS COACHES

Head Coach	Brandon Staley
Defensive Coordinator	Renaldo Hill
Offensive Coordinator	Joe Lombardi
Special Teams Coordinator	Derius Swinton II
Secondary	Derrick Ansley
Wide Receivers	Chris Beatty
Assistant Special Teams	Mayur Chaudhari
Passing Game Coordinator/Quarterbacks	Shane Day
Assistant Secondary	Tom Donatell
Running Backs	Derrick Foster
Tight Ends	Kevin Koger
Run Game Coordinator/Outside Linebackers	Jay Rodgers

Assistant Offensive Line	Shaun Sarrett
Offensive Assistant	Dan Shamash
Defensive Quality Control	Isaac Shewmaker
Run Game Coordinator/Offensive Line	Frank Smith
Defensive Line	Giff Smith
Alex G. Spanos Coaching Fellow	John Timu
Offensive Quality Control	Chandler Whitmer
Linebackers	Michael Wilhoite
Special Assistant to the Head Coach	Cody Cejda
Director of Sports Performance	Anthony Lomando
Head Strength & Conditioning	
Assistant Strength & Conditioning	

MEDIA INFORMATION



GAME-DAY MEDIA PARKING: Media attending Chargers home games have been assigned reserved areas to park at SoFi Stadium. Media will park in Lot E of SoFi Stadium. All parking will be distributed electronically. As a reminder, parking is limited and is being provided as a courtesy.

MEDIA ENTRANCE: All credentialed media must enter through southeast media gate between entries 10 & 11 near Media Will Call and are subject to search procedures. Please be prepared to open all cases and bags for inspection by SoFi Stadium security personnel. All items will be inspected and tagged for security purposes. Please make sure bags are identifiable and limit carry-in items to only what is necessary. Please remove any security tags from prior games.

PRESS WILL CALL

Press Will Call is located at the southeast media gate between entries 10 & 11.

PRESS BOX

Media can access the press box by entering SoFi Stadium through the southeast media gate. Once on the concourse, turn left and walk along the concourse around the South end zone until reaching elevators in the southwest corner of the stadium. Take the elevators up to level 7 to access the press box.

CHARGERS MEDIA SITE

Chargers.com/media is available to assist media with coverage leading up to each game of the 2021 season. The media site contains digital copies of all press materials. Credential requests on the site must be submitted by the sports director, sports editor or photo editor to be considered.

LOS ANGELES CHARGERS COMMUNICATIONS CONTACTS									
NAME	TITLE	DESK PHONE	EMAIL						
Josh Rupprecht	Senior Vice President, Communications & External Affairs	<i>657.356.21</i> 90	Josh.Rupprecht@chargers.nfl.com						
Jennifer Rojas	Director, Corporate Communications & Alumni Affairs	657.356.2162	Jennifer.Rojas@chargers.nfl.com						
Jamaal LaFrance	Senior Manager, Communications	657.356.2063	Jamaal.LaFrance@chargers.nfl.com						
Brock Anderson	Manager, Football Communications	657.356.2082	Brock.Anderson@chargers.nfl.com						
Lauren Meyer	Manager, Corporate Communications & Alumni Affairs	657.356.2161	Lauren. Meyer@chargers.nfl.com						
Danny Markino	Coordinator, Football Communications	657.356.2068	Danny.Markino@chargers.nfl.com						



ALL-TIME SERIES HISTORY

	REGULAR SEASON					POSTSEASON				PRESEASON			
Franchise W	L	т	Pct.	PF	PA	w	L	Pct.	PF	PA	w	L	т
Arizona Cardinals ¹ 10	4	0	.714	367	277	0	0	_			14	11	0
Atlanta Falcons 3	8	0	.273	150	230	0	0	_			4	2	0
Baltimore Ravens5	8	0	.385	242	287	1	0	1.000	23	17	0	0	0
Buffalo Bills 24	11	2	.686	916	636	1	2	.333	27	57	0	1	0
Carolina Panthers1	6	0	.143	109	168	0	0	_			0	0	0
Chicago Bears 6	7	0	.462	249	220	0	0	_			4	3	0
Cincinnati Bengals21	14	0	.600	830	756	1	1	.500	34	37	0	0	0
Cleveland Browns ² 18	9	1	.661	697	554	0	0	_			1	0	1
Dallas Cowboys 5	7	0	.417	278	276	0	0	_			9	7	0
Denver Broncos 53	68	1	.438	2,622	2,593	0	1	.000	17	24	5	2	0
Detroit Lions7	5	0	.583	254	263	0	0	_			0	1	0
Green Bay Packers 2	10	0	.167	212	353	0	0	_			2	1	1
Houston Texans5	2	0	.714	184	127	0	0	_			1	0	0
Indianapolis Colts ³ 17	10	0	.630	646	473	2	1	.667	71	76	2	2	0
Jacksonville Jaguars9	3	0	.750	375	217	0	0	_			0	0	0
Kansas City Chiefs ⁴ 57	64	1	.471	2,489	2,709	1	0	1.000	17	0	5	2	0
Las Vegas Raiders⁵ 56	65	2	.463	2,680	2,685	0	1	.000	27	34	7	7	0
Los Angeles Rams ⁶ 5	7	0	.417	313	325	0	0	_			20	18	0
Miami Dolphins	17	0	.452	696	685	2	2	.500	76	124	3	1	0
Minnesota Vikings6	7	0	.462	310	318	0	0	_			3	11	1
New England Patriots ⁷	23	2	.378	747	949	1	3	.250	112	96	5	2	0
New Orleans Saints 7	6	0	.538	350	264	0	0	_			4	5	0
New York Giants 7	5	0	.583	319	281	0	0	_			5	3	0
New York Jets ⁸ 23	12	1	.657	1,030	733	0	2	.000	31	37	4	2	1_
Philadelphia Eagles 7	5	0	.583	235	242	0	0	_			3	1	0
Pittsburgh Steelers 8	23	0	.258	575	797	2	1	.667	72	76	1	2	0
San Francisco 49ers 8	6	0	.571	323	374	0	1	0.000	26	49	22	27	0
Seattle Seahawks25	26	0	.490	1,067	1,066	0	0				5	13	0
Tampa Bay Buccaneers 8	4	0	.667	331	250	0	0	_			0	0	0
Tennessee Titans ⁹ 27	15	1	.643	1,108	944	1	3	.250	50	57	7	3	0
Washington Football Team ¹⁰ 5	7	0	.417	259	284	0	0				1	0	0
ALL-TIME TOTALS 463	464	11	.499	20,963	20,336	12	18	.400	583	684	137	127	4

Note: Prior to 1972, tie games were not included in winning percentage.

^{1–}Known as St. Louis Cardinals (1960-87) and Phoenix Cardinals (1988-93)

^{2–}Did not play from 1996-98 after relocation to Baltimore, but rejoined as an expansion franchise in 1999

³⁻Known as Baltimore Colts (1960-83)

^{4–}Known as Dallas Texans (1960-62)

^{5–}Known Los Angeles Rams (1960-94 and 2016-present) and St. Louis Rams (1995-2015)

⁶⁻Known as Boston Patriots (1960-70)

⁷⁻Known as Titans of New York (1960-62)

⁸⁻Known as Oakland Raiders (1960-81 and 1995-present) and Los Angeles Raiders (1982-94)

⁹⁻Known as Houston Oilers (1960-96) and Tennessee Oilers (1997-98)

¹⁰⁻Known as Washington Redskins (1960-2019)

CHARGERS RECORD WHEN

		2021 Seaso			17-Presen	-		00-Prese	
	Home	Road	Overall	Home	Road	Overall	Home	Road	Overa
Overall	2-1	2-1	4-2	18-17	19-16	37-33	97-74	76-95	173-16
On Grass	0-0	2-1	2-1	12-12	13-12	25-24	91-69	55-67	146-13
On Artificial Surfaces	2-1	0-0	2-1	6-5	6-4	12-9	6-5	21-28	27-3
In Indoor Stadiums	0-0	0-0	0-0	0-0	2-2	2-2	0-0	8-11	8-
n Open-Air Stadiums	2-1	2-1	4-2	18-17	17-14	35-31	97-74	68-84	165-15
When Winning the Coin Toss When Losing the Coin Toss	0-1 2-0	0-0 2-1	0-1 4-1	10-10 9-7	8-6 11-10	18-16 20-17	56-32 42-41	38-44 38-51	94-7 80-9
When Receiving the Com ross When Receiving the Opening Kick	2-0	2-1 2-1	4-1	9-7 10-11	11-10	21-22	51-38	35-50	86-8
vs. Division Opponents*	1-0	1-0	2-0	5-8	7-6	12-14	35-31	28-38	63-6
vs. AFC (since 1970 NFL-AFL merger)	2-0	1-1	3-1	13-13	14-12	27-25	72-56	58-70	130-12
vs. NFC (since 1970 NFL-AFL merger)	0-1	1-0	1-1	5-4	5-4	10-8	25-18	18-25	43-4
In August/September**	0-1	2-0	2-1	2-7	5-3	7-10	20-18	16-21	36-3
In October	2-0	0-1	2-1	6-3	4-5	10-8	25-14	16-30	41-4
In November	0-0	0-0	0-0	4-3	3-5	7-8	22-19	17-23	39-4
In December	0-0	0-0	0-0	6-4	6-3	12-7	28-22	24-20	52-4
In January	0-0	0-0	0-0	0-0	1-0	1-0	2-1	3-1	5-
During Day Games	1-1	2-1	3-2	17-14	16-12	33-26	80-59	63-82	143-14
During Night Games	1-0	0-0	1-0	1-3	3-4	4-7	17-15	13-13	30-2
Outdoor Games with a Temperature < 40° F	0-0	0-0	0-0	0-0	2-1	2-1	0-0	13-12	13-1
Outdoor Games with a Temperature > 80° F	0-0	2-0	2-0	2-4	5-1	7-5	11-11	7-5	17-1
On Thursday	0-0	0-0	0-0	0-0	3-1	3-1	4-1	4-3	8-
On Friday	0-0	0-0	0-0	0-0	0-0	0-0	0-0	1-0	1-
On Saturday	0-0	0-0	0-0	0-1	0-1	0-2	0-3	1-4	1-
On Sunday/Early Games (Before 3 p.m. ET)	0-0	2-1	2-1	1-0	8-7	9-7	1-0	38-46	39-4
On Sunday/Late Afternoon Games (3-6 p.m. ET)	1-1	0-0	1-1	16-14	7-5	23-19	79-58	25-33	104-9
On Sunday/Night Games (After 6 p.m. ET)	0-0	0-0	0-0	0-1	1-0	1-1	8-5	3-4	11-
On Monday	1-0	0-0	1-0	1-1	0-2	1-3	5-7	4-5	9-1
When Scoring First	1-0	2-0	3-0	13-4	10-3	23-7	72-30	43-26	115-5
When Opponent Scores First	1-1	0-1	1-2	5-13	9-13	14-26	25-44	33-69	58-11
In Overtime Games	0-0	0-0	0-0	1-1	1-2	2-3	4-5	6-11	10-1
When Leading after First Quarter	2-0	1-0	3-0	13-4	6-4	19-8	69-20	33-21	102-4
When Leading at Halftime	1-0	2-0	3-0	15-5	14-5	29-10	74-22	52-26	126-4
When Leading after Third Quarter	1-0	0-0	1-0	16-3	12-4	28-7	83-17	50-25	133-4
When Trailing after First Quarter	0-1	0-1	0-2	2-13	7-11	9-24	12-44	24-50	36-9
When Trailing at Halftime When Trailing after Third Quarter	1-1 1-0	0-1 2-1	1-2 3-1	1-12 1-13	5-10 7-10	6-22 8-23	13-46 10-55	20-64 20-64	33-11 30-11
When Tied at Halftime	0-0	0-0	0-0	1-13	0-1	1-1	9-6	4-6	13-1
When Tied at Hantime When Tied after the Third Quarter	0-0	0-0	0-0	1-1	0-1	1-3	4-2	6-6	10-
When Chargers had 100-yard Rusher	1-0	0-0	1-0	2-0	4-2	6-2	33-4	32-10	65-1
When Chargers had 100-yard Receiver	1-1	2-0	3-1	10-10	8-3	18-13	40-25	28-27	68-5
When Chargers had 300-yard Passer	1-1	1-0	2-1	9-12	7-2	16-14	27-23	23-23	50-4
When Opponent had 100-yard Rusher	1-1	1-0	2-1	6-5	3-4	9-9	8-17	13-26	21-4
When Opponent had 100-yard Receiver	1-0	1-0	2-0	5-2	3-4	8-6	29-23	16-36	45-5
When Opponent had 300-yard Passer	1-0	0-0	1-0	1-2	0-5	1-7	20-12	7-30	27-4
With a Positive Turnover Margin	1-0	1-1	2-1	11-0	14-4	25-4	62-9	49-18	111-2
With a Negative Turnover Margin	1-1	1-0	2-1	2-13	2-7	4-20	15-50	16-57	31-10
With an Even Turnover Margin	0-0	0-0	0-0	5-4	3-5	8-9	18-15	11-20	29-3
With a +3 or higher Turnover Margin	0-0	1-0	1-0	2-0	2-0	4-0	14-1	13-1	27-
With a +2 Turnover Margin	0-0	0-0	0-0	5-0	3-1	8-1	28-2	13-5	41
With a +1 Turnover Margin	1-0	0-1	1-1	4-0	9-3	13-3	20-7	23-12	43-1
With a -1 Turnover Margin	1-1	1-0	2-1	1-4	1-5	2-9	12-19	10-26	22-4
With a -2 Turnover Margin	0-0	0-0	0-0	1-5	1-0	2-5	3-14	5-15	8-2
With a -3 or lower Turnover Margin	0-0	0-0	0-0	0-4	0-2	0-6	2-16	1-16	3-3
When Recording 0 Takeaways	1-0	0-0	1-0	4-9	2-3	6-12	10-27	9-30	19-5
When Recording 1 Takeaway	1-1	1-0	2-1	6-7	7-7	13-14	31-28	28-34	59-6
When Recording 2-plus Takeaways	0-0	1-1	1-1	8-1	10-6	18-7	56-19	39-31	95-5
When Recording 0 Giveaways	1-0	1-0	2-0	11-2	11-1	22-3	38-7	37-7	75-1
When Recording 1 Giveaway	1-0	0-1	1-1	6-4	5-6	11-10	34-15	18-28	52-4
When Recording 2-plus Giveaways	0-1	1-0	1-1	1-11	3-9	4-20	24-53	23-58	46-1
When Recording 0 Interceptions	1-0	1-0	2-0	6-11	5-4	11-15	24-41	19-44	43-8
When Recording 1 Interception	1-1	0-0	1-1	8-5 4-0	9-9 5-7	17-14	35-24 70-0	34-40 27 ₋₁₁	69-6
When Recording 2-plus Interceptions	0-0	1-1	1-1	4-0	5-3	9-3	38-8	23-11	61-1
When Throwing 0 Interceptions	2-0	1-0	3-0	13-5	12-3	25-8	54-16 70.25	46-22	100-3
When Throwing 1 Interception	0-0	1-1	1-1	5-3	5-9	10-12	30-25	21-40	51-6
When Throwing 2-plus Interceptions	0-1 2-1	0-0 0-1	0-1 2-2	0-9 12-13	2-4 10-12	2-13	13-33	9-33	22-6
When Recovering 0 Fumbles When Recovering 1 Fumble		0-1 0-0				22-25	45-47 44-22	38-60 27-28	83-10 71-5
when Recovering i Fulfible	0-0	0-0 1-0	0-0 1-0	5-4 1-0	6-4 3-0	11-8 4-0	44-22 8-5	27-28 11-7	71-5 19-1
						Z1=[]	d-5	11-/	19-
When Recovering 2-plus Fumbles	0-0								
	1-1 1-0	1-0 1-1 1-0	2-2 2-0	14-8 4-7	16-9 2-6	30-17 6-13	58-36 32-25	55-38 16-38	113-7 48-6

Note: Home and Road indicate status as home or road team even in neutral site and international games.

*All games against divisional opponents from AFL West and AFC West (with exception of 1982 strike-shortened year): Cincinnati Bengals (1968-69), Dallas Texans (1960-62), Denver Broncos (1960-present), Kansas City Chiefs (1963-present), Los Angeles Raiders (1982-94), Oakland Raiders (1960-81 and 1995-present), Seattle Seahawks (1977-2001) and Tampa Bay Buccaneers (1976).

**Had one August regular-season game in team history, a 41-7 road loss to the New England Patriots on Aug. 31, 1997.

THE LAST TIME . . .

Regular season in regular font | Postseason in italics

RUSHING

200 Yards Rushing, Individual

LaDainian Tomlinson, Dec. 28, 2003 vs. Oakland (243 yards) CHARGERS OPPONENT Adrian Peterson, Nov. 4, 2007 at Minnesota (296 yards)

CHARGERS Keith Lincoln, AFL Championship, Jan. 5, 1964 vs. Boston (206 yards)

OPPONENT -

100 Yards Rushing, Individual

Austin Ekeler, Oct. 4, 2021 vs. Las Vegas (117 yards) Nick Chubb, Oct. 10, 2021 vs. Cleveland (161 yards) Darren Sproles, AFC Wild Card, CHARGERS OPPONENT

CHARGERS

Jan. 3, 2009 vs. Indianapolis (105 yards)

OPPONENT -Sony Michel, AFC Divisional,

Jan. 13, 2019 at New England (129 yards)

100 Yards Rushing, One Half, Individual

CHARGERS -Melvin Gordon, Oct. 29, 2017 at New England

(113 yards in first half)

Damien Williams, Dec. 29, 2019 at Kansas City OPPONENT -

(113 yards in second half)

CHARGERS Keith Lincoln, AFL Championship,

Jan. 5, 1964 vs. Boston (176 yards in first half)

OPPONENT -Sony Michel, AFC Divisional,

Jan. 13, 2019 at New England (105 yards in first half)

Two 100-Yard Rushers

CHARGERS - Darren Sproles (122 yards) and LaDainian Tomlinson (116 yards)

Dec. 16, 2007, vs. Detroit

OPPONENT -Frank Gore (158 yards) and Colin Kaepernick (151 yards),

Dec. 20, 2014 at San Francisco

CHARGERS Never OPPONENT -Never

Four Touchdowns Rushing, Individual

CHARGERS LaDainian Tomlinson, Oct. 14, 2007 vs. Oak. (3, 27, 13, 41 yards)

OPPONENT Never CHARGERS Never OPPONENT Never

Three Touchdowns Rushing, Individual

CHARGERS Melvin Gordon, Oct. 15, 2018, at Cleveland (4, 10, 11 yards)

OPPONENT Darrel Young, Nov. 3, 2013 at Washington (1, 1, 4 yards)

Never

CHARGERS — OPPONENT — Sony Michel, AFC Divisional,

Jan. 13, 2019 at New England (1, 14, 5 yards)

Two Touchdowns Rushing, Individual

CHARGERS Austin Ekeler, Oct. 10, 2021 vs. Cleveland (4, 3 yards)

Kareem Hunt, Oct. 10, 2021 vs. Cleveland (3, 8 yards) OPPONENT

Darren Sproles, AFC Wild Card, **CHARGERS**

Jan. 3, 2009 vs. Indianapolis (9, 22 yards)

OPPONENT -Sony Michel, AFC Divisional.

Jan. 13, 2019 at New England (1, 14, 5 yards)

PASSING

500 Yards Passing, Individual

CHARGERS Philip Rivers, Oct. 18, 2015 at Green Bay (503 yards)

OPPONENT Never CHARGERS Never

OPPONENT Never

400 Yards Passing, Individual

CHARGERS -Philip Rivers, Nov. 18, 2018 vs. Denver (401 yards) Michael Vick, Sept. 15, 2013 at Philadelphia (428 yards) OPPONENT

Dan Fouts, AFC Divisional, CHARGERS

Jan. 2, 1982 at Miami (433 yards) OPPONENT -Peyton Manning, AFC Divisional,

Jan. 13, 2008 at Indianapolis (402 yards)

300 Yards Passing, Individual

Justin Herbert, Oct. 10, 2021 vs. Cleveland (398 yards) CHARGERS OPPONENT Baker Mayfield, Oct. 10, 2021 vs. Cleveland (305 yards)

CHARGERS Philip Rivers, AFC Divisional,

Jan. 13, 2019 at New England (331 yards)

Tom Brady, AFC Divisional, OPPONENT -

Jan. 13, 2019 at New England (343 yards)

Six Touchdown Passes, Individual

CHARGERS -Dan Fouts, Nov. 22, 1981 at Oakland (12, 15, 29, 4, 5, 6 yards)

OPPONENT Never **CHARGERS** Never OPPONENT Never

Five Touchdown Passes, Individual

CHARGERS Drew Brees, Oct. 31, 2004 vs. Oakland (17, 13, 23, 5, 1 yards) **OPPONENT** Tom Brady, Oct. 4, 2020 at Tampa Bay (3, 6, 28, 19, 9 yards)

CHARGERS Never OPPONENT -Never

Four Touchdown Passes, Individual

CHARGERS Justin Herbert, Oct. 4, 2021 vs. Cleveland (22, 72. 42, 19 yards) OPPONENT Tom Brady, Oct. 4, 2020 at Tampa Bay (3, 6, 28, 19, 9 yards)

CHARGERS Never

OPPONENT Don Strock, AFC Divisional,

Jan. 2, 1982 at Miami (1, 40, 15, 50 yards)

Three Touchdown Passes, Individual

Justin Herbert, Oct. 4, 2021 vs. Las Vegas (4, 10, 14 yards) **CHARGERS** OPPONENT Patrick Mahomes, Sept. 26, 2021 at Kansas City (2, 10, 8 yards)

CHARGERS Philip Rivers, AFC Divisional,

Jan. 13, 2019 at New England (43, 1, 8 yards)

Peyton Manning, AFC Divisional, OPPONENT -

Jan. 13, 2008 at Indianapolis (25, 9, 55 yards)

Six Interceptions Thrown, Individual

CHARGERS Ed Luther, Oct. 31, 1983 vs. Washington

OPPONENT Peyton Manning, Nov. 11, 2007 vs. Indianapolis

CHARGERS Never OPPONENT Never

Five Interceptions Thrown, Individual
CHARGERS — Craig Whelihan, Dec. 13, 1998 at Seattle OPPONENT Nathan Peterman, Nov. 19, 2017 vs. Buffalo

CHARGERS Dan Fouts, AFC Second Round, Jan. 16, 1983 at Miami

OPPONENT -George Blanda, AFL Championship, Dec. 24, 1961 vs. Houston Oilers

Four Interceptions Thrown, Individual

Philip Rivers, Nov. 18, 2019 vs. Kansas City in Mexico City, Mexico Nathan Peterman, Nov. 19, 2017 vs. Buffalo CHARGERS

OPPONENT

CHARGERS Stan Humphries, AFC Wild Card, Dec. 31, 1995 vs. Indianapolis

OPPONENT George Blanda, AFL Championship, Dec. 24. 1961 vs. Houston Oilers

RECEIVING

10 or More Receptions, Individual

CHARGERS Austin Ekeler, Nov. 29, 2020 at Buffalo (11 receptions) OPPONENT Emmanuel Sanders, Oct. 12, 2020 at New Orleans

(12 receptions)

Ronnie Harmon, AFC Wild Card, **CHARGERS**

Dec. 31, 1995 vs. Indianapolis (10 receptions)

OPPONENT -James White, AFC Divisional,

Jan. 13, 2019 at New England (15 receptions)

200 Yards Receiving, Individual

CHARGERS -Malcom Floyd, Oct. 10, 2010 at Oakland (213 yards) OPPONENT Chad Johnson, Nov. 12, 2006 at Cincinnati (260 yards)

CHARGERS Never OPPONENT Never

100 Yards Receiving, Individual
CHARGERS — Mike Williams, Oct. 10, 2021 vs. Cleveland (165 yards) OPPONENT David Njoku, Oct. 10, 2021 vs. Cleveland (149 yards)

CHARGERS Keenan Allen, AFC Divisional.

Jan. 12, 2014 at Denver (142 yards) OPPONENT -Julian Edelman, AFC Divisional,

Jan. 13, 2019 at New England (151 yards)

100 Yards Receiving, One Half, Individual

CHARGERS Keenan Allen, Nov. 22, 2020 vs. N.Y. Jets (108 yards in first

half)

OPPONENT Antonio Brown, Dec. 2, 2018 at Pittsburgh (117 yards in first half)

Keenan Allen, AFC Divisional. **CHARGERS**

Jan. 12, 2014 at Denver (142 yards in second half)

OPPONENT -Julian Edelman, AFC Divisional,

Jan. 13, 2019 at New England (107 yards in first half)

Two 100-Yard Receivers

Keenan Allen (108 yards) and Melvin Gordon (102 yards), **CHARGERS**

Sept. 9, 2018 vs. Kansas City Emmanuel Sanders (120 yards) and

OPPONENT -Demaryius Thomas (105 yards), Oct. 23, 2014 at Denver

Chris Chambers (133 yards) and Vincent Jackson (114 yards), **CHARGERS**

AFC Wild Card, Jan. 6, 2008

OPPONENT -Tony Nathan (114 yards) and Duriel Harris (106 yards),

AFC Divisional, Jan. 2, 1982

Five Touchdown Receptions, Individual

CHARGERS Kellen Winslow, Nov. 22, 1981 at Oakland (15, 29, 4, 5, 3 yards)

OPPONENT Never _ CHARGERS Never

OPPONENT

Never Four Touchdown Receptions, Individual

Kellen Winslow, Nov. 22, 1981 at Oakland (15, 29, 4, 5, 3 yards) Daryl Turner, Sept. 15, 1985 vs. Seattle (34, 15, 30, 7 yards) CHARGERS

OPPONENT

CHARGERS Never

OPPONENT Never

Three Touchdown Receptions, Individual

Danny Woodhead, Dec. 20, 2015 vs. Miami (20, 9, 9 yards) CHARGERS

OPPONENT Emmanuel Sanders, Oct. 23, 2014 at Denver (2, 31, 3 yards)

CHARGERS Never

Jerry Rice, Super Bowl XXIX at Joe Robbie Stadium. OPPONENT

Jan. 29, 1995 vs. San Francisco (44, 15, 7 yards)

Two Touchdown Receptions, Individual

CHARGERS Mike Williams, Oct. 10, 2021 vs. Cleveland (72, 42 yards)

Courtland Sutton, Dec. 1, 2019 at Denver (26, 5 yards) OPPONENT

CHARGERS Keenan Allen, AFC Divisional,

Jan. 12, 2014 at Denver (16, 16 yards)

Michael Crabtree, AFC Wild Card, OPPONENT -

Jan. 6, 2019 at Baltimore (31, 7 yards)

COMBINATION

100 Yards Rushing and Receiving, Individual

CHARGERS Austin Ekeler, Dec. 8, 2019 at Jacksonville (101 yards rushing, 112 yards receiving)

Essex Johnson, Sept. 30, 1973 vs. Cincinnati OPPONENT -(121 yards rushing, 116 yards receiving)

CHARGERS Keith Lincoln, AFC Championship, Jan. 5, 1964 vs. Boston

(206 yards rushing, 123 yards receiving)

OPPONENT -

300-Yard Passer, 100-Yard Rusher and 100-Yard Receiver

Philip Rivers (314 yards passing), CHARGERS -

Austin Ekeler (101 yards rushing), Austin Ekeler (112 vards receiving).

Dec. 8, 2019 at Jacksonville

Baker Mayfield (305 yards passing), OPPONENT -

Nick Chubb (161 yards rushing), David Njoku (149 yards receiving),

Oct. 10, 2021 vs. Cleveland

Dan Fouts (333 yards passing), CHARGERS -

Chuck Muncie (126 yards rushing), Wes Chandler (124 yards receiving), Kellen Winslow (102 yards receiving),

AFC Wild Card, Jan. 9, 1983 at Pittsburgh

OPPONENT -Tom Brady (343 yards passing),

Sony Michel (129 yards rushing), Julian Edelman (151 yards receiving),

AFC Divisional, Jan. 13, 2019 at New England

INTERCEPTIONS

Four Interceptions, Individual

CHARGERS Never

OPPONENT Kwamie Lassiter, Dec. 27, 1998 at Arizona (4 interceptions)

CHARGERS Never

Vernon Perry, AFC Divisional, OPPONENT

Dec. 29, 1979 vs. Houston Oilers (4 interceptions)

Three Interceptions, Individual

CHARGERS Antonio Cromartie, Nov. 11, 2007 vs. Indianapolis (3 interceptions)

OPPONENT Kwamie Lassiter, Dec. 27, 1998 at Arizona (4 interceptions)

CHARGERS Never

OPPONENT Vernon Perry, AFC Divisional,

Dec. 29, 1979 vs. Houston Oilers (4 interceptions)

Two Interceptions, Individual
CHARGERS — Kyzir White, Oct. 17, 2021 at Baltimore (2 interceptions)

Erik Harris, Nov. 7, 2019 at Oakland (2 interceptions) OPPONENT

CHARGERS

Glen Edwards, AFC Divisional, Jan. 3, 1981 vs. Buffalo (2 interceptions)

Jason Belser, AFC Wild Card, OPPONENT -

Dec. 31, 1995 vs. Indianapolis (2 interceptions)

Interception Returned for Touchdown

Tevaughn Campbell, Nov. 22, 2020 vs. New York Jets CHARGERS

(6 yards of Joe Flacco)

OPPONENT -Erik Harris, Nov. 7, 2019 at Oakland (56 yards of Philip Rivers)

CHARGERS -Never

OPPONENT _ Never

SACKS

Five Sacks, Individual

CHARGERS Leslie O'Neal, Nov. 16, 1986 vs. Dallas (5.0 sacks)

OPPONENT Never **CHARGERS** Never OPPONENT Never

Four-and-One-Half Sacks, Individual

CHARGERS -Leslie O'Neal, Nov. 16, 1986, vs. Dallas (5.0 sacks) Hugh Douglas, Oct. 18, 1998 vs. Philadelphia (4.5 sacks) OPPONENT

CHARGERS Never OPPONENT Never

Four Sacks, Individual

CHARGERS -OPPONENT -Antwan Barnes, Dec. 18, 2011 vs. Baltimore (4.0 sacks) Justin Houston, Dec. 28, 2014 at Kansas City (4.0 sacks)

CHARGERS Never OPPONENT Never

Three-and-One-Half Sacks, Individual

Kendall Reyes, Dec. 23, 2012 at New York Jets (3.5 sacks) CHARGERS OPPONENT Justin Houston, Dec. 28, 2014 at Kansas City (3.5 sacks)

CHARGERS Never OPPONENT Never

Three Sacks, Individual

CHARGERS Joey Bosa, Nov. 29, 2020 at Buffalo (3.0 sacks) Dee Ford, Dec. 13, 2015 at Kansas City (3.0 sacks) OPPONENT

CHARGERS Never OPPONENT Never

Two-and-One-Half Sacks, Individual

Joey Bosa, Nov. 29, 2020 at Buffalo (3.0 sacks) Clelin Ferrell, Nov. 7, 2019 at Oakland (2.5 sacks) CHARGERS OPPONENT

CHARGERS Burt Grossman, AFC Wild Card,

Jan. 2, 1993 vs. Kansas City (2.5 sacks)

OPPONENT -

Two Sacks, Individual

CHARGERS Joey Bosa, Nov. 29, 2020 at Buffalo (3.0 sacks) OPPONENT Derek Wolfe, Dec. 1, 2019 at Denver (2.0 sacks)

Melvin Ingram, AFC Wild Card, CHARGERS

Jan. 6, 2019 at Baltimore (2.0 sacks)

OPPONENT -Shaun Phillips, AFC Divisional, Jan. 12, 2014 at Denver (2.0 sacks)

TOUCHDOWNS

Five Touchdowns, Individual

CHARGERS Kellen Winslow, Nov. 22, 1981 at Oakland (15-, 29-, 4-, 5-, 3-yard receptions)

OPPONENT **CHARGERS** Never OPPONENT Never

Four Touchdowns, Individual

CHARGERS -Danny Woodhead, Dec. 20, 2015 vs. Miami

(20-, 9-, 9-yard receptions; 2-yard run) Harvey Williams, Nov. 16, 1997, vs. Oakland

OPPONENT -(8-, 32-yard receptions; 1-, 1-yard runs)

CHARGERS -Never OPPONENT Never

Three Touchdowns, Individual

CHARGERS Austin Ekeler, Oct. 4, 2021 vs. Cleveland (4-, 3-yard runs; 19-yard reception)

OPPONENT -Tyreek Hill, Sept. 9, 2018, vs. Kansas City

(58-, 1-yard receptions; 91-yard punt return)

CHARGERS -Never

Sony Michel, AFC Divisional, OPPONENT

Jan. 13, 2019 at New England (1-, 14-, 5-yard runs)

FIELD GOALS AND PATS

Six Field Goals Made, Individual

CHARGERS Greg Davis, Oct. 5, 1997 at Oakland (30, 22, 38, 43, 33, 33 yards) OPPONENT -Phil Dawson, Nov. 5, 2006 vs. Cleveland

(37, 20, 42, 30, 36, 35 yards)

CHARGERS Never OPPONENT Never

Five Field Goals Made, Individual

Nate Kaeding, Sept. 10, 2012 at Oakland CHARGERS -

(23, 28, 19, 41, 45 yards) Joey Slye, Sept. 27, 2020 vs. Carolina OPPONENT -(29, 24, 30, 22, 31 yards)

Michael Badgley, AFC Wild Card, CHARGERS

Jan. 6, 2019 at Baltimore (21, 53, 40, 34, 47 yards)

OPPONENT -

Four Field Goals Made, Individual

Michael Badgley, Dec. 27, 2020 vs. Denver CHARGERS

(37, 43, 25, 37 yards)

OPPONENT -Joey Slye, Sept. 27, 2020 vs. Carolina (29, 24, 30, 22, 31 yards)

Michael Badgley, AFC Wild Card, CHARGERS

Jan. 6, 2019 at Baltimore (21, 53, 40, 34, 47 yards)

OPPONENT -Never

50-Yard Field Goal, Individual

Michael Badgley, Nov. 1, 2020 at Denver (52 yards) CHARGERS **OPPONENT** Justin Tucker, Oct. 17, 2021 at Baltimore (52 yards)

CHARGERS Michael Badgley, AFC Wild Card,

Jan. 6, 2019 at Baltimore (53 yards)

Stephen Gostkowski, AFC Divisional, OPPONENT -

Jan. 14, 2007 vs. New England (50 yards)

Blocked Field Goal Attempt

 Darrell Stuckey, Nov. 23, 2014 vs. St. Louis CHARGERS

(46-yard Greg Zuerlein attempt)

Cody Davis, Dec. 6, 2020 vs. New England OPPONENT -(58-yard Michael Badgley attempt)

CHARGERS Leroy Jones, AFC Divisional, Jan. 2, 1982 at Miami

(34-yard Uwe von Schamann attempt)

OPPONENT -Never

Two-Point Conversion

CHARGERS Donald Parham pass from Justin Herbert,

Oct. 10, 2021 vs. Cleveland

OPPONENT -**Austin Hooper pass from Baker Mayfield**

Oct. 10, 2021 vs. Cleveland

Keenan Allen pass from Philip Rivers, AFC Divisional, CHARGERS

Jan. 13, 2019 at New England Kevin Faulk run, AFC Divisional.

OPPONENT -Jan. 14, 2007 vs. New England

Point After Touchdown Missed

CHARGERS Tristan Vizcaino, Oct. 10, 2021 vs. Cleveland (Second and fifth attempts, wide left)

OPPONENT -Sam Ficken, Nov. 22, 2020 vs. N.Y. Jets

(First attempt, wide left, and third attempt, hit right upright)

Rolf Benirschke, AFC Second Round. CHARGERS

Jan. 16, 1993 at Miami (First attempt, wide right)

OPPONENT -Never

Blocked Point After Touchdown

Isaac Rochell, Sept. 27, 2020 vs. Carolina CHARGERS

(Joey Slye, first attempt)

OPPONENT -Denico Autry, Dec. 31, 2017 vs. Oakland

(Nick Rose, third attempt)

CHARGERS Never **OPPONENT** Never

PUNTING

80-Yard Punt

CHARGERS - Never

OPPONENT - Dustin Colquitt, Dec. 2, 2007 at Kansas City (81 yards)

CHARGERS — Never OPPONENT — Never

70-Yard Punt

CHARGERS — Mike Scifres, Sept. 21, 2014 at Buffalo (72 yards)
OPPONENT — Kevin Huber, Sept. 13, 2020 at Cincinnati (70 yards)

CHARGERS - Never

OPPONENT - Ray Guy, AFC Championship,

Jan. 11, 1981 vs. Oakland (71 yards)

60-Yard Punt

CHARGERS - Ty Long, Oct. 17, 2021 at Baltimore (69 yards)

OPPONENT - Jake Bailey, Dec. 6, 2020 vs. New England (65 yards)

CHARGERS - Mike Scifres, AFC Divisional,

Jan. 12, 2014 at Denver (62 yards)

OPPONENT - Hunter Smith, AFC Wild Card,

Jan. 3, 2009 vs. Indianapolis (63 yards)

Blocked Punt

CHARGERS – Jerry Attaochu of Drew Butler, Sept. 8, 2014 at Arizona OPPONENT – Henry Anderson of Ty Long, Nov. 22, 2020 vs. N.Y. Jets

CHARGERS - Never

OPPONENT - Lou Piccone of Rick Partridge, AFC Divisional,

Jan. 3, 1981 vs. Buffalo

10 or More Punts, Individual

CHARGERS - Drew Kaser, Nov. 12, 2017 at Jacksonville

(10 punts for 485 yards)

OPPONENT - Chad Stanley, Sept. 15, 2002 vs. Houston

(10 punts for 406 yards)

CHARGERS — Never OPPONENT — Never

No Punts

CHARGERS - Sept. 19, 2021 vs. Dallas

OPPONENT - Sept. 19, 2010 vs. Jacksonville

CHARGERS - Never

OPPONENT - AFC Divisional, Jan. 12, 2014 at Denver

OTHER SPECIAL TEAMS

Kickoff Returned for Touchdown

CHARGERS — Michael Spurlock, Dec. 30, 2012 vs. Oakland (99 yards)

OPPONENT – Mecole Hardman, Dec. 29, 2019 at Kansas City (104 yards)

CHARGERS – Andre Coleman, Super Bowl XXIX at Joe Robbie Stadium,

Jan. 29, 1995 vs. San Francisco (98 yards)

OPPONENT — Never

Punt Returned for Touchdown

CHARGERS - Desmond King, Oct. 6, 2019 vs. Denver (68 yards)

OPPONENT - Gunner Olszewski, Dec. 6, 2020, vs. New England (70 yards)

CHARGERS — Wes Chandler, AFC Divisional, Jan. 2, 1982 at Miami (58 yards)

OPPONENT - Santonio Holmes, AFC Divisional,

Jan. 11, 2009 at Pittsburgh (67 yards)

Blocked Punt Returned for Touchdown

CHARGERS - Jacob Hester, Oct. 25, 2009 at Kansas City

(Recovered own blocked Dustin Colquitt punt in end zone)

OPPONENT - Daniel Thomas, Oct. 25, 2020 vs. Jacksonville

(Recovered own blocked Ty Long punt,

returned recovery 16 yards)

CHARGERS — Never OPPONENT — Never

Recovered Own Onside Kick Attempt

CHARGERS - Darrell Stuckey of Nick Novak kick,

Nov. 18, 2012, at Denver

OPPONENT - Jonathan Grimes of Nick Novak kick,

Nov. 27, 2016 at Houston Richard Marshall of Nick Novak kick,

AFC Divisional, Jan. 12, 2014 at Denver

OPPONENT - Never

CHARGERS

OTHER DEFENSE

Shutout Posted

CHARGERS — Oct. 22, 2017 vs. Denver Broncos (21-0 Chargers win)
OPPONENT — Dec. 6, 2020 vs. New England (45-0, Patriots win)

CHARGERS — AFC Wild Card, Jan. 2, 1993 vs. Kansas City (Chargers win, 17-0)
OPPONENT — AFC Divisional, Jan. 10, 1993 at Miami (Dolphins win, 31-0)

Fumble Returned for Touchdown

CHARGERS – Kyle Emanuel, Dec. 30, 2018 at Denver (18 yards)
OPPONENT – Ifeadi Odenigbo, Dec. 15, 2019 vs. Minnesota (56 yards)

CHARGERS - Never

OPPONENT - Guy Ruff, AFC Wild Card, Jan. 9, 1983 at Pittsburgh

(Recovered opening kickoff fumble in end zone)

Safety Scored

CHARGERS — Jan. 3, 2021 at Kansas City

(Chad Henne sacked by Isaac Rochell in end zone)

OPPONENT - Nov. 22, 2020 vs. N.Y. Jets

(Ty Long ran out of bounds out of the back of the end zone)

CHARGERS — AFC Divisional, Jan. 8, 1995 vs. Miami

(Bernie Parmalee tackled in end zone by Reuben Davis)

OPPONENT - Never

MISCELLANEOUS

No Penalties

CHARGERS – Oct. 9, 2011 at Denver (Chargers win, 29-24)
OPPONENT – Dec. 4, 2005 vs. Oakland (Raiders win, 34-10)

CHARGERS - Never

OPPONENT - AFC Divisional, Jan. 10, 1993 at Miami (Dolphins win, 31-0)

Game Without Touchdown

CHARGERS — Dec. 6, 2020 vs. New England (Patriots win, 45-0)

OPPONENT – Nov. 11, 2018 at Oakland (Chargers win, 20-6)
CHARGERS – AFC Championship, Jan. 20, 2008 at New England

(Patriots win, 21-12)

OPPONENT — AFC Wild Card, Jan. 6, 2008 vs. Tennessee (Chargers win, 17-6)

50 Points, Game

CHARGERS – Nov. 19, 2017 vs. Buffalo (Chargers win, 54-24)
OPPONENT – Oct. 1, 2000 at St. Louis (Rams win, 57-31)

CHARGERS — AFL Championship, Jan. 5, 1964 vs. Boston

(Chargers win, 51-10)

OPPONENT - Never

40 Points, Game

CHARGERS — Oct. 10, 2021 vs. Cleveland (Chargers win, 47-42)

OPPONENT — Oct. 10, 2021 vs. Cleveland (Chargers win, 47-42)

CHARGERS — AFC Divisional Jan 2, 1982 at Miami

CHARGERS — AFC Divisional, Jan. 2, 1982 at Miami (Chargers win, 41-38)

OPPONENT — AFC Divisional, Jan. 13, 2019 at New England

(Patriots win, 41-28)

600 Yards Total Offense, Game

CHARGERS – Dec. 20, 1982 vs. Cincinnati (661 yards)
OPPONENT – Oct. 1, 2000 at St. Louis (614 yards)

CHARGERS — AFL Championship, Jan. 5, 1964 vs. Boston (610 yards)

OPPONENT - Never

500 Yards Total Offense, Game

CHARGERS – Dec. 8, 2019 at Jacksonville (525 yards)
OPPONENT – Oct. 10, 2021 vs. Cleveland (531 yards)

CHARGERS — AFC Divisional, Jan. 2, 1982 at Miami (564 yards)

OPPONENT - Never

STANDINGS || CAPTAINS || TIME SPENT IN LEAD

2021 NFL STANDINGS

Team	W	L	T	Pct.	PF	PA	Home	Road	Div	AFC	NFC
Buf.	4	2	0	.667	203	98	2-1	2-1	1-0	3-2	1-0
N.E.	2	4	0	.333	125	127	0-4	2-0	1-1	2-1	0-3
NYJ	1	4	0	.200	67	121	1-1	0-3	0-1	1-2	0-2
Mia.	1	5	0	.167	99	177	0-2	1-3	1-1	1-4	0-1

AFC North

Team	W	L	T	Pct.	PF	PA	Home	Road	Div	AFC	NFC
Bal.	5	1	0	.833	170	123	3-0	2-1	0-0	4-1	1-0
Cin.	4	2	0	.667	148	111	2-1	2-1	1-0	2-0	2-2
Cle.	3	3	0	.500	156	151	2-1	1-2	0-0	1-2	2-1
Pit.	3	3	0	.500	117	132	2-2	1-1	0-1	2-2	1-1

AFC South

Team	W	L	T	PCt.	PF	PA	Home	Road	DIV	AFC	NFC
Ten.	4	2	0	.667	166	161	2-1	2-1	2-0	3-1	1-1
Ind.	2	4	0	.333	139	131	1-2	1-2	1-1	2-2	0-2
Hou.	1	5	0	.167	92	172	1-2	0-3	1-1	1-4	0-1
Jax.	1	5	0	.167	116	172	1-3	0-2	0-2	1-4	0-1

AFC West

Team	W	L	T	Pct.	PF	PA	Home	Road	DIV	AFC	NFC
LAC	4	2	0	.667	148	150	2-1	2-1	2-0	3-1	1-1
L.V.	4	2	0	.667	147	144	2-1	2-1	1-1	4-1	0-1
Den.	3	3	0	.500	126	110	1-2	2-1	0-1	2-3	1-0
K.C.	3	3	0	.500	185	176	1-2	2-1	0-1	1-3	2-0

NFC East

Team	W	L	Т	Pct.	PF	PA	Home	Road	Div	NFC	AFC
Dal.	5	1	0	.833	205	146	3-0	2-1	2-0	3-1	2-0
Was.	2	4	0	.333	136	186	1-3	1-1	1-0	2-1	0-3
Phi.	2	4	0	.333	137	152	0-3	2-1	0-1	2-3	0-1
NYG	1	5	0	.167	114	177	0-3	1-2	0-2	1-4	0-1

NFC North

Team	W	L	Т	Pct.	PF	PA	Home	Road	Div	NFC	AFC
G.B.	5	1	0	.833	144	136	2-0	3-1	2-0	3-1	2-0
Min.	3	3	0	.500	147	137	2-1	1-2	1-0	3-1	0-2
Chi.	3	3	0	.500	98	124	2-1	1-2	1-1	1-2	2-1
Det.	0	6	0	.000	109	172	0-3	0-3	0-3	0-4	0-2

NFC South

Team	W	L	T	Pct.	PF	PA	Home	Road	Div	NFC	AFC
T.B.	5	1	0	.833	195	144	3-0	2-1	1-0	3-1	2-0
N.O.	3	2	0	.600	127	91	1-1	2-1	0-1	2-2	1-0
Car.	3	3	0	.500	143	121	2-2	1-1	1-0	1-3	2-0
Atl.	2	3	0	.400	105	148	1-2	1-1	0-1	1-3	1-0

NFC West

Team	W	L	T	Pct.	PF	PA	Home	Road	Div	NFC	AFC
Ari.	6	0	0	1.000	194	109	2-0	4-0	2-0	3-0	3-0
LAR	5	1	0	.833	179	127	2-1	3-0	1-1	4-1	1-0
S.F.	2	3	0	.400	117	119	0-2	2-1	0-2	2-3	0-0
Sea.	2	4	0	.333	140	149	0-2	2-2	1-1	1-2	1-2

z—Clinched Division and No. 1 Seed (First-Round Bye)

TEAM CAPTAINS

WR Keenan Allen, OLB Joey Bosa, RB Austin Ekeler, QB Justin Herbert, S Derwin James Jr., DL Linval Joseph, C Corey Linsley and P Ty Long were named season-long captains prior to Week 1. Select game captains are chosen to represent the team in the coin toss each week. Below is a list of the game captains for each game in 2021:

Date		Opponent	Game	Captains
Sept. 12	at	Washington Keenan	Allen & Derwin	James Jr.
Sept. 19		Dallas Keenan	Allen & Derwin	James Jr.
Sept. 26	at	Kansas City Keenan	Allen & Derwin	James Jr.
Oct. 4		Las VegasK.A	llen, D.James &	L.Joseph
Oct. 10		Cleveland K.A	llen, D.James &	L.Joseph
Oct. 17	at	Baltimore K.A	llen, D.James &	L.Joseph
Oct. 31		New England		
Nov. 7	at	Philadelphia		
Nov. 14		Minnesota		
Nov. 21		Pittsburgh		
Nov. 28	at	Denver		
Dec. 5	at	Cincinnati		
Dec. 12		N.Y. Giants		
Dec. 16		Kansas City		
Dec. 26	at	Houston		
Jan. 2		Denver		
Jan. 9	at	Las Vegas		

TIME SPENT IN THE LEAD

			Time with	Chargers
<u>Date</u>		Opponent Result	Leading	<u>Trailing</u>
Sept. 12	at	Washington W, 20-16	39:15	14:59
Sept. 19		Dallas L, 20-17	0:00	35:17
Sept. 26	at	Kansas CityW, 30-24	32:40	9:25
Oct. 4		Las VegasW, 28-14	53:01	0:00
Oct. 10		Cleveland W, 47-42	18:00	32:00
Oct. 17	at	Baltimore L, 34-6	0:00	50:12
Oct. 31		New England		
Nov. 7	at	Philadelphia		
Nov. 14		Minnesota		
Nov. 21		Pittsburgh		
Nov. 28	at	Denver		
Dec. 5	at	Cincinnati		
Dec. 12		N.Y. Giants		
Dec. 16		Kansas City		
Dec. 26	at	Houston		
Jan. 2		Denver		
Jan. 9	at	Las Vegas		
Season T	otal		2:22:56	2:21:53
Season A	vera	ge	23:49	<i>23:3</i> 8

y-Clinched Division

x—Clinched Playoff Berth

WEEKLY RANKINGS

2021 WEEKLY NFL RANKINGS

			Offense	•	Defense				
Week	Орр.	Total	Rush	Pass	Total	Rush	Pass		
1	at Was	9	19	5	T-5	21	1		
2	Dal	5	23	4	13	30	4		
3	at KC	9	26	4	17	32	7		
4	LV	11	T-16	6	9	29	5		
5	Cle	7	17	3	19	32	7		
6	at Bal	12	22	7	19	32	2		
7	BYE								
8	NE								
9	at Phi								
10	Min								
11	Pit								
12	at Den								
13	at Cin								
14	NYG								
15	KC								
16	at Hou								
17	Den								
18	at LV								
Charge	ers in 2020	9	18	6	10	18	9		
Charge	ers in 2019	10	<i>2</i> 8	6	6	18	5		
Charge	ers in 2018	11	15	10	9	9	9		
_	ers in 2017	4	24	1	15	<i>31</i>	3		
_	ers in 2016	14	<i>2</i> 6	8	16	10	20		
_	ers in 2015	9	<i>31</i>	4	20	<i>27</i>	T-14		
Charge	ers in 2014	18	<i>30</i>	10	9	26	4		
_	ers in 2013	5	13	4	23	12	29		
_	ers in 2012	<i>31</i>	<i>27</i>	24	9	6	18		
_	ers in 2011	6	16	6	16	20	13		
Charge	ers in 2010	1	15	2	1	4	1		
Charge	ers in 2009	10	<i>31</i>	5	16	20	11		
_	ers in 2008	11	20	7	25	11	<i>31</i>		
_	ers in 2007	20	7	26	14	16	14		
_	ers in 2006	4	2	16	10	7	13		
_	ers in 2005	10	9	12	13	1	<i>2</i> 8		
Charge	ers in 2004	10	6	16	18	3	31		
_	ers in 2003	14	6	19	27	T-25	21		
Charge	ers in 2002	16	8	22	30	11	<i>32</i>		

2021 REGULAR-SEASON RANKINGS

LOS ANGELES CHARGERS (Team)		
Category Turnover Margin (+3) Points Scored (24.7) Points Allowed (25.1) Total Offense (377.5) Rushing (94.7) Passing (282.8) Total Defense (364.3) vs. Rush (162.5) vs. Pass (201.8) Third-Down Offense (45.0%) Third-Down Defense (43.9%)	. T-11 21 12 22 7 19 32 3	T-3 T-6 10 7 10 3 9 16 2 3 13
Red-Zone Offense (61.5%)		T-5
Red-Zone Defense (68.2%)		13
LOS ANGELES CHARGERS (Individual)		
Category	NFL	AFC
Passing		
- 4-5-11-9		
Rating: Justin Herbert (98.8)	6	7 3 T-3
Rating: Justin Herbert (98.8)	6 . T-6 17 16	3
Rating: Justin Herbert (98.8)	6 . T-6 17 16 . T-8	3 T-3 9

0	EE	EA	ICI	/E	CTA	D7	ERS
v	rr		13/1		JIA	RΙ	EKJ

VI I															
			WR	WR	TE	LT	LG	С	RG	RT	QB	RB	FB	3WR	2TE
Sept. 12	at	Was	K.Allen	M.Williams	J.Cook	R.Slater	M.Feiler	C.Linsley	O.Aboushi	B.Bulaga	J.Herbert	A.Ekeler	_	J.Guyton	_
Sept. 19		Dal	K.Allen	M.Williams	J.Cook	R.Slater	M.Feiler	C.Linsley	O.Aboushi	S.Norton	J.Herbert	A.Ekeler	_	_	D.Parham
Sept. 26	at	KC	K.Allen	_	J.Cook	R.Slater	M.Feiler	C.Linsley	O.Aboushi	S.Norton	J.Herbert	A.Ekeler	S.Anders	on (3TE)	D.Parham
Oct. 4		LV	K.Allen	M.Williams	J.Cook	R.Slater	M.Feiler	C.Linsley	O.Aboushi	S.Norton	J.Herbert	A.Ekeler	_	J.Guyton	_
Oct. 10		Cle	K.Allen	M.Williams	J.Cook	R.Slater	M.Feiler	C.Linsley	O.Aboushi	S.Norton	J.Herbert	A.Ekeler	_	_	D.Parham
Oct. 17	at	Bal	K.Allen	M.Williams	D.Parham	n R.Slater	M.Feiler	C.Linsley	M.Schofield II	I S.Norton	J.Herbert	A.Ekeler	G.Nabers	s –	_
Oct. 31		NE													
Nov. 7	at	Phi													
Nov. 14		Min													
Nov. 21		Pit													
Nov. 28	at	Den													
Dec. 5	at	Cin													
Dec. 12		NYG													

at LV **DEFENSIVE STARTERS**

NYG

KC

Den

at Hou

at LV

KC

at Hou Den

Dec. 16

Dec. 26

Jan. 2 Jan. 9

Dec. 12

Dec. 16

Dec. 26

Jan. 2

Jan. 9

Sept. 12 at

	,, v P	- 9 1/71													
			OLB	DL	DL	DL	OLB	LB	LB	СВ	СВ	S	S	3CB	<u>3S</u>
Sept. 12	at	Was	J.Bosa	J.Tillery	L.Joseph	J.Jones	_	K.Murrary Jr.	K.White	M.Davis	A.Samuel Jr.	N.Adderley	D.James Jr.	C.Harris Jr.	_
Sept. 19		Dal	J.Bosa	J.Tillery	L.Joseph	C.Covingto	n U.Nwosu	K.Murrary Jr.	K.White	M.Davis	A.Samuel Jr.	N.Adderley	D.James Jr.	_	_
Sept. 26	at	KC	J.Bosa	J.Tillery	L.Joseph	_	U.Nwosu	K.Murrary Jr.	K.White	M.Davis	A.Samuel Jr.	N.Adderley	D.James Jr.	T.Campbell	–
Oct. 4		LV	J.Bosa	J.Tillery	L.Joseph	_	U.Nwosu	D.Tranquill	K.White	M.Davis	A.Samuel Jr.	N.Adderley	D.James Jr.	 A.G 	ilman
Oct. 10		Cle	J.Bosa	J.Tillery	L.Joseph	C.Covingto	n U.Nwosu	D.Tranquill	K.White	M.Davis	A.Samuel Jr.	N.Adderley	D.James Jr.	_	_
Oct. 17	at	Bal	J.Bosa	J.Tillery	L.Joseph	_	U.Nwosu	D.Tranquill	K.White	M.Davis	A.Samuel Jr.	C.Harris Jr. (CB) D.James Jr.	K.Fackrell ((OLB)
Oct. 31		NE													
Nov. 7	at	Phi													
Nov. 14		Min													
Nov. 21		Pit													
Nov. 28	at	Den													
Dec. 5	at	Cin													

Washington: Easton Stick, Joshua Kelley, Trey Marshall, Amen Ogbongbemiga, Tre' McKitty. Sept. 19 Dallas: Easton Stick, Chris Harris Jr., Joshua Kelley, Michael Schofield III, Tre' McKitty, Justin Jones. Sept. 26 at Kansas City: Easton Stick, Chris Harris Jr., Joshua Kelley, Amen Ogbongbemiga, Brenden Jaimes, Tre' McKitty, Justin Jones. Las Vegas: Easton Stick, Chris Harris Jr., Joshua Kelley, Brenden Jaimes, Tre' McKitty. Oct. 4 Oct. 10 Cleveland: Easton Stick, Justin Jackson, Trey Marshall, Brenden Jaimes, Tre' McKitty. Oct. 17 Baltimore: Easton Stick, Nasir Adderley, Larry Rountree III, Drue Tranquill, Brenden Jaimes, Tre' McKitty, Forrest Merrill. at

Oct. 31 New England: Nov. 7 Philadelphia: at Nov. 14 Minnesota: Nov. 21 Pittsburgh: Nov. 28 at Denver: Dec. 5 Cincinnati: at Dec. 12 N.Y. Giants: Dec. 16 Kansas City: Dec. 26 at Houston: Jan. 2 Denver: Jan. 9 Las Vegas: at

CEACON TOTAL

SEASON TOTALS	(35)
Name	No.
Easton Stick	6
Tre' McKitty	6
Brenden Jaimes	4
Joshua Kelley	4
Chris Harris Jr.	3
Justin Jones	2
Amen Ogbongbemiga	2
Trey Marshall	2
Nasir Adderley	1
Justin Jackson	1

Forrest Merrill 1 Larry Rountree III 1 Michael Schofield III 1 **Drue Tranquill**

CHARGERS AND OPPONENT WEEKLY LEADERS

. ...

REGULAR-SEASON WEEKLY LEADERS, LOS ANGELES CHARGERS

			Scoring	· Pass Yds.	· Carries	- 1	Rush Yds.		Catches		· Rec. Yds.		· Tackles (S	iolo) i	Sacks	
Sept. 12	at	Washington:	Vizcaino	8 Herbert	337 Ekeler	15	Ekeler	57	Allen	9	Allen	100	Murray Jr.	10 (6)	Bosa	1.0
Sept. 19		Dallas:	Vizcaino	9 ! Herbert	338 i Ekeler	9	Ekeler	54	Ekeler	9	Allen	108	Adderley	9 (8)	Fackrell	1.0
Sept. 26	at	Kansas City:	Williams	14 Herbert	281 Ekeler	11	Ekeler	55	Allen	8	Williams	122	Adderley	9 (7)	White	1.0
Oct. 4		Las Vegas:	Ekeler	12 ! Herbert	222 i Ekeler	15	Ekeler	117	Allen	7	Cook	70	James Jr.	6 (3)	Four Tied	1.0
Oct. 10		Cleveland:	Ekeler	18 Herbert	398 Ekeler	17	Ekeler	66	Williams	8	Williams	165	James Jr.	17 (9)	James Jr.	1.0
Oct. 17	at	Baltimore:	Cook	6 ! Herbert	195 i Ekeler	6	Herbert	12	Allen	5	Allen	50	James Jr.	8 (7)	Three Tied	1.0
Oct. 31		New England:		i i	<u> </u>						! !		! !			
Nov. 7	at	Philadelphia:		!	i	i	ı		!		i	i	i	i		
Nov. 14		Minnesota:		-							! !		! !			
Nov. 21		Pittsburgh:		1	i	i	ı		1		i .	i	ı	i		
Nov. 28	at	Denver:		-			l I				! !		! !			
Dec. 5	at	Cincinnati:		1	i	i	i		1		i	i	i	i		
Dec. 12		N.Y. Giants:		-			l I				!		! !			
Dec. 16		Kansas City:		1	i	i	i		ı		i	i	i	i		
Dec. 26	at	Houston:		;	- 1		! !				:		! !			
Jan. 2		Denver:		i	i	i	i		ı		i		i	i		
Jan. 9	at	Las Vegas:		;	- 1		 		! !		! !		I I			

REGULAR-SEASON WEEKLY LEADERS, OPPONENT

			Scoring		Pass Yds.		Carries		Rush Yds.		Catches		Rec. Yds.		· Tackles (S	olo)	Sacks	
Sept. 12	at	Washington:							Gibson		McLaurin		McLaurin		Holcolmb	<u> </u>	. Two Tied	1.0
Sept. 19		Dallas:	Zuerlein	8	Prescott	237	Elliott			109	Lamb	8	Lamb		Smith	9 (6)	Two Tied	1.0
Sept. 26	at	Kansas City:	Four Tied	6	Mahomes	260	Edwards-Hela	ire 17 ¦	Edwards-Helaire	100	Kelce	7	Kelce	104	Sorensen	7 (5)	Danna	1.0
Oct. 4		Las Vegas:	Two Tied	6	Carr	196	Jacobs	13	Jacobs	40	Renfrow	6	Ruggs III	60	Littleton/Perryman	12 (8)	Philon	2.0
Oct. 10		Cleveland:	McLaughlir	1 9	Mayfield	305	Chubb	21	Chubb	161	Njoku	7	Njoku	149	Williams	10 (7)	Two Tied	1.0
Oct. 17	at	Baltimore:	Tucker	10	Jackson	167	Freeman	9 أ	Freeman		Andrews	5	Andrews	68	Averett	6 (5)	Two Tied	1.0
Oct. 31		New England:			:]] 			- 1] 		!		!	
Nov. 7	at	Philadelphia:			i		i	i	I		i	i			i		i	
Nov. 14		Minnesota:			:				1								!	
Nov. 21		Pittsburgh:			i		i	i	i		i	i	i		i		i	
Nov. 28	at	Denver:			!		1		! !			- 1			!		!	
Dec. 5	at	Cincinnati:			i						i	i	! 		i		i	
Dec. 12		N.Y. Giants:			!		1		!		!	- 1			!		!	
Dec. 16		Kansas City:			i						i	i			i		i	
Dec. 26	at	Houston:					!		!		!				!		!	
Jan. 2		Denver:			i						i	- 1			i		i	
Jan. 9	at	Las Vegas:			! !		1		1		I I	- 1	 		! !		! !	

REGIII AR-SEASON PLAYER PARTICIPATION

2021 Season	1	2	3	4	5	6	8	9	10	11	12	13	14	15	16	17	18	Se	ason	Total	s
Player	at WAS	DAL	at KC	LV	CLE	at BAL	NE	at PHI	MIN	PIT		at CIN	NYG	KC	at HOU	DEN	at LV		GP		INA
Aboushi, Oday	RG	RG	RG	RG	RG	IR												5	5	0	0
Adderley, Nasir	S	S	S	S	S	INA												5	5	0	1
Allen, Keenan Anderson, Stephen	WR SUB	WR SUB	WR 3TE	WR SUB	WR SUB	WR SUB												6	6 6	0	0
Bandy, Michael	PS	PS	PS	PS	PS	PS												Ö	Ö	ŏ	Ö
Banks, Eric	SUB	SUB	SUB	-	-	_												0	2	0	0
Bosa, Joey	OLB PS	OLB PS	OLB PS	OLB	OLB PS	OLB PS												6	6 0	0	0
Bradwell, Darius Brown, Andrew	-	-	-	PS —	PS PS	PS PS												0	0	Ö	0
Bulaga, Bryan	RT	IR	IR	IR	IR	IR												1	1	0	0
Campbell, Tevaughn	SUB	SUB	3CB	SUB	SUB	SUB												1	6	0	0
Christiansen, Cole Cook, Jared	PS TE	PS TE	PS TE	PS TE	PS TE	SUB SUB												5	1 6	0	0
Covington, Christian		DL	SUB	SUB	DL	SUB												2	6	ŏ	Ö
Daniel, Chase	DNP	DNP	DNP	DNP	DNP	DNP												0	0	6	0
Davis, Michael DeLuca, Ben	CB PS	CB PS	CB PS	CB PS	CB PS	CB PS												6	6 0	0	0
Egbule, Emeke	PS	PS	SUB	PS	PS	PS												ő	1	ŏ	Ö
Ekeler, Austin	RB	RB	RB	RB	RB	RB												6	6	0	0
Fackrell, Kyler	SUB	SUB	SUB	SUB	SUB	OLB												1 0	6 0	0	0
Facyson, Brandon Fehoko, Breiden	PS PS	PS PS	PS PS	PS SUB	– PS	- SUB												0	2	0	0
Feiler, Matt	LG	LG	LG	LG	LG	LG												6	6	0	0
Ffrench, Maurice	_	PS	PS	PS	PS	PS												0	ō	0	0
Gaziano, Joe Gilliam, Nate	PS PS	SUB PS	SUB PS	SUB PS	SUB PS	SUB PS												0	5 0	0	0
Gilman, Alohi	SUB	SUB	SUB	3S	SUB	SUB												1	6	ŏ	Ö
Guyton, Jalen	WR	SUB	SUB	WR	SUB	SUB												2	6	0	0
Hall, Kemon	SUB CB	SUB	SUB	SUB	SUB SUB	SUB CB												0 2	6 3	0	0 3
Harris Jr., Chris Herbert, Justin	QB	INA QB	INA QB	INA QB	QB	QB												6	6	0	0
Hill Jr., KJ	SUB	SUB	SUB	SUB	SUB	SUB												0	6	0	Ö
Hunter, Ryan	PS	PS	PS	PS	PS	PS												0	0	0	0
Jackson, Justin Jaimes, Brenden	SUB DNP	SUB DNP	SUB	SUB INA	INA INA	SUB INA												0	5 0	0 2	1 4
James Jr., Derwin	S	S	S	S	S	S												6	6	Õ	ō
Jones, Justin	DL	INA	INA	IR	IR	IR												1	1	0	2
Joseph, Linval Kampmoyer, Hunter	DL PS	DL PS	DL PS	DL PS	DL PS	DL PS												6	6 0	0	0
Kelley, Joshua	INA	INA	INA	INA	SUB	SUB												ő	2	ŏ	4
Kelemete, Senio	_	_	_	_	_	SUB												0	0	0	0
Linsley, Corey	C IR	C IR	C IR	C IR	C	C IR												6	6 0	0	0
Lloyd, Damon Long, Ty	SUB	SUB	SUB	SUB	IR SUB	SUB												0	6	0	0
Marshall, Trey	INA	SUB	SUB	SUB	INA	SUB												0	4	0	2
McKitty, Tre'	INA	INA	INA	INA	INA	INA												0	0	0	6
Merrill, Forrest Moore Jr., Jason	PS PS	PS PS	PS PS	SUB PS	SUB PS	INA PS												0	2	0	1 0
Murray Jr., Kenneth	LB	LB	LB	IR	İR	IR												3	3	ŏ	Ö
Nabers, Gabe	SUB	SUB	SUB	SUB	SUB	FB												1	6	0	0
Niemann, Nick	SUB SUB	SUB RT	SUB RT	SUB RT	SUB RT	SUB RT												0 5	6 6	0	0
Norton, Storm Nwosu, Uchenna	SUB	OLB	OLB	OLB	OLB	OLB												5	6	Ö	0
Ogbongbemiga, Am	en INA	SUB	INA	SUB	SUB	LB												1	4	0	2
Overton, Matt	SUB SUB	SUB SUB	SUB SUB	SUB SUB	SUB SUB	SUB												0	6 6	0	0
Palmer, Joshua Parham Jr., Donald	SUB	2TE	2TE	SUB	2TE	SUB TE												4	6	0	0
Pipkins III, Trey	SUB	SUB	SUB	SUB	SUB	SUB												Ö	6	0	Ö
Proehl, Austin	PS	PS	PS	PS	PS	PS												0	0	0	0
Quessenberry, Scott Reed, Joe	SUB PS/INJ	SUB PS/IN	SUB I PS/INJ	SUB PS/INJ	SUB PS/IN	SUB PS/IN I												0	6 0	0	0
Rountree III, Larry	SUB	SUB	SUB	SUB	SUB	INA												ő	5	ŏ	1
Rumph II, Chris	SUB	SUB	SUB	SUB	SUB	SUB												0	6	0	0
Samuel Jr., Asante Sarell, Foster	СВ	СВ	СВ	CB —	CB —	CB PS												6	6 0	0	0
Schofield III, Michael	_	INA	SUB	SUB	SUB	RG												1	4	Ö	1
Slater, Rashawn	LT	LT	LT	LT	LT	LT												6	6	0	0
Smith, Ryan			R IR/DFR			SUB												0	2	0	0
Stick, Easton Thomas, Kiondre	INA PS	INA PS	INA PS	INA PS	INA PS	INA PS												0	0	0	6 0
Tillery, Jerry	DL	DL	DL	DL	DL	DL												6	6	ŏ	ŏ
Tranquill, Drue	SUB	SUB	SUB	LB	LB	INA												2	5	0	1
Vizcaino, Tristan Watson, Josh	SUB	SUB	SUB	SUB —	SUB PS	SUB PS												0	6 0	0	0
Webb Jr., Mark	SUB	SUB	SUB	SUB	SUB	SUB												0	6	0	0
White, Kyzir	LB	LB	LB	LB	LB	LB												6	6	0	0
Williams, Mike	WR	WR	SUB	WR	WR	WR												5	6	0	0

STARTERS FOR EACH GAME IN BOLD:

DNP — Did Not Play, DNR — Reserve/Did Not Report, E/CP — Exempt/Commissioner Permission, INA — Inactive, IR — Reserve/Injured, IR/DFR — Reserve Injured; Designated for Return, COVID — Reserve/COVID-19, NF/IL — Non-Football Illness List, PS — Practice Squad, PS/INJ — Practice Squad; Injured List, PUP — Reserve/Physically Unable to Perform, SUB — Substitute, SUS — Reserve/Suspended, 2RB — Started as Second Running Back, 2TE — Started as Second Tight End, 3TE — Started as Third Tight End, CB — Started as Additional Cornerback, 3S — Started as Third Safety, 3WR — Started as Third Wide Receiver.

REGULAR SEASON SINGLE-GAME HIGHS

INDIVIDUAL

Passing

Longest Scoring Pass — 71, J.Herbert to M.Williams, Oct. 10 vs. Cle. Longest Non-Scoring Pass — 37, J.Herbert to K.Allen Oct. 10 vs. Cle.

Most Passing Attempts — 47, J.Herbert, Sept. 12 at Was.

Most Completions — 31, twice; Last: J.Herbert, Sept. 19 vs. Dal.

Most Passing Yards — 398, J.Herbert, Oct. 10 vs. Cle.

Most Passing Touchdowns — 4, last: J.Herbert, Oct. 10 vs. Cle.

Highest Completion Percentage (min. 20 att.) — 75.6, J.Herbert, Sept. 19 vs. Dal.

Highest Passer Rating (min. 20 att.) — 125.0, J.Herbert, Sept. 26 at K.C.

Rushino

Longest Scoring Run — 11, A.Ekeler, Oct. 4 vs. L.V.
Longest Non-Scoring Run — 20, last: A.Ekeler, Oct. 4 vs. L.V.
Most Rushing Attempts — 17, A.Ekeler, Oct. 10 vs. Cle.
Most Rushing Yards — 117, A.Ekeler, Oct. 4 vs. L.V.
Most Rushing Touchdowns — 2, A.Ekeler, Oct. 10 vs. Cle.

Receiving

Most Receptions — 9, twice; last: A.Ekeler, Sept. 19 vs. Dal.

Most Receiving Yards — 165, M.Williams, Oct. 10 vs. Cle.

Most Receiving Touchdowns — 2, last: M.Williams, Oct. 10 vs. Cle.

Total Offense

Most Total Yards from Scrimmage — 165, M.Williams, Oct. 10 vs. Cle. Most Touchdowns — 3, A.Ekeler, Oct. 10 vs. Cle.

Special Teams

Longest Punt — 69, T.Long, Oct. 17 at Bal. Longest Field Goal — 46, T.Vizcaino, Sept. 19 vs. Dal. Most Attempted Field Goals — 4, T.Vizcaino, Sept. 19 vs. Dal. Most Made Field Goals — 3, T.Vizcaino, Sept. 19 vs. Dal.

Returns

Longest Kickoff Return — 24, L.Rountree III, Oct. 4 vs. L.V. Longest Punt Return — 12, K.Hill Jr., Oct. 10 vs. Cle. Longest Interception Return — 26, A.Samuel Jr., Sept. 19 vs. Dal. Longest Fumble Return — 20, M.Davis, Sept. 26 at K.C.

Defense

Most Interceptions — 1, last: D.James Jr., Oct. 4 vs. L.V.
Most Tackles — 17, D.James Jr., Oct. 10 vs. Cle.
Most Solo Tackles — 9, D.James Jr., Oct. 10 vs. Cle
Most Sacks — 1.0, last: Bosa/Joseph/Nwosu, Oct. 17 at Bal.
Most Passes Defensed — 3, A.Samuel Jr., Sept. 19 vs. Dal.

TEAM

Most, Offense

First Downs — 27, last: Oct. 10 vs. Cleveland Rushing Attempts — 34, Oct. 4 vs. Las Vegas Rushing Yards — 168, Oct. 4 vs. Las Vegas Rushing Touchdowns — 3, Oct. 10 vs. Cleveland Passing Attempts — 47, Sept. 12 at Washington Completions — 31, last: Sept. 19 vs. Dallas Net Passing Yards — 381, Oct. 10 vs. Cleveland Touchdowns Thrown — 4, last: Oct. 10 vs. Cleveland Offensive Plays — 78, Sept. 12 at Washington Total Offense — 493, Oct. 10 vs. Cleveland Time of Possession — 36:03, Sept. 12 at Washington

Most, Turnovers

Turnovers — 2, last: Sept. 19 vs. Dallas **Interceptions Thrown** — 2, Sept. 19 vs. Dallas **Fumbles** — 2, Sept. 12 at Washington **Fumbles Lost** — 1, Sept. 12 at Washington

Longest Scoring Drives

Plays — 18, Sept. 12 at Washington Yards — 75, last: Sept. 26 at Kansas City Time — 7:52, Sept. 12 at Washington

Shortest Scoring Drives

Plays — 2, Oct. 17 at Baltimore Yards — 3, Sept. 12 at Washington Time — 0:16, Oct. 17 at Baltimore

Fewest, Defense

First Downs Allowed — 13, Oct. 4 vs. Las Vegas
Rushing Attempts Allowed — 18, Oct. 4 vs. Las Vegas
Rushing Yards Allowed — 48, Oct. 4 vs. Las Vegas
Passing Attempts Allowed — 21, Sept. 12 at Washington
Completions Allowed — 14, Sept. 12 at Washington
Net Passing Yards Allowed — 133, Sept. 12 at Washington
Total Plays Allowed — 49, Sept. 12 at Washington
Total Yards Allowed — 213, Oct. 4 vs. Las Vegas

Most, Defense

Takeaways — 4, Sept. 26 at Kansas City
Interceptions — 2, Sept. 26 at Kansas City
Fumbles Forced — 3, Sept. 12 at Washington
Fumbles Recovered — 2, Sept. 26 at Kansas City
Passes Defensed — 4, last: Oct. 4 vs. Las Vegas
Sacks — 4.0, Oct. 4 vs. Las Vegas

GAME-BY-GAME PASSES DEFENSED

Sept. 12 Sept. 19	at	•	Derwin James Jr. (1). Asante Samuel Jr. (3), Nasir Adderley (1).
Sept. 26	at	Kansas City:	Tevaughn Campbell (2), Alohi Gilman (1), Asante Samuel Jr. (1).
Oct. 4		Las Vegas:	Nasir Adderley (1), Kyler Fackrell (1), Derwin James Jr. (1) Asante Samuel Jr. (1).
Oct. 10		Cleveland:	None.
Oct. 17	at	Baltimore:	Kyzir White (2).
Oct. 31		New England:	
Nov. 7	at	Philadelphia:	
Nov. 14		Minnesota:	
Nov. 21		Pittsburgh:	
Nov. 28	at	Denver:	
Dec. 5	at	Cincinnati:	
Dec. 12		N.Y. Giants:	
Dec. 16		Kansas City:	
Dec. 26	at	Houston:	
Jan. 2		Denver:	
Jan. 9	at	Las Vegas	

SEASON TOTALS	(15)
Name	No.
Asante Samuel Jr.	5
Nasir Adderley	2
Tevaughn Campbell	2
Derwin James Jr.	2
Kyzir White	2
Kyler Fackrell	1
Alohi Gilman	1

GAME-BY-GAME SACKS

Sept. 19 Dallas: Kyler Fackrell (1.0), Derwin James Jr. (0.5), Jerry Tillery (0.5). Sept. 26 at Kansas City: Kyzir White (1.0), Joey Bosa (0.5), Drue Tranquill (0.5).	rry Tillery (1.0).
Sept. 20 at Ransas City. Ryzii Wilite (1.0), 30ey bosa (0.3), brue franquiii (0.3).	rry Tillery (1.0).
Oct. 4 Las Vegas: Joey Bosa (1.0), Christian Covington (1.0), Kyler Fackrell (1.0), Jer	iry rillery (1.0).
Oct. 10 Cleveland: Derwin James Jr. (1.0).	
Oct. 17 at Baltimore: Joey Bosa (1.0), Linval Joseph (1.0), Uchenna Nwosu (1.0).	
Oct. 31 New England:	
Nov. 7 at Philadelphia:	
Nov. 14 Minnesota:	
Nov. 21 Pittsburgh:	
Nov. 28 at Denver:	
Dec. 5 at Cincinnati:	
Dec. 12 N.Y. Giants:	
Dec. 16 Kansas City:	
Dec. 26 at Houston:	
Jan. 2 Denver:	
Jan. 9 at Las Vegas	

SEASON TOTALS	(13.0)
Name	No.
Joey Bosa	3.5
Kyler Fackrell	2.0
Derwin James Jr.	1.5
Jerry Tillery	1.5
Christian Covington	1.0
Uchenna Nwosu	1.0
Linval Joseph	1.0
Kyzir White	1.0
Drue Tranquill	0.5

24 S N	ASIR ADDERLEY		20 CB TEVAUGHN CAMPBELL						
DEFENSIVE			DEFENSIVE						
	No. Opp.	Date	Category No.	Opp.	Date				
Total Tackles		Sept. 26, 2021	Total Tackles 4*	at K.C.	Sept. 26, 2021				
Solo Tackles		Sept. 19, 2021	Solo Tackles3*	at K.C.	Sept. 26, 2021				
INTs		Oct. 12, 2020	INTs1	vs. NYJ	Nov. 22, 2020				
Passes Defensed	1* vs. Dal.	Sept. 19, 2021	Passes Defensed 2*	at K.C.	Sept. 26, 2021				
Fumbles Recovered	1 at Buf.	Nov. 29, 2020	Forced Fumbles2	at K.C.	Sept. 26, 2021				
KICKOFF RETURN			87 TE JARE	D COOK					
	No. Opp.	Date	DECENTING.						
Returns		Dec. 6, 2020	RECEIVING	0	Data				
Return Yards		Dec. 13, 2020	Category No.	Opp.	Date				
Longest Return	76 vs. Atl.	Dec. 13, 2020	Receptions9* Receiving Yards180	vs. LAR vs. LAR	Sept. 10, 2018 Sept. 10, 2018				
13 I WR	KEENAN ALLEN		Receiving TDs2*	at Ten.	Dec. 22, 2019				
	RECHAIL MEEEL		Receiving Long80t	at Cle.	Oct. 2, 2011				
RECEIVING Category	No. Opp.	Date	RUSHING						
Category Receptions		Nov. 22, 2020		Opp.	Date				
Receiving Yards		Sept. 22, 2019	Category No. Rushing Attempts	vs. Dal.	Sept. 21, 2014				
Receiving TDs		Sept. 22, 2019	Rushing Yards0	vs. Dal. vs. Dal.	Sept. 21, 2014 Sept. 21, 2014				
Receiving Long		Nov. 4, 2018	Rushing Long0	vs. Dal.	Sept. 21, 2014				
neconing Long Trees.				V3. Dai.	30pt. 21, 2014				
RUSHING			SCRIMMAGE						
	No. Opp.	Date	Category No.	Орр.	Date				
Rushing Attempts		Oct. 14, 2018	Touches	vs. LAR	Sept. 10, 2018				
Rushing Yards		Oct. 14, 2018	Scrimmage Yards180	vs. LAR	Sept. 10, 2018				
Rushing Long	28 at Sea.	Nov. 4, 2018	Scrimmage TDs2*	at Ten.	Dec. 22, 2019				
SCRIMMAGE			95 DL CHRISTIAN	COVINGTO	N				
	No. Opp.	Date	DEFENSIVE						
Touches		Nov. 22, 2020		Onn	Date				
Scrimmage Yards		Sept. 22, 2019	Category No. Total Tackles6	Opp. vs. Bal.	Jan. 3, 2021				
Scrimmage TDs	2* vs. Hou.	Sept. 22, 2019	Solo Tackles4*	at Was.	Sept. 12, 2021				
00 TE 0T	EPHEN ANDERSO	V	Tackles for Loss	vs. Buf.	Nov. 28, 2019				
02 15 311	CLUEN WINDERSO	N .	Sacks	at Ten.	Nov. 26, 2018				
RECEIVING			Passes Defensed 1*	vs. Mia.	Sept. 22, 2019				
	No. Opp.	Date	Forced Fumbles1	at N.E.	Sept. 24, 2017				
Receptions		Dec. 3, 2017	A LOD DUADE	DANIEL					
Receiving Yards		Dec. 3, 2017	4 UB CHASE	DANIEL					
Receiving TDs		Dec. 3, 2017	PASSING						
Receiving Long	45 vs. K.C.	Oct. 8, 2017		Omm	Date				
			Category No. Completions27	Opp. at Det.	Nov 22 2019				
97 01	B JOEY BOSA		Attempts39	at NYG	Nov. 22, 2018 Dec. 2, 2018				
			Comp. Pct.**73.3	vs. Min.	Nov. 29, 2019				
DEFENSIVE			Yards	at NYG	Dec. 2, 2018				
	No. Opp.	<u>Date</u>	TDs2	at Det.	Nov. 22, 2018				
Total Tackles		Nov. 29, 2020	Longest Comp	at S.D.	Dec. 29, 2013				
Solo Tackles		Nov. 29, 2020	Passer Rating**106.8	at Det.	Nov. 22, 2018				
Tackles for Loss		Nov. 29, 2020			**Min. 20 Att.				
Sacks		Nov. 29, 2020	RUSHING		= • 7				
Passes Defensed		Nov. 29, 2020	Category No.	Opp.	Date				
Forced Fumbles		Sept. 12, 2021	Rushing Attempts	at S.D.	Dec. 29, 2013				
Fumbles Recovered	1 at Buf.	Nov. 29, 2020	Rushing Yards59	at S.D.	Dec. 29, 2013				
			Rushing Long	at S.D.	Dec. 29, 2013				
			,						

43 0	B MICHA	EL DAVIS		15 WR JALEI	N GUYTO
DEFENSIVE				RECEIVING	
Category	No.	Opp.	Date	Category No.	Орр.
Total Tackles		vs. Den.	Dec. 27, 2020	Receptions	at L.V
Solo Tackles		at Chi.	Oct. 27, 2019	Receiving Yards	at L.V
INTs		vs. Atl.	Dec. 13, 2020	Receiving TDs	vs. Ja
Passes Defensed		at K.C.	Jan. 3, 2021	Receiving Long72t	at T.E
Fumbles Recovered		at K.C.	Sept. 26, 2021		
30 l R	R AIICTI	N EKELER		25 CB CHRIS H	IARRIS .
•	וויטטא עו	N LNLLLN		DEFENSIVE	
RUSHING		_		Category No.	Opp
Category		Opp.	<u>Date</u>	Total Tackles11	vs. Ja
Rushing Attempts		at Cin.	Sept. 13, 2020	Solo Tackles	vs. Ja
Rushing Yards		vs. L.V.	Oct. 4, 2021	Tackles for Loss 2*	vs. Ci
Rushing TDs		vs. Cle.	Oct. 10, 2021	Sacks	vs. Se
Rushing Long	41	at Den.	Dec. 30, 2018	INTs	at S.I
				INT TD	at Ar
RECEIVING				Passes Defensed 4*	vs. A
<u>Category</u>	No.	Орр.	Date	Forced Fumbles 1*	vs. Te
Receptions	15	vs. Den.	Sept. 6, 2019		
Receiving Yards	118	at Ten.	Oct. 20, 2019	10 OB JUSTIN	HERBE
Receiving TDs		vs. Ind.	Sept. 8, 2019	20 02 0001111	
Receiving Long	84	at Jax.	Dec. 8, 2019	PASSING	
				Category No.	Opp.
SCRIMMAGE				Completions37	vs. N
Category	No.	Opp.	Date	Attempts53	vs. N.
Touches	25	at Buf.	Nov. 29, 2020	Comp. Pct.**	vs. A
Scrimmage Yards		at Jax.	Dec. 8, 2019	Yards398	vs. C
Scrimmage TDs		vs. Cle.	Oct. 10, 2021	TDs4*	vs. C
				Longest Comp72t	at T.E
52 OL	B KYLER	FACKRELL		Passer Rating**	at T.E
DEFENSIVE				RUSHING	
Category	No.	Орр.	Date	Category No.	Орр.
Total Tackles	6	at Sea.	Nov. 15, 2018	Rushing Attempts 5	at T.E
Solo Tackles		at Sea.	Nov. 15, 2018	Rushing Yards66	vs. Ja
Sacks	7 ∩*				
• • • • • • • • • • • • • • • • • • • •	3.0	at Sea.	Nov. 15, 2018	Rushing TDs1*	vs. C
		at Sea. at Dal.	Nov. 15, 2018 Oct. 11, 2020	Rushing TDs1* Rushing Long31	
INTs	1 1	at Dal. at Dal.	Oct. 11, 2020 Oct. 11, 2020	Rushing Long	vs. Ja
INTs	1 1	at Dal.	Oct. 11, 2020	Rushing Long	vs. Ja
INTs	1 1 1 1*	at Dal. at Dal.	Oct. 11, 2020 Oct. 11, 2020		vs. Ja
INTS	1 1 1 1*	at Dal. at Dal. vs. T.B.	Oct. 11, 2020 Oct. 11, 2020 Nov. 2, 2020	Rushing Long	vs. Ja
INTs	1 1 1* 1*	at Dal. at Dal. vs. T.B. vs. Was. at Was.	Oct. 11, 2020 Oct. 11, 2020 Nov. 2, 2020 Oct. 18, 2020	Rushing Long	vs. Ja
INTs	1 1 1 1*	at Dal. at Dal. vs. T.B. vs. Was. at Was.	Oct. 11, 2020 Oct. 11, 2020 Nov. 2, 2020 Oct. 18, 2020	Rushing Long	vs. Ja
INTs	1 1 1* 1*	at Dal. at Dal. vs. T.B. vs. Was. at Was.	Oct. 11, 2020 Oct. 11, 2020 Nov. 2, 2020 Oct. 18, 2020	Rushing Long	vs. Ci vs. Ja Vs. Ja Opp. at Wa at L.V
INTs	1 1 1* 1* 1*	at Dal. at Dal. vs. T.B. vs. Was. at Was.	Oct. 11, 2020 Oct. 11, 2020 Nov. 2, 2020 Oct. 18, 2020 Sept. 12, 2021	Rushing Long	Vs. Ja
INTs	1 1 1* 1* S ALOHI	at Dal. at Dal. vs. T.B. vs. Was. at Was. CILMAN	Oct. 11, 2020 Oct. 11, 2020 Nov. 2, 2020 Oct. 18, 2020 Sept. 12, 2021	Rushing Long	Vs. Ja
INTs	1 1* 1* 1* S ALOHI	at Dal. at Dal. vs. T.B. vs. Was. at Was. GILMAN Opp. at K.C.	Oct. 11, 2020 Oct. 11, 2020 Nov. 2, 2020 Oct. 18, 2020 Sept. 12, 2021	Rushing Long	Vs. Ja
INTs	1 1* 1* 1* 1* 1* 1*	at Dal. at Dal. vs. T.B. vs. Was. at Was. CILMAN Opp. at K.C. at K.C.	Oct. 11, 2020 Oct. 11, 2020 Nov. 2, 2020 Oct. 18, 2020 Sept. 12, 2021 Date Sept. 26, 2021 Sept. 26, 2021	Rushing Long	Opp. at Wa at L.V
INTs	1 1* 1* 1* 1* S ALOHI No. 6	at Dal. at Dal. vs. T.B. vs. Was. at Was. CILMAN Opp. at K.C. at K.C. at K.C.	Oct. 11, 2020 Oct. 11, 2020 Nov. 2, 2020 Oct. 18, 2020 Sept. 12, 2021 Date Sept. 26, 2021 Sept. 26, 2021 Sept. 26, 2021	Rushing Long	Opp. at Wa at L.V Opp.
INTs	1 1* 1* 1* 1* S ALOHI No. 6	at Dal. at Dal. vs. T.B. vs. Was. at Was. CILMAN Opp. at K.C. at K.C.	Oct. 11, 2020 Oct. 11, 2020 Nov. 2, 2020 Oct. 18, 2020 Sept. 12, 2021 Date Sept. 26, 2021 Sept. 26, 2021	Rushing Long	Vs. Ja Opp. at Wa at L.V

Date

Oct. 13, 2013 Oct. 13, 2013 Dec. 28, 2015 Sept. 9, 2019

Oct. 15, 2012 Oct. 18, 2018 Oct. 5, 2014

Oct. 13, 2019

Nov. 22, 2020 Dec. 6, 2020 Dec. 13, 2020 Oct. 10, 2021 Sept. 26, 2021 Oct. 4, 2020 Oct. 4, 2020 **Min. 20 Att.

Date

Oct. 4, 2020 Oct. 25, 2020 Oct. 10, 2021 Oct. 25, 2020

Date

Nov. 1, 2020 Nov. 1, 2020 Nov. 1, 2020

Sept. 12, 2021 Dec. 17, 2020 Dec. 17, 2020

Dec. 17, 2020 Dec. 17, 2020 Oct. 25, 2020 Oct. 4, 2020

22 RB	JUSTIN	JACKSON		27 RB JOSHI	JA KELLEY	
				RUSHING		
RUSHING	Ne	On	Rata.	Category No.	Opp.	Date
Category		Opp.	Date Nav. 1 2020	Rushing Attempts	vs. K.C.	Sept. 20, 2020
Rushing Attempts		at Den.	Nov. 1, 2020		vs. K.C. vs. K.C.	
Rushing Yards		at Den.	Nov. 1, 2020	Rushing Yards64	at Buf.	Sept. 20, 2020
Rushing TDs		at K.C.	Dec. 13, 2018	Rushing TDs		Nov. 29, 2020
Rushing Long	40	at Det.	Sept. 15, 2019	Rushing Long	at Cin.	Sept. 13, 2020
RECEIVING				RECEIVING		
Category	No.	Opp.	Date	Category No.	Opp.	Date
Receptions		vs. Bal.	Dec. 22, 2018	Receptions	vs. L.V.	Nov. 8, 2020
Receiving Yards		vs. Bal.	Dec. 22, 2018	Receiving Yards	vs. K.C.	Sept. 20, 2020
Receiving Long		at Den.	Nov. 1, 2020	Receiving Long35	vs. K.C.	Sept. 20, 2020
SCRIMMAGE				SCRIMMAGE		
Category	No.	Opp.	Date	Category No.	Opp.	Date
Touches		at Den.	Nov. 1, 2020	Touches25	vs. K.C.	Sept. 20, 2020
Scrimmage Yards		at Den.	Nov. 1, 2020	Scrimmage Yards113	vs. K.C.	Sept. 20, 2020
Scrimmage TDs		at K.C.	Dec. 13, 2018		VOI 14101	00pti
Schillinge 1Ds	!	at N.C.	Dec. 13, 2016	KICK RETURN		
22 6 11	DIA/IN	IAMES JR.			Opp.	Date
וע ט ן טט	-IV AA III 🧸	MINITO SIK.		Returns	at L.V.	Dec. 17, 2020
DEFENSIVE				Return Yards39	at L.V. at L.V.	
	No.	Onn	Date	1		Dec. 17, 2020
Category		Opp.	Date 2001	Longest Return21	at L.V.	Dec. 17, 2020
Total Tackles		vs. Cle. vs. Cle.	Oct. 10, 2021	1 LD TV 1	ONO	
Solo Tackles		at Buf.	Oct. 10, 2021	1 7 1	LONG	
			Sept. 16, 2018			
Sacks		vs. Cle.	Oct. 10, 2021	PUNTING		
INTs		vs. L.V.	Oct. 4, 2021	Category No. Longest Punt 69*	Орр.	<u>Date</u>
Passes Defensed		at Pit.	Dec. 2, 2018		at Bal.	Oct. 17, 2021
Forced Fumbles	.1	at Bal.	Oct. 17, 2021	Most Punts7	at N.O.	Oct. 12, 2020
02 N	IIIQTI	N JONES		Best Net Avg51.5	at Jax.	Dec. 8, 2019
	LJUJIII	N JUNEO		Most In20 3*	vs. L.V.	Oct. 4, 2021
DEFENSIVE				36 DB TREY I	MARSHALL	
Category		Орр.	Date	GO DD TKET I	MARQUALL	
Total Tackles	8	vs. Pit.	Oct. 13, 2019	DEFENSIVE		
Solo Tackles	3*	vs. Den.	Dec. 27, 2020	Category No.	Opp.	Date
Tackles for Loss		at Den.	Nov. 1, 2020	Total Tackles9	vs. Det.	Dec. 22, 2019
Sacks	0.5	at Oak.	Nov. 11, 2018	Solo Tackles 6	vs. Det. vs. Oak.	Dec. 29, 2019
QB Pressures		vs. Den.	Oct. 6, 2019	Passes Defensed1	vs. Oak. vs. Oak.	Dec. 29, 2019 Dec. 29, 2019
				Forced Fumbles	vs. Oak. vs. Oak.	Dec. 29, 2019 Dec. 29, 2019
98 I NI	LINVAL	. JOSEPH		Fumbles Recovered1	vs. Oak. vs. Oak.	Dec. 29, 2019 Dec. 29, 2019
		. Journal				Dec. 23, 2013
DEFENSIVE	Ne	Onn	Data	91 DL FORRES	T MERRILL	
Category Total Tackles	No. 13	Opp. vs. Ind.	Date Dec. 18, 2016	DEFENSIVE		
Solo Tackles		vs. G.B.	Nov. 22, 2015		Onn	Data
Tackles for Loss		vs. St.L	Nov. 8, 2015		Opp.	<u>Date</u>
Sacks		at Dal.	Oct. 28, 2012	Total Tackles	vs. Cle.	Oct. 10, 2021
QB Pressures		at Dal. at Dak.	Sept. 8, 2013	Solo Tackles1*	vs. Cle.	Oct. 10, 2021
&₽ E16990169	5	at Dak.	3 c pt. 0, 2013	I		

9 LB KENNETH I	MURRAY JR		89 TE DONALD	PARHAM JR	•
DEFENSIVE			RECEIVING		
Category No.	Opp.	Date	Category No.	Opp.	Date
Total Tackles14	vs. N.E.	Dec. 6, 2020	Receptions2*	vs. Cle.	Oct. 10, 2021
Solo Tackles	vs. N.E.	Dec. 6, 2020	Receiving Yards 47	vs. Den.	Dec. 27, 2020
Tackles for Loss 2	vs. N.E.	Dec. 6, 2020	Receiving TDs 1*	vs. Cle.	Oct. 10, 2021
Passes Defensed1*	vs. Jax.	Oct. 25, 2020	Receiving Long26	vs. Den.	Dec. 27, 2020
40 FB GABE	NABERS		35 RB LARRY R	OUNTREE II	
RUSHING			RUSHING		
Category No.	Opp.	Date	Category No.	Opp.	Date
Rushing Attempts 1	at T.B.	Oct. 4, 2020	Category No. Rushing Attempts11	vs. L.V.	Oct. 4, 2021
Rushing Yards4	at T.B.	Oct. 4, 2020	Rushing Yards 31	vs. L.V.	Oct. 4, 2021
Rushing Long 4	at T.B.	Oct. 4, 2020	Rushing Long13	at Was.	Sept. 12, 2021
RECEIVING			SCRIMMAGE		
Category No.	Opp.	Date	Category No.	Opp.	Date
Receptions2	at K.C.	Sept. 26, 2021	Touches11	vs. L.V.	Oct. 4, 2021
Receiving Yards11	at K.C.	Sept. 26, 2021	Scrimmage Yards 31	vs. L.V.	Oct. 4, 2021
Receiving TDs1*	vs. L.V.	Nov. 8, 2020			•
Receiving Long 8	at K.C.	Sept. 26, 2021	KICK RETURN		
			Category No.	Opp.	Date
SCRIMMAGE			Returns 2*	vs. Cle.	Oct. 10, 2021
Category No.	Opp.	Date	Return Yards45	vs. Cle.	Oct. 10, 2021
Touches2*	at K.C.	Sept. 26, 2021	Longest Return 24	vs. L.V.	Oct. 4, 2021
Scrimmage Yards11	at K.C.	Sept. 26, 2021		OAMUEL ID	
31 LB NICK	NIEMANN		26 CB ASANTE	SAMUEL JK	•
DEFENSIVE			DEFENSIVE Category No.	Opp.	Date
Category No.	Opp.	Date	Total Tackles 4*	at Bal.	Oct. 17, 2021
Total Tackles 4	at Bal.	Oct. 17, 2021	Solo Tackles3*	at Bal.	Oct. 17, 2021
Solo Tackles2	at Bal.	Oct. 17, 2021	Tackles for Loss1	at Was.	Sept. 12, 2021
Join Idenies I I I I I I I I I I I I I I I I I I I	at Ban	OCCI 17, 2021	INTs	at K.C.	Sept. 26, 2021
42 OLB UCHEN	NA NWOSU		Passes Defensed 3	vs. Dal.	Sept. 19, 2021
DEFENSIVE			23 CB RYA	HTIM2	
Category No.	Opp.	Date	20 00 KIA	N OMITTI	
Total Tackles6	vs. Den.	Oct. 6, 2019	DEFENSIVE		
Solo Tackles 5	at Ten.	Oct. 20, 2019	Category No.	Opp.	Date
Tackles for Loss 2	at Ten.	Oct. 20, 2019	Total Tackles9	at N.O.	Nov. 5, 2017
Sacks	vs. Jax.	Oct. 25, 2020	Solo Tackles 8	at Atl.	Nov. 16, 2017
Passes Defensed 2	at T.B.	Oct. 4, 2020	Tackles for Loss 1	at Car.	Nov. 4, 2018
INTs2	at Bal.	Oct. 17, 2021	Special Teams Tackles 3	vs. Cle.	Oct. 10, 2021
		Oct. 17, 2021	Special Teams Tackles 3 INTs	vs. Cle. vs. S.F.	Oct. 10, 2021 Nov. 25, 2018
	at Bal. A PALMER	Oct. 17, 2021			Oct. 10, 2021 Nov. 25, 2018 Sept. 16, 2018
5 WR JOSHU	A PALMER		INTs1 Passes Defensed2*	vs. S.F. vs. Phi.	Nov. 25, 2018
5 WR JOSHU RECEIVING Category No.	A PALMER Opp.	Date	INTs	vs. S.F. vs. Phi.	Nov. 25, 2018
5 WR JOSHU RECEIVING Category No. Receptions2	Opp. vs. Dal.	Date Sept. 19, 2021	INTs	vs. S.F. vs. Phi.	Nov. 25, 2018 Sept. 16, 2018
RECEIVING Category No. Receptions	Opp. vs. Dal. vs. Dal.	Date Sept. 19, 2021 Sept. 19, 2021	PASSING Category No.	vs. S.F. vs. Phi.	Nov. 25, 2018 Sept. 16, 2018
Teceptions	Opp. vs. Dal.	Date Sept. 19, 2021	INTs	vs. S.F. vs. Phi. W STICK Opp. vs. Jax.	Nov. 25, 2018 Sept. 16, 2018 Date Oct. 25, 2020
RECEIVING Category No. Receptions	Opp. vs. Dal. vs. Dal.	Date Sept. 19, 2021 Sept. 19, 2021	INTs	vs. S.F. vs. Phi. W STICK Opp. vs. Jax. vs. Jax.	Nov. 25, 2018 Sept. 16, 2018 Date Oct. 25, 2020 Oct. 25, 2020
RECEIVING Category No. Receptions	Opp. vs. Dal. vs. Dal.	Date Sept. 19, 2021 Sept. 19, 2021	INTs	vs. S.F. vs. Phi. W STICK Opp. vs. Jax.	Nov. 25, 2018 Sept. 16, 2018 Date Oct. 25, 2020

99 | DL JERRY TILLERY

DEFENSIVE			
<u>Category</u> I	No.	Opp.	Date
Total Tackles	7	vs. Dal.	Sept. 19, 2021
Solo Tackles	4	vs. Dal.	Sept. 19, 2021
Tackles for Loss1	*	vs. L.V.	Oct. 4, 2021
Sacks	.0 *	vs. L.V.	Oct. 4, 2021
Passes Defensed	*	vs. NYJ	Nov. 22, 2020
Forced Fumbles	*	vs. N.E.	Dec. 6, 2020
Fumble Recoveries		vs. L.V.	Nov. 8, 2020

49 | LB DRUE TRANQUILL

DEFENSIVE

Category	No.	Opp.	<u>Date</u>
Total Tackles	.14	at Oak.	Nov. 7, 2019
Solo Tackles	.7	at Jax.	Dec. 8, 2019
Tackles for Loss	.3	at Den.	Dec. 1, 2019
Sacks	0.5	at K.C.	Sept. 26, 2021
Passes Defensed	.1	at Chi.	Oct. 27, 2019

16 | K TRISTAN VIZCAINO

KICKING			
Category	No.	Opp.	Date
Most FG Made	3*	vs. Dal	Sept. 19, 2021
Longest FG Made	47	vs. Sea.	Jan. 3, 2021
Most XP Made	4	vs. L.V.	Oct. 4, 2021
Points Scored	11	vs. Sea.	Jan. 3, 2021

44 | LB KYZIR WHITE

DEFENSIVE

Category	No.	Opp.	Date
Total Tackles		at N.O.	Oct. 12, 2020
Solo Tackles	10	at N.O.	Oct. 12, 2020
Tackles for Loss	1*	vs. L.V.	Oct. 4, 2021
Sacks	1.0	at K.C.	Sept. 16, 2021
INTs	2	at Bal.	Oct. 17, 2021
Passes Defensed	2*	at Bal.	Oct. 17, 2021
Forced Fumbles	2*	at Was.	Sept. 12, 2021

81 | WR MIKE WILLIAMS

RECEIVING

Category	No.	Opp.	Date
Receptions	8*	vs. Cle.	Oct. 10, 2021
Receiving Yards		vs. Cle.	Oct. 10, 2021
Receiving TDs		vs. Cle	Oct. 10, 2021
Receiving Long	64t	at N.O.	Oct. 12, 2020

RUSHING

<u>Category</u> No	<u>. Opp.</u>	Date
Rushing Attempts 1*	vs. G.B.	Nov. 3, 2019
Rushing Yards19	at K.C.	Dec. 13, 2018
Rushing TDs	at K.C.	Dec. 13, 2018
Rushing Long 19t	at K.C.	Dec. 13, 2018


SCRIMMAGE

Category No.	Opp.	Date
Touches8*	vs. Cle.	Oct. 10, 2021
Scrimmage Yards165	vs. Cle.	Sept. 26, 2021
Scrimmage TDs 3	at K.C.	Dec. 13, 2018

DEFENSIVE

Category	No.	Opp.	Date
INT	1	vs. Den.	Dec. 27, 2020

CAPSULES




ODAY ABOUSHI + 76

GUARD | VIRGINIA 6-5 | 315 lbs | BROOKLYN, N.Y. UFA (DET) — 2021 EXPERIENCE: 9TH NFL SEASON 1ST YEAR WITH CHARGERS

2021: Placed on Reserve/Injured following Week 5 (knee)...Started all five game appearances at RG, seeing action on 100 percent of the offensive snaps prior to sustaining an injury against Cleveland in Week 5...at Washington (Sept. 12): Started the season opener at RG...Saw action on all 81 of the Chargers' offensive snaps, helping keep QB Justin Herbert clean as the second-year signal caller logged his ninth-career 300-yard passing performance, helping the Bolts secure a Week 1 victory...vs. Dallas (Sept. 19): In his first home start as a member of the Bolts, started at RG and helped protect Justin Herbert totaled 338 yards passing to secure his 10th career 300-yard performance, tying the NFL record for most outings of the like through a player's first two seasons...at Kansas City (Sept. 26): Started at RG, helping secure the Bolts' second road win, and first AFC West Division victory, of the 2021 slate...Kept Justin Herbert clean as the signal-caller orchaestrated his second come-from-behind fourth-quarter victory behind a four-TD effort...vs. Las Vegas (Oct. 4): Started at RG and did not miss an offensive snap, keeping Justin Herbert clean as the signal-caller registered three first-half passing touchdowns, as his seven passing scores on Monday Night Football are tied for the second-most by any player through their first two starts on MNF in league history...vs. Cleveland (Oct. 10): Started his fifth game at RT, seeing action on five snaps before departing the game after the start of the offense's second possession...Provided early protection for QB Justin Herbert to throw for an eventual-careerbest 398 yards and four passing scores, along with a rushing touchdown.

	ODAY ABOUSHI NFL GAMES	
Year	Team GP	GS
2014	New York Jets	10
2015	Houston7	5
2016	Houston4	3
2017	Seattle	8
2018	Arizona	6
2019	Detroit	2
2020	Detroit	8 5
2021	Los Angeles Chargers5	5
NFL To		47
POSTS Year	SEASON Team GP	GS
2016	Houston2	0
NFL To	tals	0



NASIR ADDERLEY * 24

SAFETY | DELAWARE 6-0 | 206 lbs | PHILADELPHIA, PA. DRAFT 2 — 2019 EXPERIENCE: 3RD NFL SEASON 3RD YEAR WITH CHARGERS

2021: Ranks third on the team with 35 tackles (28 solo) through the first six weeks, adding two passes defensed...Started each of the first five games at S, serving as a consistent force in the Chargers secondary...at Washington (Sept. 12): Registered three solo tackles in the Week 1 victory, seeing action on 40 snaps defensively... Helped anchor a defensive unit that held Washington to just 133 yards passing ...In the return game, added two kickoff returns for 35 yards (17.5 avg.)...vs. Dallas (Sept. 19): Amassed a career-high nine tackles (eight solo) and one pass defensed...Jarred loose a pass and recorded a solo stop on Dallas' first offensive drive of the fourth quarter, leading to the Cowboys settling for a field goal down the stretch...at Kansas City (Sept. 26): Matched a career-high with nine total tackles (eight solo) as the defensive unit held Chiefs QB Patrick Mahomes to 5.9 yards per attempt, the third-lowest output of his career, as the unit forced four Chiefs turnovers, the most takeaways by the Bolts in a single game since 2018 (Week 17)...vs. Las Vegas (Oct. 4): Secured five tackles (two solo) in the winning effort...Backended a defensive unit that held the Raiders to zero net yards offensively through the first quarter and just one first down in the first half, which tied as the second-fewest first downs allowed by a Chargers defense in the first half of a single game since 2006...vs. Cleveland (Oct. 10): In the winning effort, secured eight tackles (seven solo), including one tackle for loss on a RB Nick Chubb run off left tackle in the first quarter...Logged one kickoff return for 13 yards...at Baltimore (Oct. 17): Inactive (hip).

	20	21, L	OS	AN	GEL	ES	СН	AR	GE	R	5			
	_	Games	l		ackles				Inter					nbles
Date Opp.	Res. W L W W W L	P/S 1/1 1/1 1/1 1/1 1/1 0/0	3 9 10 5 8	8 8 2 7	s Sk 0 0.0 1 0.0 2 0.0 3 0.0 1 1.0 nactive	0 0 0 0 4	7FL 0 0 0 0 1	0 0 0 0 0	90 00 00 00 00	<u>-</u> - - - -	TD 0 0 0 0 0	0 1 0 1 0	9 FF 0 0 0 0 0 0 0 0 0 0 0 0 0 0 0 0 0 0	0
'21 TOTALS	4-1	5/5	35	28	7 1.0	4	1	0	0	-	0	2	0	0
RETURN STATIS	TICS													
				101-1										
Date Opp.	Res.	Games Played	No.	Yds	f Retur Avg.	Lg '	TD	Att	Punt Yds				'D	Ret. Yds
Date Opp.	Res. W L W W W L			Yds 35 0 0 0 13		19 - - -	TD 0 0 0 0 0 0 0 0 0 0 0 0 0 0 0 0 0 0 0	Att 0 0 0 0 0 0 0 0 0 0 0 0 0 0 0 0 0 0			g. I - - -	<u>Lg</u> T - - - -	0 0 0 0 0 0 0 0 0 0 0 0 0 0 0 0 0 0 0 0	

				IASIR	ADDI	ERLEY	NFL	STATI	STIC	\$							
			-1	ackles	_					– Inter	ceptio	ons –		- F	umbl	es —	
Year	Team GP	GS	Total	Solo	Asst	Sacks	Yds	TFL	No.	Yds	Lg	TD	PD	FF	FR	Yds	ST Tackles
2019	Los Angeles Chargers4	0	0	0	0	0.0	0	0	0	0		0	0	0	0	0	0
2020	Los Angeles Chargers15	14	69	58	11	0.0	0	0	1	39	39	0	3	0	1	0	0
2021	Los Angeles Chargers5	35	28	14	7	1.0	4	1	0	0	_	0	2	0	0	0	0
NFL To	tals24	27	94	72	19	1.0	4	1	1	39	39	0	5	0	1	0	0
				– к	ickoff	Returns	s –			_	Punt I	Retur	ns —			– All	-Purpose -
Year	Team		No.	Yo	ls /	Avg.	Lg	TD	No.	FC	Yds	Ave	g. L	g '	TD		Yards
2020	Los Angeles Chargers			31	18 2	28.0	76	0	0	0	0			_	0		318
2021	Los Angeles Chargers		1		8	16.0	19	0	0	0	0			_	0		48
NFL To				36	6	26.1	76	0	0	0	0		_	_	0		366



KEENAN ALLEN ≠ 13

WIDE RECEIVER | CALIFORNIA 6-2 | 211 lbs | GREENSBORO, N.C. DRAFT 3 — 2013 EXPERIENCE: 9TH NFL SEASON 9TH YEAR WITH CHARGERS

2021: Started six games at WR, hauling in 39 catches for 419 yards (10.7 avg) and a TD...Posted a pair of games with 100plus receiving yards, including one in the season-opening win at Washington...The two 100-yard games gave him 29 for his career, tied for the fourth-most since entering the professional ranks in 2013...Reached 650 career receptions in Week 4, his 104th career game, tying as the fastest player ever to eclipse that mark...Climbed to No. 4 on the team's all-time receiving yards list, passing WR Gary Garrison (7,533)...Caught a 11 passes on third down, moving the chains on nine of those receptions... at Washington (Sept. 12): Hauled in 100 receiving yards on nine receptions (11.1 avg.)...The performance was the 28th of his career and his fourth in a season opener, tying for the second most in season openers since he entered the NFL in 2013...Set up a touchdown on the opening drive by motioning into the backfield to the right of QB Justin Herbert before running an angle-route to beat the coverage of CB Kendall Fuller and haul in a sevenyard pass, moving the chains on third-and-five...Later in the first quarter, caught a bubble-screen to the left of Herbert and spun out of a tackle attempt by Fuller to turn the play into an 11-yard gain...Found a soft spot in the coverage in the fourth guarter on third-and-16 to move the chains and keep the game-sealing drive alive...vs. Dallas (Sept. 19): Posted four receptions for 108 yards (27.0 avg.), good for his second 100-yard game of the season and No. 29 for his career...The 27-yard receiving average was the second-best single-game average of his career...Ran a flag-route on the opening drive to get behind the defense for a 22-yard gain along the sideline...Hauled in a 42-yard pass on third-and-15 in the third quarter by getting behind CB Trevon Diggs and adjusting his body to the pass along the right sideline...at Kansas City (Sept. 26): Registered 50 receiving yards and his first TD grab of the season on eight catches (6.3 avg.)...In the second quarter, elevated over CB L'Jarius Sneed to high-point a six-yard pass to help set up the team's second score of the day...Kept a scoring drive alive on the first play of the fourth quarter, converting a fourth-and-four by beating CB Mike Hughes on an angle-route from the left slot for a nine-yard gain...Kept the game-winning drive alive in the fourth quarter by beating CB DeAndre Baker on a slant-route to

		20	21, L	OS	AN	GEL	ES	CI	HAF	RGE	RS			
Date	Opp.	Res.	Games P/S	No.	Yds	eiving Avg.	Lg	TD	Att	Ru Yds	shing Avg.	Lg	TD	Scrim Yds
09/12 at 09/19	Was	W	1/1	9	100	11.1	17	0	0	0	-	-	0	100
	Dal KC	L W	1/1 1/1	4	108 50	27.0 6.3	42 43	0	0	0		_	0	108 50
10/04	LV	W	1/1	8 7	36	5.1	9	ó	ŏ	Ö	_	_	ő	36
10/10	Cle	W	1/1	6	75	12.5	37	ŏ	ŏ	Ö	_	_	ő	75
10/17 at	Bal	Ĺ	1/1	6 5	50	10.1	21	Ō	Ō	Ō	_	_	Ō	50
10/31	NE													
11/07 at														
11/14	Min													
11/21 11/28 at	Pit Den													
	Cin													
12/12	NYG													
12/16	KC													
	Hou													
01/02	Den													
01/07 at		4.0	e le	70	410	10.7	67			_			_	410
'21 TOTAL	.5	4-2	6/6	39	419	10.7	63	- 1	0	0	_		0	419

move the chains on third-and-two...vs. Las Vegas (Oct. 4): Made his seventh career start on Monday Night Football, totaling seven receptions for 36 yards (5.1 avg.)...Eclipsed 650 career receptions in the 104th game of his career, tying WR Antonio Brown and WR Julio Jones for the fastest to do so in NFL history...vs. Cleveland (Oct. 10): Registered 75 receiving yards on six catches (12.5 avg.), including one that went for 37 yards to convert a third-and-five in the fourth quarter to keep a TD drive alive...On the play, ran a corner-route against the coverage of CB Troy Hill, getting both feet down along the right sideline to put the offense in Cleveland territory...at Baltimore (Oct. 17): Hauled in five passes on the day for 50 yards (10.0 avg.).

Vear Team GP GS No. Vis Avg. Lg TD Att Vis Avg. Lg TD Vards Avg.					/FEMAN	ALLEN	MEL	CTATIO	OTICO						
Year Team GP GS No. Yds Avg. Lg TD Att Yds Avg. Lg TD Yards					KEENAN	ALLEN	NLL	PIAIR	911169						
Year Team GP GS No. Yds Avg. Lg TD Att Yds Avg. Lg TD Yards					— R	ceivina	_				— Rus	hina —			— Scrimmage —
Display	Year	Team GP	GS	No.				TD	Att					TD	
2014 San Diego	2013	San Diego	14	71	1.046			8	0	(1.046
2015 San Diego 8 8 67 725 10.8 38 4 0 0 0 0 0 725	2014		14	77	783	10.2	35	4	Ŏ	(Ō	_	_	Ö	
2016 San Diego	2015		8	67	725	10.8	38	4	0	(0	_	_	Ó	725
2018	2016		1	6	63	10.5	15	0	0	(0	_	_	0	63
2019	2017	Los Angeles Chargers16	15	102	1,393	13.7	51	6	2		9	4.5	6	0	1,402
2020 Los Angeles Chargers	2018	Los Angeles Chargers16	14	97	1,196	12.3	54	6	9	7	5	8.3	28	0	1,271
NFL Totals	2019	Los Angeles Chargers16	16	104	1,199	11.5	45	6	3	1	6	5.3	18	0	1,215
NFL Totals	2020	Los Angeles Chargers14	13	100	992	9.9	28	8	1		-1	-1.0	-1	0	
Year Team No. Yds Avg. Lg TD No. FC Vds Avg. Lg TD No. FC Vds Avg. Lg TD Yards 2013 San Diego 0 0 0 0 0 0 0 0 0 0 15 13 125 8.3 28 0 1,171 2014 San Diego 0 0 0 0 0 0 5 1,7 5 0 730 2015 San Diego 0 1,277 0 0 0 0 0 1,277 0 0 0 0	2021	Los Angeles Chargers 6	6	39	419	10.7	42	1		(0	_	_	0	419
Year Team No. Yds Avg. Lg TD No. FC Yds Avg. Lg TD Yards 2013 San Diego .0 0 - - 0 11 11 99 9.0 29 0 882 2015 San Diego .0 0 - - 0 11 11 99 9.0 29 0 882 2015 San Diego .0 0 - - 0 0 0 - - 0 63 2016 San Diego .0 0 - - 0 0 0 0 - - 0 63 2017 Los Angeles Chargers .0 0 - - 0 0 0 - - 0 1,217 2018 Los Angeles Chargers .0 0 - - 0 0 0 0 -	NFL To	tals 106	101	663	7,816	11.8	54	43	15	9	9	6.6	28	0	7,915
Year Team No. Yds Avg. Lg TD No. FC Yds Avg. Lg TD Yards 2013 San Diego .0 0 - - 0 11 11 99 9.0 29 0 882 2015 San Diego .0 0 - - 0 11 11 99 9.0 29 0 882 2015 San Diego .0 0 - - 0 0 0 - - 0 63 2016 San Diego .0 0 - - 0 0 0 0 - - 0 63 2017 Los Angeles Chargers .0 0 - - 0 0 0 - - 0 1,217 2018 Los Angeles Chargers .0 0 - - 0 0 0 0 -					– Kicke	off Retur	ns —			-1	Punt I	?eturns	-		- All-Purpose -
2013 San Diego	Year	Team		No.				TD	No.					TD	
2014 San Diego		San Diego		0	0										1.171
2015 San Diego	2014				Ö	_	_	Ö	11	11	99	9.0	29	Ö	
2017 Los Angeles Chargers 0 0 0 0 0 0 0 0 0	2015				Ó	_	_	0	3	4	5	1.7	5	0	730
2018	2016	San Diego		0	0	_	_	0	0	0	0	_	_	0	63
2018	2017	Los Angeles Chargers		0		_	_	0	0	Ó	0	_	_	0	1,461
2020 Los Angeles Chargers .0 0 - - 0 0 0 0 0 - - 0 991 2021 Los Angeles Chargers .0 0 - - 0 0 0 0 0 - - 0 208 NFL Totals .1 25 25.0 25 0 30 29 229 7.6 29 0 7,932 POSTSEASON	2018	Los Angeles Chargers		1	25	25.0	25	0	1	1	0	0.0	0	0	1,277
2020 Los Angeles Chargers .0 0 0 0 0 0 0 0 0 0 0 0 208 2021 Los Angeles Chargers .0 0 0 0 0 0 0 0 0 0 0 0 0 0 0 0 0 0	2019	Los Angeles Chargers		0	0	_	_	0	0	0	0	_	_	0	1,215
2021 Los Angeles Chargers 0 0 - - 0 7,932 POSTSEASON — Receiving — — Rushing — — Pushing — — Pushing — — Scrimmage — 2013 San Diego 2 2 8 163 20.4 49 2 0 0 — — 0 163 2018 Los Angeles Chargers 1 6 112 18.7 43t 1 0 0 — — 0 112 Postseason Totals 4 3 14 275 19.6 49 3 0 0	2020	Los Angeles Chargers		0	0	_	_	0	0	0	0	_	_	0	991
POSTSEASON	2021	Los Angeles Chargers		0	0	_	_	0	0	0	0	_	_	0	208
Year Team GP GS No. Yds Avg. Lg TD Att Yds Avg. Lg TD Yards 2013 San Diego .2 2 8 163 20.4 49 2 0 0 - - 0 163 2018 Los Angeles Chargers .2 1 6 112 18.7 43t 1 0 0 - - 0 112 Postseason Totals .4 3 14 275 19.6 49 3 0 0 - - 0 275 Postseason Totals - Kickoff Returns - - Kickoff Returns - - Punt Returns - - All-Purpose - Year Year No. FC Yds Avg. Lg TD Yards 2013 San Diego .0 0 - - 0 0 2 0 - - 0 163 2018 Los Angeles Chargers	NFL To	tals		1	25	25.0	25	0	30	29	229	7.6	29	0	7,932
Year Team GP GS No. Yds Avg. Lg TD Att Yds Avg. Lg TD Yards 2013 San Diego .2 2 8 163 20.4 49 2 0 0 - - 0 163 2018 Los Angeles Chargers .2 1 6 112 18.7 43t 1 0 0 - - 0 112 Postseason Totals .4 3 14 275 19.6 49 3 0 0 - - 0 275 Postseason Totals - Kickoff Returns - - Kickoff Returns - - Punt Returns - - All-Purpose - Year Year No. FC Yds Avg. Lg TD Yards 2013 San Diego .0 0 - - 0 0 2 0 - - 0 163 2018 Los Angeles Chargers	POSTS	SEASON			— R	eceivina	_				– Rus	hina —			– Scrimmage –
2013 San Diego .2 2 8 163 20.4 49 2 0 0 - - 0 163 2018 Los Angeles Chargers .2 1 6 112 18.7 43t 1 0 0 - - 0 112 Postseason Totals .4 3 14 275 19.6 49 3 0 0 - - 0 275 Postseason Totals .4 3 14 275 19.6 49 3 0 0 - - 0 275 Postseason Totals .4 3 14 275 19.6 49 3 0 0 - - 0 275 Postseason Totals .8 .8 18.6 19.6 49 3 0 0 - - 0 275 Postseason Totals .8 .8 18.6 49 3 0 0 0 - - All-Purpose - Y	Year	Team GP	GS	No.				TD	Att					TD	
2018 Los Angeles Chargers 2 1 6 112 18.7 43t 1 0 0 - - 0 112 Postseason Totals 4 3 14 275 19.6 49 3 0 0 - - 0 275 Postseason Totals - Kickoff Returns - - Punt Returns - - All-Purpose - Year Team No. FC Yds Avg. Lg TD Yards 2013 San Diego . . 0 0 - - 0 0 2 0 - - 0 163 2018 Los Angeles Chargers . 0 0 - - 0 0 0 - - 0 112	2013	San Diego		8	163		49		0	(163
Postseason Totals 4 3 19.6 49 3 0	2018	Los Angeles Chargers2	1	6	112	18.7	43t	1	0	(0	_	_	0	112
Year Team No. Yds Avg. Lg TD No. FC Yds Avg. Lg TD Yards 2013 San Diego .0 0 - - 0 0 2 0 - - 0 163 2018 Los Angeles Chargers .0 0 - - 0 0 0 - - 0 112	Postse		3	14	275	19.6	49	3	0	(0	-	-	0	275
Year Team No. Yds Avg. Lg TD No. FC Yds Avg. Lg TD Yards 2013 San Diego .0 0 - - 0 0 2 0 - - 0 163 2018 Los Angeles Chargers .0 0 - - 0 0 0 - - 0 112	POSTS	SEASON			– Kicke	off Retur	ns —			-1	Punt I	Returns	-		- All-Purpose -
2013 San Diego 0 0 - - 0 0 2 0 - - 0 0 163 2018 Los Angeles Chargers 0 0 - - 0 0 0 - - 0 112				No.				TD	No.	-				TD	
2018 Los Angeles Chargers															
Postseason Totals					Õ	_	_	Õ	ĺ	_	Ŏ	_	_	Ō	
	Postse	ason Totals		0	0	_		0	0	2	0			0	275



STEPHEN ANDERSON * 82

TIGHT END | CALIFORNIA 6-3 | 230 lbs | SAN JOSE, CALIF. FREE AGENT — 2019 EXPERIENCE: 4TH NFL SEASON 3RD YEAR WITH CHARGERS

2021: Through six games, has five catches for 43 yards (8.6 avg.) with a long of 34 ards...Notched his first start of the season as the third tight end in the Week 3 win at Kansas City...Logged two tackles on special teams coverage in Week 1...at Washington (Sept. 12): Registered one reception for one yard in the second quarter to help extend the Chargers' final drive of the first half...Contributed on special teams, joining forces with LB Drue Tranquill for a tackle on punt coverage...vs. Dallas (Sept. 19): Totaled a season-high two grabs for nine yards (4.5 avg.) wiht a long of seven yards...Helped Justin Herbert record 338 yards passing, his 10th career 300-yard performance, which tied the NFL record for most outings of the like through a player's first two seasons...at Kansas City (Sept. 26): Started as the third TE, contributing on offense and in the kicking game...vs. Las Vegas (Oct. 4): Hauled in a 34-yard grab from Justin Herbert, the longest play of the day by the Bolts and the second-longest reception of his career, on second-and-two, leading to a touchdown two plays later...vs. Cleveland (Oct. 10): Notched one target offensively, while continuing to contribute on special teams...at Baltimore (Oct. 17): Logged one catch for -1 yard (-1.0 avg.) while adding a tackle on punt coverage.

	20)21, L	OS	AN	GEL	ES	C	HAF	RGE	RS			
Date Opp.		Games P/S	No.		ceiving Avg.	Lg	TD	Att	Yds	shing Avg.	Lg	TD	Scrim Yds
09/12 at Was 09/19 Dal 09/26 at KC 10/04 LV 10/10 Cle 10/17 at Bal 10/31 NE 11/07 at Phi 11/28 at Den 12/05 at Cin 12/12 NYG 12/16 KC	W L W W L	1/0 1/0 1/1 1/1 1/0 1/0	1 2 0 1 0 1	9 0 34 0 -1	1.0 4.5 - 34.0 - -1.0	1 7 - 34 - -1	0 0 0 0 0	0 0 0 0 0	0 0 0 0 0	=======================================		0 0 0 0 0	9 0 34 0
12/26 at Hou 01/02 Den 01/07 at LV '21 TOTALS	4-2	6/1	5	43	8.6	34	0	0	0	_	_	0	43

			STE	PHEN	ANDER	SON N	IFL ST	ATISTIC	CS				
Year	Team GP	GS	No.	— Re Yds	ceiving Avg.	– Lg	TD	Att	— R Yds	ushing — Avg.	Lg	TD	— Scrimmage — Yards
2016	Houston13	0	11	93	8.5	14	1	0	0			0	93
2017	Houston15	5	25	342	13.7	42	1	0	0	_	_	0	342
2019	Los Angeles Chargers1	0	0	0	_	_	0	0	0	_	_	0	0
2020	Los Angeles Chargers16	3	8	106	13.3	23	0	0	0	_	_	0	106
2021	Los Angeles Chargers 6	1	5	43	8.6	34	0	0	0	_	_	0	43
NFL To	tals	9	49	584	11.9	42	2	0	0	_	-	0	584
POSTS	EASON			— Re	ceiving	_			— R	ushing –			— Scrimmage —
Year	Team GP	GS	No.	Yds	Avg.	Lg	TD	Att	Yds	Avg.	Lg	TD	Yards
2016	Houston2	0	0	0	_		0	0	0	_		0	0
Postse	ason Totals	0	0	0	_	_	0	0	0	_	_	0	0



JOEY BOSA * 97

OUTSIDE LINEBACKER | OHIO STATE
6-5 | 280 lbs | FORT LAUDERDALE, FLA.
DRAFT 1 — 2016
EXPERIENCE: 6TH NFL SEASON
6TH YEAR WITH CHARGERS

2021: Started all six games at OLB, totaling 19 tackles (13 solo), 3.5 sacks, eight QB hits, two tackles for loss and forced two fumbles... The 3.5 sacks brought him to 51.0 for his career, becoming the fourth Charger to reach 50 sacks since it became an official stat in 1982...Reached 50 sacks in career game No. 67, faster than any Charger in history...at Washington (Sept. 12): Posted four tackles (three solo) and a two-yard strip-sack...It marked his first career sack of QB Rvan Fitzpatrick...Shed a block attempt by TE Ricky Seals-Jones in the second quarter to get into the backfield and team up with DL Linval Joseph to stop RB Antonio Gibson for a one-yard loss...Two plays later, beat the block of T Samuel Cosmi on third-and-11 to hit Fitzpatrick and force a fumble on the stripsack...vs. Dallas (Sept. 19): Registered three tackles (two solo) while appearing on 51 defensive snaps...at Kansas City (Sept. 26): Posted three tackles (one solo), a half-sack and two QB hits...The sack brought him to 49.0 for his career...Beat OL Trey Smith on a swim-move in the second quarter to team with LB Drue Tranquill and bring down QB Patrick Mahomes for an eight-yard loss on third-and-six...vs. Las Vegas (Oct. 4): Reached 50 career sacks on a nine-yard strip-sack... Eclipsed 50 sacks in 67 career games, faster than any Charger in history...Registered two QB hits...On the sack, beat the block of T Alex Leatherwood to the outside and knocked the ball out of the hand of QB Derek Carr for the strip-sack...vs. Cleveland (Oct. 10): Posted three tackles (one solo) on the day...at Baltimore (Oct. 17): Set a season-high with five solo tackles on the day, including a nine-yard sack...On the firstdown play, powered through G/C Patrick Mekari to bring down QB Lamar Jackson...Finished the game with two QB hits and two tackles for loss.

	20	21, L	OS	Al	NG	EL	ES	СН	AR	G	R	5			
Date Opp.	Res.	Games P/S	Tot	So	Tac As	kles Sk	Yd	TFL	No.	Inte Yd		tions TD	PD	Fum	bles FR
09/12 at Was 09/19 Dal 09/26 at KC 10/04 LV 10/10 Cle 10/17 at Bal 10/31 NE 11/07 at Phi 11/21 Pit 11/21 Pit 11/28 at Den 12/05 at Cin 12/12 NYG 12/12 at Hou 01/02 Den 01/09 at LV	W L W W L	1/1 1/1 1/1 1/1 1/1 1/1	4 3 3 1 4 5	3 2 1 1 1 5	1 1 2 0 3 0	1.0 0.0 0.5 1.0 0.0 1.0	2 0 4 12 0 9	0 0 0 0 0 2	0 0 0 0 0	0 0 0 0 0		0 0 0 0 0	0 0 0 0 0	1 0 0 0 0 0	0 0 0 0
'21 TOTALS	4-2	6/6	20	13	7	3.5	27	2	0	0	-	0	0	1	0

				JOE	Y BO	SA NF	L STA	ITIST I	CS								
				Fackles	_				-	- Inter	cepti	ons -	-	— F	umble	es —	
Year	Team GP	GS	Total	Solo	Asst	Sacks	Yds	TFL	No.	Yds	Lg	TD	PD	FF	FR	Yds	ST Tackles
2016	San Diego	11	41	29	12	10.5	71.5	17	0	0		0	0	1	0	0	0
2017	Los Angeles Chargers16	16	70	54	16	12.5	66	11	0	0	_	0	1	4	1	0	0
2018	Los Angeles Chargers7	6	23	18	5	5.5	42.5	7	0	0	_	0	0	0	1	0	0
2019	Los Angeles Chargers16	16	67	47	20	11.5	78.5	18	0	0	_	0	0	1	0	0	0
2020	Los Angeles Chargers12	10	39	29	10	7.5	28	15	0	0	_	0	1	0	1	0	0
2021	Los Angeles Chargers6	6	20	13	7	3.5	27	2	0	0	_	0	0	1	0	0	0
NFL To	tals69	65	260	190	70	51.0	331.5	70	0	0	-	0	2	7	3	0	0
POSTS	SEASON		-1	Fackles	_				_	- Inter	cepti	ons -	-	- F	umble	es —	
Year	Team GP	GS	Total	Solo	Asst	Sacks	Yds	TFL	No.	Yds	Lg	TD	PD	FF	FR	Yds	ST Tackles
2018	Los Angeles Chargers2	2	3	2	1	1.0	6	1	0	0		0	0	0	0	0	0
Postsea	ason Totals2	2	3	2	1	1.0	6	1	0	0	_	0	0	0	0	0	0



BRYAN BULAGA * 75

TACKLE | IOWA 6-5 | 314 lbs | BARRINGTON, ILL. UFA (GB) — 2020 EXPERIENCE: 12TH NFL SEASON 2ND YEAR WITH CHARGERS

2021: Started at RT in the season-opening win at Washington before sustaining an injury, subsequently being placed on Reserve/Injured (groin/back) following Week 1...**at Washington** (**Sept. 12**): Started Week 1 at RT, helping keep QB Justin Herbert secure en route to recording his ninth-career 300-yard passing performance, before sustaining an injury and not returning to the game.

	BRYAN BULAGA NFL GAMES	
Year	Team GP	GS
2010	Green Bay	12
2011	Green Bay	12
2012	Green Bay	9
2014	Green Bay	15
2015	Green Bay	12
2016	Green Bay	16
2017	Green Bay	5
2018	Green Bay	14
2019	Green Bay	16
2020	Los Angeles Chargers10	10
2021	Los Angeles Chargers1	1
NFL To	tals 126 SEASON	122
Year	Team GP	GS
2010	Green Bay	4
2011	Green Bay	1
2014	Green Bay	2
2015	Green Bay	2 2 3
2016	Green Bay	3
2019	Green Bay	1
Postse	ason Totals	13

Placed on Injured Reserve prior to the start of 2013, missing the entire season.



TEVAUGHN CAMPBELL * 20

CORNERBACK | REGINA 6-0 | 200 lbs | TORONTO, ONTARIO, CANADA FREE AGENT — 2019 EXPERIENCE: 2ND NFL SEASON 3RD YEAR WITH CHARGERS

2021: Started one of six game appearances thus far in 2021, securing two forced fumbles to go along with eight tackles (seven solo) and two passes defensed...Became the first Charger since 2016 to force multiple fumbles in the first half of a single game after jarring loose two balls in Week 3 at Kansas City, helping the Bolts advance to a 2-0 road record to commence the season... at Washington (Sept. 12): Saw action on 14 special teams plays, along with one snap defensively, in the season-opening victory against Washington...vs. Dallas (Sept. 19): Primarily contributed on special teams...at Kansas City (Sept. 26): Started as extra CB in the team's nickel sub-personnel package, notching a career-high two forced fumbles in the first half, along with four tackles (three solo) and two passes defensed...Secured the most forced fumbles in a single game by a Chargers defender since 2017...Helped anchor a defensive unit that held Chiefs QB Patrick Mahomes to 5.9 yards per attempt, the third-lowest output of his career, as the unit forced four Chiefs turnovers, the most takeaways by the Bolts in a single game since 2018 (Week 17)...vs. Las Vegas (Oct. 4): Secured two tackles in pass coverage...Was targeted on a fake punt pass attempt, but did not come down with the reception... vs. Cleveland (Oct. 10): Logged two solo stops, seeing action on more than half of the defensive snaps...at Baltimore (Oct. 17): Saw action on defense, while continuing to contribute on special teams.

	20	21, L	05	A	NG	EL	ES	СН	AR	GE	R	5			
		Games	ı			ckles						tions			bles
Date Opp.	Res.	P/S	Tot			Sk		TFL	No.		Lg			FF	FR
09/12 at Was	W	1/0	0	0	0	0.0	0	0	0	0	_	0	0	0	0
09/19 Dal	L	1/0	0	0	0	0.0	0	0	0	0	-	0	0	0	0
09/26 at KC	W	1/1	2 2 0	3	1		0 0 0	0	0 0 0	0	_	0	2	2 0	0
10/04 LV	W	1/0	2	2	0	0.0	0	0	0	0	_	0	0	0	0
10/10 Cle	W	1/0	2	2	0	0.0	0	0	0	0	_	0	0	0	0
10/17 at Bal	L	1/0	0	0	0	0.0	0	0	0	0	-	0	0	0	0
10/31 NE															
11/07 at Phi															
11/14 Min															
11/21 Pit															
11/28 at Den															
12/05 at Cin															
12/12 NYG															
12/16 KC															
12/26 at Hou															
01/02 Den															
01/09 at LV															
'21 TOTALS	4-2	6/1	8	7	1	0.0	0	0	0	0	_	0	2	2	0

			TE	VAUG	HN C/	AMPBE	ELL N	FL ST	ATIST	TICS							
			1	Fackles	_				_	- Inter	cepti	ons -	-	_ F	umble	es —	
Year	Team GP	GS	Total	Solo	Asst	Sacks	Yds	TFL	No.	Yds	Lg	TD	PD	FF	FR	Yds	ST Tackles
2020	Los Angeles Chargers14	4	19	14	5	0.0	0	0	1	6	6t	1	3	1	0	0	3
2021	Los Angeles Chargers6	1	8	7	1	0.0	0	0	0	0	_	0	2	2	0	0	1
NFL To		5	27	21	6	0.0	0	0	1	6	6t	1	5	3	0	0	4



COLE CHRISTIANSEN * 50

LINEBACKER | ARMY
6-1 | 230 lbs | SUFFOLK, VA.
FREE AGENT — 2020
EXPERIENCE: 1ST NFL SEASON
2ND YEAR WITH CHARGERS

2021: Activated for the Week 6 outing at Baltimore, contributing on special teams...**at Baltimore (Oct. 17):** Saw action on a teamhigh 22 special teams snaps.

	2021	I, LOS	AN	GELI	ES CI	HAF	RGE	R	5			
Date Opp.	Gan Res. P			Tackles As Sk	Yd TFI	L No.	Inte		tions TD		Fum	
09/12 at Was 09/19 Dal 09/26 at KC 10/04 LV 10/10 Cle 10/17 at Bal 10/31 NE 11/07 at Phi 11//14 Min 11//21 Pit 11//28 at Den 12/05 at Cin 12/12 NYG 12/12 NYG 12/12 at Hou 01/02 Den	L 0/ W 0/ W 0/ W 0/	/0 /0 /0	PraPraPra	ctice Squ ctice Squ ctice Squ ctice Squ ctice Squ 0 0.0	ad — ad — ad —	0	0	-	0	0	0	0
'21 TOTALS	4-2 1/	/0 0	0	0.0	0 (0	0	-	0	0	0	0

			C	OLE C	HRIST	FIANSE	N NF	L STA	ATIST	ICS							
				Fackles	_				_	- Inter	cepti	ons -	-	_ F	umble	es —	
Year	Team GP	GS	Total	Solo	Asst	Sacks	Yds	TFL	No.	Yds	Ĺġ	TD	PD	FF	FR	Yds	ST Tackles
2020	Los Angeles Chargers3	0	0	0	0	0.0	0	0	0	0	_	0	0	0	0	0	2
2021	Los Angeles Chargers1	0	0	0	0	0.0	0	0	0	0	_	0	0	0	0	0	0
NFL To	tals4	_	0			0,0			0	Λ.		_	Λ.	0	Λ.	_	2



JARED COOK ≠ 87

TIGHT END | SOUTH CAROLINA 6-5 | 254 lbs | SUWANEE, GA. UFA (NO) — 2021 EXPERIENCE: 13TH NFL SEASON 1ST YEAR WITH CHARGERS

2021: Through six games played (five starts), has totaled 21 catches for 235 yards (11.2 avg.) and two touchdowns with a long reception of 29 yards and 12 catches going for first downs...In his first game as a member of the Chargers, helped QB Justin Herbert reach over 300 yards passing for the ninth time in his career en route to a season-opening win...at Washington (Sept. 12): Started at TE and hauled in five catches for 56 yards (11.2 avg.) with a teambest long reception of 23 yards...Of his five receptions, three went for first downs...Snagged two of Herbert's passes on the game's opening drive, which was capped by a RB Austin Ekeler rushing touchdown to give the Bolts an early lead...vs. Dallas (Sept. 19): Secured three receptions for 28 yards (9.3 avg.) with a long of 12 yards and one first down receiving...On third-and-11 in the second quarter, caught a 12-yard pass from QB Justin Herbert to secure a fresh set of downs, as Herbert led the NFL in passing first downs on third down through the first two weeks...Helped Justin Herbert record 338 yards passing, his 10th career 300-yard performance, which tied the NFL record for most outings of the like through a player's first two seasons...at Kansas City (Sept. 26): Notched two catches for 27 yards (13.5 avg.) in the Week 3 divisional road win...On a critical third-and-one, broke coverage and hauled in a 21-yard catch to extend the drive and lead to an eventual go-ahead touchdown in the fourth quarter...Helped Justin Herbert orchaestrate his second come-from-behind fourth-quarter victory behind a four-TD effort...vs. Las Vegas (Oct. 4): Hauled in six passes for a team-high 70 yards (11.7), securing his first receiving touchdown as a member of the Chargers on a 10-yard pass in the second quarter...Proved reliable on fourth down, converting two fourth downs in the win over the Raiders, tied for the most receiving first downs on fourth down by any player in a single

	2021, LOS ANGELES CHARGERS														
Date Opp.		Games P/S	No.	Yds	eiving Avg.	Lg		Att	Yds	shing Avg.	Lg		Scrim Yds		
09/12 at Was 09/19 Dal 09/26 at KC 10/04 LV 10/10 Cle	W L W	1/1 1/1 1/1 1/1	5 3 2 6 1	56 28 27 70	9.3 13.5 11.7	23 12 21 22	0 0 0 1	0 0 0 0	0 0 0	=	=	0 0 0	56 28 27 70		
10/10 Cle 10/17 at Bal 10/31 NE 11/07 at Phi 11/14 Min	W L	1/1 1/0	4	29 25	29.0 6.3	29 11	1	0	0	Ξ	Ξ	0	29 25		
11/21 Pit 11/28 at Den 12/05 at Cin 12/12 NYG															
12/16 KC 12/26 at Hou 01/02 Den 01/07 at LV															
'21 TOTALS	4-2	6/5	21	235	11.2	29	2	0	0	_	-	0	235		

game this season...Five of his six catches registered for either a first down or touchdown...Secured on of Justin Herbert's three passing scores on the day, giving the second-year signal-caller seven passing scores through his first two Monday Night Football appearances, the second-most by any player in league history...vs. Cleveland (Oct. 10): Secured one catch for 29 yards on the final play before the second half's two-minute warning, leading to the eventual go-ahead score...at Baltimore (Oct. 17): Hauled in four catches for 25 yards (6.3 avg.) and one touchdown...Caught a fade in the back corner of the end zone, securing a touchdown score from one yard out in the second quarter...Helped Justin Herbert become the second-fastest QB to reach 6,000 career passing yards (21 games) in NFL history.

				JARED	COOK	NFL S	TATIS	TICS					
	·			- Re	eceiving	_			— R	ushing —			— Scrimmage —
Year	Team GP	GS	No.	Yds	Avg.	Lg	TD	Att	Yds	Avg.	Lg	TD	Yards
2009	Tennessee	0	9	74	8.2	17	0	0	0	_	_	0	74
2010	Tennessee	1	29	361	12.4	36	1	0	0	_	_	0	361
2011	Tennessee	5	49	759	15.5	80t	3	0	0	_	_	0	759
2012	Tennessee	5	44	523	11.9	61t	4	0	0	_	_	0	523
2013	St. Louis16	13	51	671	13.2	47	5	0	0	_	_	0	671
2014	St. Louis	6	52	634	12.2	59t	3	1	0	0.0	0	0	634
2015	St. Louis	12	39	481	12.3	49	0	0	0	_	_	0	481
2016	Green Bay	5	30	377	12.6	47	1	0	0	_	_	0	377
2017	Oakland	16	54	688	12.7	35	2	0	0	_	_	0	688
2018	Oakland16	14	68	896	13.2	45	6	0	0	_	_	0	896
2019	New Orleans	7	43	705	16.4	61t	9	0	0	_	_	0	705
2020	New Orleans	5	37	504	13.6	46	7	0	0	_	_	0	504
2021	Los Angeles Chargers 6	5	21	235	11.2	29	2	0	0	_	_	0	181
NFL To	tals	94	526	6,908	13.1	80t	43	1	0	0.0	0	0	6,908
POST	SEASON			— Re	eceiving	_			— R	ushing —			– Scrimmage –
Year	Team GP	GS	No.	Yds	Avg.	Lg	TD	Att	Yds	Avg.	Lg	TD	Yards
2016	Green Bay	3	18	229	12.7	35	2	0	0			0	229
2019	New Orleans 1	0	5	54	10.8	14	0	0	0	_	_	0	54
2020	New Orleans 2	2	9	68	7.6	12	0	0	0	_	_	0	68
Postsea	ason Totals6	5	32	351	11.0	35	2	0	0	-	-	0	351



CHRISTIAN COVINGTON * 95

DEFENSIVE LINE | RICE
6-2 | 300 lbs | VANOUVER, B.C., CANADA
FREE AGENT — 2021
EXPERIENCE: 7TH NFL SEASON
1ST YEAR WITH CHARGERS

2021: Totaled 19 tackles (14 solo), 1.0 sack and two tackles for loss in six games played (two starts) in his first season with Los Angeles...at Washington (Sept. 12): Notched five tackles (four solo) to tie a single-game career-high in solo tackles, helping the Bolts defeat Washington in the season opener...vs. Dallas (Sept. 19): Secured two solo stops in the home opener against his former team...at Kansas City (Sept. 26): Contributed three tackles in the winning effort, providing support on the interior of the defensive front...Helped anchor a defensive unit that held Chiefs QB Patrick Mahomes to 5.9 yards per attempt, the third-lowest output of his career, as the unit forced four Chiefs turnovers, the most takeaways by the Bolts in a single game since 2018 (Week 17)... vs. Las Vegas (Oct. 4): Dropped QB Derek Carr for a loss of six yards on a critical third-and-three in the fourth quarter, registering his first sack as a member of the Chargers...Finished the day with three solo stops...vs. Cleveland (Oct. 10): Started at DL and logged two solo stops in run support in the win over Cleveland... at Baltimore (Oct. 17): Secured four tackles (three solo), with three coming in run support and one in a chase-down scramble of Ravens QB Lamar Jackson.

	202	21, L	05	Al	IG	EL	ES	СН	AR	GE	R	5			
Date Opp.		ames P/S	Tot	So		kles Sk	Yd	TFL	No.	Inte		tions TD	PD	Fum	bles FR
09/12 at Was 09/19 Dal 09/26 at KC 10/04 LV 10/10 Cle 10/17 at Bal 10/31 NE 11/07 at Phi 11/14 Min 11/21 Pit 11/28 at Den 12/05 at Cin 12/12 NYG 12/16 KC 12/16 at Hou 01/02 Den	W L W W L	1/0 1/1 1/0 1/0 1/0 1/1 1/0	5 2 3 2 4	4 2 0 3 2 3	1 0 3 0 0 1	0.0 0.0 0.0 1.0 0.0 0.0	0 0 6 0 0	1 0 0 1 0 0	0 0 0 0 0	0 0 0 0 0		0 0 0 0 0	0 0 0 0 0	0 0 0 0 0	0 0 0 0
01/09 at LV '21 TOTALS	4-2	6/2	19	14	5	1.0	6	2	0	0	-	0	0	0	0

			CHI	RISTIA	N CO	VINGT	ON NE	L ST	ATIST	ICS								
		— Interceptions —							— Fumbles —									
Year	Team GP	GS	Total	Solo	Asst	Sacks	Yds	TFL	No.	Yds	Lg	TD	PD	FF	FR	Yds	ST Tackles	
2015	Houston15	0	8	5	3	2.0	24	4	0	0	_	0	0	0	0	0	0	
2016	Houston16	5	26	16	10	1.0	2	2	0	0	_	0	1	0	0	0	0	
2017	Houston7	2	16	10	6	1.0	12	1	0	0	_	0	0	1	0	0	0	
2018	Houston12	2	15	8	7	3.5	21	4	0	Ó	_	0	Ó	0	0	0	0	
2019	Dallas16	6	28	20	8	1.0	4	4	0	0	_	0	1	0	0	0	0	
2020	Cincinnati 16	14	39	14	25	0.0	Ó	Ó	Ö	Õ	_	Õ	Ó	Ŏ	Õ	Õ	l c	
2021	Los Angeles Chargers6	2	19	14	5	1.0	6	2	Ö	Ö	_	Ō	Ö	Ŏ	Ö	Ö	l d	
NFL To	tals88	31	141	86	65	9,5	69	17	0	0	_	0	2	1	0	0	0	
POSTS	SEASON		-1	Tackles	_			— Interceptions —					-	- Fumbles -				
Year	Team GP	GS	Total	Solo	Asst	Sacks	Yds	TFL	No.	Yds	Ĺg	TD	PD	FF	FR	Yds	ST Tackles	
2015	Houston1	0	2	0	2	0.0	0	0	0	0		0	0	0	0	0	1 0	
2016	Houston2	0	2	1	1	0.0	0	0	0	0	_	0	0	0	0	0		
2018	Houston1	0	0	0	0	0.0	0	0	0	0	_	0	Ó	0	0	0		
Dostsoa	son Totals4	0	4	1	3	0.0	0	0	0	0		^	0	0	0	0		



CHASE DANIEL 4

QUARTERBACK | MISSOURI 6-0 | 229 lbs | SOUTHLAKE, TEXAS FREE AGENT — 2021 EXPERIENCE: 12TH NFL SEASON 1ST YEAR WITH CHARGERS

2021: Active, did not play in all six of the team's games this season...**at Washington (Sept. 12):** Active, did not play.

	20)21, L	OS	ANG	ELE	S CH	AR	GER	S		
Date Opp.	Res.	Games P/S	Att	Cmp	Pct.	Pas Yards	sing TD	Int	Lg	Sk	Rating
09/12 at Was 09/19 Dal 09/26 at KC	W L W	0/0 0/0 0/0				Did NDid NDid N	ot Pla	y —			
10/04 LV 10/10 Cle	W	0/0				Did NDid N	ot Pla	ў — у —			
10/17 at Bal 10/31 NE 11/07 at Phi	L	0/0				– Did N	ot Pla	y –			
11/14 Min 11/21 Pit 11/28 at Den											
12/05 at Cin 12/12 NYG											
12/16 KC 12/26 at Hou 01/02 Den											
01/03 at LV '21 TOTALS	4-2	0/0	0	0	0.0	0	0	0	-	0	_

				CHA	SE DA	NIEL N	IFL ST	TATIS	TICS									
Year	Team GP	GS	Δtt	— Passing — Att Cmp Pct. Yards Y/A TD Int Lg Sk Lost Rating A									Att		ıshing Avg.	— Lg	TD	
2010	New Orleans	0	3	2	66.7	16	5.3	0	0	9	1	10	79.9	2	16	8.0	16	0
2011	New Orleans16	ŏ	5	4	80.0	29	5.8	ŏ	ŏ	14	Ö	0	90.8	3	-3	-1.0	-1	ŏ
2012	New Orleans	Ŏ	Ĭ	i	100.0	10	10.0	Ŏ	Ŏ	10	Ŏ	Ŏ	108.3	3	17	5.7	19	Ö
2013	Kansas City5	1	38	25	65.8	248	6.5	1	1	48	2	11	81.9	14	52	3.7	29	Ö
2014	Kansas City3	1	28	16	57.1	157	5.6	0	Ó	30	4	17	73.1	4	15	3.8	9	Ö
2015	Kansas City2	Ó	2	2	100.0	4	2.0	Ö	Ŏ	6	Ó	0	79.2	2	-2	-1.0	-1	Ö
2016	Philadelphia 1	0	1	1	100.0	16	16.0	0	0	16	0	0	118.8	0	0	_	_	0
2017	New Orleans	Ö	Ó	0	_	0	_	Ö	Ŏ	Ö	Ō	Ö	_	3	-2	-0.7	0	Ö
2018	Chicago	2	76	53	69.7	515	6.8	3	2	46	9	40	90.6	13	3	0.2	4	0
2019	Chicago	1	64	45	70.3	435	6.8	3	2	37	7	48	91.6	6	6	1.0	4	0
2020	Detroit 4	0	43	29	67.4	264	6.1	1	2	28	3	29	72.2	2	16	8.0	11	0
2021	Los Angeles Chargers 0	0	0	0	_	0	_	0	0	0	0	0	_	0	0	_	_	0
NFL To	tals 69	5	261	178	68.2	1,694	6.5	8	7	48	26	155	85.0	52	118	2.3	29	0
POSTS	SEASON						— Pas	sing —							– Ru	ıshing	ı —	
Year	Team GP	GS	Att	Cmp	Pct.	Yards	Y/A	TĎ	Int	Lg	Sk	Lost	Rating	Att	Yds	Avg.	Lg	TD
2010	New Orleans	0	0	0	_	0	_	0	0	0	0	0	_	0	0	_	_	0
2011	New Orleans 2	0	0	0	_	0	_	0	0	0	0	0	_	0	0	_	_	0
2015	Kansas City 1	0	0	0	_	0	_	0	0	0	0	0	_	2	-2	-1.0	-1	0
Postsea	ason Totals	0	0	0	_	0	_	0	0	0	0	0	_	2	-2	-1.0	-1	0



MICHAEL DAVIS * 43

CORNERBACK | BRIGHAM YOUNG 6-2 | 196 lbs | GLENDALE, CALIF. FREE AGENT — 2017 EXPERIENCE: 5TH NFL SEASON 5TH YEAR WITH CHARGERS

2021: Started at CB in all six outings this season, logging 25 tackles (19 solo), two fumble recoveries and one forced fumble... at Washington (Sept. 12): Secured three solo stops for the Bolts in the club's Week 1 victory...Helped anchor a defensive unit that held Washington to just 133 yards passing...vs. Dallas (Sept. 19): Amassed a season-high six tackles (three solo) in the Chargers' home opener...at Kansas City (Sept. 26): Capitalized on loose ball opportunities to secure two fumble recoveries, the most by a Chargers defender in a single game since 2014 and the most by a Bolt in the first half of a single game since 2009...Logged three tackles (two solo) in his third start of the season...Helped anchor a defensive unit that held Chiefs QB Patrick Mahomes to 5.9 yards per attempt, the third-lowest output of his career, as the unit forced four Chiefs turnovers, the most takeaways by the Bolts in a single game since 2018 (Week 17)...vs. Las Vegas (Oct. 4): Registered a team-best four solo stops in the home divisional win over the Raiders...vs. Cleveland (Oct. 10): Provided assistance in pass defense, logging three solo stops...at Baltimore (Oct. 17): Secured five tackles (four solo).

	20)21, L	OS	Al	NG	EL	ES	СН	AR	GE	R	5			
Date Opp.	Res.	Games P/S	Tot	So		kles Sk	Yd	TFL	No.	Inte	rcep Lg	tions TD	PD	Fum	bles FR
09/12 at Was 09/19 Dal 09/26 at KC 10/04 LV 10/10 Cle 10/17 at Bal 10/31 NE 11/07 at Phi 11/14 Min 11/21 Pit 11/28 at Den 12/05 at Cin 12/12 NYG 12/16 KC 12/26 at Hou 00/102 Den	W L W W W L	1/1 1/1 1/1 1/1 1/1 1/1	3 6 3 5 3 5 5	3 3 2 4 3 4	0 3 1 1 0 1	0.0 0.0 0.0 0.0 0.0	0 0 0 0	0 0 0 0 0	0 0 0 0 0	0 0 0 0 0	=======================================	0 0 0 0 0	0 0 0 0 0	0 0 0 0 0 0	0 0 2 0 0 0
01/09 at LV '21 TOTALS	4-2	6/6	25	19	6	0.0	0	0	0	0	-	0	0	0	2

				14101		0.11110	MEL I	0747	0710	0							
				MICH	1AEL I	DAVIS	NFL:	SIAII	SIIC	5							
			-1	Tackles	_					- Inte	rcepti	ons -		-F	umble	es —	
Year	Team GP	GS	Total	Solo	Asst	Sacks	Yds	TFL	No.	Yds	Ĺġ	TD	PD	FF	FR	Yds	ST Tackles
2017	Los Angeles Chargers15	0	4	3	1	0.0	0	0	0	0		0	1	0	0	0	14
2018	Los Angeles Chargers16	9	44	35	9	0.0	0	0	0	0	_	0	8	1	0	0	6
2019	Los Angeles Chargers12	12	39	31	8	0.0	0	0	2	15	15	0	9	0	0	0	0
2020	Los Angeles Chargers16	14	63	48	15	0.0	0	2	3	86	78t	1	14	0	0	0	1
2021	Los Angeles Chargers6	6	25	20	2	0.0	0	0	0	0	_	0	0	0	2	0	0
NFL To	tals65	41	175	137	38	0.0	0	2	5	101	78t	1	32	1	2	0	21
POST	SEASON		-1	Tackles	_					– Inte	rcepti	ions –		- F	umble	es —	
Year	Team GP	GS	Total	Solo	Asst	Sacks	Yds	TFL	No.	Yds	Lg	TD	PD	FF	FR	Yds	ST Tackles
2018	Los Angeles Chargers2	2	7	5	2	0.0	0	0	0	0	_	0	2	0	0	0	0

Postseason Totals.....2




EMEKE EGBULE * 51

OUTSIDE LINEBACKER | HOUSTON 6-2 | 245 lbs | HOUSTON, TEXAS DRAFT 6 — 2019 EXPERIENCE: 3RD NFL SEASON 3RD YEAR WITH CHARGERS

2021: Elevated for Week 3 via standard practice squad elevation and contributed on special teams...**at Kansas City (Sept. 26):** Saw action on four special teams snaps, contributing to the road divisional victory over the Chiefs.

	20	21, L	05	Al	NG	EL	ES	СН	AR	GE	R	5			
Date Opp.	Res.	Games P/S	Tot	So	Tac As	kles Sk	Yd	TFL				tions TD		Fum	bles FR
09/12 at Was 09/19 Dal	W L	0/0 0/0		– Pr	actic	e Squ	ıad —								
09/26 at KC 10/04 LV 10/10 Cle	W W W	1/0 0/0 0/0			actic		0 ad — ad —	0	0	0	_	0	0	0	0
10/17 at Bal 10/31 NE	Ľ	0/0					iad –								
11/07 at Phi 11/14 Min															
11/21 Pit 11/28 at Den 12/05 at Cin															
12/12 NYG 12/16 KC															
12/26 at Hou 01/02 Den															
01/09 at LV '21 TOTALS	4-2	1/0	0	0	0	0.0	0	0	0	0	-	0	0	0	0

				EME	KE EG	BULE	NFL S	STATI	STICS								
	— Tackles — — Interceptions — — Fumbles —																
Year	Team GP	GS	Total	Solo	Asst	Sacks	Yds	TFL	No.	Yds	Ĺġ	TD	PD	FF	FR	Yds	ST Tackles
2019	Los Angeles Chargers15	0	2	2	0	0.0	0	0	0	0	_	0	0	0	0	0	0
2020	Los Angeles Chargers14	0	2	0	2	0.0	0	0	0	0	_	0	0	0	0	0	0
2021	Los Angeles Chargers1	0	0	0	0	0.0	0	0	0	0	_	0	0	0	0	0	0
NFL To	tals 30	0	4	2	2	0.0	0	0	0	0	_	0	0	0	0	0	0



AUSTIN EKELER * 30

RUNNING BACK | WESTERN STATE COLORADO 5-10 | 200 lbs | EATON, COLO. FREE AGENT — 2017 EXPERIENCE: 5TH NFL SEASON 5TH YEAR WITH CHARGERS

2021: In six starts at RB, totaled 598 scrimmage yards, raking fifth in the AFC...Ran for 356 yards and four TDs on 73 carries (4.9 avg.) while hauling in 27 passes for 242 yards (9.0 avg.) and three TDs...The seven scrimmage TDs rank tied for the secondmost in the NFL...Reached 19 career TD catches, becoming the third RB in the common draft era (since 1967) to do so within their first five professional seasons, joining Chuck Foreman (21) and James White (19)...Passed RB Danny Woodhead (17) for the most by an undrafted RB in the common draft era...Eclipsed 10 career rushing TDs in the season opener, joining Woodhead as the only undrafted players to record 10 or more rushing scores and 15-plus receiving TDs in a career...Topped 100 rushing yards in one game, marking the second time of his career...Had a streak of four-straight games with 100 scrimmage yards, bringing him to 17 career performances...In the fourth quarter of the Week 5 win, ran in two scores and caught a third, becoming the first player in over a decade and the fifth since 1991 to do so in a single fourth quarter...at Washington (Sept. 12): Ran for 57 yards and a TD on 15 attempts (3.8 avg.)...On the three-yard TD, took the shotgun handoff to the left through a hole created by T Rashawn Slater and G Matt Feiler...The score gave him 10 career rushing TDs, joining Danny Woodhead as the only undrafted players in history to total 15-plus receiving scores and 10-plus rushing scores in a career... Took a stretch handoff in the third quarter to the right behind G Oday Aboushi and C Corey Linsley, breaking tackle attempts by DE Chase Young and CB William Jackson III for a 14-yard gain...vs. Dallas (Sept. 19): Hauled in a game-high nine passes for 61 yards (6.8 avg.)...Added 54 yards on 11 rushing attempts (6.0 avg.) to total 115 yards from scrimmage...The performance marked the 14th of 100-plus scrimmage yards in his career...Took a handoff on the team's first play from scrimmage for a 20-yard gain behind blocks from G Matt Feiler and T Rashawn Slater...Converted a two-point attempt in the second quarter by taking a shotgun handoff and running behind the blocks of Oday Aboushi and Corey Linsley... Held on to a deep 20-yard completion late in the third quarter despite an unnecessary roughness hit by CB Trevon Diggs...at Kansas City (Sept. 26): Caught six passes for 52 yards (8.7 avg.) and his first receiving TD of the season...On the TD, caught a pass out of the backfield and sprinted away from LB Anthony Hitchens to beat S Tyrann Mathieu to the pylon for the 16-yard score...The scoring grab gave him 17 for his career, tying Danny Woodhead for the most by an undrafted RB in the common draft era...Added 55 rushing yards on 11 attempts (5.0 avg.) to post his secondstraight game with 100-plus scrimmage yards...vs. Las Vegas (Oct. 4): Set a single-game career high with 117 rushing yards and TD on 15 attempts (7.8 avg.), marking his second career 100-yard rushing game...Added receiving score and 28 yards on three catches (9.3 avg.)...The 145 yards from scrimmage were the fifth-most in a game for his career and marked his third-straight contest with 100-plus scrimmage yards...The receiving score was career TD catch No. 18, passing Danny Woodhead for the most by an undrafted RB in the common draft era (since 1967)...Took a draw handoff in the first quarter for an 18-yard gain after forcing a missed tackle attempt

	20	21, L	05	AN	GEL	ES	CI	HAF	RGE	RS			
Date Opp.	Res.	Games P/S	Att	Yds	shing Avg.	Lg	TD	No.	Red Yds	eiving Avg.		TD	Scrim Yds
09/12 at Was 09/19 Dal	W L	1/1 1/1	15 9	57 54	3.8 6.0	14 20	1	9	0 61	6.8	20	0	57 115
09/26 at KC 10/04 LV 10/10 Cle	W W W	1/1 1/1 1/1	11 15 17	55 117 66	5.0 7.8 3.9	11 20 9	0 1 2	6 3 5 4	52 28 53	8.7 9.3 10.6	16t 14t 19t	1	107 145 119
10/17 at Bal 10/31 NE	Ľ	1/1	6	7	1.2	9 5	ō	4	48	12.0	18	Ö	55
11/07 at Phi 11/14 Min													
11/21 Pit 11/28 at Den 12/05 at Cin													
12/12 NYG 12/16 KC													
12/26 at Hou 01/02 Den													
01/07 at LV '21 TOTALS	4-1	5/5	34	356	4.9	25	4	27	243	9.7	20	3	404

by CB Trayvon Mullen Jr. ...Beat LB Denzel Perryman in the red zone to haul in the 14-yard TD pass in the waning seconds of the first half...Punched in the game-sealing TD on an 11-yard run in the fourth quarter behind blocks from Matt Feiler, Corey Linsley and WR Mike Williams...vs. Cleveland (Oct. 10): Recorded his fourthstraight game with 100-plus scrimmage yards, totaling 119 on the day (66 rushing, 53 receiving)...Posted two rushing scores and the 66 yards on 17 attempts (3.9 avg.) while hauling in another TD and the 53 receiving yards on five receptions (10.6 avg.)...All three scrimmage TDs came in the fourth quarter, making him the first player in over a decade and the fifth since 1991 to do so in a single fourth quarter...The receiving TD gave him 19 for his career, joining Chuck Foreman and James White as the only RBs in the common draft era (since 1967) to have at least 19 TD grabs through the first five seasons of a career...Ran in his first TD of the day between the blocks of Matt Feiler and FB Gabe Nabers..Scored for the second time by taking a screen-pass in the left flat and utilizing blocks from Feiler, Corey Linsley and G/T Michael Schofield III to punch in the 19-yard TD...at Baltimore (Oct. 17): Saw his streak of games with 100-plus yards from scrimmage come to an end, finishing the game with 55 scrimmage yards...Posted his longest catch of the day in the second quarter, beating CB Marlon Humphrey on an angle-route to gain 18 yards.

			Į.	USTIN	EKELER	NFL	STATI	STICS					
				— R	Rushing -	-			— R	eceiving	_		— Scrimmage —
Year	Team GP	GS	Att	Yds	Avg.	Lg	TD	No.	Yds	Avg.	Lg	TD	Yards
2017	Los Angeles Chargers16	0	47	260	5.5	35t	2	27	279	10.3	38	3	539
2018	Los Angeles Chargers14	3	106	554	5.2	41	3	39	404	10.4	44t	3	958
2019	Los Angeles Chargers16	8	132	557	4.2	35	3	92	993	10.8	84t	8	1,550
2020	Los Angeles Chargers10	10	116	530	4.6	27	1	54	403	7.5	28	2	933
2021	Los Angeles Chargers 6	6	73	356	4.9	20	4	27	242	9.0	20	3	543
NFL To	tals 62	27	474	2,257	4.8	41	13	239	2,321	9.7	84t	19	4,578
				Wi ale	off Dolum				D	nt Batum	_		All Durman
	_				off Retur			l		nt Return	-		- All-Purpose -
Year	Team		No.	Yds	Avg.	Lg	TD	No.	FC Y	ds Avg.	Lg	TD	Yards
2017	Los Angeles Chargers		5	85	17.0	22	0	0	0	0 –	_	0	624
2018	Los Angeles Chargers		0	0	_	_	0	0	0	0 –	_	0	958
2019	Los Angeles Chargers		0	0	_	_	0	0	0	0 –	_	0	1,550
2020	Los Angeles Chargers		0	0	_	_	0	0	0	0 -	_	0	933
2021	Los Angeles Chargers		0	0	_	_	0	0	0	0 -	_	0	172
NFL To	tals		5	85	17.0	22	0	0	0	0 –	-	0	4,237
POSTS	EASON			— Re	eceiving	_			_	Rushing –			– Scrimmage –
Year	Team GP	GS	No.	Yds	Avg.	Lg	TD	Att	Yds	Avg.	Lg	TD	Yards
2018	Los Angeles Chargers2	0	11	29	2.6	7	0	7	33	4.7	9	0	62
Dostso:	son Totals2	0	11	29	2.6	7	0	7	33	4.7	9	0	62



KYLER FACKRELL * 52


OUTSIDE LINEBACKER | UTAH STATE 6-5 | 245 lbs | MESA, ARIZ. UFA (NYG) — 2021 EXPERIENCE: 6TH NFL SEASON 1ST YEAR WITH CHARGERS

2021: Through six games (one start) has amassed seven tackles (six solo), 2.0 sacks, one forced fumble, one fumble recovery and one pass defensed...Secured his first sack-fumble with the Chargers against Dallas, dropping QB Dak Prescott on a third-and-nine in the fourth quarter, jarring the ball loose...at Washington (Sept. 12): On first-and-10 from Washington's own four-yard line, landed on a LB Kyzir White forced fumble to secure his first fumble recovery as a member of the Chargers, granting Los Angeles possession deep in Washington territory... The takeaway led to a Chargers touchdown three plays later, helping the Bolts secure a season-opening road win to start the season 1-0...Added a special teams stop on punt coverage...vs. Dallas (Sept. 19): Secured his first sack-fumble as a member of the Bolts after dropping Cowboys QB Dak Prescott on thirdand-nine in the fourth quarter, forcing Dallas to settle for a field goal...at Kansas City (Sept. 26): Saw action on a season-high 32 snaps defensively while continuing to contribute on special teams...Helped anchor a defensive unit that held Chiefs QB Patrick Mahomes to 5.9 yards per attempt, the third-lowest output of his career, as the unit forced four Chiefs turnovers, the most takeaways by the Bolts in a single game since 2018 (Week 17)... vs. Las Vegas (Oct. 4): Secured his second sack in the last three games after dropping QB Derek Carr for a loss of three yards in

	20	21, L	05	Al	NG	EL	ES	СН	AR	GE	R	5			
Date Opp.	Res.	Games P/S	Tot	So		ckles Sk	Yd	TFL	No.		rcept	tions TD	PD	Fum	bles FR
09/12 at Was	W	1/0	0	0	0	0.0	0 6 0 3 0	0	0	0	Ξ	0	0	0	1
09/19 Dal 09/26 at KC	L VA/	1/1	1	1	0	1.0	6	0	0	0	_	0	0	1	0
10/04 LV	W	1/0 1/0	1 2	2	0	0.0	7	0	0	0	Ξ	0	1	0	0
10/04 EV	W	1/0	2 2	1	1	0.0	0	ó	0	ő	_	ő	ó	ŏ	ő
10/17 at Bal	Ľ.	1/0	1	i	Ö	0.0	ŏ	ŏ	ő	ő	_	ŏ	ő	ő	ŏ
10/31 NE		,, -							_					-	Ť
11/07 at Phi															
11/14 Min															
11/21 Pit															
11/28 at Den 12/05 at Cin															
12/05 at CIII 12/12 NYG															
12/12 KC															
12/26 at Hou															
01/02 Den															
01/09 at LV															
'21 TOTALS	4-2	6/1	7	6	1	2.0	9	1	0	0	-	0	0	1	1

the third quarter...Also added a tackle in run support of RB Josh Jacobs after a short gain...vs. Cleveland (Oct. 10): Notched two tackles in the home win, including a solo stop of a scrambling QB Baker Mayfield up the middle, halting the Cleveland signal-caller for a gain of one yard...at Baltimore (Oct. 17): Started at OLB and secured on solo stop, a scramble of Ravens QB Lamar Jackson after a game of just one yard.

				KYLE	R FAC	KRELI	NFL	STAT	ISTIC	S							
			-1	Tackles	_				-	- Inte	rcepti	ons -	-	-F	umble	es —	
Year	Team GP	GS	Total	Solo	Asst	Sacks	Yds	TFL	No.	Yds	Lg	TD	PD	FF	FR	Yds	ST Tackles
2016	Green Bay Packers13	0	9	8	1	2.0	15	1	0	0	_	0	1	1	0	0	9
2017	Green Bay Packers16	2	24	18	6	3.0	12	5	0	0	_	0	0	0	1	0	4
2018	Green Bay Packers16	7	41	28	13	10.5	69.5	12	0	0	_	0	0	0	0	0	1
2019	Green Bay Packers16	0	19	11	8	1.0	10	2	0	0	_	0	0	0	0	0	4
2020	New York Giants 12	9	34	23	11	4.0	32	7	1	46	46t	1	2	1	0	0	0
2021	Los Angeles Chargers6	1	7	6	0	1.0	9	1	0	0	_	0	0	1	1	0	1
NFL To	tals	19	134	95	39	21.5	147.5	28	1	46	46t	1	3	3	2	0	19
POST	SEASON		-1	Tackles	_				-	– Inte	rcepti	ons -		- F	umble	es —	
Year	Team GP	GS	Total	Solo	Asst	Sacks	Yds	TFL	No.	Yds	Ĺg	TD	PD	FF	FR	Yds	ST Tackles
2016	Green Bay Packers3	0	0	0	0	0.0	0	0	0	0		0	0	0	0	0	2
2019	Green Bay Packers2	0	2	2	0	1.0	8	1	0	0	_	0	0	0	0	0	0
Postsea	son Totals5	0	2	2	0	1.0	8	1	0	0		0	0	0	0	0	2



BREIDEN FEHOKO + 96

DEFENSIVE LINE | LOUISIANA STATE 6-3 | 300 lbs | HONOLULU, HAWAII FREE AGENT — 2020 EXPERIENCE: 1ST NFL SEASON 2ND YEAR WITH CHARGERS

2021: Activated twice (standard elevation) this season, seeing action in two contests for the Bolts...**vs.** Las **Vegas (Oct. 4):** Logged first game action of the season, appearing on one defensive snap and contributing on special teams...**at Baltimore (Oct. 17):** Elevated from the practice squad for the second time this season, contributing on 17 defensive snaps.

	20	21, L	05	A	IG	EL	ES (CH	AR	GE	R	5			
Date Opp.	Res.	Games P/S	Tot	So		kles Sk	Yd '	TFL	No.		rcept Lg			Fum FF	bles FR
09/12 at Was 09/19 Dal 09/26 at KC	W L W	0/0 0/0 0/0		- Pr	actic	e Sqi	uad — uad —								
10/04 LV 10/10 Cle	W	1/0 0/0	0	0	0	0.0	0 uad –	0	0	0	-	0	0	0	0
10/17 at Bal 10/31 NE 11/07 at Phi 11/14 Min 11/21 Pit 11/28 at Den 12/12 NYG 12/12 NYG 12/16 KC 12/26 at Hou 01/02 Den	Ľ	1/0	0	0		0.0	0	0	0	0	-	0	0	0	0
'21 TOTALS	4-2	2/0	0	0	0	0.0	0	0	0	0	-	0	0	0	0

				BREID	DEN F	EHOKO	NFL	STAT	ISTIC	8							
- Tackles Interceptions Fumbles -																	
Year	Team GP	GS	Total	Solo	Asst	Sacks	Yds	TFL	No.	Yds	Ĺġ	TD	PD	FF	FR	Yds	ST Tackles
2020	Los Angeles Chargers2	0	0	0	0	0.0	0	0	0	0	_	0	0	0	0	0	0
2021	Los Angeles Chargers2	0	0	0	0	0.0	0	0	0	0	_	0	0	0	0	0	0
NIEL E-	tals4	_		_	_	0,0	_	_		_		_	_		_	_	



MATT FEILER ≠ 71

GUARD | BLOOMSBURG (PA.) 6-6 | 330 lbs | STRASBURG, PA. UFA (PIT) — 2021 EXPERIENCE: 5TH NFL SEASON 1ST YEAR WITH CHARGERS

2021: Started all six games at LG, remaining one of three offensive linemen to play 100 percent of the team's offensive snaps thus far this season...at Washington (Sept. 12): Started the season opener at LG...Saw action on all 81 of the Chargers' offensive snaps, helping keep QB Justin Herbert clean as the second-year signal caller logged his ninth-career 300-yard passing performance, helping the Bolts secure a Week 1 victory...vs. Dallas (Sept. 19): In his first home start as a member of the Bolts, started at LG and helped protect Justin Herbert totaled 338 yards passing to secure his 10th career 300-yard performance, tying the NFL record for most outings of the like through a player's first two seasons...at Kansas City (Sept. 26): Started at LG, helping secure the Bolts' second road win, and first AFC West Division victory, of the 2021 slate...Kept Justin Herbert clean as the signal-caller orchaestrated his second come-from-behind fourth-quarter victory behind a four-TD effort...vs. Las Vegas (Oct. 4): Started at LG and did not miss an offensive snap, keeping Justin Herbert clean as the signalcaller registered three first-half passing touchdowns, as his seven passing scores on Monday Night Football are tied for the secondmost by any player through their first two starts on MNF in league history...vs. Cleveland (Oct. 10): Helped protect Justin Herbert as the second-year signal-caller threw for a career-high 398 passing yards, along with four passing scores and a rushing touchdown... Herbert secured his 11th career 300-yard outing, the most by any QB in their first two seasons in NFL history...at Baltimore (Oct. 17): Protected Justin Herbert as he became the second-fastest player in NFL history to eclipse 6,000 (21 games).

	MATT FEILER NFL GAMES	
Year	Team GP	GS
2016	Pittsburgh	0
2017	Pittsburgh5	1
2018	Pittsburgh11	10
2019	Pittsburgh	16
2020	Pittsburgh13	13
2021	Los Angeles Chargers6	6
NFL To	tals 51	44
POSTS	SEASON	
Year	Team GP	GS
2020	Pittsburgh	1
Postse	ason Totals1	1



JOE GAZIANO * 92

DEFENSIVE LINE | NORTHWESTERN 6-4 | 280 lbs | SCITUATE, MASS. FREE AGENT — 2020 EXPERIENCE: 1ST NFL SEASON 2ND YEAR WITH CHARGERS

2021: Signed to the active roster prior to Week 4, adding one solo stop in the divisional win over Las Vegas...Elevated for Week 2 and Week 3 via standard practice squad elevation...Through three games, has secured three tackles (two solo)...vs. Dallas (Sept. 19): On first-and-10 early in the fourth quarter, prevented a cut-back by Cowboys RB Ezekiel Elliott, stopping Elliott for a short gain of just one yard for his first solo stop of the season...at Kansas City (Sept. 26): In the third quarter, partnered with DL Christian Covington to corral Chiefs RB Clyde Edwards-Helaire to secure his second stop of the season...Contributed to a defensive unit that held Chiefs QB Patrick Mahomes to 5.9 yards per attempt, the third-lowest output of his career, as the unit forced four Chiefs turnovers, the most takeaways by the Bolts in a single game since 2018 (Week 17)...vs. Las Vegas (Oct. 4): In the fourth quarter on first-and-10, got in the way of QB Derek Carr who was scrambling, corraling Carr after a short gain...On the ensuing play S Derwin James Jr. picked off Carr to help secure the victory on Monday Night Football...vs. Cleveland (Oct. 10): Halted RB Nick Chubb after a gain of two yards on a run up the middle on second-andfour, forcing a third-and-two...at Baltimore (Oct. 17): Saw action on 11 snaps defensively while contributing on special teams.

	20	21, L	05	Al	NG	EL	ES	СН	AR	GE	R	5			
Date Opp.	Res.	Games P/S	Tot	So		kles Sk	Yd	TFL				tions TD		Fum	bles FR
09/12 at Was 09/19 Dal 09/26 at KC 10/04 LV 10/10 Cle 10/17 at Bal 10/31 NE 11/07 at Phi 11/14 Min 11/21 Pit 11/28 at Den 12/05 at Cin 12/16 KC 12/26 at Hou 01/02 Den	W L W W L	0/0 1/0 1/0 1/0 1/0 1/0			0 1 0 0	ce Sq 0.0	uad — 0 0 0 0 0		0 0 0 0	0	- - - -	0	0 0 0 0	0 0 0 0	0 0 0 0
01/09 at LV '21 TOTALS	4-2	5/0	4	3	1	0.0	0	0	0	0	-	0	0	0	0

				JOE	GAZ	IANO N	IFL S	TATIS	TICS								
			1	Tackles	_				_	- Inter	cepti	ons –		-F	umble	es —	
Year	Team GP	GS	Total	Solo	Asst	Sacks	Yds	TFL	No.	Yds	Ĺġ	TD	PD	FF	FR	Yds	ST Tackles
2020	Los Angeles Chargers2	0	1	0	1	0.0	0	0	0	0	_	0	0	0	0	0	0
2021	Los Angeles Chargers5	0	3	2	1	0.0	0	0	0	0	-	0	0	0	0	0	0
NFL To	tals7	0	4	2	2	0.0	0	0	0	0		0	0	0	0	0	0



ALOHI GILMAN * 32

SAFETY | NOTRE DAME
5-10 | 201 lbs | LAIE, HAWAII
DRAFT 6 — 2020
EXPERIENCE: 2ND NFL SEASON
2ND YEAR WITH CHARGERS

2021: Secured his first career interception at the ultimate time, in the fourth quarter of Week 3 at Kansas City, as the Bolts offense scored the go-ahead touchdown on the ensuing drive... In four games played, has 16 tackles (12 solo) defensively with an additional team-high six special teams stops, which rank tied for fourth in the AFC through Week 6...at Washington (Sept. 12): Secured two tackles (one solo) defensively as the Bolts held Washington to 17 points scored and just 133 yards passing... Partnered with OLB Kyler Fackrell for a tackle on punt coverage in the first quarter...vs. Dallas (Sept. 19): Totaled a then-seasonbest four tackles (two solo) on a season-high 52 defensive snaps...at Kansas City (Sept. 26): Amassed a career-high six solo tackles in the road winning effort, along with a special teams tackle...Secured his first career interception, picking off QB Patrick Mahomes in the fourth quarter, giving the ball back to the Chargers offense prior to the eventual game-winning drive... Helped anchor a defensive unit that held Chiefs QB Patrick Mahomes to 5.9 yards per attempt, the third-lowest output of his career, as the unit forced four Chiefs turnovers, the most takeaways by the Bolts in a single game since 2018 (Week 17)... vs. Las Vegas (Oct. 4): In his second career start, secured one tackle in pass coverage and one special teams stop on kickoff to commence the second half...Saw action on 21 special teams

	20	21, L	05	Al	NG	EL	ES	СН	AR	GE	R	5			
Data Our	D	Games				kles	V-I				rcept			Fum	
Date Opp. 09/12 at Was	Res.	P/S 1/0	Tot 2	So	<u>AS</u>	Sk	Yd	TFL 0	No.	Yd 0	Lg	TD	PD	FF	FR 0
09/12 at Was	L	1/0		2	2	0.0		ő	ŏ	Ö	_	ő	0	ŏ	ő
09/26 at KC	w	1/0	4	6	ō	0.0	0 0 0	ŏ	ı ĭ	ŏ	_	ŏ	1	ŏ	ŏ
10/04 LV	W	1/1	1	1	ŏ	0.0	ŏ	ŏ		0	_	ŏ	Ö	0	ŏ
10/10 Cle	W	1/0	1	- 1	0	0.0	0	0	0	0	_	0	0	0	0
10/17 at Bal	L	1/0	2	- 1	1	0.0	0	0	0	0	-	0	0	0	0
10/31 NE															
11/07 at Phi 11/14 Min															
11/21 Pit															
11/28 at Den															
12/05 at Cin															
12/12 NYG															
12/16 KC															
12/26 at Hou															
01/02 Den															
01/09 at LV	4.2	6/0	10	10	4	^^	^	^	4	^		_	-	_	^
'21 TOTALS	4-2	6/0	16	12	4	0.0	0	0	1	0	_	0	- 1	0	0

snaps, the second-most by a Charger in the home divisional win over the Raiders...vs. Cleveland (Oct. 10): Notched one solo tackle defensively in the win over Cleveland, while continuing to serve as a stalwart on special teams...Partnered with DL Jerry Tillery to corral RB Kareem Hunt after a seven-yard gain off of the right end...at Baltimore (Oct. 17): Finished the game with two tackles (one solo) including a scramble Ravens QB Lamar Jackson.

				ALO	HI GIL	MAN	NFL S	TATIS	STICS								
			-1	Fackles	_				-	- Inter	cepti	ons –	-	-F	umble	es —	
Year	Team GP	GS	Total	Solo	Asst	Sacks	Yds	TFL	No.	Yds	Lg	TD	PD	FF	FR	Yds	ST Tackles
2020	Los Angeles Chargers15	1	3	1	2	0.0	0	0	0	0		0	0	0	0	0	4
2021	Los Angeles Chargers6	0	16	12	4	0.0	0	0	1	0	_	0	1	0	0	0	5
NFL To	tals 21	1	19	13	6	0.0	0	0	1	0	_	0	1	0	0	0	9



JALEN GUYTON * 15

WIDE RECEIVER | NORTH TEXAS 6-1 | 212 lbs | ALLEN, TEXAS FREE AGENT — 2019 EXPERIENCE: 2ND NFL SEASON 3RD YEAR WITH CHARGERS

2021: Through six games has hauled in nine catches for 121 yards (13.4 avg.), along with four rushes for 32 yards (8.0 avg.), through the first four games...Also has two kickoff returns for 32 yards (16.0 avg.) with a long return of 22 yards...Helped QB Justin Herbert record his ninth career 300-yard performance, hauling in three catches for 49 yards in the season-opening win at Washington... at Washington (Sept. 12): Starting at WR, totaled three receptions for 49 yards (16.3 avg.) with a long catch of 22 yards...Of his three receptions, two went for first downs as the Bolts secured 20 passing first downs on the afternoon...vs. Dallas (Sept. 19): Tallied two catches for 13 yards (6.5 avg.) with a long reception of nine yards...On second-and-seven in the fourth quarter, took an endaround nine yards for a first down, giving the Bolts offense a fresh set of downs...Helped Justin Herbert record 338 yards passing, his 10th career 300-yard performance, which tied the NFL record for most outings of the like through a player's first two seasons...at Kansas City (Sept. 26): Logged one rush on an end-around for a gain of three yards on first-and-10 to close out the first quarter, setting up the first score of the game three plays later...vs. Las **Vegas (Oct. 4):** Served as a threat in the run game, logging two totes for 20 yards (10.0 avg.) with a long rush of 21 yards...Late in the first quarter, took a handoff around the left end for a gain of 21 yards...Also hauled in one catch for nine yards...vs. Cleveland (Oct. 10): Registered two catches for 35 yards (17.5 avg.) with a long of 21 yards...On third-and-five early in the fourth quarter, hauled in a 14-yard grab to grant the Bolts a fresh set of downs, scoring a touchdown on the following play...Each of his two grabs went for first downs for the Chargers offense...Helped Justin Herbert register his 11th career 300-yard outing with his career-high 398 passing yards, marking the most games of the like by any QB in their first two seasons in NFL history...at Baltimore (Oct. 17): Totaled one catch for 15 yards (15.0 avg.) on third-and-seven in the fourth quarter...Helped Justin Herbert become the secondfastest QB to reach 6,000 career passing yards (21 games) in NFL history...Added two kickoff returns for 32 yards (16.0 avg.) with a long return of 22 yards.

	20)21, L	05	AN	GEL	ES	C	HAF	RGE	RS			
		Games	l		eiving			I		shing			Scrim
Date Opp.	Res.	P/S	No.		Avg.	Lg	TD	Att	Yds	Avg.	Lg	TD	Yds
09/12 at Was	W	1/1	3	49	16.3	22	0	0	0	_	_	0	49
09/19 Dal	L	1/0	2	13	6.5	9	0	1	9	9.0	9	0	22
09/26 at KC	W	1/0	0	0	_	_	0	1	3	3.0	3	0	3
10/04 LV	W	1/1	1	9	9.0	9	0	2	20	10.0	21	0	29
10/10 Cle	W	1/0	2	35	17.5	21	0	0	0	_	_	0	35
10/17 at Bal	L	1/0	1	15	15.0	15	0	0	0	_	-	0	15
10/31 NE													
11/07 at Phi 11/14 Min													
11/14 Min 11/21 Pit													
11/21 PIT 11/28 at Den													
12/05 at Cin													
12/03 at CIII													
12/12 NTG													
12/26 at Hou													
01/02 Den													
01/02 Dell													
'21 TOTALS	4-2	6/2	9	121	13.4	22	0	4	32	8.0	21	0	121
		-,-							-				
RETURN STATIS	TICS	•											
		Games		Kickof	f Retu	rns			Punt	Retur	15	_	Ret.
Date Opp.	Res.	Games Played	No.	Kickot Yds		rns	TD O	Att	Punt Yds				Ret. Yds
Date Opp. 09/12 at Was	Res.	Games Played	No.	Kickof Yds	f Retu	rns Lg —	0	0	Punt Yds 0	Retur	ıs Lg	0	Ret. Yds
Date Opp. 09/12 at Was 09/19 Dal	Res. W L	Games Played	No. 0 0	Kickof Yds 0 0	f Retu	rns	0	0	Punt Yds 0	Retur	15	0	Ret. Yds 0 0
Date Opp. 09/12 at Was 09/19 Dal 09/26 at KC	Res. W L W	Games Played 1 1 1	0 0 0	Kickof Yds 0 0	f Retu	rns Lg —	0 0	0	Punt Yds 0 0	Retur	1S Lg — —	0	Ret. Yds 0 0 0
Date Opp. 09/12 at Was 09/19 Dal 09/26 at KC 10/04 LV	Res. W L W	Games Played	0 0 0 0	Kickof Yds 0 0 0	f Retu	rns Lg —	0 0 0	0 0 0	Punt Yds 0 0 0	Retur	ıs Lg	0 0 0	Ret. Yds 0 0 0
Date Opp. 09/12 at Was 09/19 Dal 09/26 at KC 10/04 LV 10/10 Cle 10/10 Cle	Res. W L W	Games Played 1 1 1 1	0 0 0	Kickof Yds 0 0	f Retu Avg. — — — —	rns Lg — — —	0 0	0	Punt Yds 0 0	Retur	1S Lg — —	0	Ret. Yds 0 0 0
Date Opp. 09/12 at Was 09/19 Dal 09/26 at KC 10/04 LV	Res. W L W W	Games Played 1 1 1 1 1	0 0 0 0 0	Kickof Yds 0 0 0 0	f Retu	rns Lg —	0 0 0 0	0 0 0 0	Punt Yds 0 0 0 0 0	Retur	1S Lg — —	0 0 0	Ret. Yds 0 0 0 0
Date Opp. 09/12 at Was 09/19 Dal 09/26 at KC 10/04 LV 10/10 Cle 10/17 at Bal	Res. W L W W	Games Played 1 1 1 1 1	0 0 0 0 0	Kickof Yds 0 0 0 0	f Retu Avg. — — — —	rns Lg — — —	0 0 0 0	0 0 0 0	Punt Yds 0 0 0 0 0	Retur	1S Lg — —	0 0 0	Ret. Yds 0 0 0 0
Date Opp. 09/12 at Was 09/19 Dal 09/26 at KC 10/04 LV 10/10 Cle 10/17 at Bal 10/31 NE	Res. W L W W	Games Played 1 1 1 1 1	0 0 0 0 0	Kickof Yds 0 0 0 0	f Retu Avg. — — — —	rns Lg — — —	0 0 0 0	0 0 0 0	Punt Yds 0 0 0 0 0	Retur	1S Lg — —	0 0 0	Ret. Yds 0 0 0 0
Date Opp. 09/12 at Was 09/12 at KC 10/04 LV 10/10 Cle 10/17 at Bal 11/07 at Phi	Res. W L W W	Games Played 1 1 1 1 1	0 0 0 0 0	Kickof Yds 0 0 0 0	f Retu Avg. — — — —	rns Lg — — —	0 0 0 0	0 0 0 0	Punt Yds 0 0 0 0 0	Retur	1S Lg — —	0 0 0	Ret. Yds 0 0 0 0
Date Opp. 09/12 at Was 09/19 Dal 09/26 at KC 10/04 LV 10/10 Cle 10/17 at Bal 11/07 at Phi 11/14 Min 11/21 Pit 11/28 at Den	Res. W L W W	Games Played 1 1 1 1 1	0 0 0 0 0	Kickof Yds 0 0 0 0	f Retu Avg. — — — —	rns Lg — — —	0 0 0 0	0 0 0 0	Punt Yds 0 0 0 0 0	Retur	1S Lg — —	0 0 0	Ret. Yds 0 0 0 0
Date Opp. 09/12 at Was 09/19 Dal 09/26 at KC 10/04 LV 10/10 Cle 10/17 at Bal 10/31 NE 11/07 at Phi 11/14 Min 11/21 Pit 11/28 at Den 12/05 at Cin	Res. W L W W	Games Played 1 1 1 1 1	0 0 0 0 0	Kickof Yds 0 0 0 0	f Retu Avg. — — — —	rns Lg — — —	0 0 0 0	0 0 0 0	Punt Yds 0 0 0 0 0	Retur	1S Lg — —	0 0 0	Ret. Yds 0 0 0 0
Date Opp. 09/12 at Was 09/19 Dal 010/04 LV 10/10 Cle 10/17 at Bal 11/07 at Phi 11/14 Min 11/21 Pit 11/28 at Den 12/12 NYG	Res. W L W W	Games Played 1 1 1 1 1	0 0 0 0 0	Kickof Yds 0 0 0 0	f Retu Avg. — — — —	rns Lg — — —	0 0 0 0	0 0 0 0	Punt Yds 0 0 0 0 0	Retur	1S Lg — —	0 0 0	Ret. Yds 0 0 0 0
Date Opp. 09/12 at Was 09/19 Dal 09/26 at KC 10/04 LV 10/10 Cle 10/17 at Bal 10/31 NE 11/07 at Phi 11/21 Pit 11/21 Pit 11/28 at Den 12/05 at Cin 12/12 NYG	Res. W L W W	Games Played 1 1 1 1 1	0 0 0 0 0	Kickof Yds 0 0 0 0	f Retu Avg. — — — —	rns Lg — — —	0 0 0 0	0 0 0 0	Punt Yds 0 0 0 0 0	Retur	1S Lg — —	0 0 0	Ret. Yds 0 0 0 0
Date Opp. 09/12 at Was 09/19 Dal 09/26 at KC 10/04 LV 10/10 Cle 10/17 at Bal 10/31 NE 11/07 at Phi 11/21 Pit 11/28 at Den 12/05 at Cin 12/12 NYG 12/16 at Hou	Res. W L W W	Games Played 1 1 1 1 1	0 0 0 0 0	Kickof Yds 0 0 0 0	f Retu Avg. — — — —	rns Lg — — —	0 0 0 0	0 0 0 0	Punt Yds 0 0 0 0 0	Retur	1S Lg — —	0 0 0	Ret. Yds 0 0 0 0
Date Opp. 09/12 at Was 09/19 Dal 09/26 at KC 10/04 LV 10/10 Cle 10/17 at Bal 11/07 at Phi 11/14 Min 11/21 Pit 11/28 at Den 12/12 NYG 12/16 KC 12/26 at Hou 01/02 Den	Res. W L W W	Games Played 1 1 1 1 1	0 0 0 0 0	Kickof Yds 0 0 0 0	f Retu Avg. — — — —	rns Lg — — —	0 0 0 0	0 0 0 0	Punt Yds 0 0 0 0 0	Retur	1S Lg — —	0 0 0	Ret. Yds 0 0 0 0
Date Opp. 09/12 at Was 09/19 Dal 09/26 at KC 10/04 LV 10/10 Cle 10/17 at Bal 10/31 NE 11/07 at Phi 11/21 Pit 11/28 at Den 12/05 at Cin 12/12 NYG 12/16 at Hou	Res. W L W W	Games Played 1 1 1 1	0 0 0 0 0	Kickol Yds 0 0 0 0 0 0 32	f Retu Avg. — — — —	rns Lg — — —	0 0 0 0	0 0 0 0	Punt Yds 0 0 0 0 0	Retur	1S Lg — —	0 0 0	Ret. Yds 0 0 0 0 32

				JALEN	GUYTO	N NFL	STAT	ISTICS					
Year	Team GP	GS	No.	— Re Yds	ceiving Avg.	– Lg	TD	Att	— R Yds	ushing – Avg.	La	TD	— Scrimmage — Yards
2019	Los Angeles Chargers3	0	0	0	Avg.		0	0	0	Avg.	Ly —	0	0
2020	Los Angeles Chargers16	9	28	511	18.3	72t	3	2	Ö	0.0	4	Ö	511
2021	Los Angeles Chargers 6	2	9	121	13.4	22	0	4	32	8.0	21	0	138
NFL To	tals	11	37	632	17.1	72t	3	6	32	5.3	21	0	664



KEMON HALL # 37

CORNERBACK | NORTH TEXAS
5-11 | 190 lbs | CALHOUN CITY, MISS.
DRAFT 2 — 2019
EXPERIENCE: 1ST NFL SEASON
2ND YEAR WITH CHARGERS

2021: On the season, has one solo tackle defensively, while contributing significantly on special teams...at Washington (Sept. 12): Saw action on 14 special teams snaps, helping the Bolts start the season with a Week 1 road victory...vs. Dallas (Sept. 19): On third-and-15, stopped Cowboys TE Blake Jarwin short of the line-to-gain to force Dallas into a fourth-down scenario, one that the Cowboys would not convert on the ensuing play from scrimmage... at Kansas City (Sept. 26): Saw action on five defensive snaps while adding support in the kicking game...vs. Las Vegas (Oct. 4): Secured a career-best two stops on special teams, one on punt coverage and the other on kickoff coverage...vs. Cleveland (Oct. 10): Secured a season-high two special teams tackles, gathering bot stops on kickoff coverage...at Baltimore (Oct. 17): Contributed in the kicking game.

		20	21, L	OS	Al	NG	EL	ES	СН	AR	G	R	5			
			Games	ı			ckles					rcep		3		bles
Date	Opp.	Res.	P/S	Tot	So		Sk		TFL	No.		Lg		PD	FF	FR
09/12 at		W	1/0	0	0	0	0.0	0	0	0	0	_	0	0	0	0
09/19	Dal	L	1/0	1	1	0	0.0	0	0	0	0	_	0	0	0	0
09/26 at		W	1/0	0	0	0	0.0	0	0	0	0	_	0	0	0	0
10/04	LV	W	1/0	0	0	0	0.0	0	0	0	0	_	0	0	0	0
10/10	Cle	W	1/0	0	0	0	0.0		0	0	0	_	0	0	0	0
	Bal	L	1/0	0	0	0	0.0	0	0	0	0	_	0	0	0	0
10/31	NE															
11/07 at																
11/14	Min															
11/21	Pit															
	Den															
12/05 at																
12/12	NYG															
12/16	KC															
12/26 at																
01/02	Den															
01/09 at	LV															
'21 TOTA	LS	4-2	6/0	1	1	0	0.0	0	0	0	0	-	0	0	0	0

				KEM	ON H	ALL NI	FL ST	ATIST	ICS								
Year	Team GP	GS	_ ' ı Total	Tackles Solo	– Asst	Sacks	Yds	TFL	- No.	- Inter Yds	cepti Lg	ions - TD	- PD	– F ⊢ FF	umbl FR		ST Tackles
2021	Los Angeles Chargers6	0	1	1	0	0.0	0	0	0	0	_	0	0	0	0	0	1
NFL To	tals6	0	1	1	0	0.0	0	0	0	0	_	0	0	0	0	0	1



CHRIS HARRIS JR. + 25

CORNERBACK | KANSAS
5-10 | 199 lbs | BIXBY, OKLA.
UFA (DEN) — 2020
EXPERIENCE: 11TH NFL SEASON
2ND YEAR WITH CHARGERS

2021: Started at CB in the season opener, helping the Bolts start the season 1-0 with a road win at Washington, before being listed as inactive for the following two games...Returned to action in Week 5, logging one solo stop...Through three games (two starts) has secured six tackles (four solo)...at Washington (Sept. 12): Started at CB, playing 54 of 55 possible defensive snaps, helping the defensive unit hold Washington to just 17 points scored and just 133 yards passing...vs. Dallas (Sept. 19): Inactive (shoulder)... vs. Cleveland (Oct. 10): In his first game back from injury, saw action on 34 defensive snaps, securing a solo stop in pass defense on Cleveland's final offensive possession, helping secure the Chargers victory...at Baltimore (Oct. 17): Finished the game with five tackles (three solo).

	20	21, L	05	Al	IG	EL	ES	СН	AR	GE	R	5			
Date Opp.	Res.	Games P/S	Tot	60		kles	Vd	TFL	No.			tions		Fum	bles FR
09/12 at Was 09/19 Dal 09/26 at KC	W L W	1/1 0/0 0/0 0/0	0	0	0 Inac	0.0 ctive	_	0	0	0	-	0		0	0
10/04 EV 10/10 Cle 10/17 at Bal 10/31 NE 11/07 at Phi 11/14 Min	W L	1/0 1/1	1 5	1	0 2	0.0	0 0	0	0	0	Ξ	0	0	0	0
11/21 Pit 11/28 at Den 12/05 at Cin 12/12 NYG 12/16 KC															
12/26 at Hou 01/02 Den 01/09 at LV '21 TOTALS	4-2	3/2	6	4	2	0.0	0	0	0	0	_	0	0	0	0

				HRIS	HARR	IS JR.	NFL	STAT	ISTIC	S							
			-1	Fackles	_					- Inte	rcepti	ons –		— F	umble	es —	
Year	Team GP	GS	Total	Solo	Asst	Sacks	Yds	TFL	No.	Yds	Ĺg	TD	PD	FF	FR	Yds	ST Tackles
2011	Denver16	4	29	26	3	1.0	0	1	1	15	15	0	6	0	1	0	6
2012	Denver15	12	29	26	3	2.5	17.5	4	3	144	98t	2	9	0	1	0	0
2013	Denver16	15	29	26	3	0.0	0	5	3	1	1	0	14	0	0	0	0
2014	Denver16	16	44	32	12	1.0	2	5	3	52	38	0	17	1	1	0	0
2015	Denver16	16	64	54	10	0.0	0	4	2	94	74t	1	6	2	0	0	0
2016	Denver16	15	48	41	7	0.0	0	1	2	36	36	0	11	1	1	6	0
2017	Denver16	15	93	66	30	0.0	0	1	2	36	23	0	7	1	0	0	l 0
2018	Denver12	12	75	52	23	1.0	9	1	3	68	153t	1	10	0	0	0	l o
2019	Denver16	16	42	33	9	0.0	0	1	1	11	11	0	6	1	0	0	0
2020	Los Angeles Chargers9	9	37	25	12	0.5	0.5	1	1	51	51	0	2	0	0	0	0
2021	Los Angeles Chargers3	2	7	5	2	0.0	0	0	0	0	_	0	0	0	0	0	0
NFL To	tals 151	132	557	471	88	5.0	29	24	21	508	98t	4	88	6	4	6	0
POSTS	SEASON		-1	Fackles	_					- Inte	rcepti	ons –		- F	umble	es —	
Year	Team GP	GS	Total	Solo	Asst	Sacks	Yds	TFL	No.	Yds	Lg	TD	PD	FF	FR	Yds	ST Tackles
2011	Denver2	1	13	7	6	0.0	0	0	0	0		0	0	0	0	0	0
2012	Denver1	1	3	3	0	0.0	0	0	0	0	_	0	4	0	0	0	0
2013	Denver1	1	2	2	0	0.0	0	0	0	0	_	0	1	0	0	0	0
2014	Denver1	1	3	3	0	0.0	0	0	0	0	_	0	1	0	0	0	0
2015	Denver3	3	15	13	2	1.0	4	1	0	0	_	0	2	0	0	0	0
Postsea	ason Totals8	7	36	28	8	1.0	4	1	0	0		0	8	0	0	0	0



JUSTIN HERBERT * 10

GUARTERBACK | OREGON6-6 | 236 lbs | EUGENE, ORE.
DRAFT 1a — 2020
EXPERIENCE: 2nd NFL SEASON
2nd YEAR WITH CHARGERS

2021: In six starts, completed 161 passes on 246 attempts (65.4) pct.) for 1,771 yards and 14 TDs with four INTs (98.8 rating)...Threw for over 300 yards three games, bringing him to 11 for his career to pass Chiefs QB Patrick Mahomes and Hall of Fame QB Dan Marino for the most by a player in history through the first two seasons of a career...Led the Chargers to a fourth-quarter comeback victory three times, giving him four comeback wins and nine game-winning drives in his career...Orchestrated two of the comeback wins in September, becoming the third-youngest QB to have multiple come-from-behind victories in the opening month of the season since the 1970 NFL-AFL Merger (23 years, 200 days)...Reached 500 completions in the 19th start of his career, faster than any QB in the Super Bowl era (since 1966)... Eclipsed 6,000 passing yards in his 21st career game, good for the second-fastest player to do so in history...Joined Mahomes as the only players through the first 17 starts of a career to eclipse 5,000 passing yards...Became the second player in NFL history to top 4,500 passing yards through the first 16 starts of a career, also ioining Mahomes...Registered his sixth career game of three touchdowns with no INTs, good for the second-most in the Super Bowl era through the first two seasons of a career...With 31 passing first downs on third down, increased his career total to an NFL-best 104 third-down conversions through the air since entering the NFL in 2020... Awards: FedEx Air NFL Player of the Week (Weeks 3, 5)...at Washington (Sept. 12): Led the team to a come-from-behind victory in the fourth quarter, his second-career fourth quarter or overtime comeback win...The come-from-behind win was the ninth by a Chargers QB in a season opener...Finished with 337 passing yards and a TD on 31-of-47 passing (66.0 pct.) with an INT (85.2 rating)...The performance marked his ninth career 300-yard game...Converted 12 third downs through the air, good for the most passing first downs in a single game on third down since Colts QB Andrew Luck in 2012...Completed his fourth pass to WR Mike Williams on an 11-yard curl-route to the right to become the first player in NFL history to complete 400 passes within the first 16 starts of a career...The 337 yards brought him to 4,673 for his career, joining Chiefs QB Patrick Mahomes as the only players ever to top 4,500 yards through 16 career starts... Perfectly lofted a pass in the first half on third-and-three to WR Jalen Guyton over the coverage of CB Kendall Fuller for a 22-yard gain...Threw his three-yard TD in the fourth quarter to Williams on a perfectly place back-shoulder throw to the left with CB Benjamin St-Juste in tight coverage...Led a clock-killing drive of 6:43, converting four third downs through the air...On the first conversion, found WR Keenan Allen for a 17-yard gain up the seam on third-and-16...Eclipsed 300 yards on the day by completing a 19-yard pass to WR KJ Hill Jr., on third-and-three... Sealed the game with a final third-down conversion of nine yards to Allen on a skinny-post before taking three snaps in victory formation...vs. Dallas (Sept. 19): Recorded his second 300-yard game of the season and 10th of his career...The 10 performances of 300-plus vards tie Patrick Mahomes and Dan Marino for the most by any

	20)21, L	OS .	ANG	ELE	S CH	AR	GER	S		
		Games					ssing				
Date Opp	o. Res.	P/S	Att	Cmp	Pct.	Yards	TD	Int	Lg	Sk	Rating
09/12 at Was	s W	1/1	47	31	66.0	337	1	1	23	2	85.2
09/19 Dal	L	1/1	41	31	75.6	338	1	2	42	2	87.2
09/26 at KC	W	1/1	38	26	68.4	281	4	0	43	1	125.0
10/04 LV	W	1/1	38	25	65.8	222	3	Ó	34	2	107.6
10/10 Cle	W	1/1	43	26	60.5	398	4	Ö	72	2	122.0
10/17 at Bal	Ë	1/1	39	22	56.4	195	i	1	26	2	67.8
10/31 NE	-	., .	55		50.4	100				-	07.0
11/07 at Phi											
11/14 Min											
11/21 Pit											
11/28 at Der											
	1										
12/12 NYO	כ										
12/16 KC											
12/26 at Hou											
01/02 Der	1										
01/03 at LV											
'21 TOTALS	4-2	6/6	246	161	65.4	1,771	14	4	72	10	98.8

player in history through their first two seasons...Completed 31 passes on 41 pass attempts (75.6 pct.) for 338 yards and a TD with an INT (87.2 rating)...Set up the scoring pass by rolling right away from pressure in the second quarter to find Mike Williams in the soft spot of the zone for a 27-yard gain on third-and-13...On the next play, threw a quick pass to Williams spread out left, who took it through two attempted tackles for a 12-yard score...Threw three passes of 25-plus yards and tossed four passes on third downs to move the chains and keep drives alive... Eclipsed 5,000 career passing yards, joining Mahomes as the only players to do so through the first 17 starts of a career...Completed 17 of his first 18 passing attempts, including a stretch of 16 consecutive...On his first pass attempt, evaded pressure by rolling to the right and hitting Keenan Allen on a flag-route for 22 yards along the sideline...at Kansas City (Sept. 26): Named FedEx Air NFL Player of the Week in a fan vote...Completed 68.4 percent of his passes (26-of-38) for 281 yards and four TDs (125.0 rating), marking his second career game with four passing scores and his seventh with three or more...Led the team on a come-from-behind win in the fourth quarter, the third of his career and his second of the season...The two comeback wins in September made him the third-youngest (23 years, 200 days) to have multiple come-frombehind wins in a single September since the 1970 NFL-AFL Merger...The comeback win was capped by his fifth career gamewinning drive...The performance was his fifth of three-plus TDs and no INTs, becoming the fifth player to do so in the Super Bowl era (since 1966) within the first two seasons of a career...On the first TD pass, pump-faked to get LB Nick Bolton out of the passing lane and then fire the four-yard score to Keenan Allen...After hitting Austin Ekeler for a 16-yard score later in the guarter, completed a two-point conversion to a wide open Mike Williams to take a 14-0 lead...Stepped up in the pocket away from pressure by DE Mike Danna to convert a fourth-and-four to Allen, keeping a scoring drive alive...Two plays later, fired a 20-yard TD to Williams down the right sideline after the wideout beat CB Mike Hughes on a double-move...On the first play of the team's next

possession, ran a play-action pass and rolled to his left before firing downfield to Williams, who turned the play into a 43-yard gain...Hit Williams in a one-on-one matchup later in the drive on a back-shoulder fade with less than a minute left for a four-yard, game-winning TD...vs. Las Vegas (Oct. 4): Threw for three TDs and 222 yards on 25-of-38 passing (65.8 pct.), registering a 107.6 passer rating...Threw two of his TD passes on third down, bringing him to an NFL-best 17 third-down TD passes since entering the NFL in 2020...The three-TD performance was the eighth of his career...Eclipsed 500 career completions, becoming the only player in the Super Bowl era (since 1966) to do so within the first 20 starts of a career...The three passing scores gave him seven over his first two starts on Monday Night Football, becoming one of just four players ever to do so...Found TE Donald Parham Jr., on a crossing-route in the back of the end zone for the first TD pass... On the second score, fired a 10-yard strike over the defense to TE Jared Cook on a seam-route from the right slot...Tossed the third TD of the day in the waning seconds of the first half, lofting a pass to Austin Ekeler in the right flat over the coverage of LB Denzel Perryman for the 14-yard score...vs. Cleveland (Oct. 10): Voted by fans as the FedEx Air NFL Player of the Week...Set a single-game career high with 398 yards and four TDs on 26-of-43 passing (60.5 pct.) to register a 122.0 passer rating...Added a rushing TD and 29 yards on four attempts (7.3 avg.)...Set the NFL record for 300-yard passing performances over the first two seasons of a career, registering his 11th...With his sixth career game of threeplus TDs and no INTs, set the record for the most by a player

through the first two seasons of a career in the Super Bowl era (since 1966)...Tossed his 18th career TD pass on third down, good for the most since entering the NFL in 2020...On the second TD pass of the day, stood tall on third-and-10 despite pressure from DE Myles Garrett from his right to uncork a 72-yard bomb to Mike Williams...Ran in his TD in the second quarter by stepping up in the pocket away from Garrett and scrambling for the nine-yard score...Converted a third-and-five to Keenan Allen on a cornerroute down the right sideline, escaping the pocket to the right before lofting the pass over CB Troy Hill for a 37-yard gain...Set up the game-winning drive deep in Browns territory by hitting Jared Cook in the left flat for a 29-yard catch-and-run just before the two-minute warning...at Baltimore (Oct. 17): Threw for 195 yards and a TD with an INT on 22-of-39 passing (56.4 pct.) for a 67.8 passer rating... Eclipsed 6,000 career passing yards, doing so in his 21st NFL game to be the second-fastest player in history to reach that mark...Rolled to the right away from pressure by DE Calais Campbell to find Mike Williams for a 26-yard gain in the second quarter, setting up the TD pass on the next play...On the scoring throw, placed the pass to Jared Cook perfectly in the back, right corner of the end zone away from the coverage of ILB Malik Harrison.

				JUSTI	N HE	RBERT	NFL S	STAT	ISTIC	S								
							— Pas	sing –							– Ru	ıshing	_	
Year	Team GP	GS	Att	Cmp	Pct.	Yards	Y/A	TĎ	Int	Lg	Sk	Lost	Rating	Att	Yds	Avg.	Lg	TD
2020	Los Angeles Chargers15	15	595	396	66.6	4,336	7.3	31	10	72t	32	218	98.3	55	234	4.3	31	5
2021	Los Angeles Chargers 6	6	246	161	65.4	1,771	7.2	14	4	72t	10	74	98.8	21	72	3.4	11	1
NFL To	tals	21	841	557	66.2	6.107	7.3	45	14	72t	42	292	98.4	76	306	4.0	31	6



KJ HILL JR. +84

WIDE RECEIVER | OHIO STATE 6-0 | 196 lbs | LITTLE ROCK, ARK. DRAFT 7 — 2020 EXPERIENCE: ROOKIE

2021: Posted a career day receiving in Week 1 en route to a season-opening win at Washington...at Washington (Sept. 12): Hauled in a career-high three catches for 30 yards (10.0 avg.) with a long of 19 yards, helping the offense post 20 points in a winning effort...Secured one first down receiving...Also contributed in the return game as the team's primary punt returner, securing one return for three yards (3.0 avg.)...vs. Dallas (Sept. 19): Provided assistance on offense and in the kicking game...at Kansas City (Sept. 26): Logged one punt return for a zero-yard gain...vs. Las Vegas (Oct. 4): Secured two punt returns for 20 yards (10.0 avg.) with a season-long return of 11 yards...vs. Cleveland (Oct. 10): Returned one punt for a season-high 12 yards...at Baltimore (Oct. 17): Logged three kickoff returns for 50 yards (16.7 avg.) with a long return of 18 yards.

	20)21, L	05	AN	GEL	ES	CI	HAR	RGE	RS			
OFFENSIVE STA	TISTIC	S Games		Per	eiving				Pu	shing			Scrim
Date Opp.	Res.	P/S	No.		Avg.		TD	Att	Yds	Avg.	La	TD	Yds
09/12 at Was 09/19 Dal 09/26 at KC 10/04 LV 10/10 Cle 10/17 at Bal 10/31 NE 11/07 at Phi 11/14 Min 11/21 Pit 11/28 at Den 12/05 at Cin 12/12 NYG 12/12 NYG 12/16 KC 12/26 at Hou 01/02 Den	W L W W L	1/0 1/0 1/0 1/0 1/0 1/0 1/0	3 0 0 0 0 0	30 0 0 0 0 0 0	10.0	19 - - - -	0 0 0 0 0	0 0 0 0 0	0 0 0 0	- - - - -		0 0 0 0 0	30 0 0 0 0
'21 TOTALS	4-2	6/0	3	30	10.0	19	0	0	0	-	-	0	30
RETURN STATIS	TICS	Games		Kickof	f Retu	rns			Punt	Retur			Ret.
RETURN STATIS Date Opp.	TICS Res.	Games Played	No.	Kickof Yds		rns	TD	Att	Punt Yds	Avg.	Lg	TD	Ret. Yds
RETURN STATIS	TICS	Games		Kickof	f Retu	rns Lg			Punt				Ret. Yds 3 6 0 20 12 50

				1/ 1 111	II ID	MEL C	TATIO	TIOO						
				KJ HI	LL JR.	NFL 8	SIAIIS	11168						
				— Re	ceiving	_			-	- Rus	hing —			— Scrimmage —
Year	Team GP	GS	No.	Yds	Avg.	Lg	TD	Att	Yds		Avg.	Lg	TD	Yards
2020	Los Angeles Chargers15	0	7	73	10.4	25	0	0	0)	_	_	0	73
2021	Los Angeles Chargers 6	0	3	30	10.0	19	0	0	0)	_	_	0	30
NFL To	tals	0	10	103	10.3	25	0	0	0)	_	_	0	103
				— Kicko	off Retur	ns —			— P	unt R	Returns	_		— All-Purpose —
Year	Team		No.	Yds	Avg.	Lg	TD	No.	FC	Yds	Avg.	Lg	TD	Yards
2020	Los Angeles Chargers		1	7	7.0	7	0	12	11	83	6.9	30	0	83
2021	Los Angeles Chargers		3	50	16.7	18	0	6	3	41	6.8	12	0	41
NFL To	tals			57	14.3	18	0	18	14	124	6,9	30	0	124



JUSTIN JACKSON * 22

RUNNING BACK | NORTHWESTERN 6-0 | 196 lbs | CAROL STREAM, ILL. DRAFT 7 — 2018 EXPERIENCE: 4TH NFL SEASON 4TH YEAR WITH CHARGERS

2021: Rushed for a season-high 21 yards on four attempts (5.3) avg.) with a long of 7 in Week 2 vs. Dallas...at Washington (Sept. 12): Totaled seven yards on two touches, contributing one rush for five yards (5.0 avg.) with one reception for two yards (2.0 avg.) offensively...Served as a asset in the kicking game, contributing on special teams...vs. Dallas (Sept. 19): In the season opener, accounted for 29 scrimmage yards on five touches (5.8 avg.), securing one catch for eight yards and accounting for 21 yards on four rushes (5.3 avg.)...HelpedJustin Herbert record 338 yards passing, his 10th career 300-yard performance, which tied the NFL record for most outings of the like through a player's first two seasons...at Kansas City (Sept. 26): Logged zero yards on two rushing attempts, providing support on offense and in the kicking game...vs. Las Vegas (Oct. 4): During RB Austin Ekeler's brief absence due to injury, carried the ball three times for a net of -4 yards...Continued to contribute on special teams...vs. Cleveland (Oct. 10): Inactive (groin)...at Baltimore (Oct. 17): Logged one catch for seven yards (7.0 avg.) on a second-and-10 in the second quarter.

	20	21, L	OS	AN	GEL	ES	CI	HAF	RGE	RS			
Date Opp	. Res.	Games P/S	Att		shing Avg.	Lg	TD	No.	Red Yds	eiving Avg.		TD	Scrim Yds
09/12 at Was		1/0	1	5	5.0	5 7	0	1	2	2.0	2	0	7
09/19 Dal 09/26 at KC	L W	1/0 1/0	4 2 3	21 0	5.3 0.0	1	0	0	8	8.0	8	0	29 0
10/04 LV	W	1/1	3	-4	-1.3	ó	ŏ	4	17	4.3	7	ŏ	13
10/10 Cle	W	0/0			nactive	- :							
10/17 at Bal 10/31 NE 11/07 at Phi 11/14 Min 11/21 Pit 11/28 at Den 12/05 at Cin 12/12 NY 12/16 KC 12/26 at Hou 01/02 Den 01/07 at LV	6	1/0	0	0	0.0	0	0	1	7	7.0	7	0	7
21 TOTALS	4-2	5/1	10	22	2.2	7	0	7	34	4.9	8	0	258

			J	USTIN.	JACKS	ON NF	L STA	TISTIC	<u>S</u>				
				— R	ushing –	-			— Re	ceiving	_		— Scrimmage —
Year	Team GP	GS	Att	Yds	Avg.	Lg	TD	No.	Yds	Avg.	Lg	TD	Yards
2018	Los Angeles Chargers13	1	50	206	4.1	20	2	15	135	9.0	19	0	341
2019	Los Angeles Chargers7	0	29	200	6.9	40	0	9	22	2.4	9	0	222
2020	Los Angeles Chargers 9	4	59	270	4.6	36	0	19	173	9.1	34	0	443
2021	Los Angeles Chargers5	1	10	22	2.2	7	0	7	34	4.9	8	0	443 56
NFL To	tals	6	148	698	4.7	40	2	50	364	7.3	34	0	1,062
				— Kicko	off Retur	ns —			— Pun	t Return	s –		— All-Purpose —
Year	Team		No.	Yds	Avg.	Lg	TD	No.	FC Yo	ls Avg.	Lg	TD	Yards
2019	Los Angeles Chargers		5	107	21.4	28	0	0	0		0	0	329
NFL To	tals		5	107	21.4	28	0	0	0		0	0	329



BRENDEN JAIMES * 64

GUARD/TACKLE | NEBRASKA 6-5 | 300 lbs | AUSTIN, TEXAS DRAFT 5 — 2021 EXPERIENCE: ROOKIE

2021: Active, did not play in each of the first two weeks, before being listed as inactive (healthy scratch) Weeks 3 through 6...at **Washington (Sept. 12):** Active, did not play...at **Kansas City (Sept. 26):** Inactive (healthy scratch).

	BRENDEN JAIMES NFL GAMES	
Year	Team GP	GS
2021	Los Angeles Chargers0	0
NFL To	tals 0	0



DERWIN JAMES JR. * 33

SAFETY | FLORIDA STATE
6-2 | 215 lbs | HAINES CITY, FLA.
DRAFT 1 — 2018
EXPERIENCE: 4TH NFL SEASON
4TH YEAR WITH CHARGERS

2021: Opened all six games at S, totaling 50 tackles (35 solo)... Added an INT, 1.5 sacks, two tackles for loss, two passes defensed, two QB hits and two forced fumbles...Is the only AFC player in 2021 to have multiple sacks, an INT and at least 45 tackles on the season...In the Week 5 win, had 16 tackles, including 13 in the first half...His 16 tackles on the day were good for the most by a Charger in a single game since LB Stephen Cooper in 2008...at Washington (Sept. 12): Started at S and was one of two Chargers to play all 55 defensive snaps...Registered eight tackles (seven solo) and broke up a pass...In the first quarter, lined up in the left slot against WR Dyami Brown, covering the receiver across the field before undercutting the route and nearly picking off a pass from QB Ryan Fitzpatrick...Came untouched on a blitz in the third quarter, pressuring QB Taylor Heinicke to throw the ball away...**vs.** Dallas (Sept. 19): Notched his first sack of the season, finishing with seven tackles (five solo), a half-sack, a tackle for loss and a QB hit...The half-sack marked his first since Oct. 14, 2018 at Cleveland as a rookie...Made back-to-back big plays in the third quarter...On the first, dropped WR CeeDee Lamb for a four-yard loss on a gimmick play in the right flat...On the next snap, powered through the blocks of RB Tony Pollard and G Connor Williams to split a sack of QB Dak Prescott with DL Jerry Tillery...Stood up Lamb for a one-yard gain in the fourth quarter after beating a block by WR Amari Cooper...Appeared on all 62 plays on defense after opening the game at S...at Kansas City (Sept. 26): Totaled five tackles (four solo) while appearing on 72 of the 79 defensive snaps...vs. Las Vegas (Oct. 4): Recorded his first INT of the season, returning the ball 15 yards...On the game-sealing INT, stayed underneath the corner-route by TE Darren Waller to pick off the pass along the sideline...Finished with six tackles (three solo) after starting at S...Appeared on all 57 defensive snaps and one on special teams...Closed quickly on a pass to RB Josh Jacobs

	20)21, L	05	Al	NG	EL	ES	СН	AR	GE	R	5			
D	.	Games	l -			kles	V.1				rcep				bles
Date Opp		P/S		So	AS	Sk			No.		Lg	TD		FF	FR
09/12 at Was		1/1	8	7	- 1	0.0	0	0	0	0	_	0	1	0	0
09/19 Dal	L	1/1	7	5	2	0.5	5	- 1	0	0	_	0	0	0	0
09/26 at KC	W	1/1	4 6	3	1		0 5 0 0 4	0	0	0	_	0	0	0 0	2
10/04 LV	W	1/1	6	3	3	0.0	0	0	1	0	_	0	1		0
10/10 Cle	W	1/1	17	9		1.0	4	1	0	0	_	0	0	1	0
10/17 at Bal	L	1/1	8	7	1	0.0	0	0	0	0	_	0	0	1	0
10/31 NE															
11/07 at Phi															
11/14 Min															
11/21 Pit															
11/28 at Den															
12/05 at Cin															
12/12 NYG	i														
12/16 KC															
12/26 at Hou															
01/02 Den															
01/09 at LV															
'21 TOTALS	4-2	6/6	50	35	15	1.5	9	2	1	0	-	0	2	2	2

to stop him for a three-yard gain on a screen-pass...vs. Cleveland (Oct. 10): Totaled a career-high 16 tackles (nine solo), including a four-yard strip-sack, good for the most by a Charger in a single game since S Eric Weddle in 2010...On the sack, sped past TE David Njoku to hit QB Baker Mayfield from the blind side before he could get the pass off, knocking the ball out in the process... In the second quarter, shoved WR Donovan Peoples-Jones aside to corral RB Nick Chubb for a one-yard loss...at Baltimore (Oct. 17): Forced a fumble for the second-straight week...On the play, corralled TE Josh Oliver after a short pass in the middle of the field before stripping the ball free...Added eight tackles (seven solo) and a QB hit on the day.

				ERWI	N JAI	MES J	R. NF	L STA	TISTI	CS							
	— Tackles — — Interceptions — — Fumbles —																
Year	Team GP	GS	Total	Solo	Asst	Sacks	Yds	TFL	No.	Yds	Ĺġ	TD	PD	FF	FR	Yds	ST Tackles
2018	Los Angeles Chargers16	16	105	75	30	3.0	17	4	3	30	23	0	13	0	0	0	0
2019	Los Angeles Chargers5	5	34	23	11	0.0	0	3	0	0	_	0	1	0	0	0	0
2021	Los Angeles Chargers6	6	42	35	15	0.5	9	2	1	0	_	0	1	2	2	0	0
NEL TO	tale 27	27	202	177	56	50	26	9	1	30	22	_	15	2	2	^	0




JUSTIN JONES * 93

DEFENSIVE LINE | NORTH CAROLINA STATE 6-3 | 309 lbs | AUSTELL, GA. DRAFT 3 — 2018 EXPERIENCE: 4TH NFL SEASON 4TH YEAR WITH CHARGERS

2021: Started at DL in the season-opening win at Washington, contributing one solo tackle, which registered as a tackle for loss before departing the game due to injury...lnactive (calf) Weeks 2 and 3 before being placed on Reserve/Injures...at Washington (Sept. 12): Saw action on 16 defensive snaps before sustaining an injury, one that he would not return from...Added one tackle for loss, his lone solo stop of the afternoon, dropping Washington RB Antonio Gibson for a loss of three yards...vs. Dallas (Sept. 29): Inactive (calf).

	2021, L	OS ANGELES CH	ARGERS
Date Opp.	Games Res. P/S	Tackles Tot So As Sk Yd TFL	Interceptions Fumbles No. Yd Lg TD PD FF FR
09/12 at Was 09/19 Dal 09/26 at KC 10/04 LV 10/10 Cle 10/17 at Bal 10/31 NE 11/07 at Phi 11/14 Min 11/21 Pit 11/28 at Den 12/05 at Cin 12/12 NYG 12/16 KC 12/26 at Hou 01/09 at LV	W 1/1 L 0/0 W 0/0 W 0/0 W 0/0 L 0/0	1 1 0 0.0 0 1 - Inactive Inactive Reserve/Injured Reserve/Injured Reserve/Injured -	0 0 - 0 0 0 0
'21 TOTALS	4-2 1/1	1 1 0 0.0 0 1	0 0 - 0 0 0 0

				JUS	TIN J	ONES	NFL S	TATI	STICS								
			-1	ackles	_					- Inter	cepti	ons –		- F	umble	es —	
Year	Team GP	GS	Total	Solo	Asst	Sacks	Yds	TFL	No.	Yds	Lg	TD	PD	FF	FR	Yds	ST Tackles
2018	Los Angeles Chargers15	0	17	7	10	0.5	3.5	0	0	0		0	0	0	0	0	0
2019	Los Angeles Chargers12	12	30	18	12	0.0	0	2	0	0	_	0	1	1	0	0	0
2020	Los Angeles Chargers13	12	34	19	15	1.0	5	5	0	0	_	0	0	0	0	0	0
2021	Los Angeles Chargers1	1	1	1	0	0.0	0	1	0	0	_	0	0	0	0	0	0
NFL To	tals	25	82	45	37	1.5	8.5	8	0	0	_	0	1	1	0	0	0
POST	SEASON		-1	ackles	_				-	- Inter	cepti	ons –	-	-F	umble	es —	
Year	Team GP	GS	Total	Solo	Asst	Sacks	Yds	TFL	No.	Yds	Ĺg	TD	PD	FF	FR	Yds	ST Tackles
2018	Los Angeles Chargers2	2	6	3	3	1.0	3	1	0	0	_	0	0	0	0	0	0
Postse	ason Totals2	2	6	3	3	1.0	3	1	0	0		0	0	0	0		



SENIO KELEMETE * 68

GUARD | WASHINGTON
6-3 | 301 lbs | SEATTLE, WASK
PRACTICE SQUAD (SF) — 2021
EXPERIENCE: 9TH NFL SEASON
1ST YEAR WITH CHARGERS

2021: Signed off of San Francisco's practice squad prior to Week 6, seeing first action as a member of the Chargers in the loss at Baltimore...**at Baltimore (Oct. 17):** Aided protection on one PAT attempt.

Year	Team GP	G
2012	Arizona	
2014	New Orleans	
2015	New Orleans	
2016	New Orleans	
2017	New Orleans	
2018	Houston15	1
2019	Houston1	
2020	Houston14	
2021	Los Angeles Chargers1	
NFL To		4
POSTS	SEASON	
Year	Team GP	G
2017	New Orleans	
2018	Houston1	



LINVAL JOSEPH + 98

DEFENSIVE LINE | EAST CAROLINA 6-4 | 329 lbs | CHRISTIANSTED, U.S. VIRGIN ISLANDS FREE AGENT — 2019 EXPERIENCE: 12TH NFL SEASON 2ND YEAR WITH CHARGERS

2021: A stalwart in the middle of the Chargers defense, anchored the front in all six starts in 2021...Secured first sack as a member of the Bolts in the Week 6 loss at Baltimore...Has amassed 26 tackles (12 solo) through the first six weeks, helping the Bolts start the season with a 4-1 record and 2-0 AFC West Division mark...at Washington (Sept. 12): Secured three tackles (one solo) including a tackle for loss on a run stuff with teammate OLB Joey Bosa...Helped the defense hold Washington to 20 points, earning a road victory in the season opener...vs. Dallas (Sept. 19): Logged three tackles (two solo) in the home opener against the Cowboys...Stopped RB Ezekiel Elliott on a second-and-five in the fourth quarter to force a third-and-one...at Kansas City (Sept. 26): Totaled eight tackles (three solo) in a winning effort at Kansas City, his most in a single game since 2018 and most since joining the Chargers in 2020...Helped anchor a defensive unit that held Chiefs QB Patrick Mahomes to 5.9 yards per attempt, the third-lowest output of his career, as the unit forced four Chiefs turnovers, the most takeaways by the Bolts in a single game since 2018 (Week 17)...vs. Las Vegas (Oct. 4): Added five tackles (three solo), four in run support and a successful corral of QB Derek Carr...vs. Cleveland (Oct. 10): Secured three stops (one solo), all in run support, in the win over Cleveland...at Baltimore (Oct. 17): Secured his first sack as a member of the Chargers taking down Ravens QB Lamar Jackson for a loss of 10 yards in the second quarter...Finished the game with four tackles (two solo).

	20	21, L	OS	Al	NG	ELI	ES	СН	AR	G	R	5			
Date 0	Opp. Res.	Games P/S	Tot	So	Tac As	kles Sk	Yd	TFL	No.	Inte Yd	rcep Lg	tions TD	PD	Fum	bles FR
09/19 D 09/26 at K 10/04 C 10/10 C 10/17 at B 10/31 N 11/07 at P 11/14 M 11/21 P 11/28 at C 12/05 at C 12/12 K 12/16 K 12/26 at H	.V W Cle W Bal L NE hi din Den Cin NYG	1/1 1/1 1/1 1/1 1/1 1/1	3 8 5 3 4	1 2 3 3 1 2	2 1 5 2 2 2 2	0.0 0.0 0.0 0.0 1.0	0 0 0 0 0 10	1 1 0 0 0 1	00000	00000		00000	0 0 0 0 0	0 0 0 0 0	0 0 0 0
01/09 at L	.V	6/6	26	12	14	1.0	10	3	0	0	-	0	0	0	0

				LINVA	L JO	SEPH I	NFL S	TATIS	STICS								
				Tackles						– Inter	conti	ons –			umble	26 —	
Year	Team GP	GS	Total	Solo	Asst	Sacks	Yds	TFL	No.	Yds	Lg	TD	PD	⊢ FF	FR	Yds	ST Tackles
2010	New York Giants6	0	8	6	2	0.0	0	1	0	0		0	0	0	0	0	0
2011	New York Giants 16	15	49	34	15	2.0	15	4	Ŏ	Ö	_	Ō	4	Ŏ	Ö	Ö	Ö
2012	New York Giants16	16	59	33	26	4.0	17	5	0	0	_	0	0	1	2	16	0
2013	New York Giants 15	15	59	34	25	3.0	26	8	Ŏ	Ö	_	Ō	Ö	1	1	0	Ö
2014	Minnesota 16	16	37	28	19	3.0	23	5	Ö	Ö	_	Ö	1	o	0	Ö	Ö
2015	Minnesota 12	12	56	42	14	0.5	4	7	Ö	Ö	_	Ō	1	1	Ö	Ō	Ö
2016	Minnesota 16	16	77	37	40	4.0	21.5	5	Ŏ	Ŏ	_	Ŏ	Ö	3	Ö	Ŏ	Ö
2017	Minnesota 16	16	68	40	28	3.5	23.5	5	Ö	Ö	_	Ö	Ö	Ŏ	1	Ö	Ö
2018	Minnesota 15	15	58	36	22	1.0	15	4	Ö	Ö	_	Ō	Ö	1	1	64	Ö
2019	Minnesota 13	13	44	26	18	3.0	23	6	Ö	Ö	_	Ö	Ö	1	0	0	Ö
2020	Los Angeles Chargers16	16	62	33	29	0.0	Ö	3	Ö	Ö	_	Ö	Ö	o	Ö	Ö	Ö
2021	Los Angeles Chargers6	6	24	13	14	1.0	10	3	Ö	Ö	_	Ō	Ö	Ō	Ö	Ō	Ö
	tals163	160	603	361	252	25.0	178	57	0	0	_	0	6	8	5	80	0
DOCTO	EASON			Tackles						Inter	oomti			_	المامودية	••	
						0	W.I.			– Inter				_	umbl		60 0 - July -
Year	Team GP	<u>GS</u>	Total	Solo	Asst		Yds	TFL	No.	Yds	Lg	TD	PD	FF	<u>FR</u>	Yds	ST Tackles
2012	New York Giants2	0	10	5	5	0.0	0	0	0	0	_	0	1	0	0	0	0
2015	Minnesota	0	3	2	1	0.0	0	0	0	0	_	0	0	0	0	0	0
2017	Minnesota	2	9	6	3	0.0	0	2	0	0	_	0	0	0	0	0	0
2019	Minnesota 2	2	10	5	5	0.0	0	0	0	0	_	0	0	0	0	0	0
Postsea	son Totals9	9	32	18	14	0.0	0	2	0	0	_	0	1	0	0	0	0



JOSHUA KELLEY * 27

RUNNING BACK | UCLA
5-11 | 212 lbs | LANCASTER, CALIF.
DRAFT 4 — 2020
EXPERIENCE: 2ND NFL SEASON
2ND YEAR WITH CHARGERS

2021: Saw first game action of the season in the Week 5 win home win against Cleveland, one week before totaling a season-high four carries for seven yards (1.8 avg.)...Inactive (healthy scratch) from Weeks 1-4...at Washington (Sept. 12): Inactive (healthy scratch)...vs. Cleveland (Oct. 10): Totaled two carries for 17 yards (8.5 avg.) with a long rush of 14 yards...In the third quarter, broke off an 14-yard run off of RG Michael Schofield III on second-and-three to help jumpstart the Chargers' first scoring drive of the second half...at Baltimore (Oct. 17): Totaled four rushed for seven yards (1.8 avg.) with a long of four yards.

	20)21, L	05	ANG	GEL	ES	CI	HAF	RGE	RS			
Date Opp.	Res.		Att		shing Avg.	Lg	TD	No.		eiving Avg.		TD	Scrim Yds
09/12 at Was 09/19 Dal 09/26 at KC 10/04 LV	W L W	0/0 0/0 0/0 0/0		— Ina — Ina	ctive - ctive - ctive -	_							
10/10 Cle 10/17 at Bal 10/31 NE— 11/07 at Phi 11/14 Min 11/21 Pit 11/28 at Den	W L	1/0 1/0	2 4	17 7	8.5 1.8	14 4	0	0 0	0	Ξ	Ξ	0	17 7
12/05 at Cin 12/12 NYG 12/16 KC 12/26 at Hou 01/02 Den 01/07 at LV													
'21 TOTALS	4-2	2/0	6	24	4.0	14	0	0	0	-	-	0	24

				JOSHUA	KELLE	Y NF	L STAT	TISTICS					
Year	Team GP	GS	Att	— R Yds	Rushing – Avg.	- Lg	TD	No.	— R Yds	eceiving · Avg.	– Lg	TD	— Scrimmage — Yards
2020	Los Angeles Chargers14	0	111	354	3.2	33	2	23	148	6.4	35	0	502
2021	Los Angeles Chargers2	0	6	24	4.0	14	0	0	0	_	_	0	24
NFL To	tals	0	117	378	3.2	33	2	23	148	6.4	35	0	526
				– Kicke	off Retur	ns —		ı	— Pur	nt Return:	s –		— All-Purpose —
Year	Team		No.	Yds	Avg.	Lg	TD	No.	FC Y	ds Avg.	Lg	TD	Yards
2020	Los Angeles Chargers		2	39	19.5	21	0	0	0	0 -		0	541

19.5

NFL Totals2

541



COREY LINSLEY • 63

CENTER | OHIO STATE
6-3 | 301 lbs | BOARDMAN, OHIO
UFA (GB) — 2021
EXPERIENCE: 8th NFL SEASON
1st YEAR WITH CHARGERS

2021: Started all six games at C, serving as the centerpoint of the offensive attack...Is one of three offensive linemen to play 100 percent of the team's offensive snaps thus far this season... at Washington (Sept. 12): Started the season opener at C...Saw action on all 81 of the Chargers' offensive snaps, helping keep QB Justin Herbert clean as the second-year signal caller logged his ninth-career 300-yard passing performance, helping the Bolts secure a Week 1 victory...vs. Dallas (Sept. 19): In his first home start as a member of the Bolts, started at C and helped protect Justin Herbert totaled 338 yards passing to secure his 10th career 300-yard performance, tying the NFL record for most outings of the like through a player's first two seasons...at Kansas City (Sept. 26): Started at C, helping secure the Bolts' second road win, and first AFC West Division victory, of the 2021 slate...Kept Justin Herbert clean as the signal-caller orchaestrated his second comefrom-behind fourth-quarter victory behind a four-TD effort...vs. Las Vegas (Oct. 4): Started at C and did not miss an offensive snap, keeping Justin Herbert clean as the signal-caller registered three first-half passing touchdowns, as his seven passing scores on *Monday Night Football* are tied for the second-most by any player through their first two starts on MNF in league history... vs. Cleveland (Oct. 10): Helped protect Justin Herbert as the second-year signal-caller threw for a career-high 398 passing yards, along with four passing scores and a rushing touchdown... Herbert secured his 11th career 300-yard outing, the most by any QB in their first two seasons in NFL history...at Baltimore (Oct. 17): Protected Justin Herbert as he became the second-fastest player in NFL history to eclipse 6,000 (21 games).

	COREY LINSLEY NFL GAMES	
Year	Team GP	GS
2014	Green Bay	16
2015	Green Bay	13
2016	Green Bay	9
2017	Green Bay	16
2018	Green Bay	16
2019	Green Bay	16
2020	Green Bay	13
2021	Los Angeles Chargers6	6
NFL To	tals	105
POSTS	SEASON	
Year	Team GP	GS_
2014	Green Bay	2
2015	Green Bay	2
2016	Green Bay	2 3 2
2019	Green Bay	
2020	Green Bay	2
Postsea	ason Totals11	11

On Reserve/PUP for first seven games of 2016 season. On Reserve/Injured for three games during 2020 season.



TY LONG *1

PUNTER | ALABAMA-BIRMINGHAM 6-2 | 205 lbs | ROSWELL, GA. FREE AGENT — 2019 EXPERIENCE: 3RD NFL SEASON 3RD YEAR WITH CHARGERS

2021: Through six games, has punted 19 times to register an average of 47.8 yards per punt (40.8 net avg.), placing seven punts inside of the opponents' 20-yard line...at Washington (Sept. 12): Opened the season with a 47.0-yard average on two punts with a long of 47 in a Week 1 winning effort on the road... vs. Dallas (Sept. 19): Did not register a punt after the team's lone punt attempt was wiped away due to a Cowboys penalty...at Kansas City (Sept. 26): Logged a season-high four punts for an average of 43.0 yards per attempt (41.3 net) with a long of 55 yards... Placed two punts inside of Kansas City's 20-yard line, as the punt coverage unit held the Chiefs to just seven yards on two returns... vs. Las Vegas (Oct. 4): Punted five times for a 44.2-yard average (39.8 net) with a long of 58 yards...Matched a career-best mark with three punts downed inside of the opponents' 20-yard line... attempted a pass to CB Tevaughn Campbell that fell incomplete... Held for all four of K Tristan Vizcaino's four successful PATs... vs. Cleveland (Oct. 10): Matched a career-long with a punt of 63 yards following the offense's opening possession...Finshed the game with three punts for 159 yards to account a 53.0 avg. (47.3 net.) with one punt landing inside of the Browns' 20-yard line...at Baltimore (Oct. 17): Punted five times and recorded a 52.4-yard average (39.6 net) with a career-long punt of 69 yards towards the end of the first quarter.

	20)21, L	.05	AN	GEL	ES	C	HAF	RGE	RS			
Date O	pp. Res.	GP	No.	Yds	Gross Avg.	Lg	ТВ	In20	Net Yds	Net Avg.	Blk.	Ret.	Yds
09/12 at W	as W	1	2	94	47.0	47	0	0	72	36.0	0	2	22
09/19 D		1	0	0	0.0	_	0	0	0	0.0	0	0	0
09/27 at K		1	4	172	43.0	55	0	2	165	41.3	0	2	7
10/04 L\		1	5 3 5	221	44.2	58	0	3	199	39.8	0	3	22
10/10 C		1	3	159	53.0	63	0	1	142	47.3	0	2	17
10/17 at B		1	5	262	52.4	69	- 1	1	198	39.6	0	3	44
10/31 N													
11/07 at Pl													
11/14 M													
11/21 Pi													
11/28 at D													
12/05 at C													
	YG												
12/16 K													
12/26 at H													
	en												
01/09 at L\													
'21 TOTALS	4-2	6	19	908	47.8	69	1	7	776	40.8	0	12	112

				TY LONG	3 NFL S1	TATISTI	CS						
Year	Team GP	No.	— Gr Yards	oss — Avg.	Lg	— Oppo	nent — Yards	Net A	vg. i	n 20	ТВ	FC	Block
2019	Los Angeles Chargers16	48	2,256	47.0	60	33	252	4	0.9	17	2	8	0
2020	Los Angeles Chargers16	57	2,669	46.8	63	37	564		34.1	12	3	8	3
2021	Los Angeles Chargers 6	19	908	47.8	69	12	112	4	0.8	7	1	0	0
NFL To	tals	124	5,833	47.0	69	82	928		57.7	36	6	16	3
			,					Ì			-		
Year	Team		FG	– Field (Goals — Pct. Lg	Blk	ХР		PAT — Pct.	Block	k		tal — ints
				FGA I			XP 9	_	PAT —	Bloci	k		
2019	Team Los Angeles Chargerstals		7	FGA 1	Pct. Lg	0		_ XPA	PAT — Pct.	Block)		ints
2019	Los Angeles Chargerstals		7 7	FGA 1	Pct. Lg 77.8 51 77.8 51	0	9	XPA 9 9	PAT — Pct. 100.0	()		30 30
2019 NFL To	Los Angeles Chargerstals		7 7	9 7 9 7	Pct. Lg 77.8 51 77.8 51	0 0 - 30	9	XPA 9 9	PAT — Pct. 100.0 100.0	()	Po	30 30 30 ards —
2019	Los Angeles Chargerstals — ()-19 Yards	7 7	9 7 9 7 - 20-29	Pct. Lg 77.8 51 77.8 51 Yards —	0 0 - 30	9 9 -39 Yards —		PAT — Pct. 100.0 100.0 - 40-49	(ards —)) i. F	– 50+ Y	30 30 30 ards —



TREY MARSHALL # 36

DEFENSIVE BACK | FLORIDA STATE 6-0 | 207 lbs | LAKE CITY, FLA. WAIVERS (DEN) — 2021 EXPERIENCE: 3RD NFL SEASON 1ST YEAR WITH CHARGERS

2021: After being listed as inactive (healthy scratch) in Week 1, has served as a significant contributor in the kicking game... Secured first defensive tackle in the Week 6 loss at Baltimore... at Washington (Sept. 12): Inactive (healthy scratch)...vs. Dallas (Sept. 19): Contributed on special teams, while seeing action on one defensive snap...at Kansas City (Sept. 26): Contributed on one snap defensively, while continuting to provide support on special teams...vs. Las Vegas (Oct. 4): Logged 15 special teams snaps...vs. Cleveland (Oct. 10): Inactive (healthy scratch)...at Baltimore (Oct. 17): Partnered with S Alohi Gilman for a tackle of Ravens TE Mark Andrews to close out the third quartr, his lone stop of the game.

2020: Saw action in 12 contests for Denver, primarily contributing on special teams...Registered six tackles on special teams, matching his 2019 output in the kicking game.

2019: Appeared in all 16 games in his second season with the Broncos, starting the final two outings at SS...Amassed 19 tackles (13 solo), forcing one fumble and recovering another defensively... Added a recovered fumble on special teams, providing support on punt coverage... Logged six special teams tackles, a career-best... at Green Bay (Sept. 22): Recorded two stops (one solo) against the Packers...vs. Jacksonville (Sept. 29): While providing support on punt return, displayed alertness by landing on a Broncos fumble, ensuring that Denver retains possession...vs. Detroit (Dec. 22): In his first career start, led the Broncos with nine tackles (five solo) in a winning effort...vs. Oakland (Dec. 29): Closed out the season with seven tackles in a divisional win over the Raiders, totaling a career-high six solo stops...On third-and-five in the second quarter, forced the ball away from Raiders WR Marcell Ateman, corralled the ball, then returned the takeaway 12 yards for his first career defensive forced fumble and fumble recovery. leading to a Broncos touchdown on the ensuing possession.

2019: In his first NFL season, logged two game appearances... After signing with Denver as an undrafted free agent following the 2018 NFL Draft, spent the first 14 weeks of the regular season on the practice squad, before being activated prior to Denver's Week 15 loss to Cleveland...vs. Cleveland (Dec. 15): Made NFL debut.

COLLEGE: Started 24 out of 28 career game appearances at Florida State (2014-17)...Over four seasons, totaled 135 tackles (81 solo), six passes defensed and one sack...Received the starting nod in 11 out of 12 outings as a junior in 2016, ranking third on the Seminoles with 58 tackles (40 solo)...Against No. 3 Clemson, led Florida State with 11 tackles...Started seven of nine outings as a senior in 2017, logging 44 stops (21 solo) and one pass defensed... Started six games as a sophomore in 2015 before missing the remainder of the season due to injury, earning the Atlantic Coast Conference's Defensive Back of the Week recognition following an 11-tackle performance against Wake Forest...Appeared in 11

	20)21, L	OS	Al	NG	EL	ES	СН	AR	G	R	5			
Date Opp.	Res.	Games P/S	Tot	So		kles Sk	Yd	TFL			rcep Lg			Fum	bles FR
09/12 at Was	W	0/0				ctive		_		_		_	_		_
09/19 Dal	L	1/0	0	0		0.0	0	0	0	0	_	0	0	0	0
09/26 at KC 10/04 LV	W	1/0 1/0	0	0		0.0	0	0	0	0	_	0	0	0	0
10/04 LV 10/10 Cle	W	0/0	0			ctive		U	0	U		U	U	"	U
10/10 cle 10/17 at Bal	Ľ	1/0	1	0		0.0	_ 0	0	0	0	_	0	0	0	0
10/17 dt bai 10/31 NE	-	1,0	'	·		0.0	·	·	"	·		·	·	"	·
11/07 at Phi															
11/14 Min															
11/21 Pit															
11/28 at Den															
12/05 at Cin															
12/12 NYG															
12/16 KC															
12/26 at Hou															
01/02 Den															
01/09 at LV '21 TOTALS	4-2	4/0		0		0.0	0	0	0	0			0	0	0

games as a true freshman in 2014, contributing on defense and on special teams.

PERSONAL: Given name Trey Marshall...Born in Lake City, Fla. ... **High School:** Attended Columbia High School in Lake City, Fla. ... Earned first-team all-state honors as a junior in 2012...Despite missing part of the 2013 season due to injury, returned to the lineup and helped Columbia reach the Florida Class 6A Regional Semifinals.

CAREER TRANSACTIONS

2018 Signed by Denver Broncos as undrafted free agent, May 1...Waived by Broncos, Sept. 1...Signed by Broncos to practice squad, Sept. 2...Signed to active roster, Dec. 11.

2020 Re-signed by Broncos as exclusive rights free agent, April 17.

2021 Re-signed by Broncos as exclusive rights free agent, May 18...Waived by Broncos, Aug. 31...Claimed off waivers from Denver, Sept. 1.

TREY MARSHALL NFL STATISTICS

			-1	'ackles	_					– Inter	cepti	ons -	-	- F	umble	es —	
Year	Team GP	GS	Total	Solo	Asst	Sacks	Yds	TFL	No.	Yds	Ĺg	TD	PD	FF	FR	Yds	ST Tackles
2018	Denver	0	0	0	0	0.0	0	0	0	0	_	0	0	0	0	0	0
2019	Denver16	2	19	13	6	0.0	0	0	0	0	_	0	0	1	2	0	6
2020	Denver12	0	0	0	0	0.0	0	0	0	0	_	0	0	0	0	0	6
2021	Los Angeles Chargers5	0	1	0	1	0.0	0	0	0	0	_	0	0	0	0	0	0
NEI To	tale 35	2	20	13	7	0.0	0	0	0	0		0	0	1	2	0	12



TRE' McKITTY * 88

TIGHT END | GEORGIA 6-4 | 246 lbs | WESLEY CHAPEL, FLA. DRAFT 3b — 2021 EXPERIENCE: ROOKIE

2021: Inactive (healthy scratch) from Weeks 1-6...**at Washington** (**Sept. 12**): Inactive (healthy scratch).

			20	21, L	OS	ANC	ELI	ES	CI	HAF	RGE	RS			
ate		Opp.	Res.	Games P/S	No.		eiving Avg.	Lg	TD	Att		shing Avg.	Lg	TD	Scrim Yds
9/12	at		W	0/0			ctive -								
9/19		Dal	L	0/0			ctive –								
9/26			W	0/0			ctive -								
0/04		LV	W	0/0			ctive –								
0/10		Cle	W	0/0			ctive –								
	at	Bal	L	0/0		— Ina	ctive –								
0/31		NE													
07	at														
1/14		Min													
1/21		Pit													
1/28															
2/05	at														
2/12		NYG													
2/16		KC													
2/26	at														
1/02		Den													
1/07 21 TO			4-2	0/0	0	0	0	0	0	0	0		_	0	0
10	AL	.5	4-2	0/0	U	U	U	v	J	U	U	_	_	U	U

				TRE' M	ICKITTY	NFL	STATI	STICS					
Year	Team GP	GS	No.	— R∈ Yds	ceiving Avg.	– Lg	TD	Att	— R Yds	ushing – Avg.	- Lg	TD	— Scrimmage — Yards
2021	Los Angeles Chargers 0	0	0	0			0	0	0			0	0
NFL To	tals	0	0	0	_	_	0	0	0	-	_	0	0




FORREST MERRILL # 91

DEFENSIVE LINE | ARKANSAS STATE 6-0 | 322 lbs | WILLARD, MO. FREE AGENT — 2021 EXPERIENCE: ROOKIE

2021: Has totaled three tackles (two solo) in run support in his two outings for the Bolts...Started the season on the team's practice squad before signing to the active roster prior to Week 4...Secured one solo stop in his NFL debut, contributing in run support...vs. Las Vegas (Oct. 4: In his first NFL game, secured one solo stop...In the fourth quarter, halted RB Josh Jacobs after a two-yard gain on second down to force a third-and-three... vs. Cleveland (Oct. 10): Notched two tackles (one solo) in the winning effort over the Browns...Secured a solo tackle in run support on a critical second-and-two prior to the end of the first half, stopping RB Nick Chubb after a short game to force a third-and-ine...at Baltimore (Oct. 17): Inactive (healthy scratch).

		20	21, L	OS	Al	NG	ELI	S	СН	AR	G	R	5			
Date (Орр.	Res.	Games P/S	Tot	So		ckles Sk	Yd	TFL				tions			bles FR
09/12 at \ 09/19 I 09/26 at I	Dal	W L W	0/0 0/0 0/0		- Pr	actio	e Squ e Squ e Squ	ad –								
10/04 I 10/10	LV	W	1/0 1/0	1 2	1	0	0.0 0.0	0	0	0	0	Ξ	0	0	0	0
10/17 at E 10/31 E	Bal NE	Ë	0/0	_			tive –		Ĭ		Ĭ		Ĭ	ŭ		Ĭ
11/07 at F 11/14 F 11/21 F	Min															
11/28 at [12/05 at (Den															
12/12 I 12/16 I	NYG KC															
	Den															
01/09 at 1 '21 TOTAL S		4-2	2/0	3	2	1	0.0	0	0	0	0	-	0	0	0	0

			KE	ENNET	H MU	RRAY.	JR. N	FL ST	ATIS	TICS							
			-1	Fackles	_					– Inter	cepti	ons –	-	— F	umble	es —	
Year	Team GP	GS	Total	Solo	Asst	Sacks	Yds	TFL	No.	Yds	Lg	TD	PD	FF	FR	Yds	ST Tackles
2021	Los Angeles Chargers2	1	3	2	1	0.0	0	0	0	0	_	0	0	0	0	0	0
NFL To	tals2	1	3	2	1	0.0	0	0	0	0		0	0	0	0	0	0



KENNETH MURRAY JR. + 9

LINEBACKER | OKLAHOMA 6-2 | 241 lbs | HOUSTON, TEXAS DRAFT 1b — 2020 EXPERIENCE: 2ND NFL SEASON 2ND YEAR WITH CHARGERS

2021: Paced the Chargers with a team-high nine tackles (five solo) in the season-opening win at Washington, totaling 20 tackles (12 solo) through the first three weeks...Placed on Reserve/Injured (ankle) prior to Week 4...at Wasington (Sept. 12): Secured a team-high nine tackles (five solo) starting at LB in the center of the Bolts defense...Helped anchor a defensive unit that held Washington to just 133 yards passing...vs. Dallas (Sept. 19): Secured eight tackles (five solo) in the home opener...On Dallas' second series of the fourth quarter, dropped Cowboys RB Ezekiel Elliott for a loss of one yard to register his first tackle for loss of the season...at Kansas City (Sept. 26): Started at LB, notching three tackles (two solo)...Helped anchor a defensive unit that held Chiefs QB Patrick Mahomes to 5.9 yards per attempt, the third-lowest output of his career, as the unit forced four Chiefs turnovers, the most takeaways by the Bolts in a single game since 2018 (Week 17).

	20	21, L	OS	Al	NG	ELI	ES	СН	AR	GE	R	5			
Date Opp.	Res.	Games P/S	Tot	So		kles Sk	Yd	TFL	No.		rcept	tions TD	PD	Fum	bles FR
09/12 at Was 09/19 Dal 09/26 at KC 10/04 LV 10/10 Cle 10/17 at Bal 10/31 NE 11/07 at Phi 11/14 Min 11/21 Pit 11/28 at Den 12/05 at Cin 12/12 NYG 12/12 NYG 12/16 at Hou 01/02 Den	W L W W L	1/1 1/1 1/1 0/0 0/0 0/0	-	- Re	2 1 serve serve	/Inju	0 0 0 red — red —		0 0 0	0 0 0	Ī	0 0 0	0 0 0	0 0 0	0 0 0
'21 TOTALS	4-2	3/3	19	12	7	0.0	0	1	0	0	-	0	0	0	0

			KE	NNET	H MU	RRAY.	JR. N	FL ST	'ATIS'	rics							
			-1	ackles	_				-	- Inter	cepti	ons –		-F	umble	es —	
Year	Team GP	GS	Total	Solo	Asst	Sacks	Yds	TFL	No.	Yds	Ĺġ	TD	PD	FF	FR	Yds	ST Tackles
2020	Los Angeles Chargers16	16	107	68	39	1.0	4	5	0	0	_	0	3	0	0	0	0
2021	Los Angeles Chargers3	3	19	12	7	0.0	0	1	0	0	_	0	0	0	0	0	0
NFL To	tals	19	126	80	46	1.0	4	6	0	0		0	3	0	0	0	0



GABE NABERS * 40

FULLBACK | FLORIDA STATE 6-3 | 235 lbs | HAHIRA, GA. FREE AGENT — 2020 EXPERIENCE: 2ND NFL SEASON 2ND YEAR WITH CHARGERS

2021: Continued to provide reliable assistance on offense and in the kicking game through the first five weeks...Recorded a careerhigh two receptions for 11 yards (5.5 avg.) in the Week 3 win at Kansas City...at Washington (Sept. 12): Saw action on offense and on special teams...On fourth-and-one in the second guarter, plunged forward for a two-yard gain and fresh set of downs for the Chargers offense, leading to an eventual Week 1 Bolts win... vs. Dallas (Sept. 19): Continued to provide support offensively and on special teams...at Kansas City (Sept. 26): Hauled in two catches for 11 yards (5.5 avg.) with a long of eight yards...Helped Justin Herbert orchaestrate his second come-from-behind fourthquarter victory behind a four-TD effort...vs. Las Vegas (Oct. 4): Provided support on special teams and as a blocking back offensively, bringing down Raiders RB Kenyan Drake on kickoff coverage in the second quarter...vs. Cleveland (Oct. 10): Saw action on two offensive snaps while continuing to contribute on special teams...at Baltimore (Oct. 17): In his first start of the season at FB, hauled in one catch for six yards.

	20)21, L	OS	AN	GEL	ES	C	HAF	RGE	RS			
Date Opp.		Games P/S	Att	Ru Yds	shing Avg.	Lg	TD	No.	Yds	eiving Avg.			Scrim Yds
09/12 at Was 09/19 Dal 09/26 at KC 10/04 LV	W L W	1/0 1/0 1/0 1/0	0 0 0 0	0 0 0 0	2.0	_ _ _	0 0 0	0 0 2 0 0	0 0 11 0	5.5	8	0 0 0	2 0 11 0
10/10 Cle 10/17 at Bal 10/31 NE	W L	1/0 1/1	0	0	Ξ	Ξ	0	0	0 0 6	6.0	6	0	0
11/07 at Phi 11/14 Min 11/21 Pit													
11/28 at Den 12/05 at Cin 12/12 NYG													
12/16 KC 12/26 at Hou 01/02 Den													
01/02 Dell 01/07 at LV '21 TOTALS	4-2	6/1	1	2	2.0	2	0	3	17	5.7	8	0	19

				GABE N	IABERS	NFL	STATI	STICS					
				— R	ushing -				— Re	ceiving ·	_		— Scrimmage —
Year	Team GP	GS	Att	Yds	Avg.	Lg	TD	No.	Yds	Avg.	Lg	TD	Yards
2020	Los Angeles Chargers16	5	2	7	3.5	4	0	5	25	5.0	9	2	32
2021	Los Angeles Chargers 6	1	1	2	2.0	2	0	3	17	5.7	8	0	19
NFL To	tals	6	3	9	3.0	4	0	8	42	5.3	9	2	51



NICK NIEMANN * 31

LINEBACKER | IOWA 6-3 | 244 lbs | SYCAMORE, ILL. DRAFT 6a — 2021 EXPERIENCE: ROOKIE

2021: Logged first defensive action in Week 6, securing four tackles (two solo)...Through six games, has served as a primary contributor on special teams...**at Washington (Sept. 12):** Logged 16 special teams plays in his NFL debut, securing a tackle on kickoff coverage...**at Dallas (Sept. 19):** Secured his second special teams tackle, logging the stop on the game's opening kickoff... **at Kansas City (Sept. 26):** Continued to contribute on special teams...**vs. Las Vegas (Oct. 4):** Matched a game-high with two special teams tackles, one occuring on punt coverage and the other as a member of the kickoff cover unit...Saw action on 21 special teams snaps, the second-most by a Charger in the *MNF* divisional win...**vs. Cleveland (Oct. 10):** Saw action on a team-high 27 special teams snaps...**vs. Baltimore (Oct. 17):** Registered four tackles (two solo) in his first defensive action, while continuing to add support on special teams...On a first-and-10 in the fourth quarter, partnered with DL Linval Joseph to corral Ravens RB Le'Veon Bell after a short gain, leading to an evantual Chargers interception two plays later.

	20)21, L	05	A	NG	EL	ES	СН	AR	G	R	5			
Date Opp	. Res.		Tot	So		kles Sk	Yd	TFL	No.			tions TD	PD	Fum	bles FR
09/12 at Was 09/19 Dal 09/26 at KC 10/04 LV 10/10 at Bal 10/31 NE 11/14 Pin 11/14 Pin 11/21 Pin 11/28 at Den 12/05 at Cin 12/16 KC 12/26 at Hou Den	L W W L	1/0 1/0 1/0 1/0 1/0 1/0	0 0 0 0 4	0 0 0 0 2	0 0 0 0 2	0.0 0.0 0.0 0.0 0.0	0 0 0 0 0	0 0 0 0 0	0 0 0 0 0	0 0 0 0 0		00000	0 0 0 0 0	0 0 0 0 0 0	00000
01/09 at LV 121 TOTALS	4-2	6/0	4	2	2	0.0	0	0	0	0	-	0	0	0	0

				NICK	NIEM	IANN N	IFL S	TATIS	TICS								
	_			Fackles						- Inter					umble		
Year	Team GP	GS	Total	Solo	Asst	Sacks	Yds	TFL	No.	Yds	Lg	TD	PD	FF	FR	Yds	ST Tackles
2021	Los Angeles Chargers6	0	4	2	2	0.0	0	0	0	0	_	0	0	0	0	0	2
NFL To	tals6	0	4	2	2	0.0	0	0	0	0	_	0	0	0	0	0	2



STORM NORTON - 74

TACKLE | TOLEDO

6-7 | 317 lbs | TOLEDO, OHIO

FREE AGENT — 2020

EXPERIENCE: 2ND NFL SEASON

2ND YEAR WITH CHARGERS

2021: After appearing in relief of T Bryan Bulaga in the second half of the season opener, has not missed a snap at RT, helping the Bolts start the season with a 4-2 overall mark, going 2-0 in the division..at Washington (Sept. 12): Stepped in at RT for the second half and did not allow a sack of QB Justin Herbert, who went on to record his ninth-career 300-yard performance as the Bolts started the season 1-0...Also contributed on field goal protection...vs. Dallas (Sept. 19): In his first start of the season, started at RT and helped protect Justin Herbert totaled 338 yards passing to secure his 10th career 300-yard performance, tying the NFL record for most outings of the like through a player's first two seasons...at Kansas City (Sept. 26): Started at RT, helping secure the Bolts' second road win, and first AFC West Division victory, of the 2021 slate...Kept Justin Herbert clean as the signal-caller orchaestrated his second come-from-behind fourth-quarter victory behind a four-TD effort...vs. Las Vegas (Oct. 4): Started at RT and did not miss an offensive snap, keeping Justin Herbert clean as the signalcaller registered three first-half passing touchdowns, as his seven passing scores on Monday Night Football are tied for the secondmost by any player through their first two starts on MNF in league history...vs. Cleveland (Oct. 10): Helped protect Justin Herbert as the second-year signal-caller threw for a career-high 398 passing vards, along with four passing scores and a rushing touchdown... Herbert secured his 11th career 300-yard outing, the most by any QB in their first two seasons in NFL history...at Baltimore (Oct. 17): Protected Justin Herbert as he became the second-fastest player in NFL history to eclipse 6,000 (21 games).

	STORM NORTON NFL GAMES	
Year	Team GP	GS
2018	Minnesota	0
2020	Los Angeles Chargers6	3
2021	Los Angeles Chargers6	5
NFL To	tals	8



UCHENNA NWOSU * 42

OUTSIDE LINEBACKER | SOUTHERN CALIFORNIA 6-2 | 251 lbs | CARSON, CALIF. DRAFT 2 — 2018 EXPERIENCE: 4TH NFL SEASON 4TH YEAR WITH CHARGERS

2021: Through six games, has amassed 11 tackles (five solo), along with one sack and six quarterback hits on pass-rushing downs... Secured his first sack of the season in Week 6...at Washington (Sept. 12): Secured one solo stop while also providing two quarterback hits...Logged his solo tackle in run support towards the end of the first quarter...Helped the defensive unit contain Washington's passing game, limiting Washington to just 133 net passing yards...vs. Dallas (Sept. 19): Secured two tackles in the home opener...at Kansas City (Sept. 26): Ran down Chiefs QB Patrick Mahomes on a scramble to secure his lone stop of the game...Helped anchor a defensive unit that held Patrick Mahomes to 5.9 yards per attempt, the third-lowest output of his career, as the unit forced four Chiefs turnovers, the most takeaways by the Bolts in a single game since 2018 (Week 17)...vs. Las Vegas (Oct. 4): Partnered with LB Drue Tranquill to drop RB Josh Jacobs for a short gain on second-and-eight in the opening guarter...Added a quarterback his in pass rush...vs. Cleveland (Oct. 10): Aided on one stop defensively...Partnered with DL Jerry Tillery to halt TE David Njoku for a gain of just on yard after a short pass across the middle on first down...at Baltimore (Oct. 17): Brought down Ravens QB Lamar Jackson for a loss of eight yards on third-and-19 late in the second guarter for his first sack of the season...Finished the game with five tackles (three solo).

	20)21, L	OS	Al	NG	EL	ES	СН	AR	GE	R	5			
	pp. Res.		Tot	So		kles Sk	Yd	TFL	No.		rcep Lg	tions TD	PD	Fum	bles FR
09/12 at W 09/19 D 09/26 at K	al L	1/0 1/1 1/1	1 2 1	1 0 0	0 2 1	0.0 0.0 0.0	0	0	0	0	Ξ	0	0	0	0
10/04 L\ 10/10 C 10/17 at B	/ W le W	1/1 1/1 1/1	1 1 5	1 0 3	0	0.0 0.0 1.0	0 0 0 0 8	0	0	0	Ξ	0	0	0 0	0
10/31 N 11/07 at Pl 11/14 M	E ni in	., .		Ĭ	-		Ĭ	·		Ĭ		Ĭ			Ĭ
11/21 Pi 11/28 at Di 12/05 at Ci 12/12 N	en in														
12/16 Ki 12/26 at H															
01/02 D 01/09 at L\ '21 TOTALS		6/5	11	5	6	1.0	8	1	0	0	-	0	0	0	0

				UCHE	NNA N	IWOSI	J NFL	STAT	ISTIC	CS							
			-1	ackles	_				-	– Inter	cepti	ons -	_	— F	umble	es —	
Year	Team GP	GS	Total	Solo	Asst	Sacks	Yds	TFL	No.	Yds	Lg	TD	PD	FF	FR	Yds	ST Tackles
2018	Los Angeles Chargers16	3	18	12	6	3.5	15.5	3	0	0	_	0	1	0	0	0	10
2019	Los Angeles Chargers16	3	27	21	6	2.0	18	5	0	0	_	0	1	1	0	0	4
2020	Los Angeles Chargers13	4	30	17	13	4.5	26	5	0	0	_	0	2	0	0	0	3
2021	Los Angeles Chargers6	5	5	5	6	1.0	8	1	0	0	_	0	0	0	0	0	0
NFL To	tals	13	84	55	31	11.0	67.5	14	0	0	-	0	4	1	0	0	17
POST	SEASON		-1	ackles	_					– Inter	cepti	ions -	-	- F	umble	es —	
Year	Team GP	GS	Total	Solo	Asst	Sacks	Yds	TFL	No.	Yds	Ĺġ	TD	PD	FF	FR	Yds	ST Tackles
2018	Los Angeles Chargers2	0	5	4	1	1.0	18	1	0	0	_	0	0	1	0	0	2
Postsea	ason Totals2	0	5	4	1	1.0	18	1	0	0	_	0	0	1	0	0	2




AMEN OGBONGBEMIGA → 57

LINEBACKER | OKLAHOMA STATE 6-0 | 231 lbs | CALGARY, ALBERTA, CANADA FREE AGENT — 2021 EXPERIENCE: ROOKIE

2021: Started at LB in the Week 6 loss to Baltimore, pacing the team with eight tackles (three solo)...Secured his first career tackle on special teams in the Week 4 win over the division-rival Raiders on Monday Night Football...Inactive (healthy scratch) in Weeks 1 and 3...Made his NFL debut in Week 2 vs. Dallas, contrbuting on special teams...at Washington (Sept. 12): Inactive (healthy scratch)...vs. Dallas (Sept. 19): In his first career NFL game, saw significan action on special teams...at Kansas City (Sept. 26): Inactive (healthy scratch)...vs. Las Vegas (Oct. 4): Proved reliable in the kicking game, securing his first career tackle...On kickoff coverage in the first quarter, corralled RB Peyton Barber...vs. Cleveland (Oct. 10): Continued to contribute on special teams... at Baltimore (Oct. 17): In his first NFL start, matched a team-best with eight tackles (three solo).

	20)21, L	05	Al	NG	EL	ES	СН	AR	GI	R	5			
Date Opp.	Res.	Games P/S	Tot	So	Tac As	kles Sk	Yd	TFL	No.			tions		Fum	bles FR
09/12 at Was	W	0/0				ctive				_		_	_		
09/19 Dal 09/26 at KC	L W	1/0 0/0	0	0_		0.0 ctive	_ 0	0	0	0	_	0	0	0	0
10/04 LV	W	1/0	0	0		0.0	0	0	0	0	_	0	0	0	0
10/10 Cle	W	1/0	0	0		0.0	0	0	0	0	-	0	0	0	0
10/17 at Bal 10/31 NE	L	1/1	8	3	5	0.0	0	0	0	0	-	0	0	0	0
11/07 at Phi															
11/14 Min															
11/21 Pit 11/28 at Den															
11/28 at Den 12/05 at Cin															
12/03 dt CIII 12/12 NYG															
12/16 KC															
12/26 at Hou															
01/02 Den 01/09 at LV															
'21 TOTALS	4-2	4/1	8	3	5	0.0	0	0	0	0	-	0	0	0	0

			AM	IEN OG	BONG	BEMI	GA NE	L ST/	ATIST	ICS							
Year	Team GP	GS	_ · Total	Tackles Solo	– Asst	Sacks	Yds	TFL	- No.	- Inter Yds	cepti Lg	ions - TD	- PD	⊢ FF	umble FR		ST Tackles
Year 2021	Los Angeles Chargers4	1	8	3	5	0.0	0	0	0	0	_	0	0	0	0	0	0
NFL To	tals4	1	8	3	5	0.0	0	0	0	0	_	0	0	0	0	0	0



MATT OVERTON > 54

LONG SNAPPER | WESTERN WASHINGTON 6-1 | 243 lbs | TRACY, CALIF. FREE AGENT — 2021 EXPERIENCE: 9TH NFL SEASON 2ND YEAR WITH CHARGERS

2021: Handled all snapping responsibilities through the first six games, helping the Bolts secure a perfect 2-0 divisonal record to start the season...at Washington (Sept. 12): Proved reliable with perfect execution on two punt snaps, two field goal snaps and two PATs...vs. Dallas (Sept. 19): Remained consistent on all punt, field goal and extra point snaps, as the long punt attempt was wiped away by a Cowboys penalty...Executed two field goal snaps in the fourth quarter helped the Bolts tie the game on two occasions...at Kansas City (Sept. 26): Successfully executed all punt, field goal and extra point snaps...Provided the snap on K Tristan Vizcaino's fourth quarter 24-yard go-ahead field goal with 2:14 remaining in regulation...Added a tackle on punt coverage in the first quarter...vs. Las Vegas (Oct. 4): Supplied consistent snaps on field goal, helping the unit go a perfect four-for-four on PATs...vs. Cleveland (Oct. 10): Continuted to prove reliable on all field goal, extra point and punt snaps...at Baltimore (Oct. 17): Snapped for five punts, including Ty Long's career-long 69-yard punt in the first quarter, as well as one PAT.

2020: Handled all snapping duties for the Titans over the final nine games of the regular season after signing to Tennessee's practice squad prior to Week 5...Elevated to the active roster prior to Week 9, helping the AFC South Division-champion Titans close out the regular season with a 6-3 mark...In Tennessee's Wild Card Round loss to the Ravens, provided reliable snaps to P Brett Kern who pinned four of his five punts inside of Baltimore's 20-yard line.

2019: Signed to the Chargers in Week 11 before subsequently being released prior to the Bolts' game against the Chiefs in Mexico City.

2018: Executed all snapping obligations for each of the Jaguars' final 11 games in 2018...vs. Indianapolis (Dec. 2): Logged a tackle on punt coverage against his former team, the Colts.

2017: Signed with Jacksonville after the start of training camp, ultimately appearing in nine contests for the eventual AFC South Division-champion Jaguars...In his nine outings, the Jaguars posted a 6-3 record...Sustained an injury in Jacksonville's Week 10 victory, subsequently being placed on Reserve/Injured.

2016: Appeared in all 16 games for Indianapolis, reaching 80-straight games played for the Colts...Logged one tackle on punt coverage in the Colts' Week 17 win at division-rival Jacksonville.

2015: Snapped in all 16 games for the fourth-straight season... Helped K Adam Vinatieri record his 18th career 100-point season, becoming the third player in NFL history to convert 500 field goals...Provided reliable in his snaps to P Pat McAfee, who ranked second in the NFL with a mark of 47.7 yards per punt, notching a 41.7-yard net average...**at Atlanta (Nov. 22):** Delivered the snap on Vinatieri's game-winning field goal over the Falcons, while also adding a stop on punt coverage.

	MATT OVERTON NFL GAMES	
Year	Team	GP
2012	Indianapolis	16
2013	Indianapolis	16
2014	Indianapolis	16
2015	Indianapolis	16
2016	Indianapolis	16
2017	Jacksonville	9
2018	Jacksonville	11
2020	Tennessee	9
2021	Los Angeles Chargers	6
NFL To	tals	115

2014: Handled snapping duties in all 16 regular season games, as well as Indianapolis' three postseason contests, as the Colts won the AFC South Division and posted an 11-win season for the second-straight year...Provided reliable snaps on punt and field goal execution, as P Pat McAfee and K Adam Vinatieri both earned AP NFL All-Pro honors and Pro Bowl recognition...With his assistance, McAfee set single-season Colts records with his 42.8 net punting average and 30 punts downed inside of the opponent's 20-yard line, as Vinatieri connected on 30-of-31 field goal tries and was successful on all 50 PATs, notching 140 points scored on the season.

2013: Named to his first Pro Bowl after providing reliable snaps in all 16 regular season games, plus two postseason outings, for the division-champion Colts...Logged five special teams tackles.

2012: In his first NFL season, snapped in all 16 regular season games for the Colts, as well as Indianapolis' playoff game, registering a career-high six stops in punt coverage on the season...In his first career playoff game, handled snapping duties to P Pat McAfee who averaged 48.5 yards per punt with a long of 53 yards.

UNITED FOOTBALL LEAGUE (2010): Named the United Football League's top-10 players list in 2010...As an expansion team in the UFL in 2010, helped the Omaha Nighthawks claim victory in three of their first four games.

UFL (2009): Handled snapping responsibility on the 6-0 Florida Tuskers, helping the club reach the UFL Championship Game.

INDOOR FOOTBALL LEAGUE (2008): Handled snapping duties for the Tri-Cities Fever, which won four games and finished fifth in their division (NC West).

COLLEGE: Played two seasons at Western Washington (2005-06) after transferring from Diablo Valley College (2003-04)... Named team captain in his final season with Western Washington, handling snapping responsibilities and providing assistance along the defensive line.

PERSONAL: Given name Matthew Thomas Overton...Born in San Leandro, Calif. ...Founder/President of Pros 2 Youth, a non-profit organization based in his hometown of Tracy, Calif. ...Co-owner of Led By Pros Youth Football Academy in Omaha, Neb. with Maurice Clarett...Father, Tom Overton, played college football at Cal-State Hayward...Provided a once in a lifetime experience for Riley Hospital children by supplying suite tickets and limo transportation to a Justin Bieber concert in Indianapolis...Made several visits to patients at IU Simon Cancer Center and Riley Hospital and was a guest at the Race for Riley event...Practices real estate in Tennessee and Indiana...During his time with the Colts, served as a morning show personality on 95.5 WFMS The Country Station...High School: Attended Tracy (Calif.) High in Tracy, Calif., earning honorable mention San Joaquin Athletic Association All-Star as a senior.

CAREER TRANSACTIONS

- 2010 Signed by Seahawks as free agent, Feb. 10...Waived by Seahawks, March 15...Re-signed by Seahawks, April 28... Waived by Seahawks, Aug. 4.
- **2012** Signed by Indianapolis Colts as free agent, April 2.
- **2015** Signed contract extension, March 3.
- **2017** Released by Colts, May 1...Signed by Jacksonville Jaguars as free agent, Aug. 3.
- 2018 Re-signed by Jaguars as free agent, Oct. 12.
- 2019 Signed contract extension, March 7...Released by Jaguars, Sept. 1...Signed by Los Angeles Chargers as free agent, Nov. 15...Released by Chargers, Nov. 18.
- 2020 Signed by Tennessee Titans to practice squad, Oct. 12... Activated from practice squad, Nov. 7...Reverted to practice squad, Nov. 9...Activated from practice squad, Nov. 12...Reverted to practice squad, Nov. 13...Activated to practice squad, Nov. 21...Reverted to practice squad, Nov. 23...Signed to active roster, Nov. 28.
- 2021 Signed by Chargers as free agent, Aug. 16.



JOSHUA PALMER * 5

WIDE RECEIVER | TENNESSEE
6-1 | 210 lbs | BRAMPTON, ONTARIO, CANADA
DRAFT 3a — 2021
EXPERIENCE: ROOKIE

2021: Through six games of his rookie season, has secured six catches 68 yards (9.7 avg.) with a long of 17 yards...Of his six receptions, three have gone for first downs...In his NFL debut, secured one catch for 17 yards to sustain a second-quarter drive for the Chargers, leading to an eventual season-opening victory... Secured a career-high two catches for 21 yards (10.5 avg.) in Week 2, only to match the catch output two weeks later in a Week 5 win vs. Cleveland...at Washington (Sept. 12): Logged one catch for 17 yards (17.0 avg.) on first-and-10 to help sustain an 18-play scoring drive before the culmination of the first half...vs. Dallas (Sept. 19): Totaled two receptions for 21 yards (10.5 avg.) with a long of 16 yards in the home opener...Helped QB Justin Herbert record 338 yards passing, his 10th career 300-yard performance, which tied the NFL record for most outings of the like through a player's first two seasons...at Kansas City (Sept. 26): Contributed primarily on special teams, while logging 10 offensive snaps... vs. Las Vegas (Oct. 4): Saw action on seven snaps offensively in the home win over the division-rival Raiders... vs. Cleveland (Oct. 10): Matched his season-best with two receptions for 12 yards (6.0 avg.) with a long of seven yards...On second-and-10 in the fourth quarter, corralled a five-yard pass along the left sideline to set the Chargers up with a third-and-five that led to an eventual touchdown...Contributed to Justin Herbert's 11th career 300-yard outing, the most by any QB in their first two seasons in NFL history, as Herbert finished the day with a career-best 398 passing yards...vs. Baltimore (Oct. 17): Secured one catch for eight yards (8/0 avg.) on a third-and-seven to move the chains for the Chargers offense.

	20	21, L	OS	AN	GEL	ES	CI	HAF	RGE	RS			
Date O	pp. Res.	Games P/S	No.	Yds	eiving Avg.	Lg	TD	Att	Yds	shing Avg.	Lg	TD	Scrim Yds
09/12 at W 09/19 Da		1/0 1/0	1 2	17 21	17.0 10.5	17 16	0	0	0	-	-	0	17 21
09/19 Da		1/0		0	10.5	10	0	0	0	Ξ	Ξ	0	0
10/04 LV		1/0	0 0 2	Ö	_	_	ŏ	ŏ	0	_	_	ŏ	ŏ
10/10 CI	e W	1/0		12	6.0	7	0	0	0	-	_	0	12
10/17 at Ba		1/0	1	8	8.0	8	0	0	0	-	_	0	8
10/31 NI 11/07 at Ph													
11/14 Mi													
11/21 Pi													
11/28 at De													
12/05 at Ci													
12/12 N° 12/16 KG	YG												
12/26 at H													
01/02 De													
01/07 at LV		2/2										_	
'21 TOTALS	4-2	6/0	6	58	9.7	17	0	0	0		_	0	58

				J	SHUA	PALME	ER NF	L STAT	ISTICS						
	— Receiving — — Rushing — — Scrimmage —														
Year	Team G	P GS		No.	Yds	Avg.	Lg	TD	Att	Yds	Avg.	Lg	TD	Yards	
2021	Los Angeles Chargers	6 0		6	58	9.7	17	0	0	0	_	_	0	58	
NEI To	tals	6 0		6	52	9.7	17	0	0	0			0	52	



DONALD PARHAM JR. * 89

TIGHT END | STETSON

6-8 | 237 lbs | LAKELAND, FLA.

FREE AGENT — 2020

EXPERIENCE: 2ND NFL SEASON

2ND YEAR WITH CHARGERS

2021: Found the end for the second straight week after 22-yard catch-and-run first-quarter touchdown, marking the first of QB Justin Herbert's four passing scores in the Week 5 win over Cleveland...In Week 4 against Las Vegas, hauled in his first receiving touchdown of the season, finding the end zone on the game's opening possession to give the Bolts an early advantage... Through six games (four starts), has seven receptions for 75 yards (10.7 avg.) with a long of 22 yards...Of his first 13 career receptions, four have gone for touchdowns....at Washington (Sept. 12): Saw action on 14 offensive snaps, helping provide protection for QB Justin Herbert as the second-year signal-caller registered his ninth-career 300-yard outing...vs. Dallas (Sept. 19): Contributed on offense and on special teams...at Kansas City (Sept. 26): Logged first catch of the season, a 19-yard reception in the second quater, to move the chains and set up the Bolts offense for the first score of the game two plays later...Helped Justin Herbert orchaestrate his second come-from-behind fourthquarter victory behind a four-TD effort...vs. Las Vegas (Oct. 4): Secured his first receiving TD of the season on a 10-yard toss on the game's opening possession, giving Los Angeles an early lead... Contributed to Justin Herbert's three-TD output, giving the signalcaller seven passing scores in his first two MNF appearances, which ties as the second-most by any player in league annals... vs. Cleveland (Oct. 10): Totaled two catches for 29 yards (14.5 avg.), incluing a long score of 22 yards...Secured his sixth career touchdown on his 13th career reception...Continued to serve as a reliable target for Justin Herbert who threw for a career-high 398 yards in the game, marking his record-setting 11th 300-yard passing outing...at Baltimore (Oct. 17): Hauled in two catches for 10 yards (5.0 avg.).

	20	21, L	05	AN	GEL	ES	CI	HAF	RGE	RS			
Date Opp.	W L W W W L	Games P/S 1/0 1/1 1/1 1/0 1/1 1/1 1/1	No. 0 0 1 3 2 2	Yds 0 0 19 17 29 10	19.0 8.5 14.5 5.0	Lg - 19 13 22t 5	0 0 0 1 1 0	Att 0 0 0 0 0 0 0 0 0 0 0 0 0 0 0 0 0 0	Yds 0 0 0 0 0	shing Avg. — — — —	Lg	00000	Scrim Yds 0 0 19 17 29 10
'21 TOTALS	4-2	6/4	7	75	10.7	22t	2	0	0		-	0	75

			DON	IALD P	ARHAM	JR. I	VFL ST	ATISTI	CS						
	— Receiving — — Rushing — — — Scrimmage —														
Year	Team GP	GS	No.	Yds	Avg.	Lg	TD	Att	Yds	Avg.	Lg	TD	Yards		
2020	Los Angeles Chargers13	5	10	159	15.9	26	3	0	0	_	_	0	159		
2021	Los Angeles Chargers 6	3	9	75	10.7	22t	2	0	0	-	_	0	75		
NFL To	tals	9	19	234	13.8	26	5	0	0	_	_	0	234		



TREY PIPKINS III - 79

TACKLE | SIOUX FALLS
6-6 | 307 lbs | APPLE VALLEY, MINN.
DRAFT 3 — 2019
EXPERIENCE: 3RD NFL SEASON
3RD YEAR WITH CHARGERS

2021: Through the first six games, remains reliable as an extra offensive linemen in certain personnel sub-packages, with consistent support on the field goal protection unit...at Washington (Sept. 12): Registered six offensive snaps as an extra lineman, while also helping to protect on the field goal unit, in the Week 1 victory...vs. Dallas (Sept. 19): Saw action on four offensive snaps...Continued to provide protection on the field goal unit, as K Tristan Vizcaino connected on two field goals in the second half to tie the game on two occasions...at Kansas City (Sept. 26): Logged a season-high nine offensvie snaps as an extra offensive lineman...Remained consistent on the field goal protection unit, as Tristan Vizcaino nailed a 24-yard field goal try to tie the game in the fourth quarter, leading to QB Justin Herbert's second comefrom-behind fourth-quarter win of the season...vs. Las Vegas (Oct. 4): Helped the field goal unit go a perfect four-for-four on PATs... vs. Cleveland (Oct. 10): Aided the protection on five PATs...at Baltimore (Oct. 17): Saw action on two snaps offensively, as well as one PAT attempt.

	TREY PIPKINS III NFL GAMES	
Year	Team GP	GS
2019	Los Angeles Chargers13	3
2020	Los Angeles Chargers13	5
2021	Los Angeles Chargers6	0
NFL To	tals	8



SCOTT QUESSENBERRY * 61

CENTER/GUARD | UCLA 6-3 | 310 lbs | LA COSTA, CALIF. DRAFT 5 — 2018 EXPERIENCE: 4TH NFL SEASON 4TH YEAR WITH CHARGERS

2021: Proved reliable on the field goal protection unit through the first six weeks...at Washington (Sept. 12): Assisted on the field goal protection unit as K Tristan Vizcaino perfectly executed two field goal attempts and both of his PATs...vs. Dallas (Sept. 19): Continued to provide protection on the field goal unit, as K Tristan Vizcaino connected on two field goals in the second half to tie the game on two occasions...at Kansas City (Sept. 26): Remained consistent on the field goal protection unit, as Tristan Vizcaino nailed a 24-yard field goal try to tie the game in the fourth quarter, leading to QB Justin Herbert's second come-frombehind fourth-quarter win of the season...vs. Las Vegas (Oct. 4): Helped the field goal unit go a perfect four-for-four on PATs...vs. Cleveland (Oct. 10): Aided the protection on five PATs...at Baltimore (Oct. 17): Saw action on one PAT attempt.

Year	Team GP	G
2018	Los Angeles Chargers15	
2019	Los Angeles Chargers16	
2020	Los Angeles Chargers16	
2021	Los Angeles Chargers6	
NFL To	tals 53	
	REAGON	
POST:	JEM3VII	
	Team GP	G
		G



LARRY ROUNTREE III * 35

RUNNING BACK | MISSOURI 5-10 | 211 lbs | RALEIGH, N.C. DRAFT 6b — 2020 EXPERIENCE: ROOKIE

2021: Through five games played, has totaled 60 yards on 24 rushing attempts (2.5 avg.) with a long of 13 yards with one catch for a loss of one yard...In the kick return phase, has 117 yards on seven kickoff returns (16.7 avg.) with a long return of 24 yards... at Washington (Sept. 12): Logged eight carries for 27 yards (3.4 avg.) with a long of 13 yards in his NFL debut...Tallied his 13-vard first-down carry on Los Angeles' 10-play game-opening scoring drive, helping lead to the eventual season-opening win...vs. Dallas (Sept. 19): Hauled in first career reception (-1 yard) and added a rushing attempt (-1 yard), while helping Justin Herbert record 338 yards passing, his 10th career 300-yard performance, which tied the NFL record for most outings of the like through a player's first two seasons...at Kansas City (Sept. 26): On the ground, totaled four rushes for three yards (0.8 avg.)...Logged two kickoff returns for 37 yards (18.5 avg.) with a long return of 20 yards...Helped Justin Herbert orchaestrate his second come-from-behind fourthquarter victory behind a four-TD effort...vs. Las Vegas (Oct. 4): Logged a career-high 11 carries for 31 yards (2.8 avg.) with a long rush of nine yards and three first downs on the ground...On special teams, totaled 35 yards on two kickoff returns (18.0 avg.) with a career-long return of 24 yards...vs. Cleveland (Oct. 10): Logged three kickoff returns for 45 yards (15.0 avg.) with a long return of 16 yards...at Baltimore (Oct. 17): Inactive (healthy scratch).

	20	21, L	OS	AN	GEL	ES	CI	HAF	RGE	RS			
Date Opp.	Res.	Games P/S	Att	Yds	shing Avg.	Lg		No.	Yds	eiving Avg.			Scrim Yds
09/12 at Was 09/19 Dal 09/26 at KC 10/04 LV 10/10 Cle 10/17 at Bal 10/31 NE 11/07 at Phi 11/14 Min 11/128 at Den 12/05 at Cin 12/16 KC 12/16 KC 12/16 at Hou 01/02 Den	W L W W L	1/0 1/0 1/0 1/0 1/0 1/0 0/0	8 1 4 11 0	27 -1 3 31 0 - Ir	3.4 -1.0 0.8 2.8 0.0 nactive	13 -1 4 9 0	0 0 0 0	0 1 0 0 0	0 -1 0 0	-1.0 	-1	0 0 0 0	27 -2 3 31 0
01/07 at LV '21 TOTALS	4-2	5/0	24	60	2.5	13	0	0	0	-	-	0	59
RETURN STATIS													
REIGHT SIMIS	TICS	Games		Kickof	f Dotu	me			Dunt	Datur	16		Dot
Date Opp.	Res.	Games Played	No.		Avg.	Lg	TD	Att	Yds	Returr Avg.	Lg		Ret. Yds
			No. 0 0 2 2 3 0				TD 0 0 0 0 0 0 0 0 0 0 0 0 0 0 0 0 0 0 0	Att 0 0 0 0 0 0 0 0 0 0 0 0 0 0 0 0 0 0				TD 0 0 0 0 0 0 0 0 0 0 0 0 0 0 0 0 0 0 0	9 Yds 0 0 37 35 45 0

			LAF	RRY RO	UNTRE	E III N	IFL ST	ATISTIC	S						
Von	— Rushing — — Receiving — — Scrimmage — Year Team GP GS No. Yds Avg. Lg TD Att Yds Avg. Lg TD Yards														
rear	i eam GP	us	MO:	TUS	Avg.	Lg	עו	Att	TUS	Avg.	Lg	עו	tarus		
2021	Los Angeles Chargers5	0	24	60	2.5	13	0	1	-1	-1.0	-1	0	59		
NFL To	tals	0	24	60	2.5	13	0	1	-1	-1.0	-1	0	59		



CHRIS RUMPH II + 94

OUTSIDE LINEBACKER | DUKE 6-2 | 244 lbs | GAINESVILLE, FLA. DRAFT 4 — 2021 EXPERIENCE: ROOKIE

2021: Appeared in all six games, primarily contributing on special teams and seeing action defensively...at Washington (Sept. 12): Saw action on one defensive snap with contributions primarily in the kicking game, logging 16 special teams snaps played... vs. Dallas (Sept. 19): Saw action on six defensive snaps, while continuing to add value in the kicking game...at Kansas City (Sept. 26): Saw action on a career-high 24 defensive snaps, logging two tackles (one solo)...Added one tackle on punt coverage...Helped anchor a defensive unit that held Chiefs QB Patrick Mahomes to 5.9 yards per attempt, the third-lowest output of his career, as the unit forced four Chiefs turnovers, the most takeaways by the Bolts in a single game since 2018 (Week 17)...vs. Las Vegas (Oct. 4): Secured one solo stop in run defense of RB Josh Jacobs in the second quarter...Continued to contribute on special teams... Saw action on a team-best 22 special teams snaps, helping the Bolts secure a divisional win on Monday Night Football...vs. Cleveland (Oct. 10): Saw action on four defensive snaps, primarily contributing on special teams...at Baltimore (Oct. 17): Notched one tackle, a solo stop of RB Le'Veon Bell, as well as one special teams tackle on kickoff coverage.

	20)21, L	OS	Al	NG	EL	ES	СН	AR	G	R	5			
Date Opp.	Res.	Games P/S	Tot	So		kles Sk	Yd	TFL	No.		rcep Lg	tions TD	PD	Fum	bles FR
09/12 at Was 09/19 Dal 09/26 at KC 10/04 LV 10/10 Cle 110/17 at Bal 10/31 NE 11/07 at Phi 11/21 Pit 11/28 at Den 12/05 at Cin 12/12 NYG 12/16 KC 112/26 at Hou	W L W W L	1/0 1/0 1/0 1/0 1/0 1/0	0 0 2 1 0 1	0 0 1 1 0 1	0 0 1 0 0 0	0.0 0.0 0.0 0.0 0.0	0 0 0 0 0	0 0 0 0 0	0 0 0 0 0 0	00000		0 0 0 0 0	0 0 0 0 0	0 0 0 0 0 0	0 0 0 0
01/02 Den 01/09 at LV '21 TOTALS	4-2	6/0	4	3	1	0.0	0	0	0	0	_	0	0	0	0

				CHRIS	RUM	IPH II I	NFL S	TATIS	STICS								
Year	— Tackles — — Interceptions — — Fumbles — Year Team GP GS Total Solo Asst Sacks Yds TFL No. Yds Lg TD PD FF FR Yds ST Tackles																
2021	Los Angeles Chargers6	0	4	3	1	0.0	0	0	0	0	_	0	0	0	0	0	1
NFL To	tals6	0	4	3	1	0,0	0	0	0	0	_	0	0	0	0	0	1



ASANTE SAMUEL JR. + 26

CORNERBACK | FLORIDA STATE
5-11 | 180 lbs | FORT LAUDERDALE, FLA.
DRAFT 2 — 2021
EXPERIENCE: ROOKIE

2021: Through six starts, ranks tied for first in the NFL with two interceptions and is second with five passes defensed...His two interceptions tie for the most by any Chargers defender through their first three games in franchise history, while he's the youngest player to record an interception (twice) in club annals... Awards: NFL Offensive Rookie of the Month (September)...Pepsi Zero Sugar Rookie of the Week (Weeks 2, 3)...at Washington (Sept. 12): Started at CB, logging four tackles (three solo), including a tackle for loss in run support...On LB Kyzir White's forced fumble deep in Washington territory, which led to a Chargers score, provided the initial hit on RB Antonio Gibson...On third-and-10 in the fourth quarter, provided coverage on WR Dyami Brown, dropping Brown or a loss of two yards and forcing Washington to settle for a field goal try...Provided coverage for a defensive unit that held Washington to 133 net passing yards in the season-opening win... vs. Dallas (Sept. 19): Picked off Cowboys QB Dak Prescott to secure his first career interception...Added three passes defensed in coverage, along with four tackles (three solo)...at Kansas City (Sept. 26): Picked off Chiefs QB Patrick Mahomes for his second interception in as many weeks to lead all NFL rookies, ranking tied for second in the league...Added two tackles (one solo) in the road win at Kansas City...Helped anchor a defensive unit that held Mahomes to 5.9 yards per attempt, the third-lowest output of his career, as the unit forced four Chiefs turnovers, the most

	20	21, L	05	Al	NG	EL	ES	СН	AR	G	R	5			
Date Opp. 09/12 at Was 09/19 Dal 09/26 at KC 10/04 LV 10/10 Cle 10/17 at Bal 11/07 at Phi 11/21 Pit 11/28 at Den 12/12 NYG 12/12 NYG 12/12 KC 12/26 at Hou 01/02 Den	Res. W L W W L	Games p/S 1/1 1/1 1/1 1/1 1/1 1/1 1/1 1/1	4 4 1 4 3 4 4	\$0 3 3 0 3 3 3 3	1 1 1 1 0	kles	Yd 0 0 0 0 0 0 0 0 0 0 0 0 0 0	TFL 1 0 0 0 0	No. 0 1 1 0 0 0	Inte Yd	rcep Lg - - - - -	0 0 0 0 0 0	0 3 1 1 0 0	Fum FF 0 0 0 0 0	bles
'21 TOTALS	4-2	6/6	20	15	5	0.0	0	- 1	2	26	26	0	5	0	0

takeaways by the Bolts in a single game since 2018 (Week 17)... vs. Las Vegas (Oct. 4): Added one pass defensed and four tackles (three solo) to his season tally, continuing to lead all NFL rookies in passes defensed and INTs...vs. Cleveland (Oct. 10): Secured three solo stops in pass coverage...at Baltimore (Oct. 17): Saw action on a team-high 65 defensive snaps, securing four tackles (three solo).

			AS	SANTE	SAM	UEL JE	R. NFI	L STA	TISTI	CS							
Year	— Tackles —																
2021	Los Angeles Chargers6	6	21	14	7	0.0	0	1	2	26	26	0	5	0	0	0	0
NFL To	tals6	6	21	14	7	0.0	0	1	2	26	26	0	4	0	0	0	0



MICHAEL SCHOFIELD III - 72

GUARD/TACKLE | MICHIGAN
6-6 | 301 lbs | ORLAND PARK, ILL.
FREE AGENT — 2021
EXPERIENCE: 8TH NFL SEASON
4TH YEAR WITH CHARGERS

2021: Following an injury to G Oday Aboushi in Week 5, filled in at RG and played the remaining 70 offensive snaps in a winnin effort over Cleveland...Joined the Chargers prior to Week 2, seeing action in the Week 3 win at Kansas City...vs. Dallas (Sept. 19): Inactive (healthy scratch)...at Kansas City (Sept 26): Logged first action of the season with the Bolts, contributing on the field goal protection unit...vs. Las Vegas (Oct. 4): Saw action on a season-high 10 offensive snaps, aiding as an extra offensive lineman...vs. Cleveland (Oct. 10): Entered the game on the second offensive series and played out the remainder of the contest at RG, helping the Chargers advance to 4-1 on the season...at Baltimore (Oct. 17): Started at RG and protected Justin Herbert as he became the second-fastest player in NFL history to eclipse 6,000 (21 games).

2020: Appeared in 11 games for the Carolina Panthers, logging three starting nods...Started the season at LG in each of Carolina's first two games...Started Week 17 at LT.

2019: Started all 16 games at RG, blocking for RB Austin Ekeler to become the second-ever Charger to post 100 yards rushing and receiving in a single game (Lionel James, 1985)...Paved the path for Ekeler to total the most yards from scrimmage by a RB over the first two games in a season in team annals with 287 yards and to post 100-plus scrimmage yards and a TD in three of the first four contests...Protected Rivers to move to No. 6 on the all-time passing yards list...vs. Indianapolis (Sept. 8): Blocked for Austin Ekeler to become the fifth player in the last decade to post 150-plus yards from scrimmage and three scrimmage TDs in a season opener...Kept Philip Rivers upright to throw for 333 yards and three TDs while completing 73.5 percent of his passes (121.3 rating)...Paved the way for a rushing attack that averaged 6.0 yards-per-attempt...Blocked LB Anthony Walker on a screen pass to Ekeler that ended up being a 55-yard TD... Threw a block on LB Darius Leonard to help Ekeler score a TD on a game-winning seven-yard carry...Blocked on two running plays for RB Justin Jackson to gain 20-plus yards...at Detroit (Sept. 15): Blazed the trail for another efficient rushing attack that posted 137 yards and a score on 5 attempts (5.5 avg.)...at Miami (Sept. 29): Kept Philip Rivers upright to throw for 310 yards and two TDs while registering a 131.9 pass rating, giving the Bolts a 29-0 record when Rivers eclipses a 130 rating...vs. Denver (Oct. 6): Kept Philip Rivers upright to find Austin Ekeler for a franchise-record 15 receptions... Played all 70 offensive snaps...vs. Green Bay (Nov. 3): Played all 71 offensive snaps after starting at RG...Part of a line that blocked for an offense to post 442 total net yards, including a season-high 159 on the ground...at Oakland (Nov. 7): Started at RG, appearing in the 70th game of his career while making career start No. 60...Played all 77 offensive snaps and four on special teams...vs. Kansas City (Estadio Azteca, Nov. 18): Played all 79 offensive snaps and four on special teams after starting at RG... Blocked for Philip Rivers to record his sixth 300-yard performance

	MICHAEL SCHOFIELD III NFL GAMES	
Year	Team GP	GS
2015	Denver	13
2016	Denver16	16
2017	Los Angeles Chargers15	5
2018	Los Angeles Chargers16	16
2019	Los Angeles Chargers16	16
2020	Carolina	3
2021	Los Angeles Chargers4	1
NFL To	tals 91	70
POSTS	SEASON	
Year	Team GP	GS
2015	Denver3	3
2018	Los Angeles Chargers2	2
Postse	ason Totals	5

and for the offense to post 400-plus yards for the second time in three weeks...at Jacksonville (Dec. 8): Part of a line that blocked for the offense to post 525 total net yards, including 195 on the ground...Paved the way for Austin Ekeler to register over 100 yards rushing and 100 yards receiving, the second-ever Charger to do so (Lionel James, 1985)...Had a key block on CB A.J. Bouye on Ekeler's 84-yard TD catchand-run while blocking CB D.J. Hayden on the play Ekeler eclipsed 100 receiving yards...at Kansas City (Dec. 29): Blocked for the offense to rush for over 100 yards while giving Philip Rivers time to complete 67.4 percent of his passes.

2018: Started all 16 games at RG...Part of a line that protected QB Philip Rivers to pass Hall of Fame QB Fran Tarkenton for the sixth-most career TD passes in NFL history and Hall of Fame QB John Elway for the eighth-most passing yards in league annals... Blocked for Rivers to pass Hall of Fame QB Terry Bradshaw and New York Giants QB Eli Manning to tie Hall of Fame QB Johnny Unitas for the 10th-most regular-season victories by a QB...Gave Rivers time to post two games with 400-plus yards, five with 300-plus yards and four three-TD contests...Protected Rivers to set a team mark with multiple TD passes in the first 12 games of the season and 13-straight contests dating back to 2017, becoming the fourth QB in history to have multiple TD passes in the first 12 games to open a season...Kept Rivers upright to post a passer rating of at least 90 in each of the first 14 games this season, becoming the third QB to do so in each of the first 14 games of a season in NFL history...Protected Rivers to post the most efficient game in NFL history, setting alltime marks for single-game consecutive completions (25) and single-game completion percentage with at least 20 pass attempts (96.6)... Blocked for the NFL's No. 11 offense, posting 372.6 yards-pergame...Paved the way for Gordon to record the first five-game streak with at least one scrimmage TD and 120-plus yards from scrimmage in a decade (RB Jamaal Charles, 2007)...Appeared on 75 special teams plays...Started at RG in both playoffgames... Added eight plays on special teams in the postseason...vs. Kansas

City (Sept. 9): Blocked for the offense to total a Week 1-high 541 net yards, including 123 on the ground...Protected Philip Rivers to throw for 424 yards and three TDs for a 103.7 passer rating... at Buffalo (Sept. 16): Kept Philip Rivers upright to complete 85.2 percent of his passes for 256 yards and three TDs (143.2 passer rating)...Blocked for RB Austin Ekeler to record a single-game career-high 77 rushing yards and for Melvin Gordon to match a career best with three total TDs (one rushing, two receiving)... at Los Angeles Rams (Sept. 23): Protected Philip Rivers to throw for 226 yards and two TDs, registering a 105.7 passer rating... Blocked for an offense that posted 141 rushing yards on 20 carries (7.1 avg.)...Provided a sealing block for Austin Ekeler to post a game-long 32-yard carry in the third quarter...vs. San Francisco (Sept. 30): Blocked for Melvin Gordon to record his first 100-yard rushing game of the season, finishing with 104 yards...It marked the fourth-straight contest where the offense posted at least 100 rushing yards... Protected Philip Rivers to throw for three TDs... at Cleveland (Oct. 14): Started at RG and played 53 offensive snaps, marking his 50th game played and 40th start of his career... Paved the way for the offense to register 449 yards of offense including a season-high 246 on the ground, which was the most by a Chargers offense since 2008... Blocked for Melvin Gordon to post a single-game career high three rushing TDs, including a key block on Gordon's second TD of the day...Protected Philip Rivers to reach 15 TDs on the year, tying for the most of his career through the first six games of a season...vs. Tennessee (Wembley Stadium, Oct. 21): Provided time for Philip Rivers to throw two TDs and 306 yards, registering a 137.7 passer rating, his sixth rating of 100-plus for the year...The two TDs put Rivers at 17 for the season, tying for the most through the first seven games of a season in his career...at Oakland (Nov. 11): Blocked for Melvin Gordon to post 165 yards from scrimmage and a TD for the fifthstraight game, the longest streak since 2007 (Jamaal Charles)... Protected Philip Rivers to throw for two TDs and 223 yards (105.1 passer rating) for his eighth game of 2018 with a passer rating of 100-plus, good for the most of his career through nine games in a season...vs. Denver (Nov. 18): Provided time for Philip Rivers to throw for 401 yards, his 11th career 400-yard output, and two TDs, his team-record 11th-straight game with multiple TD passes (dating back to 2017)...Paved the way for Melvin Gordon to post his sixth-straight game with a east 120 yards from scrimmage... vs. Arizona (Nov. 25): Helped keep Philip Rivers upright to record the most efficient game in NFL history, setting all-time marks for single-game consecutive completions (25) and single-game completion percentage with at least 20 pass attempts (96.6)... Protected Rivers to become the fourth-ever QB to post multiple TD passes in each of the first 11 games to open a season, with the game marking the 56th three-TD game of Rivers' career...Part of a line that paved the way for a rushing attack to post 178 yards... at Pittsburgh (Dec. 2): Provided time for Philip Rivers to become the fourth QB in history to record 12-consecutive games to open a season with multiple TDs and the third QB ever to post 12-straight games to start a season with a 90-plus passer rating...Blocked for Rivers to record 299 passing yards and two TDs for a 115.4 passer rating on 26-of-36 passing (72.2 pct.)...Part of a line that blocked for a rushing attack that posted 83 yards on 13 attempts (6.4 avg.) in the second half...at Baltimore (AFC Wild Card, Jan. 6): Started at RG and playing all 73 offensive snaps...Blocked on a line that allowed just one sack to a Baltimore pass rush that had more than 40 on the season...at New England (AFC Divisional, Jan. 13): Part of a line that blocked for Philip Rivers to throw for a postseason single-game career-high 331 yards...Played all 71 snaps on offense after starting at RG.

2017: Started five games, including the 30th of his career, and appeared in 10 others...vs. Kansas City (Sept. 24): Saw his first action on offense in a Chargers uniform, registering the 30th start of his career...Opened the game at RT in place of injured T Joe Barksdale, playing all 73 snaps on offense...Added two snaps on

special teams...vs. Denver (Oct. 22): Appeared on all 58 offensive snaps and three on special teams after opening the game at RT for his 35th career game played...Provided time for QB Philip Rivers to post 183 yards and two TDs on 15-of-26 passing (105.1 passer rating) for the QB's 100th career victory...at New England (Oct. 29): Started at RT, helping pave the way for Melvin Gordon to rush for a season-high 132 yards and an 87-yard TD on 14 carries (9.4 avg.)...Part of a line that blocked for the team to total 157 rushing yards, the second-most by the Chargers in a game since 2014 (208 vs. Tennessee, Nov. 6, 2016)... On the TD run, created an edge with G Kenny Wiggins for Gordon to run off-tackle before taking it the rest of the way...vs. Buffalo (Nov. 19): Started at RT, joining G Dan Feeney and Kenny Wiggins as the only Chargers to play all 74 offensive snaps...Protected Philip Rivers and QB Kellen Clemens to throw for a combined 284 passing yards and two TDs for a 108.4 passer rating, including Rivers completing 20-of-32 passes (62.5 pct.) for 251 yards and two TDs (107.7 passer rating) through three quarters...It marked the fifth game of the season for Rivers with a passer rating above 100 and his fourth above 105... Blocked for Melvin Gordon and RB Austin Ekeler to combine for 120 rushing yards and two TDs on 26 carries (4.6 avg.)...Sealed off LB Preston Brown to open a hole for Gordon on a 20-yard run.

2016: Started all 16 games for the first time in his career at RG... Saw action at LT and RT...Paved the way for an offense that posted 143 points in the fourth quarter, good for No. 3 in the NFL... Blocked for a rushing attack that eclipsed 100 yards in seven games, including a season-high 190 in Week 7...vs. Carolina (Sept. 8): Started at RG and provided blocking for the offense to rush for 148 yards...vs. Houston (Oct. 24): Paved the way for a season-high 190-yard output in the running game...at Jacksonville (Dec. 4): Part of a line that blocked for 104 rushing yards, the thirdstraight week with 100-plus.


2015: Started all 13 games he appeared in at RT for the first starts of his career...Blocked for an offense that posted the eighth-most points (116) and the eighth-most rushing yards (487) in the fourth quarter...Part of an offense that ran for five TDs of 20-plus yards, tied for second-most in the NFL...Part of an offensive line that blocked for the offense to post 100-plus rushing yards in six of the final seven regular-season games...Opened all three postseason games at RT...Awards: Super Bowl 50 Champion...vs. Baltimore (Sept. 13): Made his NFL debut by starting at RT...at Cleveland (Oct. 18): Paved the way for an offense that put up 442 total yards, including 152 on the ground...vs. Green Bay (Nov. 1): Protected QB Peyton Manning to throw for 340 yards as the offense totaled 500 yards...vs. San Diego (Jan. 3): Opened at RT, helping the offense post season highs in total yards (503) and rushing yards (210)... vs. Pittsburgh (AFC Divisional, Jan. 17): Blocked for an offense that ran for 109 yards...Started at RT in his postseason debut...vs. New England (AFC Championship, Jan. 24): Started at RT in the first conference championship of his career...vs. Carolina (Super **Bowl 50, Feb. 7):** Opened his first Super Bowl at RT, helping with a block on a TD run by RB C.J. Anderson in the fourth quarter to seal the game.

2014: Spent the season on Denver's active roster, but did not dress for a game.

COLLEGE: Played four seasons (2010-13) at Michigan after redshirting in 2009...Played in all 52 possible games of his four-year career, starting 26 at RG and 10 at LG...Recorded 31 blocks resulting in a rushing TD during his three years (2011-13) as a starter...Part of an OL that allowed just 17 sacks as a senior, leading to his second-team All-Big Ten recognition... As a sophomore, blocked for a rushing offense that finished No. 2 in the Big Ten with 221.9 rushing yardsper-game, featuring two 1,000-yard rushers in QBs Denard Robinson and Fitzgerald Toussaint.

PERSONAL: Given name Michael Ross Schofield III...Last name is pronounced SKO-field...In the summer of 2018, married his wife, United States Women's Hockey forward Kendall Coyne Schofield, who won a gold medal with the team over Canada during the XXIII Olympic Winter Games in February 2018 in PyeongChang, South

Korea...Earned a degree physical education from Michigan...High School: Was a consensus four-star recruit out of Carl Sandburg High in Orland Park, Ill. ..Started the last three years as an offensive lineman, allowing no sacks as a senior to earn the offense's Most Valuable Player award... Totaled 83 tackles on defense in 2008... Lettered four years in football and three in track & field.



RASHAWN SLATER * 70

TACKLE | NORTHWESTERN
6-4 | 315 lbs | SUGAR LAND, TEXAS
DRAFT 1 — 2021
EXPERIENCE: ROOKIE

2021: In his first NFL season, has started all six games at LT and is one of three Chargers offensive linemen to play 100 percent of the offensive snaps..at Washington (Sept. 12): Started the season opener at LT...Saw action on all 81 of the Chargers' offensive snaps, helping keep QB Justin Herbert clean as the second-year signal caller logged his ninth-career 300-yard passing performance, helping the Bolts secure a Week 1 victory...vs. Dallas (Sept. 19): In his first home start as a member of the Bolts, started at LT and helped protect Justin Herbert totaled 338 yards passing to secure his 10th career 300-yard performance, tying the NFL record for most outings of the like through a player's first two seasons...at Kansas City (Sept. 26): Started at LT, helping secure the Bolts' second road win, and first AFC West Division victory, of the 2021 slate...Kept Justin Herbert clean as the signal-caller orchaestrated his second come-from-behind fourth-quarter victory behind a four-TD effort...vs. Las Vegas (Oct. 4): Started at LT and did not miss an offensive snap, keeping Justin Herbert clean as the signalcaller registered three first-half passing touchdowns, as his seven passing scores on Monday Night Football are tied for the secondmost by any player through their first two starts on MNF in league history...vs. Cleveland (Oct. 10): Helped protect Justin Herbert as the second-year signal-caller threw for a career-high 398 passing yards, along with four passing scores and a rushing touchdown... Herbert secured his 11th career 300-yard outing, the most by any QB in their first two seasons in NFL history...at Baltimore (Oct. 17): Protected Justin Herbert as he became the second-fastest player in NFL history to eclipse 6,000 (21 games).

	RASHAWN SLATER NFL GAMES	
Year	Team GP	GS
2021	Los Angeles Chargers6	6
NFL To	tals	6



RYAN SMITH * 23

CORNERBACK | NORTH CAROLINA CENTRAL 5-11 | 189 lbs | UPPER MARLBORO, MD. UFA (TB) — 2021 EXPERIENCE: 6TH NFL SEASON 1ST YEAR WITH CHARGERS

2021: Started the season on Reserve/Injured (core muscle), before being designated to return prior to Week 4 and, ultimately, being activating prior to Week 5, making his debut as a member of the Chargers in theWeek 5 win over the Browns...vs. Cleveland (Oct. 10): Logged a career-high three special teams stops...at Baltimore (Oct. 17): Continued to support in the kicking game.

	2021,	LOS A	NGEL	ES CH	AR	GER	S		
Date Opp.	Gam Res. P/S	S Tot So	Tackles As Sk	Yd TFL		nterce _l Yd Lg	otions TD PD	Fumb	oles FR
09/12 at Was 09/19 Dal 09/26 at KC 10/04 LV	W 0/0 L 0/0 W 0/0 W 0/0	0 – R	eserve/Inju eserve/Inju eserve/Inju eserve/Inju	red – red –					
	W 1/0 L 1/0	0 0	0.0	0 0	0	0 -	0 0 0	0 0	0 0
12/05 at Den 12/05 at Cin 12/12 NYG 12/16 KC 12/26 at Hou 01/02 Den 01/09 at LV									
'21 TOTALS	4-2 2/0	0 0	0.0	0 0	0	0 -	0 0	0	0

				RY	AN SN	AITH N	FL S	TATIS'	TICS								
			-1	Tackles S	_				-	– Inter	cepti	ons -	-	— F	umble	es —	
Year	Team GP	GS	Total	Solo	Asst	Sacks	Yds	TFL	No.	Yds	Ĺġ	TD	PD	FF	FR	Yds	ST Tackles
2016	Tampa Bay	0	0	0	0	0.0	0	0	0	0	_	0	0	0	0	0	1
2017	Tampa Bay 15	10	61	50	11	0.0	0	0	0	0	_	0	5	2	1	0	2
2018	Tampa Bay 16	6	33	26	7	0.0	0	1	1	0	0	0	6	1	1	0	5
2019	Tampa Bay	0	4	3	1	0.0	0	0	0	0	_	0	1	1	0	0	7
2020	Tampa Bay 16	0	0	0	0	0.0	0	0	0	0	_	0	0	0	0	0	4
2021	Los Angeles Chargers2	0	0	0	0	0.0	0	0	0	0	_	0	Ó	0	0	0	3
NFL To	tals75	16	98	79	19	0.0	0	1	1	0	0	0	12	4	2	0	22




EASTON STICK * 2

QUARTERBACK | NORTH DAKOTA STATE6-1 | 224 lbs | OMAHA, NEB.
DRAFT 5 — 2019
EXPERIENCE: 3RD NFL SEASON
3RD YEAR WITH CHARGERS

2021: Inactive for each of the team's six games this season...**at Was. (Sept. 12):** Inactive (healthy scratch).

	20)21, L	OS .	ANG	ELE	S CH	AR	GER	S		
Date Opp.	Res.	Games P/S	Att	Cmp	Pct.	Pas Yards	sing TD	Int	Lg	Sk	Rating
09/12 at Was 09/19 Dal 09/26 at KC 10/04 LV	W L W	0/0 0/0 0/0 0/0				— Ina — Ina — Ina	ctive – ctive – ctive – ctive –	-			
10/10 Cle 10/17 Bal 10/31 NE 11/07 at Phi	W L	0/0					ctive – ctive –				
11/14 Min 11/21 Pit 11/28 at Den 12/05 at Cin											
12/12 NYG 12/16 KC 12/26 at Hou											
01/02 Den 01/03 at LV '21 TOTALS	4-2	0/0	0	0	0.0	0	0	0	_	0	

				EASTO	I STICK	NFL S	TATIS	STICS									
						— Pas	sing –							— Ru	ıshing	ı —	
Year	Team GP	GS	Att	Cmp P	ct. Yard	s Y/A	TD	Int	Lg	Sk	Lost	Rating	Att	Yds	Avg.	Lg	TD
2020	Los Angeles Chargers1	0	1	1 100	0.0	4.0	0	0	4	0	0	83.3	1	-2	-2.0	-2	0
2021	Los Angeles Chargers 0	0	0	0 ().0 () –	0	0	_	0	0	0.0	0	0	_	_	0
NFL To	tals	0	1	1 100	.0	4.0	0	0	4	0	0	83.3	1	-2	-2.0	-2	0



JERRY TILLERY * 99

DEFENSIVE LINE | NOTRE DAME 6-6 | 295 lbs | SHREVEPORT, LA. DRAFT 1 — 2019 EXPERIENCE: 3RD NFL SEASON 3RD YEAR WITH CHARGERS

2021: Totaled 19 tackles (eight solo), 1.5 sacks, one tackle for loss and seven quarterback hits thorough the first five games... at Washington (Sept. 12): Saw action on 42 defensive snaps, providing pressure on the pass rush, helping the secondary limit Washington to just 133 net passing yards en route to a Week 1 victory on the road...vs. Dallas (Sept. 19): Amassed a career-high seven tackles (four solo) in the home opener, splitting a sack of Cowboys QB Dak Prescott with S Derwin James Jr. in the third quarter...at Kansas City...at Kansas City (Sept. 26): Secured two tackles (one solo), including a tackle for loss of Chiefs RB Clyde Edwards-Helaire on a first-and-10 in the fourth quarter...Helped anchor a defensive unit that held Chiefs QB Patrick Mahomes to 5.9 yards per attempt, the third-lowest output of his career, as the unit forced four Chiefs turnovers, the most takeaways by the Bolts in a single game since 2018 (Week 17)...vs. Las Vegas (Oct. 4): Dropped QB Derek Carr for a loss of 10 yards on firstand-15 towards the end of the opening quarter...Finished the day with two tackles (one solo)...vs. Cleveland (Oct. 10): Amassed six stops (two solo) in the win over Cleveland...at Baltimore (Oct. 17): Partnered with LB Amen Ogbongbemiga on a run stop of RB Latavius Murray for his lone stop of the day...Added two quarterback hits.

	20	21, L	OS	Al	NG	EL	ES	СН	AR	GE	R	5			
Date Opp.	Res.	Games P/S	Tot		As	kles Sk	Yd	TFL	No.	Yd			PD	Fum	FR
09/12 at Was 09/19 Dal 09/26 at KC 10/04 LV	W L W	1/1 1/1 1/1 1/1	0 7 2 2 6	0 4 1 1	0 3 1 1	0.0 0.5 0.0 1.0	0 5 0 10	0 0 1 1	0 0 0	0 0 0	=	0 0 0	0 0 0	0 0 0	0 0 0
10/10 Cle 10/17 at Bal 10/31 NE 11/07 at Phi 11/14 Min	W L	1/1 1/1	6 1	0	1	0.0	0	0	0	0	Ξ	0	0	0 0 0	0
11/21 Pit 11/28 at Den 12/05 at Cin 12/12 NYG															
12/16 KC 12/26 at Hou 01/02 Den 01/09 at LV															
'21 TOTALS	4-2	6/6	19	8	11	1.5	15	2	0	0	-	0	0	0	0

				JERF	Y TIL	LERY	NFL S	STATI	STICS								
	— Tackles — — Interceptions — — Fumbles —																
Year	Team GP	GS	Total	Solo	Asst	Sacks	Yds	TFL	No.	Yds	Ĺġ	TD	PD	FF	FR	Yds	ST Tackles
2019	Los Angeles Chargers15	3	17	9	8	2.0	11.5	3	0	0	_	0	0	0	0	0	0
2020	Los Angeles Chargers16	11	30	19	11	3.0	24	3	0	0	_	0	2	2	1	0	0
2021	Los Angeles Chargers6	6	18	8	9	1.5	15	2	0	0	_	0	0	0	0	0	0
NEL To	tals37	20	65	36	28	6.5	50.5	8	0	0		0	2	2	1	0	0



DRUE TRANQUILL + 49

LINEBACKER | NOTRE DAME
6-2 | 234 lbs | FORT WAYNE, IND.
DRAFT 4 — 2019
EXPERIENCE: 3RD NFL SEASON
3RD YEAR WITH CHARGERS

2021: Over five games of action, amassed 26 tackles (17 solo) on defense, while adding a significant contribution on special teams... at Washington (Sept. 12): Saw action on four defensive snaps, while logging a team-best 19 special teams plays...Partnered with TE Stephen Anderson for a tackle on punt coverage...vs. Dallas (Sept. 19): Following an injury to LB Kenneth Murray Jr., provided support on defense, securing three solo stops, including a tackle for loss after dropping Cowboys RB Ezekiel Elliott on an outside zone run, shedding a block from the Dallas offensive front...at Kansas City (Sept. 26): Recorded a season-high eight tackles (six solo), one-half of a sack and one tackle for loss...In the second quarter, dropped Chiefs RB Clyde Edwards-Helaire for a loss of one yard following a short pass across the middle...On the ensuing play, partnered with OLB Joey Bosa to drop QB Patrick Mahomes for a loss of eight yards, leading to a Kansas City punt...Helped anchor a defensive unit that held Mahomes to 5.9 yards per attempt, the third-lowest output of his career, as the unit forced four Chiefs turnovers, the most takeaways by the Bolts in a single game since 2018 (Week 17)...vs. Las Vegas (Oct. 4): Started at LB, totaling five tackles (three solo) and a quarterback hit in the winning effort over the Raiders...at Baltimore (Oct. 17): Inactive (chest).

	20	21, L	05	Al	NG	EL	ES	СН	AR	GE	R	5			
Date Opp.	Res.	Games P/S	Tot		As	kles Sk	Yd	TFL	No.	Yd	rcept Lg	ions TD	PD	FF	bles FR
09/12 at Was 09/19 at Dal 09/26 at KC 10/04 LV	W L W	1/0 1/0 1/0 1/1	0 3 8 5	0 3 6 3	0 0 2 2	0.0 0.0 0.5 0.0	0 0 4 0	0 1 1 0	0 0 0	0 0 0	=	0 0 0	0 0 0	0 0 0	0000
10/10 Cle 10/17 at Bal 10/31 NE 11/07 at Phi	W L	1/1 0/0	10	6	4			1	Ō	Ö	-	Ö	Ö	ō	Ō
11/14 Min 11/21 Pit 11/28 at Den															
12/05 at Cin 12/12 NYG 12/16 KC 12/26 at Hou															
01/02 Den 01/09 at LV '21 TOTALS	4-2	5/2	26	18	8	0.5	4	2	0	0	_	0	0	0	0

				DRUE	TRAI	IQUILL	. NFL	STAT	ISTIC	S							
			-1	Fackles	_				-	- Inter	cepti	ons –	-	– F	umble	es —	
Year	Team GP	GS	Total	Solo	Asst	Sacks	Yds	TFL	No.	Yds	Ĺġ	TD	PD	FF	FR	Yds	ST Tackles
2019	Los Angeles Chargers15	3	64	50	14	0.0	0	4	0	0	_	0	1	0	0	0	11
2020	Los Angeles Chargers1	1	1	1	0	0.0	0	0	0	0	_	0	0	0	0	0	0
2021	Los Angeles Chargers5	2	26	18	8	0.5	4	3	0	0	_	0	0	0	0	0	1
NEL To	tals21	6	86	69	22	0.5	4	7	0	0		0	1	0	0	0	12



TRISTAN VIZCAINO > 16

KICKER | WASHINGTON
6-2 | 205 lbs | CHINO HILLS, CALIF.
FREE AGENT — 2021
EXPERIENCE: 1ST NFL SEASON
1ST YEAR WITH CHARGERS

2021: Ranks third on the team with 28 points scored through the first six games...Has connected on 6-of-7 field goal attempts (85.7 pct.) with a long make of 46 yards...at Washington (Sept. 12): Successfully converted two second-quarter field goals, the first from 33 yards out and the second from 27 yards out, to help the Chargers hold a lead going into halftime, one that they would not relinquish... Also added two extra points, taking his game total to eight points scored in the team's 20-17 Week 1 victory...vs. Dallas (Sept. 19): Matched a career-high with three field goals made, connecting on 3-of-4 tries (75.0 pct.) with a long of 46 yards...Connected on two field goals in the second half to tie the game on two occasions...at Kansas City (Sept. 26): Connected on a 24-yard field goal try to tie the game in the fourth quarter, helping set up QB Justin Herbert's second come-from-behind fourth-quarter win of the season and give the Bolts a 1-0 record in the AFC West at the onset of the divisional slate...Of his six kickoffs, five registered as touchbacks...vs. Las Vegas (Oct. 4): Successful on all four PATs...vs. Cleveland (Oct. 10): Aided the offense by converting three PATs in the winning effort over Cleveland...at Baltimore (Oct. 17): Attempted one PAT while kicking off twice.

			TR	ISTAN	VIZCA	INO NI	FL ST/	ATIST	ICS						
				_	Field Goa	als —				— P	AT —			— Total -	_
Year	Team (iP	FG	FGA	Pct.	. Lg	Blk	1	XP	XPA	Pct.	Block	1	Points	;
2020	San Francisco	.1	3	3	100.0	47	0		2	2	100.0	0		11	
2021	Los Angeles Chargers	6	6	7	85.7	46	0		10	15	66.7	0		28	
NFL To	tals	.7	9	10	90.0	47	0		12	17	70.6	0		39	
	_	- 0-19 Ya	rds —	-2	20-29 Yar	ds —	-3	iO-39 Ya	rds —	_	40-49 Ya	rds —	- 5	50+ Yards	-
Year	Team FG	FGA	Pct.	FG	FGA	Pct.	FG	FGA	Pct.	FG	FGA	Pct.	FG	FGA	Pct.
2020	San Francisco	0	_	0	0	_	2	2	100.0	1	1	100.0	0	0	_
2021	Los Angeles Chargers0	0	_	3	3	100.0	2	2	100.0	1	2	50.0	0	0	_
NFL To	tals	0	_	3	3	100.0	4	4	100.0	2	3	66.7	0	0	_



MARK WEBB JR. + 29

CORNERBACK | GEORGIA
6-1 | 207 lbs | PHILADELPHIA, PA.
DRAFT 7 — 2021
EXPERIENCE: ROOKIE

2021: Primarily contributed on special teams in Weeks 1-5, logging first defensive stop in the Week 3 win at Kansas City... at Washington (Sept. 12): Saw action on 16 special teams snaps in the season-openin win...vs. Dallas (Sept. 19): Continued to contribute on special teams...at Kansas City (Sept. 26): Logged first defensive snaps as a member of the Chargers, seeing action on four plays...Logged first career tackle, a solo stop of Chiefs TE Travis Kelce...Helped the defensive unit hold Chiefs QB Patrick Mahomes to 5.9 yards per attempt, the third-lowest output of his career, as the unit forced four Chiefs turnovers, the most takeaways by the Bolts in a single game since 2018 (Week 17)... vs. Las Vegas (Oct. 4): Continued to contribute on special teams... vs. Cleveland (Oct. 10): Secured a tackle on kickoff coverage...at Baltimore (Oct. 17): Added support on special teams.

	20)21, L	OS	Al	NG	EL	ES	СН	AR	GE	R	5			
Date Opp	. Res.	Games P/S	Tot	So	Tac As	kles Sk	Yd	TFL	No.	Inte Yd	rcept	tions TD	PD	Fum	bles FR
09/12 at Was 09/19 Dal 09/26 at KC 10/04 LV 10/10 Cle 10/17 at Bal 11/07 at Phi 11/14 Min 11/21 Pit 11/28 at Den 12/05 at Cin	L W W L	1/0 1/0 1/0 1/0 1/0 1/0 1/0	0 0 0 0 0	00000	00000	0.0 0.0 0.0 0.0 0.0	0 0 0 0 0	0 0 0 0 0	0 0 0 0 0	0 0 0 0 0	=======================================	00000	0 0 0 0 0	0 0 0 0 0	0 0 0 0 0
12/12 NYO 12/16 KC 12/26 at Hou 01/02 Den 01/09 at LV '21 TOTALS	4-2	6/0	0	0	0	0.0	0	0	0	0	_	0	0	0	0

	MARK WEBB JR. NFL STATISTICS																
— Tackles —								ST Tackles									
2021	Los Angeles Chargers6	0	0	0	0	0.0	0	0	0	0		0	0	0	0	0	1
NFL Totals 0 0					0	0.0	0	0	0	0	_	0	0	0	0	0	1



KYZIR WHITE 44

LINEBACKER | WEST VIRGINIA 6-2 | 216 lbs | MACUNGIE, PA. DRAFT 4 — 2018 EXPERIENCE: 4TH NFL SEASON 4TH YEAR WITH CHARGERS

2021: Through the first six games, ranks second on the Chargers with 35 tackles (23 solo), adding one sack, two INTs, two forced fumbles and three tackles for loss...Became the first Chargers LB to secure multiple INTs in a single game since 2008, doing so in the Week 6 loss at Baltimore...Dropped Chiefs QB Patrick Mahomes in the Week 3 win at Kansas City, while forcing two fumbles in the Week 1 season-opening win at Washington, the most by any Chargers player in a single game since 2017...On a critical series against Las Vegas, secured a tackle for loss on thirdand-two, before halting the Raiders on the ensuing fourth-down try...at Washington (Sept. 12): Started at LB and registered five tackles (three solo) and two forced fumbles...Knocked the ball away from RB Antonio Gibson twice, one that was recovered by OLB Kyler Fackrell on the Washington three-yard line, leading to a Chargers touchdown on the ensuing possession...Helped anchor a defensive unit that held Washington to 133 net yards passing... vs. Dallas (Sept. 19): Secured five tackles (four solo) in the home opener...at Kansas City (Sept. 26): Secured his first career full sack at the hands of Chiefs QB Patrick Mahomes, dropping Mahomes for a loss of one yard in the first quarter, thwarting a scramble by the Kansas City signal-caller...On the ensuing play from scrimmage, the Chargers forced a takeaway...Helped anchor a defensive unit that held Mahomes to 5.9 yards per attempt, the third-lowest output of his career, as the unit forced four Chiefs turnovers, the most takeaways by the Bolts in a single game since 2018 (Week 17)...vs. Las Vegas (Oct. 4): Totaled four tackles (three solo) in the home divisional victory over the Raiders...Added a tackle for loss on a critical third-and-two, before one play later

	2021, LOS ANGELES CHARGERS															
			Games	I			kles					rcept				bles
Date	Opp.	Res.	P/S	Tot	So	As	Sk	Yd	TFL	No.		Lg	TD	PD	FF	FR
	at Was	W	1/1	5	3	2	0.0	0	0	0	0	_	0	0	2	0
09/19	Dal	L	1/1	5	4	- 1	0.0	0	0	0	0	_	0	0	0	0
09/26	at KC	W	1/1	8	5	3	1.0	1	1	0	0	_	0	0	0 0	0
10/04	LV	W	1/1	4	3	1	0.0	0	1	0	0	_	0	0	0	0
10/10	Cle	W	1/1	5	5	0	0.0	0	0	0	0	_	0	Ó	0	0
	at Bal	Ë	1/1	5 5 8 4 5 8	4 5 3 5 3	5	0.0	Ō	1	0	Ō	_	ō	Ō	Ō	Ō
10/31	NE	_	., .	"	ŭ	·	0.0	•		_	·		•	•	•	ŭ
	at Phi															
11/14	Min															
11/21	Pit															
	at Den															
	at Cin															
12/03	NYG															
12/12	KC															
	at Hou															
01/02																
	Den															
01/09			0.10		-			-	_		_		_			_
'21 TOT	ALS	4-2	6/6	35	23	12	1.0	1	3	2	0	_	0	0	2	0

preventing a fourth-down conversion, halting the Raiders short of the line to gain...vs. Cleveland (Oct. 10): Secured five solo stops in home win against the Browns, two of which occuring on third down...vs. Cleveland (Oct. 10): Accounted for a season-high 10 tackles (six solo), including one tackle for loss...In the second quarter, dropped RB Nick Chubb for a loss of five yards, his third tackle for loss of the seson...at Baltimore (Oct. 17): Had a career day, recording two INTs and posting a season-high eight tackles (three solo) including one tackle for loss...By securing two INTs, became the first Chargers LB to register multiple interceptions in a single game since 2008.

KYZIR WHITE NFL STATISTICS																	
Year	Team GP	GS	— 1 ∣ Total	Tackles Solo	– Asst	Sacks	Yds	TFL	No.	– Inter Yds	cepti La	ons – TD	- PD	– F	umble FR		ST Tackles
2018	Los Angeles Chargers3	3	16	12	4	0.0	0	1	1	9	9	0	2	0	0	0	1
2019	Los Angeles Chargers16	7	40	25	15	0.0	0	1	1	0	0	0	2	0	0	0	0
2020	Los Angeles Chargers 11	10	77	50	27	0.5	4.5	4	0	0	_	0	3	0	0	0	0
2021	Los Angeles Chargers6	6	35	23	12	1.0	1	5	0	0	_	0	0	2	0	0	0
NFL To	tals	26	168	110	61	1.5	5.5	11	2	9	9	0	7	2	0	0	1



MIKE WILLIAMS * 81

WIDE RECEIVER | CLEMSON 6-4 | 218 lbs | SANTEE, S.C. DRAFT 1 — 2017 EXPERIENCE: 5TH NFL SEASON 5TH YEAR WITH CHARGERS

2021: Appeared in all six games, making five of starts at WR... Posted 33 receptions for 498 yards (15.1 avg.) and an AFC-best six TDs on the season...Caught a TD each of the first three games of the season, tying for the third-longest streak by a Charger to start a season...Eclipsed 100 receiving yards in two games, giving him six such performances in his career...Became the first player of the season to have multiple 40-yard receiving scores in a single game in the Week 5 win against the Browns...at Washington (Sept. 12): Recorded a single-game career-high eight catches for 82 yards (10.3 avg.) and a TD...Started at WR and appeared on 61 offensive snaps...Hauled in the 400th completion of QB Justin Herbert's career...Fought through tight coverage by CB Benjamin St-Juste to corral a back-shoulder throw for a three-yard TD in the fourth quarter...Helped ice the game on the final, clock-killing drive by converting a third-and-seven and adjusting his body for another back-shoulder throw for a 20-yard gain against St-Juste... vs. Dallas (Sept. 19): Extended his streak of games with a TD catch to three consecutive, and two to start the 2021 season... Started at WR, hauling in seven passes for 91 yards (13.0 avg.) and the score...Set up his TD catch by finding a soft spot in the zone to gain 27 yards on third-and-13 in the second quarter...Lined up split out wide left on the next play, taking a quick pass and forcing missed tackles by CB Anthony Brown and S Damontae Kazee for the 12-yard TD...at Kansas City (Sept. 26): Registered 122 receiving yards and two TDs on seven receptions (17.4 avg.)... Hauled in a two-point conversion in the second quarter, running a slant-route from the left after the defense failed to cover him before the snap...The performance marked his fourth-straight with a scoring grab, including three-straight to start the year...Increased his career total to five 100-yard games...Beat CB Mike Hughes on a double-move early in the fourth quarter to haul in a 20-yard TD down the right sideline...Took advantage of the defense for a 43-yard gain on the first play of the team's next possession, running a seam-route from the left slot...Hauled in a four-yard TD

	2021, LOS ANGELES CHARGERS												
Date Opp.			No.	Yds	eiving Avg.	Lg	TD	Att	Ru Yds	shing Avg.	Lg	TD	Scrim Yds
09/12 at Was	W	1/1	8	82	10.3	20	1	0	0	-	_	0	82
09/19 Dal 09/26 at KC	L W	1/1	7 7	91 122	10	27 43	1	0	0	_	_	0	91 122
10/04 LV	W	1/0 1/1	1	11	17.4 11.0	43	0	0	0		Ξ	0	11
10/10 Cle	W	1/1	8	165	20.6	72	2	ŏ	Ö	_	_	ŏ	165
10/17 at Bal	Ľ	1/1	8 2	27	13.5	26	ō	ŏ	ŏ	_	_	ŏ	27
10/31 NE		-, -	_										
11/07 at Phi													
11/14 Min													
11/21 Pit													
11/28 at Den 12/05 at Cin													
12/05 at Cili 12/12 NYG													
12/12 NTG													
12/16 at Hou													
01/02 Den													
01/07 at LV													
'21 TOTALS	4-2	6/5	33	498	15.1	72t	6	0	0	-	-	0	498

on a back-shoulder fade in a one-on-one matchup with Hughes to clinch the victory with less than a minute remaining in the game... vs. Las Vegas (Oct. 4): Registered an 11-yard catch, kickstarting the team's second scoring drive of the game...vs. Cleveland (Oct. 10): Set a single-game career high with 165 receiving yards and two TDs on eight catches (20.6 avg.), including a career-long 72-yarder...Both TDs were 40-plus yards, making him the first player of the season to have multiple 40-yard receiving scores in a single game...On the first score, sprinted past the coverage of CB A.J. Green to be wide open on a go-route and bring in the 72-yard score...Helped the team re-gain the lead in the fourth quarter by beating the defense on a skinny-post-route for a 42-yard TD...at Baltimore (Oct. 17): Hauled in two passes for 27 yards (13.5 avg.)... Caught one of his passes for 26 yards in the second quarter after beating S Chuck Clark on a skinny-post-route from the right slot, setting up a TD on the next play.

			,	MIKE W	ILLIAN	18 NF	L STAT	ISTICS					
Year	Team GP	GS	No.	— R∈ Yds	ceiving Avg.	– Lg	TD	Att	— R Yds	ushing – Avg.	- Lg	TD	— Scrimmage — Yards
2017	Los Angeles Chargers10	1	11	95	8.6	20	0	0	0	_	_	0	95
2018	Los Angeles Chargers15	5	43	664	15.4	55t	10	7	28	4.0	19t	1	692
2019	Los Angeles Chargers15	15	49	1,001	20.4	56	2	1	2	2.0	2	0	1,003
2020	Los Angeles Chargers15	11	48	756	15.8	64t	5	1	1	1.0	1	0	757
2021	Los Angeles Chargers 6	5	31	498	15.1	72	6	0	0	_	_	0	306
NFL To	tals 62	37	182	3,014	16.4	72t	23	9	31	3.4	19t	1	3,045
POSTS	EASON			– Re	ceiving	_			— R	ushing -			— Scrimmage —
Year	Team GP	GS	No.	Yds	Avg.	Lg	TD	Att	Yds	Avg.	Lg	TD	Yards
2018	Los Angeles Chargers2	2	7	110	15.7	28	0	0	0	_		0	110
Postsea	ason Totals	2	7	110	15.7	28	0	0	0	_	_	0	110



*NFL Record

POINTS

Most, Career

1,076 John Carney, 1990-00

LaDainian Tomlinson, 2001-09

889 Nate Kaeding, 2004-12

Most, Season

186* LaDainian Tomlinson, 2006

Nate Kaeding, 2009 146

Nick Novak, 2013

Most, Season, Rookie

114 Nate Kaeding, 2004

Josh Lambo, 2015 106

Dennis Partee, 1968 Herb Travenio, 1965

Most, Game

30 Kellen Winslow, Nov. 22, 1981 at Oakland

(9x) Last: D.Woodhead, Dec. 20, 2015 vs. Mia. 24

Greg Davis, Oct. 5, 1997 at Oakland

TOUCHDOWNS

Most Seasons Leading League

3 Lance Alworth, 1964, 1965, 1966

1 LaDainian Tomlinson, 2006

Most, Career

153 LaDainian Tomlinson, 2001-09

116 Antonio Gates, 2003-18

83 Lance Alworth, 1962-70

Most, Season

31* LaDainian Tomlinson, 2006

20 LaDainian Tomlinson, 2005

19 Chuck Muncie, 1981

Most, Game

Kellen Winslow, Nov. 22, 1981 at Oakland 4 (9x) Last: D.Woodhead, Dec. 20, 2015 vs. Mia.

3 (44x) Last: A.Ekeler, Sept. 8, 2019 vs. Ind.

Most Consecutive Games

18* LaDainian Tomlinson, 2004-05

10 LaDainian Tomlinson, 2006

Antonio Gates, 2009-10 Natrone Means, 1993-94 Lance Alworth, 1963

POINTS AFTER TOUCHDOWN

Most. Career

349 Nate Kaeding, 2004-12

328 Rolf Benirschke, 1977-86

John Carney, 1990-00 293

Most, Season

58 Nate Kaeding, 2006

55 Rolf Benirschke, 1981

54 Nate Kaeding, 2004

Most. Game

(6x) Last: N.Kaeding, Dec. 28, 2008 vs. Den.

(30x) Last: M.Badgley, Dec. 8, 2019 at. Jax. 6

(53x) Last: M.Badgley, Oct. 15, 2018 at Cle.

Most Consecutive

250 Nate Kaeding, 2004-09

128 Nick Novak, 2011-14

Rolf Benirschke, 1983-86

Most Attempts, Career

352 Rolf Benirschke, 1977-86

351 Nate Kaeding, 2004-12

298 John Carney, 1990-00

Most Attempts, Season

61 Rolf Benirschke, 1981

Nate Kaeding, 2006

Nate Kaeding, 2004 55 Bob Thomas, 1985

Most Attempts, Game

8 Rolf Benirschke, Nov. 22, 1981 at Oakland

(6x) Last: N.Kaeding, Dec. 28, 2008 vs. Den.

(38x) Last: M. Badgley, Dec. 8, 2019 at. Jax.

TWO-POINT CONVERSIONS

Most, Career

3 Ronnie Harmon, 1990-95

Mike Williams, 2017-21

Antonio Gates, 2003-18

Melvin Gordon, 2015-18

Ladarius Green, 2012-15

Legedu Naanee, 2007-10

Dave Kocourek, 1960-65

Most, Season

Ronnie Harmon, 1994 3

Melvin Gordon, 2018 2 Antonio Gates, 2018

(34x) Last: A.Ekeler, D.Parham & M.Williams, 2021

Most, Game

Ladarius Green, Oct. 25, 2015 vs. Oakland

1 (37x) Last: D.Parham, Oct. 10, 2021 vs. Cle.

FIELD GOALS

Most, Career

John Carney, 1990-00

180 Nate Kaeding, 2004-12

Rolf Benirschke, 1977-86 146

Most. Season

34 Nick Novak, 2013

John Carney, 1994

Nate Kaeding, 2009 32

John Carney, 1993, 1999

Most, Game

(3x) Last: G.Davis, Oct. 5, 1997 at Oakland

5 (11x) Last: N.Kaeding, Sept. 10, 2012 at Oak.

(36x) Last: M.Badgley, Dec. 27, 2020 vs. Den.

Most, Game, No Misses

(3x) Last: G.Davis, Oct. 5, 1997 at Oakland

(10x) Last: N.Kaeding, Sept. 10, 2012 at Oak.

(25x) Last: M.Badgley, Nov. 3, 2019 vs. G.B.

Highest Percentage, Career (min. 100 att.)

.870 Nate Kaeding, 2004-12 (180-of-207)

Nick Novak, 2011-14, '17 (110-of-130)

.816 John Carney, 1990-00 (261-of-320) Highest Percentage, Season (min. 14 att.)

Michael Badgley, 2018 (15-of-16)

Nick Novak, 2013 (34-of-37)

Nate Kaeding, 2009 (32-of-35) 914

Most Consecutive

Nick Novak, 2013-14 32

29 John Carney, 1992-93

Nate Kaeding, 2009-10

Most Attempts, Career 320

John Carney, 1990-00 208 Rolf Benirschke, 1977-86

207 Nate Kaeding, 2004-12

Most Attempts, Season

40 John Carney, 1993

Michael Badgley, 2020

John Carney, 1994 38

Most Attempts, Game

Dick Van Raaphorst, Oct. 8, 1966 at N.Y. Jets 7

(6x) Last: Steve Christie, Dec. 1, 2002 vs. Den.

(25x) Last: N.Novak, Nov. 19, 2017 vs. Buf. 5

Longest

59 Michael Badgley, Dec. 9, 2018 vs. Cincinnati

57 Nate Kaeding, Dec. 21, 2008 at Tampa Bay

Nate Kaeding, Nov. 29, 2009 vs. Kansas City

RUSHING YARDS

Most Seasons Leading League

2 LaDainian Tomlinson, 2006, 2007

Dick Post, 1968

Paul Lowe, 1965

Most, Career

12,490 LaDainian Tomlinson, 2001-09

4,972 Paul Lowe, 1960-68

Marion Butts, 1989-93 4.297

Most, Season

1,815 LaDainian Tomlinson, 2006

1,683 LaDainian Tomlinson, 2002

LaDainian Tomlinson, 2003 1.645

Most, Game

243 LaDainian Tomlinson, Dec. 28, 2003 vs. Oak.

220 LaDainian Tomlinson, Dec. 1, 2002 vs. Denver

LaDainian Tomlinson, Sept. 29, 2002 vs. N.E. Gary Anderson, Dec. 18, 1988 vs. Kansas City

Longest Run

87t Melvin Gordon, Oct. 29, 2017 at New England

Paul Lowe, Sept. 10, 1961 at Dallas Texans

Keith Lincoln, Sept. 30, 1962 at Oakland LaDainian Tomlinson, Dec. 17, 2006 vs. K.C.

RUSHING TOUCHDOWNS

Most Seasons Leading League

LaDainian Tomlinson, 2004, 2006, 2007 3

Most, Career

LaDainian Tomlinson, 2001-09 138

43 Chuck Muncie, 1980-84 Paul Lowe, 1960-67

38

Most, Season

LaDainian Tomlinson, 2006 28* Chuck Muncie, 1981

18 LaDainian Tomlinson, 2005 Most, Game

> LaDainian Tomlinson, Oct. 14, 2007 vs. Oak. LaDainian Tomlinson, Nov. 12, 2006 at Cin. LaDainian Tomlinson, Oct. 15, 2006 at S.F.

Chuck Muncie, Nov. 29, 1981 vs. Denver Clarence Williams, Sept. 16, 1979 vs. Buffalo

(22x), Last: M.Gordon, Oct. 15, 2018 at Cle. (117x), Last: A.Ekeler, Oct. 10, 2021 vs. Cle.

RUSHING AVERAGE

Highest, Career (minimum 500 att.)

4.90 Paul Lowe, 1960-68

Keith Lincoln, 1961-66, '68 4.43 Dick Post. 1967-70

Highest, Season (minimum 100 att.)

6.45 Keith Lincoln, 1963 6.29 Paul Lowe, 1960

5.71 Paul Lowe, 1963

Highest, Game (minimum 10 att.)

14.7 Michael Turner, Oct. 7, 2007 at Denver

Keith Lincoln, Sept. 30, 1962 at Oakland 13.8 Keith Lincoln, Oct. 20, 1963 at Kansas City

RUSHING ATTEMPTS

Most Seasons Leading League

1 Paul Lowe, 1965

Most, Career

2,880 LaDainian Tomlinson, 2001-09

1.059 Melvin Gordon, 2015-19

1,031 Marion Butts, 1989-93

Most, Game

Most, Season LaDainian Tomlinson, 2002 372

LaDainian Tomlinson, 2006 348

343 Natrone Means, 1994

LaDainian Tomlinson, Oct. 20, 2002 at Oak. Marion Butts, Dec. 17, 1989 at Kansas City

(3x) Last: L.Tomlinson, Nov. 21, 2004 at Oak. 36 LaDainian Tomlinson, Sept. 9, 2001 vs. Was.

Gary Brown, Oct. 5, 1997 at Oakland

PASSING ATTEMPTS

Most Seasons Leading League

1 Philip Rivers, 2015

Most, Career

7,591 Philip Rivers, 2004-19

5,604 Dan Fouts, 1973-87

3,640 John Hadl, 1962-72

Most, Season

661 Philip Rivers, 2015

609 Dan Fouts, 1981

595 Justin Herbert, 2020

Most, Game

65 Philip Rivers, Oct. 18, 2015 at Green Bay

Philip Rivers, Oct. 25, 2015 vs. Oakland Mark Herrmann, Dec. 22, 1985 at K.C.

Dan Fouts, Nov. 18 1984 vs. Miami (OT)

PASS COMPLETIONS

Most Seasons Leading League

1 Philip Rivers, 2015

Most, Career

4,908 Philip Rivers, 2004-19

3,297 Dan Fouts, 1973-1987

1.824 John Hadl. 1962-1972

Most, Season

437 Philip Rivers, 2015

396 Justin Herbert, 2020

390 Philip Rivers, 2019

Most. Game

43 Philip Rivers, Oct. 18, 2015 at Green Bay

Philip Rivers, Oct. 25, 2015 vs. Oakland

Mark Herrmann, Dec. 22, 1985 at K.C. Dan Fouts, Nov. 18, 1984 vs. Miami (OT)

Most Consecutive

25* Philip Rivers, Nov. 25, 2018 vs. Arizona

22 Philip Rivers, Sept. 13, 2015 vs. Detroit -Sept. 20, 2015 at Cincinnati

Philip Rivers, Sept. 13, 2015 vs. Detroit

COMPLETION PERCENTAGE

Most Seasons Leading League

Philip Rivers, 2013

Highest, Career (minimum 500 att.)

.662 Justin Herbert, 2020-21

.647 Philip Rivers, 2004-19

.622 Drew Brees, 2001-05

.588 Dan Fouts, 1973-87

Highest, Season (minimum 140 att.)

.695 Philip Rivers, 2013

.683 Philip Rivers, 2018

Justin Herbert, 2020 666

Highest, Game (minimum 20 att.)

Philip Rivers, Nov. 25, 2018 vs. Ari. (28-of-29) .966

Philip Rivers, Nov. 1, 2012 vs. K.C. (18-of-20) 900

Drew Brees, Oct. 31, 2004 vs. Oak. (22-of-25)

PASSING YARDS

Most Seasons Leading League

4 Dan Fouts, 1979, 1980, 1981, 1982

John Hadl, 1965, 1968, 1971

Philip Rivers, 2010

Most, Career

59,271 Philip Rivers, 2004-19

43,040 Dan Fouts, 1973-87

26,938 John Hadl, 1962-72

Most, Season

4,802 Dan Fouts, 1981

4,792 Philip Rivers, 2015

4,715 Dan Fouts, 1980

Most, Game

Philip Rivers, Oct. 18, 2015 at Green Bay 503

455 Philip Rivers, Sept. 26, 2010 at Seattle

Dan Fouts, Dec. 11, 1982 at San Francisco 444 Dan Fouts, Oct. 19, 1980 vs. N.Y. Giants

Most Games 300 Yards or More. Career

70 Philip Rivers, 2004-19

Dan Fouts, 1973-87

16 John Hadl, 1962-72 Most Games 300 Yards or More, Season

Justin Herbert, 2020 8

Philip Rivers, 2015, 2019

Dan Fouts, 1980

Dan Fouts, 1981, 1985

Philip Rivers, 2017, 2016, 2012, 2011, 2010 Dan Fouts, 1979

Most Consecutive Games, 300 Yards or More

5 Philip Rivers, 2015

Dan Fouts, 1980-81, 1979

Justin Herbert, 2020-21 Philip Rivers, 2017, 2016, 2010-11

Dan Fouts, 1985, 1980

John Hadl, 1967 Most Games 400 Yards or More, Career

11 Philip Rivers, 2004-19

Dan Fouts, 1973-87

Jim Harbaugh, 1999-2000

Longest Completion

Stan Humphries, Sept. 18, 1994 at Seattle

Jack Kemp, Nov. 12, 1961 at Denver

Ed Luther, Dec. 3, 1984 vs. Chicago

TOUCHDOWN PASSES

Most Seasons Leading League

John Hadl, 1968, 1971

Dan Fouts, 1981, 1982

Philip Rivers, 2008 (tied for lead)

Most. Career

397 Philip Rivers, 2004-19

254 Dan Fouts, 1973-87

201 John Hadl, 1962-72

Most, Season

Philip Rivers, 2008 34

Philip Rivers, 2016

Dan Fouts, 1981

Philip Rivers, 2013, 2018

Most, Game

Dan Fouts, Nov. 22, 1981 at Oakland 6

(4x), Last: Drew Brees, Oct. 31, 2004 vs. Oak.

(31x), Last: J.Herbert, Oct. 10, 2021 vs. Cle.

Most Consecutive Games

Philip Rivers, 2012-14

Philip Rivers, 2017-18

Philip Rivers, 2009-10

INTERCEPTIONS THROWN

Most Seasons Leading League

1 Philip Rivers, 2016

John Hadl, 1968

Most, Career

Dan Fouts, 1973-87 242

John Hadl, 1962-72

198 Philip Rivers, 2004-19

Most, Season

32 John Hadl, 1968

John Hadl, 1972 John Hadl, 1971

Jack Kemp, 1960

Most, Game

6 Ed Luther, Oct. 31, 1983 vs. Washington John Hadl, Dec. 8, 1968 vs. Kansas City

(9x), Last: C.Whelihan, Dec. 13, 1998 at Sea.

(33x), Last: P.Rivers, Nov. 18, 2019 vs. K.C.

Fewest, Season (minimum 150 att.)

3 Ed Luther, 1984 (151 att.)

Doug Flutie, 2003 (167 att.) John Friesz, 1993 (238 att.)

Stan Humphries, 1997 (225 att.)

Most Consecutive Attempts, None Intercepted

Drew Brees, Oct. 17-Dec. 5, 2004

Philip Rivers, Nov. 27-Dec. 24, 2011

Dan Fouts, Sept. 27-Oct. 25, 1981

Lowest Percentage, Season (minimum 150 att.)

.016 Justin Herbert, 2021 017

Justin Herbert, 2020 John Friesz, 1993

Philip Rivers, 2017

Justin Herbert, 2021

Drew Brees, 2004 019 Philip Rivers, 2009

PASSER RATING

Most Seasons Leading League

1 Philip Rivers, 2008

Highest, Career (minimum 500 att.)

98.4 Justin Herbert, 2020-21

95.1 Philip Rivers, 2004-19

84.9 Drew Brees, 2001-05 80.2 Dan Fouts, 1973-87

Highest, Season (minimum 300 att.)

105.5 Philip Rivers, 2008, 2013, 2018

104.8 Drew Brees, 2004

104.4 Philip Rivers, 2009

Highest, Game (minimum 20 att.)

157.1 Dan Fouts, Sept. 7, 1981 at Cleveland

154.4 Philip Rivers, Dec. 8, 2019 at Jacksonville 153.1 Drew Brees, Oct. 31, 2004 vs. Oakland

RECEIVING YARDS

Most Seasons Leading League

3 Lance Alworth, 1965, 1966, 1969

Most, Career

11,841 Antonio Gates, 2003-18

9,584 Lance Alworth, 1962-70

9,203 Charlie Joiner, 1976-86

Most, Season

1,602 Lance Alworth, 1965

1,393 Keenan Allen, 2017

1,383 Lance Alworth, 1966

Most, Game

260 Wes Chandler, Dec. 20, 1982 vs. Cincinnati

Wes Chandler, Sept. 15, 1985 vs. Seattle 243

232 Lance Alworth, Oct. 20, 1963 at Kansas City

Average per Catch, Career (minimum 250 rec.)

19.4 Lance Alworth, 1962-70

18.6 Gary Garrison, 1966-76

17.5 Vincent Jackson, 2005-11

Average per Catch, Season (minimum 35 rec.)

23.2 Lance Alworth, 1965

22.9 Gary Garrison, 1970

Gary Garrison, 1968, 1971

Longest Reception

Tony Martin, Sept. 18, 1994 at Seattle 99t*

Keith Lincoln, Nov. 12, 1961 at Denver

Bobby Duckworth, Dec. 3, 1984 at Chicago

RECEPTIONS

Most Seasons Leading League

3 Lance Alworth, 1966, 1968, 1969

2 Kellen Winslow, 1980, 19811

Most, Career

955 Antonio Gates, 2003-18

663 Keenan Allen, 2013-20

586 Charlie Joiner, 1976-86

Most, Season

104 Keenan Allen, 2019

102 Keenan Allen, 2017

Keenan Allen, 2020

LaDainian Tomlinson, 2003

Most, Game

16 Keenan Allen, Nov. 22, 2020 vs. N.Y. Jets

Austin Ekeler, Oct. 6, 2019 vs. Denver Keenan Allen, Sept. 13, 2015 vs. Detroit Kellen Winslow, Oct. 7, 1984 at Green Bay

Keenan Allen, Dec. 2, 2018 at Pittsburgh Keenan Allen, Oct. 18, 2015 at Green Bay David Boston, Oct. 5, 2003 at Jacksonville Kellen Winslow, Dec. 11, 1983 vs. Kansas City

Most Consecutive Games With a Catch

96 Lance Alworth, 1962-69

80 Antonio Gates, 2003-08

78 Charlie Joiner, 1978-84

RECEIVING TOUCHDOWNS

Most Seasons Leading League

3 Lance Alworth, 1964, 1965, 1966

Most, Career

Antonio Gates, 2003-18 116

Lance Alworth, 1962-70

Gary Garrison, 1966-76 58

Most, Season

Tony Martin, 1996 14

Lance Alworth, 1965 Antonio Gates, 2004

John Jefferson, 1978, 1980 Lance Alworth, 1964, 1966

Antonio Gates, 2014

Gary Garrison, 1970

Most, Game

Kellen Winslow, Nov. 22, 1981 at Oakland 5*

Lance Alworth, Dec. 1, 1968 at Denver

(14x) Last: D.Woodhead, Dec. 20, 2015 vs. Mia. 3

Most Consecutive Games

Antonio Gates, 2009-10 9

Lance Alworth, 1963

John Jefferson, 1980 Lance Alworth, 1964, 1967

Keenan Allen, 2018, 2020 Chris Chambers, 2007-08 Lance Alworth, 1965-66

SCRIMMAGE YARDS

Most, Career

16.445 LaDainian Tomlinson, 2001-09

Antonio Gates, 2003-18 11.841

9,721 Lance Alworth, 1962-70

Most. Season

2,370 LaDainian Tomlinson, 2003

2.323 LaDainian Tomlinson, 2006

2,172 LaDainian Tomlinson, 2002

Most, Game

271 LaDainian Tomlinson, Dec. 1, 2002 vs. Den.

Melvin Gordon, Nov. 6, 2016 vs. Tennessee

260 LaDainian Tomlinson, Dec. 28, 2003 vs. Oak. Wes Chandler, Dec. 20, 1982 vs. Cincinnati

INTERCEPTIONS

Most Seasons Leading League

1 Casey Hayward, 2016 Antonio Cromartie, 2007

Most, Career

Gill Byrd, 1983-92 42

Dick Harris, 1960-65

Rodney Harrison, 1994-02 26

Most, Season

Antonio Cromartie, 2007 10

Charlie McNeil, 1961 9

(4x) Last: Ryan McNeil, 2001

Most, Game

Antonio Cromartie, Nov. 11, 2007 vs. Ind. Dwayne Harper, Nov. 27, 1995 vs. Oakland Pete Shaw, Nov. 2, 1980 at Cincinnati Clarence Duren, Oct. 30, 1977 at Miami Chris Fletcher, Nov. 30, 1975 at Denver (OT) Joe Beauchamp, Sept. 24, 1972 vs. Denver Leslie "Speedy" Duncan, Sept. 25, 1966 at Oak. Bud Whitehead, Oct. 10, 1965 at Buffalo Dick Harris, Nov. 17, 1963 at Buffalo C.McNeil, Sept. 24, 1961 vs. Houston Oilers C.McNeil, Dec. 18, 1960 vs. Titans of N.Y.

2 (86x) Last: Kyzir White, Oct. 17, 2021 at Bal.

Most Consecutive Games

Charlie McNeil, 1961

Greg Jackson, 1998 Gill Byrd, 1989 Mike Fuller, 1977 Bryant Salter, 1972

(18x) Last: Stephen Cooper, 2008

INTERCEPTION RETURN YARDS

Most Seasons Leading League

1 Charlie McNeil, 1961

Most, Career

546 Gill Byrd, 1983-92

502

Kenny Graham, 1964-69 477

Most, Season

Stanley Richard, 1994 224

Vencie Glenn, 1987

Most, Game

177* C.McNeil, Sept. 24, 1961 vs. Houston Oilers

106 Woodrow Lowe, Nov. 18, 1979 vs. Pittsburgh

103

Longest Return

Donald Frank, Oct. 31, 1993 at L.A. Raiders

100t Leslie "Speedy" Duncan, Oct. 15, 1967 vs. K.C.

INTERCEPTION TOUCHDOWNS

Woodrow Lowe, 1976-86

Eric Weddle, 2007-15

Joe Beauchamp, 1966-75

Most. Season

Most, Game

1 (97x) Last: T.Campbell, Nov. 22, 2020 vs. NYJ

SACKS

Most Seasons Leading League

Most, Career

105.5 Leslie O'Neal, 1986-95

Shaun Phillips, 2004-12

Gary Johnson, 1975-84

17.0 Leslie O'Neal, 1992

15.5 Fred Dean, 1978

Antwan Barnes, Dec. 18, 2011 vs. Baltimore Shaun Phillips, Oct. 3, 2010 vs. Arizona Leslie O'Neal, Oct. 22, 1995 at Seattle Leslie O'Neal, Dec. 6, 1992 at Phoenix

Leslie O'Neal, Dec. 22, 1991 vs. Denver 3.5 (3x) Last: Kendall Reyes, Dec. 23, 2012 at NYJ

PUNTS

Most, Career

Darren Bennett, 1995-03 771

Mike Scifres, 2003-15

519

Most, Season

Darren Bennett, 2000

Darren Bennett, 1997, 1999 89

Most, Game

(5x), Last: D.Bennett, Oct. 11, 1998 at Oak.

(10x) Last: D.Kaser, Nov. 12, 2017 at Jax.

(14x), Last: D.Kaser, Dec. 24, 2017 at N.Y. Jets

Charlie McNeil, 1960-64

349 Charlie McNeil, 1961

Vencie Glenn, Nov. 29, 1987 vs. Denver

103t Vencie Glenn, Nov. 29, 1987 vs. Denver

Most, Career

5 Kenny Graham, 1964-69 Dick Harris, 1960-65

3 Dick Harris, 1961

2 (9x) Last: Demorrio Williams, 2012

1 (76x) Last: M.Davis and T.Campbell, 2020

1 Shawne Merriman, 2006

67.0

Most, Season

17.5 Gary Johnson, 1980 Shawne Merriman, 2006

Steve DeLong, 1969

Most, Game (since 1982)

5.0 Leslie O'Neal, Nov. 16, 1986 vs. Dallas

PUNT YARDS

Most, Career

34,152 Mike Scifres, 2003-15

33,776 Darren Bennett, 1995-03

21,417 Dennis Partee, 1968-75

Most, Season

4,248 Darren Bennett, 2000

4,174 Darren Bennett, 1998

3,972 Darren Bennett, 1997

Most, Game

522 Darren Bennett, Oct. 11, 1998 at Oakland

Mike Scifres, Nov. 18, 2012 at Denver 493

492 Dennis Partee, Nov. 10, 1974 at Kansas City

Longest Punt

82 Paul Maguire, Nov. 19, 1961 vs. Dallas Texans

Dennis Partee, Oct. 17, 1971 at Denver

Mike Scifres, Sept. 21, 2014 at Buffalo

PUNTING AVERAGE

Highest, Career (minimum 100 punts)

47.4 Drew Kaser, 2016-18

47.0 Ty Long, 2019-21

45.2 Mike Scifres, 2003-15

43.8 Darren Bennett, 1995-03

Highest, Season (minimum 50 punts)

48.3 Mike Scifres, 2012

48.1 Drew Kaser, 2017

46.8 Ty Long, 2020

Highest, Game (minimum 4 punts)

59.5 Mike Scifres, Oct. 17, 2010 at St. Louis Darren Bennett, Oct. 1, 1995 at Pittsburgh

Drew Kaser, Oct. 30, 2016 at Denver Mike Scifres, Oct. 19, 2014 vs. Kansas City Darren Bennett, Sept. 17, 2000 at Kansas City

56.7 Darren Bennett, Oct. 6, 1996 at Denver

PUNT RETURN YARDS

Most Seasons Leading League

1 Leslie "Speedy" Duncan, 1965

Most, Career

2,388 Mike Fuller, 1975-80

1,651 Leslie "Speedy" Duncan, 1964-70

1,407 Darrien Gordon, 1983-96

Most. Season

537 Darrien Gordon, 1996

489 Eric Metcalf, 1997

475 Darrien Gordon, 1994

Most, Game

168 Eric Metcalf, Nov. 2, 1997 at Cincinnati

Mike Fuller, Nov. 21, 1976 at Buffalo

Andre Coleman, Sept. 17, 1995 at Philadelphia

Longest Return

Leslie "Speedy" Duncan, Nov. 24, 1968 vs. NYJ 95t

Darrien Gordon, Sept. 25, 1994 at L.A. Raiders

Andre Coleman, Sept. 17, 1995 at Philadelphia Mike Fuller, Oct. 9, 1977 at New Orleans

PUNT RETURN AVERAGE

Most Seasons Leading League

2 Leslie "Speedy" Duncan, 1965, 1966

Highest, Career (minimum 50 ret.)

13.7 Darrien Gordon, 1993-96

12.0 Leslie "Speedy" Duncan, 1964-70

11.3 Mike Fuller, 1975-80

Highest, Season (minimum 20 ret.)

15.5 Leslie "Speedy" Duncan, 1965

14.9 Darrien Gordon, 1996

Desmond King, 2018

PUNT RETURN TOUCHDOWNS

Most, Career

4 Leslie "Speedy" Duncan, 1964-70

Eric Metcalf, 1997

Darrien Gordon, 1993-96

(5x) Last: Desmond King, 2017-19

Most, Season

3 Eric Metcalf, 1997

(3x) Last: Darrien Gordon, 1994 2

(19x) Last: Desmond King, 2019

Most, Game

Eric Metcalf, Nov. 2, 1997 at Cincinnati

(25x) Last: D.King, Oct. 6, 2019 vs. Den.

PUNT RETURNS

Most Seasons Leading League

1 Leslie Duncan, 1965

Most. Career

212 Mike Fuller, 1975-80

138 Leslie "Speedy" Duncan, 1964-70

124 Lionel James, 1984-88

Most. Season

46 Mike Fuller, 1979

45 Eric Metcalf, 1997

39 Mike Fuller, 1978

Most. Game

(4x) Last: Leon Johnson, Dec. 7, 2003 at Det. 8

(4x) Last: M.Fuller, Dec. 17, 1978 at Houston Oilers

(9x) Last: J.Herndon, Dec. 20, 2015 vs. Mia.

Most Fair Catches, Season

25 Travis Beniamin, 2017

Kenny Graham, 1969

Chris Penn, 1999

Darrien Gordon, 1994

Most Fair Catches, Game

6 Phil McConkey, Dec. 17, 1989 at Kansas City

Travis Benjamin, Oct. 22, 2017 vs. Denver Jeff Graham, Sept. 3, 2000 at Oakland Kenny Graham, Oct. 4, 1969 vs. Cincinnati

KICKOFF RETURN YARDS

Most, Career

6,469 Darren Sproles, 2005-10

3.997 Ronney Jenkins, 2000-02

3,914 Andre Coleman, 1994-96

Most, Season

1,541 Ronney Jenkins, 2001

1,531 Ronney Jenkins, 2000

1,528 Darren Sproles, 2005

Most, Game

250 Ronney Jenkins, Nov. 18, 2001 at Oakland

221 Ronney Jenkins, Sept. 10, 2000 vs. N.O.

Richard Goodman, Jan. 1, 2012 at Oakland 215

Longest Return

Richard Goodman, Jan. 1, 2012 at Oakland

Darren Sproles, Sept. 14, 2008 at Denver Keith Lincoln, Sept. 16, 1962 vs. Titans of N.Y.

Micheal Spurlock, Dec. 30, 2012 vs. Oak.

KICKOFF RETURN AVERAGE

Highest, Career (minimum 75 ret.)

25.3 Leslie "Speedy" Duncan, 1964-70

Darren Sproles, 2005-10

Ronney Jenkins, 2000-02 24 2

Highest, Season (minimum 10 ret.)

29.7 Antonio Cromartie, 2006

Nasir Adderley, 2020 Keith Lincoln, 1962

KICKOFF RETURN TOUCHDOWNS

Most. Career

Andre Coleman, 1994-96

Ronney Jenkins, 2000-02

2 Darren Sproles, 2005-08 Anthony Miller, 1988-93

Most, Season

2 Ronney Jenkins, 2001

Andre Coleman, 1995

Andre Coleman, 1994

1 (13x) Last: Micheal Spurlock, 2012

Most, Game

1 (19x) Last: M.Spurlock, Dec. 30, 2012 vs. Oak.

KICKOFF RETURNS

Most, Career

Darren Sproles, 2005-10 258

Andre Coleman, 1994-96

165 Ronney Jenkins, 2000-02

Most, Season

Ronney Jenkins, 2000 67

Darren Sproles, 2005

62 Andre Coleman, 1995

Most. Game

8 (5x) Last: D.Sproles, Oct. 26, 2008

at N.O. in London

(13x) Last: D.Sproles, Oct. 19, 2009 vs. Den.

(36x) Last: R.Goodman, Jan. 1, 2012 at Oak.

COMBINED KICK & PUNT RETURN YARDS

Most, Career

7,404 Darren Sproles, 2005-10

5.037 Leslie "Speedy" Duncan, 1964-70

Andre Coleman, 1994-96 4 240

Most, Season

1,737 Andre Coleman, 1995

1.636 Darren Sproles, 2005

1,625 Darren Sproles, 2008

COMBINED KICK & PUNT RETURNS

Most, Career

372 Darren Sproles, 2005-10

Mike Fuller, 1975-80 Leslie "Speedy" Duncan, 1964-70 272

Most, Season 90

Andre Coleman, 1995

Darren Sproles, 2005 80 Darren Sproles, 2009

SERVICE

Most Seasons

David Binn, 1994-10 Antonio Gates, 2003-18 Philip Rivers, 2004-19

Dan Fouts, 1973-87

Russ Washington, 1968-82 Don Macek, 1976-89 Doug Wilkerson, 1971-84

Most Games 256 David Binn, 1994-10

236 Antonio Gates, 2003-18

Philip Rivers, 2004-19 Junior Seau, 1990-2002

Russ Washington, 1968-82

Most Consecutive Games 225 Philip Rivers, 2005-19

179 David Binn, 1994-10

178 Russ Washington, 1968-80

Most Consecutive Starts 224 Philip Rivers, 2006-19

148 Russ Washington, 1970-80 140 Walt Sweeney, 1964-73

TEAM RECORDS

*NFL Record | †strike-shortened 1982 season

GAMES WON

Most, Season

- 14 2006
- 2009 13
- 12 1961, 1979, 2004, 2018

Fewest, Season

- 2000 1
- 2 1973, 1975
- 4 1962, 1972, 1986, 1991, 1997, 2003, 2015

Most Consecutive

- 15 Nov. 27, 1960-Dec. 3, 1961
- 11 (3x) Last: Oct. 25, 2009-Jan. 3, 2010
- 8 (7x) Last: Oct. 25, 2004-Dec. 13, 2004

Most Consecutive at Home

- 10 Nov. 5, 1978-Nov. 25, 1979
- 9 (3x) Last: Sept. 17, 2006-Sept. 9, 2007
- 8 (4x) Last: Sept. 17, 2006-Dec. 31, 2006

Most Consecutive on Road

- 11 Oct. 2, 1960-Nov. 12, 1961
- 6 (4x) Last: Oct. 14, 2018 -Dec. 30, 2018
- (5x) Last: Oct. 14, 2018 -Dec. 13, 2018

Most Consecutive at Start of Season

- 11 1961
- 6 1994
- 4 1966, 1980, 2002

GAMES LOST

Most, Season

- 15 2000
- 12 1975, 1986, 1991, 1997, 2003, 2015
- 11 1973, 1998, 2001, 2016, 2019

Fewest, Season

- 2 1961, 1965, 2006
- 3 2009, 1963, 1982[†]
- 4 1960, 1979, 2004

Most Consecutive

- 11 (2x) Last: Sept. 3, 2000-Nov. 19, 2000
- 9 (5x) Last: Dec. 4, 2016-Oct. 1, 2017
- 8 (9x) Last: Dec. 4, 2016-Sept. 24, 2017

Most Consecutive at Home

- 7 Nov. 13, 2016-Oct 1, 2017
- 6 (2x) Last: Nov. 13, 2016-Sept. 24, 2017
- 5 (10x) Last: Nov. 18, 2019-Sept. 27, 2020

Most Consecutive on Road

- 11 Oct. 6, 1985-Oct. 26, 1986
- 8 (4x) Last: Sept. 3, 2000-Dec. 17, 2000
- 7 (7x) Last: Nov. 10, 2002-Oct. 5, 2003

Most Consecutive on Road w/o Victory (Ties incl.)

14 Nov. 22, 1970-Nov. 19, 1972

POINTS

Most, Season

- 492 2006
- 478 1981
- 467 1985

Most, Game

- Dec. 22, 1963 vs. Denver 58
- Nov. 22, 1981 at Oakland Oct. 20, 1968 vs. Denver
- Nov. 19, 2017 vs. Buffalo

Most Game, Both Teams

- Dec. 8, 1985 vs. Pittsburgh
- Dec. 18, 1960 vs. Titans of New York
- 90 Nov. 12, 2006 at Cincinnati

Most, Half

- 42 Nov. 12, 2006 at Cincinnati (2nd half)
- Nov. 5, 1961 vs. Titans of N.Y. (2nd half)
- Nov. 19, 2017 vs. Buffalo (1st half) 37

Most, Quarter

Nov. 25, 2018 vs. Arizona (2nd quarter) Nov. 15, 1964 at K.C. (2nd guarter) Nov. 5, 1961 vs. Titans of N.Y. (3rd quarter) Sept, 24, 1961 vs. Houston Oilers (2nd guarter)

Most, Quarter, Both Teams

- Oct. 10, 2021 vs. Cleveland (4th quarter)
- Sept. 14, 2008 at Denver (2nd guarter) Oct. 19, 1986 at Kansas City (2nd quarter) Oct. 6, 1963 at Denver (2nd guarter) Oct. 7, 1961 at Boston (2nd quarter)

Fewest, Season

- 188 1973
- 189 1975
- 212 1974

Fewest, Game

(29x) Last: Dec. 6, 2020 vs. New England

Most Consecutive Games Not Shutout

- 240 Nov. 7, 1999-Nov. 2, 2014
- Oct. 4, 1992-Oct. 24, 1999 114
- 105 Sept. 7, 1962-Oct. 26, 1969
- Nov. 16, 2014-Nov. 29, 2020

TOUCHDOWNS

Most, Season

- 61 1981
- 1985
- 2006 59

Most, Game

- Dec. 8, 1985 vs. Pittsburgh 8
 - Nov. 22, 1981 at Oakland
- (9x) Last: Oct. 10, 2021 vs. Cleveland
- (37x) Last: Dec. 8, 2019 at Jacksonville

Fewest, Season

- 1973, 1975 22
- 23 1998
- 25 1977, 1999

POINTS AFTER TOUCHDOWN

Most. Season

- 58 2006
- 55 1981 54 2004

Most, Game

- (7x) Last: Dec. 28, 2008 vs. Denver
- (30x) Last: Dec. 8, 2019 at Jacksonville 6
- (52x) Last: Oct. 15, 2018 at Cleveland

Fewest, Season

- 19 1973, 1998
- 20 1975
- 21 1977

TWO-POINT CONVERSIONS

Most, Season

- 6 2018
- 3 1994, 2021
- 1962, 1963, 1968, 1998, 2003, 2008, 2010, 2 2015, 2020

Most, Game (since 1994)

- 2 Dec. 2, 2018 at Pittsburgh Sept. 9, 2018 vs. Kansas City Oct. 25, 2015 vs. Oakland
- (32x) Last: Oct. 10, 2021 vs. Cleveland

Most Attempts, Season

- 8 2018
- 1994
- 5 2008, 2020
- 1995, 1998, 2000, 2021

Most Attempts, Game (since 1994)

- Sept. 9, 2018 vs. Kansas City Sept. 4, 1994 at Denver
- 2 (6x) Last: Oct. 10, 2021 vs. Cleveland
- 1 (43x) Last: Sept. 26, 2021 at Kansas City

FIELD GOALS

Most. Season

- 34 1994, 2013 32 2009
- 1993, 1999 31

Most, Game

- 6 (3x) Last: Oct. 5, 1997 at Oakland
- 5 (11x) Last: Sept. 10, 2012 at Oakland
- (37x) Last: Dec. 27, 2020 vs. Denver

Most Attempts, Season

- 43 2001
- 40 1993
- 38 1994

Most Attempts, Game

- Oct. 8, 1966 at N.Y. Jets
- (6x) Last: Nov. 19, 2017 vs. Buffalo
- (27x) Last: Nov. 3, 2019 vs. Green Bay

Most, Game, Both Teams

- 9 Sept. 29, 1996 vs. Kansas City
- Nov. 3, 1996 at Indianapolis
- Nov. 9, 1975 vs. New England
- (16x) Last: Dec. 27, 2020 vs. Denver

Most Attempts, Game, Both Teams

- (4x) Last: Dec. 12, 1999 vs. Seattle
- (3x) Last: Dec. 1, 2002 vs. Denver (23x) Last: Dec. 27, 2020 vs. Denver

Fewest Made, Season

- 6 1974
- 10 1976 12 1964, 1970, 1973, 1975

Fewest Attempts, Season

- 16 1974 1970
- 20 1962, 1976, 1988, 2003

FIRST DOWNS

Most, Season

- 380 1985
- 379 1981
- 374 1984

Most, Game

- 35 Oct. 19, 1986 at Kansas City
- 34 Nov. 18, 1984 vs. Miami (OT)
 - Dec. 20, 1982 vs. Cincinnati
- Sept. 15, 2013 at Philadelphia Oct. 31, 2004 vs. Oakland

Most, Game, Both Teams

- Sept. 15, 1985 vs. Seattle
- 58 Dec. 29, 2002 vs. Seattle (OT) Sept. 22, 1985 at Cincinnati Nov. 18, 1984 vs. Miami (OT)
- Sept. 18, 2011 at New England

Dec. 11, 1982 at San Francisco Fewest, Season

- 198 1973, 1975
- 208 1961
- 217 1962

Fewest, Game

- 3 Nov. 30, 1975 at Denver (OT)
- Nov. 16, 2003 at Denver
- Oct. 5, 1970 vs. Oakland
- Dec. 24, 2000 vs. Pittsburgh Nov. 22, 1987 at Seattle

Most by Rushing, Season

- 2006
- 131 2004
- 127 1965, 1981

Most by Rushing, Game

- 19 Nov. 27, 1960 vs. Oakland
- 18 Oct. 3, 1965 vs. Houston Oilers
- (3x) Last: Dec. 28, 2008 vs. Denver

Fewest by Rushing, Game

- 0 Dec. 5, 2010 vs. Oakland
- Nov. 14, 1999 at Oakland
- (17x) Last: Sept. 25, 2016 at Indianapolis
- 2 (51x) Last: Oct. 27, 2019 at Chicago

Most by Passing, Season

- 259 1985
- 244 1980
- 240 1984

Most by Passing, Game

- 27 Sept. 15, 1985 vs. Seattle
- 26 Oct. 18, 2015 at Green Bay
- Dec. 20, 1982 vs. Cincinnati Oct. 19, 1980 vs. N.Y. Giants

Fewest by Passing, Season

- 89 1975
- 93 1973
- 110 1961

Fewest by Passing, Game

- O Sept. 20, 1998 at Kansas City
- Nov. 30, 1975 at Denver (OT)
- 2 (3x) Last: Nov. 16, 2003 at Denver

Most by Penalty, Season

- 39 2013, 2019
- 37 2004, 2014
- 36 2016, 2020

Most by Penalty, Game

- 7 Nov. 13, 2016 vs. Tennessee
 - Nov. 15, 1998 vs. Baltimore
 - Nov. 30, 1997 vs. Denver
- (5x) Last: Nov. 30, 2014 at Baltimore
- 5 (22x) Last: Dec. 17, 2020 at Las Vegas (OT)

Fewest by Penalty, Season

- 11 1975
- 12 1964
- 13 1968

NET YARDS GAINED

Most. Season

- 6,744 1981
- 6,535 1985
- 6,410 1980

Most, Game

- 661 Dec. 20, 1982 vs. Cincinnati
- Nov. 10, 1985 vs. L.A. Raiders
- Oct. 20, 1968 vs. Denver

Most, Game, Both Teams

- 1,102 Dec. 20, 1982 vs. Cincinnati
- 1,057 Oct. 20, 1968 vs. Denver
- 1,050 Sept. 15, 2013 at Philadelphia

Fewest, Season

- 3,411 1975
- 3,622 1973
- 3,953 1970

Fewest, Game

- Nov. 2, 1969 at Denver 70
- Oct. 5, 1975 vs. Oakland
- Nov. 16, 2003 at Denver

Most Total Offensive Plays, Season

- 1,154 1984
- 1,135 1980
- 1,129 1981

Fewest Total Offensive Plays, Season

- 617 1982[†]
- 753 1963
- 1964 759

RUSHING

Most Attempts, Season

- 590 1978
- 525 2004
- 522 2006 **Most Attempts, Game**
 - 58 Nov. 20, 1977 vs. Oakland
 - Dec. 16, 2007 vs. Detroit Sept. 10, 1978 vs. Oakland Dec. 3, 1972 vs. Oakland
 - Nov. 27. 1960vs. Oakland

Fewest Attempts, Season

- 267 1982[†]
- 351 2000
- 361 1966

Most Yards, Season

- 2,578 2006
- 2.257 1990
- 2,248 1991

Most Yards, Game

- 289 Dec. 28, 2008 vs. Denver
- Oct. 13, 1963 vs. N.Y. Jets 287
- 274 Dec. 16, 2007 vs. Detroit

Fewest Yards, Game

- Dec. 17, 1961 vs. Boston
- Nov. 19, 1961 vs. Dallas Texans
- Nov. 20, 1960 vs. Buffalo

Most Touchdowns, Season

- 32 2006
- 26 1981
- 1979 25

Fewest Touchdowns, Season

- 4 2012, 2015
- 5 1997
- 6 2014

Most Touchdowns, Game

- (4x) Last: Dec. 28, 2008 vs. Denver
- (22x) Last: Dec. 25, 2009 at Tennessee
- (48x) Last: Oct. 10, 2021 vs. Cleveland

RUSHING AVERAGE

Highest, Season

- 5.6 1963
- 5.1 2003
- 4.9 2006
- **Highest, Game** 8.52 Dec. 24, 1967 vs. N.Y. Jets
 - Dec. 22, 1963 vs. Denver
 - Nov. 5, 2006 vs. Cleveland 8.26

PASSING

Most Attempts, Season

- 667 2015
- 662 1984
- 635 1983

Most Attempts, Game

- 65 Oct. 18, 2015 at Green Bay
- Oct. 19, 1986 at Kansas City
- Oct. 25, 2015 vs. Oakland
- Dec. 22, 1985 at Kansas City
- Nov. 18, 1984 vs. Miami (OT)
- **Fewest Attempts, Season**
- 337 1975 338 1982[†]
- 349 1974
- **Fewest Attempts, Game**
 - 6 Dec. 19, 2004 at Cleveland
 - Dec. 18, 1988 vs. Kansas City
 - (2x) Last: Oct. 28, 2007 vs. Houston 11

Most Completions, Season

- 442 2015
- 413 2020
- 401 1984

Most Completions, Game

- Oct. 18, 2015 at Green Bay
- Oct. 25, 2015 vs. Oakland
- (4x) Last: Nov. 22, 2020 vs. N.Y. Jets

Fewest Completions, Game

- 1 at Kansas City Sept. 20, 1998
- 3 vs. Oakland Oct. 5, 1975
- at Cleveland Dec. 19, 2004

vs. Kansas City Nov. 2, 1986 **Most Net Yards Gained, Season**

- 4,870 1985
- 4,739 1981
- 4,661 1983

Most Net Yards Gained, Game

- 494 Sept. 15, 1985 vs. Seattle
- Oct. 18, 2015 at Green Bay
- Dec. 20, 1982 vs. Cincinnati **Fewest Net Yards Gained, Season**
- 1,610 1975
- 1,808 1973

2.244 1977 **Fewest Net Yards Gained, Game**

-22 Oct. 5, 1975 vs. Oakland

Sept. 20, 1998 at Kansas City Sept. 16, 1973 at Washington

- Most Touchdowns, Season 1985 37
 - 34 1981, 2008

2016

- **Fewest Touchdowns, Season**
 - 7 1975
 - 9 1973 11 1977, 1988, 1998
- **Most Touchdowns, Game**
 - 7 Nov. 22, 1981 at Oakland 5 (9x) Last: Oct. 31, 2004 vs. Oakland

(33x) Last: Oct. 10, 2021 vs. Cleveland

- Most Had Intercepted, Season
 - 34 1962, 1998 33 1968, 1983, 1986
- 30 1964, 1973, 1978, 1985, 2000 Most Had Intercepted, Game
 - Dec. 13, 1998 at Seattle
 - Dec. 8, 1968 vs. Kansas City (6x) Last: Oct. 24, 1999 vs. Green Bay

(14x) Last: Dec. 27, 1987 at Denver

- Fewest Had Intercepted, Season 8 2004
 - 2006
 - 10 2009, 2020

SACKED ATTEMPTING TO PASS

Most Times, Season

- 57 1970
- 53 2000
- 51 1997

Fewest Times, Season

- 11 1967
- 12 1982[†]
- 18 1968, 2017

Most Times Sacked Opponent, Season

- 62 1986
- 2006
- 60 1980

Most Times Sacked Opponent, Game

- 11 Dec. 23, 2012 at N.Y. Jets Nov. 16, 1986 vs. Dallas
- Sept. 24, 1978 vs. Green Bay
- 9 (5x) Last: Dec. 24, 2016 at Cleveland

INTERCEPTIONS

Most, Season

- 49* 1961
- 31 1969
- 30 1964, 2007

Most, Game

- 6 (6x) Last: vs. Indianapolis Nov. 11, 2007
- 5 (9x) Last: vs. Buffalo Nov. 19, 2017
- (30x) Last: at Indianapolis Nov. 28, 2010

Most, Game, Both Teams

- 10 Dec. 13, 1998 at Seattle
- Sept. 21, 1980 at Denver Nov. 1, 1964 at Oakland
- 8 (11x) Last: Nov. 11, 2007 vs. Indianapolis

Fewest, Season

- 7 2014
- 9 1970
- 10 2005

Most Yards Returned, Season

- 929* 1961
 - 562 1979
- 499 1984

Most Yards Returned, Game

- 194 Sept. 24, 1961 vs. Houston Oilers
- 174 Oct. 29, 1961 vs. Denver
- Nov. 18, 1979 vs. Pittsburgh

Fewest Yards Returned, Season

- 65 2014
- 90 1970
- 123 1999

Most Touchdowns by Returns, Season

- 9* 1961
- 5 2012
- 4 1984, 2000

Most Touchdowns by Returns, Game

- 2 Nov. 28, 2010 at Indianapolis Oct. 29, 1961 vs. Denver
- 1 (92x) Last: Nov. 22, 2020 vs. N.Y. Jets

Most Consecutive Games

46* 1960-63

PUNTS

Most, Season

- 95 1998
- 92 2000
- 90 1997

Most, Game

- (5x) Last: Oct. 11, 1998 at Oakland 11
- (11x) Last: Nov. 12, 2017 at Jacksonville
- (12x) Last: Dec. 24, 2017 at N.Y. Jets

Fewest, Season

- 1982⁺ 23
- 45 1972
- 47 2011

Fewest, Game

- (8x) Last: Sept. 19, 2021 vs. Dallas
- (35x) Last: Jan. 1, 2017 vs. Kansas City
- (82x) Last: Sept. 12, 2021 at Washington

Fewest, Game, Both Teams

- (3x) Last: Sept. 19, 2021 vs. Dallas
- (7x) Last: Jan. 1, 2017 vs. Kansas City
- (16x) Last: Sept. 23, 2018 at L.A. Rams

PUNT YARDS

Most. Season

- 4,248 2000
- 4.174 1998
- 3,972 1997

Most, Game

- 522 Oct. 11, 1998 at Oakland
- 493 Nov. 18, 2012 at Denver
- Nov. 10, 1974 at Kansas City 492

Fewest, Season

- 868 1982[†]
- 1.813 1972
- 2,234 2011

Highest Average, Season

- 48.1 2017
- 2011 47.5
- 470 2019

Lowest Average, Season

- 36.3 1978
- 36.5 1979
- 36.8 1975

PUNT RETURNS

Most, Season

- 57 1978
- 52 1979
- 49 2003

Most, Game

- (4x) Last: Dec. 7, 2003 at Detroit 8
- (7x) Last: Dec. 7, 1978 at Houston
- (13x) Last: Dec. 20, 2015 vs. Miami 6

Fewest, Season

- 12 1982[†]
- 2015 20
- 1966

Most Fair Catches, Season

- 32 1969
- 2015, 2017 26
- 1991, 1999

Most Fair Catches, Game

- 6 Dec. 17, 1989 at Kansas City Dec. 4, 1978 vs. Chicago
- 5 (3x) Last: Sept. 3, 2000 at Oakland
- (11x) Last: Dec. 24, 2017 at N.Y. Jets

Fewest Fair Catches, Season

- 0 1960, 1961, 1962, 1963, 1964, 1965, 1975
- 1 1976
- 1977

PUNT RETURN YARDS

Most. Season

- 590 1978
- 559 1996
- 542 1998 Most, Game
 - Nov. 2, 1997 at Cincinnati 168
 - Sept. 20, 1965 vs. Kansas City
 - 139 Nov. 5, 1961 vs. Titans of N.Y.

Fewest, Season

- 84 2015
- 100 2020
- 118 2019

Highest Average, Season

- 15.5 1961
- 14.7 1996
- 13.4 1965

Lowest Average, Season

- 4.2 2015
- 5.4 2019
- 5.6 1970, 2020

PUNT RETURN TOUCHDOWNS

Most, Season

- 3 1997 2 1965, 1973, 1990, 1994
- 1 (16x) Last: 2019

Most. Game

- 2 Nov. 2. 1997 at Cincinnati
- 1 (25x) Last: Oct. 26, 2019 vs. Denver

KICKOFF RETURNS

Most, Season

- 84 2003 2000
- 75 1997

Most, Game

- 9 (7x) Last: Nov. 3, 2002 vs. N.Y. Jets
- (15x) Last: Oct. 26, 2008 at N.O. in London
- (51x) Last: Sept. 26, 2010 at Seattle

Most, Game, Both Teams

- 17 Dec. 8, 1985 vs. Pittsburgh
- Dec. 18, 1960 vs. Titans of New York (3x) Last: Oct. 2, 1983 at N.Y. Giants

KICKOFF RETURN YARDS

Most, Season

1,804 2003

1,792 2000

1,716 2001

Most, Game

269 Nov. 18, 2001 at Oakland

242 Oct. 21, 1973 vs. Atlanta

232 Dec. 13, 1964 vs. Kansas City

Fewest, Season

474 2017

508 2016

577 2014

Highest Average, Season

26.0 2001

25.6 2011

2007 25.5

Lowest Average, Season

16.5 1961

17.5 1986

18.0 1992

KICKOFF RETURN TOUCHDOWNS

Most. Season

2 1988, 1994, 1995, 2001

1962, 1985, 1989, 1991, 1997, 2000, 2004, 2007, 2008, 2011, 2012

1 (19x) Last; Dec. 30, 2012 vs. Oakland

PENALTIES

Most Seasons Leading League

3 1962, 1964, 1965

Most, Season

137 1998

129 1997

128 1981

Most, Game

19 Nov. 16, 1997 at Kansas City

Nov. 15, 1998 vs. Baltimore

15 Nov. 3, 1997 at Indianapolis

Fewest, Season

63 1969

64 1982⁺

68 1966

Fewest, Game

(5x) Last: Oct. 9, 2011 at Denver

(28x) Last: Nov. 19, 2017 vs. Buffalo

2 (39x) Last: Dec. 22, 2019 at Oakland

Most Yards, Season

1,229 1998

1,101 1997

1,039 1988

Most Yards, Game

148 Oct. 13, 1963 vs. N.Y. Jets

Nov. 15, 1998 vs. Baltimore

Nov. 16, 1997 at Kansas City

Nov. 16, 1981 at Seattle

FUMBLES

Most, Season

44 1985

42 1983

40 1972, 1973, 1980

Most, Game

Sept. 24, 1978 vs. Green Bay

Sept. 30, 1973 vs. Cincinnati

(5x) Last: Dec. 13, 1987 vs. Pittsburgh

Most by Opponent, Game

9 Nov. 15, 1964 at Kansas City

(3x) Last: Sept. 9, 2001 vs. Washington

(6x) Last: Dec. 9, 1995 vs. Arizona

Most, Game, Both Teams

(3x) Last: Oct. 13, 1985 vs. Kansas City

(5x) Last: Nov. 25, 1990 vs. Seattle

(7x) Last: Sept. 9, 2001 vs. Washington

Fewest, Season

13 1993

2009, 2013

16 1963, 2002, 2014, 2020

Most Lost, Season

22 1980, 1981, 1983

21 1973, 1978

20 1972, 1987, 2000

Most Lost, Game

Sept. 24, 1978 vs. Green Bay

(10x) Last: Dec. 10, 2000 at Baltimore

(40x) Last: Sept. 25, 2016 at Indianapolis

Most Own Recovered, Season

25 1985

21 1979

1972, 1973, 1975, 1983

Most Own Recovered, Game

(5x) Last: Dec. 26, 1999 vs. Oakland

(7x) Last: Sept. 14, 2014 vs. Seattle

(42x) Last: Jan. 3, 2016 at Denver

Fewest Own Recovered, Season

4 1963, 2013

1989, 2009

1965, 1967, 1968, 1993, 2002, 2003, 2016

Most Opponents Recovered, Season

1986

1973, 1979, 1980, 1981, 2007

1960, 1961, 1963, 1983, 1984

Fewest Opponents Recovered, Season

3 2019

2011 4

5 1963

POINTS ALLOWED

Most, Season

462 1983

441 2003

440 2000 Most. Game

at St. Louis Oct. 1, 2000

at Pittsburgh Nov. 25, 1984 52

51 at Oakland Oct. 29, 1967

Most, Quarter

Dec. 8, 1963 at Oakland (4th quarter) 31

Nov. 20, 1983 at St. Louis Cardinals (2nd quarter)

(5x) Last: Nov. 28, 1999 at Min. (2nd quarter) Fewest, Season

205 1977

219 1961

221 1982⁺

Fewest, Game

(18x) Last: Oct. 22, 2017 vs. Denver

(16x) Last: Nov. 22, 2009 at Denver

(19x) Last: Nov. 23, 2017 at Dallas

FIRST DOWNS ALLOWED

Most. Season

365 1981

364 1985

1983 347

Most, Game

34 Sept. 14, 2008 at Denver

Dec. 29, 2002 vs. Seattle

Nov. 19, 2000 at Denver

Sept. 26, 2021 at Kansas City Sept. 23, 2018 at L.A. Rams

Nov. 23, 2003 vs. Cincinnati Oct. 4, 2009 at Pittsburgh

Fewest, Season

1965 190

196 1982[†]

1962 224

Fewest, Game

Dec. 12, 2010 vs. Kansas City Sept. 19, 1976 at Tampa Bay

Oct. 11, 1998 at Oakland Oct. 22, 1961 at Oakland

(5x) Last: Sept. 15, 2002 vs. Houston

Most by Rushing, Season

154 1975

143 1971

1983 137

Most by Rushing, Game

(3x) Last: Nov. 22, 1987 at Seattle 19

Sept. 23, 1962 vs. Houston

Oct. 16, 1977 vs. New England Dec. 18, 1966 vs. Kansas City

Fewest by Rushing, Season

54 1965

1982

1969

Fewest by Rushing, Game

0 (5x) Last: Nov. 28, 2010 at Indianapolis

(23x) Last: Nov. 3, 2019 vs. Green Bay

(43x) Last: Oct. 4, 2021 vs. Las Vegas

Most by Passing, Season 218 1985

1981 216

213 2008

Most by Passing, Game

Nov. 19, 2000 at Denver

Sept. 18, 2011 at New England

(4x) Last: Nov. 15, 2009 vs. Philadelphia

Fewest by Passing, Season

105 1977 114

1971

116 1965 Fewest by Passing, Game

(3x) Last: Dec. 28, 2003 vs. Oakland

(6x) Last: Dec. 19, 2004 at Cleveland

(12x) Last: Sept. 11, 2011 vs. Minnesota Most by Penalty, Season

41 2000, 2004, 2014 1981, 1997, 1998

33 2017

Most by Penalty, Game

Nov. 5, 2006 vs. Cleveland

(9x) Last: Sept. 24, 2017 vs. Kansas City

(22x) Last: Nov. 22, 2020 vs. N.Y. Jets **Fewest by Penalty, Season**

12 1982[†]

1969, 1992 13

14 1976

NET YARDS ALLOWED

Most, Season

6,265 1985

6,136 1981

6,034 2002

Most, Game

614 Oct. 1, 2000 at St. Louis

591 Dec. 29, 2002 vs. Seattle

553 Sept. 22, 1996 at Oakland

Fewest, Season

3,253 1982⁺

3,268 1965

3,652 1977

Fewest, Game

58 Oct. 22, 1961 at Oakland

Dec. 12, 2010 vs. Kansas City

99 Nov. 1, 1992 vs. Indianapolis

RUSHING ALLOWED

Most Attempts, Season

606 1975

559 1973

552 1983

Most Attempts, Game

61 Oct. 25, 1981 at Chicago (OT)

60 Nov. 30, 1975 at Denver (OT)

59 Sept. 18, 1977 at Oakland

Fewest Attempts, Season

230 1982[†]

306 1965

355 2004

Fewest Attempts, Game

9 Dec. 16, 2007 vs. Detroit

Sept. 7, 1986 vs. Miami

(2x) Last: Sept. 16, 2012 vs. Tennessee

11 (6x) Last: Nov. 3, 2019 vs. Green Bay

Most Yards, Season

2,442 1975

2.403 1966

2.296 1971

Most Yards, Game

378 Nov. 4, 2007 at Minnesota

355 Dec. 20, 2014 at San Francisco

328 Nov. 30, 1975 at Denver (OT)

Fewest Yards, Season

961 1982[†]

1,094 1965

1.140 1998

Fewest Yards, Game

2 Oct. 22, 1961 at Oakland

11 Dec. 17, 2000 at Carolina

13 Oct. 5, 1997 at Oakland

Most Touchdowns, Season

26 1983

1971, 1981, 1985

23 1973, 1984

Fewest Touchdowns, Season

7 1961, 1965

8 1999, 2011

10 (12x) Last: 2012

Most Touchdowns, Game

5 Oct. 21, 1973 vs. Atlanta Sept. 18, 1960 at Houston

4 (11x) Last: Nov. 3, 2013 at Washington

(49x) Last: Oct. 17, 2021 at Baltimore

PASSING ALLOWED

Most Attempts, Season

636 1996

2002, 2004 607

605 2008

Most Attempts, Game

Sept. 20, 1987 vs. St. Louis

(2x) Last: Oct. 3, 2004 vs. Tennessee

(2x) Last: Sept. 22, 1996 at Oakland 57

Fewest Attempts, Season

330 1977

341 1973

342 1982[†]

Fewest Attempts, Game

Nov. 6, 1977 at Detroit

(2x) Last: Dec. 10, 1972 at Denver

(4x) Last: Oct. 4, 1987 at Cincinnati

Most Completions, Season

411 2008

375 2002

372 2004

Most Completions, Game

Dec. 20, 1982 vs. Cincinnati

Oct. 3, 2004 vs. Tennessee

Oct. 9, 1994 Kansas City

Fewest Completions, Season

170 1966

172 1977

1973 177

Fewest Completions, Game

Sept. 19, 1976 at Tampa Bay 3

(5x) Last: Oct. 4, 1987 at Cincinnati

(6x) Last: Dec. 28, 2003 vs. Oakland

Most Net Yards, Season

4,311 1981

4.295 2002

4,293 1985

Most Net Yards, Game

453 Nov. 10, 2002 at St. Louis

Oct. 1, 2000 at St. Louis

Nov. 19, 2000 at Denver

Fewest Net Yards, Season

1,725 1977

2,155 1966

2,174 1965

Fewest Net Yards, Game

-13 Oct. 4, 1987 at Cincinnati

Sept. 19, 1976 at Tampa Bay

Dec. 28, 2003 vs. Oakland Dec. 6, 1970 vs. Cincinnati

Most Touchdowns, Season

36 2003

33 2000

1997

Most Touchdowns, Game

(8x) Last: Oct. 4, 2020 at Tampa Bay

(30x) Last: Sept. 9, 2018 vs. Kansas City

(109x) Last: Sept. 26, 2021 at Kansas City

Fewest Touchdowns, Season

10 1982[†]

1979

13 1966, 1970, 1974

PUNT RETURNS ALLOWED

Most by Opponents, Season

56 1988

51 1996, 2000

Fewest by Opponents, Season

49 1998 7 1982[†]

16 1968

17 1960, 1972

Most Yards by Opponents, Season

722 2000

612 1996

601 1976

Most Yards by Opponent, Game

160 Sept. 13, 2010 at Kansas City

Dec. 27, 1987 at Denver

145 Dec. 6, 2020 vs. New England

KICKOFF RETURNS ALLOWED

Most by Opponent, Season

90 2006

88 1981

87 2009

Fewest by Opponent, Season

21 2016

32 2015

34 2020

Most by Opponent, Game

10 (4x) Last: Dec. 16, 2007 vs. Detroit

(7x) Last: Nov. 28, 2010 at Indianapolis 8 (25x) Last: Nov. 24, 2013 at Kansas City

CAREER TOP-10

	RUSHING YARDS		PASS ATTEMPTS		l	QUARTERBACK SACKS	
1.	LaDainian Tomlinson, 2001-0912,490	1.	Philip Rivers, 2004-19	7.591	1.	Leslie O'Neal, 1986, 1988-95	105.5
2.	Paul Lowe, 1960-68	2.	Dan Fouts, 1973-87		2.	Shaun Phillips, 2004-12	
3.	Marion Butts, 1989-934,297	3.			3.	Gary Johnson, 1975-84	
4.	Melvin Gordon, 2015-194,240	4.	Stan Humphries, 1992-972		4.	Lee Williams, 1984-90	
5.	Ryan Mathews, 2010-144,061	5.	Drew Brees, 2001-051		5.	Fred Dean, 1975-81	
6.	Natrone Means, 1993-95, 1998-99	6.	Justin Herbert, 2020-21		6.	Joey Bosa, 2016-21	
7.	Chuck Muncie, 1980-84	7.	•		7.	Melvin Ingram, 2012-20	
7. 8.	Don Woods, 1974-80	8.	John Friesz, 1990-93		8.	Junior Seau, 1990-2002	
o. 9.		9.			9.		
	Keith Lincoln, 1961-66, 68	10.	Doug Flutie, 2001-04Jim Harbaugh, 1999-2000		10.	Raylee Johnson, 1993-2003Shawne Merriman, 2005-09	
10.	DICK POSI, 1907-702,519	10.	Jiii Harbaugii, 1999-2000	030	10.	Leroy Jones, 1976-83	
	RUSHING TOUCHDOWNS	l_	PASS COMPLETIONS			•	43.3
1.	LaDainian Tomlinson, 2001-09138	1.	Philip Rivers, 2004-194,	908	l	INTERCEPTIONS	
2.	Chuck Muncie, 1980-8443	2.	Dan Fouts, 1973-87 3	,297	1.	Gill Byrd, 1983-92	42
3.	Paul Lowe, 1960-6838	3.	John Hadl, 1962-721	,824	2.	Dick Harris, 1960-65	
4.	Melvin Gordon, 2015-1936	4.	Stan Humphries, 1992-971	,335	3.	Rodney Harrison, 1994-2002	26
5.	Natrone Means, 1993-95, 98-9934	5.	Drew Brees, 2001-05		4.	Kenny Graham, 1964-69	
6.	Marion Butts, 1989-9331	6.	Justin Herbert, 2020-21		5.	Mike Williams, 1975-82	
7.	Ryan Mathews, 2010-1423	7.	Doug Flutie, 2001-04		6.	Joe Beauchamp, 1966-75	
8.	Mike Tolbert, 2008-1120	8.	John Friesz, 1990-93		7.	Quentin Jammer, 2002-12	
9.	Tim Spencer, 1985-9019	9.	Jack Kemp, 1960-62		~	Woodrowe Lowe, 1976-86	
10.		10.	Jim Harbaugh, 1999-2000		1	Bob Howard, 1967-74	
	Rod Bernstine, 1987-9217	"				Leslie "Speedy" Duncan, 1964-70	
	Dick Post, 1967-70	1	PASSES INTERCEPTED				
	Clarence Williams, 1977-8117	1.	Dan Fouts, 1973-87	242		INTERCEPTION RETURN YARD	S
		2.	John Hadl, 1962-72		1.	Gill Byrd, 1983-92	
	RUSHING ATTEMPTS	3.	Philip Rivers, 2004-19		2.	Charlie McNeil, 1960-64	
1.	LaDainian Tomlinson, 2001-092,880	4.	Stan Humphries, 1992-97		3.	Kenny Graham, 1964-69	
2.	Melvin Gordon, 2015-191,059	5.	Drew Brees, 2001-05		4.	Joe Beauchamp, 1966-75	
3.	Marion Butts, 1989-931,031	6.	Jack Kemp, 1960-62		5.	Dick Harris, 1960-65	
3. 4.	Paul Lowe, 1960-681,031	7.	Ryan Leaf, 1998-2000		5. 6.	Rodney Harrison, 1994-2002	
4. 5.							
	Natrone Means, 1993-95, 1998-991,013	8.	Tobin Rote, 1963-64		7. 8.	Woodrowe Lowe, 1976-86	
6.	Ryan Mathews, 2010-14923	1	Craig Whelihan, 1995-98			Darren Carrington, 1991-94	
7.	Chuck Muncie, 1980-84	10.	Jim Harbaugh, 1999-2000		9. 10.	Leslie "Speedy" Duncan, 1964-70	
8. 9.	Don Woods, 1974-80713 Keith Lincoln, 1961-66, 68573	1	Billy Joe Tolliver, 1989-90	24	10.	Glen Edwards, 1978-81	309
10.			RECEIVING YARDS			INTERCEPTION TOUCHDOWN	S
	7 Inc Ouriett, 1970 79	l -		0.41	-	Kenny Graham, 1964-69	
	TOTAL YARDS FROM SCRIMMAGE	1.			١.	Dick Harris, 1960-65	
							J
			Lance Alworth, 1962-709	,	7	Woodrowo I owo 1076-96	1
1.	LaDainian Tomlinson, 2001-0916,445	3.	Charlie Joiner, 1976-869	,203	3.	Woodrowe Lowe, 1976-86	
1. 2.	LaDainian Tomlinson, 2001-09 16,445 Antonio Gates, 2003-1811,841	3. 4.	Charlie Joiner, 1976-86	,203 ,816	3. 4.	Eric Weddle, 2007-13	3
1. 2. 3.	LaDainian Tomlinson, 2001-09	3. 4. 5.	Charlie Joiner, 1976-86	,203 ,816 ,533	4.	Eric Weddle, 2007-13	3 3
1. 2. 3. 4.	LaDainian Tomlinson, 2001-09 16,445 Antonio Gates, 2003-18 11,841 Lance Alworth, 1962-70 9,721 Charlie Joiner, 1976-86 9,191	3. 4. 5. 6.	Charlie Joiner, 1976-86	,203 7,816 7,533 5,741		Eric Weddle, 2007-13	3 3 2
1. 2. 3. 4. 5.	LaDainian Tomlinson, 2001-09	3. 4. 5. 6. 7.	Charlie Joiner, 1976-86 9 Keenan Allen, 2013-21 7 Gary Garrison, 1966-76 7 Kellen Winslow, 1979-87 6 Wes Chandler, 1981-87 6	,203 7,816 7,533 5,741 5,132	4.	Eric Weddle, 2007-13 Joe Beauchamp, 1966-75 Desmond King, 2017-20 Shaun Phillips, 2004-12	3 3 2
1. 2. 3. 4. 5. 6.	LaDainian Tomlinson, 2001-09 16,445 Antonio Gates, 2003-18 11,841 Lance Alworth, 1962-70 9,721 Charlie Joiner, 1976-86 9,191 Keenan Allen, 2013-21 7,915 Gary Garrison, 1966-76 7,562	3. 4. 5. 6. 7.	Charlie Joiner, 1976-86 9 Keenan Allen, 2013-21 7 Gary Garrison, 1966-76 7 Kellen Winslow, 1979-87 6 Wes Chandler, 1981-87 6 Anthony Miller, 1988-93 5	,203 7,816 7,533 6,741 6,132 ,582	4.	Eric Weddle, 2007-13 Joe Beauchamp, 1966-75 Desmond King, 2017-20 Shaun Phillips, 2004-12 Demorrio Williams, 2012	3 2 2
1. 2. 3. 4. 5. 6. 7.	LaDainian Tomlinson, 2001-09	3. 4. 5. 6. 7. 8. 9.	Charlie Joiner, 1976-86 9 Keenan Allen, 2013-21 7 Gary Garrison, 1966-76 7 Kellen Winslow, 1979-87 6 Wes Chandler, 1981-87 6 Anthony Miller, 1988-93 5 Malcom Floyd, 2004-15 5	,203 7,816 7,533 5,741 5,132 ,582	4.	Eric Weddle, 2007-13 Joe Beauchamp, 1966-75 Desmond King, 2017-20 Shaun Phillips, 2004-12 Demorrio Williams, 2012 Antonio Cromartie, 2006-09	3 2 2 2
1. 2. 3. 4. 5. 6. 7. 8.	LaDainian Tomlinson, 2001-09	3. 4. 5. 6. 7. 8. 9.	Charlie Joiner, 1976-86 9 Keenan Allen, 2013-21 7 Gary Garrison, 1966-76 7 Kellen Winslow, 1979-87 6 Wes Chandler, 1981-87 6 Anthony Miller, 1988-93 5	,203 7,816 7,533 5,741 5,132 ,582	4.	Eric Weddle, 2007-13 Joe Beauchamp, 1966-75 Desmond King, 2017-20 Shaun Phillips, 2004-12 Demorrio Williams, 2012 Antonio Cromartie, 2006-09 Clinton Hart, 2004-09	
1. 2. 3. 4. 5. 6. 7. 8. 9.	LaDainian Tomlinson, 2001-09	3. 4. 5. 6. 7. 8. 9.	Charlie Joiner, 1976-86 9 Keenan Allen, 2013-21 7 Gary Garrison, 1966-76 7 Kellen Winslow, 1979-87 6 Wes Chandler, 1981-87 6 Anthony Miller, 1988-93 5 Malcom Floyd, 2004-15 5 Vincent Jackson, 2005-11 4	,203 7,816 7,533 5,741 5,132 ,582	4.	Eric Weddle, 2007-13 Joe Beauchamp, 1966-75 Desmond King, 2017-20 Shaun Phillips, 2004-12 Demorrio Williams, 2012 Antonio Cromartie, 2006-09 Clinton Hart, 2004-09 Donnie Edwards, 2002-06	
1. 2. 3. 4. 5. 6. 7. 8.	LaDainian Tomlinson, 2001-09	3. 4. 5. 6. 7. 8. 9.	Charlie Joiner, 1976-86	,203 ,816 ,533 5,741 5,132 ,582 ,550 ,754	4.	Eric Weddle, 2007-13 Joe Beauchamp, 1966-75 Desmond King, 2017-20 Shaun Phillips, 2004-12 Demorrio Williams, 2012 Antonio Cromartie, 2006-09 Clinton Hart, 2004-09 Donnie Edwards, 2002-06 Rodney Harrison, 1994-2002	
1. 2. 3. 4. 5. 6. 7. 8. 9.	LaDainian Tomlinson, 2001-09 16,445 Antonio Gates, 2003-18 11,841 Lance Alworth, 1962-70 9,721 Charlie Joiner, 1976-86 9,191 Keenan Allen, 2013-21 7,915 Gary Garrison, 1966-76 7,562 Kellen Winslow, 1979-87 6,741 Wes Chandler, 1981-87 6,197 Melvin Gordon, 2015-19 6,113 Paul Lowe, 1960-68 6,017	3. 4. 5. 6. 7. 8. 9. 10.	Charlie Joiner, 1976-86	,203 ,816 ,533 5,741 5,132 ,582 ,550 ,754	4.	Eric Weddle, 2007-13	
1. 2. 3. 4. 5. 6. 7. 8. 9.	LaDainian Tomlinson, 2001-09 16,445 Antonio Gates, 2003-18 11,841 Lance Alworth, 1962-70 9,721 Charlie Joiner, 1976-86 9,191 Keenan Allen, 2013-21 7,915 Gary Garrison, 1966-76 7,562 Kellen Winslow, 1979-87 6,141 Wes Chandler, 1981-87 6,197 Melvin Gordon, 2015-19 6,113 Paul Lowe, 1960-68 6,017 PASSING YARDS	3. 4. 5. 6. 7. 8. 9. 10.	Charlie Joiner, 1976-86	,203 ,7816 ,533 5,741 5,132 ,582 ,550 ,754	4.	Eric Weddle, 2007-13	3 32 22 22 2222
1. 2. 3. 4. 5. 6. 7. 8. 9. 10.	LaDainian Tomlinson, 2001-09	3. 4. 5. 6. 7. 8. 9. 10.	Charlie Joiner, 1976-86	,203 7,816 ,533 5,741 5,132 ,582 ,550 ,754 116 81	4.	Eric Weddle, 2007-13	3 32 22 22 22 22 22 22
1. 2. 3. 4. 5. 6. 7. 8. 9. 10.	LaDainian Tomlinson, 2001-09	3. 4. 5. 6. 7. 8. 9. 10.	Charlie Joiner, 1976-86	,203 7,816 ,533 5,741 5,132 ,582 ,550 ,754 116 81 58 47	4.	Eric Weddle, 2007-13	3 32 22 22 22 22 22 22 22
1. 2. 3. 4. 5. 6. 7. 8. 9. 10.	LaDainian Tomlinson, 2001-09	3. 4. 5. 6. 7. 8. 9. 10.	Charlie Joiner, 1976-86	,203 , 7,816 ,533 5,741 5,132 ,582 ,550 ,754 116 81 58 47 45	4.	Eric Weddle, 2007-13	3 32 22 22 22 22 222 22 22
1. 2. 3. 4. 5. 6. 7. 8. 9. 10.	LaDainian Tomlinson, 2001-09	3. 4. 5. 6. 7. 8. 9. 10. 1. 2. 3. 4. 5. 6.	Charlie Joiner, 1976-86	,203 , 7,816 ,533 5,741 5,132 ,582 ,550 ,754 116 81 81 47 45 45	4.	Eric Weddle, 2007-13	3 3 3 2 2 2 2 2 2 2 2 2 2 2 2 2 2 2 2 2
1. 2. 3. 4. 5. 6. 7. 8. 9. 10.	LaDainian Tomlinson, 2001-09	3. 4. 5. 6. 7. 8. 9. 10. 1. 2. 3. 4. 5. 6. 7.	Charlie Joiner, 1976-86	,203 ,816 ,533 5,741 5,132 ,582 ,550 ,754 116 81 81 47 45 43	4.	Eric Weddle, 2007-13 Joe Beauchamp, 1966-75 Desmond King, 2017-20 Shaun Phillips, 2004-12 Demorrio Williams, 2012 Antonio Cromartie, 2006-09 Clinton Hart, 2004-09 Donnie Edwards, 2002-06 Rodney Harrison, 1994-2002 Stanley Richard, 1991-94 Donald Frank, 1990-93 Gill Byrd, 1983-92 Gary Johnson, 1975-84 Leslie "Speedy" Duncan, 1964-70 Earl Faison, 1961-66 Charlie McNeil, 1960-64	3 32 22 22 22 22 222 2222
1. 2. 3. 4. 5. 6. 7. 8. 9. 10.	LaDainian Tomlinson, 2001-09	3. 4. 5. 6. 7. 8. 9. 10. 1. 2. 3. 4. 5. 6.	Charlie Joiner, 1976-86	,203 ,316 ,533 ,5,741 ,5,132 ,582 ,550 ,754 116 81 47 45 43	4.	Eric Weddle, 2007-13	3 32 22 22 22 22 222 2222
1. 2. 3. 4. 5. 6. 7. 8. 9. 10.	LaDainian Tomlinson, 2001-09 16,445 Antonio Gates, 2003-18 11,841 Lance Alworth, 1962-70 9,721 Charlie Joiner, 1976-86 9,191 Keenan Allen, 2013-21 7,915 Gary Garrison, 1966-76 7,562 Kellen Winslow, 1979-87 6,741 Wes Chandler, 1981-87 6,197 Melvin Gordon, 2015-19 6,113 Paul Lowe, 1960-68 6,017 PASSING YARDS Philip Rivers, 2004-19 59,271 Dan Fouts, 1973-87 43,040 John Hadl, 1962-72 26,938 Stan Humphries, 1992-97 16,085 Drew Brees, 2001-05 12,348 Justin Herbert, 2020-21 6,107	3. 4. 5. 6. 7. 8. 9. 10. 1. 2. 3. 4. 5. 6. 7. 8.	Charlie Joiner, 1976-86	,203 ,4816 ,533 ,5,741 ,5,582 ,550 ,754 116 81 81 47 45 43 43 43	4.	Eric Weddle, 2007-13	3 32 22 22 22 22 222 2222
1. 2. 3. 4. 5. 6. 7. 8. 9. 10. 1. 2. 3. 4. 4. 5. 6. 7. 8. 8. 9. 10.	LaDainian Tomlinson, 2001-09 16,445 Antonio Gates, 2003-18 11,841 Lance Alworth, 1962-70 9,721 Charlie Joiner, 1976-86 9,191 Keenan Allen, 2013-21 7,915 Gary Garrison, 1966-76 7,562 Kellen Winslow, 1979-87 6,741 Wes Chandler, 1981-87 6,197 Melvin Gordon, 2015-19 6,113 Paul Lowe, 1960-68 6,017 PASSING YARDS Philip Rivers, 2004-19 59,271 Dan Fouts, 1973-87 43,040 John Hadl, 1962-72 26,938 Stan Humphries, 1992-97 16,085 Drew Brees, 2001-05 12,348 Justin Herbert, 2020-21 6,107 Jack Kemp, 1960-62 5,996 Doug Flutie, 2001-04 4,901	3. 4. 5. 6. 7. 8. 9. 10. 1. 2. 3. 4. 5. 6. 7.	Charlie Joiner, 1976-86	,203 ,4816 ,533 ,5,741 ,5,582 ,550 ,754 116 81 81 47 45 43 43 43	6.	Eric Weddle, 2007-13 Joe Beauchamp, 1966-75 Desmond King, 2017-20 Shaun Phillips, 2004-12 Demorrio Williams, 2012 Antonio Cromartie, 2006-09 Clinton Hart, 2004-09 Donnie Edwards, 2002-06 Rodney Harrison, 1994-2002 Stanley Richard, 1991-94 Donald Frank, 1990-93 Gill Byrd, 1983-92 Gary Johnson, 1975-84 Leslie "Speedy" Duncan, 1964-70 Earl Faison, 1961-66 Charlie McNeil, 1960-64 Bob Laraba, 1960-61	3 32 22 22 22 22 22 22 22 22 2 2 2 2 2 2 2 2 2 2 2 2 2 2 2 2 2 2 2
1. 2. 3. 4. 5. 6. 7. 8. 9. 10. 1. 2. 3. 4. 4. 9. 9. 9. 9. 9. 9. 9. 9. 9. 9. 9. 9. 9.	LaDainian Tomlinson, 2001-09 16,445 Antonio Gates, 2003-18 11,841 Lance Alworth, 1962-70 9,721 Charlie Joiner, 1976-86 9,191 Keenan Allen, 2013-21 7,915 Gary Garrison, 1966-76 7,562 Kellen Winslow, 1979-87 6,741 Wes Chandler, 1981-87 6,197 Melvin Gordon, 2015-19 6,113 Paul Lowe, 1960-68 6,017 PASSING YARDS Philip Rivers, 2004-19 59,271 Dan Fouts, 1973-87 43,040 John Hadl, 1962-72 26,938 Stan Humphries, 1992-97 16,085 Drew Brees, 2001-05 12,348 Justin Herbert, 2020-21 6,107 Jack Kemp, 1960-62 5,996 Doug Flutie, 2001-04 4,901 John Friesz, 1990-93 4,396	3. 4. 5. 6. 7. 8. 9. 10. 1. 2. 3. 4. 5. 6. 7. 8.	Charlie Joiner, 1976-86	,203 ,4816 ,533 ,5,741 ,5,582 ,550 ,754 116 81 81 47 45 43 43 43	 4. 6. 	Eric Weddle, 2007-13 Joe Beauchamp, 1966-75 Desmond King, 2017-20 Shaun Phillips, 2004-12 Demorrio Williams, 2012 Antonio Cromartie, 2006-09 Clinton Hart, 2004-09 Donnie Edwards, 2002-06 Rodney Harrison, 1994-2002 Stanley Richard, 1991-94 Donald Frank, 1990-93 Gill Byrd, 1983-92 Gary Johnson, 1975-84 Leslie "Speedy" Duncan, 1964-70 Earl Faison, 1961-66 Charlie McNeil, 1960-64 Bob Laraba, 1960-61 TOUCHDOWNS SCORED	3 32 22 22 22 22 22 22 22 22 22 22 22
1. 2. 3. 4. 5. 6. 7. 8. 9. 10. 1. 2. 3. 4. 4. 5. 6. 7. 8. 8. 9. 10.	LaDainian Tomlinson, 2001-09 16,445 Antonio Gates, 2003-18 11,841 Lance Alworth, 1962-70 9,721 Charlie Joiner, 1976-86 9,191 Keenan Allen, 2013-21 7,915 Gary Garrison, 1966-76 7,562 Kellen Winslow, 1979-87 6,741 Wes Chandler, 1981-87 6,197 Melvin Gordon, 2015-19 6,113 Paul Lowe, 1960-68 6,017 PASSING YARDS Philip Rivers, 2004-19 59,271 Dan Fouts, 1973-87 43,040 John Hadl, 1962-72 26,938 Stan Humphries, 1992-97 16,085 Drew Brees, 2001-05 12,348 Justin Herbert, 2020-21 6,107 Jack Kemp, 1960-62 5,996 Doug Flutie, 2001-04 4,901	3. 4. 5. 6. 7. 8. 9. 10. 1. 2. 3. 4. 5. 6. 7. 8.	Charlie Joiner, 1976-86	,203 ,4816 ,533 ,5,741 ,53132 ,582 ,550 ,754 116 47 45 47 43 43	1. 2.	Eric Weddle, 2007-13 Joe Beauchamp, 1966-75 Desmond King, 2017-20 Shaun Phillips, 2004-12 Demorrio Williams, 2012 Antonio Cromartie, 2006-09 Clinton Hart, 2004-09 Donnie Edwards, 2002-06 Rodney Harrison, 1994-2002 Stanley Richard, 1991-94 Donald Frank, 1990-93 Gill Byrd, 1983-92 Gary Johnson, 1975-84 Leslie "Speedy" Duncan, 1964-70 Earl Faison, 1961-66 Charlie McNeil, 1960-64 Bob Laraba, 1960-61 TOUCHDOWNS SCORED LaDainian Tomlinson, 2001-09 Antonio Gates, 2003-18	3 32 22 22 22 22 22 22 22 22222222
1. 2. 3. 4. 5. 6. 7. 8. 9. 10. 1. 2. 3. 4. 4. 9. 9. 9. 9. 9. 9. 9. 9. 9. 9. 9. 9. 9.	LaDainian Tomlinson, 2001-09 16,445 Antonio Gates, 2003-18 11,841 Lance Alworth, 1962-70 9,721 Charlie Joiner, 1976-86 9,191 Keenan Allen, 2013-21 7,915 Gary Garrison, 1966-76 7,562 Kellen Winslow, 1979-87 6,741 Wes Chandler, 1981-87 6,197 Melvin Gordon, 2015-19 6,113 Paul Lowe, 1960-68 6,017 PASSING YARDS Philip Rivers, 2004-19 59,271 Dan Fouts, 1973-87 43,040 John Hadl, 1962-72 26,938 Stan Humphries, 1992-97 16,085 Drew Brees, 2001-05 12,348 Justin Herbert, 2020-21 6,107 Jack Kemp, 1960-62 5,996 Doug Flutie, 2001-04 4,901 John Friesz, 1990-93 4,396 Jim Harbaugh, 1999-2000 4,177	3. 4. 5. 6. 7. 8. 9. 10. 1. 2. 3. 4. 5. 6. 7. 8.	Charlie Joiner, 1976-86	,203 ,4816 ,533 ,5,741 ,53132 ,582 ,550 ,754 116 47 45 47 43 43	1. 2. 3.	Eric Weddle, 2007-13	3222222222222222222222
1. 2. 3. 4. 5. 6. 7. 8. 9. 10. 1. 2. 3. 4. 4. 9. 9. 9. 9. 9. 9. 9. 9. 9. 9. 9. 9. 9.	LaDainian Tomlinson, 2001-09 16,445 Antonio Gates, 2003-18 11,841 Lance Alworth, 1962-70 9,721 Charlie Joiner, 1976-86 9,191 Keenan Allen, 2013-21 7,915 Gary Garrison, 1966-76 7,562 Kellen Winslow, 1979-87 6,741 Wes Chandler, 1981-87 6,197 Melvin Gordon, 2015-19 6,113 Paul Lowe, 1960-68 6,017 PASSING YARDS Philip Rivers, 2004-19 59,271 Dan Fouts, 1973-87 43,040 John Hadl, 1962-72 26,938 Stan Humphries, 1992-97 16,085 Drew Brees, 2001-05 12,348 Justin Herbert, 2020-21 6,107 Jack Kemp, 1960-62 5,996 Doug Flutie, 2001-04 4,901 John Friesz, 1990-93 4,396 Jim Harbaugh, 1999-2000 4,177	3. 4. 5. 6. 7. 8. 9. 10. 1. 2. 3. 4. 5. 6. 7. 8. 10.	Charlie Joiner, 1976-86	,203 ,7816 ,533 ,741 ,532 ,582 ,550 ,754 	1. 2. 3. 4.	Eric Weddle, 2007-13 Joe Beauchamp, 1966-75 Desmond King, 2017-20 Shaun Phillips, 2004-12 Demorrio Williams, 2012 Antonio Cromartie, 2006-09 Clinton Hart, 2004-09 Donnie Edwards, 2002-06 Rodney Harrison, 1994-2002 Stanley Richard, 1991-94 Donald Frank, 1990-93 Gill Byrd, 1983-92 Gary Johnson, 1975-84 Leslie "Speedy" Duncan, 1964-70 Earl Faison, 1961-66 Charlie McNeil, 1960-64 Bob Laraba, 1960-61 TOUCHDOWNS SCORED LaDainian Tomlinson, 2001-09 Antonio Gates, 2003-18 Lance Alworth, 1962-70 Gary Garrison, 1966-76	3 32 22 22 22 22 22 22 22 22 22 22223
1. 2. 3. 4. 5. 6. 7. 8. 9. 10. 1. 2. 3. 4. 4. 9. 9. 9. 9. 9. 9. 9. 9. 9. 9. 9. 9. 9.	LaDainian Tomlinson, 2001-09 16,445 Antonio Gates, 2003-18 11,841 Lance Alworth, 1962-70 9,721 Charlie Joiner, 1976-86 9,191 Keenan Allen, 2013-21 7,915 Gary Garrison, 1966-76 7,562 Kellen Winslow, 1979-87 6,741 Wes Chandler, 1981-87 6,197 Melvin Gordon, 2015-19 6,113 Paul Lowe, 1960-68 6,017 PASSING YARDS Philip Rivers, 2004-19 59,271 Dan Fouts, 1973-87 43,040 John Hadl, 1962-72 26,938 Stan Humphries, 1992-97 16,085 Drew Brees, 2001-05 12,348 Justin Herbert, 2020-21 6,107 Jack Kemp, 1960-62 5,996 Doug Flutie, 2001-04 4,901 John Friesz, 1990-93 4,396 Jim Harbaugh, 1999-2000 4,177 TOUCHDOWN PASSES Philip Rivers, 2004-19 397	3. 4. 5. 6. 7. 8. 9. 10. 1. 2. 3. 4. 5. 6. 7. 8. 10.	Charlie Joiner, 1976-86	,203 ,7816 ,533 ,741 ,533 ,582 ,582 ,550 ,754 81 81 81 47 45 43 43 43 37 36	1. 2. 3.	Eric Weddle, 2007-13	322222222222222222222
1. 2. 3. 4. 5. 6. 7. 8. 9. 10. 5. 6. 7. 8. 9. 10.	LaDainian Tomlinson, 2001-09 16,445 Antonio Gates, 2003-18 11,841 Lance Alworth, 1962-70 9,721 Charlie Joiner, 1976-86 9,191 Keenan Allen, 2013-21 7,915 Gary Garrison, 1966-76 7,562 Kellen Winslow, 1979-87 6,741 Wes Chandler, 1981-87 6,197 Melvin Gordon, 2015-19 6,113 Paul Lowe, 1960-68 6,017 PASSING YARDS Philip Rivers, 2004-19 59,271 Dan Fouts, 1973-87 43,040 John Hadl, 1962-72 26,938 Stan Humphries, 1992-97 16,085 Drew Brees, 2001-05 12,348 Justin Herbert, 2020-21 6,107 Jack Kemp, 1960-62 5,996 Doug Flutie, 2001-04 4,901 John Friesz, 1990-93 4,396 Jim Harbaugh, 1999-2000 4,177 TOUCHDOWN PASSES Philip Rivers, 2004-19 397 Dan Fouts, 1973-87 254	3. 4. 5. 6. 7. 8. 9. 10. 1. 2. 3. 4. 5. 6. 7. 8. 10. 12. 1. 2. 10. 11. 2. 11. 2. 12. 11. 2. 11. 2. 11. 2. 11. 2. 11. 11	Charlie Joiner, 1976-86	,203 , 816 ,533 ,741 ,5132 ,550 ,754 116 81 45 47 45 43 43 43 43 38	1. 2. 3. 4. 5.	Eric Weddle, 2007-13	322222222222222222222
1. 2. 3. 4. 5. 6. 7. 8. 9. 10. 6. 7. 8. 9. 10.	LaDainian Tomlinson, 2001-09 16,445 Antonio Gates, 2003-18 11,841 Lance Alworth, 1962-70 9,721 Charlie Joiner, 1976-86 9,191 Keenan Allen, 2013-21 7,915 Gary Garrison, 1966-76 7,562 Kellen Winslow, 1979-87 6,741 Wes Chandler, 1981-87 6,197 Melvin Gordon, 2015-19 6,113 Paul Lowe, 1960-68 6,017 PASSING YARDS Philip Rivers, 2004-19 59,271 Dan Fouts, 1973-87 43,040 John Hadl, 1962-72 26,938 Stan Humphries, 1992-97 16,085 Drew Brees, 2001-05 12,348 Justin Herbert, 2020-21 6,107 Jack Kemp, 1960-62 5,996 Doug Flutie, 2001-04 4,901 John Friesz, 1990-93 4,396 Jim Harbaugh, 1999-2000 4,177 TOUCHDOWN PASSES Philip Rivers, 2004-19 397	3. 4. 5. 6. 7. 8. 9. 10. 1. 2. 3. 4. 5. 6. 7. 8. 10. 1. 2. 3.	Charlie Joiner, 1976-86	,203 , 816 ,533 ,741 ,5132 ,550 ,754 116 81 45 47 45 43 43 43 43 38	1. 2. 3. 4. 5.	Eric Weddle, 2007-13	32222222222222222222222
1. 2. 3. 4. 5. 6. 7. 8. 9. 10. 6. 7. 8. 9. 10.	LaDainian Tomlinson, 2001-09 16,445 Antonio Gates, 2003-18 11,841 Lance Alworth, 1962-70 9,721 Charlie Joiner, 1976-86 9,191 Keenan Allen, 2013-21 7,915 Gary Garrison, 1966-76 7,562 Kellen Winslow, 1979-87 6,741 Wes Chandler, 1981-87 6,197 Melvin Gordon, 2015-19 6,113 Paul Lowe, 1960-68 6,017 PASSING YARDS Philip Rivers, 2004-19 59,271 Dan Fouts, 1973-87 43,040 John Hadl, 1962-72 26,938 Stan Humphries, 1992-97 16,085 Drew Brees, 2001-05 12,348 Justin Herbert, 2020-21 6,107 Jack Kemp, 1960-62 5,996 Doug Flutie, 2001-04 4,901 John Friesz, 1990-93 4,396 Jim Harbaugh, 1999-2000 4,177 TOUCHDOWN PASSES Philip Rivers, 2004-19 397 Dan Fouts, 1973-87 254 John Hadl, 1962-72 201 Stan Humphries, 1992-97 85	3. 4. 5. 6. 7. 8. 9. 10. 1. 2. 3. 4. 5. 6. 7. 8. 10. 12. 3. 4. 5. 6. 7. 8. 10.	Charlie Joiner, 1976-86	,203 ,816 ,533 ,741 ,3132 ,582 ,550 ,754 116 81 45 45 45 43 37 36	1. 2. 3. 4. 5.	Eric Weddle, 2007-13	32222222222222222222222
1. 2. 3. 4. 5. 6. 7. 8. 9. 10. 6. 7. 8. 9. 10.	LaDainian Tomlinson, 2001-09 16,445 Antonio Gates, 2003-18 11,841 Lance Alworth, 1962-70 9,721 Charlie Joiner, 1976-86 9,191 Keenan Allen, 2013-21 7,915 Gary Garrison, 1966-76 7,562 Kellen Winslow, 1979-87 6,741 Wes Chandler, 1981-87 6,197 Melvin Gordon, 2015-19 6,113 Paul Lowe, 1960-68 6,017 PASSING YARDS Philip Rivers, 2004-19 59,271 Dan Fouts, 1973-87 43,040 John Hadl, 1962-72 26,938 Stan Humphries, 1992-97 16,085 Drew Brees, 2001-05 12,348 Justin Herbert, 2020-21 6,107 Jack Kemp, 1960-62 5,996 Doug Flutie, 2001-04 4,901 John Friesz, 1990-93 4,396 Jim Harbaugh, 1999-2000 4,177 TOUCHDOWN PASSES Philip Rivers, 2004-19 397 Dan Fouts, 1973-87 254 John Hadl, 1962-72 254	3. 4. 5. 6. 7. 8. 9. 10. 1. 2. 3. 4. 5. 6. 7. 8. 10. 1. 2. 3. 4. 5. 6. 7. 8. 10.	Charlie Joiner, 1976-86	,203 ,4816 ,533 ,741 ,3132 ,582 ,550 ,754 81 81 81 45 45 45 43 43 36 37 36	1. 2. 3. 4. 5.	Eric Weddle, 2007-13	3222222222222222222222222
1. 2. 3. 4. 5. 6. 7. 8. 9. 10. 10. 1. 2. 3. 4. 3. 4. 4. 3. 4. 3. 4. 3. 4. 3. 4. 3. 4. 4. 3. 4. 4. 4. 4. 4. 4. 4. 4. 4. 4. 4. 4. 4.	LaDainian Tomlinson, 2001-09 16,445 Antonio Gates, 2003-18 11,841 Lance Alworth, 1962-70 9,721 Charlie Joiner, 1976-86 9,191 Keenan Allen, 2013-21 7,915 Gary Garrison, 1966-76 7,562 Kellen Winslow, 1979-87 6,741 Wes Chandler, 1981-87 6,197 Melvin Gordon, 2015-19 6,113 Paul Lowe, 1960-68 6,017 PASSING YARDS Philip Rivers, 2004-19 59,271 Dan Fouts, 1973-87 43,040 John Hadl, 1962-72 26,938 Stan Humphries, 1992-97 16,085 Drew Brees, 2001-05 12,348 Justin Herbert, 2020-21 6,107 Jack Kemp, 1960-62 5,996 Doug Flutie, 2001-04 4,901 John Friesz, 1990-93 4,396 Jim Harbaugh, 1999-2000 4,177 TOUCHDOWN PASSES Philip Rivers, 2004-19 397 Dan Fouts, 1973-87 254 John Hadl, 1962-72 201 Stan Humphries, 1992-97 85	3. 4. 5. 6. 7. 8. 9. 10. 1. 2. 3. 4. 5. 6. 7. 8. 10. 1. 2. 3. 4. 5. 6. 6.	Charlie Joiner, 1976-86	,203 ,7816 ,533 ,5,741 ,5,582 ,582 ,550 ,754 116 81 47 47 43 43 43 36 37 36	1. 2. 3. 4. 5.	Eric Weddle, 2007-13	3222222222222222222222222
1. 2. 3. 4. 5. 6. 7. 8. 9. 10. 1. 2. 3. 4. 5. 6. 7. 8. 9. 10.	LaDainian Tomlinson, 2001-09 16,445 Antonio Gates, 2003-18 11,841 Lance Alworth, 1962-70 9,721 Charlie Joiner, 1976-86 9,191 Keenan Allen, 2013-21 7,915 Gary Garrison, 1966-76 7,562 Kellen Winslow, 1979-87 6,741 Wes Chandler, 1981-87 6,197 Melvin Gordon, 2015-19 6,113 Paul Lowe, 1960-68 6,017 PASSING YARDS Philip Rivers, 2004-19 59,271 Dan Fouts, 1973-87 43,040 John Hadl, 1962-72 26,938 Stan Humphries, 1992-97 16,085 Drew Brees, 2001-05 12,348 Justin Herbert, 2020-21 5,996 Doug Flutie, 2001-04 4,901 John Friesz, 1990-93 4,396 Jim Harbaugh, 1999-2000 4,177 TOUCHDOWN PASSES Philip Rivers, 2004-19 397 Dan Fouts, 1973-87 254 John Hadl, 1962-72 201 Stan Humphries, 1992-97 85 Drew Brees, 2001-05 80	3. 4. 5. 6. 7. 8. 9. 10. 1. 2. 3. 4. 5. 6. 7. 8. 10. 1. 2. 3. 4. 5. 6. 7.	Charlie Joiner, 1976-86	,203 ,7816 ,533 ,5,741 ,5,582 ,582 ,550 ,754 116 81 47 47 43 43 43 36 37 36	1. 2. 3. 4. 5.	Eric Weddle, 2007-13	3222222222222222222222222
1. 2. 3. 4. 5. 6. 7. 8. 9. 10. 1. 2. 3. 4. 5. 6. 6. 7. 8. 9. 10.	LaDainian Tomlinson, 2001-09 16,445 Antonio Gates, 2003-18 11,841 Lance Alworth, 1962-70 9,721 Charlie Joiner, 1976-86 9,191 Keenan Allen, 2013-21 7,915 Gary Garrison, 1966-76 7,562 Kellen Winslow, 1979-87 6,741 Wes Chandler, 1981-87 6,197 Melvin Gordon, 2015-19 6,113 Paul Lowe, 1960-68 6,017 PASSING YARDS Philip Rivers, 2004-19 59,271 Dan Fouts, 1973-87 43,040 John Hadl, 1962-72 26,938 Stan Humphries, 1992-97 16,085 Drew Brees, 2001-05 12,348 Justin Herbert, 2020-21 6,107 Jack Kemp, 1960-62 5,996 Doug Flutie, 2001-04 4,901 John Friesz, 1990-93 4,396 Jim Harbaugh, 1999-2000 4,177 TOUCHDOWN PASSES Philip Rivers, 2004-19 397 Dan Fouts, 1973-87 254 John Hadl, 1962-72 201 Stan Humphries, 1992-97 85 Drew Brees, 2001-05 80 Justin Herbert, 2020-21 80 Justin Herbert, 1992-97 85 Drew Brees, 2001-05 80 Justin Herbert, 2020-21 80	3. 4. 5. 6. 7. 8. 9. 10. 1. 2. 3. 4. 5. 6. 7. 8. 10. 12. 3. 4. 5. 6. 7. 8. 10. 12. 3. 4. 5. 6. 7. 8. 10. 10. 11. 21. 31. 42. 32. 43. 44. 55. 64. 7. 88. 10. 10. 10. 10. 10. 10. 10. 10. 10. 10	Charlie Joiner, 1976-86	,203 ,7816 ,533 ,5,741 ,5,582 ,550 ,754 116 81 47 45 47 43 41 37 36	1. 2. 3. 4. 5.	Eric Weddle, 2007-13	3222222222222222222222222
1. 2. 3. 4. 5. 6. 7. 8. 9. 10. 1. 2. 3. 4. 5. 6. 6. 7. 8. 9. 10. 1. 2. 7. 8. 9. 10. 1. 2. 7. 10. 1. 2. 7. 10. 10. 10. 10. 10. 10. 10. 10. 10. 10	LaDainian Tomlinson, 2001-09 16,445 Antonio Gates, 2003-18 11,841 Lance Alworth, 1962-70 9,721 Charlie Joiner, 1976-86 9,191 Keenan Allen, 2013-21 7,915 Gary Garrison, 1966-76 7,562 Kellen Winslow, 1979-87 6,741 Wes Chandler, 1981-87 6,197 Melvin Gordon, 2015-19 6,113 Paul Lowe, 1960-68 6,017 PASSING YARDS Philip Rivers, 2004-19 59,271 Dan Fouts, 1973-87 43,040 John Hadl, 1962-72 26,938 Stan Humphries, 1992-97 16,085 Drew Brees, 2001-05 12,348 Justin Herbert, 2020-21 6,107 Jack Kemp, 1960-62 5,996 Doug Flutie, 2001-04 4,901 John Friesz, 1990-93 4,396 Jim Harbaugh, 1999-2000 4,177 TOUCHDOWN PASSES Philip Rivers, 2004-19 397 Dan Fouts, 1973-87 254 John Hadl, 1962-72 201 Stan Humphries, 1992-97 85 Drew Brees, 2001-05 80 Justin Herbert, 2020-21 85 Drew Brees, 2001-05 80 Justin Herbert, 2020-21 37	3. 4. 5. 6. 7. 8. 9. 10. 1. 2. 3. 4. 5. 6. 7. 8. 10. 12. 3. 4. 5. 6. 7. 8. 9.	Charlie Joiner, 1976-86	,203 ,7816 ,533 ,5,741 ,5,582 ,550 ,754 116 81 47 45 47 43 41 37 36	1. 2. 3. 4. 5.	Eric Weddle, 2007-13	3222222222222222222222222
1. 2. 3. 4. 5. 6. 7. 8. 9. 10. 1. 2. 3. 4. 5. 6. 7. 8. 9. 10. 1. 2. 6. 7. 8. 9. 10.	LaDainian Tomlinson, 2001-09 16,445 Antonio Gates, 2003-18 11,841 Lance Alworth, 1962-70 9,721 Charlie Joiner, 1976-86 9,191 Keenan Allen, 2013-21 7,915 Gary Garrison, 1966-76 7,562 Kellen Winslow, 1979-87 6,741 Wes Chandler, 1981-87 6,197 Melvin Gordon, 2015-19 6,113 Paul Lowe, 1960-68 6,017 PASSING YARDS Philip Rivers, 2004-19 59,271 Dan Fouts, 1973-87 43,040 John Hadl, 1962-72 26,938 Stan Humphries, 1992-97 16,085 Drew Brees, 2001-05 12,348 Justin Herbert, 2020-21 6,107 Jack Kemp, 1960-62 5,996 Doug Flutie, 2001-04 4,901 John Friesz, 1990-93 4,396 Jim Harbaugh, 1999-2000 4,177 TOUCHDOWN PASSES Philip Rivers, 2004-19 397 Dan Fouts, 1973-87 254 John Hadl, 1962-72 201 Stan Humphries, 1992-97 85 Drew Brees, 2001-05 80 Justin Herbert, 2020-21 51 Stan Humphries, 1992-97 85 Drew Brees, 2001-05 80 Justin Herbert, 2020-21 37 Tobin Rote, 1963-64 29	1. 2. 3. 4. 5. 6. 7. 8. 10. 11. 2. 3. 4. 5. 6. 7. 8. 10. 10. 11. 2. 3. 4. 5. 6. 7. 8. 9. 10. 10. 10.	Charlie Joiner, 1976-86	,203 ,7816 ,533 ,5,741 ,5,582 ,550 ,754 116 81 47 45 47 43 41 37 36	1. 2. 3. 4. 5.	Eric Weddle, 2007-13	3222222222222222222222222

POINTS SCORED

1.	John Carney, 1990-2000	1,076
2.	LaDainian Tomlinson, 2001-09	918
3.	Nate Kaeding, 2004-12	889
4.	Rolf Benirschke, 1977-86	766
5.	Antonio Gates, 2003-18	700
6.	Lance Alworth, 1962-70	500
7.	Nick Novak, 2011-14	459
8.	Dennis Partee, 1968-75	380
9.	Gary Garrison, 1966-76	348
10.	Melvin Gordon, 2015-19	286
	•	

FIELD GOALS

1.	John Carney, 1990-2000	261
2.	Nate Kaeding, 2004-12	180
3.	Rolf Benirschke, 1977-86	146
4.	Nick Novak, 2011-14, 17	110
5.	Dennis Partee, 1968-75	71
6.	Michael Badgley, 2018-20	52
	Josh Lambo, 2015-16	52
8.	George Blair, 1961-64	50
9.	Steve Christie, 2001-03	42
10.	Ray Wersching, 1973-76	32
	•	

FIELD GOAL ATTEMPTS

1.	John Carney, 1990-2000	320
2.	Rolf Benirschke, 1977-86	208
3.	Nate Kaeding, 2004-12	207
4.	Nick Novak, 2011-14, 17	130
5.	Dennis Partee, 1968-75	121
6.	George Blair, 1961-64	80
7.	Ray Wersching, 1973-76	68
8.	Michael Badgley, 2018-20	65
9.	Josh Lambo, 2015-16	64
10.	Dick Van Raaphorst, 1966-67	61

KICKOFF RETURN YARDS

1.	Darren Sproles, 2005-10	6,469
2.	Ronney Jenkins, 2000-02	3,997
3.	Andre Coleman, 1994-96	3,914
4.	Leslie "Speedy" Duncan, 1964-70	3,386
5.	James Brooks, 1981-83	2,305
6.	Kenny Bynum, 1997-2000	2,182
7.	Lionel James, 1984-88	2,094
8.	Nate Lewis, 1990-93	2,047
9.	Artie Owens, 1976-79	1,998
10.	Tim Dwight, 2001-04	1,876

KICKOFF RETURN TOUCHDOWNS

Andre Coleman, 1994-96	4
Ronney Jenkins, 2000-02	3
Darren Sproles, 2005-10	2
Anthony Miller, 1988-93	2
Micheal Spurlock, 2012	1
Tim Dwight, 2001-04	1
Richard Goodman, 2010-11	1
Rodney Harrison, 1994-2002	1
Nate Lewis, 1990-93	1
Jamie Holland, 1987-89	1
Gary Anderson, 1985-88	1
Keith Lincoln, 1960-66	1
	Andre Coleman, 1994-96 Ronney Jenkins, 2000-02

KICKOFF RETURNS

1.	Darren Sproles, 2005-10	258
2.	Andre Coleman, 1994-96	166
3.	Ronney Jenkins, 2000-02	165
4.	Leslie "Speedy" Duncan, 1964-70	134
5.	Kenny Bynum, 1997-2000	107
6.	James Brooks, 1981-83	105
7.	Lionel James, 1984-88	99
8.	Nate Lewis, 1990-93	92
9.	Artie Owens, 1976-79	88
10.	Tim Dwight, 2001-04	80

PUNT RETURN YARDS

1.	Mike Fuller, 1975-80	2,388
2.	Leslie "Speedy" Duncan, 1964-70	1,651
3.	Darrien Gordon, 1993-94, 96	1,407
4.	Lionel James, 1984-88	1,193
5.	Darren Sproles, 2005-10	935
6.	Eric Parker, 2002-06	881
7.	James Brooks, 1981-83	565
8.	Tim Dwight, 2001-04	508
9.	Eric Metcalf, 1997	489
10.	Desmond King, 2017-20	438

PUNT RETURN TOUCHDOWNS

1.	Leslie "Speedy" Duncan, 1964-70	4
2.	Eric Metcalf, 1997	3
	Darrien Gordon, 1993-94, 96	3
4.	Desmond King, 2017-20	
	Darren Sproles, 2005-10	
	Lionel James, 1984-88	
	Mike Fuller, 1975-80	
	Ron Smith, 1973	
9.	Travis Benjamin, 2017-18	
-	Micheal Spurlock, 2012	
	Tim Dwight, 2001-04	
	Andre Coleman, 1994-96	
	Nate Lewis, 1990-93	
	Kitrick Taylor, 1990-91	
	Keith Lincoln, 1961-68	

PUNT RETURNS

1.	Mike Fuller, 1975-80	212
2.	Leslie "Speedy" Duncan, 1964-70	138
3.	Lionel James, 1984-88	124
4.	Darren Sproles, 2005-10	114
5.	Eric Parker, 2002-06	105
6.	Darrien Gordon, 1993-94, 96	103
7.	James Brooks, 1981-83	52
8.	Tim Dwight, 2001-04	46
9.	Desmond King, 2017-20	45
	Eric Metcalf, 1997	45
	•	

MOST SEASONS

1.	David Binn, 1994-10	17
2.	Philip Rivers, 2004-16	16
	Antonio Gates, 2003-18	16
3.	Dan Fouts, 1973-87	15
	Russ Washington, 1968-82	15
6.	Doug Wilkerson, 1971-84	14
	Don Macek, 1976-89	14
8.	Mike Scifres, 2003-15	13
	Junior Seau, 1990-2002	13
0.	Jamal Williams, 1998-2009	12

MOST GAMES PLAYED

1.	David Binn, 1994-2010	25
2.	Antonio Gates, 2003-18	23
3.	Philip Rivers, 2004-19	22
4.	Junior Seau, 1990-2002	20
	Russ Washington, 1968-82	20
6.	Mike Scifres, 2003-15	19
	Doug Wilkerson, 1971-84	19
8.	Dan Fouts, 1973-87	18
9.	Quentin Jammer, 2002-12	17
10.	Charlie Joiner, 1976-86	16
	Woodrow Lowe, 1976-86	16
	•	

SINGLE-SEASON TOP-10

RUSHING YARDS			PASS ATTEMPTS		QUARTERBACK SACKS (since 1982)		
1.	LaDainian Tomlinson, 20061,815	1.	Philip Rivers, 2015	661	1. 9	Shawne Merriman, 2006	17.0
2.	LaDainian Tomlinson, 2002	2.	Dan Fouts, 1981			eslie O'Neal, 1992	
3.	LaDainian Tomlinson, 20031,645	3.	Justin Herbert, 2020	595	3. L	ee Williams, 1986	15.0
4.	LaDainian Tomlinson, 20071,474	4.	Philip Rivers, 2019	591		ee Williams, 1989	
5.	LaDainian Tomlinson, 20051,462	5.	Dan Fouts, 1980	589	5. L	eslie O'Neal, 1990	13.5
6.	Natrone Means, 19941,350	6.	Philip Rivers, 2011	582	6. 1	Marcellus Wiley, 2001	13.0
7.	LaDainian Tomlinson, 20041,335	7.	Philip Rivers, 2016		7	loey Bosa, 2017	12.5
8.	Ryan Mathews, 20131,255	8.	Philip Rivers, 2017		9	Shawne Merriman, 2007	12.5
9.	LaDainian Tomlinson, 20011,236	9.	Philip Rivers, 2014		l L	eslie O'Neal, 1995	12.5
10.	Marion Butts, 19901,225	10.	Philip Rivers, 2013	544		eslie O'Neal, 1994	
	RUSHING TOUCHDOWNS		PASS COMPLETIONS			eslie O'Neal, 1989 eslie O'Neal, 1986	
1.	LaDainian Tomlinson, 200628	1.	Philip Rivers, 2015	437			
2.	Chuck Muncie, 198119	2.	Justin Herbert, 2020			INTERCEPTIONS	
3.	LaDainian Tomlinson, 200518	3.	Philip Rivers, 2019	390	1. /	Antonio Cromartie, 2007	10
4.	LaDainian Tomlinson, 200417	4.	Philip Rivers, 2014	379		Charlie McNeil, 1961	
5.	LaDainian Tomlinson, 200715	5.	Philip Rivers, 2013	378	3. F	Ryan McNeil, 2001	8
6.	LaDainian Tomlinson, 200214	6.	Philip Rivers, 2011		[Dick Harris, 1963	8
7.	LaDainian Tomlinson, 200313		Dan Fouts, 1981	360	(Claude Gibson, 1962	8
8.	LaDainian Tomlinson, 200912	1	Philip Rivers, 2017	360	E	3ob Zeman, 1961	8
	Natrone Means, 199412	9.	Philip Rivers, 2010		7. (Casey Hayward, 2016	7
	Chuck Muncie, 198312	10.	Philip Rivers, 2016	349	E	Eric Weddle, 2011	7
	Clarence Williams, 197912					Darren Carrington, 1993	
		1_	PASSES INTERCEPTED			Gill Byrd, 1990	
	RUSHING ATTEMPTS	1.	John Hadl, 1968	32	(Gill Byrd, 1989	7
1.	LaDainian Tomlinson, 2002372	2.	John Hadl, 1972			Gill Byrd, 1988	
2.	LaDainian Tomlinson, 2006	3.	John Hadl, 1971			Danny Walters, 1983	
3.	Natrone Means, 1994	"	Jack Kemp, 1960			Bryant Salter, 1972	
	LaDainian Tomlinson, 2005339	l 5.	Dan Fouts, 1980			Iim Hill, 1969	
	LaDainian Tomlinson, 2004339	"	Dan Fouts, 1979		l	eslie "Speedy" Duncan, 1966	7
	LaDainian Tomlinson, 2001339	1	John Hadl, 1962			Bud Whitehead, 1965	
7.	LaDainian Tomlinson, 2007315	8.	•		[Dick Harris, 1961	7
8.	LaDainian Tomlinson, 2003313	'	John Hadl, 1967				4.00
9.	Earnest Jackson, 1984		Jack Kemp, 1961			NTERCEPTION RETURN Y	ARDS
10.	LaDainian Tomlinson, 2008292	1	• •		1. (Charlie McNeil, 1961	349
		1	RECEIVING YARDS		2. 9	Stanley Richard, 1994	224
	TOTAL YARDS FROM SCRIMMAGE	1.	Lance Alworth, 1965	1602	3. \	/encie Glenn, 1987	166
1.	LaDainian Tomlinson, 20032,370	2.	Keenan Allen, 2017		4. (Gill Byrd, 1984	157
2.	LaDainian Tomlinson, 20062,323	3.	Lance Alworth, 1966	,		leff Dale, 1986	
3.	LaDainian Tomlinson, 20022.172	4.	John Jefferson, 1980			Darren Carrington, 1992	
4.	LaDainian Tomlinson, 20071,949	5.	Lance Alworth, 1968			3ob Laraba, 1961	
5.	LaDainian Tomlinson, 20051,832	6.	Kellen Winslow, 1980	1,290		Noodrow Lowe, 1979	
6.	LaDainian Tomlinson, 20041,776	7.	Anthony Miller, 1989	1,252		Antonio Cromartie, 2007	
7.	LaDainian Tomlinson, 20011,603	8.	Lance Alworth, 1964	1,235	10. [Dick Harris, 1961	140
8.	Lance Alworth, 19651,590	9.	Tony Martin, 1995			NTERCEPTION TOUCHDO	WNC
9.	Natrone Means, 19941,585	10.	Lance Alworth, 1963	1,205			
10.	Melvin Gordon, 20171,581	1			1. [Dick Harris, 1961	3
		1	RECEIVING TOUCHDOWNS		2. [Demorrio Williams, 2012	2
	PASSING YARDS	1.	Tony Martin, 1996	14		Clinton Hart, 2005	
1.	Dan Fouts, 19814,802	1	Lance Alworth, 1965			Stanley Richard, 1994	
2.	Philip Rivers, 20154,792	3.				Gill Byrd, 1984	
3.	Dan Fouts, 19804,715	1	John Jefferson, 1980			Noodrow Lowe, 1979	
4.	Philip Rivers, 20104,710		John Jefferson, 1978	13		Kenny Graham, 1969	
5.	Philip Rivers, 20114,624		Lance Alworth, 1966	13		loe Beauchamp, 1968	
6.	Philip Rivers, 20194,615		Lance Alworth, 1964			3ob Laraba, 1961	
7.	Philip Rivers, 20174,515	8.	Antonio Gates, 2014	12	(Charlie McNeil, 1961	2
8.	Philip Rivers, 20134,478	1	Gary Garrison, 1970			TOUCHDOWNS SCORE	:D
9.	Philip Rivers, 20164,386	10.	Lance Alworth, 1963	11			
10.	Justin Herbert, 20204,336	1				aDainian Tomlinson, 2006	
	TOUGUDOWN DASSES	I	RECEPTIONS			aDainian Tomlinson, 2005	
	TOUCHDOWN PASSES	1.	Keenan Allen, 2019	104		Chuck Muncie, 1981	
1.	Philip Rivers, 200834	2.	Keenan Allen, 2017			aDainian Tomlinson, 2007	
2.	Philip Rivers, 201633		Keenan Allen, 2020			aDainian Tomlinson, 2004	
	Dan Fouts, 198133	1	LaDainian Tomlinson, 2003			aDainian Tomlinson, 2003	
4.		5.	Keenan Allen, 2018			aDainian Tomlinson, 2002	
	Philip Rivers, 201332	6.	Austin Ekeler, 2019	92		ance Alworth, 1964	
6.	Justin Herbert, 202031	7.	Tony Martin, 1995	90		Tony Martin, 1996	
	Philip Rivers, 201431	8.	Antonio Gates, 2005	89		ance Alworth, 1965	14
	DI ''' D' 0010	1	Kellen Winslow, 1980		l		
8.	Philip Rivers, 201030	1					
	Dan Fouts, 198030	10.	Kellen Winslow, 1983	88			
		10.	Kellen Winslow, 1983 Kellen Winslow, 1981	88			

POINTS SCORED

1.	LaDainian Tomlinson, 2006	186
2.	Nate Kaeding, 2009	146
3.	Nick Novak, 2013	144
4.	Nate Kaeding, 2006	136
5.	John Carney, 1994	135
6.	Nate Kaeding, 2008	127
7.	John Carney, 1993	124
8.	Nick Novak, 2011	122
9.	Josh Lambo, 2016	120
	LaDainian Tomlinson, 2005	120

FIELD GOALS

1.	Nick Novak, 2013	34
	John Carney, 1994	34
3.	Nate Kaeding, 2009	32
4.	John Carney, 1999	
	John Carney, 1993	
6.	John Carney, 1996	
7.	Nick Novak, 2011	
	Nate Kaeding, 2008	
9.	Josh Lambo. 2016	
•	Josh Lambo, 2015	
	Nate Kaeding, 2006	
	John Carney, 1998	
	John Carney, 1992	
	JUIIII Carriey, 1332	20

EIELD GOAL ATTEMPTS

	FIELD GOAL ATTEMPTS	
1.	John Carney, 1993	40
2.	John Carney, 1994	38
3.	Nick Novak, 2013	37
4.	John Carney, 1999	36
	John Carney, 1996	36
	Rolf Benirschke, 1980	36
7.	Nate Kaeding, 2009	35
8.	Nick Novak, 2011	34
9.	Michael Badgley, 2020	33
10.	Josh Lambo, 2016	
	Josh Lambo, 2015	32
	Nate Kaeding, 2008	32
	Wade Richey, 2001	32
	John Carney, 1992	32
	Dennis Partee, 1968	32

KICKOFF RETURN YARDS

1.	Ronney Jenkins, 2001	1,541
2.	Ronney Jenkins, 2000	1,531
3.	Darren Sproles, 2005	1,528
4.	Andre Coleman, 1995	1,411
5.	Darren Sproles, 2008	1,376
6.	Darren Sproles, 2009	1,300
7.	Andre Coleman, 1994	1,293
8.	Darren Sproles, 2010	1,257
9.	Tim Dwight, 2004	1,222
0.	Andre Coleman, 1996	1,210

KICKOFF RETURN TOUCHDOWNS

1.	Ronney Jenkins, 20012
	Andre Coleman, 1995
	Andre Coleman, 1994
4.	Micheal Spurlock, 2012
	Richard Goodman, 2011
	Darren Sproles, 2008
	Darren Sproles, 2007
	Tim Dwight, 2004
	Ronney Jenkins, 2000
	Rodney Harrison, 1997
	Nate Lewis. 1991
	Anthony Miller, 1989
	Jamie Holland, 1988
	· ·
	Anthony Miller, 1988
	Gary Anderson, 1985
	Keith Lincoln, 1962

KICKOFF RETURNS

1.	Ronney Jenkins, 2000	67
2.	Darren Sproles, 2005	63
3.	Andre Coleman, 1995	62
4.	Ronney Jenkins, 2001	58
5.	Andre Coleman, 1996	55
6.	Darren Sproles, 2009	54
7.	Darren Sproles, 2008	53
8.	Darren Sproles, 2010	51
9.	Tim Dwight, 2004	50
	Leon Johnson, 2003	50

PUNT RETURN YARDS

1.	Darrien Gordon, 1996	537
2.	Eric Metcalf, 1997	489
3.	Darrien Gordon, 1994	475
4.	Leslie "Speedy" Duncan, 1965	464
5.	Mike Fuller, 1979	448
6.	Mike Fuller, 1978	436
	Mike Fuller, 1976	436
8.	Leslie "Speedy" Duncan, 1967	434
9.	Mike Fuller, 1975	410
0.	Lionel James, 1987	400

PUNT RETURN TOUCHDOWNS

1.	Eric Metcalt, 1997	. 3
2.	Darrien Gordon, 1994	. 2
	Ron Smith, 1973	. 2
	Leslie "Speedy" Duncan, 1965	. 2
5.	Desmond King, 2019	1
	Desmond King, 2018	1
	Travis Benjamin, 2017	1
	Micheal Spurlock, 2012	1
	Darren Sproles, 2009	1
	Darren Sproles, 2007	
	Tim Dwight, 2001	1
	Darrien Gordon, 1996	1
	Andre Coleman, 1995	1
	Nate Lewis, 1990	1
	Kitrick Taylor, 1990	1
	Lionel James, 1987	1
	Lionel James, 1984	1
	Mike Fuller, 1977	1
	Mike Fuller, 1975	1
	Leslie "Speedy" Duncan, 1968	1
	Leslie "Speedy" Duncan, 1966	1
	Keith Lincoln, 1961	1

PUNT RETURNS

1.	Mike Fuller, 1979	46
2.	Eric Metcalf, 1997	45
3.	Mike Fuller, 1978	39
4.	Eric Parker, 2006	37
5.	Darrien Gordon, 1996	36
	Darrien Gordon, 1994	36
	Mike Fuller, 1975	36
	Leslie "Speedy" Duncan, 1967	36
9.	Mike Fuller, 1976	33
٥.	Latario Rachal, 1998	32
	Lionel James, 1987	32

CHARGERS AND OPPONENT 10 LONGEST

RUNS FROM SCRIMMAGE

CHARGERS

- Melvin Gordon, Oct. 29, 2017 at New England Paul Lowe, Sept. 10, 1961 at Dallas Texans
- 86t Keith Lincoln, Sept. 30, 1962 at Oakland
- 85t LaDainian Tomlinson, Dec. 17, 2006 vs. K.C.
- Michael Turner, Dec. 18, 2005 at Indianapolis 83t
- 80t Brad Hubbert, Dec. 24, 1967 vs. N.Y. Jets
- Keith Lincoln, Oct. 20, 1963 at Kansas City
- 76t
- LaDainian Tomlinson, Dec. 1, 2002 vs. Den. 76 Michael Turner, Oct. 7, 2007 at Denver 74t
- LaDainian Tomlinson, Nov. 9, 2003 vs. Min. 73t
- Chuck Muncie, Nov. 16, 1981 at Seattle

OPPONENT

- Colin Kaepernick, Dec. 20, 2014 at S.F.
- Kenny King, Oct. 12, 1980 at Oakland 89t
- 84t Damien Williams, Dec. 29, 2019 at K.C.
- Billy Sims, Sept. 30, 1984 vs. Detroit 81
- Napoleon Kaufman, Sept. 22, 1996 at Oak. 77
- 74t Jack Spikes, Sept. 10, 1961 at Dallas Texans
- 71t Corey Dillon, Nov. 2, 1997 at Cincinnati
- 69t Kareem Hunt, Sept. 24, 2017 vs. K.C. Herman Heard, Oct. 14, 1984 at K.C.
- 68 LeGarette Blount, Oct. 1, 2017 vs. Phi. Henry Bell, Oct. 16, 1960 at Denver

PASS COMPLETIONS

CHARGERS

- S.Humphries to T.Martin, Sept. 18, 1994 at Sea. 99t
- J.Kemp to K.Lincoln, Nov. 12, 1961 at Denver
- E.Luther to B.Duckworth, Dec. 3, 1984 vs. Chi. 88t
- J.Hadl to L.Alworth, Oct. 17, 1965 at Boston 85t T.Rote to L.Alworth, Oct. 6, 1963 at Denver
- P.Rivers to A.Ekeler, Dec. 8, 2019 at Jax. J.Hadl to G.Garrison, Oct. 5, 1968 at N.Y. Jets
- 83t R.Leaf to J.Graham, Nov. 19, 2000 at Denver
- 82t T.Rote to L.Alworth, Dec. 6, 1964 vs. N.Y. Jets
- P.Rivers to D.Sproles, Sept. 20, 2009 vs. Bal.
- D.Fouts to C.Joiner, Oct. 17, 1976 vs. Hou. Oilers

OPPONENT

- T.Green to M.Boerigter, Dec. 22, 2002 at K.C. 99t
- J.Lee to W.Dewveall, Nov. 25, 1962 at Hou. Oilers
- 96t J.Montana to J.Rice, Nov. 27, 1988 vs. S.F.
- 93t C.Morton to S.Watson, Sept. 27, 1981 at Denver
- S.DeBerg to J.Birden, Nov. 18. 1990 at K.C. C.Davidson to D.Dorsey, Dec. 2, 1962 vs. Oak.
- N.O'Donnell to D.Stone, Sept. 1, 1991 at Pit.
- D.Carr to A.Cooper, Dec. 31, 2017 vs. Oak. J.Namath to D.Maynard, Nov. 24, 1968 vs. N.Y. Jets F.Tripucka to A.Frazier, Nov. 12, 1961 at Den.

FIELD GOALS

CHARGERS

- Michael Badgley, Dec. 9, 2018 vs. Cincinnati
- 57 Nate Kaeding, Dec. 21, 2008 at Tampa Bay
- Nate Kaeding, Nov. 29, 2009 vs. Kansas City 55 Josh Lambo, Oct. 12, 2015 vs. Pittsburgh
- Nate Kaeding, Oct. 1, 2006 at Baltimore John Carney, Sept. 17, 2000 at Kansas City John Carney, Sept. 6, 1998 vs. Buffalo John Carney, Nov. 10, 1991 vs. Seattle
- Michael Badgley, Oct. 4, 2020 at Tampa Bay Nick Novak, Nov. 27, 2011 vs. Denver Nate Kaeding, Oct. 17, 2004 at Atlanta Steve Christie, Dec. 15, 2002 at Buffalo John Carney, Sept. 1, 1996 vs. Seattle John Carney, Nov. 24, 1991 at N.Y. Jets Chris Bahr, Dec. 24, 1989 vs. Denver Rolf Benirschke, Sept. 21, 1980 at Denver

OPPONENT

- Harrison Butker, Sept. 20, 2020 vs. K.C. (OT) Harrison Butker, Sept. 20, 2020 vs. K.C. (OT) Dan Miller, Dec. 26, 1982 vs. Baltimore Colts
- Greg Zuerlein, Sept. 19, 2021 vs. Dallas Justin Tucker, Dec. 22, 2018 vs. Baltimore Sebastian Janikowski, Oct. 9, 2016 at Oak.
- Jason Elam, Nov. 7, 1999 vs. Denver Gary Anderson, Nov. 25, 1984 at Pittsburgh George Blanda, Dec. 3, 1961 vs. Houston Oilers
- 54 Mason Crosby, Nov. 3, 2019 vs. Green Bay Cody Parkey, Sept. 17, 2017 vs. Miami Jason Elam, Dec. 1, 2002 vs. Denver Neil Rackers, Sept. 8, 2002 at Cincinnati Rian Lindell, Dec. 30, 2001 vs. Seattle Sebastian Janikowski, Oct. 29, 2000 vs. Oak. Jason Elam, Oct. 23, 1994 vs. Denver Kevin Butler, Nov. 14, 1993 vs. Chicago Jason Elam, Sept. 12, 1993 at Denver John Kasay, Oct. 27, 1991 at Seattle Norm Johnson, Oct. 6, 1986 at Seattle Raul Allegre, Nov. 4, 1984 at Indianapolis

PUNTS

CHARGERS

- 82 Paul Maguire, Nov. 19, 1961 vs. Dallas Texans
- 73 Dennis Partee, Oct. 17, 1971 at Denver
- 72 Mike Scifres, Sept. 21, 2014 at Buffalo
- Mike Scifres, Nov. 10, 2011 vs. Oakland Mike Scifres, Oct. 1, 2006 at Baltimore Mike Scifres, Dec. 4, 2005 vs. Oakland Maury Buford, Sept. 12, 1982 at Denver John Hadl, Nov. 8, 1964 at Denver
- 70 Mike Scifres, Nov. 25, 2007 vs. Baltimore
- Ty Long, Oct. 17, 2021 at Baltimore 69 Drew Kaser, Oct. 22, 2017 vs. Denver Drew Kaser, Dec. 18, 2016 vs. Oakland

OPPONENT

- Dustin Colquitt, Dec. 2, 2007 at Kansas City 81
- 79 Drew Butler, Dec. 9, 2012 at Pittsburgh
- 77 Greg Montgomery, Sept. 19, 1993 vs. Hou. Oilers
- 75 Kevin Huber, Dec. 1, 2013 vs. Cincinnati
- 74 Bob Grupp, Nov. 4, 1979 at Kansas City
- 73 Shane Lechler, Sept. 28, 2003 vs. Oakland
- 72 Ryan Plackemeier, Dec. 24, 2006 at Seattle Chris Gardocki, Oct. 26, 1997 vs. Indianapolis Bob Scarpitto, Oct. 22, 1967 at Denver Jerrel Wilson, Sept. 29, 1963 vs. Kansas City

INTERCEPTION RETURNS

CHARGERS

- 103t Vencie Glenn, Nov. 29, 1987 vs. Denver
- 102t Donald Frank, Oct. 31, 1993 at L.A. Raiders
- 100t Leslie "Speedy" Duncan, Oct. 15, 1967 vs. K.C.
- 99t Shaun Gayle, Dec. 23, 1995 at N.Y. Giants Stanley Richard, Sept. 4, 1994 at Denver Gill Byrd, Oct. 4, 1984 at Kansas City
- 90t Desmond King, Nov. 23, 2017 at Dallas Jahleel Addae, Jan. 1, 2017 vs. Kansas City
- 86 Trevor Williams, Sept. 30, 2018 vs. S.F.
- 83t Willie Clark, Sept. 22, 1996 at Oakland

OPPONENT

- 102t Louis Breeden, Nov. 8, 1981 vs. Cincinnati
- Janoris Jenkins, Nov. 23, 2014 vs. St. Louis Kevin Ross, Sept. 6, 1992 vs. Kansas City
- 96t Ray Griffin, Nov. 11, 1979 at Cincinnati
- Bashaud Breeland, Dec. 10, 2017 vs. Was. Chad Greenway, Sept. 27, 2015 at Minnesota
- Fred Williamson, Sept. 30, 1962 at Oakland 90t Leroy Butler, Sept. 15, 1996 at Green Bay Deion Sanders, Dec. 11, 1994 vs. S.F.
- Mark McMillian, Dec. 14, 1997 vs. K.C.
- Leonard Johnson, Nov. 11, 2012 at Tampa Bay

KICKOFF RETURNS

CHARGERS

- 105t Richard Goodman, Jan. 1, 2012 at Oakland
 103t Darren Sproles, Sept. 14, 2008 at Denver Keith Lincoln, Sept. 16, 1962 vs. Titans of N.Y.
 99t Micheal Spurlock, Dec. 30, 2012 vs. Oakland
- 98t Andre Coleman, Super Bowl XXIX at Joe Robbie Stadium Jan. 29, 1995 vs. S.F. Gary Anderson, Nov. 17, 1985 at Denver 95t Nate Lewis, Nov. 17, 1991 vs. New Orleans
- 94t Jamie Holland, Dec. 18, 1988 vs. Kansas City
 93t Ronney Jenkins, Nov. 18, 2001 at Oakland
 Ronney Jenkins, Sept. 10, 2000 vs. N.O.
 Anthony Miller, Nov. 20, 1988 at L.A. Rams

OPPONENT

104t Mecole Hardman, Dec. 29, 2019 at. K.C. Ira Mathews, Oct. 25, 1979 at Oakland
103t Percy Harvin, Sept. 11, 2011 vs. Minnesota
101t Leon Washington, Sept. 26, 2010 at Seattle Brian Mitchell, Dec. 6, 1998 at Washington
99t Leon Washington, Sept. 26, 2010 at Seattle Byron Hanspard, Dec. 7, 1997 vs. Atlanta
98t Will Blackwell, Dec. 24, 2000 vs. Pittsburgh
97t Cassius Vaughn, Jan. 2, 2011 at Denver

Tim Brown, Sept. 4, 1988 at L.A. Raiders PUNT RETURNS

CHARGERS

- 95t Leslie "Speedy" Duncan, Nov. 24, 1968 vs. NYJ 90t Darrien Gordon, Sept. 25, 1994 at L.A. Raiders
- 88t Andre Coleman, Sept. 17, 1995 at Philadelphia Mike Fuller, Oct. 9, 1977 at New Orleans
- 85t Eric Metcalf, Nov. 2, 1997 at Cincinnati
- 84t Tim Dwight, Sept. 9, 2001 vs. Washington Ron Smith, Nov. 18, 1973 vs. New Orleans
- 83t Eric Metcalf, Nov. 30, 1997 vs. Denver
- 82t Paul Lowe, Oct. 7, 1961 at Boston
- 81t Darrien Gordon, Sept. 29, 1996 vs. K.C. Lionel James, Sept. 20, 1987 vs. St. Louis Leslie "Speedy" Duncan, Sept. 4, 1966 vs. Buf.

OPPONENT

- 95t Tyreek Hill, Jan. 1, 2017 vs. Kansas City 94t Dexter McCluster, Sept. 13, 2010 at K.C.
- 92t Rick Upchurch, Oct. 3, 1976 at Denver
- 91t Tyreek Hill, Sept. 9, 2018 vs. Kansas City
- 86t Tamarick Vanover, Oct. 9, 1995 at Kansas City
- 82t George Atkinson, Oct. 13, 1968 at Oakland
- 82 Ray Buchanan, Nov. 3, 1996 at Indianapolis
- 81 Dennis Northcutt, Nov. 5, 2006 vs. Cleveland 80t Phillip Buchanon, Dec. 28, 2003 vs. Oakland
- 79t Lemar Parrish, Dec. 6, 1970 vs. Cincinnati

FUMBLE RETURNS CHARGERS

- 86t Eric Weddle, Nov. 30, 2008 vs. Atlanta82t Donnie Edwards, Nov. 10, 2002 at St. Louis
- 81t Vencie Glenn, Oct. 22, 1989 vs. N.Y. Giants 79t Marlon McCree, Oct. 29, 2006 vs. St. Louis
- 78t Paul Bradford, Nov. 23, 1997 at San Francisco
- 75t Keith Browner (25 yds.) lateral to Sam Seale(50 yds.), Nov. 20, 1988 at L.A. Rams
- 61t Caraun Reid, Sept. 25, 2016 at Indianapolis 58t Rick Redman, Oct. 2, 1966 vs. Miami
- 53t Darrell Stuckey, Dec. 7, 2014 vs. New England Henry Rolling, Oct. 6, 1991 at. L.A. Raiders

OPPONENT

- 68 A.J. Duhe, Oct. 15, 1978 vs. Miami
- 65t Tony Carter, Oct. 15, 2012 vs. Denver
- Tyvon Branch, Oct. 10, 2010 at OaklandJoey Browner, Sept. 2, 1984 at Minnesota
- 63 Rob Ninkovich, Oct. 24, 2010 vs. N.E.
- 62 Carlton Gray, Oct. 27, 1996 at Seattle
- 59t George Atkinson, Nov. 25, 1973 at Oakland
- 56t Ifeadi Odenigbo, Dec. 15, 2019 vs. Minnesota
- 55t Robert Lyles, Dec. 6, 1987 at Houston
- 54t Mike Montgomery, Nov. 5, 1972 vs. Dallas

BLOCKED PUNT RETURNS

CHARGERS

- 35t Bob Zeman, Oct. 7, 1961 at Boston
- 21t Derrie Nelson, Nov. 13, 1983 vs. Dallas
- 19 Pete Lazetich, Sept. 24, 1972 vs. Denver
- 5 Gene Selawski, Oct. 22, 1961 at Oakland
- 4 Wayne Davis, Nov. 17, 1985 at Denver
- 3 Steve Heiden, Dec. 17, 2000 at Carolina
- Ot Jacob Hester at Kansas City Oct. 25, 2009 Darryll Lewis vs. Indianapolis Sept. 26, 1999
- Os Carlos Polk, Sept. 22, 2002 at Arizona
- O Corey Lynch, Sept. 10, 2012 at Oakland

OPPONENT

- 37t Frank Warren, Nov. 17, 1991 vs. New Orleans
- 29t Adam Hayward, Nov. 11, 2012 at Tampa Bay
- 16 Randy McClanahan, Sept. 18, 1977 at Oak.
- 15 Walt Landers, Sept. 24, 1978 vs. Green Bay
- 14 Glen Cadrez, Oct. 13, 2002 vs. Kansas City
- 9 Tyrone Braxton, Oct. 2, 1988 vs. Denver
- 5t Hiram Eugene, Oct. 10, 2010 at Oakland
- Jerry Robinson, Nov. 20, 1986 vs. L.A. Raiders
 Nick Schommer, Oct. 31, 2010 vs. Tennessee
 Rock Cartwright, Oct. 10, 2010 at Oakland

BLOCKED FIELD GOAL RETURNS

CHARGERS

- 72t Leslie "Speedy" Duncan, Nov. 23, 1967 vs. Den.
- 35 Tom Day, Oct. 15, 1967 vs. Kansas City
- 28 Jim Tolbert, Nov. 15, 1971 vs. St. Louis
- 27 Kenny Graham, Nov. 15, 1964 at Kansas City
- 25 Jeff Staggs, Oct. 25, 1970 vs. Houston Oilers

OPPONENT

- 66 Tommy Casanova, Sept. 22, 1974 at Cin.
- 65t Matt Ware, Oct. 23, 2005 at Philadelphia
- 60 Louis Wright, Nov. 17, 1985 at Denver
- 54t Doug Evans, Dec. 17, 2000 at Carolina
- 44t Devin McCourty, Dec. 6, 2020 vs. N.E.
- 42t Ray McElroy, Oct. 26, 1997 vs. Indianapolis
- 28 John Barmlett, Nov. 27, 1966 vs. Denver
- 17 Charlie West, Dec. 5, 1971 vs. Minnesota Mike Statton, Oct. 1, 1967 vs. Buffalo
- Daniel Thomas, Oct. 25, 2020 vs. Jax. Fletcher Smith, Oct. 15, 1967 vs. Kansas City

MISSED FIELD GOAL RETURNS

CHARGERS

109t Antonio Cromartie, Nov. 4, 2007 at Min.

INDIVIDUAL POSTSEASON RECORDS

*NFL Record

SCORING

Most Points, Career

- 42 Nate Kaeding, 2004-09
- Rolf Benirschke, 1977-86
- 30 John Carney, 1990-00

Most Points, Game

- 15 Michael Badgley, AFC Wild Card, Jan. 6, 2019, at Baltimore
- (8x) Last: Keenan Allen, AFC Divisional, Jan. 12, 2014 at Denver
- Rolf Benirschke, AFC Divisional, Jan. 2, 1982 at Miami

Most Touchdowns, Career

- 4 Darren Sproles, 2005-09 LaDainian Tomlinson, 2001-09 Kellen Winslow, 1979-87 Charlie Joiner, 1976-86
- (4x) Last: Keenan Allen, 2013-18
- 2 (6x) Last: Antonio Gates, 2003-18

Most Touchdowns, Game

- 2 (7x) Last: Keenan Allen, AFC Divisional, Jan. 12, 2014 at Denver
- 1 (52x) Last: Antonio Gates, AFC Divisional, Jan. 13, 2019 at New England

Most Points After Touchdown, Career

- 18 Nate Kaeding, 2004-09 Rolf Benirschke, 1977-86
- John Carney, 1990-00
- 6 George Blair, 1961-64

Most Points After Touchdown, Game

- 6 George Blair, AFL Championship, Jan. 5, 1964 vs. Boston
- Rolf Benirschke, AFC Divisional, 5 Jan. 2, 1982 at Miami
- (2x) Last: Nate Kaeding, AFC Divisional, Jan. 13, 2008 at Indianapolis

Most Two-Point Conversions, Game

1 (4x) Last: Keenan Allen, AFC Divisional, Jan. 13, 2019 at New England

FIELD GOALS

Most. Career

- Nate Kaeding, 2004-09
- John Carney, 1990-00 Rolf Benirschke, 1977-86
- 5 Michael Badgley, 2018

Most, Game

- 5 Michael Badgley, AFC Wild Card, Jan. 6, 2019 at Baltimore
- Nate Kaeding, AFC Championship, Jan. 20, 2008 at New England
- 3 Ben Agajanian, AFL Championship, Jan. 1, 1961 vs. Houston Oilers

Longest

- John Carney, AFC Wild Card, 54 Dec. 31, 1995 vs. Indianapolis
- 53 Michael Badgley, AFC Wild Card, Jan. 6, 2019 at Baltimore
- Michael Badgley, AFC Wild Card, Jan. 6, 2019 at Baltimore

RUSHING

Most Attempts, Career

- Chuck Muncie, 1980-84
- LaDainian Tomlinson, 2001-09
- Natrone Means, 1993-95, 1998-99 63

Most Attempts, Game

- LaDainian Tomlinson, AFC Wild Card, Jan. 8, 2005 vs. New York Jets
- Chuck Muncie, AFC First Round, Jan. 9, 1983 at Pittsburgh
- (2x) Last: Natrone Means, AFC Divisional, Jan. 8, 1995 vs. Miami

Most Yards, Career

- 510 Chuck Muncie, 1980-84
- Paul Lowe, 1960-68
- LaDainian Tomlinson, 2001-09 327

Most Yards, Game

- 206 Keith Lincoln, AFL Championship, Jan. 5, 1964 vs. Boston
- Paul Lowe, AFL Championship, 165 Jan. 1, 1961 at Houston Oilers
- Natrone Means, AFC Divisional, 139 Jan. 8, 1995 vs. Miami

Most Touchdowns, Career

- LaDainian Tomlinson, 2001-09
- Chuck Muncie, 1980-84
- (5x) Last: Melvin Gordon, 2015-18

Most Touchdowns, Game

1 (24x) Last: Melvin Gordon, AFC Divisional, Jan. 13, 2019 at New England

Longest Run

- 67t Keith Lincoln, AFL Championship, Jan. 5, 1964 vs. Boston
- Ronnie Brown, AFC Wild Card, 58t Jan. 5, 2014 at Cincinnati Paul Lowe, AFL Championship,

Jan. 5, 1964 vs. Boston

Keith Lincoln, AFL Championship, Jan. 5, 1964 vs. Boston

PASSING

Most Attempts, Career

- Philip Rivers 2004-18 355
- Dan Fouts 1973-87
- Stan Humphries 1992-97

Most Completions, Career

- Philip Rivers, 2004-18
- Dan Fouts, 1973-1987
- Stan Humphries, 1992-97

Highest Completion Pct., Career (min. 40 att.)

- 738 Drew Brees, 2001-04
- Philip Rivers, 2004-18
- Dan Fouts, 1973-87 .556

Most Attempts, Game

- 53 Dan Fouts, AFC Divisional, Jan. 2, 1982 at Miami (OT)
- Philip Rivers, AFC Divisional, Jan. 13, 2019 at New England
- Stan Humphries, Super Bowl XXIX, Jan. 29, 1995 vs. San Francisco

Most Completions, Game

- Dan Fouts, AFC Divisional,
 - Jan. 2, 1982 at Miami (OT)
- Drew Brees, AFC Wild Card,
- Jan. 8, 2005 vs. New York Jets (2x) Last: Stan Humphries,

AFC Wild Card, Dec. 31, 1995 vs. Ind.

Highest Completion Pct, Game (min. 10 att.)

- .750 Philip Rivers, AFC Wild Card, Jan. 5, 2014 at Cincinnati
 - Drew Brees, AFC Wild Card, Jan. 8, 2005 vs. New York Jets
- Philip Rivers, AFC Divisional, 737 Jan. 13, 2008 at Indianapolis

Most Yards, Career

- 2,656 Philip Rivers, 2004-18
- Dan Fouts, 1973-87 2,125
- Stan Humphries, 1992-97 1 347

Most Yards, Game

- 433 Dan Fouts, AFC Divisional, Jan. 2, 1982 at Miami (OT)
- Dan Fouts, AFC Championship, Jan. 11, 1981 vs. Oakland
- 333 Dan Fouts, AFC First Round, Jan. 9. 1983 at Pittsburgh

Most Touchdowns, Career

- 14 Philip Rivers, 2004-18
- Dan Fouts, 1973-87
- 6 Stan Humphries, 1992-97

Most Touchdowns, Game

- 3 (5x) Last: Philip Rivers, AFC Divisional, Jan. 13, 2019 at New England
- (6x) Last: Philip Rivers, AFC Divisional, Jan. 12, 2014 at Denver
- (9x) Last: Philip Rivers, AFC Wild Card, Jan. 5, 2014 at Cincinnati

Highest Passer Rating, Career (min. 40 att.)

- 101.2 Drew Brees, 2001-04
- Philip Rivers, 2004-18
- 76.3 Tobin Rote, 1963-64

Highest Passer Rating, Game (min. 10 att.)

- 145.3 Tobin Rote, AFL Championship,
- Jan. 5, 1964 vs. Boston Philip Rivers, AFC Divisional,
- Jan. 13, 2008 at Indianapolis John Had, AFL Championship,

Jan. 5, 1964 vs. Boston Most Games 300 Yards or More, Career

- Dan Fouts, 1973-87
- Philip Rivers, 2004-18
- Drew Brees, 2001-04

Most Games 400 Yards or More, Career

1 Dan Fouts, 1973-87

Longest Completion

- 62t Philip Rivers, AFC Divisional,
- Jan. 11, 2009 at Pittsburgh Philip Rivers, AFC Divisional,
- Jan. 14, 2007 vs. New England Philip Rivers, AFC Divisional,

Jan. 13, 2008 at Indianapolis **Most Interceptions, Career**

- Dan Fouts, 1973-87
- Stan Humphries, 1992-97

Philip Rivers, 2004-18 Most Interceptions, Game

- 5 Dan Fouts, AFC Second Round, Jan. 16, 1983 at Miami
 - Dan Fouts, AFC Divisional, Dec. 29, 1979 vs. Houston Oilers

(3x) Last: Stan Humphries, AFC Wild Card,

Dec. 31, 1995 vs. Indianapolis (9x) Last: Philip Rivers, AFC Divisional, Jan. 17, 2010 vs. New York Jets

RECEIVING

Most Receptions, Career

- 51 Antonio Gates, 2003-18
- 39 Ronnie Harmon, 1990-95
- 30 Charlie Joiner, 1976-86

Most Receptions, Game

- 13 Kellen Winslow, AFC Divisional, Jan. 2, 1982 at Miami (OT)
- Ronnie Harmon, AFC Wild Card, Dec. 31, 1995 vs. Indianapolis
- (4x) Last: Eric Parker, AFC Wild Card, Jan. 8, 2005 vs. New York Jets

Most Yards, Career

- 540 Antonio Gates, 2003-18
- 539 Charlie Joiner, 1976-86
- Vincent Jackson, 2005-09

Most Yards, Game

- 166 Kellen Winslow, AFC Divisional, Jan. 2. 1982 at Miami (OT)
- Keenan Allen, AFC Divisional, 142 Jan. 12, 2014 at Denver
- Ronnie Harmon, AFC Wild Card, Dec. 31, 1995 vs. Indianapolis

Most Touchdowns, Career

- 4 Kellen Winslow, 1979-87 Charlie Joiner, 1976-86
- (2x) Last: Keenan Allen, 2013-18
- 2 (6x) Last: Antonio Gates, 2003-18

Most Touchdowns, Game

- 2 (4x) Last: Keenan Allen, AFC Divisional, Jan. 12, 2014 at Denver
- (30x) Last: K.Allen, V.Green and A.Gates, AFC Divisional, Jan. 13, 2019 at N.E.

SCRIMMAGE YARDS

Most. Career

- 644 Chuck Muncie, 1980-84
- Antonio Gates, 2003-18 540
- 539 Charlie Joiner, 1976-86

Most. Game

- Keith Lincoln, AFL Championship. 329 Jan. 5, 1964 vs. Boston
- LaDainian Tomlinson, AFC Divisional, Jan. 14, 2007 vs. New England
- Paul Lowe, AFL Championship, Jan. 1, 1961 at Houston Oilers

INTERCEPTIONS

Most Interceptions, Career

- 3 Drayton Florence, 2003-07 Glen Edwards, 1978-81
- (5x) Last: Quentin Jammer, 2002-09
- (20x) Last: Adrian Phillips, 2014-18

Most Interceptions, Game

- 2 (4x) Last: Glen Edwards, AFC Divisional, Jan. 3, 1981 vs. Buffalo
- (28x) Last: Adrian Phillips, AFC Wild Card, Jan. 6, 2019 at Baltimore

Most Interception Return Yards, Career

- Glen Edwards, 1978-81
- 45 Bud Whitehead, 1961-68
- 40 Darren Carrington, 1991-94

Most Interception Return Yards, Game

- 45 Bud Whitehead, AFL Championship Dec. 24, 1961 vs. Houston Oilers
- Darren Carrington, AFC Wild Card, Jan. 12, 1993 vs. Kansas City
- Bruce Laird, AFC First Round, Jan. 9, 1983 at Pittsburgh Glen Edwards, AFC Divisional, Jan. 2, 1982 at Miami (OT)

Longest Interception Return

- 40 Darren Carrington, AFC Wild Card, Jan. 12, 1993 vs. Kansas City
- Shareece Wright, AFC Wild Card, Jan. 5, 2014 at Cincinnati Antonio Cromartie, AFC Divisional, Jan. 13, 2008 at Indianapolis
- Quentin Jammer, AFC Divisional, Jan. 17, 2010 vs. New York Jets

SACKS

Most, Career (since 1982)

- 3.0 Shawn Lee, 1992-95
- 2.5 Leslie O'Neal, 1992-95
- Melvin Ingram, 2012-20 Eric Weddle, 2007-15 Luis Castillo, 2005-11 Shawne Merriman, 2005-10 Raylee Johnson, 1993-2003 Burt Grossman, 1989-93

Most, Game (since 1982)

- 2.5 Leslie O'Neal, AFC Wild Card, Jan. 2. 1993 vs. Kansas Citv
- (6x) Last: Melvin Ingram, AFC Wild Card, 2.0 Jan. 6, 2019 at Baltimore
- 1.5 Steve Foley, AFC Wild Card. Jan. 8, 2005 vs. New York Jets

PUNTING

Most Punts, Career

- 52 Mike Scifres, 2003-13
- John Kidd, 1990-94
- Bryan Wagner, 1994 11

Most Punts, Game

- 7 Mike Scifres, AFC Divisional, Jan. 14, 2007 vs. New England John Kidd, AFC Divisional, Jan. 10, 1993 at Miami
- (7x) Last: Donnie Jones, AFC Divisional, Jan. 13, 2019 at New England
- (5x) Last: Donnie Jones, AFC Wild Card, Jan. 6, 2019 at Baltimore

Most Yards, Career

- 2,330 Mike Scifres, 2003-13
- John Kidd, 1990-94
- Bryan Wagner, 1994

Most Yards, Game

- 324 John Kidd, AFC Divisional, Jan. 10, 1993 at Miami
- Mike Scifres, AFC Wild Card,
- Jan. 3, 2009 vs. Indianapolis (OT) Mike Scifres, AFC Wild Card,
- Jan. 17, 2010 vs. New York Jets

Longest Punt

- 67 Mike Scifres, AFC Wild Card, Jan. 3, 2009 vs. Indianapolis (OT)
- Mike Scifres, AFC Divisional, Jan. 13, 2008 at Indianapolis
- Darren Bennett, AFC Wild Card, Dec. 31, 1995 vs. Indianapolis

Highest, Career (minimum 4 punts)

- John Kidd, 1990-94
- 44.8 Mike Scifres, 2003-13
- John Hadl, 1962-72

Highest, Game (minimum 2 punts)

- 59.0 Mike Scifres, AFC Divisional, Jan. 13, 2008 at Indianapolis
- Darren Bennett, AFC Wild Card, 54.5 Dec. 31, 1995 vs. Indianapolis
- Mike Scifres, AFC Wild Card, 527 Jan. 3, 2009 vs. Indianapolis (OT)

PUNT RETURNS

Most Returns, Career

- 12 Darren Sproles, 2005-09
- 8 Mike Fuller, 1975-80
- Eric Parker, 2002-06

Most Returns, Game

- 5 Eric Parker, AFC Divisional, Jan. 14, 2007 vs. New England
- (2x) Last: Desmond King, AFC Wild Card, Jan. 6, 2019 at Baltimore
- (6x) Last: Darren Sproles, AFC Wild Card, Jan. 3, 2009 vs. Indianapolis (OT)

Most Yards, Career

- 107 Darren Sproles, 2005-09
- Mike Fuller, 1975-80
- Wes Chandler, 1981-87

Most Yards, Game

- 72 Darren Sproles, AFC Wild Card, Jan. 3, 2009 vs. Indianapolis (OT)
- 56 Wes Chandler, AFC Divisional, Jan. 2, 1982 at Miami (OT)
- Desmond King, AFC Wild Card, Jan. 6, 2019 at Baltimore

Longest Return

- 56t Wes Chandler, AFC Divisional, Jan. 2, 1982 at Miami (OT)
- 33 Desmond King, AFC Wild Card, Jan. 6, 2019 at Baltimore

Most Touchdowns, Career

1 Wes Chandler, 1981-87

KICKOFF RETURNS

Most Returns, Career

- 21 Darren Sproles, 2005-09 Andre Coleman, 1994-96
- James Brooks, 1981-83
- 8 Hank Bauer, 1977-82

Most Returns, Game

- 8 Andre Coleman, Super Bowl XXIX, Jan. 29, 1995 vs. San Francisco
- Andre Coleman, AFC Wild Card. Dec. 31, 1995 vs. Indianapolis
- (4x) Last: Desmond King, AFC Divisional, Jan. 13, 2019 at New England

Most Yards. Career

- 537 Darren Sproles, 2005-09
- 483 Andre Coleman, 1994-96
- 276 James Brooks, 1981-83

Most Yards, Game

- 242 Andre Coleman, Super Bowl XXIX, Jan. 29, 1995 vs. San Francisco
- Darren Sproles, AFC Divisional, Jan. 11. 2009 at Pittsburgh
- 147 Leslie "Speedy" Duncan, AFL Championship, Dec. 26, 1964 at Buffalo

Longest Return

- 98t Andre Coleman, Super Bowl XXIX, Jan. 29, 1995 vs. San Francisco
- Desmond King, AFC Wild Card,

Jan. 6, 2019 at Baltimore 63 Darren Sproles, AFC Divisional, Jan. 11, 2009 at Pittsburgh

Most Touchdowns, Career

1 Andre Coleman, 1994-96

SERVICE

Most Games

- 12 Antonio Gates, 2003-18 David Binn, 1994-10
- Philip Rivers, 2004-18
- Nick Hardwick, 2004-13 10 Mike Scifres, 2004-13

TEAM POSTSEASON RECORDS

*NFL Record

POINTS

Most, Quarter

- 24 AFC Divisional, Jan. 2, 1982 at Miami (1st Q)
- 21 AFL Championship,
 - Jan. 5, 1964 vs. Boston (1st Q)
- 17 AFC Divisional, Jan. 12, 2014 at Den. (4th Q)

Most, Quarter, Opponent

21 AFC Divisional,

Jan. 13, 2019 at New England (2nd Q) AFC Divisional, Jan. 10, 1993 at Mia. (2nd Q) AFC Championship,

Jan. 11, 1981 vs. Oakland (1st Q)

20 AFC Second Round,

Jan. 16, 1983 at Miami (2nd Q)

Most Quarter, Both Teams

33 AFC Second Round,

Jan. 16, 1983 at Miami (2nd Q)

28 (4x) Last: AFC Divisional,

Jan. 11, 2009 at Pittsburgh (4th Q)

25 AFC Wild Card, Jan. 6, 2019 at Bal. (4th Q)

Most, Game

- 51 AFL Championship, Jan. 5, 1964 vs. Boston
- 41 AFC Divisional, Jan. 2, 1982 at Miami (OT)
- 31 AFC First Round, Jan. 9, 1983 at Pittsburgh

Most, Game, Opponent

- 49 Super Bowl XXIX, Jan. 29, 1995 vs. S.F.
- 41 AFC Divisional, Jan. 13, 2019 at New England
- 38 AFC Divisional, Jan. 2, 1982 at Miami (OT)

Most, Game, Both Teams

- 79 AFC Divisional, Jan. 2, 1982 at Miami (OT)
- 75 Super Bowl XXIX, Jan. 29, 1995 vs. S.F.
- 69 AFC Divisional, Jan. 13, 2019 at New England

Fewest, Game

- O AFC Divisional, Jan. 10, 1993 at Miami AFL Championship, Dec. 26, 1965 vs. Buffalo
- 3 AFL Championship,

Dec. 24, 1961 vs. Houston Oilers

7 (2x) Last: AFC Championship, Jan. 10, 1982 at Cincinnati

Fewest, Game, Opponent

- 0 AFC Wild Card, Jan. 2, 1993 vs. Kansas City
- 6 AFC Wild Card, Jan. 6, 2008 vs. Tennessee
- 10 (3x) Last: AFC Wild Card,

Jan. 5, 2014 at Cincinnati

Fewest, Game, Both Teams

13 AFL Championship,

Dec. 24, 1961 vs. Houston Oilers

17 AFC Wild Card, Jan. 2, 1993 vs. Kansas City

23 (2x) Last: AFC Wild Card,

Jan. 6, 2008 vs. Tennessee

TOUCHDOWNS

Most, Game

- 7 AFL Championship, Jan. 5, 1964 vs. Boston
- 5 AFC Divisional, Jan. 2, 1982 at Miami (OT)
- 4 (3x) Last: AFC Divisional,

Jan. 13, 2019 at New England

Most, Game, Opponent

- 7 Super Bowl XXIX, Jan. 29, 1995 vs. S.F.
- 5 (4x) Last: AFC Divisional,
 - Jan. 13, 2019 at New England
- 4 (4x) Last: AFC Divisional, Jan. 10, 1993 at Miami

Most, Game, Both Teams

- 10 Super Bowl XXIX, Jan. 29, 1995 vs. S.F. AFC Divisional, Jan. 2, 1982 at Miami (OT)
- 9 AFC Divisional, Jan. 13, 2019 at New England
- 3 (3x) Last: AFC Divisional,

Jan. 11, 2009 at Pittsburgh

POINTS AFTER TOUCHDOWN

Most, Game

- 6 AFL Championship, Jan. 5, 1964 vs. Boston
- 5 AFC Divisional, Jan. 2, 1982 at Miami (OT)
- 4 (2x) Last: AFC Divisional,

Jan. 13, 2008 at Indianapolis

Most, Game, Opponent

- 7 Super Bowl XXIX, Jan. 29, 1995 vs. S.F.
- 5 (4x) Last: AFC Divisional,

Jan. 13, 2019 at New England

4 (4x) Last: AFC Divisional, Jan. 10, 1993 at Miami

Most, Game, Both Teams

- 10 Super Bowl XXIX, Jan. 29, 1995 vs. S.F. AFC Divisional, Jan. 2, 1982 at Miami (OT)
 - 3 (2x) Last: AFC Divisional, Jan. 11, 2009 at Pittsburgh
- 7 (5x) Last: AFC Divisional,

Jan. 13, 2019 at New England

Most Two-Point Conversions, Game

2 Super Bowl XXIX, Jan. 29, 1995 vs. S.F.

Most Two-Point Conversions, Game, Opponent

1 AFC Divisional, Jan. 14, 2007 vs. N.E.

FIELD GOALS

Most, Game

- 5 AFC Wild Card, Jan. 6, 2019 at Baltimore
- 3 AFL Championship,
- Jan. 1, 1961 at Houston Oilers
- (6x) Last: AFC Wild Card, Jan. 5, 2014 at Cincinnati

Most, Game, Opponent

- 4 AFC Championship, Jan. 20, 2008 at N.E.
- 3 (2x) Last: AFC Divisional,

Jan. 14, 2007 at New England

2 (7x) Last: AFC Divisional,

Jan. 13, 2019 at New England **Most, Game, Both Teams**

- 6 AFC Wild Card, Jan. 6, 2019 at Baltimore
- 4 (3x) Last: AFC Championship,

Jan. 20, 2008 at New England

3 (7x) Last: AFC Wild Card, Jan. 5, 2014 at Cincinnati

FIRST DOWNS

Most, Game

- 33 AFC Divisional, Jan. 2, 1982 at Miami (OT)
- 29 AFC First Round, Jan. 9, 1983 at Pittsburgh
- 28 AFC Divisional, Jan. 8, 1995 vs. Miami

Most, Game, Opponent

- 30 AFC Divisional, Jan. 13, 2019 at New England
- 29 AFC Second Round, Jan. 16, 1983 at Miami
- 28 Super Bowl XXIX, Jan. 29, 1995 vs. S.F.

Most, Game, Both Teams

- 58 AFC Divisional, Jan. 2, 1982 at Miami (OT)
- 55 AFC First Round, Jan. 9, 1983 at Pittsburgh
- 52 AFC Divisional, Jan. 13, 2019 at New England

Fewest. Game

- 10 AFC Divisional, Jan. 10, 1993 at Miami
- 2 AFL Championship, Dec. 26, 1965 vs. Buffalo
- (2x) Last: AFC Divisional, Jan. 12, 2014 at Denver

Fewest, Game, Opponent

- 11 AFC Wild Card, Jan. 6, 2019 at Baltimore
- 14 (3x) Last: AFC Divisional,

Jan. 17, 2010 vs. New York Jets

15 (2x) Last: AFC Wild Card,

Jan. 6, 2008 vs. Tennessee

Fewest, Game, Both Teams

- 25 AFC Wild Card, Jan. 6, 2019 at Baltimore
- 26 AFL Championship, Dec. 26, 1965 vs. Buffalo
- 28 AFC Divisional, Jan. 10, 1993 at Miami

FIRST DOWNS RUSHING

Most, Game

- 12 AFC Divisional, Jan. 14, 2007 at N.E. AFC Divisional, Jan. 8, 1995 vs. Miami
- 11 (5x) Last: AFC Wild Card,
- Jan. 3, 2009 vs. Indianapolis (OT)
 O AFC Divisional, Jan. 2, 1982 at Miami (OT)

Most, Game, Opponent

- 15 AFC Second Round, Jan. 16, 1983 at Miami
- 13 (2x) Last: AFC Divisional,
 - Jan. 12, 2014 at Denver
- 12 (2x) Last: AFC Divisional, Jan. 11, 2009 at Pittsburgh

Most, Game, Both Teams

- 20 AFC Second Round, Jan. 16, 1983 at Miami
- 19 (2x) Last: AFC Wild Card,
- Jan. 5. 2014 at Cincinnati
- (3x) Last: AFC Championship,

Jan. 20, 2008 at New England

- Fewest, Game
 1 (2x) Last: AFC Divisional,
 - Jan. 12, 2014 at Denver
 - 2 (2x) Last: AFC Divisional,
 - Jan. 13, 2019 at New England 3 (2x) Last: AFC Wild Card,

Jan. 6, 2019 at Baltimore

- Fewest, Game, Opponent
 - 2 AFC Divisional, Jan. 8, 1995 vs. Miami

(3x) Last: AFC Divisional,

Jan. 14, 2007 at New England 4 (5x) Last: AFC Wild Card,

Jan. 6, 2019 at Baltimore

- Fewest, Game, Both Teams
 7 AFC Wild Card, Jan. 6, 2019 at Baltimore
 - 8 (3x) Last: AFC Divisional,

Jan. 17, 2010 vs. New York Jets

9 AFL Championship, Dec. 26, 1965 vs. Buffalo

FIRST DOWNS PASSING

Most, Game

- 21 AFC Divisional, Jan. 2, 1982 at Miami (OT)
- 20 AFC Wild Card, Dec. 31, 1995 vs. Indianapolis
- 19 AFC First Round, Jan. 9, 1983 at Pittsburgh

Most, Game, Opponent

- 21 AFC Divisional, Jan. 13, 2008 at Indianapolis AFC Divisional, Jan. 2, 1982 at Miami (OT)
- 20 AFC Wild Card, Jan. 5, 2014 at Cincinnati
- 19 AFC First Round, Jan. 9, 1983 at Pittsburgh

Most, Game, Both Teams

- 42 AFC Divisional, Jan. 2, 1982 at Miami (OT)
- 38 AFC First Round, Jan. 9, 1983 at Pittsburgh
- 35 AFC Divisional, Jan. 13, 2008 at Indianapolis

Fewest, Game

8

- 7 (5x) Last: AFC Divisional, Jan. 10, 1993 at Miami
 - (3x) Last: AFC Wild Card,
 - Jan. 6, 2019 at Baltimore
- 9 (4x) Last: AFC Wild Card, Jan. 5, 2014 at Cincinnati

Fewest, Game, Opponent

- 5 AFC Divisional,
 - Dec. 29, 1979 vs. Houston Oilers
- 6 AFC Divisional, Jan. 17, 2010 vs. N.Y. Jets
- 7 AFC Wild Card, Jan. 6, 2019 at Baltimore

Fewest, Game, Both Teams

- 15 (2x) Last: AFC Wild Card,
- Jan. 6, 2019 at Baltimore 16 (3x) Last: AFC Divisional,
- Jan. 10, 1993 at Miami
- 17 (2x) Last: AFC Wild Card, Jan. 2, 1993 vs. K.C.

TOTAL NET YARDS GAINED

Most. Game

- 601 AFL Championship, Jan. 5, 1964 vs. Boston
- 564 AFC Divisional, Jan. 2, 1982 at Miami (OT)
- 479 AFC First Round, Jan. 9, 1983 at Pittsburgh **Most, Game, Opponent**
 - 498 AFC Divisional, Jan. 13, 2019 at New England 466 AFC Divisional, Jan. 2, 1982 at Miami (OT)
- 449 Super Bowl XXIX, Jan. 29, 1995 vs. S.F.

Most, Game, Both Teams

- 1,030 AFC Divisional, Jan. 2, 1982 at Miami (OT)
 - 901 AFC First Round, Jan. 9, 1983 at Pittsburgh
- 862 AFL Championship, Jan. 5, 1964 vs. Boston

NET YARDS GAINED RUSHING

Most, Game

- 309 AFL Championship, Jan. 5, 1964 vs. Boston
- 202 AFC Wild Card, Jan. 8, 1995 vs. Miami
- 196 AFC Wild Card, Jan. 5, 2014 at Cincinnati

Most, Game, Opponent

- 219 AFL Championship, Dec. 26, 1964 vs. Buffalo
- 214 AFC Second Round, Jan. 16, 1983 at Miami
- 178 AFC Wild Card, Dec. 31, 1995 vs. Indianapolis

Most, Game, Both Teams

- 384 AFL Championship, Jan. 5, 1964 vs. Boston
- 343 AFL Championship, Dec. 26, 1964 vs. Buffalo
- 323 AFC Wild Card, Dec. 31, 1995 vs. Indianapolis

NET YARDS GAINED PASSING

Most, Game

- 415 AFC Divisional, Jan. 2, 1982 at Miami (OT)
- 351 AFC Championship, Jan. 11, 1981 vs. Oakland
- 333 AFC First Round, Jan. 9, 1983 at Pittsburgh

Most, Game, Opponent

- 402 AFC Divisional, Jan. 13, 2008 at Indianapolis
- 388 AFC Divisional, Jan. 2, 1982 at Miami (OT)
- 349 AFC Championship, Jan. 15, 1995 at Pit.

Most, Game, Both Teams

- 803 AFC Divisional, Jan. 2, 1982 at Miami (OT)
- 714 AFC Divisional, Jan. 13, 2008 at Indianapolis
- 659 AFC Divisional, Jan. 13, 2019 at New England



```
WON 4, LOST 2
                                        * RUSHING
                                                              No. Yds
                                                                       Ava Lona TD
             at Washington
Dallas
09/12 W 20-16
                                 52,753 Ekeler
                                                               73
                                                                  356
                                                                        4.9
                                                                           20
                                                                                4
09/19 L 17-20
                                 70,240 Herbert
                                                              21
                                                                   72
                                                                       3.4
                                                                            11
                                                                                1
             at Kansas City
09/26 W 30-24
                                 72,980 Rountree III
                                                                        2.5
              Las Vegas
                                 70,240 Guyton
                                                              4
10/04 W 28-14
                                                                       8.0
                                                                   32
                                                                            2.1
                                                                                0
10/10 W 47-42
               Cleveland
                                 70,240 Kelley
                                                               6
                                                                   2.4
                                                                       4.0
                                                                                0
10/17 L 6-34
              at Baltimore
                                 70,704 Jackson
                                                                      2.2
                                                              10
                                                                   22
                                                                                Λ
                                     Nabers
10/31
              New England
                                                              1
                                                                   2
                                                                       2.0
                                                                            2
                                                                                0
                                                                       4.1
11/07
              at Philadelphia
                                       TEAM
                                                             139
                                                                  568
                                                                            21
                                       OPPONENTS
                                                             179 975
11/14
              Minnesota
                                                                       5.4 52t
             Pittsburgh
11/21
                                       * RECEIVING
                                                             No. Yds
                                                                       Avg Long TD
             at Denver
11/28
                                       Allen
                                                              39 419
                                                                      10.7 42
                                                                                1
12/05
              at Cincinnati
                                       Williams
                                                              33
                                                                 498 15.1
                                                                            72t
                                                                                6
                                                             27 242
                                                                       9.0 20
12/12
              N.Y. Giants
                                       Ekeler
12/16
              Kansas City
                                       Cook
                                                             21 235
                                                                      11.2 29
                                                                   121 13.4
75 10.7
12/26
              at Houston
                                       Guyton
                                                               9
                                                                  121
                                                                            22
                                                                                Λ
01/02
              Denver
                                       Parham
                                                               7
                                                                            22t. 2
               at Las Vegas
01/09
                                       Jackson
                                                              7
                                                                      4.9 8
                                                                      9.7 17
                   LA-C
                                       Palmer
                                                              6 58
                                                                                0
                             138
TOTAL FIRST DOWNS
                    138
                                       Anderson
                                                               5
                                                                   43
                                                                       8.6
                                                                                0
                                                                            34
                                       Hill
                                                              3 30 10.0 19
                       39
                                55
 Rushing
                                                                                0
 Passing
                       87
                                 68
                                       Nabers
                                                              3 17 5.7 8
 Penalty
                       12
                                 15
                                       Rountree III
                                                               1
                                                                   - 1
                                                                      -1.0
                                                                            -1
                     36/80
                              29/66 TEAM
43.9 OPPONENTS
                                                             161 1771 11.0 72t 14
 3rd Down: Made/Att
 3rd Down Pct.
                     45.0
                                                             127 1300 10.2 71t 9
                                3/8
                                       * INTERCEPTIONS
 4th Down: Made/Att
                     8/12
                                                             No. Yds Avg Long TD
 4th Down Pct.
                                       Samuel Jr.
                                                                      13.0
                       66.7
                                37.5
                                                              2.
                                                                  26
                                                                           26
                              30:54
                                       White
                                                                  22 11.0
POSSESSION AVG.
                     29:06
                                                              2.
                                                                            2.2
                                                                                0
                   2265
TOTAL NET YARDS
                              2186
                                       James
                                                              1 15 15.0 15 0
                    377.5
397
 Avg. Per Game
                                364.3 Gilman
                                                                  0
                                                                      0.0
                                                                            Ω
                                                                                Ω
                                                              1
                                                                  63 10.5
Total Plays
                                377
                                       TEAM
                                                              6
                                                                            26
                                                                                0
 Avg. Per Play
                       5.7
                                5.8 OPPONENTS
                                                              4
                                                                 0.0
                              975
                     568
NET YARDS RUSHING
                                       * PUNTING
                                                       No. Yds Avg Net TB In Lg B
 Avg. Per Game
                       94.7
                                162.5 Long
                                                       19 908 47.8 40.8 1 7 69 0
                                179
                      139
                                                        1 32 32.0 26.0 0 1 32 0
                                       Vizcaino
 Total Rushes
NET YARDS PASSING
                     1697
                               1211
                                       TEAM
                                                        20 940 47.0 40.1 1 8 69 0
                                                       15 709 47.3 43.2 1 5 56 0
 Avg. Per Game
                      282.8
                                201.8 OPPONENTS
                                       * PUNT RETURNS
 Sacked/Yards Lost 11/74
                              13/89
                                                            Ret FC Yds Avg Long TD
                    1771
 Gross Yards
                              1300
                                      Hill
                                                            6 3
                                                                   41 6.8 12 0
 Att./Completions 247/161 185/127
                                       Guyton
                                                             0 1
                                                                   0
                                                                        --- ---
                                                                                Λ
                                       TEAM
 Completion Pct.
                 65.2 68.6
                                                              6 4
                                                                    41
                                                                        6.8 12
                                       OPPONENTS
                                                             13 2 118
                                                                       9.1 17 0
 Had Intercepted
                       4
                                 6
PUNTS/AVERAGE
                    20/47.0
                             15/47.3
                                       * KICKOFF RETURNS
                                                            No. Yds Avg Long TD
NET PUNTING AVG.
                    20/40.1
                              15/43.2
                                       Rountree III
                                                             7 117 16.7 24
3 48 16.0 19
                                                                                Ω
                                                              3
PENALTIES/YARDS
                    43/432
                              38/339
                                       Adderley
                                                                                Ω
FUMBLES/BALL LOST
                    5/2
                              11/3
                                       Hill
                                                              3 50 16.7 18
                                17
                                                              2 32 16.0 22
15 247 16.5 24
TOUCHDOWNS
                      19
                                       Guyton
                                                                               0
 Rushing
                        5
                                 8
                                       TEAM
                                                                                0
                                                             18 438 24.3 47
                                       OPPONENTS
                                                                               0
                       14
                                 9
 Passing
                                      * FIELD GOALS
                                 0
                                                       1-19 20-29 30-39 40-49 50+
 Returns
                       0
                 Q1 Q2 Q3 Q4 OT PTS Vizcaino
24 54 11 59 0 148 TEAM
27 36 52 35 0 150 OPPONENTS
* SCORE BY PERIODS
                                                        0/ 0 3/ 3 2/ 2 1/ 2 0/ 0
0/ 0 3/ 3 2/ 2 1/ 2 0/ 0
TEAM
                                                        0/0 0/0 6/6 2/2 2/4
OPPONENTS
* SCORING
             TD-Ru-Pa-Rt K-PAT
                             FG S PTS Vizcaino: (33G,27G)(46G,44N,32G,29G)(24G)()()()
             7 4 3 0 0 44 OPP: (30G, 43G, 48G, 51N)(34G, 56G)(34G)(52N)(35G,
Ekeler
             6 0 6 0
                                  0 38 31G)(52G,39G)
Williams
             0 0 0 0 10/15 6/ 7 0 28
Vizcaino
             2 0 2 0 2 0 2 0 2 0
Parham
                                  Ω
                                     14
Cook
                                  Ω
                                     12
Allen
             1 0 1 0
                                     6
             1 1 0 0
Herbert
                                  Λ
                                     6
TEAM
             19 5 14 0 10/15 6/ 7 0 148
             17 8 9 0 16/16 10/12 0 150
OPPONENTS
2-Pt Conv: Ekeler, Parham, Williams, TM 3-4,
OPP 1-1
SACKS: Bosa 3.5, Fackrell 2, James 1.5,
Tillery 1.5, Covington 1, Joseph 1, Nwosu 1,
White 1, Tranquill 0.5, TM 13, OPP 11
FUM/LOST: Ekeler 2/1, Allen 1/0, Guyton 1/0,
Herbert 1/1
* PASSING
                       Att Cmp Yds Cmp% Yds/Att TD
                                                   TD% Int Int% Long Sack/Lost Rating
Herbert
                       246
                           161 1771
                                   65.4 7.20 14
                                                   5.7 4
                                                           1.6 72t 11/ 74
                                                                             98.8
```

0.0 0.00 0

9

0 0

247 161 1771 65.2 7.17 14

185 127 1300 68.6 7.03

1

Long

TEAM

OPPONENTS

0.0 ---

1.6 72t 11/ 74

3.2 71t 13/ 89

0/ 0

39.6

98.4

91.3

0.0 0

5.7 4

4.9 6

WEEK 6 / THROUGH MONDAY, OCTOBER 18, 2021 TEAM RANKINGS

	I DAN KANKINGS									
Ame	erican	n Foot	ball	Confe						
	Of	Eense		Det	Eense					
	rotal	Rush	Pass	Total	Rush	Pass				
Balt.	2	3	5	8	1	13T				
Buff.	3	4	4	*1	4	*1				
Cin.	11	9	9	4	5	6				
Cleve.	4	*1	12	2	3	3				
Denver	8	8	6	3	2	5				
Hou.	14	11	15	13	15	10				
Ind.	9	6	7	10	8	11				
Jax	10	7	11	15	10	16				
K.C.	1	5	1	14	14	13T				
L.V.	5	14	2	6	13	4				
L.AC	7	10	3	9	16	2				
Miami	15	16	14	16	12	15				
N.E.	13	12	10	7	9	8				
Jets	16	15	16	11	11	9				
Pitt.	12	13	8	5	6Т	7				
Tenn.	6	2	13	12	6Т	12				

Pitt.	12	13	8	5	6.T.	7			
Tenn.	6	2	13	12	6Т	12			
Na	tional	l Foot	ball	Confe	rence				
	Of	Eense		Defense					
	Total	Rush	Pass	Total	Rush	Pass			
Ariz.	4	2	5	6	11T	4			
Atl.	10	14	7	8	5	8			
Car.	8	9Т	9	1	7	1			
Chi.	16	3	16	4	8	6			
Dallas	*1	1	3	12	3	15			
Det.	14	13	14	13	13	9			
G.B.	12	9Т	10	2	6	2			
Rams	5	12	2	11	4	10			
Minn.	3	4	4	10	11T	7			
N.O.	15	5	15	9	2	12			
Giants	7	15	6	14	15	11			
Phil.	9	7	12	7	14	3			
S.F.	6	6	8	3	9	5			
Sea.	11	8	11	16	16	14			
T.B.	2	16	*1	5	*1	13			
Wash.	13	11	13	15	10	16			

National Football League

	Of:	fense		Defense					
i	Total	Rush	Pass	Total	Rush	Pass			
Ariz.	7	5T	9	10	23T	6			
Atl.	20	24	12	13	12	14			
Balt.	4	4	11	18	3	25T			
Buff.	6	5T	8	*1	7	*1			
Car.	18	17T	15	3	15	2			
Chi.	32	7	32	7	16	8			
Cin.	21	20	18	8	8	13			
Cleve.	9	*1	26	2	6	9			
Dallas	*1	2	5	23	5	30			
Denver	13	14	13	4	4	11			
Det.	27	23	25	25	26	19			
G.B.	23	17T	21	5	13	4			
Hou.	29	26	29	26	31	18			
Ind.	15	11	16	20	14	20			
Jax	17	13	20	29	20	31			
K.C.	2	10	2	28	27	25T			
L.V.	10	30	3	14	25	10			
L.AC	12	22	7	19	32	3			
Rams	8	21	4	21	9Т	21			
Miami	30	32	28	30	22	29			
Minn.	5	8	6	16	23T	12			
N.E.	26	27	19	17	17	16			
N.O.	28	9	31	15	2	23			
Giants	16	25	10	27	29	22			
Jets	31	31	30	22	21	17			
Phil.	19	15	23	11	28	5			
Pitt.	25	29	17	12	9Т	15			
S.F.	14	12	14	6	18	7			
Sea.	22	16	22	32	30	28			
T.B.	3	28	*1	9	*1	27			
Tenn.	11	3	27	24	9Т	24			
Wash.	24	19	24	31	19	32			
T *	<pre>T = Tied for position * = League Leader</pre>								

WEEK 6 / THROUGH MONDAY, OCTOBER 18, 2021

	_				_			
OFFENSE	Denv.	Clev. 3-3	Atl.	Miami 1-5	Car.	NY-G	Cin. 4-2	Balt. 5-1
GAMES (Won-Lost) FIRST DOWNS	3-3 126	133	2-3 108	1-5	3-3 135	1-5 123	105	143
Rushing	36	55	23	22	41	28	31	58
Passing	79	69	69	72	77	82	67	80
Penalty	11	9	16	10	17	13	7	5
YDS GAINED (tot)	2210	2378	1728	1740	2123	2164	2067	2530
Avg per Game	368.3	396.3	345.6	290.0	353.8	360.7	344.5	421.7
RUSHING (net)	705	1011	455	429	657	539	637	931
Avg per Game	117.5	168.5	91.0	71.5	109.5	89.8	106.2	155.2
Rushes	153	194	123	115	170	138	162	190
Yards per Rush	4.6 1505	5.2	3.7 1273	3.7	3.9	3.9 1625	3.9	4.9
PASSING (net) Avg per Game	250.8	1367 227.8	254.6	1311 218.5	1466 244.3	270.8	1430 238.3	1599 266.5
Passes Att.	219	176	207	237	224	234	175	194
Completed	151	117	141	154	137	146	124	131
Pct Completed	68.9	66.5	68.1	65.0	61.2	62.4	70.9	67.5
Yards Gained	1627	1480	1332	1427	1573	1720	1547	1686
Sacked	19	18	8	16	18	12	16	16
Yards Lost	122	113	59	116	107	95	117	87
Had intercepted	5	3	3	4	7	6	7	5
Yards Opp Ret	41	47	49	31	61	98	108	72
Opp TDs on Int PUNTS	0 27	0 17	2 22	0 26	0 29	1 21	1 25	1 22
Avg Yards	44.9	43.1	42.9	42.6	38.1	46.2	45.9	46.8
PUNT RETURNS	11	20	11	9	15	7	14	14
Avg Return	10.6	10.0	6.5	6.6	8.3	11.3	8.1	16.6
Returned for TD	0	0	0	0	0	0	0	0
KICKOFF RETURNS	8	11	15	4	6	13	13	7
Avg Return	17.8	22.1	19.2	21.0	22.7	23.5	21.8	25.9
Returned for TD	0	0	0	0	0	0	0	0
PENALTIES	38	40	33	39	40	36	29	35
Yards Penalized	347	428	278	303	280	282	251	339
FUMBLES BY Fumbles Lost	3 3	8 4	7 3	10 5	6 3	9 3	2 1	9 3
Opp Fumbles	3	9	8	10	10	<i>3</i> 5	4	4
Opp Fum Lost	2	2	2	5	2	3	1	2
POSS. TIME (avg)		33:12	31:27	26:40	33:05	28:11	30:03	32:28
TOUCHDOWNS	13	18	12	11	16	11	18	19
Rushing	3	12	2	3	8	6	3	9
Passing	10	6	10	7	7	5	15	9
Returns	0	0	0	1	1	0	0	1
EXTRA-PT KICKS	12/12	15/15	10/10	10/10	13/15	6/6	17/17	13/13
2-PT CONVERSIONS FIELD GOALS/FGA	0/1 12/12	3/3 9/9	1/2 7/7	1/1 7/9	1/1 10/12	3/3 12/14	1/1 7/10	2/5 13/14
POINTS SCORED	12/12	156	105	99	143	114	148	170
TOTALD DEGREE	120	130	103		113		110	170
DEFENSE	Denv.	Clev.	Atl.	Miami	Car.	NY-G	Cin.	Balt.
POINTS ALLOWED	110	151	148	177	121	177	111	123
OPP FIRST DOWNS	97	111	109	147	101	136	118	128
Rushing	22	32	36	43	36	40	32	33
Passing	66	64	64	91	57	82	75	84
Penalty OPP YARDS GAINED	9 1888	15 1846	9 1763	13 2507	8 1850	14 2408	11 1986	11 2156
Avg per Game	314.7	307.7	352.6	417.8	308.3	401.3	331.0	359.3
OPP RUSHING(net)	513	522	541	752	669	823	543	492
Avg per Game	85.5	87.0	108.2	125.3	111.5	137.2	90.5	82.0
Rushes	137	147	125	172	143	182	141	121
Yards per Rush	3.7	3.6	4.3	4.4	4.7	4.5	3.9	4.1
OPP PASSING(net)	1375	1324	1222	1755	1181	1585	1443	1664
Avg per Game	229.2	220.7	244.4	292.5	196.8	264.2	240.5	277.3
Passes Att.	194	196	171	232	194	207	237	229
Completed	110	117	117	154	119	153	162	146
Pct Completed Sacked	56.7 14	59.7 18	68.4 9	66.4 11	61.3 16	73.9 10	68.4 14	63.8 14
Yards Lost	80	138	66	90	115	68	103	106
INTERCEPTED BY	4	2	1	2	4	5	5	4
Yards Returned	88	0	11	86	59	29	73	0
D-5		0	0	1	0	0	0	0
Returned for TD	0	U	-					
OPP PUNT RETURNS	7	9	7	10	6	10	7	10
OPP PUNT RETURNS Avg return	7 10.4	9 4.7	7 8.7	6.1	6.7	11.0	8.6	8.6
OPP PUNT RETURNS Avg return OPP KICKOFF RET	7 10.4 7	9 4.7 16	7 8.7 11	6.1 8	6.7 13	11.0 12	8.6 9	8.6 16
OPP PUNT RETURNS Avg return OPP KICKOFF RET Avg return	7 10.4 7 34.6	9 4.7 16 20.4	7 8.7 11 31.7	6.1 8 19.3	6.7 13 27.5	11.0 12 18.1	8.6 9 20.6	8.6 16 17.5
OPP PUNT RETURNS Avg return OPP KICKOFF RET Avg return OPP TOUCHDOWNS	7 10.4 7 34.6 13	9 4.7 16 20.4 19	7 8.7 11 31.7 19	6.1 8 19.3 20	6.7 13 27.5 15	11.0 12 18.1 21	8.6 9 20.6 12	8.6 16 17.5 16
OPP PUNT RETURNS Avg return OPP KICKOFF RET Avg return OPP TOUCHDOWNS Rushing	7 10.4 7 34.6 13 5	9 4.7 16 20.4 19 5	7 8.7 11 31.7 19 5	6.1 8 19.3 20 7	6.7 13 27.5 15 5	11.0 12 18.1 21 6	8.6 9 20.6 12 5	8.6 16 17.5 16 6
OPP PUNT RETURNS Avg return OPP KICKOFF RET Avg return OPP TOUCHDOWNS	7 10.4 7 34.6 13	9 4.7 16 20.4 19	7 8.7 11 31.7 19	6.1 8 19.3 20	6.7 13 27.5 15	11.0 12 18.1 21	8.6 9 20.6 12	8.6 16 17.5 16

WEEK 6 / THROUGH MONDAY, OCTOBER 18, 2021

	K.C.	Tenn.	NY-J	N.E.	Wash.	G.B.	Det.	LA-R
OFFENSE GAMES (Won-Lost)	3-3	4-2	1-4	2-4	2-4	5-1	0-6	5-1
FIRST DOWNS	165	143	78	115	120	126	132	131
Rushing	45	54	24	32	42	35	36	37
Passing	105	75	46	70	62	77	81	88
Penalty	15	14	8	13	16	14	15	6
YDS GAINED (tot)	2601	2308	1335	1934	2017	2061	1926	2406
Avg per Game	433.5	384.7	267.0	322.3	336.2	343.5	321.0	401.0
RUSHING (net)	750	985	370	520	638	657	551	621
Avg per Game	125.0	164.2	74.0	86.7	106.3	109.5	91.8	103.5
Rushes	154	194	104	136	154	157	137	162
Yards per Rush	4.9	5.1	3.6	3.8	4.1	4.2	4.0	3.8
PASSING (net)	1851	1323	965	1414	1379	1404	1375	1785
Avg per Game	308.5	220.5	193.0	235.7	229.8	234.0	229.2	297.5
Passes Att.	242	203	171	213	204	193	239	202
Completed	167	129	98	152	129	129	159	139
Pct Completed	69.0	63.5	57.3	71.4	63.2	66.8	66.5	68.8
Yards Gained	1887	1473	1117	1517	1403	1504	1505	1838
Sacked	10	20	18	13	6	14	15	6
Yards Lost	36	150	152	103	24	100	130	53
Had intercepted	8	4	9	6	6	3	4	5
Yards Opp Ret	41	53	158	142	42	128	63	23
Opp TDs on Int	1	0	0	2	0	0	1	0
PUNTS	10	17	24	23	21	18	24	17
Avg Yards	41.8	44.2	48.1	43.8	49.7	47.4	51.5	41.6
PUNT RETURNS	6	10	4	10	4	8	10	8
Avg Return	13.8	12.0	13.3	10.3	9.5	6.3	8.9	7.5
Returned for TD	0	0	0	0	0	0	0	0
KICKOFF RETURNS	16	16	11	9	17	10	14	10
Avg Return	23.8	17.3	26.3	21.7	25.8	19.6	20.9	18.7
Returned for TD	0	0	0	0	1	0	0	0
PENALTIES	35	38	35	36	39	25	37	24
Yards Penalized	286	359	320	319	341	256	291	226
FUMBLES BY	9	5	5	8	6	3	6	6
Fumbles Lost	6	4	0	5	3	2	4	2
Opp Fumbles	7	7	7	3	6	6	6	6
Opp Fum Lost	2	1	4	2	3	3	3	2
POSS. TIME (avg)	31:05	32:26	26:46	28:45	28:05	30:57	29:19	28:57
COUCHDOWNS	24	19	7	12	15	16	12	21
Rushing	5	12	3	5	5	4	5	5
Passing	18	6	4	7	9	12	7	16
Returns	1	1	0	0	1	0	0	0
EXTRA-PT KICKS	23/23	15/17	3/4	9/11	10/12	15/16	8/8	20/21
2-PT CONVERSIONS	0/1	2/2	2/3	1/1	0/3	0/0	4/4	0/0
FIELD GOALS/FGA	6/6	11/14	6/7	14/15	12/14	11/14	7/8	11/12
POINTS SCORED	185	166	67	125	136	144	109	179
DEFENSE	K.C.	Tenn.	NY-J	N.E.	Wash.	G.B.	Det.	LA-R
POINTS ALLOWED	176	161	121	127	186	136	172	127
OPP FIRST DOWNS	141	126	116	121	148	123	119	143
Rushing	52	35	34	41	2.0	4 -	4.0	
Passing	80	76			39	45	42	45
Penalty		76	69	71	98	45 69	66	45 89
	9	15	69 13					
-	9 2463		13 1864	71	98	69	66	89
-		15 2304	13	71 9	98 11	69 9	66 11	89 9
OPP YARDS GAINED Avg per Game	2463	15 2304	13 1864	71 9 2155	98 11 2538	69 9 1890	66 11 2307	89 9 2202
OPP YARDS GAINED Avg per Game	2463 410.5	15 2304 384.0	13 1864 372.8	71 9 2155 359.2	98 11 2538 423.0	69 9 1890 315.0	66 11 2307 384.5	89 9 2202 367.0
OPP YARDS GAINED Avg per Game OPP RUSHING(net)	2463 410.5 799	15 2304 384.0 646	13 1864 372.8 617	71 9 2155 359.2 677	98 11 2538 423.0 681	69 9 1890 315.0 651	66 11 2307 384.5 793	89 9 2202 367.0 646
OPP YARDS GAINED Avg per Game OPP RUSHING(net) Avg per Game Rushes Yards per Rush	2463 410.5 799 133.2	15 2304 384.0 646 107.7	13 1864 372.8 617 123.4	71 9 2155 359.2 677 112.8	98 11 2538 423.0 681 113.5 169 4.0	69 9 1890 315.0 651 108.5 145 4.5	66 11 2307 384.5 793 132.2	89 9 2202 367.0 646 107.7
DPP YARDS GAINED Avg per Game DPP RUSHING(net) Avg per Game Rushes Yards per Rush	2463 410.5 799 133.2 155	15 2304 384.0 646 107.7 148 4.4	13 1864 372.8 617 123.4 154 4.0 1247	71 9 2155 359.2 677 112.8 177 3.8	98 11 2538 423.0 681 113.5 169	69 9 1890 315.0 651 108.5 145 4.5	66 11 2307 384.5 793 132.2 184 4.3	89 9 2202 367.0 646 107.7 148
OPP YARDS GAINED Avg per Game OPP RUSHING(net) Avg per Game Rushes Yards per Rush	2463 410.5 799 133.2 155 5.2	15 2304 384.0 646 107.7 148 4.4	13 1864 372.8 617 123.4 154 4.0	71 9 2155 359.2 677 112.8 177 3.8	98 11 2538 423.0 681 113.5 169 4.0	69 9 1890 315.0 651 108.5 145 4.5	66 11 2307 384.5 793 132.2 184 4.3	89 9 2202 367.0 646 107.7 148 4.4
OPP YARDS GAINED Avg per Game OPP RUSHING(net) Avg per Game Rushes Yards per Rush OPP PASSING(net)	2463 410.5 799 133.2 155 5.2 1664	15 2304 384.0 646 107.7 148 4.4	13 1864 372.8 617 123.4 154 4.0 1247	71 9 2155 359.2 677 112.8 177 3.8	98 11 2538 423.0 681 113.5 169 4.0 1857	69 9 1890 315.0 651 108.5 145 4.5	66 11 2307 384.5 793 132.2 184 4.3 1514 252.3 165	89 9 2202 367.0 646 107.7 148 4.4 1556
Avg per Game PP RUSHING(net) Avg per Game PP RUSHING(net) Avg per Game Rushes Yards per Rush PP PASSING(net) Avg per Game	2463 410.5 799 133.2 155 5.2 1664 277.3	15 2304 384.0 646 107.7 148 4.4 1658 276.3	13 1864 372.8 617 123.4 154 4.0 1247 249.4	71 9 2155 359.2 677 112.8 177 3.8 1478 246.3	98 11 2538 423.0 681 113.5 169 4.0 1857 309.5	69 9 1890 315.0 651 108.5 145 4.5 1239 206.5	66 11 2307 384.5 793 132.2 184 4.3 1514 252.3	89 9 2202 367.0 646 107.7 148 4.4 1556 259.3
OPP YARDS GAINED Avg per Game OPP RUSHING(net) Avg per Game Rushes Yards per Rush OPP PASSING(net) Avg per Game Passes Att.	2463 410.5 799 133.2 155 5.2 1664 277.3 205	15 2304 384.0 646 107.7 148 4.4 1658 276.3 214	13 1864 372.8 617 123.4 154 4.0 1247 249.4 185	71 9 2155 359.2 677 112.8 177 3.8 1478 246.3 204	98 11 2538 423.0 681 113.5 169 4.0 1857 309.5 242	69 9 1890 315.0 651 108.5 145 4.5 1239 206.5 202	66 11 2307 384.5 793 132.2 184 4.3 1514 252.3 165	89 9 2202 367.0 646 107.7 148 4.4 1556 259.3 247
DPP YARDS GAINED Avg per Game DPP RUSHING(net) Avg per Game Rushes Yards per Rush DPP PASSING(net) Avg per Game Passes Att. Completed	2463 410.5 799 133.2 155 5.2 1664 277.3 205 136	15 2304 384.0 646 107.7 148 4.4 1658 276.3 214	13 1864 372.8 617 123.4 154 4.0 1247 249.4 185 128	71 9 2155 359.2 677 112.8 177 3.8 1478 246.3 204 127	98 11 2538 423.0 681 113.5 169 4.0 1857 309.5 242 158	69 9 1890 315.0 651 108.5 145 4.5 1239 206.5 202 134	66 11 2307 384.5 793 132.2 184 4.3 1514 252.3 165 112	89 9 2202 367.0 646 107.7 148 4.4 1556 259.3 247 166
DPP YARDS GAINED Avg per Game DPP RUSHING(net) Avg per Game Rushes Yards per Rush DPP PASSING(net) Avg per Game Passes Att. Completed Pct Completed	2463 410.5 799 133.2 155 5.2 1664 277.3 205 136 66.3	15 2304 384.0 646 107.7 148 4.4 1658 276.3 214 141 65.9	13 1864 372.8 617 123.4 154 4.0 1247 249.4 185 128 69.2	71 9 2155 359.2 677 112.8 177 3.8 1478 246.3 204 127 62.3	98 11 2538 423.0 681 113.5 169 4.0 1857 309.5 242 158 65.3	69 9 1890 315.0 651 108.5 145 4.5 1239 206.5 202 134 66.3	66 11 2307 384.5 793 132.2 184 4.3 1514 252.3 165 112 67.9	89 9 2202 367.0 646 107.7 148 4.4 1556 259.3 247 166 67.2
DPP YARDS GAINED Avg per Game DPP RUSHING(net) Avg per Game Rushes Yards per Rush DPP PASSING(net) Avg per Game Passes Att. Completed Pct Completed Sacked Yards Lost	2463 410.5 799 133.2 155 5.2 1664 277.3 205 136 66.3 7	15 2304 384.0 646 107.7 148 4.4 1658 276.3 214 141 65.9 13	13 1864 372.8 617 123.4 154 4.0 1247 249.4 185 128 69.2 13	71 9 2155 359.2 677 112.8 177 3.8 1478 246.3 204 127 62.3 13	98 11 2538 423.0 681 113.5 169 4.0 1857 309.5 242 158 65.3 12	69 9 1890 315.0 651 108.5 145 4.5 1239 206.5 202 134 66.3 14	66 11 2307 384.5 793 132.2 184 4.3 1514 252.3 165 112 67.9	89 9 2202 367.0 646 107.7 148 4.4 1556 259.3 247 166 67.2 18
OPP YARDS GAINED Avg per Game OPP RUSHING(net) Avg per Game Rushes Yards per Rush OPP PASSING(net) Avg per Game Passes Att. Completed Pct Completed Sacked Yards Lost	2463 410.5 799 133.2 155 5.2 1664 277.3 205 136 66.3 7 61	15 2304 384.0 646 107.7 148 4.4 1658 276.3 214 141 65.9 13 91	13 1864 372.8 617 123.4 154 4.0 1247 249.4 185 128 69.2 13 93	71 9 2155 359.2 677 112.8 177 3.8 1478 246.3 204 127 62.3 13 88	98 11 2538 423.0 681 113.5 169 4.0 1857 309.5 242 158 65.3 12 47	69 9 1890 315.0 651 108.5 145 4.5 1239 206.5 202 134 66.3 14	66 11 2307 384.5 793 132.2 184 4.3 1514 252.3 165 112 67.9 13 109	89 9 2202 367.0 646 107.7 148 4.4 1556 259.3 247 166 67.2 18
OPP YARDS GAINED Avg per Game OPP RUSHING(net) Avg per Game Rushes Yards per Rush OPP PASSING(net) Avg per Game Passes Att. Completed Pct Completed Sacked Yards Lost INTERCEPTED BY	2463 410.5 799 133.2 155 5.2 1664 277.3 205 136 66.3 7 61 4	15 2304 384.0 646 107.7 148 4.4 1658 276.3 214 141 65.9 13 91 4	13 1864 372.8 617 123.4 154 4.0 1247 249.4 185 128 69.2 13 93 0	71 9 2155 359.2 677 112.8 177 3.8 1478 246.3 204 127 62.3 13 88 6	98 11 2538 423.0 681 113.5 169 4.0 1857 309.5 242 158 65.3 12 47 4	69 9 1890 315.0 651 108.5 145 4.5 1239 206.5 202 134 66.3 14	66 11 2307 384.5 793 132.2 184 4.3 1514 252.3 165 112 67.9 13 109 4	89 9 2202 367.0 646 107.7 148 4.4 1556 259.3 247 166 67.2 18 157 8
OPP YARDS GAINED Avg per Game OPP RUSHING(net) Avg per Game Rushes Yards per Rush OPP PASSING(net) Avg per Game Passes Att. Completed Pct Completed Sacked Yards Lost INTERCEPTED BY Yards Returned Returned for TD	2463 410.5 799 133.2 155 5.2 1664 277.3 205 136 66.3 7 61 4 50	15 2304 384.0 646 107.7 148 4.4 1658 276.3 214 141 65.9 13 91 4	13 1864 372.8 617 123.4 154 4.0 1247 249.4 185 128 69.2 13 93 0	71 9 2155 359.2 677 112.8 177 3.8 1478 246.3 204 127 62.3 13 88 6 53	98 11 2538 423.0 681 113.5 169 4.0 1857 309.5 242 158 65.3 12 47 4 28	69 9 1890 315.0 651 108.5 145 4.5 1239 206.5 202 134 66.3 14	66 11 2307 384.5 793 132.2 184 4.3 1514 252.3 165 112 67.9 13 109 4 18	89 9 2202 367.0 646 107.7 148 4.4 1556 259.3 247 166 67.2 18 157 8
OPP YARDS GAINED Avg per Game OPP RUSHING(net) Avg per Game Rushes Yards per Rush OPP PASSING(net) Avg per Game Passes Att. Completed Pct Completed Sacked Yards Lost INTERCEPTED BY Yards Returned Returned for TD	2463 410.5 799 133.2 155 5.2 1664 277.3 205 136 66.3 7 61 4 50 1	15 2304 384.0 646 107.7 148 4.4 1658 276.3 214 141 65.9 13 91 4	13 1864 372.8 617 123.4 154 4.0 1247 249.4 185 128 69.2 13 93 0 0	71 9 2155 359.2 677 112.8 177 3.8 1478 246.3 204 127 62.3 13 88 6 53 0	98 11 2538 423.0 681 113.5 169 4.0 1857 309.5 242 158 65.3 12 47 4 28 0	69 9 1890 315.0 651 108.5 145 4.5 1239 206.5 202 134 66.3 14 102 6 45 0	66 11 2307 384.5 793 132.2 184 4.3 1514 252.3 165 112 67.9 13 109 4 18	89 9 2202 367.0 646 107.7 148 4.4 1556 259.3 247 166 67.2 18 157 8 37 0
OPP YARDS GAINED Avg per Game OPP RUSHING(net) Avg per Game Rushes Yards per Rush OPP PASSING(net) Avg per Game Passes Att. Completed Pct Completed Sacked Yards Lost INTERCEPTED BY Yards Returned Returned for TD OPP PUNT RETURNS Avg return	2463 410.5 799 133.2 155 5.2 1664 277.3 205 136 66.3 7 61 4 50 1	15 2304 384.0 646 107.7 148 4.4 1658 276.3 214 141 65.9 13 91 4 41 0 6	13 1864 372.8 617 123.4 154 4.0 1247 249.4 185 128 69.2 13 93 0 0	71 9 2155 359.2 677 112.8 177 3.8 1478 246.3 204 127 62.3 13 88 6 53 0 8	98 11 2538 423.0 681 113.5 169 4.0 1857 309.5 242 158 65.3 12 47 4 28 0 13	69 9 1890 315.0 651 108.5 145 4.5 1239 206.5 202 134 66.3 14 102 6 45 0 8	66 11 2307 384.5 793 132.2 184 4.3 1514 252.3 165 112 67.9 13 109 4 18 0	89 9 2202 367.0 646 107.7 148 4.4 1556 259.3 247 166 67.2 18 157 8 37 0 3
OPP YARDS GAINED Avg per Game OPP RUSHING(net) Avg per Game Rushes Yards per Rush OPP PASSING(net) Avg per Game Passes Att. Completed Pct Completed Sacked Yards Lost INTERCEPTED BY Yards Returned Returned for TD OPP PUNT RETURNS Avg return	2463 410.5 799 133.2 155 5.2 1664 277.3 205 136 66.3 7 61 4 50 1 4 6.8	15 2304 384.0 646 107.7 148 4.4 1658 276.3 214 141 65.9 13 91 4 41 0 6	13 1864 372.8 617 123.4 154 4.0 1247 249.4 185 128 69.2 13 93 0 0 0	71 9 2155 359.2 677 112.8 177 3.8 1478 246.3 204 127 62.3 13 88 6 53 0 8	98 11 2538 423.0 681 113.5 169 4.0 1857 309.5 242 158 65.3 12 47 4 28 0 13 9.8	69 9 1890 315.0 651 108.5 145 206.5 202 134 66.3 14 102 6 45 0 8	66 11 2307 384.5 793 132.2 184 4.3 1514 252.3 165 112 67.9 13 109 4 18 0	89 9 2202 367.0 646 107.7 148 4.4 1556 259.3 247 166 67.2 18 157 8 37 0 3 6.7
OPP YARDS GAINED Avg per Game OPP RUSHING(net) Avg per Game Rushes Yards per Rush OPP PASSING(net) Avg per Game Passes Att. Completed Pct Completed Sacked Yards Lost INTERCEPTED BY Yards Returned Returned for TD OPP PUNT RETURNS Avg return OPP KICKOFF RET Avg return	2463 410.5 799 133.2 155 5.2 1664 277.3 205 136 66.3 7 61 4 50 1 4 6.8	15 2304 384.0 646 107.7 148 4.4 1658 276.3 214 141 65.9 13 91 4 41 0 6 10.3 17	13 1864 372.8 617 123.4 154 4.0 1247 249.4 185 128 69.2 13 93 0 0 0	71 9 2155 359.2 677 112.8 177 3.8 1478 246.3 204 127 62.3 13 88 6 53 0 8 8.8	98 11 2538 423.0 681 113.5 169 4.0 1857 309.5 242 158 65.3 12 47 4 28 0 13 9.8	69 9 1890 315.0 651 108.5 145 4.5 1239 206.5 202 134 66.3 14 102 6 45 0 8 9.1 16	66 11 2307 384.5 793 132.2 184 4.3 1514 252.3 165 112 67.9 13 109 4 18 0 10 9.6	89 9 2202 367.0 646 107.7 148 4.4 1556 259.3 247 166 67.2 18 157 8 37 0 3 6.7
OPP YARDS GAINED Avg per Game OPP RUSHING(net) Avg per Game Rushes Yards per Rush OPP PASSING(net) Avg per Game Passes Att. Completed Pct Completed Sacked Yards Lost INTERCEPTED BY Yards Returned Returned for TD OPP PUNT RETURNS Avg return OPP KICKOFF RET Avg return	2463 410.5 799 133.2 155 5.2 1664 277.3 205 136 66.3 7 61 4 50 1 4 6.8 11 15.4	15 2304 384.0 646 107.7 148 4.4 1658 276.3 214 141 65.9 13 91 4 41 0 6 10.3 17 19.3	13 1864 372.8 617 123.4 154 4.0 1247 249.4 185 128 69.2 13 93 0 0 11 10.8 5 21.0	71 9 2155 359.2 677 112.8 177 3.8 1478 246.3 204 127 62.3 13 88 6 53 0 8 8.8 8.8	98 11 2538 423.0 681 113.5 169 4.0 1857 309.5 242 158 65.3 12 47 4 28 0 13 9.8 8 22.9	69 9 1890 315.0 651 108.5 145 4.5 1239 206.5 202 134 66.3 14 102 6 45 0 8 9.1 16 30.4	66 11 2307 384.5 793 132.2 184 4.3 1514 252.3 165 112 67.9 13 109 4 18 0 0 9.6 12 19.4	89 9 2202 367.0 646 107.7 148 4.4 1556 67.2 18 157 8 37 0 3 6.7 16 24.7
OPP YARDS GAINED Avg per Game OPP RUSHING(net) Avg per Game Rushes Yards per Rush OPP PASSING(net) Avg per Game Passes Att. Completed Pct Completed Sacked Yards Lost INTERCEPTED BY Yards Returned Returned for TD OPP PUNT RETURNS Avg return OPP KICKOFF RET Avg return OPP TOUCHDOWNS	2463 410.5 799 133.2 155 5.2 1664 277.3 205 136 66.3 7 61 4 50 1 4 6.8 11 15.4 22	15 2304 384.0 646 107.7 148 4.4 1658 276.3 214 141 65.9 13 91 4 41 0 6 10.3 17 19.3	13 1864 372.8 617 123.4 154 4.0 1247 249.4 185 128 69.2 13 93 0 0 11 10.8 5 21.0	71 9 2155 359.2 677 112.8 177 3.8 1478 246.3 204 127 62.3 13 88 6 53 0 8 8.8 8.8 13 21.4	98 11 2538 423.0 681 113.5 169 4.0 1857 309.5 242 158 65.3 12 47 4 28 0 13 9.8 8 22.9	69 9 1890 315.0 651 108.5 145 4.5 1239 206.5 202 134 66.3 14 102 6 45 0 8 9.1 16 30.4 18	66 11 2307 384.5 793 132.2 184 4.3 1514 252.3 165 112 67.9 13 109 4 18 0 0 10 9.6 12 19.4	89 9 2202 367.0 646 107.7 148 4.4 1556 259.3 247 166 67.2 18 157 8 37 0 3 6.7 16 24.7

WEEK 6 / THROUGH MONDAY, OCTOBER 18, 2021

OFFENSE	Phil.	L.V.	Chi.	T.B.	Hou.	Ariz.	Ind.	S.F.	
GAMES (Won-Lost)	2-4	4-2	3-3	5-1	1-5	6-0	2-4	2-3	
FIRST DOWNS	115	121	106	154	92	137	128	112	
Rushing	42	29	48	30	24	51	49	36	
Passing	63	78	45	115	59	76	68	61	
Penalty YDS GAINED (tot)	10 2076	14 2311	13 1477	9 2556	9 1766	10 2418	11 2205	15 1841	
Avg per Game	346.0	385.2	246.2	426.0	294.3	403.0	367.5	368.2	
RUSHING (net)	682	479	774	512	523	784	745	610	
Avg per Game	113.7	79.8	129.0	85.3	87.2	130.7	124.2	122.0	
Rushes	132	144	175	134	157	188	159	144	
Yards per Rush	5.2	3.3	4.4	3.8	3.3	4.2	4.7	4.2	
PASSING (net)	1394	1832	703	2044	1243	1634	1460	1231	
Avg per Game	232.3	305.3	117.2	340.7	207.2	272.3	243.3	246.2	
Passes Att.	209	232	149	270	183	195	198	166	
Completed Pct Completed	130 62.2	149 64.2	90 60.4	186 68.9	119 65.0	144 73.8	126 63.6	103 62.0	
Yards Gained	1480	1946	902	2105	1328	1741	1570	1279	
Sacked	12	17	22	9	14	12	14	9	
Yards Lost	86	114	199	61	85	107	110	48	
Had intercepted	4	4	4	3	7	4	2	3	
Yards Opp Ret	59	100	18	72	60	100	2	52	
Opp TDs on Int	1	1	0	0	0	1	0	0	
PUNTS	25	27	24	20	29	20	21	19	
Avg Yards	45.9	53.0	48.2	43.5	45.0	50.6	46.5	46.0	
PUNT RETURNS	11	12	8	9	8	10	8	11	
Avg Return Returned for TD	4.7 0	7.3 0	7.8 0	6.4 0	4.1 0	9.0	5.5 0	8.4	
KICKOFF RETURNS	8	10	17	10	19	5	11	12	
Avg Return	20.5	19.8	24.9	22.2	21.7	17.8	23.9	19.6	
Returned for TD	0	0	0	0	0	0	0	0	
PENALTIES	54	46	38	47	43	38	24	31	
Yards Penalized	382	400	334	471	374	327	248	363	
FUMBLES BY	7	8	6	6	9	12	4	7	
Fumbles Lost	1	0	1	3	4	1	3	4	
Opp Fumbles	6	9	4	5	10	11	9	9	
Opp Fum Lost	1	3	3	2	2	7	7	1	
POSS. TIME (avg) TOUCHDOWNS	25:53 16	29:39 16	29:15 11	32:08 25	28:18 11	32:40 23	30:42 15	30:59 15	
Rushing	7	6	7	6	3	8	5	6	
Passing	8	10	3	17	8	14	9	8	
Returns	1	0	1	2	0	1	1	1	
EXTRA-PT KICKS	12/12	13/14	11/11	24/25	8/11	23/23	11/12	13/14	
2-PT CONVERSIONS	4/4	0/1	0/0	0/0	0/0	0/0	1/3	1/1	
FIELD GOALS/FGA	7/9	12/14	7/7	7/10	6/8	11/14	12/15	4/6	
POINTS SCORED	137	147	98	195	92	194	139	117	
DEFENSE	Phil.	L.V.	Chi.	T.B.	Hou.	Ariz.	Ind.	S.F.	
POINTS ALLOWED	152	144	124	144	172	109	131	119	
OPP FIRST DOWNS	144	128	119	124	132	118	125	104	
Rushing	52	40	37	22	51	44	38	36	
Passing	73	76	68	86	70	65	82	56	
Penalty	19	12	14	16	11	9	5	12	
OPP YARDS GAINED	2083	2120	1985	2014	2347	2057	2199	1649	
Avg per Game	347.2	353.3	330.8	335.7			366.5	329.8	
OPP RUSHING(net)	812	784	673	329	848	768	666	566	
Avg per Game	135.3 198	130.7 169	112.2 163	54.8 98	141.3 179	128.0 148	111.0 163	113.2	
Rushes Yards per Rush	4.1	4.6	4.1	3.4	4.7		4.1	133 4.3	
OPP PASSING(net)	1271	1336	1312	1685	1499	1289	1533	1083	
Avg per Game	211.8	222.7	218.7	280.8	249.8	214.8	255.5	216.6	
Passes Att.	200	228	183	251	187	203	196	168	
Completed	143	151	121	176	125	127	141	111	
Pct Completed	71.5	66.2	66.1	70.1	66.8	62.6	71.9	66.1	
Sacked	11	16	21	12	10	17	12	11	
Yards Lost	72	84	162	71	60	104	80	94	
INTERCEPTED BY	5 38	4 59	4 62	7	6 96	6 76	5 52	1 39	
Yards Returned Returned for TD	38 0	59 0	62	80 2	96	1	52 0	39 1	
OPP PUNT RETURNS	11	13	14	8	14	10	11	6	
Avg return	8.8	13.3	12.3	6.4	6.1	7.0	6.8	7.0	
OPP KICKOFF RET	10	14	10	6	8	5	15	8	
Avg return	21.9	19.8	20.6	18.5	23.0	21.6	21.7	18.4	
OPP TOUCHDOWNS	19	17	14	17	20	14	16	14	
Rushing	6	7	4	3	11	3	1	6	
Passing	12	9	10	14	9	9	15	8	
Returns	1	1	0	0	0	2	0	0	

WEEK 6 / THROUGH MONDAY, OCTOBER 18, 2021

0000000		a	D66	-		5 2	D-1	36 ¹
OFFENSE GAMES (Won-Lost)	N.O. 3-2	Sea. 2-4	Buff. 4-2	Jax 1-5	LA-C 4-2	Pitt. 3-3	Dal. 5-1	Minn. 3-3
FIRST DOWNS	86	110	146	118	138	112	164	134
Rushing	37	37	48	42	39	25	51	42
Passing	46	64	87	65	87	75	96	84
Penalty	3	9	11	11	12	12	17	8
YDS GAINED (tot)	1476	2064	2469	2136	2265	1943	2765	2485
Avg per Game	295.2	344.0	411.5	356.0	377.5	323.8	460.8	414.2
RUSHING (net)	629	664	784	731	568	487	986	767
Avg per Game	125.8 156	110.7 143	130.7 179	121.8 141	94.7 139	81.2 131	164.3 194	127.8 170
Rushes Yards per Rush	4.0	4.6	4.4	5.2	4.1	3.7	5.1	4.5
PASSING (net)	847	1400	1685	1405	1697	1456	1779	1718
Avg per Game	169.4	233.3	280.8	234.2	282.8	242.7	296.5	286.3
Passes Att.	120	174	232	216	247	235	217	240
Completed	73	123	151	129	161	153	159	167
Pct Completed	60.8	70.7	65.1	59.7	65.2	65.1	73.3	69.6
Yards Gained	904	1536	1732	1465	1771	1515	1835	1780
Sacked	9	18	8	10	11	12	9	9
Yards Lost	57 4	136 2	47 3	60 8	74 4	59 4	56 4	62 2
Had intercepted Yards Opp Ret	53	3	3 49	83	0	31	81	0
Opp TDs on Int	0	0	0	1	0	0	0	0
PUNTS	21	33	17	26	20	25	14	29
Avg Yards	49.8	47.1	42.1	47.2	47.0	44.9	49.6	46.8
PUNT RETURNS	6	8	13	4	6	10	7	12
Avg Return	12.7	7.4	7.5	3.3	6.8	8.3	6.0	4.3
Returned for TD	0	0	0	0	0	0	0	0
KICKOFF RETURNS	10	12	10	11	15	13	7	11
Avg Return Returned for TD	25.6 0	22.3	24.4	27.7 1	16.5 0	24.7 0	22.7 0	22.3
PENALTIES	30	35	40	35	43	38	47	44
Yards Penalized	246	280	357	289	432	279	391	386
FUMBLES BY	1	7	10	8	5	6	9	9
Fumbles Lost	1	2	2	4	2	3	3	3
Opp Fumbles	4	6	10	3	11	10	4	4
Opp Fum Lost	1	4	6	0	3	3	3	3
POSS. TIME (avg)		25:07	32:40	26:18	29:06	30:00	32:11	31:00
TOUCHDOWNS	18	18	23	16	19	12	2.5	16
Rushing Passing	5 12	6 12	7 15	7 7	5 14	4 7	6 16	2 13
Returns	1	0	1	2	0	1	3	1
EXTRA-PT KICKS	16/18	17/18	21/21	11/14	10/15	12/12	19/21	12/13
2-PT CONVERSIONS	0/0	0/0	1/2	0/2	3/4	0/0	0/3	0/2
FIELD GOALS/FGA	1/4	5/7	14/15	3/7	6/7	11/12	12/15	13/17
POINTS SCORED	127	140	203	116	148	117	205	147
DEEENGE	N 0	a	Buff.	Jax		Pitt.	Dal.	Minn.
DEFENSE POINTS ALLOWED	N.O. 91	Sea. 149	98	172	LA-C 150	132	146	137
OPP FIRST DOWNS	105	153	93	134	138	114	121	124
Rushing	26	47	25	43	55	36	27	43
Passing	65	95	55	82	68	73	83	70
Penalty	14	11	13	9	15	5	11	11
OPP YARDS GAINED	1770	2599	1621	2473	2186	2114	2287	2150
Avg per Game	354.0	433.2	270.2	412.2	364.3	352.3		358.3
OPP RUSHING(net) Avg per Game	395 79.0	845 140.8	538 89.7	686 114.3	975 162.5	646 107.7	517 86.2	768 128.0
Rushes	118	192	129	179	179	152	121	160
Yards per Rush	3.3	4.4	4.2	3.8	5.4	4.3	4.3	4.8
OPP PASSING(net)	1375	1754	1083	1787	1211	1468	1770	1382
Avg per Game	275.0	292.3	180.5	297.8	201.8	244.7	295.0	230.3
Passes Att.	205	234	204	203	185	212	229	204
Completed	124	159	119	148	127	139	150	125
Pct Completed	60.5	67.9	58.3	72.9	68.6	65.6	65.5	61.3
Sacked	8	11	14	8	13	15	11	21
Yards Lost INTERCEPTED BY	51 9	83 2	74 10	47 2	89 6	101 2	97 11	142 4
Yards Returned	194	5	141	34	63	15	253	95
Returned for TD	1	0	1	0	0	0	3	1
OPP PUNT RETURNS	10	15	5	9	13	11	8	17
Avg return	10.7	7.3	2.4	9.1	9.1	7.5	6.9	6.8
OPP KICKOFF RET	5	21	17	6	18	15	7	6
Avg return	18.4	18.0	20.9	21.3	24.3	26.8	27.6	19.5
OPP TOUCHDOWNS	9	16	11	20	17	13	18	14
Rushing	4	6 10	5	9	8	2 11	5 1 2	6 7
Passing Returns	5 0	10 0	5 1	9 2	9 0	11 0	12 1	7 1
VECATIO	U	U	т	۷	U	U	1	1

OFFENSE	NFL/Avg
GAMES (Won-Lost)	
FIRST DOWNS	123.8
Rushing	38.4
Passing	74.0
Penalty	11.3
YDS GAINED (tot)	2118.2 360.5
Avg per Game RUSHING (net)	661.9
Avg per Game	112.7
Rushes	154.0
Yards per Rush	4.3
PASSING (net)	1456.3
Avg per Game	247.9
Passes Att.	206.8
Completed	136.4
Pct Completed	66.0
Yards Gained	1547.7
Sacked	13.1
Yards Lost	91.4
Had intercepted	4.6
Yards Opp Ret	60.0
Opp TDs on Int	0.4
PUNTS	22.3
Avg Yards PUNT RETURNS	46.1 9.5
Avg Return	8.5
Returned for TD	0.0
KICKOFF RETURNS	11.3
Avg Return	22.1
Returned for TD	0.1
PENALTIES	37.3
Yards Penalized	327.0
FUMBLES BY	6.8
Fumbles Lost	2.8
Opp Fumbles	6.8
Opp Fum Lost	2.8
POSS. TIME (avg)	30:00
TOUCHDOWNS	16.3
Rushing	5.6
Passing Returns	10.0 0.7
EXTRA POINTS(tot)	93%
Kicks Made/2Pt	58%
FIELD GOALS/FGA	9/11
POINTS SCORED	140.4
DEFENSE	NFL/Avg
POINTS ALLOWED	140.4
OPP FIRST DOWNS	123.8
Rushing	38.4
Passing	74.0 11.3
Penalty OPP YARDS GAINED	2118.2
Avg per Game	360.5
OPP RUSHING(net)	661.9
Avg per Game	112.7
Rushes	154.0
Yards per Rush	4.3
OPP PASSING(net)	1456.3
Avg per Game	247.9
Passes Att.	206.8
Completed	136.4
Pct Completed	66.0
Sacked Yards Lost	13.1 91.4
INTERCEPTED BY	4.6
Yards Returned	60.0
Returned for TD	0.4
OPP PUNT RETURNS	9.5
Avg return	8.5
OPP KICKOFF RET	11.3
Avg return	22.1
OPP TOUCHDOWNS	16.3
Rushing	5.6
Passing	10.0
Returns	0.7

AFC / TEAM/OFFENSE RANK

 $\text{Tm} \quad \text{(A)} \quad \text{(B)} \quad \text{(C)} \quad \text{(D)} \quad \text{(E)} \quad \text{(F)} \quad \text{(G)} \quad \text{(H)} \quad \text{(I)} \quad \text{(J)} \quad \text{(K)} \quad \text{(L)} \quad \text{(M)} \quad \text{(N)} \quad \text{(O)} \quad \text{(P)} \quad \text{(Q)}$ BAL 2 3t 14 1t 1 BUF 3 12 10 4t CIN 11 2 15 1t. 9 6t. 15 CLE 1t 1t 5 DEN 8 1t. HOU 14 14 11 10 14 7 15 IND 9 JAC 10 6 16 KC 1 13t 2 7 16 4 12 1t LV 6 14 16 13t 11 8t LAC 4t 12 6t 8+ MIA 15 15 16 12 14 15 7 14 10 13 12 14 14 13 NE 13 12 12 11 10 11 6 11 4t 6 11 12 14 11 4t 3 2 2 8 4 9 16 16 16 16 15 12 NYJ 16 16 15 ٩t PIT 12 5 12 8 14 3t 10 4 15 11 12 4 12 TEN 6 11 3 13 13

AFC / OPPONENT/DEFENSE RANK

Tm (A) (B) (C) (D) (E) (F) (G) (H) (I) (J) (K) (L) (M) (N) (O) (P) (Q) (R) (S) 7 13t 10 11 10 2t BAL 8 10 1 9t 1 2 14 BUF 14t CIN 4 CLE 2 5 12 3 14 7t DEN 3 2t 14 10 14 HOU 13 14 15 3 13 11 9t 3 13t 12 IND 10 11 11 13 13t 5t 6 14t 6 10 13t 6 13 15 10 16 16 15 12 16 12 JAC 15 KC 14 13t 15 15 10t LV 4 13 13 9t 10t 9 4 2 LAC 9 9 16 16 4t 13 4 11 14 11 15 10 7 10t 8 3 9 MIA 16 12 12 15 14 16 13t 4 15 16 NE 7 9t 10 10+ 12 NYJ 11 6 16 4t 14 9t 15 13 14 15 8 7 15 PIT 5 8 6t 10 7 7 TEN 12 13 6t 11 12 12 3 4 5 11 8 7 7 14 7 14t 12 11 4 13 9 11 6 13 5t 12

- (A) Total Yards per Game
- (B) Yards per Play
- (C) Rushing Yards per Game
- (D) Rushing Yards per Attempt
- (E) Passing Net Yards per Game
- (F) Passing Net Yards per Play
- (G) Passing, Percent Had Intercepted
- (H) Sacks per Pass Play
- (I) First Downs per Game
- (J) Third Down Efficiency
- (K) Fourth Down Efficiency
- (L) Punt Return Average
- (M) Kickoff Return Average
- (N) Gross Punting Average(O) Net Punting Average
- (P) Points per Game
- (Q) Field Goal Percentage

Combined Offense/Defense Rank

- (R) Points per Game Differential
- (S) Net Yards per Game Differential

NFC / TEAM/OFFENSE RANK

 $\label{eq:thm:matrix} \text{Tm} \quad \text{(A) (B) (C) (D) (E) (F) (G) (H) (I) (J) (K) (L) (M) (N) (O) (P) (Q) }$ ARI 5 2 8 5 2 10 10 3 4 1 4 16 2 3 3 ATL 10 14 14 16 7 14 9 5 3 12 11 15 4 14 14 1t. CAR 8 13 9t 13 9 13 15 14 4 12 2. 7 6 16 16 8 CAR 0 _ _ CHI 16 16 3 5 16 16 13 16 15 14 14t 8 3 6 11 16 1t 5 DAL 1 2 6t. 14 1 1 3 3 8 6 1 2 2 1 8 DET 14 15 13 11 14 15 6 11 7 13 5 10 GB 12 9 9t 7 LAR 5 2 12 14 7 4 9t 7 10 8 5 12 7 6t 13 10 12 7 9t. 15 15 2 1 11 2 8 5 3 9 9 3 6 1 4 6 4 4 7 8 4t 16 5 MIN 3 4 12 2 NO 15 12 5 10 15 11 16 13 16 6 6t 1 3 4 5 16 NYG 7 10 15 12 6 9 12 7 11 10 6t 2 10 14 14 5± 9 13 PHI 9 7 7 1 12 12 9 9 14t 15 11 12 10 11 11 SF 6 6 8 6 7 8 5 11 6t 6 13 11 8 9 8 8 12 10 3 11 5 3 15 14 16 10 SEA 11 4 8 16 13 TB 2 3 16 15 1 4 2 3 2 1 11 12 9 13 13 2 1 WAS 13 11 11 9 13 10 14 1 12 13 4t 3 4 6 12 5t.

NFC / OPPONENT/DEFENSE RANK

Tm (A) (B) (C) (D) (E) (F) (G) (H) (I) (J) (K) (L) (M) (N) (O) (P) (Q) (R) (S) 1 2 1 15 13t 14 ARI 6 10 11t 16 4 3 5 3 2 2t 6t 9 13 14 3 ATL 8 11 5 9 8 11 16 10 11 14 5 9 16 12 9 10 CAR 1 7 2t 2t 13 10 3 14 1 1 11 4 1 2 8 3 6 6 5 CHI 4 7 8 3t 9 5 6 9 10 1 7 16 8 15 16 4 13t 12 14 1 13 8 5 DAL 12 15 3 7 15 15 5 6 14 5 14 1 5 10 3t 2 2 DAL 12 15 3 7 DET 13 16 13 8 3t 7 16 12 9 16 5 6 14 15 13 7 15t 13 GB 2 2 6 12 4 7 6 13 10t 11 15 2 2 3 6 5 4 10 10 9 11t 15 7 3 6 13 11t 1 12 2 7t 1 12t LAR 11 2t 12 7 7 8 4 5 MIN 10 7 7t 1 12t 4 8 12 7 12 6 2 1 12 5 2 10 2 16 10 5 12t 14 1 9 5 12 NO 9 NYG 14 14 15 13 11 13 9 12 12 10 15 15 2 9 6 14 11 15t 11 4 3 9 14 15 8 9 4 PHI 7 1 14 3 5 7 8 10 10 2 4 12 13t 11 6 15 2t 6t 3 16 13 SF 2 4 9 8 3t 9 SEA 16 12 16 11 14 12 14 15 16 8 8 1 11 11 11 10 10 16 2 13 8 6 14 7t 11t 6 1 5 3 2 9 3t 4 1 3 16 14 13 11 15 16 10t 13 11 6 10 16 13t 13 15 TB 5 8 1 WAS 15 13 10

- (A) Total Yards per Game
- (B) Yards per Play
- (C) Rushing Yards per Game
- (D) Rushing Yards per Attempt
- (E) Passing Net Yards per Game
- (F) Passing Net Yards per Play
- (G) Passing, Percent Had Intercepted
- (H) Sacks per Pass Play
- (I) First Downs per Game
- (J) Third Down Efficiency
- (K) Fourth Down Efficiency
- (L) Punt Return Average
- (M) Kickoff Return Average
- (N) Gross Punting Average(O) Net Punting Average
- (P) Points per Game
- (Q) Field Goal Percentage

Combined Offense/Defense Rank

- (R) Points per Game Differential
- (S) Net Yards per Game Differential

NFL / TEAM/OFFENSE RANK

 $\text{Tm} \quad \text{(A)} \quad \text{(B)} \quad \text{(C)} \quad \text{(D)} \quad \text{(E)} \quad \text{(F)} \quad \text{(G)} \quad \text{(H)} \quad \text{(I)} \quad \text{(J)} \quad \text{(K)} \quad \text{(L)} \quad \text{(M)} \quad \text{(N)} \quad \text{(O)} \quad \text{(P)} \quad \text{(Q)}$ 11 4 22 25 5t 23 2t 1 3 13 12 BAL 4 4 4 6 BUF 6 11 8 12 5 4 4 23t. 19 8 29 31 5t. 13 2 6t. CIN 21 14 2.0 21 18 5 31 2.7 28 15 2t 16 18 18t 15 11t 28t CLE 9 1 1 26 10 12 29 12 20 21t 9 17 26 24 9 1t 2t 7 19 13 17 DEN 13 26 2.2 14 10 2.0 19 17t. 32 30 22t. 1t. 30 28 26 29 21 23 32 7 10 31 19 20 14 HOU 29 31 31 26 8 9 2 19 16 19 IND 15 9 11 16 14 14 28 15 8 18t. 2.2 JAC 17 15 13 2 20 24 29 10 22 31 9 32 10 5 26 31 7 3 10 7 27 7 25t 2 10 30 KC 2 2 1 1 26 5 1t 6 13 21 LV 10 13 30 32 3 20 13 25t 21 24 1 2 13t 12t LAC 12 17 22 18 7 17 8 9 7 6 6t 22 32 12 22 11t 12t 18 29 30 32 27 30 10 15t 23 29 23t MIA 30 28 17 21 28 30 NE 26 23 27 25 19 23 24 15 23t 12 6t 8 20 24 29 24 бt 31 31 21 2 28 3 NYJ 31 31 31 30 30 31 32 8 7 32 12t PIT 25 26 29 28 17 28 11 11 25 11 31t 15 7 21 16 25 9t TEN 11 27 11t 5 31 2.2 3 5 26 17 28 5t. 19 23 25 8 20t 8 ARI 7 8 5t 16 9 2 18 16 8 1 11 29 3 4 4 20t ATL 20 27 24 29 12 27 6 6 15 5 23t 24 27 27 28 22t 1t 25 24 CAR 18 25 17t 23 15 26 9 26 5 14 13 32 32 16 17 29t 17 CHI 32 32 7 12 32 32 23 32 27 28 6 7 20 30 1t 12 5 15t 27 DAL 1 2 4 3 15 8 2 4 6 3 1 1 18t 29 23 20 DET 27 25 29 9 17 13 29 27 12 22 2 1 28 11 GB 23 18 17t 15 21 15 7 20 17t 14 15t 26 25 9 11 15 20t LAR 8 2 21 24 4 1 20 2 14 9 6t 18 28 31 18 6 9t MIN 5 10 8 11 6 13 1 5 11 16 11t 30 14 14 9 13t 25 NO 28 24 9 19 31 19 28 22 30 10 15t 4 5 4 6 10 32 NYG 16 20 25 22 10 16 21 12 19 24 15t 6 11 16 27 2.7 12t 20 12 15 3 23 22 14 23t 18 29t 29 23 18t 19 PHI 19 16 23t SF 14 16 12 14 14 11 14 13 10 25 15t 13 26 17 13 17 30 6 16 9 22 9 30 26 30 31t. 20 15 11 18 2.7 SEA 22 4 21 TB 3 5 28 26 1 8 3 3 3 3 21t 25 16 25 23 3 28t WAS 24 21 19 17 24 18 25 1 21 27 11t 10 4 5 10 21 12t

Team/Offense Rank

- (A) Total Yards per Game
- (B) Yards per Play
- (C) Rushing Yards per Game
- (D) Rushing Yards per Attempt
- (E) Passing Net Yards per Game
- (F) Passing Net Yards per Play
- (G) Passing, Percent Had Intercepted
- (H) Sacks per Pass Play
- (I) First Downs per Game
- (J) Third Down Efficiency
- (K) Fourth Down Efficiency
- (L) Punt Return Average
- (M) Kickoff Return Average
- (N) Gross Punting Average
- (O) Net Punting Average
- (P) Points per Game
- (Q) Field Goal Percentage

NFL / OPPONENT/DEFENSE RANK

 $\text{Tm} \quad \text{(A)} \quad \text{(B)} \quad \text{(C)} \quad \text{(D)} \quad \text{(E)} \quad \text{(F)} \quad \text{(G)} \quad \text{(H)} \quad \text{(I)} \quad \text{(J)} \quad \text{(K)} \quad \text{(L)} \quad \text{(M)} \quad \text{(N)} \quad \text{(O)} \quad \text{(P)} \quad \text{(Q)} \quad \text{(R)} \quad \text{(S)}$ 25t 21 19t 6t 17 BAL 18 BUF 1 5 1 26t. 1 1 CIN 8 6t 17 13t 16 CLE 22 19 15t 17t 8 6t 27 DEN 4 HOU 26 28 18 29 22t 3 25t 23 26t 9 4t 10t 11 26t 13t 17 IND 20 2.2 JAC 29 25t 12 27 KC 28 25t 30 32 27 29 24 12 28 20t 12 LV 14 26 10 22 12 19t 8 18 32 12 6 13 16t 20t 17 12 LAC 19 10t 25 25t 9 21 21 15t 18t 16 31 26t 4 MIA 30 26 22 28 30 2.0 29+ 17 31 32 2.3 NE 17 13 17 16 10t 14 22t 19 19 9t 3 18t 22 32 10t 26 NYJ 22 9t 22t 29 2 18 25 30 31 PIT 12 9t 15 13 19t 15 26t 22t 21 9t 20t 24 21 19 17t 15 15t 26 TEN 24 2.7 2.4 10t 24 10 15t 18 6t 3 ARI 10 18 23t 31 2t 12t 20 2. 2 2 ATL 13 21 27 6t 18 31 26t 26 CAR 3 2.7 17t 5 2t 6t 28 q CHI 7 12 16 8t 18 11 31 15 26t 24 26 10t 9t 26t 11 4t 3 DAL 23 29 DET 25 31 26 8t 11 32 24 25t 13 28t 26 6 13 24 13 12 25t 15t 23 30 13 1 13t 13 GB 5 LAR 21 10 9t 20t 21 28 23t 1 6t 26 14 9t 14 4 11 MIN 16 17 23t 29 13t 1 19t 10 11 15 14 24 11 NO 15 17t 7 19t 28 15t 7 25 24 21 NYG 27 25 30 30 29t 22 28t 23 21 29 12 20 22 23 26t 22t 19 PHI 11 2t 12t 4t 20 SF SEA 32 23 30 2.3 2.2 32 12 13t 14 3 19 20 18 21 TB 9 16 1 2 27 14 10 27 13t 23t 10 5 7 4t 5 16t 4t 5 WAS 31 24 19 32 26 24 24 31 32 15t 25 23 11 22 32 26t 25

Opponent/Defense Rank

- (A) Total Yards per Game
- (B) Yards per Play
- (C) Rushing Yards per Game
- (D) Rushing Yards per Attempt
- (E) Passing Net Yards per Game
- (F) Passing Net Yards per Play
- (G) Passing, Percent Had Intercepted
- (H) Sacks per Pass Play
- (I) First Downs per Game
- (J) Third Down Efficiency
- (K) Fourth Down Efficiency
- (L) Punt Return Average
- (M) Kickoff Return Average
- (N) Gross Punting Average
- (O) Net Punting Average
- (P) Points per Game
- (Q) Field Goal Percentage Combined Offense/Defense Rank
- (R) Points per Game Differential
- (S) Net Yards per Game Differential

AFC / TOTAL OFFENSE

Rank	Team	Total	Rushing	Passing	Total	Rushing	Passing
1)	Kansas City	2601	750	1851	433.5	125.0	308.5
2)	Baltimore	2530	931	1599	421.7	155.2	266.5
3)	Buffalo	2469	784	1685	411.5	130.7	280.8
4)	Cleveland	2378	1011	1367	396.3	168.5	227.8
5)	Las Vegas	2311	479	1832	385.2	79.8	305.3
6)	Tennessee	2308	985	1323	384.7	164.2	220.5
7)	L.A. Chargers	2265	568	1697	377.5	94.7	282.8
8)	Denver	2210	705	1505	368.3	117.5	250.8
9)	Indianapolis	2205	745	1460	367.5	124.2	243.3
10)	Jacksonville	2136	731	1405	356.0	121.8	234.2
11)	Cincinnati	2067	637	1430	344.5	106.2	238.3
12)	Pittsburgh	1943	487	1456	323.8	81.2	242.7
13)	New England	1934	520	1414	322.3	86.7	235.7
14)	Houston	1766	523	1243	294.3	87.2	207.2
15)	Miami	1740	429	1311	290.0	71.5	218.5
16)	N.Y. Jets	1335	370	965	267.0	74.0	193.0

AFC / TOTAL DEFENSE

Rank	Team	Total	Rushing	Passing	Total	Rushing	Passing
1)	Buffalo	1621	538	1083	270.2	89.7	180.5
2)	Cleveland	1846	522	1324	307.7	87.0	220.7
3)	Denver	1888	513	1375	314.7	85.5	229.2
4)	Cincinnati	1986	543	1443	331.0	90.5	240.5
5)	Pittsburgh	2114	646	1468	352.3	107.7	244.7
6)	Las Vegas	2120	784	1336	353.3	130.7	222.7
7)	New England	2155	677	1478	359.2	112.8	246.3
8)	Baltimore	2156	492	1664	359.3	82.0	277.3
9)	L.A. Chargers	2186	975	1211	364.3	162.5	201.8
10)	Indianapolis	2199	666	1533	366.5	111.0	255.5
11)	N.Y. Jets	1864	617	1247	372.8	123.4	249.4
12)	Tennessee	2304	646	1658	384.0	107.7	276.3
13)	Houston	2347	848	1499	391.2	141.3	249.8
14)	Kansas City	2463	799	1664	410.5	133.2	277.3
15)	Jacksonville	2473	686	1787	412.2	114.3	297.8
16)	Miami	2507	752	1755	417.8	125.3	292.5

NFC / TOTAL OFFENSE

Rank	Team	Total	Rushing	Passing	Total	Rushing	Passing
1)	Dallas	2765	986	1779	460.8	164.3	296.5
2)	Tampa Bay	2556	512	2044	426.0	85.3	340.7
3)	Minnesota	2485	767	1718	414.2	127.8	286.3
4)	Arizona	2418	784	1634	403.0	130.7	272.3
5)	L.A. Rams	2406	621	1785	401.0	103.5	297.5
6)	San Francisco	1841	610	1231	368.2	122.0	246.2
7)	N.Y. Giants	2164	539	1625	360.7	89.8	270.8
8)	Carolina	2123	657	1466	353.8	109.5	244.3
9)	Philadelphia	2076	682	1394	346.0	113.7	232.3
10)	Atlanta	1728	455	1273	345.6	91.0	254.6
11)	Seattle	2064	664	1400	344.0	110.7	233.3
12)	Green Bay	2061	657	1404	343.5	109.5	234.0
13)	Washington	2017	638	1379	336.2	106.3	229.8
14)	Detroit	1926	551	1375	321.0	91.8	229.2
15)	New Orleans	1476	629	847	295.2	125.8	169.4
16)	Chicago	1477	774	703	246.2	129.0	117.2

NFC / TOTAL DEFENSE

Rank	Team	Total	Rushing	Passing	Total	Rushing	Passing
1)	Carolina	1850	669	1181	308.3	111.5	196.8
2)	Green Bay	1890	651	1239	315.0	108.5	206.5
3)	San Francisco	1649	566	1083	329.8	113.2	216.6
4)	Chicago	1985	673	1312	330.8	112.2	218.7
5)	Tampa Bay	2014	329	1685	335.7	54.8	280.8
6)	Arizona	2057	768	1289	342.8	128.0	214.8
7)	Philadelphia	2083	812	1271	347.2	135.3	211.8
8)	Atlanta	1763	541	1222	352.6	108.2	244.4
9)	New Orleans	1770	395	1375	354.0	79.0	275.0
10)	Minnesota	2150	768	1382	358.3	128.0	230.3
11)	L.A. Rams	2202	646	1556	367.0	107.7	259.3
12)	Dallas	2287	517	1770	381.2	86.2	295.0
13)	Detroit	2307	793	1514	384.5	132.2	252.3
14)	N.Y. Giants	2408	823	1585	401.3	137.2	264.2
15)	Washington	2538	681	1857	423.0	113.5	309.5
16)	Seattle	2599	845	1754	433.2	140.8	292.3

NFL / TOTAL OFFENSE

Pank	Team	Total	Rushing	Dagging	Total	Rushing	Dagging
1)	Dallas	2765	986	1779	460.8	164.3	296.5
2)	Kansas City	2601	750	1851	433.5	125.0	308.5
3)	Tampa Bay	2556	512	2044	426.0	85.3	340.7
4)	Baltimore	2530	931	1599	421.7	155.2	266.5
5)	Minnesota	2485	767	1718	414.2	127.8	286.3
6)	Buffalo	2469	784	1685	411.5	130.7	280.8
7)	Arizona	2418	784	1634	403.0	130.7	272.3
8)	L.A. Rams	2406	621	1785	401.0	103.5	297.5
9)	Cleveland	2378	1011	1367	396.3	168.5	227.8
10)	Las Vegas	2311	479	1832	385.2	79.8	305.3
11)	Tennessee	2308	985	1323	384.7	164.2	220.5
12)	L.A. Chargers	2265	568	1697	377.5	94.7	282.8
13)	Denver	2210	705	1505	368.3	117.5	250.8
14)	San Francisco	1841	610	1231	368.2	122.0	246.2
15)	Indianapolis	2205	745	1460	367.5	124.2	243.3
16)	N.Y. Giants	2164	539	1625	360.7	89.8	270.8
17)	Jacksonville	2136	731	1405	356.0	121.8	234.2
18)	Carolina	2123	657	1466	353.8	109.5	244.3
19)	Philadelphia	2076	682	1394	346.0	113.7	232.3
20)	Atlanta	1728	455	1273	345.6	91.0	254.6
21)	Cincinnati	2067	637	1430	344.5	106.2	238.3
22)	Seattle	2064	664	1400	344.0	110.7	233.3
23)	Green Bay	2061	657	1404	343.5	109.5	234.0
24)	Washington	2017	638	1379	336.2	106.3	229.8
25)	Pittsburgh	1943	487	1456	323.8	81.2	242.7
26)	New England	1934	520	1414	322.3	86.7	235.7
27)	Detroit	1926	551	1375	321.0	91.8	229.2
28)	New Orleans	1476	629	847	295.2	125.8	169.4
29)	Houston	1766	523	1243	294.3	87.2	207.2
30)	Miami	1740	429	1311	290.0	71.5	218.5
31)	N.Y. Jets	1335	370	965	267.0	74.0	193.0
32)	Chicago	1477	774	703	246.2	129.0	117.2

NFL / TOTAL DEFENSE

	Team		Rushing	_		Rushing	_
1)	Buffalo	1621	538	1083	270.2	89.7	180.5
2)	Cleveland	1846	522	1324	307.7	87.0	220.7
3)	Carolina	1850	669	1181	308.3	111.5	196.8
4)	Denver	1888	513	1375	314.7	85.5	229.2
5)	Green Bay	1890	651	1239	315.0	108.5	206.5
6)	San Francisco	1649	566	1083	329.8	113.2	216.6
7)	Chicago	1985	673	1312	330.8	112.2	218.7
8)	Cincinnati	1986	543	1443	331.0	90.5	240.5
9)	Tampa Bay	2014	329	1685	335.7	54.8	280.8
10)	Arizona	2057	768	1289	342.8	128.0	214.8
11)	Philadelphia	2083	812	1271	347.2	135.3	211.8
12)	Pittsburgh	2114	646	1468	352.3	107.7	244.7
13)	Atlanta	1763	541	1222	352.6	108.2	244.4
14)	Las Vegas	2120	784	1336	353.3	130.7	222.7
15)	New Orleans	1770	395	1375	354.0	79.0	275.0
16)	Minnesota	2150	768	1382	358.3	128.0	230.3
17)	New England	2155	677	1478	359.2	112.8	246.3
18)	Baltimore	2156	492	1664	359.3	82.0	277.3
19)	L.A. Chargers	2186	975	1211	364.3	162.5	201.8
20)	Indianapolis	2199	666	1533	366.5	111.0	255.5
21)	L.A. Rams	2202	646	1556	367.0	107.7	259.3
22)	N.Y. Jets	1864	617	1247	372.8	123.4	249.4
23)	Dallas	2287	517	1770	381.2	86.2	295.0
24)	Tennessee	2304	646	1658	384.0	107.7	276.3
25)	Detroit	2307	793	1514	384.5	132.2	252.3
26)	Houston	2347	848	1499	391.2	141.3	249.8
27)	N.Y. Giants	2408	823	1585	401.3	137.2	264.2
28)	Kansas City	2463	799	1664	410.5	133.2	277.3
29)	Jacksonville	2473	686	1787	412.2	114.3	297.8
30)	Miami	2507	752	1755	417.8	125.3	292.5
31)	Washington	2538	681	1857	423.0	113.5	309.5
32)	Seattle	2599	845	1754	433.2	140.8	292.3

AFC / TAKEAWAYS, GIVEAWAYS										
		TAK	EAW	AYS	GIVEAWAYS				īet	
Rank	Team	Int F	'um '	Total	Int	Fum	Total	Ι	iff	
1)	Buffalo	10	6	16	3	2	5	=	+11	
2)	Indianapolis	5	7	12	2	3	5	=	+7	
3t)	Las Vegas	4	3	7	4	0	4	=	+3	
3t)	L.A. Chargers	6	3	9	4	2	6	=	+3	
5t)	Baltimore	4	2	6	5	3	8	=	-2	
5t)	Cincinnati	5	1	6	7	1	8	=	-2	
5t)	Denver	4	2	6	5	3	8	=	-2	
5t)	Miami	2	5	7	4	5	9	=	-2	
5t)	Pittsburgh	2	3	5	4	3	7	=	-2	
10t)	Cleveland	2	2	4	3	4	7	=	-3	
10t)	Houston	6	2	8	7	4	11	=	-3	
10t)	New England	6	2	8	6	5	11	=	-3	
10t)	Tennessee	4	1	5	4	4	8	=	-3	
14)	N.Y. Jets	0	4	4	9	0	9	=	-5	
15)	Kansas City	4	2	6	8	6	14	=	-8	
16)	Jacksonville	2	0	2	8	4	12	=	-10	
	Totals	66	45	111	83	49	132	=	-21	

NFC / TAKEAWAYS, GIVEAWAYS

	,,,	 mar	T 3 T.T	377	GIVEAWAYS				T_L
			EAW					_	let
Rank	Team	Int F	um :	rotal	Int	Fum	Total	Ι	oiff
1)	Arizona	6	7	13	4	1	5	=	+8
2)	Dallas	11	3	14	4	3	7	=	+7
3)	New Orleans	9	1	10	4	1	5	=	+5
4)	Green Bay	6	3	9	3	2	5	=	+4
5t)	L.A. Rams	8	2	10	5	2	7	=	+3
5t)	Tampa Bay	7	2	9	3	3	6	=	+3
7t)	Chicago	4	3	7	4	1	5	=	+2
7t)	Minnesota	4	3	7	2	3	5	=	+2
7t)	Seattle	2	4	6	2	2	4	=	+2
10)	Philadelphia	5	1	6	4	1	5	=	+1
11t)	Detroit	4	3	7	4	4	8	=	-1
11t)	N.Y. Giants	5	3	8	6	3	9	=	-1
13)	Washington	4	3	7	6	3	9	=	-2
14)	Atlanta	1	2	3	3	3	6	=	-3
15)	Carolina	4	2	6	7	3	10	=	-4
16)	San Francisco	1	1	2	3	4	7	=	-5
	Totals	81	43	124	64	39	103	=	+21

NFL .	/ TAKEAWAYS, GIVEAW				~ -				
Donle	Team	Int F	EAWA			EVEAV	vays Total		Tet Diff
1)	Team Buffalo	10 F	um 1	16	3	Fum 2	5	_	+11
2)	Arizona	10 6	7	13	4	1	5 5	=	+11
2) 3t)	Indianapolis	5	7	12	2	3	5 5	=	+0
3t)	Dallas	11	3	14	4	3	5 7	_	+7
5)	New Orleans	9	1	10	4	1	, 5	=	+5
6)		6	3	9	3	2	5 5	=	+4
,	Green Bay	4	3	9 7	4	0	4	=	+3
7t)	Las Vegas	6	3	9	4	2	4 6	=	+3
7t)	L.A. Chargers L.A. Rams	8	2	10	5	2	7	=	+3
7t)		8 7	2	9	3	3	6	=	+3
7t)	Tampa Bay	4	3	9 7	4	1	5		+3
11t)	9	4	3	7	2	3	5 5	=	+2
11t)		2	4		2	2	5 4		+2
11t)			_	6		_	4 5	=	
14)	Philadelphia	5	1	6	4	1	-	=	+1
15t)		4	3	7	4	4	8	=	-1
15t)		5	3	8	6	3	9	=	-1
17t)		4	2	6	5	3	8	=	-2
17t)	Cincinnati	5	1	6	7	1	8	=	-2
17t)	Denver	4	2	6	5	3	8	=	-2
17t)		2	5	7	4	5	9	=	-2
17t)		2	3	5	4	3	7	=	-2
	Washington	4	3	7	6	3	9	=	-2
,	Cleveland	2	2	4	3	4	7	=	-3
23t)		6	2	8	7	4	11	=	-3
23t)	-	6	2	8	6	5	11	=	-3
23t)	Tennessee	4	1	5	4	4	8	=	-3
23t)		1	2	3	3	3	6	=	-3
28)	Carolina	4	2	6	7	3	10	=	-4
29t)	N.Y. Jets	0	4	4	9	0	9	=	-5
29t)		1	1	2	3	4	7	=	-5
31)	Kansas City	4	2	6	8	6	14	=	-8
32)	Jacksonville	2	0	2	8	4	12	=	-10
	Totals	147	88	235	147	88	235	=	0

AFC / TEAM/OFFENSE INSIDE THE 20

Rank	Team	Poss	Pts	TD	TD%	FG	Score	Score%
1)	Cincinnati	12	77	10	83.3	2	12	100.0
2)	Baltimore	21	119	15	71.4	5	20	95.2
3)	Kansas City	24	130	17	70.8	4	21	87.5
4)	Jacksonville	16	67	10	62.5	0	10	62.5
5t)	Houston	13	66	8	61.5	4	12	92.3
5t)	L.A. Chargers	26	125	16	61.5	5	21	80.8
5t)	Tennessee	26	139	16	61.5	9	25	96.2
8)	Las Vegas	20	100	12	60.0	6	18	90.0
9t)	Miami	14	66	8	57.1	3	11	78.6
9t)	Pittsburgh	14	71	8	57.1	5	13	92.9
11)	Buffalo	29	148	16	55.2	12	28	96.6
12)	Cleveland	22	101	12	54.5	5	17	77.3
13t)	Denver	22	91	10	45.5	7	17	77.3
13t)	N.Y. Jets	11	52	5	45.5	6	11	100.0
15)	New England	18	79	8	44.4	8	16	88.9
16)	Indianapolis	21	80	9	42.9	6	15	71.4

AFC / OPPONENTS/DEFENSE INSIDE THE 20

Rank	Team	Poss	Pts	TD	TD%	FG	Score	Score%
1)	N.Y. Jets	21	94	9	42.9	10	19	90.5
2)	Buffalo	17	65	8	47.1	3	11	64.7
3t)	New England	19	80	9	47.4	6	15	78.9
3t)	Pittsburgh	19	90	9	47.4	9	18	94.7
5)	Baltimore	18	70	9	50.0	3	12	66.7
6)	Cincinnati	19	85	10	52.6	5	15	78.9
7)	Denver	11	50	6	54.5	3	9	81.8
8)	Tennessee	25	121	14	56.0	8	22	88.0
9)	Houston	23	114	13	56.5	8	21	91.3
10)	Miami	24	119	15	62.5	5	20	83.3
11)	Jacksonville	25	135	16	64.0	8	24	96.0
12)	Indianapolis	20	108	13	65.0	5	18	90.0
13)	L.A. Chargers	22	123	15	68.2	6	21	95.5
14)	Cleveland	20	111	14	70.0	5	19	95.0
15)	Kansas City	22	132	17	77.3	5	22	100.0
16)	Las Vegas	14	88	12	85.7	1	13	92.9

NFC / TEAM/OFFENSE INSIDE THE 20

Rank	Team	Poss	Pts	TD	TD%	FG	Score	Score%
1)	New Orleans	14	90	13	92.9	0	13	92.9
2)	San Francisco	11	71	10	90.9	0	10	90.9
3)	Seattle	16	93	12	75.0	3	15	93.8
4)	Philadelphia	20	114	14	70.0	4	18	90.0
5)	Atlanta	16	92	11	68.8	5	16	100.0
6)	Arizona	28	157	19	67.9	8	27	96.4
7t)	Chicago	15	82	10	66.7	4	14	93.3
7t)	Minnesota	18	96	12	66.7	5	17	94.4
9)	Tampa Bay	28	141	18	64.3	5	23	82.1
10)	L.A. Rams	27	139	17	63.0	7	24	88.9
11t)	Detroit	16	80	10	62.5	2	12	75.0
11t)	Washington	16	82	10	62.5	5	15	93.8
13)	Carolina	21	109	13	61.9	6	19	90.5
14)	Green Bay	24	112	14	58.3	5	19	79.2
15)	Dallas	25	112	14	56.0	6	20	80.0
16)	N.Y. Giants	17	67	7	41.2	6	13	76.5

NFC / OPPONENTS/DEFENSE INSIDE THE 20

Rank	Team	Poss	Pts	TD	TD%	FG	Score	Score%
1)	New Orleans	14	47	5	35.7	5	10	71.4
2)	Chicago	20	77	9	45.0	5	14	70.0
3)	Seattle	26	123	13	50.0	11	24	92.3
4)	L.A. Rams	21	97	11	52.4	6	17	81.0
5)	Arizona	18	70	10	55.6	1	11	61.1
6)	Washington	25	123	15	60.0	7	22	88.0
7)	Tampa Bay	20	110	13	65.0	6	19	95.0
8t)	Atlanta	18	99	12	66.7	5	17	94.4
8t)	N.Y. Giants	24	130	16	66.7	6	22	91.7
10)	Dallas	20	108	14	70.0	3	17	85.0
11)	Minnesota	14	82	10	71.4	3	13	92.9
12)	Carolina	15	81	11	73.3	3	14	93.3
13)	Philadelphia	20	113	15	75.0	3	18	90.0
14)	San Francisco	17	100	13	76.5	2	15	88.2
15)	Detroit	15	97	13	86.7	2	15	100.0
16)	Green Bay	15	106	15	100.0	0	15	100.0

NFL / TEAM/OFFENSE INSIDE THE 20

Rank	Team	Poss	Pts	TD	TD%	FG	Score	Score%
1)	New Orleans	14	90	13	92.9	0	13	92.9
2)	San Francisco	11	71	10	90.9	0	10	90.9
3)	Cincinnati	12	77	10	83.3	2	12	100.0
4)	Seattle	16	93	12	75.0	3	15	93.8
5)	Baltimore	21	119	15	71.4	5	20	95.2
6)	Kansas City	24	130	17	70.8	4	21	87.5
7)	Philadelphia	20	114	14	70.0	4	18	90.0
8)	Atlanta	16	92	11	68.8	5	16	100.0
9)	Arizona	28	157	19	67.9	8	27	96.4
10t)	Chicago	15	82	10	66.7	4	14	93.3
10t)	Minnesota	18	96	12	66.7	5	17	94.4
12)	Tampa Bay	28	141	18	64.3	5	23	82.1
13)	L.A. Rams	27	139	17	63.0	7	24	88.9
14t)	Detroit	16	80	10	62.5	2	12	75.0
14t)	Jacksonville	16	67	10	62.5	0	10	62.5
14t)	Washington	16	82	10	62.5	5	15	93.8
17)	Carolina	21	109	13	61.9	6	19	90.5
18t)	Houston	13	66	8	61.5	4	12	92.3
18t)	L.A. Chargers	26	125	16	61.5	5	21	80.8
18t)	Tennessee	26	139	16	61.5	9	25	96.2
21)	Las Vegas	20	100	12	60.0	6	18	90.0
22)	Green Bay	24	112	14	58.3	5	19	79.2
23t)	Miami	14	66	8	57.1	3	11	78.6
23t)	Pittsburgh	14	71	8	57.1	5	13	92.9
25)	Dallas	25	112	14	56.0	6	20	80.0
26)	Buffalo	29	148	16	55.2	12	28	96.6
27)	Cleveland	22	101	12	54.5	5	17	77.3
28t)	Denver	22	91	10	45.5	7	17	77.3
28t)	N.Y. Jets	11	52	5	45.5	6	11	100.0
30)	New England	18	79	8	44.4	8	16	88.9
31)	Indianapolis	21	80	9	42.9	6	15	71.4
32)	N.Y. Giants	17	67	7	41.2	6	13	76.5

NFL / OPPONENTS/DEFENSE INSIDE THE 20

Rank	Team	Poss	Pts	TD	TD%	FG	Score	Score%
1)	New Orleans	14	47	5	35.7	5	10	71.4
2)	N.Y. Jets	21	94	9	42.9	10	19	90.5
3)	Chicago	20	77	9	45.0	5	14	70.0
4)	Buffalo	17	65	8	47.1	3	11	64.7
5t)	New England	19	80	9	47.4	6	15	78.9
5t)	Pittsburgh	19	90	9	47.4	9	18	94.7
7t)	Baltimore	18	70	9	50.0	3	12	66.7
7t)	Seattle	26	123	13	50.0	11	24	92.3
9)	L.A. Rams	21	97	11	52.4	6	17	81.0
10)	Cincinnati	19	85	10	52.6	5	15	78.9
11)	Denver	11	50	6	54.5	3	9	81.8
12)	Arizona	18	70	10	55.6	1	11	61.1
13)	Tennessee	25	121	14	56.0	8	22	88.0
14)	Houston	23	114	13	56.5	8	21	91.3
15)	Washington	25	123	15	60.0	7	22	88.0
16)	Miami	24	119	15	62.5	5	20	83.3
17)	Jacksonville	25	135	16	64.0	8	24	96.0
18t)	Indianapolis	20	108	13	65.0	5	18	90.0
18t)	Tampa Bay	20	110	13	65.0	6	19	95.0
20t)	Atlanta	18	99	12	66.7	5	17	94.4
20t)	N.Y. Giants	24	130	16	66.7	6	22	91.7
22)	L.A. Chargers	22	123	15	68.2	6	21	95.5
23t)	Cleveland	20	111	14	70.0	5	19	95.0
23t)	Dallas	20	108	14	70.0	3	17	85.0
25)	Minnesota	14	82	10	71.4	3	13	92.9
26)	Carolina	15	81	11	73.3	3	14	93.3
27)	Philadelphia	20	113	15	75.0	3	18	90.0
28)	San Francisco	17	100	13	76.5	2	15	88.2
29)	Kansas City	22	132	17	77.3	5	22	100.0
30)	Las Vegas	14	88	12	85.7	1	13	92.9
31)	Detroit	15	97	13	86.7	2	15	100.0
32)	Green Bay	15	106	15	100.0	0	15	100.0

AFC / OFFENSE/TEAMS: FIRST DOWNS, THIRD DOWNS, FOURTH DOWNS

		F	FIRST DOWNS			TH	IRD DO	WNS	FOU	FOURTH DOWNS		
Rank	Team	Total	Rush	Pass	Pen	Made	Att	Pct	Made	Att	Pct	
1)	Kansas City	165	45	105	15	41	68	60.3	1	3	33.3	
2)	Buffalo	146	48	87	11	41	82	50.0	3	8	37.5	
3t)	Baltimore	143	58	80	5	26	69	37.7	3	4	75.0	
3t)	Tennessee	143	54	75	14	31	80	38.8	6	10	60.0	
5)	L.A. Chargers	138	39	87	12	36	80	45.0	8	12	66.7	
6)	Cleveland	133	55	69	9	28	73	38.4	6	15	40.0	
7)	Indianapolis	128	49	68	11	27	71	38.0	5	9	55.6	
8)	Denver	126	36	79	11	23	77	29.9	9	12	75.0	
9)	Las Vegas	121	29	78	14	33	81	40.7	3	9	33.3	
10)	Jacksonville	118	42	65	11	21	67	31.3	7	11	63.6	
11)	New England	115	32	70	13	32	76	42.1	2	3	66.7	
12)	Pittsburgh	112	25	75	12	34	80	42.5	0	5	0.0	
13)	Cincinnati	105	31	67	7	30	74	40.5	6	8	75.0	
14)	Miami	104	22	72	10	32	82	39.0	6	12	50.0	
15)	N.Y. Jets	78	24	46	8	24	63	38.1	2	7	28.6	
16)	Houston	92	24	59	9	37	84	44.0	5	8	62.5	
	Totals	1967	613	1182	172	496	1207	41.1	72	136	52.9	

AFC / DEFENSE/OPPONENTS: FIRST DOWNS, THIRD DOWNS, FOURTH DOWNS

		FIRST DOWNS			TH	IRD DO	WNS	FOURTH DOWNS			
Rank	Team	Total	Rush	Pass	Pen	Made	Att	Pct	Made	Att	Pct
1)	Buffalo	93	25	55	13	24	72	33.3	3	10	30.0
2)	Denver	97	22	66	9	32	76	42.1	2	6	33.3
3)	Cleveland	111	32	64	15	37	82	45.1	5	8	62.5
4)	Pittsburgh	114	36	73	5	30	79	38.0	5	9	55.6
5)	Cincinnati	118	32	75	11	36	87	41.4	4	9	44.4
6)	New England	121	41	71	9	33	83	39.8	6	10	60.0
7)	Indianapolis	125	38	82	5	28	66	42.4	4	6	66.7
8)	Tennessee	126	35	76	15	30	74	40.5	3	6	50.0
9t)	Baltimore	128	33	84	11	22	67	32.8	2	6	33.3
9t)	Las Vegas	128	40	76	12	29	82	35.4	7	13	53.8
11)	Houston	132	51	70	11	26	64	40.6	3	5	60.0
12)	Jacksonville	134	43	82	9	34	78	43.6	6	7	85.7
13)	L.A. Chargers	138	55	68	15	29	66	43.9	3	8	37.5
14)	N.Y. Jets	116	34	69	13	25	70	35.7	3	5	60.0
15)	Kansas City	141	52	80	9	30	66	45.5	6	8	75.0
16)	Miami	147	43	91	13	43	82	52.4	4	6	66.7
	Totals	1969	612	1182	175	488	1194	40.9	66	122	54.1

NFC / OFFENSE/TEAMS: FIRST DOWNS, THIRD DOWNS, FOURTH DOWNS

		FIRST DOWNS				TH	IRD DO	WNS	FOU	FOURTH DOWNS		
Rank	Team	Total	Rush	Pass	Pen	Made	Att	Pct	Made	Att	Pct	
1)	Dallas	164	51	96	17	35	75	46.7	5	10	50.0	
2)	Tampa Bay	154	30	115	9	39	79	49.4	2	5	40.0	
3)	Arizona	137	51	76	10	30	69	43.5	4	4	100.0	
4)	Carolina	135	41	77	17	28	80	35.0	5	7	71.4	
5)	San Francisco	112	36	61	15	21	59	35.6	5	10	50.0	
6)	Minnesota	134	42	84	8	34	85	40.0	3	5	60.0	
7)	Detroit	132	36	81	15	23	70	32.9	4	13	30.8	
8)	L.A. Rams	131	37	88	6	29	67	43.3	4	6	66.7	
9)	Atlanta	108	23	69	16	33	72	45.8	3	8	37.5	
10)	Green Bay	126	35	77	14	26	64	40.6	3	6	50.0	
11)	N.Y. Giants	123	28	82	13	29	77	37.7	5	10	50.0	
12)	Washington	120	42	62	16	25	73	34.2	6	10	60.0	
13)	Philadelphia	115	42	63	10	28	72	38.9	2	9	22.2	
14)	Seattle	110	37	64	9	20	61	32.8	0	2	0.0	
15)	Chicago	106	48	45	13	23	69	33.3	2	9	22.2	
16)	New Orleans	86	37	46	3	25	58	43.1	3	6	50.0	
	Totals	1993	616	1186	191	448	1130	39.6	56	120	46.7	

NFC / DEFENSE/OPPONENTS: FIRST DOWNS, THIRD DOWNS, FOURTH DOWNS

		FIRST DOWNS			TH	IRD DO	WNS	FOU	FOURTH DOWNS		
Rank	Team	Total	Rush	Pass	Pen	Made	Att	Pct	Made	Att	Pct
1)	Carolina	101	36	57	8	21	71	29.6	2	7	28.6
2)	Arizona	118	44	65	9	21	67	31.3	4	14	28.6
3t)	Chicago	119	37	68	14	31	74	41.9	5	12	41.7
3t)	Detroit	119	42	66	11	23	64	35.9	4	4	100.0
5)	Dallas	121	27	83	11	25	70	35.7	6	9	66.7
6)	Green Bay	123	45	69	9	29	66	43.9	5	10	50.0
7t)	Minnesota	124	43	70	11	21	72	29.2	5	9	55.6
7t)	Tampa Bay	124	22	86	16	32	73	43.8	2	5	40.0
9)	San Francisco	104	36	56	12	19	58	32.8	2	7	28.6
10)	New Orleans	105	26	65	14	25	71	35.2	5	9	55.6
11)	Atlanta	109	36	64	9	26	58	44.8	2	6	33.3
12)	N.Y. Giants	136	40	82	14	34	79	43.0	8	10	80.0
13)	L.A. Rams	143	45	89	9	32	73	43.8	3	12	25.0
14)	Philadelphia	144	52	73	19	36	78	46.2	3	7	42.9
15)	Washington	148	39	98	11	52	90	57.8	2	4	50.0
16)	Seattle	153	47	95	11	29	79	36.7	4	9	44.4
	Totals	1991	617	1186	188	456	1143	39.9	62	134	46.3

NFL / OFFENSE/TEAMS: FIRST DOWNS, THIRD DOWNS, FOURTH DOWNS

		FIRST DOWNS			TH	IRD DO	WNS	FOU	FOURTH DOWNS		
Rank	Team	Total	Rush	Pass	Pen	Made	Att	Pct	Made	Att	Pct
1)	Kansas City	165	45	105	15	41	68	60.3	1	3	33.3
2)	Dallas	164	51	96	17	35	75	46.7	5	10	50.0
3)	Tampa Bay	154	30	115	9	39	79	49.4	2	5	40.0
4)	Buffalo	146	48	87	11	41	82	50.0	3	8	37.5
5t)	Baltimore	143	58	80	5	26	69	37.7	3	4	75.0
5t)	Tennessee	143	54	75	14	31	80	38.8	6	10	60.0
7)	L.A. Chargers	138	39	87	12	36	80	45.0	8	12	66.7
8)	Arizona	137	51	76	10	30	69	43.5	4	4	100.0
9)	Carolina	135	41	77	17	28	80	35.0	5	7	71.4
10)	San Francisco	112	36	61	15	21	59	35.6	5	10	50.0
11)	Minnesota	134	42	84	8	34	85	40.0	3	5	60.0
12)	Cleveland	133	55	69	9	28	73	38.4	6	15	40.0
13)	Detroit	132	36	81	15	23	70	32.9	4	13	30.8
14)	L.A. Rams	131	37	88	6	29	67	43.3	4	6	66.7
15)	Atlanta	108	23	69	16	33	72	45.8	3	8	37.5
16)	Indianapolis	128	49	68	11	27	71	38.0	5	9	55.6
17t)	Denver	126	36	79	11	23	77	29.9	9	12	75.0
17t)	Green Bay	126	35	77	14	26	64	40.6	3	6	50.0
19)	N.Y. Giants	123	28	82	13	29	77	37.7	5	10	50.0
20)	Las Vegas	121	29	78	14	33	81	40.7	3	9	33.3
21)	Washington	120	42	62	16	25	73	34.2	6	10	60.0
22)	Jacksonville	118	42	65	11	21	67	31.3	7	11	63.6
23t)	New England	115	32	70	13	32	76	42.1	2	3	66.7
23t)	Philadelphia	115	42	63	10	28	72	38.9	2	9	22.2
25)	Pittsburgh	112	25	75	12	34	80	42.5	0	5	0.0
26)	Seattle	110	37	64	9	20	61	32.8	0	2	0.0
27)	Chicago	106	48	45	13	23	69	33.3	2	9	22.2
28)	Cincinnati	105	31	67	7	30	74	40.5	6	8	75.0
29)	Miami	104	22	72	10	32	82	39.0	6	12	50.0
30)	New Orleans	86	37	46	3	25	58	43.1	3	6	50.0
31)	N.Y. Jets	78	24	46	8	24	63	38.1	2	7	28.6
32)	Houston	92	24	59	9	37	84	44.0	5	8	62.5
	Totals	3960	1229	2368	363	944	2337	40.4	128	256	50.0

NFL / DEFENSE/OPPONENTS: FIRST DOWNS, THIRD DOWNS, FOURTH DOWNS

		FIRST DOWNS			TH	IRD DO	WNS	FOU	FOURTH DOWNS		
Rank	Team	Total	Rush	Pass	Pen	Made	Att	Pct	Made	Att	Pct
1)	Buffalo	93	25	55	13	24	72	33.3	3	10	30.0
2)	Denver	97	22	66	9	32	76	42.1	2	6	33.3
3)	Carolina	101	36	57	8	21	71	29.6	2	7	28.6
4)	Cleveland	111	32	64	15	37	82	45.1	5	8	62.5
5)	Pittsburgh	114	36	73	5	30	79	38.0	5	9	55.6
6t)	Cincinnati	118	32	75	11	36	87	41.4	4	9	44.4
6t)	Arizona	118	44	65	9	21	67	31.3	4	14	28.6
8t)	Chicago	119	37	68	14	31	74	41.9	5	12	41.7
8t)	Detroit	119	42	66	11	23	64	35.9	4	4	100.0
10t)	New England	121	41	71	9	33	83	39.8	6	10	60.0
10t)	Dallas	121	27	83	11	25	70	35.7	6	9	66.7
12)	Green Bay	123	45	69	9	29	66	43.9	5	10	50.0
13t)	Minnesota	124	43	70	11	21	72	29.2	5	9	55.6
13t)	Tampa Bay	124	22	86	16	32	73	43.8	2	5	40.0
15)	San Francisco	104	36	56	12	19	58	32.8	2	7	28.6
16)	Indianapolis	125	38	82	5	28	66	42.4	4	6	66.7
17t)	Tennessee	126	35	76	15	30	74	40.5	3	6	50.0
17t)	New Orleans	105	26	65	14	25	71	35.2	5	9	55.6
19t)	Baltimore	128	33	84	11	22	67	32.8	2	6	33.3
19t)	Las Vegas	128	40	76	12	29	82	35.4	7	13	53.8
21)	Atlanta	109	36	64	9	26	58	44.8	2	6	33.3
22)	Houston	132	51	70	11	26	64	40.6	3	5	60.0
23)	Jacksonville	134	43	82	9	34	78	43.6	6	7	85.7
24)	N.Y. Giants	136	40	82	14	34	79	43.0	8	10	80.0
25)	L.A. Chargers	138	55	68	15	29	66	43.9	3	8	37.5
26)	N.Y. Jets	116	34	69	13	25	70	35.7	3	5	60.0
27)	Kansas City	141	52	80	9	30	66	45.5	6	8	75.0
28)	L.A. Rams	143	45	89	9	32	73	43.8	3	12	25.0
29)	Philadelphia	144	52	73	19	36	78	46.2	3	7	42.9
30)	Miami	147	43	91	13	43	82	52.4	4	6	66.7
31)	Washington	148	39	98	11	52	90	57.8	2	4	50.0
32)	Seattle	153	47	95	11	29	79	36.7	4	9	44.4
	Totals	3960	1229	2368	363	944	2337	40.4	128	256	50.0

AFC / FIRST-DOWN PLAYS BY TEAMS

Rank	Team	Yds/Play	Plays	Yards
1)	Indianapolis	6.59	173	1140
2)	Buffalo	6.45	189	1219
3)	Cleveland	6.40	173	1108
4)	Baltimore	6.27	191	1197
5)	New England	6.24	165	1029
6)	Kansas City	6.23	196	1221
7)	Jacksonville	6.17	167	1030
8)	Tennessee	6.03	188	1133
9)	Cincinnati	5.88	154	905
10)	L.A. Chargers	5.38	175	942
11)	Denver	5.37	172	923
12)	Las Vegas	5.05	173	873
13)	Miami	4.83	153	739
14)	N.Y. Jets	4.77	124	592
15)	Houston	4.25	145	616
16)	Pittsburgh	4.02	162	652
	TOTAL	5.67	2700	15319

AFC / FIRST-DOWN PLAYS BY OPPONENTS

Rank	Team	Yds/Play	Plays	Yards
1)	Buffalo	4.68	148	693
2)	Cleveland	4.72	153	722
3)	Las Vegas	4.84	176	851
4)	N.Y. Jets	5.14	160	822
5)	New England	5.17	171	884
6)	Cincinnati	5.24	172	901
7)	Denver	5.27	149	785
8)	Pittsburgh	5.34	167	891
9)	Indianapolis	5.49	169	927
10)	Miami	5.59	185	1035
11)	Jacksonville	5.66	174	985
12)	Houston	6.02	178	1072
13)	L.A. Chargers	6.07	174	1057
14)	Baltimore	6.22	175	1089
15)	Tennessee	6.42	172	1104
16)	Kansas City	7.07	175	1237
	TOTAL	5.58	2698	15055

NFC / FIRST-DOWN PLAYS BY TEAMS

Rank	Team	Yds/Play	Plays	Yards
1)	Dallas	6.89	197	1357
2)	Philadelphia	6.09	158	962
3)	Tampa Bay	6.07	193	1172
4)	L.A. Rams	6.03	173	1043
5)	Seattle	5.96	157	935
6)	San Francisco	5.90	145	855
7)	Minnesota	5.75	189	1087
8)	Washington	5.67	164	930
9)	N.Y. Giants	5.60	175	980
10)	Green Bay	5.39	170	916
11)	New Orleans	5.27	124	654
12)	Arizona	5.27	179	944
13)	Detroit	5.12	178	911
14)	Carolina	5.06	189	957
15)	Atlanta	4.43	143	634
16)	Chicago	4.28	149	638
	TOTAL	5.58	2683	14975

NFC / FIRST-DOWN PLAYS BY OPPONENTS

Rank	Team	Yds/Play	Plays	Yards
1)	Tampa Bay	4.72	163	770
2)	Green Bay	4.73	162	766
3)	Detroit	4.87	165	804
4)	L.A. Rams	5.30	189	1002
5)	Washington	5.41	190	1027
6)	Philadelphia	5.41	185	1000
7)	Carolina	5.46	158	862
8)	San Francisco	5.46	144	786
9)	Atlanta	5.48	139	762
10)	New Orleans	5.77	146	843
11)	Arizona	5.99	164	983
12)	Chicago	6.02	162	975
13)	N.Y. Giants	6.13	176	1078
14)	Minnesota	6.34	173	1096
15)	Seattle	6.49	203	1318
16)	Dallas	7.03	166	1167
	TOTAL	5.68	2685	15239

NFL / FIRST-DOWN PLAYS BY TEAMS

Rank	Team	Yds/Play	Plays	Yards
1)	Dallas	6.89	197	1357
2)	Indianapolis	6.59	173	1140
3)	Buffalo	6.45	189	1219
4)	Cleveland	6.40	173	1108
5)	Baltimore	6.27	191	1197
6)	New England	6.24	165	1029
7)	Kansas City	6.23	196	1221
8)	Jacksonville	6.17	167	1030
9)	Philadelphia	6.09	158	962
10)	Tampa Bay	6.07	193	1172
11)	L.A. Rams	6.03	173	1043
12)	Tennessee	6.03	188	1133
13)	Seattle	5.96	157	935
14)	San Francisco	5.90	145	855
15)	Cincinnati	5.88	154	905
16)	Minnesota	5.75	189	1087
17)	Washington	5.67	164	930
18)	N.Y. Giants	5.60	175	980
19)	Green Bay	5.39	170	916
20)	L.A. Chargers	5.38	175	942
21)	Denver	5.37	172	923
22)	New Orleans	5.27	124	654
23)	Arizona	5.27	179	944
24)	Detroit	5.12	178	911
	Carolina	5.06	189	957
26)	Las Vegas	5.05	173	873
27)	Miami	4.83	153	739
28)	N.Y. Jets	4.77	124	592
29)	Atlanta	4.43	143	634
30)	Chicago	4.28	149	638
31)	Houston	4.25	145	616
32)	Pittsburgh	4.02	162	652
	TOTAL	5.63	5383	30294

NFL / FIRST-DOWN PLAYS BY OPPONENTS

Rank	Team	Yds/Play	Plays	Yards
1)	Buffalo	4.68	148	693
2)	Cleveland	4.72	153	722
3)	Tampa Bay	4.72	163	770
4)	Green Bay	4.73	162	766
5)	Las Vegas	4.84	176	851
6)	Detroit	4.87	165	804
7)	N.Y. Jets	5.14	160	822
8)	New England	5.17	171	884
9)	Cincinnati	5.24	172	901
10)	Denver	5.27	149	785
11)	L.A. Rams	5.30	189	1002
12)	Pittsburgh	5.34	167	891
13)	Washington	5.41	190	1027
14)	Philadelphia	5.41	185	1000
15)	Carolina	5.46	158	862
16)	San Francisco	5.46	144	786
17)	Atlanta	5.48	139	762
18)	Indianapolis	5.49	169	927
19)	Miami	5.59	185	1035
20)	Jacksonville	5.66	174	985
21)	New Orleans	5.77	146	843
22)	Arizona	5.99	164	983
23)	Chicago	6.02	162	975
24)	Houston	6.02	178	1072
25)	L.A. Chargers	6.07	174	1057
26)	N.Y. Giants	6.13	176	1078
27)	Baltimore	6.22	175	1089
28)	Minnesota	6.34	173	1096
29)	Tennessee	6.42	172	1104
30)	Seattle	6.49	203	1318
31)	Dallas	7.03	166	1167
32)	Kansas City	7.07	175	1237
	TOTAL	5.63	5383	30294

AFC / KICKOFFS (Receiving Team)

Rank	Team	TotKO	AdjKO	TB	TB%	EZ	EZ%	ОВ	I20	Avg.Start
1)	Buffalo	24	22	13	59.1	16	66.7	0	3	26.9
2)	Jacksonville	36	36	25	69.4	32	88.9	0	3	26.2
3)	Indianapolis	27	26	14	53.8	17	63.0	1	3	26.2
4)	N.Y. Jets	31	31	19	61.3	22	71.0	1	3	26.1
5)	Baltimore	25	25	18	72.0	20	80.0	0	1	25.5
6)	New England	30	30	19	63.3	21	70.0	2	1	25.3
7)	Miami	36	36	32	88.9	33	91.7	0	1	24.8
8)	Cleveland	32	32	21	65.6	26	81.3	0	4	24.5
9)	Las Vegas	34	33	23	69.7	27	79.4	0	4	24.3
10)	Kansas City	36	34	19	55.9	32	88.9	1	5	24.2
11)	Pittsburgh	32	29	18	62.1	27	84.4	0	5	24.1
12)	Cincinnati	27	25	13	52.0	23	85.2	0	4	23.6
13)	Tennessee	35	35	19	54.3	20	57.1	0	7	23.5
14)	Houston	37	36	17	47.2	26	70.3	1	7	23.1
15)	Denver	24	23	15	65.2	18	75.0	0	4	23.0
16)	L.A. Chargers	30	30	15	50.0	20	66.7	0	10	20.9
	Totals	496	483	300	62.1	380	78.7	6	65	24.5

AFC / KICKOFFS (Kicking Team)

Rank	Team	TotKO Z	AdjKO	TB	ТВ%	EZ	EZ%	ОВ	120	Avg.Start
1)	Cleveland	31	31	15	48.4	25	80.6	0	9	22.1
2)	Baltimore	36	35	20	57.1	25	69.4	0	4	23.0
3)	Tennessee	36	36	19	52.8	26	72.2	0	8	23.4
4)	Las Vegas	31	30	17	56.7	22	71.0	0	6	23.5
5)	Kansas City	36	35	25	71.4	28	77.8	0	6	23.8
6)	Indianapolis	31	30	15	50.0	18	58.1	0	5	24.1
7)	Jacksonville	23	22	16	72.7	19	82.6	0	2	24.2
8)	Buffalo	42	40	22	55.0	28	66.7	2	6	24.3
8t)	Cincinnati	28	28	19	67.9	22	78.6	0	1	24.3
10)	Miami	25	24	15	62.5	18	72.0	1	3	24.3
11)	L.A. Chargers	31	31	13	41.9	22	71.0	0	4	24.6
12)	New England	32	31	16	51.6	20	62.5	3	3	24.9
13)	N.Y. Jets	18	16	11	68.8	13	72.2	1	0	25.2
14)	Houston	23	23	14	60.9	14	60.9	1	1	26.0
15)	Denver	31	30	23	76.7	28	90.3	0	4	26.9
16)	Pittsburgh	29	29	14	48.3	19	65.5	0	2	27.1
	Totals	483	471	274	58.2	347	73.7	8	64	24.4

Note: Average team drive start DOES NOT include onside kicks or kickoffs at the end of a half unless either kickoff is returned for a touchdown. All other kickoffs (returned kickoffs, fair catches, touchback and kickoffs out of bounds) are included. Kickoffs resulting in the kicking team retaining possession are not included.

ADJ KO: Adjusted kickoffs are used to compute the Avg. Team Drive Start.

I20: The number of drives that start inside (not including) the 20 yd line.

NFC / KICKOFFS (Receiving Team)

Rank	Team	TotKO	AdjKO	тв	TB%	EZ	EZ%	ОВ	I20	Avg.Start
1)	New Orleans	22	22	11	50.0	16	72.7	1	1	26.9
2)	Washington	38	38	20	52.6	26	68.4	1	5	26.3
3)	Seattle	34	32	18	56.3	21	61.8	2	4	26.0
4)	Chicago	29	29	12	41.4	20	69.0	0	3	25.7
5)	Carolina	27	26	20	76.9	23	85.2	1	1	25.7
6)	Tampa Bay	30	30	20	66.7	24	80.0	0	1	25.2
7)	Atlanta	30	28	14	50.0	20	66.7	0	4	24.8
8)	Detroit	35	34	21	61.8	26	74.3	0	1	24.7
9)	Arizona	23	23	18	78.3	18	78.3	0	2	24.7
10)	N.Y. Giants	36	36	23	63.9	30	83.3	0	4	24.6
11)	Green Bay	26	26	16	61.5	17	65.4	0	3	24.2
12)	Minnesota	31	31	20	64.5	26	83.9	0	6	24.2
13)	L.A. Rams	28	27	17	63.0	20	71.4	0	3	24.1
14)	San Francisco	24	21	10	47.6	13	54.2	0	6	24.0
15)	Dallas	30	29	22	75.9	26	86.7	0	3	24.0
16)	Philadelphia	31	31	23	74.2	29	93.5	0	4	23.9
	Totals	474	463	285	61.6	355	76.7	5	51	25.0

NFC / KICKOFFS (Kicking Team)

Rank	Team	TotKO	AdjKO	TB	TB%	EZ	EZ%	OB	I20	Avg.Start
1)	N.Y. Giants	27	26	14	53.8	19	70.4	0	6	22.7
2)	Seattle	29	28	8	28.6	18	62.1	0	9	22.8
3)	Chicago	24	24	14	58.3	21	87.5	0	4	23.0
4)	Washington	31	30	22	73.3	28	90.3	0	4	23.5
5)	Detroit	25	21	10	47.6	11	44.0	0	5	24.0
5t)	New Orleans	24	24	19	79.2	21	87.5	0	2	24.0
7)	San Francisco	23	21	14	66.7	16	69.6	0	2	24.3
8)	Minnesota	33	33	27	81.8	31	93.9	0	1	24.5
9)	Arizona	39	39	34	87.2	36	92.3	0	2	24.6
10)	Philadelphia	29	28	19	67.9	25	86.2	0	4	24.6
11)	Dallas	42	42	35	83.3	38	90.5	0	1	25.2
12)	Tampa Bay	38	37	30	81.1	31	81.6	1	1	25.7
13)	L.A. Rams	38	38	20	52.6	27	71.1	2	3	26.2
14)	Carolina	33	33	20	60.6	26	78.8	0	3	26.5
15)	Green Bay	31	30	15	50.0	25	80.6	0	3	27.7
16)	Atlanta	21	21	10	47.6	15	71.4	0	2	30.2
	Totals	487	475	311	65.5	388	81.7	3	52	25.0

Note: Average team drive start DOES NOT include onside kicks or kickoffs at the end of a half unless either kickoff is returned for a touchdown. All other kickoffs (returned kickoffs, fair catches, touchback and kickoffs out of bounds) are included. Kickoffs resulting in the kicking team retaining possession are not included.

ADJ KO: Adjusted kickoffs are used to compute the Avg. Team Drive Start.

I20: The number of drives that start inside (not including) the 20 yd line.

NFL / KICKOFFS (Receiving Team)

Rank	Team	TotKO	AdjKO	тв	TB%	EZ	EZ%	ОВ	120	Avg.Start
1)	Buffalo	24	22	13	59.1	16	66.7	0	3	26.9
1t)	New Orleans	22	22	11	50.0	16	72.7	1	1	26.9
3)	Washington	38	38	20	52.6	26	68.4	1	5	26.3
4)	Jacksonville	36	36	25	69.4	32	88.9	0	3	26.2
5)	Indianapolis	27	26	14	53.8	17	63.0	1	3	26.2
6)	N.Y. Jets	31	31	19	61.3	22	71.0	1	3	26.1
7)	Seattle	34	32	18	56.3	21	61.8	2	4	26.0
8)	Chicago	29	29	12	41.4	20	69.0	0	3	25.7
9)	Carolina	27	26	20	76.9	23	85.2	1	1	25.7
10)	Baltimore	25	25	18	72.0	20	80.0	0	1	25.5
11)	New England	30	30	19	63.3	21	70.0	2	1	25.3
12)	Tampa Bay	30	30	20	66.7	24	80.0	0	1	25.2
13)	Atlanta	30	28	14	50.0	20	66.7	0	4	24.8
14)	Miami	36	36	32	88.9	33	91.7	0	1	24.8
15)	Detroit	35	34	21	61.8	26	74.3	0	1	24.7
16)	Arizona	23	23	18	78.3	18	78.3	0	2	24.7
17)	N.Y. Giants	36	36	23	63.9	30	83.3	0	4	24.6
18)	Cleveland	32	32	21	65.6	26	81.3	0	4	24.5
19)	Las Vegas	34	33	23	69.7	27	79.4	0	4	24.3
20)	Kansas City	36	34	19	55.9	32	88.9	1	5	24.2
21)	Green Bay	26	26	16	61.5	17	65.4	0	3	24.2
22)	Minnesota	31	31	20	64.5	26	83.9	0	6	24.2
23)	L.A. Rams	28	27	17	63.0	20	71.4	0	3	24.1
24)	Pittsburgh	32	29	18	62.1	27	84.4	0	5	24.1
25)	San Francisco	24	21	10	47.6	13	54.2	0	6	24.0
26)	Dallas	30	29	22	75.9	26	86.7	0	3	24.0
27)	Philadelphia	31	31	23	74.2	29	93.5	0	4	23.9
28)	Cincinnati	27	25	13	52.0	23	85.2	0	4	23.6
29)	Tennessee	35	35	19	54.3	20	57.1	0	7	23.5
30)	Houston	37	36	17	47.2	26	70.3	1	7	23.1
31)	Denver	24	23	15	65.2	18	75.0	0	4	23.0
32)	L.A. Chargers	30	30	15	50.0	20	66.7	0	10	20.9
	Totals	970	946	585	61.8	735	77.7	11	116	24.7

Note: Average opponent drive start DOES NOT include onside kicks or kickoffs at the end of a half unless either kickoff is returned for a touchdown. All other kickoffs (returned kickoffs, fair catches, touchback and kickoffs out of bounds) are included. Kickoffs resulting in the kicking team retaining possession are not included.

ADJ KO: Adjusted kickoffs are used to compute the Avg. Team Drive Start. I20: The number of drives that start inside (not including) the 20 yd line.

NFL / KICKOFFS (Kicking Team)

Rank	Team	TotKO	AdjKO	тв	ТВ%	EZ	EZ%	ОВ	120	Avg.Start
1)	Cleveland	31	31	15	48.4	25	80.6	0	9	22.1
2)	N.Y. Giants	27	26	14	53.8	19	70.4	0	6	22.7
3)	Seattle	29	28	8	28.6	18	62.1	0	9	22.8
4)	Baltimore	36	35	20	57.1	25	69.4	0	4	23.0
5)	Chicago	24	24	14	58.3	21	87.5	0	4	23.0
6)	Tennessee	36	36	19	52.8	26	72.2	0	8	23.4
7)	Washington	31	30	22	73.3	28	90.3	0	4	23.5
8)	Las Vegas	31	30	17	56.7	22	71.0	0	6	23.5
9)	Kansas City	36	35	25	71.4	28	77.8	0	6	23.8
10)	Detroit	25	21	10	47.6	11	44.0	0	5	24.0
10t)	New Orleans	24	24	19	79.2	21	87.5	0	2	24.0
12)	Indianapolis	31	30	15	50.0	18	58.1	0	5	24.1
13)	Jacksonville	23	22	16	72.7	19	82.6	0	2	24.2
14)	Buffalo	42	40	22	55.0	28	66.7	2	6	24.3
14t)	Cincinnati	28	28	19	67.9	22	78.6	0	1	24.3
16)	Miami	25	24	15	62.5	18	72.0	1	3	24.3
16t)	San Francisco	23	21	14	66.7	16	69.6	0	2	24.3
18)	Minnesota	33	33	27	81.8	31	93.9	0	1	24.5
19)	Arizona	39	39	34	87.2	36	92.3	0	2	24.6
20)	Philadelphia	29	28	19	67.9	25	86.2	0	4	24.6
21)	L.A. Chargers	31	31	13	41.9	22	71.0	0	4	24.6
22)	New England	32	31	16	51.6	20	62.5	3	3	24.9
23)	N.Y. Jets	18	16	11	68.8	13	72.2	1	0	25.2
24)	Dallas	42	42	35	83.3	38	90.5	0	1	25.2
25)	Tampa Bay	38	37	30	81.1	31	81.6	1	1	25.7
26)	Houston	23	23	14	60.9	14	60.9	1	1	26.0
27)	L.A. Rams	38	38	20	52.6	27	71.1	2	3	26.2
28)	Carolina	33	33	20	60.6	26	78.8	0	3	26.5
29)	Denver	31	30	23	76.7	28	90.3	0	4	26.9
30)	Pittsburgh	29	29	14	48.3	19	65.5	0	2	27.1
31)	Green Bay	31	30	15	50.0	25	80.6	0	3	27.7
32)	Atlanta	21	21		47.6	15	71.4	0	2	30.2
	Totals	970	946	585	61.8	735	77.7	11	116	24.7

Note: Average team drive start DOES NOT include onside kicks or kickoffs at the end of a half unless either kickoff is returned for a touchdown. All other kickoffs (returned kickoffs, fair catches, touchback and kickoffs out of bounds) are included. Kickoffs resulting in the kicking team retaining possession are not included.

ADJ KO: Adjusted kickoffs are used to compute the Avg. Team Drive Start. I20: The number of drives that start inside (not including) the 20 yd line.

AFC / SINGLE-GAME HIGHS / PLAYERS

```
Most Points-- 18, Henry, Tenn. at Sea., 9/19 (OT), (3 td, 0 fg, 0 xp, 0 2pt)
Most Points-- 18, (4 times in Non-Overtime Games)
Passing Yards-- 442, Jackson, Balt. vs. Ind., 10/11 (OT), (37-43, 442, 4 td, 0 int)
Passing Yards-- 398, Herbert, LA-C vs. Clev., 10/10, (26-43, 398, 4 td, 0 int)
Longest Pass-- 76, Wentz, Ind. at Balt., 10/11 (OT), (to Taylor, Jonathan, td)
Longest Pass-- 75, Mahomes, K.C. vs. Clev., 9/12, (to Hill, Tyreek, td)
Passing Touchdowns -- 5, Mahomes, K.C. at Phil., 10/3, (24-30, 278, 5 td, 1 int)
Rushing Yards-- 182, Henry, Tenn. at Sea., 9/19 (OT), (35-182, 3 td) Rushing Yards-- 161, Chubb, Clev. at LA-C, 10/10, (21-161, 1 td)
Rushing Attempts-- 35, Henry, Tenn. at Sea., 9/19 (OT), (35-182, 3 td)
Rushing Attempts-- 29, Henry, Tenn. at Jax , 10/10, (29-130, 3 td)
Longest Rush -- 83, Taylor, Ind. vs. Hou., 10/17
Receptions -- 14, Harris, Pitt. vs. Cin., 9/26, (14-102, 0 td)
Receiving Yards-- 197, Hill, K.C. vs. Clev., 9/12, (11-197, 1 td)
Kickoff Return Yards-- 143, McKenzie, Buff. vs. Pitt., 9/12, (4-143, 0 td)
Kickoff Returns -- 6, Rogers, Tenn. at Sea., 9/19 (OT), (6-100, 0 td)
Kickoff Returns-- 5, Schwartz, Clev. at LA-C, 10/10, (5-109, 0 td)
Kickoff Returns-- 5, Batson, Tenn. vs. Buff., 10/18, (5-80, 0 td)
Longest Kickoff Return-- 102, Agnew, Jax vs. Denv., 9/19, td
Punt Return Yards-- 103, Felton, Clev. vs. Chi., 9/26, (7-103, 0 fc, 0 td)
Punt Returns-- 7, Felton, Clev. vs. Chi., 9/26, (7-103, 0 fc, 0 td)
Longest Punt Return-- 42, Duvernay, Balt. at Denv., 10/3
Interceptions-- 2, (4 times in Non-Overtime Games)
Longest Interception Return-- 85, Roberts, Miami at L.V., 9/26 (OT), td
Longest Interception Return-- 46, Sterns, Denv. vs. NY-J, 9/26
Sacks-- 4.5, Garrett, Clev. vs. Chi., 9/26
Scrimmage Yards-- 237, Henry, Tenn. at Sea., 9/19 (OT), (Rush 35-182, Rec 6-55)
Scrimmage Yards-- 201, Hill, K.C. vs. Clev., 9/12, (Rush 1-4, Rec 11-197)
Longest Punt-- 71, Cole, L.V. at Denv., 10/17
Punts-- 10, Martin, Denv. vs. Balt., 10/3, (10-491, 49.1)
Field Goals Made-- 4, Bullock, Tenn. at Sea., 9/19 (OT), (4-5, 36 lg)
Field Goals Made-- 4, (7 times in Non-Overtime Games)
Longest Field Goal-- 66, Tucker, Balt. at Det., 9/26
NFC / SINGLE-GAME HIGHS / PLAYERS
Most Points-- 24, Jones, G.B. vs. Det., 9/20, (4 td, 0 fg, 0 xp, 0 2pt)
Passing Yards-- 445, Prescott, Dal. at N.E., 10/17 (OT), (36-51, 445, 3 td, 1 int)
Passing Yards-- 432, Brady, T.B. at LA-R, 9/26, (41-55, 432, 1 td, 0 int)
Longest Pass-- 91, Hurts, Phil. vs. S.F., 9/19, (to Watkins, Quez)
Passing Touchdowns-- 5, (3 times in Non-Overtime Games)
Rushing Yards-- 143, Elliott, Dal. vs. Car., 10/3, (20-143, 1 td)
Rushing Attempts-- 29, Cook, Minn. at Car., 10/17 (OT), (29-140, 1 td)
Rushing Attempts -- 26, Mattison, Minn. vs. Sea., 9/26, (26-112, 0 td)
Longest Rush-- 57, Jones, G.B. at Cin., 10/10 (OT)
Longest Rush -- 54, Edmonds, Ariz. at LA-R, 10/3
Receptions-- 13, Cooper, Dal. at T.B., 9/9, (13-139, 2 td)
Receiving Yards-- 206, D. Adams, G.B. at Cin., 10/10 (OT), (11-206, 1 td)
Receiving Yards-- 189, Samuel, S.F. at Det., 9/12, (9-189, 1 td)
Receiving Yards-- 189, Toney, NY-G at Dal., 10/10, (10-189, 0 td)
Kickoff Return Yards-- 156, Harris, N.O. at Car., 9/19, (5-156, 0 td)
Kickoff Returns-- 5, Harris, N.O. at Car., 9/19, (5-156, 0 td)
Longest Kickoff Return -- 101, Carter, Wash. at Atl., 10/3, td
Punt Return Yards-- 39, Erickson, Car. vs. Phil., 10/10, (3-39, 1 fc, 0 td)
Punt Returns-- 4, (3 times in Non-Overtime Games)
Longest Punt Return-- 27, Moore, Ariz. at Jax , 9/26
Interceptions-- 2, (6 times in Non-Overtime Games)
Longest Interception Return-- 66, Lewis, Dal. at T.B., 9/9
Sacks-- 5.0, C. Jones, Ariz. at Tenn., 9/12
Scrimmage Yards -- 206, D. Adams, G.B. at Cin., 10/10 (OT), (Rush 0-0, Rec 11-206)
Scrimmage Yards-- 196, Toney, NY-G at Dal., 10/10, (Rush 1-7, Rec 10-189)
Longest Punt -- 82, Bojorquez, G.B. at Chi., 10/17
Punts-- 8, Berry, Minn. at Cin., 9/12 (OT), (8-402, 50.3)
Punts-- 8, Dickson, Sea. at Pitt., 10/17 (OT), (8-364, 45.5)
Punts-- 8, Dickson, Sea. at S.F., 10/3, (8-405, 50.6)
Field Goals Made-- 5, Gano, NY-G at Wash., 9/16, (5-5, 55 lg)
```

Longest Field Goal-- 62, Prater, Ariz. vs. Minn., 9/19

NFL / SINGLE-GAME HIGHS / PLAYERS

```
Most Points-- 24, Jones, G.B. vs. Det., 9/20, (4 td, 0 fg, 0 xp, 0 2pt)
Passing Yards-- 445, Prescott, Dal. at N.E., 10/17 (OT), (36-51, 445, 3 td, 1 int)
Passing Yards-- 432, Brady, T.B. at LA-R, 9/26, (41-55, 432, 1 td, 0 int)
Longest Pass-- 91, Hurts, Phil. vs. S.F., 9/19, (to Watkins, Quez)
Passing Touchdowns-- 5, (4 times in Non-Overtime Games)
Rushing Yards-- 182, Henry, Tenn. at Sea., 9/19 (OT), (35-182, 3 td)
Rushing Yards-- 161, Chubb, Clev. at LA-C, 10/10, (21-161, 1 td)
Rushing Attempts-- 35, Henry, Tenn. at Sea., 9/19 (OT), (35-182, 3 td)
Rushing Attempts-- 29, Henry, Tenn. at Jax , 10/10, (29-130, 3 td)
Longest Rush-- 83, Taylor, Ind. vs. Hou., 10/17
Receptions-- 14, Harris, Pitt. vs. Cin., 9/26, (14-102, 0 td)
Receiving Yards-- 206, D. Adams, G.B. at Cin., 10/10 (OT), (11-206, 1 td)
Receiving Yards-- 197, Hill, K.C. vs. Clev., 9/12, (11-197, 1 td)
Kickoff Return Yards-- 156, Harris, N.O. at Car., 9/19, (5-156, 0 td)
Kickoff Returns-- 6, Rogers, Tenn. at Sea., 9/19 (OT), (6-100, 0 td)
Kickoff Returns-- 5, (3 times in Non-Overtime Games)
Longest Kickoff Return-- 102, Agnew, Jax vs. Denv., 9/19, td
Punt Return Yards-- 103, Felton, Clev. vs. Chi., 9/26, (7-103, 0 fc, 0 td)
Punt Returns-- 7, Felton, Clev. vs. Chi., 9/26, (7-103, 0 fc, 0 td)
Longest Punt Return-- 42, Duvernay, Balt. at Denv., 10/3
Interceptions-- 2, (10 times in Non-Overtime Games)
Longest Interception Return-- 85, Roberts, Miami at L.V., 9/26 (OT), td
Longest Interception Return-- 66, Lewis, Dal. at T.B., 9/9
Sacks-- 5.0, C. Jones, Ariz. at Tenn., 9/12
Scrimmage Yards-- 237, Henry, Tenn. at Sea., 9/19 (OT), (Rush 35-182, Rec 6-55)
Scrimmage Yards-- 201, Hill, K.C. vs. Clev., 9/12, (Rush 1-4, Rec 11-197)
Longest Punt -- 82, Bojorquez, G.B. at Chi., 10/17
Punts-- 10, Martin, Denv. vs. Balt., 10/3, (10-491, 49.1)
Field Goals Made-- 5, Gano, NY-G at Wash., 9/16, (5-5, 55 lg)
Longest Field Goal-- 66, Tucker, Balt. at Det., 9/26
```

300-Yard Passing Games

```
445, Prescott, DAL at NE 10/17 (ot) (36-51, 3 TD)
442, Jackson, BAL vs. IND 10/11 (ot) (37-43, 4 TD)
435, Carr, LV vs. BAL 09/13 (ot) (34-56, 2 TD)
432, Brady, TB at LAR 09/26 (41-55, 1 TD)
411, Brady, TB vs. MIA 10/10 (30-41, 5 TD)
403, Prescott, DAL at TB 09/09 (42-58, 3 TD)
402, D. Jones, NYG at NO 10/03 (ot) (28-40, 2 TD)
402, Wentz, IND at BAL 10/11 (ot) (25-35, 2 TD)
400, K. Murray, ARI vs. MIN 09/19 (29-36, 3 TD)
398, Herbert, LAC vs. CLE 10/10 (26-43, 4 TD)
397, Mahomes, KC at WAS 10/17 (32-47, 2 TD)
387, Hurts, PHI vs. KC 10/03 (32-48, 2 TD)
386, Carr, LV vs. MIA 09/26 (ot) (26-43, 2 TD)
382, Carr, LV at PIT 09/19 (28-37, 2 TD)
379, Brady, TB vs. DAL 09/09 (32-50, 4 TD)
373, Cousins, MIN at CAR 10/17 (ot) (33-48, 3 TD)
365, Stafford, LAR at SEA 10/07 (25-37, 1 TD)
358, Allen, BUF vs. WAS 09/26 (32-43, 4 TD)
353, Allen, BUF at TEN 10/18 (35-47, 3 TD)
351, Cousins, MIN at CIN 09/12 (ot) (36-49, 2 TD)
348, Burrow, CIN vs. JAX 09/30 (25-32, 2 TD)
347, Tannehill, TEN at SEA 09/19 (ot) (27-40, 0 TD)
344, Aa. Rodgers, GB at CIN 10/10 (ot) (27-39, 2 TD)
343, Stafford, LAR vs. TB 09/26 (27-38, 4 TD)
343, Mahomes, KC at BAL 09/19 (24-31, 3 TD)
343, Wilson, SEA vs. TEN 09/19 (ot) (22-31, 2 TD)
342, Ryan, ATL vs. NYJ 10/10 (33-45, 2 TD)
341, Carr, LV at DEN 10/17 (18-27, 2 TD)
338, Goff, DET vs. SF 09/12 (38-57, 3 TD)
338, Herbert, LAC vs. DAL 09/19 (31-41, 1 TD)
337, Herbert, LAC at WAS 09/12 (31-47, 1 TD)
337, Mahomes, KC vs. CLE 09/12 (27-36, 3 TD)
336, Heinicke, WAS vs. NYG 09/16 (34-46, 2 TD)
334, Bridgewater, DEN vs. LV 10/17 (35-49, 3 TD)
332, Lawrence, JAX at HOU 09/12 (28-51, 3 TD)
329, Tagovailoa, MIA at JAX 10/17 (33-47, 2 TD)
328, Bridgewater, DEN at JAX 09/19 (26-34, 2 TD)
326, Hurts, PHI at DAL 09/27 (25-39, 2 TD)
323, Cousins, MIN vs. SEA 09/26 (30-38, 3 TD)
321, Stafford, LAR vs. CHI 09/12 (20-26, 3 TD)
321, Mayfield, CLE at KC 09/12 (21-28, 0 TD)
319, Lawrence, JAX vs. MIA 10/17 (25-41, 1 TD)
318, Roethlisberger, PIT vs. CIN 09/26 (38-58, 1 TD)
316, K. Murray, ARI at JAX 09/26 (28-34, 0 TD)
316, Jackson, BAL at DEN 10/03 (22-37, 1 TD)
315, Allen, BUF at KC 10/10 (15-26, 3 TD)
314, Garoppolo, SF at DET 09/12 (17-25, 1 TD)
312, Mills, HOU vs. NE 10/10 (21-29, 3 TD)
305, Darnold, CAR vs. NO 09/19 (26-38, 2 TD)
305, Mayfield, CLE at LAC 10/10 (23-32, 2 TD)
304, Darnold, CAR at HOU 09/23 (23-34, 0 TD)
302, Prescott, DAL vs. NYG 10/10 (22-32, 3 TD)
```

301, Darnold, CAR at DAL 10/03 (26-39, 2 TD) 300, Ryan, ATL at TB 09/19 (35-46, 2 TD)

100-Yard Receiving Games

```
206, D. Adams, GB at CIN 10/10 (ot) (11 rec., 1 TD)
197, Hill, KC vs. CLE 09/12 (11 rec., 1 TD)
189, Toney, NYG at DAL 10/10 (10 rec., 0 TD)
189, Samuel, SF at DET 09/12 (9 rec., 1 TD)
186, Hill, KC at PHI 10/03 (11 rec., 3 TD)
178, Lockett, SEA vs. TEN 09/19 (ot) (8 rec., 1 TD)
165, Williams, LAC vs. CLE 10/10 (8 rec., 2 TD)
163, Kupp, LAR at IND 09/19 (9 rec., 2 TD)
159, Chase, CIN vs. GB 10/10 (ot) (6 rec., 1 TD)
159, Sutton, DEN at JAX 09/19 (9 rec., 0 TD)
156, Samuel, SF vs. SEA 10/03 (8 rec., 2 TD)
150, Woods, LAR at SEA 10/07 (12 rec., 0 TD)
149, Njoku, CLE at LAC 10/10 (7 rec., 1 TD)
149, Lamb, DAL at NE 10/17 (ot) (9 rec., 2 TD)
147, Andrews, BAL vs. IND 10/11 (ot) (11 rec., 2 TD)
139, Cooper, DAL at TB 09/09 (13 rec., 2 TD)
132, Cooks, HOU vs. JAX 09/12 (5 rec., 0 TD)
132, D. Adams, GB at SF 09/26 (12 rec., 1 TD)
130, Kupp, LAR at NYG 10/17 (9 rec., 2 TD)
130, Claypool, PIT vs. DEN 10/10 (5 rec., 1 TD)
128, Ju. Jones, TEN at SEA 09/19 (ot) (6 rec., 0 TD)
126, Thielen, MIN at CAR 10/17 (ot) (11 rec., 1 TD)
126, D.J. Moore, CAR at HOU 09/23 (8 rec., 0 TD)
125, Mooney, CHI vs. DET 10/03 (5 rec., 0 TD)
125, Brown, BAL vs. IND 10/11 (ot) (9 rec., 2 TD)
124, Brown, TB vs. MIA 10/10 (7 rec., 2 TD)
124, Jefferson, MIN vs. DET 10/10 (7 rec., 0 TD)
123, McLaurin, WAS at ATL 10/03 (6 rec., 2 TD)
123, Pittman, IND vs. LAR 09/19 (8 rec., 0 TD)
122, Williams, LAC at KC 09/26 (7 rec., 2 TD)
122, Smith, PHI vs. KC 10/03 (7 rec., 0 TD)
121, Brown, TB vs. DAL 09/09 (5 rec., 1 TD)
121, D. Adams, GB vs. DET 09/20 (8 rec., 0 TD)
120, Sutton, DEN at PIT 10/10 (7 rec., 1 TD)
120, D. Jackson, LAR vs. TB 09/26 (3 rec., 1 TD)
119, Pitts, ATL vs. NYJ 10/10 (9 rec., 1 TD)
118, Boyd, CIN vs. JAX 09/30 (9 rec., 0 TD)
118, Jefferson, MIN vs. SEA 09/26 (9 rec., 1 TD)
117, Watkins, PHI vs. SF 09/19 (2 rec., 0 TD)
117, Knox, BUF at KC 10/10 (3 rec., 1 TD)
116, Golladay, NYG at NO 10/03 (ot) (6 rec., 0 TD)
116, Taylor, IND at BAL 10/11 (ot) (3 rec., 1 TD)
115, Gesicki, MIA at JAX 10/17 (8 rec., 0 TD)
114, Moore, ARI vs. MIN 09/19 (7 rec., 1 TD)
114, Diggs, BUF vs. HOU 10/03 (7 rec., 0 TD)
113, Shepard, NYG vs. DEN 09/12 (7 rec., 1 TD)
113, Ruggs III, LV at PIT 09/19 (5 rec., 1 TD)
113, Evans, TB vs. MIA 10/10 (6 rec., 2 TD)
113, D.J. Moore, CAR at DAL 10/03 (8 rec., 2 TD)
113, Brown, BAL vs. KC 09/19 (6 rec., 1 TD)
112, Cooks, HOU vs. CAR 09/23 (9 rec., 0 TD)
112, Green, ARI at JAX 09/26 (5 rec., 0 TD)
111, C. Davis, NYJ vs. TEN 10/03 (ot) (4 rec., 1 TD)
109, C. Moore, HOU vs. NE 10/10 (5 rec., 1 TD)
109, Kelce, KC at BAL 09/19 (7 rec., 1 TD)
109, Andrews, BAL at DET 09/26 (5 rec., 0 TD)
108, Kupp, LAR vs. CHI 09/12 (7 rec., 1 TD)
108, Allen, LAC vs. DAL 09/19 (4 rec., 0 TD)
107, Metcalf, SEA at MIN 09/26 (6 rec., 1 TD)
107, McLaurin, WAS vs. NYG 09/16 (11 rec., 1 TD)
106, Evans, TB at LAR 09/26 (8 rec., 0 TD)
105, Godwin, TB vs. DAL 09/09 (9 rec., 1 TD)
105, Waller, LV vs. BAL 09/13 (ot) (10 rec., 1 TD)
105, D. Johnson, PIT vs. LV 09/19 (9 rec., 0 TD)
104, Kirk, ARI at JAX 09/26 (7 rec., 0 TD)
104, Kelce, KC vs. LAC 09/26 (7 rec., 0 TD)
104, Lamb, DAL at TB 09/09 (7 rec., 1 TD)
102, Harris, PIT vs. CIN 09/26 (14 rec., 0 TD)
101, Peoples-Jones, CLE vs. ARI 10/17 (4 rec., 2 TD)
101, Chase, CIN vs. MIN 09/12 (ot) (5 rec., 1 TD)
100, M. Jones, JAX vs. MIA 10/17 (7 rec., 1 TD)
100, Lockett, SEA at IND 09/12 (4 rec., 2 TD)
100, Allen, LAC at WAS 09/12 (9 rec., 0 TD)
```

100-Yard Rushing Games

```
182, Henry, TEN at SEA 09/19 (ot) (35 att., 3 TD)
161, Chubb, CLE at LAC 10/10 (21 att., 1 TD)
157, Henry, TEN at NYJ 10/03 (ot) (33 att., 1 TD)
149, J. Robinson, JAX vs. TEN 10/10 (18 att., 1 TD)
145, Taylor, IND vs. HOU 10/17 (14 att., 2 TD)
143, Henry, TEN vs. BUF 10/18 (20 att., 3 TD)
143, Elliott, DAL vs. CAR 10/03 (20 att., 1 TD)
140, Cook, MIN at CAR 10/17 (ot) (29 att., 1 TD)
131, Cook, MIN at ARI 09/19 (22 att., 0 TD)
130, Henry, TEN at JAX 10/10 (29 att., 3 TD)
127, Mixon, CIN vs. MIN 09/12 (ot) (29 att., 1 TD)
122, Harris, PIT vs. DEN 10/10 (23 att., 1 TD)
120, Edmonds, ARI at LAR 10/03 (12 att., 0 TD)
120, Kamara, NO vs. NYG 10/03 (ot) (26 att., 0 TD)
117, Ekeler, LAC vs. LV 10/04 (15 att., 1 TD)
113, Henry, TEN vs. IND 09/26 (28 att., 0 TD)
113, Mattison, MIN vs. DET 10/10 (25 att., 0 TD)
112, Mattison, MIN vs. SEA 09/26 (26 att., 0 TD)
111, Barber, LV vs. MIA 09/26 (ot) (23 att., 1 TD)
110, Elliott, DAL vs. NYG 10/10 (21 att., 1 TD)
109, Pollard, DAL at LAC 09/19 (13 att., 1 TD)
108, Montgomery, CHI at LAR 09/12 (16 att., 1 TD)
107, Jackson, BAL vs. KC 09/19 (16 att., 2 TD)
106, Montgomery, CHI vs. DET 10/03 (23 att., 2 TD)
104, Mitchell, SF at DET 09/12 (19 att., 1 TD)
103, Jones, GB at CIN 10/10 (ot) (14 att., 0 TD)
103, Taylor, IND at MIA 10/03 (16 att., 1 TD)
102, Edwards-Helaire, KC at PHI 10/03 (14 att., 0 TD)
101, Harris, NE vs. DAL 10/17 (ot) (18 att., 1 TD)
101, Hubbard, CAR vs. PHI 10/10 (24 att., 0 TD)
101, Gordon, DEN at NYG 09/12 (11 att., 1 TD)
```

101, Collins, SEA at PIT 10/17 (ot) (20 att., 1 TD) 100, Chubb, CLE at MIN 10/03 (21 att., 0 TD) 100, Harris, NE vs. MIA 09/12 (23 att., 0 TD)

100, Edwards-Helaire, KC vs. LAC 09/26 (17 att., 0 TD)

WEEK 6 / THROUGH MONDAY, OCTOBER 18, 2021

AFC / LEADING PASSERS

			Pct		Avg	Pct		Pct	Rating
Player, Team	Att	Comp	Comp	Yds	Gain TD	TD Long I	nt	Int	Points
Burrow, Cin.	174	123	70.7	1540	8.85 14	8.0 70t	7	4.0	107.9
Allen, Buf.	230	149	64.8	1723	7.49 15	6.5 61	3	1.3	103.6
Mahomes, K.C.	242	167	69.0	1887	7.80 18	7.4 75t	8	3.3	103.1
Wentz, Ind.	193	124	64.2	1545	8.01 9	4.7 76t	1	0.5	102.4
Bridgewater, Den.	198	139	70.2	1514	7.65 10	5.1 55	4	2.0	100.9
Jackson, Bal.	194	131	67.5	1686	8.69 9	4.6 49t	5	2.6	99.3
Herbert, LA-C	246	161	65.4	1771	7.20 14	5.7 72t	4	1.6	98.8
Mayfield, Cle.	173	116	67.1	1474	8.52 6	3.5 71t	3	1.7	97.8
Carr, L.V.	232	149	64.2	1946	8.39 10	4.3 61t	4	1.7	97.7
*M. Jones, N.E.	211	150	71.1	1472	6.98 7	3.3 75t	6	2.8	89.6
Tannehill, Ten.	202	128	63.4	1467	7.26 6	3.0 51	4	2.0	86.8
Roethlisberger, Pit.	235	153	65.1	1515	6.45 7	3.0 59	4	1.7	86.0
Brissett, Mia.	159	104	65.4	883	5.55 4	2.5 42	2	1.3	82.9
*Lawrence, Jac.	216	129	59.7	1465	6.78 7	3.2 58	8	3.7	75.5
*Mills, Hou.	139	88	63.3	912	6.56 5	3.6 67t	7	5.0	73.2
*Z. Wilson, NY-J	171	98	57.3	1117	6.53 4	2.3 54	9	5.3	62.9

AFC / LEADING PASSERS, RANKS

			Pct		Avg	ſ	Pct		Pct	Rating
Player, Team	Att	Comp	Comp	Yds	Gair	ı TD	TD	Long Int	Int	Points
Burrow, Cin.	12	12	2	7	1	3t	1	12t	14	1
Allen, Buf.	5	5t	10	4	8	2	3	3t	3	2
Mahomes, K.C.	2	1	4	2	6	1	2	14t	12	3
Wentz, Ind.	11	11	11	6	5	7t	6	1	1	4
Bridgewater, Den.	9	7	3	9	7	5t	5	5t	9	5
Jackson, Bal.	10	8	5	5	2	7t	7	10	10	6
Herbert, LA-C	1	2	7	3	10	3t	4	5t	4	7
Mayfield, Cle.	13	13	6	10	3	12t	10	3t	7	8
Carr, L.V.	4	5t	12	1	4	5t	8	5t	6	9
*M. Jones, N.E.	7	4	1	11	11	9t	11	11	11	10
Tannehill, Ten.	8	10	13	12	9	12t	14	5t	8	11
Roethlisberger, Pit.	3	3	9	8	15	9t	13	5t	5	12
Brissett, Mia.	15	14	8	16	16	15t	15	2	2	13
*Lawrence, Jac.	6	9	15	13	12	9t	12	14t	13	14
*Mills, Hou.	16	16	14	15	13	14	9	12t	15	15
*Z. Wilson, NY-J	14	15	16	14	14	15t	16	16	16	16

WEEK 6 / THROUGH MONDAY, OCTOBER 18, 2021

AFC / FOURTH-QUARTER PASSING LEADERS											
Rank	Player, Team	Att	Comp	Comp%	Yards	YPA	TD	TD%	Int	Int%	Rating
1)	Mahomes, K.C.	46	32	69.6	386	8.39	7	15.2	1	2.2	125.5
2)	Allen, Buf.	41	29	70.7	308	7.51	2	4.9	0	0.0	108.6
3)	Herbert, LA-C	69	43	62.3	591	8.57	5	7.2	1	1.4	107.8
4)	Bridgewater, Den.	54	40	74.1	480	8.89	4	7.4	3	5.6	102.4
5)	Wentz, Ind.	52	32	61.5	446	8.58	2	3.8	0	0.0	101.9
6)	Tannehill, Ten.	55	39	70.9	371	6.75	2	3.6	0	0.0	101.4
7)	Burrow, Cin.	41	30	73.2	351	8.56	4	9.8	3	7.3	100.8
8)	Tagovailoa, Mia.	16	13	81.3	148	9.25	1	6.3	1	6.3	100.0
9)	Carr, L.V.	52	33	63.5	477	9.17	2	3.8	1	1.9	98.0
10)	Jackson, Bal.	41	29	70.7	387	9.44	2	4.9	2	4.9	96.3
11)	Roethlisberger, Pit.	71	50	70.4	483	6.80	2	2.8	1	1.4	92.6
12)	Brissett, Mia.	42	28	66.7	264	6.29	2	4.8	1	2.4	89.8
13)	*Z. Wilson, NY-J	62	37	59.7	510	8.23	3	4.8	2	3.2	88.8
14)	*M. Jones, N.E.	59	37	62.7	359	6.08	4	6.8	2	3.4	88.2
15)	Mayfield, Cle.	42	23	54.8	286	6.81	1	2.4	1	2.4	74.1
16)	*Lawrence, Jac.	74	44	59.5	489	6.61	1	1.4	3	4.1	66.8
17)	*Mills, Hou.	48	30	62.5	281	5.85	1	2.1	3	6.3	59.5
AFC			_								
	Player, Team		_	Comp%		YPA			Int		Rating
1)	Carr, L.V.	56	38	67.9		12.13	5	8.9	2		124.0
2)	Wentz, Ind.	50	32	64.0	420	8.40	5	10.0	1		115.4
3)	Allen, Buf.	54	28	51.9	371	6.87	8	14.8	0		113.5
4)	Burrow, Cin.	51	37	72.5	456	8.94	4	7.8	2		109.6
5)	Herbert, LA-C	64	40	62.5	547	8.55	4	6.3	1		104.1
6)	Mahomes, K.C.	50	36	72.0	443	8.86	5	10.0	5	10.0	92.7
7)	*Mills, Hou.	39	25	64.1	299	7.67	3	7.7	2	5.1	
8)	Bridgewater, Den.	55	36	65.5	384	6.98	1	1.8	1	1.8	
9)	Roethlisberger, Pit.	71	43	60.6	505	7.11	4	5.6	3	4.2	83.4
10)	Brissett, Mia.	40	24	60.0	198	4.95	0	0.0	0	0.0	72.7
11)	*Z. Wilson, NY-J	40	21	52.5	264	6.60	1	2.5	1	2.5	71.3
12)	*M. Jones, N.E.	55	35	63.6	316	5.75	1	1.8	2	3.6	70.0
13)	Tannehill, Ten.	58	34	58.6	409	7.05	2	3.4	4	6.9	63.1
14)	*Lawrence, Jac.	53	23	43.4	313	5.91	1	1.9	1	1.9	61.3
15)	Jackson, Bal.	38	20	52.6	234	6.16	3	7.9	4	10.5	58.3
16)	Mayfield, Cle.	41	21	51.2	215	5.24	1	2.4	2	4.9	54.4

AFC	/ LEADING RUSHERS					
Rank	Player, Team	Att	Yards	_	Long	TD
1)	Henry, Ten.	162		4.8	76t	10
2)	Chubb, Cle.	90		5.8	52t	4
3)	Mixon, Cin.	111		4.3		3
4)	Taylor, Ind.	87		5.4		4
5)	J. Robinson, Jac.	84	460		58	5
6)	Jackson, Bal. (QB)	64	392	6.1	31	2
7)	*Harris, Pit.	102		3.8		2
8)	Hunt, Cle.	69	361		33	5
9)	Ekeler, LA-C	73	356		20	4
10)	Gordon, Den.	70	332	4.7	70t	2
11)	Harris, N.E.	81	331		35	3
12)	Singletary, Buf.	60		5.2	46t	1
13)	Edwards-Helaire, K.C.	65	304		17	0
14)	*J. Williams, Den.	65	300		49	1
15)	Ingram, Hou.	86	285	3.3	24	1
16)	Allen, Buf. (QB)	44	214	4.9	22	2
17)	Murray, Bal.	59	212	3.6	14t	4
18)	Moss, Buf.	54	208		17	3
19)	Mahomes, K.C. (QB)	26	184	7.1	23	1
20)	Gaskin, Mia.	39	176	4.5	18	0
21)	Jacobs, L.V.	54	175	3.2	15t	4
22)	T. Williams, Bal.	31	170	5.5	35t	1
23)	*Michael Carter, NY-J	47	165	3.5	14	2
24)	Darre. Williams, K.C.	47	161	3.4	11	4
25)	Barber, L.V.	37	143	3.9	27	1
26)	Tannehill, Ten. (QB)	19	133	7.0	28	2
27)	*Lawrence, Jac. (QB)	26	121	4.7	12	2
28)	Brown, Mia.	30	115	3.8	24t	1
29)	Hyde, Jac.	24	108	4.5	18	0
30)	Hines, Ind.	26	101	3.9	11	1
31)	Mack, Ind.	25	97	3.9	22	0
32t)	Freeman, Bal.	16	95	5.9	31	1
32t)	T. Johnson, NY-J	26	95	3.7	17	1
34)	Drake, L.V.	28	91	3.3	18t	1
35)	Lindsay, Hou.	36	89	2.5	35	1
36)	Perine, Cin.	20	87	4.4	13	0
37)	D. Johnson, Hou.	20	79	4.0	10	0
38)	Mayfield, Cle. (QB)	20	75	3.8	12	1
39)	Wentz, Ind. (QB)	18	74	4.1	14	0
40)	Coleman, NY-J	21	73	3.5	17	0
41)	Herbert, LA-C (QB)	21	72	3.4	11	1
42)	Bridgewater, Den. (QB)	15	66	4.4	13	0
43)	*Rountree III, LA-C	24	60	2.5	13	0
44)	Brissett, Mia. (QB)	16	57	3.6	19	1
45)	T. Taylor, Hou. (QB)	5	55	11.0	29	1
46)	Ahmed, Mia.	21	49	2.3	8	0
47)	*Stevenson, N.E.	17	48	2.8	11	1
48)	Hill, K.C. (WR)	4	45	11.3	15	0
49)	Burrow, Cin. (QB)	17	44		9	0
	McNichols, Ten.	7	38	5.4	11	0
	White, N.E.	10	38		10	1
, ,	•					

WEEK 6 / THROUGH MONDAY, OCTOBER 18, 2021

AFC .	/ THIRD-AND-ONE RUSHING	LEADERS		
Rank	Player, Team	Att	FD	Pct
1t)	Harris, N.E.	4	4	100.0
1t)	Brissett, Mia.	3	3	100.0
1t)	Burton, K.C.	3	3	100.0
1t)	Henry, Ten.	3	3	100.0
1t)	Coleman, NY-J	2	2	100.0
1t)	*Harris, Pit.	2	2	100.0
1t)	Herbert, LA-C	2	2	100.0
1t)	Hunt, Cle.	2	2	100.0
1t)	Jackson, Bal.	2	2	100.0
1t)	*M. Jones, N.E.	2	2	100.0
1t)	*Mills, Hou.	2	2	100.0
1t)	Darre. Williams, K.C.	2	2	100.0
13)	Taylor, Ind.	6	5	83.3
14t)	Carr, L.V.	4	3	75.0
14t)	Tannehill, Ten.	4	3	75.0
16)	Allen, Buf.	3	2	66.7
17)	Ingram, Hou.	7	4	57.1
18)	Mixon, Cin.	6	3	50.0

WEEK	6 / THROUGH MONDAY,	OCTOBER	18,	2021			
	,						
	/ LEADERS IN RECEPTION	ONS	D = =	W	7	T	mp.
	Player, Team			Yards			
7)	Hill, K.C.		46		12.9		
∠) 2\	Cooks, Hou. Allen, LA-C		40 39		12.0 10.7		
3) 4)	Allen, LA-C						1
± /	Kelce, K.C. (TE) Diggs, Buf.		30 37	468 463 301	12.3	61	
5L)	*Waddle Mia		37	201	0 1	36	3
71	*Waddle, Mia. Meyers, N.E.		36		8.1 9.6		0
/ / 0+ \	Androwa Pol (TE)		34		13.8		
	Andrews, Bal. (TE) D. Johnson, Pit.		34		11.1		
	*Harris, Pit. (RB)		34		7.2		
	Williams, LA-C		33	100	15 1	72t	6
	Sutton, Den.		33	171	14.3	55	2
	Waller, L.V. (TE)		33		11.5		2
	Beasley, Buf.		33		9.2		
	Brown, Bal.		32			49t	
	Pittman, Ind.			403			
	Renfrow, L.V.		31		11.0		
	Gesicki, Mia. (TE)		30		11.4		
	Fant, Den. (TE)		30		9.1		
	M. Jones, Jac.		28		12.3		3
	Boyd, Cin.		28		10.4		
	*Chase, Cin.		27		20.5		
	Ekeler, LA-C (RB)		27		9.0		3
	Shenault, Jac.		26		11.8		
	Hardman, K.C.		26		10.0		
	T. Patrick, Den.		25		13.8		
	Sanders, Buf.		24		17.2		
	Gaskin, Mia. (RB)		24		5.7		
	Claypool, Pit.		22		16.3		1
	Henry, N.E. (TE)		22		11.0		
	Knox, Buf. (TE)		21		13.6		
	Cook, LA-C (TE)		21	235			
	Ruggs III, L.V.		20		22.3		
	C. Davis, NY-J		20		15.1		
	Hunt, Cle. (RB)		20		8.1		0
	Watkins, Bal.		18		16.2		
	Bourne, N.E.		18		15.7		
	Pascal, Ind.		18		11.3		3
	Higgins, Cin.		18		10.8		
	*Freiermuth, Pit. (7	ΓE)	18		8.8		1
	Parker, Mia.	,	17		14.2		
	Agholor, N.E.		17		13.2		1
	A.J. Brown, Ten.						
	Arnold, CarJac. (1	re)	17	221 204	12.0	19	0
	McNichols, Ten. (RB)		17		9.4		
	J. Robinson, Jac. (F			116			
	Berrios, NY-J	,	16		9.8	27	0
	Henry, Ten. (RB)		16	138		16	0
47t)	J. Smith, N.E. (TE)		16	124	7.8	23	1
	Edwards, L.V.		15		20.2	51	0
	Njoku, Cle. (TE)		15	266	17.7	71t	1
	Ju. Jones, Ten.		15		17.5	51	0
	Taylor, Ind. (RB)		15		14.0	76t	1
	Drake, L.V. (RB)		15		11.8	31t	1
	Hines, Ind. (RB)		15	133	8.9	36	0
	Smith-Schuster, Pit.	•	15	129		24	0
- /			-				-

AFC / RECEIVING YARDAGE LEADERS

AFC .	/ RECEIVING YARDAGE LEADERS					
Rank	Player, Team	Yards	Rec	Avg	Long	TD
1)	Hill, K.C.	592	46	12.9	75t	5
2)	*Chase, Cin.	553	27	20.5	70t	5
3)	Williams, LA-C	498	33	15.1	72t	6
4)	Brown, Bal.	486	32	15.2	49t	5
5)	Cooks, Hou.	481	40	12.0	52	1
6)	Sutton, Den.	471	33	14.3	55	2
7t)	Andrews, Bal. (TE)	468	34	13.8	41	3
7t)	Kelce, K.C. (TE)	468	38	12.3	46t	4
9)	Diggs, Buf.	463	37	12.5	61	2
10)	Ruggs III, L.V.	445	20	22.3	61t	2
11)	Allen, LA-C	419	39	10.7	42	1
12)	Sanders, Buf.	413	24	17.2	41	4
13)	Pittman, Ind.	403	31	13.0	42t	1
14)	Waller, L.V. (TE)	378	33	11.5	33	2
	D. Johnson, Pit.	376	34	11.1	50t	3
16)	Claypool, Pit.	358	22	16.3	59	1
L7)	Meyers, N.E.	346	36	9.6	27	0
18)	T. Patrick, Den.	344	25	13.8	31	3
19)	M. Jones, Jac.	343	28	12.3	33	3
	Gesicki, Mia. (TE)	342		11.4		1
21)		341	31	11.0	27	2
22)		306		11.8		0
23t)	Beasley, Buf.	303	33	9.2	29t	1
	Edwards, L.V.	303	15	20.2	51	0
25)	C. Davis, NY-J	302	20	15.1	53t	3
26)	*Waddle, Mia.	301		8.1		3
27)	Watkins, Bal.	292	18	16.2	49	0
28)		290	28	10.4	33	1
29)	Knox, Buf. (TE)	286	21	13.6	53t	5
30)	Bourne, N.E.	282	18	15.7	75t	2
	Fant, Den. (TE)	273				3
32)		266	15	17.7	71t	1
33)	· , ,	263		17.5		0
34)	· · · · · · · · · · · · · · · · · · ·	261		10.0		1
35)	*Harris, Pit. (RB)	244		7.2		
	Ekeler, LA-C (RB)	242		9.0		3
	Parker, Mia.	242		14.2		1
38)	Henry, N.E. (TE)	241		11.0		3
39)	Cook, LA-C (TE)	235		11.2		2
40)	Peoples-Jones, Cle.	228		17.5		2
41)	-	224		13.2		1
42)	A.J. Brown, Ten.	221		13.0		1
43)	Taylor, Ind. (RB)	210		14.0	76t	1
,	Arnold, CarJac. (TE)	204		12.0		0
	Pascal, Ind.	204		11.3		3
46)		203		14.5		0
47)	Higgins, Cin.	194		10.8		2
48)		186		13.3		1
,	Drake, L.V. (RB)	177		11.8		
	Pringle, K.C.	170		14.2		2
50)	1111910, 10.0.	1/0	12		100	4

WEEK 6 / THROUGH MONDAY, OCTOBER 18, 2021

AFC /	/ THIRD-DOWN RECEIVING LEAD	ERS				
Rank	Player, Team	Rec	Yards	Avg L	ong T	'D
	Cooks, Hou.	14	233	16.6	52	1
	Hill, K.C.	13		12.7	44t	2
	Renfrow, L.V.	13	150		25	2
	Allen, LA-C	12			42	0
	*Chase, Cin.	11				0
	Diggs, Buf.	11			61	1
	*Waddle, Mia.	11			14	0
	Fant, Den. (TE)	11		7.2	12	1
	Meyers, N.E.	10			27	0
	Pittman, Ind.	10			42	0
	Boyd, Cin.	10			22	1
	Gesicki, Mia. (TE)	10			20	0
	Kelce, K.C. (TE)	9			23	1
	D. Johnson, Pit.	8			50t	2
	Waller, L.V. (TE)	8	127			1
		8	98	12.3	23	1
	Claypool, Pit.	8	96 87			
	*Harris, Pit. (RB)	7		10.9		1 2
	Williams, LA-C	7				1
	McNichols, Ten. (RB)	7			19	
	Arnold, CarJac. (TE)					0
	*Freiermuth, Pit. (TE)	7	48			0
	Bolden, N.E. (RB)	7			15	0
	Ruggs III, L.V.	6	225		61t	2
	M. Jones, Jac.	6			25t	1
	C. Moore, Hou.	6	104		67t	1
	Cook, LA-C (TE)	6			23	1
	Parker, Mia.	6	76	12.7	30	0
	Shenault, Jac.	6	68		20	0
	Henry, N.E. (TE)	6	54		13t	1
	Ju. Jones, Ten.	5	97	19.4	48	0
	P. Campbell, Ind.	5	85	17.0	51t	1
	T. Patrick, Den.	5	63		31	0
	Beasley, Buf.	5	61	12.2	29t	1
	Rogers, Ten.	5	57	11.4	20	1
	Gordon, Den. (RB)	5	51	10.2	21	0
	White, N.E. (RB)	5	42		26	0
	Hardman, K.C.	4		16.8	49	0
	Brown, Bal.	4		16.5	42t	2
	*C. Evans, Cin. (RB)	4		16.0	24t	1
	Duvernay, Bal.	4			19t	1
	Robinson, K.C.	4		12.8	24t	1
	Doyle, Ind. (TE)	4			24	0
	Knox, Buf. (TE)	4		12.5		3
	Uzomah, Cin. (TE)	4				2
	Firkser, Ten. (TE)	4		11.0	14	0
	Akins, Hou. (TE)	4		10.8		0
	Bourne, N.E.	4	43	10.8	15	0
	Sutton, Den.	4	43	10.8	16	0
	Peoples-Jones, Cle.	4	41	10.3	18	1
	Crowder, NY-J	4	40	10.0	13	0
	T. Johnson, NY-J (RB)	4	34	8.5	11	0
	A.J. Brown, Ten.	4	32	8.0	13	0
	Ebron, Pit. (TE)	4	32	8.0	19	0
	*J. Williams, Den. (RB)	4	31	7.8	10	0
	C. Davis, NY-J	4	30	7.5	13	1
	Ekeler, LA-C (RB)	4	26	6.5	14	0
37t)	Hunt, Cle. (RB)	4	24	6.0	11	0

WEEK 6 / THROUGH MONDAY, OCTOBER 18, 2021

AFC	/ LEADING SCORERS, NONKICKER						
Rank	Player, Team	TD	Rush	Rec	Ret	X2	Pts
1)	Henry, Ten. (RB)	10	10	0	0	1	62
2)	Ekeler, LA-C (RB)	7	4	3	0	1	44
3)	Williams, LA-C (WR)	6	0	6	0	1	38
4)	Hunt, Cle. (RB)	5	5	0	0	1	32
	Brown, Bal. (WR)	5	0	5	0	0	30
	*Chase, Cin. (WR)	5	0	5	0	0	30
5t)	Hill, K.C. (WR)	5	0	5	0	0	30
	Knox, Buf. (TE)	5	0	5	0	0	30
	J. Robinson, Jac. (RB)	5	5	0	0	0	30
5t)	- · · · · · · · · · · · · · · · · · · ·	5	4	1	0	0	30
	Chubb, Cle. (RB)	4	4	0	0	0	24
	*Harris, Pit. (RB)	4	2	2	0	0	24
	Jacobs, L.V. (RB)	4	4	0	0	0	24
	Kelce, K.C. (TE)		0	4	0	0	24
	Mixon, Cin. (RB)	4	3	1	0	0	24
	Moss, Buf. (RB)	4	3	1	0	0	24
	Murray, Bal. (RB)	4	4	0	0	0	24
	Sanders, Buf. (WR)	4	0 4	4 0	0	0	24 24
	Darre. Williams, K.C. (RB)	3		3	0	2	22
	Andrews, Bal. (TE) Alie-Cox, Ind. (TE)	3	0	3	0	0	18
	C. Davis, NY-J (WR)	3	0	3	0	0	18
	Fant, Den. (TE)	3	0	3	0	0	18
	Harris, N.E. (RB)	3	3	0	0	0	18
	Henry, N.E. (TE)	3	0	3	0	0	18
	D. Johnson, Pit. (WR)	3	0	3	0	0	18
	M. Jones, Jac. (WR)	3	0	3	0	0	18
	Pascal, Ind. (WR)	3	0	3	0	0	18
	T. Patrick, Den. (WR)	3	0	3	0	0	18
	Uzomah, Cin. (TE)	3	0	3	0	0	18
	*Waddle, Mia. (WR)	3	0	3	0	0	18
	Allen, Buf. (QB)	2	2	0	0	1	14
	Higgins, Cin. (WR)	2	0	2	0	1	14
	Parham, LA-C (TE)	2	0	2	0	1	14
	Agnew, Jac. (WR)	2	0	0	2	0	12
	Bourne, N.E. (WR)	2	0	2	0	0	12
	*Michael Carter, NY-J (RB)	2	2	0	0	0	12
	Chark, Jac. (WR)	2	0	2	0	0	12
	Cook, LA-C (TE)	2	0	2	0	0	12
35t)	Diggs, Buf. (WR)	2	0	2	0	0	12
35t)	Drake, L.V. (RB)	2	1	1	0	0	12
35t)	Duvernay, Bal. (WR)	2	0	1	1	0	12
35t)	Edwards-Helaire, K.C. (RB)	2	0	2	0	0	12
35t)	Fortson, K.C. (TE)	2	0	2	0	0	12
35t)	Gaskin, Mia. (RB)	2	0	2	0	0	12
35t)	Gordon, Den. (RB)	2	2	0	0	0	12
35t)	Jackson, Bal. (QB)	2	2	0	0	0	12
35t)		2	2	0	0	0	12
	Lindsay, Hou. (RB)	2	1	1	0	0	12
	Peoples-Jones, Cle. (WR)	2	0	2	0	0	12
	Pringle, K.C. (WR)	2	0	2	0	0	12
	Renfrow, L.V. (WR)	2	0	2	0	0	12
	Robinson, K.C. (WR)	2	0	2	0	0	12
	Ruggs III, L.V. (WR)	2	0	2	0	0	12
35t)		2	0	2	0	0	12
	Tannehill, Ten. (QB)	2	2	0	0	0	12
35t)	Waller, L.V. (TE)	2	0	2	0	0	12

AFC	/ LEADING SCORERS, KICKER	RS						
Rank	Player, Team		PAT		FG	Pct	Long	Pts
1)	Bass, Buf.		21/2	1	14/15	.933	52	63
2)	Tucker, Bal.		13/1	3	13/14	.929	66	52
3)	Folk, N.E.		9/1	1	14/15	.933	52	51
4)	Carlson, L.V.		13/1	4	12/14	.857	55	49
5)	McManus, Den.		12/1	2	12/12	1.000	47	48
6)	Bullock, Ten.		14/1	5	11/13	.846	46	47
7)	Boswell, Pit.		12/1	2	11/12	.917	56	45
8)	McLaughlin, Cle.		15/1	5	9/9	1.000	57	42
9)	Butker, K.C.		23/2	3	6/6	1.000	54	41
10)	Blankenship, Ind.		7/	8	11/14	.786	48	40
11)	*McPherson, Cin.		17/1	7	7/10	.700	53	38
12)	Sanders, Mia.		10/1	0	7/9	.778	50	31
13)	Vizcaino, LA-C		10/1	5	6/7	.857	46	28
14)	*Ammendola, NY-J		3/	4	6/7	.857	49	21
15)	Wright, Jac.		6/	7	3/4	.750	54	15
16)	Badgley, TenInd.		5/	6	1/ 2	.500	41	8
17)	Fairbairn, Hou.		1/	3	2/ 3	.667	33	7
18)	Lambo, Jac.		5/	7	0/3	.000		5

AFC / TOUCHBACKS ON KICKOFFS

	1000112110112 011 1120110112	
Rank	Player, Team	ΤB
1)	Butker, K.C.	25
2)	McManus, Den.	23
3)	Bass, Buf.	22
4)	Tucker, Bal.	20
5)	*McPherson, Cin.	19
6t)	Bullock, Ten.	17
6t)	Carlson, L.V.	17
8)	Bailey, N.E.	16
9t)	McLaughlin, Cle.	15
9t)	Sanchez, Ind.	15
9t)	Sanders, Mia.	15
12)	Boswell, Pit.	14
13)	Vizcaino, LA-C	13
14)	*Ammendola, NY-J	11
15)	Cooke, Jac.	9
16)	Lambo, Jac.	7
17)	Badgley, TenInd.	2
18)	Fairbairn, Hou.	1

WEEK 6 / THROUGH MONDAY, OCTOBER 18, 2021

AFC / MOST YARDS FROM SCRIMMAGE

AFC / MOST YARDS FROM SCRIMMAGE		Total		D116	shing	4	Pege	eivi	acr
Rank Player, Team	Varde	Att+Rec	λπα	Yards	_	-	Yards		_
1) Henry, Ten. (RB)	921	178	5.2		162	4.8	138	16	8.6
2) Taylor, Ind. (RB)	682	102	6.7	472	87	5.4	210		14.0
3) Hill, K.C. (WR)	637		12.7	45		11.3	592		12.9
4) *Harris, Pit. (RB)	632	136	4.6		102	3.8	244	34	
5) Ekeler, LA-C (RB)	598	100		356	73	4.9	244	27	9.0
	576		5.7	460		5.5		17	
6) J. Robinson, Jac. (RB)		101			84		116	13	
7) Mixon, Cin. (RB)	570	124	4.6		111	4.3	90		6.9
8) Chubb, Cle. (RB)	558	95	5.9	523	90	5.8	35	5	7.0
9) *Chase, Cin. (WR)	551		19.7	-2		-2.0	553		20.5
10) Hunt, Cle. (RB)	522	89	5.9	361	69	5.2	161	20	8.1
11) Williams, LA-C (WR)	498		15.1	0	0		498		15.1
12) Brown, Bal. (WR)	491		14.9	5	1	5.0	486		15.2
13) Cooks, Hou. (WR)	486		11.9	5	1	5.0	481		12.0
14) Sutton, Den. (WR)	471		14.3	0	0		471		14.3
15t) Andrews, Bal. (TE)	468		13.8	0	0				13.8
15t) Kelce, K.C. (TE)	468		12.3	0	0		468		12.3
17) Diggs, Buf. (WR)	463		12.5	0	0		463		12.5
18) Ruggs III, L.V. (WR)	454	22	20.6	9	2	4.5	445	20	22.3
19) Gordon, Den. (RB)	451	83	5.4	332	70	4.7	119	13	9.2
20) Sanders, Buf. (WR)	420	25	16.8	7	1	7.0	413	24	17.2
21) Allen, LA-C (WR)	419	39	10.7	0	0		419	39	10.7
22) Pittman, Ind. (WR)	411	33	12.5	8	2	4.0	403	31	13.0
23) D. Johnson, Pit. (WR)	401	35	11.5	25	1	25.0	376	34	11.1
24) Jackson, Bal. (QB)	392	64	6.1	392	64	6.1	0	0	
25) *J. Williams, Den. (RB)	390	79	4.9	300	65	4.6	90	14	6.4
26) Harris, N.E. (RB)	384	89	4.3	331	81	4.1	53	8	6.6
27) Claypool, Pit. (WR)	380	24	15.8	22	2	11.0	358	22	16.3
28) Waller, L.V. (TE)	378	33	11.5	0	0		378	33	11.5
29) Edwards-Helaire, K.C. (RB)	365	73	5.0	304	65	4.7	61	8	7.6
30) Singletary, Buf. (RB)	349	73	4.8	311	60	5.2	38	13	2.9
31) Meyers, N.E. (WR)	346	36	9.6	0	0		346	36	9.6
32) T. Patrick, Den. (WR)	344	25	13.8	0	0		344	25	13.8
33) M. Jones, Jac. (WR)	343	28	12.3	0	0		343		12.3
34) Gesicki, Mia. (TE)	342	30	11.4	0	0		342	30	11.4
35) Renfrow, L.V. (WR)	341	31	11.0	0	0		341	31	11.0
36) Shenault, Jac. (WR)	326	29	11.2	20	3	6.7	306	26	11.8
37) Moss, Buf. (RB)	317	64	5.0	208	54	3.9	109	10	10.9
38) Gaskin, Mia. (RB)	312	63	5.0	176	39	4.5	136	24	
39) Bourne, N.E. (WR)	310		15.5	28		14.0	282		15.7
40t) Beasley, Buf. (WR)	303	33		0	0		303	33	9.2
40t) Edwards, L.V. (WR)	303		20.2	0	0		303		20.2
40t) *Waddle, Mia. (WR)	303	38	8.0	2	1	2.0	301	37	
43) C. Davis, NY-J (WR)	302		15.1	0	0		302		15.1
44) Hardman, K.C. (WR)	294		9.8	33	4	8.3	261		10.0
45) Watkins, Bal. (WR)	292		16.2	0	0				16.2
46) Ingram, Hou. (RB)	291	90	3.2	285	86	3.3	6	4	1.5
47) Boyd, Cin. (WR)	291		10.4	203	0				10.4
47) BOyd, CIII. (WR) 48) Knox, Buf. (TE)	286		13.6	0	0		286		13.6
48) Knox, Bul. (1E) 49) Fant, Den. (TE)	286	30		0	0		273	30	9.1
50) Drake, L.V. (RB)	268	43		91	28	3.3	177		11.8
JU DIANE, H.V. (ND)	200	43	0.2	ラエ	20	3.3	1//	13	11.0

AFC .	/ LEADERS IN FIRST DOWNS			
	Player, Team	Rush	Rec	Tot
1)	Henry, Ten. (RB)	39	6	45
2)	Taylor, Ind. (RB)	31	7	38
3)	Hill, K.C. (WR)	2	31	
4)	Ekeler, LA-C (RB)	19	13 12	32
5)	*Harris, Pit. (RB)	19	12	31
6)	Hunt, Cle. (RB) Kelce, K.C. (TE)	21	9 29	30
7t)	Kelce, K.C. (TE)	0	29	29
7t)	J. Robinson, Jac. (RB) Chubb, Cle. (RB)	24	5	29
9t)	Chubb, Cle. (RB)	24	2	26
9t)	Mixon, Cin. (RB)	22	4	26
11t)	Andrews, Bal. (TE)	0	4 25	25
11t)	Diggs, Buf. (WR)	0		
13)	Jackson, Bal. (QB)	24	0	24
14t)	Allen, LA-C (WR)	0		
14t)	Williams, LA-C (WR)	0	23	23
	Sanders, Buf. (WR)	1	21	22
	Sutton, Den. (WR)	0		
	Brown, Bal. (WR)	1	20	21
	Cooks, Hou. (WR)	0		
	Gordon, Den. (RB)	15		
	Harris, N.E. (RB)	18		
	D. Johnson, Pit. (WR)	1	18	19
	Moss, Buf. (RB)	13	6	
	T. Patrick, Den. (WR)	0	19	19
	Pittman, Ind. (WR)	0		
	Allen, Buf. (QB)	18	0	18
	*Chase, Cin. (WR)	0	18	18
26t)	Gesicki, Mia. (TE)	0	18	18
	Claypool, Pit. (WR)	1	16	17
	Murray, Bal. (RB)	17	0	17
	*Waddle, Mia. (WR)	0	17	17
29t)	Waller, L.V. (TE)	0	17	17
	Darre. Williams, K.C. (RB)	14		
29t)	*J. Williams, Den. (RB)	15	2	17
35t)	Boyd, Cin. (WR)	0	16	16
35t)	Edwards-Helaire, K.C. (RB)	10	6	16
35t)	M. Jones, Jac. (WR)	0	16	16
38t)	*Michael Carter, NY-J (RB)	10	5	15
38t)	Meyers, N.E. (WR)	0		15
40t)	A.J. Brown, Ten. (WR)	0	14	14
40t)	Hardman, K.C. (WR)	1	13	14
40t)	Knox, Buf. (TE)	0	14	14
	Mahomes, K.C. (QB)	14	0	14
40t)	Renfrow, L.V. (WR)	0	14	14
	Ruggs III, L.V. (WR)	0	14	14
40t)	Shenault, Jac. (WR)	1	13	14
40t)	Singletary, Buf. (RB)	12	2	14
48t)	Agholor, N.E. (WR)	0	13	13
48t)	Beasley, Buf. (WR)	0	13	13
48t)	Cook, LA-C (TE)	0	13	13
48t)	C. Davis, NY-J (WR)	0	13	13
48t)	Edwards, L.V. (WR)	0	13	13
48t)	Fant, Den. (TE)	0	13	13
48t)	Ingram, Hou. (RB)	13	0	13
48t)	Parker, Mia. (WR)	0	13	13

AFC / LEADING PUNTERS

										0pp	Ret	In	Net
Rank	Player, Team	No	Yards	Lg	Avg	TB	Blk	Dwn	OB	Ret	Yds	20	Avg
1)	Cole, L.V.	27	1430	71	53.0	3	0	1	3	13	173	12	44.3
2)	Bailey, N.E.	21	1008	68	48.0	3	2	2	2	8	70	9	38.2
3)	Long, LA-C	19	908	69	47.8	1	0	3	1	12	112	7	40.8
4)	Morstead, NY-J	17	807	59	47.5	0	0	1	1	7	79	6	42.8
5)	Cooke, Jac.	26	1228	64	47.2	0	0	4	4	9	82	9	44.1
6)	Koch, Bal.	22	1030	57	46.8	1	0	2	2	10	86	8	42.0
7)	Sanchez, Ind.	21	976	57	46.5	0	0	1	4	11	75	8	42.9
8)	Huber, Cin.	25	1147	61	45.9	3	0	4	3	7	60	10	41.1
9)	Johnston, Hou.	29	1304	61	45.0	1	0	3	3	14	85	13	41.3
10)	*Harvin, Pit.	25	1122	63	44.9	1	0	3	5	11	82	11	40.8
11)	Martin, Den.	27	1211	68	44.9	2	0	5	3	7	73	15	40.7
12)	Haack, Buf.	16	715	60	44.7	3	1	2	3	5	12	5	37.8
13)	Gillan, Cle.	17	733	54	43.1	1	0	0	2	9	42	5	39.5
14)	Palardy, Mia.	26	1108	61	42.6	3	0	4	1	10	61	10	38.0

AFC / LEADING PUNTERS, NET AVERAGE

										Opp	Ret	In	Net	
Rank	Player, Team	No	Yards	Lg	Avg	TB	Blk	Dwn	OB	Ret	Yds	20	Avg	
1)	Cole, L.V.	27	1430	71	53.0	3	0	1	3	13	173	12	44.3	
2)	Cooke, Jac.	26	1228	64	47.2	0	0	4	4	9	82	9	44.1	
3)	Sanchez, Ind.	21	976	57	46.5	0	0	1	4	11	75	8	42.9	
4)	Morstead, NY-J	17	807	59	47.5	0	0	1	1	7	79	6	42.8	
5)	Koch, Bal.	22	1030	57	46.8	1	0	2	2	10	86	8	42.0	
6)	Johnston, Hou.	29	1304	61	45.0	1	0	3	3	14	85	13	41.3	
7)	Huber, Cin.	25	1147	61	45.9	3	0	4	3	7	60	10	41.1	
8)	Long, LA-C	19	908	69	47.8	1	0	3	1	12	112	7	40.8	
9)	*Harvin, Pit.	25	1122	63	44.9	1	0	3	5	11	82	11	40.8	
10)	Martin, Den.	27	1211	68	44.9	2	0	5	3	7	73	15	40.7	
11)	Gillan, Cle.	17	733	54	43.1	1	0	0	2	9	42	5	39.5	
12)	Bailey, N.E.	21	1008	68	48.0	3	2	2	2	8	70	9	38.2	
13)	Palardy, Mia.	26	1108	61	42.6	3	0	4	1	10	61	10	38.0	
14)	Haack, Buf.	16	715	60	44.7	3	1	2	3	5	12	5	37.8	

AFC / PUNT RETURN LEADERS

Rank	Player, Team	Ret	FC	Yards	Avg	Long	TD
1)	Duvernay, Bal.	14	8	233	16.6	42	0
2)	Rogers, Ten.	10	9	120	12.0	22	0
3)	D. Spencer, Den.	10	6		10.8	25	0
4)	Olszewski, N.E.	10	3	103	10.3	23	0
5)	*Felton, Cle.	20	0	200	10.0	24	0
6)	McCloud, Pit.	10	7	83	8.3	15	0
7)	McKenzie, Buf.	13	4	97	7.5	20	0
8)	Renfrow, L.V.	11	9	81	7.4	17	0
9)	D. Phillips, Cin.	12	7	88	7.3	16	0
10)	Hines, Ind.	8	5	44	5.5	13	0
11)	Roberts, Hou.	8	2	33	4.1	11	0

AFC / KICKOFF RETURN LEADERS

Rank	Player, Team	Ret	Yards	Avg	Long	TD
1)	Agnew, Jac.	11	305	27.7	102t	1
2)	McKenzie, Buf.	9	244	27.1	75	0
3)	McCloud, Pit.	13	321	24.7	40	0
4)	Pringle, K.C.	14	344	24.6	33	0
5)	B. Wilson, Cin.	10	238	23.8	44	0
6)	*Schwartz, Cle.	8	189	23.6	35	0
7)	Roberts, Hou.	18	386	21.4	38	0
8)	D. Spencer, Den.	8	142	17.8	23	0

WEEK 6 / THROUGH MONDAY, OCTOBER 18, 2021

AFC / LEADERS I	N INTERCEPTIONS
-----------------	-----------------

AFC / LEADERS IN INTERCEPTIONS					
Rank Player, Team	Int	Yards	Avg	Long	TD
1) L. Wilson, Cin.	4	31	7.8	18	0
2t) Hyde, Buf.	3	37	12.3	26t	1
2t) Byard, Ten.	3	28	9.3	16	0
4t) Mathieu, K.C.	2	50	25.0	34t	1
4t) Ju. Reid, Hou.	2	45	22.5	24	0
4t) Poyer, Buf.	2	43	21.5	26	0
4t) L. Johnson, Hou.	2	32	16.0	32	0
4t) *Samuel Jr., LA-C	2	26	13.0	26	0
4t) White, LA-C	2	22	11.0	22	0
4t) Leonard, Ind.	2	8	4.0	4	0
4t) J. Jackson, N.E.	2	1	0.5	1	0
4t) Averett, Bal.	2	0	0.0	0	0
13t) Roberts, Mia.	1	85	85.0	85t	1
13t) *Sterns, Den.	1	46	46.0	46	0
13t) Awuzie, Cin.	1	42	42.0	42	0
13t) *Moehrig, L.V.	1	35	35.0	35	0
13t) Simmons, Den.	1		35.0	35	0
13t) K. Moore, Ind.	1		32.0	32	0
13t) Dugger, N.E.	1		29.0	29	0
13t) J. Johnson, Buf.	1		25.0	25	0
13t) Wingard, Jac.	1		23.0	23	0
13t) D. McCourty, N.E.	1		22.0	22	0
13t) Hargreaves III, Hou.	1		18.0	18	0
13t) Mullen, L.V.	1		18.0	18	0
13t) Te. Edmunds, Pit.	1		15.0	15	0
13t) James, LA-C	1		15.0	15	0
13t) Matakevich, Buf.	1		15.0	15	0
13t) Wallace, Buf.	1		14.0	14	0
13t) Fulton, Ten.	1		13.0	13	0
13t) Rodgers, Ind.	1		12.0	12	0
13t) Lawson, L.VJac.	1		11.0	11	0
13t) K. Jackson, Den.	1		7.0	7	0
13t) Abram, L.V.	1		6.0	6	0
13t) Edmunds, Buf.	1		4.0	4	0
13t) *Rousseau, Buf.	1	3			0
13t) Howard, Mia.	1	1		1	0
13t) Kirksey, Hou.	1	1			0
13t) Phillips, N.E.	1	1		1	0
	1	0	0.0	0	0
13t) Elliott, Bal.	1	0		0	0
13t) Facyson, LA-C-L.V. 13t) Gilman, LA-C	1	0	0.0	0	0
	1				
13t) Hughes, K.C.	1	0	0.0		0
13t) J. Jones, N.E.	1	0	0.0	0	0
13t) Pierre, Pit.		0	0.0	0	0
13t) Smith, Cle.	1	0	0.0	0	0
13t) *Surtain II, Den.	1	0	0.0		0
13t) Wharton, K.C.	1	0			0
13t) Williams, Cle.	1	0	0.0	0	0
13t) Willis, Ind.	1	0	0.0		0
13t) Young, Bal.	1	0	0.0	0	0

AFC /	LEADERS IN SACKS	
	Player, Team	Sacks
1)	Garrett, Cle. (DE)	8.0
2)	T. Watt, Pit. (LB)	7.0
3t)	Judon, N.E. (LB)	6.5
2+1	Inndry Ton (ID)	6.5
5)	Hendrickson, Cin. (DE)	5.5
6)	Crosby, L.V. (DE)	5.0
7)	Miller, Den. (LB)	4.5
8)	Greenard, Hou. (DE)	4.0
9t.)	Hendrickson, Cin. (DE) Crosby, L.V. (DE) Miller, Den. (LB) Greenard, Hou. (DE) Bosa, LA-C (DE)	3.5
9±)	Quinn. Williams, NY-J (DT)	
	Clowney, Cle. (DE)	3.0
11t)		3.0
	Franklin-Myers, NY-J (DE)	3.0
	B. Hill, Cin. (DE)	3.0
	Mercilus, Hou. (DE)	3.0
11+)	*Oweh, Bal. (LB)	3.0
11+)	*Rousseau, Buf. (DE)	3.0
	Uche, N.E. (LB)	3.0
	Adeniyi, Ten. (LB)	2.5
		2.5
	J. Allen, Jac. (LB)	2.5
	Ogbah, Mia. (DE)	2.5
19L)	Simmons, Ten. (DE)	
19L)	Thomas, L.V. (DE) Bowser, Bal. (LB)	2.5
241)	Bowser, Bal. (LB)	2.0
241)	Buckner, Ind. (DT)	2.0
	Bush, Pit. (LB)	2.0
241)	Fackrell, LA-C (LB)	2.0
	Gotsis, Jac. (DE)	2.0
241)	Heyward, Pit. (DE)	2.0
	Houston, Bal. (LB)	2.0
24t)		2.0
24t)	Jefferson, L.V. (DT)	
	A. Johnson, Den. (LB)	2.0
24t)	Br. Jones, Mia. (DB)	
24t)	Jones, K.C. (DE)	2.0
24t)	Lotulelei, Buf. (DT)	2.0
	Muhammad, Ind. (DE)	2.0 2.0
24t)	Ngakoue, L.V. (DE)	
	Philon, L.V. (DT)	2.0
	Reed, Den. (LB)	2.0
	*Sterns, Den. (DB)	2.0
	Turay, Ind. (DE)	
	Wilkins, Mia. (DE)	2.0
	Young, Bal. (DB)	2.0
	Autry, Ten. (DE)	1.5
	*Basham Jr., Buf. (DE)	1.5
	Highsmith, Pit. (LB)	1.5
45t)	Hubbard, Cin. (DE)	1.5
45t)	James, LA-C (DB)	1.5
45t)	Lewis, Ind. (DE)	1.5
45t)	McKinley, Cle. (DE)	1.5
45t)	Nassib, L.V. (DE)	1.5
45t)	*Phillips, Mia. (LB)	1.5 1.5
45t)	Smoot, Jac. (DE)	1.5
45t)	Tillery, LA-C (DT)	1.5
45t)	Willis, Ind. (DB)	1.5

WEEK 6 / THROUGH MONDAY, OCTOBER 18, 2021

AFC /	FUMBLE RECOVERIES			
Rank	Player, Team	TotRec	OffRec	DefRec
1)	Carr, L.V.	4	4	0
2)	Leonard, Ind.	3	1	2
3t)	Allen, Buf.	2	2	0
3t)	Brissett, Mia.	2	2	0
3t)	Davis, LA-C	2	0	2
3t)	Dulin, Ind.	2	0	2
3t)	Duvernay, Bal.	2	2	0
3+)	Jackson Ral	2	2	Λ

50,	David, Mi C	2	U	
3t)	Dulin, Ind.	2	0	2
3t)	Duvernay, Bal.	2	2	0
3t)	Jackson, Bal.	2	2	0
3t)	Mahomes, K.C.	2	2	0
3t)	Milano, Buf.	2	0	2
3t)	*Mills, Hou.	2	2	0
3t)	Perryman, L.V.	2	0	2
3t)	Sieler, Mia.	2	0	2
3t)	Simpson, L.V.	2	2	0
3t)	*Z. Wilson, NY-J	2	2	0

WEEK 6 / THROUGH MONDAY, OCTOBER 18, 2021

AFC	/	OFFENSIVE	FUMBLE	RECOVERIES

AFC .	OFFENSIVE FUMBLE REC	COVERTES				
Rank	Player, Team	Ret	Yards	Avg	Long	TD
1)	Carr, L.V.	4	0	0.0	0	0
2t)	Duvernay, Bal.	2	2	1.0	2t	1
2t)	Allen, Buf.	2	0	0.0	0	0
2t)	Brissett, Mia.	2	0	0.0	0	0
2t)	Jackson, Bal.	2	0	0.0	0	0
2t)	Mahomes, K.C.	2	0	0.0	0	0
2t)	*Mills, Hou.	2	0	0.0	0	0
2t)	Simpson, L.V.	2	0	0.0	0	0
2t)	*Z. Wilson, NY-J	2	0	0.0	0	0
10t)	*Holland, Mia.	1	3	3.0	3	0
10t)	Ingold, L.V.	1	1	1.0	1	0
10t)	Andrews, N.E.	1	0	0.0	0	0
10t)	Cannon, Hou.	1	0	0.0	0	0
10t)	C. Davis, NY-J	1	0	0.0	0	0
10t)	Durant, N.E.	1	0	0.0	0	0
10t)	*Felton, Cle.	1	0	0.0	0	0
10t)	Gaskin, Mia.	1	0	0.0	0	0
10t)	Gillan, Cle.	1	0	0.0	0	0
10t)	Griffin, NY-J	1	0	0.0	0	0
10t)	Guyton, LA-C	1	0	0.0	0	0
10t)	Jackson, Mia.	1	0	0.0	0	0
10t)	Leonard, Ind.	1	0	0.0	0	0
10t)	McCloud, Pit.	1	0	0.0	0	0
	McKinnon, K.C.	1	0		0	0
	Mixon, Cin.	1	0	0.0	0	0
10t)	Njoku, Cle.	1	0	0.0	0	0
10t)	Okorafor, Pit.	1	0	0.0	0	0
10t)	Oliver, Bal.	1	0	0.0	0	0
10t)	Roberts, Hou.	1	0	0.0	0	0
10t)	Roethlisberger, Pit.	1	0	0.0	0	0
10t)	Sanders, Buf.	1	0	0.0	0	0
	Shenault, Jac.	1	0	0.0	0	0
10t)	J. Smith, N.E.	1	0	0.0	0	0
10t)	Tannehill, Ten.	1	0	0.0	0	0
	Wesco, NY-J	1	0	0.0	0	0
10t)	Da. Williams, Buf.	1	0	0.0	0	0

WEEK 6 / THROUGH MONDAY, OCTOBER 18, 2021

AFC / DEFENSIVE FUMBLE RECOVERIES

	/ DEFENSIVE FUMBLE RECOVERI Player, Team		Yards	λπα	Long	תיח
1t)	Davis, LA-C	2		17.0	20	0
,	Leonard, Ind.	2		14.5	21	0
1t)	•	2		1.0	1	0
1t)	Dulin, Ind.	2		0.0	0t	1
	Milano, Buf.	2		0.0	0	0
	Sieler, Mia.	2		0.0	0	0
7t)	D. Phillips, NY-J	1		34.0	34	0
	Byard, Ten.	1		30.0	30t	1
	Ya-Sin, Ind.	1		13.0	13	0
7t)	A. Johnson, Den.	1		10.0	10	0
7t)	Br. Jones, Mia.	1	3	3.0	3	0
7t)	Bush, Pit.	1	0	0.0	0	0
,	*Carter II, NY-J	1	0	0.0		0
7t)		1		0.0	0	0
	Fackrell, LA-C	1	0	0.0	0	0
		1	0	0.0	0	0
	Ferguson, Mia. Heyward, Pit.	1	0	0.0	0	0
	Howard, Mia.	1	0	0.0	0	0
	J. Johnson, N.OHou.	1	0	0.0	0	0
	T. Jones, Buf.	1				0
	Klein, Buf.	1	0	0.0	0	0
,		1		0.0	0	0
	S. Lawson, NY-J	1	0			0
	McDowell, Cle.	1	0	0.0	0	0
	Niemann, K.C.	1	0	0.0	0	0
	*Oweh, Bal.		0	0.0	0	
7t)	*Paye, Ind.	1	0	0.0	0	0
7t)	Philon, L.V.	1	0	0.0	0	0
7t)	•	1	0	0.0	0	0
7t)	Rankins, NY-J	1	0	0.0	0	0
7t)	Reed, Den.	1	0	0.0	0	0
	A. Smith, Buf.	1	0	0.0	0	0
,	Sneed, K.C.	1	0	0.0	0	0
7t)	Takitaki, Cle.	1	0	0.0	0	0
	Van Noy, N.E.	1	0	0.0	0	0
7t)	T. Watt, Pit.	1		0.0	0	0
	White, Buf.	1		0.0	0	0
,	B. Williams, Bal.	1		0.0	0	0
	Willis, Ind.	1	0		0	0
	Kirksey, Hou.	1		-1.0	-1	0
7t)	Judon, N.E.	1	-6	-6.0	-6	0

WEEK 6 / THROUGH MONDAY, OCTOBER 18, 2021

NFC /	LEADING	PASSERS
-------	---------	---------

			Pct		Avg	Pct		Pct	Rating
Player, Team	Att	Comp	Comp	Yds	Gain TD	TD Long	Int	Int	Points
Wilson, Sea.	125	90	72.0	1196	9.57 10	8.0 69t	1	0.8	125.3
Stafford, LA-R	200	139	69.5	1838	9.19 16	8.0 75t	4	2.0	116.6
K. Murray, Ariz	195	144	73.8	1741	8.93 14	7.2 77t	4	2.1	116.2
Prescott, Dal.	216	158	73.1	1813	8.39 16	7.4 49t	4	1.9	115.0
J. Winston, N.O.	116	70	60.3	892	7.69 12	10.3 72t	3	2.6	108.1
Brady, T.B.	267	183	68.5	2064	7.73 17	6.4 62t	3	1.1	108.0
Cousins, Min.	239	166	69.5	1769	7.40 13	5.4 64t	2	0.8	105.4
Aa. Rodgers, G.B.	186	124	66.7	1436	7.72 12	6.5 59	3	1.6	104.6
Ryan, Atl.	204	141	69.1	1332	6.53 10	4.9 42t	3	1.5	97.1
Garoppolo, S.F.	118	78	66.1	925	7.84 5	4.2 79t	2	1.7	96.9
Hurts, Phi.	208	130	62.5	1480	7.12 8	3.8 91	4	1.9	88.6
Goff, Det.	238	159	66.8	1505	6.32 7	2.9 46	4	1.7	86.9
Heinicke, Was.	198	126	63.6	1390	7.02 9	4.5 73t	6	3.0	86.9
D. Jones, NY-G	208	130	62.5	1524	7.33 4	1.9 54t	4	1.9	83.1
Darnold, Car.	224	137	61.2	1573	7.02 7	3.1 57t	7	3.1	79.7
*Fields, Chi.	99	53	53.5	632	6.38 2	2.0 64	3	3.0	67.4

NFC / LEADING PASSERS, RANKS

			Pct		Avg		Pct		Pct	Rating
Player, Team	Att	Comp	Comp	Yds	Gain	TD	TD Long	Int	Int	Points
Wilson, Sea.	13	13	3	13	1	8t	2t	1	1	1
Stafford, LA-R	9	7	4	2	2	2t	2t	9t	11	2
K. Murray, Ariz	11	5	1	5	3	4	5	9t	12	3
Prescott, Dal.	5	4	2	3	4	2t	4	9t	8	4
J. Winston, N.O.	15	15	15	15	8	6t	1	4t	13	5
Brady, T.B.	1	1	7	1	6	1	7	4t	3	6
Cousins, Min.	2	2	5	4	9	5	8	2t	2	7
Aa. Rodgers, G.B.	12	12	9	10	7	6t	6	4t	5	8
Ryan, Atl.	8	6	6	12	14	8t	9	4t	4	9
Garoppolo, S.F.	14	14	10	14	5 3	14	11	2t	7	10
Hurts, Phi.	6t	9t	12t	9	11 3	11	12	9t	9t	11
Goff, Det.	3	3	8	8	16 1	12t	14	9t	6	12
Heinicke, Was.	10	11	11	11	13 1	10	10	15	14t	13
D. Jones, NY-G	6t	9t	12t	7	10 1	15	16	9t	9t	14
Darnold, Car.	4	8	14	6	12	12t	13	16	16	15
*Fields, Chi.	16	16	16	16	15 1	17t	15	4t	14t	16

WEEK 6 / THROUGH MONDAY, OCTOBER 18, 2021

NFC .	/ FOURTH-QUARTER PA	ASSING LE	ADERS								
Rank	Player, Team	Att	Comp	Comp%	Yards	YPA	TD	TD%	Int	Int%	Rating
1)	Stafford, LA-R	35	27	77.1	314	8.97	4	11.4	0	0.0	141.8
2)	K. Murray, Ariz	27	23	85.2	270	10.00	2	7.4	0	0.0	133.0
3)	Wilson, Sea.	30	20	66.7	253	8.43	2	6.7	0	0.0	115.0
4)	J. Winston, N.O.	22	13	59.1	217	9.86	4	18.2	1	4.5	113.1
5)	Brady, T.B.	70	50	71.4	529	7.56	4	5.7	0	0.0	112.1
6)	Garoppolo, S.F.	21	13	61.9	176	8.38	1	4.8	0	0.0	104.5
7)	Hurts, Phi.	54	33	61.1	411	7.61	3	5.6	0	0.0	103.2
8)	Prescott, Dal.	44	29	65.9	314	7.14	2	4.5	0	0.0	101.9
9)	Darnold, Car.	64	41	64.1	467	7.30	3	4.7	1	1.6	95.0
10)	Goff, Det.	100	69	69.0	697	6.97	2	2.0	1	1.0	91.1
11)	Heinicke, Was.	61	38	62.3	461	7.56	4	6.6	3	4.9	86.9
12)	Ryan, Atl.	51	37	72.5	330	6.47	2	3.9	2	3.9	86.2
13)	D. Jones, NY-G	69	41	59.4	440	6.38	1	1.4	0	0.0	83.0
14)	Smith, Sea.	28	19	67.9	181	6.46	1	3.6	1	3.6	82.6
15)	Cousins, Min.	75	49	65.3	558	7.44	0	0.0	1	1.3	82.0
16)	Aa. Rodgers, G.B.	35	17	48.6	251	7.17	1	2.9	0	0.0	82.0
17)	*Lance, S.F.	24	12	50.0	138	5.75	1	4.2	0	0.0	81.6
18)	Glennon, NY-G	18	10	55.6	116	6.44	1	5.6	1	5.6	70.6
19)	*Fields, Chi.	26	13	50.0	135	5.19	1	3.8	1	3.8	62.2
MEC	/ THIRD-DOWN PASSIN	יכי ד הצט הם מ									
	Player, Team		_	Comp&	Yards	YPA	תיד	אַרוד	Int	Tn+≥	Rating
1)	K. Murray, Ariz	45	31	_				15.6	1		128.8
2)	Stafford, LA-R	43				10.47		7.0	0		121.3
3)	Ryan, Atl.	58				7.45		8.6	1		116.5
4)	J. Winston, N.O.	34			283	8.32		17.6	1		113.1
5)	Prescott, Dal.	50			477			6.0	1		111.8
6)	Aa. Rodgers, G.B.	47			399	8.49		8.5	1		108.4
7)	Cousins, Min.	68		70.6	520	7.65		4.4			107.5
8)	Garoppolo, S.F.	28			272	9.71		7.1			105.1
9)	Hurts, Phi.	48		54.2	359	7.48		4.2	0		92.3
10)	Brady, T.B.	53			362	6.83		7.5	2	3.8	88.7
11)	D. Jones, NY-G	54			470	8.70		0.0	0	0.0	86.2
12)	Goff, Det.	53			312	5.89		3.8	1	1.9	83.2
13)	Darnold, Car.	53		56.6	273	5.15	2	3.8	2	3.8	67.6
14)	Heinicke, Was.	48		52.1	275	5.73	2	4.2	2	4.2	65.9
- /	,				5		_		_		

WEEK 6 / THROUGH MONDAY, OCTOBER 18, 2021

NFC	/ LEADING RUSHERS					
	Player, Team	Att	Yards	Avq	Long	TD
1)	Elliott, Dal.	102			47	5
2)	Jones, G.B.	83	385		57	2
3)	Henderson, LA-R	81	372		29	4
4)	Kamara, N.O.	94	368			
,	Cook, Min.	80	366		23	2
5t)		61	366		28	1
7)	Gibson, Was.	89		4.0	27	3
8)	Fournette, T.B.	78	332		21	3
9)	Edmonds, Ariz	53	316		54	0
	Montgomery, Chi.	69	309		41	3
	Hurts, Phi. (QB)	53	300		27	5
	*Hubbard, Car.	72	281		26	1
13)		72	272		16	5
14)	•	57	272		24	0
		68	268		48	0
	Mattison, Min.					
	J. Williams, Det.	59	255		20	2
	Carson, Sea.	54		4.3	33	3
	Collins, Sea.	48	225		25	2
	Dillon, G.B.	49	225		36	0
20)	•	65		3.3	16	3
21)	•	54	205		15	1
22)	•	62	204		17	1
	D. Jones, NY-G (QB)	33	201		46	2
	McCaffrey, Car.	52	201	3.9	18	1
25)	<u> </u>	54	195	3.6	41	2
26)	,	45		4.2	38t	
27)		40		4.5	25	1
	Patterson, Atl.	41		4.2	14	1
29)	Williams, Chi.	32	137		23	2
	*Sermon, S.F.	31	135	4.4	16	1
	*Lance, S.F. (QB)	27		4.9	15	1
32)	Heinicke, Was. (QB)	25	127	5.1	20	1
33)	R. Jones, T.B.	31	118	3.8	10	1
34)	K. Murray, Ariz (QB)	37	116	3.1	18	3
35)	Darnold, Car. (QB)	26	110	4.2	30	5
36)	Booker, NY-G	35	105	3.0	14	1
37)	*Fields, Chi. (QB)	26	102	3.9	16	1
38t)	*Gainwell, Phi.	21	100	4.8	13	2
38t)	McKissic, Was.	25	100	4.0	11	1
40)	J. Winston, N.O. (QB)	20	86	4.3	15	1
41t)	Hill, N.O. (WR)	16	77	4.8	14	3
41t)	Jones, N.O.	19	77	4.1	9	0
43)		12	73	6.1	26	0
44)		22	70	3.2	21	0
45)	Wilson, Sea. (QB)	17	68	4.0	16t	1
	*Moore, Ariz (WR)	9	60	6.7	26	0
47)		8	57	7.1	29	0
48)		6	41	6.8	21	1
49)		4	38			0
,	Brady, T.B. (QB)	13	37	2.8	13	1
	Homer, Sea.	4	37	9.3		0
,	•					

WEEK 6 / THROUGH MONDAY, OCTOBER 18, 2021

NFC / THIRD-AND-ONE RUSHING	LEADERS		
Rank Player, Team	Att	FD	Pct
<pre>1t) Fournette, T.B.</pre>	6	6	100.0
1t) Carson, Sea.	4	4	100.0
<pre>1t) J. Williams, Det.</pre>	4	4	100.0
<pre>1t) Garoppolo, S.F.</pre>	3		100.0
lt) Hurts, Phi.	3	3	100.0
1t) R. Jones, T.B.	3	3	100.0
<pre>1t) Dillon, G.B.</pre>	2	2	100.0
<pre>1t) *Gainwell, Phi.</pre>	2	2	100.0
<pre>1t) Ham, Min.</pre>	2	2	100.0
1t) Jones, G.B.	2	2	100.0
<pre>1t) Mattison, Min.</pre>	2	2	100.0
<pre>1t) McKissic, Was.</pre>	2	2	100.0
1t) Penny, NY-G	2	2	100.0
lt) Wilson, Sea.	2	2	100.0
15) Gibson, Was.	6	5	83.3
16t) Darnold, Car.	4	3	75.0
16t) D. Jones, NY-G	4	3	75.0
16t) J. Winston, N.O.	4	3	75.0
19t) Conner, Ariz	6	4	66.7
19t) *Lance, S.F.	3	2	66.7
19t) Montgomery, Chi.	3	2	66.7
19t) Pollard, Dal.	3	2	66.7
23) Elliott, Dal.	5	3	60.0
24t) Michel, LA-R	4	2	50.0
24t) Sanders, Phi.	4	2	50.0

WEEK 6 / THROUGH MONDAY, OCTOBER 18, 2021

NFC	/ LEADERS IN RECEPTIONS					
Rank	Player, Team	Rec	Yards	Avg	Long	TD
1t)	D. Adams, G.B.	46	668	14.5	59	2
1t)	Kupp, LA-R	46	653	14.2	56t	7
3)	Jefferson, Min.	41	542	13.2	37	3
4)	D.J. Moore, Car.	40	513	12.8	39	3
5)	Thielen, Min.	37		10.6		5
	Godwin, T.B.	34		12.0		2
	Swift, Det. (RB)	34		8.7		
	Lamb, Dal.	33			49t	
	McLaurin, Was.	33		13.0		3
	Hockenson, Det. (TE)	32		9.7		2
	Samuel, S.F.	31	548	17.7	79t	3
	Metcalf, Sea.	31		14.2		5
	Evans, T.B.	31		13.5	34t	
	Schultz, Dal. (TE)	31		11.6		
	Cooper, Dal.	30		12.4		
	Brown, T.B.	29		14.4		
	Woods, LA-R	29		12.2		3
	Shepard, NY-G	28		10.7		
	Lockett, Sea.	27		15.7		
	*Smith, Phi.	27		12.8	37	1
	Ridley, Atl.	27		9.4		1
	Hopkins, Ariz	26		14.1	38	6
	Kirk, Ariz	26		13.8		
	Osborn, Min.	26		12.0		
	Edmonds, Ariz (RB)	26		6.3	36	0
	Mooney, Chi.	25		12.2	64	1
	Patterson, Atl. (RB)	25		11.8		
	Fournette, T.B. (RB)	25		8.5	23	0
	*Pitts, Atl. (TE)	24		12.8	39	1
	*Moore, Ariz	24		11.9		
	*St. Brown, Det.	24		8.5	24	0
32)	*Toney, NY-G	23		13.8	38	0
	Conklin, Min. (TE)	22		10.9	40	1
	Higbee, LA-R (TE)	22		9.2		2
	Green, Ariz	21		16.2		
	Robinson, Chi.	21		11.1	28	1
	McKissic, Was. (RB)	21		10.2	56	1
	Jones, G.B. (RB)	21		7.9		4
	Raymond, Det.	20		11.0	25t	2
40)		19		11.9	39	0
41t)	Ertz, PhiAriz (TE)	18	189	10.5	28	2
	Sanders, Phi. (RB)	18		6.7	25	0
	M. Davis, Atl. (RB)	18		4.9	12	1
	Golladay, NY-G	17		16.6	28	0
	Jefferson, LA-R	17		15.4	67t	2
	Reagor, Phi.	17	140	8.2	24	1
44t)	Bernard, T.B. (RB)	17	97	5.7	32	2
	Watkins, Phi.	16		19.4		0
	Williams, Ariz (TE)	16		12.1		1
	Gronkowski, T.B. (TE)	16		11.5		4
	McCaffrey, Car. (RB)	16		10.2	32	0
	Elliott, Dal. (RB)	16		6.6	18	1
48t)	J. Williams, Det. (RB)	16	99	6.2	15	0

NFC	/ RECEIVING YARDAGE LEADERS					
	Player, Team	Yards	Rec	Avg	Long	TD
1)	D. Adams, G.B.	668		14.5	59	2
2)	Kupp, LA-R	653		14.2		7
3)	Samuel, S.F.	548		17.7		3
4)	Jefferson, Min.	542		13.2	37	3
5)	D.J. Moore, Car.	513		12.8	39	3
6)	Lamb, Dal.	497		15.1		4
7)	Metcalf, Sea.	441		14.2		5
8)	McLaurin, Was.	428		13.0		3
9)	Lockett, Sea.	425		15.7		3
10)	Evans, T.B.	420		13.5	34t	4
11)	Brown, T.B.	418		14.4		4
12)	Godwin, T.B.	409		12.0		2
13)	Thielen, Min.	393		10.6	35	5
14)	Cooper, Dal.	373		12.4		4
15)				14.1	38	6
- /	Hopkins, Ariz	367				
16)	Schultz, Dal. (TE)	359		11.6	30	3
17)	Kirk, Ariz	358		13.8	35	3
18)	Woods, LA-R	353		12.2		
19)	*Smith, Phi.	345		12.8	37	1
20)	Green, Ariz	340		16.2	41t	3
21)	*Toney, NY-G	317		13.8	38	0
	Hockenson, Det. (TE)	311		9.7	33	2
	Osborn, Min.	311		12.0	64t	2
	Watkins, Phi.	311		19.4		0
25)	*Pitts, Atl. (TE)	308		12.8		1
26)	Mooney, Chi.	306		12.2	64	1
27)	Shepard, NY-G	299		10.7		1
	Patterson, Atl. (RB)	295		11.8	42t	4
	Swift, Det. (RB)	295		8.7		1
30)	*Moore, Ariz	286		11.9	77t	1
31)	Golladay, NY-G	282		16.6	28	0
32)	Jefferson, LA-R	261		15.4		2
33)	Ridley, Atl.	255		9.4	22	1
34)	Conklin, Min. (TE)	240		10.9	40	1
35)	Harris, N.O.	236		19.7		2
36)	Robinson, Chi.	234		11.1	28	1
37)	Kittle, S.F. (TE)	227		11.9	39	0
38)	Callaway, N.O.	222	13	17.1	58	3
39)	D. Jackson, LA-R	221	8	27.6	75t	1
40)	Raymond, Det.	219	20	11.0	25t	2
41)	Goedert, Phi. (TE)	216	15	14.4	38	2
42)	McKissic, Was. (RB)	215	21	10.2	56	1
43)	Fournette, T.B. (RB)	213	25	8.5	23	0
44t)	Cephus, Det.	204	15	13.6	46	2
44t)	*St. Brown, Det.	204	24	8.5	24	0
46)	Higbee, LA-R (TE)	202	22	9.2	37	2
47)	Williams, Ariz (TE)	193	16	12.1	34	1
48)	Anderson, Car.	190	15	12.7	57t	2
49)	Ertz, PhiAriz (TE)	189	18	10.5	28	2
50)	Gronkowski, T.B. (TE)	184	16	11.5	26	4

WEEK 6 / THROUGH MONDAY, OCTOBER 18, 2021

	/ THIRD-DOWN RECEIVING LE Player, Team		Yards	Avg L	ong I	'D
	Jefferson, Min.	15	236		37	1
2)	D. Adams, G.B.	12	179		50	0
3)	Osborn, Min.	11			25	0
	Ridley, Atl.	10	112			0
	Thielen, Min.	10	93			2
	Samuel, S.F.	9	162			1
	Schultz, Dal. (TE)	9	119			1
	D.J. Moore, Car.	9				1
	Bernard, T.B. (RB)	9	50	5.6		1
	Brown, T.B.	8	176			1
	*Pitts, Atl. (TE)	8	105		24	0
	Shepard, NY-G	8	98			0
	McKissic, Was. (RB)	8	92	11.5	30t	1
	Kirk, Ariz	7				3
		7	106			
	Cobb, G.B.	7			25	1
	Robinson, Chi.				20	1
	Cooper, Dal.	7	93	13.3	21t	1
	Kupp, LA-R	7	89		35	0
	Woods, LA-R	7	80		20	1
	Godwin, T.B.	7	65	9.3	19	0
	*Moore, Ariz	7	64			0
,	*St. Brown, Det.	7	60	8.6	17	0
	Raymond, Det.	7	43	6.1	11	1
	Edmonds, Ariz (RB)	7	42	6.0	7	0
	*Toney, NY-G	6	119		38	0
	Metcalf, Sea.	6	90	15.0	28	0
	C. Wilson, Dal.	6	84		35	0
25t)	Patterson, Atl. (RB)	6	70		23	2
25t)	Hopkins, Ariz	6	69	11.5	23	3
	Mooney, Chi.	6	58	9.7	15	0
25t)	Hurst, Atl. (TE)	6	51	8.5	17t	1
	Higbee, LA-R (TE)	6	47	7.8	12	1
25t)	Hockenson, Det. (TE)	6	44	7.3	15	1
25t)	*Marshall Jr., Car.	6	44	7.3	11	0
35t)	Lamb, Dal.	5	120	24.0	49t	1
35t)	Swain, Sea.	5	83	16.6	68t	1
35t)	*Smith, Phi.	5	75	15.0	19	1
35t)	Westbrook, Min.	5	47	9.4	17	0
35t)	Reagor, Phi.	5	43	8.6	24	0
	Swift, Det. (RB)	5	35	7.0	15	0
	Watkins, Phi.	4			53	0
	Green, Ariz	4	123		41t	1
	Cephus, Det.	4			46	0
	Harris, N.O.	4			72t	1
	Golladay, NY-G	4			28	0
	McLaurin, Was.	4	76	19.0	34	1
	Anderson, Car.	4	48	12.0	25	0
,	Callaway, N.O.	4	42	10.5	13	2
		4	40	10.5	22t	1
	Tonyan, G.B. (TE)	4	40 27	6.8		
	Kamara, N.O. (RB)				11t	1
	Kmet, Chi. (TE)	4	27	6.8	11	0
	McCaffrey, Car. (RB)	4	22	5.5	9	0
±⊥t)	Ertz, PhiAriz (TE)	4	21	5.3	7	1
44						
	Humphries, Was. M. Davis, Atl. (RB)	4	17 16	4.3	7 7t	0 1

NFC	/ LEADING SCORERS, NONKICE	ERS					
Rank	Player, Team		Rush	Rec	Ret	X2	Pts
1)	Kupp, LA-R (WR)	7	0	7	0	0	42
2t)	Elliott, Dal. (RB)	6	5	1	0	0	36
2t)	Hopkins, Ariz (WR)	6	0	6	0	0	36
2t)	Jones, G.B. (RB)	6	2	4	0	0	36
5t)	Conner, Ariz (RB)	5	5	0	0	0	30
5t) 5t)	Darnold, Car. (QB) Henderson, LA-R (RB)	5 5	5 4	0 1	0	0	30 30
5t)	Hurts, Phi. (QB)	5	5	0	0	0	30
	Metcalf, Sea. (WR)	5	0	5	0	0	30
5t)	Patterson, Atl. (RB)	5	1	4	0	0	30
5t)	Thielen, Min. (WR)	5	0	5	0	0	30
	Brown, T.B. (WR)	4	0	4	0	0	24
	Cooper, Dal. (WR)	4	0	4	0	0	24
	Evans, T.B. (WR)	4	0	4	0	0	24
12t)	Gibson, Was. (RB)	4	3	1	0	0	24
12t)	Gronkowski, T.B. (TE)	4	0	4	0	0	24
12t)	Kamara, N.O. (RB)	4	1	3	0	0	24
12t)	Lamb, Dal. (WR)	4	0	4	0	0	24
12t)	Samuel, S.F. (WR)	4	1	3	0	0	24
	Swift, Det. (RB)	4	3	1	0	0	24
	Barkley, NY-G (RB)	3	2	1	0	0	18
	Callaway, N.O. (WR)	3	0	3	0	0	18
	Carson, Sea. (RB)	3	3	0	0	0	18
	Fournette, T.B. (RB)	3	3	0	0	0	18
	Godwin, T.B. (WR)	3	1	2	0	0	18
	Green, Ariz (WR)	3	0	3	0	0	18
	Hill, N.O. (WR)	3	3	0	0	0	18
	Jefferson, Min. (WR)	3	0	3	0	0	18 18
	Ju. Johnson, N.O. (TE) Kirk, Ariz (WR)	3	0	3	0	0	18
	Lockett, Sea. (WR)	3	0	3	0	0	18
	McLaurin, Was. (WR)	3	0	3	0	0	18
	Montgomery, Chi. (RB)	3	3	0	0	0	18
	D.J. Moore, Car. (WR)	3	0	3	0	0	18
	K. Murray, Ariz (QB)	3	3	0	0	0	18
	Schultz, Dal. (TE)	3	0	3	0	0	18
21t)	Woods, LA-R (WR)	3	0	3	0	0	18
38)	D. Jones, NY-G (QB)	2	2	0	0	2	16
	Cephus, Det. (WR)	2	0	2	0	1	14
39t)	*Gainwell, Phi. (RB)	2	2	0	0	1	14
	Hockenson, Det. (TE)	2	0	2	0	1	14
	*Tremble, Car. (TE)	2	1	1	0	1	14
	D. Adams, G.B. (WR)	2	0	2	0	0	12
	Anderson, Car. (WR)	2	0	2	0	0	12
	Bernard, T.B. (RB)	2	0	2	0	0	12
	Booker, NY-G (RB)	2	1	1 2	0	0	12
43t)	Cobb, G.B. (WR) Collins, Sea. (RB)	2	2	0	0	0	12 12
	Cook, Min. (RB)	2	2	0	0	0	12
	M. Davis, Atl. (RB)	2	1	1	0	0	12
	Diggs, Dal. (DB)	2	0	0	2	0	12
	Edwards, T.B. (DB)	2	0	0	2	0	12
	Ertz, PhiAriz (TE)	2	0	2	0	0	12
43t)	Goedert, Phi. (TE)	2	0	2	0	0	12
43t)	Harris, N.O. (WR)	2	0	2	0	0	12
43t)	Higbee, LA-R (TE)	2	0	2	0	0	12
	Jarwin, Dal. (TE)	2	0	2	0	0	12
	Jefferson, LA-R (WR)	2	0	2	0	0	12
	McKissic, Was. (RB)	2	1	1	0	0	12
	Osborn, Min. (WR)	2	0	2	0	0	12
,	Raymond, Det. (WR)	2	0	2	0	0	12
	Aa. Rodgers, G.B. (QB)	2	2	0	0	0	12
	Seals-Jones, Was. (TE)	2	0	2	0	0	12
	Swain, Sea. (WR)	2	0	2	0	0	12
	Thomas, Was. (TE) Ward, Phi. (WR)	2	0	2 2	0	0	12 12
	Williams, Chi. (RB)	2	2	0	0	0	12
	J. Williams, Det. (RB)	2	2	0	0	0	12
43t)		2	0	2	0	0	12
-50)			J		J	0	

NFC	/ LEADING SCORERS, KICKERS					
Rank	Player, Team	PAT	FG	Pct	Long	Pts
1)	Prater, Ariz	23/23	11/14	.786	62	56
2)	Zuerlein, Dal.	19/21	12/15	.800	56	55
3)	Gay, LA-R	20/21	11/12	.917	53	53
4)	Joseph, Min.	12/13	13/17	.765	55	51
5)	Crosby, G.B.	15/16	11/14	.786	54	48
6)	Hopkins, Was.	10/12	12/14	.857	50	46
7)	Succop, T.B.	24/25	7/9	.778	48	45
8)	Gano, NY-G	6/6	12/14	.857	55	42
9)	Gonzalez, DetCar.	12/13	8/10	.800	50	36
10)	Elliott, Phi.	12/12	7/9	.778	58	33
11t)	Myers, Sea.	17/18	5/7	.714	53	32
11t)	Santos, Chi.	11/11	7/ 7	1.000	47	32
13)	Koo, Atl.	10/10	7/ 7	1.000	52	31
14)	Slye, HouS.F.	8/9	5/6	.833	53	23
15)	Seibert, Det.	4/4	6/7	.857	52	22
16)	Gould, S.F.	11/11	3/4	.750	52	20
17)	Rosas, N.O.	13/13	1/ 4	.250	44	16
18)	Santoso, CarTenDet.	5/6	3/3	1.000	35	14
19)	Parkey, N.O.	3/5	0/0			3
20)	Wishnowsky, S.F.	1/ 2	0/1	.000		1
21)	Pinion, T.B.	0/ 0	0/ 1	.000		0

NFC / TOUCHBACKS ON KICKOFFS

Rank	Player, Team	TB
1)	Zuerlein, Dal.	35
2)	Prater, Ariz	34
3)	Pinion, T.B.	30
4)	Joseph, Min.	27
5)	Hopkins, Was.	22
6)	Gay, LA-R	20
7)	Elliott, Phi.	19
8t)	Rosas, N.O.	16
8t)	Slye, HouS.F.	16
10t)	Crosby, G.B.	15
10t)	Gonzalez, DetCar.	15
12t)	Gano, NY-G	14
12t)	Santos, Chi.	14
14)	Santoso, CarTenDet.	11
15)	Myers, Sea.	8
16)	Wishnowsky, S.F.	7
17)	Nizialek, Atl.	6
18t)	Gould, S.F.	4
18t)	Koo, Atl.	4
18t)	Seibert, Det.	4
21)	Gillikin, N.O.	2
22)	Parkey, N.O.	1

WEEK 6 / THROUGH MONDAY, OCTOBER 18, 2021

NFC / MOST YARDS FROM SCRIMMAGE

NFC / MOST YARDS FROM SCRIMMAGE				_	, .		_		
n 1 n1 m	,	Total	_		shing	-		eiving	-
Rank Player, Team		Att+Rec	_			_	Yards		Avg
1) D. Adams, G.B. (WR)	668		14.5	0	0		668		14.5
2) Kupp, LA-R (WR)	648		13.8	-5		-5.0	653		14.2
3) Elliott, Dal. (RB)	626	118	5.3		102	5.1	105	16	6.6
4) Samuel, S.F. (WR)	570		15.4	22	6	3.7	548		17.7
5) Jones, G.B. (RB)	551	104	5.3	385	83	4.6	166	21	7.9
6) Fournette, T.B. (RB)	545	103	5.3	332	78	4.3	213	25	8.5
7) Jefferson, Min. (WR)	542		13.2	0	0		542		13.2
8) D.J. Moore, Car. (WR)	534		11.9	21	5	4.2	513		12.8
9) Lamb, Dal. (WR)	515		13.9	18	4	4.5	497		15.1
10) Swift, Det. (RB)	509	99	5.1	214	65	3.3	295	34	8.7
11) Henderson, LA-R (RB)	491	93	5.3	372	81	4.6	119	12	9.9
12t) Kamara, N.O. (RB)	481	109	4.4	368	94	3.9	113	15	7.5
12t) Pollard, Dal. (RB)	481	76	6.3	366	61	6.0	115	15	7.7
14) Edmonds, Ariz (RB)	479	79	6.1	316	53	6.0	163	26	6.3
15) Gibson, Was. (RB)	476	101	4.7	357	89	4.0	119	12	9.9
16) Patterson, Atl. (RB)	468	66	7.1	173	41	4.2	295		11.8
17) Metcalf, Sea. (WR)	441		14.2	0	0		441		14.2
18) Cook, Min. (RB)	439	92	4.8	366	80	4.6	73	12	6.1
19) McLaurin, Was. (WR)	428		13.0	0	0		428		13.0
20) Lockett, Sea. (WR)	425		15.7	0	0		425		15.7
21) Brown, T.B. (WR)	424		14.1	6	1	6.0	418		14.4
22) Evans, T.B. (WR)	420		13.5	0	0		420		13.5
23) Godwin, T.B. (WR)	411		11.7	2	1	2.0	409		12.0
24) Thielen, Min. (WR)	395		10.4	2	1	2.0	393		10.6
25) Sanders, Phi. (RB)	391	75	5.2	270	57		121	18	6.7
26) Mattison, Min. (RB)	388	83	4.7	268	68	3.9	120	15	8.0
27) Cooper, Dal. (WR)	373		12.4	0	0		373		12.4
28) Woods, LA-R (WR)	371		11.2	18	4	4.5	353	29	12.2
29) Kirk, Ariz (WR)	369	27	13.7	11	1	11.0	358	26	13.8
30) Hopkins, Ariz (WR)	367	26	14.1	0	0		367	26	14.1
31) McCaffrey, Car. (RB)	364	68	5.4	201	52	3.9	163	16 1	10.2
32) *Hubbard, Car. (RB)	363	85	4.3	281	72	3.9	82	13	6.3
33) Schultz, Dal. (TE)	359	31	11.6	0	0		359	31 1	11.6
34) Montgomery, Chi. (RB)	358	75	4.8	309	69	4.5	49	6	8.2
35) J. Williams, Det. (RB)	354	75	4.7	255	59	4.3	99	16	6.2
36) *Moore, Ariz (WR)	346	33	10.5	60	9	6.7	286	24	11.9
37) *Smith, Phi. (WR)	345	27	12.8	0	0		345	27	12.8
38) Green, Ariz (WR)	340	21	16.2	0	0		340	21 3	16.2
39t) Barkley, NY-G (RB)	325	68	4.8	195	54	3.6	130	14	9.3
39t) *Toney, NY-G (WR)	325	25	13.0	8	2	4.0	317	23 3	13.8
41) Osborn, Min. (WR)	321	27	11.9	10	1	10.0	311	26	12.0
42) Mooney, Chi. (WR)	316	26	12.2	10	1	10.0	306	25	12.2
43) McKissic, Was. (RB)	315	46	6.8	100	25	4.0	215	21 1	10.2
44) Dillon, G.B. (RB)	313	58	5.4	225	49	4.6	88	9	9.8
45t) Hockenson, Det. (TE)	311	32	9.7	0	0		311	32	9.7
45t) Watkins, Phi. (WR)	311	16	19.4	0	0		311	16	19.4
47) *Pitts, Atl. (TE)	308		12.8	0	0		308		12.8
48) Conner, Ariz (RB)	306	84	3.6	272	79	3.4	34	5	6.8
49) Hurts, Phi. (QB)	300	53	5.7	300	53	5.7	0	0	
50) M. Davis, Atl. (RB)	292	80	3.7	204	62	3.3	88	18	4.9
, , , , , , , , , , , , , , , , , , , ,								-	

WEEK 6 / THROUGH MONDAY, OCTOBER 18, 2021

NFC	/ LEADERS IN FIRST DOWNS			
	Player, Team	Rush	Rec	Tot
1)	Elliott, Dal. (RB)	29	6	35
	D. Adams, G.B. (WR)	0	31	31
2t)	Fournette, T.B. (RB)	17	14	31
4t)	Jones, G.B. (RB)	18	11	29
4t)	Jones, G.B. (RB) Kupp, LA-R (WR) D.J. Moore, Car. (WR) Gibson, Was. (RB)	0	29	29
4t)	D.J. Moore, Car. (WR)	2	27	29
7)	Gibson, Was. (RB)	24	4	28
0 L)	COOK, MIII. (RB)	23		26
8t)	Henderson, LA-R (RB)	21	5	26
8t)	Henderson, LA-R (RB) Jefferson, Min. (WR)	0		26
8t.)	Lamb, Dal, (WR)	2	24	26
8t)	Swift, Det. (RB)	13	13	26
	Godwin, T.B. (WR)	1	24	25
13t)	J. Williams, Det. (RB)	19	6	25
15t)	Conner, Ariz (RB)	22	1	23
15t)	Pollard, Dal. (RB)	18	5	23
	Evans, T.B. (WR)	0	22	22
	Metcalf, Sea. (WR)	0	22	22
	Patterson, Atl. (RB)	8	14	22
	Thielen, Min. (WR)	0	22	22
	Woods, LA-R (WR)	0	22	22
	Cooper, Dal. (WR)	0	21	21
	Hopkins, Ariz (WR)	0	21	21
	Hurts, Phi. (QB)	21	0	21
	Kamara, N.O. (RB)	14		21
	McLaurin, Was. (WR)	0		21
	Montgomery, Chi. (RB)	18		21
	Samuel, S.F. (WR)	1	20	21
29)	Brown, T.B. (WR)	0	20	20
	Edmonds, Ariz (RB)	15	4	19
	McCaffrey, Car. (RB)	7	12	19
	Schultz, Dal. (TE)	0	19	19
	Hockenson, Det. (TE)	0	18	18
	*Hubbard, Car. (RB)	15	3	18
	Dillon, G.B. (RB)	12	5	17
	Kirk, Ariz (WR)	1	16	17
35t)	Sanders, Phi. (RB)	14	3	17
38t)	Mattison, Min. (RB)	11	5	16
	Shepard, NY-G (WR)	0	16	16
	*Smith, Phi. (WR)	0	16	16
38t)	*Toney, NY-G (WR)	0	16	16
42t)	Collins, Sea. (RB)	13	2	15
	Golladay, NY-G (WR)	0	15	15
	*Pitts, Atl. (TE)	0	15	15
45t)	M. Davis, Atl. (RB)	10	4	14
	Green, Ariz (WR)	0	14	14
45t)	Jefferson, LA-R (WR)	0	14	14
45t)	Lockett, Sea. (WR)	0	14	14
	McKissic, Was. (RB)	8	6	14
45t)	Mooney, Chi. (WR)	1	13	14
	Ridley, Atl. (WR)	0	14	14

NFC / LEADING PUNTERS

										0pp	Ret	In	Net
Rank	Player, Team	No	Yards	Lg	Avg	TB	Blk	Dwn	OB	Ret	Yds	20	Avg
1)	Fox, Det.	24	1235	67	51.5	2	0	5	1	10	96	10	45.8
2)	Lee, Ariz	20	1012	60	50.6	3	0	3	1	10	70	5	44.1
3)	Gillikin, N.O.	21	1046	60	49.8	1	0	3	4	10	107	7	43.8
4)	Way, Was.	21	1043	66	49.7	1	0	1	2	13	128	6	42.6
5)	Berry, Min.	28	1356	63	48.4	0	1	2	3	17	116	7	42.8
6)	O'Donnell, Chi.	24	1156	63	48.2	1	0	1	0	14	172	8	40.2
7)	Bojorquez, G.B.	18	853	82	47.4	1	0	2	5	8	73	6	42.2
8)	Dickson, Sea.	33	1554	68	47.1	6	0	6	2	15	110	14	40.1
9)	Dixon, NY-G	21	971	63	46.2	2	0	4	1	10	110	5	39.1
10)	Wishnowsky, S.F.	19	874	59	46.0	2	0	5	1	6	42	12	41.7
11)	Siposs, Phi.	25	1147	68	45.9	2	0	5	3	11	97	7	40.4
12)	Nizialek, Atl.	18	817	62	45.4	2	0	3	3	7	61	6	39.8
13)	Pinion, T.B.	20	869	65	43.5	1	0	2	2	8	51	9	39.9
14)	Hekker, LA-R	17	707	54	41.6	0	0	1	6	3	20	13	40.4
15)	Charlton, Car.	21	821	54	39.1	0	1	2	2	3	33	8	35.8

NFC / LEADING PUNTERS, NET AVERAGE

										Opp	Ret	In	Net
Rank	Player, Team	No	Yards	Lg	Avg	TB	Blk	Dwn	OB	Ret	Yds	20	Avg
1)	Fox, Det.	24	1235	67	51.5	2	0	5	1	10	96	10	45.8
2)	Lee, Ariz	20	1012	60	50.6	3	0	3	1	10	70	5	44.1
3)	Gillikin, N.O.	21	1046	60	49.8	1	0	3	4	10	107	7	43.8
4)	Berry, Min.	28	1356	63	48.4	0	1	2	3	17	116	7	42.8
5)	Way, Was.	21	1043	66	49.7	1	0	1	2	13	128	6	42.6
6)	Bojorquez, G.B.	18	853	82	47.4	1	0	2	5	8	73	6	42.2
7)	Wishnowsky, S.F.	19	874	59	46.0	2	0	5	1	6	42	12	41.7
8)	Hekker, LA-R	17	707	54	41.6	0	0	1	6	3	20	13	40.4
9)	Siposs, Phi.	25	1147	68	45.9	2	0	5	3	11	97	7	40.4
10)	O'Donnell, Chi.	24	1156	63	48.2	1	0	1	0	14	172	8	40.2
11)	Dickson, Sea.	33	1554	68	47.1	6	0	6	2	15	110	14	40.1
12)	Pinion, T.B.	20	869	65	43.5	1	0	2	2	8	51	9	39.9
13)	Nizialek, Atl.	18	817	62	45.4	2	0	3	3	7	61	6	39.8
14)	Dixon, NY-G	21	971	63	46.2	2	0	4	1	10	110	5	39.1
15)	Charlton, Car.	21	821	54	39.1	0	1	2	2	3	33	8	35.8

NFC / PUNT RETURN LEADERS

Rank	Player, Team	Ret	FC	Yards	Avg	Long	TD
1t)	Grant, MiaChi.	12	1	108	9.0	21	0
1t)	*Moore, Ariz	10	5	90	9.0	27	0
3)	Raymond, Det.	10	4	89	8.9	22	0
4)	Erickson, Car.	14	9	116	8.3	22	0
5)	Aiyuk, S.F.	10	0	81	8.1	14	0
6)	Mickens, T.B.	8	2	54	6.8	14	0
7)	*Am. Rodgers, G.B.	8	3	50	6.3	17	0
8)	*A. Williams, Atl.	9	1	52	5.8	15	0
9)	Reagor, Phi.	11	9	52	4.7	22	0
10)	Westbrook, Min.	12	11	52	4.3	15	0

NFC / KICKOFF RETURN LEADERS

111 0	RICKOII REIGHT EEREEN					
Rank	Player, Team	Ret	Yards	Avg	Long	TD
1)	Harris, N.O.	9	239	26.6	39	0
2)	*Herbert, Chi.	9	234	26.0	50	0
3)	Carter, Was.	17	438	25.8	101t	1
4)	Patterson, Atl.	8	199	24.9	32	0
5)	Board, NY-G	11	273	24.8	38	0
6)	Grant, MiaChi.	8	198	24.8	32	0
7)	Dallas, Sea.	12	267	22.3	38	0
8)	Cannon, BalS.F.	7	150	21.4	68	0
9)	*Hill, G.B.	9	186	20.7	41	0

WEEK 6 / THROUGH MONDAY, OCTOBER 18, 2021

NFC	/ LEADERS IN INTERCEPTIONS					
	Player, Team		Yards			
	Diggs, Dal.	7		20.3		2
2t)	Murphy, Ariz	3		12.0		1
	Oruwariye, Det.	3		6.0		0
	M. Williams, N.O.	2		28.0		0
	Edwards, T.B.	2		23.0		2
	P. Williams, N.O.	2		23.0		0
	A. Brown, Dal.	2		22.5		1
	*Adebo, N.O.	2		16.5	33	0
4t)	Rapp, LA-R	2		15.5	18	0
4t)	Slay, Phi.	2		12.5	19	0
	McKinney, NY-G	2		11.5	23	0
	Campbell, G.B.	2		7.5	13	0
	Dean, T.B.	2	6		6	0
	Bradberry, NY-G	2		2.5	5	0
	Diggs, Sea.	2	5		5	0
	Reeder, LA-R	2		1.0	2	0
	Lewis, Dal.	1		66.0	66	0
	Ro. Smith, Chi.	1		53.0	53t	1
	Greenlaw, S.F.	1		39.0	39t	
	Vigil, Min.	1		38.0	38t	1
	M. Jenkins, N.O.	1		34.0	34t	1
	Alexander, G.B.	1		30.0	30	0
	Thompson, Car.	1		29.0	29	0
	Woods, Min.	1		27.0	27	0
	C. Davis, T.B.	1		25.0	25	0
	Alford, Ariz	1		23.0	23	0
17t)	Holcomb, Was.	1	23	23.0	23	0
	Kendricks, Min.	1	22	22.0	22	0
	Lattimore, N.O.	1		20.0	20	0
	Baker, Ariz	1		17.0	17	0
	Burris, Car.	1		17.0		0
	*Horn, Car.	1		13.0	13	0
	Jay. Hawkins, Atl.	1		11.0	11	0
	Breeland, Min.	1	8	8.0	8	0
	E. Wilson, Phi.	1	7		7	0
	Blackson, Chi.	1	6	6.0	6	0
	McCain, Was.	1	5		5	0
	Roach, N.O.	1		5.0	5	0
	Nelson, Phi.	1	4		4	0
	Barrett, T.B.	1	3		3	0
	Ja. Johnson, Chi.	1	3		3	0
	Scott, LA-R	1	3	3.0	3	0
	Harris, Phi.	1	2		2	0
	Carter, NY-G	1	1		1	0
	*Rochell, LA-R	1	1		1	0
	Amos, G.B.	1	0	0.0	0	0
	Anzalone, Det.	1	0	0.0	0	0
	Fuller, Was.	1	0	0.0	0	0
17t)	Houston-Carson, Chi.	1	0	0.0	0	0
	Jackson, Car.	1	0	0.0	0	0
17t)	Jackson, Was.	1	0	0.0	0	0
	Kazee, Dal.	1	0	0.0	0	0
17t)	Long, LA-R	1	0	0.0	0	0
17t)	=	1	0	0.0	0	0
17t)	Savage, G.B.	1	0	0.0	0	0
17t)	•	1	0	0.0	0	0
17t)	*Stokes, G.B.	1	0	0.0	0	0
T7t)	Winfield, T.B.	1	0	0.0	0	0

NFC	/ LEADERS IN SACKS	
	Player, Team	Sacks
1)	Reddick, Car. (LB)	6.5
2t)	Hargrave, Phi. (DT)	6.0
2t)	Hunter, Min. (DE)	6.0
2t)	K. Mack, Chi. (LB)	6.0
5)	Quinn, Chi. (LB)	5.5
6t)	Bosa, S.F. (DE)	5.0
6t)	C. Jones, Ariz (LB)	5.0
8)	Floyd, LA-R (LB)	4.5
,	Provide Toya, LA-R (LB)	4.0
9t)	Barrett, T.B. (LB)	
9t)	Golden, Ariz (LB)	4.0
9t)	Gregory, Dal. (DE)	4.0
9t)	Gregory, Dal. (DE) Griffen, Min. (DE) C. Harris, Det. (LB)	4.0
		4.0
9t)	Taylor, Sea. (DE)	4.0
15)	Taylor, Sea. (DE) Donald, LA-R (DE) J. Allen, Was. (DT) Burns, Car. (DE) Clark, G.B. (NT)	3.5
16t)	J. Allen, Was. (DT)	3.0
16t)	Burns, Car. (DE)	3.0
16t)	Clark, G.B. (NT)	3.0
16t)		3.0
16t)	Hicks, Ariz (LB)	3.0
16t)	A. Johnson, NY-G (NT)	3.0
16t)	Lewis, LA-R (LB)	3.0
	*Ojulari, NY-G (LB)	3.0
16t)		3.0
16t)		3.0
	*Parsons, Dal. (LB)	2.5
27t)		2.0
,	Fowler, Atl. (DE)	2.0
	Gholston, T.B. (DE)	2.0
27t)		2.0
27t) 27t)		2.0
	TOTALIS, LA-K (LB)	
27t)		2.0
27t)		2.0
	Kpassagnon, N.O. (DE)	2.0
27t)	· , , , ,	2.0
27t)	Pierce, Min. (DT)	2.0
27t)		2.0
27t)	Ro. Smith, Chi. (LB)	2.0
	*Tryon-Shoyinka, T.B. (LB)	2.0
27t)		2.0
27t)	Young, Was. (DE)	2.0
42t)		1.5
42t)	Hicks, Chi. (DE)	1.5
42t)	Lowry, G.B. (DE)	1.5
42t)	Sweat, Phi. (DE)	1.5
	Tomlinson, Min. (DT)	1.5
	Vea, T.B. (NT)	1.5
/	,	

WEEK 6 / THROUGH MONDAY, OCTOBER 18, 2021

NFC / FUMBLE RECOVERIES			
Rank Player, Team	TotRec	OffRec	DefRec
1) K. Murray, Ariz	6	6	0
Prescott, Dal.	3	3	0
3t) Cousins, Min.	2	2	0
<pre>3t) *Fields, Chi.</pre>	2	2	0
<pre>3t) Goff, Det.</pre>	2	2	0
3t) Hurts, Phi.	2	2	0
3t) Hyder, Sea.	2	0	2
3t) D. Jones, NY-G	2	2	0
<pre>3t) Paradis, Car.</pre>	2	2	0
3t) Patterson, Atl.	2	2	0
3t) Swain, Sea.	2	2	0

WEEK 6 / THROUGH MONDAY, OCTOBER 18, 2021

NFC / OFFENSIVE FUMBLE REC	COVERIES				
Rank Player, Team	Ret	Yards	Avg	Long	TD
1) K. Murray, Ariz	6	0	0.0	0	0
Prescott, Dal.	3	0	0.0	0	0
3t) Cousins, Min.	2	0	0.0	0	0
<pre>3t) *Fields, Chi.</pre>	2	0	0.0	0	0
<pre>3t) Goff, Det.</pre>	2	0	0.0	0	0
3t) Hurts, Phi.	2	0	0.0	0	0
3t) D. Jones, NY-G	2	0	0.0	0	0
<pre>3t) Paradis, Car.</pre>	2	0	0.0	0	0
<pre>3t) Patterson, Atl.</pre>	2	0	0.0	0	0
3t) Swain, Sea.	2	0	0.0	0	0
11t) Edmonds, Ariz	1	8	8.0	8	0
11t) Bernard, T.B.	1	0	0.0	0	0
11t) Biadasz, Dal.	1	0	0.0	0	0
11t) Boyd, Min.	1	0	0.0	0	0
11t) Dallas, Sea.	1	0	0.0	0	0
11t) Darnold, Car.	1	0	0.0	0	0
11t) Dissly, Sea.	1	0	0.0	0	0
11t) Garoppolo, S.F.	1	0	0.0	0	0
11t) Glennon, NY-G	1	0	0.0	0	0
11t) Hamilton, Ariz	1	0	0.0	0	0
11t) Heinicke, Was.	1	0	0.0	0	0
11t) Hekker, LA-R	1	0	0.0	0	0
11t) *Herbert, Chi.	1	0	0.0	0	0
11t) Herbig, Phi.	1	0	0.0	0	0
11t) Hernandez, NY-G	1	0	0.0	0	0
11t) *C. Johnson, Chi.	1	0	0.0	0	0
11t) Lee, Ariz	1	0	0.0	0	0
11t) Mack, S.F.	1	0	0.0	0	0
11t) Martin, Dal.	1	0	0.0	0	0
11t) Ross, NY-G	1	0	0.0	0	0
11t) Rudolph, NY-G	1	0	0.0	0	0
11t) Stafford, LA-R	1	0	0.0	0	0
11t) Thielen, Min.	1	0	0.0	0	0
11t) Thomas, Was.	1	0	0.0	0	0
11t) Whitworth, LA-R	1	0	0.0	0	0
11t) Wilson, Sea.	1	0	0.0	0	0
11t) *Wright, Dal.	1	0	0.0	0	0
11t) *Stoll, Phi.	1	-2	-2.0	-2	0
,					

WEEK 6 / THROUGH MONDAY, OCTOBER 18, 2021

NFC	/	DEFENS	IVE	FUMBLE	RECOVERIES
Dank	ī	Dlawar	ТΔ	am.	D

NFC /	DEFENSIVE FUMBLE	RECOVERIES				
Rank	Player, Team	Ret	Yards	Avg	Long	TD
1)	Hyder, Sea.	2		0.0	0	0
2t)	Reddick, Car.	1	22	22.0	22	0
2t)	Chinn, Car.	1	18	18.0	18	0
2t)	Ta. Gipson, Chi.	1	13	13.0	13	0
2t)	Lewis, Dal.	1	10	10.0	10	0
2t)	K. Mack, Chi.	1	8	8.0	8	0
2t)	*Golston, Dal.	1	6	6.0	6	0
2t)	Payne, Was.	1	6	6.0	6	0
2t)	Baker, Ariz	1	5	5.0	5	0
2t)	Peters, Ariz	1	4	4.0	4	0
2t)	Sherman, T.B.	1	4	4.0	4	0
2t)	Walker, Atl.	1	4	4.0	4	0
2t)	Campbell, G.B.	1	3	3.0	3	0
2t)	Kendricks, Min.	1	2	2.0	2	0
2t)	Oliver, Atl.	1	2	2.0	2	0
2t)	C. Jones, Ariz	1	1	1.0	1	0
2t)	Nichols, Chi.	1	1	1.0	1	0
2t)	Allen, Ariz	1	0	0.0	0	0
2t)	Barnes, G.B.	1	0	0.0	0	0
2t)	Carter, NY-G	1	0	0.0	0	0
2t)	Clark, G.B.	1	0	0.0	0	0
2t)	Cox, Phi.	1	0	0.0	0t	1
2t)	Curl, Was.	1	0	0.0	0	0
2t)	Dogbe, Ariz	1		0.0	0	0
2t)	Elliss, N.O.	1	0	0.0	0	0
2t)	Floyd, LA-R	1	0	0.0	0	0
2t)	Golden, Ariz	1	0	0.0	0	0
2t)	Gregory, Dal.	1	0	0.0	0	0
2t)	D. Johnson, S.F.	1	0	0.0	0	0
2t)	Kennard, Ariz	1	0	0.0	0	0
2t)	J. Lynch, Min.	1	0	0.0	0	0
2t)	*Melifonwu, Det.	1	0	0.0	0	0
2t)	Ragland, NY-G	1	0	0.0	0	0
2t)	Reed, Sea.	1	0	0.0	0	0
2t)	Reeves-Maybin, Det	. 1	0	0.0	0	0
2t)	*Rhattigan, Sea.	1	0	0.0	0	0
2t)	Ryan, NY-G	1	0	0.0	0	0
2t)	Suh, T.B.	1	0	0.0	0	0
2t)	Tomlinson, Min.	1	0	0.0	0	0
2t)	Young, LA-R	1	0	0.0	0	0

WEEK 6 / THROUGH MONDAY, OCTOBER 18, 2021

NFL / LEADING PASSERS									
MIL / HEADING INDURES			Pct		Avg	Pct		Pct	Rating
Player, Team	Att	Comp	Comp	Yds	Gain TD	TD Long	Int	Int	Points
Wilson, Sea.	125	90	72.0	1196	9.57 10	8.0 69t	1	0.8	125.3
Stafford, LA-R	200	139	69.5	1838	9.19 16	8.0 75t	4	2.0	116.6
K. Murray, Ariz	195	144	73.8	1741	8.93 14	7.2 77t	4	2.1	116.2
Prescott, Dal.	216	158	73.1	1813	8.39 16	7.4 49t	4	1.9	115.0
J. Winston, N.O.	116	70	60.3	892	7.69 12	10.3 72t	3	2.6	108.1
Brady, T.B.	267	183	68.5	2064	7.73 17	6.4 62t	3	1.1	108.0
Burrow, Cin.	174		70.7		8.85 14	8.0 70t	7	4.0	107.9
Cousins, Min.	239	166	69.5	1769	7.40 13	5.4 64t	2	0.8	105.4
Aa. Rodgers, G.B.	186	124	66.7	1436	7.72 12	6.5 59	3		104.6
Allen, Buf.	230		64.8		7.49 15	6.5 61	3		103.6
Mahomes, K.C.	242		69.0		7.80 18	7.4 75t	8		103.1
Wentz, Ind.	193		64.2		8.01 9	4.7 76t	1		102.4
Bridgewater, Den.	198		70.2		7.65 10	5.1 55	4		100.9
Jackson, Bal.	194		67.5		8.69 9	4.6 49t	5	2.6	99.3
Herbert, LA-C	246		65.4		7.20 14	5.7 72t	4	1.6	98.8
Mayfield, Cle.	173		67.1		8.52 6	3.5 71t	3	1.7	97.8
Carr, L.V.	232		64.2		8.39 10	4.3 61t	4	1.7	97.7
Ryan, Atl.	204		69.1		6.53 10	4.9 42t	3	1.5	97.1
Garoppolo, S.F.	118		66.1		7.84 5	4.2 79t	2	1.7	96.9
*M. Jones, N.E.	211		71.1		6.98 7	3.3 75t	6	2.8	89.6
Hurts, Phi.	208		62.5		7.12 8	3.8 91	4	1.9	88.6
Goff, Det.	238		66.8		6.32 7	2.9 46	4	1.7	86.9
Heinicke, Was.	198		63.6		7.02 9	4.5 73t	6	3.0	86.9
Tannehill, Ten.	202	128	63.4	1467	7.26 6	3.0 51	4	2.0	86.8
Roethlisberger, Pit.	235	153	65.1	1515	6.45 7	3.0 59	4	1.7	86.0
D. Jones, NY-G	208	130	62.5	1524	7.33 4	1.9 54t	4	1.9	83.1
Brissett, Mia.	159	104	65.4	883	5.55 4	2.5 42	2	1.3	82.9
Darnold, Car.	224	137	61.2	1573	7.02 7	3.1 57t	7	3.1	79.7
*Lawrence, Jac.	216		59.7		6.78 7	3.2 58	8	3.7	75.5
					6.56 5	3.6 67t	7	5.0	73.2
*Mills, Hou.	139	88	63.3	912	0.50 5		,		
*Fields, Chi.	99		53.5	632	6.38 2	2.0 64	3	3.0	67.4
		53		632					
*Fields, Chi.	99 171	53	53.5 57.3	632	6.38 2 6.53 4	2.0 64 2.3 54	3	3.0 5.3	67.4 62.9
*Fields, Chi. *Z. Wilson, NY-J NFL / LEADING PASSERS,	99 171 RANKS	53 98	53.5 57.3 Pct	632 1117	6.38 2 6.53 4	2.0 64 2.3 54	3 9	3.0 5.3 Pct	67.4 62.9 Rating
*Fields, Chi. *Z. Wilson, NY-J NFL / LEADING PASSERS, Player, Team	99 171 RANKS Att	53 98 Comp	53.5 57.3 Pct Comp	632 1117 Yds	6.38 2 6.53 4 Avg Gain TD	2.0 64 2.3 54 Pct TD Long	3 9	3.0 5.3 Pct Int	67.4 62.9 Rating
*Fields, Chi. *Z. Wilson, NY-J NFL / LEADING PASSERS, Player, Team Wilson, Sea.	99 171 RANKS Att 29	53 98 Comp 28	53.5 57.3 Pct Comp 3	632 1117 Yds 26	6.38 2 6.53 4 Avg Gain TD 1 12t	2.0 64 2.3 54 Pct TD Long 3t	3 9 Int 1t	3.0 5.3 Pct Int 2	67.4 62.9 Rating Points
*Fields, Chi. *Z. Wilson, NY-J NFL / LEADING PASSERS, Player, Team Wilson, Sea. Stafford, LA-R	99 171 RANKS Att 29 17	53 98 Comp 28 13t	53.5 57.3 Pct Comp 3 7	632 1117 Yds 26 4	6.38 2 6.53 4 Avg Gain TD 1 12t 2 3t	2.0 64 2.3 54 Pct TD Long 3t 3t	3 9 Int 1t 13t	3.0 5.3 Pct Int 2 19	67.4 62.9 Rating Points 1 2
*Fields, Chi. *Z. Wilson, NY-J NFL / LEADING PASSERS, Player, Team Wilson, Sea. Stafford, LA-R K. Murray, Ariz	99 171 RANKS Att 29 17 20	53 98 Comp 28 13t 11	53.5 57.3 Pct Comp 3 7	632 1117 Yds 26 4 8	Avg Gain TD 1 12t 2 3t 3 6t	2.0 64 2.3 54 Pct TD Long 3t 3t 7	3 9 Int 1t 13t 13t	3.0 5.3 Pct Int 2 19 21	67.4 62.9 Rating Points 1 2 3
*Fields, Chi. *Z. Wilson, NY-J NFL / LEADING PASSERS, Player, Team Wilson, Sea. Stafford, LA-R K. Murray, Ariz Prescott, Dal.	99 171 RANKS Att 29 17 20 10t	53 98 Comp 28 13t 11 6	53.5 57.3 Pct Comp 3 7 1 2	632 1117 Yds 26 4 8 5	6.38 2 6.53 4 Avg Gain TD 1 12t 2 3t 3 6t 7 3t	2.0 64 2.3 54 Pct TD Long 3t 3t 7 6	3 9 Int 1t 13t 13t 13t	3.0 5.3 Pct Int 2 19 21 15	67.4 62.9 Rating Points 1 2 3 4
*Fields, Chi. *Z. Wilson, NY-J NFL / LEADING PASSERS, Player, Team Wilson, Sea. Stafford, LA-R K. Murray, Ariz Prescott, Dal. J. Winston, N.O.	99 171 RANKS Att 29 17 20 10t 31	53 98 Comp 28 13t 11 6 31	53.5 57.3 Pct Comp 3 7 1 2 29	632 1117 Yds 26 4 8 5 30	Avg Gain TD 1 12t 2 3t 3 6t 7 3t 14 10t	2.0 64 2.3 54 Pct TD Long 3t 3t 7 6	3 9 Int 1t 13t 13t 13t 6t	3.0 5.3 Pct Int 2 19 21 15 23	67.4 62.9 Rating Points 1 2 3 4 5
*Fields, Chi. *Z. Wilson, NY-J NFL / LEADING PASSERS, Player, Team Wilson, Sea. Stafford, LA-R K. Murray, Ariz Prescott, Dal. J. Winston, N.O. Brady, T.B.	99 171 RANKS Att 29 17 20 10t 31 1	53 98 Comp 28 13t 11 6 31	53.5 57.3 Pct Comp 3 7 1 2 29 11	632 1117 Yds 26 4 8 5 30	Avg Gain TD 1 12t 2 3t 3 6t 7 3t 14 10t 12 2	2.0 64 2.3 54 Pct TD Long 3t 3t 7 6 1	3 9 Int 1t 13t 13t 13t 6t 6t	3.0 5.3 Pct Int 2 19 21 15 23 4	67.4 62.9 Rating Points 1 2 3 4 5 6
*Fields, Chi. *Z. Wilson, NY-J NFL / LEADING PASSERS, Player, Team Wilson, Sea. Stafford, LA-R K. Murray, Ariz Prescott, Dal. J. Winston, N.O. Brady, T.B. Burrow, Cin.	99 171 RANKS Att 29 17 20 10t 31 1 24	53 98 Comp 28 13t 11 6 31 1 24	53.5 57.3 Pct Comp 3 7 1 2 29 11 5	632 1117 Yds 26 4 8 5 30 1	Avg Gain TD 1 12t 2 3t 3 6t 7 3t 14 10t 12 2 4 6t	2.0 64 2.3 54 Pct TD Long 3t 3t 7 6 1 10 2	3 9 Int 1t 13t 13t 13t 6t 6t 27t	3.0 5.3 Pct Int 2 19 21 15 23 4 30	67.4 62.9 Rating Points 1 2 3 4 5 6
*Fields, Chi. *Z. Wilson, NY-J *Z. Wilson, NY-J *XI. Wilson, NY-J *XI. Player, Team Wilson, Sea. Stafford, LA-R K. Murray, Ariz *YI. Prescott, Dal. J. Winston, N.O. *Brady, T.B. *Burrow, Cin. *Cousins, Min.	99 171 RANKS Att 29 17 20 10t 31 1 24 4	53 98 Comp 28 13t 11 6 31 1 24 3	53.5 57.3 Pct Comp 3 7 1 2 29 11 5 8	632 1117 Yds 26 4 8 5 30 1 13 7	Avg Gain TD 1 12t 2 3t 3 6t 7 3t 14 10t 12 2 4 6t 17 9	2.0 64 2.3 54 Pct TD Long 3t 3t 7 6 1 10 2 12	3 9 Int 1t 13t 13t 13t 6t 6t 27t 3t	3.0 5.3 Pct Int 2 19 21 15 23 4 30 3	67.4 62.9 Rating Points 1 2 3 4 5 6 7
*Fields, Chi. *Z. Wilson, NY-J *T. Wilson, NY-J *T. LEADING PASSERS, Player, Team Wilson, Sea. Stafford, LA-R K. Murray, Ariz Prescott, Dal. J. Winston, N.O. Brady, T.B. Burrow, Cin. Cousins, Min. Aa. Rodgers, G.B.	99 171 RANKS Att 29 17 20 10t 31 1 24 4 23	53 98 Comp 28 13t 11 6 31 1 24 3 22t	53.5 57.3 Pct Comp 3 7 1 2 29 11 5 8 15	632 1117 Yds 26 4 8 5 30 1 13 7 23	Avg Gain TD 1 12t 2 3t 3 6t 7 3t 14 10t 12 2 4 6t 17 9 13 10t	2.0 64 2.3 54 Pct TD Long 3t 3t 7 6 1 10 2 12 9	3 9 Int 1t 13t 13t 13t 6t 6t 27t 3t 6t	3.0 5.3 Pct Int 2 19 21 15 23 4 30 3 8	67.4 62.9 Rating Points 1 2 3 4 5 6 7 8
*Fields, Chi. *Z. Wilson, NY-J *Z. Wilson, NY-J *FL / LEADING PASSERS, Player, Team Wilson, Sea. Stafford, LA-R K. Murray, Ariz Prescott, Dal. J. Winston, N.O. Brady, T.B. Burrow, Cin. Cousins, Min. Aa. Rodgers, G.B. Allen, Buf.	99 171 RANKS Att 29 17 20 10t 31 1 24 4 23 8	53 98 Comp 28 13t 11 6 31 1 24 3 22t 9t	53.5 57.3 Pct Comp 3 7 1 2 29 11 5 8 15 20	632 1117 Yds 26 4 8 5 30 1 13 7 23 9	Avg Gain TD 1 12t 2 3t 3 6t 7 3t 14 10t 12 2 4 6t 17 9 13 10t 16 5	2.0 64 2.3 54 Pct TD Long 3t 7 6 1 10 2 12 9 8	3 9 Int 1t 13t 13t 6t 6t 27t 3t 6t 6t	3.0 5.3 Pct Int 2 19 21 15 23 4 30 3 8 6	67.4 62.9 Rating Points 1 2 3 4 5 6 7 8 9
*Fields, Chi. *Z. Wilson, NY-J NFL / LEADING PASSERS, Player, Team Wilson, Sea. Stafford, LA-R K. Murray, Ariz Prescott, Dal. J. Winston, N.O. Brady, T.B. Burrow, Cin. Cousins, Min. Aa. Rodgers, G.B. Allen, Buf. Mahomes, K.C.	99 171 RANKS Att 29 17 20 10t 31 1 24 4 23 8 3	53 98 Comp 28 13t 11 6 31 1 24 3 22t 9t 2	53.5 57.3 Pct Comp 3 7 1 2 29 11 5 8 15 20 10	632 1117 Yds 26 4 8 5 30 1 13 7 23 9 3	Avg Gain TD 1 12t 2 3t 3 6t 7 3t 14 10t 12 2 4 6t 17 9 13 10t 16 5 11 1	2.0 64 2.3 54 Pct TD Long 3t 7 6 1 10 2 12 9 8 5	3 9 Int 1t 13t 13t 13t 6t 6t 27t 3t 6t 6t 30t	3.0 5.3 Pct Int 2 19 21 15 23 4 30 8 6 28	67.4 62.9 Rating Points 1 2 3 4 5 6 7 8 9 10
*Fields, Chi. *Z. Wilson, NY-J NFL / LEADING PASSERS, Player, Team Wilson, Sea. Stafford, LA-R K. Murray, Ariz Prescott, Dal. J. Winston, N.O. Brady, T.B. Burrow, Cin. Cousins, Min. Aa. Rodgers, G.B. Allen, Buf. Mahomes, K.C. Wentz, Ind.	99 171 RANKS Att 29 17 20 10t 31 1 24 4 23 8 3 22	53 98 Comp 28 13t 11 6 31 1 24 3 22t 22t	53.5 57.3 Pct Comp 3 7 1 2 29 11 5 8 15 20 10 21	632 1117 Yds 26 4 8 5 30 1 13 7 23 9 3 12	Avg Gain TD 1 12t 2 3t 3 6t 7 3t 14 10t 12 2 4 6t 17 9 13 10t 16 5 11 1 9 16t	2.0 64 2.3 54 Pct TD Long 3t 3t 7 6 1 10 2 12 9 8 5 15	3 9 Int 13t 13t 13t 6t 6t 27t 6t 6t 30t 1t	3.0 5.3 Pct Int 2 19 21 15 23 4 30 3 8 6 28	67.4 62.9 Rating Points 1 2 3 4 5 6 7 8 9 10 11
*Fields, Chi. *Z. Wilson, NY-J *T. Wilson, NY-J *T. Wilson, NY-J *T. Wilson, Sea. *Stafford, LA-R *K. Murray, Ariz *Prescott, Dal. *J. Winston, N.O. *Brady, T.B. *Burrow, Cin. *Cousins, Min. *Aa. Rodgers, G.B. *Allen, Buf. *Mahomes, K.C. *Wentz, Ind. *Bridgewater, Den.	99 171 RANKS Att 29 17 20 10t 31 1 24 4 23 8 3	53 98 Comp 28 13t 11 6 31 1 24 3 22t 9t 2	53.5 57.3 Pct Comp 3 7 1 2 29 11 5 8 15 20 10	632 1117 Yds 26 4 8 5 30 1 13 7 23 9 3	Avg Gain TD 1 12t 2 3t 3 6t 7 3t 14 10t 12 2 4 6t 17 9 13 10t 16 5 11 1	2.0 64 2.3 54 Pct TD Long 3t 7 6 1 10 2 12 9 8 5	3 9 Int 13t 13t 13t 6t 6t 27t 3t 6t 30t 1t 13t	3.0 5.3 Pct Int 2 19 21 15 23 4 30 3 8 6 28 1 20	67.4 62.9 Rating Points 1 2 3 4 5 6 7 8 9 10 11 12 13
*Fields, Chi. *Z. Wilson, NY-J *T. Wilson, NY-J *T. Wilson, NY-J *T. Wilson, Sea. *Stafford, LA-R *K. Murray, Ariz *Prescott, Dal. *J. Winston, N.O. *Brady, T.B. *Burrow, Cin. *Cousins, Min. *Aa. Rodgers, G.B. *Allen, Buf. *Mahomes, K.C. *Wentz, Ind. *Bridgewater, Den.	99 171 RANKS Att 29 17 20 10t 31 1 24 4 23 8 3 22	53 98 Comp 28 13t 11 6 31 1 24 3 22t 22t	53.5 57.3 Pct Comp 3 7 1 2 29 11 5 8 15 20 10 21	632 1117 Yds 26 4 8 5 30 1 13 7 23 9 3 12	Avg Gain TD 1 12t 2 3t 3 6t 7 3t 14 10t 12 2 4 6t 17 9 13 10t 16 5 11 1 9 16t	2.0 64 2.3 54 Pct TD Long 3t 3t 7 6 1 10 2 12 9 8 5 15	3 9 Int 13t 13t 13t 6t 6t 27t 6t 6t 30t 1t	3.0 5.3 Pct Int 2 19 21 15 23 4 30 3 8 6 28	67.4 62.9 Rating Points 1 2 3 4 5 6 7 8 9 10 11
*Fields, Chi. *Z. Wilson, NY-J *T. Wilson, NY-J *T. Wilson, NY-J *T. Wilson, NY-J *T. Wilson, Sea. *Stafford, LA-R *S. Murray, Ariz *T. Winston, N.O. *Brady, T.B. *Burrow, Cin. *Cousins, Min. *Aa. Rodgers, G.B. *Allen, Buf. *Mahomes, K.C. *Wentz, Ind. *Bridgewater, Den. *Jackson, Bal.	99 171 RANKS Att 29 17 20 10t 31 1 24 4 23 8 3 22 18t	53 98 Comp 28 13t 11 6 31 1 24 3 22t 22t 13t	53.5 57.3 Pct Comp 3 7 1 2 29 11 5 8 15 20 10 21 6	632 1117 Yds 26 4 8 5 30 1 13 7 23 9 3 12 16	Avg Gain TD 1 12t 2 3t 3 6t 7 3t 14 10t 12 2 4 6t 17 9 13 10t 16 5 11 1 9 16t 15 12t	2.0 64 2.3 54 Pct TD Long 3t 3t 7 6 1 10 2 12 9 8 5 15 13	3 9 Int 13t 13t 13t 6t 6t 27t 3t 6t 30t 1t 13t	3.0 5.3 Pct Int 2 19 21 15 23 4 30 3 8 6 28 1 20	67.4 62.9 Rating Points 1 2 3 4 5 6 7 8 9 10 11 12 13
*Fields, Chi. *Z. Wilson, NY-J *T. Wilson, NY-J *T. Wilson, NY-J *T. Wilson, Sea. *Stafford, LA-R *K. Murray, Ariz *Prescott, Dal. *J. Winston, N.O. *Brady, T.B. *Burrow, Cin. *Cousins, Min. *Aa. Rodgers, G.B. *Allen, Buf. *Mahomes, K.C. *Wentz, Ind. *Bridgewater, Den. *Jackson, Bal. *Herbert, LA-C	99 171 RANKS Att 29 17 20 10t 31 1 24 4 23 8 3 22 18t 21	53 98 Comp 28 13t 11 6 31 1 24 3 22t 9t 22t 13t 16	53.5 57.3 Pct Comp 3 7 1 2 29 11 5 8 15 20 10 21 6 12	632 1117 Yds 26 4 8 5 30 1 13 7 23 9 3 12 16 10	Avg Gain TD 1 12t 2 3t 3 6t 7 3t 14 10t 12 2 4 6t 17 9 13 10t 16 5 11 1 9 16t 15 12t 5 16t	2.0 64 2.3 54 Pct TD Long 3t 7 6 1 10 2 12 9 8 5 15 13 16	3 9 Int 13t 13t 13t 6t 27t 36t 6t 30t 1t 13t 24	3.0 5.3 Pct Int 2 19 21 15 23 4 30 3 8 6 28 1 20 22	67.4 62.9 Rating Points 1 2 3 4 5 6 7 8 9 10 11 12 13 14
*Fields, Chi. *Z. Wilson, NY-J *T. Wilson, NY-J *T. Wilson, NY-J *T. LEADING PASSERS, Player, Team Wilson, Sea. Stafford, LA-R K. Murray, Ariz Prescott, Dal. J. Winston, N.O. Brady, T.B. Burrow, Cin. Cousins, Min. Aa. Rodgers, G.B. Allen, Buf. Mahomes, K.C. Wentz, Ind. Bridgewater, Den. Jackson, Bal. Herbert, LA-C Mayfield, Cle.	99 171 RANKS Att 29 17 20 10t 31 1 24 4 23 8 3 22 18t 21 2	53 98 Comp 28 13t 11 6 31 1 24 3 22t 9t 2 22t 13t 16 4	53.5 57.3 Pct Comp 3 7 1 2 29 11 5 8 15 20 10 21 6 12 17	632 1117 Yds 26 4 8 5 30 1 13 7 23 9 3 12 16 10 6	Avg Gain TD 1 12t 2 3t 3 6t 7 3t 14 10t 12 2 4 6t 17 9 13 10t 16 5 11 1 9 16t 15 12t 5 16t 20 6t	2.0 64 2.3 54 Pct TD Long 3t 3t 7 6 1 10 2 12 9 8 5 15 13 16 11	3 9 Int 1t 13t 13t 6t 6t 27t 3t 6t 5t 1t 13t 24 13t	3.0 5.3 Pct Int 2 19 21 15 23 4 30 3 8 6 28 1 20 22 9	67.4 62.9 Rating Points 1 2 3 4 5 6 7 8 9 10 11 12 13 14 15
*Fields, Chi. *Z. Wilson, NY-J *T. Wilson, NY-J *T. Wilson, NY-J *T. Wilson, NY-J *T. Wilson, Sea. *Stafford, LA-R *K. Murray, Ariz *Prescott, Dal. *J. Winston, N.O. *Brady, T.B. *Burrow, Cin. *Cousins, Min. *Aa. Rodgers, G.B. *Allen, Buf. *Mahomes, K.C. *Wentz, Ind. *Bridgewater, Den. *Jackson, Bal. *Herbert, LA-C *Mayfield, Cle. *Carr, L.V.	99 171 RANKS Att 29 17 20 10t 31 1 24 4 23 8 3 22 18t 21 2	53 98 Comp 28 13t 11 6 31 1 24 3 22t 9t 2 22t 13t 16 4 25	53.5 57.3 Pct Comp 3 7 1 2 29 11 5 8 15 20 10 21 6 12 17 13	632 1117 Yds 26 4 8 5 30 1 13 7 23 9 3 12 16 10 6 19	Avg Gain TD 1 12t 2 3t 3 6t 7 3t 14 10t 12 2 4 6t 17 9 13 10t 16 5 11 1 9 16t 15 12t 5 16t 20 6t 6 25t 8 12t	2.0 64 2.3 54 Pct TD Long 3t 3t 7 6 1 10 2 12 9 8 5 15 13 16 11 22	3 9 Int 13t 13t 13t 6t 27t 3t 6t 5t 113t 13t 24 13t	3.0 5.3 Pct Int 2 19 21 15 23 4 30 3 8 6 28 1 20 22 9 14	67.4 62.9 Rating Points 1 2 3 4 5 6 7 8 9 10 11 12 13 14 15 16
*Fields, Chi. *Z. Wilson, NY-J NFL / LEADING PASSERS, Player, Team Wilson, Sea. Stafford, LA-R K. Murray, Ariz Prescott, Dal. J. Winston, N.O. Brady, T.B. Burrow, Cin. Cousins, Min. Aa. Rodgers, G.B. Allen, Buf. Mahomes, K.C. Wentz, Ind. Bridgewater, Den. Jackson, Bal. Herbert, LA-C Mayfield, Cle. Carr, L.V. Ryan, Atl.	99 171 RANKS Att 29 17 20 10t 31 1 24 4 23 8 3 22 18t 21 2 25 7	53 98 Comp 28 13t 11 6 31 1 24 3 22t 9t 2 22t 13t 16 4 25 9t	53.5 57.3 Pct Comp 3 7 1 2 29 11 5 8 15 20 10 21 6 12 17 13 22	632 1117 Yds 26 4 8 5 30 1 13 7 23 9 3 12 16 10 6 19 2	Avg Gain TD 1 12t 2 3t 3 6t 7 3t 14 10t 12 2 4 6t 17 9 13 10t 16 5 11 1 9 16t 15 12t 5 16t 20 6t 6 25t	2.0 64 2.3 54 Pct TD Long 3t 3t 7 6 1 10 2 12 9 8 5 15 13 16 11 22 18	3 9 Int 11 13t 13t 6t 27t 3t 6t 30t 11 13t 24 13t 13t	3.0 5.3 Pct Int 2 19 21 15 23 4 30 3 8 6 28 1 20 22 9 14 13	67.4 62.9 Rating Points 1 2 3 4 5 6 7 8 9 10 11 12 13 14 15 16 17
*Fields, Chi. *Z. Wilson, NY-J *T. Wilson, NY-J *T. Wilson, NY-J *T. LEADING PASSERS, Player, Team Wilson, Sea. Stafford, LA-R K. Murray, Ariz Prescott, Dal. J. Winston, N.O. Brady, T.B. Burrow, Cin. Cousins, Min. Aa. Rodgers, G.B. Allen, Buf. Mahomes, K.C. Wentz, Ind. Bridgewater, Den. Jackson, Bal. Herbert, LA-C Mayfield, Cle. Carr, L.V. Ryan, Atl. Garoppolo, S.F.	99 171 RANKS Att 29 17 20 10t 31 1 24 4 23 8 3 22 18t 21 2 25 7 15 30	53 98 Comp 28 13t 11 6 31 1 24 22t 22t 13t 16 4 25 9t 12 30	53.5 57.3 Pct Comp 3 7 1 2 29 11 5 8 15 20 10 21 6 12 17 13 22 9 16	632 1117 Yds 26 4 8 5 30 1 13 7 23 9 3 12 16 10 6 19 2 25 28	6.38 2 6.53 4 Avg Gain TD 1 12t 2 3t 3 6t 7 3t 14 10t 12 2 4 6t 17 9 13 10t 16 5 11 1 9 16t 15 12t 5 16t 20 6t 6 25t 8 12t 28 12t 10 27t	2.0 64 2.3 54 Pct TD Long 3t 7 6 1 10 2 12 9 8 5 15 13 16 11 22 18 14 19	3 9 Int 13t 13t 13t 6t 6t 27t 6t 6t 30t 13t 13t 24 13t 6t 6t 30t 15t 13t 13t 13t 6t 6t 6t 15t 15t 15t 15t 15t 15t 15t 15t 15t 15	3.0 5.3 Pct Int 2 19 21 15 23 4 30 8 6 28 1 20 22 9 14 13 7 11	67.4 62.9 Rating Points 1 2 3 4 5 6 7 8 9 10 11 12 13 14 15 16 17 18 19
*Fields, Chi. *Z. Wilson, NY-J *T. Wilson, NY-J *T. Wilson, NY-J *T. LEADING PASSERS, Player, Team Wilson, Sea. Stafford, LA-R K. Murray, Ariz Prescott, Dal. J. Winston, N.O. Brady, T.B. Burrow, Cin. Cousins, Min. Aa. Rodgers, G.B. Allen, Buf. Mahomes, K.C. Wentz, Ind. Bridgewater, Den. Jackson, Bal. Herbert, LA-C Mayfield, Cle. Carr, L.V. Ryan, Atl. Garoppolo, S.F. *M. Jones, N.E.	99 171 RANKS Att 29 17 20 10t 31 1 24 4 23 8 3 22 18t 21 2 25 7 15 30 12	53 98 Comp 28 13t 11 6 31 1 24 3 22t 22t 13t 16 4 25 9t 2 30 8	53.5 57.3 Pct Comp 3 7 1 2 29 11 5 8 15 20 10 21 6 12 17 13 22 9 16 4	632 1117 Yds 26 4 8 5 30 1 13 7 23 9 3 12 16 10 6 19 2 25 28 20	6.38 2 6.53 4 Avg Gain TD 1 12t 2 3t 3 6t 7 3t 14 10t 12 2 4 6t 17 9 13 10t 16 5 11 1 9 16t 15 12t 5 16t 20 6t 6 25t 8 12t 28 12t 10 27t 24 20t	2.0 64 2.3 54 Pct TD Long 3t 3t 7 6 1 10 2 12 9 8 5 15 13 16 11 22 18 14 19 23	3 9 Int 13t 13t 13t 6t 27t 30t 13t 24 13t 13t 6t 30t 13t 13t 5t 6t 5t 5t 13t 13t 5t 6t 5t 5t 13t 5t 5t 5t 5t 5t 5t 5t 5t 5t 5t 5t 5t 5t	3.0 5.3 Pct Int 2 19 21 15 23 4 30 3 8 6 28 1 20 22 9 14 13 7 11 24	67.4 62.9 Rating Points 1 2 3 4 5 6 7 8 9 10 11 12 13 14 15 16 17 18 19 20
*Fields, Chi. *Z. Wilson, NY-J *T. Wilson, NY-J *T. Wilson, NY-J *T. LEADING PASSERS, Player, Team Wilson, Sea. Stafford, LA-R K. Murray, Ariz Prescott, Dal. J. Winston, N.O. Brady, T.B. Burrow, Cin. Cousins, Min. Aa. Rodgers, G.B. Allen, Buf. Mahomes, K.C. Wentz, Ind. Bridgewater, Den. Jackson, Bal. Herbert, LA-C Mayfield, Cle. Carr, L.V. Ryan, Atl. Garoppolo, S.F. *M. Jones, N.E. Hurts, Phi.	99 171 RANKS Att 29 17 20 10t 31 1 24 4 23 8 3 22 18t 21 2 25 7 15 30 12 13t	53 98 Comp 28 13t 11 6 31 1 24 3 22t 22t 13t 16 4 25 9t 12 30 8 17t	53.5 57.3 Pct Comp 3 7 1 2 29 11 5 8 15 20 10 21 6 12 17 13 22 9 16 4 26t	632 1117 Yds 26 4 8 5 30 1 13 7 23 9 3 12 16 10 6 19 2 25 28 20 18	6.38 2 6.53 4 Avg Gain TD 1 12t 2 3t 3 6t 7 3t 14 10t 12 2 4 6t 17 9 13 10t 16 5 11 1 9 16t 15 12t 5 16t 20 6t 6 25t 8 12t 28 12t 28 12t 10 27t 24 20t 21 19	2.0 64 2.3 54 Pct TD Long 3t 3t 7 6 1 10 2 12 9 8 5 15 13 16 11 22 18 14 19 23 20	3 9 Int 13t 13t 13t 6t 27t 36t 6t 30t 13t 24 13t 13t 6t 30t 13t 13t 13t 13t 13t 6t 6t 13t 13t 13t 13t 13t 13t 13t 13t 13t 13	3.0 5.3 Pct Int 2 19 21 15 23 4 30 3 8 6 28 1 20 22 9 14 13 7 11 24 16t	67.4 62.9 Rating Points 1 2 3 4 5 6 7 8 9 10 11 12 13 14 15 16 17 18 19 20 21
*Fields, Chi. *Z. Wilson, NY-J *T. Wilson, NY-J *T. Wilson, NY-J *T. LEADING PASSERS, Player, Team Wilson, Sea. Stafford, LA-R K. Murray, Ariz Prescott, Dal. J. Winston, N.O. Brady, T.B. Burrow, Cin. Cousins, Min. Aa. Rodgers, G.B. Allen, Buf. Mahomes, K.C. Wentz, Ind. Bridgewater, Den. Jackson, Bal. Herbert, LA-C Mayfield, Cle. Carr, L.V. Ryan, Atl. Garoppolo, S.F. *M. Jones, N.E. Hurts, Phi. Goff, Det.	99 171 RANKS Att 29 17 20 10t 31 1 24 4 23 8 3 22 18t 21 2 25 7 15 30 12 13t 5	53 98 Comp 28 13t 11 6 31 1 24 3 22t 22t 13t 16 4 25 9t 12 30 8 17t 5	53.5 57.3 Pct Comp 3 7 1 2 29 11 5 8 15 20 10 21 6 12 17 13 22 9 16 4 26t 14	632 1117 Yds 26 4 8 5 30 1 13 7 23 9 3 12 16 10 6 19 2 25 28 20 18 17	6.38 2 6.53 4 AVG Gain TD 1 12t 2 3t 3 6t 7 3t 14 10t 12 2 4 6t 17 9 13 10t 16 5 11 1 9 16t 15 12t 5 16t 20 6t 6 25t 8 12t 28 12t 10 27t 24 20t 21 19 31 20t	2.0 64 2.3 54 Pct TD Long 3t 7 6 1 10 2 12 9 8 5 15 13 16 11 22 18 14 19 23 20 28	3 9 Int 13t 13t 13t 6t 27t 30t 13t 24 13t 6t 13t 13t 13t 13t 13t 13t 13t 13t 13t 13	3.0 5.3 Pct Int 2 19 21 15 23 4 30 3 8 6 28 1 20 22 9 14 13 7 7 11 24 16t 10 10	67.4 62.9 Rating Points 1 2 3 4 5 6 7 8 9 10 11 12 13 14 15 16 17 18 19 20 21 22
*Fields, Chi. *Z. Wilson, NY-J *T. Wilson, NY-J *T. Wilson, NY-J *T. LEADING PASSERS, Player, Team Wilson, Sea. Stafford, LA-R K. Murray, Ariz Prescott, Dal. J. Winston, N.O. Brady, T.B. Burrow, Cin. Cousins, Min. Aa. Rodgers, G.B. Allen, Buf. Mahomes, K.C. Wentz, Ind. Bridgewater, Den. Jackson, Bal. Herbert, LA-C Mayfield, Cle. Carr, L.V. Ryan, Atl. Garoppolo, S.F. *M. Jones, N.E. Hurts, Phi. Goff, Det. Heinicke, Was.	99 171 RANKS Att 29 17 20 10t 31 1 24 4 23 8 3 22 18t 21 2 25 7 15 30 12 13t 5 18t	53 98 Comp 28 13t 11 6 31 1 24 3 22t 9t 22t 13t 16 4 25 9t 12 30 12 12 13 15 15 16 16 17 18 18 18 18 18 18 18 18 18 18 18 18 18	53.5 57.3 Pct Comp 3 7 1 2 29 11 5 8 15 20 10 21 6 12 17 13 22 9 16 4 26t 14 23	632 1117 Yds 26 4 8 5 30 1 13 7 23 9 3 12 16 10 6 19 2 25 28 20 18 17 24	6.38 2 6.53 4 AVG Gain TD 1 12t 2 3t 3 6t 7 3t 14 10t 12 2 4 6t 17 9 13 10t 16 5 11 1 9 16t 15 12t 5 16t 20 6t 6 25t 8 12t 28 12t 10 27t 24 20t 21 19 31 20t 23 16t	2.0 64 2.3 54 Pct TD Long 3t 7 6 1 10 2 12 9 8 5 15 13 16 11 22 18 14 19 23 20 28 17	3 9 Int 13t 13t 13t 6t 27t 30t 13t 24 13t 6t 13t 13t 13t 13t 13t 13t 13t 13t 13t 13	3.0 5.3 Pct Int 2 19 21 15 23 4 30 3 8 6 28 1 20 22 9 14 13 7 11 24 16t 10 25t	67.4 62.9 Rating Points 1 2 3 4 5 6 7 8 9 10 11 12 13 14 15 16 17 18 19 20 21 22 23
*Fields, Chi. *Z. Wilson, NY-J *T. Wilson, NY-J *T. Wilson, NY-J *T. LEADING PASSERS, Player, Team Wilson, Sea. Stafford, LA-R K. Murray, Ariz Prescott, Dal. J. Winston, N.O. Brady, T.B. Burrow, Cin. Cousins, Min. Aa. Rodgers, G.B. Allen, Buf. Mahomes, K.C. Wentz, Ind. Bridgewater, Den. Jackson, Bal. Herbert, LA-C Mayfield, Cle. Carr, L.V. Ryan, Atl. Garoppolo, S.F. *M. Jones, N.E. Hurts, Phi. Goff, Det. Heinicke, Was. Tannehill, Ten.	99 171 RANKS Att 29 17 20 10t 31 1 24 4 23 8 3 22 18t 21 2 25 7 15 30 12 13t 5 18t 16	53 98 Comp 28 13t 11 6 31 1 24 3 22t 9t 2 22t 13t 16 4 25 9t 12 30 8 17t 5	53.5 57.3 Pct Comp 3 7 1 2 29 11 5 8 15 20 10 21 6 12 17 13 22 9 16 4 26t 14 23 24	632 1117 Yds 26 4 8 5 30 1 13 7 23 9 3 12 16 10 6 19 2 25 28 20 18 17 24 21	6.38 2 6.53 4 Avg Gain TD 1 12t 2 3t 3 6t 7 3t 14 10t 12 2 4 6t 17 9 13 10t 16 5 11 1 9 16t 15 12t 5 16t 20 6t 6 25t 8 12t 28 12t 10 27t 24 20t 21 19 31 20t 23 16t 19 25t	2.0 64 2.3 54 Pct TD Long 3t 3t 7 6 1 10 2 12 9 8 5 15 13 16 11 22 18 14 19 23 20 28 17 27	3 9 Int 13t 13t 13t 6t 27t 3t 6t 30t 13t 24 13t 6t 13t 13t 13t 13t 13t 13t 13t 13t 13t 13	3.0 5.3 Pct Int 2 19 21 15 23 4 30 3 8 6 28 1 20 22 9 14 13 7 11 24 16t 10 25t 18	67.4 62.9 Rating Points 1 2 3 4 5 6 7 8 9 10 11 12 13 14 15 16 17 18 19 20 21 22 23 24
*Fields, Chi. *Z. Wilson, NY-J *T. Wilson, NY-J *T. LEADING PASSERS, Player, Team Wilson, Sea. Stafford, LA-R K. Murray, Ariz Prescott, Dal. J. Winston, N.O. Brady, T.B. Burrow, Cin. Cousins, Min. Aa. Rodgers, G.B. Allen, Buf. Mahomes, K.C. Wentz, Ind. Bridgewater, Den. Jackson, Bal. Herbert, LA-C Mayfield, Cle. Carr, L.V. Ryan, Atl. Garoppolo, S.F. *M. Jones, N.E. Hurts, Phi. Goff, Det. Heinicke, Was. Tannehill, Ten. Roethlisberger, Pit.	99 171 RANKS Att 29 17 20 10t 31 1 24 4 23 8 3 22 18t 21 2 25 7 15 30 12 13t 5 18t 16 6	53 98 Comp 28 13t 16 31 24 3 22t 22t 13t 16 4 25 9t 12 30 8 17t 5 21 20 7	53.5 57.3 Pct Comp 3 7 1 2 29 11 5 8 15 20 10 21 6 12 17 13 22 9 16 4 26t 14 23 24 19	632 1117 Yds 26 4 8 5 30 1 13 7 23 9 3 12 16 10 6 19 2 25 28 20 18 17 24 21 15	6.38 2 6.53 4 AVG Gain TD 1 12t 2 3t 3 6t 7 3t 14 10t 12 2 4 6t 17 9 13 10t 16 5 11 1 9 16t 15 12t 5 16t 20 6t 6 25t 8 12t 28 12t 10 27t 24 20t 21 19 31 20t 23 16t 19 25t 29 20t	2.0 64 2.3 54 Pct TD Long 3t 3t 7 6 1 10 2 12 9 8 5 15 13 16 11 22 18 14 19 23 20 28 17 27 26	3 9 Int 11 13 t 13 t 6 t 27 t 3 t 6 t 13 t 24 13 t 6 t 13 t 25 t 13 t 1	3.0 5.3 Pct Int 2 19 21 15 23 4 30 3 8 6 28 1 20 22 9 14 13 7 11 24 16t 10 25t 18 12	67.4 62.9 Rating Points 1 2 3 4 5 6 7 8 9 10 11 12 13 14 15 16 17 18 19 20 21 22 23 24 25
*Fields, Chi. *Z. Wilson, NY-J *T. Wilson, NY-J *T. Wilson, NY-J *T. LEADING PASSERS, Player, Team Wilson, Sea. Stafford, LA-R K. Murray, Ariz Prescott, Dal. J. Winston, N.O. Brady, T.B. Burrow, Cin. Cousins, Min. Aa. Rodgers, G.B. Allen, Buf. Mahomes, K.C. Wentz, Ind. Bridgewater, Den. Jackson, Bal. Herbert, LA-C Mayfield, Cle. Carr, L.V. Ryan, Atl. Garoppolo, S.F. *M. Jones, N.E. Hurts, Phi. Goff, Det. Heinicke, Was. Tannehill, Ten. Roethlisberger, Pit. D. Jones, NY-G	99 171 RANKS Att 29 17 20 10t 31 1 24 4 23 8 3 22 18t 21 25 7 15 30 12 13t 5 18t 16 6 13t	53 98 Comp 28 13t 11 6 31 1 24 3 22t 13t 16 4 25 9t 12 30 8 17t 5 21 20 7 17t	53.5 57.3 Pct Comp 3 7 1 2 29 11 5 8 15 20 10 21 6 12 17 13 22 9 16 4 4 26t 14 26t	632 1117 Yds 26 4 8 5 30 1 13 7 23 9 3 12 16 10 6 19 2 25 28 20 18 17 24 21 15 14	6.38 2 6.53 4 Avg Gain TD 1 12t 2 3t 3 6t 7 3t 14 10t 12 2 4 6t 17 9 13 10t 16 5 11 1 9 16t 15 12t 5 16t 20 6t 6 25t 8 12t 28 12t 10 27t 24 20t 21 19 31 20t 23 16t 19 25t 29 20t 18 29t	2.0 64 2.3 54 Pct TD Long 3t 3t 7 6 1 10 2 12 9 8 5 15 13 16 11 22 18 14 19 23 20 28 17 27 26 32	3 9 Int 13t 13t 6t 27t 6t 6t 30t 13t 13t 6t 25t 13t 13t 13t 13t 13t 13t 13t 13t 13t 13	3.0 5.3 Pct Int 2 19 21 15 23 4 30 8 6 28 1 20 22 9 14 13 7 11 24 16t 18 18 18 18 18 18 18 18 18 18 18 18 18	67.4 62.9 Rating Points 1 2 3 4 5 6 7 8 9 10 11 12 13 14 15 16 17 18 19 20 21 22 23 24 25 26
*Fields, Chi. *Z. Wilson, NY-J *T. Wilson, NY-J *T. Wilson, NY-J *T. Wilson, NY-J *T. Wilson, Sea. *Stafford, LA-R *K. Murray, Ariz *Prescott, Dal. *J. Winston, N.O. *Brady, T.B. *Burrow, Cin. *Cousins, Min. *Aa. Rodgers, G.B. *Allen, Buf. *Mahomes, K.C. *Wentz, Ind. *Bridgewater, Den. *Jackson, Bal. *Herbert, LA-C *Mayfield, Cle. *Carr, L.V. *Ryan, Atl. *Garoppolo, S.F. *M. Jones, N.E. *Hurts, Phi. *Goff, Det. *Heinicke, Was. *Tannehill, Ten. *Roethlisberger, Pit. *D. Jones, NY-G *Brissett, Mia.	99 171 RANKS Att 29 17 20 10t 31 1 24 4 23 8 3 22 18t 21 2 25 7 15 30 12 13t 5 18t 16 6 13t 27	53 98 Comp 28 13t 11 6 31 1 24 22t 13t 16 4 25 9t 12 30 8 17t 5 21 7 17t 26	53.5 57.3 Pct Comp 3 7 1 2 29 11 5 8 15 20 10 21 6 12 17 13 22 9 16 4 26t 14 23 19 16 18 19 10 10 10 10 10 10 10 10 10 10	632 1117 Yds 26 4 8 5 30 1 13 7 23 9 3 12 16 10 6 19 2 25 28 20 18 17 24 21 15 14 31	6.38 2 6.53 4 Avg Gain TD 1 12t 2 3t 3 6t 7 3t 14 10t 12 2 4 6t 17 9 13 10t 16 5 11 1 9 16t 15 12t 5 16t 20 6t 6 25t 8 12t 28 12t 10 27t 24 20t 21 19 31 20t 23 16t 19 25t 29 20t 18 29t 32 29t	2.0 64 2.3 54 Pct TD Long 3t 7 6 1 10 2 12 9 8 5 15 13 16 11 22 18 14 19 23 20 28 17 27 26 32 29	3 9 Int 13t 13t 6t 27t 6t 13t 13t 24 13t 13t 25t 13t 13t 25t 13t 13t 13t 13t 13t 13t 13t 13t 13t 13	3.0 5.3 Pct Int 2 19 21 15 23 4 30 8 6 28 1 20 22 9 14 13 7 11 24 16t 10 15 15 15 16 16 16 16 16 16 16 16 16 16 16 16 16	67.4 62.9 Rating Points 1 2 3 4 5 6 7 8 9 10 11 12 13 14 15 16 17 18 19 20 21 22 23 24 25 26 27
*Fields, Chi. *Z. Wilson, NY-J *T. Wilson, NY-J *T. Wilson, NY-J *T. Wilson, NY-J *T. Wilson, Sea. *Stafford, LA-R *K. Murray, Ariz *Prescott, Dal. *J. Winston, N.O. *Brady, T.B. *Burrow, Cin. *Cousins, Min. *Aa. Rodgers, G.B. *Allen, Buf. *Mahomes, K.C. *Wentz, Ind. *Bridgewater, Den. *Jackson, Bal. *Herbert, LA-C *Mayfield, Cle. *Carr, L.V. *Ryan, Atl. *Garoppolo, S.F. *M. Jones, N.E. *Hurts, Phi. *Goff, Det. *Heinicke, Was. *Tannehill, Ten. *Roethlisberger, Pit. *D. Jones, NY-G *Brissett, Mia. *Darnold, Car.	99 171 RANKS Att 29 17 20 10t 31 1 24 4 23 8 3 22 18t 21 2 25 7 15 30 12 13t 5 18t 16 6 13t 27 9	53 98 Comp 28 13t 11 6 31 1 24 3 22t 13t 16 4 25 9t 12 30 8 17t 5 21 7 17t 26 15	53.5 57.3 Pct Comp 3 7 1 2 29 11 5 8 15 20 10 21 6 12 17 13 22 9 16 4 26t 14 23 24 15 16 16 17 18 18 18 18 18 18 18 18 18 18	632 1117 Yds 26 4 8 5 30 1 13 7 23 9 3 12 16 10 6 19 2 25 28 20 18 17 24 21 15 14 31 11	6.38 2 6.53 4 Avg Gain TD 1 12t 2 3t 3 6t 7 3t 14 10t 12 2 4 6t 17 9 13 10t 16 5 11 1 9 16t 15 12t 5 16t 20 6t 6 25t 8 12t 28 12t 10 27t 24 20t 21 19 31 20t 23 16t 19 25t 29 20t 18 29t 22 20t	2.0 64 2.3 54 Pct TD Long 3t 3t 7 6 1 10 2 12 9 8 5 15 13 16 11 22 18 14 19 23 20 28 17 27 26 32 29 25	3 9 Int 13t 13t 66t 27 3 66t 13t 24 13t 13t 13t 13t 13t 13t 15t 13t 13t 13t 13t 13t 13t 13t 13t 13t 13	3.0 5.3 Pct Int 2 19 21 15 23 4 30 3 8 6 28 1 20 22 9 14 13 7 11 24 16t 10 25t 18 16t 16t 16t 16t 16t 16t 16t 16t 16t 16t	67.4 62.9 Rating Points 1 2 3 4 5 6 7 8 9 10 11 12 13 14 15 16 17 18 19 20 21 22 23 24 25 26 27 28
*Fields, Chi. *Z. Wilson, NY-J NFL / LEADING PASSERS, Player, Team Wilson, Sea. Stafford, LA-R K. Murray, Ariz Prescott, Dal. J. Winston, N.O. Brady, T.B. Burrow, Cin. Cousins, Min. Aa. Rodgers, G.B. Allen, Buf. Mahomes, K.C. Wentz, Ind. Bridgewater, Den. Jackson, Bal. Herbert, LA-C Mayfield, Cle. Carr, L.V. Ryan, Atl. Garoppolo, S.F. *M. Jones, N.E. Hurts, Phi. Goff, Det. Heinicke, Was. Tannehill, Ten. Rooethlisberger, Pit. D. Jones, NY-G Brissett, Mia. Darnold, Car. *Lawrence, Jac.	99 171 RANKS Att 29 17 20 10t 31 1 24 4 23 8 3 22 18t 21 2 25 7 15 30 12 13t 5 18t 16 6 13t 27 9 10t	53 98 Comp 28 13t 11 6 31 1 24 3 22t 13t 16 4 25 9t 120 7 17t 26 15 19	53.5 57.3 Pct Comp 3 7 1 2 29 11 5 8 15 20 10 21 6 12 17 13 22 9 16 4 26t 14 23 24 15 16 16 17 18 18 18 18 18 18 18 18 18 18	632 1117 Yds 26 4 8 5 30 1 13 7 23 9 3 12 16 10 6 19 2 25 28 20 18 17 24 21 15 14 31 11 22	6.38 2 6.53 4 Avg Gain TD 1 12t 2 3t 3 6t 7 3t 14 10t 12 2 4 6t 17 9 13 10t 16 5 11 1 9 16t 15 12t 5 16t 20 6t 6 25t 8 12t 28 12t 10 27t 24 20t 21 19 31 20t 23 16t 19 25t 29 20t 18 29t 22 20t 25 20t	2.0 64 2.3 54 Pct TD Long 3t 3t 7 6 1 10 2 12 9 8 5 15 13 16 11 22 18 14 19 23 20 28 17 27 26 32 29 25 24	3 9 Int 13t 13t 6t 27t 3t 6t 13t 24 13t 13t 25t 13t 13t 27t 13t 27t 30t	3.0 5.3 Pct Int 2 19 21 15 23 4 30 3 8 6 28 1 20 22 9 14 13 7 11 24 16t 10 25t 18 12 16t 17 18 18 18 18 18 18 18 18 18 18 18 18 18	67.4 62.9 Rating Points 1 2 3 4 5 6 7 8 9 10 11 12 13 14 15 16 17 18 19 20 21 22 23 24 25 26 27 28 29
*Fields, Chi. *Z. Wilson, NY-J *T. Wilson, NY-J *T. Wilson, NY-J *T. Wilson, NY-J *T. LEADING PASSERS, Player, Team Wilson, Sea. Stafford, LA-R K. Murray, Ariz Prescott, Dal. J. Winston, N.O. Brady, T.B. Burrow, Cin. Cousins, Min. Aa. Rodgers, G.B. Allen, Buf. Mahomes, K.C. Wentz, Ind. Bridgewater, Den. Jackson, Bal. Herbert, LA-C Mayfield, Cle. Carr, L.V. Ryan, Atl. Garoppolo, S.F. *M. Jones, N.E. Hurts, Phi. Goff, Det. Heinicke, Was. Tannehill, Ten. Roethlisberger, Pit. D. Jones, NY-G Brissett, Mia. Darnold, Car. *Lawrence, Jac. *Mills, Hou.	99 171 RANKS Att 29 17 20 10t 31 1 24 4 23 8 3 22 18t 21 2 25 7 15 30 12 13t 5 18t 16 6 13t 27 9 10t 28	53 98 Comp 28 13t 11 6 31 1 24 3 22t 13t 16 4 25 9t 12 30 8 17t 5 21 20 7 17t 26 15 19 29	53.5 57.3 Pct Comp 3 7 1 2 29 11 5 8 15 20 10 21 6 12 17 13 22 9 16 4 26t 14 23 24 19 26t 18 27 28 29 20 20 21 20 20 20 20 20 20 20 20 20 20	632 1117 Yds 26 4 8 5 30 1 13 7 23 9 3 12 16 10 6 19 2 25 28 20 18 17 24 21 15 14 31 11 22 29	6.38 2 6.53 4 AVG Gain TD 1 12t 2 3t 3 6t 7 3t 14 10t 12 2 4 6t 17 9 13 10t 16 5 11 1 9 16t 15 12t 5 16t 20 6t 6 25t 8 12t 28 12t 10 27t 24 20t 21 19 31 20t 23 16t 19 25t 29 20t 18 29t 22 20t 25 20t 26 27t	2.0 64 2.3 54 Pct TD Long 3t 76 10 2 12 9 8 5 15 13 16 11 22 18 14 19 23 20 28 17 27 26 32 29 25 24 21	3 9 Int 13t 13t 6t 27t 3t 6t 13t 24 13t 13t 25t 13t 13t 27t 13t 27t 27t	3.0 5.3 Pct Int 2 19 21 15 23 4 30 3 8 6 28 1 20 22 9 14 13 7 11 24 16t 15 12 16t 15 16t 16t 17 18 18 18 18 18 18 18 18 18 18 18 18 18	67.4 62.9 Rating Points 1 2 3 4 5 6 7 8 9 10 11 12 13 14 15 16 17 18 19 20 21 22 23 24 25 26 27 28 29 30
*Fields, Chi. *Z. Wilson, NY-J *T. Wilson, NY-J *T. Wilson, NY-J *T. LEADING PASSERS, Player, Team Wilson, Sea. Stafford, LA-R K. Murray, Ariz Prescott, Dal. J. Winston, N.O. Brady, T.B. Burrow, Cin. Cousins, Min. Aa. Rodgers, G.B. Allen, Buf. Mahomes, K.C. Wentz, Ind. Bridgewater, Den. Jackson, Bal. Herbert, LA-C Mayfield, Cle. Carr, L.V. Ryan, Atl. Garoppolo, S.F. *M. Jones, N.E. Hurts, Phi. Goff, Det. Heinicke, Was. Tannehill, Ten. Roethlisberger, Pit. D. Jones, NY-G Brissett, Mia. Darnold, Car. *Lawrence, Jac.	99 171 RANKS Att 29 17 20 10t 31 1 24 4 23 8 3 22 18t 21 2 25 7 15 30 12 13t 5 18t 16 6 13t 27 9 10t	53 98 Comp 28 13t 11 6 31 1 24 3 22t 13t 16 4 25 9t 120 7 17t 26 15 19	53.5 57.3 Pct Comp 3 7 1 2 29 11 5 8 15 20 10 21 6 12 17 13 22 9 16 4 26t 14 23 24 15 16 16 17 18 18 18 18 18 18 18 18 18 18	632 1117 Yds 26 4 8 5 30 1 13 7 23 9 3 12 16 10 6 19 2 25 28 20 18 17 24 21 15 14 31 11 22	6.38 2 6.53 4 Avg Gain TD 1 12t 2 3t 3 6t 7 3t 14 10t 12 2 4 6t 17 9 13 10t 16 5 11 1 9 16t 15 12t 5 16t 20 6t 6 25t 8 12t 28 12t 10 27t 24 20t 21 19 31 20t 23 16t 19 25t 29 20t 18 29t 22 20t 25 20t	2.0 64 2.3 54 Pct TD Long 3t 3t 7 6 1 10 2 12 9 8 5 15 13 16 11 22 18 14 19 23 20 28 17 27 26 32 29 25 24	3 9 Int 13t 13t 6t 27t 3t 6t 13t 24 13t 13t 25t 13t 13t 27t 13t 27t 30t	3.0 5.3 Pct Int 2 19 21 15 23 4 30 3 8 6 28 1 20 22 9 14 13 7 11 24 16t 10 25t 18 12 16t 17 18 18 18 18 18 18 18 18 18 18 18 18 18	67.4 62.9 Rating Points 1 2 3 4 5 6 7 8 9 10 11 12 13 14 15 16 17 18 19 20 21 22 23 24 25 26 27 28 29

WEEK 6 / THROUGH MONDAY, OCTOBER 18, 2021

NFL	/ FOURTH-QUARTER PASSIN	NG LEZ	DERS								
Rank	Player, Team		_	Comp%	Yards	YPA	TD	TD%	Int	Int%	Rating
1)	Stafford, LA-R	35	27	77.1	314	8.97	4	11.4	0		141.8
2)	K. Murray, Ariz	27	23	85.2		10.00	2	7.4	0		133.0
3)	Mahomes, K.C.	46	32	69.6	386	8.39	7	15.2	1		125.5
4)	Wilson, Sea.	30	20	66.7	253	8.43	2	6.7	0		115.0
5)	J. Winston, N.O.	22	13	59.1	217	9.86	4	18.2	1		113.1
6)	Brady, T.B.	70	50	71.4	529	7.56	4	5.7	0		112.1
7)	Allen, Buf.	41	29	70.7	308	7.51	2	4.9	0		108.6
8)	Herbert, LA-C	69	43	62.3	591	8.57	5	7.2	1		107.8
9)	Garoppolo, S.F.	21	13	61.9	176	8.38	1	4.8	0		104.5
10)	Hurts, Phi.	54	33	61.1	411	7.61	3	5.6	0		103.2
11)	Bridgewater, Den.	54	40	74.1	480	8.89	4	7.4	3		102.4
12)	Wentz, Ind.	52	32	61.5	446	8.58	2	3.8	0		101.9
13)	Prescott, Dal.	44	29	65.9	314	7.14	2	4.5	0		101.9
14)	Tannehill, Ten.	55	39	70.9	371	6.75	2	3.6	0		101.4
15)	Burrow, Cin.	41	30 13	73.2	351 148	8.56	4	9.8 6.3	3 1		100.8
16) 17)	Tagovailoa, Mia. Carr, L.V.	16 52	33	81.3 63.5	477	9.25 9.17	1 2	3.8	1	1.9	100.0 98.0
18)	Jackson, Bal.	41	29	70.7	387	9.17	2	4.9	2	4.9	
19)	Darnold, Car.	64	41	64.1	467	7.30	3	4.7	1	1.6	95.0
20)	Roethlisberger, Pit.	71	50	70.4	483	6.80	2	2.8	1	1.4	
20)	Goff, Det.	100	69	69.0	697	6.97	2	2.0	1	1.4	
22)	Brissett, Mia.	42	28	66.7	264	6.29	2	4.8	1	2.4	
23)	*Z. Wilson, NY-J	62	37	59.7	510	8.23	3	4.8	2	3.2	88.8
24)	*M. Jones, N.E.	59	37	62.7	359	6.08	4	6.8	2	3.4	
25)	Heinicke, Was.	61	38	62.3	461	7.56	4	6.6	3	4.9	86.9
26)	Ryan, Atl.	51	37	72.5	330	6.47	2	3.9	2	3.9	86.2
27)	D. Jones, NY-G	69	41	59.4	440	6.38	1	1.4	0	0.0	83.0
28)	Smith, Sea.	28	19	67.9	181	6.46	1	3.6	1	3.6	82.6
29)	Cousins, Min.	75	49	65.3	558	7.44	0	0.0	1	1.3	
30)	Aa. Rodgers, G.B.	35	17	48.6	251	7.17	1	2.9	0	0.0	82.0
31)	*Lance, S.F.	24	12	50.0	138	5.75	1	4.2	0	0.0	81.6
32)	Mayfield, Cle.	42	23	54.8	286	6.81	1	2.4	1	2.4	74.1
33)	Glennon, NY-G	18	10	55.6	116	6.44	1	5.6	1	5.6	70.6
34)	*Lawrence, Jac.	74	44	59.5	489	6.61	1	1.4	3	4.1	66.8
35)	*Fields, Chi.	26	13	50.0	135	5.19	1	3.8	1	3.8	62.2
36)	*Mills, Hou.	48	30	62.5	281	5.85	1	2.1	3	6.3	59.5
NFL	/ THIRD-DOWN PASSING LE	EADERS	3								
Rank	Player, Team	Att	Comp	Comp%	Yards	YPA	TD	TD%	Int	Int%	Rating
1)	K. Murray, Ariz	45	31	68.9	421	9.36	7	15.6	1	2.2	128.8
2)	Carr, L.V.	56	38	67.9	679	12.13	5	8.9	2	3.6	124.0
3)	Stafford, LA-R	43	27	62.8	450	10.47	3	7.0	0	0.0	121.3
4)	Ryan, Atl.	58	43	74.1	432	7.45	5	8.6	1	1.7	116.5
5)	Wentz, Ind.	50	32	64.0	420	8.40	5	10.0	1		115.4
6)	Allen, Buf.	54	28	51.9	371	6.87	8	14.8	0	0.0	113.5
7)	J. Winston, N.O.	34	20	58.8	283	8.32	6	17.6	1	2.9	113.1
8)	Prescott, Dal.	50	35	70.0	477	9.54	3	6.0	1		111.8
9)	Burrow, Cin.	51	37	72.5	456	8.94	4	7.8	2		109.6
10)	Aa. Rodgers, G.B.	47	29	61.7	399	8.49	4	8.5	1		108.4
11)	Cousins, Min.	68	48	70.6	520	7.65	3	4.4	0		107.5
12)	Garoppolo, S.F.	28	18	64.3	272	9.71	2	7.1	1		105.1
13)	Herbert, LA-C	64	40	62.5	547	8.55	4	6.3	1		104.1
14)	Mahomes, K.C.	50	36	72.0	443	8.86	5	10.0	5	10.0	92.7
15)	Hurts, Phi.	48	26	54.2	359	7.48	2	4.2	0	0.0	92.3
16)	*Mills, Hou.	39	25	64.1	299	7.67	3	7.7	2	5.1	91.7
17)	Brady, T.B.	53	31	58.5	362	6.83	4	7.5	2	3.8	88.7
18)	D. Jones, NY-G	54	31	57.4	470	8.70	0	0.0	0	0.0	86.2
19)	Bridgewater, Den.	55	36	65.5	384	6.98	1	1.8	1	1.8	84.2
20)	Roethlisberger, Pit.	71 52	43	60.6	505	7.11	4	5.6	3	4.2	83.4
21)	Goff, Det.	53	33	62.3	312	5.89	2	3.8	1	1.9	83.2
22)	Brissett, Mia.	40	24	60.0	198	4.95	0	0.0	0	0.0	72.7
23)	*Z. Wilson, NY-J	40	21	52.5	264	6.60	1	2.5	1	2.5	71.3
24)	*M. Jones, N.E.	55 53	35	63.6	316	5.75	1	1.8	2	3.6	70.0
25) 26)	Darnold, Car.	53 40	30	56.6 52.1	273	5.15	2 2	3.8 4.2	2 2	3.8 4.2	67.6
401	Heinicke, Was. Tannehill, Ten.	48	25		275	5.73					65.9
		58	34	58.6	409	7.05	2	3.4	4	6.9	63.1
27)		ΕO	0.0	12 1	212	E 01	- 1	1 0		1 ^	61 2
27) 28)	*Lawrence, Jac.	53 38	23	43.4	313	5.91	1	1.9	1	1.9	61.3 58.3
27) 28) 29)	*Lawrence, Jac. Jackson, Bal.	38	20	52.6	234	6.16	3	7.9	4	10.5	58.3
27) 28)	*Lawrence, Jac.										

WEEK 6 / THROUGH MONDAY, OCTOBER 18, 2021

NFL /	LEADING RUSHERS					
	layer, Team	Att	Yards	Avg	Long	TD
1) H	enry, Ten.	162	783	4.8	76t	10
2) C	hubb, Cle.	90	523	5.8	52t	4
3) E	lliott, Dal.	102	521	5.1	47	5
4) M	ixon, Cin.	111	480	4.3	27	3
5) T	aylor, Ind.	87	472	5.4	83	4
6) J	. Robinson, Jac.	84	460	5.5	58	5
7) Ja	. Robinson, Jac. ackson, Bal. (QB)	64	392		31	2
8) *1	Harris, Pit.	102	388	3.8	20	2
9) J	ones, G.B.	83	385	4.6	57	2
10) H	enderson, LA-R	81	372	4.6	29	4
11) K	amara, N.O.	94	368	3.9	23t	1
12t) C	ook, Min.	80	366	4.6	23	2
12t) P	ollard, Dal.	61	366	6.0	28	1
14) H	unt, Cle.	69	361	5.2	33	5
15) G	ibson, Was.	89	357		27	3
16) E	keler, LA-C	73	356	4.9	20	4
17t) F	ournette, T.B.	78	332	4.3	21	3
	ordon, Den.	70	332	4.7	70t	2
19) H	arris, N.E.	81	331	4.1	35	3
	dmonds, Ariz	53	316	6.0	54	0
	ingletary, Buf.	60	311		46t	1
	ontgomery, Chi.	69	309		41	3
	dwards-Helaire, K.C.	65	304		17	0
	urts, Phi. (QB)	53	300		27	5
	J. Williams, Den.	65	300			1
	ngram, Hou.	86	285		24	1
	Hubbard, Car.	72	281		26	1
	onner, Ariz	79	272			5
	anders, Phi.	57	270		24	0
	attison, Min.	68	268		48	0
	. Williams, Det.	59	255		20	2
	arson, Sea.	54	232		33	3
	ollins, Sea.	48	225			2
	illon, G.B.	49	225		36	0
	llen, Buf. (QB)	44	214			2
	wift, Det.	65	214		16	3
	urray, Bal.	59	212		14t	
	oss, Buf.	54	208		17	3
	ichel, LA-R	54	205		15	1
	. Davis, Atl.	62	204		17	1
	. Jones, NY-G (QB)	33	201		46	2
	cCaffrey, Car.	52	201			1
	arkley, NY-G	54	195		41	2
	Mitchell, S.F.	45	189		38t	1
	ahomes, K.C. (QB)	26	184			1
	Herbert, Chi.	40	179		25 25	1
	askin, Mia.	39	176			
	askin, mia. acobs, L.V.	54	175			4
	atterson, Atl.	41	173			1
	. Williams, Bal.	31	173			1
50 / I	. WIIIIams, Dal.	21	1/0	5.5	336	Т

WEEK 6 / THROUGH MONDAY, OCTOBER 18, 2021

NFL / THIRD-AND-ONE RUSI	HING LEADERS		
Rank Player, Team	Att	FD	Pct
<pre>1t) Fournette, T.B.</pre>	6	6	100.0
1t) Carson, Sea.	4	4	100.0
1t) Harris, N.E.	4	4	100.0
1t) J. Williams, Det.	4		100.0
lt) Brissett, Mia.	3	3	100.0
<pre>1t) Burton, K.C.</pre>	3		100.0
1t) Garoppolo, S.F.	3	3	100.0
1t) Henry, Ten.	3		100.0
1t) Hurts, Phi.	3	3	100.0
1t) R. Jones, T.B.	3	3	100.0
1t) Coleman, NY-J	2	2	100.0
1t) Dillon, G.B.	2	2	100.0
1t) *Gainwell, Phi.	2	2	100.0
1t) Ham, Min.	2	2	100.0
1t) *Harris, Pit.	2		100.0
1t) Herbert, LA-C	2	2	100.0
1t) Hunt, Cle.	2	2	100.0
1t) Jackson, Bal.	2	2	100.0
1t) Jones, G.B.	2		100.0
1t) *M. Jones, N.E.	2	2	
1t) Mattison, Min.	2	2	100.0
1t) McKissic, Was	2	2	100.0
1t) *Mills, Hou.	2	2	100.0
lt) Penny, NY-G	2	2	100.0
1t) Darre. Williams, K	.C. 2	2	100.0
1t) Wilson, Sea.	2	2	100.0
27t) Gibson, Was.	6	5	
27t) Taylor, Ind.	6	5	83.3 83.3
29t) Carr, L.V.	4	3	75.0
29t) Darnold, Car.	4	3	75.0
29t) D. Jones, NY-G	4	3	75.0
29t) Tannehill, Ten.	4	3	75.0
29t) J. Winston, N.O.	4		75.0
34t) Conner, Ariz	6	4	66.7
34t) Allen, Buf.	3	2	66.7
34t) *Lance, S.F.	3	2	66.7
34t) Montgomery, Chi.	3	2	66.7
34t) Pollard, Dal.	3	2	66.7
39) Elliott, Dal.	5	3	60.0
40) Ingram, Hou.	7	4	57.1
41t) Mixon, Cin.	6	3	
41t) Michel, LA-R	4	2	50.0
41t) Sanders, Phi.	4	2	

WEEK 6 / THROUGH MONDAY, OCTOBER 18, 2021

NFL / LEADERS IN RECEPTIONS					
Rank Player, Team	Rec	Yards	Avg	Long	TD
1t) D. Adams, G.B.	46	668	14.5	59	2
lt) Kupp, LA-R	46	653	14.2	56t	7
lt) Hill, K.C.	46	592	12.9	75t	5
4) Jefferson, Min.	41	542	13.2	37	3
5t) D.J. Moore, Car.	40	513	12.8	39	3
5t) Cooks, Hou.	40	481	12.0	52	1
7) Allen, LA-C	39	419	10.7	42	1
8) Kelce, K.C. (TE)	38		12.3	46t	4
9t) Diggs, Buf.	37	463	12.5	61	2
9t) Thielen, Min.	37		10.6	35	5
9t) *Waddle, Mia.	37	301	8.1	36	
12) Meyers, N.E.	36		9.6	36 27	0
13t) Andrews, Bal. (TE)	34	468	13.8		3
13t) Godwin, T.B.	34		12.0		
13t) D. Johnson, Pit.	34			50t	
13t) Swift, Det. (RB)	34	295	8.7	43t	1
13t) *Harris, Pit. (RB)	34		7.2		
18t) Williams, LA-C	33		15.1		
18t) Lamb, Dal.	33	497	15.1	49t	
18t) Sutton, Den.	33		14.3		2
18t) McLaurin, Was.	33		13.0		3
18t) Waller, L.V. (TE)	33		11.5		2
18t) Beasley, Buf.	33		9.2		
24t) Brown, Bal.	32		15.2		
24t) Hockenson, Det. (TE)	32		9.7		2
26t) Samuel, S.F.	31		17 7	79t	3
26t) Metcalf, S.F.	31		14.2		5
26t) Evans, T.B.	31		13.5		
26t) Pittman, Ind.	31		13.0		
26t) Schultz, Dal. (TE)	31		11.6		3
26t) Renfrow, L.V.	31		11.0		2
	30				
32t) Cooper, Dal.	30		12.4		1
32t) Gesicki, Mia. (TE)	30		11.4		
32t) Fant, Den. (TE)	29		9.1		3 4
35t) Brown, T.B.					
35t) Woods, LA-R	29 28		12.2 12.3		3 3
37t) M. Jones, Jac.					
37t) Shepard, NY-G	28		10.7		1
37t) Boyd, Cin.	28		10.4		1
40t) *Chase, Cin.	27		20.5		
40t) Lockett, Sea.	27		15.7	69t	
40t) *Smith, Phi.	27		12.8		1
40t) Ridley, Atl.	27		9.4		1
40t) Ekeler, LA-C (RB)	27		9.0		3
45t) Hopkins, Ariz	26		14.1		6
45t) Kirk, Ariz	26		13.8		3
45t) Osborn, Min.	26		12.0		
45t) Shenault, Jac.	26		11.8		0
45t) Hardman, K.C.	26		10.0		1
45t) Edmonds, Ariz (RB)	26	163	6.3	36	0

WEEK 6 / THROUGH MONDAY, OCTOBER 18, 2021

NFL	/ RECEIVING YARDAGE LEADERS					
Rank	Player, Team	Yards	Rec	Avg	Long	TD
1)	D. Adams, G.B.	668	46	14.5	59	2
2)	Kupp, LA-R	653	46	14.2	56t	7
3)	Hill, K.C.	592		12.9		5
4)	*Chase, Cin.	553		20.5	70t	5
5)	Samuel, S.F.	548		17.7		
6)	Jefferson, Min.	542		13.2		3
7)	D.J. Moore, Car.	513		12.8		3
8)	Williams, LA-C	498		15.1		
9)	Lamb, Dal.	497		15.1		4
10)	Brown, Bal.	486		15.2		
11)		481		12.0		1
12)	Sutton, Den.	471		14.3		2
,	Andrews, Bal. (TE)	468		13.8		
	Kelce, K.C. (TE)	468		12.3		
15)	Diggs, Buf.	463		12.5		2
16)		445		22.3		2
	Metcalf, Sea.	441		14.2		5
	McLaurin, Was.	428		13.0		
	Lockett, Sea.	425		15.7		3
,	Evans, T.B.	420		13.5		
21)	Allen, LA-C	419		10.7		1
	Brown, T.B.	418		14.4		4
,	Sanders, Buf.	413		17.2		4
,	Godwin, T.B.	409		12.0		2
,	Pittman, Ind.	403		13.0		
	Thielen, Min.	393		10.6		5
27)	Waller, L.V. (TE)	378		11.5		2
28)	D. Johnson, Pit.	376		11.1		
29)	Cooper, Dal.	373		12.4		
30)	Hopkins, Ariz	367		14.1		6
31)	Schultz, Dal. (TE)	359	31	11.6	30	3
	Claypool, Pit.	358		16.3		1
	Kirk, Ariz	358		13.8		3
34)	Woods, LA-R	353		12.2		3
35)	Meyers, N.E.	346	36	9.6	27	0
36)	*Smith, Phi.	345	27	12.8	37	1
37)	T. Patrick, Den.	344	25	13.8	31	3
38)	M. Jones, Jac.	343	28	12.3	33	3
39)	Gesicki, Mia. (TE)	342		11.4		1
	Renfrow, L.V.	341	31	11.0	27	2
41)	Green, Ariz	340	21	16.2	41t	3
42)	*Toney, NY-G	317	23	13.8	38	0
43t)	Hockenson, Det. (TE)	311	32	9.7	33	2
43t)	Osborn, Min.	311	26	12.0	64t	2
43t)	Watkins, Phi.	311	16	19.4	91	0
46)	*Pitts, Atl. (TE)	308		12.8		1
47t)	Mooney, Chi.	306		12.2		1
	Shenault, Jac.	306		11.8		
	Beasley, Buf.	303		9.2		1
49t)	Edwards, L.V.	303	15	20.2	51	0

NFL /	/ THIRD-DOWN RECEIVING LEAD	ERS				
	Player, Team		Yards	Ava L	ong I	'D
	Jefferson, Min.	15		15.7	37	1
2)	Cooks, Hou.	14			52	1
	Hill, K.C.					
		13		12.7	44t	2
	Renfrow, L.V.	13			25	2
	D. Adams, G.B.	12			50	0
5t)	Allen, LA-C	12			42	0
7t)	*Chase, Cin.	11		16.1	34	0
	Diggs, Buf.	11	161		61	1
7t)	Osborn, Min.	11	104		25	0
7t)	*Waddle, Mia.	11	95	8.6	14	0
7t)	Fant, Den. (TE)	11	79	7.2	12	1
12t)	Meyers, N.E.	10	126	12.6	27	0
12t)	Pittman, Ind.	10		12.2	42	0
12t)	Ridley, Atl.	10	112	11.2	22	0
	Boyd, Cin.	10			22	1
	Thielen, Min.	10			19	2
	Gesicki, Mia. (TE)	10			20	0
	Samuel, S.F.	9			79t	1
		9			30	1
	Schultz, Dal. (TE)					
	D.J. Moore, Car.	9			29	1
	Kelce, K.C. (TE)	9		11.1	23	1
	Bernard, T.B. (RB)	9	50			1
	Brown, T.B.	8				1
23t)	D. Johnson, Pit.	8	166	20.8	50t	2
23t)	Waller, L.V. (TE)	8	127	15.9	29	1
	*Pitts, Atl. (TE)	8	105	13.1	24	0
23t)	Claypool, Pit.	8	98	12.3	23	1
	Shepard, NY-G	8	98	12.3	20	0
	McKissic, Was. (RB)	8	92	11.5	30t	1
	*Harris, Pit. (RB)	8	87	10.9		1
	Williams, LA-C	7			72t	2
	Kirk, Ariz	7			26t	3
	Cobb, G.B.	7			25	1
		7		14.4	20	1
	Robinson, Chi.	7				
	Cooper, Dal.			13.3	21t	1
	Kupp, LA-R	7		12.7	35	0
	McNichols, Ten. (RB)	7		12.4	27	1
	Woods, LA-R	7		11.4	20	1
	Godwin, T.B.	7		9.3	19	0
	Arnold, CarJac. (TE)	7		9.1	19	0
31t)	*Moore, Ariz	7		9.1	18	0
31t)	*St. Brown, Det.	7	60	8.6	17	0
31t)	*Freiermuth, Pit. (TE)	7	48	6.9	14	0
31t)	Raymond, Det.	7	43	6.1	11	1
31t)	Edmonds, Ariz (RB)	7	42 40	6.0	7	0
	Bolden, N.E. (RB)	7	40	5.7	15	0
	Ruggs III, L.V.	6	225	37.5	61t	2
	*Toney, NY-G	6	119	19.8	38	0
	M. Jones, Jac.	6	116	19.3	25t	1
	C. Moore, Hou.	6	104	17.3	67t	1
	Metcalf, Sea.	6	90	15.0	28	0
	Cook, LA-C (TE)	6	88	14.7	23	1
	C. Wilson, Dal.	6	84	14.0	35	0
	Parker, Mia.	6	76	12.7	30	0
	Patterson, Atl. (RB)	6	70	11.7	23	2
	Hopkins, Ariz	6	69	11.5	23	3
	Shenault, Jac.	6	68	11.3	20	0
	Mooney, Chi.	6	58	9.7	15	0
47t)	Henry, N.E. (TE)	6	54	9.0	13t	1
	Hurst, Atl. (TE)	6	51	8.5	17t	1
47t)	Higbee, LA-R (TE)	6	47	7.8	12	1
	Hockenson, Det. (TE)	6	44	7.3	15	1
	*Marshall Jr., Car.	6	44	7.3	11	0

	/ LEADING SCORERS, NONKICKER						
	Player, Team		Rush	Rec	Ret	X2	Pts
1)	Henry, Ten. (RB)	10	10	0	0	1	62
2)	Ekeler, LA-C (RB)	7	4	3	0	1	44
3)	Kupp, LA-R (WR)	7	0	7	0	0	42
4) =+\	Williams, LA-C (WR)	6	0 5	6 1	0	1	38
5t) 5t)	Elliott, Dal. (RB) Hopkins, Ariz (WR)	6 6	0	6	0	0	36 36
5t)	Jones, G.B. (RB)	6	2	4	0	0	36
8)	Hunt, Cle. (RB)	5	5	0	0	1	32
9t)	Brown, Bal. (WR)	5	0	5	0	0	30
9t)	*Chase, Cin. (WR)	5	0	5	0	0	30
9t)	Conner, Ariz (RB)	5	5	0	0	0	30
9t)	Darnold, Car. (QB)	5	5	0	0	0	30
9t)	Henderson, LA-R (RB)	5	4	1	0	0	30
9t)	Hill, K.C. (WR)	5	0	5	0	0	30
9t)	Hurts, Phi. (QB)	5	5	0	0	0	30
9t)	Knox, Buf. (TE)	5	0	5	0	0	30
9t)	Metcalf, Sea. (WR)	5	0	5	0	0	30
9t)	Patterson, Atl. (RB)	5	1	4	0	0	30
9t)	J. Robinson, Jac. (RB)	5	5	0	0	0	30
9t)	Taylor, Ind. (RB)	5	4	1	0	0	30
9t)	Thielen, Min. (WR)	5	0	5	0	0	30
	Brown, T.B. (WR)	4	0	4	0	0	24
,	Chubb, Cle. (RB)	4	4	0	0	0	24
	Cooper, Dal. (WR)	4	0	4	0	0	24
	Evans, T.B. (WR)	4	0	4	0	0	24
	Gibson, Was. (RB)	4	3	1	0	0	24
	Gronkowski, T.B. (TE)	4	0	4	0	0	24
	*Harris, Pit. (RB)	4	2	2	0	0	24
	Jacobs, L.V. (RB)	4	4	0	0	0	24
	Kamara, N.O. (RB)	4	1	3	0	0	24
	Kelce, K.C. (TE)	4	0	4	0	0	24
	Lamb, Dal. (WR)	4	0	4	0	0	24
	Mixon, Cin. (RB)	4	3	1	0	0	24
	Moss, Buf. (RB)	4	3	1	0	0	24
	Murray, Bal. (RB)	4	4 1	0 3	0	0	24 24
	Samuel, S.F. (WR)	4	0	4	0	0	24
	Sanders, Buf. (WR) Swift, Det. (RB)	4	3	1	0	0	24
	Darre. Williams, K.C. (RB)	4	4	0	0	0	24
40)	Andrews, Bal. (TE)	3	0	3	0	2	22
	Alie-Cox, Ind. (TE)	3	0	3	0	0	18
	Barkley, NY-G (RB)	3	2	1	0	0	18
	Callaway, N.O. (WR)	3	0	3	0	0	18
	Carson, Sea. (RB)	3	3	0	0	0	18
	C. Davis, NY-J (WR)	3	0	3	0	0	18
	Fant, Den. (TE)	3	0	3	0	0	18
	Fournette, T.B. (RB)	3	3	0	0	0	18
	Godwin, T.B. (WR)	3	1	2	0	0	18
	Green, Ariz (WR)	3	0	3	0	0	18
	Harris, N.E. (RB)	3	3	0	0	0	18
41t)	Henry, N.E. (TE)	3	0	3	0	0	18
	Hill, N.O. (WR)	3	3	0	0	0	18
41t)	Jefferson, Min. (WR)	3	0	3	0	0	18
41t)	D. Johnson, Pit. (WR)	3	0	3	0	0	18
41t)	Ju. Johnson, N.O. (TE)	3	0	3	0	0	18
41t)	M. Jones, Jac. (WR)	3	0	3	0	0	18
	Kirk, Ariz (WR)	3	0	3	0	0	18
41t)	Lockett, Sea. (WR)	3	0	3	0	0	18
	McLaurin, Was. (WR)	3	0	3	0	0	18
	Montgomery, Chi. (RB)	3	3	0	0	0	18
	D.J. Moore, Car. (WR)	3	0	3	0	0	18
	K. Murray, Ariz (QB)	3	3	0	0	0	18
	Pascal, Ind. (WR)	3	0	3	0	0	18
	T. Patrick, Den. (WR)	3	0	3	0	0	18
	Schultz, Dal. (TE)	3	0	3	0	0	18
	Uzomah, Cin. (TE)	3	0	3	0	0	18
41t)		3	0	3	0	0	18
41t)	Woods, LA-R (WR)	3	0	3	0	0	18

WEEK 6 / THROUGH MONDAY, OCTOBER 18, 2021

NFL	/ LEADING SCORERS, KICKERS					
Rank	Player, Team	PAT	FG	Pct	Long	Pts
1)	Bass, Buf.		14/15			63
	Prater, Ariz	23/23	11/14	.786	62	56
3)	Zuerlein, Dal.		12/15			55
	Gay, LA-R	20/21	11/12	.917	53	53
5)	Tucker, Bal.	13/13	13/14 14/15	.929	66	52
6t)	Folk, N.E.					51
6t)	Joseph, Min.	12/13	13/17	.765	55	51
8)	Carlson, L.V.		12/14			49
9t)	Crosby, G.B.	15/16	11/14	.786	54	48
9t)	McManus, Den.	12/12	12/12	1.000	47	48
11)	Bullock, Ten.	14/15	11/13	.846	46	47
12)	Hopkins, Was.	10/12	12/14	.857	50	46
13t)	Boswell, Pit.	12/12	11/12	.917	56	45
13t)	Succop, T.B.	24/25	7/ 9	.778	48	45
15t)	Gano, NY-G	6/6	12/14	. 857	55	42
15t)	McLaughlin, Cle.	15/15	9/ 9	1.000	57	42
17)	Butker, K.C.	23/23	6/6	1.000	54	41
18)	Blankenship, Ind.	7/8	11/14	.786	48	40
19)	*McPherson, Cin.	17/17	7/10	.700	53	38
20)	Gonzalez, DetCar.	12/13	8/10	. 800	50	36
21)	Elliott, Phi.	12/12	7/9	.778	58	33
22t)	Myers, Sea.	17/18	5/7	.714	53	32
22t)	Santos, Chi.	11/11	7/ 7	1.000	47	32
24t)	Koo, Atl.	10/10	7/ 7	1.000	52	31
24t)	Sanders, Mia.	10/10	7/ 7 7/ 9	.778	50	31
26)	Vizcaino, LA-C	10/15	6/7	.857	46	28
27)	Slye, HouS.F.		5/6			23
28)	Seibert, Det.	4/4		.857		22
29)	*Ammendola, NY-J	3/4	6/7	857	49	21
30)	Gould, S.F.	11/11	3/4	.750	52	20
31)	Rosas, N.O.	13/13	1/ 4	.250	44	16
	Wright, Jac.	6/7		.750		15
	Santoso, CarTenDet.	5/6	3/3	1.000	35	14
	Badgley, TenInd.	5/6	1/2	. 500	41	8
	Fairbairn, Hou.	1/ 3	2/3	.667	33	
,	Lambo, Jac.	5/7	0/3	.000		
	Parkey, N.O.	3/5				
	Wishnowsky, S.F.	1/2		.000		1
,	Pinion, T.B.	0/0	- ,	.000		0
,	,,	٥, ٥	J, I			•

WEEK 6 / THROUGH MONDAY, OCTOBER 18, 2021

NFL .	/ TOUCHBACKS ON KICKOFFS	
Rank	Player, Team	TB
	Zuerlein, Dal.	35
,	Prater, Ariz	34
3)	Pinion, T.B.	30
4)	Joseph, Min.	27
5)	Butker, K.C.	25
6)	McManus, Den.	23
7t)	Bass, Buf.	22
7t)	Hopkins, Was.	22
9t)	Gay, LA-R	20
9t)	Tucker, Bal.	20
11t)	Elliott, Phi.	19
11t)	*McPherson, Cin.	19
13t)	Bullock, Ten.	17
13t)	Carlson, L.V.	17
15t)	Bailey, N.E.	16
15t)	Rosas, N.O.	16
	Slye, HouS.F.	16
18t)	Crosby, G.B.	15
	Gonzalez, DetCar.	15
18t)	McLaughlin, Cle.	15
18t)	Sanchez, Ind.	15
	Sanders, Mia.	15
23t)	Boswell, Pit.	14
23t)	Gano, NY-G	14
23t)	Santos, Chi.	14
26)	Vizcaino, LA-C	13
27t)	*Ammendola, NY-J	11
27t)	Santoso, CarTenDet.	11
29)	Cooke, Jac.	9
30)	Myers, Sea.	8
31t)	Lambo, Jac.	7
31t)	Wishnowsky, S.F.	7
33)	Nizialek, Atl.	6
34t)	Gould, S.F.	4
34t)	Koo, Atl.	4
	Seibert, Det.	4
37t)	Badgley, TenInd.	2
	Gillikin, N.O.	2
39t)	Fairbairn, Hou.	1
39t)	Parkey, N.O.	1

WEEK 6 / THROUGH MONDAY, OCTOBER 18, 2021

NFL / MOST YARDS FROM SCRIMMAGE

NFL / MOST YARDS FROM SCRIMMAGE		Total Rushing					Receiving				
Rank Player, Team	Varda	Att+Rec	7110	Yards	-	-	Yards		Avq		
1) Henry, Ten. (RB)	921	178	5.2		162	4.8	138	16	8.6		
2) Taylor, Ind. (RB)	682	102	6.7	472	87	5.4	210		14.0		
	668		14.5	0	0		668		14.5		
 D. Adams, G.B. (WR) Kupp, LA-R (WR) 	648		13.8	-5		-5.0	653		14.2		
5) Hill, K.C. (WR)	637		12.7	45		11.3	592		12.9		
6) *Harris, Pit. (RB)	632	136	4.6		102	3.8	244	34	7.2		
7) Elliott, Dal. (RB)	626	118	5.3		102	5.1	105	16	6.6		
8) Ekeler, LA-C (RB)	598	100	6.0	356	73	4.9	242	27	9.0		
9) J. Robinson, Jac. (RB)	576	101	5.7	460	84	5.5	116	17	6.8		
10t) Mixon, Cin. (RB)	570	124	4.6		111	4.3	90	13	6.9		
10t) Samuel, S.F. (WR)	570		15.4	22	6	3.7	548		17.7		
12) Chubb, Cle. (RB)	558	95	5.9	523	90	5.8	35	5	7.0		
13t) *Chase, Cin. (WR)	551		19.7	-2		-2.0	553		20.5		
13t) Jones, G.B. (RB)	551	104		385	83	4.6	166	21	7.9		
15) Fournette, T.B. (RB)	545	104		332	78	4.3	213	25	8.5		
16) Jefferson, Min. (WR)	543		13.2	332	0	4.3	542		13.2		
17) D.J. Moore, Car. (WR)	534		11.9	21	5	4.2	513		12.8		
18) Hunt, Cle. (RB)	522	89	5.9	361	69	5.2	161	20	8.1		
19) Lamb, Dal. (WR)	515		13.9	18	4	4.5	497		15.1		
20) Swift, Det. (RB)	509	99	5.1	214	65	3.3	295	34	8.7		
21) Williams, LA-C (WR)	498		15.1	0	0		498		15.1		
22t) Brown, Bal. (WR)	491		14.9	5	1	5.0	486		15.2		
22t) Henderson, LA-R (RB)	491	93	5.3	372	81	4.6	119	12	9.9		
24) Cooks, Hou. (WR)	486		11.9	5	1	5.0	481		12.0		
25t) Kamara, N.O. (RB)	481	109	4.4	368	94	3.9	113	15	7.5		
25t) Pollard, Dal. (RB)	481	76	6.3	366	61	6.0	115	15	7.7		
27) Edmonds, Ariz (RB)	479	79	6.1	316	53	6.0	163	26	6.3		
28) Gibson, Was. (RB)	476	101	4.7	357	89	4.0	119	12	9.9		
29) Sutton, Den. (WR)	471		14.3	0	0		471		14.3		
30t) Andrews, Bal. (TE)	468		13.8	0	0		468		13.8		
30t) Kelce, K.C. (TE)	468		12.3	0	0		468		12.3		
30t) Patterson, Atl. (RB)	468	66	7.1	173	41	4.2	295		11.8		
33) Diggs, Buf. (WR)	463		12.5	0	0		463		12.5		
34) Ruggs III, L.V. (WR)	454		20.6	9	2	4.5	445		22.3		
35) Gordon, Den. (RB)	451	83	5.4	332	70	4.7	119	13	9.2		
36) Metcalf, Sea. (WR)	441		14.2	0	0		441	31	14.2		
37) Cook, Min. (RB)	439	92	4.8	366	80	4.6	73	12	6.1		
38) McLaurin, Was. (WR)	428	33	13.0	0	0		428	33	13.0		
39) Lockett, Sea. (WR)	425	27	15.7	0	0		425	27	15.7		
40) Brown, T.B. (WR)	424	30	14.1	6	1	6.0	418	29	14.4		
41t) Evans, T.B. (WR)	420	31	13.5	0	0		420	31	13.5		
41t) Sanders, Buf. (WR)	420	25	16.8	7	1	7.0	413	24	17.2		
43) Allen, LA-C (WR)	419	39	10.7	0	0		419	39	10.7		
44t) Godwin, T.B. (WR)	411	35	11.7	2	1	2.0	409	34	12.0		
44t) Pittman, Ind. (WR)	411	33	12.5	8	2	4.0	403	31	13.0		
46) D. Johnson, Pit. (WR)	401	35	11.5	25	1	25.0	376	34	11.1		
47) Thielen, Min. (WR)	395	38	10.4	2	1	2.0	393	37	10.6		
48) Jackson, Bal. (QB)	392	64	6.1	392	64	6.1	0	0			
49) Sanders, Phi. (RB)	391	75	5.2	270	57	4.7	121	18	6.7		
50) *J. Williams, Den. (RB)	390	79	4.9	300	65	4.6	90	14	6.4		

NFL	/ LEADERS IN FIRST DOWNS			
	Player, Team	Rush	Rec	Tot
	Henry, Ten. (RB)		6	45
	Taylor, Ind. (RB)	31	7	38
	Elliott, Dal. (RB)	29	6	
	Hill, K.C. (WR)	2	31	
5)	Ekeler, LA-C (RB)	19		
6t)	D. Adams, G.B. (WR)	0		
6±)	Fournette, T.B. (RB)	17		
6t)	*Harris, Pit. (RB)	19		
	Hunt, Cle. (RB)	21	9	
	Jones, G.B. (RB)	18		29
	Kelce, K.C. (TE)	0		
	Kupp, LA-R (WR)	0		
	D.J. Moore, Car. (WR)	2		
	J. Robinson, Jac. (RB)	24	5	29
	Gibson, Was. (RB)	24	4	
	Chubb, Cle. (RB)	24	2	
	Cook, Min. (RB)	23	3	26
	Henderson, LA-R (RB)	21	5	26
	Jefferson, Min. (WR)	0		
	Lamb, Dal. (WR)	2		
	Mixon, Cin. (RB)	22	4	
	Swift, Det. (RB)	13	4 13	26
	Andrews, Bal. (TE)	0		
23t)	Diggs, Buf. (WR)	0	25	25
23t)	Godwin, T.B. (WR)	1	24	25
	J. Williams, Det. (RB)	19		
	Jackson, Bal. (QB)	24	0	24
	Allen, LA-C (WR)	0	0 23	23
	Conner, Ariz (RB)	2.2	1	23
28t)	Pollard, Dal. (RB)	18	5	23
28t)	Williams, LA-C (WR)	0		23
32t)	Evans, T.B. (WR)	0		
32t)	Metcalf, Sea. (WR)	0	22	22
32t)	Patterson, Atl. (RB)	8	14	
32t)	Sanders, Buf. (WR)	1	21	22
	Sutton, Den. (WR)	0	22	22
	Thielen, Min. (WR)	0	22	22
32t)	Woods, LA-R (WR)	0	22	22
39t)	Brown, Bal. (WR)	1	20	21
	Cooks, Hou. (WR)	0		
	Cooper, Dal. (WR)	0		
	Hopkins, Ariz (WR)	0		
	Hurts, Phi. (QB)	21		
	Kamara, N.O. (RB)	14		
	McLaurin, Was. (WR)	0	21	21
	Montgomery, Chi. (RB)		3	
	Samuel, S.F. (WR)			21
48)	Brown, T.B. (WR)	0	20	20
,	Edmonds, Ariz (RB)	15	4	19
	Gordon, Den. (RB)	15	4	19
	Harris, N.E. (RB)	18	1	19
	D. Johnson, Pit. (WR)	1	18 12	19
	McCaffrey, Car. (RB) Moss, Buf. (RB)	7 13	6	19 19
	T. Patrick, Den. (WR)	0	19	19
	Pittman, Ind. (WR)	0	19	19
49t)		0	19	19
170)	condice, bar. (IE)	0	17	1)

NFL / LEADING PUNTERS

										Opp	Ret	In	Net
	Player, Team		Yards	_	_			Dwn					Avg
1)	Cole, L.V.	27			53.0	3	0	1	3				44.3
2)	Fox, Det.	24			51.5	2	0	5	1	10			45.8
3)	Lee, Ariz	20			50.6	3	0	3	1	10	70		44.1
4)	Gillikin, N.O.	21			49.8	1	0	3	4	10	107		43.8
5)	Way, Was.	21			49.7	1	0	1	2	13	128		42.6
6)	Berry, Min.	28			48.4	0	1	2	3		116		42.8
7)	O'Donnell, Chi.	24	1156	63	48.2	1	0	1	0	14	172		40.2
8)	Bailey, N.E.	21	1008	68	48.0	3	2	2	2	8	70	9	38.2
9)	Long, LA-C	19			47.8	1	0	3	1	12	112		40.8
10)	Morstead, NY-J	17	807	59	47.5	0	0	1	1	7	79	6	42.8
11)	Bojorquez, G.B.	18	853	82	47.4	1	0	2	5	8	73	6	42.2
12)	Cooke, Jac.	26	1228	64	47.2	0	0	4	4	9	82	9	44.1
13)	Dickson, Sea.	33	1554	68	47.1	6	0	6	2	15	110	14	40.1
14)	Koch, Bal.	22			46.8	1	0	2	2	10	86		42.0
15)	Sanchez, Ind.	21	976	57	46.5	0	0	1	4	11	75	8	42.9
16)	Dixon, NY-G	21	971	63	46.2	2	0	4	1	10	110	5	39.1
17)	Wishnowsky, S.F.	19	874	59	46.0	2	0	5	1	6	42	12	41.7
18t)	Huber, Cin.	25	1147	61	45.9	3	0	4	3	7	60	10	41.1
18t)	Siposs, Phi.	25	1147	68	45.9	2	0	5	3	11	97	7	40.4
20)	Nizialek, Atl.	18	817	62	45.4	2	0	3	3	7	61	6	39.8
21)	Johnston, Hou.	29	1304	61	45.0	1	0	3	3	14	85	13	41.3
22)	*Harvin, Pit.	25	1122	63	44.9	1	0	3	5	11	82	11	40.8
23)	Martin, Den.	27	1211	68	44.9	2	0	5	3	7	73	15	40.7
24)	Haack, Buf.	16	715	60	44.7	3	1	2	3	5	12	5	37.8
25)	Pinion, T.B.	20	869	65	43.5	1	0	2	2	8	51	9	39.9
26)	Gillan, Cle.	17	733	54	43.1	1	0	0	2	9	42	5	39.5
27)	Palardy, Mia.	26	1108	61	42.6	3	0	4	1	10	61	10	38.0
28)	Hekker, LA-R	17	707	54	41.6	0	0	1	6	3	20	13	40.4
29)	Charlton, Car.	21	821	54	39.1	0	1	2	2	3	33	8	35.8

NFL / LEADING PUNTERS, NET AVERAGE

MT. TI	/ TRYDING LONIERS! I	417.1	VARIO.	AGE:										
											Opp	Ret	In	Net
Rank	Player, Team		No	Yards	_	_		Blk	Dwn	OB	Ret	Yds	20	Avg
1)	Fox, Det.		24	1235	67	51.5	2	0	5	1	10	96	10	45.8
2)	Cole, L.V.		27	1430	71	53.0	3	0	1	3	13	173	12	44.3
3)	Lee, Ariz		20	1012	60	50.6	3	0	3	1	10	70	5	44.1
4)	Cooke, Jac.		26	1228	64	47.2	0	0	4	4	9	82	9	44.1
5)	Gillikin, N.O.		21	1046	60	49.8	1	0	3	4	10	107	7	43.8
6)	Sanchez, Ind.		21	976	57	46.5	0	0	1	4	11	75	8	42.9
7)	Morstead, NY-J		17	807	59	47.5	0	0	1	1	7	79	6	42.8
8)	Berry, Min.		28	1356	63	48.4	0	1	2	3	17	116	7	42.8
9)	Way, Was.		21	1043	66	49.7	1	0	1	2	13	128	6	42.6
10)	Bojorquez, G.B.		18	853	82	47.4	1	0	2	5	8	73	6	42.2
11)	Koch, Bal.		22	1030	57	46.8	1	0	2	2	10	86	8	42.0
12)	Wishnowsky, S.F.		19	874	59	46.0	2	0	5	1	6	42	12	41.7
13)	Johnston, Hou.		29	1304	61	45.0	1	0	3	3	14	85	13	41.3
14)	Huber, Cin.		25	1147	61	45.9	3	0	4	3	7	60	10	41.1
15)	Long, LA-C		19	908	69	47.8	1	0	3	1	12	112	7	40.8
16)	*Harvin, Pit.		25	1122	63	44.9	1	0	3	5	11	82	11	40.8
17)	Martin, Den.		27	1211	68	44.9	2	0	5	3	7	73	15	40.7
18)	Hekker, LA-R		17	707	54	41.6	0	0	1	6	3	20	13	40.4
19)	Siposs, Phi.		25	1147	68	45.9	2	0	5	3	11	97	7	40.4
20)	O'Donnell, Chi.		24	1156	63	48.2	1	0	1	0	14	172	8	40.2
21)	Dickson, Sea.		33	1554	68	47.1	6	0	6	2	15	110	14	40.1
22)	Pinion, T.B.		20	869	65	43.5	1	0	2	2	8	51	9	39.9
23)	Nizialek, Atl.		18	817	62	45.4	2	0	3	3	7	61	6	39.8
24)	Gillan, Cle.		17	733	54	43.1	1	0	0	2	9	42	5	39.5
25)	Dixon, NY-G		21	971	63	46.2	2	0	4	1	10	110	5	39.1
26)	Bailey, N.E.		21	1008	68	48.0	3	2	2	2	8	70	9	38.2
27)	Palardy, Mia.		26	1108	61	42.6	3	0	4	1	10	61	10	38.0
28)	Haack, Buf.		16	715	60	44.7	3	1	2	3	5	12	5	37.8
29)	Charlton, Car.		21	821	54	39.1	0	1	2	2	3	33	8	35.8

WEEK 6 / THROUGH MONDAY, OCTOBER 18, 2021

NFL /	PUNT	RETURN	LEADERS
-------	------	--------	---------

Rank	Player, Team	Ret	FC	Yards	Avg	Long	TD
1)	Duvernay, Bal.	14	8	233	16.6	42	0
2)	Rogers, Ten.	10	9	120	12.0	22	0
3)	D. Spencer, Den.	10	6	108	10.8	25	0
4)	Olszewski, N.E.	10	3	103	10.3	23	0
5)	*Felton, Cle.	20	0	200	10.0	24	0
6t)	Grant, MiaChi.	12	1	108	9.0	21	0
6t)	*Moore, Ariz	10	5	90	9.0	27	0
8)	Raymond, Det.	10	4	89	8.9	22	0
9)	McCloud, Pit.	10	7	83	8.3	15	0
10)	Erickson, Car.	14	9	116	8.3	22	0
11)	Aiyuk, S.F.	10	0	81	8.1	14	0
12)	McKenzie, Buf.	13	4	97	7.5	20	0
13)	Renfrow, L.V.	11	9	81	7.4	17	0
14)	D. Phillips, Cin.	12	7	88	7.3	16	0
15)	Mickens, T.B.	8	2	54	6.8	14	0
16)	*Am. Rodgers, G.B.	8	3	50	6.3	17	0
17)	*A. Williams, Atl.	9	1	52	5.8	15	0
18)	Hines, Ind.	8	5	44	5.5	13	0
19)	Reagor, Phi.	11	9	52	4.7	22	0
20)	Westbrook, Min.	12	11	52	4.3	15	0
21)	Roberts, Hou.	8	2	33	4.1	11	0

NFL / KICKOFF RETURN LEADERS

NF L	KICKOFF RETURN LEADERS					
Rank	Player, Team	Ret	Yards	Avg	Long	TD
1)	Agnew, Jac.	11	305	27.7	102t	1
2)	McKenzie, Buf.	9	244	27.1	75	0
3)	Harris, N.O.	9	239	26.6	39	0
4)	*Herbert, Chi.	9	234	26.0	50	0
5)	Carter, Was.	17	438	25.8	101t	1
6)	Patterson, Atl.	8	199	24.9	32	0
7)	Board, NY-G	11	273	24.8	38	0
8)	Grant, MiaChi.	8	198	24.8	32	0
9)	McCloud, Pit.	13	321	24.7	40	0
10)	Pringle, K.C.	14	344	24.6	33	0
11)	B. Wilson, Cin.	10	238	23.8	44	0
12)	*Schwartz, Cle.	8	189	23.6	35	0
13)	Dallas, Sea.	12	267	22.3	38	0
14)	Roberts, Hou.	18	386	21.4	38	0
15)	Cannon, BalS.F.	7	150	21.4	68	0
16)	*Hill, G.B.	9	186	20.7	41	0
17)	D. Spencer, Den.	8	142	17.8	23	0

WEEK 6 / THROUGH MONDAY, OCTOBER 18, 2021

NFL / LEADERS IN INTERCEPTIONS

MEL	LEADERS IN INTERCEPTIONS					
Rank	Player, Team	Int	Yards	Avg	Long	TD
1)	Diggs, Dal.	7	142	20.3	59t	2
2)	L. Wilson, Cin.	4	31	7.8	18	0
3t)	Hyde, Buf.	3	37	12.3	26t	1
3t)	Murphy, Ariz	3	36	12.0	29t	1
3t)	Byard, Ten.	3	28	9.3	16	0
3t)	Oruwariye, Det.	3	18	6.0	18	0
7t)	M. Williams, N.O.	2	56	28.0	53	0
7t)	Mathieu, K.C.	2	50	25.0	34t	1
7t)	Edwards, T.B.	2	46	23.0	31t	2
7t)	P. Williams, N.O.	2	46	23.0	46	0
7t)	A. Brown, Dal.	2	45	22.5	45t	1
7t)	Ju. Reid, Hou.	2	45	22.5	24	0
7t)	Poyer, Buf.	2	43	21.5	26	0
7t)	*Adebo, N.O.	2	33	16.5	33	0
7t)	L. Johnson, Hou.	2	32	16.0	32	0
7t)	Rapp, LA-R	2	31	15.5	18	0
7t)	*Samuel Jr., LA-C	2	26	13.0	26	0
7t)	Slay, Phi.	2	25	12.5	19	0
7t)	McKinney, NY-G	2	23	11.5	23	0
7t)	White, LA-C	2	22	11.0	22	0
7t)	Campbell, G.B.	2	15	7.5	13	0
7t)	Leonard, Ind.	2	8	4.0	4	0
7t)	Dean, T.B.	2	6	3.0	6	0
7t)	Bradberry, NY-G	2	5	2.5	5	0
7t)	Diggs, Sea.	2	5	2.5	5	0
7t)	Reeder, LA-R	2	2	1.0	2	0
7t)	J. Jackson, N.E.	2	1	0.5	1	0
7t)	Averett, Bal.	2	0	0.0	0	0

WEEK 6 / THROUGH MONDAY, OCTOBER 18, 2021

NFL	/ LEADERS IN SACKS	
Rank	Player, Team	Sacks
1)	Garrett, Cle. (DE)	8.0
2)	T. Watt, Pit. (LB)	7.0
3t)		6.5
3t)	Landry, Ten. (LB)	6.5
3t)	Judon, N.E. (LB) Landry, Ten. (LB) Reddick, Car. (LB)	6.5
6t)	Hargrave, Phi. (DT)	6.0
6t)	Hargrave, Phi. (DT) Hunter, Min. (DE)	6.0
6t.)	K. Mack, Chi. (LB)	6.0
9t.)	K. Mack, Chi. (LB) Hendrickson, Cin. (DE)	5.5
9+)	Quinn, Chi. (LB)	5.5
	Bosa, S.F. (DE)	5.0
	Crosby, L.V. (DE)	5.0
11+)	C. Jones, Ariz (LB)	5.0
	Floyd, LA-R (LB)	4.5
	Miller, Den. (LB)	4.5
	Barrett, T.B. (LB)	4.0
	Golden, Ariz (LB)	4.0
	Greenard, Hou. (DE)	4.0
16+1	Gregory, Dal. (DE)	4.0
	Griffen, Min. (DE)	4.0
16+1	C. Harris, Det. (LB)	4.0
16+1	Taylor, Sea. (DE)	4.0
	Bosa, LA-C (DE)	3.5
	Donald, LA-R (DE)	3.5
	Quinn. Williams, NY-J (DT)	
	J. Allen, Was. (DT)	3.0
	Burns, Car. (DE)	3.0
	Clark, G.B. (NT)	3.0
	Clowney, Cle. (DE)	3.0
26t)	_	3.0
	Ford, S.F. (DE)	3.0
	Franklin-Myers, NY-J (DE)	3.0
	Hicks, Ariz (LB)	3.0
26+1	B. Hill, Cin. (DE)	3.0
26+1	A. Johnson, NY-G (NT)	3.0
	Lewis, LA-R (LB)	3.0
	Mercilus, Hou. (DE)	3.0
	*Ojulari, NY-G (LB)	3.0
	*Oweh, Bal. (LB)	3.0
26+1	*Rousseau, Buf. (DE)	3.0
	Sweat, Was. (DE)	3.0
	Uche, N.E. (LB)	3.0
26+1	L. Williams, NY-G (DE)	3.0
44+)	Adeniyi, Ten. (LB)	2.5
	J. Allen, Jac. (LB)	2.5
	Ogbah, Mia. (DE)	2.5
	*Parsons, Dal. (LB)	2.5
44+1	Simmons, Ten. (DE)	2.5
	Thomas, L.V. (DE)	2.5
TT ()	IIIOMAB, II.V. (DE)	4.5

WEEK 6 / THROUGH MONDAY, OCTOBER 18, 2021

NFL	/ FUMBLE RECOVERIES						
	Player, Team	Tot	Rec	Off	Rec I	DefRec	2
1)	K. Murray, Ariz		6		6	C)
2)	Carr, L.V.		4		4	C)
3t)	Leonard, Ind.		3		1	2	2
3t)	Prescott, Dal.		3		3	C)
5t)	Allen, Buf.		2		2	()
5t)	Brissett, Mia.		2		2	C)
5t)	Cousins, Min.		2		2	C)
5t)	Davis, LA-C		2		0	2	2
5t)	Dulin, Ind.		2		0	2	2
5t)	Duvernay, Bal.		2		2	()
5t)	*Fields, Chi.		2		2	C)
5t)	Goff, Det.		2		2	C)
5t)	Hurts, Phi.		2		2	C)
5t)	Hyder, Sea.		2		0	2	2
5t)	Jackson, Bal.		2		2	()
5t)	D. Jones, NY-G		2		2	C)
5t)	Mahomes, K.C.		2		2	C)
	Milano, Buf.		2		0	2	2
5t)	*Mills, Hou.		2		2	C)
	Paradis, Car.		2		2	C)
	Patterson, Atl.		2		2	C)
	Perryman, L.V.		2		0	2	2
	Sieler, Mia.		2		0	2	2
	Simpson, L.V.		2		2	C)
5t)	Swain, Sea.		2		2	C)
	*Z. Wilson, NY-J		2		2	C)
	/ OFFENSIVE FUMBLE Delayer, Team K. Murray, Ariz		Yar	ds 0	_	Long 0	TD 0
2)	Carr, L.V.	4		0	0.0	0	0
3)	Prescott, Dal.	3		0		0	0
4t)	Duvernay, Bal.	2		2	1.0	2t	1
4t)	Allen, Buf.	2		0		0	0
	Brissett, Mia.	2		0	0.0	0	0
4t)	Cousins, Min.	2		0		0	0
4t)	*Fields, Chi.	2		0	0.0	0	0
4t)	Goff, Det.	2		0		0	0
4t)	Hurts, Phi.	2		0	0.0	0	0
4t)	Jackson, Bal.	2		0		0	0
4t)	D. Jones, NY-G	2		0	0.0	0	0
4t)	Mahomes, K.C.	2		0		0	0
4t)	*Mills, Hou.	2		0	0.0	0	0
4t)	Paradis, Car.	2		0		0	0
4t)	Patterson, Atl.	2		0	0.0	0	0
4t)	Simpson, L.V.	2		0	0.0	0	0
	Swain, Sea.	2			0.0		
	*Z. Wilson, NY-J	2		0			0
	/ DEFENSIVE FUMBLE			,	_	_	
	Player, Team		Yar		_	Long	
1t)	Davis, LA-C	2			17.0	20	0
1t)	Leonard, Ind.	2			14.5	21	0
1t)	Perryman, L.V.	2		2	1.0	1	0
1t)	Dulin, Ind.	2		0	0.0	0t	1
1t)	Hyder, Sea.	2		0	0.0	0	0
1t)	Milano, Buf.	2		0	0.0	0	0
1t)	Sieler, Mia.	2		0	0.0	0	0
10)							

Team/Offense Rank (Within League)

BAL	BUF	CIN	CLE	DEN	HOU	IND	JAX	KC	LV	LAC	MIA	NE	NYJ	PIT	TEN		ARI	ATL	CAR	CHI	DAL	DET	GB	LAR	MIN	NO	NYG	PHI	SF	SEA	TB	WAS
4	6	21	9	13	29	15	17	2	10	12	30	26	31	25	11	TYds/G	7	20	18	32	1	27	23	8	5	28	16	19	14	22	3	24
4	11	14	7	19	28	9	15	3	13	17	30	23	31	26	22	TYds/P	8	27	25	32	1	29	18	2	10	24	20	12	16	6	5	21
4	5t	20	1	14	26	11	13	10	30	22	32	27	31	29	3	RYds/G	5t	24	17t	7	2	23	17t	21	8	9	25	15	12	16	28	19
6	13	21	1	10	31	8	2	7	32	18	27	25	30	28	5	RshAvg	16	29	23	12	4	20	15	24	11	19	22	3	14	9	26	17
11	8	18	26	13	29	16	20	2	3	7	28	19	30	17	27	PsYd/G	9	12	15	32	5	25	21	4	6	31	10	23	14	22	1	24
4	12	5	10	20	21	14	24	7	6	17	30	23	31	28	26	PasAvg	2	27	25	32	3	29	15	1	13	19	16	22	11	9	8	18
22	5	31	12	19	30	2	29	27	13	8	10	24	32	11	17	%HdInt	18	6	26	23	15	9	7	20	1	28	21	16	14	4	3	25
25	4	27	29	26	23	19	10	7	21	9	18	15	31	11	28	Sac/PP	16	6	24	32	8	17	20	2	5	22	12	14	13	30	3	1
5t	4	28	12	17t	32	16	22	1	20	7	29	23t		25		1D/Gm	8	15	9	27	2	13	17t	14	11	30	19	23t	10	26	3	21
23	2	15	20	32	7	22	31	1	13	6	17	12	21	11	19	3D Eff	8	5	26	28	4	29	14	9	16	10	24	18	25	30	3	27
2t	23t	2t	21t	2t	10	14	9	25t	25t	6t	15t	бt	28	31t	11t	4D Eff	1	23t	5	29t	15t	27	15t	бt	11t	15t	15t	29t	15t	31t	21t	11t
1	19	16	9	7	31	28	32	2	21	22	23	8	3	15	5	PR Avg	11	24	14	17	27	12	26	18	30	4	6	29	13	20	25	10
3	8	18	17	30	19	9	1	10	24	32	21	20	2	7	31	KR Avg	29	27	13	6	12	22	25	28	14	5	11	23	26	15	16	4
13	29	18t	26	22	20	15	10	30	1	12	28	24	8	21	23	GPntAv	3	27	32	7	6	2	9	31	14	4	16	18t	17	11	25	5
12	31	15	24	17	14	8	5	26	2	22	30	29	7	16	25	NPntAv	4	28	32	20	3	1	11	18	9	6	27	19	13	21	23	10
7	2	11t	9	22t	31	19	26	5	13t	11t	29	24	32	25	8	Pts/Gm	4	22t	16	30	1	28	15	6	13t	10	27	20	17	18	3	21
8	6t	28t	1t	1t	26	18t	31	1t	12t	12t	23t	6t	12t	9t	20t	FG%	20t	1t	17	1t	18t	11	20t	9t	25	32	12t	23t	30	27	28t	12t

Opponent/Defense Rank (Within League)

BAL	BUF	CIN	CLE	DEN	HOU	IND	JAX	KC	LV	LAC	MIA	NE	NYJ	PIT	TEN		ARI	ATL	CAR	CHI	DAL	DET	GB	LAR	MIN	NO	NYG	PHI	SF	SEA	TB	WAS
18	1	8	2	4	26	20	29	28	14	19	30	17	22	12	24	TYds/G	10	13	3	7	23	25	5	21	16	15	27	11	6	32	9	31
21	1	2	4	14	28	22	30	32	5	20	26	13	9	15	27	TYds/P	18	19	7	12	29	31	6	10	17	11	25	3	8	23	16	24
3	7	8	6	4	31	14	20	27	25	32	22	17	21	9t	9t	RYds/G	23t	12	15	16	5	26	13	9t	23t	2	29	28	18	30	1	19
10	14	7	3	4	28	11	6	30	26	32	22	5	8	15	20t	RshAvg	31	19	27	13	17	18	24	20t	29	1	25	12	16	23	2	9
25t	1	13	9	11	18	20	31	25t	10	3	29	16	17	15	24	PsYd/G	6	14	2	8	30	19	4	21	12	23	22	5	7	28	27	32
21	1	5	12	18	29	27	31	30	2	10	23	20	13	17	24	PasAvg	6	19	3	15	28	32	4	7	11	16	25	8	9	22	14	26
23	1	16	25	17t	6	11	26	20	22	4	28	9	32	27	21	%HdInt	8	31	17t	15	2	13	7	5	19	3	14	12	30	29	10	24
18	14	20	3	8	22	17	30	32	12	10t	28	16	10t	9	19	Sac/PP	4	23	5	1	26	6	13	7	2	31	25	21	15	29	27	24
19t	1	6t	4	2	22	16	23	27	19t	25	30	10t	26	5	17t	1D/Gm	бt	21	3	8t	10t	8t	12	28	13t	17t	24	29	15	32	13t	31
5	6	17	28	19	16	20	22	29	8	25t	31	14	9t	13	15	3D Eff	3	27	2	18	9t	11	25t	23t	1	7	21	30	4	12	23t	32
6t	5	13t	25	6t	22t	26t	31	29	18	9	26t	22t	22t	19t	15t	4D Eff	2t	6t	2t	11	26t	32	15t	1	19t	19t	30	12	2t	13t	10	15t
17	1	16	2	27	3	9	22	8	32	21	4	19	29	15	26	PR Avg	12t	18	6t	31	11	24	23	6t	10	28	30	20	12t	14	5	25
2	16	14	13	32	24	21	18	1	12	25	8	19	17	27	9	KR Avg	20	31	28	15	29	10	30	26	11	6	4	22	5	3	7	23
28	18	21	32	31	12	4t	13	24	6	23	20	8	1	10	25	GPntAv	26	22	17	29	2	27	7	14	15	9	16	3	30	19	4t	11
8	15	17	26	31	27	10t	16	12	13	28	20	1	2	3	10t	NPntAv	29	21	19	32	9	30	6	18	24	4	14	7	25	23	5	22
7	1	5	22	4	25t	11	25t	28	16t	21	29t	9t	18	12	24	Pts/Gm	2	31	6	8	19	25t	13	9t	14	3	29t	23	15	20	16t	32
9	26t	7	19	8	23	26t	12	20t	20t	15t	17	3	25	26t	10	FG%	2	26t	11	26t	4t	13	1	14	24	15t	22	26t	4t	18	4t	26t

LAST WEEK'S

National Football League Game Summary

NFL Copyright © 2021 by The National Football League. All rights reserved. This summary and play-by-play is for the express purpose of assisting media in their coverage of the game; any other use of this material is prohibited without the written permission of the National Football League.

Date: Sunday, 10/17/2021 Start Time: 1:02 PM EDT Los Angeles Chargers at Baltimore Ravens

at M&T Bank Stadium, Baltimore, Md.

Game Day Weather -

Game Weather: Partly Cloudy

Played Open Stadium on Turf: Natural Grass

Temp: 63° F (17.2° C) Humidity: 47%, Wind: WNW 16 mph

Outdoor Weather: Partly Cloudy, Wind Chill: n/a

Officials -

Referee: Vinovich, Bill (52) Line Judge: Perlman, Mark (9)

Umpire: Michalek, Tony (115) Field Judge: Blubaugh, Joe (57)

Down Judge: Holt, Patrick (106) Side Judge: Cavaletto, Gary (60)

Back Judge: Russell, Jimmy (82) Replay Official: Butterworth, Mark (0)

Lineups -

Los Angeles Chargers						Baltimore Ravens							
		Offense			Defense			Offense			Defense		
WR	13	K.Allen	EDGE	97	J.Bosa	WR	5	M.Brown	DT	92	J.Madubuike		
WR	81	M.Williams	DL	99	J.Tillery	WR	13	D.Duvernay	NT	98	B.Williams		
LT	70	R.Slater	DL	98	L.Joseph	LT	78	A.Villanueva	DE	93	C.Campbell		
LG	71	M.Feiler	OLB	52	K.Fackrell	LG	72	B.Powers	RUSH	50	J.Houston		
С	63	C.Linsley	EDGE	42	U.Nwosu	С	77	B.Bozeman	WLB	6	P.Queen		
RG	72	M.Schofield	LB	57	A.Ogbongbemiga	RG	70	K.Zeitler	MLB	56	J.Bynes		
RT	74	S.Norton	LB	44	K.White	RT	65	P.Mekari	SAM	54	T.Bowser		
TE	89	D.Parham	СВ	43	M.Davis	TE	85	E.Tomlinson	LCB	23	A.Averett		
QB	10	J.Herbert	СВ	26	A.Samuel	QB	8	L.Jackson	SS	36	C.Clark		
FB	40	G.Nabers	S	33	D.James	FB	42	P.Ricard	FS	32	D.Elliott		
RB	30	A.Ekeler	СВ	25	C.Harris	RB	28	L.Murray	СВ	44	M.Humphrey		

Substitutions Substitutions -

P 1 T.Long, WR 5 J.Palmer, WR 15 J.Guyton, K 16 T.Vizcaino, CB 20 T.Campbell, RB 22 J.Jackson, CB 23 R.Smith, RB 27 J.Kelley, DB 29 M.Webb, LB 31 N.Niemann, S 32 A.Gilman, DB 36 T.Marshall, CB 37 K.Hall, LB 50 C.Christiansen, LS 54 M.Overton, C/G 61 S.Quessenberry, G 68 S.Kelemete, T 79 T.Pipkins, TE 82 S.Anderson, WR 84 K.Hill, TE 87 J.Cook, DL 92 J.Gaziano, OLB 94 C.Rumph, DL 95 C.Covington, DL 96 B.Fehoko

QB 2 T.Huntley, P 4 S.Koch, K 9 J.Tucker, WR 11 J.Proche, WR 12 R.Bateman, WR 16 T.Wallace, RB 17 L.Bell, DB 21 B.Stephens, CB 22 J.Smith, CB 25 T. Young, S 26 G. Stone, RB 33 D. Freeman, LB 40 M. Harrison, DB/LB 41 A.Levine, LS 46 N.Moore, LB 49 C.Board, ILB 57 K.Welch, C 63 T.Colon, DT 71 J.Ellis, G 74 T.Phillips, OT 76 A.Smith, WR 80 M.Boykin, TE 84 J.Oliver, TE 89 M.Andrews, LB 90 P.McPhee, OLB 99 O.Oweh

Did Not Play Did Not Play -

QB 4 C.Daniel

Not Active

Not Active

QB 2 E.Stick, S 24 N.Adderley, RB 35 L.Rountree, LB 49 D.Tranquill, G/T 64 B.Jaimes, TE 88 T.McKitty, DL 91 F.Merrill

WR 14 S.Watkins, S 29 A.Washington, RB 34 T.Williams, OLB 45 J.Ferguson, T 79 R.Stanley, DT 96 B.Washington

	_ Field Goals	(made () & missed)	_
--	---------------	---------	-------------	---

		J.Tucker			(52) (39)		
		1	2	3	4	ОТ	Total
VISITOR:	Los Angeles Chargers	0	6	0	0	0	6
HOME:	Baltimore Ravens	7	10	10	7	0	34

Scoring Plays

Team	Qtr	Time	Play Description (Extra Point) (Drive Info)	Visitor	Home
Ravens	1	5:12	L.Murray 14 yd. run (J.Tucker kick) (12-90, 6:39)	0	7
Ravens	2	13:24	L.Bell 2 yd. run (J.Tucker kick) (8-74, 4:55)	0	14
Ravens	2	7:03	J.Tucker 52 yd. Field Goal (4-5, 2:06)	0	17
Chargers	2	4:04	J.Cook 1 yd. pass from J.Herbert (kick failed, wr) (2-27, 0:16)	6	17
Ravens	3	7:39	M.Andrews 9 yd. pass from L.Jackson (J.Tucker kick) (12-52, 7:21)	6	24
Ravens	3	5:02	J.Tucker 39 yd. Field Goal (43, 0:53)	6	27
Ravens	4	14:55	D.Freeman 9 yd. run (J.Tucker kick) (9-65, 4:45)	6	34
Detal Attacation	- 70 70			T!	2 5 4

Paid Attendance: 70,704 Time: 2:54

Final Individual Statistics

	Los A	ngele	s Cha	argers Baltimore Ravens														
RUSHING			ATT	YDS	AVG		LG	TD	RUSH	ING				ATT	YDS	AVG	LG	TD
J.Herbert			2	12	6.0		10	0	D.Free	eman				9	53	5.9	16	1
A.Ekeler			6	7	1.2		5	0	L.Jack	son				8	51	6.4	22	0
J.Kelley			4	7	1.8		4	0	L.Murr	ay				9	44	4.9	14	1
									L.Bell					8	18	2.3	7	1
									D.Duv	ernay				1	11	11.0	11	0
									T.Hun	tley				3	10	3.3	12	0
Total			12	26	2.2		10	0	Total					38	187	4.9	22	3
PASSING	ATT	СМР	YDS	SK/YD	TD	LG	IN	RT	PASS	ING		ATT	СМР	YDS	SK/YD	TD L	.G IN	RT
J.Herbert	39	22	195	2/13	1	26	1	67.8	L.Jack	son		27	19	167	3/27	1 :	21 2	68.0
Total	39	22	195	2/13	1	26	1	67.8	Total			27	19	167	3/27	1 :	21 2	68.0
PASS RECEIVING		TAR	REC	YDS	AVG		LG	TD	PASS	RECE	IVING		TAR	REC	YDS	AVG	LG	TD
K.Allen		5	5	50	10.0		21	0	M.And	Irews			6	5	68	13.6	21	1
A.Ekeler		7	4	48	12.0		18	0	M.Bro	wn			5	4	35	8.8	20	0
J.Cook		7	4	25	6.3		11	1	R.Bate	eman			6	4	29	7.3	11	0
M.Williams		5	2	27	13.5		26	0	D.Duv	ernay			3	2	15	7.5	8	0
D.Parham		2	2	10	5.0		5	0	L.Murr	ay			2	2	12	6.0	8	0
J.Guyton		5	1	15	15.0		15	0	M.Boy	kin			1	1	6	6.0	6	0
J.Palmer		4	1	8	8.0		8	0	J.Olive	er			1	1	2	2.0	2	0
J.Jackson		1	1	7	7.0		7	0	D.Free	eman			2	0	0	0.0	0	0
G.Nabers		1	1	6	6.0		6	0	J.Proc	he			1	0	0	0.0	0	0
S.Anderson		2	1	-1	-1.0		-1	0										
Total		39	22	195	8.9		26	1	Total				27	19	167	8.8	21	1
INTERCEPTIONS			NO	YDS	AVG		LG	TD	INTE	RCEP1	TONS			NO	YDS	AVG	LG	TD
K.White			2	22	11.0		22	0	D.Ellio	tt				1	0	0.0	0	0
Total			2	22	11.0		22	0	Total					1	0	0.0	0	0
PUNTING	NO	YDS	AVG	NET	ТВ	I	N20	LG	PUNT	ING		NO	YDS	AVG	NET	ТВ	IN20	LG
T.Long	5	262	52.4	39.6	1		1	69	S.Koch	า		2	86	43.0	43.0	0	1	53
Total	5	262	52.4	39.6	1		1	69	Total			2	86	43.0	43.0	0	1	53
PUNT RETURNS		NO	YDS	AVG	FC		LG	TD	PUNT	RETU	IRNS		NO	YDS	AVG	FC	LG	TD
[DOWNED]		1	0	0.0	0		0	0	D.Duv	,			3	44	14.7	1	17	0
[OUT OF BOUNDS]		1	0	0.0	0		0	0	[TOUC	CHBAC	K]		1	0	0.0	0	0	0
Total		0	0	0.0	0		0	0	Total				3	44	14.7	1	17	0
KICKOFF RETURNS		NO	YDS	AVG	FC		LG	TD	KICK	OFF R	ETURNS		NO	YDS	AVG	FC	LG	TD
K.Hill		3	50	16.7	0		18	0	D.Duv	ernay			2	70	35.0	0	47	0
J.Guyton		2	32	16.0	0		22	0										
[TOUCHBACK]		2	0	0.0	0		0	0										
Total		5	82	16.4	0		22	0	Total				2	70	35.0	0	47	0
Los Angeles FUMBLES	Charge	ers		FUM	LOS	ST	OW	/N-REC	YDS	TD	FORCED	ОРР	-REC	YDS	TD	OUT-	BDS	
D.James				0)	0		0	0	0	1		0	0	0		0	
Total				0)	0		0	0	0	1		0	0	0		0	
Baltimore Ra FUMBLES	avens			FUM	LOS	ST	OW	/N-REC	YDS	TD	FORCED	ОРР	-REC	YDS	TD	OUT-	BDS	
J.Oliver				1		0		1	0	0	0		0	0	0		0	
M.Brown				1		0		0		0	0		0	0	0		1	
Total				2		0		1	0	0	0		0	0	0		1	

Final Team Statistics

	Visitor Chargers	Home Ravens
TOTAL FIRST DOWNS	14	27
By Rushing	3	14
By Passing	11	12
By Penalty	0	1
THIRD DOWN EFFICIENCY	3-12-25.0%	6-11-54.5%
FOURTH DOWN EFFICIENCY	1-4-25.0%	0-0-0.0%
TOTAL NET YARDS	208	327
Total Offensive Plays (inc. times thrown passing)	53	68
Average gain per offensive play	3.9	4.8
NET YARDS RUSHING	26	187
Total Rushing Plays	12	38
Average gain per rushing play	2.2	4.9
Tackles for a loss-number and yards	3-5	2-4
NET YARDS PASSING	182	140
Times thrown - yards lost attempting to pass	2-13	3-27
Gross yards passing	195	167
PASS ATTEMPTS-COMPLETIONS-HAD INTERCEPTED	39-22-1	27-19-2
Avg gain per pass play (inc.# thrown passing)	4.4	4.7
KICKOFFS Number-In End Zone-Touchbacks	2-0-0	7-3-2
PUNTS Number and Average	5-52.4	2-43.0
Had Blocked	0	0
FGs - PATs Had Blocked	0-0	0-0
Net Punting Average	39.6	43.0
TOTAL RETURN YARDAGE (Not Including Kickoffs)	22	44
No. and Yards Punt Returns	0-0	3-44
No. and Yards Kickoff Returns	5-82	2-70
No. and Yards Interception Returns	2-22	1-0
PENALTIES Number and Yards	4-35	2-15
FUMBLES Number and Lost	0-0	2-0
TOUCHDOWNS	1	4
Rushing	0	3
Passing	1	1
EXTRA POINTS Made-Attempts	0-1	4-4
Kicking Made-Attempts	0-1	4-4
FIELD GOALS Made-Attempts	0-0	2-2
RED ZONE EFFICIENCY	1-2-50%	4-5-80%
GOAL TO GO EFFICIENCY	1-1-100%	3-3-100%
SAFETIES	0	0
FINAL SCORE	6	34
TIME OF POSSESSION	21:53	38:07

Ball Possession And Drive Chart

Los Angeles Chargers

#	Time Recd	Time Lost		How Ball Obtained	Drive Began	# Play	Yds Gain	Yds Pen	Net Yds	1st Down	Last Scrm	How Given Up
1	15:00	11:51	3:09	Kickoff	LAC 20	9	33	0	33	3	BLT 47	Punt
2	5:12	3:19		Kickoff	LAC 20	3	-1	0	-1	0	LAC 19	Punt
3	13:24	12:11		Kickoff	LAC 25	3	7	0	7	0	LAC 32	Punt
4	10:44	9:09	1:35	Punt	LAC 14	5	25	0	25	1	LAC 39	Downs
5	7:03	4:33	2:30	Kickoff	LAC 21	5	21	0	21	2	LAC 42	Interception
6	4:20	4:04	0:16	Interception	BLT 27	2	27	0	27	2	* BLT 01	Touchdown
7	0:06	0:00	0:06	Punt	LAC 36	1	16	0	16	1	LAC 36	End of Half
8	7:39	5:55	1:44	Kickoff	LAC 10	4	4	5	9	0	LAC 19	Downs
9	5:02	4:40		Kickoff	LAC 25	3	0	0	0	0	LAC 25	Punt
10	14:55	10:14		Kickoff	LAC 16	9	58	-20	38	3	BLT 46	Punt
11	6:32	2:08	4:24	Interception	BLT 46	9	18	0	18	2	* BLT 28	Downs

(314) Average LAC 29

Baltimore	Ravens
-----------	--------

#	Time Recd	Time Lost		How Ball Obtained	Drive Began	# Play	Yds Gain	Yds Pen	Net Yds	1st Down	Last Scrm	How Given Up
1	11:51	5:12	6:39	Punt	BLT 10	12	85	5	90	7	* LAC 14	Touchdown
2	3:19	13:24	4:55	Punt	BLT 26	8	84	-10	74	6	* LAC 02	Touchdown
3	12:11	10:44	1:27	Punt	BLT 28	3	5	0	5	0	BLT 33	Punt
4	9:09	7:03	2:06	Downs	LAC 39	4	5	0	5	0	LAC 34	Field Goal
5	4:33	4:20	0:13	Interception	BLT 37	1	0	0	0	0	BLT 37	Interception
6	4:04	0:06	3:58	Kickoff	BLT 27	7	4	0	4	2	BLT 31	Punt
7	15:00	7:39	7:21	Kickoff	BLT 48	12	52	0	52	5	* LAC 09	Touchdown
8	5:55	5:02	0:53	Downs	LAC 18	4	-3	0	-3	0	* LAC 21	Field Goal
9	4:40	14:55	4:45	Punt	BLT 35	9	65	0	65	5	* LAC 09	Touchdown
10	10:14	6:32	3:42	Punt	BLT 20	6	18	0	18	1	BLT 38	Interception
11	2:08	0:00	2:08	Downs	BLT 29	4	12	0	12	1	BLT 42	End of Game

(403) Average BLT 37

^{*} inside opponent's 20

Time of	Possession by Quarter	1st	2nd	3rd	4th	ОТ	Total
Visitor	Los Angeles Chargers	5:02	5:40	2:06	9:05		21:53
Home	Baltimore Ravens	9:58	9:20	12:54	5:55		38:07

Kickoff Drive No.-Start AverageChargers: 7 - LAC 20

Ravens: 2 - BLT 38

Final Defensive Statistics

Los Angeles Chargers			R	egular	Defens	ive P	lays				Special Teams							Misc		
	TKL	AST	СОМВ	SK	/ YDS	TFL	Q	IN	PD	FF	FR	TKL	AST	FF	FR	BL	TKL	AST	FF	FR
D.James	7	1	8	0	0	0	1	0	0	1	0	0	0	0	0	0	0	0	0	0
K.White	3	5	8	0	0	1	1	2	2	0	0	0	0	0	0	0	0	0	0	0
A.Ogbongbemiga	3	5	8	0	0	0	0	0	0	0	0	0	0	0	0	0	0	0	0	0
J.Bosa	5	0	5	1	9	2	2	0	0	0	0	0	0	0	0	0	0	0	0	0
M.Davis	4	1	5	0	0	0	0	0	0	0	0	0	0	0	0	0	0	0	0	0
U.Nwosu	3	2	5	1	8	1	1	0	0	0	0	0	0	0	0	0	0	0	0	0
C.Harris	3	2	5	0	0	0	0	0	0	0	0	0	0	0	0	0	0	0	0	0
C.Covington	3	1	4	0	0	0	0	0	0	0	0	0	0	0	0	0	0	0	0	0
A.Samuel	3	1	4	0	0	0	0	0	0	0	0	0	0	0	0	0	0	0	0	0
L.Joseph	2	2	4	1	10	1	1	0	0	0	0	0	0	0	0	0	0	0	0	0
N.Niemann	2	2	4	0	0	0	0	0	0	0	0	2	0	0	0	0	0	0	0	0
A.Gilman	1	1	2	0	0	0	0	0	0	0	0	0	1	0	0	0	0	0	0	0
C.Rumph	1	0	1	0	0	0	0	0	0	0	0	0	1	0	0	0	0	0	0	0
K.Fackrell	1	0	1	0	0	0	0	0	0	0	0	0	0	0	0	0	0	0	0	0
J.Tillery	0	1	1	0	0	0	2	0	0	0	0	0	0	0	0	0	0	0	0	0
T.Marshall	0	1	1	0	0	0	0	0	0	0	0	0	0	0	0	0	0	0	0	0
S.Anderson	0	0	0	0	0	0	0	0	0	0	0	1	0	0	0	0	0	0	0	0
T.Vizcaino	0	0	0	0	0	0	0	0	0	0	0	1	0	0	0	0	0	0	0	0
J.Cook	0	0	0	0	0	0	0	0	0	0	0	0	0	0	0	0	1	0	0	0
Total	41	25	66	3	27	5	8	2	2	1	0	4	2	0	0	0	1	0	0	0

TKL = Tackle AST = Assist COMB = Combined QH=QB Hit IN = Interception PD = Pass Defense FF = Forced Fumble FR = Fumble Recovery

Baltimore Ravens			R	egular	Defens	ive Pla	ays			Special Teams							Misc			
	TKL	AST	СОМВ	SK	/ YDS	TFL	QH	IN	PD	FF	FR	TKL	AST	FF	FR	BL	TKL	AST	FF	FR
A.Averett	5	1	6	0	0	0	0	0	1	0	0	0	0	0	0	0	0	0	0	0
J.Bynes	4	2	6	0	0	2	0	0	1	0	0	0	0	0	0	0	0	0	0	0
C.Clark	3	2	5	0	0	0	0	0	1	0	0	0	0	0	0	0	0	0	0	0
C.Campbell	1	3	4	0	0	1	0	0	0	0	0	0	0	0	0	0	0	0	0	0
D.Elliott	3	0	3	1	6	1	2	1	2	0	0	0	0	0	0	0	0	0	0	0
B.Stephens	3	0	3	0	0	1	0	0	0	0	0	1	0	0	0	0	0	0	0	0
P.Queen	2	1	3	0	0	0	0	0	0	0	0	0	0	0	0	0	0	0	0	0
M.Harrison	1	2	3	0	0	0	0	0	0	0	0	1	1	0	0	0	0	0	0	0
B.Williams	0	3	3	0	0	0	0	0	1	0	0	0	0	0	0	0	0	0	0	0
M.Humphrey	2	0	2	0	0	0	0	0	1	0	0	0	0	0	0	0	0	0	0	0
J.Madubuike	2	0	2	0	0	0	0	0	0	0	0	0	0	0	0	0	0	0	0	0
J.Houston	1	1	2	1	7	1	1	0	0	0	0	0	0	0	0	0	0	0	0	0
J.Smith	1	0	1	0	0	0	0	0	0	0	0	0	0	0	0	0	0	0	0	0
C.Board	0	1	1	0	0	0	1	0	0	0	0	0	2	0	0	0	0	0	0	0
T.Wallace	0	0	0	0	0	0	0	0	0	0	0	0	2	0	0	0	0	0	0	0
K.Welch	0	0	0	0	0	0	0	0	0	0	0	0	1	0	0	0	0	0	0	0
T.Colon	0	0	0	0	0	0	0	0	0	0	0	0	0	0	0	0	1	0	0	0
K.Zeitler	0	0	0	0	0	0	0	0	0	0	0	0	0	0	0	0	0	1	0	0
L.Murray	0	0	0	0	0	0	0	0	0	0	0	0	0	0	0	0	0	1	0	0
J.Oliver	0	0	0	0	0	0	0	0	0	0	0	0	0	0	0	0	0	0	0	1
Total	28	16	44	2	13	6	4	1	7	0	0	2	6	0	0	0	1	2	0	1

First Half Summary

PERIOD SCORES

2

20

0

11

0

114

0.0

10.4

0

26

J.Guyton

Total

TIME OF POSSESSION

Chargers	0 6 = 6	Chargers	10:42
Ravens	7 10 = 17	Ravens	19:18

——————————————————————————————————————								
Team	Qtr	Time	Play Description (Extra Point) (Drive Info)	Visitor	Home			
Ravens	1	5:12	L.Murray 14 yd. run (J.Tucker kick) (12-90, 6:39)	0	7			
Ravens	2	13:24	L.Bell 2 yd. run (J.Tucker kick) (8-74, 4:55)	0	14			
Ravens	2	7:03	J.Tucker 52 yd. Field Goal (4-5, 2:06)	0	17			
Chargers	2	4:04	J.Cook 1 yd. pass from J.Herbert (kick failed, wr) (2-27, 0:16)	6	17			

	Los Angeles Chargers	Baltimore Ravens
TOTAL FIRST DOWNS	9	15
First Downs Rushing-Passing-by Penalty	2 - 7 - 0	8 - 6 - 1
THIRD DOWN EFFICIENCY	2-6-33.3%	1-4-25.0%
TOTAL NET YARDS	128	183
Total Offensive Plays	28	34
NET YARDS RUSHING	20	115
NET YARDS PASSING	108	68
Gross Yards Passing	114	95
Times thrown-yards lost attempting to pass	1-6	3-27
Pass Attempts-Completions-Had Intercepted	20 - 11 - 1	15 - 11 - 1
Punts-Number and Average	3 - 53.0	2 - 43.0
Penalties-Number and Yards	1 - 5	1 - 10
Fumbles-Number and Lost	0 - 0	2 - 0
Red Zone Efficiency	1-1-100%	2-2-100%
Average Drive Start	LAC 30	BLT 32

Average Drive Start											LAC 3	50				DLI.	32
	Los Angeles Chargers								Baltimore Ravens								
RUSHING			ATT	YDS	AVC	G	LG	TD	RUSHING			ATT	YDS	AVG	3	LG	TD
J.Herbert			1	10	10.0	0	10	0	L.Jackson			6	40	6.7	7	22	0
A.Ekeler			4	8	2.0	0	5	0	D.Freeman			3	29	9.7	7	16	0
J.Kelley			2	2	1.0	0	4	0	L.Murray			4	28	7.0	0	14	1
									D.Duvernay			1	11	11.0	0	11	0
									L.Bell			2	7	3.5	5	5	1
Total			7	20	2.9	9	10	0	Total			16	115	7.2	2	22	2
PASSING	ATT	СМР	YDS	SK/YD	TD	LG	IN	RT	PASSING	ATT	СМР	YDS	SK/YD	TD	LG	IN	RT
J.Herbert	20	11	114	1/6	1	26	1	67.5	L.Jackson	15	11	95	3/27	0	21	1	61.8
Total	20	11	114	1/6	1	26	1	67.5	Total	15	11	95	3/27	0	21	1	61.8
PASS RECEIVING		TAR	REC	YDS	AVC	G	LG	TD	PASS RECEIVING		TAR	REC	YDS	AVG	3	LG	TD
J.Cook		4	3	20	6.	7	11	1	M.Andrews		3	3	46	15.3	3	21	0
A.Ekeler		5	2	34	17.0	0	18	0	D.Duvernay		3	2	15	7.5	5	8	0
K.Allen		2	2	14	7.0	0	11	0	M.Brown		2	2	14	7.0	0	10	0
M.Williams		4	1	26	26.0	0	26	0	L.Murray		2	2	12	6.0	0	8	0
J.Palmer		1	1	8	8.0	0	8	0	R.Bateman		2	1	6	6.0	0	6	0
J.Jackson		1	1	7	7.0	0	7	0	J.Oliver		1	1	2	2.0	0	2	0
D.Parham		1	1	5	5.0	0	5	0	D.Freeman		1	0	0	0.0	0	0	0

Los Angeles Chargers			R	egular	Defens	ive Pl	ays					Spe	ecial Te	ams				Misc	Misc			
	TKL	AST	СОМВ	SK	/ YDS	TFL	Q	IN	PD	FF	FR	TKL	AST	FF	FR	BL	TKL	AST	FF	FR		
A.Ogbongbemiga	2	3	5	0	0	0	0	0	0	0	0	0	0	0	0	0	0	0	0	0		
K.White	2	3	5	0	0	0	1	1	1	0	0	0	0	0	0	0	0	0	0	0		
D.James	4	0	4	0	0	0	0	0	0	1	0	0	0	0	0	0	0	0	0	0		
C.Harris	2	2	4	0	0	0	0	0	0	0	0	0	0	0	0	0	0	0	0	0		
Total	10	8	18	0	0	0	1	1	1	1	0	0	0	0	0	0	0	0	0	0		

0

J.Proche

Total

1

15

0

11

0

95

0.0

8.6

0

21

0

0

First Half Summary

Baltimore Ravens		Regular Defensive Plays									Special Teams						Misc			
	TKL	AST	СОМВ	SK	/ YDS	TFL	QН	IN	PD	FF	FR	TKL	AST	FF	FR	BL	TKL	AST	FF	FR
A.Averett	3	1	4	0	0	0	0	0	0	0	0	0	0	0	0	0	0	0	0	0
J.Bynes	3	1	4	0	0	2	0	0	1	0	0	0	0	0	0	0	0	0	0	0
C.Clark	2	1	3	0	0	0	0	0	1	0	0	0	0	0	0	0	0	0	0	0
D.Elliott	2	0	2	1	6	1	2	1	1	0	0	0	0	0	0	0	0	0	0	0
Total	10	3	13	1	6	3	2	1	3	0	0	0	0	0	0	0	0	0	0	0

Los Angeles Chargers vs Baltimore Ravens at M&T Bank Stadium First Quarter **Play By Play** 10/17/2021 BLT wins the coin toss and elects to defer. LAC elects to Receive, and BLT elects to defend the west goal. J.Tucker kicks 61 yards from BLT 35 to LAC 4. K.Hill to LAC 20 for 16 yards (T.Wallace; C.Board). Los Angeles Chargers at 15:00, (1st play from scrimmage 14:53) 1-10-LAC 20 (14:53) J.Herbert pass short right to K.Allen to LAC 31 for 11 yards (A.Averett). P1 (14:17) T.Pipkins reported in as eligible. A.Ekeler right tackle to LAC 30 for -1 yards (J.Bynes, C.Campbell). 1-10-LAC 31 2-11-LAC 30 (13:43) (Shotgun) J.Herbert pass incomplete short right to A.Ekeler. 3-11-LAC 30 (13:38) (Shotgun) J.Herbert pass short right to J.Cook pushed ob at LAC 41 for 11 yards (B.Stephens). P2. (13:08) (Shotgun) J.Herbert pass short right to J.Cook to LAC 49 for 8 yards (C.Clark). 1-10-LAC 41 2-2-LAC 49 (12:31) (Shotgun) J.Kelley left tackle to BLT 47 for 4 yards (P.Queen). R3 1-10-BLT 47 (12:11) (No Huddle) J.Herbert pass incomplete deep middle to M.Williams. 2-10-BLT 47 (12:04) J.Herbert pass incomplete short left to J.Guyton. 3-10-BLT 47 (12:00) (Shotgun) J.Herbert pass incomplete short right to A.Ekeler (C.Clark). 4-10-BLT 47 (11:58) T.Long punts 37 yards to BLT 10, Center-M.Overton, fair catch by D.Duvernay. **Baltimore Ravens at 11:51** 1-10-BLT 10 (11:51) (Shotgun) L.Murray left guard to BLT 18 for 8 yards (A.Ogbongbemiga; M.Davis). 2-2-BLT 18 (11:27) (No Huddle, Shotgun) L.Jackson pass short middle to D.Duvernay to BLT 25 for 7 yards (C.Harris; K.White). P1 1-10-BLT 25 (10:46) (Shotgun) L.Jackson pass incomplete short right to D.Freeman [K.White]. 2-10-BLT 25 (10:40) (Shotgun) L.Jackson left guard to BLT 31 for 6 yards (A.Gilman). 3-4-BLT 31 (9:55) (Shotgun) L.Jackson pass short middle to M.Brown to BLT 35 for 4 yards (C.Harris). P2 Los Angeles Chargers challenged the first down ruling, and the play was Upheld. The ruling on the field stands. (Timeout #1 at 09:52.) 1-10-BLT 35 (9:13) (Shotgun) L.Jackson pass short left to L.Murray to BLT 39 for 4 yards (A.Ogbongbemiga; C.Harris). 2-6-BLT 39 (8:32) (Shotgun) D.Freeman right tackle pushed ob at LAC 45 for 16 yards (C.Harris). R3 1-10-LAC 45 (7:53) (Shotgun) L.Jackson pass short middle to L.Murray to LAC 37 for 8 yards (K.White; A.Ogbongbemiga). 2-2-LAC 37 (7:16) (Shotgun) D.Freeman left guard to LAC 31 for 6 yards (L.Joseph). R4 PENALTY on LAC-J.Tillery, Illegal Use of Hands, 5 yards, enforced at LAC 31. X5 1-10-LAC 26 (6:54) (Shotgun) L.Jackson scrambles up the middle to LAC 25 for 1 yard (K.Fackrell). 2-9-LAC 25 (6:05) (Shotgun) D.Duvernay right end to LAC 14 for 11 yards (D.James). End around R6 (5:17) (Shotgun) L.Murray up the middle for 14 yards, TOUCHDOWN. R7 1-10-LAC 14 J.Tucker extra point is GOOD, Center-N.Moore, Holder-S.Koch. LAC 0 BLT 7, 12 plays, 90 yards, 1 penalty, 6:39 drive, 9:48 elapsed J.Tucker kicks 63 yards from BLT 35 to LAC 2. K.Hill to LAC 20 for 18 yards (K.Welch; M.Harrison). Los Angeles Chargers at 5:12, (1st play from scrimmage 5:08) 1-10-LAC 20 (5:08) (Shotgun) A.Ekeler left guard to LAC 22 for 2 yards (J.Houston; C.Campbell). 2-8-LAC 22 (4:32) J.Herbert pass short right to K.Allen to LAC 25 for 3 yards (P.Queen; C.Clark). BLT-P.Queen was injured during the play. 3-5-LAC 25 (4:09) (Shotgun) J.Herbert sacked at LAC 19 for -6 yards (D.Elliott). 4-11-LAC 19 (3:32) T.Long punts 69 yards to BLT 12, Center-M.Overton. D.Duvernay pushed ob at BLT 26 for 14 yards (S.Anderson). **Baltimore Ravens at 3:19**

2-7-LAC 44

ND OF OUR DEED

1-10-BLT 26	(3:19) (Shotgun) L.Jackson pass short middle to M.Andrews to BLT 42 for 16 yards (K.White).	P8
1-10-BLT 42	(2:40) (Shotgun) L.Jackson pass short middle to D.Duvernay to 50 for 8 yards (D.James). shovel pass	
2-2-50	(2:04) (Shotgun) L.Murray right end to LAC 47 for 3 yards (K.White; L.Joseph).	R9
1-10-LAC 47	(1:15) (Shotgun) L.Jackson right end to LAC 44 for 3 yards (M.Davis).	

P10

END OF QUARTER		Time	F.	irst D	owns		Efficiencies			
	Score	Poss	R	P	X	T	3 Down	4 Down		
Los Angeles Chargers	0	5:02	1	2	0	3	1/3	0/0		
Baltimore Ravens	7	9:58	5	4	1	10	1/1	0/0		

(:34) (Shotgun) L.Jackson pass short right to M.Andrews ran ob at LAC 35 for 9 yards.

Second Quarter Play By Play 10/17/2021

Baltimore Ravens continued.

1-10-LAC 35	(15:00) L.Bell right guard to LAC 29 for 6 yards (D.James).	
	PENALTY on BLT-J.Oliver, Offensive Holding, 10 yards, enforced at LAC 35 - No Play.	
1-20-LAC 45	(14:39) (Shotgun) L.Jackson scrambles right end pushed ob at LAC 23 for 22 yards (D.James).	R11
<u>1-10-LAC 23</u>	(13:54) (Shotgun) L.Jackson pass short left to M.Andrews to LAC 2 for 21 yards (A.Ogbongbemiga). LAC-A.Ogbongbemiga was injured during the play.	P12
1-2-LAC 02	(13:29) (Shotgun) L.Bell right end for 2 yards, TOUCHDOWN.	R13
	L Tucker extra point is GOOD. Center-N Moore, Holder-S Koch	

LAC 0 BLT 14, 8 plays, 74 yards, 4:55 drive, 1:36 elapsed

J.Tucker kicks 65 yards from BLT 35 to end zone, Touchback.

Los Angeles Chargers at 13:24

1-10-LAC 25	(13:24) A.Ekeler left tackle to LAC 30 for 5 yards (A.Averett).
2-5-LAC 30	(12:52) (Shotgun) A.Ekeler left guard to LAC 32 for 2 yards (B.Williams; M.Harrison).
3-3-LAC 32	(12:28) (No Huddle, Shotgun) J.Herbert pass incomplete short middle to M.Williams (J.Bynes).
4-3-LAC 32	(12:22) T.Long punts 53 yards to BLT 15, Center-M.Overton. D.Duvernay to BLT 28 for 13 yards (N.Niemann).

Baltimore Ravens at 12:11

1-10-BLT 28	(12:11) (Shotgun) L.Murray right guard to BLT 31 for 3 yards (A.Ogbongbemiga).
2-7-BLT 31	(11:29) (Shotgun) L.Jackson pass incomplete short left to D.Duvernay.
3-7-BLT 31	(11:26) (Shotgun) L.Jackson pass short middle to J.Oliver to BLT 32 for 1 yard (D.James). FUMBLES (D.James), and recovers at BLT 33.
4-5-BLT 33	(10:51) S.Koch punts 53 yards to LAC 14, Center-N.Moore, out of bounds.

Los Angeles Chargers at 10:44

1-10-LAC 14	(10:44) (Shotgun) J.Herbert pass short middle to A.Ekeler to LAC 32 for 18 yards (D.Elliott).	P4
<u>1-10-LAC 32</u>	(10:07) J.Herbert pass incomplete short left to J.Guyton.	
2-10-LAC 32	(10:01) J.Herbert pass short middle to J.Jackson to LAC 39 for 7 yards (M.Harrison; J.Bynes).	
3-3-LAC 39	(9:18) (Shotgun) J.Herbert pass incomplete short left to A.Ekeler [D.Elliott].	
4-3-LAC 39	(9:13) (Shotgun) J.Herbert pass incomplete short left to M.Williams (M.Humphrey).	

Baltimore Ravens at 9:09

1-10-LAC 39	(9:09) (Shotgun) L.Jackson sacked at LAC 49 for -10 yards (L.Joseph).							
2-20-LAC 49	(8:30) (Shotgun) L.Jackson scrambles right end pushed ob at LAC 44 for 5 yards (C.Covington).							
3-15-LAC 44	(7:42) (Shotgun) L.Jackson pass short left to M.Brown to LAC 34 for 10 yards. FUMBLES, ball out of bounds at LAC 34.							
4-5-LAC 34	(7:08) J.Tucker 52 yard field goal is GOOD, Center-N.Moore, Holder-S.Koch.							
	LAC 0 BLT 17, 4 plays, 5 yards, 2:06 drive, 7:57 elapsed							

J.Tucker kicks 60 yards from BLT 35 to LAC 5. K.Hill to LAC 21 for 16 yards (T.Wallace; C.Board).

Los Angeles Chargers at 7:03, (1st play from scrimmage 6:59)

1-10-LAC 21	(6:59) J.Herbert scrambles right end to LAC 31 for 10 yards (J.Bynes).	R5
<u>1-10-LAC 31</u>	(6:19) J.Kelley left end to LAC 29 for -2 yards (J.Bynes, A.Averett).	
2-12-LAC 29	(5:41) J.Herbert pass short left to D.Parham to LAC 34 for 5 yards (J.Madubuike).	
3-7-LAC 34	(5:16) (No Huddle, Shotgun) J.Herbert pass short left to J.Palmer to LAC 42 for 8 yards (A.Averett).	P6
<u>1-10-LAC 42</u>	(4:39) (Shotgun) J.Herbert pass deep left intended for J.Cook INTERCEPTED by D.Elliott at BLT 37. D.Elliott to BLT 37 for no gain (J.Cook).	

Baltimore Ravens at 4:33

1-10-BLT 37 (4:33) (Shotgun) L.Jackson pass short middle intended for R.Bateman INTERCEPTED by K.White at BLT 49. K.White to BLT 27 for 22 yards (K.Zeitler; L.Murray).

Los Angeles Chargers at 4:20

1-10-BLT 27	(4:20) (Shotgun) J.Herbert pass deep middle to M.Williams to BLT 1 for 26 yards (C.Clark). LAC-M.Williams was injured during the play.	P7
1-1-BLT 01	(4:08) T.Pipkins reported in as eligible. J.Herbert pass short right to J.Cook for 1 yard, TOUCHDOWN.	P8

T. Vizcaino extra point is No Good, Wide Right, Center-M.Overton, Holder-T.Long.

LAC 6 BLT 17, 2 plays, 27 yards, 0:16 drive, 10:56 elapsed

T.Vizcaino kicks 61 yards from LAC 35 to BLT 4. D.Duvernay to BLT 27 for 23 yards (C.Rumph; A.Gilman).

Baltimore Ravens at 4:04, (1st play from scrimmage 3:58)

1-10-BLT 27	(3:58) (Shotgun) L.Bell right end to BLT 32 for 5 yards (K.White).	
2-5-BLT 32	(3:22) (Shotgun) L.Jackson pass short left to R.Bateman to BLT 38 for 6 yards (A.Samuel, N.Niemann).	P14

(2:44) (Shotgun) D.Freeman right guard to BLT 45 for 7 yards (N.Niemann). 1-10-BLT 38

Two-Minute Warning

2-3-BLT 45	(2:00) (Shotgun) L.Jackson up the middle to BLT 48 for 3 yards (J.Bosa).	R15
<u>1-10-BLT 48</u>	(1:14) (Shotgun) L.Jackson sacked at BLT 39 for -9 yards (J.Bosa).	
2-19-BLT 39	(:29) (Shotgun) L.Jackson pass incomplete deep right to J.Proche.	
3-19-BLT 39	(:24) (Shotgun) L.Jackson sacked at BLT 31 for -8 yards (U.Nwosu).	
	Timeout #2 by LAC at 00:19.	
4-27-BLT 31	(:19) S.Koch punts 33 yards to LAC 36, Center-N.Moore, downed by BLT.	
A 1 CI	10.00	

P9

Los Angeles Chargers at 0:06

1-10-LAC 36 (:06) (Shotgun) J.Herbert pass short right to A.Ekeler to BLT 48 for 16 yards (J.Smith).

END OF QUARTER		Time			First Downs			Efficiencies		
	Score	Poss	R	P	\mathbf{X}	T	3 Down	4 Down		
Los Angeles Chargers	6	5:40	1	5	0	6	1/3	0/1		
Baltimore Ravens	17	9:20	3	2	0	5	0/3	0/0		

Third Quarter Play By Play 10/17/2021

BLT elects to Receive, and LAC elects to defend the West goal.

T.Vizcaino kicks 64 yards from LAC 35 to BLT 1. D.Duvernay pushed ob at BLT 48 for 47 yards (T.Vizcaino).

Baltimore Ravens at 15:00, (1st play from scrimmage 14:51)

1-10-BLT 48	(14:51) (Shotgun) L.Murray right end to LAC 46 for 6 yards (M.Davis).	
2-4-LAC 46	(14:11) (Shotgun) L.Murray right tackle to LAC 45 for 1 yard (U.Nwosu).	
3-3-LAC 45	(13:26) (Shotgun) L.Jackson pass short right to R.Bateman to LAC 41 for 4 yards (M.Davis).	P16
1-10-LAC 41	(12:47) (Shotgun) D.Freeman right tackle to LAC 36 for 5 yards (C.Covington; D.James).	
2-5-LAC 36	(12:24) (No Huddle, Shotgun) D.Freeman right end to LAC 32 for 4 yards (M.Davis).	
3-1-LAC 32	(11:40) (Shotgun) L.Murray up the middle to LAC 31 for 1 yard (J.Bosa, K.White). BLT-B.Bozeman was injured during the play.	R17
1-10-LAC 31	(11:13) (Shotgun) L.Jackson pass short left to R.Bateman to LAC 20 for 11 yards (C.Harris) [D.James].	P18
1-10-LAC 20	(10:34) (Shotgun) D.Freeman right tackle to LAC 13 for 7 yards (A.Samuel; A.Ogbongbemiga).	
2-3-LAC 13	(9:53) (Shotgun) D.Freeman right guard to LAC 11 for 2 yards (C.Covington).	
3-1-LAC 11	(9:09) L.Jackson right guard to LAC 9 for 2 yards (U.Nwosu; K.White).	R19
1-9-LAC 09	(8:26) L.Bell right guard to LAC 9 for no gain (U.Nwosu).	
2-9-LAC 09	(7:43) (Shotgun) L.Jackson pass short middle to M.Andrews for 9 yards, TOUCHDOWN.	P20
	J.Tucker extra point is GOOD, Center-N.Moore, Holder-S.Koch.	

LAC 6 BLT 24, 12 plays, 52 yards, 7:21 drive, 7:21 elapsed

J.Tucker kicks 67 yards from BLT 35 to LAC -2. J.Guyton pushed ob at LAC 34 for 36 yards (M.Harrison).

PENALTY on LAC-K.Hall, Offensive Holding, 10 yards, enforced at LAC 20.

Los Angeles Chargers at 7:39, (1st play from scrimmage 7:33)

	1-10-LAC 10	(7:33) (Shotgun) J.Kelley right end pushed ob at LAC 12 for 2 yards (C.Clark).		
	2-8-LAC 12	$(7:04)\ (Shotgun)\ J. Herbert\ pass\ short\ left\ to\ M. Williams\ to\ LAC\ 13\ for\ 1\ yard\ (M. Humphrey).$		
	3-7-LAC 13	(6:44) (No Huddle, Shotgun) J.Herbert pass incomplete short middle to M.Williams (J.Bynes).		
		PENALTY on BLT, Defensive Too Many Men on Field, 5 yards, enforced at LAC 13 - No Play.		
	3-2-LAC 18	(6:39) (Shotgun) A.Ekeler right guard to LAC 19 for 1 yard (B.Williams; C.Campbell).		
	4-1-LAC 19	(5:58) (Shotgun) J.Herbert pass incomplete short left to J.Palmer [C.Board].		
3	altimore Ravens at 5:55			

Ba

4-13-LAC 21	(5:06) J.Tucker 39 yard field goal is GOOD, Center-N.Moore, Holder-S.Koch.
3-13-LAC 21	(5:10) (Shotgun) L.Jackson pass incomplete deep left to M.Brown.
2-13-LAC 21	(5:15) (Shotgun) L.Jackson pass incomplete deep left to M.Andrews [J.Tillery].
1-10-LAC 18	(5:55) (Shotgun) D.Freeman right tackle to LAC 21 for -3 yards (J.Bosa).

(5:02) (Shotgun) J.Herbert pass incomplete short left to J.Cook.

LAC 6 BLT 27, 4 plays, -3 yards, 0:53 drive, 9:58 elapsed

J.Tucker kicks 65 yards from BLT 35 to end zone, Touchback.

Los Angeles Chargers at 5:02

1-10-LAC 25

2-10-LAC 25	(4:58) (Shotgun) J.Herbert pass incomplete short left to S.Anderson.
3-10-LAC 25	(4:54) (Shotgun) J.Herbert pass incomplete short middle to J.Cook (D.Elliott).
4-10-LAC 25	(4.51) T Long punts 57 yards to BLT 18. Center-M Overton. D Divernay pushed ob at BLT 35 for 17 yards (N Niemann)

Baltimore Ravens at 4:40

1-10-BLT 35	(4:40) (Shotgun) L.Murray up the middle to BLT 40 for 5 yards (C.Covington).	
2-5-BLT 40	(4:02) (Shotgun) L.Jackson pass short right to R.Bateman to BLT 48 for 8 yards (A.Ogbongbemiga).	P21
<u>1-10-BLT 48</u>	(3:23) (Shotgun) L.Bell right end pushed ob at LAC 45 for 7 yards (D.James).	
2-3-LAC 45	(2:44) (Shotgun) L.Murray right tackle to LAC 42 for 3 yards (A.Ogbongbemiga; J.Tillery). BLT-L.Murray was injured during the play.	R22
<u>1-10-LAC 42</u>	(2:12) (Shotgun) L.Jackson pass deep left to M.Brown to LAC 22 for 20 yards (D.James).	P23
<u>1-10-LAC 22</u>	(1:29) (Shotgun) L.Bell right end to LAC 22 for no gain (A.Samuel).	
2-10-LAC 22	(:44) (Shotgun) L.Jackson pass incomplete short left to D.Freeman [J.Tillery].	
	Timeout #1 by LAC at 00:38.	
3-10-LAC 22	(:38) (Shotgun) L.Jackson pass short middle to M.Andrews to LAC 9 for 13 yards (A.Gilman; T.Marshall).	P24

END OF QUARTER		Time			owns		Efficiencies		
	Score	Poss	R	P	\mathbf{X}	T	3 Down	4 Down	
Los Angeles Chargers	6	2:06	0	0	0	0	0/2	0/1	
Baltimore Ravens	27	12:54	3	6	0	9	4/5	0/0	

Play By Play Fourth Quarter 10/17/2021

Baltimore Ravens continued.

1-9-LAC 09 (15:00) (Shotgun) D.Freeman left end for 9 yards, TOUCHDOWN.

J.Tucker extra point is GOOD, Center-N.Moore, Holder-S.Koch.

LAC 6 BLT 34, 9 plays, 65 yards, 4:45 drive, 0:05 elapsed

Enter of Bell e 11, 5 plays, the further, the empsed		
J.Tucker kicks 59 yar	rds from BLT 35 to LAC 6. J.Guyton to LAC 16 for 10 yards (B.Stephens).	_
Los Angeles Charge	ers at 14:55, (1st play from scrimmage 14:50)	
1-10-LAC 16	(14:50) (Shotgun) J.Herbert pass short left to J.Cook to LAC 21 for 5 yards (M.Harrison).	
2-5-LAC 21	(14:13) (Shotgun) J.Herbert pass short right to K.Allen pushed ob at LAC 31 for 10 yards (A.Averett).	P10
1-10-LAC 31	(13:43) J.Herbert pass deep left to K.Allen pushed ob at BLT 48 for 21 yards (D.Elliott).	P11
<u>1-10-BLT 48</u>	Baltimore challenged the pass completion ruling, and the play was Upheld. The ruling on the field stands. (Timeout #1 at 13:39.) (13:13) (Shotgun) J.Kelley left guard to BLT 45 for 3 yards (B.Williams; J.Bynes).	
2-7-BLT 45	(12:37) (Shotgun) J.Herbert pass incomplete short middle to J.Palmer (B.Williams).	
3-7-BLT 45	(12:34) (No Huddle, Shotgun) J.Herbert pass short right to J.Guyton to BLT 30 for 15 yards (A.Averett).	P12
1-10-BLT 30	(11:55) J.Herbert pass short middle to S.Anderson to BLT 31 for -1 yards (B.Stephens).	
2-11-BLT 31	(11:12) (Shotgun) J.Herbert pass incomplete deep right to K.Allen.	
	PENALTY on LAC-K.Allen, Offensive Pass Interference, 10 yards, enforced at BLT 31 - No Play.	
2-21-BLT 41	(11:07) (Shotgun) J.Herbert pass short right to D.Parham to BLT 36 for 5 yards (B.Stephens). LAC-D.Parham was injured during the play.	
3-16-BLT 36	(10:41) (Shotgun) J.Herbert pass short middle to K.Allen to BLT 23 for 13 yards (D.Elliott) [B.Stephens].	
	PENALTY on LAC-R.Slater, Offensive Holding, 10 yards, enforced at BLT 36 - No Play.	
3-26-BLT 46	(10:28) (Shotgun) J.Herbert pass incomplete deep right to J.Guyton (A.Averett).	
4-26-BLT 46	(10:21) T.Long punts 46 yards to end zone, Center-M.Overton, Touchback.	

Baltimore Ravens at 10:14

1	s Angeles Charger	s at 6:32	
		gain (T.Colon).	
	3-6-BLT 38	(6:38) (Shotgun) L.Jackson pass short middle intended for R.Bateman INTERCEPTED by K.White [J.Bosa] at BLT 46. K.White to BLT 46 for no	
	2-7-BLT 37	(7:17) (Shotgun) L.Jackson pass short right to M.Brown pushed ob at BLT 38 for 1 yard (D.James).	
	<u>1-10-BLT 34</u>	(8:03) (Shotgun) L.Bell left guard to BLT 37 for 3 yards (L.Joseph; N.Niemann).	
	3-5-BLT 25	(8:49) (Shotgun) L.Jackson left end to BLT 34 for 9 yards (J.Bosa).	R26
	2-11-BLT 19	(9:29) (Shotgun) L.Jackson pass short left to M.Boykin to BLT 25 for 6 yards (A.Samuel).	
	1-10-BLT 20	(10:14) (Shotgun) L.Bell right end to BLT 19 for -1 yards (K.White, U.Nwosu).	

(6:32) (Shotgun) J.Herbert pass short left to A.Ekeler pushed ob at BLT 42 for 4 yards (M.Humphrey).

Los Angeles Chargers at 6:32

1-10-BLT 46

2-6-BLT 42

3-6-BLT 42	(5:59) (Shotgun) J.Herbert pass short right to K.Allen to BLT 37 for 5 yards (P.Queen).	
	Timeout #2 by LAC at 05:28.	
4-1-BLT 37	(5:28) J.Herbert up the middle to BLT 35 for 2 yards (J.Madubuike).	R13
<u>1-10-BLT 35</u>	(4:51) J.Herbert pass short right to A.Ekeler to BLT 25 for 10 yards (C.Clark; C.Board).	P14
<u>1-10-BLT 25</u>	(4:08) J.Herbert pass short middle to G.Nabers to BLT 19 for 6 yards (J.Bynes).	
2-4-BLT 19	(3:32) A.Ekeler left guard to BLT 21 for -2 yards (C.Campbell).	

3-6-BLT 21 (2:53) (Shotgun) J.Herbert sacked at BLT 28 for -7 yards (J.Houston).

 $\hbox{4-13-BLT 28} \hspace{1.5cm} \hbox{(2:12) (Shotgun) J.Herbert pass incomplete short right to J.Guyton.} \\$

Baltimore Ravens at 2:08

1-10-BLT 29 (2:08) Tyler Huntley in at QB. L.Bell left guard to BLT 31 for 2 yards (C.Rumph).

(6:02) (Shotgun) J.Herbert pass incomplete short left to J.Palmer.

Two-Minute Warning

2-8-BLT 31	(2:00) (Shotgun) T.Huntley right guard to BLT 43 for 12 yards (N.Niemann).	R27

 $\underline{\text{1-10-BLT 43}}$ (:58) T.Huntley kneels to BLT 42 for -1 yards.

2-11-BLT 42 $\,$ (:17) T.Huntley kneels to BLT 41 for -1 yards.

END OF QUARTER		Time	F	irst D	owns		Efficiencies			
	Score	Poss	R	P	X	T	3 Down	4 Down		
Los Angeles Chargers	6	9:05	1	4	0	5	1/4	1/2		
Baltimore Ravens	34	5:55	3	0	0	3	1/2	0/0		

Miscellaneous Statistics Report

Los Angeles Chargers vs Baltimore Ravens 10/17/2021 at M&T Bank Stadium

Ten Longest Plays for Los Angeles Chargers

Yards	Qtr	Play Start	Play Description
26	2	1-10-BLT 27	(4:20) (Shotgun) J.Herbert pass deep middle to M.Williams to BLT 1 for 26 yards (C.Clark). LAC-M.Williams was injured during the play.
21	4	1-10-LAC 31	(13:43) J.Herbert pass deep left to K.Allen pushed ob at BLT 48 for 21 yards (D.Elliott). Baltimore challenged the pass completion ruling, and the play was Upheld. The ruling on the field stands. (Timeout #1 at 13:39.)
18	2	1-10-LAC 14	(10:44) (Shotgun) J.Herbert pass short middle to A.Ekeler to LAC 32 for 18 yards (D.Elliott).
16	2	1-10-LAC 36	(:06) (Shotgun) J.Herbert pass short right to A.Ekeler to BLT 48 for 16 yards (J.Smith).
15	4	3-7-BLT 45	(12:34) (No Huddle, Shotgun) J.Herbert pass short right to J.Guyton to BLT 30 for 15 yards (A.Averett).
11	1	1-10-LAC 20	(14:53) J.Herbert pass short right to K.Allen to LAC 31 for 11 yards (A.Averett).
11	1	3-11-LAC 30	(13:38) (Shotgun) J.Herbert pass short right to J.Cook pushed ob at LAC 41 for 11 yards (B.Stephens).
10	2	1-10-LAC 21	(6:59) J.Herbert scrambles right end to LAC 31 for 10 yards (J.Bynes).
10	4	2-5-LAC 21	(14:13) (Shotgun) J.Herbert pass short right to K.Allen pushed ob at LAC 31 for 10 yards (A.Averett).
10	4	1-10-BLT 35	(4:51) J.Herbert pass short right to A.Ekeler to BLT 25 for 10 yards (C.Clark: C.Board).

Ten Longest Plays for Baltimore Ravens

Yards	Qtr	Play Start	Play Description
22	2	1-20-LAC 45	(14:39) (Shotgun) L.Jackson scrambles right end pushed ob at LAC 23 for 22 yards (D.James).
21	2	1-10-LAC 23	(13:54) (Shotgun) L.Jackson pass short left to M.Andrews to LAC 2 for 21 yards (A.Ogbongbemiga). LAC-A.Ogbongbemiga
20	3	1-10-LAC 42	(2:12) (Shotgun) L.Jackson pass deep left to M.Brown to LAC 22 for 20 yards (D.James).
16	1	2-6-BLT 39	(8:32) (Shotgun) D.Freeman right tackle pushed ob at LAC 45 for 16 yards (C.Harris).
16	1	1-10-BLT 26	(3:19) (Shotgun) L.Jackson pass short middle to M.Andrews to BLT 42 for 16 yards (K.White).
14	1	1-10-LAC 14	(5:17) (Shotgun) L.Murray up the middle for 14 yards, TOUCHDOWN.
13	3	3-10-LAC 22	(:38) (Shotgun) L.Jackson pass short middle to M.Andrews to LAC 9 for 13 yards (A.Gilman; T.Marshall).
12	4	2-8-BLT 31	(2:00) (Shotgun) T.Huntley right guard to BLT 43 for 12 yards (N.Niemann).
11	1	2-2-LAC 37	(7:16) (Shotgun) D.Freeman left guard to LAC 31 for 6 yards (L.Joseph).
11	1	2-9-LAC 25	(6:05) (Shotgun) D.Duvernay right end to LAC 14 for 11 yards (D.James). End around

Touchdown Sco	ring Information	Offense	Defense	Special Teams
VISITOR	Los Angeles Chargers	1	0	0
HOME	Baltimore Ravens	4	0	0

Player Scoring Information

Player	TD	Rush TD	Rec K	O TD	Punt Int	t TD	Fum TD	Misc TD	FG	ХP	2Pt Rush	2Pt Rec	Sfty	Points
J.Cook	0	0	1	0	0	0	0	0	0	0	0	0	0	6
J.Tucker	0	0	0	0	0	0	0	0	2	4	0	0	0	10
D.Freeman	0	1	0	0	0	0	0	0	0	0	0	0	0	6
L.Murray	0	1	0	0	0	0	0	0	0	0	0	0	0	6
L.Bell	0	1	0	0	0	0	0	0	0	0	0	0	0	6
M.Andrews	0	0	1	0	0	0	0	0	0	0	0	0	0	6
	J.Cook J.Tucker D.Freeman L.Murray L.Bell	J.Cook 0 J.Tucker 0 D.Freeman 0 L.Murray 0 L.Bell 0	J.Cook 0 0 J.Tucker 0 0 D.Freeman 0 1 L.Murray 0 1 L.Bell 0 1	J.Cook 0 0 1 J.Tucker 0 0 0 D.Freeman 0 1 0 L.Murray 0 1 0 L.Bell 0 1 0	J.Cook 0 0 1 0 J.Tucker 0 0 0 0 D.Freeman 0 1 0 0 L.Murray 0 1 0 0 L.Bell 0 1 0 0	J.Cook 0 0 1 0 0 J.Tucker 0 0 0 0 0 D.Freeman 0 1 0 0 0 L.Murray 0 1 0 0 0 L.Bell 0 1 0 0 0	J.Cook 0 0 1 0 0 0 J.Tucker 0 0 0 0 0 0 D.Freeman 0 1 0 0 0 0 L.Murray 0 1 0 0 0 0 L.Bell 0 1 0 0 0 0	J.Cook 0 0 1 0 0 0 0 J.Tucker 0 <	J.Cook 0 TD D 0	J.Cook 0 0 1 0 <td>J.Cook 0 TD D</td> <td>J.Cook 0 TD TD TD TD TD TD TD TD TD Rush J.Cook 0 0 1 0</td> <td>J.Cook 0 TD TD TD TD TD Rush Rec J.Cook 0 0 1 0</td> <td>J.Cook 0 1 0 1 0</td>	J.Cook 0 TD D	J.Cook 0 TD TD TD TD TD TD TD TD TD Rush J.Cook 0 0 1 0	J.Cook 0 TD TD TD TD TD Rush Rec J.Cook 0 0 1 0	J.Cook 0 1 0 1 0

Possession Detail	First H	alf	Second I	Half	Game			
	Visitor	Home	Visitor	Home	Visitor	Home		
Largest Lead	0	17	0	28	0	28		
Drives Leading	0	5	0	5	0	10		
Time of Possession Leading	0:00	12:39	0:00	18:49	0:00	31:28		
Largest Deficit	-17	0	-28	0	-28	0		
Drives Trailing	6	0	4	0	10	0		
Time of Possession Trailing	7:33	0:00	11:11	0:00	18:44	0:00		
Times Score Tied Up		0		0		0		
Lead Changes		1		0		1		

Playtime Percentage

Percent of playtime per player on offense, defense and special teams (Unofficial)

	Los A	<i>Percent of</i> Ingeles Char		me pe	r player or	er on offense, defense and special teams (Unofficial) Baltimore Ravens								
	Offense Defense Special Teams			ense	Def	ense	Special Teams							
M Feiler	G	56 100%			1	4%	B Powers	G	69	100%			6	26%
M Schofield	G	56 100%			1	4%	P Mekari	G	69	100%			6	26%
R Slater	Т	56 100%			1	4%	A Villanueva	Т	69	100%			3	13%
S Norton	Т	56 100%			1	4%	K Zeitler	G	65	94%			5	22%
J Herbert	QB	56 100%					L Jackson	QB	65	94%				
C Linsley	С	56 100%					P Ricard	FB	55	80%			2	9%
K Allen	WR	51 91%					M Brown	WR	51	74%				
J Guyton	WR	40 71%			4	17%	R Bateman	WR	45	65%				
J Cook	TE	36 64%					B Bozeman	С	44	64%			3	13%
A Ekeler	RB	34 61%					M Andrews	TE	37	54%				
J Palmer	WR	29 52%					D Duvernay	WR	34	49%			7	30%
D Parham	TE	26 46%			1	4%	T Colon	С	26	38%			1	4%
M Williams	WR	20 36%					L Murray	RB	26	38%				
J Kelley	RB	18 32%			1	4%	E Tomlinson	TE	23	33%			6	26%
S Anderson	TE	12 21%			7	30%	L Bell	RB	22	32%			· ·	2070
J Jackson	RB	8 14%			16	70%	D Freeman	RB	21	30%				
G Nabers	FB	3 5%			11	48%	J Oliver	TE	19	28%			5	22%
T Pipkins	Т	2 4%			1	4%	J Proche	WR	5	7%			2	9%
K Hill	WR	1 2%			6	26%	M Boykin	WR	4	6%			16	70%
A Samuel	СВ		65	94%	6	26%	T Phillips	G	4	6%			6	26%
K White	LB		65	94%			T Huntley	QB	4	6%			O	2070
D James	FS		65	94%			T Wallace	WR	2	3%			16	70%
C Harris	СВ		65	94%				CB	2	3 /0	5.6	100%	3	13%
J Tillery	DT		61	88%	6	26%	M Humphrey C Clark	SS				100%	ა 1	4%
J Bosa	LB		58	84%			A Averett	CB			55	98%	9	39%
U Nwosu	LB		53	77%			D Elliott	FS				98%		
L Joseph	NT		46	67%	5	22%		DE DE			55		7 7	30%
C Covington	NT		44	64%	6	26%	C Campbell	LB			44	79%	,	30%
A Ogbongbemiga	LB		40	58%	9	39%	J Bynes O Oweh				43	77%		
M Davis	СВ		38	55%				LB			41	73%		
T Campbell	СВ		35	51%	8	35%	J Houston	LB			36	64%	2	100/
A Gilman	SS		30	43%	20	87%	T Bowser	LB			35	62%	3	13%
K Fackrell	LB		26	38%	7	30%	T Young	CB			35	62%	2	9%
N Niemann	LB		18	26%	21	91%	B Williams	NT			27	48%	1	4%
B Fehoko	NT		17	25%	1	4%	J Madubuike	DT			25	45%	1	4%
C Rumph	LB		11	16%	22	96%	C Board	LB			23	41%	17	74%
T Marshall	SS		11	16%	14	61%	P Queen	LB			19	34%		
J Gaziano	DE		11	16%	6	26%	M Harrison	LB			14	25%	17	74%
C Christiansen	LB				22	96%	J Ellis	DT			14	25%		
K Hall	CB				16	70%	B Stephens	FS			13	23%	16	70%
R Smith	CB				15	65%	J Smith	СВ			13			
T Long	Р				6	26%	P McPhee	LB			12	21%		
M Overton	LS				6	26%	A Levine	SS					17	74%
T Vizcaino	K				3	13%		LB					17	74%
S Quessenberry	С				1	4%	G Stone	SS					16	70%

S Kelemete	G	1	4%	J Tucker	K	13	57%
M Webb	FS	1	4%	N Moore	LS	8	35%
				S Koch	Р	8	35%
				A Smith	T	6	26%



TABLE OF CONTENTS



LOS ANGELES CHARGERS	3
Dean Spanos is living the dream now, and has no regrets about moving the Chargers to Los Angeles	3
Justin Herbert, Chargers ready to be West Coast's next Cinderella squad	4
State of the 2021 Los Angeles Chargers: Can Brandon Staley lift talented roster into NFL playoffs?	5
BRANDON STALEY	7
Staley's journey: Chargers coach's cancer battle defined him	7
Chargers say Brandon Staley's practices have come into winning fruition on Sundays	8
Column: Well versed on Chargers curse, Brandon Staley might be the coach to end it	8
Brandon Staley gets Chargers to buy in with collaborative culture	9
Chargers' new leader a family man: 'I am from the Bruce and Linda Staley coaching tree'	11
A brother's promise and the D-II season that led Brandon Staley to the Chargers	12
Brandon Staley Q&A: Chargers coach on developing player relationships, Justin Herbert, OTAs install and more	14
Mom's influence inspires ex-Flyer's meteoric rise to NFL head coach	16
Los Angeles Chargers' new coach Staley played quarterback for Mercyhurst University	17
Los Angeles Chargers coach Brandon Staley makes sure to connect with QB Justin Herbert	18
Chargers' new coach Staley looking to connect with Herbert	19
Brandon Staley, Chargers coach? Those who know him know why he 'skyrocketed' to top	19
Chargers head coach Brandon Staley is still in his heart a Perry Pirate	20
JOE LOMBARDI	21
Chargers offensive coordinator Joe Lombardi believes the wait was worth it	21
New Chargers coordinator Joe Lombardi looks to build offense around Justin Herbert	21
Chargers' Joe Lombardi eager to build an offense around Justin Herbert	22
Chargers' Lombardi hoping to make most of second chance	23
RENALDO HILL	24
Chargers' new defense leader Renaldo Hill is well-coordinated with Brandon Staley	
New Chargers DC Renaldo Hill excited to reunite with Brandon Staley	
Chargers' Hill eager for first shot as defensive coordinator	
DERIUS SWINTON II	
Chargers are hoping Derius Swinton II can fix disastrous special teams	
Derius Swinton wants Chargers' special teams to sizzle	
Fixing broken special teams top priority for new Los Angeles Chargers coaching staff	
ODAY ABOUSHI	
Chargers continue to bolster offensive line with Oday Aboushi	
10 Insights: Oday Aboushi Bolsters Chargers Offensive Line	
Justin Herbert and Keenan Allen: The NFL's next great QB-WR duo?	
JOEY BOSA	
Joey Bosa enjoying learning and exploring Los Angeles Chargers' new defense	
Chargers Edge Rusher Joey Bosa Put Mental Health Recovery Over Football in Offseason	
JARED COOK	
Connection with Chargers new coaches made Jared Cook deal come to pass	
Chargers TE Jared Cook looks to make big plays with Justin Herbert	
Familiarity with coaches draws Cook to sign with Chargers	
MICHAEL DAVIS	
The Chargers' main 'Vato': Michael Davis' background inspiration for his NFL success	
Back in L.A., Michael Davis Ready to Go 'Next Level'	
Chargers DB Michael Davis seeks to maximize potential with new 3-year deal	
-	

AUSTIN EKELER	36
Austin Ekeler continues to 'pound' his way toward NFL elite status	36
Chargers' Austin Ekeler Launches Gridiron Gaming Group	37
KYLER FACKRELL	37
A Conversation With: Kyler Fackrell	37
MATT FEILER	38
Matt Feiler's Journey Defined By 'Grit, Ambition, Hustle'	38
Communication is Key for Matt Feiler & Corey Linsley	38
ALOHI GILMAN	39
Kahuku grad Alohi Gilman set to give away 200 LA Chargers cleat to his community	39
JUSTIN HERBERT	39
The magic and mystery of Los Angeles Chargers quarterback Justin Herbert	39
Facing pressure appears to be old hat for young Chargers quarterback Justin Herbert	42
Justin Herbert, Chargers' new offense could thrive thanks to his study skills	42
Justin Herbert went from 'Justin Who?' at Oregon to a Chargers standout in five years	44
Acts of Kindness: Justin Herbert hosts golf tourney to raise money for Kidsports	45
The Real-Life Diet of Chargers Quarterback Justin Herbert, Who Lives on Subway Sandwiches	46
Justin Herbert's misinterpreted personality becomes Chargers' gain	46
Chargers' Justin Herbert learning he can't let the perils of running in the NFL slide	48
DERWIN JAMES JR.	49
The many hats of Derwin James: Exploring the 5 positions the Chargers' star defender plays	49
The comeback story of Chargers' Derwin James: 'I'm coming back to be dominant'	50
Why Derwin James Jr. is NFL's most unique defensive player: 'Mr. Versatility' set to do it all for Los Angeles Chargers' defense	52
Chargers' bolt is BACK: 'Alpha leader' Derwin James drives culture of accountability in Los Angeles	54
JUSTIN JONES	55
A Conversation With: Justin Jones	55
COREY LINSLEY	56
Chargers' Corey Linsley protects, on and off the field	56
Corey Linsley is front and center of Chargers' offensive line rebuild	56
New Charger Linsley looking to prove contract is worth it	57
KENNETH MURRAY JR.	57
Los Angeles Chargers' Kenneth Murray Jr. playing with heavy heart in aftermath of brother's death	57
ASANTE SAMUEL JR	58
Asante Samuel Jr. has trouble learning from one former NFL player — his dad	58
RASHAWN SLATER	59
Chargers rookie Rashawn Slater's football love affair: 'The sacrifices only made it grow fonder'	59
JERRY TILLERY	62
It's gotta be the socks? How Chargers' Jerry Tillery is setting himself apart	62
MIKE WILLIAMS	62
Mike Williams' chemistry with Justin Herbert helping Chargers reach new heights	62
NFL. Raiders aware Mike Williams has proved to be big problem for defenses	64

LOS ANGELES CHARGERS

Dean Spanos is living the dream now, and has no regrets about moving the Chargers to Los Angeles

By Daniel Kaplan The Athletic August 17, 2021

INGLEWOOD, Calif. — Years of heartbreak showered Dean Spanos on the way to the polished wood, football-shaped conference table he is seated at, located in a conference room just off one of the two luxurious owners suites in SoFi Stadium. It's Sunday, Aug. 8, and a career-defining day for the owner of the Los Angeles Chargers. About 30,000 fans of the team mill around outside awaiting a practice, their first time inside since the stadium opened a year ago, and the first time the Chargers are welcoming fans to a real home since 2016, their penultimate season in San Diego.

There were the 15 years of fruitless political battles in San Diego over a new stadium that never came; Spanos' white-faced shock after the 2016 vote by NFL owners in favor of what would become the L.A. Rams' project over his frontrunner bid to build a stadium in Carson, Calif.; the humbling relocation within a year of that to become a minority partner in the Rams' stadium project; the three years in an Orange County soccer stadium getting roasted for the perception the venue was overrun with opposing team fans and not even sold out; the agony of his parents' deaths in 2018; and now the suit filed by his sister, calling her brother all sorts of names in court papers, aiming to force a sale of the Chargers.

But a strange thing happened amid the rumors of a sale, the social media snark, the laughing predictions of failure, and even one report of moving the Chargers to London: the team is attracting fans and very well could sell out this season. In the Los Angeles region, the team identifies 800,000 hardcore Chargers fans — 40 percent of whom are Latino — and another 400,000 more casual fans.

In a 50-plus-minute interview with The Athletic, Spanos opened up publicly for the first time about his feelings on San Diego. He says he has no regrets. And the club is not and will not be for sale, Spanos said, citing his parents' hope to keep the team in the family.

San Diego remains special to Spanos, who lauded the city and said he has quietly contributed millions to charities there since the tumultuous move.

"I spent half my life there," he said of San Diego. "My kids were raised there. I still have a lot of friends and family there. I mean, it's still part of my life. It will always be part of my life. So I can never personally say anything bad about the city of San Diego, nor will I, OK. You want to talk about politics and some of the other things, different story. But it's a great city with great people, and I'm very appreciative of what they did for the Chargers all the years we were there.

"At the end of the day, our family all agreed to make the decision we felt needed to be made. Coming up here, we knew nobody was going to roll out the red carpet for us, and that was fine. Nothing that's happened was unexpected, nothing. So I don't have a second thought about anything. I don't look back and say, 'should've done this or could've done that.' Look, every day I come into this stadium, I look around, I go, 'My God.' I don't think there's another place in the world you could go and get something like this. So I'm very thankful. I'm very grateful to be a part of this."

Earlier this month, the Chargers disclosed they sold more than 45,000 season tickets, each of which includes a personal seat license. That broke the average pace in San Diego over the club's final 20 years there. There are still challenges, including selling pricey club seats. But the sales figure, which could ease past 50,000 come kickoff on Sept. 19 for the first regular-season home game with fans, is not a surprise, or at least shouldn't be. Entertainment venues of all stripes have seen pent-up demand from COVID-19; SoFi Stadium is a \$6 billion marvel that is sure to wow Angelenos; and the team boasts arguably the most valuable currency in all of professional sports — an exciting young quarterback in Justin Herbert.

"And I think you go right to one, one player, it's our quarterback," Spanos said. "And you know, Los Angeles is a competitive market. We've got 11 or 12 teams competing for attention here. And so it's not just winning, per se, but it's kind of the show you put on. I think we already have an exciting team, and we're going to be even more exciting this year. Ultimately, I think that's what people really want in this town. Yes, you have to win. But it's also how you win. So that part of it is 'Hollywood,' if you will."

L.A. is really a two-team market — the Dodgers and Lakers — and everyone else. Those other teams — MLS, NHL, the Angels, college teams, the Clippers and the NFL entrants — are competing against not just each other but sun, beaches and all that Southern California has to offer. During the NFL's 21-year absence from L.A. — 1994-2015 — a generation there grew up rooting for other NFL teams, so the Chargers and Rams must contend with that, too.

One of those fans is Jeanie Buss, the L.A. Lakers owner who picked up playing fantasy football without any local NFL teams (she dropped it ultimately in silent protest of the former name of the Washington Football Team). Seated crisscross applesauce on a living room chair in her townhouse in the L.A. neighborhood Playa Vista, the front door wide open, Buss said she knows very well from the Showtime Lakers what it takes to get the city's attention.

"You have to have a winning team, you have to have a successful team, and it helps to have charismatic people," said Buss, who predicted the Rams and Chargers would sell out all their games this year. "Any business in L.A. is fighting for attention. There's a lot to do here, you know we've got amusement parks and beaches and beautiful weather. So we're always fighting for attention ... not only is it great to win, but you have to do it with a sense of style. And, you know, kind of create something that you stand for, and then kind of build the pieces around that. Stay true to the brand that you're trying to create or that you know."

In 2017, Buss, whose mother was a Chargers fan, organized a dinner for Spanos at hotspot restaurant Craig's, with about 20 media and business leaders attending, to ease his way into the L.A. cultural milieu. Hotspots, though, are not really Spanos' thing. He debates with staff whether his go-to places can qualify as dives (they don't think so). And he rejects, despite being seated less than a mile from the Forum, the birthplace of the Lakers' Showtime, inviting celebrities and influencers to games, calling such programs "phony." Many teams actively recruit celebrities to games, but for the Chargers, they will get no special invitation.

"I don't seek out a world of paparazzi or any of that stuff," he said. "I don't particularly like that personally. It's just not me. Sometimes it can't be helped I guess. I've got some go-to spots that, I don't know if you'd call them dive joints, but a lot of them are kind of beachy type places. More unassuming. That's what I like. Because I don't get dressed up. I mean, I like to wear jeans and my shorts and stuff."

Buss describes Spanos as humble and as someone who is not transactional, meaning he doesn't offer favors as part of quid pro quo. "He doesn't have to beat you over the head with all the great things he's done. Because trust me, I've met many people in this town" like that, she said. Mark Ridley-Thomas, an L.A. city council member, chooses the adjective modest to describe Spanos, and also calls him "uncomplicated."

In fact, Spanos may have been too humble in the run-up to that 2016 relocation vote by NFL owners. Loyal to the league, he checked off every line of the relocation guidelines, toiling for a decade and a half trying to replace the decrepit venue the Chargers played at in San Diego. The NFL's L.A. owners committee even voted 5-1 for his project in Carson, which would have created a stadium shared with the Raiders. That typically is as good as gold because owners almost never buck committee votes.

And would they buck it for an owner, the Rams' Stan Kroenke, who arguably failed to meet the relocation guidelines (St. Louis' lawsuit on that is proceeding to trial)? Enough owners privately told Spanos he had their support, making him super confident the morning of the vote. And then Kroenke's billions of dollars and powerful backers won the day, though not by enough that he didn't have to accept the Chargers as a partner if they left San Diego.

Decamp San Diego, they would, fueling bitter resentment and vitriol, which seeped into coverage of the team's three years at the Home Depot Center, primarily the home of MLS' L.A. Galaxy. Pictures of empty seats in a 27,000-seat stadium fueled a narrative the Chargers were interlopers. The seats that were filled often had large swaths of opposing team colors. The story went that the Chargers were destined to embarrass the league when the itinerant franchise moved into the plush new stadium.

"That's a bunch of bullshit," L.A. resident and sports broadcaster Jim Gray said of the idea that the Chargers somehow don't have fans because opposing team boosters were filling their temporary home. "Have you been to any one of these stadiums where this isn't the case because of all of the availability now through Ticketmaster and StubHub. ... The folks say, 'I'd rather have X number of dollars more than my tickets and I'll sit home and watch it on TV.' This is symptomatic all across the National Football League."

Ridley-Thomas, the city council member, said the team, and Spanos' construction company, have quietly supported local causes, like ending homelessness and employing high-risk youth, which has quickly made the club a part of the community.

"He has integrated himself into the environment from the vantage point of the leadership of the Chargers saying, 'This is who we are. We are here to be a competitive franchise. But more to the point, we're here to be a part of this community in a very real way."

Amy Trask, the former president of the Raiders and an L.A. resident, said the team's community efforts are making a dent.

"I've noticed a consistent increase in the amount of Chargers gear (hats, shirts, license plate frames, etc.) throughout the region, particularly the beach areas," she said. "It is my sense that there is both excitement about the team's onfield prospects as well as a growing appreciation for the considerable community and charitable work the Chargers have been and are doing. The Chargers are going about their business quietly, yet people are taking notice, and there sure is a lot of Chargers gear at the beach."

A full SoFi Stadium on Chargers game days and team swag around L.A. could go a long way toward diminishing the dark cloud that seems to hang over the team, whether that's the seemingly endless supply of excruciatingly painful ways to lose (the team has failed to make the playoffs in nine of the past 11 seasons) or the family legal battle. Dea Berberian, Spanos' sister, is suing to force a sale of the team, contending her brother has mismanaged the family trust that owns 36 percent of the team.

"Dean is a 'do-nothing' trustee whose only interest is in running the team and hoping he can prove his critics wrong about moving the Chargers to Los Angeles," one Berberian motion charged.

In her initial April 1 court filing, she attached a 2019 letter from her brother in which he pledges to hire an investment banker by 2024 to explore selling the team. While Spanos set as a ground rule for the interview no questions about the litigation, he stressed his father's wish was for the team to stay in family hands.

"And I just remember dad always telling all of us, mom right there with him, 'I don't ever want to sell this team,'" Spanos said. "He worked so hard to own a team that one day he'd be able to give to his children. And now we're living his dream. Where we are right now as a franchise, we're not just set up for success, we're set up for sustained success. We have the stability that we're going to need not only for the rest of me and my siblings' lifetimes but for our kids' and nieces' and nephews' lifetimes. That's always what I'm looking at because that was my dad's dream."

His dad, Alex, a construction magnate, bought the team after failed pushes to buy the expansion Tampa Bay Buccaneers and then the San Francisco 49ers in the late 1970s and a brief flirtation with the USFL. When he bought the Chargers for \$40 million in 1984, Dean said his dad told him he would always be thankful for the purchase. The franchise today is worth billions of dollars.

Spanos' great regret is not winning the franchise's first Super Bowl before his parents died

"The biggest thing to me in terms of disappointment would have to be mom and dad not being here because that was the one thing I wanted to do and have happen before they passed away," he said. "But it didn't happen. We got close. To win it right now would still obviously be special. Very special. To win your first Super Bowl in the first season with fans in this amazing new place, you couldn't script it any better."

Justin Herbert, Chargers ready to be West Coast's next Cinderella squad

By Adam Schein NFL.com April 1, 2021

The streak is over.

This is the spot in my annual column announcing my choice for the upcoming season's Cinderella team where I normally recount my string of past successes. The 2017 Jaguars reached the AFC title game. The 2018 Bears captured their first division title in eight years. The 2019 Bills won double-digit games for the first time since 1999.

And the 2020 Cardinals ... well, the 2020 Cardinals lost to two backup quarterbacks in the final two weeks of the season, falling out of the playoff race and finishing 8-8. For the first time in four years, my Cinderella team missed the postseason.

I'm still annoyed, even if this isn't technically supposed to be a playoff pick. Nevertheless, I remain undaunted in my search for a sleeper who can capture the hearts and minds of a nation. And unlike last year, when the COVID-19 pandemic shut down the sports world, I can seek inspiration from what has arguably been the best NCAA men's basketball tournament ever.

Thinking about the way Pac-12 teams have repeatedly shocked the experts, with 11th-seeded UCLA's stunning win over top-seeded Michigan in the Elite Eight capping a record-setting run of upsets by the Bruins, 12th-seeded Oregon State, seventh-seeded Oregon and sixth-seeded USC, I found myself channeling the words of the great Coolio:

Ain't no party like a West Coast party, 'cause a West Coast party don't stop!

He's right. And the party baton is about to be carried into the NFL season by my 2021 Cinderella team: the Los Angeles Chargers.

The key in this exercise is identifying a team that did not make the playoffs last season and that is not on the radar of most people (which rules out teams like the Cowboys, who should be favorites in the NFC East with Dak Prescott returning). I know the Chargers seem to attract offseason

buzz like it's their business, but they also have regularly failed to make good on it -- meaning they are, in a way, an ideal post-hype-ish choice.

Plus, like Cinderella's slipper, the Bolts just feel right

It starts with the quarterback. Regular readers (and listeners and viewers) know I've been obsessed with Justin Herbert since long before Los Angeles' brilliant decision to draft him sixth overall last year. I was enamored with Herbert's arm, athleticism, accuracy, smarts, leadership and poise, and how it could translate into instant NFL stardom. It all came to fruition in a debut season for the ages, with the former Oregon Duck throwing for 4,336 yards and 31 TDs (against just 10 picks) before capturing the Offensive Rookie of the Year award.

He developed a tremendous rapport with underrated star receiver Keenan Allen while showing he's the kind of special player who elevates everyone around him. The kid has it.

And that's just what we saw last year, when he started off as a backup who had to adjust to the NFL during a COVID-limited offseason. Think of what Herbert will be able to do in 2021, entering as an entrenched starter.

Think of what he'll be able to do with a new coach.

I love ex-Chargers coach Anthony Lynn, who earned my vote for Coach of the Year in 2018, when he helped the team to a 12-4 record and playoff berth. He's a great person. But the team was dropping too many close games, racking up more defeats by seven points or less (15) in the past two seasons than any other NFL team in that span, and Lynn's game-management was a significant problem. Losing was becoming too normal. A change was needed.

Brandon Staley is the right guy at the right time. While there is always an unknown surrounding first-year coaches, Staley represents a calculated upgrade. The well-respected defensive whiz, whose players seemed to loved playing for him in previous stops with the Rams, Broncos and Bears, will end the run of "you can't make 'em up" losses that has been dogging the Chargers.

Yes, what really gets me excited about this team is thinking about all the additions that were made to help Herbert, from Staley to Corey Linsley, who will be worth every single penny of his five-year, \$62.5 million deal as the new leader of the offensive line. I raved about the fit and contract in this space last week -- he's the best center in football. Tight end Jared Cook, filling in for the departed Hunter Henry on a one-year deal, is a great replacement who will be able to groove with the QB.

And I cannot wait to see what general manager Tom Telesco does with the 13th pick in the 2021 NFL Draft.

Telesco is a huge part of this. He's a brilliant talent evaluator, and he's loaded the roster with promising players who haven't even reached their peak yet. Think of their overlooked depth and ability at running back (2020 fourth-rounder Joshua Kelley) and receiver (former undrafted players Jalen Guyton and Tyron Johnson).

One year ago, a few months after Telesco picked linebacker Kenneth Murray with a second first-rounder, I made the case that the Chargers' defense was the best in the NFL. While Murray was terrific as a tackling machine, logging 107 total tackles (second-most among rookies last season), I had to back off that bold claim when safety Derwin James was lost for the 2020 season. James will be back, and he will thrive in Staley's dynamic and diverse scheme. Joey Bosa is a flat-out monster at defensive end, one of the best defensive players in the sport. He's a nightmare for opposing quarterbacks -- and I think Staley can make him even better. That's scary.

Obviously, it will be tough to win the AFC West, where Patrick Mahomes and the Chiefs loom. But I love this Chargers group, which is just silly with upside. The right people are in place -- and they will get me back on track after the Cardinals let me down last year.

The slipper will go back on that foot. And somewhere, Coolio will be smiling. Because this West Coast party is going to roll long past midnight.

State of the 2021 Los Angeles Chargers: Can Brandon Staley lift talented roster into NFL playoffs?

By Adam Rank NFL.com July 14, 2021

Members of the Chargers organization, Chargers fans around the world and those who are still waiting on for a remake on this classic song: *Super Chargers song*

Today is a great day to be a fan of the Los Angeles Chargers. I know, you might have heard this before and these words reach you with some skepticism.

But the Chargers are truly in a great spot. A young innovative coach and staff. One of the best young quarterbacks in the game. And a defense that can even put a scare into Patrick Mahomes.

The Chargers could make some noise this season.

How the Chargers got here

Let's take a quick look back at the highs and lows of the 2020 season.

The highs:

- Finding the franchise QB. I know it had been a long drought going from Philip Rivers to Justin Herbert. I mean it as all of *checks notes* one game. And I know it was weird the way Justin got his first start. But who cares. You have a franchise quarterback again. You went from Drew Brees to Philip Rivers to Justin Herbert. As a fan of a franchise that has struggled to find a quarterback (I support the Bears), I was jealous.
- Blue streak. It's the annual rite of fall. Out of playoff contention, the Chargers go on a massive winning streak to pad their record and make things not look so bad. This time, the Chargers closed out with four straight wins.

The lows:

- Bittersweet opener. The Chargers opened the season with a win at Cincinnati, which was huge. And then Herbert made his surprise start in Week 2. But the Chargers lost a heartbreaker in overtime. They had taken 20-17 lead with 2:27 remaining, but the Chiefs drove down the field to force overtime and eventually won the game.
- Skidding. The Chargers had a four-game skid to limp into the bye week at 1-4. After a win over Jacksonville, they dropped three more consecutive games to basically remove themselves from playoff contention. But at least you didn't lose to the Jets like the Rams did.

Head coach: Brandon Staley. The NFL went an entire year without hiring a Sean McVay assistant, so thankfully the league course corrected with the hiring of Staley. It's like when Disney didn't churn out the same kids movie over and over, but hey, they've made one and this time they are sea monsters. I'm kidding. Luca was great. But I do really like the hiring of Staley, the Rams defensive coordinator from a season

You know, McVay made a bold move to remove Wade Phillips and go with Staley. But it was perfect. The Rams led the NFL in scoring defense (18.5), total defense (281.9) and pass defense (190.7) in his first year as defensive coordinator. Staley was also part of some good defenses in Denver and Chicago, learning under Vic Fangio. And he's coming to a Chargers team that's already pretty damn good defensively. You're building a team that will have a defensive identity — one that could be the best in the league. And you combine that with a franchise quarterback who looked like the real deal last year. In fact, let's just get into that for a moment.

Quarterback: Justin Herbert. I was apprehensive about Herbert last year because I was worried about his performances in some big games at Oregon. And well, I'm an idiot because Justin had one of the best rookie seasons a quarterback has ever had. He set an NFL record with 31 touchdown passes. His 4,336 passing yards were the second-most by a rookie right behind Andrew Luck. But remember, Justin did not play in the team's first game of the season.

And I know a lot of people -- *cough* Vikings fans *cough* -- were a little miffed that Herbert won the 2020 Offensive Rooke of the Year award. But be serious. Justin Jefferson was amazing last year. But a record-breaking franchise quarterback is getting that hardware. And there is reason to believe Herbert can be even better this year.

Projected 2021 MVP: Joey Bosa, edge. One of the most-exciting things to look forward to this season is Staley working with Bosa who has been one of the best players in the game when healthy. Bosa led the Chargers with 7.5 sacks last year but missed four games with a concussion and shin injury. He has missed at least four games in three of his five seasons.

But when he's on the field, he's dominant. He had 12.5 sacks in 2017 and 11.5 sacks in 2019, his two full seasons in the NFL. And Staley's defense was first in the league last year. This could be a season when we see Bosa emerge as the best in the game. Kind of like when Leonardo DiCaprio went from being the guy from Growing Pains and Poison Ivy to the guy in The Basketball Diaries and Titanic.

2021 breakout star: Tyron Johnson, receiver. I feel like we do this every year with Chargers receivers. Keenan Allen is truly one of the best in the game, and perhaps, one of the most overlooked pass-catchers. But we're always looking for that Dick Grayson-like sidekick. While Mike Williams will be talked about a lot, I'm looking forward to seeing Johnson. A former practice squad receiver who quietly developed some chemistry with Herbert. He had 20 receptions for 398 yards and three touchdowns last year. And he was called out by Staley in this press conference.

No, in a good way. Remember, TJ was the club leader in air yards per target? Herbert threw 11 deep pass touchdowns (20+ air yards) last year, which was tied for third in the league, according to Next Gen Stats. That's on a Russell Wilson, Patrick Mahomes and Aaron Rodgers level.

New face to know: Corey Linsley, center. Daps (are we still saying that?) to Linsley for getting out of Green Bay. He doesn't need to worry about getting caught up in the Aaron Rodgers drama; instead, he traded in for a younger quarterback and is likely living the life in Newport Beach. Or at least that's where I would have chosen to go. Not too bad for him. Linsley is coming off an All-Pro season (his first) and will hopefully anchor a line that used the fifth-most combinations last year. And that will be important. Herbert led the NFL with 1,113 passing yards and nine touchdowns under pressure in 2020. He was sacked 32 times in 2020, which was tied for the ninth-most in the league. And the Chargers had the third-worst PFF pass-blocking grade (54.5) and worst runblocking grade (46.5) in the NFL in 2020.

The 2021 roadmap

The competitive urgency index is: MEDIUM. You have a first-year coach, so you can't have these wild expectations for the Chargers. But at the same time, you have this pretty incredible roster, so maybe you can expect to win some games.

Three key dates:

- Week 3 at Kansas City Chiefs. The Chargers open with two winnable games at Washington and at home against the Cowboys. But they then go on the road to K.C., where they have had some success. And follow that with a home game against the Raiders.
- Week 11 vs. Pittsburgh Steelers. I'm interested to see how the Steelers play this season. I feel like both teams are in a spot where they aren't the best team in the division but will be competing for a playoff spot.
- Week 17 vs. Denver Broncos. Man, the last three games of the season should be against division rivals. I'll have to settle for a home date with the Broncos and closing the season in Vegas for the Chargers. This could be (and should be) for a playoff berth.

Will the Chargers be able to ...

Get the rookie version of Derwin James? My guy Dan Hanzus has James listed as his MVP for the Chargers this season, and I really like that pick. The Chargers stole him in the 2018 NFL Draft and he was pretty damn good. I mean, if you consider being an ALL-PRO pretty good. I don't know, you might have a different definition. The only thing is that injuries have derailed him over the last couple of seasons. He's played in just five games in the last two years. But the good news is, he was on the field for the team's most recent OTAs. And playing for Staley should give him the opportunity to put the last two years behind him and get back to that All-Pro level.

Be even better on offense? It's a weird thing to be talking about, I know. The Chargers were top 10 in total yards per game, passing yards per game and third-down percentage last season. But they did not have a player with 1,000 scrimmage yards in 2020.

I know, I would have thought Austin Ekeler had done it, too, despite him missing six games with a hamstring injury. He finished with 933 scrimmage yards, leading the team for the second consecutive year. Allen had 100 receptions but finished with 992 receiving yards to go with eight touchdowns. Going for 100 receptions but less than 1,000 receiving yards seems pretty tough to do. Allen ranks in the top six in the NFL in receptions and receiving yards since 2017. And, I don't know, maybe if the line can block for Herbert a little bit this season, then maybe they can put it all together for an even better year.

Proceed with Jared Cook? This is one of the things that would go along with the previous point. Hunter Henry signed with the New England Patriots during the offseason. The Chargers replaced him with Cook. And even though he's 34, I really do like this signing. He has familiarity with Joe Lombardi when he played in New Orleans. Cook's been productive over the last number of years. Lock him in for about 400 yards and five-ish touchdowns. And with some of the players I've already mentioned like Ekeler, Keenan and my guy Ty Johnson, he doesn't need to be a superstar. He can just be a small part of an ensemble cast. Like Ted on Scrubs. He wasn't the main character. But he was an underrated gem who stole most the scenes he was in. Cook just needs to pick his spots, and I would venture to say the Chargers don't miss Henry at all.

One storyline ...

... people are overlooking: How good Staley's defense was against the deep ball. The Chargers allowed a 111.2 passer rating on deep passes last season, which ranked 25th in the NFL. The Rams allowed a 29.2 passer rating on deep passes last year, which was first in the league. But then again, when Nick Foles is missing a wide open Darnell Mooney -- sorry not the time for that. I apologize. But man, if the Chargers can shore this up ... And they drafted Asante Samuel Jr. in the second round. This guy was a steal. Last year, PFF had him forcing 30 incompletions, tied for the second-most among cornerbacks in FBS since 2018. He also allowed a passer rating of 46.2 last season, which led the ACC.

... people are overlooking: Chase Daniel is the backup. Holy lord, I love Chase Daniel. He's made a career off being a backup quarterback.

He's the Allen Covert of the NFL. And you probably don't know that name. But once you Google him, you're going to be like, "Oh yeah, that guy." And you're going to want to give me a fist bump the next time you see me.

... people are overthinking: Touchdown regression for Justin Herbert. The previous three quarterbacks to tie or break the rookie passing touchdown record did not increase their passing touchdown production the following season. Peyton Manning, Russell Wilson and Baker Mayfield all had fewer touchdowns. Only Dan Marino had more. My thing is, don't look at his passing touchdowns (I still took him in my dynasty draft). Because if the defense plays better, maybe Justin doesn't have to throw the ball 90 times a game. And the Chargers are playing with a lead. So don't judge Justin's second year on touchdowns alone.

... people are also overthinking: The coaching staff. I mentioned Lombardi, who is coming from New Orleans, which is great. Renaldo Hill is the defensive coordinator. And maybe it's just my thing. But I like when these young coaches have a veteran, former head coach on the staff like when McVay had Phillips. But then I look at Joe Judge and Jason Garrett and I've already talked me out of this. Do your thing, Staley, I believe in

For the 2021 season to be a success, the Chargers MUST ...

Not lose games in horrific fashion. I mean, check out Twitter any time the Chargers lose. Because people -- who once said it as a joke -- now have legitimate empathy for the Chargers finding creative ways to lose. At least until the playoffs are out of reach and they go on a winning streak to close out the season.

In closing

Chargers seasons can be a lot like DC movies. They get all sorts of hype and buildup. You purchase your ticket. And you end up walking away disappointed. Well, maybe that was true years ago. DC has been on a roll lately, and I would even say it's outdoing Marvel in some spots. Likewise, I really do believe the Chargers are ready for big things again. It would be dangerous to just write them off as the "same old Chargers" because that's just not the case.

BRANDON STALEY

Staley's journey: Chargers coach's cancer battle defined him

By Joe Reedy Associated Press October 3, 2021

LOS ANGELES (AP) — Chargers coach Brandon Staley will be on the national stage Monday night for the first time when Los Angeles hosts the Las Vegas Raiders.

The narrative will be predictable. How Staley went from Division III defensive coordinator to NFL head coach in five years.

But the 38-year old Staley also wants the attention shifted another direction. Something that is more personal and real to him.

As the NFL begins its "Crucial Catch" initiative, Staley would like everyone to know about his most significant victory — being a cancer survivor after he was diagnosed with Hodgkin lymphoma 14 years ago.

"I wouldn't be the head coach of the Los Angeles Chargers if it weren't for my cancer journey. Cancer has been, if not the biggest, one of the biggest reasons why I'm here today," Staley said on Saturday. "I think what cancer does is that it can bring out the best in you. I know that it's brought the best out in me."

Staley was in his first season as a graduate assistant at Northern Illinois in 2007 when doctors discovered a grapefruit-sized tumor on his right lung. The Perry, Ohio, native underwent six months of chemotherapy treatments in Cleveland during offseason breaks. That was followed by six weeks of morning radiation sessions in Chicago during the season so that he could continue coaching.

Cancer has also affected more than just Brandon. His mother, Linda, died from breast cancer in 2004. Bruce, his father, had thyroid cancer when Brandon was younger and completed treatment for prostate cancer last year

"You can't do it by yourself. I learned that by watching my mom and my dad," Staley said. "I think that so much of beating cancer is believing in yourself. A lot of times, it's knowing that there are other examples out there that show you that you should believe. I got to see it with my mom and dad. I was lucky that it was personal."

Jason Staley — Brandon's twin brother and younger sibling by 2 1/2 minutes — said that his brother's approach to beating cancer bears many resemblances to his coaching philosophy and getting those around him to buy in.

"He's always had this special way to get you to believe. Every time I talked to him, he explained, this is what's going on, this is what I'm doing, and this is how we're going to beat this," Jason Staley said.

"The way he approached it was very methodical. There were no peaks and valleys. It was one treatment at a time; find what progress you can, and continue to get stronger and better.

"His ability to stay in the present and not let it get too big was the catalyst for him. Not letting the past affect him is the same way he coaches his players. He said, 'I'm just going to compete, and I'm going to grind this thing into the ground,' and I'll be damned if he didn't do it."

Northern Illinois was the first step on a coaching road that to Staley being hired by the Chargers in January. After a second stint as John Carroll University's defensive coordinator in 2016, he was a linebackers coach in Chicago and Denver under Vic Fangio for three years before becoming the Los Angeles Rams defensive coordinator in 2020. In one season, the Rams defense went from 13th to leading the league.

Staley's communication skills have drawn rave reviews from players. Defensive lineman Linval Joseph, who is in his 12th season, said the way Staley has explained his system and philosophy has been the best he has experienced in the league.

Joseph isn't the only player to share that sentiment.

"Coach Staley is very open. He brings it to us, his plan. He listens to us, and he sees how we see it, too. He asks how we see it," safety Derwin James said. "We are constantly communicating, and that's what makes him so great as a coach. It's not just, 'Hey, you do it this way.' It's both ends of the stick."

Staley's first win as an NFL coach came on Sept. 12, when the Chargers rallied in the fourth quarter to defeat the Washington Football Team 20-16. It also was on what would have been Linda Staley's 64th birthday.

"That meant everything. That would have been the 18th birthday we celebrated without her, and this is the first one where I haven't been sad," Jason Staley said. "As a brother, that's the best gift he could have given. She loved watching us play sports."

Jason Staley said seeing his brother have the platform to reach and inform others about cancer awareness is more important than the wins and losses on the field, especially during the league's many cancer awareness programs in October.

It goes back to when they were 12 years old, sitting at a kitchen table and hearing that their mom had breast cancer.

"His goal is for the 12-year old kid that gets this news in 2021, that they don't have the same outcome we did," Jason Staley said. "From a platform standpoint, the most important thing is just his ability to make a difference and keep my mom's memory and legacy alive."

The Chargers come into Monday night's game 2-1 after a thrilling 30-24 victory at Kansas City gave them their first 2-1 start in nine years. While Justin Herbert has directed a pair of fourth-quarter comebacks this season, the defense, where Staley still calls the plays, has set up the drives with takeaways.

The Raiders, who are expected to have a large continent of fans at the Hollywood Park stadium, are 3-0 for the first time since 2002. Derek Carr leads the league with 1,203 passing yards entering Week 4 and has led Las Vegas to two overtime wins.

While Staley is still emerging and adjusting to being an NFL head coach, he has already helped others going through their cancer journey. He met a Chargers season-ticket holder who was recently diagnosed with non-Hodgkin lymphoma during an event in April.

"You need to see other examples of why you should believe that you can do it," Staley said. "I think hopefully, from me, they can see somebody that — I'm just a kid from Perry, Ohio. I was in Division III five years ago. You can live your dreams; you can do anything that you dream of if you believe in yourself."

Chargers say Brandon Staley's practices have come into winning fruition on Sundays

By Jeff Miller Los Angeles Times October 8, 2021

They came back in the fourth quarter in Week 1, scored twice in the final three minutes in Week 3 and pitched a shutout over the last 16 minutes in Week 4.

For the first time since their 2018 playoff season, the Chargers so far this season are making the late plays that so often decide NFL games.

"I think it means more than winning by 20, 30 points," edge rusher Joey Bosa said after a 28-14 victory Monday over Las Vegas. "We just showed resilience. I think everybody's going to start believing it. We do now."

Three seasons ago, the Chargers went 6-1 in one-score games en route to advancing to the postseason, where they beat Baltimore by six points before losing to New England.

Two sub-.500 finishes since led to sweeping coaching changes, a roster retool and now a rediscovered confidence that — even while playing in a covered stadium — the sky isn't about to crumble about them.

"In years past, you come in at half with a lead, I'm like, 'Oh, god, what are we going to do this time to screw this up?' "Bosa said. "I'm sorry, but it's kind of how my mind worked because it just happened so many times. Nobody's fault; all our faults.

"I think we're just coming together as a team, and we all believe in each other, believe in the coaching. When coach Staley goes up there and talks to us, everybody's listening."

Brandon Staley was hired in January, bringing along a preparation-based, detail-driven infrastructure to accentuate the celebrated Xs and O's that earned him the job interview in the first place.

Several Chargers have talked about Staley's ability to foster belief by explaining what to expect on the field — in practice or a game — and then having that explanation come to life just as he forecast.

"He gains confidence in us when we're able to complete his plan and we gain trust in him that his plan works," running back Austin Ekeler said. "So it's really like an ecosystem that's working right now."

The Chargers offense is four for four on fourth down. The team has converted both its two-point tries. The last two victories were secured after key Staley decisions — including a coach's challenge — worked out perfectly.

At 3-1, this is a team with plenty of feel-good and, Ekeler suggested, a growing sense that something beyond momentum might be building. It's early — Staley never was a head coach before, at any level — but it's encouraging.

Staley explained that by challenging his players more during the week, his staff can expect more on Sundays. He tries to ensure success by designing practices that will force his players to fail

"We've tried to create that competitive environment where guys can learn from their mistakes," Staley said. "Really kind of be put in the fire from a preparation standpoint, so that, when something tough happens, it's not the first time it's happened during the week.

"If you don't do that, if you sort of script for success or try to keep it easier for them. ... Easier for them doesn't make it right for them. I feel like you're able to respond more if you put your guys through more."

The results, to this point, have been there. Through four games, the Chargers have allowed only one fourth-quarter touchdown. They've outscored the opposition 33-13 over the final 15 minutes. Their lone loss came on the game's final play, yes, but it took a 56-yard field goal to make it happen.

Column: Well versed on Chargers curse, Brandon Staley might be the coach to end it

By Dylan Hernandez LA Times September 8, 2021

A well-regarded sports executive once told me that only an idiot would judge a coach based on what he says at his introductory news conference.

Almost eight months after Brandon Staley was hired by the Chargers, every time the rookie head coach speaks publicly is basically an extension of that news conference. His team has yet to play a real game; most of what the former Rams defensive coordinator says is theoretical. Until he wins a game, his words are just words.

Nonetheless, as Staley spoke recently under a giant tent next to the Chargers' practice field, he made a convincing case for why he'll be the man who removes the longstanding curse afflicting the team.

The first step in solving a problem is acknowledging there is one — and Staley is acknowledging their wretched history.

"I think what people don't do a good enough job of is admitting what's out there," Staley said. "What I've tried to do is confront the truth head on with these guys. Like, hey, people do think that you're cursed."

Wait, he has addressed this with his team?

"Oh yeah," Staley said.

Curses don't exist. Staley knows that. But he also knows how a franchise's past can affect the mood of a fan base in times of crisis, how a sense of fatalism in the stands can gradually seep onto the field until the negativity becomes inescapable.

"I'm a former cancer patient," Staley said. "So are both of my parents. There is no such thing as a person with bad luck. It's just life. It's what you make of it. We'll write our story, based off the people that are here and how we do things."

Makes sense. Much of what Staley says does.

The 38-year-old Staley, who was the defensive coordinator at John Carroll University just five years ago, is an engaging communicator. He speaks in grammatically-correct sentences, which doesn't seem like a big deal until you consider how few people do.

His players rave about how smart he is. So do the reporters who cover him every day.

"I love the way he talks," receiver Keenan Allen said. "He talks with passion, energy and confidence."

Staley also has a potential generational quarterback in Justin Herbert.

"Quarterback helps a lot," Staley said. "Your odds of playing in the Super Bowl aren't very good if you don't have a premium quarterback. If you don't, you have to be loaded everywhere else. It's just hard to do."

Herbert passed for 4,336 yards and a rookierecord 31 touchdowns last year after being a first-round pick.

"Normally, when you see someone that is as talented as Justin, they will tell you size, arm strength," Staley said. "But that's not what people talk about. What they talk about first is intangibles, how sharp he is, what a hard worker he is, how humble he is. And that's how I know he'll be a special guy because he has the tangibles on top of premium talent."

Staley especially likes how hard Herbert is on himself.

"That's what great competitors have, that perfectionist [mentality]," Staley said. "An artist can spot his own flaw before anyone else can. But not only can he identify it, then what he does is he goes out and takes care of it every day. He's the last one on this practice field every day. He's the last one every day. He's the first one in our building every day and he has that competitive stamina to bring his game to life."

Herbert was upbeat about how he prepared for his second season by facing a Staley-designed defense in training camp.

"He'll talk about their defense and explain, 'This is why we play it, this is how the safeties will play it,' and how to beat it," Herbert said. "Those are great conversations because I'm new to this league. To learn whatever I can and be around that, he's a guy that knows so much, so that's super helpful."

The Chargers are hoping Staley will be a defensive version of his previous boss, Rams coach Sean McVay. In his lone season with the Rams, Staley coached a defense that gave up the fewest points and yards in the league.

Staley will have players to work with on the Chargers' defense, so long as the group remains healthy.

All-Pro safety Derwin James was sidelined last season recovering from a knee operation. Defensive end Joey Bosa sat out four games because of two separate concussions.

"They hold their disguise so well and they're always showing [coverage] shell," Herbert said. "It puts the offense in a tough position because everything looks the same and you're not really able to pick up where the pressure is coming from, where to slide to and who to point. Just seeing all of that, it doesn't get much more complicated than that, so I have really appreciated that."

How Staley deploys Bosa could be critical, as Melvin Ingram's departure to the Pittsburgh Steelers will allow blockers to focus more on him. Bosa said he liked the culture Staley was creating, something that will be critical when hardships strike.

"He's a genuine guy and he really wants that out of his players," Bosa said. "I don't think that there's any surprises — when we hit some adversity, we'll see what we're all made of together — but, right now, I like his energy don't see it as a fake or forced thing. I think he's learned from some of the best coaches in the league, so he likes to emulate that kind of stuff. I think he's really genuine. Personally, I really appreciate that."

Staley has said all the right things so far. The question is how that will translate on to the field.

Brandon Staley gets Chargers to buy in with collaborative culture

By Gilbert Manzano Orange County Register July 27, 2021

Brandon Staley was introduced as the Chargers' head coach, but he looked the part of a motivational speaker by comfortably engaging with about 100 high school athletes during a football camp at Long Beach Poly High earlier this month.

Staley noticed three-time Super Bowl champion Willie McGinest standing to his left while he spoke about building relationships and seizing opportunities.

"I told the group, when you're around guys like Willie McGinest, you need to take advantage of that opportunity and introduce yourself," Staley said about the Long Beach area legend who attended Poly and USC before winning championships with the New England Patriots. "You need to be around a guy who comes from where you come from and has achieved all that he has

"I know I'm going to introduce myself after this because I know that there's things I'm going to learn from him."

Staley learned plenty from McGinest after a lengthy introductory chat about what it takes to win a Super Bowl and how to make a lasting impact in Southern California.

Staley plans on sharing that knowledge from McGinest – and everything he's learned in the past seven months since being hired as the Chargers' head coach – to his 86 players who were expected to report Tuesday for the start of training camp. Staley's first camp practice as a head coach is Wednesday at Jack Hammett Sports Complex in Costa Mesa.

A RELATIONSHIP-DRIVEN COACH

Staley, 38, has quickly made a name for himself as an innovative coach constantly looking to learn from others by forging genuine relationships. His giving-and-receiving approach has led to a meteoric rise since earning his first NFL coaching job with the Chicago Bears in 2017.

He's no longer the assistant coach pushing for a head coaching gig, but he continues to have the same approach and isn't leaning on his impressive credentials, which includes turning the Rams into the top-ranked defense in the NFL last season during his one-year stint as defensive coordinator.

Staley spent the offseason listening and encouraging feedback from his new Chargers players and coaching staff to gain trust and create a collaborative environment.

"It's a position that he has been working really hard for," Chargers edge rusher Joey Bosa said about his first impressions of Staley. "Now, he gets to be the head guy and run things exactly how he wants to. He wanted us to know how confident he is in us as players and how much he trusts us. He's really open to talking and suggestions. It's a great relationship that he's building so far."

Staley's defensive scheme produced winning results with the Rams, but he spent months tweaking it to fit the strengths of the Chargers' defensive roster that features Pro Bowlers Bosa, safety Derwin James and cornerback Chris Harris Jr. and emerging linebackers Kenneth Murray and Drue Tranquill. Staley took the foundation of his defensive system from Broncos coach Vic Fangio when he was his outside linebackers coach in Denver and Chicago from 2017 to 2019. But Staley didn't attempt to replicate Fangio's scheme and added his own wrinkles.

"He is his own man," said Harris when asked to compare Staley to Fangio. Staley coached Harris with the Broncos in 2019. "He is doing it the way that he wants to do it. He's more relational than Vic (Fangio). Vic is kind of closed-door. You have to work your way in with Vic. Coach Staley, he is just a very sociable guy."

Although Staley was assigned to the outside linebackers, he often asked Harris for advice during their lone season together in Denver.

"We talked all of the time, all through the year and during the season," said Harris, a four-time Pro Bowl cornerback. "He would pick my brain, 'Chris, what would you do in this coverage? What did you think on this?' We would just talk football all of the time. From there, I knew that he was a very intelligent coach. He was a very relationship-driven coach. Guys liked him.

"Then Coach Fangio always had opportunities for his assistants to have presentations. Coach Staley always had amazing presentations and always kept everybody upbeat on what he was presenting. From there, I knew that he would definitely have a great chance to be a head coach."

BLENDING IDEAS

Staley, who overcame cancer after being diagnosed with Hodgkin lymphoma at 24, presented himself as a friendly and talkative coach during a 90-minute introductory news conference with Chargers reporters in January.

Chargers assistant coaches and players have yet to see Staley shout in anger and many don't expect that to change when the games arrive – win or lose.

Defensive backs coach Derrick Ansley first worked with Staley in 2012 at the University of Tennessee when Staley was a graduate assistant. Ansley said Staley's friendly personality hasn't changed in the past decade.

"He always came off very humble, very eager to learn and asked a lot of good questions," Ansley said. "You could tell at that age that he was going to go on to bigger and better things. He was always impressive from Day 1. He hasn't changed one bit."

Staley is the latest 30-something NFL head coach with a calm demeanor. He quickly meshed with Rams coach Sean McVay last season because of their similar personalities. Staley will use what he learned from competing against McVay during Rams practices to form the best offensive system for quarterback Justin Herbert, the reigning Offensive Rookie of the Year. But Staley, a former college quarterback at Dayton and Mercyhurst University, will also collect past experiences from his coaching staff.

Quarterbacks coach Shane Day has recent success from working with Kyle Shanahan and the San Francisco 49ers the past two seasons. Offensive line coach Frank Smith made a lasting impact as a tight ends coach with the Las Vegas Raiders and was instrumental in Darren Waller's development. Offensive coordinator Joe Lombardi spent 12 of the past 14 seasons working in New Orleans with Saints coach Sean Payton, who has operated one of the most productive offenses in the NFL since 2006.

"It's been really fun to work with him because he's one of the few guys that's a defensive head coach but also played quarterback," Day said about Staley. "That's a very unique experience. I've really enjoyed having our conversations because he's bringing a lot to the room. He's shared a lot of defensive perspectives with the quarterbacks. When he's able to frame it from a quarterback's perspective, that really helps us integrate it into our thought process. I've really enjoyed a lot of our conversations."

Staley has been busy blending ideas from different perspectives to create a successful operation on the field, but it always goes back to relationships for the coach from Perry, Ohio. Taking the time to get to know his players away from football is how he got the Chargers to quickly buy in, despite his lack of head coaching experience.

BUYING IN

James immediately realized his good friend and Rams cornerback Jalen Ramsey was right about Staley when the two had their first conversation during Staley's tour of the Chargers' facility.

"Everything that I've heard, and everybody I've met through this game, had nothing but great things to say about (Staley)," James said. "Our first talk on his first day here, the day he signed with the Chargers, I remember him just bringing me up here and wanting me to be a part of his moment. For me, it's just relationships. Everything that's been said has been spot on."

Staley has embraced backgrounds and personalities by letting players be themselves. He refers to cornerback Michael Davis by his nickname "Vato," which is Spanish slang for man

"That's what he likes to be called," Staley said about Davis, who's half Mexican. "If you know Vato, that's such a big part of his story. What you try to do is you try to tap into that, and I think what's so cool about learning L.A., Southern California is that Mexican American, that Latino population is such a huge part of the fabric of this place and what makes it so cool.

"So the fact that we have a player that's half Mexican and what that means to people, because he's so proud of his heritage, yeah, I'm going to tap into that." Staley has made all the right moves when it comes to building relationships and installing his systems this offseason, but the next phase of his challenge as a first-time head coach is getting his team prepared during training camp as games quickly approach.

RELYING ON TRUST

Staley will have plenty on his plate as the team's defensive play caller, but he plans on leaning on the trust he has with his coaching staff, specifically defensive coordinator Renaldo Hill, who will be in the booth while Staley calls plays on the field.

"I've learned so much from him and we have such a strong professional relationship and personal relationship," Staley said about Hill. "I think having that upstairs perspective as a coordinator, there's going to be things that I think he can help me with between series. ... He can talk to the defensive staff from an adjustment standpoint when my big-picture focus then transitions to (special) teams or offense and I think we've done a lot of trial runs in the spring camp.

"I can't emphasize how special of a coach he is and how much he's meant to our staff and our players."

Staley has quickly risen through the coaching ranks because he listens and wants others to succeed with him. That formula helped him as a small-program college coach at John Carroll University and James Madison and he hasn't gone away from that in the NFL.

The relationships and trust Staley has created since being hired as head coach will dictate how the Chargers go in 2021.

Chargers' new leader a family man: 'I am from the Bruce and Linda Staley coaching tree'

By Jeff Miller Los Angeles Times February 5, 2021

It was a single line — just 10 words — from a news conference that stretched beyond an hour and a half:

"I am from the Bruce and Linda Staley coaching tree."

When Detroit unveiled its new head coach on Jan. 21, the guy talked about biting kneecaps and kicking teeth, Dan Campbell's bizarre fit of passion stirring national attention.

On the same day, just a short time later, almost no one noticed when Brandon Staley was introduced by the Chargers and talked about his mom and dad, calling them "my heroes."

This is a coach whose first NFL job came with the 2017 Chicago Bears and noted defensive mind Vic Fangio.

When he was coaching collegiately at John Carroll, Staley was so enamored with Fangio's concepts that he would finish his meetings and game-planning, and rush off to study whatever Fangio was up to next.

Back then, Fangio was San Francisco's defensive coordinator and catching the 49ers on television in Ohio sometimes meant having to go to a nearby sports bar, where Staley would sit alone in wonderment.

After the 2018 season, Fangio left Chicago to become the head coach in Denver and took two assistants with him. One of them was Staley.

Barely a year later, Staley was hired by the Rams to be their defensive coordinator and brought along everything he had learned from his handpicked mentor.

Still, when asked to declare his roots, Staley put family over football, which is understandable given how much this family, bonded by hard reality, has persevered together and kept alive a tradition of teaching.

"I am from the Bruce and Linda Staley coaching tree."

That is Brandon Staley's line and this is the story behind that line.

Everyone else saw him coaching Jalen Ramsey that day, in a moment especially poignant and peeved.

Television cameras showed Staley reasoning with the Rams' all-everything cornerback shortly after Green Bay had taken a one-touchdown lead on an Aaron Rodgers pass.

Ramsey, his team en route to a crushing 32-18 NFC divisional-round playoff loss last month, was visibly upset on the field and now well short of pleased on the sideline.

Sitting at home just outside Pittsburgh, nearly 700 miles from Lambeau Field, Jason Staley watched his twin brother coaching, too, but saw something else entirely.

He saw the woman whose impact was so profound on the Chargers' new coach that it resonates still today, nearly 17 years after her death

"Watching Brandon teach those guys, I get a little bit of my mom back," Jason said. "I get to see that, and it's just so cool. It's the reason I pay whatever DIRECTV charges me to get his games."

Linda Staley taught sixth-grade English in northeast Ohio before the breast cancer won, ending her 9½-year battle against a disease doctors estimated would take her life in less than one year.

Bruce Staley also was a teacher — fourth-grade math — before he and Linda learned their first child instead would be children, twin boys. A combined annual income of \$22,000 wasn't going to work for a household about to double in size.

So Bruce took a second job that eventually became a second career in adhesive materials. He was a coach, too, mostly AAU basketball, working with the twins from fifth grade through their junior years at Perry High, about a 45-minute drive from Cleveland.

He always had an even, measured demeanor on the bench and an equally steady point guard on the floor, Brandon possessing sublime ballhandling skills and the sort of passing ability that led to him setting assist records in high school.

Two decades later, while watching the Rams play the Packers, Jason said he laughed more than once at the images of his brother at work.

"He looks like my dad, kind of stalking the basketball sideline," Jason, 38, said. "It's like a flashback: 'That's my dad. That's what he would do.' "

Brandon knew only two positions growing up: point guard and quarterback. He was the sort of player who almost never was taken out of a game. He was athletic but — at 6 feet, 160 pounds — there just wasn't enough of him.

So he ended up at Dayton, which plays nonscholarship football, arriving as a fifth- or sixthstringer. During that first year, buried on the depth chart, Brandon attempted to walk on to the school's Division I basketball team. He made the final two before being cut.

He'd end up starting for two seasons in football, operating the Flyers' option offense, being voted a captain and winning 16 of 21 games.

"He was as good as any player we had on the chalkboard," said Mike Kelly, Dayton's coach at the time. "He would always ask why. Most athletes don't ask why. It's, 'OK, Coach, got it,' and they just go to it. Brandon wanted to know why all the time."

The call to return home came during Brandon's junior year. It was his father. Mom was dying. Originally diagnosed with 21 cancerous lymph nodes, Linda's fight had been an extended and courageous one.

The disease showed up when the twins were 11 and not quite two months after they'd lost an aunt, Ann Maltarich, also to breast cancer. The first two years weren't as bad as the seven that followed as Linda's condition intensified, even as she long outlived the forecasts.

"An incredible will," said Bruce, a two-time cancer survivor himself. "Nothing ever negative, either. Not a 'why me' kind of thing. Incredible resolve. Just graceful. That's what I saw."

Linda would spend weeks at a time in the hospital, typically isolated and communicating with her three children — the Staleys have a younger son, Michael — mostly through journals the boys would write.

So they didn't always see the pain, but seeing the struggle was as unavoidable as the sound of their mother in the bathroom getting sick again. Jason said he never saw his father cry, those tears also coming only in private.

"That kind of fight leaves a mark," Jason said. "As kids, you see that and there's no way that doesn't affect you. When you think back to how they handled it and how she fought, those are the things that empower us."

At his introductory news conference, Brandon called his mother "the most graceful, loving, strongest person I know." He also said she remains his inspiration today "as a coach, as a father, as a husband."

He didn't include "as a teacher" but only because there's little difference between teaching and coaching to Brandon, who became more than a son to Linda after she was diagnosed. He and his brothers also became her students.

No longer able to work, Linda taught her sons instead, showing them the importance of building relationships with students and recognizing how each one learns and then using that foundation to build something special.

"She's the best teacher I've ever seen, certainly," Brandon said. "She was always able to reach people that were more difficult to reach. Seeing that up close when I was a little kid, I saw the power in that. I've tried to embody a lot of that as a coach."

The lesson remains powerful today and so, too, does the memory of Linda's goodbye. Jason said the turnout at her funeral was eye-opening in the number of lives his mother touched, all that love expressed after she died on Valentine's Day 2004.

Two busloads of players arrived from Dayton and two more from Mercyhurst College, where Jason played linebacker and was student body vice president. Jason that day even had to help a few of his teammates tie their ties.

"You would have thought the funeral was for a superstar," Bruce, 63, said. "The line to get in this place was unbelievable. It was more than you could have hoped for. I'm sure she would have been thrilled."

Mercyhurst is a small liberal arts school in Erie, Pa., hardly known for its athletes but famous for its underdog. Former heavyweight champion Buster Douglas was recruited to play basketball for the Lakers in the early 1980s before giving up hoops for boxing.

In 2005, the school was home to another long shot — a reunion of the Staley twins, Brandon transferring to play football with his brother one final time, both now graduate students.

They lived together and worked out together, even took a class together. Jason had considered not using his final season of eligibility, but Brandon talked him out of it.

Marty Schaetzle wrote all about the twins that season for one of the school's game-day programs. He knew their story well since Schaetzle also is the Lakers' football coach.

"I think once they lost their mom, they really realized the value of family and time," he said. "I think they believed it would be a very good thing to play one more time together. We were fortunate to be able to make that happen."

Brandon practically dragged Jason to watch film with him and catch his passes. As one of the team's new captains, Jason had no choice but go along, refusing to be outworked by someone who had just arrived on campus.

He also had no interest in looking bad in front of his big brother. See, Brandon is the older twin, by two minutes. Still, there were times when big brother was almost too driven.

"He was a classroom rat, a film rat," Schaetzle recalled of Brandon. "It was natural for him to try to put everything together, from the protections to the routes to what was going on in the backfield. It came to him very naturally."

By that point, Brandon was on his coaching path and, the next year, was a graduate assistant at Northern Illinois. Those 2006 Huskies made the Poinsettia Bowl.

It was on that trip to San Diego that the night sweats and the flu-like symptoms turned worse. Brandon, who also had a growth in his chest, called his dad, and Bruce remembers telling him, "You need to get home and get home now."

The doctors determined it was lymphoma.

"As a twin brother, it's the worst day of your life, scariest moment of your life," Jason said. "I'm feeling guilty because I don't have it. I would have given anything, anything to take that cancer out of him and put it into me."

These twins would eventually serve as each other's best man. They got engaged only two weeks apart and married just six weeks from one another.

They competed plenty as kids but, more often, teamed up. Brandon was always the better athlete. Yet, to this day, the only thing that really bothers Jason is the fact that Brandon, despite being an inch shorter, was the one who could dunk a basketball.

Brandon now calls the six months of chemotherapy and six weeks of radiation that followed his "cancer journey." He phoned his twin brother after every treatment, reassuring Jason that things would work out, the patient also the healer.

As a former college quarterback evolved into an NFL defensive coordinator, Brandon has been touted for his ability to see football from both sides. His vision goes even deeper than that.

"I looked at it as a chance to compete," Brandon said of his diagnosis. "It was a chance that could really bring out all the best in me. When you get to the other side of it, there's an energy, there's a strength, there's a feeling that you can do anything that you dream of. That's what I've been trying to do every day since."

And now, he's the Chargers' head coach, a young, sharp leader ready to pair with Justin Herbert, the team's young, sharp quarterback.

Brandon's first call after accepting the job was to his wife, Amy. His second was to Herbert.

On the day he was introduced by the Chargers, Brandon called Herbert again, this time for a video chat, explaining later that he wanted to loop in his quarterback as a way of gaining Herbert's trust.

The call included not only Brandon but also Amy and couple's three young sons — Colin, Will and Grant

"That meant a lot to me," Herbert said. "He had so many other things to do that day. To set aside some time like that was special. I thought that was a pretty cool moment."

They talked family and relationships before they talked football, this disciple of Vic Fangio leaning instead on the lessons from home, the lessons taught by his most favorite of teachers.

At the Perry Cemetery, a family friend recently hung a Chargers lanyard over Linda's gravestone and sent the twins a photo.

Thinking back to his mother, Brandon said, "She's not here, but she's with me."

And that won't change anytime soon, not for someone who comes from a coaching tree carved from his family tree.

A brother's promise and the D-II season that led Brandon Staley to the Chargers

By Daniel Popper The Athletic March 23, 2021

Mitch Phillis was still learning, and like any 19-year-old college sophomore, he had questions. But he was afraid of asking a dumb one to his superior — in this case, his football coach.

Phillis had taken over as Division II Mercyhurst College's starting quarterback four games into the 2005 season. He was developing, there was no doubt about that. But his coach was demanding, and Phillis did not want to mar his progress with public embarrassment. So in the film room, as his coach toggled through cut-ups of an exotic defensive coverage, Phillis bit his tongue.

Luckily, he had a human answer key sitting next to him: Brandon Staley, a fifth-year grad transfer backup quarterback who, despite being only 22, already was an encyclopedia of football schematics. The film session would wrap up, and later, Phillis would find Staley in the locker room to ask the questions that had been eating at him. Staley would happily oblige: It was a split coverage, of course. Man on one side, zone on the other.

Problem solved. Embarrassment avoided.

Fifteen years before he was hired to lead the Los Angeles Chargers, Staley's remarkable capacity for teaching, distilling and communicating information already was there — it just had to be uncovered. He had started two games earlier in the fall while Phillis dealt with a training camp injury, but once Phillis was healthy, he returned under center, and Staley was faced with the finality of his playing career.

Instead of wallowing, though, Staley did what was natural, what he always was destined to do.

"He just started coaching," says his twin brother Jason.

Jason Staley was ready to break up with football. His mother, Linda, died on Valentine's Day in 2004 after a long battle with breast cancer. "She approached just a truly awful disease with an amount of grace that is really hard to put into words," Jason said.

Jason, a linebacker, spent the 2004 season at Mercyhurst that fall, but he had lost his desire to keep playing.

"I hit the point where I loved football but I wasn't in love with football anymore," he said. "That's a tough realization because you've been playing the game since you were 6. It's even tougher to make the decision to walk away."

Jason was done, and he told his brother, his "best friend" who had just finished his second winning season as Dayton's starting quarterback and who, like Jason, had one more year of eligibility

But his brother was having none of it. Brandon knew Jason would regret giving up that final season for the rest of his life. So he offered a solution.

"I'll come play with you," Brandon said.

"Excuse me?" Jason replied in shock.

Brandon could have stayed at Dayton. But the brothers, inseparable from birth, had spent the last four years apart. They were still grieving for their mother, a sixth-grade English teacher who had instilled in them the value of work ethic and empathy. Brandon wanted to be there for his twin. And so they decided to spend this final season at Mercyhurst, together.

Brandon graduated from Dayton in May. He was in Erie, Pa., days later, moving in with his brother for the first time since they were 18. Brandon picked up a summer job moving furniture around campus. And he picked up Mercyhurst's hefty playbook, literally and figuratively.

The first time Phillis sat down to watch film with Staley, he was surprised to realize the newcomer already had learned the Lakers' intricate pro-style offense.

"We did not have anybody like him," Jason said.

That was evident within days — in the weight room, on the field, in the film room.

"I probably learned more in that summer about studying opponents than I had in the prior four years combined," said John Egbert, a receiver on that 2005 team. "And it just really was evident that he was a different level of cat."

Brandon was instrumental in organizing regular 7-on-7 games between the Mercyhurst offense and defense, what Egbert described as "epic, epic duels" every Sunday. Those days were transformative for the whole team.

"A lot of competition," said Jeff Nowling, who entered 2005 as the starting quarterback. "A lot of jawing at one another."

Because most of the players grew up locally, those not staying on campus drove to Erie for those scrimmages, including Phillis, who came to a sudden realization about Brandon.

"This guy's been getting after it," Phillis said. "He knows the offense already. He's been working on that. He's not coming into camp, like, oh, I'll learn it in camp. He was someone that was like, I'm going to know this before camp, and he was on it."

Brandon galvanized the team to train harder and more frequently. He threw every day with teammates.

The day Brandon got to the Mercyhurst football office, Egbert walked into the weight room and saw his new teammate doing Olympic lifts with a barbell while balancing on one leg. Egbert looked on in bewilderment. What are you doing over there?

The previous summer, before Brandon's arrival, Egbert thought he had made dramatic strides through his workouts.

"We probably did half the amount of work that we did the summer that Brandon came in," Egbert said.

Trying to find any way to get on the field, Brandon took reps at safety during those 7-on-7 games to sharpen his defensive versatility. He had only ever played quarterback.

"He could play any position," Nowling said. "He was very athletic."

Brandon still spent enough time in the playbook to grasp the complex offense at warp speed.

"I remember within a week or two," Egbert said, "not only was he teaching concepts to the other QBs who had been in the room for one, two or in some cases three years, some of the offensive assistants, like our wide receivers coach, he was teaching things to."

Brandon Zangaro, a two-way player on that 2005 team, was not in Erie for the summer. When he arrived for the start of training camp, Brandon Staley had already mastered far more than just the quarterback's duties. He knew the responsibilities of every player on the field.

"You know his intelligence and his Xs and Os are next level within the first 30 seconds of speaking with him," Zangaro said. "You have a guy transferring in, there's going to be some skepticism. Who's this guy? He hasn't been here the past four years doing what we've all been doing. But that didn't happen, because everybody knew."

Including Joe Lombardi.

Lombardi joined the Mercyhurst staff in 2002 when Marty Schaetzle took over as head coach. And though he was coaching at a small Division II liberal arts school, Lombardi, the grandson of legend Vince Lombardi, still had Super Bowl expectations.

"Every day, every week, it seemed like he thought he was in the NFL," Egbert said. "I think in his mind he was walking out to Heinz Field instead of Tullio Field in Erie, Pennsylvania."

Lombardi demanded perfect recall. He ran Bill Walsh-inspired perfect-play drills to end practice, where one minor misstep — like running a route at 14 yards of depth instead of 15 yards — required another repetition. He scripted his first 20 plays every game when no one in Division II was implementing that level of preparation.

One day at practice, Lombardi watched a play unfold that reminded him of a film clip he showed his team two months prior. He asked Phillis if he remembered it — well, more like demanded if he remembered it.

(This might explain why Phillis would go to Staley with his questions.)

"I was kind of like, 'Ummm, I don't remember that specific play," Phillis remembers. "He was the type that was like, 'How could you not remember that? If you see it once, you should know it forever."

Thinking back, Egbert still marvels at Lombardi's attention to detail.

"Football is in his blood," Egbert added. "But honestly, there's more football in his brain than in his blood."

Staley, meanwhile, was enthralled. The two football junkies connected almost immediately.

"I really fell in love with studying the game," Staley said of his time with Lombardi at Mercyhurst. "I felt like Joe was an outstanding teacher. I felt like he was really progressive at that time. I had never been around an offense like that, that really challenged the quarterback from a mental standpoint, from a preparation standpoint.

"I love that. I couldn't get enough of it."

Specifically, Lombardi offered a diverse and layered NFL-inspired playbook that differed from the option-heavy offense Staley ran at Dayton. The quarterback had much more control at the line of scrimmage, sometimes having as many as 20 possible audibles or checks at his disposal.

"He was always trying to learn," Nowling said of Staley. "He wanted to eat it up. So he asked a million questions. ... Brandon's questions sparked a different thought in Coach Lombardi."

"The way that Joe talked to Brandon, he knew he could put more on him than other guys," Egbert said. "He would feed him more, he would pick his brain more. He talked to him more as a peer than a player because he really respected his knowledge."

The connection grew over that season, and Lombardi trusted Staley's understanding of the offense. That formed an avenue to the field for Staley. With Phillis injured, Staley replaced Nowling, the starter, in the second half of the season opener with the Lakers trailing, 28-10, to Gannon. He led an early second-half touchdown drive, but four fourth-quarter turnovers prevented a comeback.

The following week, Staley entered for Nowling in the second quarter against Northern Michigan. He helped erase a five-point deficit, and Mercyhurst took its first lead of the season. But turnovers, again, were the culprit in a loss. Staley started the next week and nearly led the Lakers to a win over 18th-ranked Michigan Tech. He gained over 100 yards on the ground and threw for 192 yards, a touchdown and two interceptions.

Phillis then replaced Staley in the fourth quarter the following week with Mercyhurst trailing Northwood, 35-0. Staley's final snaps at quarterback came two weeks later in relief of Phillis against Ashland. Staley took snaps at quarterback in five of the first six games of the season. The Lakers went 0-7 to start the year. They had a young defense that gave up at least 40 points in seven of 10 games the season.

But the Staley-Lombardi relationship was a bright spot in the disappointment. Staley had earned that trust over the course of that season, in the film room and on the practice field, even after he lost the starting job for the second time.

"Brandon was just there," Jason said. "He showed up to every practice and soaked up everything from Coach Lombardi. It was like hell trying to stop him. ... He really knew he wanted to go into coaching after interacting with Coach Lombardi."

In 2009, when Staley was an assistant at Division III St. Thomas, he traveled to New Orleans to visit with Lombardi, then the Saints quarterbacks coach. Staley embedded in the Saints QB room for a week with Lombardi and Drew Brees. Lombardi long had been an advocate for Staley in NFL coaching circles, including with Ed Donatell, with whom Lombardi coached on the Falcons staff in 2006. Staley ended up getting his first NFL gig as the outside linebackers coach for the Bears in 2017 with Vic Fangio, and Donatell, a longtime Fangio assistant, was on that staff.

"He really taught me the game at a high level," Staley said of Lombardi. "Protections, the run game, how do these concepts fit together, how can we get in and out of plays. At that time, that's kind of where my love for coaching offensive football really came, was from him, because I loved playing for him and I learned so much and he made me better. And I think that we saw the game the same way, and that relationship has really stood the test of time."

"They were really good memories," Lombardi said. "He was awfully smart and fun to be around"

Staley's decision to play with his brother in turn helped facilitate the relationship that led to perhaps the most important hire of his life.

Justin Herbert's development is a priority as the Chargers enter a pivotal offseason. That responsibility will fall largely on the shoulders of his offensive coordinator: Joe Lombardi.

"There are so many coaching trees built up and circles crossing, and you hear about people hiring people they know all the time," Egbert said. "But this does seem unique, doesn't it?"

Zangaro broke his leg midway through the 2005 season and had a front row seat to Staley's transformation.

He watched practice as the backup quarterback, completely comfortable in his teaching role, groomed Phillis and connected with his teammates.

Staley was finding his coaching voice.

"He's got it. He's just got it," Zangaro remembered thinking at that moment. "The way that he communicates and his ability to communicate with different people at different levels, it was unparalleled."

Phillis' growth was most evident. And Zangaro, from his sideline seat, knew Staley played a crucial part.

Phillis, a self-proclaimed pocket passer, even scored a rushing touchdown that season when he pump-faked a linebacker and dove over the goal line. He said he picked up the move from watching Staley in training camp.

As Zangaro thinks back now, he witnessed a man born to coach football embarking on a journey that would carry him to the very pinnacle of the professional.

"You knew what he was going to do," Zangaro said, "and where he was going to go."

Brandon Staley Q&A: Chargers coach on developing player relationships, Justin Herbert, OTAs install and more

By Jourdan Rodrigue The Athletic July 12, 2021

OCEANSIDE, Calif. — Brandon Staley couldn't keep still.

The Los Angeles Chargers' head coach — hired away from the Rams in January and preparing to open his first NFL training camp in that role — stopped for a day at the QB Collective coaching and quarterback summit in Oceanside as the event's keynote speaker and to help facilitate an ongoing dialogue about scheme, philosophy and trends among several competing NFL coaches.

As the event unfolded Saturday morning, some coaches, including 49ers offensive coordinator Mike McDaniel, 49ers quarterbacks coach Rich Scangarello and Chargers defensive coordinator Renaldo Hill, sat around a large wooden table and dissected the merits of 49ers head coach Kyle Shanahan's offensive system and how it juxtaposes to and clashes schematically with Staley's defensive system — itself a mad scientist-escaped-from-the-laboratory

amalgamation of Broncos defensive coordinator Vic Fangio's system. A dozen other coaches and league personnel sat on couches that were set up around the perimeter of the table, joining in the conversation and occasionally scribbling notes.

The young quarterbacks in the room stared wide-eyed at the coaches, their eyes darting back to Staley, who paced and gestured at the front of the room as he spoke about his background and offered advice on a player's journey to the NFL as well as a coach's. When the teaching portion ended and the quarterbacks left, film was turned on and the real chatter among the coaches began. The dialogue was respectful but rippled with electricity as they watched cut-ups of their teams clashing on a large screen positioned at the head of the table. Staley moved to one of the couches but would hop up to the table when the conversation got juicy, unable to help himself from quite literally jumping into the ideas presented.

That, as it turned out, was only the first part of his weekend. He also swung by a seven-on-seven tournament in Long Beach the next day. The Athletic caught up with him in between events to see how his first offseason as a head coach has gone, how he's developing relationships with his players — including, of course, collaborating with second-year quarterback Justin Herbert, the reigning NFL rookie of the year — what his approach to installing his plan in spring workouts has been and how he has set about planting the first seeds of his coaching philosophy as the Chargers prepare for camp on July 27.

Note: This conversation has been lightly edited for length and clarity.

You're about to jump into it. I know you've been preparing, and you had the draft and spring ball, but this is where it starts to get into the real year. Does it feel that way to you?

I think, from a head coaching perspective, that scheduling is really a big part of the job. I think that knowing how far in front of these things you have to be, from a planning and really from a performance standpoint — like some of these nontraditional weeks where you're going from a Sunday to a Thursday, a Sunday to a Monday, coming off a bye week, going into a bye week — some of that long-term planning and working with our coaching staff and our sports performance team and our personnel department, I think that makes you feel like, "Hey, this is coming. This is happening."

I pour a lot of time and energy into that because I want our players to know the reason behind everything we do. I feel like I put a lot of time and effort into organizing schedules, whether it's practice or installation or training camp — or some of these travel schedules, (like) going from a Pacific to an East Coast time slot where it's a 10 a.m. start time — and putting a lot of energy into that. That's been a big part of making it feel real. You're making these schedules because it's coming fast.

From a microscopic point of view, which is how I prefer to think about it, it's just about getting training camp off the ground. That's what's coming first. That's been a lot of fun for me. I feel like that's a sweet spot for me because I like being able to build things. That's been exciting.

What are a couple of moments in which you've started to see the building blocks you're stacking?

You know, over the summer, (safety) Derwin James had his first child. You know the depth of the relationship you have with him when he sends you the picture of that baby boy from the hospital. And at the same time, he's watching Washington Football Team film against the Rams! And, you know, asking questions about our game plan and what he's seeing on tape from them — while he's in the hospital. I think that shows you're maybe doing something right.

Just being able to connect with (receiver) Keenan Allen at the U.S. Open. I brought my brother in from Pittsburgh — he had just been named a partner at his firm — and so I surprised him with a trip out here to go to the third round of the U.S. Open. And being able to connect with Keenan at the tournament and walk the course with him and my twin brother, I think you have a strong sense of where you stand with a guy like that — how he has accepted you and where his frame of mind is - a guy who is one of the premier players in the game. Just so excited to compete with him. I feel like, in just a short amount of time, we've been able to get really close. Those are the things that I really, really enjoy.

With relationship-building being such a huge part of what you're doing now, how do you do that authentically?

I think you just do it slowly. I think you do it daily. I don't think it's ever one big moment, just a lot of little moments. I think it's just acknowledging everybody that you see and the small conversations that let everybody know that you're aware of them and who they are and listening to them.

We had Austin Proehl, who we signed (after the draft) from North Carolina, who is best friends with Mitch Trubisky (who Staley knew during his time in Chicago as an outside linebackers coach), who is from where I'm from in Ohio, and valuing him the same way that I do Keenan Allen and getting to know him. (Center) Corey Linsley, he had a baby a couple of weeks ago back in Columbus, and he was able to come back and forth during the spring. (His wife) Anna and my wife kind of got to know each other. So, you do the best you can with everybody and know that each relationship is different; it has a life of its own. And all you can do is make sure that you do the best you can with all of the people that you're with and knowing that they're all different. And the more you get to know them, you'll know how much or how little of a relationship you'll have with them. It can't be the same with everybody. ... But the fact that you have one is what's most

Really, I think (you can) learn a lot through your coaching staff. Your coaching staff can have a more intimate view of their position group. ... It's daily. That's a big part of your role as the head coach is to have the pulse of your team — not only your players but your coaching staff. It takes a lot of investment, and I'm sort of built for that. That's what I really like to do.

I even heard that offensive line coach Frank Smith moved his office so it's like an entry and exit point of the building for the linemen.

Yeah, we want to live the mission. We talk about "our way" being relationships and competition, and if that's going to be at the forefront of everything that we do, then each individual coach in their own way has to make that a big part of their own mission statement. I think why Frank is a special coach is that he understands how to connect with his guys. He understands what a dynamic group an O-line room is and how different all of these personalities are. And the best way that you can connect with people is being available — a great way to be available is to be with them.

Frank knows that sometimes when a player comes upstairs to a coach's office, he feels differently than when he's downstairs in a meeting room. It feels like a more welcoming environment where (they) can be themselves; (they) don't have to be sort of a manufactured self. You see that a lot in the NFL; people are putting on a front — they're playing a part in a movie — they're not necessarily being their authentic, full self. I think what (Frank) has done with our group is open himself up, and I think by doing that, it's opened them up. Now our lines of communication are open in a way that wouldn't be possible if he were upstairs all the time. They can stay later with him; they can come earlier. He has a central command center down there for them and with (assistant offensive line coach) Shaun Sarrett, and I think it's Frank's way of making the relationship part really big.

Do you think that helps, having multiple spaces like that where guys can just be around each other, learn about each other, understand each other — not just player to player but coach to player?

Yeah, and that's why I tell our coaches to go work out when the players are working out. I was like, "You'll be surprised what you can find out from observing them or being a part of a workout session where you can maybe talk about something just briefly that will end up helping your day out." I think a lot of people look down on that or laugh at me, turn their nose up, whatever. There's a lot of cynical people out there. What I encouraged our staff to do is to be around our guys if they're into what we're doing. ... If we can always stay current with them, then we're going to create a lot of solutions to these really tough problems that we're going to have. I don't believe in coaches hanging out together all day. I know that's not the way. The way is to be around your players as much as they can, and our coaches have kind of given life to that.

I shared a bunch of stories about when I was with (Rams star cornerback Jalen) Ramsey. I made a 90-play cut-up last March of him, from Florida State all the way to the 2019 Rams: good plays, bad plays, in the middle, press, off, tackling, effort, leadership stuff, his role for the Rams. On two hours, on a Zoom call in the beginning of the pandemic, that's where it started for us, because he knew that I was invested in his game. I shared with him, I said, "I don't think that I would be here without Jalen Ramsey." And it was a moment like that that led to a lot of other really big and small moments along the way that allowed him and us to have a great year - that let him know that you're thinking about him, that it's personal. I don't see how you can do this job if you don't make it personal. (Voice raises.) I just don't, Jourdan. I don't see how you can do it well.

I remember how collaborative your relationship with Jalen was, too.

I use that word — "express themselves" — because I mean it. It's a partnership. That's why I love the NFL. You have to make sure that that guy has a big voice in how you do things, because he can help you. He can see a lot of things that are happening out there that can really help you. You can say, "Hey, we can do this one of two ways." And then he makes the way that he wants work. We're always going to be wired that way. "We've got two really good solutions. What are you more comfortable with?"

I just think that's the best way to do business. And then you're always current during the week, and then when you get to the signal caller meetings that he and I had all the time, they were like quarterback meetings where he's ranking the third downs. "Hey, these are the coverages I like the best. This is where I want to be in the red area." So he's fully aware of why we're doing everything and there's no surprises for him on game day. I think that collaboration is ultimately why we had the year that we had. He had a huge impact on me.

And I want to tie that thread over to the other side because of your quarterback. If we're tying thread together, translating that type of collaboration over to Herbert, I imagine that's the most important thing you two can do is to collaborate in that manner.

A big part of it is that I know our offense. I know how we call things, I know why we call them that way, from a formation standpoint to a protection standpoint to a route concept standpoint, so I can speak his language on a day-to-day basis. And then, I feel like a big contribution from me is to help him identify defenses and how people play and what their rules are. "These are the personnel groupings that they play. These are their fronts they play, the coverages they play, the pressure packages they have. Here's a couple defenders who can tell you what's happening. Here's why it's happening." And offer him that second part of his education where, yeah, he's learning it from Joe (Lombardi) and Shane (Day). But I'm the checks and balances that offers him that other perspective - and a fresh perspective. And I think that with Justin, it's: "Do you prepare the path for the player or the player for the path?" And I want to prepare the player for the path, not the path for the player.

I don't want to make it easy for Justin; I want to make it right for him. And so on the front end, I'll say, "Hey, man, we're going to challenge you. We're going to push you." Because ultimately, I know that for us to be as good as we can be, (he) has to be the one running the show for us. And (him) just knowing that, as his head coach, I have his back and we're going to work through it during the week together and hopefully I can give him that full perspective where he can become a complete player.

When you guys talk, how do you talk to each other?

A lot of it is keeping it light, talking about our day to day. And I think that's where it starts: from a personal perspective. From a ball perspective. Just asking a lot of questions and being a part of the conversation and the dialogue. And he knows that my door is open and my cellphone is on for all of those things that come up for him. I think everyone wants to make it this big thing, but that's not how it is; they're little things. Little things that add up to the big things, and ultimately, that's where you know you trust one another — when it's not like (you're only reaching out over) big stuff. It's small stuff that happens over time.

I think, over the course of OTAs, what was awesome was being able to be in all of those quarterback meetings. I felt like Justin got a lot better. I felt like he learned a lot more about not only our offense but our defense. I could say, "Hey, this is why, offensively, we really like this. This is why we do this, because it's really good against this." When you can speak that part of the language, it's not like you're some sort of "defensive coach." You're just his coach. Right? And I think that's just a goal of mine was to establish, "I'm a coach. Not just a defensive coach." I'm his coach, just like I'm Derwin James' coach. And I've really enjoyed that.

Which phase of the on-field "building" process are you in right now?

We talked about in the springtime really trying to push it from an installation standpoint, to really introduce our football scheme, our technique and our situational foundation. What we wanted to do was teach our guys a lot of football and install a lot. We were not going full speed, so what we did was we two-spotted the field so that everybody on the team could be working. That was done intentionally so that everybody was developing. Not just part of the team; the whole team was developing. We didn't have to worry about the full speed of 11-on-11, the full speed of that, the anxiety, not to mention the health and safety stuff. What we were able to do was really install a lot more offense and defense. ... There's a lot of information that they're responsible for, so they have to come to the facility ready. They're responsible for a lot. So in a traditional OTA (practice), they may get 10 to 15 plays. Well, they were getting 65 to 75 plays that they were having to operate against a great offense or defense. If you just do the math on that, you're getting five times as many snaps every day.

On the front end, it was a lot harder for our players because we ended up installing as much defense as we had for the Green Bay playoff game (with the Rams). We ended up installing that much. But what it did was it introduced our players to what we do and why we do it. I think that our players, although it was challenging for them, they benefited greatly because now when it goes live in training camp, they know what to do because they've done it. There isn't anything they have not been exposed to from a baseline of installation, because at the end of the day, you just want these guys to be able to perform their best and express themselves, and then for you as a coaching staff to figure out what everyone is best at. We were able to establish our way of playing, and our guys are going to feel very confident in operating our systems in all three phases because we put a lot of stuff in. It wasn't smothering or overwhelming because the physical part wasn't a part of the equation. I felt like I got really good feedback from the players because we engineered this as a coaching staff first and then went to our (player) leadership council (about it).

As you saw last year with the Rams, I feel like we spent a lot of time thinking about how to build things. Like, a lot of time. Like, way more time than you could ever imagine. And I feel like that's why it usually works out OK. I think if you build things properly, you're going to be more prepared for all of the things you're going to (experience) in the league.

Mom's influence inspires ex-Flyer's meteoric rise to NFL head coach

By Tom Archdeacon Dayton Daily News January 24, 2021

The Dayton Flyers – who'd been on a 14-game winning streak – had suffered a heartbreaking, 33-28 loss to Valparaiso at Welcome Stadium.

Brandon Staley, UD's option quarterback, had thrown for 280 yards and two touchdowns, ran for 86 yards and another score and nearly orchestrated the comeback when he drove the Flyers the length of the field in the final minutes, only to have four straight passes fall incomplete in the end zone.

After the game, he had gone around the dressing room consoling several of his teammates, but before he would talk to me he said he had to step outside to make a phone call.

As he did after every game in that 2003 football season, Staley called his mom, Linda, who was back home in their small Lake County town of Perry.

She was too ill to be at the game, but as she'd tell me that evening when we spoke, listening to the radio broadcast of the Flyers' game and especially hearing her son's voice afterward was "some of the best medicine I can get now."

A longtime English teacher, she'd been diagnosed nine years earlier with breast cancer and by that late October game things had gotten "pretty tough" for her Brandon said.

Linda didn't hold back when we spoke.

"I had three chemo treatments a week ago and I feel OK, but I don't have much energy now," she said quietly. "My cancer has metastasized to my liver and I know it's kind of scary for my boys now. They know it can be brutal.

"But Brandon knows how much I look forward to Saturdays: Listening to what he's doing out there on the field, hearing them say his name, knowing he's on the Dean's List at school, it makes me so proud.

"Saturdays I have a smile on my face."

Less than four months later – on Valentine's Day 2004 – Linda Staley passed away. She was just 46 and left three sons and Bruce, her husband of 23 years. After that emotional call back home following the Valpo game, Brandon had talked about his mom:

"You could never tell what she's fighting through because... she never gives in, never gives up."

"I draw on her strength every day. She's my inspiration."

Now, fast forward 17 years and 3 months to this past Thursday afternoon, and you heard Staley say almost the exact same thing about his mom when the Los Angeles Chargers formerly introduced him at press conference as their next head coach.

"She was an inspiration to me as a player and she is an inspiration to me as a coach and as a father and as a husband," he said on the Zoom call. "There's no possible way I would be here if it weren't for her."

Many football observers were surprised by what some called the "meteoric rise" of the 38-year-old coach. He has been in the NFL just four years. Five years ago he was an assistant coach at John Carroll University, the Division III school on Cleveland's east side.

Before he was hired last Sunday to replace Anthony Lynn, he'd never been a head coach at any level.

The Chargers interviewed five other candidates, but Staley – who had spent the past season as the defensive coordinator on Sean McVay's Los Angeles Rams staff and made the defense No. 1 in the NFL – was impressive in their interviews, said John Spanos, the president of football operations:

"He's the son of a teacher and he's the son of a coach. One of my favorite parts of the first time we sat down with Coach Staley was when he said, 'People ask me what coaching tree I consider myself a part of.'

"This is a guy who coached with some great minds in football. He worked with Vic Fangio. He coached with Sean McVay. But he says, 'I'm part of the Bruce and Linda Staley coaching tree. That's my coaching tree.'

"And I think that says a lot about Brandon. It says a lot about his character, his values and who he is."

Back in 2003, Linda talked to me about football and her family: "Football is important to our whole family. Actually, we're pretty nuts about it."

That October day had been proof. While Linda was at home, Bruce was at Mercyhurst College where Brandon's twin brother Jason was a linebacker. It was Parents Weekend so he belonged there, but he wanted to know everything that was happening with Brandon, too.

"My husband and I had a phone call going and when Dayton was on offense, I'd hold my phone up to the Internet broadcast so Bruce could listen on his cell phone," she laughed. "I got pretty animated, so I don't know what he actually heard."

That spunk his mom showed that day was something Brandon would draw on four years later – in 2007 – when he was a grad assistant at Northern Illinois and a grapefruit-sized tumor was found on his right lung. By then he'd lost his mom and aunt to breast cancer and his high school coach to the disease as well, but his dad had overcome thyroid cancer and would do the same (recently) with prostate cancer.

Brandon was diagnosed with lymphoma and when the season ended he returned to Cleveland to undergo chemotherapy. He returned to NIU for spring football, then went back home to finish his six months of chemo.

When the next season began, he drove regularly to Chicago for six weeks of radiation.

His scheduled his treatments at 7 a.m. so he could get back to campus in time for afternoon practice.

"When I went through my cancer journey...I thought of it as a chance to really bring out the best in me," he said Thursday. "I think when you get to the other side of it, there is an energy, a strength. There is a feeling you can do anything you dream of.

"And that's just what I've been trying to do every day since."

'I never would have been able to do it alone'

"He's what I'd call a typical Dayton Flyers football player," said Mike Kelly, who was UD's celebrated head coach back then and today is an assistant athletics director at the school. "He came from a smaller school, was multi-talented and an outstanding student."

After a stellar career at Perry High School, he was redshirted his first year at UD and the following season he was a backup. Finally, in his third year – that 2003 season – Staley won the starting job and guided the Flyers through a 9-2 campaign.

In 2004, the Flyers had added Kevin Hoyng from Coldwater. He'd go on to become the program's all-time leader in career passing yards completions and touchdowns, but that season he and Staley split the starting duties. Although he graduated after that season, Staley still has a year of eligibility left.

"He knew he was going to be in a serious battle with Kevin, but we probably would have played both of them again," Kelly said. "Like any young man, he wanted the spot himself, but we couldn't guarantee that."

He decided to transfer to Mercyhurst, whose quarterbacks' coach was former Flyers assistant Joe Lombardi, now the QB coach of the New Orleans Saints.

It hadn't been easy for Staley to leave Dayton, especially because of the way people reached out to him when his mom died.

"We brought two busloads of players – maybe 50 or 60 guys – up to the funeral," Kelly said. "It was a very emotional time for Brandon and his family."

Staley reflected on that Thursday: "I never would have been able to do it alone."

But in going to Mercyhurst, he became the starting quarterback, got to play with his brother and was a lot closer to his dad since Perry was just 70 minutes away from the Erie, Pa. campus.

His dad had been a longtime high school coach and that's something that always intrigued Brandon.

"I started drinking coffee in the first grade and reading the sports page," he laughed. "I wanted to be just like my dad."

'The best teacher I've ever seen'

During spring football drills in 2003, Staley registered the highest vertical jump on the UD team. And in landing now with the Chargers, it's evident he hasn't lost his hops as a coach.

"I've been around for three decades coaching and every once in a while a young, bright guy who sees the game globally comes around," Ed Donatell, the Denver Broncos defensive coordinator and a two-time Super Bowl winner, told the Denver Post. "(Staley) sees offense, defense, special teams and he knows how they work ... It's an extraordinary job of teaching (to get the Rams defense atop the NFL.) He's a young, bright mind that sees it all and can communicate with people."

After starting out as a defensive assistant at Northern Illinois, Staley became a defensive line and special teams coach at D-III St. Thomas University in Minnesota, then spent two seasons at Hutchinson Community College in Kansas and year as a grad assistant at Tennessee.

In 2013 he was hired as the defensive coordinator at John Carroll. He made a one-season detour to James Madison, then returned to John Carroll. In 2016, he planned to join JCU coach Tom Arth at Tennessee-Chattanooga when Vic Fangio of the Chicago Bears called.

Two seasons later he followed Fangio to Denver and last season he was hired by McVay, whose granddad, John McVay, had been the Flyers coach for eight season in the 1960s and '70s and later, as San Francisco's VP and director of football operations, helped lead the 49ers to five Super Bowl titles.

"I hardly know anything about professional football, but what amazes me is it's such a tight knit group of people," Kelly said. "There's a lot of networking."

And the Dayton Flyers are now a part of that network. When he was 30, Sean McVay – who went to Ascension School in Kettering – became the youngest head coach ever in the NFL. At 33, he was the youngest Super Bowl coach.

Part of his grandpa's staff at UD was Jim Gruden, whose son Jon would be a back-up quarterback for Kelly's UD teams in the 1980s and later won the Super Bowl as the Tampa Bay Buccaneers coach. He now coaches of the Las Vegas Raiders.Before him, Chuck Noll, the former Flyers lineman of the 1950s, won four Super Bowls as the Pittsburgh Steelers head coach and is enshrined in the Pro Football Hall of Fame.

Jon Gruden now has Austin King, a former Flyers assistant, on his staff. And this evening former Flyers' center Terry Heffernan will help coach the Buffalo Bills line in the AFC title game against Kansas City.

Thursday somebody noted to Staley that he'd now be facing fellow Flyer Gruden twice a year in the AFC West. While he praised Gruden – "he's as good of a football coach as there is " – he also got in a puckish tweak: "We were both quarterbacks at Dayton, but I'll tell you that I was a little better quarterback than he was."

The Chargers hired him because of the way they believe he'll relate to his players and Staley was quick to give props to his mom for that:

"She was the best teacher I've ever seen. She had an amazing ability to listen. People just felt they could be themselves with her. She could really bring out the best in them ... I think seeing that up close when I was a kid, I saw the power in that. And certainly I've tried to embody a lot of that now as a coach.

"So even though my mom's not here, she's with me."

Once he lifted her. Now she lifts him.

Los Angeles Chargers' new coach Staley played quarterback for Mercyhurst University

By Mike Copper Erie Times-News January 23, 2021

Mercyhurst University football coach Marty Schaetzle likes to have his former players speak to current ones.

Schaetzle, who's run the Lakers' program since 2002, said it provides them a sense of what's possible to achieve once their playing days are done

Brandon Staley, a quarterback for the 2005 Lakers, was among those who talked via teleconference to members of the 2020 team last spring.

Staley did so as the then-new defensive coordinator for coach Sean McVay of the Los Angeles Rams.

"It was nice for the players to hear about the challenges Brandon was having with COVID-19, while at the same time trying to install a defense around All-Pros like (Aaron) Donald and (Jalen) Ramsey," Schaetzle said. "I liked it because I think he realized we (Mercyhurst's coaches) were having the same sort of issues. I know our players certainly appreciated hearing him on that call."

The Lakers didn't know it at the time, but they were conversing with the same Brandon Staley who would go on to be hired by the Los Angeles Chargers as their new head coach last week. He'll take over SoFi Stadium's other NFL tenant as he leaves the Rams.

Schaetzle said he texted Staley, who turned 38 last month, throughout the Rams' 2020 season, which ended with their loss at Green Bay during last weekend's NFC divisional playoff round.

Schaetzle does hope to speak with Staley once the Perry, Ohio, native is better situated in his new job.

"This is exciting for our whole program," Schaetzle said, "but I think the most fun for me has been to see Brandon's former teammates being excited for him on social media. He played with a special group of athletes on the 2005 team. The seniors were part of my first (recruiting) class. They've all been very successful in their professions, and this is just another guy doing a great job in his profession."

Staley takes over for Anthony Lynn, whom the Chargers fired after they missed the playoffs their past two seasons. However, they seem positioned to have a better future based on the 2020 performance of rookie quarterback Justin Herbert, who set numerous NFL rookie passing records.

Staley's background could benefit Herbert, the sixth overall pick in last year's NFL draft.

Road to Mercyhurst

Staley played for Dayton (Ohio) University, where he started at quarterback for the Division I Flyers in 2003-04. He had one season of eligibility left when he graduated and, knowing twin brother Jason also had one season left with the Mercyhurst football team, joined the roster as a graduate student.

The Lakers, then members of the former Great Lakes Intercollegiate Athletic Conference, finished 2005 at 3-7 overall. Their losing record was due in part to a rash of injuries that included starting quarterback Mitch Phillis.

Staley dutifully filled in behind center when needed. He passed for 744 yards and six touchdowns and ran for another 173 and one score

"The greatest thing he did that year was he came in on a team with fourth-year seniors," Schaetzle said. "They had something among themselves, but Brandon managed to fit in immediately. He understood the big picture, with some help from Jason. He amazed everybody.

"That's when I could tell he could do very well in (the coaching) profession because he knew about relationships."

Illness and adversity

Staley has gone from backup quarterback at a Division II program to NFL head coach before the age of 40.

While Staley's ascension was relatively swift, it wasn't without personal adversity.

Cancer has been an ominous presence throughout most of Staley's life. His mother, Linda, died from breast cancer in 2004 and his father, Bruce, recently recovered from prostate cancer.

Brandon Staley also is a cancer survivor. He was a graduate assistant at Northern Illinois in 2006, the year after he played for Mercyhurst, when he was diagnosed with Hodgkin's lymphoma.

Staley discussed his family's plight during the Chargers' news conference Thursday.

"When I went through my own cancer journey, six months of radiation, I looked at it as a chance to compete," he said. "I thought it was a chance that could really bring out all the best in me. I think when you get to the other side of it, there's an energy. There's a strength. There's a feeling that you can do anything that you dream of, and that's what I've been trying to do."

Staley's initiative saw him rise from Division III assistant to NFL head coach in five years. He was the defensive coordinator for Ohio's John Carroll University when he was hired to coach the outside linebackers for the 2017 Chicago Bears.

Staley held that same position with the 2019 Denver Broncos. Despite the small coaching sample size, McVay heard enough talk and saw enough game video to hire him as the Rams' defensive coordinator for this past season.

Under Staley's guidance, the Rams led the NFL in total defense, passing defense and scoring defense.

Now, it's Staley who will do the hiring and fill out a staff for the 2021 Chargers.

Switching sides

Schaetzle said it's not as unusual as it sounds for someone who competed on one side of the ball as a player to excel at coaching on the other.

That Staley was a quarterback but made his rise through coaching ranks mostly on defense more plausible.

"There are certain positions in other sports, be it a point guard (in basketball) or a catcher (in baseball), where you need to understand the game as much as possible to be successful," Schaetzle said. "Playing quarterback all those years, Brandon probably built up an understanding of defenses and what gives (offenses) problems. There's no doubt that helped him, especially in his college (coaching) career."

As for Staley fulfilling his goal of becoming an NFL head coach, Schaetzle was unsure if that would happen.

But he also guessed, based on his one season at Mercyhurst, there were few reasons why it couldn't.

"Brandon was doing a very good job coaching at the Division III level," Schaetzle said, "but he made up his mind that he wanted to give coaching in the NFL a shot. Once he got in with Chicago, it didn't surprise me that he would be successful at that level. The key is always to get that break.

"Brandon had it in him because he has such passion for the game."

Los Angeles Chargers coach Brandon Staley makes sure to connect with QB Justin Herbert

By Shelley Smith ESPN.com January 21, 2021

New Los Angeles Chargers coach Brandon Staley made sure he didn't take too long to introduce himself to quarterback Justin Herbert, but priorities are priorities.

"I called him on my way back home," Staley said about who he contacted first when he learned Sunday that he would be the Chargers' head coach. "I promise I called [wife] Amy first, but then I called Justin because I wanted him to hear my voice. And I wanted him to know about my family ... and then I just wanted to listen for a little bit. Wanted him to hear my energy, maybe see a little bit of vision of what I have for what we want to get accomplished together."

The 38-year-old Staley said he FaceTimed with Herbert on the way to the Costa Mesa facility Thursday for the introductory news conference "because I wanted him to see us before our big day."

Staley was the coordinator for the Los Angeles Rams' top-ranked defense. And while he wouldn't go into specifics as to what he's looking for in an offensive coordinator or offensive scheme, the former college quarterback has an understanding of what it takes on both sides of the ball.

"I'm looking for somebody with character and capacity and that can lead our staff and be part of our vision for how to get the best out of our players."

Staley did say he would be making the defensive calls and hopes to have a staff in place "in a few weeks"

Chargers general manager Tom Telesco was asked why he hired a guy with so little NFL coaching experience, including zero on the offensive side.

"Having his background, coming up in high school and college on offense. I think that helps," Telesco said. "I'm watching the Baltimore and Buffalo playoff game and one coach [Sean McDermott] had a defensive background and the other [John Harbaugh] had a special-teams background. And they both have young quarterbacks and they're both doing very well.

"There are different ways to do this," said Telesco, adding that Staley's brain is "very sharp."

Chargers' new coach Staley looking to connect with Herbert

By Joe Reedy Associated Press January 21, 2021

COSTA MESA, Calif. — Brandon Staley's first phone call after he accepted the Los Angeles Chargers head coaching job Sunday was to his wife, Amy. His second was to franchise quarterback Justin Herbert.

On Thursday, right before he was formally introduced as the 17th head coach in franchise history, Staley and his family video chatted with Herbert.

"You have to earn the players' trust and there's not a bigger person whose trust we need to earn than Justin's," Staley said.

The 38-year old Staley becomes a head coach after one season as the Los Angeles Rams defensive coordinator and only four years as an NFL assistant. He also fills what was considered by many to be the most attractive of the seven head coaching openings this offseason. There is plenty of talent on both sides of the ball, including Herbert, who is favored to win AP Offensive Rookie of the Year honors.

Staley replaces Anthony Lynn, who was fired on Jan. 4, two years after the Chargers reached the AFC's divisional round. Los Angeles posted two straight losing years, including 7-9 this past season.

It is also not lost on Staley that his rapid rise from being a defensive coordinator at Division III John Carroll to leading an NFL franchise in five years is a surprise.

"It doesn't make sense to a lot of people. I know that, but every day that I was coaching at John Carroll, James Madison, Hutchinson Junior College, I was envisioning going against Tom Brady or Aaron Rodgers or Russell Wilson," he said. "I was studying the NFL and trying to become as good as I could be to compete in this league, because that was always a dream of mine, and I think that those experiences have uniquely shaped me."

General manager Tom Telesco said that even though Staley might be lighter compared to others in NFL experience, his strength in other areas more than made up for it. Even though Staley has coached defense for 15 years, including 11 in college, he did play quarterback at the University of Dayton.

Telesco also said the one quality that stands out about Staley is his maturity.

"There were no buzzwords, no platitudes. It was just very to the point. A lot of substance was answered, so that really stood out," Telesco said. "You would also like to have a high level teacher and communicator. You're seeing the communication part right now. You'll see the teacher part more and when we get on the grass."

Telesco added that Staley's staff might include an assistant with head coaching experience to help in the transition. When it comes to Staley's on-field vision, he is looking to create an offense that plays to Herbert's strengths. Herbert set a rookie record with 31 touchdown passes in 15 starts as well as having eight 300-yard games,

"We don't want to impose a system on him, but create one for him that uniquely shapes to his skill set because he is unlike anybody in the NFL, you know he's his own person," Staley said. "I think that my background as a player, my background as a defensive coach, I think that we'll be able to shape that in a really special way. I was so excited to convey in the interview, and the specifics of that were a real highlight for me."

Staley is also hoping to apply the same agility and flexibility to his defense. He said he will continue to call the defense despite being the head coach.

"I think that's what I wanted to express in the interview is that we want to put people in conflict," he said. "We want to use multiple groupings to take advantage of our players. We want to play with different tempos to put teams in a real bind. People talk about complimentary football, you know, that's how you do it is you have offense, defense, and the kicking game as mirror images of one another."

Staley is the third assistant under Rams coach Sean McVay to get an NFL head coaching job, joining Green Bay's Matt LaFleur and Cincinnati's Zac Taylor.

He was one of six candidates to interview. The Chargers also interviewed offensive coordinators Brian Daboll (Buffalo), Eric Bieniemy (Kansas City), Jason Garrett (New York Giants) and Joe Brady (Carolina), as well as Indianapolis defensive coordinator Matt Eberflus.

Telesco and Staley are hoping to fill the coaching staff within the next couple weeks. Staley was hoping to interview Rams offensive coordinator/quarterbacks coach Kevin O'Connell, but the request was blocked because it is considered a lateral move. Pep Hamilton was the Chargers quarterbacks coach this past season and has been in the running for offensive coordinator openings throughout the league.

Brandon Staley, Chargers coach? Those who know him know why he 'skyrocketed' to top

By Jeff Miller Los Angeles Times January 18, 2021

To understand how quickly Brandon Staley reached the status of Chargers coach, consider this:

The team has been in Los Angeles longer than he has been in the NFL.

Staley joins the Chargers after only four years in the league and one season as a coordinator. He coached outside linebackers in Chicago and Denver before overseeing the Rams' No. 1ranked defense this season under Sean McVay.

"I knew that he could be a D-coordinator," said cornerback Chris Harris Jr., who played in Denver until joining the Chargers this season. "I knew that he should be a D-coordinator. But just to see how fast he's skyrocketed, I mean, that's pretty amazing."

Harris spent nine years with the Broncos, including 2019 when Staley was on Denver's staff. He praised Staley's football knowledge, willingness to listen to players and ability to build relationships. He predicted that teammates will love their new coach and called the situation "a great fit."

"I'm so happy, so excited for him," Harris said. "He's a guy who's very smart, knows the game of football. He took it to another level this year with the Rams. I'm excited to see what he can do with us."

Harris said he and Staley already have spoken, their discussion even going into detail about expected defensive scheme changes. With the Rams, Staley ran a 3-4 as opposed to the 4-3 the Chargers have been employing.

This is the first head coaching job at any level for Staley, 38, who spent 11 years as a college assistant before going to work for the Chicago Bears in February 2017. Six weeks earlier, the Chargers had relocated from San Diego.

During his first season as coach of the Rams, McVay was seven years younger than Staley is today. But by that point, McVay had been in the NFL as an assistant for eight years.

The man who gave Staley his first coaching job said he knew "from the word go" that Staley would be a success. But Joe Novak said no one on that 2006 Northern Illinois staff could have envisioned Staley becoming an NFL coach just 15 years later.

Even less likely, Staley's stops en route to the Chargers were rooted in anything but Power Five football conferences. Among other places, he worked at a Division III school in Minnesota and a community college in Kansas.

Staley established himself as a defensive coordinator with one season at James Madison, a Football Championship Subdivision school, and three at John Carroll, another Division III university.

"I knew he could be good," said Novak, who is retired. "I thought he had all the traits you're looking for. But to go from John Carroll to the Chargers in five years is pretty darn hard to do. I don't think you'll find anybody else who did that."

John Carroll is the school where Chargers general manager Tom Telesco played in the 1990s. Telesco and the Chargers selected Staley from a group of candidates with much more NFL experience, mostly as coordinators. The team also interviewed Jason Garrett, who spent 9½ years as Dallas' coach.

In the end, the Chargers opted for the choice they must believe has more of an NFL future than an NFL past.

The move to hire Staley on Sunday night was met with surprise around the league, in part because Buffalo offensive coordinator Brian Daboll was believed to be a favorite for the position, but also given Staley's relative inexperience. He was a candidate for the openings that remain in Philadelphia and Houston but instead landed a job considered to be one of the most attractive of this hiring cycle.

Staley spent his first three seasons in coaching as a graduate assistant working with the Northern Illinois defense. As a player, he was a quarterback, first at Dayton and then at Division II Mercyhurst University in Pennsylvania.

That combination of knowledge on both sides of the ball is expected to be vital for Staley as he moves into the unfamiliar position of overseeing an entire team.

"He's going to be so easy to work with," Novak said. "The players will love him. And he can coach too. That's a nice combination. He knew back at NIU where he was headed. You don't always find that in people that age."

With the Rams, Staley was armed with All-Pros in lineman Aaron Donald and cornerback Jalen Ramsey. His defense finished first in the NFL in points and yards allowed.

Harris explained that the more impressive thing Staley did this season could be seen in the performances of the other Rams, those defenders who emerged unexpectedly.

"They have a lot of talent over there," Harris said. "You know what you're going to get out of Ramsey and Donald. But you have a lot of noname players, guys that you've never even heard of, who made a lot of plays on that team too."

Staley is scheduled to meet with the media Thursday for the first time since accepting the job. Along with reaching out to his new players, he is assembling his staff, one that could include current offensive coordinator Shane Steichen, though no announcement has been made.

Multiple reports Monday indicated Staley would be hiring Las Vegas' Frank Smith to be his run game coordinator. Smith has been the tight ends coach for the Raiders the last three years.

Novak said Staley's lack of ego will allow him to bring in assistants who can best supplement his skill-set. He said Staley's personality and energy will be infectious and effective. "You spend a half-hour with him and you'll know what I'm talking about," Novak said. "You just know. With that kid — he's still a kid to me — you just know. He's got all the qualities."

Chargers head coach Brandon Staley is still in his heart a Perry Pirate

By Jeff Shudel The News-Herald (Willoughby, Ohio) June 16, 2021

Get out the welcome banners; Brandon Staley is headed home for the first time in two years.

Staley's feet and head are in California as the first-year head coach of the Los Angeles Chargers. His heart is where it has always been — Perry, Ohio.

Staley, a graduate of Perry High School and the University Dayton, exudes enthusiasm when he is in front of his players and when he is in front of the media, as he was on Zoom June 16 when the Chargers wrapped up their mandatory minicamp.

Most of the questions directed to Staley were from beat writers covering the Chargers, but the 38-year-old former John Carroll defensive coordinator also took time to talk about his roots and the influence the late Bob Ritley had on him as the Perry head coach. Staley played quarterback for the Pirates.

"Coach Ritley was a special, special man," Staley said. "I don't think I ever met a player, a teacher, a coach or someone that had contact with him that didn't revere him.

"When you were in the presence of him you felt different. You felt special. He had that special way about him. He got the essence of football. He got the essence of teaching. I think that's why we all loved playing for him so much. He had the same staff for over 20 years."

The more Staley talked about the Perry days, the more excited he became.

"All of us that were fortunate enough to go to school there, we all played for the same coaches. We had a lot of stability, a lot of continuity growing up.

"Certainly, I was able to see what a head coach should look like — a leader. A person that not only was a great football coach, but the type of leader and connector within the community. He could have a conversation with anybody and you would feel better about yourself.

"Certainly, I miss him. I've been able to keep in contact with his wife and son Tim, who was a heck of a player growing up. He played at the University of Akron.

"There's nothing like home. That place means a lot to me. I'm actually going back there for the first time in two years in a couple days. Coach Ritley meant an awful lot to me."

Staley has not stayed in one place long since his coaching career began in 2006 as a graduate assistant at Northern Illinois. He made stops at St. Thomas in 2009 (defensive line coach/special teams coach), Hutchinson in 2010-11 (associate head coach/defensive coordinator), Tennessee in 2012 (graduate assistant) John Carroll in 2013 (defensive coordinator/secondary coach), James Madison in 2014 (defensive coordinator/linebackers coach) and then back to John Carroll in 2015-16 as defensive coordinator/secondary coach to end his college coaching gigs.

Staley coached the Bears outside linebackers in 2017-18 and the Broncos outside linebackers in 2019

It was impossible for Chargers general manager Tom Telesco (a John Carroll graduate) to not take notice, considering in 2020 Staley was defensive coordinator of the Los Angeles Rams, who finished with the top-rated defense last season.

"He's a genius," Rams cornerback Jalem Ramsey told Sports Illustrated when the Chargers hired Staley. "He's smart. He knows how to use his players, and works well to put his players in position to make plays or have impact on the game.

"He knows how to get the best out of people. He knows how to calm people down and keep us going throughout the games. I just think he's great. There's literally nothing negative I can say about him. I think he would be an amazing head coach."

The second stint with John Carroll was the launching point for the success that followed, Staley said on the Zoom call. The 2016 team beat Baldwin-Wallace, 17-10, in a defensive struggle in the second game of the season. The Blue Streaks went on to beat powerhouse Mount Union and then won three games in the Division III playoffs before bowing out in a national semifinal at Wisconsin-Oshkosh, 10-3.

"Anybody that knows me knows John Carroll is the place that really shaped me," Staley said. "I think that's where I discovered myself as a leader and a coach. I kind of hit a sweet spot there.

"The people at John Carroll — that place — the players, the coaches, the administration, the professors — that campus community meant a lot to my wife and me. Those players are a big reason why I'm here today. There are too many to name, but that experience with (then John Carroll head coach) Tom Arth was one of those really impactful experiences for me. That's where I really found my rhythm as a coach.

"That team we had in 2016 was the best team in school history. It's one of the best defenses I've ever been a part of. That whole process started in 2013. The 2016 team was the end of the run we had. It's such an example of what you can do when you have special people in place."

If all goes well with the Chargers, Staley's nomadic life as a football coach is at an end.

JOE LOMBARDI

Chargers offensive coordinator Joe Lombardi believes the wait was worth it

By Gilbert Manzano Orange County Register August 7, 2021

COSTA MESA — Chargers offensive coordinator Joe Lombardi has noticed the close friendship between quarterbacks Justin Herbert and Chase Daniel and compared them to the 1988 comedy film "Twins."

Herbert and Daniel are an odd pairing visually because Herbert is six inches taller, but they complement each other as quarterbacks, according to Lombardi.

It's a perfect pairing between an emerging starting quarterback and a vastly experienced backup.

"You know, it's really like having another coach in the room," Lombardi said about Daniel, a 13-year veteran. "It kind of looks like Arnold Schwarzenegger and Danny DeVito in 'Twins' when they're standing next to each other, but it's great having them."

The quarterbacks are one of many reasons why Lombardi decided to join the Chargers this year as the offensive coordinator.

Lombardi waited five years before returning as a play caller because he wanted the perfect situation to redeem himself after a short stint as the Detroit Lions' offensive coordinator in 2014 and 2015.

With a star quarterback in Herbert, a revamped offensive line with an All-Pro center in Corey Linsley and an abundance of playmakers with wide receiver Keenan Allen and running back Austin Ekeler, the Chargers qualified as a perfect situation for Lombardi from a personnel standpoint, but it was his close relationship with Chargers coach Brandon Staley that got him to leave New Orleans after five years as their quarterbacks coach.

Lombardi coached Staley in college when Staley was the quarterback for Mercyhurst University in 2005.

"I really enjoyed my time in New Orleans and was happy there, but you know, my history with Brandon and this organization, I was real excited for the opportunity," Lombardi said. "I've got a lot of experience with (Chargers offensive line coach) Frank Smith from our time in New Orleans. So it's been very seamless, and it's a good group."

Lombardi was familiar with the Chargers' roster after the Saints' scrimmages against the Chargers in Costa Mesa between 2017 to 2019. He got a close look at Allen, who's regarded as one of the best route runners in the NFL.

"As advertised," Lombardi said about working with Allen. "There's not better. He's just always open, just one of those guys. Even when you look at the script and you look at the defense versus the route, and you think, 'Oh, they'll probably have him covered,' but they don't necessarily. He's just a fun guy to be around. He's always positive and has good energy. It's been great."

Allen compared Lombardi's offense to what former Chargers offensive coordinator Ken Whisenhunt ran with quarterback Philip Rivers. He said it's an elevated version of the West Coast offense, one that will allow him to play more freely.

"Just a step up where I'm allowed to play free and play my game," Allen said. "The fact that I was in that offense and with Phil for so long, I'm able to translate it into this offense."

Lombardi said his new offensive system will be a blend from what he ran with the Saints for many years, but with heavy input from Staley, Smith and quarterbacks coach Shane Day.

Lombardi said it didn't work in Detroit with quarterback Matthew Stafford and wide receiver Calvin Johnson because he was focused on replicating Sean Payton's system with the Saints.

With another opportunity to call plays, Lombardi is allowing his perfect situation to have plenty of say in building the Chargers' offense.

New Chargers coordinator Joe Lombardi looks to build offense around Justin Herbert

By Jeff Miller Los Angeles Times January 26, 2021

His first shot as an NFL offensive coordinator lasted 23 games.

Joe Lombardi now has a second chance and plans to apply a lesson learned in 2014-15.

"Just having the flexibility to adjust a little bit better maybe than we did back then," he said Tuesday in a videoconference. "That's the biggest thing, just the flexibility to adjust as things aren't like you're used to them being."

Lombardi, 49, was hired this week by new coach Brandon Staley to oversee a Chargers offense that features one of the NFL's bright young quarterbacks in Justin Herbert.

Seven years ago, he joined Jim Caldwell's staff in Detroit for a tenure that turned out to be rocky and failed to meet expectations. Lombardi was fired seven games into the 2015 season.

He had spent the previous seven years with New Orleans, first as an offensive assistant and then as quarterbacks coach. Lombardi suggested Tuesday that he had become too rutted in the Saints' way of operating.

His two Lions teams had a difficult time running the ball and in pass protection, which led to Matthew Stafford struggling despite the presence of receivers Calvin Johnson and Golden Tate.

After being dismissed by Caldwell, Lombardi returned to New Orleans, where he spent five more seasons as quarterbacks coach before the Chargers called.

Now, he's in a position where, like Staley last week, he's touting the idea of building a scheme around Herbert rather than forcing the quarterback into a predetermined system.

"I'm comfortable with whatever our guys are good at," Lombardi said. "Man, if it's something the quarterback thrives in, then that's what we're going to want to do."

For Herbert, Lombardi explained that could mean more up-tempo and no-huddle next season. The Chargers tried both this season but with no sustained commitment.

In college, Herbert flourished in an offense that never huddled and operated almost exclusively from the shotgun. Lombardi said he will go back to Herbert's days at Oregon to tap into what the 22-year-old does best.

"He's got a skill set that is elite," Lombardi said. "It appears there's nothing he can't do. He's got an incredibly strong arm, good accuracy. He's very athletic. Sounds like he's a real smart guy that's a good leader." Along with directing the Chargers' offense, Lombardi is expected to continue developing Herbert after a season that made him the favorite for the NFL's offensive rookie of the year award.

Having spent 12 of the previous 14 years working with Drew Brees, Lombardi said the future Hall of Famer's commitment to detail and exhaustive preparation are two qualities be can pass along to Herbert.

He said that in New Orleans, Brees' influence could be seen in the Saints' other quarterbacks, specifically how they followed his example. He called Brees' traits "coachable."

Lombardi's familiarity with Herbert dates to preparation for last year's draft. He said he began paying closer attention during the season as Herbert gained league-wide exposure by the week.

The Chargers lost to Saints in mid-October, 30-27, in overtime. Herbert finished 20 for 34 for 264 yards and four touchdowns, an effort Lombardi noticed even as he was more focused on Brees.

"I've seen enough to know I've got no questions about his abilities," Lombardi said. "If you lined up all the quarterback skill sets in the NFL, he'd be at the very top with a couple guys."

After a season in which the Chargers offense on occasion lacked aggressiveness, Lombardi said that although game situations sometimes dictate otherwise, he leans toward leaving the offense on the field if there's an opportunity.

"I always say, 'What would I want if I'm on the other sidelines?' "Lombardi said. "I always feel like when a team's going for it on fourth down [it's] like, 'I wish they were just punting it.' So, yeah, I'm a big fan of going for it on fourth down."

Lombardi said he was drawn to the Chargers' job mostly because of his relationship with Staley. In 2005, both were at Mercyhurst University, Lombardi as offensive coordinator and Staley as quarterback.

He also said he is not surprised Staley received a head coaching job after only four seasons in the NFL. Lombardi recalled a conversation the two had a few years ago about Staley making it to the league as a coach.

"I said, 'Look, you'll get your chance, and I bet you you'll be a head coach in five years,' "Lombardi said, smiling. "Pretty sure I called that one a long time ago."

Chargers' Joe Lombardi eager to build an offense around Justin Herbert

By Gilbert Manzano Orange County Register January 26, 2021

Brandon Staley observed from the back of the room while Joe Lombardi instructed the New Orleans Saints' quarterbacks, including Drew Brees.

Nearly 12 years before Staley asked Lombardi to be his offensive coordinator with the Chargers, Lombardi invited his former quarterback turned coach to a training camp visit as the Saints embarked on their Super Bowl season of 2009.

"I'd bet you that he's watched every single game we've played on offense here in New Orleans since then," Lombardi said Tuesday about Staley, who at the time coached defensive linemen and special teams at St. Thomas, a Division III program in Minnesota. "Just (Staley's) familiarity with me and what we've done here (in New Orleans), it makes it such an easier transition."

If Lombardi's guess about the recently-hired Chargers head coach is true, then Staley has watched more than 160 Saints games from the past decade.

On Monday, Staley hired Lombardi as the Chargers' new offensive coordinator. Lombardi spent 12 seasons on Sean Payton's coaching staff during two stints in New Orleans — 10 overall as the quarterbacks coach, including the past five seasons.

Lombardi, 49, said he had interest in other coaching jobs since the Detroit Lions fired him as the offensive coordinator in 2015, but he wasn't going to jump at any opportunity. It needed to make sense and familiarity was important to him.

Staley, 38, was Lombardi's quarterback for one season at Mercyhurst University in 2005, when Lombardi was the offensive coordinator.

"Brandon, No. 1," Lombardi said when asked why the Chargers' opening was the right fit. "How well I know him and I think how well he knows me. ... Not to mean that we're going to copy (the Saints' offense), but just coming from a common background of football, to be able to get things started. As he is in the beginning of putting a staff together, what he is looking for, it all lines up with the way that I think.

"Sean Payton often says that he is more interested in compatibility first before he thinks about capability. I just think that the compatibility of what Brandon is building here is going to be second-to-none."

Lombardi will likely incorporate some parts of the Saints' offense to form the right scheme for quarterback Justin Herbert and the rest of the Chargers' offense, but he knows the importance of flexibility.

Lombardi said a reason why his stint with the Lions didn't work out was because he forced the Saints' offensive system instead of using it as a starting point to build off players' strengths. The Lions finished 11-5 during Lombardi's first season in 2014, but the offense based on short passes, timing and precision produced mixed results for quarterback Matthew Stafford and a Lions team that ranked 19th in total offense. It got worse the following season and the Lions fired Lombardi after a 1-6 start.

"The biggest thing is just being able to be more flexible," Lombardi said about what he learned the most as a first-time play caller in Detroit. "Spending so much time in New Orleans and doing things one way, you kind of get used to that. When you're put into a new situation where the schedule is different, and maybe you're around coaches that weren't used to doing things the way that you were used to, just having flexibility to adjust a little bit better maybe than we did back then.

"That's the biggest thing, just the flexibility to adjust when things aren't the way that you're used to them being."

Staley has only coached in the NFL for four seasons, but he's had plenty of success by prioritizing players' strengths over schemes. Lombardi said he is eager to form an offensive coaching staff with Staley.

Lombardi wants coaches from other offensive schemes to provide different perspectives, which will be vital for Herbert's development after a dynamic rookie season.

"He's got a skill set that's elite," Lombardi said about Herbert. "It appears there's nothing that he can't do. He's got an incredibly strong arm, good accuracy and he's very athletic. Sounds like he's a real smart guy that's a good leader. He just checks all the boxes."

Lombardi said it's too soon to reveal what the Chargers' offense will look like in 2021, but he said Staley wants tempo.

With Herbert's downfield accuracy, and Staley looking to play off his quarterbacks' strengths, Lombardi will likely call many deep shots, but he understands what type of weapons Herbert has.

Wide receiver Keenan Allen, running back Austin Ekeler and tight end Hunter Henry thrive with uptempo passes, a staple of the Saints' offense since Payton took over in 2006. The Chargers' trio had a similar style with quarterback Philip Rivers before Herbert took over in 2020.

Allen had an instant connection with Herbert, but Henry and Ekeler, one of the best pass-catching running backs in the NFL, often got lost when the rookie quarterback was looking upfield for wide receivers Mike Williams, Jalen Guyton and Tyron Johnson.

It will be up to Lombardi and Staley to find the right balance to utilize all of the Chargers' skill players.

Lombardi has shown he's able to evolve around his Saints quarterbacks in recent years. He's worked with quick passers Brees and Teddy Bridgewater, aggressive quarterback Jameis Winston and athletic quarterback Taysom Hill. Watching how Payton changed the Saints' offense from Brees as the focal point to wide receiver Michael Thomas and running back Alvin Kamara as the centerpieces, will likely help Lombardi in his second opportunity as an offensive coordinator.

Lombardi said it's important to have a balanced offense, which scared some Chargers fans on social media, but he reiterated the importance of using Herbert's strengths as a passer.

"I think it's important to have some balance," Lombardi said. "But when you have a quarterback as talented as Justin, you want to let him throw the ball when it's appropriate. That's for sure."

Herbert had a historic rookie season under prior head coach Anthony Lynn, but the coaching staff was often criticized for conservative play calling and not taking enough chances on fourth down. Lombardi wasn't as cautious in his response when asked about possibly going for it more on fourth downs.

"I'm a big fan of going for it on fourth down," Lombardi said. "I know all the data analysis says that we are probably not aggressive enough as NFL coaches. I'm in favor of moving in that direction."

Chargers' Lombardi hoping to make most of second chance

By Joe Reedy Associated Press January 26, 2021

COSTA MESA, Calif. (AP) — Joe Lombardi is hoping that his second stint as an offensive coordinator goes better than the first.

Lombardi, who accepted the Los Angeles Chargers coordinator opening over the weekend, said on Tuesday the biggest thing he learned from his first opportunity in Detroit was that he needs to be more flexible when assessing his personnel and their abilities. Lombardi went to the Lions in 2015, but was fired seven games into the following season.

"Spending so much time in New Orleans and doing things one way, you kind of get used to that," he said. "When you're put into a new situation where the schedule is different, and maybe you're around coaches that weren't used to doing things the way that you were used to, just having to flexibility to adjust a little bit better, maybe, than we did back then."

Lombardi comes to Los Angeles after a second stint in New Orleans, where he was the quarterbacks coach for five seasons. Twelve of his 14 seasons as an NFL assistant have been with the Saints.

Chargers head coach Brandon Staley and Lombardi have worked together before, but in a player-coach capacity. Lombardi was the offensive coordinator and quarterbacks coach at Mercyhurst College in 2005, when Staley transferred from Dayton to play with his twin brother. Jason.

Staley, who was hired as coach on Jan. 17, said Lombardi's experience with the Saints should prove invaluable.

"You think about the relationship he has with Drew Brees and having a front-row seat to that relationship. It's huge," Staley said. "And then obviously partnering up with Sean Payton — one of the best offensive coaches in the NFL, really one of the best coaches period — that experience is invaluable."

Lombardi said the biggest thing he gained from Brees is being exact on details and that other things, such as how to communicate with the receivers, is coachable.

The first task for Lombardi will be trying to create a system that further showcases quarterback Justin Herbert, who passed for 4,336 yards and a rookie-record 31 touchdowns this past season.

Lombardi said he hasn't spoken to Herbert yet, but that he has reached out to him after finally getting his number. Lombardi scouted Herbert leading up to last year's draft and had a chance to see him in person when the Chargers faced the Saints.

"I've seen enough to know that I have no questions about his abilities," said Lombardi about Herbert. "I mean, if you lined up all the quarterback skillsets in the NFL, he'd be at the very top, with couple of guys. Like I said, the sky's the limit with what he's able to do."

In discussions with Staley, Lombardi said they are looking to have an up-tempo offense. The Chargers were ranked ninth in the league in total offense, including sixth in passing. While they have a solid array of skill position players — including running back Austin Ekeler along with wide receivers Keenan Allen and Mike Williams — the Chargers have struggled to build an offensive line and have lacked depth because of key injuries.

"Look, I'm comfortable with whatever our guys are good at. If it's something that the quarterback thrives in, that's what we're going to want to do," Lombardi said.

RENALDO HILL

Chargers' new defense leader Renaldo Hill is wellcoordinated with Brandon Staley

By Jeff Miller Los Angeles Times January 27, 2021

They spent the 2019 season together in Denver, as in really together.

Renaldo Hill explained that his office was next to Brandon Staley's, and the two frequently swapped ideas.

"I think we probably spent more time in the other person's office just talking and game-planning than our own," Hill said Wednesday. "It was important to us."

They now are teaming up again, Staley as the Chargers' new head coach and Hill as his defensive coordinator.

Barely a year ago, they were position coaches for the Broncos. Staley worked with the outside linebackers and Hill the defensive backs. Neither has been in the NFL long, Staley only four seasons and Hill three.

But in 2021, they will combine efforts to oversee a defense led by Joey Bosa up front and Derwin James everywhere else.

Staley, who was hired away from the Rams after one year as their defensive coordinator, will call defensive plays during games while Hill manages the operation.

"We'll collaborate," Hill said. "[Staley has] always been open to listening and receiving. I'm looking forward to the opportunity. But, in the meantime, I definitely will lean on Staley and be able to sit back and learn."

The setup is similar to what they experienced in Denver, where head coach Vic Fangio has called the defense the last two years with Ed Donatell serving as coordinator.

The Chargers will be switching to a hybrid 3-4 scheme that is expected to present various fronts, often employs more defensive backs and emphasizes versatility.

"We want to uniquely shape it around our guys," Staley explained last week. "I think that's probably the hallmark of the way we play, that agility that we have to feature our premium players."

Under former coordinator Gus Bradley, the Chargers blitzed as little as any team. Though they are expected to bring extra pressure more in 2021, the Chargers don't figure to be blitz heavy.

Staley and the Rams ranked 19th in blitz percentage this season. Using a similar 3-4 system under Fangio, Denver finished in the bottom half of the NFL in blitzing in 2019-20.

Hill, 42, was drafted in the seventh round by Arizona in 2001 and had a decade-long career. His playing days ended when the Broncos cut him in late July 2011. During that summer, he met Chris Harris, an undrafted rookie cornerback the Broncos had signed out of Kansas. Harris was with Denver for nine years and now is entering his second season with the Chargers.

"I heard about some of the noise, that this young guy was flashing, making plays all over the field," Hill recalled, smiling. "And, you know, 10 years down the road he's still doing the same thing."

Hill's coaching tenure began in 2012 as a graduate assistant at Wyoming. Two years later, he was out of coaching and spent time visiting various college programs. He said he went to his alma mater, Michigan State, as well as Alabama, Utah and North Dakota State.

"I just wanted to continue to build while I was out of the game," Hill said. "I was always trying to find out how I could advance and move forward."

He got a job coaching defensive backs at the University of Pittsburgh in 2015 and spent three years there before reaching the NFL as an assistant with Miami. Hill was with the Broncos the last two seasons.

Now, he's a coordinator entering just his fourth year in the league and with a team that is transitioning to a new staff but has enough promise to be considered beyond rebuilding.

"It may have been a fast move up, but I felt like I was preparing myself," Hill said. "You have to say there was some luck there. But I'm thankful for every opportunity I've been in."

Though the Chargers have announced nothing officially, Hill indicated that Giff Smith, who has coached the team's defensive line the last five years, will remain on staff.

He also said Derrick Ansley and Tom Donatell will be joining the Chargers. Ansley had been the defensive coordinator at the University of Tennessee and Donatell, an ex-UCLA assistant, a quality control coach for Seattle.

The Chargers also have hired defensive line coach Jay Rodgers and Joe Barry, who is expected to be the defensive run game coordinator.

New Chargers DC Renaldo Hill excited to reunite with Brandon Staley

By Gilbert Manzano Orange County Register January 27, 2021

Brandon Staley and Renaldo Hill spent countless hours in each other's offices as defensive coaches on the Denver Broncos' staff to not only prepare for their 2019 opponents but for future offensive schemes they might face.

Planning ahead is why Staley, the recently hired Chargers head coach, decided to hire Hill as his defensive coordinator.

"Let's figure out some puzzles," Hill recalled Wednesday about his game-planning hours with Staley. "Let's find the new things that people are doing and let's attack them ... We're always looking for the next thing. How can we improve our defense?"

The two became close during their lone season together in Denver, with Staley as the outside linebackers coach and Hill as the defensive backs coach.

Hill remained in the same role with the Broncos this past season and Staley went on to be the Rams' defensive coordinator.

Now they'll reunite to use their past notes and brainstorm for the Chargers.

Staley will call the plays for the defense, but Hill said the new job intrigued him because he knows Staley will allow his heavy input on game days.

"I'm going to lean on (Staley) earlier in this process," said Hill, a first-time defensive coordinator.

"But I know he's always open to listen to ideas. And he has his own ideas, I have mine. But as a defensive staff, we'll definitely collaborate on all those and come up with the best for the guys, but he's always been open to listening and receiving. A lot of times you may be in rooms and it might not be received as well."

Hill, 42, played 10 NFL seasons as safety for the Arizona Cardinals, then-Oakland Raiders, Miami Dolphins and Broncos. He coached for college programs Wyoming and Pittsburgh before landing his first NFL coaching job with the Dolphins in 2018 as an assistant defensive backs coach.

Hill said Tampa Bay Buccaneers defensive coordinator Todd Bowles inspired him to become a coach when Bowles coached him with the Dolphins in 2008.

"The way his brain operated, that's something that I think we have a shared common," Hill said about Bowles.

"Always thinking from a different lens. He always talked to me about, 'You know this game. There will be a lot of people with a lot of experience.' It's good to pick up that experience from him and understand that they have something to offer, but don't sell yourself short on the things you know about this game as well."

Staley also noticed that potential in Hill, and referred to him as a "young superstar," according to Hill during the recruiting pitch.

Hill said this opportunity will help him learn how to coach defensive linemen and linebackers while still sharing his extensive knowledge to the Chargers' defensive backs.

Eventually, Hill wants to use this experience for bigger coaching roles and he believes Staley will allow him to grow as a coach with the Chargers.

"That's one of the first things that Staley mentioned is about putting guys in better positions in order to move up and advance," said Hill, a Black coach, when discussing the NFL's lack of diversity among coaches. "It just wasn't lip service.

"(Staley is) always talking with his staff about putting guys in position to move up, and I know that's something, once I step in that building, that'd be the game plan for not only myself but the rest of the staff."

Hill didn't get into specifics about how the Chargers will look defensively in 2021, but he stressed the importance of bringing pressure and disguising coverages, possibly from a Cover-2 scheme with two safeties downfield.

The Chargers rarely blitzed in the past four seasons with Gus Bradley as defensive coordinator. Bradley often utilized a four-man rush and used Cover-3 with a single-high safety.

"You have to bring those simulated pressures," Hill said. "You have to bring those five-man pressures as well as six. Obviously, you want to be able to mix those things in, but you also want to see how your personnel fits to all those things.

"But I think it's important to understand the personnel and how we want to operate, but I believe you have to bring pressure in this league. I believe you have to change it up and give these quarterbacks multiple looks. You also have to know who you're going against, because of the quarterbacks we have in our conference, they invite pressure."

Hill was likely referring to Chiefs quarterback Patrick Mahomes.

He's looking forward to game planning against him twice a year, along with the many other talented quarterbacks in the NFL.

Chargers' Hill eager for first shot as defensive coordinator

By Joe Reedy Associated Press January 27, 2021

COSTA MESA, Calif. (AP) — Renaldo Hill is getting his first opportunity to be a defensive coordinator, although he won't be thrown into the deep end of the pool just yet.

Los Angeles Chargers coach Brandon Staley will call the plays during games, allowing Hill to be able to progress at his own pace. It is a hierarchy Hill is used to. During his two seasons coaching defensive backs with the Denver Broncos, coach Vic Fangio called the plays while coordinator Ed Donatell handled things during the week.

"I definitely will lean on Staley, and be able to sit back and learn. It still gives you that that growth opportunity," Hill said Wednesday. "I can move around and assert myself into the front seven, but also still have a footprint on the back end." The 42-year-old Hill has eight years of coaching experience after a 10-year playing career with the Cardinals, Raiders, Dolphins and Broncos.

He joined the Dolphins staff as assistant defensive backs coach in 2018 after five years at Wyoming and Pittsburgh, before being hired by the Broncos.

Hill and Staley worked together in Denver in 2019, when Staley was coaching outside linebackers

"We'll definitely collaborate on those and come up with what's best for the guys, but he's always been open to listening and receiving ideas," Hill said. "Staley emphasizes all the time it is a collaboration of voices in the room, and everybody having their opinion in what this defense will look like. When you can listen to those other ideas, it makes everybody feel a part of what we're doing, we're having success."

Hill inherits a unit that has defensive end Joey Bosa and safety Derwin James as its cornerstones, but plenty of questions. Bosa missed four games last season due to concussions and James has played in only five games the past two seasons due to foot and knee injuries.

After four years of running a 4-3 scheme under Gus Bradley, the Chargers will go back to a 3-4 defense. Los Angeles was ranked 10th in total defense this past season, but had six games in which it squandered double-digit leads. The Chargers were also 25th in sacks and tied for 22nd in takeaways.

Hill said he is looking for the defense to have a more consistent pass rush and to better pressure the quarterback. The Chargers were last in blitzing, averaging 6.1 per game while the league average is 11.7.

Hill also revealed that defensive line coach Giff Smith is being retained, while Derrick Ansley, Joe Barry and Tom Donatell are joining the staff.

DERIUS SWINTON II

Chargers are hoping Derius Swinton II can fix disastrous special teams

By Jeff Miller Los Angeles Times January 28, 2021

A lot of things didn't go well for the Chargers in 2020.

Except on special teams, where pretty much nothing went well.

By every measure available, the Chargers this season got kicked in the kicking game.

"I'm not here because I'm some guru," Derius Swinton II said Thursday. "I'm here because of the relationships I've had with the players and the performances they put on the field."

Improved special teams performances in 2021 certainly would be welcomed by the Chargers and new head coach Brandon Staley, who hired Swinton to coordinate his team's third phase.

The Chargers missed too many kicks, had too many punts blocked and too frequently failed to set up the offense or defense on changes of possession.

The production was so poor that veteran coach George Stewart was removed as coordinator in late November. When that change didn't help, former head coach Anthony Lynn took over special teams to finish the season.

After Lynn was fired on Jan. 4, general manager Tom Telesco praised Stewart's efforts and admitted the kicking game failures were because of inadequate roster building.

"I didn't do a good enough job getting him the players that he needs," Telesco said. "I need to do a better job stacking that group. And I will. From top to bottom, it just wasn't nearly good enough."

Now the Chargers turn to Swinton, 35, who has spent more than a decade in the NFL and was the special teams coordinator for the 2016 San Francisco 49ers. He was an assistant with Arizona this season.

Asked to identify his philosophy in building productive special teams, Swinton referenced the "three f's of football."

"It's not going to be grammatically correct, but it sticks with the players," he explained. "We're going to play fast, physical and fundamentally sound. ... My mom's an English teacher. So, phonetically, that's correct."

Michael Badgley is coming off a season in which he missed 12 kicks — nine field goals and three extra points. He was perfect from shorter distances but converted only 10 of 19 field goal tries from 40 yards or more.

Ty Long had three punts blocked and ranked 30th in net average and punts inside the 20-yard line. The Chargers surrendered the most punt return yards in the NFL.

Telesco said the poor kicking game performances contributed to the team's struggles in close outcomes. During a stretch that began in Week 2, the Chargers went 0-7 in one-possession games.

Though they ranked near the middle leaguewide in kickoff returns, only four teams were less productive returning punts. They were fourthworst in average kickoff return yards allowed.

All totaled, it's little wonder that Telesco called improving the special teams "a point of emphasis" for the upcoming offseason.

Another area where Swinton could impact the Chargers in 2021 is game management, an expectation Staley referred to in a statement released by the team Monday to announce coordinator changes.

Game management was another struggle for Lynn and his staff as the Chargers finished 7-9. There were issues with strategic decisions and communication in vital moments.

With the Cardinals this season, Swinton said he was part of a three-man team that assisted head coach Kliff Kingsbury in such matters.

While Kingsbury was busy calling offensive plays, for example, Swinton said he and two fellow staffers would plot what to do next based on game circumstances.

"I think it was that flow of communication, situationally, that led us to be one of the better teams, if you look at two-minute, four-minute and end-of-game [situations]," Swinton said. "It's just communication."

While watching the NFL's conference championship games Sunday, Swinton said he and Staley were texting back and forth about what they would do at certain crucial points.

He said Staley finally just called him so the two could talk in more depth.

"We're football nuts, I guess you could say," Swinton said. "I think the more the entire staff, coordinators, work together with the head coach, and we start seeing the game the same way, it's just going to work together. ... I always said that you try to see the landmines before they blow up, you know what I mean?"

Derius Swinton wants Chargers' special teams to sizzle

By Gilbert Manzano Orange County Register January 28, 2021

Derius Swinton binged every snap of the Chargers' special teams in 2020 before interviewing for the team's coordinator position.

Swinton saw all the glaring mistakes that occurred for arguably the worst unit in the NFL, but that didn't make him wonder how general manager Tom Telesco would address the unit in the draft and free agency.

Swinton noticed the players the Chargers had in their "cabinet" and didn't hesitate when coach Brandon Staley offered him the job of special teams coordinator. With 10 years of special teams coaching experience for six NFL teams, Swinton had no issue with making it work with what he has. Swinton was an assistant special teams coach for the Arizona Cardinals last year.

"When building special teams, and when building a team, I think it's like making a meal," Swinton told reporters Thursday in his introductory news conference. "I don't worry about what groceries I have. I just take the groceries that I have in my cabinet and I make the meal. I don't care if I have fresh fruit, or if the fruit's a day old or a week old. As long as it's not spoiled, we can make a meal."

Swinton, a former 49ers special teams coordinator in 2016, will likely receive better ingredients for fixing the Chargers' special teams in 2021. Telesco took blame for not providing the previous coaching regime the proper special teams players and referred to the unit as a priority he plans on upgrading this offseason.

But Swinton, 35, will still have the tough task of quickly fixing special teams with many news faces and limited practice time, especially if the NFL decides to cancel the offseason program for a second consecutive year because of the coronavirus pandemic.

"Would you love to have guys that are (like Patriots' special teamer) Matthew Slater, that are 12-year Pro Bowl guys, all over the place?" Swinton asked. "Yeah, but that's not the realistic view of the NFL. Your roster is going to fluctuate here and there. As a coach, you just have to give them tools to be successful. I think that's what I'm in charge to do, with whoever is on the roster.

"We have to find what they do best and put them into those situations to be successful. Age and those things, they'll vary. Selfishly, yeah, I wish I had 10 Pro Bowlers — everybody wants that, right? But, realistically, you take your groceries, whatever you're given, and you make the best meal that you can make every single week."

The Chargers overlooked special teams last season and filled the unit with inexperienced players, which led to disastrous results in most areas. The Chargers had a league-high three punts blocked, and ranked 28th with an average of 5.6 yards for punt returns.

Kicker Michael Badgley missed nine field goals, including the potential game winner versus the New Orleans Saints last season. Punter Ty Long placed only 12 punts inside the 20-yard line, which ranked 30th at the position.

The poor execution on special teams was noticeable in games versus the Miami Dolphins, when the Chargers fell behind 14-0 because of the unit's mistakes, and during the 45-0 loss to the New England Patriots, when they allowed touchdowns on a punt return and a blocked field goal.

One reason why Swinton wasn't concerned with how the front office would address special teams was because of his close relationship with Staley. The two have similar philosophies for special teams, and that stems from their one year together as assistant coaches on the Chicago Bears' staff in 2017.

Swinton said Staley attended all of his special teams meetings in Chicago. Swinton was the Bears' assistant special teams coach and Staley coaches the outside linebackers.

"When a position coach takes the time out to sit in your meeting, as a special teams coach, it shows that it means something not only to him, but to the rest of the team, to the head coach," Swinton said about Staley. "That's where that relationship started. That's where I think it'll keep growing."

Swinton got into coaching after playing college football for Hampton University. His first NFL coaching job came in 2009 with the then-St. Louis Rams as a special teams quality control coach. Swinton learned from one of the best special teams coaches in Jeff Rodgers, the assistant head coach and special teams coordinator for the Cardinals. Swinton worked with Rodgers with the Denver Broncos, Bears and Cardinals.

"Working with him and learning from him, and growing from co-worker to brother, just helped my career and my life in so many ways," Swinton said. "I'm always indebted to him, and he knows that."

If Swinton is able to fix the Chargers' sluggish special teams, he too will likely earn a reputation for being one of the best coaches in that area.

Fixing broken special teams top priority for new Los Angeles Chargers coaching staff

By Shelley Smith ESPN.com January 29, 2021

COSTA MESA, Calif. -- When we last checked in with the Los Angeles Chargers' special teams unit, there was a lot wrong. There were either a) too many players on the field, or not enough b) punts being blocked or fumbled c) wrong plays being called or d) coaches being changed and changed again.

Basically, anything that could go wrong did go wrong, as the Chargers were at the bottom of ESPN's FPI special teams rankings for most of the season and finished tied with the Minnesota Vikings for last in the league.

Former coach Anthony Lynn -- who took over special teams for Keith Burns (who had previously taken over for George Stewart) after a disastrous 45-0, Week 13 loss to the New England Patriots in which the Chargers gave up a punt-return and a blocked field goal touchdown -- was fired at the end of the season. The Spanos family hired former Los Angeles Rams defensive coordinator Brandon Staley, who brought in Derius Swinton as special teams coordinator to clean up the mess.

Staley has previous ties to Swinton, as both were on the Chicago Bears' coaching staff in 2017. Swinton has coached special teams for eight NFL franchises over 13 years, most recently as the Arizona Cardinals' assistant special teams coach last season.

Swinton he says he has already watched every single Chargers special teams play from this past season. And he's confident he can fix what went wrong, from on-field confusion to working with inexperienced players.

"It's a process," Swinton said Thursday. "It's first, where are we at when we do well with these guys and from there we're just going to educate them.

"I don't believe in looking backwards. You just go through a process every day, and then talk. You evaluate first, then you get with each other and they come in and you implement your system around them. The cupboard is not empty here."

Indeed. If anything the problem was miscommunication -- for example, when the field-goal unit and offense were on the field at the same time as time ran out in the first half in Week 14 against the Atlanta Falcons, costing the Chargers a chip-shot field-goal attempt.

"I can't speak for what they were doing," Swinton said. "You have relative practice, your catalog of situations. And you start talking the same language. The culture from every single person from the head coach to the kicker, maybe even the trainer. They've seen it so much they start picking up on it and then you build the community so that when you get to game day, everybody starts to see it."

Blocking and coverage breakdowns were the norm for the Chargers' special teams this past season, leading to multiple blocked punts against them. Wilfredo Lee/AP

Swinton said in Arizona that the entire team would meet and go over situations that could arise. Staley is expected to sit in on special teams meetings, showing how important he views that part of the game.

Swinton said that approach is infectious, to the point that nobody wanted to be left out of Cardinals' special teams meetings.

"It was like a party," he said. "It was a mindset. No football game in the history of football has started without a kickoff or a return. It's a big selling point. Patrick Mahomes is not starting the Super Bowl," he explained, highlighting that the game will start with a kickoff.

Swinton says he goes by three (phonetic) Fs -- Fast, Physical, and Fundamentally Sound. He said his unit will go through the same fundamental drills every day.

"It's not grammatically correct, but it stays with the players," he said.

Swinton sees himself more as a caddy than a coach

"I recommend clubs at time," he said. "But they're the pros."

Swinton also understands attention spans, or lack thereof. He builds five-minute clips of plays, then narrates them and gives them to the players before they are expected to know them. It saves on note taking and allows him to direct players toward watching certain plays in advance. And then the next day, it's a discussion, rather than a lecture.

"They can learn a new Tik-Tok dance in 30 seconds, so you gotta catch them," he said.

And Swinton believes in a three-person, playevaluator team to take pressure off the head coach, or whomever is calling plays. He and Staley were on the phone texting and talking all through last weekend's championship games. He can't watch a game as a fan.

"It's just not possible when you're a coach," he said

Especially as a coach aiming to fix things.

ODAY ABOUSHI

Chargers continue to bolster offensive line with Oday Aboushi

By Gilbert Manzano Orange County Register March 20, 2021

Matt Feiler, the Chargers' recent free-agent acquisition, wasn't sure which offensive guard spot he'll mandate this upcoming season.

He might have a better idea Saturday morning after the Chargers announced they agreed to terms with offensive guard Oday Aboushi.

Aboushi, a nine-year veteran, agreed to a one-year, \$2 million deal, according to NFL Network's Mike Garafolo. Aboushi spent the past two seasons with the Detroit Lions, where he started seven games at right guard last season.

Aboushi, who turns 30 in June, has appeared in 65 career regular-season games, including 42 starts with five NFL teams. He was drafted by the New York Jets in the fifth round of the 2013 draft.

Three of the Chargers' four free-agent acquisitions this week were interior offensive linemen, including All-Pro center Corey Linsley and Feiler. The team also agreed to terms with tight end Jared Cook.

Feiler told reporters Friday that the Chargers didn't specify which guard spot he'll play, but if the team wants consistency for their newcomers, Feiler can patrol the left side because he started 13 games there last year with the Pittsburgh Steelers.

The Chargers will likely have three new interior offensive linemen in 2021, but it's not a guarantee that Aboushi will start next to Feiler and Linsley. But the veteran from the University of Virginia will at least provide depth and versatility with starting experience at both guard spots.

The Chargers might add competition for Aboushi during next month's NFL draft, but they'll likely prioritize offensive tackle with their No. 13 overall pick. They have a vacancy at left tackle after addressing the interior of the offensive line in free agency.

Right tackle Bryan Bulaga could potentially have four new teammates on the starting offensive line. Dan Feeney, the Chargers' starting center last year, signed with the New York Jets on Friday. Left tackle Sam Tevi and left guard Forrest Lamp started for the Chargers in 2020, but they're now free agents searching for new teams.

Trai Turner, last year's starting right guard, was released this month to clear cap space.

10 Insights: Oday Aboushi Bolsters Chargers Offensive Line

By Hayley Elwood Chargers.com March 20, 2021

Below are 10 quick-hitting insights on new Chargers guard Oday Aboushi:

- 1) Aboushi is a former fifth-round pick of the New York Jets in the 2013 NFL Draft out of Virginia.
- 2) At Virginia he earned All-ACC honors twice in his career as a Cavalier. He earned first-team honors as a senior and second-team honors as a junior. His performance as a senior led to a Senior Bowl invite.
- 3) He has versatility having played both left and right guard during his time in the league.
- 4) Along with the Jets, he spent time with the Houston Texans, Seattle Seahawks, Arizona Cardinals, and most recently, Detroit Lions.
- 5) Of the 65 games he's played in the NFL, he started 42 of those contests.
- 6) During his time in Detroit, he started 10 games over the last two seasons. Eight of those starts came in 2020 where he started the last six games of the year. He mainly played right guard in 2020.
- At 6-5, 308-pounds, Aboushi joins Corey Linsley and Matt Feiler as the third offensive lineman to be nabbed by the Chargers since free agency began.
- 8) Aboushi becomes the second Virginia Cavalier on the Bolts roster joining wide receiver Joe Reed.
- 9) In 2014 and 2015, Aboushi went to Sudan with the Islamic Medical Association of North America and volunteered with SaveSmile, to help repair cleft lips and palates of residents there.
- 10) Aboushi was born and raised in Brooklyn and attended Xaverian High School playing football for the Xaverian Clippers. Another notable Xaverian alum is comedian and SNL cast member, Pete Davidson.

KEENAN ALLEN

Justin Herbert and Keenan Allen: The NFL's next great QB-WR duo?

By Daniel Popper The Athletic September 8, 2021

Justin Herbert walked to the line of scrimmage late in the first quarter in an empty SoFi Stadium in December and set up under center Dan Feeney. The Chargers, then 3-9, were taking on the Falcons in a Week 14 matchup. The game was scoreless and Herbert and the offense faced a second-and-goal from the 10-yard line. As Herbert settled behind Feeney, he looked to his right at Keenan Allen, who was positioned on the hash marks split off the outside shoulder of tight end Hunter Henry.

Herbert and Allen made eye contact for a split second. Just a slight hesitation. Then Herbert sent Austin Ekeler, who was lined up offset right behind Allen, in motion to the left side of the formation.

Watching live, this eye contact seemed benign, even meaningless. But in that second, the thoughts rolling through Herbert's mind shine a light on his burgeoning relationship with one of the NFL's best receivers.

You see, Herbert was supposed to audible. The initial play call was a pass. Allen was the primary read on an out route. But, based on how the play unfolded in practice, Herbert was told he should kill the play to a run if the cornerback was playing outside leverage on Allen, defending against the very out route he was slated to run.

Herbert got to the line and saw Falcons rookie A.J. Terrell shaded to Allen's outside, with his back to the sideline. So he looked over at Allen, who gave him a subtle shake of the head.

"Herb, this is not it," Allen remembered thinking in that moment. "There's no chance. This is a first-round draft pick. I don't want this guy to pick me off. If he picks me off and goes 99 yards, it's your fault."

Allen stared into Herbert's soul like a mother catching her son reaching into the cookie jar.

"Herbert. Kill it."

Herbert got the message but did not listen. He looked away after Ekeler passed behind him and readied for the snap. As Herbert started his snap count, Allen raised his right hand up and turned his palm to the sky.

"What are you doing?"

"I remember looking at him and I was like, 'Nah, I'm gonna throw this one,'" Herbert recalled. "And so we did it."

"Fuck it," Allen said.

Herbert took the snap, dropped back and faked a handoff to Kalen Ballage. As he did, Falcons defensive end Steven Means beat Henry off the edge. With pressure bearing down, Herbert retreated in the pocket to give Allen time to break. Allen still did not think he was getting the ball. Nothing about the coverage led him to believe he was even an option. The Falcons had made the perfect call, and Herbert had not adjusted.

"I ran the route, like, nonchalant," Allen said.

Herbert fired a laser off his back foot, fitting the throw into a tiny window past a diving Terrell. Allen had created just enough separation.

Touchdown Chargers.

"He throws a fucking dime," Allen said.

Allen pointed back at Herbert just before celebrating with a dance.

"It's just one of those plays where I trusted Keenan," Herbert said. "I just thought, 'Keenan is this special player, I'm going to see what I can do with him."

"We talked about it after the game," Herbert added. "He was like, 'I wanted you to kill that.' I was like, 'You're glad I didn't kill it, huh?'"

This play was both a culmination and a window into the future.

Herbert was Tyrod Taylor's backup throughout training camp. He didn't take first-team reps until his surprise first NFL start in Week 2 against the Chiefs after a mishap with Taylor's pregame rib injection. Herbert was forced to develop his rapport with Allen on the fly, mostly in games. Over 12 weeks, that turned into an unwavering trust — a trust so strong that Herbert felt comfortable ignoring what should have been a no-brainer check in that Falcons game.

Now Herbert — one of the most exciting talents in the game with a chance to cement himself as a truly elite quarterback as he enters his second pro season — is the unquestioned starter. He has spent an entire offseason cultivating his onfield connection with Allen.

Joe Montana and Jerry Rice. Steve Young and Rice. Troy Aikman and Michael Irvin. Peyton Manning and Marvin Harrison. More recently, Matthew Stafford and Calvin Johnson. Matt Ryan and Julio Jones. Drew Brees and Michael Thomas. They were all here once.

Could Herbert and Allen be the NFL's next great quarterback-receiver duo?

"Absolutely," Allen said. "We can't be stopped."

On the night of April 23, 2020, the Chargers drafted Justin Herbert with No. 6 pick. Days later, Herbert packed up his car and drove from Eugene, Ore., to Costa Mesa, Calif., to begin his NFL career.

With the pandemic still in its early stages, teams were not permitted to hold rookie minicamp or offseason workouts. The Chargers quarterbacks and skill players, instead, took to fields in Orange County to get in their work.

Taylor, the veteran entering his second season with the Chargers, was organizing and running the workouts. He threw to the first four receivers, including Allen. Then Easton Stick, a Chargers fifth-round pick in 2019, threw to the next two receivers. Herbert, the rookie, got the scraps. He grew up a Chargers fan, though, and had been watching Allen from afar for years.

"I was just kind of admiring everyone," Herbert, speaking in a 30-minute interview with The Athletic, remembers of those early-May workouts.

It was not until training camp that Herbert actually attempted a pass to Allen. All those throws came in routes-against-air or one-onones. Taylor was taking all the first-team reps as the team's declared starter. Herbert was working exclusively with the second and third teams.

Which only makes what happened next even more remarkable.

We all know the story by now. The Chargers hosted the Chiefs in their home opener in Week 2. Taylor had suffered a rib injury in the season opener at the Bengals while taking a hit. A pregame pain injection punctured his lung. Taylor went to the hospital, and Herbert found out minutes before kickoff that he was about to make his NFL debut.

The first pass attempt of Herbert's career, fittingly, went to Allen. He handed off to Ekeler twice. Then on a first-and-10, Allen motioned into the right slot and ran a wheel route down the right sideline. Allen stopped his route 15 yards downfield, working back toward Herbert. He was open.

And Herbert, well ...

"Just sailed it," Herbert said with a smile.

"Voof!" Allen said, waving his hand quickly over his head to mimic the high throw. "What the fuck was that?"

"I just thought he was excited," Allen added. "I didn't think that was a normal ball."

He paused.

"It's a normal ball."

Allen trotted back to his quarterback and tried to settle him down

"I told him to relax," Allen said. "That shit was hot."

"He came back to the huddle and said, 'All right, you got that one out of your system. Let's dial it back," Herbert said.

Five plays later, Herbert capped his first touchdown drive with a 4-yard scramble.

His first completion to Allen came on the next drive on a bubble screen. Allen took that for 14 yards. On the following series, Herbert went to Allen again, this time on an out-breaking option route near the right sideline on third down. He threw high again. The Chargers punted.

"I was salty at that point," Allen recalled. "I was like, 'What the fuck is about to happen?"

Herbert answered that question pretty definitively.

Behind a sound defensive plan and an unexpected performance from their surprise starting quarterback, the Chargers had built a 14-6 lead over the defending champion Chiefs. On his first possession of the second half, Herbert moved the Chargers close to midfield. He faced a third-and-10.

Herbert took the shotgun snap and was almost immediately pressured by Kansas City defensive end Taco Charlton, who beat Henry off the right edge. Allen was running a post out of the right slot

"As soon as the ball was snapped, I knew it was Cover 2," Allen said. "I knew I should be getting the ball."

Herbert stood in the pocket and delivered down the middle of the field, releasing the pass just before Charlton hit him. He layered the ball in between two defenders. Allen made the catch for a 25-yard gain, hanging on despite a big hit from Chiefs cornerback L'Jarius Sneed, who had peeled off his man to try and make a play over the top. Allen did not see Sneed coming.

"He hit me and I was like, 'Damn!" Allen said. "He threw that shit in there."

"If you look at the back angle of the camera ... you don't even see the hole," Herbert said. "That's where faith and that's where practice reps come into play."

But here's the thing: Herbert and Allen did not have any practice reps. Herbert did not attempt a pass to Allen in an 11-on-11 setting until this very game. Early on in training camp and even during the season, Herbert was still focused on some of the basics of playing the position in the NFL, like taking snaps from under center — something he did not do at Oregon — opening up the correct way on handoffs and properly executing play-action fakes.

Herbert remembers a play from practice not long after he took over as starter when he tried to send Allen in motion pre-snap. Only Allen was not supposed to be the motion man.

"He just shakes his head," Herbert said, "and I flip it to the other way."

That is what makes the relationship so fascinating. That is what makes the production, from their first game together, so hard to wrap your mind around. Herbert was a neophyte as a quarterback. And he was forced to build trust with Allen, initially, from merely watching him from the practice sideline.

And yet the on-field connection started like this, and only grew more solid over the rest of the season. Herbert and Allen connected 96 times for 955 yards and eight touchdowns. Of those 96 completions, 28 produced third-down conversions.

"He's always open," Herbert said.

"No, seriously," Allen said. "I am always open."

Allen has been through this process once before. At their height, Allen and former Chargers quarterback Philip Rivers made up one of the best quarterback-receiver tandems in the league. Over seven seasons together, Rivers and Allen totaled 520 completions for 6,364 yards and 33 touchdowns. Under Rivers' tutelage, Allen developed from a talented but injury-prone prospect into arguably the game's most lethal route runner and one of the most consistent receivers in the league.

"Phil taught me so well and taught me so much," Allen said.

Rivers is retired now, coaching high school football in Alabama, and it feels as though Allen is entering a second chapter of his career.

Allen is on a Hall of Fame trajectory. He turned 29 in April. If he produces five more seasons at the pace he has set over the past four years, he will crack the top five all-time in receptions.

Allen has a chance to become the first player in NFL history to catch 500 passes from two different quarterbacks. He needs 404 more catches from Herbert to get there. He has averaged 101 catches over his past four seasons. You do the math.

Rice never did it. Tony Gonzalez never did it. Larry Fitzgerald is the only player in NFL history to catch 400 passes from two different quarterbacks — Kurt Warner and Carson Palmer.

This is all very much in the realm of possibility for Allen. That is partly because of who is now throwing him the ball and how much potential Herbert holds in his towering 6-foot-6 frame. But it's also because of just how damn good and reliable Allen is. The league is only really now starting to give Allen his due credit.

"If he is not in the top five, I'd love to see the top five," Herbert said, "because I think he's as good as it gets."

Allen does not catch 70-yard touchdowns on a weekly basis. His performance is more subtle, more artistic. The beauty of his game is not in the flashiness, but in the less discernible aspects — the releases, the breaks at the top of his routes, the deception of his effortless movements, his knowledge of coverages, his feel for positioning and his almost innate understanding of how to shatter defender's leverage.

"I have the answers to the test," Allen said.

"Keenan could play quarterback too," Herbert said. "He knows defenses better than anyone else."

This is why Allen is so effective on third down. He has the most third-down-conversion receptions of any receiver in the league since 2017 with 98. DeAndre Hopkins has the next most with 83. Allen led the league in this stat in 2020, with 28, in 15 games.

"If you didn't have lines on the field, it wouldn't matter," Herbert said. "Keenan would still get to the right place."

The best could still be ahead for Allen. Herbert's skill set opens so many doors. Rivers thrived because of his brain and accuracy, and he might very well be on his way to the Hall of Fame. Herbert, though, simply provides two things Rivers did not: elite arm strength, and the ability to both escape the pocket and throw on the run.

"It's night and day," Allen said of playing with Rivers versus Herbert. "(With Rivers), you got a guy who is going to go through his progressions every time. ... You can line up with Philip Rivers and you can say, well, he's not throwing the ball to this side of the field. He's not coming over here, just based on the defense. Pre-snap read, Phil is going to that side. Like, it's 100 percent. Justin Herbert? There's no chance! There's no fucking chance. He's throwing where he wants to throw the ball. He doesn't care."

Allen said when the Chargers moved on from Rivers last offseason and elevated Taylor to starter, they started practicing scramble drills for the first time. This was a new facet to the offense that just did not exist previously. Herbert then took it to another level when he replaced Taylor.

"He's bringing up a whole new game," Allen said. "Phil couldn't run. Phil could throw the dime, but what if I'm not open right now? Herbert can scramble and then I can re-get open."

Herbert thrives in off-platform situations. He also has enough confidence in himself to, say, shrug off an audible call, defensive coverages be damned.

"It ain't new, but it ain't the same thing," Allen said. "It's Keenan without Phil."

Or, alternatively, it's Keenan with Justin.

During OTAs in early June, new Chargers offensive coordinator Joe Lombardi shared his vision for Allen in his passing scheme.

"We always say that there are rules guys and guidelines guys," Lombardi said. "Here are the rules to the routes; some of you have to follow them exactly, but for some of you, they're guidelines."

Allen?

"He's definitely a guidelines guy," Lombardi said.

Lombardi spent more than a decade as the Saints quarterbacks coach working with Brees and under Sean Payton, and he has brought that passing system to Los Angeles. One of the hallmarks of the scheme is a heavy dose of option routes, which are perfectly tailored for Allen's skill set because of his spatial awareness and feel for leverages.

Allen said this is allowing him to "play more freely," and that is largely related to these option routes. As a "guidelines" player, Allen can put his own flavor on routes. In football parlance, this is called "pumping" a route.

For instance, Allen might have an option route where he can break in, break out, or sit in an open space. Based on the leverage of the defenders pre-snap or on tape, though, he might see an opening and want to take a higher angle up the field. He would fake like he is running a sharp out route before splitting the defenders on a deeper line.

"Sometimes, he'll look to me and tell me he's going to pump it," Herbert said. "So he'll do something crazy and I'm just like, 'Yeah, that's awesome. I'll find you."

Allen's freedom in the scheme will also affect how Herbert goes through his progressions. Lombardi has given Herbert leeway to stay on Allen longer than he would with other receivers.

"Sometimes you're late to the rest of the progression," Herbert said, "but you know that Keenan will find a way to get open."

"Normally a mortal quarterback would say, 'I'm not giving it to him, I'm going to my progression,'" Lombardi said. "But, he ends up getting open so often that sometimes, as a quarterback, you give him an extra count."

It is a fine line.

Herbert recalls a play from training camp where he moved off Allen on a progression because Chris Harris Jr. had him covered. Herbert completed a crossing route to Jalen Guyton for a 20-yard gain. Watching the play back on tape, though, Herbert saw that Allen came open after he had already moved on from that read.

"Had I stuck on him," Herbert said, "it would have been a walk-in touchdown."

"You just got to be right," Allen added. "When he does do it, he has to be right. When he doesn't do it, he has to be right again. He has to know when and when not, but he'll get it with more repetition."

As Lombardi said, this is a "good problem to have"

"Keenan would have a good relationship with any quarterback," he added. "He's a guy that you trust so much. When in doubt, you find him and throw him the football."

"I want to play with him for as long as I can," Herbert said. "And for as long as I can play with Keenan, I'm going to do my best to get him the hall"

On July 8, Herbert held a charity golf tournament in Eugene to raise money for a youth sports non-profit. He invited a number of his Chargers teammates, including Allen.

Allen initially said via text he would "love to go." But when Herbert later texted Allen for his flight information so he could book the travel for his top receiver, he got no response.

"Keenan's probably busy," Herbert remembered thinking, "He's got something going on."

Two days before the event, Herbert's phone lit up with a text from Allen.

"You got my flight?"

"I was like, 'I got to get on this!" Herbert said.

Herbert sent the flight to Allen, and Allen arrived the next day, joining Scott Quessenberry, Michael Badgley, Storm Norton, Gabe Nabers and others for the event.

It says something that Allen wanted to support Herbert, right?

"I think he just really likes golf," Herbert deadpanned.

Allen also really likes his quarterback.

JOEY BOSA

Joey Bosa enjoying learning and exploring Los Angeles Chargers' new defense

By Shelley Smith ESPN.com August 5, 2021

COSTA MESA, Calif. -- To see Joey Bosa move -- like, say, between the field and the (healthy) snack cart after practice -- you'd think he was more like a sloth. Slow, deliberate, slower. You'd never guess he was one of the best and fastest edge rushers in the NFL.

But put Bosa on the football field, specifically in this new defense the Los Angeles Chargers are running, and the 6-foot-5, 280-pound Bosa has cat-like reflexes, brutal off the ball and even more brutal when he makes contact, which is often -- even without pads.

That's not to say that Bosa is completely comfortable standing on the edge, rather than down with a hand in the dirt. He does both, depending on whether new coach Brandon Staley has the Chargers in a 3-4 defense or a 4-3. It's all designed to keep the opposing offense guessing and is completely unpredictable, which is how Staley likes it.

And the thought of Bosa being utilized in many different ways is a scary thought to opposing defenses.

"There's a lot going on," Bosa said. "A lot of moving pieces. Usually I'm coming in here and I'm solely focused on how I'm rushing each day, which is another dynamic. I get to judge myself on another level, and it's fun. But yeah, it's going to take some time."

But football smarts are not an issue for Bosa.

"I'm going to make a few mistakes here and there, but by the time camp is over, I'm sure it will be second nature," he said.

On one sequence, Bosa took on rookie offensive tackle Rashawn Slater, who has been praised by just about everyone in camp. Slater was a first-round draft pick for a reason, a player who got the best of defending rookie defensive player of the year Chase Young (then at Ohio State) during his junior year at Northwestern -- setting up a great Week 1 matchup between Slater and Young when the Chargers head to Washington.

But back to Bosa and his gait ... the quick, gametime one. He faced Slater, who slowed him initially and held up until the whistle blew to end the rep. But if the whistle had blown just a little bit later, who knows if the rook would have held up.

"I turn into a different guy when I get mad," Bosa has said many times.

Bosa isn't the only player who loves the new scheme.

"It's refreshing," said defensive lineman Justin Jones. "It allows a team the inability to adjust to what we're going. It keeps them on their toes, which means offensive linemen are on their toes. They're not going to know who's blitzing -- who's coming and who's not coming.

"It's going to be hard to figure us out (for the opponents). What we're doing, what we're bringing. We're never a standstill defense and that's going to make us really hard to beat."

That suits Bosa just fine, even if it means learning a new scheme and a new stance. But Bosa admits they're not easy to learn, which he's fine with.

"A good defense shouldn't be easy to learn in two days," Bosa said. "So it's a fun challenge. Obviously seeing it live is a lot different than sitting at home reviewing on my book. ... It's not as much the athletic part of it. It's just seeing the field, understanding the formation, seeing shifts. There's a lot of moving pieces. I think it's a dynamic defense."

It's a defense who involves fast and relentless hitting, which is how Bosa has played his entire career. Even last season, when he was battling a bunch of injuries, Bosa still recorded 7.5 sacks and 39 tackles.

"Joey Bosa, he'd be good doing anything," Staley said. "We're trying to get him into a new comfort zone -- there are some things we're asking him to do that he hasn't done before. I think that more than anything, what he does best he'll be able to do at a high level. Some of the other things that are brand new for him will help not only himself but his teammates and we've tried to map that out for him. He's been great."

"You need premium players to play the type of defense we hope to play."

Perhaps the safest way to slow Bosa down is to bring a dog around, which perhaps is why Bosa doesn't have one ("I can barely take care of myself," he has said).

But he loves them. He slowly crawled up on the field to hug the Chargers' rescue mascot "Bolty" saying, "Come play with me," and hugged him tight.

So the best way to stop Bosa? Dog hugs and a sports drink from the snack cart.

Chargers Edge Rusher Joey Bosa Put Mental Health Recovery Over Football in Offseason

By Fernando Ramirez, Sports Illustrated (Maven) September 9, 2021

When players line up for stretching and activation for the Los Angeles Chargers, it's done in unison at Jack Hammett Sports Complex or Hoag Performance Center.

But when all players are on the ground going through a stretch, a silent figure is in the back doing his own thing.

Joey Bosa is backpedaling, doing lunges, and working out at his own speed. He is always working on his craft and always tries to improve. He works with his trainer Todd Rice in Florida, and his workout partner is his brother -- San Francisco 49ers defensive end Nick Bosa.

He is out there in Florida from the moment the season ends until mandatory minicamp. Usually, they go through numerous pass-rushing techniques or work on getting stronger and faster.

However, this year was different.

Last season was challenging all around, with the pandemic and the offseason program being shortened. It was rough, but for Bosa, the whole season was strange.

"The impact of what I went through last year was real," said Bosa with a straight face.

He sustained numerous injures to begin the season. By the New Orleans game in Week 5, Bosa dealt with a triceps, ankle, and knee injuries that prevented him from playing any other down but third. He got a sack in the 4th quarter against Drew Brees using a spin move that would make Dwight Freeney proud.

Fast forward to Week 9 in Denver when the Chargers had a 21-point lead over the Broncos late in the third. Bosa took a hit to the head and would miss the rest of the game with a concussion. Things would change from here.

Bosa only remembered showing up at the facility on the bus. Everything else was foggy. The next few days would get even worse with him locking himself up in his room and only coming out to get his COVID test at the facility.

He would miss two games. He returned feeling a little more upbeat. He had a dominating performance against the Buffalo Bills in week 11, sacking the opposing quarterback three times, collected nine tackles and six tackles for loss.

Three weeks later, it would happen again. He sustained a second concussion in Las Vegas against the Raiders. He wouldn't return for the last two games of the season.

"I undersold how much it affected me mentally with a concussion or what I had to deal with," explained Bosa. "It was really intense, and I kind of fell into a bit of a hole at the end of last year mentally."

One of the factors that helped him get out of his hole was that the fact that he had Nick living with him in L.A. The younger Bosa brother was rehabbing from a torn ACL he sustained in week two against the Jets.

Bosa decided to room with his brother again, like when they were kids. Growing up, they competed in anything and everything. They still kind of compete to this day.

"I think we have this intense competition against each other all the time," admitted Bosa. "That's kind of unspoken like, when somebody else does something, we're happy for him, but at the same time, we're like s***, and I want to do better."

During the back end of training camp this year, the 49ers were in town to have a joint practice with the Chargers. The younger Bosa is still coming back from his torn ACL, but he was able to practice on the side.

He also watched as his brother hand swiped, outpowered, and even used his agility to get past the 49ers offensive line. He was on a mission.

"I'm happy I was able to perform well against this team, and for him to see a few reps, it meant a lot," explained Bosa. "I was going to be really, really upset if I went out there and had a bad week because I can't have him show me up."

Bosa was Mic'd up for the Chargers, and the first thing he says when he bumps into his little brother is, "what's up, small guy?" to which Nick asked his older brother what moves he used to get past the offensive line.

It is the typical big brother, little brother love relationship. You always want your little brother to do great things, but not better than you.

"Sometimes the competition gets a little too intense, but luckily we don't play ping pong anymore or paddles are flying all over the place," said Bosa.

Bosa was happy to see his brother. He was thankful that Rice and his brother helped him climb out of that dark hole. He spoke out about mental health after what he had suffered through last season and has become more and more of an advocate.

"It's your health long term, and you see so many people losing their minds," Bosa said last November. "There's people around me that have been losing their fathers from, from brain diseases, and it's just it's a scary thing to think of."

Sometimes athletes are seen as Supermen, nothing can get to them, and nothing can hurt them, but people forget that they are more like Clark Kent. A couple of years ago, Bosa started to see a therapist, who helped significantly with what was going on during the end of last season.

"Ever since then, I've been super open about all of it, my meditation, therapy sessions, and all that," said Bosa. "So, it was just a tough time, and I had him to help me every week."

Bosa is a workout warrior. So, after the season ends, he takes some time to himself then jumps back on it with Rice and his brother in Florida. This offseason, though, Bosa felt like it was more about getting back mentally.

"The last few months, I've been steadily climbing and climbing and climbing and I'm just back to my old self, you know, feeling great," said Bosa. "Feeling great physically feeling great mentally."

He took his time. While he did that, some changes were going on back in Los Angeles. The team had fired head coach Anthony Lynn and hired 38-year-old Brandon Staley.

The new head coach called every single one of his players on the phone to explain to them who he was, and he wanted to get to know them. He wanted to show the players that he cared for them as people, not only as players.

"It's pretty obvious that this is who he is, and he's really passionate and knowledgeable about every single position," said Bosa. "He's a younger guy who listens and knows how to take care of us."

The head coach would talk to Bosa here and there but knew that his star pass rusher wouldn't be coming until mandatory minicamp. When Bosa showed up in Costa Mesa, he sat down with his head coach, and they just talked for a little over two hours. Bosa opened up to his coach about what he had gone through last season.

"I think that for him to be so outspoken," said Staley. "It's very courageous to me; there's a lot of bravery. Then there's also a selflessness too because he's not thinking about himself. He's thinking about other people. Anytime you have a star player like him that thinks that way, it's amazing."

He also talked football with Staley, realizing quick that Bosa is a unique person with a high football capacity.

"He's kind of an artist," said Staley about his initial thought after meeting with Bosa. "You don't get that way without being fully invested in your game, and I think he's so insightful about the details of his craft."

Bosa was quickly impressed by his new head coach.

"He could walk in any room really and talk about technique, and it's not just like, 'Oh, yeah, what are you guys running?' It's like he breaks it down exactly what's going on technique because he loves football," explained Bosa. "He has this kind of freaky memory where he just remembers things."

Staley was also impressed with Bosa. Staley has worked with some of the best pass rushers in Chicago's Khalil Mack, Denver's Von Miller and Bradley Chubb, and L.A. Rams' Leonard Floyd and Aaron Donald.

"I learned a lot from those guys like what he sees and what his approach is, and, and tapping into that, so you can coach him better," said Staley. "I felt like he's just has a lot of insights because he's such an accomplished player."

There will be some changes to this defense, though. Since being drafted by the Chargers in 2016, Bosa has been a big reason why the defense has generated a consistent pass rush. He has played 63 games in a Bolt uniform, sacked the opposing quarterback 47.5 times, and has 109 quarterback hits.

He also had his partner in crime in Melvin Ingram. When one of them got a sack, Bosa would do his signature shrug, and Ingram would cross his arms. They were a solid duo, but that has come to an end. Ingram wasn't re-signed and is a member of the Pittsburgh Steelers.

"He was great," said Bosa about Ingram. "He was the polar opposite of me, which I mean, opposites attract. I think we had a great relationship. Great player. I learned a lot from him. But I'm just happy he found a good spot, and he's probably going to have another great year over in Pittsburgh."

The Chargers brought Kyler Fackrell from the New York Giants to compete with Uchenna Nwosu for that spot opposite the Pro Bowl pass rusher

"I love having Kyler," explained Bosa. "I think he was a great pickup. He had a great game the other day, was really impactful. I think Chenna's definitely coming into his own. He's been a great rusher for the past few years already, and he's finally going to have a real opportunity to get a lot of reps, but I think all three of us are going to do a really good job rotating in, and we're going to all have a lot of reps every game and keep each other fresh."

The significant change in Bosa's game will be that the team will ask him to take his hand out of the dirt and drop back into coverage. "I obviously want to rush the passer," said Bosa. "It's what I love to do. It's what I love about football and what I love to work on. But this is a new skill I have to learn. So, it's been a fun challenge. It's been frustrating at times, definitely. But at the same time, anything worth doing isn't going to be easy all the time -- corny, corny saying, but it's true."

That change also came with him not being with defensive line coach Giff Smith, who has been his defensive line coach since he entered the league. Bosa has always thought highly of him.

The Chargers hired Jay Rodgers from the Chicago Bears, who coached with Staley, to be the outside linebacker's coach.

"He's definitely a very positive guy, levelheaded -- which sometimes I need that," said Bosa. "So, I'm excited to keep on getting to know him. It has been a challenge for him, too, because he was with the big guys the last few years. So, he's been open about that. It's a new situation for him. He hasn't coached edge in a while, so it's been a fun learning process for both of us."

Rodgers had spent the last five years as the defensive line coach in the Windy City before moving out west. "This guy loves football," Rodgers said about Bosa. "He's very knowledgeable about his skill set what he's trying to do. His specific blockers run and pass. So, I've really enjoyed getting to know him and see how he reacts to some of the things that we're installing."

When camp started, Bosa was excited to work with Rodgers, but there was some hesitancy about last season.

"I was a little nervous coming into camp with how I feel at some certain things that have kind of built up over the years, but I have been feeling great," said the pass rusher. "I feel like I've got my rhythm back."

When on the defensive field at Jack Hammett, Bosa did one of two things during every practice, either going through a drill or talking to Rodgers.

"He's constantly working on his body, his timing, his footwork," explained Rodgers. "And then, as far as our conversations go on the sideline, different scenarios that could come up to help him play faster because I think the more you know, the faster you can play. Faster guys like him can play the more production they wind up having."

When it was 7-on-7, or there was a special team drill, and he wasn't needed, Bosa would be at a machine or workout dummy working on his craft, as Staley put it, like an artist.

Something else that Bosa noticed without Ingram being present is that he is now the leader of the pass rushers. Make no mistake about it, Bosa isn't a ra-ra guy; he is the furthest from that. He leads by example but doesn't mind giving tips.

"I feel like it's most effective when I'm coaching guys up one on one and telling them how I see things," said Bosa. "I understand everybody rushes differently. So, I don't want to like tell him this was the only way but tell him what I see what's been successful for me."

He has been a silent leader in the pass-rushing room. He has helped guys from Nwosu to third-year player Davin Bellamy to rookie fourth-rounder Chris Rumph.

"I mean, at the end of the day, Joey has been doing this at a high level for a long time, since his rookie year, and so any advice I go to him and talk to him about anything pass-rushing wise anytime I go to him after advice," said Rumph.

Things have certainly changed a lot since last season. The team has a new head coach with a new direction. Bosa will have some new duties to go along with getting after the quarterback.

So, the fans should expect a 10-sack season and a five-interception season from Bosa?

"Hopefully, more than ten sacks, but I'll take one interception. It's all I need," joked Bosa.

Bosa said he is excited about the season to start, but there will be a lot of factors that will go into how the Chargers will do this season. He knows that one factor he can count on is his quarterback Justin Herbert, whom Bosa has been a massive advocate for a la Paul Heyman since last training camp.

"I'm excited to see what he can do this year," said Bosa about his quarterback. "Another thing that I love about him is I don't think he... I mean, he must know is that good, but I feel like he's such a humble and normal dude. So, it's like it never comes off as arrogant or full of himself for like this super talent that he is, which was he's a 6'5 fast like he's the ideal quarterback, and I think he's got a Hall of Fame future, for sure."

From everything Bosa has gone through from last season to this one, he feels re-juiced and is looking ahead and not back.

"I don't come into practice where you don't want to bump my head or anything like that," said Bosa. "I think I've done everything right to heal my brain and heal my body, so it's part of the game."

JARED COOK

Connection with Chargers new coaches made Jared Cook deal come to pass

By Jeff Miller Los Angeles Times March 22, 2021

He has been an NFL coordinator one other time and for just 23 games.

So there's still uncertainty about what exactly Joe Lombardi will bring to the Chargers' offense in 2021.

There is no question, however, that he helped deliver the team's new tight end.

Jared Cook explained Monday that he signed with the Chargers in large part because of his relationships with Lombardi and offensive line coach Frank Smith.

"I think it's important to have coaches who understand what type of player you are; who you are as a person," Cook said. "Being with those guys was huge."

Cook, who turns 34 in April, is entering his 13th season. He replaces Hunter Henry, who departed via free agency for New England, and represents an experienced inside threat for young quarterback Justin Herbert.

For the last two seasons, Cook was with New Orleans, where Lombardi was the longtime quarterbacks coach.

Cook spent 2017 and 2018 with the then-Oakland Raiders. During the latter season, Smith was his position coach.

The two have kept in touch since, Cook saying Smith made a lasting impression because of his coaching style, particularly his willingness to listen to players and "not be a dictator but actually be a coach."

In 2018, Cook had a career year, finishing with 68 receptions for 896 yards and six touchdowns. He also made his first Pro Bowl, an achievement he duplicated in 2019 with the Saints.

The Chargers will need production from Cook coming off a season in which Henry emerged as one of Herbert's most-trusted targets.

With Keenan Allen and Mike Williams at receiver and Austin Ekeler coming out of the backfield, Cook will be a big body — 6 foot 5, 254 pounds — roaming along the seams.

He has 22 touchdown catches over the last three seasons, including a career-high nine in 2019. The Chargers haven't had a tight end produce as many as nine touchdowns in a season since 2014, when Antonio Gates had 12.

Asked what he'll bring to his new team, Cook said "a chance to kind of open up the offense a little bit more, spread the field ... exploit the mismatches when you're given them."

Along with spending two seasons with Drew Brees, Cook also played for one season — 2016 — with Aaron Rodgers in Green Bay. Having watched Herbert from afar in 2020, he said he appreciates all the potential.

"Justin Herbert also was a huge reason that I came here," Cook said. "He can sling the ball."

Chargers general manager Tom Telesco is in the process of rebuilding the line to better protect Herbert, overhauling 80% of the offensive front. Right tackle Bryan Bulaga likely will be the only returnee.

The team also has a new coaching staff headed by Brandon Staley, who hired Lombardi in January to be the offensive coordinator.

His only previous experience in that role was unspectacular, Lombardi fired by Detroit in October 2015 as the Lions failed to adapt to the scheme he was attempting to employ.

"I know what Joe brings to the table," Cook said. "He's a grinder. Joe will stay till four or five in the morning making sure your offense is ready to go. He puts in the time and he puts in the effort. I've seen it firsthand.

Chargers TE Jared Cook looks to make big plays with Justin Herbert

By Gilbert Manzano Orange County Register March 22, 2021

One of Jared Cook's favorite plays of his career was catching a 36-yard pass from a scrambling Aaron Rodgers near the sideline to set up the winning field goal in a 2017 playoff game against the Dallas Cowboys.

"Definitely a memorable play," the former Green Bay Packer said Monday.

Cook is entering his 13th season and turns 34 next month, but the veteran tight end said he's not done making acrobatic catches. He's already envisioning big plays in crucial moments with the Chargers and quarterback Justin Herbert, the reigning NFL Offensive Rookie of the Year.

Cook officially joined the Chargers on Monday after signing his contract, which is reportedly for one year with \$4.5 million guaranteed.

"That's what the game is about," Cook said about creating memorable moments with Herbert. "It's about making those big-time plays.

"He can sling the ball, man. He came on last year unexpectedly when nobody was expecting him to be a starter and I think he did a really good job at that."

But Herbert wasn't the only reason why Cook joined the Chargers. The two-time Pro Bowl tight end is familiar with offensive coordinator Joe Lombardi and considers offensive line coach Frank Smith a good friend.

Cook had one of his best seasons in 2018 with the Raiders when Smith was the tight ends coach at the time. Cook recorded 68 receptions for 896 yards, six touchdowns and was named a Pro Bowler during his lone season with Smith. But Smith and Cook have kept in contact and texted often during free agency.

Smith recruited Cook and Lombardi provided familiarity. Cook spent the past two seasons playing for the New Orleans Saints, where Lombardi was the quarterbacks coach before joining the Chargers this year.

"I mostly talked with Frank Smith, but I know what Joe brings to the table," said Cook, who is joining his sixth NFL team. "He's a grinder. Joe will stay up until 4 or 5 in the morning making sure that your offense is ready to go week in and week out and he puts in the time and he puts in the effort and I've seen it firsthand.

"To be a part of that the past two years, really kinda made the decision easy. (Lombardi) was a big part of our success with the Saints – a huge part."

Cook wants to be a mentor to the younger players and learn from the skill players, such as wide receivers Keenan Allen and Mike Williams. Cook has played with star wideouts Michael Thomas of the Saints and Davante Adams with the Packers, but the veteran tight end said the Chargers' wide receivers are just as dynamic.

But Cook wants to do more than just be a leader. He sees a bright future for the Chargers' offense.

"A chance to help young players," Cook said for reasons why he joined the Chargers. "Also, a chance to be able to open up the offense a little bit more, spread the field, get on safeties and linebackers, exploit the mismatches when you're getting them and being able to score touchdowns and move the ball."

Familiarity with coaches draws Cook to sign with Chargers

By Joe Reedy Associated Press March 22, 2021

COSTA MESA, Calif. (AP) — Jared Cook has signed with a new team, and he will have two coaches who are very familiar with him.

Cook said Monday that offensive coordinator Joe Lombardi and offensive line coach Frank Smith influenced the veteran tight end to sign a oneyear contract with the Los Angeles Chargers.

"I think it's important to have coaches that understand what type of player you are and who you are as a person. A lot of times in free agency that takes away some of the unknowns in visiting different teams," Cook said.

Lombardi and Smith were hired by new head coach Brandon Staley. Cook said he was in contact with Smith and Lombardi throughout the free agency process.

Smith was the Raiders' tight end coach the past three seasons, including in 2018 when Cook made the Pro Bowl for the first time and set career highs for catches (68) and yards (896) along with six touchdowns.

"He gets to understand your thought process while playing the game at 100 miles per hour so that he can better understand you as a player and be able to coach you better," Cook said of Smith. "I think that's important. Because Frank laid out that type of relationship, me and him have always kept in contact."

Cook's previous two seasons were in New Orleans, where Lombardi was the quarterbacks coach. Cook had a career-high nine TDs in 2019 and then had 37 receptions for 504 yards and seven touchdowns last season.

"He was the big reason for a lot of our gameplans — really, most of our gameplans. He would go break down film for us, then deliver everything that he broke down," Cook said. "He would also be the guy that's up in the box telling us everything that he saw during the game. His tutelage, his football IQ is very high."

Cook said he hopes to be able to help the offense spread the field and create mismatches with safeties and linebackers. His 22 touchdowns over the past three seasons are second in the league among tight ends. He is expected to fill the void left when Hunter Henry signed with the New England Patriots.

Besides Cook, the Chargers also have Stephen Anderson and Donald Parham on the roster at tight end.

Offensive guard Oday Aboushi also had his first availability since agreeing to terms Saturday on a one-year deal. He lined up mostly at right guard last season in Detroit, but he said the coaching staff hasn't told him which side they have in mind for him with Los Angeles.

"Last year, earning the opportunity to go in there and start — starting and playing the way I did at that level — just gives you more confidence moving forward and what I can do better next season," he said.

MICHAEL DAVIS

The Chargers' main 'Vato': Michael Davis' background inspiration for his NFL success

By Shelley Smith ESPN.com March 31, 2021

COSTA MESA, Calif. -- There was a time in Michael Davis' life he wasn't sure where he'd be now. But where he is now is a pretty nice place, having just signed a three-year deal worth \$25.2 million (\$15 million guaranteed) to stay with the Los Angeles Chargers and be close with his mother and son.

"She cried," Davis said about his mom. And he cried along with her.

Nothing like home. Other teams offered more money. But none of them could offer the family-like dynamic that the Chargers possess. And it is the inspiration of family which has helped Davis emerge from being an undrafted free agent in 2017 to a key member of the Chargers' defense moving forward.

Davis was raised by his mother, Ana Martinez, who is from Mexico. His father, who was never in the picture, is black. He identifies with his Mexican heritage down to the tattoos of Emiliano Zapata, a Mexican revolutionary, on one leg and Mexican artists Diego Rivera and Frida Kahlo on the other. He's fluent in Spanish as well and loves the nickname that Chargers safety Jahleel Addae gave him during his rookie year in 2017 - "Vato," which means dude, homeboy or friend.

It stuck. Now everybody calls Davis "Vato."

According to information provided by the NFL in 2019, 41.1 percent of Chargers fans are Hispanic, the largest percentage of any NFL team. Davis was a huge favorite when the team visited Mexico City in November 2019 for a Monday Night game against the Kansas City Chiefs in Estadio Azteca, a stadium Davis used to visit on trips with his mother. Davis dreamed of playing soccer in Estadio Azteca and says that playing there it was a dream come true.

He was raised in Glendale, California, by his mom and excelled (when he wanted to) in track and football at Glendale High School. Davis admits to not always being as motivated as he could have been, but his talent was evident. He was first team all-CIF in track and field in his senior year, won the Pacific League title in the 100-meter sprint three straight years and the 200 meter sprint four straight years.

His football career was far different -- Glendale won just six games in three years and recruitment was limited ... except for BYU athletic director Tom Holmoe, who appreciated Davis' speed and helped recruit him to Provo, Utah. Davis struggled at times with BYU -- temporarily losing his starting position as a senior to a time to a freshman -- but came off the bench to make an interception and 40-yard return against Michigan State that year, helping the Cougars to a 31-14 victory.

Davis' measurables -- he stands 6-foot-2 and runs a 4.4 in the 40 -- caught the eyes of the Chargers, who signed him after he went undrafted in 2017. Not being drafted created a chip on his shoulder that former Chargers DB coach Ron Milus noticed and honed. That's when Davis says that he started to realize what was possible on the football field.

"I think Ron Milus molded me into a corner," Davis said. "On top of that, I had to work on mentality. It's all about the mental game in the NFL, just those two things."

Davis' talent was showcased this past season after getting a pick-six off Tom Brady, taking the interception 78 yards for a touchdown. That's when things started to click, Davis said. He had a great follow-up performance against the Saints on Monday Night Football a week later.

"I started performing at my highest, at my best," Davis said. "Since then I was like, 'You know what? I actually have a chance to get an extra contract and hopefully stay with the Chargers."

Davis started 14 or 16 games for the Chargers in 2020 and had 62 tackles along with and three interceptions for 86 yards (the 78-yarder vs. Brady certainly helped in that department).

And that is a good thing for new head coach Brandon Staley, a former defensive coordinator who relies heavily on the secondary and likes to mix things around. And what Staley has in Davis is a wily veteran able (and more than willing) to pass on knowledge to younger players.

Staley told Davis he wanted to maximize his potential further, something that Davis likes to hear.

"They want me to take it to the next level with my game," he said. "I'm excited for that. I'm a little nervous, but I'm excited."

Davis is a father, as his son, Atticus, is still young enough to see his father in his prime, or what should be his prime.

Oh, and one more accolade: Davis spent four years as a tenor on his high school a capella singing team. So if you need a really speedy player with great hands and a high voice -- not to mention a nice salary for the next three years -- Davis is your guy.

Back in L.A., Michael Davis Ready to Go 'Next Level'

By Chris Hayre Chargers.com March 16. 2021

The first defensive player the Chargers agreed to terms with during free agency was one of their own.

Cornerback Michael Davis will return to Los Angeles on a multi-year contract, the team announced on Monday. The Glendale native, who began his NFL career with the Chargers as an undrafted free agent in 2017, has developed into a dependable starter.

New head coach Brandon Staley sees even more

"Staley just told me that they're going to try to maximize my talents," Davis said. "They're going to work with me and try to maximize my potential. That's about it. That's what I'm hoping for – I'm hoping that he can take my game to the next level."

Davis has made 35 starts over the last three seasons. In 2020, he led the team in passes defended (14) and interceptions (3).

Can't-Miss Play: Michael Davis Reads Tom Brady's Throw for Speedy Pick-Six

In Week 4 against the Super Bowl Champion Tampa Bay Buccaneers, Davis picked off Tom Brady and returned it 78 yards for a touchdown. It wasn't until the following week, though, that Davis said he started to play his best ball.

"In my mind, it might have been the Saints game" he said. "Up until the Saints game, I was struggling a little bit with consistency. Then, after the Saints game, I think that's when everything clicked. That's when everything came together and I started performing at my highest, at my best. Since then, I was like, "You know what? I actually have a chance to get an extra contract and hopefully stay with the Chargers."

Davis, who turned 26 in January, credits former defensive backs coach Ron Milus for developing him into the player he is today. The BYU product said he "wasn't really a corner yet" until Milus became his coach.

Things will be different for Davis in 2021. Four years ago he was fighting for a roster spot. Now, he's now the longest-tenured member of the Chargers secondary.

Former coaches and teammates have moved on. But as he enters the prime of his career, Davis has an opportunity – with an assist from the new staff – "to take it to the next level with my game."

He'll also have a trio of Pro Bowlers to help him get there.

"We're getting D.J. [S Derwin James Jr.] back" he said. "There will be me, D.J. – obviously, we still have [CB] Chris Harris [Jr.]. We have [DE] Joey [Bosa]. I think our defense is still going to be stacked. We're still a young defense, and I think we can come out and kick some ass."

Chargers DB Michael Davis seeks to maximize potential with new 3-year deal

By Gilbert Manzano Orange County Register March 17, 2021

Michael Davis returned to his BYU stomping grounds Monday to clear his mind while NFL teams contacted his agent about possibly having the cornerback play for a team not named the Chargers.

"I was just kinda mad that I actually didn't know what was going to happen," Davis said Tuesday. "I just hate not knowing the unknown."

Davis' uneasy feeling didn't last long because his hometown team also called – the one that helped groom the Glendale native from an undrafted free agent to a prized free-agent cornerback.

Davis passed on bigger offers from multiple teams and remained with the Chargers to stay close to his family. Davis agreed to terms on a three-year deal that is reportedly worth \$25.2 million with \$15 million guaranteed.

"I came up here to Utah just to try to get away from everything," Davis said. "I had a few teams interested, but to be honest, I wanted to stay home. I'm a Cali boy and I'm close to my family and I'm just happy the Chargers called."

Davis, 26, had a long path before securing a second long-term NFL contract. He was raised by a single mother, Ana Martinez, a native of Mexico, and attended Glendale High before playing at BYU. Davis joined the Chargers as an undrafted rookie in 2017 and made the 53-man roster as a special teams contributor.

"She cried," Davis said about telling his mom the good news Monday. "She's very happy because she knows that we've been through a lot. I'm just happy to see her happy. She's happy I'm able to stay home."

Davis received his starting opportunity midway through the 2018 season, but he says it wasn't until after Week 5 against the New Orleans Saints last season when it finally clicked for him. He was no longer the inconsistent cornerback with size and speed.

"Up until the Saints game, I was struggling a little bit with consistency," Davis said. "Then, after the Saints game, I think that's when everything clicked. That's when everything came together and I started performing at my highest, at my best. Since then, I was like, 'You know what? I actually have a chance to get an extra contract and hopefully stay with the Chargers.'"

Davis is eager to return to Southern California to sign his new contract and celebrate with his mother and son, Atticus.

But Davis will be greeted by a new head coach in Brandon Staley and will play with new teammates in the Chargers' secondary.

Cornerback Casey Hayward was released last week and safety Rayshawn Jenkins is expected to sign with the Jacksonville Jaguars.

Davis isn't sure what his role will look like in 2021, but he's expecting his play to reach the next level under Staley.

"Staley just told me that they're going to try to maximize my talents," Davis said. "They're going to work with me and try to maximize my potential."

AUSTIN EKELER

Austin Ekeler continues to 'pound' his way toward NFL elite status

By Jeff Tomko Muscle & Fitness Magazine June 15, 2021

Based on social media postings, running back Austin Ekeler looks awfully ready for the 2021 NFL season.

His Los Angeles Chargers teammates nicknamed him "Pound for Pound" — as in pound for pound the strongest player on the team's roster. The principle behind the 5'8", 200-pound pass-catching powerhouse's weight room wonders is his allegiance to what he labels a "querilla style" training regimen.

Other athletes have gone all in with teams of experts customizing innovative percentage-based formulaic workout programs, as well as incorporating high-tech fitness trackers to document each night's sleep patterns and other health variables. Ekeler, meanwhile, sticks with his unorthodoxly old-school approach to working out: He lifts based on how he feels that day. "That tech stuff isn't for me," he says. "To me, it's all over the place. I have an idea of what I'm trying to get done in the gym and how my body is going to react."

That mind-body connection — as well as a ton of football talent — helped elevate Ekeler from an undrafted free agent in 2017 to becoming the Chargers No. 1 back in 2020 after signing a multi-year, \$24.5 million contract following a breakthrough previous season.

Expectations for 2020 were set higher than his NFL Combine vertical leap (40.5 inches), until a freakish hamstring injury kept him out nearly half of last season, in which the Chargers finished 7-9.

"The hamstring injury was the longest I've ever had to sit out," Ekeler says. "In my head, I was sad — and in a lot of pain. But at the same time, I had a pretty good run at making it through every season."

Six months since the season ended, Ekeler says he's now back to 100 percent — he shared the proof on social media. It's also given him time to work on building his brand for broader audience. Having recently moved to Las Vegas, his foundation — Austin Ekeler Foundation — recently helped build a gym for a local high school. He's developed other diverse ventures as well, including part ownership of the "Flying Aces," a team in the FCF, a fan-controlled football league in which online participants get to call the plays, as well as an owner (and designer) of an online bottle lamp company.

And while technology has no place in his workouts, Ekeler has nearly 30,000 Twitch followers, where he's a constant participant. "I wouldn't say anything's changed," he says. "I've just had more access to resources. All the stuff that I'm involved with is my way of helping the people around me and my community."

But football — and football training — remain his top commitments. Even with a busy extracurricular schedule, it's impossible for Ekeler to ever skip a workout. That's good news for optimistic Chargers fans heading into training camp with re-energized expectations as Ekeler's return and 2020 Rookie of the Year Justin Herbert entering his second season make for a potentially explosive offense under new head coach Brandon Staley.

"Training is how I got to this point," Ekeler says. "I've done this my entire life. It's how I operate. I need to work out pretty much every day."

ROAD TO RECOVERY

As a 2017 undrafted free agent out of Western Colorado, Ekeler surprised everyone in 2019 by catching 92 passes for just under 1,000 yards and rushing for nearly 600 yards and 11 total touchdowns while sharing running back duties with Melvin Gordon.

His breakout season not only earned him a fouryear deal worth \$24.5 million, but the franchise also shipped Gordon to Denver in 2020, establishing Ekeler as the team's full-time running back.

The bar was immediately set high, but by Week 4, the worst-possible scenario took place against the Tampa Bay Buccaneers. Ekeler tore his left hamstring trying to jump back in an effort to evade a low tackle. "I immediately knew my hamstring wasn't OK," he says. "I almost passed out from the pain. It's one of the most painful injuries I've ever had."

He was placed on Injured Reserve, with a minimum eight-week recovery time expected. It kept him off the field, but no amount of pain could keep Ekeler out of the weight room. "I could still do upper body," he says.

But the main focus from Day 1 was getting back on the field — first step was alleviating the intense pain. Early on, Ekeler says he would go through 30 to 45 minutes of E-stim machine work on his left leg to get blood flowing. Each week, his progression slowly increased — he slowly began walking, then was able to stretch to help gradually increase his range of motion. "The goal was never to stretch past the healing point of the pain level," he says.

By Week 6, Ekeler, a self-described "quick healer," began performing single-leg Bosu ball squats, indicating to him at least that an early return was possible — until he tried running. "There was no chance that I could run," he admits. "I was going to need every bit of those eight weeks. Lucky there was bye week, in there." Ekeler finally returned in Week 12, pain-free, but when it came to football speed, he says he was nowhere near 100%. Despite missing nearly seven full games, he finished the season with 530 yards rushing and 54 receptions.

"I was feeling no pain, but I was definitely feeling slower, with no explosiveness after not running for eight weeks," Ekeler says. "But it's the NFL, you have to perform. So I was back on the field for that"

EKELER KNOWS SQUAT

Today, with training camp scheduled to begin on Aug. 1, Ekeler says he's at full speed — was evidenced by his first big test in the weight room — squats. His first time inside the weight rack, Ekeler stacked four plates on each side for what he called a solid triple.

"I was able to run at full speed, but I hadn't squatted in a while," Ekeler says. "I put some weight on the bar and it didn't bother my hamstring at all. So, I was like, let's try 405 for a few reps. I got three. That was pretty solid. Now I'm up to 13 reps."

In Ekeler's workout regimen, squats — heavy squats — are the foundation for the power and speed needed for football training. Although the weights keep increasing, Ekeler stays on the safe side by rarely if ever maxing out. He instead opting for three sets of three, usually at around 455 pounds.

But when he's feeling especially strong, Ekeler may toss a fifth plate and bang out a triple. "I feel like one rep is not really giving me that much," he says. "To me, three reps is better for my body — I don't have to put as much weight on the bar, which saves my knees a little bit."

Also a legday fixture for the running back are lunges. Since none of his workouts are ever repeated, Ekeler will always alternate variations, going from forward walking lunges on the turf to rear-elevated lunges.

Adding a power element to his training, Ekeler will oftentimes pair lunges with either a jumping movement or sprint out of a running back stance. "It goes from a power movement to straight-up explosive," he says. "I love that type of progress because it's exactly what football is like — you need to be strong and also be able to move explosively."

'GUERILLA' MENTALITY IN A 'DRAGON'S

Having recently moved to Las Vegas, Ekeler does his training at the newly opened Dragon's Lair Gym, owned by seven-time Olympia 212 winner Flex Lewis. While he says the atmosphere rocks, the bodybuilding-type workouts that go on aren't always suitable for his football goals.

"Dragon's Lair is sick," he says. "Because it's a bodybuilding gym, it's got a great atmosphere and a whole lot of really fit people. Seeing so many people who are bigger than me is extra motivation. But they work out way too long for me. They'll work out for two hours doing biceps [laughs]."

For football performance Ekeler sticks with an array of full-body workouts. Some exercises, namely squats, remain a staple in his development. But when it comes to creating NFL-level explosiveness, Ekeler says it's all about the power clean.

"Both hang cleans and power cleans are so much more beneficial for football players because it works like, 90% of my muscle mass — legs, back shoulders, biceps, grip," he says. "It's just a very explosive movement."

In his words, the more you can clean — taking the bar from the ground, slinging than catching it — the faster and more explosive you'll become, especially when you're blowing by — or through — 250-pound linebackers.

His advice for athletes: Get your form right. "I see people do clean that the gym and the form is usually terrible," he says. "Get your mechanics right."

Ekeler says building better form starts with adding accessory moves, like low pulls, high pulls, even front squats to elevate your cleans. Use low weight at first, he says. "If you work on those things, um, there's the progressions individually of the cleans while you're doing cleans too," he says. "It's going to help you build the actual fundamentals of the clean and help you clean more."

As a pro, Ekeler says he doesn't need as much weight to get the most out of power cleans. Instead, four to six reps at 225 pounds is sufficient for running back explosion and all-pro conditioning. "When I'm done, I'm exhausted," he says. "I might have to take a break between the reps — 15-20 seconds just to regroup. But it's a big powerful explosive movement. If you can do that, you're a pretty explosive human being."

Chargers' Austin Ekeler Launches Gridiron Gaming Group

By Trent Murray The Esports Observer January 27, 2021

Los Angeles Chargers running back Austin Ekeler has formally launched Gridiron Gaming Group, a streaming collective for sports personalities. The group will launch with six signed players – fellow Chargers players Mike Williams and Justin Jones, Philadelphia Eagles cornerback Avonte Maddox, Las Vegas Raiders long snapper Trent Sieg, New York Jets defensive end Bryce Huff and Los Angeles Dodgers pitcher Tommy Kahnle.

Along with Ekeler, each player will operate their own livestreaming channel on Twitch, leveraging Gridiron Gaming Group to promote their streams, collaborate with other athletes in the group and grow their individual communities.

To celebrate the launch, the seven members will participate in a special streaming event on the morning of Super Bowl Sunday, Feb. 7. The members will host a three-hour broadcast across their channels, engaging with one another and their communities through giveaways, Q&A, and other activities.

Over the last year, Ekeler has grown his personal Twitch channel to 22K followers streaming games such as Fortnite and Call of Duty. He has also broadcast a number of hours in the Sports category which Twitch launched last summer.

Gridiron Gaming Group was founded by Ekeler and Dynamic Sports Group President and CEO Cameron Weiss.

In the last year, collaboration between streamers has been proven to serve as the fastest way to grow a Twitch channel. By participating in a collective together, each of the signed athletes will be able to accelerate the growth of their individual channels by playing games together and interacting with one another.

KYLER FACKRELL

A Conversation With: Kyler Fackrell

By Hayley Elwood Chargers.com July 20, 2021

This summer, we thought we'd check in with a few Chargers players before the 2021 season kicks into gear.

Our third conversation features Kyler Fackrell.

Fackrell is one of the newest members of the Chargers after joining the team this spring in free agency.

Here's more from Fackrell on why he joined the Bolts, thoughts on the defense, his reunions with a few former teammates, and more.

Welcome to the Chargers! I know it's been a couple months since you signed and you've now gone through the offseason program, but take us back, why did you choose to sign with this team?

Kyler Fackrell: It had a lot to do with coach Staley. I know Corey (Linsley) and I'm very excited to be back on a team with Corey and Bryan Bulaga. I was there (in Green Bay) with Jared Cook, too. Those are all great guys. But really, it was the conversation that I had with coach Staley and learning his passion for football and for defense and it was kind of the energy that he brings.

So shortly after you signed, Staley mentioned how much respect he had for your game coming from the time he spent in the NFC North coaching for the Bears while you were with the Packers. What are your impressions of him?

Fackrell: He seems really like a players' coach. Exactly what the players would want. I think he's very receptive to what the players want and is fluid in that way trying to make things right for us. We've kind of gone through the installs through this offseason and I think it's pretty clear that he's kind of a brilliant mind defensively. So, I think it's a great combination.

What's it been like getting acclimated to the Chargers organization and the teammates and coaches?

Fackrell: It's been great. They have a great group of guys. I think it's a pretty young team, there's kind of a select few vets, but overall, it's a pretty young team and a team I think that's really kind of hungry. They put together a group of guys who want to work and want to be great.

How does this defense really benefit your skillset?

Fackrell: I think getting the way coach Staley coaches this defense and the way they set up things is for us as EDGE players and for everyone to play fast and to get into one-on-one situations and favorable matchups, that's kind of what it's all about. It's gonna be great for me, for us as EDGE players, and for us on defense.

Staley mentioned your versatility, general manager Tom Telesco mentioned it, you just mentioned it as well. How has that benefited you throughout your career so far?

Fackrell: I think that's what kind of makes a 3-4 defense hard on offenses, when they don't know if the EDGE players are rushing or dropping. Obviously, most EDGE players want to rush and want to get sacks – and that's important – but being able to do both and to be able to drop into coverage and be reliable is a big strength.

Uchenna Nwosu said if anything goes wrong on the field, they can count on you. They're looking to you. You're new to this team but you're a veteran in this league. How does that veteran leadership benefit you and your role now?

Fackrell: I think other than Joey (Bosa) and me, who are the same year, the other guys in the group are young. I think experience really is a huge strength just having seen a lot of football and seeing what offenses try to do. I hope that I'll be able to pass some of that knowledge and little tips to those younger guys to help them get to that stage faster.

You mentioned some of those familiar faces (and former teammates) earlier. I was talking to Bryan Bulaga and asked if he'd ever anticipate having all these Packer reunions out west? For you, how helpful is it to have those guys out here in a new environment?

Fackrell: It's been great. I think especially being out here and out west, this is closer to where I grew up. I grew up in Arizona so it's a little more familiar to me. But again, kind of integrating in a new team and going to a team where you don't know anybody, it's good to know guys and have that "in" already.

What can you say about Bulaga and Linsley and if you got to know Jared Cook at all, and what they'll bring to this team?

Fackrell: They're gonna bring a ton of experience and a ton of knowledge. I think that was a big reason why Corey was brought in, too, to kind of work with Justin Herbert. They're great guys, they're great players. In the locker room, they're gonna be a great influence on what is a pretty young team.

And then lastly, what makes you most excited about being a Charger?

Fackrell: I mean everything. It's really a perfect situation for me, for my family. Being able to live here close to home, close to family, close to friends and all that. The organization has been amazing. I loved meeting with Tom Telesco and ownership. It's been great and I can tell already that it's a great group of guys, guys who want to work and break into that next level and make the playoffs and hopefully make a Super Bowl run.

MATT FEILER

Matt Feiler's Journey Defined By 'Grit, Ambition, Hustle'

By Hayley Elwood Chargers.com April 13, 2021

Shortly after Matt Feiler signed a contract with the Chargers, his college, Bloomsburg University of Pennsylvania, tweeted a summary of his journey to and through the NFL thus far – from Division II school to his new contract with the Bolts.

The words that accompanied the tweet, "grit, ambition, hustle," have defined that path.

"I definitely didn't see myself getting here," Feiler said. "It was always my dream to be a professional football player, but it never really crossed my mind. Especially, coming out of a D-II school, that I'd make it as far as I did. Looking back, I'm just grateful things played out the way they did."

Feiler's professional journey started in 2014 when he attended rookie minicamp with the Houston Texans as an undrafted free agent. He went on to spend that season on the team's practice squad. Fast forward to the following year, and the Pittsburgh Steelers claimed him off waivers from Houston and then signed him to their practice squad. He spent the next five seasons in Pittsburgh, eventually earning an active roster spot and then assumed a starting role midway through the 2018 season at right tackle. In 2020, he became the team's starter at left guard.

Feiler credits training in the weight room and developing more of an understanding of schemes as keys to his progression in this league.

"He's productive, reliable, and position flexible," mentioned Chargers assistant offensive line coach Shaun Sarrett.

Sarrett was with Feiler in Pittsburgh and the two have reunited out here with Sarrett joining head coach Brandon Staley's staff.

"It's another person here to make things more comfortable for me," Feiler mentioned. "Just having a familiar face here and someone who (you) can help lean on to help you find stuff or ask questions makes you feel more comfortable."

The versatility that Sarrett discussed played a big part in Feiler coming out west. "Matt Feiler's a guy that I really value," mentioned Brandon Staley. "(He has) right tackle flexibility, played on the right side then goes into left guard. That's a huge stance transition for a player, but he did it seamlessly ... We felt like this guy knows what it takes ... I feel like we got him at the right point of his career where he still has a lot to prove."

But along with his skills, Feiler's journey has certainly molded him into the player and person he is today, and it's something he's bringing with him to this Chargers locker room.

"He truly is a 'team' before 'me' guy," Sarrett continued. "He is the type of player that doesn't blink in the face of adversity."

Communication is Key for Matt Feiler & Corey Linsley

By Hayley Elwood Chargers.com March 19. 2021

"We've got to get better up front, some of it is talent. There are different ways to approach that."

That was general manager Tom Telesco discussing the state of the Chargers offensive line shortly after the 2020 season ended.

Fast forward two months, and the Chargers approached some help via free agency with the additions of Corey Linsley and Matt Feiler.

The All-Pro center, Linsley, joins the Bolts after spending the last seven seasons in Green Bay. Feiler spent time at tackle and guard during his tenure in Pittsburgh with the Steelers but will play guard for the Chargers.

Linsley adds to the veteran presence on the offensive line and detailed what qualities he's bringing out to L.A.

"I try to communicate as quickly as I can," Linsley said. "I feel like that's the most important thing for a center, (is) to be able to identify the front and get everybody on the same page as quickly as you possibly can. That's something that I've taken pride in.

"It takes everybody, but when we get up to the line of scrimmage, my most important job is to get everybody on the same page. If guys have questions, communicate with everybody on the offensive line — and the quarterback, as well — effectively. Communication is key. I can reach guys in pass block, but it doesn't mean anything if everybody isn't on the same page and we're all going in different directions. That's the biggest thing on my plate that I have to take care of."

Feiler brings versatility not only with positions but with sides of the line as well, as he mentioned he's played both on the left and right. He also worked his way from undrafted free agent to starter in the NFL and credits Hall of Fame guard Mike Munchak, who was Feiler's offensive line coach for a few seasons in Pittsburgh, for his success.

But as he now joins this Chargers line, he, like Linsley, referenced the importance of communication as they adjust to working together.

"As long as we keep the communication open between everybody — to me, that's the way that we all get on the same page and have the same goal," Feiler said. "Once we all get the same goal and the same mindset, everything will start clicking."

ALOHI GILMAN

Kahuku grad Alohi Gilman set to give away 200 LA Chargers cleat to his community

By Cody Krupp KITV Island News (Hawaii) January 26, 2021

Every time LA Chargers rookie Alohi Gilman walked into their team facilities there would be a big crate of cleats sitting there. His first thought was his hometown, the tight knit community of Laie

As the saying goes "one man's junk is another man's treasure." Tomorrow the Kahuku grad will give them away, maybe making a dream come true to those that were not long ago in his same shoes

"Being raised in a small town, we don't have nothing. We use cleats till they break, till they have holes in them so I just asked them if I could get all these cleats at the end of the year and that's how the idea started," Gilman said.

Gilman was taken in the 6th round of this past April's NFL Draft, just seven picks after practically his next door neighbor Bradlee Anae was drafted by the Dallas Cowboys.

The community then organized an epic drive by parade and made their way from Laie to Kahuku and Haaula. Now Gilman has put together his own drive by event, but instead of a parade it is a drive way cleat give away. Starting tomorrow at 4pm will give out about 200 Chargers game or practice worn cleats to the community he credits for in getting him to where he is today.

"Anybody is welcome doesn't matter what age you are, it is first come first serve basis. Got some magic cleats in there right now some of my teammates are in there with their names on it still. For me if I were a kid and were able to get a pair of Keenan Allen cleats or one of my idols or any NFL player with not having much just having that alone even if it was a size to big I probably would have loved it cause it's something I would be able to be motivated with," Gilman said.

The former Notre Dame now Chargers safety played mostly on special teams as a rookie this season but did make his first career start in week 17 against the Super Bowl bound Kansas City Chiefs. A career high three tackles and hit the quarterback for the first time but had to leave late in the game to be evaluated for a concussion.

JUSTIN HERBERT

The magic and mystery of Los Angeles Chargers quarterback Justin Herbert

By Mina Kimes ESPN.com September 2, 2021

EUGENE, ORE. - Let's talk about the haircut.

Justin Herbert looks away, visibly distraught. Not because he's embarrassed by the haircut in question -- in December, he showed up at a Chargers news conference looking less like a golden-haired surfer god and more like a military school cadet, a visually awkward transformation that launched a thousand memes -- but because talking about the haircut means he has to talk about his least favorite subject, the one that he's been trying to avoid ever since we sat down for breakfast: himself.

Herbert stabs his pancakes with a fork. "So John Lott, our strength and conditioning coach ... he said, 'I cut my son's hair all the time.' I was like 'Sweet, you can cut mine." He shoves a bite into his mouth. "He cut it in the weight room, and ... that's kind of it."

But why would you let your strength and conditioning coach ...

He shrugs. "I just didn't really want to pay for a haircut, to be honest."

Offensive Rookie of the Year, \$27 million contract, face of a newly relevant franchise. And yet.

Herbert's hair has grown back, but he still looks younger than his 23 years, hunching over his plate like the biggest kid at school. He's dressed in a T-shirt and shorts that were probably sent to him by Nike; he drives an Audi sedan that was definitely a gift from an auto dealership here in Eugene (he drove it more than 13 hours from Los Angeles). Later, when I point out a Whole Foods from the car, he says he doesn't shop at the grocery store because it's too expensive. "It's just calories," he explains.

Herbert barely looks at social media. He doesn't tweet, and only joined Instagram at the end of college, when his marketing representatives made him sign up. "I don't really run it," he tells me, a little sheepishly. When I mention his public persona is somewhat inscrutable, he seems pleased. "I think the less people know about me, the better," he says. "I don't want to read an article about myself."

Herbert glances at the tape recorder. We both laugh.

When the quarterback's representative told me we were meeting here, in a crowded breakfast spot on the fringe of Oregon's campus, I was curious to see how he'd handle interactions with fans. But in the hour or so since we've arrived, no one has approached him, save the waitress who keeps wordlessly refilling his coffee (Herbert, polite to a fault, stops midsentence to thank her every time). I ask him if he's surprised he hasn't been bothered, and he shakes his head. "I don't think people care a whole lot," he says.

That is, of course, preposterous. We're in Eugene freaking Oregon; Herbert's origin story is as woven into this college town's fabric (hemp, no doubt) as beer and bicycles and Phil Knight. And unlike Knight, he actually grew up here, in the shadow of Autzen Stadium, attending football games with his grandfather as a boy. Eventually, he'd star there as the school's quarterback, solidifying his local legend by returning for a senior season with the Ducks instead of entering the draft. His picture hangs on the wall of the restaurant where we're sitting, along with Oregon sports heroes like Sabrina lonescu, Payton Pritchard and Marcus Mariota, all clad in green and yellow.

Herbert is friendly with Mariota; the former No. 2 overall pick, now a backup in Las Vegas, owns a house in Eugene not far from where Herbert's parents live. The two quarterbacks share a marketing agency, as well as a network of Oregon alumni and friends. And while their careers seem to be headed in different directions at the moment, their NFL journeys started in the same place, with the football world questioning their ability to lead.

If the draft is a marketplace of competing ideas, the league's disdain for quieter personalities under center is one of its staler tropes -- an investing principle that persists despite numerous counterexamples, as though introversion is tantamount to sloppy footwork or a wonky release. Herbert, with his generational gifts, could be the star whose success both catalyzes a scarred fan base and shatters the myth of the outspoken Alpha. But he's reluctant to clap back, demurring when nudged for comment on how he has been perceived. So I try a different tack, pointing out that Eli Manning, two-time Super Bowl MVP, was criticized early in his career for his reserved demeanor.

Herbert furrows his brow. "I wish I knew people on the Giants roster that could explain what Eli Manning was all about -- how he acted in the huddle," he says. "I bet when he stepped onto the field, he had control of the offense. Because he had to. And maybe he is soft-spoken off the football field, and maybe he doesn't love all the attention, but I don't think loving the attention and needing it is a requirement to be a good football player."

So, yeah: Justin Herbert doesn't want to talk about Justin Herbert. But that doesn't mean he has nothing to say.

When the Chargers' offense jogged onto the field in Week 2 last season, CBS play-by-play announcer Jim Nantz was stupefied. "Well how about this," he said to his booth partner, Tony Romo. "Justin Herbert's the quarterback on the first snap!" Nantz wasn't the only one surprised to see Herbert instead of Tyrod Taylor, the team's veteran starter. When tight end Hunter Henry saw the rookie in the huddle, he asked him what he was doing on the field. "I was like, just let me call the play," says Herbert, laughing.

The quarterback, like the rest of the world, didn't know at the time that Taylor had suffered a chest injury during warm-ups when the team doctor accidentally punctured his lung ("I felt horrible for him," Herbert says. "I wouldn't wish that on anyone.") Coach Anthony Lynn told the rookie less than 30 seconds before kickoff that he was starting in Taylor's place; as the news trickled through the sideline, star edge rusher Joey Bosa walked over and slapped him on the back.

The first drive was a blur. Because the pandemic had abbreviated the NFL's offseason program and eliminated the preseason altogether, Herbert, who operated exclusively out of the gun at Oregon, was unusually green. He spent part of the summer in Eugene calling plays in an imaginary huddle, his brothers Patrick and Mitchell radioing in messages using a walkietalkie. Now he was lining up in SoFi Stadium, with the Chiefs' defense bearing down on him like homesteaders descending on untouched land. His teammates were awestruck. Easton Stick, the Chargers' third-string quarterback, recalls watching Herbert flip his protection early in the series and go through his progressions before checking down to running back Joshua Kelley for a 35-yard gain. "He had probably never done that a single time in training camp," Stick says.

Herbert blew everyone away in his debut, but L.A. lost in overtime to the reigning Super Bowl champs. Then, the next week, the Chargers lost again, and again ... going 2-8 over the next 10 games. Some of the losses were chaotic, and others a little freaky -- standard stuff in recent years for the Chargers, a team seemingly subject to the whims of a vindictive specialteams god. Still, optimism abounded. The results mattered less to fans than the performance of their young quarterback, and the early returns were strong. Despite playing behind a leaky offensive line, Herbert dazzled with his arm and his legs, Fred Astaire-ing his way through crowded pockets and launching bombs downfield. He broke Baker Mayfield's rookie passing record with 31 touchdowns, and the team ended the season with a four-game win

While Herbert was taken sixth overall, behind Joe Burrow and Tua Tagovailoa, he did encounter a fair amount of skepticism during the pre-draft process. Many analysts admired his physical tools but questioned his decisionmaking, in his final season at Oregon, where he lacked elite weapons, the quarterback occasionally locked onto his first read before taking off with the ball. Over breakfast, I confess to Herbert that I underestimated him coming out of college, in part because I didn't properly account for the context around him compared to what Burrow and Tagovailoa were working with at LSU and Alabama. "I appreciate you saying that," he says, with a gentle smile. "It can't be easy."

Herbert says he generally tries to avoid consuming analysis or coverage of his career. Last year, the Chargers, along with the Rams, were featured on HBO's "Hard Knocks." Even though the rookie quarterback was featured in a few scenes, he says he skipped the series (Stick tells me Herbert tried to hide from the cameras). His teammates describe him as a homebody, more keen on watching movies -- he loves Christopher Nolan films, especially "Inception" and "Interstellar" -- and playing board games than going out. During camp last year, when the rookies were quarantined together in a hotel, he insisted on buying a copy of Settlers of Catan, the Risk-like strategy game where players gather resources to accrue territory, for the group. Gabe Nabers, the team's fullback, says they played nearly every night. "He loves that game," says Nabers. "He'll do anything to win."

"The first time he lost, he looked at whoever won -- maybe Gabe or me or some other guy -- and said: 'That won't ever happen again,'" recalls Nate Gilliam, a guard on the practice squad. He giggles. "I was like, 'Uh, OK ... I just met you."

Before the season started, the three rookies moved into a house near the Chargers facility in Costa Mesa. Herbert's teammates say they quickly learned that their new roommate was a something of a neat freak, with meticulous handwriting, a color-coordinated closet and a thinly veiled distaste for any sort of mess. Nabers says he has seen Herbert's temper flare up only once, when Nabers tried to abandon his grocery store cart in the parking lot. "The first time we went shopping, I was like, 'Eh, I'll leave it right here,'" he says, pantomiming a gentle push. "And he said: 'No. Take it all the way back.""

Herbert, who lives alone now (he recently adopted a cat, which he named Nova, after a weapon in the video game Call of Duty), doesn't dispute this characterization. "I like things neat," he says. "Things have a place, and they should be put back where they come from." His preference for order extends to the football field, where he loves feeling confident in his ability to sort through the mess on defense and Marie Kondo his way to a first down -- pre-snap recognition, in quarterback terms. One of his favorite moments as a rookie took place on a seemingly unremarkable play, when he recognized a defensive look from the Raiders. killed the call, then reloaded it after Las Vegas adjusted to his adjustment.

"It was like a game of chess," he says. "If you could do that on every play, every drive ..." he sighs a little. "I think that's where success comes from."

Perhaps. But it also came when Herbert was immersed in chaos -- dodging free rushers and hurling passes across his body, breaking the rules that apply to less gifted athletes. His private quarterback coach, John Beck, says Herbert's natural arm talent is what enables him to thrive outside of structure. "I feel fortunate to have been around some really good throwers," says Beck, who has worked with Matt Ryan and Drew Brees. "There aren't that many people on the planet like that."

If Herbert wasn't a professional football player, he'd probably be a doctor or a science teacher. His dad, Mark, taught high school biology; so did his grandfather, who lived near the family in Eugene. Growing up, he and his brothers used to spend hours at the pond by their grandparents' house, chasing snakes and trying to trap nutria, a rat-like species of rodent endemic to the Pacific Northwest. Holly, his mother, says Herbert used to bring home various animals as pets, including one fish that jumped out of its aquarium while the family was out and died. "He was devastated," she says.

After Justin and I finish breakfast, he takes me to his parents' house, a rambler where he and his brothers grew up. One of them, Mitchell, is visiting from New York (he's a student at Columbia medical school), so the two of us sit outside, on a dusty patio set in the backyard. Mitchell points to the stretch of lawn where he used to catch passes from his younger brother when they were kids. "He was just always so athletically gifted," says Mitchell. "Justin would never say this, but people knew he was different. That's just kind of how he's always been."

Earlier in the day, I had asked Herbert how he ended up playing quarterback growing up. In his usual self-deprecating manner, he told me it was probably because his dad was the team's coach; everyone else says he was an obvious athletic prodigy, the sort of kid who could sling perfect spirals when he was barely out of diapers. At 4, he was out-throwing older boys at track and field events. At 5, he was pulling off unassisted triple plays. His high school football coach, Lane Johnson, says he first witnessed Herbert's "Rookie of the Year"-like throwing power at a little league game, when a young Justin whipped off his catcher's mask to field a bunt, barehanded the ball and threw a kid out. At the time, he was in the second grade.

Holly says she has only one memory of ever getting a call about Herbert's behavior, when a teacher phoned her to ask if she could get him to go easier on the other kids at recess. Watching him play youth soccer was a little embarrassing, she says, because her son scored all of the goals. As a boy, she says, Herbert was equally reluctant to tout his own accomplishments. "When the spotlight was on him, it was uncomfortable -- he was not attention-seeking." Holly describes Justin as a classic middle child. "Sort of the odd man out," she explains.

Herbert's aversion to self-promotion explains, in part, why he wasn't more heavily recruited in high school. After breaking his femur at the beginning of his junior year, he shot up several inches, approaching his current height of 6-foot-6. One would think a kid the size of a power forward with a Howitzer attached to his right shoulder would've enticed football programs far and wide, but Herbert wasn't heavily recruited, in part because, well, he rarely left Eugene. He visited only one quarterback camp, at his dad's request, and told his parents afterward he didn't plan on attending any more. "I don't think he fully understood how unique of a talent he was," says Beck, who notes that Herbert also didn't compete in The Elite 11, the throwing event widely attended by the nation's top prospects. "He never knew how he stacked up next to everyone else."

In the end, Herbert ended up at his dream school, Oregon, cracking the starting lineup as a true freshman under head coach Mark Helfrich. Though the team was very mediocre, Herbert was clearly very good. But when Helfrich was fired, the new head coach, Willie Taggart, declined to name the young quarterback as the starter from the jump, kindling a faux controversy when he told the media he was looking for a real leader. From that point on, Herbert was relentlessly critiqued for his understated attitude, figuratively poked and prodded all the way until the Chargers picked him in the draft. The quarterback studied biology and scored numerous academic honors, with near-perfect grades. Was he too smart? An unnamed lineman told a reporter that Herbert was extremely shy. Could he steer a team? Someone wrote a cute story about how he started a fishing club in high school. Did he like fish more than people?! (No one actually said the last thing, but you get the

It had to be exhausting. Herbert never complained in public, but others did --teammates, coaches, friends. Joey Harrington, the former Oregon QB who was also panned for his cerebral vibe, tells me he gets frustrated watching history repeat itself year after year. "I think people have an idea of what a quarterback or leader should be," he says. "But a lot of times in the NFL, people just want you to shut the f---up and do your job. I don't care if you're trying to motivate me -- if you don't play well, you're costing me money."

I ask him if he has advised Herbert to ignore the noise, and he chuckles. "He doesn't really care. He doesn't listen to this s---; he just does him."

It's true that Herbert mostly ignored the discourse ahead of the draft. ESPN's Desmond Howard questioned his ability to win over a locker room compared to Burrow; the quote spread like an oil spill, but Herbert says he didn't hear it until the comments resurfaced this spring, after he won Offensive Rookie of the Year. He insists he didn't care -- but concedes he did have to answer pointed queries from NFL teams, some of whom shared similar concerns. "I'd go to a meeting and they'd say, 'Well, we've heard some issues about your leadership ability," he says. "I said, 'Listen, I'm myself. Ask my teammates.' I'd give them examples."

One of the stories he brought up, he says, was a moment from his performance against Washington State in 2019, when there was less than a minute left in the game and the team was down by one. "I remember being on the sideline and saying, "We practiced this every Wednesday, the 2-minute drill. We're absolutely fine. We'll go out there, we know what we're doing."" Herbert went 4-for-4 on passing attempts on the final drive, and Oregon won 37-35.

"If you can look people in the eye in the huddle and say we're fine when bullets are flying and things seem bad ... that's my idea of leadership," he says. "Being yourself. Not being a rah-rah guy. Being the same person always."

He doesn't deny that he's an introvert but contends that the label is widely misunderstood. Back in college, Oregon's offensive coordinator, Marcus Arroyo, gave Herbert a book called "Quiet: The Power of Introverts in a World That Can't Stop Talking." Herbert remembers a section about a developmental psychologist who studied hundreds of children, exposing them to stimulating noises and visuals as infants. One might expect the babies who eventually became quiet kids to turtle inward in response to hectic environments, he says, but the future introverts were actually the infants who wiggled and danced the most.

The book's author, Susan Cain, wrote: "It's as if they process more deeply -- sometimes consciously, sometimes not -- the information they take in about the world."

The day after I meet Herbert and his family, his current and former teammates descend on Eugene for a charity golf tournament he's hosting at a local country club, to benefit a nonprofit that funds youth sports programs. As the morning fog rolls off of the pines, Chargers wideout Keenan Allen, conspicuously dressed in a bright violet polo with matching sneakers, is sitting next to a buffet, plowing through a plate of biscuits and grits. I pull up a chair and ask him what it was like playing with a rookie quarterback after seven seasons of catching passes from Philip Rivers. "Phil has the knowledge, the experience," he says. "But as far as athletic ability?" He snorts. "It's not even close. The guy is throwing 70-yard bombs as he gets hit."

The wide receiver points to a play against the Raiders in Week 9 called X Tower. Herbert was supposed to throw the ball to Mike Williams on a post route, with Allen clearing space -- "running for the love of the game," he says. But when the safety abandoned his responsibility and left Allen in space, Herbert, who was looking to his left at a double-covered Williams, abruptly flicked the ball nearly 30 yards downfield to Allen, who was caught by surprise when it spiraled into his outstretched hands.

"Experienced quarterbacks wouldn't even look at that route," says Allen. Herbert's extraterrestrial arm talent has made all of the receivers work harder, he continues, because no one can take any plays off. "Now, when you're the third guy on the team, you can't think ... OK the ball is going to Keenan, so you don't have to run your route. You can always get the ball at any point in time."

Herbert is Rivers' polar opposite in more ways than one. Allen can't remember a single instance of the rookie screaming in his presence; Rivers was, of course, well known for his antics on the field. "Phil's gonna yell every play," Allen says, cackling. "His team, the other team, he don't care. Phil yellin'." But the wide receiver is quick to point out that, for all of their ostensible differences, Rivers and Herbert share the same competitive fervor, it just manifests itself in different ways. During the Chargers' losing streak last year, he says, Herbert used to sit by himself at his locker for hours after games in full pads, eyes straight ahead. "I had to tell him, 'Bro: Let it go," says Allen. "It ain't got nothing to do with you. Leave it out on the field."

Allen pauses, then adds: "It's good to have a guy like that. You know he wants to win."

While the Chargers advanced to the playoffs seven times during the Rivers era, the team made it past the divisional round only once and never reached the Super Bowl. Even when the roster was stocked with talent, the organization seemed to be mired in perpetual misfortune, or playing out a Sisyphean drama where Rivers was doomed to lead endless comeback attempts, seemingly always culminating in a shanked field goal. Between the bizarre losses, the pervasive injuries and ownership's decision to skip town, Chargers fans could be forgiven for jumping ship. But then, Herbert entered the picture, and the franchise's prospects flipped overnight. While Kansas City still looms as the favorite in the conference, there's a sense among fans -- and analysts -- that Los Angeles could be a dark horse in the playoffs.

In a league where quarterback play matters more than ever, drafting a game-changing passer is a little like finding a working compass; no matter where you are, or where your team is going, you can always find your way north. Today, the Chargers' compass is posted up on the 10th hole, hitting the same shot over and over, exchanging pleasantries with every group that stops by his tee. Allen does a double take when Herbert smacks a perfect drive over the treetops, shaking his head. "Relax, my guy!"

Herbert grins. "Sometimes you get a good one, sometimes you get a bad one."

A few minutes later, Pep Hamilton, the former quarterbacks coach in Los Angeles, pulls up in his golf cart. Herbert hits an identical shot (I watch him take the same swing about a dozen times, and almost all of them follow a similar arc), and Hamilton, now with the Texans, whistles. "Jesus, Herbert," he says. "You been doing that all day?"

The quarterback shrugs. "I've had some good ones, some not-so-good ones," he says, tossing his driver in his bag.

As Herbert's Chargers teammates pass through, I pull them to the side, looking for insights. "He's like a sponge in the building -- eats everything up, absorbs so much info, wants to know the playbook more than anything. I mean, he's a biology major," says Scott Quessenberry, a backup guard. Herbert sidles up to us, and Quessenberry gestures in his direction. "He's like: 'Do you know the lifespan of organisms in the ocean?"

"I've never said that," says Herbert.

Groups of golfers cycle in and out; the sun goes down and the tournament ends, giving way to a party next to the green. Hundreds more people show up for the festivities, lining up for barbecue and drinks and a glimpse of Dan Fouts. I spot Hamilton standing alone with a beer and ask him what it was like teaching Herbert last year. "I think he has a lot more in common with Andrew Luck than any other quarterback I've had a chance to be around in the NFL," says Hamilton, who spent just over two seasons as the offensive coordinator of the Colts. "He's a quiet leader -- he leads by example. He has an innate toughness about him, and he garners field credibility and respect as a result."

Hamilton smiles. "You can be tough without announcing you're tough."

We find a table and watch as a small crowd gathers around a makeshift stage, where a hired performer is playing covers of wedding songs. The singer strums the opening bars of "Sweet Caroline," then stops and calls for Herbert to join him. The quarterback shakes his head, but the guy won't take no for an answer, so Herbert trudges up the steps, where he's flanked by a couple of his offensive linemen. Before long, all of the Chargers still at the event have joined them; one of the linemen is belting out the chorus, the kicker is swaying with his eyes closed, and Allen is dancing with somebody's mom. A minute or so into the song, I spot Herbert fading into the background, then trying to slip into the crowd. So do his teammates, who pull him back on stage.

Facing pressure appears to be old hat for young Chargers quarterback Justin Herbert

By Jeff Miller Los Angeles Times October 7, 2021

The breakdowns were unfortunate, glaring and — in the words of offensive coordinator Joe Lombardi — "really silly."

Twice Monday, Justin Herbert faced almost instant pressure because of failures in the Chargers' pass protection.

The plays resulted in a short completion and a sack, the sum total being a loss of one yard.

But despite his offense going backward, Lombardi explained that what Herbert avoided on those plays was much more significant: calamity.

"That's not easy to do, what he did in those situations," Lombardi said. "So his ball security and clock in his head, those things were just outstanding."

Herbert has gone back-to-back games — victories over AFC West rivals Kansas City and Las Vegas — without a turnover.

With 38 attempts by Herbert in each game, the Chiefs and Raiders sacked him only three times, that number aided by the quarterback's ability to make quick decisions and even quicker passes.

"He's just got that instinct, that feel, that awareness that I'm not sure you can really teach," Lombardi said. "It's a nice security blanket as a play caller to know that he's gonna not let a lot of bad things happen if something breaks down in front of him."

At Oregon, Herbert was known as a quarterback who could make plays in structure. NFL scouts were less convinced of his ability to salvage situations gone wrong.

Since debuting with the Chargers in Week 2 last season, Herbert repeatedly has mocked any such concerns. He has been among the league's best when under pressure or off script.

"The most impressive thing about him is how quickly he processes the information," Lombardi said, "how quickly he gets rid of the ball."

After the Chargers' Week 3 win at Kansas City, Lombardi said a late-game situation involving the clock reminded him that Herbert is in only his second season.

On Thursday, Lombardi says the opposite is true when it comes to Herbert recognizing and solving issues that arise in a sudden moment.

"He seems like a 10-year veteran when you get to that aspect of the game," Lombardi said, "just his ability to figure out where the ball should go."

Last year, before the Chargers played at New Orleans, Lombardi said he met on the field with Shane Steichen. At the time, Steichen was the Chargers' offensive coordinator and Lombardi was a Saints assistant.

During their conversation, Lombardi said he asked Steichen when he realized the Chargers had something special in Herbert. The answer: right away.

"You could just tell he had an instinct for who was open and where to go with the ball," Lombardi said. "I don't know how to explain it. It's pretty rare for someone as young as he is."

Herbert will make just his 20th NFL start Sunday when the Chargers play the Cleveland Browns at SoFi Stadium. He won't turn 24 until March.

Head coach Brandon Staley this week praised his decisiveness and strength in securing the football when he does get hit, calling Herbert's calm amid chaos "the beauty of Justin."

After some early issues in the red zone, the Chargers have scored touchdowns on eight of their last 10 trips inside the opposing 20-yard line. One of those failures came when Herbert took a knee to end the game Monday.

Herbert has seven touchdown passes — to five different receivers — over the last two weeks.

For the season, the Chargers' offense is four for four on fourth down. Herbert has passed for three of those conversions and run for the other.

Since he took over as their starting quarterback, the Chargers are 7-2 — with six wins in a row — when Herbert doesn't turn over the ball.

"You can't minimize the importance of him taking care of the football," Staley said. "It's an 11-man operation, but he's at the heart of it all."

Justin Herbert, Chargers' new offense could thrive thanks to his study skills

By Gilbert Manzano Orange County Register September 11, 2021

Nate Gilliam and Gabe Nabers had an awkward situation when Justin Herbert asked what they planned to do for housing during their rookie season with the Chargers.

Gilliam and Nabers already had plans to live together. They didn't expect the prized first-round rookie quarterback to be interested in being anyone's roommate.

"I think we found a place," Gilliam recalled telling Herbert when he revealed his plans with Nabers.

Herbert's response, according to Gilliam: "Oh, so you don't want to live with me?"

Gilliam and Nabers didn't mind making room for one more because they had become close with Herbert during training camp. They played video games, board games and ate together while staying at the team hotel.

"We didn't know that was an option," Gilliam, an offensive lineman on the Chargers' practice squad, said about living with Herbert. "We just didn't know that was actually going to come together. I think we went to dinner and we talked it over then."

The three rookies moved into a place near the team's facility in Costa Mesa and added to their teammate bonding activities by hosting a feast on the days following wins last season. The roommates cooked a "victory brisket" for the main course.

"He won't take credit for it, but he's like the head of the operation when it comes to cooking the meat," Nabers, a fullback, said of Herbert. "I'm like the sous chef and sides guy. I'm the ultimate sides guy."

The college-like atmosphere helped Herbert stay centered while dealing with the rigorous demands of being a starting quarterback in the NFL. But Gilliam and Nabers quickly learned that any roommate activities needed to be planned for early in the week.

The closer it got to game days, the more time Herbert spent in his downstairs office analyzing film and preparing for that week's opponent.

"We'd get home and he'd be in his own zone," Nabers said. "Me and Nate would have our own things that we do and I'd be in my room watching film. ... But Justin would always be downstairs in his office watching film."

Occasionally, Gilliam knocked on Herbert's door and asked if he could pick his brain on what he's seeing on film.

"With that guy, you have to give him space," Gilliam said. "Let him focus. Let him do his own thing. You can chime in. He's not going to be standoffish. ... But with those kinds of people, I feel like they just see it quicker than others in the sense that they see the big picture.

"For him, he sees the coverages. He sees certain things a different way. ... He just picked it up a little bit quicker than the normal person."

That meticulous preparation is why Herbert had instant success when he was thrust into the starter's role in Week 2 last season without getting any first-team snaps in training camp. His ability to quickly process how defenses are attacking him helped him sustain that success and deliver a record-setting rookie season.

But Herbert, 23, is starting from scratch for his second season with a new coaching staff and another scheme to learn.

He won't catch the Washington Football Team by surprise in the season opener on Sunday at FedExField. All of the Chargers' 2021 opponents have a year's worth of film on the strong-armed quarterback, but Herbert doesn't rely solely on his physical gifts to beat opponents.

He welcomes the challenge of adjusting to the adjustments defenses are sure to make against him this season.

RISK FOR LONG-TERM REWARDS

Herbert broke several NFL rookie records and earned Offensive Rookie of the Year honors under the guidance of former head coach Anthony Lynn and his staff.

The Chargers fired Lynn after Herbert's memorable rookie year because the team had back-to-back losing seasons and the front office didn't view Lynn and his staff as innovative enough to take Herbert to the next level.

By hiring a new coaching staff, the Chargers risked disrupting Herbert's comfort zone. Too many times young quarterbacks regress because they were forced to learn a new offensive system.

But that was likely never a significant concern for Chargers ownership and General Manager Tom Telesco after they witnessed what Herbert was able to do without an offseason program during the pandemic and without any starter's reps before being notified just before kickoff that he would make his debut against the defending Super Bowl champion Kansas City Chiefs in Week 2.

A revolving door at offensive coordinator has derailed the careers of many promising quarterbacks, but learning a new system hasn't been an issue for Herbert. Consuming new knowledge has become one of his strengths.

"That's a skill," Nabers said, "being able to drop some information and just fully let the new information flood your brain. That's a skill. I think that's something (Herbert's) been pretty good at."

Herbert is in the process of learning his fifth offensive system in the past six seasons. He had three head coaches in four seasons at the University of Oregon and is now with his second NFL head coach.

Herbert, a three-time Academic All-American at Oregon, credited his study habits for being able to transition to different offensive systems.

"I think it goes back to school and having good study habits," said Herbert, a biology major who had a 4.01 cumulative grade-point average in college. "Being able to try and pick things up quickly, you have to work hard. You have to put the work in to get it figured out."

Disrupting Herbert's comfort zone after his historic rookie season was likely worth the risk for the Chargers because of his proven study habits and his new teachers.

The well-prepared Herbert is now working with Chargers coach Brandon Staley, a defensive mastermind with a knack for being ahead of trends, and offensive coordinator Joe Lombardi, who has extensive knowledge of the New Orleans Saints' offensive system, one of the most successful schemes in the league over the past 15 years.

Lombardi, Staley, quarterbacks coach Shane Day and offensive line coach Frank Smith spent the offseason program and training camp building off the Saints' scheme as a foundation and tweaking it to fit Herbert's strengths.

Lombardi spent 12 of the past 14 seasons as a Saints assistant coach. He was the quarterbacks coach for 10 of those years and got to coach Drew Brees, Teddy Bridgewater, Taysom Hill, Jameis Winston and Chase Daniel, who is now a backup quarterback with the Chargers.

"It's a very sophisticated offense, but the foundation is the same," Daniel said about comparing the Chargers' and Saints' schemes. "We're going to do stuff that Justin might do better than Drew Brees and vice versa. What Joe does is fit the offense to the quarterback. He got spoiled for so long being with Drew for 12 years. But this No. 10 of ours is special. He can throw just about every ball on the football field.

"I know Justin's excited about (the new offense). It's a lot of studying, a lot of work for a quarterback in this system. You literally have to know every single bit in the run game, the pass game, play-action game, screen game. Justin's been studying his butt off for that. It's going to be fun when the live bullets start flying."

The complex scheme and rotating personnel groupings at a rapid pace might be the toughest system Herbert has ever been asked to grasp, but he's embraced the challenge.

"It's never easy and I wouldn't really want it any other way," Herbert said. "It's obviously a tough scheme that we have to learn, but all of the guys here, they put in a lot of effort. I think it's been going pretty well so far."

'EVERYBODY GETS LOVE'

Chargers wide receiver Keenan Allen was in the process of explaining what makes this offensive system different from others when he realized Nabers was being featured in this offense.

"We got different personnel groupings," Allen explained. "Gabe's getting catches out there. ... Obviously, that's Herb's guy. He's getting catches on hitch routes. That's a fullback, by the way."

Allen doesn't want to lose targets to a fullback, but he understands the more other players contribute, the better it's going to be for him and Herbert in the long run.

"Everybody gets love in the offense and that's good because, obviously, I get doubled a lot," said Allen, a four-time Pro Bowl receiver. "Mike (Williams) gets doubled sometimes in the red zone. Jared (Cook) will get doubled in the red zone. (Austin Ekeler) gets doubled sometimes, so if everybody is getting the ball, it's hard to pick who to double, so it'll open up some matchups."

Nabers is Herbert's guy, as Allen mentioned, but they're no longer roommates. All three moved into their own homes for their second NFL season. Nabers and Gilliam won't have to worry about disrupting Herbert's "locked in" film sessions. Herbert has a new home office, but the results on the field have been the same.

Herbert has gotten his teammates in the right places and has executed the fast-paced offense smoothly in practices, according to his teammates.

"We're going to utilize his big arm," Lombardi said about taking downfield shots. "We're keeping the defense on their heels, especially when a new personnel group comes in while you're in the huddle. By the time they figure out who's in the huddle, they're trying to get their call in. We'll already be breaking and then the ball snaps. It gives (opposing defenses) less time to think, the faster you can change personnel groups.

"They're always looking for tendencies. Like when we're in this personnel grouping, this is the call we like to make. The less time you give them to think about it, the better."

Nabers expects the Chargers to have a variety of personnel groupings, including multiple tight ends on the field and an empty backfield.

"Any offensive coordinator is going to want to utilize Keenan, but a lot of our schemes last year were to try to get him and some of our main dominant playmakers the ball, which you always want to do, but I think the difference in this offense is this offense is trying to highlight where you're weak," Nabers said. "So week-to-week we're going to try to find where is the weak point in a defense?

"And we have weapons at every spot. ... There's definitely different ways to get everybody the ball. It's not an offense where you're asleep on some plays. 'I know I'm not getting the ball.' If you have that mindset then you're going to get hit in the back of the head with a ball because you never know when it's coming."

ROOM FOR IMPROVEMENT

Herbert had a prolific rookie season, but he had some struggles when facing defenses with complex disguises.

But Herbert should improve in that area after spending an offseason with a defensive coach who thrived with disguises. Staley turned the Rams into the top-ranked defense in the NFL last season when he was their defensive coordinator.

Staley has made sure to throw as much as possible at Herbert and the offense during practice.

"They've done such a great job disguising their looks," Herbert said about Staley's Chargers defense. "That's what they do such a great job of. They're really well-coached and they have some really talented guys on that side of the ball.

It's a special opportunity for us to go against them because they're going to make us better and, hopefully, we'll be able to do the same thing for them. Just to be able to see it, see their fronts, all of the different personnel and what they're able to do, it'll make us better."

Staley attempted to confuse Herbert, but he quickly realized how much he has improved from his rookie season.

"What I'm aware of is that on defense, your margin for error is so much smaller against the caliber of a quarterback like Justin Herbert," Staley said. "The margins are so small and you have to be so much more precise. That's really bringing out the best in our defense, especially from a coverage systems standpoint because he can hit any throw that's tightly contested. If you're not tightly contested, those are layups for him. I think it's really bringing out the best in our defense."

The Chargers' new offensive scheme has evolved since the start of training camp and the test trials in practices have concluded. The updated scheme launches Sunday and mistakes will likely occur against a stacked Washington defense led by Chase Young and Montez Sweat, but adjusting on the fly is what Herbert does best.

"It's obviously a tough situation when you lose a coaching staff that you've become close with," Herbert said. "It's never easy. But you have to look at it as a good opportunity to learn more about football. All of these schemes and all of the things that they bring are going to be different. You get to see more football, you get to learn more. I think that aspect of my background has helped me."

Daniel said Herbert didn't speak much when Brees met with the Chargers' quarterbacks on multiple occasions in the summer. Herbert, as he often does, was listening and letting Brees' knowledge flood into his brain.

"He's probably one of the smartest young guys I've been around in terms of knowledge," Daniel said.

Herbert's football IQ and study habits helped launch his NFL career. Now, those tools should help him sustain success with a new offensive scheme in 2021.

Justin Herbert went from 'Justin Who?' at Oregon to a Chargers standout in five years

By Jeff Miller Los Angeles Times July 27, 2021

He went from No. 2 on his team to No. 1 in his league, collecting numerous franchise and NFL records during a wholly unexpected offensive rookie of the year season.

Stunning as it was, fast-tracking is nothing new to Justin Herbert, who arrived as the sixth-string quarterback at Oregon and bolted into the starting lineup only six games into his freshman year.

To appreciate how meteoric the rise of the Chargers quarterback has been, consider that it was in August of 2016 that then-Ducks wide receiver Darren Carrington called him this:

"Justin, the freshman from Eugene. I forget his last name."

Just five years ago — Five! — even one of his teammates didn't know it was Justin "Herbert." This week — as the Chargers gather in Costa Mesa for the opening of training camp — all of football knows him ... and well.

Last season, Herbert produced more passing touchdowns (31), total touchdowns (36) and 300-yard games (eight) than any NFL rookie in history.

He finished with more yards than Aaron Rodgers, better accuracy than Patrick Mahomes and a higher rating than Philip Rivers.

He was at his best under pressure, on third down and in prime time.

So, entering Year 2, Herbert is expected to be, ah, better?

"There are no guarantees in this league," said John Beck, Herbert's personal coach. "There are a lot of guys on the other side of the ball getting paid a lot of money to stop you. And, as a quarterback, you need your teammates too. But, in terms of what Justin can control, he has a great chance to be an amazing quarterback in this league for a long time."

The Chargers have a new coach in Brandon Staley and a new offense that is more nuanced and places additional responsibility on the quarterback. Herbert has admitted he has a lot to learn, even as a former straight-A student.

Beck, who works with Herbert at 3DQB in Huntington Beach, predicted any stalling in 2021 will be the result of the transition to a new scheme rather than the development of the orchestrator of that scheme.

"Justin's going to be an improved football player, no doubt," Beck said. "He's certainly going to be a better quarterback. If there are circumstances where the road becomes bumpy, I would believe it would be him getting accustomed to the new offense and he and his teammates building chemistry in a new system."

Herbert, 23, faced few expectations last July. Yes, he was the No. 6 overall pick, but the Chargers already had veteran Tyrod Taylor and the full intention of starting Taylor for the foreseeable future.

Things changed in Week 2 when Taylor was sidelined by a pregame medical accident minutes before kickoff. Herbert started and performed convincingly enough that he missed just four offensive snaps the rest of the season.

Today, everyone is forecasting greater things as he prepares to operate behind a rebuilt offensive line projected to make Herbert's life easier.

He suggested that muting the outside chatter won't be a problem. Herbert insisted he'll listen only to those whose opinions matter — family, teammates, coaches — just as he always has.

This is a player who grew up grounded in leafy, tree-lined Eugene, who has experienced broken bones and busted seasons, who had only one personal coach before joining up with Beck last year.

When he was in school, Herbert worked with one guy for one hour and, \$100 later, told his father Mark that the money could be better spent elsewhere.

"The way you manage expectations is the outside expectations will never, ever, ever, ever approach your own," Staley said. "We just focus on him being as good as he can be, on him being himself, not trying to be somebody [else]."

Herbert, according to those who know him well, never has been anything but himself, even in the aftermath of his glorious 15-game NFL debut.

He returned to Oregon this summer and hosted a charity golf tournament that benefited KidSports, a local nonprofit that provides athletic opportunities for children and is the place where Herbert first experienced organized football.

His tournament sold out so fast that the field had to be expanded. More than \$150,000 was raised by Herbert and his fellow "celebrities," a group that included star wide receiver Keenan Allen along with several other Chargers.

"I was as proud watching him give back through the golf tournament as I was watching him play last season," Mark said. "There are just some bigger things in life. I think he's on the right path to seeing that."

Herbert's father never expected his middle son to be an NFL star. The family lives practically within the shadow of Autzen Stadium, home of the Ducks and Herbert's stated ultimate destination growing up.

The NFL? That's a five-hour drive away in Seattle.

Until traveling to Denver to watch the Chargers in Week 8 last year, Mark hadn't been to an NFL game since the late 1980s. He often has pondered how and why so much good has happened to his son so quickly.

He said he considered the professional fate of other notable Pac-12 quarterbacks — think Josh Rosen and Sam Darnold — and wondered, "Why him? Just dumb luck?"

"This is all new to us," Mark said. "We're just grateful and gracious that the path he's on seems like the right one. We're just parents happy that he's succeeding. Whatever it is, we're grateful for it and I think Justin is too."

It is an adjustment, your unassuming son suddenly sought for television commercials and gaining fame for things such as his latest haircut or ability to barbecue brisket.

A couple of days before the show this month, Herbert turned to Mark and said, "Dad, did I tell you I'm going to the ESPYs?" Mark went online to find out his son had been nominated for an award.

"That's the way he is about a lot of things," Mark said. "It's like, you don't need to tell anyone how good you are. If you're really any good, people are going to know."

For a player who seems to have everything and more, Herbert has experienced empty moments.

He broke his leg in high school and missed most of his junior season. He fractured his collarbone as a sophomore at Oregon. His first Ducks team finished 4-8.

There were times in college when Herbert questioned whether he belonged on a Power Five football field. At the 2020 draft combine, he said he didn't know if was ready to be a starter in the pros because he'd never played in the NFL.

That admission generated outside doubt, former linebacker and current television analyst Emmanuel Acho saying Herbert "could potentially be one of the biggest mistakes of the draft."

Beck was instrumental in cultivating Herbert's belief in himself, along with his talent. The two bonded quickly, Beck explaining that they are "both thinkers" and learned in humbled environments rather than at elite camps.

"You just simply played ball," said Beck, 39, a former NFL quarterback.

"That's how you came up. We both came from a place where nobody's telling you how great you are. You're just self-motivated."

In June, about 16 months after Herbert admitted he didn't know if he could play in this league, Staley said the most impressive thing about the young quarterback was his presence.

He called Herbert "a commander in the offense" and pointed out how comfortable he looks going into and coming out of the huddle and making calls at the line of scrimmage.

All of this adds to the growing notion that this should be a second NFL season more special than the record-setting first.

"Justin has all the tools that you would want," Beck said.

"He's a smart kid. He's very determined. It means a lot to him to play well. He's fully invested. ... He's exactly what you want when you pick a franchise quarterback."

At football's highest level, Herbert is on his way to establishing his game, just five years after someone in his huddle didn't know his name.

Acts of Kindness: Justin Herbert hosts golf tourney to raise money for Kidsports

By Kendall Bartley NBC16 KMTR (Eugene, Ore.) April 9, 2021

EUGENE, Ore. - It's where Eugene native Justin Herbert started his football journey - Kidsports, a local nonprofit providing youth sports programs for kids in our area.

Now the former Sheldon Irish and Oregon Duck quarterback is entering his second year in the NFL with the Los Angeles Chargers.

The hometown hero is now giving back to the nonprofit by hosting The Justin Herbert Golf Invitational.

"Eugene's always been my home and I've loved that community and they've given me so much," said Herbert. "If I have even the slightest chance at giving back and helping them, I'd love to do it."

The Justin Herbert Invitational is on July 8th. It has a huge goal of raising \$100,000 benefitting Kidsports.

Bev Smith, the executive director of Kidsports was ecstatic: "First of all, it's incredibly heartwarming, and secondly, it just falls in line with the type of person Justin Herbert is and the family from which he leaned most of his values and principles."

Justin partnered with Kendall Auto Group, which is the presenting sponsor.

"When we partnered with Justin and talked about putting on an event that would help support the community, it didn't take any conversation at all for us to decide if Kidsports would be the right fit," said Amy Newport, the community relations specialist with Kendall Auto Group.

Kidsports was the program Justin grew up with.

"As Justin talked about an interview this year when he was going through some losing with the Chargers," said Smith, "he mentioned that he had learned the importance of winning and losing and how to manage that through Kidsports. So, really what we would like our kids to learn is that sometimes you win, sometimes you learn, and the rest of the time you should be having fun - and I think that's why Kidsports has managed to maintain its presence in the community for so long."

Kidsports is a fun program that builds friendships and stability.

As Justin explains, "I think it's huge because I take a look at my life and without football, baseball and basketball, I don't know what I'd do. I'd be in school and definitely learning, but football has been such a big part of my life and there are people all across the city that, given that same opportunity, they can shine. If we're able to provide that for them, I think it's a great opportunity."

Now, Justin is hoping this golf tournament will provide just that.

"All of the money, all of the proceeds will go to making sure that every kid will have a chance to play."

Smith explained what the money would mean to Kidsports.

"It would benefit us in all kinds of ways," she said. "Certainly we want and would love to fund free; we would love activities for children to be free, particularly for low income families, particularly families who have been affected by COVID-19 and the fires in our community. We try to find ways to get kids out here to play."

The goal of \$100,000 can go a long way, and Newport believes they are well on their way with fundraising already.

"I believe I'm being conservative in saying that we are going to blow that out of the water."

The Real-Life Diet of Chargers Quarterback Justin Herbert, Who Lives on Subway Sandwiches

By Emily Abbate GQ Magazine November 19, 2020

The 2-7 Los Angeles Chargers are not having an amazing season. That having been said, their rookie quarterback Justin Herbert is doing an impressive job under center. He's being touted as the front-runner for offensive rookie of the year, and if you've got him on your fantasy team, you're probably doing a little dance every Sunday. The issue seems to be on the other side of the ball—the Chargers are excelling at blowing leads. Still, the former Oregon Duck says he's just grateful to be doing what he loves every single day.

"I'm honored to be playing for a great organization," he says. "Every week is another opportunity to play the game and I'm ready to get after it." GQ caught up with him recently to chat about his diet, which involves lots of team-catered meals and a steady rotation of fast-food sub sandwiches.

GQ: When are you up in the morning?

Justin Herbert: The day starts out pretty early. I wake up at about 5 a.m., immediately brush my teeth and head out the door. I live about 15 to 20 minutes away from the facility, and I really look forward to the drive because it gives me a chance to just listen to music and unwind.

I can't eat very much in the morning. I kind of have a weak stomach, so maybe I'll reach for a Gatorade protein bar or two. I usually stick with the chocolate peanut butter flavor. We lift at 6 a.m. for about an hour, and then we'll have a couple of meetings. I usually have just the right amount of energy to get through all of this, and then at 9:00 or 10:00, I'll have two slices of bacon, three eggs over easy, and two slices of wheat toast.

Are you big on hydrating?

Definitely. I drink a lot of water throughout the day. Normally it's about five or six bottles. I try to drink at least one right when I wake up. I think hydration is really important, and we've done a good job of integrating that.

When you say "we've done a good job," who is the "we" that you mention?

Well, we have a team nutritionist, but I really just mean the team. We make it a point to drink plenty of water.

Have you ever worked one-on-one with anyone to chat about your nutrition?

When I was training prior to the draft, I used a couple of food services that catered meals and had prepackaged meals ready to go for the day. When I did that, I was focused on low-dairy, low carb diets. It was a lot of protein. Now, since we're in season, I try to maintain my weight, and in that process I need to kick up the carbs a little hit

What's for lunch?

We'll have whatever the team normally caters. So maybe it's a sandwich or it's rice and chicken—something along those lines. In the afternoon, I'll usually stop by the smoothie station that we have at the facility. In my smoothie, I put in strawberries, banana, mango, pineapple, Greek yogurt, and vanilla whey isolate protein powder.

So you're a fruit smoothie but a peanut butter chocolate protein bar quy?

I like to mix it up, you know?

And dinner?

At night after we get off, I normally just honestly stop at Subway. That's kind of what I've been living off for the past couple of weeks. Normally I'll get two sandwiches. One is a steak and cheese and then the other is the chicken bacon ranch, both on their Italian herbs and cheese bread. It's been working for me. It's a good thing to pick up on the way home.

When you're not grabbing Subway, what are some other things you may do for dinner?

If I have enough time, I'm definitely barbecuing. I've got a Traeger grill in my backyard and a bunch of Snake River Farms meats. Any time I get a chance to throw some of those on the grill, it's pretty great.

Do you have a sweet tooth?

I'm a big fan of mint chocolate chip ice cream and peanut butter cookies. But I've done a pretty good job over the past couple of months of staying away from that. Probably because I call it a night pretty soon after dinner, like at 8:10 or so. I get home at about 7:45. So I'll have dinner for like 15 or 20 minutes, and then it's always right around 8:10 that I turn the lights off.

That's pretty impressive.

I'm normally a night person and waking up early in the morning is not easy for me by any means. But it kind of comes with the job. It's something I have to do. So it's something that I've had to practice and it got easier over time. But it's still not easy at all.

Justin Herbert's misinterpreted personality becomes Chargers' gain

By Gilbert Manzano Orange County Register October 31, 2020

Jana Prikryl, the director of general science at the University of Oregon, didn't realize she had helped Justin Herbert change his major until a peer advisor identified him with a scream.

"Oh, my God, that was Justin Herbert," Prikryl recalled hearing when the 6-foot-6 Oregon quarterback left the office.

Herbert, now a star quarterback for the Chargers, submitted his change-of-major form to switch from biology to general science. Herbert was the second future NFL quarterback that Prikryl had assisted. Marcus Mariota was a general science major at Oregon a few years before Herbert.

"Embarrassingly, I did not know that he was Justin Herbert," Prikryl said in a phone interview last week. "I knew we had Justin Herbert and I knew he was fantastic, but I didn't put the face to the name."

Prikryl shouldn't be embarrassed. Not many knew of Herbert before he became a star at Oregon and the latest NFL rookie sensation.

Even now, as more become familiar with the name, not many truly know Herbert. Although, there were many guesses about his personality in the lead up to the 2020 NFL Draft.

Herbert was described as an introvert, also known as a shy person, and few NFL teams want a shy quarterback. But that didn't stop the Chargers from selecting Herbert with the No. 6 overall pick in April's draft.

They were well aware of Herbert's physical gifts, just like the other 31 teams, but perhaps the Chargers dug deeper in getting to know Herbert as a person.

"I think a lot of introverts get labeled with that word shy, lack of leadership," Chargers coach Anthony Lynn said. "My son is an introvert, so I raised one. I know what the tags are, but you just look at how people respond to them. That's all you need to know."

The Chargers did their personality research on Herbert and are now getting rewarded for it with weekly touchdown passes from his rocket right arm.

"Ultimately, this guy is just very talented," said Denver Broncos coach Vic Fangio, whose team hosts Herbert and the Chargers on Sunday. "Looks to me like he's made up of the right stuff to be a quarterback in the NFL, and fortunate for the Chargers) and unfortunate for us, I think they found their quarterback for the next 10 to 15 years."

Herbert has only started five games, but he's played so well that questions are now being asked. How did a quarterback who is enjoying a historic NFL start that rivals Patrick Mahomes and Dan Marino become available at No. 6 for the Chargers?

Why didn't the Washington Football Team take Herbert second overall and why didn't other quarterback-needy teams leapfrog the Chargers in the draft order to take him?

Many draft experts described Herbert as having all the physical tools, but somehow that wasn't enough to shake the introvert label that hung like a dark cloud.

Of course, it wasn't all because of Herbert's quiet demeanor, but it likely played a part in why teams were skeptical, and it goes to show that swagger isn't everything. Sometimes saying less means there's more of other leadership qualities.

Herbert won't say teams got it wrong by passing on him and making him the third quarterback selected – that's not his personality – but he did say the introvert tag was incorrect.

"I wouldn't say that's fairly accurate," Herbert said. "I think on the surface it might appear that way, but when I really get to know people and the team, I think a lot of the guys on the team would tell you differently."

Many draft experts and talking heads have said they got it wrong with Herbert, but the Chargers should thank them because all the personality speculation they provided before the draft became their gain.

Herbert celebrated his first NFL victory against the Jacksonville Jaguars last week by giving star wide receiver Keenan Allen an enthusiastic slap on the behind.

"Yes, sir!" Herbert shouted at Allen.

That doesn't sound like a shy quarterback.

Here's how family members, teammates and former professors described Herbert as a person and leader:

THE REAL HERBERT

College recruiters also got it wrong with Herbert.

Herbert was a three-star high school recruit with no Division I FBS scholarship offers heading into his senior year at Sheldon High in Eugene, Ore. Herbert was set on attending Montana State to play with his older brother, Mitchell, before Oregon made an offer.

"He did not go to (football) camps because he practiced with his high school team," said Mark Herbert, Justin's father. "When other guys were looking for exposure to go to colleges, Justin was practicing with the little kid down the street that he'd grown up with or another kid he played middle school football with or somebody else because that was going to be their team in the fall."

Justin Herbert has a reputation for not looking ahead. He prioritizes the present and enjoyed it by playing baseball, basketball and forming a fishing club in high school.

In college, it wasn't all about making it to the NFL. It was also about improving as a biology student. Herbert agreed to be a biology professor's assistant even though it took time away from football.

But helping the little kid down the street and having extracurricular activities didn't help Herbert in the college recruiting process and it was probably ignored by some NFL teams.

Multi-sport prep athletes have become a thing of the past. It's now about specializing in one sport and getting as much exposure as possible by participating in 7-on-7 tournaments, creating Youtube highlight videos and announcing every college offer received on Twitter.

You can't find Herbert on Twitter, although he does have an Instagram account.

"He didn't enroll early (at Oregon) because he wanted to play his senior year of baseball with his buddies," Mark Herbert said.

Justin Herbert stayed in one place before the NFL called, never leaving Oregon while the university's coaching staff changed twice in four years.

Mark Herbert recalled being asked by a local reporter if Herbert would consider transferring if he lost the quarterback job when Willie Taggart replaced Mark Helfrich as head coach in 2017.

"What are you talking about?" the older Herbert remembered asking. "I don't understand the line of question. What's Justin going to do? Get his degree in biology, he's gonna play football and he's gonna go to medical school or he's going to go to the NFL.

"I don't know what he's going to do, but he's not leaving. That's not what Justin does."

Justin Herbert also didn't leave when Mario Cristobal took over in 2018 and then stayed for his senior season, despite being projected as a first-round selection.

Sticking around for an extra year to play with friends gave pundits more time to analyze Herbert as armchair psychologists.

He wasn't viewed as the committed teammate who wanted to help win a Pac-12 championship. Instead, he was the quarterback who struggled against Arizona State and lacked the alpha-male personality to lead an NFL locker room.

But Herbert proved in high school and college that he doesn't run from adversity and makes it work with what he has. Those are the leadership traits that went unnoticed, and he's showing it again in the NFL by elevating undrafted players such as Jalen Guyton, Tyron Johnson and Donald Parham and doing it without his top offensive linemen, Bryan Bulaga and Trai Turner.

Herbert gets everyone involved and is not afraid to ask for advice. But all of that was lost during the lead up to the draft and it became the Herbert family's gain.

Mark and his wife, Holly, were rooting for their son to play for the Chargers. They have family ties to Southern California.

Justin Herbert's paternal grandfather, Roger, played football and ran track for Fullerton College before transferring to Oregon State. Herbert's maternal grandfather, Rich Schwab, grew up in San Diego before playing football at Oregon.

"We looked at (the draft order), 'Hey, Los Angeles all the way." Mark Herbert said. "Oh my goodness, travel-wise, and family-wise, teamwise ... a lot of things pointing to the Chargers."

Mark Herbert credited the grandfathers for Justin's professionalism and said his son got plenty of good qualities from his mother Holly.

"I'd say Justin is fiercely loyal and fiercely focused and dedicated and definitely gets that from her," Mark said.

Justin Herbert's love for science likely came from his father, who was a science and biology teacher for middle school and high school students.

HERBERT, THE COMEDIAN

Chargers defensive tackle Linval Joseph played four seasons with recently retired Giants quarterback Eli Manning. The two-time Super Bowl champion was also described as an introvert.

Joseph sees similarities between Manning and Herhert

"I felt like there was two different types of Elis," Joseph said. "You have funny Eli and then you have 'get the job done' Eli. Two minutes in the quarter, fourth quarter, need this drive and he woke up, and when he woke up, he made those big throws, made those big plays, and I see that in Herbert. I really do.

"I feel like he's going to have a great career and once we put everything in order, he's going to be elite. He's going to be great."

Chargers rookie wide receiver K.J. Hill can attest to Herbert's comedic side. Hill explained why Herbert was shown in a scene of "Hard Knocks" doing a lengthy "whassup" from the popular Budweiser commercials.

"I told him you gotta say the 'whassup' in the huddle," Hill said. "I told him to say it in the huddle before he called a play or something like that. It was something silly like that. He was practicing basically before he did it to get my OK if it was good or not."

Herbert and Hill texted each other after being drafted by the Chargers and have become close friends.

"Inside the locker room, (he's) making jokes, talking," Hill said about Herbert. "He has not been a quiet guy since I've been around him. We're always talking about anything and everything, so I feel like he got a great personality and great competitor side that I love about him, too."

Hill said he's a better "Call of Duty" player than Herbert, but he gave his quarterback the edge in golf.

"Justin likes to golf," Hill said. "I told him the only close thing I get to golf is Top Golf."

HERBERT, THE TUTOR

Mark Carrier, a professor at Oregon, was in need of a teacher's assistant for his Biology 212 course. Herbert was one of his best students, but Carrier assumed he didn't have time to teach the material to other students for the upcoming quarter.

"I figured no way a football player is going to have the time to do that, but in passing one day, I told him, 'Hey, you know if you weren't so busy being the quarterback of the football team I would definitely offer you this role," Carrier recalled.

Without hesitation, Herbert took the offer and assisted the class of about 200 students.

"It's a pretty interactive class time," Carrier said. "You can tell if people are going to hide what they know or help others along. Justin was the kind of guy who helped the people around him.

"It was clear to the people around him he understood the material more quickly than most. He didn't struggle as much as people tend to do. It's a very challenging course. He was very helpful to the people around him."

At the time, it wasn't certain that Herbert would be a top NFL draft pick. Carrier said Herbert expressed interest in a career in medicine or becoming a researcher.

"I was just really interested with how everything worked out (in biology) and science and kinda how your body processes things and kinda explaining the natural phenomena that happened around us," Herbert said.

Biology sounds as complex as breaking down NFL defenses. Herbert being able to grasp intricate material at a fast pace while also teaching it is perhaps another leadership sign (and an indicator of future success) that went unnoticed.

"That might be a reach, but it's a good analogy," Herbert said about comparing football to biology. "Having a good understanding of defenses, coverages and things like that. It definitely helps."

Herbert said his top passion has always been football. He'd said he would likely be a coach right now if he wasn't an NFL quarterback.

"Hopefully I'd be coaching the game or somewhere involved in the game," Herbert said. "I just love football too much to not be around it."

That's the real Justin Herbert. Passionate about football, but with other interests. Not the loudest, but a quiet genius with an occasional comedic side.

"I think he's more outgoing than what people give him credit for, but that's OK," Lynn said.

The Chargers said that's OK to Herbert's personality and now, as Fangio mused, they stand to reap the rewards for years to come.

Chargers' Justin Herbert learning he can't let the perils of running in the NFL slide

By Sam Farmer Los Angeles Times October 15, 2020

Justin Herbert, with his smooth throwing motion and surgical precision, has proven he's already a top-notch NFL passer.

Now, the 6-foot-6 Chargers rookie needs to work on his going-to-the-ground game.

He took off running in his first career game and clobbered Kansas City linebacker Damien Wilson when they collided near the sideline. Whereas Herbert nonchalantly popped to his feet, Wilson appeared knocked out cold.

Two weeks later, Herbert tore off a five-yard run against Tampa Bay and lowered his shoulder on Buccaneers safety Jordan Whitehead. This time, the defensive player got the better of the crash, as Herbert needed a few moments with his hands on his knees to compose himself. Whitehead was flagged for unnecessary roughness.

"Feet-first sliding is probably the best option I should go with," Herbert conceded later. "I grew up playing baseball so I feel like I'm pretty comfortable with sliding. It's a little tough on the grass, your cleats get stuck a little bit, but it's definitely something I've been practicing. Moving forward, I'll be better about it."

Chargers coach Anthony Lynn hopes so. He could be forgiven for watching replays of those collisions through his fingers while covering his eyes.

"Bad coaching by me right there, bad coaching," Lynn said. "I don't want him taking hits like that, like he did from the Chiefs. ... I want him to get down. I don't want him to take those hits in the National Football League."

Theoretically, Herbert could look across town for pointers from another young quarterback. The Rams' Jared Goff, the son of a former Major League Baseball player, has had sliding issues of his own.

In the two years since the NFL made a rule change — stipulating a quarterback doesn't have to slide feet first to be considered giving himself up, and instead is afforded the same defenseless-player protections when he dives forward — Goff has found himself getting "caught in between sometimes."

"I'm used to going feet first, and I have my whole career," Goff said. "And then in the last year or two, I want to go head first. I don't want to lose those three yards. But at the same time, you're kind of trying to figure out where your momentum is."

His father, Jerry Goff, who played catcher in the majors for six years, wishes his son would hit the deck more often, yet understands why he doesn't always do so.

"Do I encourage him to slide? Yeah, 100%," the elder Goff said. "But there are times, like he did in the playoffs against Dallas, and a few times in college, where you've just got to deal with it and go get that first down. You're not going to slide short in that situation. But I would say 90% or more, you're just going to slide and play the next down."

The dilemma is older than Red Grange. Should a quarterback risk injury by fighting for that extra yard, either by dropping a shoulder and delivering a blow, or by diving forward as a human missile?

Or should he sacrifice that extra yard or two and safely slide feet first?

"We've got to coach these quarterbacks out of the macho-man approach," said Hall of Fame personnel executive Bill Polian, who thinks all NFL teams should build sliding pits at their facilities to teach quarterbacks. "Playoffs are one thing; that's a different cat altogether. But in terms of the regular season, never lower your shoulder. Don't take those kinds of blows. The rule is there to protect you: Go slide."

Sometimes, even sliding feet first is unsafe. Last Saturday, Clemson quarterback Trevor Lawrence, the overwhelming favorite to go No. 1 in next spring's NFL draft, took a shot to the helmet from University of Miami safety Amari Carter while sliding. Officials ejected Carter for targeting.

In 2006, Kansas City quarterback Trent Green absorbed a brutal hit to the head from Cincinnati defensive end Robert Geathers while sliding feet first. Green suffered a serious concussion and the replay reverberated throughout the league.

"I remember being like, 'Yeah, see? I don't want that to happen. I would rather dive head first, I'm in control of my head,'" recalled former Seattle Seahawks quarterback Matt Hasselbeck, who took a ribbing from his coaches about his aversion to sliding. "I sort of remember being made fun of by Mike Holmgren and Jim Zorn about how I didn't slide, like I couldn't slide."

So Zorn, the former Seahawks quarterback who later coached the position for the team, unfurled a Slip 'n Slide at practice in hopes of teaching his passers how to avoid big hits by gracefully going to the ground. He even brought in Seattle Mariners first baseman John Olerud as a sliding tutor.

"The thing was, we knew how to slide," Hasselbeck said. "It wasn't like we didn't know. We just preferred to dive."

According to NFL rules, a defender must pull up when a runner gives himself up with a feet-first slide. If a defender already has committed himself and makes unavoidable contact with the sliding runner, it is not a foul unless the defender makes forcible contact to the head or neck area of the runner with the helmet, shoulder or forearm, or commits some other act that is unnecessarily rough.

But the runner bears the responsibility of starting his slide with ample time for the defender to pull up and avoid the hit. "Pursuing a guy, I would give him the benefit of the doubt that he was going to slide," former Rams defensive tackle D'Marco Farr said. "But you'd better start that slide within two or three steps of me. Make it obvious. If not, I'm going to treat you as a runner that's attacking my goal line, which means I'm going to try to knock your teeth out"

The notion of sliding never appealed to Hall of Fame quarterback Steve Young, but not because he sought those extra yards at all costs. He just didn't feel that sliding provided him enough protection.

"My own philosophy was sliding was a nightmare," Young said. "Sliding is saying, 'Just hit me in the face.' I always thought it was much safer to go forward, find a soft spot forward."

What's more, Young said, officials routinely get the placement of the ball wrong when a player slides feet first.

"Inevitably, the referee gives you a spot farther back than you thought it would be, or than it should be," he said. "It's a weird thing. I don't know what sliding does that creates this image that the ball's downed earlier than it was.

"I always thought I got a better spot when I was going forward. It's like an optical illusion for them. When I slid, nine times out of 10 I'd turn around and say, 'Where are you marking that? That's not right."

Not surprisingly, some of the quarterbacks who had the option of playing pro baseball — notably Seattle's Russell Wilson and Arizona's Kyler Murray — are the most graceful sliders.

"I think playing multiple sports is a very big thing in terms of getting those extra yards, also being smart, getting down," Wilson, selected in two different MLB drafts, told reporters in 2017. "The ability to quickly slide, too. When you hit a ball in the gap, you've got to get to second base and get there fast. You've got to know where to slide, how to get around the tag, and everything else.

"I don't really like sliding head first, never did when I was playing baseball. But sometimes it's necessary. ... You've got to be smart in how you do it"

Not everyone is a pretty slider. Peyton Manning got an earful from his Denver teammates in 2012 when he clomped downfield against Carolina, then executed a hideous slide — think Evel Knievel at Caesars Palace — that excavated a sizeable divot when his left knee brace burrowed into the turf.

"It's not even worth explaining what happened," Manning told reporters at the time. "It looked bad, and the fact that my knee brace got caught, nobody wants to hear that. It is what it is, as they say, and it's right there on film. I'm very aware that it's fair game for criticism and ridicule."

In those hold-your-breath bashes of bodies, it's frequently the quarterback who comes away staggering. There's a reason for that.

"Justin Herbert does no tackling. None," Young said. "And then he's running into people where that's all they do is tackle.

"I used to see smaller guys in the defensive backfield, and I was like, 'OK, I can take that guy on.' But you've got to remember, even those guys, that's all they do is tackle."

When and whether a quarterback should slide often depends on where you're standing, as in, which sideline.

"When it's your own guy, you want him to get down," Farr said. "When Kurt Warner scrambled, I'd be the first one yelling, 'Get down!' And I would tell him, 'Your body doesn't belong to you, it belongs to us.' If he gets tagged, it affects us all."

Young's philosophy: Your most important play is your next one.

"Risks just to show your manhood don't help you get to the next play," he said. "The truth is, if you've still got the ball in your hand, there's been a general failure anyway. Don't compound it by trying to run over somebody to impress someone."

After Herbert's debut, while the Chargers and Chiefs were mingling on the field, Kansas City's Patrick Mahomes offered him some words of advice: "Protect yourself on some of those runs."

Sometimes, staying up requires getting down.

DERWIN JAMES JR.

The many hats of Derwin James: Exploring the 5 positions the Chargers' star defender plays

By Daniel Popper The Athletic October 8, 2021

After the Chargers defeated the Raiders on Monday night, Brandon Staley was discussing Derwin James' performance — which included a win-sealing interception — when he felt the need to make an important point.

"This guy's doing a lot of jobs for us," Staley said, his voice rising. "The guy's literally playing, like, five positions for us, and he's calling the defense. So we're asking a lot of him."

Staley had just mentioned one of the few "errors" James has made all season: a 51-yard completion to Henry Ruggs III in the fourth quarter. James was playing deep-field safety on the play, and he simply got beat by Ruggs' blazing 4.27 speed. James tipped his cap to Ruggs after the game. Staley, meanwhile, wanted to provide the media with context.

There is no other player in the NFL doing what James is doing right now, and that is because there is no player in the NFL capable of doing what James is doing right now, physically or mentally.

When you ask a player to play five positions, all while calling the defense in the huddle — even a player as gifted as James — a mistake is inevitable here or there.

The more important takeaway: James embodying a Swiss Army knife on the field and making plays at all five of his positions has allowed the Chargers to weather injuries and emerge as a top 10 defense in football.

"It's a tall job description, and he's one of the few guys in the entire world that can do it," Staley said this week. "The weight of that is real, and I'm sensitive to that because if Derwin James were just doing two jobs out of five, it would be easier for him and you may see more production from him. But it wouldn't be as good for our team. Him playing five roles for us helps us be the best defense and the best team that we can be. And that's why he's amazing."

So, what are these five positions? And how do they work within Staley's defensive scheme?

Let's start with a crash course in defensive terminology.

A package refers to a group of players, or personnel, on either side of the ball. A base package refers to a defensive personnel grouping with four defensive backs: two cornerbacks and two safeties. In Staley's 3-4 scheme, the base package features three defensive linemen, two edge rushers, two inside linebackers and those four defensive backs. A 4-3 scheme, on the other hand, would feature four defensive linemen and three linebackers with those four defensive backs.

Here is a look at the Chargers' base package from the Raiders game. The players marked "DL" are the defensive linemen. The players marked "ER" are edge rushers. Those marked "CB" are cornerbacks, and "S" are safeties. Teams usually utilize their base packages against bigger offensive personnel packages. In this case, the Raiders have only one receiver in the game. Tight end Foster Moreau is lined up inline off the left tackle. And tight end Darren Waller is lined up left, just detached from the formation.

When the team brings on a fifth defensive back, this is known as the nickel package. This allows defenses to have a defensive back covering the slot. The package is typically used when an offense brings on three or more receivers. The defense is just matching personnel and, by extension, speed.

In Staley's defense, the defender covering the slot is called the Star. Here is an example of one variation of the nickel package from the Raiders game so you can see the alignment. In this variation, Staley brings on Tevaughn Campbell as the slot — or Star defender — and takes off a defensive lineman. That effectively creates a four-man front.

Sometimes Staley will take off an inside linebacker or even an edge rusher as the substitute for the slot defender. This allows him to create different looks and packages under the umbrella of nickel. When I use the term "multiple to describe the defense, this is part of what I am alluding to. Here is an example of a nickel package in which Staley removes an inside linebacker, leaving one linebacker, three defensive linemen and two edge rushers in the game with the five defensive backs.

When a team brings on a sixth defensive back, it's referred to as a dime package. Two corners. One slot defender. Two safeties. And one defensive back usually playing a hybrid linebacker-safety role, which Staley calls the Money position.

Like with his nickel packages, Staley will also add substitution wrinkles to his dime packages. More on this later.

As you can see from these alignments, the Chargers operate almost exclusively out of a two-high-safety shell. That is just a fancy way of saying there are two safeties in the deep part of the field at the snap. For the Chargers, those safeties are Nasir Adderley and James — unless James is moving around, which we will get into in a minute. Adderley typically lines up on the right side, and James typically lines up on the left side.

OK, crash course complete. Now let's get into where James fits specifically in these packages.

The five positions James played in the Raiders game: strongside safety, weakside safety, Star, Money and a mad-scientist invention Staley calls the "X" position.

Because Adderley and James typically play on a specific side of the field, their responsibilities will change play to play depending on the offensive alignment and concept. James can line up on the left side on two plays. He could be a weakside safety, or free safety, on one play and a strongside safety, or strong safety, on the next.

On this snap, the Chargers are in their base defense and James is on the weak side, away from the strength of the Raiders' formation, where they have four of their five eligible receivers. And he is the deepest Chargers defender on the field.

On this snap, the Chargers are in nickel with Campbell as the Star defender, and James is on the strong side, where the Raiders have more eligible receivers.

You can clearly see the two-high-safety shells on these plays. Sometimes, though, Staley will move James closer to the line of scrimmage, an alteration on the alignment without changing the personnel.

When Campbell was in the game as the Star defender, James was at safety. But Staley also regularly uses a nickel package with James as the Star defender. When teams bring in a bigger player to defend the slot, it's commonly referred to as the big nickel package.

Before Chris Harris Jr. suffered a shoulder injury in Week 1, the Chargers could alternate between their regular nickel and big nickel packages without making a single defensive-back substitution.

When they were in regular nickel, Harris was defending the slot at Star and James was at safety. When they were in big nickel, the two swapped positions. Harris moved back to safety, and James moved up to Star defending the slot.

Harris' injury, which forced him to miss the past three games, has required more moving parts. Over the last two games, when the Chargers have put their regular nickel package in the game, Campbell has been at Star with James at safety, which you can see in the previous images.

When they have moved James to Star, Alohi Gilman has come on as the second safety opposite Adderley. Campbell has come off the field. Gilman is circled in blue, James in yellow.

The fourth position James plays is Money, and this is predominantly where he plays in dime packages. The Chargers have used more dime in the past two weeks. They went from having the 18th-highest dime usage in the league in Weeks 1 and 2 to the sixth-highest usage in Weeks 3 and 4, according to TruMedia.

The Chargers can utilize James in a number of ways from this alignment and position. Against the Raiders, they matched him up with Waller one-on-one on multiple plays out of the Money spot, including on his interception.

James was playing outside leverage against Waller, knowing the Raiders were down two touchdowns with less than four minutes remaining. They needed to throw to the sideline to conserve time. Staley put James in position to defend the out route.

Predictably, Waller breaks out, and James is positioned right in front of him. James stays glued to Waller's hip and undercuts the route for the pick.

In typical Staley fashion, he introduced a tweak to the dime package in the Raiders game, and that is where the "X" position comes in — the fifth and, for now, final position James plays.

In this variation of dime, Staley has one defensive lineman, two linebackers, two edge rushers and six defensive backs in the game. As Staley explained this week, one of the linebackers is actually filling the Money role. James is playing what Staley described as a "hybrid outside linebacker job." The Chargers have eight of their 11 defensive players pressed up at the line of scrimmage.

At the snap, both linebackers — Drue Tranquill and Kyzir White — dropped into coverage. Defensive lineman Jerry Tillery, edge rushers Joey Bosa and Uchenna Nwosu and James rushed the quarterback. And Campbell, playing Star, comes on a blitz out of the slot.

Facing this disguise and exotic look, Carr threw a low pass to Hunter Renfrow short of the first-down marker. Renfrow could not make the catch.

James is playing five positions and operating at every level of this defense. He is playing in the deep part of the field. He is playing in the intermediate area of the field. He is rushing off the edge. He is playing box safety in run support. He is playing zone. He is playing man against tight ends, running backs and wide receivers.

He is, quite literally, doing everything a defensive player can do on a football field outside of playing nose tackle.

"He's a special guy, and we're just trying to maximize everything that we can out of him because he brings so much to the table," defensive coordinator Renaldo Hill said. "It just allows us to be better in all of our spots. I think it helps out everybody on our defense with him being able to play all of those roles."

The comeback story of Chargers' Derwin James: 'I'm coming back to be dominant'

By Gilbert Manzano Orange County Register September 6, 2021

Derwin James, the freakish athlete for Auburndale High School, was at the free throw line with an opportunity to win a road playoff game against Rockledge.

With the score tied and two seconds left in regulation, the opposing coach called two timeouts to ice the then-freshman forward. James was alone with his thoughts as the crowd rooted against him.

"The spotlight was just on him," recalled Eric Robinson, Auburndale's varsity basketball coach. "I remember shaking my head and feeling bad for the kid because he was put in that position of having to come through as a ninth grader."

James missed both free throws and was forced to prepare for overtime in the first round of the 2012 Florida boys state basketball playoffs.

"I just gave him a hug after he missed and told him we're going to make up for it in overtime and get this win," Robinson said before the Bloodhounds lost 67-63 in overtime.

Nearly 10 years later, Robinson and James haven't spoken about the missed free throws. Initially, it was because there was no need to remind a 15-year-old about his disappointment when the outcome wasn't going to change. But then it quickly became an afterthought.

James had other priorities as the school's star football player with an offer from Florida State. He was also a sprinter and long jumper for the school's track and field team in the spring.

But the cheerful freshman still used his disappointment with his free throw performance as motivation to improve in basketball, a sport he didn't play before high school.

As a freshman, James was already better than most football players in Polk County, but that wasn't good enough for the ultra competitive James, who needs to be great at everything he does.

James returned to the hardwood his sophomore season as a defensive menace who could guard any position. He did the dirty work and was on the receiving end of many alley-oop dunks during Auburndale's memorable 25-4 season.

DEVASTATING SUMMERS

The disappointment of missing two free throws in high school doesn't compare to what the Chargers' star safety has endured the past two seasons.

James, the most beloved and respected player on every team he's been on, had the worst luck on the Chargers for back-to-back summers.

"I was devastated because I had just got hurt on that same field," James said about the knee injury he sustained in last year's training camp, nearly a year after his foot injury in August of 2019.

When James, 25, injured his fifth metatarsal on his right foot while celebrating a play during a joint scrimmage against the New Orleans Saints, there was a sense on the Chargers that they could stay afloat until James returned. He missed the first 11 games of the 2019 season and the Chargers finished 5-11.

When it happened again the following training camp, there was no hope of a James comeback, at least not for that season. The torn meniscus in his right knee sidelined James for the entire 2020 season. The Chargers missed the postseason for a second consecutive year and finished 7-9.

James asked, "Why me?" And the Chargers asked, "Why him?"

Many went to James' house soon after his knee injury to lift his spirits, including former teammates Casey Hayward and Melvin Ingram, former Chargers head coach Anthony Lynn, and David Mulugheta, James' agent.

"Having those guys cheered me up at the moment, but that (expletive) was devastating," James said.

Perhaps James didn't want to discuss the missed free throws as a freshman, but he has no issues revisiting his injuries. It's a part of his comeback story, one he wants to tell with a dominant ending — even better than his memorable rookie season in 2018 when he was named an All-Pro at two positions.

"A lot of times guys get injured and they just want to try to come back and just to be healthy," James said. "No, I'm coming back to be dominant. To be the same person that I was before, and that's the kind of mindset I look at it as "

It's all starting to come together for James in his fourth NFL season. He got through August healthy, just one of many accomplishments on his lengthy checklist for 2021. Next on the list will be playing in Sunday's season opener against the Washington Football Team.

"This year I told myself, 'Everything, I will speak it to existence,'" James said. "I was positive. I'm like, 'We're gonna get healthy, we're gonna make it to the season, we're gonna speak it to existence.' Because everything you say with a tongue is powerful. That's why I believe it."

Leadership and positivity are two of many traits that make James "one of a kind," according to Chargers nose tackle Linval Joseph.

He's the heart and soul of the Chargers, and he's probably their most talented player — even on a roster that features quarterback Justin Herbert, wide receiver Keenan Allen and edge rusher Joey Bosa.

James has been compared to legendary safeties Ed Reed, Brian Dawkins and the late Sean Taylor. Current and former NFL players are clamoring for James' return, and many people in central Florida are itching to watch James on Sundays.

The traits that make Derwin James Jr. special — leadership, competitiveness, versatility, freakish athleticism — were on display in his youth while growing up in Auburndale and Haines City, two cities an hour east of Tampa, Florida.

THE MAKING OF DERWIN JAMES Jr.

"Freakish athlete" were the first two words that Robinson uttered when asked about the kid who wore No. 23 on the Auburndale basketball team for the 2011-12 and 2012-13 seasons.

"I couldn't forget him," said Rick Smith, who coached James in football and in track and field at Auburndale

Without much prior experience, James jumped 20 feet, 11 inches in his first long jump competition as a freshman. He finished the event with a high of 21 feet, 10.75 inches.

"We only had drills at this point, but he could not stand to not actually compete," Smith recalled about James. "So I said, 'OK, I'll let you do one jump and if you look like you know what you're doing, I'll let you do the rest.' ... He nailed everything. I'm like, 'Yeah, you can keep jumping."

Before James was a three-sport high school athlete, he played left tackle for his pop warner team at age 6. James was needed on the offensive line because there was a lack of size on the roster.

"I had me a couple pancakes," James said about playing left tackle. "My coach used to always get hyped and get crunked. Like that used to make the coaches get excited, especially in pop warner. Especially if we're skinny guys getting pancake blocks on the line. I got me a couple just being more athletic and physical than guys."

The following football season, James moved to running back and primarily played the position until his freshman season at Auburndale High School. James grew up in Haines City, but his mother, Shanita Russell, moved the family to Auburndale when James was in fifth grade to keep him out of trouble.

James was required to play junior varsity on the Auburndale football team because the coaches wanted the freshmen together to build camaraderie before jumping to varsity. But James didn't want to play on Thursday nights. He knew he belonged on Friday nights, and so did most of the coaches.

James noticed a safety opening on varsity and pushed the head coach to play him there. He eventually listened and offered James a tryout in the form of an old school Oklahoma drill.

The ball was put on the 5-yard line with two defensive tackles and two offensive linemen. James, the brash freshman, lined up at safety and needed to prevent the senior running back with "hella offers" from crossing the goal line.

"I had to meet him at the hole two times," James recalled. "I won those drills and then my coach said, 'That's enough, he's playing varsity.""

For James' first varsity game, he had two interceptions. He played on defense, offense and special teams.

"Poor guy it seemed like he was playing every down," said Smith, who's now the behavior interventionist at Auburndale.

By James' sophomore year, there was no feeling sorry for him. He was able to handle the workload after putting in countless hours in the weight room.

James went from bench pressing about 135 pounds as a freshman to more than 300 pounds by his sophomore year.

"He was a dog, as we would say," Smith said. "We would get in there and he'd lift those weights. Those weights were clanking around."

James' father, Derwin Sr., is a football legend at Haines City, but Robinson is convinced the younger James got his weight-room competitiveness from his mother.

"I'll tell you, man, I seen her at the gym and my mouth has just dropped, like, the hard work that she puts in at the gym," Robinson said. "I've told her before, 'OK, I see where your son gets it from.' Knowing how good dad was at school and then just seeing her in the gym putting in work at the gym, like there was no way (James) could lose ... he got it from both sides."

James didn't miss a weightlifting session his freshman year, and that included both sessions, one with the upperclassmen and the other with the younger students.

James wanted to push himself by lifting with the older students, but he didn't want to leave behind his fellow freshmen.

"What (James) ended up doing was he would lift with the older guys and any of the younger guys who would come in, he would go and help them and coach them up on how to lift," Smith recalled. "That was my first inclination. 'Hey, man, this guy is a little bit different." Smith quickly noticed James' leadership qualities, but his determination to be better in many areas were just as noticeable. James was getting A grades in all his classes and asked Smith to help get him in the tougher classes.

"I tell my athletes all the time about this," Smith said. "Derwin was the kind of guy that challenged himself. He came to me one time and he asked me about getting into harder classes. ... He's always challenging himself."

Robinson went to every Auburndale football game in the fall of 2011 looking to recruit James to the basketball team.

"Every time (James) turned his shoulder on Friday night, I was right there," said Robinson, who's entering his 20th season at Auburndale. "So I built that relationship with him."

James had Nick Saban at Alabama and coaches at Miami and Clemson trying to get him to decommit from Florida State. But Robinson was also in a recruiting battle for James because the wrestling coach wanted James for the winter season.

"He probably would have been a state champion if he would have wrestled," Robinson said. "I just got lucky enough to get the chance to coach him."

James was torn when he had the opportunity to return to his hometown and transfer to Haines City High School for his junior and senior years. He was loyal to his teammates at Auburndale, but he couldn't pass on the chance to sport the green and white at his family's alma mater.

COMEBACK STORY

James' athletic ability is a reason why he's universally respected in the NFL, but it's also because of his leadership, loyalty and passion.

"I feel like I can relate to him so well because we just have that same love, just love playing football," Chargers linebacker Kenneth Murray said about James. "You could put me on the other side of the world, in like Antarctica, and give me a football and I'll be fine. He has that same attitude.

"He loves the game. He wants to be the best. He's competing to be the best. When you have guys like that on the team, it makes it easier for everyone else around you. I enjoy competing with him and I enjoy being out there with him. Looking forward to dominating this season with him."

No one is doubting James' comeback, especially not after the dominant training camp he had last month. He's still the same Derwin James, the doit-all defensive stud who always seeks the best.

James challenged Allen, a four-time Pro Bowl wideout, throughout training camp, and called out 49ers All-Pro tight end George Kittle when his team came to Costa Mesa for joint practices.

"He's just kind of a freak of nature," Kittle said after James got in front of him at the goal line to intercept a Jimmy Garoppolo pass and return it for a touchdown to end the joint practice. "He can do whatever you like. He can follow. He can chase you, he can be in your hip, he can play on top, he can try to jam you at the line."

James is back to playing safety, linebacker, cornerback and edge rusher for the Chargers. But the positionless player picked up two more roles for the 2021 season. He'll be calling the plays for the defense and was named a team captain to start the season.

It's strange that the Chargers' top leader has never started a season with a "C" on his jersey. But he quickly won over his teammates during his rookie season and was providing leadership from afar while rehabbing his injuries to start the past two seasons.

Chargers coach Brandon Staley has coached the NFL's best defensive players in the past four years, from the Rams' Aaron Donald and Jalen Ramsey to the Chicago Bears' Khalil Mack to the Denver Broncos' Von Miller and Justin Simmons.

But Staley made a case for why the 6-foot-2, 215-pound James is the most complete player in the NFL.

"There aren't many players like him in the league on any side of the ball," Staley said. "There aren't many players like Derwin James because you have rare talent. Rare talent. Rare size and speed, which are critical factors for the position. He has rare skills for the position. He can do anything on the field and play anywhere. He's your signal-caller. I'm not aware of any other (defensive backs) in the league that are the signal caller.

"You can make the case that he's the leader of our entire football team and the face of your football team — certainly one of them. I haven't been around too many guys like that regardless of the position. Normally, it's quarterbacks. Derwin is one of the few defensive players that I'm aware of in the league that can carry that mantle."

Bosa wants to see James put it all together in 2021 and he's not going to let anyone get in the way. That's why Bosa shoved 49ers wide receiver River Cracraft when he tried to get in James' face during the joint practices.

"Joey don't even act like that," James said about Bosa participating in the camp scuffle. "That's my brother. I treat all them boys as my brothers. Every day is bigger than football for me. You can ask anybody in the locker room. I'm always, 'Man, how's your family?' I want to have a relationship bigger than football. That way when we are in the heat of the battle, I know you got my back.

"See, I know Joey Bosa has my back. Same thing vice versa, man. I have his back."

It makes Bosa happy when he sees pictures of him and James on the field together because it's a glimpse of what they plan to do for the 2021 season.

"I love looking at pictures of us both lining up on the edge together," Bosa said. "It's a scary sight. I always say he's one of the best in the league and I truly believe that at any position, honestly. He's one of the most gifted athletes I've ever seen. And his energy is unbelievable. So just to see him out there happy and healthy, it's great."

It's hard not to be happy for James, just like it was hard not to be disappointed for him when the devastating injuries occurred.

"The kid always had a smile on his face," Robinson said. "He just continues to bounce back. I continue to see that practice clip of him and Keenan Allen going at it. I've seen that clip probably 20 times. And man, I just get chills every time I see it because it just shows the hard work."

James' latest comeback story is almost complete. Auburndale and Haines City will be watching James and Chargers start the season Sunday in Washington.

They want to see James dominate the 2021 season.

"I'm healthy," James said. "Why not?"

Why Derwin James Jr. is NFL's most unique defensive player: 'Mr. Versatility' set to do it all for Los Angeles Chargers' defense

By Jeremy Fowler ESPN.com August 26, 2021

COSTA MESA, Calif. -- Derwin James Jr. is a walking espresso, team-chemistry blend.

The Los Angeles Chargers had just finished a two-hour training camp session, and James, freshly stretched, was conducting an animated FaceTime call -- or at least he was trying. He couldn't help himself, engaging every teammate who walked past while he swayed, swung his hair or smirked.

For the Chargers' standout, everyone is a "bro," from offensive linemen to cornerbacks, and they all got shoulder pats from James' yellow-gloved hand or shoutouts as they crossed his vision during the call. Safeties who blitz, play in the post and cover tight ends in the slot were subject to multitasking.

After ending the call, the gifted defensive back greeted a credentialed bro under a tent, made clear his two-year absence is over, those injury labels buried somewhere in L.A. and his league takeover back on.

"I'm not out here half-stepping; I'm not worried about getting injured, bro," James told ESPN. "I'm out here, full speed. That's the only way I know how to play the game.

"It just feels good to be back playing football."

The Chargers don't seem to care that James has missed 27 games over the past two years due to foot surgery in 2019 and a torn meniscus in 2020. The NFL is a cold, calculated business known to discard injury-plagued players, yet the Chargers are building their entire defense around James, adding more cornerback duties to his already loaded plate. His otherworldly talent is the primary reason, with a 6-foot-2, 215-pound frame emblematic of today's positionless football that coaches covet. In a given practice, James will line up as a safety, corner, linebacker or on the edge, all while handling the green dot and calling the defense.

The possibilities seemed endless in 2018, when a healthy James burst onto the scene as a first-round rookie with 105 tackles, 3.5 sacks, 3 interceptions and 13 pass breakups. And anyone watching James move with no limitations this camp has no doubt he can again make a massive impact.

His recent interception and 99-yard return when guarding San Francisco 49ers tight end George Kittle in a joint practice even hyped up LeBron James on social media.

But the Chargers might be even more excited about his leadership. The way the team sees it, he has basically been a team captain since the Chargers drafted him 17th overall three-plus years ago.

"He just has a glow," first-year head coach Brandon Staley said. "People are really drawn to him, a spirit and energy that brings people to him, brings people with him."

Some teams might be inclined to place a protective bubble around James, but the Chargers have let James be himself. There are no limitations here, largely because his injuries didn't linger.

As James described, his 2019 injury was "getting a new screw in my foot after the old one bent on me" in his fifth metatarsal. The original screw was from a surgery prior to joining the NFL. The procedure cost him 11 games that season. And then the 2020 meniscus tear was a routine four-to five-month injury, but it just happened at the worst time: late in an Aug. 30 scrimmage.

"All of it was simple fixes," James said. "They fixed it, and I feel stronger."

This helps explain why the Chargers picked up James' fifth-year option of \$9.052 million for 2022 despite all the time missed. That says a lot about how they value him. And with other first-round picks from his class -- including quarterback Josh Allen, offensive tackle Kolton Miller and center Frank Ragnow -- already getting extensions, James is poised for a major payout if he has a big season and stays on the field

And James spent all offseason confirming his good health, leaning heavily on a player who has been there.

Before Keenan Allen became a perennial Pro Bowl receiver for the Chargers, he fought the injury-prone label as he recovered from an early-career torn ACL. So, Allen adopted a rigorous offseason routine -- a blend of band work, mobility and balance training and running on a track that he calls "prehab" -- to engender longevity.

James asked Allen to teach him the workouts. Throughout the offseason, Allen would text James at around 10 most nights to plan a meetup at a local track near the Chargers' facility early the next morning.

"Bet," James always responded.

"We're both the same dogs -- same animal, different beasts," Allen said. "We both have that dog, get it by any means."

Allen called their training together "special" and "personal." And his advice to James was clear-cut: Know what you bring to the table, control what you can and stay in the lab.

In fact, Allen has urged James to guard him in one-on-ones all camp long because, according to Allen, "He's the best cover guy we have right now" and has the best technique, which James showed off with a deep-ball interception against Allen in the second week of camp.

James was not lacking for confidence, but he emerged from those sessions with Allen ready to address any questions about his durability.

"When I'm back to making plays on the field, those [critics] will be the same people rooting for me again," James said about those who question his long-term viability due to injury.

"I don't really get too caught up in, 'Hey, he's too injury-prone.' I'm ready to go back out there and show the world what I can do, showing he's a guy that bounced back from adversity and took it and ran with it. That was the hand I was dealt, but it's not who I am."

The time away from the game also has challenged James to refine his leadership and mental capacity for football.

He said he can walk into any position room in the Chargers' facility to fire off friendly banter, asking offensive linemen if they are ready for his blitzing or notifying receivers it's "no slants day" on the practice field. He gets away with this because he invests in teammates first.

"A lot of players are going through a lot, and guys don't often take the time to get to know players," James said. "I can go in any room -- quarterback room, O-line room, whatever -- and start off with a smile, bringing that energy every day, speaking to them. How is your family doing? How are your kids doing? All the little stuff that some people tend to forget in this game."

James also has expanded his knowledge of formations and offensive tendencies, consistently giving quarterback Justin Herbert different post-snap looks in practice. James takes copious notes on every position in defensive meetings to understand all the moving parts. And in practice, his directives to teammates at the line of scrimmage are urgent but unstartling: "Line up ... we good, we good ... I'm here."

Staley coached cornerback Jalen Ramsey, James' good friend from their Florida State days, as the Los Angeles Rams' defensive coordinator last year. And here's the ultimate compliment: James is one of the few NFL players Ramsey views as his peer, Staley said. That's how immense the talent is. So why wouldn't Staley use James as an all-over-the-field weapon?

"He can play anywhere in the deep part of the field, he can play in the half, he can play in the post, he can play in the quarter, he can play in the slot man-to-man, whether inside in the slot, he can play star -- which is our nickel -- he can play money, and he can rush the passer," Staley said. "And he's our signal caller. When you talk versatility to me, he's Mr. Versatility."

And that's what James wants, he said. Yes, he is a box safety. He's just nine other things too.

Teams have prioritized positional flexibility for years, with the Kansas City Chiefs' Tyrann Mathieu and Washington's Landon Collins being other examples at safety. Safeties who can make linebacker-type splash plays at the line of scrimmage add value to their teams.

And at linebacker, the Cleveland Browns and Pittsburgh Steelers recently drafted Jeremiah Owusu-Koramoah and Devin Bush, respectively, because of the advantage their open-field speed provides. But James might be the most valuable of all because he can cover like a true cornerback at 6-foot-2.

The Chargers are expecting James to put an already decent defense over the top. They were middle of the pack on that side of the ball in 2020 despite another slew of injuries, finishing 16th both in the Football Power Index's defensive rating and yards allowed per play (5.5).

"We know we can be special, but we say that every year, so let's just not say it" has become sort of a running joke with Allen and other Chargers.

It's hard not to say it this year, though. Herbert is considered a top-10 quarterback leaguewide after just one season, and the talent at the offensive skill positions is top-shelf. With \$135 million man Joey Bosa off the edge and a good mix of complementary veterans and young talent, Staley should be able to maximize the play of the defense with his scheme.

James wholly believes the Chargers will make a deep playoff push.

"We've got the guys," he said.

And he has no plans to be sidelined for it.

"It feels amazing to be myself again," James said. "I feel like guys gravitate toward me, and being that leader that they need me to be, knowing they drafted me in the first round for a reason, is a blessing."

Chargers' bolt is BACK: 'Alpha leader' Derwin James drives culture of accountability in Los Angeles

By Jim Trotter NFL.com August 26, 2021

COSTA MESA, Calif. -- Chris Harris Jr. has been around long enough to understand the importance of conserving energy as training camp nears its close. So at the end of a practice last week, with one day remaining before the end of camp, the Los Angeles Chargers' 11th-year cornerback took the longer route to greet a visitor, walking along the waist-high chain-link fence until he found an opening that allowed him to reach the other side.

He took a seat on a white folding chair, removed his mouthpiece and exhaled. The light at the end of camp's long dark tunnel was bright and welcomed. But the smile on his face moments later had nothing to do with that. It had everything to do with teammate Derwin James, who walked to the fence, placed both hands on top of it and easily hopped to the other side.

The moment was a testament to not only James' youth and athleticism -- now 25, he is seven years younger than Harris -- but also a metaphor for the standout safety's approach to the season. He isn't interested in circuitous routes. He's all about direct lines, whether seeking out a ball-carrier or attacking questions about his health. He understands why people keep bringing up his physical well-being after missing 27 of 32 games the past two seasons because of foot and knee injuries, respectively, but the questions have grown stale.

Rather than attempt to sidestep them, he runs through them, just as he would an opponent. He drives home his point with an unmistakable intensity, his normally infectious smile vanishing and his eyes wide and unblinking.

"I hate when people say, 'If y'all stay healthy ...,'
" he pronounced, speaking of both himself and
the team in general. "I'm tired of that. I'm going
to stay healthy and we're going to stay healthy.
We're speaking that into the air."

If so, the Chargers could be the sleeper team of 2021. They have the 2020 Offensive Rookie of the Year in quarterback Justin Herbert, an offensive line that was upgraded with the signing of the top available center (Corey Linsley) in free agency and one of the top tackles (Rashawn Slater) in the draft, plus a deep stable of pass catchers and a defense that features impactful edge rusher Joey Bosa and athletic inside linebacker Kenneth Murray. And then there is James. His return after missing all of last season because of knee surgery is the tide that can lift almost any team.

The 6-foot-2, 215-pounder transcends labels. In some situations, he's a defensive back. In others, he's a linebacker. Then he's a pass rusher. Then a returner. There really isn't anything he can't do, which is why he was voted first-team All-Pro as a rookie. Veterans like Harris normally temper expectations or comparisons with players still seeking to establish roots in the league, but not when it comes to James.

"I've played with a lot of great people in the secondary -- Hall of Famers like Champ (Bailey) and Dawk (Brian Dawkins) -- but it's hard to say anybody is like this kid, the way he loves the game, the way he competes every day," Harris said. "He's very smart and has a great enthusiasm about him, a great spirit about him. And he has freakish talent. He can run, has great quickness, very physical and strong. The season could definitely change with him out there. He's that special of a player."

James was among the first in line when the football gods were handing out athletic intellect and ability. But what takes his stature with teammates to a higher level is his unbridled passion for the game. Some people love the game for what it can do for them; others cherish it for the competition and camaraderie. James is the latter, which has earned him the respect and the right among teammates to push and pull them

During a recent 11-on-11 drill, the defense was short a corner. Rather than let it pass, James immediately called out the culprit, whose name has been withheld by protective team members. It might have been a simple lapse to some, but to James, it was much more than that. He's trying to establish a culture of accountability on a team where there were issues getting the right people on the field during multiple games last season.

"Do you want to be out here?!" James demanded.

Two days later, when asked about his reaction, James didn't back down.

"I challenged him because there's no reason we should ever have 10 guys on defense," he said. "If anything, we should have 12 guys out there. The coach should have to pull you off the field, not hold things up to get you on the field. That's telling me that you don't want to be there. It's all about mindset when you take the field, and having the right approach. Having 10 guys, I don't like that."

His commitment and dedication is a reason he wears the captain's "C" on his jersey, and why he has the respect of those around him. The next malicious bone you find in his body will be the first. He is unfailingly positive and enthusiastic, with an intuitive sense of how to get through to people.

"He holds guys accountable, but he does it in the right way," general manager Tom Telesco said. "He knows when to push on guys, and he knows when to pat them on the back. He has a great feel and we missed that last season. He's that alpha leader that everyone follows."

James was regarded as one of the more gifted players in the 2018 draft, but inexplicably fell to the Chargers at No. 17 because of concerns about a knee injury sustained during his Florida State career. It didn't take long for James to make clubs regret passing on him, as he started every game for the Chargers as a rookie.

He opened the season at free safety, but the coaches soon realized his athleticism and intellect could make him a force on every level. So defensive coordinator Gus Bradley switched him to strong safety to allow James to play closer to the line of scrimmage, where he could rush the passer, neutralize tight ends and, sometimes, defend receivers in the slot.

He finished the year with 105 tackles, three interceptions, 13 passes defensed, six quarterback hits and 3.5 sacks, a stat-stuffing effort that immediately proved his standing as one of the most dynamic defensive chess pieces in the league. More importantly, his presence helped the Chargers reach the playoffs for the first time in five years.

"He elevates everyone around him: defense, offense, special teams. Shoot, he even elevates coaches," Bradley, now defensive coordinator of the rival Las Vegas Raiders, said recently. "You see the way he competes and the way he goes out and plays the game, and his love for the game, and it forces you to match it. If you don't, you have to ask yourself: Who's the leader here? Who's the one who's taking charge and setting the tone? It's just unique, the impact he has."

He's particularly impactful when using disrespect as a motivational tool, such as last week on the final day of joint workouts with the San Francisco 49ers. Niners wideout River Cracraft was looking to catch the eyes of the coaches and ultimately land a spot on the team's receiver-rich roster, and one way to draw attention was by showing he would not back down from anyone. Enter James.

Cracraft stuck on his block of James a little too long during an 11-on-11 drill near the goal line, nearly setting off a scrap between the sides. Two snaps later, the two had words again. Word to the wise: You might get away with poking the bear once, but not twice. On the next snap, James undercut tight end George Kittle and picked off a pass that he returned 99 yards for a touchdown, raising his right index finger as he crossed midfield.

A point needed to be made, and James made it. It didn't matter that Kittle had gotten him for a TD earlier in a similar situation. All that mattered is that he felt tested by Cracraft, by Kittle and by quarterback Jimmy Garoppolo.

"I love it. I love odds against me. I love it all. It's just how I was raised," James said in general, not specifically about the interception return. "You're going to see what type of person you are when there's pressure. Me, I'm going to come with it."

He doesn't care what's before him -- an All-Pro tight end, a former Super Bowl-starting QB, a young receiver trying to make the team, or a chain-link fence. He knows what he wants and is committed to take a direct line to get there.

"There ain't no ceiling for me," James said. "I'm going to continue to get better. I don't put a cap on me because I'm always trying to find a way to get better. I feel like I can do so many things better, so I don't try to put it like: OK, you need five interceptions, you need 100 tackles, you need to go to the Pro Bowl. I just want to be available for my teammates and come out and get better every day. Everything else will take care of itself."

JUSTIN JONES

A Conversation With: Justin Jones

By Hayley Elwood Chargers.com July 6, 2021

This summer, we thought we'd check in with a few Chargers players before the 2021 season kicks into gear.

Our second conversation features defensive tackle Justin Jones.

2021 marks Jones' fourth season in the league and with experience under his belt, he's ready for what this year will bring.

Here's more from Jones on the benefits to the new defensive scheme, how he's fitting into it, what it's like being a first-time dad, and more.

2021 is your fourth season in the league, how crazy is it that it's already year four for you?

Justin Jones: It's gone by pretty fast, I'm not gonna lie. But, I'm definitely looking forward to this season. We've got a lot in store, especially for our defense and especially for our defensive front. The things we're doing this year are so crazy compared to what we've been doing previous seasons.

Yeah look, I'm not gonna ask you to give away any secrets! But what feels different?

Jones: We've got a lot more space now which frees a lot of us up. That's going to give us opportunities to get these one-on-ones and expose them. That'll be really good for us as a front because we've got some really good rushers on our team and now, we really get to showcase their abilities with the space.

How good does it feel to physically get out on the field with the new coaching staff in the offseason program?

Jones: At first, I was pretty anxious because I wanted to see how everything was going to look. But after being out here, listening to the coaches and what they're trying to accomplish, I'm really confident in the season. Like really, really confident. That's a good thing because normally going into a season, I'm not saying I wasn't confident, but you might still have your doubts on how we're gonna do certain things. But here, where we're at right now, it's more just this is how we're going to run it. When (the other team) does this, we're going to adjust to it like this. It's a legit game plan that's flexible enough to work against all teams.

It really feels like the tone is being set right now.

Jones: Facts. You can definitely feel it throughout the building.

How does your role this year compare to what you've done in the past?

Jones: This year, I feel like I'm gonna get a lot more one-on-ones and that's gonna let me really showcase my abilities and talents. In previous years, we've had really good rushers, and me being the young player, you had to allow those rushers to keep doing their things so we can win these games. So that kind of pushed me in a box, lowkey. So ability-wise, just really showing what I'm able to do, and now I'll be able to put that in front and show everybody what's going on.

This offseason, you've posted a lot of videos on your Instagram account of you working out. How has your training regimen changed or evolved since you came into the league?

Jones: We focus more so on function of movements and being explosive out of the actual football movements rather than your regular traditional lifts and traditional conditioning. We went more so with functionality and it's really gonna help my game and be really beneficial for me just being strong out of certain movements. Where I was training at, it was a new gym. The guy who was training me, I actually went to high school with him, but he went to school for this. So the gym was fairly new but we got to it and I had a really good offseason with him.

A couple years ago, you mentioned changing your diet, you picked up boxing. Is there anything new, besides some of your training, that you've implemented or are doing differently this year?

Jones: I went home! I went home for the first time in a long time. I hadn't been home for more than a week in years, so this was the first time I stayed home for about three months for the most part. It brought me back to humble beginnings.

Your daughter recenty turned six months old, what's being a dad like?

Jones: It's the greatest thing in the world, just watching her grow up. Seeing her try to walk, right now as we're on the phone she's in here walking around in her walker just touching stuff and trying to figure out where everything is. From her being first born to now, it's just crazy. She's grown so much. She's so interested in everything around her. She wants to talk. She wants to eat everything. She wants to be involved in everything. I see myself in her so much and it's beautiful.

What did it mean to get to spend that time with her in a really important part of her life?

Jones: It was beautiful. She came at the perfect time. Honestly, she was just what I needed. I'm glad she's here. She's healthy and she got to see her grandma and get to see other people in her family and that's beautiful, too.

What do you mean by saying "she was just what I needed?" Is it how some guys say they have a bigger purpose when kids become a part of their life?

Jones: That's exactly what it is and you never know how real it is until it's actually in front of you. She looks just like you and acts just like you and wants to be just like you or just like her mom. It's beautiful.

Lastly Justin, what are some things that you want to accomplish this year whether it's personal goals or with this team? Jones: I just wanna win. I really enjoy winning, I love the ins and outs of the game, and I love performing with my teammates just seeing everybody make plays and me making plays myself is a really fun thing. So just being able to do that, especially in this new scheme which enables everybody to be who they are as players, it's just gonna be really cool and really scary for a lot of teams.

COREY LINSLEY

Chargers' Corey Linsley protects, on and off the field

By Mark Whicker Los Angeles Daily News March 22, 2021

In April 2014, Corey Linsley came in 160th in the NFL's annual beauty contest.

Five months later, he was snapping the ball to Aaron Rodgers on the first play of the NFL season.

Talk about survive and advance.

J.C. Tretter, the starting center, was hurt two weeks earlier. Linsley's moment came at him like a locomotive through a tunnel. It did not help that the opponent was Seattle, in Seattle, where quarterbacks and eardrums are pressured equally. The Seahawks were reigning Super Bowl champs, and this was Thursday Night Football

"It was a hell of a deal," Linsley said Friday, his first official day as a Charger. "On Saturday, I could feel my heart racing. I thought, 'I don't know if I can do this.' Doubt creeps into your mind."

It wasn't just a matter of delivering a football into Rodgers' prying hands. It was recognizing defensive fronts that were designed, by Pete Carroll, to be unrecognizable. It was deciding to slide the protections and, beyond that, making himself heard to four beleaguered mates.

And, yeah, it was blocking. Linsley lasted until the fifth round because, as centers go, he was on the frail side at 6-foot-3 and 296 pounds.

Careers have been vaporized by less.

But then Rodgers got up the day before the game and talked about the "I belong" moment.

"He said that when you get on the field, you're good enough to play in the NFL," Linsley recalled. "That helped me out a lot."

Linsley did belong. On his first play, Eddie Lacy gained six yards. On the third play, Lacy got 15 up the middle.

The Packers punted and then punted again, but recovered a fumble. Six plays later, John Kuhn scored. Seattle eventually won 36-16, but Linsley started all 16 games and started 99 in seven years. He has since refined that job to grunt-and-lift art.

In 2020, Linsley was rated the NFL's top center by Pro Football Focus and was named first-team All-Pro. The Packers chose to pay other people, so Linsley, one year after the Chargers signed Packers tackle, became the latest care package for a Chargers' offensive line that seems resistant to improvement. With quarterback Justin Herbert as the kid prince, you never have enough bodyguards.

"I don't let things get too complicated," Linsley said. "Obviously the weather here is a cool factor. But it's a job, and now it's up to me to hold up my end of the contract. I don't need to tell Justin much. I remember every spectacular throw Aaron made, but his work and his intelligence for the game are why he's the quarterback he is."

Few NFL fans get stressed about the comings and goings of the big men. From the seats, they appear interchangeable.

Linsley's move hits Green Bay harder, because the city saw the man outside the helmet. He was the Packers' Walter Payton Award nominee, primarily for the work he and his wife Anna did on the part of Court Appointed Special Services.

Those who volunteer for CASA represent neglected and abused children. They go to court on their behalf, they meet with their kids once a week. In some cases, they're de facto parents.

"We had one child whom Corey and Anna had worked with for more than a year," said Kristin Jacobs, the executive director of the Brown County (Wis.) CASA chapter. "He had no idea that Corey was a football player. Then he was watching a game that went to overtime, and Corey was at midfield for the coin toss with his helmet off. He said, 'Look, that's my CASA."

While Linsley was getting squared away in Costa Mesa, Anna was checking out local CASA opportunities.

"We're the voice for the children," Linsley said. "They can't testify for themselves in court. I had a pretty comfortable upbringing (in Youngstown, Ohio). I didn't know what a social worker was. A situation like this affects children from all demographics, from all economic groups. Kristin had a connection to us because she's from Youngstown originally. The more we learned, the more we were drawn to this. The fact that not everybody gets that, that not everybody knows what's going on, is tragic."

"It was a tough day for a lot of us when Corey and Anna left," Jacobs said. "They approached this like any other volunteer. They took the 30 hours of training like everybody else."

Andy Herman, who works for Packers.com, commemorated Linsley's career by asking fans for \$63 donations to CASA, since Linsley wore 63. In fewer than 12 hours they had delivered \$5,000.

The Chargers will do well to prove they belong on Corey Linsley's team. Some centers find a way to be central.

Corey Linsley is front and center of Chargers' offensive line rebuild

By Jeff Miller Los Angeles Times March 20, 2021

Everything about the Chargers these days centers on Justin Herbert. Including the new center.

The team just signed Corey Linsley, a reigning All-Pro, to the richest contract in NFL history at the position.

At the core of that steep investment is the goal of giving Herbert and the Chargers every chance to succeed in the quarterback's second season.

Linsley spent the last seven seasons with Green Bay and played in at least 13 games six of those years while the team went 71-40-1 and made three conference title games.

He brings all that positive experience and something else just as valuable to an offensive line that plays a critical role in Herbert's development.

"When we get up to the line of scrimmage, my job, my most important job, is to get everybody on the same page ... being able to communicate with everybody on the O-line and the quarterback as well," Linsley said. "Communication is key.

"I can reach guys in pass block or whatever, but it doesn't mean anything if everybody isn't on the same page and we're all going different directions. That's the biggest thing on my plate that I've got to take care of."

Last season, Herbert played well enough to be chosen as the NFL's best offensive rookie and did so behind a line so poor that general manager Tom Telesco is now working to change 80% of it.

If a rebuilt front anchored by Linsley can give Herbert more time and help, who knows how high Herbert's ceiling might extend? Aiding him at the line of scrimmage pre-snap is the first step in protecting him.

Linsley, who turns 30 in July, said Packers quarterback Aaron Rodgers helped him understand the importance of identifying defenses quickly and communicating the proper calls.

"That's something that I've taken pride in," he said. "I felt like we had a really good thing going in Green Bay that we kind of built. It takes everybody."

Linsley was a fifth-round draft pick out of Ohio State in 2014 but emerged rapidly, starting in his NFL debut and never relinquishing the job. So he knows about learning under fire, something Herbert perfected in 2020.

Easing Linsley's transition to a new offense is the fact his old offense was quite similar. In discussions with Chargers right tackle Bryan Bulaga, another former Packer, Linsley said his understanding is matters won't be vastly different for him.

"It seems like they're coaching the same stuff," he said. "You know, coming off the ball, an emphasis on the run game, playing physical and tough. That's all the stuff that we talked about in Green Bay. ... That definitely drew me to here."

So did Bulaga, Linsley explaining that he was sold on the Chargers by Bulaga's assessment of the new coaching staff headed by Brandon Staley.

"There are a lot of outside factors and benefits coming here," Linsley said. "But I wouldn't have decided to come here if it wasn't for the great things that Bryan said. The vibe that he got from the coaching staff, everything he said. It meant a lot to me."

Bulaga probably will be the only returning starter up front as he attempts to bounce back from a season full of injuries and disappointment. Bulaga played only 38% of the Chargers' offensive snaps a year ago. That's the second-lowest total of his career, above only a 2017 season in which he missed 11 games.

Along with Linsley, the Chargers also signed former Pittsburgh lineman Matt Feiler in free agency. Feiler will play guard, although Friday he said he hasn't been told which side.

Feiler also has played tackle, and the versatility can only help the Chargers coming off a season in which the right side of their offensive line had to be continually shuffled because of injuries.

So the Chargers still need a left tackle and another guard, with plenty of offseason and salary cap space still to find answers.

They most certainly believe they have their center, signing Linsley to a five-year deal that guarantees him \$26 million and is worth up to \$62.5 million.

"It really doesn't mean anything unless I perform to that level," he said. "I'm excited and thankful that the Chargers thought enough of me to offer me that contract. ... I owe them."

New Charger Linsley looking to prove contract is worth it

By Joe Reedy Associated Press March 17, 2021

COSTA MESA, Calif. (AP) — Corey Linsley is the NFL's highest-paid center after signing with the Los Angeles Chargers, but he realizes that means added pressure when training camp begins later this year.

"It feels good but it really doesn't mean anything unless I perform to that level," Linsley said. "I was telling my wife when it was starting to ramp up, we were talking about teams that needed centers and I said, 'Look, we're going to a place that fits. This is a job. I'll be at the beach sometimes, but I got to live up to the contract that the team will give me. It's a job first and foremost."

Linsley, whose five-year contract averages \$12.5 million per season, and guard Matt Feiler were introduced as members of the Chargers on Friday. Both arrived in Southern California on Thursday and began meeting with coaches.

Both players are hoping to improve a Chargers offensive line that struggled last season, but Linsley will be looked upon to be the leader. The All-Pro spent seven seasons with Green Bay after being drafted in the fifth round in 2014 and has 99 regular-season and 11 postseason starts.

His other main job will be to keep the pocket clean for Justin Herbert, which didn't happen last season. Herbert was the Offensive Rookie of the Year, but was one of the most pressured quarterbacks in the league last season. Linsley allowed a league-low four pressures last season among centers who played 13 or more games, while LA's Dan Feeney was tied for the most at 33

Linsley is also solid in the run game with only four blown blocks in 286 plays, but none resulting in lost yards. By comparison, Feeney had 16 blown blocks in 433 rushing snaps with a league-high 10 being plays that were stopped behind the line of scrimmage.

Currently, right tackle Bryan Bulaga is the only starter on the line likely to be back. With that status of offseason programs undetermined, Linsley knows there might not be a lot of time to build consistency.

"At the end of the day we got to get reps, we all gotta get on the same page, we got to learn how to communicate effectively in the room, not only on the field," he said. "That's going to take time, and we're gonna have to put in the work."

Linsley and Bulaga played together for five seasons in Green Bay, so that familiarity will be a plus. Linsley said Bulaga made a nice recruiting pitch to get him to come to Southern California, but that he hasn't had a chance to catch up with Herbert yet.

Feiler started at right tackle and left guard over the past three years with the Pittsburgh Steelers. He is likely to line up at left guard, where he started 13 games last season. The Steelers allowed only 70 regular-season sacks over the past three seasons, the fewest in the league.

Feiler said the coaching staff has told him he will line up at guard, but haven't specified which side. Right guard Trai Turner was released while left guard Forrest Lamp is a free agent.

"It was a little choppy at first. Switching your stance up to the other side, it's a little bit different," said Feiler of transitioning from tackle to guard. "I've played left guard before, so it was kind of like riding a bike. Just had to shake the rust off and get back into it."

KENNETH MURRAY JR.

Los Angeles Chargers' Kenneth Murray Jr. playing with heavy heart in aftermath of brother's death

By Shelley Smith ESPN.com October 4, 2021

COSTA MESA, Calif. -- You can hear the sadness in his voice. It's not outwardly noticeable if you didn't know to look for it, but it's there -- the kind of sadness you would never wish on anyone.

Los Angeles Chargers linebacker Kenneth Murray Jr. is a 6-foot-2, 241-pound chiseled athlete who cares passionately about the game of football. He also cares passionately about his family, especially his adopted siblings, all of whom have a chromosomal abnormality known as deletion.

His father, a Baptist minister, and his mother, a retired police officer, learned of the children from his church congregation and took them in when Murray was 11. And when their middle son, the one he was closest to, Lenny, died unexpectedly in April on what would have been his 14th birthday, Murray was devastated.

Murray had pledged to take care of the kids if something happened to his parents. But nobody expected something like this to happen to one of the children.

"One day I was doing something with football and I got a phone call and I kind of had to drop everything and jump on a flight and go through that," he said. "Since then I've just kind of stayed to myself."

He took to Twitter to process his grief:

Not wanting to divulge more details, all Murray would say about Lenny's death is that it was "like a bad nightmare," and something he tries not to think about.

"It's too hurtful to do in the media," he explained simply.

The children, Niya, Lenny and James, were born with deletion, a condition in which part of a chromosome is missing crucial genetic material. Lenny was the most severely affected and used a wheelchair. He was also Murray's biggest fan.

"He was super enthusiastic about coming to the games," Murray said. "That's what makes it such a sore spot for me."

The family would often make the seven-hour drive from their home in Missouri City, Texas, up to Norman, Oklahoma, where Murray played for the Sooners. He started at linebacker for three years and racked up 334 tackles and 9.5 sacks. His biggest year came as a sophomore in 2018, when he had 155 tackles, including a school record 28 in an overtime win over Army.

Murray was co-Big 12 defensive freshman of the year in 2017 and second-team all-conference in 2018 before being a first-team All-Big 12 and third-team All-America pick in 2019. His work ethic was legendary. He'd often watch five to six hours of film a day early in the morning before class. And when he was selected in the first round of the 2020 draft by the Chargers with the No. 23 pick, his entire family was with him as GM Tom Telesco made the call that would change his football life.

He's carried his work ethic with him to the NFL, where he had 107 tackles as a rookie a year ago and 20 through three games this season with the Chargers (2-1), who host the Las Vegas Raiders (3-0) on Monday Night Football (8:15 p.m. ET, ESPN). Murray will miss Monday's game with an ankle injury suffered in practice Saturday.

"We have just a great group on defense including Kenneth, we have him and [S] Derwin [James Jr.]," Chargers defensive end Joey Bosa said. "All the guys during practice every week, every day, they always bring energy so they have been great."

"He has worked extremely hard," Chargers defensive coordinator Renaldo Hill said. "We have talked about playing him downhill, being back and being able to run sideline to sideline. He has all of those traits."

When the children arrived at the Murray home 11 years ago, Murray and his biological sister, Kimberly, had to grow up fast. With their parents, they helped shuttle the kids to various doctors' appointments and therapy.

Niya is now 19 and reads at an elementary school level. James, the youngest, is 12 and uses a wheelchair. Lenny was the sports fan in the group and used to spend hours in front of the TV watching whatever sport was being played. And they all loved traveling to Oklahoma to watch Murray perform.

Lenny and Murray would go out in the backyard and do whatever they could to emulate playing catch and other sports and activities.

It's been a painful five months since Lenny died, but Murray says his family and his faith have gotten him through the hardest times. Of his compassion, he points directly to his parents.

"I'm from them," Murray said. "It's where I get all of this."

In his pre-draft interview, Dallas Cowboys owner Jerry Jones asked Murray what challenge has made him who he is on and off the field. He pointed to his experience growing up with his siblings.

"I look at it not as a setback, but as a blessing," he answered. "When I was growing up, my mom and my dad did things that were true acts of selflessness."

It's what inspired him to work as a church counselor during summers growing up. He also volunteered at El Modena High School in Orange, California, last month to help honor the Chargers' high school coach of the month, Mat Mitchell, and be part of El Modena's pregame coin toss. Murray is an active member of the Fellowship of Christian Athletes and regularly visited the Children's Hospital at the Oklahoma Medical Center. His first task after the draft was to set up funds for his siblings for long-term care.

Murray cherishes every interaction that he has with his siblings, which is why Lenny's death hit so hard.

"He had special needs and you learn to appreciate the small things because you know the small goals that a lot of times, we as human beings we take for granted," Murray said. "And you learn to appreciate them when you see somebody who can't do those things and still finds a way to be happy.

"That was Lenny."

ASANTE SAMUEL JR.

Asante Samuel Jr. has trouble learning from one former NFL player — his dad

By Jeff Miller Los Angeles Times September 10, 2021

They share so much. Both defensive backs, both 5 foot 10, both known as playmakers.

These two even share their name, Asante Samuel — Sr. and Jr.

But there is one thing neither is particularly comfortable sharing with the other:

Himself.

When the Chargers drafted Samuel Jr. in the second round in April, the convenient assumption was that father helped make son, that two players so similar in style, so alike in technique just had to be close.

Turns out, that assumption was too convenient.

"People say, 'Oh, he's the son of Asante Samuel, so of course," Samuel Jr. said. "That's kind of giving to his legacy and taking away from mine.... For some people, it's like I'm trying to live off his name."

Said Samuel Sr.: "It's unfortunate that he still thinks that way. He's making it difficult. He's going to drive himself crazy. He should embrace it"

These two do have a relationship, one Samuel Jr. characterized as "far-distance." In separate interviews, they expressed love for each other.

But they haven't spoken in months, each saying the other struggles to communicate.

Samuel Jr. is about to begin his NFL career, Sunday when the Chargers visit Washington. Samuel Sr. played 11 years in the league, intercepting 51 passes and making four Pro Bowls.

He said he has no plans right now to attend any Chargers games.

"I don't know if he wants me there or not," Samuel Sr. said. "It seems like he doesn't want me there because of the energy he puts out."

The Chargers have 11 players who use a name suffix. There's one II and two IIIs. Samuel is one of eight who use Jr.

Not one of the others, however, is named after a man some observers argue belongs in the Pro Football Hall of Fame, a father who made cornerback the family business and passed the trade down to his only son.

Now 40, Samuel Sr. was 18 when he and his girlfriend at the time, Candice Doe, had their lone child together. They nicknamed the boy A.J.

The couple didn't stay together and both have since established families with other partners.

When A.J. was a child, Samuel Sr.'s mother, Christine, helped raise him. In fact, she was the one who started him playing football, a decision made possible only after a bold audible.

"Granny Chris" changed A.J.'s birth certificate when he was 4, instead making him two years older and eligible to enroll in a Pee-Wee league at a park near their Florida home. This is something else the Samuels share, since Granny Chris did the same thing years earlier for Samuel Sr

"That time's over, so I guess we can't get in trouble no more," Samuel Sr. said, laughing. "She would white it out, retype it and then make a copy. I watched her do it. That thing was amazing. It looked so real."

Samuel Jr. laughed at the memory too, recalling how convincingly overmatched he was on his very first football field.

"I used to cry every time I'd go out there," he said. "But then when we started hitting, I'd get happy. That's what they've told me."

Samuel Jr. said his grandma was "like my second mom." He said she taught him to be kind to everyone and thankful for each day. Remembering her contributions, he said she "put spiritual things in me."

While Samuel Jr. was attending St. Thomas Aquinas High in Fort Lauderdale, Granny Chris died. She meant so much to Samuel Jr. that, a few years later, he delayed submitting his letter of intent with Florida State to honor her by signing on the anniversary of her death.

"She was the holding piece to the family," Samuel Jr. said. "It was hard for everybody who was close to her."

This is about the time, Samuel Sr. explained, that he and his son seemed to start drifting even further apart. He said he can recall Samuel Jr. telling him to not attend St. Thomas Aquinas' football games.

They already had a strained relationship going back to when, as a child, Samuel Jr. refused to agree with everything his father said.

"He has a lot of 'yes' men around him," Samuel Jr. said. "I was the only one who would say like, 'Oh, you could have done better.' He'd get mad at me for that. I think he pushed me away a little bit because of that."

A telling incident came in 2010, when Samuel Sr. and the Philadelphia Eagles played Minnesota. On a pass down the sideline, Samuel Sr. was defending Sidney Rice and the two went up for the ball. Rice made the catch but landed out of bounds. Afterward, Samuel Sr. recalled, that was the play his son mentioned before any others.

"It was like, 'What are you talking about? That didn't even count,'" he said. "The point is, I'm still waiting for some positivity from my child."

Samuel Jr. said he doesn't remember being a critic of his father, only someone who wouldn't always agree with him.

"You can ask anybody on this team," he said. "When they ask me about my dad, I tell them good things. I don't have no problems with him. I'm not sure why he makes it seem like I have a problem with him."

There is confusion between father and son, to be certain. Both contend the real issue is with the other. During training camp, Samuel Jr. noted that his father hadn't visited. Samuel Sr. said he can recall showing up for his son's events in the past and receiving strange looks. Their differences have seeped into social media, the blocking and unfollowing happening among members of the extended family.

There is consensus that the disconnection doesn't seem to be improving, Samuel Jr. admitting, "We both could have done better."

On Sunday, he will trot onto an NFL field for the first time in the regular season. The Chargers have expectations for the player they selected 47th overall.

There also will be expectations based on the name on the back of No. 26's jersey — "Samuel Jr.," those final two letters the heaviest of all.

"It's kind of disrespect to my hard work that I've put in," Samuel Jr. said. "People try to take that away from me just because my dad was in the NFL. But my dad's not out here with me every day practicing and making plays. My dad's not out here lifting weights, running. I did a lot on my own and with other people."

Samuel Jr. said he has heard the narrative for years, from "my peers, reporters, everybody." He wouldn't have become a high school star, wouldn't have made it to Florida State without his name.

But during the height of quarantine last year, when so much was about isolation, they came together. They worked out at a field in Florida, sometimes climbing over a locked gate to do so.

Samuel Sr. said the sessions happened every day for at least a month; Samuel Jr. said they were much less frequent than that.

But they did agree on what happened one morning when they were focusing on Samuel Jr.'s speed, running extended sprints. At one point, Samuel Jr. fell to his knees and became sick.

"He's looking at me in disbelief," Samuel Sr. said. "He can't believe this is happening to him. He's like, 'Dad, if you did this with any of my teammates at Florida State, they would be throwing up just like me right now."

Samuel Jr. initially balked at the story until admitting it was true, saying, "OK, I'll give him that one." He also was reluctant to talk about his father at first. Unlike Samuel Sr., he prefers to remain quiet, reserved.

Samuel Sr. will talk about pretty much anything, and he'll talk plenty about A.J.

"Will I go to a game this year?" he said. "I don't know. What am I supposed to do, just pop up? If he invites me, I'll be there. My son knows I'll be there anywhere, anyhow if any problem occurs or he needs me."

A "far-distance" relationship, indeed. And yet, Samuel Jr. is willing to offer words that suggest little distance at all.

"That's my dad," he said. "You only get one dad. I love him to death."

RASHAWN SLATER

Chargers rookie Rashawn Slater's football love affair: 'The sacrifices only made it grow fonder'

By Daniel Popper The Athletic August 2, 2021

Reggie Slater wanted his two oldest sons to love basketball the way he did.

He had devoted his life to the game, going from undersized and undrafted to an eight-year NBA veteran. He played all over the world: Spain, Turkey, Italy. He had even spent two seasons playing in the now-defunct Continental Basketball League. He loved the game, and it loved him back. This was his calling, his passion. And he was determined to pass it on to his oldest sons R.J. and Rashawn.

The boys, though, gravitated to the gridiron. There was mystery in football. Reggie had never played. Kids needed their parents to sign a permission slip to start football when Reggie was growing up in the '80s, and his mom refused. "She thought I was going to get broke up too easy," Reggie recalls. So she directed him to the qym.

R.J. and Rashawn's conscious minds were made up. They loved football. Still, Reggie was undeterred. He decided to try and coax their subconscious minds instead.

Late at night, after R.J. and Rashawn had gone to bed, Reggie would check on his sons. He quietly opened the door to the bedroom and made sure they were still sleeping. Then he tiptoed his 6-foot-7 basketball frame across the floor, leaned his head down and whispered "basketball" in their ears.

"It never worked," Reggie said, laughing.

R.J., two years older than Rashawn, led the way, as big brothers do. Football was different. It was his own path. And he loved the physicality football offered. Rashawn felt the same pull. "Sibling admiration," Reggie says.

In the Slaters' hometown of Sugar Land, Texas, a new sports love affair was blossoming — foreign for Reggie, but undeniably magnetic for R.J. and Rashawn.

On paper, Rashawn Slater was destined for the basketball court. He had all the resources a kid could ask for — namely, the right athletic genes and an experienced father who was a willing and avid teacher.

But the heart is a fickle beast. Quick feet, natural strength and a 6-foot-5 build can be passed down from father to son. But desires? Those are generated and cultivated by the individual.

Rashawn desired, craved to be on the football field, to achieve greatness there.

And thus started his journey to the Los Angeles Chargers.

Rashawn entered into that unknown, onto that blank page, and willed himself to this point — to the highest levels of the sport he loves — through determination, through 6 a.m. wakeup calls at 15 years old, through three-hour workouts in the Houston summer sun, through late-night film sessions.

"He just had a drive at a very young age," R.J. said. "He knew what he wanted, and he was going to work for it despite what anybody says."

Rashawn Slater's athletic career started with a wide array of activities. Soccer. Baseball. Yes, basketball. Even taekwondo.

Reggie owned a gym in the Houston area. One section of the gym was a martial arts studio, and Rashawn took lessons there starting in middle school. He also competed. More like dominated.

"He was in matches and people were trying to bow out because he was a big kid and he was knocking the shit out of everybody," Reggie said. "People didn't even want to fight against him, man."

No weight classes in sixth grade.

"He kicked the guy and it was something out of a Marvel movie," Reggie said. "He'd get up, whoop somebody's ass, and then sit down for two or three hours. The matches weren't long. I can tell you that."

On Saturdays, Reggie would beckon R.J. and Rashawn to the family's outdoor basketball hoop. In the driveway, Reggie would run his sons through drills — dribbling with both hands, layups, footwork, mid-range jumpers.

When they were done, R.J. and Rashawn would scamper inside to the couch and turn on college football.

Reggie might not have been able to foster a love of basketball. But there was still plenty to impart. So Reggie would sit down beside his sons and tell stories from his career and life — not necessarily to draw them back to basketball, but to instill his pillars and values: work ethic, professionalism, drive, determination, focus, loyalty.

These stories and discussions were filled with pet idioms. Writers are taught to avoid cliches. Reggie basked in them, lived by them, parented by them. Sometimes, cliches are cliches for a reason.

"He's just always been in our ear," Rashawn said. "We didn't know it at the time, but all that stuff he was telling us, it was kind of shaping us under our skin."

The people that do well are the people that do what others aren't willing to do.

Talk is cheap. Actions are way louder.

You can sit and point fingers, or you can just get better.

Control the situation; don't let the situation control you.

Enjoy what you can enjoy while you can, but once the job's at hand, it's time to go to work.

These are the lessons Reggie learned in his playing days, from veterans such as Buck Williams, Kevin Willis and Charles Oakley.

Reggie would field calls from former teammates while in the car. They would reminisce and cycle through what-ifs from their careers. Rashawn would be in the passenger seat, listening intently, internalizing these valuable nuggets.

"Here's the recipe," Reggie said. "It's up to you to put it all together."

That recipe applies to football, just as it applies to basketball.

That is because it applies to life.

"As we worked, we saw it happen," R.J. said. "It just became real and it became what we did."

These idioms were the street lamps illuminating Rashawn's path.

The boys both attended Clements High School in Sugar Land, their local public school. Clements played in the fierce and competitive Fort Bend district, part of the top flight of Texas high school football reserved for the largest schools. Clements was the district punching bag. They went 3-27 in Rashawn's four seasons.

Rashawn had opportunities to play for private schools.

But he refused. Don't point fingers. Get better.

Still, garnering recruiting recognition was like hiking through mud. R.J. was a quality high school football player and had interest from Ivy League schools. He ultimately decided to enroll and play at the Air Force Academy.

Rashawn watched his brother's recruiting process and had an epiphany. He needed to get better — much better — if he wanted to reach his goal of playing at a high-profile Division I program.

"It definitely helped Rashawn," R.J. said, "because he kind of realized some of my shortfalls."

"In Rashawn's eye, if his brother was that good, and he wasn't highly recruited, what is it that I need to do?" Reggie said.

Reggie owned that gym, Slater's Sports Zone in Fort Bend, Texas. And there, local trainer Alonzo Ford was renting out space to work with Houston high school athletes. Ford worked in tandem with Antoine Murphy, a former Baylor offensive lineman and NFL camp body who specializes in offensive and defensive line development.

One day, Ford saw Rashawn playing basketball with his dad. He was big — very big — and light on his feet

Ford approached Reggie in the parking lot.

"Man, you got to bring your son to me," he remembered saying.

"He saw a prime specimen ready to be molded," Reggie said.

Then the work began.

Ford headed the strength and conditioning. Murphy oversaw the football-specific training.

Together, they helped Rashawn groom into a Division I prospect.

Murphy, in particular, was essential in teaching Rashawn the details of the position that laid the groundwork for the pinpoint and polished technique that made him a first-round pick.

"At an early point, I realized that you put yourself ahead by the way you work, but you also put yourself ahead by the way you execute technique," Rashawn said. "Everyone is strong, everyone is fast. But do you have great technique? That's when it started to build."

Ford pushed Rashawn physically, concocting exercises and workouts to test his pupil's genetic gifts. He put 500 pounds on the workout sled. He had Rashawn put one leg in a suspended loop and then jump with the other leg onto a 24-inch box

"It's fun training those type of athletes where you don't really have a limit," Ford said.

Murphy remembers meeting Rashawn for the first time.

"Big glasses," he said. "So he looked kind of like a Poindexter kind of guy."

But then Murphy saw him move.

"He could run like the wind and he could run all day," Murphy said.

The glasses were misleading. Rashawn can come across as quiet and unassuming. He even says that during the pre-draft process, teams accused him of being "too nice."

Rashawn's response? "You've never watched the film."

"I kind of have the ability to flip a switch like that," he said.

Murphy saw it firsthand during those years of training. If Rashawn was getting ready to "lock in," he would take off his glasses and hand them to Murphy.

"That's how he gets if you beat him or if you do something that he feels like got a little dirty on him," Murphy said. "When he hands you those glasses and he's sweating profusely, that's when you know, uh oh, it's on now."

"He'd go Clark Kent on them boys," R.J. said.

Rashawn lived in the trenches as a high school player. He played every snap of the game as an offensive and defensive lineman. He had 10 sacks as a senior defensive end, earning All-District honors for offensive and defensive line.

Rashawn trained at both spots with Murphy.

"He would just beat guys," Murphy said. "I had guys that were getting recruited by every school in America, and he would just beat them consistently and beat them easily and kind of put their mindset in the dumps. He would just do it easily, run back to me just laughing. 'Ha, ha, ha.' Just giggling.

"He's approachable. He's well-spoken. He's sweet," Murphy said. "But I'm telling you, if you make him mad, or when it's time to turn the lights on and he's focused, he turns into the Hulk."

Ford and Murphy trained a group of local high school players, including Will Farrar and Dakota Crawford, two offensive linemen at Travis High School, and Dennis Osagiede, a defensive lineman at Ridge Point. All three went on to play college football.

The group saw Rashawn flipping that switch every day.

"If you look at him, yeah, he's a big guy," Osagiede said. "But his demeanor isn't like, oh, he's a fucking crusher. Nah. You just got to get in that ring with him. Ya feel me? You got to get on that field with him, and then you'll see."

"That dude is a whole different animal when you piss him off," Crawford said.

The weeks during the football season were long and arduous. On top of his high school responsibilities, Rashawn was spending four days a week either training or studying with Ford and Murphy.

"That's all I've known him as — a hard-working silent assassin," Ford said.

Murphy developed Rashawn's hand placement and usage by working him out on a boxing heavy bag. He regularly would go over to the family's house to watch film with Rashawn upstairs. There, his football IQ took center stage.

"He's a scholar," Murphy said. "He doesn't want to be surprised during the game."

This eventually led Rashawn to create an idiom of his own.

"He says he feels most confident when he's most prepared," Reggie said. "I've heard him say that. I'm like, 'Damn, that's a great quote! I wish I had told you guys that."

The sessions with Ford and Murphy went yearround, including three times a week in the spring. Miles and miles of running, followed by footwork in the sand volleyball courts at the local park.

Inside, timed sprints on the basketball courts. Speed, conditioning, agility and technique work.

Osagiede, Farrar and Crawford became numb to Rashawn's superhuman workout feats.

"He is so explosive, it's ridiculous," Crawford said.

The summer Houston heat was stifling. And Rashawn, well ...

"That dude is the sweatiest person I've ever seen," Crawford said.

"I'd come home, and he had his laundry hamper that was filled with soaking wet, sweaty clothes, because sometimes he'd work out twice a day," Reggie said. "I knew that they were doing something positive there."

Murphy would bring film cutups of NFL offensive linemen — Tyron Smith, Jason Peters, Andrew Whitworth — and watch with his players before and after their training sessions.

"I can remember waking up early on Saturdays at 6 a.m. and it would be me, Rashawn, Coach Ford and Coach Murphy just working," Farrar said.

The workouts were ultra-competitive.

"When we went through one-on-ones, I knew I had to come with my shit if I wanted to win the rep or even like faze him," Osagiede said.

Osagiede trained with Rashawn for three years.

"I can count on my hand how many times I beat him in reps," he said.

Fueling all this was Rashawn's inquisitive mind and unquenchable thirst for greatness.

"He took care of business at a young age," Ford said.

Reggie remembers when a Northwestern recruiter came to the house to visit with Rashawn.

Typically those visits are simply sales pitches. Not with Rashawn.

"They were going over techniques," Reggie said. "They went into the living room and moved some furniture and started talking about how do I become a better, more skilled NCAA player. It was very unusual. I'm sitting there eating brisket and biscuits. And these guys are in stances, talking about pad level."

Once Rashawn committed to Northwestern, he "never wavered," according to Murphy. After his standout senior season on both sides of the ball, bigger programs came calling. But they stood no chance.

"He made his mind up and gave his word," Murphy said. "It's over."

There, the foundation that Murphy and Ford laid allowed Rashawn to blossom. He started for three years, first at right tackle and then at left tackle, before opting out of the 2020 season. He spent the fall working in Dallas with offensive line coach Duke Manyweather to prepare for the draft.

Rashawn never forgot the programs that passed on him.

"I've been an underdog my whole life," Rashawn said. "It's not leaving, because that's just part of who I am now."

His commitment only strengthened in college. The Slaters — including Reggie's wife, Katie, the couple's daughter Aliyh and youngest son Rylan — went on a cruise after Rashawn had finished his freshman season and started 12 games at right tackle.

The family lounged in pool chairs, sipped on piña coladas and ate at the buffet. Relaxed. But there was often one seat left empty.

Off on the cruise deck, not far away, Rashawn was doing pass protection sets.

Cruise-goers, including his own family members, looked on, befuddled and bewildered.

"Obviously, he got made fun of," R.J. said. "The pass pro set looks kind of goofy sometimes. But that man did not shy away from busting it out anywhere, because he was going to hone his craft regardless of where he was. If it was a vacation or not, he was going to get better."

This was deeper than early wake-up calls or exhausting workouts. This was a lifestyle, a love affair.

A calling.

"That extra level that a lot of people don't get to," R.J. said.

Moments after the Chargers selected Rashawn with the 13th pick in April's draft, the baby-faced offensive tackle was asked on the ESPN broadcast for his message to his new quarterback Justin Herbert.

"I got your back," replied Rashawn, the franchise's new cornerstone left tackle.

For most, this was merely a generic stock answer. Player-speak. A cliche.

But, to the Slaters, cliches are cliches for a reason. They are not throwaway sayings. They are defining, essential principles.

They are how you create your own destiny.

Ford was watching the draft from a barbershop while his son got a haircut.

"That put chills through my body," Ford said, "because he's been a man of his word for so long. ... I hope this quarterback understands he means that. No one is going to touch that guy. I'm putting my life on the line for this one."

Basketball is in Rashawn's blood. Football is in his heart.

A different game. A familiar devotion.

"He still has a love for the game that I feel like a lot of people lose once you get to the level of sacrifice he's taken," R.J. said. "But I feel like the sacrifices only made it grow fonder for him."

JERRY TILLERY

It's gotta be the socks? How Chargers' Jerry Tillery is setting himself apart

By Shelley Smith ESPN.com August 19, 2021

INGLEWOOD, Calif. -- At 6-foot-6, 295 pounds, Los Angeles Chargers defensive end Jerry Tillery can be difficult to find on a football field, especially one filled with 80 players, many of whom are similar in size.

But shift your gaze down to the feet. And you spot him right away, even from the length of a football field. The red and white striped socks give him away every time.

"Something new, something fresh," he says after practice. "I wear them every day."

The socks are just one way Tillery sets himself apart. They're just the most obvious.

He's a voracious reader and is curious about their world, having made trips to Japan, Dublin and South Africa while he was honing his craft at Notre Dame. He ended being selected No. 28 overall in the 2019 draft.

He's big and strong (not to mention fashionable) and has yet to reach his potential. The Chargers expect that to happen this year and in first-year coach Brandon Staley's defensive schemes.

"The new staff (and defense) was a like a breath of fresh air into my game," he said. "I love it. It's tailor made for me to make to make a lot of plays."

Teammates say they've seen a difference in Tillery, too.

"This year, Jerry, I think he's taken it to another level to be an elite rusher," fellow defensive lineman Linval Joseph said. "He's been asking questions. He's been in the weight room. He hasn't been complaining. He's the first in the locker room. He's been doing the things that you have to do to be great."

Tillery has five sacks and 47 combined tackles in 31 career games. He was second to Joey Bosa with 14 quarterback hits last season, a sizable uptick from the three he had as a rookie in 2019.

"We feel like (Tillery) has got a chance to be a complete player," Staley said. "This guy's a lot more tough, physical and rugged in the run game than I was expecting."

Tillery spent the summer training on Oahu, except for a quick jaunt to Eugene, Oregon, for Justin Herbert's charity golf tournament. "When Herbie calls, you answer," he explained, "the whole team does."

"He doesn't even know how good he is," Tillery said of Herbert. "And he's even a better guy."

Tillery's Oahu workouts were tough and sweatfilled, as you might expect.

"I worked on my feet, my ankles, anything to help me play faster," he said. "And increase my fitness to play faster." He said Staley's "health first" approach has been refreshing and helpful to everyone who's had even a minor injury, noting they had several major ones before camp broke last season.

Tillery says he will still have his hand in the dirt like a typical defensive lineman, but there are plays he will be standing up under Staley's system, designed to keep the offense guessing.

And he says his Hawaiian workouts have put him in "my best shape ever." He's also promised to cut down on penalties after accruing eight for 59 yards in 2020.

"The team expects a lot from me, and I have high expectations for myself," he said. "Coach Staley has definitely brought a different approach, a new staff, a new lease on football."

MIKE WILLIAMS

Mike Williams' chemistry with Justin Herbert helping Chargers reach new heights

By Shelley Smith ESPN.com October 14, 2021

COSTA MESA, Calif. -- If you have a superstar quarterback you need (at least) one big, strong and smart receiver who can haul in the long ball.

The Los Angeles Chargers have "Big Mike" to fill that role ... as in Mike Williams. They call him Big Mike because he's all the above qualities rolled into one. He's 6-foot-4, 218 pounds (maybe less now that he cut off his dreadlocks) and has come up with some of the most wide-open, gamechanging receptions of the season to date.

Look at this past Sunday's win over the Cleveland Browns, when Williams had two monster touchdown catches -- one for 48 yards, which gave the Chargers a 28-27 lead early in a wild fourth quarter and an earlier touchdown in which he danced all alone into the end zone after a 72-yard pass from Justin Herbert.

Add in a third-and-10 reception for a first down and a drawn pass interference call on a fourth down during a game-tying drive in the fourth quarter, which eventually led to the first of running back Austin Ekeler's two fourth-quarter touchdown runs (the one in which the Browns didn't carry him in the end zone), and "Big Mike" was big time.

Williams set a career-high with 165 yards receiving on eight receptions and was quick to compliment his emerging superstar quarterback, Herbert, who threw for 398 yards and four touchdown passes while rushing for another touchdown.

"We got to score every time we have the ball," Williams recalled Herbert saying in the huddle. "And we were like, 'Yeah, we got you.' ... Herbert brings leadership. A great quarterback. Poise."

Herbert's success is based on his ability to put the ball right on the money to a variety of pass-catchers -- Ekeler, receivers Keenan Allen and Jalen Guyton along with tight ends Jared Cook and Donald Parham Jr. And, of course, "Big Mike," who not only has helped Herbert become a prime MVP candidate but is setting himself up for a big payday when he becomes a free agent after the season.

Despite his big size and bigger production, Williams is not exactly the biggest talker, so during games he counts on Allen to keep him fired up. After one of Ekeler's fourth-quarter scores Sunday (not that one) Allen leaned over on the sideline bench and stared at Williams, who was sitting next to him.

"What?" Williams asked Allen.

"It don't mean nothin' without the dub," Allen said.

"Huh?" Williams responded.

Allen yelled back: "IT DON'T MEAN NOTHIN' WITHOUT THE DUB."

"For sure," Williams responded.

Justin Herbert and Mike Williams connected for two touchdown passes on Sunday and have combined for six on the season. Gregory Bull/AP They got the dub, putting the Chargers at 4-1 and atop the AFC West heading into Sunday's game at the 4-1 Baltimore Ravens (1 p.m. ET, CBS).

Williams' success this season is not completely unexpected. He's shown flashes of it since being drafted with the No. 7 overall pick by the Chargers in 2017. After struggling with injuries as a rookie, Williams led the team with 10 touchdown catches in 2018 and had a 1,000-yard season in 2019. Last season he had 48 catches for 756 yards and five touchdown receptions.

But this year feels different. Herbert and Williams have connected on an almost surreal basis. He's caught 31 passes for 471 yards and six touchdowns (one more than last season). He's been a difference maker and on pace to shatter his previous career-highs in several categories.

"We've done a much better job of spreading it out and getting him [Williams] the ball," Herbert said. "Noticing that he's a matchup nightmare and what he has been built to do, that's not luck. He's worked hard and done a lot of work in the offseason. All those times we've thrown in the offseason are paying off."

Williams is a nightmare matchup. Imagine being a 5-10 safety and seeing the Incredible Hulk jump right over you.

"The guy's a fantastic receiver," Chargers coach Brandon Staley said. "He can beat you in the deep part of the field, he can beat you in the first or second level. He can move you throughout the formations and what you're seeing is a guy who, when you need a win, can. He can."

The chemistry between Williams and Herbert has only grown stronger every week. They'll need it Sunday against the Ravens, who have a red-hot quarterback of their own in Lamar Jackson, who led the Ravens to a 16-point come-from-behind victory over the Indianapolis Colts on Monday.

Williams didn't practice on Wednesday due to a knee injury but is expected to be fine for Sunday.

"We believe in him," Herbert said of Williams. "He is one of the best to do those jump ball-type plays."

NFL, Raiders aware Mike Williams has proved to be big problem for defenses

By Jeff Miller Los Angeles Times October 3, 2021

He was a wide receiver at East Tennessee State and then briefly in the Canadian Football League.

Chris Beatty is in the NFL now, an assistant with the Chargers, coaching taking him places playing never could.

As the man who oversees the team's receivers, Beatty has experienced up close the sharp rise of Mike Williams, the physically blessed wideout off to the finest start of his career.

"If I had been anything like him," Beatty said with a laugh, "I might not be coaching right now because I wouldn't have to."

Williams is on the fifth-year option of his rookie contract, an option that pays him \$15.68 million for the season. That's the highest base salary among the 2021 Chargers and, at this point, it would be difficult to argue Williams isn't worth the money.

He entered Week 4 sixth in the NFL with 295 yards on 22 receptions. Only the Rams' Cooper Kupp had more receiving touchdowns than Williams' four. He was tied for second in the number of catches that netted first downs.

"He's done a really good job as far as learning the system and being a guy who makes minimal mistakes," Beatty said. "But he can get more comfortable in this scheme. I think he can be a lot better."

Danner builds boots for those who choose the unlikely path, those who cut fresh trails, those who pioneer.

On Monday against Las Vegas, Williams will have a chance to showcase this updated, upgraded version of himself as the Chargers and Raiders meet in the NFL's lone game — in prime time

"The atmosphere is like a playoff atmosphere," wide receiver Keenan Allen said of playing on Monday night. "Obviously, everybody's watching. The lights is on."

The Chargers are operating new offenses and defenses this season, the sweeping changes part of a transition that saw only two assistants retained after Anthony Lynn was fired as head coach in January.

No player on either side of the line of scrimmage has benefited more than Williams, who has gone from being regarded as mostly a deep threat to being an option all over the field.

He already has set single-game career highs in receptions (eight versus Washington in Week 1) and yards (122 versus Kansas City in Week 3). His 12 targets against Washington were one short of his best.

The production is more in line with what was projected for Williams when the Chargers used the No. 7 pick on him in the 2017 draft. Coming

out of Clemson, he had just produced a 98-catch, 1,361-yard season.

Williams reached 1,001 yards for the Chargers in 2019 but did so on only 49 receptions, a rather pedestrian total that remains his career high.

While he led the NFL with a per-catch average of 20.4 yards that season, the 6-foot-4 Williams gained fame for his ability to outjump defenders on deep heaves from Philip Rivers.

The play became his signature, one that was — to Williams' detriment — written in indelible ink.

"I was a little surprised, yes," Beatty said when asked about Williams never catching as many as 50 passes in a season. "We view him differently. We view him as a guy that's more of a volume guy than maybe he's been viewed in the past."

When Brandon Staley replaced Lynn, he hired Joe Lombardi to be his offensive coordinator. Coming from New Orleans, Lombardi said he decided "pretty much right away" to expand Williams' role.

He placed Williams in the "X receiver" position, the spot Michael Thomas manned while becoming a back-to-back All-Pro for the Saints starting in 2018.

Typically lined up on the short side of the field, Williams can use his big body to gain position on defenders. He also has benefited from quick-strike passes from quarterback Justin Herbert.

"If you went into a lab and said, 'OK, let's come up with an 'X receiver' — body, skill type, all those things," Beatty said, "Mike Williams is probably what a lot of teams would draw up as the prototype."

Given his past usage, Williams catching passes near the line of scrimmage and turning shorter throws into longer gains has landed as a bit of a revelation this season.

At his current pace, he'll reach 50 receptions by the end of the Chargers' seventh game. Coupled with Allen, he has presented Herbert with a second every-down option.

Everyone gets stereotyped a little bit or typecast, so to speak, in L.A., right?" Beatty said. "I think it's been that way with him, with people now playing him over the top so much.

"What we've been able to do so far is take advantage of that and show that there's more range in his game than just the 50/50 ball down the field. I mean, he's a big dude, an immediate matchup problem."

And, eventually, maybe a problem for the Chargers too. If he continues producing at these levels, Williams will be in line for a significant contract extension this offseason.

The Chargers should have the cap space, but they already have one wide receiver, Allen, on an extension worth up to \$80 million and could be looking to extend safety Derwin James Jr., as well.

"It's not something that he really dwells on," Beatty said. "Mike's one of the most unassuming guys you'll ever meet. But, yeah, I think everybody can see he's got an opportunity to do some great things."