

# Denver Broncos Weekly Release

3 World Championships • 8 Super Bowls • 10 AFC Title Games 15 AFC West Titles • 22 Playoff Berths • 29 Winning Seasons

#### **Denver Broncos Football Media Relations Staff:**

Patrick Smyth, Chief Communications Officer Erich Schubert, Senior Director of Communications & Content Megan Boyle, Strategic Communications Manager Jordan Beasley, Football Communications Manager Tyler Gorse, Public Relations Assistant

# REGULAR SEASON WEEK #6

# Denver Broncos (2-3) at L.A. Chargers (3-2)

Monday, Oct. 17, 2022 • 5:15 p.m. PDT SoFi Stadium • Inglewood, Calif.

# DENVER BRONCOS HEAD WEST TO FACE THE .A. CHARGERS ON ESPN'S MONDAY NIGHT FOOTBALL



The Denver Broncos (2-3) will hit the road for its second divisional contest of the season and face the L.A. Chargers (3-2) on ESPN's *Monday Night Football* on Monday at 5:15 p.m. PDT at SoFi Stadium. The Broncos have won four of its last six contests against the Chargers.

TV/Ro

### 2022 DENVER BRONCOS SCHEDULE

Cito

### PRESEASON (2-1)

Nato

Wk Day

WK.	Day	Date	Opponent	Site	Time/Score	IV/Rec.
1	Sat.	Aug. 13	DALLAS	Empower Field at Mile High	W, 17-7	1-0
2	Sat.	Aug. 20	at Buffalo	Highmark Stadium	L, 15-42	1-1
3	Sat.	Aug. 27	MINNESOTA	Empower Field at Mile High	W, 23-13	2-1
REG	ULAR	SEASON (	(2-3)			
Wk.	Day	Date	Opponent	Site	Time	TV/Rec.
1	Mon.	Sept. 12	at Seattle	Lumen Field	L, 16-17	0-1
2	Sun.	Sept. 18	HOUSTON	Empower Field at Mile High	W, 16-9	1-1
3	Sun.	Sept. 25	SAN FRANCISCO	Empower Field at Mile High	W, 11-10	2-1
4	Sun.	Oct. 2	at Las Vegas	Allegiant Stadium	L, 23-32	2-2
5	Thu.	Oct. 6	INDIANAPOLIS	Empower Field at Mile High	L, 9-12	2-3
6	Mon.	Oct. 17	at L.A. Chargers	SoFi Stadium	5:15 p.m. PDT	ESPN
7	Sun.	Oct 23	N.Y. JETS	Empower Field at Mile High	2:05 p.m. MDT	CBS*
8	Sun.	Oct. 30	at Jacksonville	Wembley Stadium (London)	1:30 p.m. GMT	ESPN+
9	Sun.	Nov. 6	BYE			
10	Sun.	Nov. 13	at Tennessee	Nissan Stadium	12:00 p.m. CST	CBS*
11	Sun.	Nov. 20	LAS VEGAS	Empower Field at Mile High	2:05 p.m. MST	FOX*
12	Sun.	Nov. 27	at Carolina	Bank of America Stadium	1:00 p.m. EST	FOX*
13	Sun.	Dec. 4	at Baltimore	M&T Bank Stadium	1:00 p.m. EST	CBS*
14	Sun.	Dec. 11	KANSAS CITY	Empower Field at Mile High	6:20 p.m. MST	NBC*
15	Sun.	Dec. 18	ARIZONA	Empower Field at Mile High	2:05 p.m. MST	FOX*
16	Sun.	Dec. 25	at L.A. Rams	SoFi Stadium	1:30 p.m. PST	CBS/NICK
17	Sun.	Jan. 1	at Kansas City	GEHA Field at Arrowhead Stadium	12:00 p.m. CST	CBS*
18	Sat./Sun	. Jan. 7/8	L.A. CHARGERS	Empower Field at Mile High	TBD	TBD^

\* - All NFL games scheduled Sundays from Weeks 5-18 are eligible to be moved due to the league's flexible scheduling format; ^ - For Week 18, two Saturday games and the Sunday night game will be announced no later than six days prior to Jan. 7.

# **ON THE AIRWAVES:**

**TELEVISION (ESPN)** 

Play-by-Play: Joe Buck Analyst: Troy Aikman Sideline: Lisa Salters

LOCAL RADIO (KOA - 850 AM/94.1 FM)

Play-by-Play: Dave Logan Analyst: Rick Lewis Sideline: Susie Wargin

**NATIONAL RADIO (WESTWOOD ONE)** 

Play-by-Play: Kevin Harlan Analyst: Kurt Warner

#### **QUICK HITS**

The Broncos own a 69-54-1 (.561) all-time record against the Chargers, including a 26-36 (.419) mark on the road. **See Page 3** 

General Manager **George Paton**, who was awarded the 2022 Best Draft Award in March, enters his second season with the Broncos. **See Page 5** 

Quarterback **Russell Wilson**, who has 296 passing touchdowns in his career, is four scores away from 300 in his career. **See Page 8** 

Quarterback **Russell Wilson** has totaled a combined 40,138 yards (net pass + rush), ranking him fourth among all QBs since 2012. **See Page 9** 

Running back **Melvin Gordon III** ranks second among all active running backs in scrimmage yards (8,678) and tied for third in total touchdowns (68) since 2015. **See Page 9** 

Wide receiver **Courtland Sutton**, who eclipsed the 3,000-yard career receiving yards plateau in Week 4 at Las Vegas, became the third-fastest Bronco to reach the mark in team history (54 games). **See Page 10** 

Wide receiver **Courtland Sutton** is off to the best start of his career after posting 24 receptions for 343 yards (14.3 avg.) with one touchdown through the first four games of the 2022 season. **See Page 10** 

Wide receiver **Jerry Jeudy** posted his third career 100-yard receiving game after recording four receptions for 102 yards (25.5 avg.) with one touchdown in Week 1 at Seattle. **See Page 10** 

After allowing just 18.9 points per game in 2021, the Broncos' defense has limited opponents to only 16.0 points per game through the first five weeks which is tied for the fourth-best mark in the NFL. **See Page 11** 

The Broncos' D, which led the league in red zone defense in consecutive seasons from 2019-20 ranks first in red zone efficiency in 2022 (27.3% — 3 TDs allowed in 11 opponent red zone trips). **See Page 11** 

Denver has recorded a league-leading nine forced fumbles through the first five weeks of the season. **See Page 11** 

Cornerback Pat Surtain II has posted the second-most passes defensed (18) in team history among players in their first 20 career games. See Page 13

Safety **Kareem Jackson** is 1-of-2 active defensive backs to accumulate 800+ tackles, 20+ interceptions and 100+ PDs since 2010. **See Page 14** 

Kicker **Brandon McManus** owns the second-highest FG% in team history (82.6) and ranks second in total points and field goals made. **See Page 15** 



#### **BRONCOS/CHARGERS TEAM COMPARISON (2022)**



# NFL Top 10 NFL Bottom 10



2-3	3-2

#### GENERAL

0 (T-17th) TURNOVER MARGIN (RK) +2 (T-7th) 30:58 (9th) TIME OF POSSESSION AVG. (RK) 29:52 (18th)

#### **OFFENSE**

	OFFENSE	
343.6 (18th)	NET YARDS PER GAME (RK)	390.4 (5th)
5.4 (18th)	YARDS PER PLAY (RK)	5.9 (8th)
15.0 (31st)	<b>POINTS PER GAME (RK)</b>	24.4 (9th)
112.6 (19th)	NET RUSHING YPG (RK)	99.2 (T-22nd)
231.0(19th)	<b>NET PASSING YPG (RK)</b>	291.2 (2nd)
3 (T-7th)	HAD INTERCEPTED (RK)	2 (T-3rd)
3 (T-16th)	FUMBLES LOST (RK)	2 (T-10th)
6 (T-10th)	GIVEAWAYS (RK)	4 (T-4th)
16 (26th)	SACKS ALLOWED (RK)	5 (T-1st)
30.6% (30th)	THIRD DOWN PCT. (RK)	39.1% (18th)
21.4% (32nd)	RED ZONE PCT. (RK)	52.4% (22nd)

#### **DEFENSE**

289.0 (3rd)	NET YARDS PER GAME (RK)	368.2 (23rd)
4.7 (6th)	YARDS PER PLAY (RK)	6.1 (28th)
16.0 (T-4th)	POINTS PER GAME (RK)	27.2 (30th)
112.4 (15th)	NET RUSHING YPG (RK)	130.4 (25th)
176.6 (1st)	<b>NET PASSING YPG (RK)</b>	237.8 (20th)
3 (T-18th)	INTERCEPTIONS (RK)	6 (T-6th)
3 (T-8th)	<b>FUMBLE RECOVERIES (RK)</b>	0 (T-31st)
6 (T-19th)	TAKEAWAYS (RK)	6 (T-19th)
17 (T-4th)	SACKS (RK)	11 (T-12th)
31.3% (7th)	THIRD DOWN PCT. (RK)	41.7% (19th)
27.3% (1st)	RED ZONE PCT. (RK)	57.9% (T-19th)

# SPECIAL TEAMS GROSS PUNTING AVG. (RK)

 40.8 (26th)
 NET PUNTING AVG. (RK)
 42.1 (16th)

 13.0 (4th)
 PUNT RETURN AVG. (RK)
 9.8 (T-11th)

 6.3 (10th)
 PUNT RETURN AVG. AGAINST (RK)
 4.0 (3rd)

17.0 (29th) KICKOFF RETURN AVG. (RK) 18.7 (26th) 21.4 (T-16th) KICKOFF RETURN AVG. AGAINST (RK) 22.0 (20th) 78.6% (24th) FIELD GOAL PCT. (RK) 88.9% (T-12th)

PENALTIES

46.0 (T-18th)

44 (T-31st) PENALTIES COMMITTED 25 (7th)
32 (T-10th) OPPONENT PENALTIES COMMITTED 26 (T-24th)

### BRONCOS/CHARGERS INDIVIDUAL COMPARISON (2022)

#### **BRONCOS CHARGERS PASSING YARDS** Herbert. . . . . . . . 1,478 Wilson . . . . . . . . . . . 1,254 **RUSHING YARDS** J. Williams\*.....204 Ekeler.....313 **RECEIVING YARDS** Sutton . . . . . . . . . . . . . . . . . 417 Williams......392 Ekeler.....214 **POINTS SCORED** McManus......37 Jeudy......12 Four Players ......6 Four Players.....12 **INTERCEPTIONS** Four Players.....1 **SACKS** Chubb . . . . . . . . . . . . 5.5 Mack . . . . . . . . . . . 5.0 Dre'Mont Jones....... 2.5 Bosa\* / Fox . . . . . . . . 1.5 Three Players . . . . . . 1.0 Gregory\* / D.J. Jones . . . 2.0 **DEFENSIVE TACKLES (PRESS BOX TOTALS)** K. Williams . . . . . . . . . . . . . 16 Paye / Speed . . . . . . . . . . 16 **KICKOFF RETURNS (AVG.)** Washington . . . . . . 6 (17.0) Carter....... 10 (19.1) Kelley . . . . . . . . . 1 (15.0) **PUNT RETURNS (AVG.)** Carter...... 6 (9.8) Washington . . . . . 11 (13.0) **FIELD GOALS** Hopkins . . . . . . . 5/6 (.833) McManus. . . . . . 11/14 (.786) Bertolet\* . . . . . 3/3 (1.000) PUNTS (GROSS / NET AVG.) Waitman . . . 26 (46.0 / 40.8) Scott . . . . 14 (44.0 / 42.1)

\* - Player not currently on active roster

44.0 (31st)



# **BRONCOS/CHARGERS REGULAR-SEASON SERIES BREAKDOWN**

Series Meetings: 124

**Broncos Record:** 69-54-1 (Home: 43-18-1 / Away: 26-36-0)

First Game: LAC 23, at Den. 19 (10/16/60) Last Game: at LAC 34, Den. 13 (1/2/22)

Current Streak: Lost 1

Longest Den. Win Streak: 7 (11/16/75 - 9/17/78)

Longest LAC Win Streak: 6 (12/22/63 - 10/30/66)

Last Den. Home Win: LAC 23, at Den. 9 (12/30/18)

Last Den. Road Win: Den. 20, at LAC 13 (10/6/19)

Last Den. Road Loss: at LAC 34, Den. 13 (1/2/22)

 Den. Shutouts:
 6x, last (10/2/88): Den. 12, at S.D. 0

 LAC Shutouts:
 4x, last (10/22/17): at L.A. 21, Den. 0

 Most Den. Points:
 50, (10/6/63): at Den. 50, S.D. 34

 Most LAC Points:
 58, (12/22/63): at S.D. 58, Den. 20

Total Den. Points: 2,634
Total LAC Points: 2,669
Average Den. Points: 21.2
Average LAC Points: 21.5

Largest Den. Win: 35, (12/21/97): at Den. 38, S.D. 3

Largest LAC Win: 38, 2x, last (10/7/07): S.D. 41, at Den. 3

Most Pts., Both Teams: 84, (10/6/63): at Den. 50, S.D. 34

Fewest Pts., Both Teams: 7, (10/7/79): at Den. 7, S.D. 0

# **BRONCOS/CHARGERS ALL-TIME RESULTS**

Season (Date)	W/L	Result	Site
1960 (10/16)	L	Los Angeles 23, @Denver 19	Bears Stadium
1960 (12/10)	L	@Los Angeles 41, Denver 33	Los Angeles Coliseum
1961 (10/29)	L	@San Diego 37, Denver 0	Balboa Stadium
1961 (11/12)	L	San Diego 19, @Denver 16	Bears Stadium
1962 (9/7)	W	@Denver 30, San Diego 21	Bears Stadium
1962 (11/4)	W	Denver 23, @San Diego 20	Balboa Stadium
1963 (10/6)	W	@Denver 50, San Diego 34	Bears Stadium
1963 (12/22)	L	@San Diego 58, Denver 20	Balboa Stadium
1964 (10/18)	L	@San Diego 42, Denver 14	Balboa Stadium
1964 (11/8)	L	San Diego 31, @Denver 20	Bears Stadium
1965 (9/11)	L	@San Diego 34, Denver 31	Balboa Stadium
1965 (11/7)	L	San Diego 35, @Denver 21	Bears Stadium
1966 (10/30)	L	@San Diego 24, Denver 17	Balboa Stadium
1966 (11/27)	W	@Denver 20, San Diego 17	Bears Stadium
1967 (10/22)	L	San Diego 38, @Denver 21	Bears Stadium
1967 (11/23)	L	@San Diego 24, Denver 20	Balboa Stadium
1968 (10/20)	L	@San Diego 55, Denver 24	San Diego Stadium
1968 (12/1)	L	San Diego 47, @Denver 23	Bears Stadium
1969 (11/2)	W	@Denver 13, San Diego 0	Bears Stadium
1969 (11/23)	L	@San Diego 45, Denver 24	San Diego Stadium
1970 (11/8)	L	@San Diego 24, Denver 21	San Diego Stadium
1970 (12/13)	T	@Denver 17, San Diego 17	Mile High Stadium
1971 (10/17)	W	@Denver 20, San Diego 16	Mile High Stadium
1971 (12/12)	L	@San Diego 45, Denver 17	San Diego Stadium
1972 (9/24)	L	@San Diego 37, Denver 14	San Diego Stadium
1972 (12/10)	W	@Denver 38, San Diego 13	Mile High Stadium
1973 (11/11)	W	@Denver 30, San Diego 19	Mile High Stadium
1973 (12/9)	W	Denver 42, @San Diego 28	San Diego Stadium
1974 (10/20)	W	@Denver 27, San Diego 7	Mile High Stadium
1974 (12/15)	L	@San Diego 17, Denver 0	San Diego Stadium
1975 (11/16)	W	Denver 27, @San Diego 17	San Diego Stadium
1975 (11/30)	W	@Denver 13, San Diego 10 (OT)	Mile High Stadium
1976 (10/3)	W	@Denver 26, San Diego 0	Mile High Stadium
1976 (11/14)	W	Denver 17, @San Diego 0	San Diego Stadium
1977 (11/13)	W	Denver 17, @San Diego 14	San Diego Stadium
1977 (12/11)	W	@Denver 17, San Diego 9	Mile High Stadium

BRONCOS/CHARGERS ALL-TIME RESULTS CONT
--

BRO	NCOS/	CHARGERS ALL-TIME RE	SULTS CONT.
1978 (9/17)	W	@Denver 27, San Diego 14	Mile High Stadium
1978 (10/8)	L	@San Diego 23, Denver 0	San Diego Stadium
1979 (10/7)	W	@Denver 7, San Diego 0	Mile High Stadium
1979 (12/17)	L	@San Diego 17, Denver 7	San Diego Stadium
1980 (9/21)	L	San Diego 30, @Denver 13	Mile High Stadium
1980 (11/9)	W	Denver 20, @San Diego 13	San Diego Stadium
1981 (9/27)	W	@Denver 42, San Diego 24	Mile High Stadium
1981 (11/29)	L	@San Diego 34, Denver 17	Jack Murphy Stadium
1982 (9/12)	L	San Diego 23, @Denver 3	Mile High Stadium
1982 (11/28)	L	@San Diego 30, Denver 20	Jack Murphy Stadium
1983 (10/23)	W	@Denver 14, San Diego 6	Mile High Stadium
1983 (11/27)	L	@San Diego 31, Denver 7	Jack Murphy Stadium
1984 (11/11)	W	@Denver 16, San Diego 13	Mile High Stadium
1984 (12/9)	W	Denver 16, @San Diego 13	Jack Murphy Stadium
1985 (11/3)	L	@San Diego 30, Denver 10	Jack Murphy Stadium
1985 (11/17)	W	@Denver 30, San Diego 24 (OT)	Mile High Stadium
1986 (10/12)	W	Denver 31, @San Diego 14	Jack Murphy Stadium
1986 (11/9)	L	San Diego 9, @Denver 3	Mile High Stadium
1987 (11/29)	W	Denver 31, @San Diego 17	Jack Murphy Stadium
1987 (12/27)	W	@Denver 24, San Diego 0	Mile High Stadium
1988 (9/11)	W	@Denver 34, San Diego 3	Mile High Stadium
1988 (10/2)	W	Denver 12, @San Diego 0	Jack Murphy Stadium
1989 (10/8)	W	@Denver 16, San Diego 10	Mile High Stadium
1989 (12/24)	L	@San Diego 19, Denver 16	Jack Murphy Stadium
1990 (11/11)	L	@San Diego 19, Denver 7	Jack Murphy Stadium
1990 (12/16)	W	@Denver 20, San Diego 10	Mile High Stadium
1991 (9/22)	W	@Denver 27, San Diego 19	Mile High Stadium
1991 (12/22)	W	Denver 17, @San Diego 14	Jack Murphy Stadium
1992 (9/13)	W	@Denver 21, San Diego 13	Mile High Stadium
1992 (10/25)	L	@San Diego 24, Denver 21	Jack Murphy Stadium
1993 (9/12)	W	@Denver 34, San Diego 17	Mile High Stadium
1993 (12/5)	L	@San Diego 13, Denver 10	Jack Murphy Stadium
1994 (9/4)	L	San Diego 37, @Denver 34	Mile High Stadium
1994 (10/23)	W	Denver 20, @San Diego 15	Jack Murphy Stadium
1995 (9/24)	L	@San Diego 17, Denver 6	Jack Murphy Stadium
1995 (11/19)	W	@Denver 30, San Diego 27	Mile High Stadium
1996 (10/6)	W	@Denver 28, San Diego 17	Mile High Stadium
1996 (12/22)	L	@San Diego 16, Denver 10	Jack Murphy Stadium
1997 (11/30)	W	Denver 38, @San Diego 28	Qualcomm Stadium
1997 (12/21)	W	@Denver 38, San Diego 3	Mile High Stadium
1998 (11/8)	W	@Denver 27, San Diego 10	Mile High Stadium
1998 (11/29)	W	Denver 31, @San Diego 16	Qualcomm Stadium
1999 (11/7)	W	Denver 33, @San Diego 17	Qualcomm Stadium
1999 (1/2)	L	San Diego 12, @Denver 6	Mile High Stadium
2000 (10/8)	W	Denver 21, @San Diego 7	Qualcomm Stadium
2000 (11/19)	W	@Denver 38, San Diego 37	Mile High Stadium
2001 (10/21)	L	@San Diego 27, Denver 10	Qualcomm Stadium
2001 (11/11)	W	@Denver 26, San Diego 16	INVESCO Field at Mile High
2002 (10/6)	W	@Denver 26, San Diego 9	INVESCO Field at Mile High
2002 (12/1)	L	@San Diego 30, Denver 27 (OT)	Qualcomm Stadium
2003 (9/14)	W	Denver 37, @San Diego 13	Qualcomm Stadium
2003 (11/16)	W	@Denver 37, San Diego 8	INVESCO Field at Mile High
2004 (9/26)	W	@Denver 23, San Diego 13	INVESCO Field at Mile High
2004 (12/5)	L	@San Diego 20, Denver 17	Qualcomm Stadium
2005 (9/18)	W	@Denver 20, San Diego 17	INVESCO Field at Mile High
2005 (12/31)	W	Denver 23, @San Diego 7	Qualcomm Stadium
2006 (11/19)	L	San Diego 35, @Denver 27	INVESCO Field at Mile Hig <b>h</b>
2006 (12/10)	L	@San Diego 48, Denver 20	Qualcomm Stadium
2007 (10/7)	L	San Diego 41, @Denver 3	INVESCO Field at Mile High
2007 (12/24)	L	@San Diego 23, Denver 3	Qualcomm Stadium
2008 (9/14)	W	@Denver 39, San Diego 38	INVESCO Field at Mile High
2008 (12/28)	L	@San Diego 52, Denver 21	Qualcomm Stadium
2009 (10/19)	W	Denver 34, @San Diego 23	Qualcomm Stadium
2009 (11/22)			initial translation of Mila High
2010 (11/22)	L L	San Diego 32 @Denver 3 @San Diego 35, Denver 14	INVESCO Field at Mile High Qualcomm Stadium



		<u> </u>	HARGERS ALL-TIME				
	2010 (1/2)	L	San Diego 33, @Denver 28	INVESCO Field at Mile High			
	2011 (10/9)	L	San Diego 29, @Denver 24	Sports Authority Field at Mile High			
	2011 (11/27)	W	Denver 16, @San Diego 13 (0				
	2012 (10/15)	W	Denver 35, @San Diego 24	Qualcomm Stadium			
	2012 (11/18)	W	@Denver 30, San Diego 23	Sports Authority Field at Mile High			
	2013 (11/10)	W	Denver 28, @San Diego 20	Qualcomm Stadium			
	2013 (12/12)	L	San Diego 27, @Denver 20	Sports Authority Field at Mile High			
	2014 (1/12)	W	@Denver 24, San Diego 17*	Sports Authority Field at Mile High			
	2014 (10/23)	W	@Denver 35, San Diego 21	Sports Authority Field at Mile High			
	2014 (12/14)	W	Denver 22, @San Diego 10	Qualcomm Stadium			
	2015 (12/6)	W	Denver 17, @San Diego 3	Qualcomm Stadium			
	2015 (1/3)	W	@Denver 27, San Diego 20	Sports Authority Field at Mile High			
	2016 (10/13)	L	@San Diego 21, Denver 13	Qualcomm Stadium			
	2016 (10/30)	W	@Denver 27, San Diego 19	Sports Authority Field at Mile High			
	2017 (9/11)	W		Sports Authority Field at Mile High			
				StubHub Center			
	2017 (10/22)	L	@Los Angeles 21, Denver 0				
	2018 (11/18)	W	Denver 23, @Los Angeles 22				
	2018 (12/30)	L	Los Angeles 23, @Denver 9	Broncos Stadium at Mile High			
	2019 (10/6)	W	Denver 20, @Los Angeles 13	Dignity Health Sports Park			
	2019 (12/1)	W	@Denver 23, Los Angeles 20				
	2020 (11/1)	W	@Denver 31, Los Angeles 30				
	2020 (12/27)	L	@Los Angeles 19, Denver 16	SoFi Stadium			
	2021 (11/28)	W	@Denver 28, Los Angeles 13	Empower Field at Mile High			
	2022 (1/2)	L	@Los Angeles 34, Denver 13	SoFi Stadium			
	*2013 AFC Divisi	onal Play	off				
í							
ı	2022	BRON	COS ASSISTANT C	OACHING STAFF			
ı							
I			(S) - Sideline; (B) - B	Booth			
I			OFFENSE				
ı	luctin ∩ut	tan (R)		Offensive Coordinator			
I							
ı	Zacii Azzai	IIII (0)		Wide Receivers			
I	Butch Barr	y (S)		Offensive Line			
I	Ramon Ch	inyour	ıg (B)	Quality Control			
ı	Zach Gross	si (B).		Quality Control			
I	Mateo Kan	nhiii (9	3)	Coaching Fellow			
ı	Klint Kuhia	L (C)	Dace	ing Game/Quarterbacks			
ı	laka Mara	lond (	ass	Tight Endo			
I	Jake More	ianu (a	>)	Tight Ends			
I	Ben Steele	(8)		Asst. Offensive Line			
I	Tyrone Wh	neatley	(S)	Running Backs			
ı			DEEENGE				
ı	Fiiro Evero	(2)	DEILITOE	Defensive Coordinator			
ı	Ole Adems	, (O)		Acet Defensive Deale			
I	Dan Audills	(D)		. Defensive CoordinatorAsst. Defensive Backs Sr. Defensive AssistantQuality Control Defensive Line Linebackers fensive/Special Projects			
J	Dom Cape	ıs (R).		or. Deletisive Assistant			
I	A.C. Carter	´ (B)		Quality Control			
I	Marcus Di	xon (S	)	Defensive Line			
I	Peter Hans	sen (Śʻ	Í	Linebackers			
ı	Rill Kollar	(S) ` '	Def	fensive/Special Projects			
ı	Chrictian E	Orkor	/C)	Dofoncivo Backe			
I							
I	Deallare I	Homb	SOII (B)	Goaciiiiig reliow			
I	Bert Watts	(S)		Coaching Fellow Outside Linebackers			
I			SPECIAL TEAMS	3			
I	Dwayne St	ukac (					
I	Miles Malle	unus (	ο)Ορι	ecial Teams Coordinator Assistant Special Teams			
I	wirke waiic						
١		COACHING SUPPORT STAFF					
I	Derek Hait	hoock	(S) A	ssistant to Head Coach			
J	Jarny Doch	nira /E	(3)	Saniar Accietant			
I	John Visim	ury (E	'/	Instructional Designation			
I	Join Vielra	ı (B)		. mstructional Designer			
١	Brad Miller	r (B)	Fo	Assistant to Head Coach Senior Assistant . Instructional Designer ootball Strategy Analyst			
١		<b>ST</b>	RENGTH AND CONDI	TIONING			
I	Loren Landow (S)Strength and Conditioning						
I	Diaband O	TONO (C	io (C) Assistant Ct	ength and Canditioning			
	ובל טוגווטום	jai dSC	iu (3) ASSISIAIII Əlf	ength and Conditioning			
I	1/0	(0)	\ \ \ \ \ \ \ \ \ \ \ \ \ \ \ \ \ \ \	المسمطاسم ما المسمم السمسم			

Korey Jones(S)...... Assistant Strength and Conditioning Pierre Ngo (S)..... Assistant Strength and Conditioning

BRONCOS/CHARGERS ALL-TIME RESULTS CONT

#### WHAT TO WATCH FOR VS. L.A. CHARGERS

#### TEAM (69-54-1 all-time record versus LAC; 26-36 on the road)

\*- Needs a win to improve to 70-54-1 (.564) overall and 27-36 (.429) on the road in the all-time series versus the L.A. Chargers.

#### TEAM (fewer than 200 net yards passing in 5 consecutive games)

\*- Needs one game with fewer than 200 net yards passing to become the first Broncos team since 1989 to allow 200 passing yards or less in six straight games in a single season.

#### OLB BRADLEY CHUBB (5.5 sacks through first 5 weeks)

\*- Needs 0.5 sacks to become the first Bronco since OLB Von Miller (2016) to record at least six sacks in the first six weeks of a season.

#### RB MELVIN GORDON III (68 career offensive touchdowns)

\*- Needs one touchdown to tie RB Ezekiel Elliott for the second-most offensive touchdowns (69) by a running back since 2015.

### K BRANDON MCMANUS (36 career 50+ yard FGs - reg. + postseason)

\*- Needs three more field goals of 50+ yards to tie Broncos Ring of Fame K Jason Elam for the most 50+ yard field goals made (reg. + postseason) in team history.

#### CB PAT SURTAIN II (18 career passes defensed)

\*- Needs two passes defensed to claim sole possession of fourth place for the most pass breakups by a Denver Bronco in his first two seasons with the team.

#### CB K'WAUN WILLIAMS (8 sacks since 2014)

\*- Needs 0.5 sacks to tie cornerbacks Desmond King II and Jourdan Lewis for the second-most sacks among all cornerbacks since 2014.

#### CB K'WAUN WILLIAMS (11 career forced fumbles)

\*- Needs one forced fumble to tie CB Marlon Humphrey for the third-most forced fumbles by an active DB since entering the league in 2014.

#### QB RUSSELL WILSON (296 TD passes)

\*- Needs four more touchdowns pass to tie Pro Football Hall of Fame quarterback John Elway for 13th-most in NFL history.

#### QB RUSSELL WILSON (296 TD passes)

\*- Needs four passing touchdowns to reach 300 for his career, becoming the fifth active QB to reach the milestone.

#### NFL SCHEDULE - WEEK 6

Thursday, Oct. 13 Washington at Chicago
Sunday, Oct. 16  N.Y. Jets at Green Bay
Monday, Oct. 17 Denver at L.A. Chargers 5:15 p.m. (PDT)



#### GEORGE PATON ENTERS SECOND YEAR AS BRONCOS GM



George Paton, who was named general manager of the Broncos on Jan. 13, 2021, is the club's 15th top personnel executive since the franchise's first year in 1960.

<b>Executive</b>	<u>Title</u>	Year(s)
Dean Griffing	General Manager	1960-61
Jack Faulkner	General Manager/Head Coach	1962-64
Fred Gehrke	Director of Player Personnel	1965-66
Lou Saban	General Manager/Head Coach	1967-71
John Ralston	General Manager/Head Coach	1972-76
Fred Gehrke	Vice President—General Manager	1977-80
Grady Alderman	General Manager	1981-82
Hein Poulus	Vice President—General Manager	1983
John Beake	General Manager	1984-98
Neal Dahlen	General Manager	1999-2001
Ted Sundquist	General Manager	2002-07
Jim Goodman	V.P. of Football Ops./Player Personnel	2008
Brian Xanders	General Manager	2009-10
John Elway	Exec. V.P. of Football Ops./GM	2011-20
George Paton	General Manager	2021-pres.

### **BRONCOS WIN 2022 BEST DRAFT AWARD**

Following General Manager George Paton's first season at the helm, the Broncos were awarded the 2022 Best Draft Award in March during the 13th annual Inside the League Combine Seminar.

Capturing 31 percent of the 2022 vote, the Broncos edged five other teams (Kansas City, L.A. Chargers, Miami, New England, Pittsburgh) who were named finalists. Denver became just the second AFC club to garner the honor since its inception in 2017.

Cornerback Pat Surtain II (Rd. 1, Pick 9) and running back Javonte Williams (Rd. 2, Pick 35) headlined Paton's first draft class and were named to the Pro Football Writers of America All-Rookie Team. In total, the Broncos' 2021 rookie class appeared in 99 games (42 starts), logging nearly 3,500 combined snaps on offense and defense.

#### **DENVER'S 2021 DRAFT CLASS**

<u>Player</u>	Pos.	Rd. (Ovr	.) School
Pat Surtain II	CB	1 (9)	Alabama
Javonte Williams	RB	2 (35)	North Carolina
Quinn Meinerz	С	3 (98) Wi	sconsin-Whitewater
Baron Browning	LB	3 (105)	Ohio State
Caden Sterns	S	5 (152)	Texas
Jamar Johnson	S	5 (164)	Indiana
Seth Williams	WR	6 (219)	Auburn
Kary Vincent Jr.	CB	7 (237)	LSU
Jonathan Cooper	OLB	7 (239)	Ohio State
Marquiss Spencer	DE	7 (253)	Mississippi State

#### 2022 BRONCOS ROOKIE DRAFT CLASS

Denver's second draft under General Manager George Paton saw Denver make a total of nine selections, with six of the nine picks used on defensive players. For just the 12th time in team history—and third since 2000—the Broncos were without a first-round draft selection.

#### **DENVER'S 2022 DRAFT CLASS**

Player	Pos.	Rd. (Ovr.)	School
Nik Bonitto	OLB	2 (64)	Oklahoma
Greg Dulcich	TE	3 (80)	UCLA
Damarri Mathis	CB	4 (115)	Pittsburgh
Eyioma Uwazurike	DE	4 (116)	Iowa State
Delarrin Turner-Yell	S	5 (152)	Oklahoma
Montrell Washington	WR	5 (162)	Samford
Luke Wattenberg	С	5 (162)	Washington
Matt Henningsen	DT	6 (206)	Wisconsin
Faion Hicks	CB	7 (232)	Wisconsin

#### PATON FILLS OUT BRONCOS ROSTER

The Broncos' 2022 53-man roster features 18 players (34.0%) who are new to the team.

#### **NEW PLAYERS ON DENVER'S 53-MAN ROSTER**

How Acquired	<u>Total</u>
NFL Draft	7
College Free Agency	1
Veteran Free Agency	8
Trade	1
Waivers	1
TOTALS	18

#### **NEW VETERAN PLAYERS ON DENVER'S 53-MAN ROSTER**

<u>Player</u>	Pos.	Exp.	How Acq.	Prev. Team
D.J. Jones	DT	6	UFA (S.F.)	San Francisco
Jonathan Kongbo	OLB	1	FA	CFL
Darius Phillips	CB	5	FA (L.V.)	Las Vegas
Latavius Murray	RB	10	FA (N.O.)	New Orleans
Alex Singleton	ILB	4	UFA (Phi.)	Philadelphia
Eric Tomlinson	TE	7	UFA (Bal.)	Baltimore
Billy Turner	0L	9	UFA (G.B.)	Green Bay
Corliss Waitman	Р	2	W (Pit.)	Pittsburgh
K'Waun Williams	CB	8	UFA (S.F.)	San Francisco
Russell Wilson	QB	11	T (Sea.)	Seattle

#### **ROOKIE PLAYERS ON DENVER'S 53-MAN ROSTER**

Player	Pos.	Rd. (Ovr.)	School
Nik Bonitto	OLB	2 (64)	Oklahoma
Matt Henningsen	DE	6 (206)	Wisconsin
Damarri Mathis	CB	4 (115)	Pittsburgh
Delarrin Turner-Yell	S	5 (152)	Oklahoma
Eyioma Uwazurike	DL	4 (116)	Iowa State
Jalen Virgil	WR	CFA	Appalachian State
Montrell Washington	WR	5 (162)	Samford
Luke Wattenberg	С	5 (171)	Washington



### HACKETT IN FIRST SEASON AS HEAD COACH

Nathaniel Hackett was named the 18th head coach in franchise history on Jan. 28, 2022.

Below is a look at the overall records (regular season and playoffs) for all of Denver's head coaches in the club's 62-year history.

#### **BRONCOS ALL-TIME HEAD COACHES' OVERALL RECORDS**

DITORIOGO /ILL	DITORIOGO NEL TIME HEND CONOTI				U		
Head Coach	Years	W	L	T	Pct.		
Frank Filchock	1960-61	7	20	1	.268		
Jack Faulkner	1962-64	9	22	1	.297		
Mac Speedie*	1964-66	6	19	1	.250		
Ray Malavasi*	1966	4	8	0	.333		
Lou Saban	1967-71	20	42	3	.331		
Jerry Smith*	1971	2	3	0	.400		
John Ralston	1972-76	34	33	3	.507		
Red Miller	1977-80	42	25	0	.627		
Dan Reeves	1981-92	117	79	1	.596		
Wade Phillips	1993-94	16	17	0	.485		
Mike Shanahan	1995-2008	146	91	0	.616		
Josh McDaniels	2009-10	11	17	0	.393		
Eric Studesville*	2010	1	3	0	.250		
John Fox	2011-14	49	22	0	.690		
Gary Kubiak	2015-16	24	11	0	.686		
Vance Joseph	2017-18	11	21	0	.344		
Vic Fangio	2019-21	19	30	0	.388		
Nathaniel Hackett	2022-present	2	3	0	.400		
	*Interim Head Coach						

# HACKETT'S YEAR-BY-YEAR COACHING BREAKDOWN

Year	Position	Team/Schoo				Pos	tseason
2003	Asst. to Coordinators	Stanford	4-7				
2004	Asst. to Coordinators	Stanford	4-7				
2005	Specialists Coach	Stanford	5-5				
2006	Offensive QC	Tampa Bay	4-12	2			
2007	Offensive QC	Tampa Bay	9-7			Playo	ffs (0-1)
2008	Offensive QC	Buffalo	7-9				
2009	Offensive QC	Buffalo	6-10	)			
2010	QBs/Passing Game/TEs	Syracuse	8-5		Pinstr	ipe Bo	wl (1-0)
2011	Offensive Coord./TEs	Syracuse	5-7				
2012	Offensive Coord./TEs	Syracuse	8-5		Pinstr	ipe Bo	wl (1-0)
2013	Offensive Coordinator	Buffalo	6-10	)			
2014	Offensive Coordinator	Buffalo	9-7				
2015	Quarterbacks	Jacksonville	5-1				
2016	QBs/Offensive Coord.	Jacksonville	3-13	3			
2017	Offensive Coordinator	Jacksonville	10-6	3		Playo	ffs (2-1)
2018	Offensive Coordinator	Jacksonville	5-1				
2019	Offensive Coordinator	Green Bay	13-3	3		Playo	ffs (1-1)
2020	Offensive Coordinator	Green Bay	13-3	3		Playo	ffs (1-1)
2021	Offensive Coordinator	Green Bay	13-4	1		Playo	ffs (0-1)
2022	Head Coach	Denver	2-3				
		TOTALS 1	145-150-0	(.492	2)	6-	5 (.546)
BREA	(DOWN OF NATHANIEL	. HACKETT'S	RECORI	CO/	ACHIN	G F0(	OTBALL
<u>Categ</u>				W	<u>L</u>	<u>T</u>	Pct.
	r season record as an N		h	2	3	0	.400
	ason record as an NFL h			0	0	0	_
Overal	record as an NFL head	coach		2	3	0	.400
Regula	r season record as an N	FL assistant o	coach	103	106	0	.493
Postse	ason record as an NFL a	ssistant coac	h	4	5	0	.444
Overall record as an NFL assistant coach					111	0	.491
Overal	Overall record as an NFL coach				114	0	.489
Regula	r season record as a col	legiate assista	ant coach	34	36	0	.486
Postse	ason record as a collegia	ate assistant o	coach	2	0	0	1.000
Overal	record as a collegiate as	ssistant coach	1	36	36	0	.500
<b>Overal</b>	I record coaching footb	all		145	150	0	.492

#### HACKETT OFFENSES TOP 10 IN POINTS IN 3 OF LAST 5 YEARS



Broncos Head Coach Nathaniel Hackett has overseen some of the top offenses in the NFL over the last five seasons, dating back to 2017 as the offensive coordinator for the Jacksonville Jaguars.

Since 2017, his offenses have ranked in the top 10 of the NFL in both points and total yards in three of the last five seasons. The 2020 Green Bay offense posted the highest scoring average (31.8) while totaling the fifth-most yards per contest (389.0).

#### NATHANIEL HACKETT PREVIOUS TOP OFFENSES

<u>Year</u>	Team	Yards	Rank	Points	<u>Rank</u>
2017	Jacksonville	365.9	8th	26.1	5th
2020	Green Bay	389.0	5th	31.8	1st
2021	Green Bay	365.6	10th	26.5	10th

#### DECADES OF SUCCESS



The Broncos are in their seventh decade of professional football, looking to build off a body of work that ranks as the most consistent in the NFL in terms of winning over the last four decades.

Denver is one of just four teams to record three 90+ win decades since 1960. The Broncos finished one win shy of 90 victories in the 2010s to rank tied for eighth in the league during that span.

#### BRONCOS REGULAR-SEASON RECORD BY DECADE. SINCE 1960

<u>Decade</u>	W	L	T	Pct.	Playoff Berths	Win Rk.
1960s	39	97	4	.287	0	22nd
1970s	75	64	5	.539	3	8th
1980s	93	58	1	.615	5	4th
1990s	94	66	0	.588	5	7th
2000s	93	67	0	.581	4	6th
2010s	89	71	0	.556	5	T-8th
2020s	14	24	0	.368	0	25th
TOTALS	497	447	10	.526	22	9th

# MOST DECADES WITH 90+ REGULAR SEASON WINS, SINCE 1960

	Team	90+ Win Dec	<u>ades</u> <u>Decades (Win Total)</u>
1.	Green Bay	4 19	960s (96), 1990s (93), 2000s (95), 2010s (102)
	Pittsburgh	4 19	70s (99), 1990s (93), 2000s (103), 2010s (102)
3.	Denver	3	1980s (93), 1990s (94), 2000s (93)
	Miami	3	1970s (104), 1980s (94), 1990s (95)



#### BRONCOS RANK SECOND IN SUPER BOWL APPEARANCES

Denver's eight Super Bowl appearances are tied for the second most in NFL history.

#### MOST SUPER BOWL APPEARANCES, NFL HISTORY

	Team	No.
1.	New England	11
2.	Denver	8
	Dallas	8
	Pittsburgh	8
5.	San Francisco	6

#### **DENVER BRONCOS SUPER BOWL SEASONS/RESULTS**

	22.112.11 2.10.11000 001 2.11 20.112 02.100.110, 112.002.10							
Season	Coach	Opponent	Result					
1977	Red Miller	Dallas	L, 27-10					
1986	Dan Reeves	N.Y. Giants	L, 39-20					
1987	Dan Reeves	Washington	L, 42-10					
1989	Dan Reeves	San Francisco	L, 55-10					
1997	Mike Shanahan	Green Bay	W, 31-24					
1998	Mike Shanahan	Atlanta	W, 34-19					
2013	John Fox	Seattle	L, 43-8					
2015	Gary Kubiak	Carolina	W, 24-10					

#### THREE WINS AWAY FROM 500

The Broncos own a 497-447-10 (.526) all-time record, including a 298-174-7 (.631) mark at home. Denver, which is three wins away from 500 in team annals, would be the 16th NFL franchise to reach that milestone and the ninth since its inception in 1960.

Denver's 497 regular-season victories ranks ninth since 1960, while its 298 wins at home are tied for fifth.

#### **TOTAL WINS, REGULAR SEASON, SINCE 1960**

Team	GP	Wins	Losses	Ties	Pct.
Pittsburgh	952	542	399	11	.576
Dallas	952	542	404	6	.573
Green Bay	952	537	400	15	.572
New England	954	531	414	9	.562
Kansas City	954	511	431	12	.542
Minnesota	940	507	422	11	.546
Indianapolis	952	504	441	7	.533
San Francisco	952	501	440	11	.532
Denver	954	497	447	10	.526

#### TOTAL HOME WINS, REGULAR SEASON, SINCE 1960

Team	GP	Wins	Losses	Ties	Pct.
Pittsburgh	476	317	154	5	.672
Green Bay	476	313	155	8	.667
Dallas	476	300	172	4	.636
Minnesota	471	299	168	4	.640
New England	476	298	172	6	.634
Denver	479	298	174	7	.631

#### HOME SELLOUT STREAK

Denver owns the NFL record sellout streak (427 games) for a single city. The streak, which includes 405 regular-season games and 22 playoff contests, began in Week 1 of the 1970 season.

# LONGEST CURRENT HOME SELLOUT STREAKS IN A SINGLE CITY (INCLUDES POSTSEASON)

Team Date Started (Opponent)		Streak
1. Denver	Sept. 27, 1970 (vs. Pittsburgh)	427
<ol><li>Pittsburgh</li></ol>	Sept. 17, 1972 (vs. Oakland)	418
3. N.Y. Giants	Sept. 15, 1974 (vs. Washington)	384
4. Green Bay	Oct. 2, 1960 (vs. Detroit)	381*

\*Does not include 107 home games played in Milwaukee between 1960-94 #Note excludes games played without fans due to COVID-19. Games with sold-out limited capacity are included. The Broncos sold out all eight regular-season home games prior to the season as well as each of the games played with limited fan capacity (approx. 5.700 seats in Home Games 2-5).

#### **DENVER OWNS MOST AFC WEST CROWNS**

Denver has won 15 AFC West titles to represent the most among division members.

#### **MOST AFC WEST DIVISION TITLES**

Team	No.
1. Denver	15
2. Kansas City	12
3. Oakland / Las Vegas	12
4. S.D. / L.A. Chargers	10
5. Seattle	2

#### **BRONCOS COLLEGE FREE AGENT HISTORY**

In 18 of the last 19 years, at least one rookie college free agent has made the Broncos' active roster out of training camp for the first week of the regular season.

In 2022, wide receiver Jalen Virgil made Denver's Week 1 roster to give the Broncos 26 such players since 1997.

Among Denver's key CFA signings are three-time Pro Bowl cornerback Chris Harris Jr. (2011) from the University of Kansas, inside linebacker Alexander Johnson (2018) from the University of Tennessee and outside linebacker Malik Reed (2019) from the University of Nevada.

# COLLEGE FREE AGENTS TO MAKE DENVER'S 53-MAN ROSTER OUT OF TRAINING CAMP, SINCE 1997

Year	Player	College
1997	DT David Richie	Washington
1998	DE Cyron Brown	Western Illinois
2002	CB Lenny Walls	Boston College
2004	CB Roc Alexander	Washington
2005	TE Wesley Duke	Mercer
2006	RB Mike Bell	Arizona
2007	RB Selvin Young	Texas
2008	P Brett Kern	Toledo
2008	T Tyler Polumbus	Colorado
2008	ILB Wesley Woodyard	Kentucky
2009	DL Chris Baker	Hampton
2010	CB Cassius Vaughn	Mississippi
2011	CB Chris Harris	Kansas
2012	LS Aaron Brewer	San Diego State
2012	LB Steven Johnson	Kansas
2013	RB C.J. Anderson	California
2014	WR Isaiah Burse	Fresno State
2014	RB Juwan Thompson	Duke
2016	NT Kyle Peko	Oregon State
2017	S Jamal Carter	Miami
2018	ILB Alexander Johnson	Tennessee
2018	RB Phillip Lindsay	Colorado
2019	OLB Malik Reed	Nevada
2020	CB Essang Bassey	Wake Forest
2021	OLB Andre Mintze	Vanderbilt
2022	WR Jalen Virgil	Appalachian State

#### A YEAR FULL OF TRAVEL

Over the course of 17 regular-season games during the 2022 season, the Denver Broncos will travel more than 27,000 miles and cross 30+ time zones. The club's total mileage (27,398) and time zones (32), respectively, are the second most behind only the Seattle Seahawks.

Conversely, the Pittsburgh Steelers will travel the fewest miles (6,442) among the league's 32 teams and will not have to leave the eastern time zone all year.

#### TEAM TRAVEL NEL 2022

I LAW	!!!/\VLL, !\! L, /	LULL
Team	Total Mileage	Time Zones
Seattle	29,446	34
Denver	27,398	32
Jacksonville	25,534	22
Miami	25,178	14
New Orleans	24.976	30



#### BRONCOS LEAD NFL IN COMPLETIONS OF 25+ YARDS

Through the first five weeks of the 2022 NFL season, Denver is tied for the league lead in completions of 25 or more yards (15). The Broncos 15 such completions in Weeks 1-5 are also tied for the second most in a single season in franchise history, trailing only the 2010 team (19).

#### MOST COMPLETIONS, 25+ YARDS, NFL, 2022

Rk	.Team	Cmp.	25+ Yds.	Pct.
1.	Denver	101	15	14.9
	Detroit	112	15	13.4
3.	Buffalo	135	14	10.4
	Washington	132	14	10.6
5.	Kansas City	126	13	9.7

# MOST COMPLETIONS, 25+ YARDS, WEEKS 1-5, TEAM HISTORY

Rk. Year	Cmp.	25+ Yds.	Pct.
1. 2010	141	19	13.5
2. 2022	101	15	14.9
2013	152	15	9.9
4. 2008	125	14	11.2
5. 2012	130	13	10.0

#### A PROVEN WINNER



On March 16, 2022, the Denver Broncos acquired quarterback Russell Wilson and a 2022 fourth-round draft selection from the Seattle Seahawks in exchange for two first-round draft picks (2022, '23), two second-round selections (2022, '23), a fifth-round pick (2022), tight end Noah Fant,

defensive end Shelby Harris and quarterback Drew Lock.

Since entering the league in 2012, Wilson has recorded 115 wins (reg. + postseason), the second-most among quarterbacks behind only Tom Brady.

MOST QB WINS, REG. + POSTSEASON, SINCE 2012

Rk.	Player	Team	Games	Wins	Losses	Pct.
1.	Tom Brady	N.E. / T.B.	187	141	46	.754
2.	Russell Wilson	Sea. / Den.	179	115	64	.643
3.	Aaron Rodgers	G.B.	164	108	56	.659
4.	Ben Roethlisberger	Pit.	144	89	55	.618
5.	Drew Brees	N.O.	142	84	58	.592

### **WILSON SECOND IN GAMES PLAYED SINCE 2012**

Broncos quarterback Russell Wilson has been one of the most durable players at his position since making his NFL debut in 2012. He's played and started 179 games in his career (reg. + postseason), trailing only Tom Brady (187) for the most by a QB in that span.

TOTAL GAMES PLAYED, REG. + POSTSEASON, QBs, SINCE 2012

Rk	. Player	Team	Games	
1.	Tom Brady	N.E. / T.B.	187	
2.	Russell Wilson	Sea. / Den.	179	
3.	Matt Ryan	Atl. / Ind.	172	
4.	Aaron Rodgers	G.B.	164	
	Matthew Stafford	Det. / LAR	164	

#### **WILSON 14TH ON ALL-TIME PASSING TD LIST**



Quarterback Russell Wilson connected with tight end Eric Saubert on a 22-yard, game-winning touchdown reception in the fourth quarter against Houston in Week 2. The touchdown represented the 294th of Wilson's career, tying him with quarterback Carson Palmer for 14th on the NFL's all-time passing touchdowns list.

Wilson, who now has 296 passing touchdowns, is four scores away from 300 in his career. His 300th touchdown will tie him with Pro Football Hall of Fame quarterback John Elway for 13th all-time.

#### MOST PASSING TOUCHDOWNS, REGULAR SEASON, NFL HISTORY

Rk.	Player	Years	<u>TDs</u>
1.	Tom Brady*	2000-pres.	631
2.	Drew Brees	2011-20	571
3.	Peyton Manning+	1998-2015	539
4.	Brett Favre+	1991-2010	508
5.	Aaron Rodgers*	2005-pres.	457
6.	Philip Rivers	2004-20	421
7.	Dan Marino+	1983-99	420
8.	Ben Roethlisberger	2004-21	418
9.	Matt Ryan*	2008-pres.	372
10.	Eli Manning	2004-19	366
11.	Fran Tarkenton+	1961-78	342
12.	Matthew Stafford*	2009-pres.	328
13.	John Elway+	1983-98	300
14.	Russell Wilson*	2012-pres.	296

\* = active players; + = Pro Football Hall of Fame

#### WILSON'S PASSER RATING CONSISTENLY OVER 100

Since entering the league in 2012, Wilson has recorded the most regular-season games with a passer rating of 100.0 or higher (85) among all NFL signal callers. In that same span, only five quarterbacks have reached 70 such games.

For his career, Wilson has totaled a 101.1 career passer rating. He is 1-of-4 passers in NFL history to total a career



passer rating of 100 or higher, trailing only Patrick Mahomes (106.0), Deshaun Watson (104.5) and Aaron Rodgers (104.3).

#### **GAMES WITH PASSER RATING OF 100.0 OR HIGHER, SINCE 2012**

KK.	Player	ream	Games
1.	Russell Wilson	Sea. / Den.	85
2.	Aaron Rodgers	G.B.	79
3.	Tom Brady	N.E. / T.B.	78
4.	Drew Brees	N.O.	77
5.	Matt Ryan	Atl. / Ind.	72

#### CAREER PASSER RATING OF 100.0 OR HIGHER, SINCE 2012

Rk.	Player	Team	Rtg
1.	Patrick Mahomes	K.C.	106.1
2.	Deshaun Watson	Hou.	104.5
3.	Aaron Rodgers	G.B.	104.3
4.	Russell Wilson	Sea. / Den.	101.1



#### WILSON RACKING UP THE YARDS



During his first 11 seasons in the NFL, quarterback Russell Wilson has totaled a combined 40,138 yards, placing him among the league's leaders in total yards over that span. Since 2012, Wilson has posted 35,376 net passing yards and ranks second with 4,762rushing yards among all signal callers.

#### **TOTAL YARDS, QBs, SINCE 2012**

<b>Players</b>	Teams	Net Pass Yds.	Rush Yds.	Total Yds.
Matt Ryan	Atl. / Ind.	44,252	1,123	45,375
Tom Brady	N.E. / T.B.	44,195	401	44,596
Matthew Stafford	Det. / LAR	41,053	1,054	42,107
Russell Wilson	Sea. / Den	ı. <b>35</b> ,376	4,762	40,138
Aaron Rodgers	G.B.	36,747	2,198	38,945

### **WILSON EXCELS IN BRONCOS DEBUT**

Quarterback Russell Wilson excelled in his first regular-season game with the Broncos, completing 29-of-42 passes (69.0%) for 340 yards with one touchdown (101.3 rtg). Wilson's 29 completions are the most in a Broncos debut among 54 quarterbacks, while his 340 passing yards ranks second for a QB in his first career start with the team.

### MOST COMPLETIONS, BRONCOS DEBUT, TEAM HISTORY

<u>Player</u>	Date	Орр.	Att.	Cmp.	%	Yds.	TD	Int.	Rtg.
<b>Russell Wilson</b>	9/12/22	at Sea.	42	29	69.0	340	1	0	101.3
Case Keenum	9/9/18	vs. Sea.	39	25	64.1	329	3	3	84.2
Brian Griese	9/13/99	vs. Mia.	40	24	60.0	270	3	0	105.2
Paxton Lynch	10/9/16	vs. Atl.	35	23	65.7	223	1	1	81.0
Ken Karcher	10/4/87	vs. Hou.	40	22	55.4	226	1	2	59.0

#### **GORDON III IN ELITE COMPANY SINCE 2015**

Since running back Melvin Gordon III signed with the Broncos prior to the 2020 season, he has accumulated 2,566 scrimmage yards (2,097 rush / 469 rec.) to go along with 21 touchdowns (18 rush / 3 rec.).



For his career, Gordon III has totaled 8,679 scrimmage yards, ranking him second among active NFL running backs since he entered the league in 2015.

#### YARDS FROM SCRIMMAGE. ACTIVE NFL RUNNING BACKS. SINCE 2015

Rk.	Player (Tm.)	Rushing	Receiving	Total
1.	Ezekiel Elliott (Dal.)	7,691	2,271	9,962
2.	Melvin Gordon III (LAC / Den.)	6,337	2,342	8,678
3.	Derrick Henry (Ten.)	7,205	967	8,172
4.	Alvin Kamara (N.O.)	4,441	3,373	7,814
5.	Mark Ingram (N.O / Bal. / Hou.)	5.596	1.786	7,382

#### **GORDON III FREQUENTLY FINDS PAY DIRT**

Selected by the Chargers in the first round (15th overall) of the 2015 NFL Draft, running back Melvin Gordon III has totaled 68 career touchdowns (54 rushing / 14 receiving). Among active running backs over the last seven seasons (2015-pres.), Gordon's 54 rushing touchdowns rank third and his 68 total scores are tied for the third-highest total in that span.

#### TOTAL TOUCHDOWNS, ACTIVE NFL RUNNING BACKS, SINCE 2015

Rk	. Player (Tm.)	Rush TDs	Rec. TDs	<u>Total</u>
1.	Derrick Henry (Ten.)	70	3	73
2.	Ezekiel Elliott (Dal.)	57	12	69
3.	Melvin Gordon III (LAC / Den.	) 54	14	68
	Alvin Kamara (N.O.)*	47	20	68
5.	Mark Ingram II (N.O / Bal. / Ho	ou.) 45	10	55
	Aaron Jones (G.B.)	42	13	55
	*Kamara has one kickoff return	n TD		

# GORDON III ECLIPSES 2,000 RUSHING YARDS AS A DENVER BRONCO



Broncos running back Melvin Gordon III recorded 10 rushes for 47 yards (4.7 avg.) in the team's Week 2 contest against Houston, giving him over 2,000 rushing yards during his three seasons (2020-pres.) in Denver. He is now 1-of-14 players to rush for at least 2,000 as a member for the Denver Broncos.

In 36 career games with Denver, Gordon has totaled 470 rushes for 2,097 yards (4.5 avg.) with 18 scores.

#### PLAYERS WITH 2,000+ RUSHING YARDS, TEAM HISTORY

Rk. Player	Games	Rushes	Yds.	Avg.	TDs
<ol> <li>Terrell Davis</li> </ol>	78	1,655	7,607	4.6	60
<ol><li>Floyd Little</li></ol>	117	1,641	6,323	3.9	43
<ol><li>Sammy Winder</li></ol>	127	1,495	5,427	3.6	39
<ol><li>Otis Armstrong</li></ol>	96	1,023	4,453	4.4	25
<ol><li>Mike Anderson</li></ol>	74	865	3,822	4.4	36
6. Knowshon Moreno	60	845	3,468	4.1	26
7. John Elway	234	774	3,407	4.4	33
8. Clinton Portis	29	563	3,099	4.4	29
9. C.J. Anderson	58	693	3,051	4.4	20
10. Jon Keyworth	95	699	2,653	3.8	22
11. Tatum Bell	49	525	2,591	4.9	15
12. Phillip Lindsay	42	534	2,550	4.8	17
13. Bobby Humphrey	35	593	2,386	4.0	14
14. Melvin Gordon III	36	470	2,097	4.5	18

#### MURRAY FIFTH IN RUSHING YARDS AMONG ACTIVE RBs

Running back Latavius Murray, who the Broncos signed from New Orleans' practice squad on Oct. 4, has registered 1,321 rushes for 5,449 yards (4.2 avg.) with 50 touchdowns during his career. Murray's 5,549 rushing yards ranks fifth among active running backs and he is 1-of-5 current ball carriers with 50 or more career TDs.

#### MOST RUSHING YARDS. ACTIVE RUNNING BACKS

Rk.	Player	Games	Rushes	Yds.	Avg.	<b>TDs</b>
1.	Mark Ingram II	151	1,793	8,022	4.5	65
2.	Ezekiel Elliott	93	1,731	7,691	4.4	57
3.	Derrick Henry	91	1,505	7,205	4.8	70
4.	Melvin Gordon III	103	1,529	6,337	4.1	54
<b>5</b> .	Latavius Murray	123	1,321	5,549	4.2	<b>50</b>



#### SUTTON AMONG AFC LEADERS IN RECEIVING YARDS

Through the first five games of the 2022 NFL season, wide receiver Courtland Sutton has totaled 29 receptions for 417 yards (14.4 avg.) with one touchdown. His 417 receiving yards ranks third in the AFC and tied for sixth in the NFL.

#### MOST RECEIVING YARDS, AFC WIDE RECEIVERS, 2022

Rk.	Player	Team	Rec.	Yds.	Avg.	TDs
1.	Tyreek Hill	Mia.	38	524	13.8	2
2.	Stefon Diggs	Buf.	39	508	13.0	5
3.	<b>Courtland Sutton</b>	Den.	29	417	14.4	1
4.	Davante Adams	L.V.	29	414	14.3	5
5.	Jaylen Waddle	Mia.	24	404	16.8	3

#### MR. 3.000

Wide receiver Courtland Sutton tallied five receptions for 52 yards (10.4 avg.) with one touchdown in Denver's Week 4 contest at Las Vegas. With the performance, Sutton surpassed the 3,000-yard receiving plateau in just 54 career games played.



Sutton became the third-fastest Bronco to eclipse 3,000 career receiving yards, behind only wide receiver Demaryius

Thomas (46 games) and wide receiver Brandon Marshall (49 games). He is the 15th Bronco all time to record at least 3,000 receiving yards in team history.

For his career, Sutton has posted 204 receptions for 3,075 yards (15.1 avg.) with 13 touchdowns.

#### FASTEST PLAYERS TO 3,000 CAREER RECEIVING YARDS,

### **BRONCOS HISTORY**

Rk	. Player	Games	Rec.	Yds.	Avg.	<u>TDs</u>
1.	Demaryius Thomas	46	203	3,061	15.1	25
2.	Brandon Marshall	49	238	3,027	12.7	16
3.	<b>Courtland Sutton</b>	54	199	3,001	15.1	13
4.	Eric Decker	61	218	3,043	14.0	32
5.	Vance Johnson	61	219	3,040	13.9	19

#### **BIG-PLAY COURT**



Broncos wide receiver Courtland Sutton has recorded 294 receptions for 3,075 yards (15.1 avg.) with 13 touchdowns since being drafted by the club in the second round (40th overall) of the 2018 NFL Draft. During his career, Sutton has totaled 41 "big plays," resulting in gains of 25 yards or more.

Sutton's 41 big plays rank ninth in the

league and are the third most among AFC wide receivers since the start of 2018.

# MOST "BIG PLAYS" (25+ YARDS), AFC WIDE RECEIVERS, SINCE 2018

Rk	. Player	Team	Rec.	Yds.	Avg.	TDs	25+
1.	Tyreek Hill	K.C. / Mia.	381	5,378	14.1	45	58
2.	Mike Williams	LAC	244	3,959	16.2	28	43
3.	<b>Courtland Sutton</b>	Den.	204	3,075	15.1	13	41
4.	Jarvis Landry	Mia. / Cle. / N.O.	288	3,560	12.4	15	32
5.	T.Y. Hilton	Ind.	200	2,864	14.3	19	30

#### SUTTON COLLECTS FIFTH 100-YARD RECEIVING GAME

Broncos wide receiver Courtland Sutton collected the fifth 100-yard receiving game of his career after recording seven receptions for 122 yards (17.4 avg.) in Denver's Week 2 game against Houston. The 122 receiving yards are the second most in his career, while the seven catches were tied his third-highest output in a single game.



Sutton set a career high in receptions (9) and receiving yards (159) at Jacksonville in Week 2 of the 2021 campaign.

### **COURTLAND SUTTON 100-YARD RECEIVING GAMES**

Opp. (Date)	Rec.	Yds.	Avg.	TDs
vs. Hou. (9/18/22)	7	122	17.4	0
at Pit. (10/10/21)	7	120	17.1	1
at Jac. (9/19/21)	9	159	17.7	0
at Min. (11/17/19)	5	113	22.6	0
at Oak. (9/9/19)	7	120	17.1	0

### JEUDY ECLIPSES 100 RECEIVING YARDS AT SEATTLE



Wide receiver Jerry Jeudy eclipsed 100 receiving yards for the third time in his career after recording four receptions for 102 yards (25.5 avg.) with one touchdown at Seattle in Week 1. Jeudy's performance was highlighted by a 67-yard touchdown reception in the second quarter, marking the second

60-plus yard receiving score of his career.

#### **JERRY JEUDY 100-YARD RECEIVING GAMES**

Opp.	Date	Rec.	Yds.	Avg.	TDs
at Sea.	9/12/22	4	102	25.5	1
vs. L.V.	1/3/21	5	140	28.0	1
at Atl.	11/8/20	7	125	17.9	1

### JEUDY OWNS SECOND-LONGEST RECEPTION SINCE 2020



Selected by the Broncos in the first round (15th overall) of the 2020 NFL Draft, wide receiver Jerry Jeudy has recorded 94 catches for 1,425 yards (15.2 avg.) with four touchdowns, including a career-long 92-yard score against Las Vegas in Week 17 of the 2020 season. As part of a performance

that featured five catches for 140 yards (28.0 avg.), his 92-yard reception against the Raiders serves as the second-longest catch in the NFL over the last three seasons.

#### **LONGEST RECEPTIONS. NFL. SINCE 2020**

Rk.	Player (Tm.)	Opp. (Date)	Yds.
1.	Gabe Davis (Buf.)	vs. Pit. (10/9)	98t
2.	Jerry Jeudy (Den.)	vs. L.V. (1/3/21)	92t
3.	Quez Watkins (Phi.)	vs. S.F. (9/19/21)	91
4.	Nelson Agholor (L.V.)	vs. Mia. (12/26/20)	85t
5.	Chase Claypool (Pit.)	vs. Den. (9/20/20)	84t
	D.K. Metcalf (Sea.)	vs. N.O. (10/25/21)	84t



#### STINGY DENVER 'D'



After surrendering the third-fewest points (18.9) in 2021, the Denver defense has held it's opponent's to a combined 80 points through the first five weeks of the 2022 NFL season. The Broncos 16.0 points per game ranks T-2nd in the AFC and T-4th in the NFL.

### FEWEST POINTS PER GAME ALLOWED, NFL, 2022

Rk.	Team	<u>PPG</u>
1.	San Francisco	12.2
	Buffalo	12.2
3.	Dallas	14.4
4.	Denver	16.0
	Jacksonville	16.0

### BRONCOS 'D' FEATURES LEAGUE'S BEST PASS DEFENSE

The Broncos, who have surrendered fewer than 200 net passing yards in each of the first five games this season, lead the league in passing yards allowed per game (176.6).

Denver's current streak marks the ninth time in franchise history in which the team has held the opposition to less than 200 yards passing in at least five consecutive contests in a single season. The last time the Broncos accomplished the feat was in 2010 (Weeks 4-8) when the club allowed only 183.0 passing yards per game during the stretch.

# FEWER THAN 200 NET YARDS PASSING (MIN. 5 CONSECUTIVE GAMES), SINGLE SEASON, BRONCOS HISTORY, SINCE 2000

Year	# of Games	Dates	Pass Yds.	Avg.
2022	5	9/12-pres.	883	176.6
2010	5	10/3-10/31	915	183.0
2003	5	9/14-10/12	738	147.6

#### **SACKING THE QUARTERBACK**

Five games into the 2022 regular season, the Denver Broncos have accumulated 17 sacks which ranks first in the AFC and T-4th in the NFL. Eight different Broncos have collected at least one sack, with outside linebacker Bradley Chubb leading the way with 5.5 quarter-back takedowns.

The last time the Broncos totaled at least 17 sacks in the first five games of a season was 2016 (19).

#### **MOST SACKS, NFL, 2022**

Rk	. Team	Sacks	Yards
1.	San Francisco	21	142
2.	Dallas	20	128
3.	Tampa Bay	19	118
4.	Denver	17	139
	Philadelphia	17	113

#### THE BEST IN THE RED ZONE

In 2019 and '20, Denver produced the league's best red zone defense, becoming the first team since red zone statistics began being tracked in 1995 to lead the league in consecutive seasons. After ranking first from 2019-20, the Broncos defense ranked third (50.0) in red zone defense last season.

To start the 2022 campaign, the Denver defense has surrendered a touchdown on only 3 of 11 (27.3%) opponent red zone trips. The 27.3% success rate is the lowest in the NFL, with the 11 red zone trips ranking T-3rd for the fewest in the league.

#### **NFL RED ZONE DEFENSE RANKINGS. 2022**

<u>Team</u>	RZ Trips	TD	TD%
1. Denver	11	3	27.3
2. Dallas	9	3	33.3
New Orleans	12	4	33.3
4. L.A. Rams	11	4	36.4
5. Houston	18	7	38.9

#### **KNOCKING IT LOOSE**

Denver recorded three forced fumbles in its Week 5 game versus Indianapolis, marking the second time the team has forced three fumbles in a single game this season. The Broncos have forced at least one fumble in four of its five contests in 2022.

The team's nine forced fumbles in 2022 lead the league and are the most in franchise history through the first five games of a season.

#### **MOST FORCED FUMBLES, NFL, 2022**

Rk	. Team	FFs FFs
1.	Denver	9
2.	Five teams	6

#### **MOST FORCED FUMBLES, WEEKS 1-5, TEAM HISTORY**

Rk	. Year	FFs
1.	2022	g
2.	2015	8
	1996	8
4.	2005	7
5.	2009	6
	2000	6

#### **DEFENSE SHUT DOWN 49ERS ON THIRD DOWN**



The Broncos allowed only one thirddown conversion to San Francisco in Week 3, holding the 49ers to 1-of-10 on third down. It marked the 23rd time in team history Denver has allowed one or fewer third-down conversions in a single game (fifth since 2013), most recently accomplishing

the feat against Kansas City in Week 7 of the 2020 campaign.

# FEWEST THIRD-DOWN CONVERSIONS BY A

#### **BRONCOS OPPONENT. SINCE 2013**

Opp. (Date)	Conv.	Att.	Pct.
vs. S.F. (9/25/22)	1	10	.100
vs. K.C. (10/25/20)	0	8	.000
at K.C. (9/17/15)	0	7	.000
at K.C. (11/30/14)	1	9	.111
at NYG (9/15/13)	1	11	.091



### D.J. JONES DISRUPTIVE ON THE D-LINE



After just five games in a Denver Broncos uniform, defensive tackle D.J. Jones has collected a career-high three passes defensed to go along with 15 tackles (11 solo), two sacks (14.0 yds.), four quarterback hits and three tackles for a loss. Jones' three PDs ranks T-3rd among all DTs this season.

He is 1-of-2 DTs (Daron Payne, Was.)

in 2022 with at least two sacks, three PDs and three TFLs.

#### MOST PASSES DEFENSED, DEFENSIVE TACKLES, 2022

Rk.	Player (Tm.)	Tkls	Sacks-Yds.	PDs	<u>TFLs</u>
1.	Derrick Brown (Car.)	17	0-0	6	1
2.	Teair Tart (Ten.)	10	0-0	5	1
3.	D.J. Jones (Den.)	15	2-14	3	3
	B.J. Hill (Cin.)	19	1.5-7.5	3	1
	Daron Payne (Was.)	18	2.5-17.5	3	4
	Jeffery Simmons (Ten.)	18	3.5-23	3	2

#### DRE'MONT JONES POSTS FIFTH MULTI-SACK GAME

Broncos defensive end Dre'Mont Jones totaled two sacks (14 yds.) in Week 2 against Houston, including a strip sack in the second quarter and a quarterback takedown in the fourth quarter. Jones' performance against the Texans marked the fifth multi-sack game of his career and his first since last season versus Detroit (Week 14, 12/12/21).



#### **DRE'MONT JONES CAREER MULTI-SACK GAMES**

Opp. (Date)	Sacks	Yds.
vs. Hou. (9/18/22)	2.0	14
vs. Det. (12/12/21)	2.0	17
vs. Was. (10/31/21)	1.5	8.5
vs. L.V. (1/3/21)	1.5	9
vs. Det. (12/22/19)	2.5	13.5

#### CHUBB TIED FOR T-5TH IN NFL IN SACKS



Broncos outside linebacker Bradley Chubb posted his second multi-sack game of the season—and sixth of his career—tallying 2.5 sacks (13.5 yds.) against the Colts in Week 5. This season, Chubb has totaled 17 tackles (9 solo), 5.5 sacks (43.5 yards), one pass defensed and two forced fumbles.

Chubb's 5.5 sacks rank T-3rd in the

AFC and T-5th in the NFL. His 43.5 sack yards are the third-most among all players.

#### **NFL SACK LEADERS, 2022**

Player	Team	Sacks	Sack Yds.
1. Nick Bosa	San Francisco	6	41
Maxx Crosby	Las Vegas	6	55
Matthew Judon	New England	6	38
Micah Parson	Dallas	6	47
5. Bradley Chubb	Denver	5.5	43.5
Alex Highsmith	Pittsburgh	5.5	38

#### CHUBB DOMINATES FOURTH QUARTER VERSUS SEATTLE



Outside linebacker Bradley Chubb sacked Seahawks QB Geno Smith twice in the fourth quarter in Week 1 and collected the fifth multi-sack game of his career.

With 26.0 career sacks, Chubb ranks T-3rd all time among Broncos players in sacks in his first 46 career games, behind only OLB Von Miller (43) and DL Trevor Pryce (30.5).


#### MOST SACKS IN FIRST 46 GAMES, BRONCOS HISTORY

Rk.	Player	Years	Sacks
1.	Von Miller	2011-14	43.0
2.	Trevor Pryce	1997-2000	30.5
3.	<b>Bradley Chubb</b>	2018-22	26.0
	Elvis Dumervil	2006-08	26.0
5.	Maa Tanuvasa	1995-98	22.0

### SIMMONS EARNED SECOND CAREER ALL-PRO NOD IN '21

Safety Justin Simmons was selected to his second *Associated Press* All-Pro team in 2021 after garnering second-team honors for the second time (2019) in his six-year career.

Simmons registered 80 tackles (60 solo), 1.5 sacks (13 yds.), five interceptions (76 yds.) and 12 passes defensed in 2021. He was one-of-three players to record season totals of 75+ tackles, 5+ interceptions and 10+ passes defensed.



Simmons is just the fifth Broncos safety in team annals to be named both an All-Pro and Pro Bowler during his career.

#### BRONCOS SAFETIES NAMED A PRO BOWLER & ALL-PRO W/TEAM

Player	Pro Bowls	All-Pro Honors	Years W/Denver
Steve Atwater	8	3	1989-98
Dennis Smith	6	1	1981-94
Billy Thompson	3	1	1969-81
Brian Dawkins	2	1	2009-11
<b>Justin Simmons</b>	1	2	2016-pres.

# SIMMONS WITH FOURTH-MOST INTS IN FIRST SEVENS SEASONS

Safety Justin Simmons has recorded a career-high five interceptions in each of the previous two seasons (2020-21). With 21 career interceptions, Simmons ranks tied for fourth for most interceptions in Broncos history by a player through his first seven seasons.

# MOST INTERCEPTIONS BY A BRONCOS PLAYER THROUGH HIS FIRST SEVEN PROFESSIONAL SEASONS

Rk.	Player	Years	INT
1.	Goose Gonsoulin	1960-66	43
2.	Steve Foley	1976-82	28
3.	Mike Harden	1980-86	25
4.	<b>Justin Simmons</b>	2016-22	21
	Bill Thompson	1969-75	21



#### SIMMONS HAS FIFTH-MOST INTS AMONG BRONCOS SAFETIES



Safety Justin Simmons, who has 21 career interceptions, owns the fifth-most picks in Broncos' history among safeties since the AFL/NFL merger.

#### MOST CAREER INTERCEPTIONS BY A BRONCOS SAFETY, ALL-TIME

Rk.	Player	Years	INT
1.	Tyrone Braxton	1987-99	34
2.	Mike Harden	1980-88	33
3.	Dennis Smith	1981-94	30
4.	Steve Atwater	1989-98	24
<b>5</b> .	Justin Simmons	2016-pres.	21

\*since 1970 AFL/NFL merger

# SIMMONS ONE OF THREE ACTIVE DBs WITH AT LEAST 400 TACKLES & 20 INTS SINCE 2016

Safety Justin Simmons topped 400 career tackles in the Broncos' 2021 Week 6 matchup against Las Vegas. Simmons, who has 21 career interceptions, is one-of-three active players with 400 total tackles and 20 interceptions since he entered the league in 2016.

#### **ACTIVE PLAYERS WITH 400+ TACKLES & 20+ INTs, SINCE 2016**

Player (team)	Tkls.	INT-Yds.
Jordan Poyer (Cle. / Buf.)	553	22-151
Kevin Byard (Ten.)	539	24-300
Justin Simmons (Den.)	462	21-352

# **SURTAIN KNOCKING IT OUT THE AIR**

Cornerback Pat Surtain II notched the 17th and 18th pass defensed of his career in Denver's Week 4 matchup at Las Vegas. Among Broncos in their first 20 career games, Surtain has totaled the second-most passes defensed in that span, trailing only CB Domonique Foxworth (19).

#### MOST PASSES DEFENSED, FIRST 20 CAREER GAMES, TEAM HISTORY

Rk.	Player	Years	PDs PDs
1.	Domonique Foxworth	2005-06	19
2.	Pat Surtain II	2021-22	18
3.	Bradley Roby	2014-15	16
4.	Perrish Cox	2010	14
5.	Darrent Williams	2005-06	13

### GAMES WITH MULTIPLE PDs, FIRST 20 CAREER GAMES,

#### **TEAM HISTORY**

Rk.	Player	Years	<u>Games</u>
1.	Pat Surtain II	2021-22	5
	Bradley Roby	2014-15	5
3.	Domonique Foxworth	2005-06	4
	Perrish Cox	2010	4

# SURTAIN II FINISHED 2021 WITH SECOND-MOST PDS BY A BRONCOS ROOKIE

Broncos cornerback Pat Surtain II logged at least one pass defensed in 11 games during the 2021 season and totaled 14 pass breakups in his rookie campaign. He concluded his rookie season ranked tied for second in franchise history in passes defensed by a rookie (data since 1999).



Surtain's 14 PDs in 2021 were tied with

Packers CB Eric Stokes for the most among all NFL rookies.

# MOST PASSES DEFENSED BY A ROOKIE, BRONCOS HISTORY (data since 1999)

Rk.	Player	Year	PD	GP	GS	Int.
1.	Domonique Foxworth	2005	16	16	7	2
2.	Pat Surtain II	2021	14	16	15	4
	Perrish Cox	2010	14	15	9	1
4.	Bradley Roby	2014	13	16	2	2
5.	Darrent Williams	2005	10	12	9	2

### SURTAIN II IMPRESSES DURING ROOKIE SEASON

Cornerback Pat Surtain II appeared in 16 games (15 starts) during his rookie season, recording four interceptions (70 yds.). His four picks were tied for the fourth most all-time by a Broncos rookie and most since cornerback Calvin Jones (4) in 1973.

#### **MOST INTS BY A BRONCOS ROOKIE**

Rk.	Player	Year	No.
1.	Goose Gonsoulin	1960	11
2.	Phil Nugent	1961	7
3.	Jim McMillin	1961	5
4.	Pat Surtain II	2021	4
	Calvin Jones	1973	4
	Charlie Greer	1968	4
	Jack Lentz	1967	4
	Bob McNamara	1960	4
	Johnny Pyeatt	1960	4

#### SURTAIN MADE HISTORY IN ROOKIE SEASON



Broncos cornerback Pat Surtain II posted his first multi-interception game of his career, picking off Chargers QB Justin Herbert twice in Denver's 2021 Week 12 matchup against LAC.

Surtain, who was selected by Denver with the ninth overall pick of the 2021 NFL Draft, is the first Broncos rookie—and the first NFL rookie in six seasons—to record

multiple interceptions, including a pick six, in a single game.

# LAST FIVE NFL ROOKIES WITH MULTIPLE INTS, INCL. AN INT-TD IN A SINGLE GAME

Player	Pos.	Opp. (Date)	Int.	Yds.	TD
Pat Surtain II, Den.	CB	vs. LAC (11/28/21)	2	70	1
Marcus Peters, K.C.	CB	at Bal. (12/20/15)	2	93	1
Quinten Rollins, G.B.	CB	vs. Stl. (10/11/15)	2	48	1
Zach Brown, Ten.	LB	vs. Jac. (12/30/12)	2	109	2
Janoris Jenkins, Stl.	CB	at Ari. (11/25/12)	2	75	2



# **SURTAIN'S ROOKIE PERFORMANCE RANKED AMONG NFL'S BEST FOR DEFENSIVE BACKS**

Cornerback Pat Surtain II's performance during his rookie campaign ranked among the NFL's best for defensive backs. He appeared in 16 games (15 starts) in 2021, registering 58 tackles (45 solo), four interceptions (70 yds., 1 TD) and 14 passes defensed.



Surtain II was one-of-three corner-

backs to record totals of at least 55 tackles, four interceptions and 14 passes defensed, joining cornerback J.C. Jackson and cornerback Jalen Ramsey.

#### DEFENSIVE BACKS WITH 55+ TACKLES, 4+ INTs & 14+ PDs, 2021

Player (Tm.)	Tackles	INTs (yds.)	PDs
Jalen Ramsey (LAR)	77	4 (41)	16
J.C. Jackson (N.E.)	58	8 (92)	23
Pat Surtain II (Den.)	58	4 (70)	14

#### **WILLIAMS KNOCKING IT LOOSE**



Cornerback K'Waun Williams, who was signed by the Broncos as an unrestricted free agent on March 23, has appeared in 96 career regular-season games (49 starts), posting 314 tackles (242 solo), eight sacks (63.5 yds.), four interceptions (84 yds.), 28 passes defensed, 11 forced fumbles and three fumble recoveries. Williams' 11 forced fumbles ranks tied for fourth among active DBs since 2014.

#### **MOST FFs, ACTIVE DEFENSIVE BACKS, SINCE 2014**

Rk.	Player	Team	No.
1.	Von Bell	N.O. / Cin.	14
2.	Logan Ryan	N.E. / Ten. / NYG / T.B.	13
3.	Marlon Humphrey	Bal.	12
4.	K'Waun Williams	Cle. / S.F. / Den.	11
	Marcus Peters	K.C. / LAR / Bal.	11

# **WILLIAMS GETTING TO THE QUARTERBACK**

Since entering the league in 2014, cornerback K'Waun Williams has ranked near the top in sacks among all NFL cornerbacks. In his first nine NFL seasons from 2014-22. Williams has notched eight sacks for 63.5 yards, ranking him fourth among cornerbacks in that span. Only Mike Hilton (9.5), Desmond King II (8.5) and Jourdan Lewis (8.5) have more.



Since 2014, Williams is the only corner

to have recorded at least five sacks and 10 forced fumbles.

#### **SACKS BY A CORNERBACK, SINCE 2014**

Rk.	Player	Team	Sacks	Yds.
1.	Mike Hilton	Pit. / Cin.	9.5	75
2.	Desmond King II	LAC / Ten. / Hou.	8.5	27
	Jourdan Lewis	Dal.	8.5	46.5
4.	K'Waun Williams	Cle. / S.F. / Den.	8.0	63.5
5.	Kenny Moore	Ind.	7.0	40

# JACKSON 1-OF-2 ACTIVE DBs WITH 800 TACKLES, 20 INTS AND 100 PDs IN CAREER

Since entering the NFL in 2010, safety Kareem Jackson has totaled 833 tackles (657 solo), 20 interceptions (384 vds.) and 105 passes defensed in his career.

He is one-of-two active defensive players (Devin McCourty, N.E.) since 2010 with regular-season career totals of 800+ tackles. 20+ interceptions and 100+ PDs.

Kareem Jackson (Hou. / Den.)



20-384

105

ACTIVE DBs w/800+ TACKLES, 20+ INTs & 100 PDs, SINCE 2010 Player (team) Tkls. INT-Yds. **PDs** Devin McCourty (N.E.) 893 31-515 103

#### STERNS COLLECTS FIRST MULTI-INTERCEPTION GAME

833



Safety Caden Sterns recorded his first career multi-interception game after picking off two passes from QB Matt Ryan in the second and third quarters of Denver's Week 5 contest against Indianapolis. Sterns became just the fifth Broncos safety since 2009 to record a multi-interception game.

In five games (3 starts) played this season, Sterns has registered 20 tackles (13 solo), two interceptions (25 vds.), and four passes defensed.

#### **MULTI-INTERCEPTION GAMES, BRONCOS SAFETIES, SINCE 2009**

Player	Opp. (Date)	INTs	Yds.
Caden Sterns	vs. Ind. (10/6/22)	2	25
Justin Simmons	vs. Was. (10/31/21)	2	24
Darian Stewart	at. N.O. (11/13/16)	2	11
Rahim Moore	vs. Ind. (9/7/14)	2	17
Brian Dawkins	at Ind. (12/13/09)	2	0

#### **WASHINGTON RANKS FIRST IN PUNT RETURN YARDS**

Wide receiver Montrell Washington, who was drafted by the Broncos in the fifth round (162nd overall) of the 2022 NFL Draft, has tallied 11 punt returns for 143 yards (13.0 avg.) in his first five NFL games. His 143 punt return yards and 13.0 yards per punt rank first in the league.



Additionally, Washington has added six kickoff returns for 102 yards (17.0 avg.) this season.

#### **MOST PUNT RETURN YARDS, NFL, 2022**

Rk	. Player	Team	Returns	Yds.	Avg.
1.	<b>Montrell Washington</b>	Den.	11	143	13.0
2.	Ray-Ray McCloud III	S.F.	14	128	9.1
3.	Jaelon Darden	T.B.	10	111	11.1
4.	Jamison Crowder	Buf.	9	100	11.1
5.	Trent Taylor	Cin.	9	97	10.8



#### CORLISS WAITMAN EARNS PLAYER OF THE WEEK HONORS

Broncos punter Corliss Waitman earned AFC Special Teams Player of the Week honors for Week 3 after punting 10 times for 476 yards (47.6 gross / 43.6 net) with six punts inside the 20-yard line and zero touchbacks versus San Francisco. His six punts inside the 20 were a franchise record.



Waitman is the first Broncos punter in 17 years (Todd Sauerbrun, 2005) to be named

AFC Special Teams Player of the Week and the only the fourth punter in franchise history to garner the distinction.

# MOST PUNTS INSIDE THE 20-YARD LINE, SINGLE GAME, BRONCOS HISTORY

. Player	Year	<b>Punts</b>	Yds.	Avg.	Net	TBs_
<b>Corliss Waitman</b>	9/25/22 (vs. S.F.)	10	476	47.6	43.6	6
Britton Colquitt	9/5/13 (vs. Bal.)	7	319	45.6	40.9	5
Britton Colquitt	1/1/12 (vs. K.C.)	9	402	44.7	38.0	5
Riley Dixon	10/2/16 (at T.B.)	7	330	47.1	41.9	5
Tom Rouen	11/22/99 (vs. Oak.)	9	342	38.0	33.6	5
Tom Rouen	11/11/01 (vs. S.D.)	6	319	53.2	52.3	5
Colby Wadman	10/27/19 (at Ind.)	7	276	39.4	38.3	5
	Corliss Waitman Britton Colquitt Britton Colquitt Riley Dixon Tom Rouen Tom Rouen	Corliss Waitman         9/25/22 (vs. S.F.)           Britton Colquitt         9/5/13 (vs. Bal.)           Britton Colquitt         1/1/12 (vs. K.C.)           Riley Dixon         10/2/16 (at T.B.)           Tom Rouen         11/22/99 (vs. Oak.)           Tom Rouen         11/11/01 (vs. S.D.)	Corliss Waitman 9/25/22 (vs. S.F.)         10           Britton Colquitt         9/5/13 (vs. Bal.)         7           Britton Colquitt         1/1/12 (vs. K.C.)         9           Riley Dixon         10/2/16 (at T.B.)         7           Tom Rouen         11/22/99 (vs. Oak.)         9           Tom Rouen         11/11/01 (vs. S.D.)         6	Corliss Waitman 9/25/22 (vs. S.F.)         10         476           Britton Colquitt         9/5/13 (vs. Bal.)         7         319           Britton Colquitt         1/1/12 (vs. K.C.)         9         402           Riley Dixon         10/2/16 (at T.B.)         7         330           Tom Rouen         11/22/99 (vs. Oak.)         9         342           Tom Rouen         11/11/01 (vs. S.D.)         6         319	Corliss Waitman 9/25/22 (vs. S.F.)         10         476         47.6           Britton Colquitt         9/5/13 (vs. Bal.)         7         319         45.6           Britton Colquitt         1/1/12 (vs. K.C.)         9         402         44.7           Riley Dixon         10/2/16 (at T.B.)         7         330         47.1           Tom Rouen         11/22/99 (vs. Oak.)         9         342         38.0           Tom Rouen         11/11/01 (vs. S.D.)         6         319         53.2	Corliss Waitman       9/25/22 (vs. S.F.)       10       476       47.6       43.6         Britton Colquitt       9/5/13 (vs. Bal.)       7       319       45.6       40.9         Britton Colquitt       1/1/12 (vs. K.C.)       9       402       44.7       38.0         Riley Dixon       10/2/16 (at T.B.)       7       330       47.1       41.9         Tom Rouen       11/22/99 (vs. Oak.)       9       342       38.0       33.6         Tom Rouen       11/11/01 (vs. S.D.)       6       319       53.2       52.3

#### McManus Second-Most accurate kicker in team history

Kicker Brandon McManus has connected on 216-of-262 field goal attempts (reg. + postseason), with his 82.4 percent field goal percentage representing the second-best career mark in team history.

### BEST OVERALL FIELD GOAL PERCENTAGE, BRONCOS HISTORY, REG. + POSTSEASON, MIN. 20 ATTEMPTS

<b>Player</b>	FGM	FGA	Pct.
1. Matt Prater	150	181	82.9
2. Brandon McManus	216	262	82.4
3. Jason Elam	410	508	80.7
4. David Treadwell	106	138	76.8

#### McManus Second in Team History in Made FGs

Broncos kicker Brandon McManus moved into sole possession of second place in team annals for most field goals made after making all six FG attempts against New England on Oct. 18, 2020. He currently has made 206 regular-season field goals with the team.

#### MOST MADE FIELD GOALS, REGULAR SEASON, BRONCOS HISTORY

	Player	No.
1.	Jason Elam	395
2.	Brandon McManus	206
3.	Jim Turner	151

### McManus Second in Broncos History in Points

On Sept. 19, 2021 at Jacksonville, kicker Brandon McManus surpassed Jim Turner (742) for sole possession of second place for most points scored in Broncos history. He currently has 874 career points in the regular season.

#### ALL-TIME SCORING LEADERS, REGULAR SEASON, BRONCOS HISTORY

	Player	Pts.
1.	Jason Elam	1,786
2.	<b>Brandon McManus</b>	874
3.	Jim Turner	742
4.	Matt Prater	682

# McMANUS 1-OF-9 ACTIVE KICKERS WITH



Broncos kicker Brandon McManus became the ninth active kicker in the NFL to make at least 200 field goals after going 3-for-3 (100.0%) on field goal attempts against Houston in Week 2. He became just the second Bronco all-time to reach that milestone, joining Broncos Ring of Fame kicker Jason Elam, who made 200 field goals in 199 games played.

#### **ACTIVE KICKERS WITH 200 MADE FIELD GOALS**

_				
Rk.	. Player	FGM	FGA	Pct.
1.	Robbie Gould	426	494	.862
2.	Mason Crosby	376	462	.814
3.	Matt Prater	357	429	.832
4.	Justin Tucker	335	367	.913
5.	Nick Folk	330	399	.827
6.	Ryan Succop	300	360	.833
7.	Graham Gano	295	351	.840
8.	Greg Zuerlein	272	330	.824
9.	<b>Brandon McManus</b>	206	252	.817

#### McManus Good from 50+ Throughout Career

Kicker Brandon McManus has made 34 regular-season field goals from 50+ yards during his career, which is the second most in Broncos history. Including postseason, McManus (36) trails only Ring of Fame Kicker Jason Elam (39) for the most 50+ yard field goals in team history.

# MOST 50+ FIELD GOALS, REGULAR SEASON, BRONCOS HISTORY

	Player	NO.
1.	Jason Elam	37
2.	<b>Brandon McManus</b>	34
3.	Matt Prater	21
4.	Rich Karlis	6
5.	Gene Mingo	5
	Fred Steinfort	5

### MOST 50+ FIELD GOALS, REG. + POST SEASON, BRONCOS HISTORY

	Player	No.
1.	Jason Elam	39
2.	Brandon McManus	36
3.	Matt Prater	22
4.	Rich Karlis	6
5.	Gene Mingo	5
	Fred Steinfort	5

# **BRONCOS BIG GAMES VS. LOS ANGELES CHARGERS**

# BRONCOS ALL-TIME 300-YARD PASSING GAMES (12 / 12 reg., 0 post) — vs. L.A. CHARGERS

PLAYER	PERFORMANCE	
Gus Frerotte	. 36-58-4, 462 yds., 5 TD	Nov. 19, 2000, vs. San Diego
Frank Tripucka	. 28-47-2, 376 yds., 2 TD	Sept. 7, 1962, vs. San Diego
John Elway	. 36-46-2, 371 yds., 3 TD	Sept. 4, 1994, vs. San Diego
Jay Cutler	. 36-50-1, 350 yds., 4 TD	Sept. 14, 2008, vs. San Diego
John Elway	. 21-32-1, 347 yds., 3 TD	Nov. 29, 1987, at San Diego
Peyton Manning	. 25-36-0, 330 yds., 4 TD	Nov. 10, 2013, at San Diego
John Elway	. 32-41-1, 323 yds., 4 TD	Oct. 6, 1996, vs. San Diego
Jay Cutler	. 33-49-2, 316 yds., 1 TD	Dec. 28, 2008, at San Diego
Brian Griese	. 26-35-1, 316 yds., 2 TD	Oct. 6, 2002, vs. San Diego
Peyton Manning	. 24-30-1, 309 yds., 3 TD	Oct. 15, 2012, at San Diego
Craig Morton	. 17-18-0, 308 yds., 4 TD	Sept. 27, 1981, vs. San Diego
Steve Tensi	. 19-26-1, 301 yds., 3 TD	Nov. 23, 1969, at San Diego

# BRONCOS ALL-TIME 100-YARD RUSHING GAMES (21 / 21 reg., 0 post) — vs. L.A. CHARGERS

PLAYER	. PERFORMANCE	
Terrell Davis	. 26-178, 1 TD	Nov. 30, 1997, at San Diego
Terrell Davis	. 30-176, 1 TD	Nov. 19, 1995, vs. San Diego
Clinton Portis	. 23-159, 2 TD	Dec. 1, 2002, at San Diego
Otis Armstrong	. 18-142, 0 TD	Dec. 15, 1974, at San Diego
Jon Keyworth	. 20-132, 0 TD	Nov. 30, 1975, vs. San Diego
		Sept. 14, 2003, at San Diego
Gaston Green	. 24-127, 3 TD	Sept. 22, 1991, vs. San Diego
Willis McGahee	. 16-125, 0 TD	Oct. 9, 2011, vs. San Diego
Ronnie Hillman	. 15-117, 1 TD	Jan. 3, 2016, vs. San Diego
Willis McGahee	. 23-117, 0 TD	Nov. 27, 2011, at San Diego
Tatum Bell	. 17-116, 0 TD	Dec. 10, 2006, at San Diego
Phillip Lindsay	. 15-114, 1 TD	Oct. 6, 2019, at Los Angeles
Tony Dorsett	. 23-113, 1 TD	Sept. 11, 1988, vs. San Diego
Ronnie Hillman	. 20-109, 0 TD	Oct. 23, 2014, vs. San Diego
Floyd Little	. 22-109, 2 TD	Nov. 11, 1973, vs. San Diego
Olandis Gary	. 30-108, 2 TD	Nov. 7, 1999, at San Diego
Clinton Portis	. 25-106, 0 TD	Nov. 16, 2003, vs. San Diego
Bobby Anderson	. 25-106, 1 TD	Oct. 17, 1971, vs. San Diego
Don Stone	. 17-104, 1 TD	Oct. 6, 1963, vs. San Diego
Clinton Portis	. 20-102, 0 TD	Oct. 6, 2002, vs. San Diego
Bobby Humphrey	. 23-102, 1 TD	Oct. 8, 1989, vs. San Diego

# **BRONCOS BIG GAMES VS. LOS ANGELES CHARGERS**

# BRONCOS ALL-TIME 100-YARD RECEIVING GAMES (37 / 37 reg., 0 post) — vs. L.A. CHARGERS

PLAYER	. PERFORMANCE	
Rod Smith	. 11-187, 1 TD	. Nov. 19, 2000, vs. San Diego
Steve Watson	. 8-178, 2 TD	. Sept. 27, 1981, vs. San Diego
Lionel Taylor	. 9-171, 1 TD	.Dec. 10, 1960, at Los Angeles
		.Sept. 14, 2008, vs. San Diego
Shannon Sharpe	. 8-162, 1 TD	. Dec. 21, 1997, vs. San Diego
		Oct. 6, 1996, vs. San Diego
Ed McCaffrey	. 10-148, 2 TD	. Nov. 19, 2000, vs. San Diego
Lionel Taylor	. 7-142, 2 TD	Oct. 6, 1963, vs. San Diego
Al Denson	. 6-140, 2 TD	Nov. 23, 1969, at San Diego
Shannon Sharpe	. 8-137, 1 TD	. Nov. 19, 1995, vs. San Diego
Ed McCaffrey	. 9-133, 1 TD	Nov. 8, 1998, vs. San Diego
Jimmy Jones	. 8-128, 2 TD	Oct. 20, 1968, at San Diego
Floyd Little	. 7-127, 0 TD	Oct. 20, 1974, vs. San Diego
Ed McCaffrey	. 7-126, 0 TD	Dec. 1, 2002, at San Diego
Al Frazier	. 5-125, 1 TD	. Nov. 12, 1961, vs. San Diego
Demaryius Thomas	. 6-123, 1 TD	Dec. 14, 2014, at San Diego
		Oct. 22, 1967, vs. San Diego
John Embree	. 9-122, 1 TD	Nov. 23, 1969, at San Diego
Shannon Sharpe	. 6-121, 1 TD	Oct. 23, 1994, at San Diego
		Oct. 23, 2014, vs. San Diego
Mike Pritchard	. 5-119, 1 TD	Sept. 4, 1994, vs. San Diego
		. Nov. 12, 1961, vs. San Diego
		Nov. 29, 1987, at San Diego
<u> </u>		Jan. 3, 2016, vs. San Diego
		Nov. 7, 1965, vs. San Diego
		Oct. 6, 2002, vs. San Diego
	•	Oct. 25, 1992, at San Diego
		Nov. 30, 1997, at San Diego
•		Nov. 10, 2013, at San Diego
		Sept. 11, 1965, at San Diego
		Nov. 23, 1967, at San Diego
		Jan. 2, 2000, vs. San Diego
•		Oct. 23, 2014, vs. San Diego
Ashley Lelie		
		. Sept. 21, 1980, vs. San Diego
		Oct. 19, 2009, at San Diego
		. Nov. 16, 2003, vs. San Diego
Rod Smith	. 8-101, 1 ID	Nov. 29, 1998, at San Diego

# 2022 BRONCOS REGULAR SEASON SITUATIONAL RECORDS

SITUATION Record	d
when leading after 1st quarter	2
wins:	_
losses: at L.V. (10/2), vs. Ind. (10/6)	
when leading after 2nd quarter	1
<b>Instance</b> Ind. (10/6)	
when leading after 3rd quarter	1
wins:	
losses: vs. Ind. (10/6)	4
when trailing after 1st quarter	ı
losses: at Sea. (9/12)	
when trailing after 2nd quarter	2
wins: vs. S.F. (9/25)	
losses: at Sea. (9/12), at L.V. (10/2)           when trailing after 3rd quarter	2
wins: vs. Hou. (9/18), vs. S.F. (9/25)	-
<b>losses:</b> at Sea. (9/12), at L.V. (10/2)	
when Denver scores first	1
<b>wins:</b> vs. Hou. (9/18) <b>Iosses:</b> vs. Ind. (10/6)	
when opponent scores first	2
wins: vs. S.F. (9/25)	
losses: at Sea. (9/12), at L.V. (10/2)	0
when tied at the half	IJ
losses:	
when Denver rushes for 100 yards	2
wins: vs. Hou. (9/18), vs. S.F. (9/25)	
losses: at Sea. (9/12), vs. Ind. (10/6)         when opponent rushes for 100 yards       0-1	2
wins:	-
<b>losses:</b> at L.V. (10/2), vs. Ind. (10/6)	
when winning turnover margin	0
wins: vs. S.F. (9/25) losses:	
when losing turnover margin	2
wins: vs. Hou. (9/18)	
losses: at Sea. (9/12), at L.V. (10/2)   when Denver passes for 300 yards	4
when beliver passes for 500 yards	
losses: at Sea. (9/12)	
when opponent passes for 300 yards	0
Wins:	
losses: when playing indoors	1
wins:	
losses: at L.V. (10/2)	•
when playing outdoors	2
losses: at Sea. (9/12), vs. Ind. (10/6)	
when playing on an artificial surface	1
wins:	
losses: at Sea. (9/12) when playing on natural grass	2
wins: vs. Hou. (9/18), vs. S.F. (9/25)	-
<b>losses:</b> at L.V. (10/2), vs. Ind. (10/6)	
when winning the coin toss	2
<b>wins:</b> vs. Hou. (9/18), vs. S.F. (9/25) <b>losses:</b> at Sea. (9/12), vs. Ind. (10/6)	
when losing the coin toss	1
wins:	
losses: at L.V. (10/2)   when scoring 20 or more points	1
when scoring 20 or more points	•
losses: at L.V. (10/2)	
when yielding 20 or more points	1
<b>wins:</b> I <b>osses:</b> at L.V. (10/2)	
in overtime games	1
wins:	
losses: vs. Ind. (10/6)	

# 2022 REGULAR SEASON BRONCOS INDIVIDUAL SINGLE-GAME HIGHS

YARDS RUSHING	.75, Javonte Williams*, vs. Hou. (9/18/22)
RUSHING ATTEMPTS	. 15, 3x, last: Melvin Gordon III, vs. Ind. (10/6/22)
RUSHING TOUCHDOWNS	
YARDS PASSING	
PASS ATTEMPTS	
PASS COMPLETIONS	
TOUCHDOWN PASSES	
PASSES HAD INTERCEPTED	. 2, Russell Wilson, vs. Ind. (10/6/22)
RECEPTIONS	. 11, Javonte Williams*, at Sea. (9/12/22)
RECEIVING YARDS	. 122, Courtland Sutton, vs. Hou. (9/18/22)
RECEIVING TOUCHDOWNS	
TOTAL YARDS FROM SCRIMMAGE	. 122, Courtland Sutton, vs. Hou. (9/18/22)
ALL-PURPOSE YARDS	. 122, Courtland Sutton, vs. Hou. (9/18/22)
FIELD GOALS	. 3, 3x, last: Brandon McManus, vs. Ind. (10/6/22)
TACKLES	. 14, Josey Jewell, at L.V. (10/2/22)
INTERCEPTIONS	. 2, Caden Sterns, vs. Ind. (10/6/22)
SACKS	. 2.5, Bradley Chubb, vs. Ind. (10/6/22)
LONGEST RUN FROM SCRIMMAGE	. 18, Russell Wilson, vs. Ind. (10/6/22)
LONGEST PASS COMPLETION	. 67, Russell Wilson, at Sea. (9/12/22)
LONGEST PASS RECEPTION	. 67, Jerry Jeudy, at Sea. (9/12/22)
LONGEST INTERCEPTION RETURN	. 23, Caden Sterns, vs. Ind. (10/6/22)
LONGEST PUNT RETURN	
LONGEST KICKOFF RETURN	. 21, Montrell Washington, at Sea. (9/12/22)
LONGEST PUNT	· · · · · · · · · · · · · · · · · · ·
LONGEST FIELD GOAL	. 55, Brandon McManus, vs. S.F. (9/25/22)
* Natao astina matao	

<sup>\*-</sup> Not on active roster

# 2022 REGULAR SEASON OPPONENTS INDIVIDUAL SINGLE-GAME HIGHS

YARDS RUSHING	144 Josh Jacobs at J. V. (10/2/22)
RUSHING ATTEMPTS	
RUSHING TOUCHDOWNS	· ,
YARDS PASSING	
PASS ATTEMPTS	
PASS COMPLETIONS	
TOUCHDOWN PASSES	
PASSES HAD INTERCEPTED	2, Matt Ryan, Matt Ryan, vs. Ind. (10/6/22)
RECEPTIONS	9, Davante Adams, at L.V. (10/2/22)
RECEIVING YARDS	
RECEIVING TOUCHDOWNS	1, three players, last: Brandon Aiyuk, vs. S.F. (9/25/22)
TOTAL YARDS FROM SCRIMMAGE	144, Josh Jacobs, at L.V. (10/2/22)
ALL-PURPOSE YARDS	144, Josh Jacobs, at L.V. (10/2/22)
	4, twice, last: Chase McLaughlin, vs. Ind. (10/6/22)
TACKLES	
INTERCEPTIONS	
	2, twice, last: DeForest Buckner, vs. Ind. (10/6/22)
LONGEST RUN FROM SCRIMMAGE	
LONGEST PASS COMPLETION	
LONGEST PASS RECEPTION	- ,
LONGEST INTERCEPTION RETURN	- · · · · · · · · · · · · · · · · · · ·
LONGEST PUNT RETURN	
LONGEST KICKOFF RETURN	· · · · · · · · · · · · · · · · · · ·
LONGEST PUNT	- ,
LONGEST FIELD GOAL	52, Chase McLaughlin, vs. Ind. (10/6/22)

# 2022 REGULAR SEASON BRONCOS TEAM SINGLE-GAME HIGHS AND LOWS

BRONCOS	HIGHS	LOWS
TOTAL FIRST DOWNS	20, twice, last: vs. Hou. (9/18/22)	12, at L.V. (10/2/22)
TOTAL NET YARDS	433, at Sea. (9/12/22)	261, vs. S.F. (9/25/22)
TOTAL OFFENSIVE PLAYS	71, vs. Ind. (10/6/22)	48, at L.V. (10/2/22)
NET YARDS RUSHING	149, vs. Hou. (9/18/22)	85, at L.V. (10/2/22)
	33, vs. S.F. (9/25/22)	
	330, at Sea. (9/12/22)	
PASS ATTEMPTS	42, at Sea. (9/12/22)	25, at L.V. (10/2/22)
	29, at Sea. (9/12/22)	
PASSES HAD INTERCEPTED	2, vs. Ind. (10/6/22)	0, 3x, last: at L.V. (10/2/22)
	4, twice, last: vs. Ind. (10/6/22)	
	10, vs. S.F. (9/25/22)	
	48.2, at L.V. (10/2/22)	
	43.6, vs. S.F. (9/25/22)	
	4, vs. Hou. (9/18/22)	
PUNT RETURN YARDS	66, at L.V. (10/2/22)	3, at Sea. (9/12/22)
	3, at Sea. (9/12/22)	
	51, at Sea. (9/12/22)	
	2, vs. Ind. (10/6/22)	
	25, vs. Ind. (10/6/22)	
	13, vs. Hou. (9/18/22)	
	106, at Sea. (9/12/22)	
	2, 3x, last: vs. Ind. (10/6/22)	
	2, at Sea. (9/12/22)	
	6, vs. Ind. (10/6/22)	
	3, twice, last: vs. Ind. (10/6/22)	
	2, vs. S.F. (9/25/22)	
TIME OF POSSESSION	34:29, vs. S.F. (9/25/22)	25:08, at L.V. (10/2/22)

# 2022 REGULAR SEASON OPPONENTS TEAM SINGLE-GAME HIGHS AND LOWS

OPPONENTS	. HIGHS	.LOWS
	. 25, at L.V. (10/2/22)	
	. 385, at L.V. (10/2/22)	
	. 74, at L.V. (10/2/22)	
	. 212, at L.V. (10/2/22)	
	. 38, at L.V. (10/2/22)	
	. 200, vs. Ind. (10/6/22)	
	. 42, vs. Ind. (10/6/22)	
	. 26, vs. Ind. (10/6/22)	
	. 2, vs. Ind. (10/6/22)	
TIMES SACKED	. 6, vs. Ind. (10/6/22)	. 2, twice, last: at L.V. (10/2/22)
GROSS PUNTING AVERAGE	. 53.8, at L.V. (10/2/22)	. 44.3, vs. Ind. (10/6/22)
NET PUNTING AVERAGE	. 49.0, at Sea. (9/12/22)	. 37.3, at L.V. (10/2/22)
PUNT RETURNS	. 5, vs. S.F. (9/25/22)	. 0, at Sea. (9/12/22)
PUNT RETURN YARDS	. 40, vs. S.F. (9/25/22)	. 0, at Sea. (9/12/22)
	. 3, at Sea. (9/12/22)	
	.77, at Sea. (9/12/22)	
INTERCEPTION RETURNS	. 2, vs. Ind. (10/6/22)	. 0, 3x, last: at L.V. (10/2/22)
	. 35, vs. Ind. (10/6/22)	
	. 8, twice, last: vs. Ind. (10/6/22)	
	. 94, vs. Hou. (9/18/22)	
	. 4, vs. Ind. (10/6/22)	
	. 2, vs. S.F. (9/25/22)	
	. 4, twice, last: vs. Ind. (10/6/22)	
	. 2, twice, last: vs. S.F. (9/25/22)	
	. 2, at Sea. (9/12/22)	
TIME OF POSSESSION	. 34:52, at L.V. (10/2/22)	. 25:31, vs. S.F. (9/25/22)

# THE LAST TIME IT HAPPENED

### (REFLECTS THE LAST TIME EACH INDIVIDUAL STATISTIC OCCURRED IN THE REGULAR SEASON AND PLAYOFFS) 2022 PERFORMANCES BOLDED; SUPER BOWL PERFORMANCES IN ITALICS

#### 100 YARDS RUSHING:

Broncos: Melvin Gordon III, 12-110, vs. Kansas City 1/8/22 Terrell Davis, 25-102, vs. Atlanta, 1/31/99 Playoffs: Opponents: Josh Jacobs, 28-144, at Las Vegas, 10/2/22

Ray Rice, 30-131, 1 TD, vs. Baltimore, 1/12/13 Playoffs:

#### 200 YARDS RUSHING:

Broncos: Knowshon Moreno, 37-224, 1 TD, at New England, 11/24/13

Plavoffs: Has never happened

Leonard Fournette 29-225, 0 TD, vs. Jacksonville, 9/29/19 Opponents: Tim Smith, 23-204, 2TD, vs. Washington, 1/31/88 Playoffs:

#### TWO 100-YARD RUSHERS:

Willis McGahee (163) and Tim Tebow (118), at Oakland, 11/6/11 Broncos: Terrell Davis (184) and Derek Loville (103), vs. Jacksonville, 12/27/97 Curt Warner (126) and John L. Williams (109), at Seattle, 12/11/88 Playoffs: Opponents:

Plavoffs: Has never happened

#### 100-YARD RUSHER AND 100-YARD RECEIVER:

Phillip Lindsay (101) and Tim Patrick (101), at New England, 10/18/20 Terrell Davis (102) and Rod Smith (152), vs. Atlanta, 1/31/99 Broncos: Playoffs: Josh Jacobs (144) and Davante Adams (101), at Las Vegas, 10/2/22 Opponents: Tim Smith (204) and Ricky Sanders (193), vs. Washington, 1/31/88 Playoffs:

#### 100-YARD RUSHER AND TWO 100-YARD RECEIVERS:

Ronnie Hillman (111), Demaryius Thomas (111) and Emmanuel Sanders (109), at Cleveland, 10/18/15

Playoffs: Has never happened

Opponents: Ryan Grant (104), Greg Jennings (141) and James Jones (107) vs. Green Bay, 10/29/07 - OT

Playoffs: Has never happened

#### 100-YARD RUSHER, 300-YARD PASSER, 100-YARD RECEIVER:

C.J. Anderson (101), Peyton Manning (340), Demaryius Thomas (168), vs. Green Bay, 11/1/15 Broncos: Terrell Davis (102), John Elway (336), Rod Smith (152), vs. Atlanta, 1/31/99 Playoffs: R. Grant (104 rush), B. Favre (331 pass), G. Jennings (141 rec.), J. Jones (107 rec.) vs. G.B., 10/29/07 - OT Opponents: Tim Smith (204), Doug Williams (340), Ricky Sanders (193), vs. Washington, 1/31/88 Playoffs:

#### 100-YARD RUSHER, 300-YARD PASSER AND TWO 100-YARD RECEIVERS:

M. Ball (117), P. Manning (403), E. Decker (174) and D. Thomas (106), at Kansas City, 12/1/13 Broncos:

Plavoffs: Has never happened

Opponents: R. Grant (104 rush), B. Favre (331 pass), G. Jennings (141 rec.), J. Jones (107 rec.), vs. Green Bay, 10/29/07 - OT

Playoffs: Has never happened

#### 100-YARD RUSHER AND 300-YARD PASSER:

C.J. Anderson (101) and Peyton Manning (340), vs. Green Bay, 11/1/15 Broncos: Playoffs:

Terrell Davis (102) and John Elway (336), vs. Atlanta, 1/31/99

James Conner (106) and Ben Roethlisberger (311), at Pittsburgh, 9/20/20 Opponents:

Ray Rice (131) and Joe Flacco (331), vs. Baltimore, 1/12/13 Plavoffs:

#### 100-YARD RECEIVER AND 300-YARD PASSER:

Jerry Jeudy (102) and Russell Wilson (340), at Seattle, 9/12/22 Broncos:

Playoffs: Demaryius Thomas (134) and Peyton Manning (400), vs. New England, 1/19/14

Opponents: Darren Waller (117) and Derek Carr (371), vs. Las Vegas, 1/3/21 Playoffs: Rob Gronkowski (144) and Tom Brady (310), vs. New England, 1/24/16

#### TWO 100-YARD RECEIVERS AND 300-YARD PASSER:

Emmanuel Sanders (100), Demaryius Thomas (126) and Trevor Siemian (334), at Tennessee, 12/11/16 Broncos:

Playoffs: Has never happened

Opponents: Stefon Diggs (147), Cole Beasley (112) and Josh Allen (359), vs. Buffalo, 12/19/20 Reggie Wayne (221), Dallas Clark (112) and Peyton Manning (458), at Indianapolis, 1/9/05 Plavoffs:

#### THREE 100-YARD RECEIVERS AND 300-YARD PASSER:

Has never happened Broncos: Playoffs: Has never happened

Opponents: Terrance Williams (151), Dez Bryant (141), Jason Witten (121) and Tony Romo (506), at Dallas, 10/6/13

Playoffs: Has never happened

#### TWO RUSHING TOUCHDOWNS:

Broncos: Drew Lock, 4-35, 2 TD, vs. Kansas City, 1/8/22 Mike Anderson, 19-69, 2 TD, vs. New England, 1/14/06 Plavoffs: Josh Jacobs, 28-144, 2 TD, at Las Vegas, 10/2/22 Opponents: Playoffs: Jamal Lewis, 30-110, 2 TD, at Baltimore, 12/31/00

#### THREE RUSHING TOUCHDOWNS:

C.J. Anderson, 13-87, 3 TD, vs. Oakland, 12/28/14 Terrell Davis, 30-157, 3 TD, vs. Green Bay, 1/25/98 Broncos: Playoffs: Latavius Murray, 20-114, 3 TD, at Oakland, 11/6/16 Opponents: Napoleon McCallum, 13-81, 3 TD, at L.A. Raiders, 1/9/94 Plavoffs:

#### **FOUR RUSHING TOUCHDOWNS:**

Clinton Portis, 22-218, 5 TD, vs. Kansas City, 12/7/03 Broncos:

Playoffs: Has never happened

Opponents: Curt Warner, 23-126, 4 TD, at Seattle, 12/11/88

Has never happened Playoffs:

#### **FIVE RUSHING TOUCHDOWNS:**

Broncos: Clinton Portis, 22-218, 5 TD, vs. Kansas City, 12/7/03

Has never happened Playoffs: Opponents: Has never happened Has never happened Playoffs:

#### **300 YARDS PASSING:**

Russell Wilson, 29-42, 340 yds., 1 TD, 0 INT, at Seattle, 9/12/22 Broncos: Plavoffs: Tim Tebow, 10-21, 316 yds., 2 TD, 0 INT, vs. Pittsburgh, 1/8/12 Justin Herbert, 28-44, 303 yds., 2 TD, 2 INT, vs. L.A Chargers 11/28/21 Tom Brady, 27-56, 310 yds., 1 TD, 2 INT, vs. New England, 1/24/16 Opponents: Playoffs:

#### AND YARDS PASSING:

Peyton Manning, 34-57, 438 yds., 2 TD, 2 INT, at New England, 11/2/14Broncos: Peyton Manning, 32-43, 400 yds., 2 TD, 0 INT, vs. New England, 1/19/14
Ben Roethlisberger, 41-56, 462 yds., 1 TD, 2 INT, vs. Pittsburgh, 11/25/18 Playoffs: Opponents: Peyton Manning, 27-33, 458 yds., 4 TD, 1 INT, at Indianapolis, 1/9/05 Plavoffs:

#### THREE TOUCHDOWN PASSES:

Teddy Bridgewater, 35-49, 334 yds., 3 TD, 3 INT, vs. Las Vegas, 10/17/21 Peyton Manning, 28-43, 290 yds., 3 TD, 2 INT, vs. Baltimore, 1/12/13 Broncos: Playoffs: Matt Ryan, 25-35, 284, 3 TD, 1 INT, at Atlanta, 11/8/20 Opponents:

Joe Flacco, 18-34, 331 yds., 3 TD, 0 INT, vs. Baltimore, 1/12/13 Playoffs:

#### **FOUR TOUCHDOWN PASSES:**

Broncos Drew Lock, 21-27, 280 yds., 4 TD, 0 INT, at Carolina, 12/13/20

Playoffs: Has never happened

Opponents: Patrick Mahomes, 24-34, 303 yds., 4 TD, 1 INT, at Kansas City, 10/28/18 Playoffs: Tom Brady, 26-34, 363 yds., 6 TD, 1 INT, at New England, 1/14/12

#### **FIVE TOUCHDOWN PASSES:**

Broncos: Peyton Manning, 31-44, 340 yds., 5 TD, 2 INT, at Oakland, 11/9/14

Playoffs: Has never happened

Tony Romo, 25-36, 506 yds., 5 TD, 1 INT, at Dallas, 10/6/13 Opponents: Tom Brady, 26-34, 363 yds., 6 TD, 1 INT, at New England, 1/14/12 Playoffs:

#### SIX OR MORE TOUCHDOWN PASSES:

Peyton Manning, 27-42, 462 yds., 7 TD, 0 INT, vs. Baltimore, 9/5/13 Broncos: Plavoffs: Has never happened

Opponents: Len Dawson, 23-38, 435 yds., 6 TD, 0 INT, at Kansas City, 11/1/64 Playoffs: Tom Brady, 26-34, 363 yds., 6 TD, 1 INT, at New England, 1/14/12

#### 100 YARDS RECEIVING:

Broncos: Courtland Sutton, 7-122, vs. Houston, 9/18/22 Demaryius Thomas, 13-118, 1 TD, vs. Seattle, 2/2/14 Playoffs: Opponents: Davante Adams, 9-101, at Las Vegas, 10/2/22 Playoffs: Rob Gronkowski, 8-144, 1 TD, vs. New England, 1/24/16

### 200 YARDS RECEIVING:

Broncos: Demaryius Thomas, 8-226, 2 TD, vs. Arizona, 10/5/14 Playoffs: Demaryius Thomas, 4-204, 1 TD, vs. Pittsburgh, 1/8/12 Opponents: George Kittle 7-210, at San Francisco, 12/9/18 Playoffs: Reggie Wayne, 10-221, 2 TD, at Indianapolis, 1/9/05

#### TWO 100-YARD RECEIVERS:

Emmanuel Sanders, 11-100, 1 TD and Demaryius Thomas, 10-126, 0 TD at Tennessee, 12/11/16 Broncos:

Plavoffs: Has never happened

Stefon Diggs (11-147) and Cole Beasley (8-112), vs. Buffalo, 12/19/20 Opponents: Reggie Wayne (221) and Dallas Clark (112), at Indianapolis, 1/9/05 Plavoffs:

#### TWO RECEIVING TOUCHDOWNS:

KJ Hamler, 2-86, 2 TD, at Carolina, 12/13/20 Broncos: Owen Daniels, 2-33, 2 TD, vs. New England, 1/24/16 Playoffs: DeVonta Smith, 4-66, 2 TD, vs Philadelphia, 11/14/21 Opponents: Playoffs: Keenan Allen, 6-142, 2 TD, vs. San Diego, 1/12/14

#### THREE RECEIVING TOUCHDOWNS:

Broncos: Demaryius Thomas, 10-87, 3 TD, vs. Miami, 11/23/14

Playoffs: Has never happened

Dallas Clark, 5-43, 3 TD, at Indianapolis, 12/13/09 Opponents: Playoffs: Rob Gronkowski, 10-145, 3 TD, at New England, 1/14/12

#### FOUR RECEIVING TOUCHDOWNS:

Eric Decker, 8-174, 4 TD, at Kansas City, 12/1/13 Broncos:

Playoffs: Has never happened

Lance Alworth, 9-171, 4 TD, vs. San Diego, 12/1/68 Opponents:

Plavoffs: Has never happened

#### TWO INTERCEPTIONS:

Caden Sterns, 2, vs. Indianapolis, 10/6/22 Darrien Gordon, 2, vs. Atlanta, 1/31/99 Broncos: Playoffs: Tyrann Mathieu, 2, at Kansas City, 12/6/20 Opponents: David Macklin, 2, at Indianapolis, 1/4/04 Playoffs:

# THE LAST TIME IT HAPPENED

#### THREE INTERCEPTIONS:

Deltha O'Neal, 4, vs. Kansas City, 10/7/01 Broncos: Playoffs: Has never happened Mark Kelso, 3, at Buffalo, 12/12/92 Opponents:

Playoffs: Has never happened

#### **FOUR INTERCEPTIONS:**

Deltha O'Neal, 4, vs. Kansas City, 10/7/01 Broncos:

Playoffs: Has never happened Opponents: Has never happened Playoffs: Has never happened

#### TWO SACKS:

Broncos: Bradley Chubb, 2.5, vs. Indianapolis, 10/6/22Playoffs: Von Miller, 2.5, vs. Carolina, 2/7/16 DeForest Buckner, 2, vs. Indianapolis, 10/6/22 Opponents: Playoffs: Kony Ealy, 3, vs. Carolina, 2/7/16

#### THREE SACKS:

Shelby Harris, 3, at Minnesota, 11/17/19 Broncos:

Playoffs: Has never happened

Max Crosby, 3, vs. Las Vegas, 10/17/21 Opponents: Kony Ealy, 3, vs. Carolina, 2/7/16 Playoffs:

#### **FOUR SACKS:**

Elvis Dumervil, 4, vs. Cleveland, 9/20/09 Broncos: Playoffs: Has never happened Khalil Mack, 5, vs. Oakland, 12/13/15 Opponents:

Playoffs: Has never happened

#### TWO FUMBLE RECOVERIES:

Broncos: Elvis Dumervil, 2, vs. Minnesota, 12/30/07 - OT

Playoffs: Has never happened

Opponents: Michael Jackson, 2, at Seattle, 9/12/22 Playoffs: Randy Hughes, 2, vs. Dallas, 1/15/78

#### SHUTOUT ON ROAD:

Denver 12, at Cleveland 0, 9/27/92 by Broncos:

Plavoffs:

Has never happened at L.A. Chargers 21, Denver 0, 10/22/17 by Opponents:

Playoffs: Has never happened

#### SHUTOUT AT HOME:

at Denver 26, N.Y. Jets 0, 9/26/21 by Broncos: Playoffs: Has never happened by Opponents: Has never happened Playoffs: Has never happened

#### **OVERTIME WIN AWAY FROM DENVER:**

Denver 26, at Cleveland 23, 10/18/15 Denver 23, at Cleveland 20, 1/11/87 Playoffs: at Seattle 26, Denver 20, 9/21/14 Opponents: Playoffs: Has never happened

Denver 17, at Green Bay 17, 9/20/87

#### **OVERTIME WIN IN DENVER:**

at Denver 20, Cincinnati 17, 12/28/15 Broncos: at Denver 29, Pittsburgh 23, 1/8/12 Playoffs: Opponents: Indianapolis 12, at Denver 9, 10/6/22 Playoffs: Baltimore 38, at Denver 25, 1/12/13 at Denver 35, Pittsburgh 35, 9/22/74 TIE:

40 POINTS:

at Denver 45 Arizona 10 10/18/18 Broncos: at Denver 42, Jacksonville 17, 12/27/97 Plavoffs: at New England 41, Denver 16, 11/12/17 Opponents: Playoffs: vs. Seattle 43, Denver 8, 2/2/14

#### 50 POINTS:

at Denver 51, Tennessee 28, 12/8/13 Broncos:

Has never happened Playoffs:

at Philadelphia 51, Denver 23, 11/5/17 Opponents: Playoffs: San Francisco 55, Denver 10, 1/28/90

#### TWO-POINT CONVERSION:

Broncos: Teddy Bridgewater pass to Courtland Sutton, at Dallas, 11/7/21 Playoffs: Peyton Manning pass to Bennie Fowler, vs. Carolina, 2/7/16 Opponents: Derek Carr pass to Darren Waller, vs. Las Vegas, 1/3/21

Playoffs: Has never happened

#### THREE FIELD GOALS:

Brandon McManus, 3, vs. Indianapolis, 10/6/22 Broncos: Brandon McManus, 3, vs. Carolina, 2/7/16 Playoffs: Ka'imi Fairbairn, 3, vs. Houston, 9/18/22 Opponents: Chris Boswell, 3, vs. Pittsburgh, 1/17/16 Playoffs:

#### **FOUR FIELD GOALS:**

Broncos: Brandon McManus, 4, vs. N.Y. Jets, 9/26/21 Brandon McManus, 5, vs. Pittsburgh, 1/17/16 Plavoffs: Opponents: Chase McLaughlin, 4, vs. Indianapolis, 10/6/22

Has never happened Playoffs:

#### **FIVE FIELD GOALS:**

Connor Barth, 5, at San Diego, 12/14/14 Broncos: Brandon McManus, 5, vs. Pittsburgh, 1/17/16 Plavoffs: Harrison Butker, 5, at Kansas City, 12/6/20 Opponents:

Plavoffs: Has never happened

#### SIX FIELD GOALS:

Broncos: Brandon McManus, 6, at New England, 10/18/20

Plavoffs: Has never happened

Opponents: Jeff Wilkins, 6, at St. Louis, 9/10/06

Playoffs: Has never happened

#### **PUNT RETURN FOR A TOUCHDOWN:**

Diontae Spencer, 83 yds., at Carolina, 12/13/20 Broncos: Playoffs Trindon Holliday, 90 yds., vs. Baltimore, 1/12/13 Jamal Agnew, 64 yds., vs. Detroit, 12/22/19 Opponents:

Playoffs: Has never happened

#### KICKOFF RETURN FOR A TOUCHDOWN:

Broncos: Trindon Holliday, 105 yds., vs. Philadelphia, 9/29/13 Trindon Holliday, 104 yds., vs. Baltimore, 1/12/13 Andre Roberts, 101 yds., at L.A. Chargers, 1/2/22 Playoffs: Opponents: Percy Harvin, 87 yds., vs. Seattle, 2/2/14 Plavoffs:

#### INTERCEPTION RETURN FOR A TOUCHDOWN:

Pat Surtain II, 70 yds., vs. L.A. Chargers, 11/28/21 Broncos: Playoffs: Has never happened Opponents: Daniel Sorensen, 75 yds., at Kansas City, 12/5/21 Malcolm Smith, 69 yds., vs. Seattle, 2/2/14 Playoffs:

#### **FUMBLE RETURN FOR A TOUCHDOWN:**

Kareem Jackson, 70 yds., at Houston, 12/8/19

Playoffs: Malik Jackson, recovered in end zone, vs. Carolina, 2/7/16

Opponents: Amik Robertson, 68 yds., at Las Vegas, 10/2/22

Playoffs: Has never happened

#### MISSED FIELD GOAL RETURN FOR A TOUCHDOWN:

Broncos: Has never happened Playoffs: Has never happened

Opponents: Chris McAlister, 107 yds., at Baltimore, 9/30/02

Playoffs: Has never happened

#### **BLOCKED PUNT:**

Broncos: Joe Jones, at Baltimore, 9/23/18

Playoffs: Has never happened

Pat O'Connor, vs. Tampa Bay, 9/27/20 Opponents: Playoffs: Blake Spence, vs. N.Y. Jets, 1/17/99

#### **BLOCKED PUNT RETURN FOR A TOUCHDOWN:**

Steven Johnson, vs. Philadelphia, 9/29/13 Broncos: Playoffs: Has never happened Opponents: Alex Bannister, 9 yds., at Seattle, 10/14/01

Playoffs: Travis Davis, 29 yds., vs. Jacksonville, 12/27/97

#### **BLOCKED FIELD GOAL:**

Shelby Harris & Dre'Mont Jones, vs. Washington, 10/31/21 Broncos:

Plavoffs: Has never happened

Opponents: Grover Stewart, vs Indianapolis, 10/6/22

Playoffs: Has never happened

### BLOCKED FIELD GOAL RETURN FOR A TOUCHDOWN:

Louis Wright, 60 yds., vs. San Diego, 11/17/85 Broncos:

Has never happened Plavoffs:

Opponents: Cornelius Bennett, 80 yds., at Buffalo, 9/30/90

Playoffs: Has never happened

#### MISSED/BLOCKED POINT-AFTER-TOUCHDOWN ATTEMPT:

Broncos: Brandon McManus (kick short), at Las Vegas, 10/2/22 Playoffs: Jason Elam (Blocked by Clyde Simmons), vs. Jacksonville, 1/4/97 Opponents: Daniel Carlson (kick failed, wide left), at Las Vegas, 10/2/22 Stephen Gostkowski (kick failed, wide right), vs. New England, 1/24/16 Playoffs:

#### SAFETY:

Jimmy Garoppolo tackled in the end zone by Mike Purcell, vs. San Francisco, 9/25/22 Broncos: Playoffs: Tony Eason sacked in the end zone by Rulon Jones, vs. New England, 1/4/87 Jeff Driskel tackled in the end zone by Shaquil Barrett, vs. Tampa Bay, 9/27/20 Opponents: Playoffs: Knowshon Moreno tackled in the end zone by C. Avril, vs. Seattle, 2/2/14

# 2022 DENVER BRONCOS NUMERICAL ROSTER

	2022 1	UEI	A A I	<b>⊏</b> K	DK			WERICAL	. RU
No.	Name	Pos.	Ht.	Wt.	Age	Ехр.	College	Hometown	How Acq.
1	KJ Hamler	WR	5-9	178	23	3	Penn State	Pontiac, Mich.	D2-'20
2	Pat Surtain II	СВ	6-2	202	22	2	Alabama	Plantation, Fla.	D1-'21
3 4	Russell Wilson	QB QB	5-11 6-2	215 202	33 26	11 4	Wisconsin Boise State	Cincinnati, Ohio Spokane, Wash.	T-'22 CFA-'19
6	Brett Rypien P.J. Locke	S	5-10	202	25	3	Texas	Beaumont, Texas	FA-'19
8	Brandon McManus	K	6-3	201	31	9	Temple	Lansdale, Pa.	FA-'14
9	Kendall Hinton	WR	6-0	195	25	3	Wake Forest	Durham, N.C.	CFA-'20
10	Jerry Jeudy	WR	6-1	193	23	3	Alabama	Deerfield Beach, Fla.	D1-'20
12	Montrell Washington	WR	5-10	170	23	R	Samford	Canton, Ga.	D5b-'22
14	Courtland Sutton	WR	6-4	216	27	5	Southern Methodist	Brenham, Texas	D2-'18
15 16	Jalen Virgil Tyrie Cleveland	WR WR	6-1 6-2	210 205	24 25	R 3	Appalachian State Florida	Lawrenceville, Ga. Houston, Texas	CFA-'22 D7a-'20
17	Corliss Waitman	P	6-2	210	27	2	South Alabama	Ghent, Belgium	W-'22
20	Darius Phillips	СВ	5-10	190	27	5	Western Michigan	Detroit, Mich.	FA-'22
21	K'Waun Williams	СВ	5-9	185	31	8	Pittsburgh	Paterson, N.J.	UFA-'22
22	Kareem Jackson	S	5-10	183	34	13	Alabama	Macon, Ga.	UFA-'22
25	Melvin Gordon III	RB RB	6-1	215	29	8	Wisconsin	Kenosha, Wis.	UFA-'22
26 27	Mike Boone Damarri Mathis	CB	5-10 5-11	206 195	27 23	5 R	Cincinnati Pittsburgh	Macclenny, Fla. Lakeland. Fla.	UFA-'21 D4a-'22
28	Latavius Murray	RB	6-3	230	32	10	Central Florida	Nedrow, N.Y.	FA-'22
30	Caden Sterns	S	6-1	207	22	2	Texas	Cibolo, Texas	D5a-'21
32	Delarrin Turner-Yell	S	5-11	200	22	R	Oklahoma	Hempstead, Texas	D5a-'22
34	Essang Bassey	СВ	5-10	190	24	3	Wake Forest	Columbus, Ga.	W-'22
40	Justin Strnad	ILB	6-3	235	26	3	Wake Forest	Palm Harbor, Fla.	D5-'20
42 47	Nik Bonitto Josey Jewell	OLB ILB	6-3 6-2	240 236	23 27	R 5	Oklahoma	Fort Lauderdale, Fla. Decorah, Iowa	D2-'22 D4a-'18
49	Alex Singleton	ILB	6-2	240	28	4	Iowa Montana State	Thousand Oaks, Calif.	UFA-'22
50	Jonas Griffith	ILB	6-4	250	25	2	Indiana State	Louisville, Ky.	T-'21
53	Jonathon Cooper	OLB	6-4	257	24	2	Ohio State	Gahanna, Ohio	D7b-'21
55	Bradley Chubb	OLB	6-4	275	26	5	North Carolina State	Marietta, Ga.	D1-'18
56	Baron Browning	OLB	6-3	240	23	2	Ohio State	Fort Worth, Texas	D3b-'21
57	Billy Turner	OL	6-5	310	30	9	North Dakota State	Arden, Minn.	UFA-'22
60 61	Luke Wattenberg Graham Glasgow	C G	6-5 6-6	300 310	25 30	R 7	Washington Michigan	Trabuco Canyon, Calif. Aurora, Ill.	D5c-'22 UFA-'20
66	Dalton Risner	G	6-5	312	27	4	Kansas State	Wiggins, Colo.	D2a-'19
73	Cam Fleming	T	6-5	320	30	9	Stanford	Fort Hood, Texas	UFA-'22
76	Calvin Anderson	T	6-5	300	26	4	Texas	Philadelphia, Pa.	FA-'19
77	Quinn Meinerz	G/C	6-3	320	23	2	Wisconsin-Whitewater	Hartford, Wis.	D3a-'21
79	Lloyd Cushenberry III Eric Saubert	C TE	6-4 6-5	315	24	3 6	Louisiana State	Geismar, La.	D3b-'20 FA-'22
82 83	Andrew Beck	FB/TE	6-3	253 255	28 26	4	Drake Texas	Chicago, Ill. Tampa, Fla.	W-'19
85	Albert Okwuegbunam	TE	6-5	258	24	3	Missouri	Springfield, III.	D4-'20
87	Eric Tomlinson	TE	6-6	263	30	7	UTEP	Oklahoma City, Okla.	UFA-'22
91	Matt Henningsen	DE	6-3	291	23	R	Wisconsin	Menomonee Falls, Wis.	D6-'22
93	Dre'Mont Jones	DE	6-3	281	25	4	Ohio State	Cleveland, Ohio	D3-'19
94	Aaron Patrick	OLB DL	6-4 6-6	245	25 24	2	Eastern Kentucky	Dayton, Ohio	FA-'21 D4b-'22
96 97	Eyioma Uwazurike D.J. Jones	DT	6-0	320 305	27	R 6	lowa State Mississippi	Detroit, Mich. Greenville, S.C.	UFA-'22
98	Mike Purcell	DL	6-3	328	31	7	Wyoming	Highlands Ranch, Colo.	FA-'19
99	DeShawn Williams	DL	6-1	291	29	5	Clemson	Central, S.C.	FA-'20
PRAG	CTICE SQUAD								
11	Josh Johnson	QB	6-2	201	36	13	San Diego	Oakland, Calif.	UFA-'22
29	Faion Hicks	CB	5-10	192	24	R	Wisconsin	Miami, Fla.	D7-'22
35 36	Ja'Quan McMillian Devine Ozigbo	CB RB	5-10 6-0	183 225	22 26	R 4	East Carolina Nebraska	Winston-Salem, N.C. Sache, Texas	CFA-'22 W-'22
41	Anthony Harris	S	6-1	202	31	8	Virginia	Chesterfield, Va.	FA-'22
43	Kana'i Mauga	ILB	6-2	245	22	R	Southern California	Waianae, Hawaii	CFA-'22
48	Mitchell Fraboni	LS	6-2	223	25	1	Arizona State	Phoenix, Ariz.	FA-'22
52	Netane Muti	G	6-3	315	23	3	Fresno State	Wahiawa, O'ahu, Hawai'i	D6-'20
54	Harvey Langi	LB	6-2	250	30	5	Brigham Young	South Jordan, Utah	FA-'22
75 78	Quinn Bailey Will Sherman	T T	6-6 6-4	323 300	26 23	4 2	Arizona State Colorado	Gilbert, Ariz. Allen, Texas	CFA-'19 FA-'22
84	Trinity Benson	WR	6-0	180	25	2	East Central	Lewisville, Texas	FA-'22
92	Jonathan Harris	DL	6-5	295	26	3	Lindenwood	Aurora, III.	W-'19
95	McTelvin Agim	DL	6-3	300	25	3	Arkansas	Texarkana, Texas	D3c-'20
	RVE/PHYSICALLY UNABL							-	
69	Tom Compton	OL	6-6	315	33	11	South Dakota	Rosemount, Minn.	UFA-'22
RESE 5	RVE/INJURED Randy Gregory	OLB	6-5	242	29	6	Nebraska	Jacksonville, Fla.	UFA-'22
13	Michael Ojemudia	CB	6-1	200	25	3	lowa	Farmington Hills, Mich.	D3a-'20
23	Ronald Darby	СВ	5-11	193	28	8	Florida State	Oxon Hill, Md.	UFA-'21
28	Damarea Crockett	RB	5-11	225	24	2	Missouri	Little Rock, Ark.	FA-'22
31	Justin Simmons	S	6-2	202	28	7	Boston College	Manassas, Va.	D3-'16
33	Javonte Williams	RB	5-10	220	22	2	North Carolina	Wallace, N.C.	D2-'21
45	Christopher Allen	OLB	6-4	242	24	R	Alabama Northern Colorado	Baton Rouge, La.	CFA-'22
46 72	Jacob Bobenmoyer Garett Bolles	LS T	6-2 6-5	235 300	25 30	3 6	Northern Colorado Utah	Cheyenne, Wyo. Walnut Creek, Calif.	FA-'20 D1-'17
80	Greg Dulcich	TE	6-4	245	22	R	UCLA	Glendale, Calif.	D3-'22
81	Tim Patrick	WR	6-4	212	28	5	Utah	San Diego, Calif.	FA-'17



#### **COACHING STAFF**

PRONUNCIATION GUIDE
Name Pronunciation
Jacob <b>Bobenmoyer</b> BOB-en-meyer
Garett BollesBOWLS
Graham <b>Glasgow</b> GLASS-go
Jerry <b>Jeudy</b> Judy
Josey JewellJOE-zee
Damarri Mathis DUH-mar-EE
Quinn Meinerz minors
Albert Okwuegbunam
OH-koo-AY-boo-nom
Dalton <b>Risner</b> RISE-ner
Brett RypienRIP-en
Eric <b>Saubert</b> saw-BERT
Justin <b>Strnad</b> stir-NAHD
Pat <b>Surtain</b> IIsur-TAN
<b>Delarrin</b> Turner-YellDUH-lare-EE-in
Eyioma Uwazurike
en-YO-mah oo-WAZ-zur-EE-kay
DeShawn WilliamsDEE-shawn
K'Waun Williams kay-WAHN

#### HOW ACQUIRED KEY

CFA	College Free Agent
D	Draft Pick
FA	Free Agent
T	Trade
<b>UFA</b>	Jnrestricted Free Agent
w	Waivers

Roster last updated 10/11/22

# 2022 DENVER BRONCOS ALPHABETICAL ROSTER

	2022			D	K		JUS ALPI	HADEIICA	AL R
No.	Name	Pos.	Ht.	Wt.	Age	Ехр.	College	Hometown	How Acq.
76	Anderson, Calvin	T	6-5	300	26	4	Texas	Philadelphia, Pa.	FA-'19
34 83	Bassey, Essang Beck, Andrew	CB FB/TE	5-10 6-3	190 255	24 26	3 4	Wake Forest Texas	Columbus, Ga. Tampa, Fla.	CFA-'20 W-'19
42	Bonitto, Nik	OLB	6-3	240	23	R	Oklahoma	Fort Lauderdale, Fla.	D2-'22
26	Boone, Mike	RB	5-10	206	27	5	Cincinnati	Macclenny, Fla.	UFA-'21
56	Browning, Baron	OLB	6-3	240	23	2	Ohio State	Fort Worth, Texas	D3b-'21
55	Chubb, Bradley	OLB	6-4	275	26	5	North Carolina State	Marietta, Ga.	D1-'18
16	Cleveland, Tyrie	WR	6-2	205	25	3	Florida Obia State	Houston, Texas	D7a-'20
53 79	Cooper, Jonathon Cushenberry III, Lloyd	OLB C	6-4 6-4	257 315	24 24	2	Ohio State Louisiana State	Gahanna, Ohio Geismar, La.	D7b-'21 D3b-'20
73	Fleming, Cam	T	6-5	320	30	9	Stanford	Fort Hood, Texas	UFA-'22
61	Glasgow, Graham	G	6-6	310	30	7	Michigan	Aurora, III.	UFA-'20
25	Gordon III, Melvin	RB	6-1	215	29	8	Wisconsin	Kenosha, Wis.	UFA-'22
50	Griffith, Jonas	ILB	6-4	250	25	2	Indiana State	Louisville, Ky.	T-'21
1 91	Hamler, KJ Henningsen, Matt	WR DE	5-9 6-3	178 291	23 23	3 R	Penn State Wisconsin	Pontiac, Mich. Menomonee Falls, Wis.	D2-'20 D6-'22
9	Hinton, Kendall	WR	6-0	195	25	3	Wake Forest	Durham, N.C.	CFA-'20
22	Jackson, Kareem	S	5-10	183	34	13	Alabama	Macon, Ga.	UFA-'22
10	Jeudy, Jerry	WR	6-1	193	23	3	Alabama	Deerfield Beach, Fla.	D1-'20
47	Jewell, Josey	ILB	6-2	236	27	5	lowa	Decorah, Iowa	D4a-'18
97	Jones, D.J.	DT	6-0	305	27	6	Mississippi	Greenville, S.C.	UFA-'22
93 6	Jones, Dre'Mont Locke, P.J.	DE S	6-3 5-10	281 202	25 25	4 3	Ohio State Texas	Cleveland, Ohio Beaumont, Texas	D3-'19 FA-'19
27	Mathis, Damarri	СВ	5-11	195	23	R	Pittsburgh	Lakeland, Fla.	D4a-'22
8	McManus, Brandon	K	6-3	201	31	9	Temple	Lansdale, Pa.	FA-'14
77	Meinerz, Quinn	G/C	6-3	320	23	2	Wisconsin-Whitewater	Hartford, Wis.	D3a-'21
28	Murray, Latavius	RB	6-3	230	32	10	Central Florida	Nedrow, N.Y.	FA-'22
85 94	Okwuegbunam, Albert Patrick, Aaron	t TE OLB	6-5 6-4	258 245	24 25	3 2	Missouri Eastern Kentucky	Springfield, III. Dayton, Ohio	D4-'20 FA-'21
20	Phillips, Darius	CB	5-10	190	27	5	Western Michigan	Detroit, Mich.	FA-'22
98	Purcell, Mike	DL	6-3	328	31	7	Wyoming	Highlands Ranch, Colo.	FA-'19
66	Risner, Dalton	G	6-5	312	27	4	Kansas State	Wiggins, Colo.	D2a-'19
4	Rypien, Brett	QB	6-2	202	26	4	Boise State	Spokane, Wash.	CFA-'19
82	Saubert, Eric	TE ILB	6-5	253 240	28 28	6 4	Drake Montana State	Chicago, Ill.	FA-'22 UFA-'22
49 30	Singleton, Alex Sterns, Caden	S	6-2 6-1	207	22	2	Texas	Thousand Oaks, Calif. Cibolo, Texas	D5a-'21
40	Strnad, Justin	ILB	6-3	235	26	3	Wake Forest	Palm Harbor, Fla.	D5-'20
2	Surtain II, Pat	СВ	6-2	202	22	2	Alabama	Plantation, Fla.	D1-'21
14	Sutton, Courtland	WR	6-4	216	27	5	Southern Methodist	Brenham, Texas	D2-'18
87	Tomlinson, Eric	TE	6-6	263	30	7	UTEP	Oklahoma City, Okla.	UFA-'22
57 32	Turner, Billy Turner-Yell, Delarrin	OL S	6-5 5-11	310 200	30 22	9 R	North Dakota State Oklahoma	Arden, Minn. Hempstead, Texas	UFA-'22 D5a-'22
96	Uwazurike, Eyioma	DL	6-6	320	24	R	Iowa State	Detroit, Mich.	D3a- 22 D4b-'22
15	Virgil, Jalen	WR	6-1	210	24	R	Appalachian State	Lawrenceville, Ga.	CFA-'22
17	Waitman, Corliss	Р	6-2	210	27	2	South Alabama	Ghent, Belgium	W-'22
12	Washington, Montrell	WR	5-10	170	23	R	Samford	Canton, Ga.	D5b-'22
60 99	Wattenberg, Luke Williams, DeShawn	C DL	6-5 6-1	300 291	25 29	R 5	Washington Clemson	Trabuco Canyon, Calif. Central, S.C.	D5c-'22 FA-'20
21	Williams, K'Waun	CB	5-9	185	31	8	Pittsburgh	Paterson, N.J.	UFA-'22
3	Wilson, Russell	QB	5-11	215	33	11	Wisconsin	Cincinnati, Ohio	T-'22
	CTICE SQUAD								
95	Agim, McTelvin	DL	6-3	300	25	3	Arkansas	Texarkana, Texas	D3c-'20
75 84	Bailey, Quinn Benson, Trinity	T WR	6-6 6-0	323 180	26 25	4 2	Arizona State East Central	Gilbert, Ariz. Lewisville, Texas	CFA-'19 FA-'22
48	Fraboni, Mitchell	LS	6-2	223	25	1	Arizona State	Phoenix, Ariz.	FA- 22 FA-'22
41	Harris, Anthony	S	6-1	202	31	8	Virginia	Chesterfield, Va.	FA-'22
92	Harris, Jonathan	DL	6-5	295	26	3	Lindenwood	Aurora, III.	W-'19
29	Hicks, Faion	СВ	5-10	192	24	R	Wisconsin	Miami, Fla.	D7-'22
11	Johnson, Josh	QB	6-2	201	36	13	San Diego	Oakland, Calif.	UFA-'22
54 43	Langi, Harvey Mauga, Kana'i	LB ILB	6-2 6-2	250 245	30 22	5 R	Brigham Young Southern California	South Jordan, Utah Waianae, Hawaii	FA-'22 CFA-'22
35	McMillian, Ja'Quan	CB	5-10	183	22	R	East Carolina	Winston-Salem, N.C.	CFA-'22
52	Muti, Netane	G	6-3	315	23	3	Fresno State	Wahiawa, O'ahu, Hawai'i	D6-'20
36	Ozigbo, Devine	RB	6-0	225	26	4	Nebraska	Sache, Texas	W-'22
78	Sherman, Will	T	6-4	300	23	2	Colorado	Allen, Texas	FA-'22
69	RVE/PHYSICALLY UNAE Compton, Tom	OL	6-6	315	33	11	South Dakota	Rosemount, Minn.	UFA-'22
	RVE/INJURED	OL	0-0	313	33	-11	Journ Dakota	Nosemount, wiiiii.	01A-22
45	Allen, Christopher	OLB	6-4	242	24	R	Alabama	Baton Rouge, La.	CFA-'22
46	Bobenmoyer, Jacob	LS	6-2	235	25	3	Northern Colorado	Cheyenne, Wyo.	FA-'20
72	Bolles, Garett	T	6-5	300	30	6	Utah	Walnut Creek, Calif.	D1-'17
28	Crockett, Damarea	RB CB	5-11	225	24 28	2	Missouri	Little Rock, Ark.	FA-'22
23 80	Darby, Ronald Dulcich, Greg	CB TE	5-11 6-4	193 245	28	8 R	Florida State UCLA	Oxon Hill, Md. Glendale, Calif.	UFA-'21 D3-'22
5	Gregory, Randy	OLB	6-5	242	29	6	Nebraska	Jacksonville, Fla.	UFA-'22
13	Ojemudia, Michael	СВ	6-1	200	25	3	lowa	Farmington Hills, Mich.	D3a-'20
81	Patrick, Tim	WR	6-4	212	28	5	Utah	San Diego, Calif.	FA-'17
31 33	Simmons, Justin	S RB	6-2	202	28 22	7	Boston College	Manassas, Va.	D3-'16
55	Williams, Javonte	KD	5-10	220	22	2	North Carolina	Wallace, N.C.	D2-'21



#### **COACHING STAFF**

Title

<u>Coach</u> <u>Title</u>
Nathaniel Hackett Head Coach
<b>Ejiro Evero</b> Defensive Coordinator
Justin OuttenOffensive Coordinator
$\textbf{Dwayne Stukes} \dots \text{Special Teams Coordinator}$
Ola Adams Asst. Defensive Backs
Zach Azzanni Wide Receivers
Butch Barry Offensive Line
$\textbf{Ramon Chinyoung} Off. \ Quality \ Control$
<b>Dom Capers</b> Sr. Defensive Assistant
A.C. Carter Def. Quality Control
Marcus Dixon Defensive Line
Zack GrossiOff. Quality Control
Richard Guarascio  Asst.  Strength  &  Conditioning
Derek Haithcock Asst. to Head Coach
Peter HansenLinebackers
Korey Jones Asst. Strength & Conditioning
Mateo Kambui Coaching Fellow
<b>Bill Kollar</b> Defensive/Special Projects
Klint Kubiak Passing Game Coord./ QBs
$\textbf{Loren Landow} \dots \textbf{Strength \& Conditioning}$
Mike MalloryAsst. Special Teams
<b>Brad Miller</b> Football Strategy Analyst
Jake MorelandTight Ends
Pierre Ngo Asst. Strength and Conditioning
Christian Parker Defensive Backs
Jerry Rosburg Senior Assistant
Ben Steele Asst. Offensive Line
$\textbf{DeAndre Thompson} \ \textbf{Coaching Fellow}$
Bert Watts Outside Linebackers
John Vieira Instructional Designer
Tyrone Wheatley Running Backs

PRONUNCIAT	ION GUIDE
Name	Pronunciation
Jacob Bobenmoyer	BOB-en-meyer
Garett Bolles	BOWLS
Graham Glasgow	GLASS-go
Jerry <b>Jeudy</b>	Judy
Josey Jewell	JOE-zee
Damarri Mathis	DUH-mar-EE
Quinn Meinerz	minors
Albert Okwuegbunam	1
OI	H-koo-AY-boo-nom
Dalton Risner	RISE-ner
Brett Rypien	RIP-en
Eric Saubert	saw-BERT
Justin Strnad	stir-NAHD
Pat Surtain II	sur-TAN
Delarrin Turner-Yell	DUH-lare-EE-in
Eyioma Uwazurike	
en-YO-mah o	oo-WAZ-zur-EE-kay
DeShawn Williams	DEE-shawn
K'Waun Williams	kay-WAHN

#### **HOW ACQUIRED KEY**

CFA	College Free Agent
D	Draft Pick
FA	Free Agent
T	Trade
UFA	Unrestricted Free Agent
w	Waivers

Roster last updated 10/11/22

# 2022 DENVER BRONCOS POSITION-BY-POSITION ROSTER

Updated October 11, 2022

OFFENSE							DEFENSE						
QUARTERBACKS (2)							DEFENSIVE LINE (6)						
No. Name	Pos.	Ht.	Wt.	Age	Ехр.	College	No. Name	Pos.	Ht.	Wt.	Age	Ехр.	College
4 Rypien, Brett	QB	6-2	202	26	4	Boise State	91 Henningsen, Matt	DE	6-3	291	23	R	Wisconsin
3 Wilson, Russell	QB	5-11	215	33	11	Wisconsin	97 Jones, D.J.	DT	6-0	305	27	6	Mississippi
							93 Jones, Dre'Mont	DE	6-3	281	25	4	Ohio State
RUNNING BACKS (3)							98 Purcell, Mike	DL	6-3	328	31	7	Wyoming
No. Name	Pos.	Ht.	Wt.	Age	Ехр.	College	96 Uwazurike, Eyioma	DL	6-6	320	24	R	Iowa State
26 Boone, Mike	RB	5-10	206	27	5	Cincinnati	99 Williams, DeShawn	DL	6-1	291	29	5	Clemson
25 Gordon, Melvin	RB	6-1	215	29	8	Wisconsin							
28 Murray, Latavius	RB	6-3	230	32	10	Central Florida	LINEBACKERS (9)						
							No. Name	Pos.	Ht.	Wt.	Age	Ехр.	College
WIDE RECEIVERS (7)							42 Bonitto, Nik	OLB	6-3	240	23	R	Oklahoma
No. Name	Pos.	Ht.	Wt.	Age	Ехр.	College	56 Browning, Baron	OLB	6-3	240	23	2	Ohio State
16 Cleveland, Tyrie	WR	6-2	205	25	3	Florida	55 Chubb, Bradley	OLB	6-4	275	26	5	North Carolina State
1 Hamler, KJ	WR	5-9	178	23	3	Penn State	53 Cooper, Jonathon	OLB	6-4	257	24	2	Ohio State
9 Hinton, Kendall	WR	6-0	195	25	3	Wake Forest	50 Griffith, Jonas	ILB	6-4	250	25	2	Indiana State
10 Jeudy, Jerry	WR	6-1	193	23	3	Alabama	47 Jewell, Josey	ILB	6-2	236	27	5	Iowa
14 Sutton, Courtland	WR	6-4	216	27	5	Southern Methodist	94 Patrick, Aaron	OLB	6-4	245	25	2	Eastern Kentucky
15 Virgil, Jalen	WR	6-1	210	24	R	Appalachian State	49 Singleton, Alex	ILB	6-2	240	28	4	Montana State
12 Washington, Montrell	WR	5-10	170	23	R	Samford	40 Strnad, Justin	ILB	6-3	235	26	3	Wake Forest
TIGHT ENDS (4)							DEFENSIVE BACKS (9)						
No. Name	Pos.	Ht.	Wt.	Age	Ехр.	College	No. Name	Pos.	Ht.	Wt.	Age	Exp.	College
83 Beck, Andrew	TE	6-3	255	26	4	Texas	34 Bassey, Essang	СВ	5-10	190	24	3	Wake Forest
85 Okwuegbunam, Albert	TE	6-5	258	24	3	Missouri	22 Jackson, Kareem	S	5-10	183	34	13	Alabama
82 Saubert, Eric	TE	6-5	253	28	6	Drake	6 Locke, P.J.	S	5-10	202	25	3	Texas
87 Tomlinson, Eric	TE	6-6	263	30	7	UTEP	27 Mathis, Damarri	СВ	5-11	195	23	R	Pittsburgh
							20 Phillips, Darius	СВ	5-10	190	27	5	Western Michigan
OFFENSIVE LINEMEN (8)							30 Sterns, Caden	S	6-1	207	22	2	Texas
No. Name	Pos.	Ht.	Wt.	Age	Ехр.	College	2 Surtain II, Pat	СВ	6-2	202	22	2	Alabama
76 Anderson, Calvin	T	6-5	300	26	4	Texas	32 Turner-Yell, Delarrin	S	5-11	200	22	R	Oklahoma
79 Cushenberry III, Lloyd	С	6-4	315	24	3	Louisiana State	21 Williams, K'Waun	СВ	5-9	185	31	8	Pittsburgh
73 Fleming, Cam	Т	6-5	320	30	9	Stanford							-
61 Glasgow, Graham	G	6-6	310	30	7	Michigan	SPECIALISTS (2)						
77 Meinerz, Quinn	G/C	6-3	320	23	2	Wisconsin-Whitewater	No. Name	Pos.	Ht.	Wt.	Age	Ехр.	College
66 Risner, Dalton	G	6-5	312	27	4	Kansas State	8 McManus, Brandon	К	6-3	201	31	9	Temple
57 Turner, Billy	OL	6-5	310	30	9	North Dakota State	17 Waitman, Corliss	Р	6-2	210	27	2	South Alabama
60 Wattenberg, Luke	С	6-5	300	25	R	Washington							

#### POSITION-BY-POSITION BREAKDOWN

Position	No.	Position	No.
Quarterbacks	2	Defensive Linemen	6
Running Backs	3	Defensive Ends	2
Wide Receivers	7	Defensive Line	4
Tight Ends	4	Linebackers	9
Offensive Linemen	8	Inside Linebackers	4
Centers	2	Outside Linebackers	5
Guards	3	Defensive Backs	9
Tackles	3	Cornerbacks	5
		Safeties	4

# 2022 DENVER BRONCOS UNOFFICIAL DEPTH CHART

#### Updated October 11, 2022

WR	
LT	
LG	
С	
RG	
RT	
TE	
WR	

DT

DE

SLB

WIR

ILB

ILB LCB

RCB

KR

PR

OFFENSE

Kendall Hinton 10 Jerry Jeudy 76 Calvin Anderson 57 Billy Turner 66 Dalton Risner 61 Graham Glasgow

15 Jalen Virgil

79 Lloyd Cushenberry III 77 Quinn Meinerz 73 Cam Fleming

82 Eric Saubert

61 Graham Glasgow 60 Luke Wattenberg 57 Billy Turner

60 Luke Wattenberg 87 Eric Tomlinson

85 Albert Okwuegbunam

1 KI Hamler WR 14 Courtland Sutton RB 25 Melvin Gordon III QB 3 Russell Wilson

83 Andrew Beck 12 Montrell Washington 16 Tyrie Cleveland 26 Mike Boone 4 Brett Rypien

28 Latavius Murray

DEFENSE DF

93 Dre'Mont Jones 97 D.J. Jones 99 DeShawn Williams

55 Bradley Chubb

56 Baron Browning

47 Josey Jewell

50 Jonas Griffith

2 Pat Surtain II

27 Damarri Mathis

91 Matt Henningsen 98 Mike Purcell 53 Jonathon Cooper

91 Matt Henningsen

96 Eyioma Uwazurike

94 Aaron Patrick

42 Nik Bonitto 40 Justin Strnad 49 Alex Singleton 34 Essang Bassey

20 Darius Phillips

SS 22 Kareem Jackson FS

21 K'Waun Williams 32 Delarrin Turner-Yell

SPECIAL TEAMS

PK ко Р LS

8 Brandon McManus 8 Brandon McManus 17 Corliss Waitman

17 Corliss Waitman

12 Montrell Washington

12 Montrell Washington 26 Mike Boone

15 Jalen Virgil

1 KJ Hamler

Rookies Underlined

#### **PRONUNCIATION GUIDE**

Essang Bassey (EE-sang BASS-ee) Graham Glasgow (GLASS-gow)

Jerry Jeudy (Judy) Josey Jewell (JOE-zee) Damarri Mathis (DUH-mar-EE)

Quinn Meinerz (minors)

Albert Okwuegbunam (OH-koo-AY-boo-nom)

Dalton Risner (RISE-ner)

Brett Rypien (RIP-in)

Eric Saubert (saw-BERT) Justin Strnad (stir-NAHD) Pat Surtain II (sur-TAN)

Delarrin Turner-Yell (DUH-lare-EE-in)

Eyioma Uwazurike (en-YO-muh oo-WAZ-zur-EE-kay)

DeShawn Williams (DEE-shawn) K'Waun Williams (kay-WAHN)

# 2022 DENVER BRONCOS ROSTER BY EXPERIENCE

Updated October 11, 2022

Updated October 11, 2022								
No. Name	Pos.	Ht.	Wt.	Age	Ехр	o. College	Hometown	How Acq.
						13 (1)		
22 Kareem Jackson	S	5-10	183	34	13	Alabama 11 (1)	Macon, Ga.	UFA-'22
3 Russell Wilson	QB	5-11	215	33	11	Wisconsin	Cincinnati, Ohio	T-'22
						10 (1)		
28 Latavius Murray	RB	6-3	230	32	10	Central Florida	Nedrow, N.Y.	FA-'22
·						9 (3)		
73 Fleming, Cam	Т	6-5	320	30	9	Stanford	Fort Hood, Texas	UFA-'22
8 Brandon McManus	K	6-3	201	31	9	Temple	Lansdale, Pa.	FA-'14
57 Billy Turner	OL	6-5	310	30	9	North Dakota State	Arden, Minn.	UFA-'22
						8 (3)		
21 K'Waun Williams	СВ	5-9	185	31	8	Pittsburgh	Paterson, N.J.	UFA-'22
25 Melvin Gordon III	RB	6-1	215	29	8	Wisconsin	Kenosha, Wis.	UFA-'22
						7 (3)		
61 Graham Glasgow	G	6-6	310	30	7	Michigan	Aurora, III.	UFA-'20
87 Eric Tomlinson	TE	6-6	263	30	7	UTEP	Oklahoma City, Okla.	UFA-'22
98 Mike Purcell	DL	6-3	328	31	7	Wyoming	Highlands Ranch, Colo.	FA-'19
						6 (3)		
82 Eric Saubert	TE	6-5	253	28	6	Drake	Chicago, III.	FA-'22
97 D.J. Jones	DT	6-0	305	27	6	Mississippi	Greenville, S.C.	UFA-'22
						5 (6)		
14 Courtland Sutton	WR	6-4	216	27	5	Southern Methodist	Brenham, Texas	D2-'18
20 Darius Phillips	СВ	5-10	190	27	5	Western Michigan	Detroit, Mich.	FA-'22
26 Mike Boone	RB	5-10	206	27	5	Cincinnati	Macclenny, Fla.	UFA-'21
47 Josey Jewell	ILB	6-2	236	27	5	lowa	Decorah, Iowa	D4a-'18
55 Bradley Chubb	OLB	6-4	275	26	5	North Carolina State	Marietta, Ga.	D1-'18
99 DeShawn Williams	DL	6-1	291	29	5	Clemson 4 (6)	Central, S.C.	FA-'20
4 Brett Rypien	QB	6-2	202	26	4	Boise State	Spokane, Wash.	CFA-'19
49 Alex Singleton	ILB	6-2	240	28	4	Montana State	Thousand Oaks, Calif.	UFA-'22
66 Dalton Risner	G	6-5	312	27	4	Kansas State	Wiggins, Colo.	D2a-'19
76 Calvin Anderson	Т	6-5	300	26	4	Texas	Philadelphia, Pa.	FA-'19
83 Andrew Beck	FB/TE	6-3	255	26	4	Texas	Tampa, Fla.	W-'19
93 Dre'Mont Jones	DE	6-3	281	25	4	Ohio State	Cleveland, Ohio	D3-'19
						3 (9)		
1 KJ Hamler	WR	5-9	178	23	3	Penn State	Pontiac, Mich.	D2-'20
6 P.J. Locke	S	5-10	202	25	3	Texas	Beaumont, Texas	FA-'19
9 Kendall Hinton	WR	6-0	195	25	3	Wake Forest	Durham, N.C.	CFA-'20
10 Jerry Jeudy	WR	6-1	193	23	3	Alabama	Deerfield Beach, Fla.	D1-'20
16 Tyrie Cleveland	WR	6-2	205	25	3	Florida	Houston , Texas	D7a-'20
34 Essang Bassey	СВ	5-10	190	24	3	Wake Forest	Columbus, Ga.	W-'22
40 Justin Strnad	ILB	6-3	235	26	3	Wake Forest	Palm Harbor, Fla.	D5-'20
79 Lloyd Cushenberry III	С	6-4	315	24	3	Louisiana State	Geismar, La.	D3b-'20
85 Albert Okwuegbunam	TE	6-5	258	24	3	Missouri	Springfield, III.	D4-'20
						2 (8)		
2 Pat Surtain II	СВ	6-2	202	22	2	Alabama	Plantation, Fla.	D1-'21
17 Corliss Waitman	P	6-2	210	27	2	South Alabama	Ghent, Belgium	W-'22
30 Caden Sterns	S	6-1	207	22	2	Texas	Cibolo, Texas	D5a-'21
50 Jonas Griffith	ILB	6-4	250	25	2	Indiana State	Louisville, Ky.	T-'21
53 Jonathon Cooper	OLB	6-4	257	24	2	Ohio State	Gahanna, Ohio	D7b-'21
56 Baron Browning	OLB	6-3	240	23	2	Ohio State	Fort Worth, Texas	D3b-'21
77 Quinn Meinerz	G/C	6-3	320	23	2	Wisconsin-Whitewater	Hartford, Wis.	D3a-'21
94 Aaron Patrick	OLB	6-4	245	25	2	Eastern Kentucky R (8)	Dayton, Ohio	FA-'21
12 Montrell Washington	WR	5-10	170	23	R	Samford	Canton, Ga.	D5b-'22
15 Jalen Virgil	WR	6-1	210	24	R	Appalachian State	Lawrenceville, Ga.	CFA-'22
27 Damarri Mathis	СВ	5-11	195	23	R	Pittsburgh	Lakeland, Fla.	D4a-'22
32 Delarrin Turner-Yell	S	5-11	200	22	R	Oklahoma	Hempstead, Texas	D5a-'22
42 Nik Bonitto	OLB	6-3	240	23	R	Oklahoma	Fort Lauderdale, Fla.	D2-'22
60 Luke Wattenberg	С	6-5	300	25	R	Washington	Trabuco Canyon, Calif.	D5c-'22
91 Matt Henningsen	DE	6-3	291	23	R	Wisconsin	Menomonee Falls, Wis.	D6-'22
96 Eyioma Uwazurike	DL	6-6	320	24	R	Iowa State	Detroit, Mich.	D4b-'22

# **HOW THE 2022 BRONCOS WERE BUILT**

### Updated October 11, 2022

YEAR	DRAFT/CFA	FREE AGENT	TRADE/WAIVERS
2014			K Brandon McManus (T-NYG)
2015			
2016			
2017			
2018	OLB Bradley Chubb (Rd. 1) ILB Josey Jewell (Rd. 4a) WR Courtland Sutton (Rd. 2)		
2019	DE Dre'Mont Jones (Rd. 3) G Dalton Risner (Rd. 2a) QB Brett Rypien (CFA)	T Calvin Anderson S Kareem Jackson (UFA-Hou.) S P.J. Locke DL Mike Purcell	FB/TE Andrew Beck (T-N.E.)
2020	WR Tyrie Cleveland (Rd. 7) C Lloyd Cushenberry III (Rd. 3b) WR KJ Hamler (Rd. 2) WR Jerry Jeudy (Rd. 1) TE Albert Okwuegbunam (Rd. 4) ILB Justin Strnad (Rd. 5)	G Graham Glasgow (UFA-Det.) RB Melvin Gordon (UFA-LAC) DL DeShawn Williams	
2021	OLB Baron Browning (Rd. 3b) OLB Jonathon Cooper (Rd. 7b) WR Kendall Hinton G/C Quinn Meinerz (Rd. 3a) S Caden Sterns (Rd. 5a) CB Pat Surtain II (Rd. 1)	RB Mike Boone (UFA-Min.) OLB Aaron Patrick TE Eric Saubert (UFA-Jac.)	ILB Jonas Griffith (T-S.F.)
2022	OLB Nik Bonitto (Rd. 2) DE Matt Henningsen (Rd. 6) CB Damarri Mathis (Rd. 4a) S Delarrin Turner-Yell (Rd. 5a) DL Eyioma Uwazurike (Rd. 4b) WR Jalen Virgil (CFA) WR Montrell Washington (Rd. 5b) C Luke Wattenberg (Rd. 5c)	T Cam Fleming DT D.J. Jones (UFA-S.F.) RB Latavius Murray CB Darius Phillips (UFA-Cin.) ILB Alex Singleton (UFA-Phi.) TE Eric Tomlinson (UFA-Bal.) OL Billy Turner (UFA-G.B.) CB K'Waun Williams (UFA-S.F.)	CB Essang Bassey (W-LAC) P Corliss Waitman (W-Pit.) QB Russell Wilson (T-Sea.)

# DENVER BRONCOS 2022-23 TRANSACTIONS — by date/by player

(Updated October 11, 2022)

BY DATE			Signed DE Jonathan Harris to practice squad	BOLLES, Garett — T	
7/27/22	Signed T Cameron Fleming		Signed CB Faion Hicks to practice squad	10/10/22 Placed on injured	reserve
.,,	Waived ILB Kadofi Wright		Signed WR Kendall Hinton to practice squad	BORGHI, Max — RB	
8/3/22	Signed RB Max Borghi		Signed QB Josh Johnson to practice squad	8/3/22 Signed	
0/0/22	Placed WR Tim Patrick on injured reserve		Signed OLB Jonathan Kongbo to practice squad	8/16/22 Waived	
	Placed RB Damarea Crockett on injured reserve		Signed ILB Kana'l Mauga to practice squad	BRADEN, Ben — G	
8/4/22	Signed WR Darrius Shepherd		Signed CB Ja'Quan McMillian to practice squad	8/15/22 Released	
8/10/22	Signed RB JaQuan Hardy		Signed G Natne Muti to practice squad	COMPTON, Tom — OL	
	Signed RB Stevie Scott III		Signed RB Devine Ozigbo to practice squad		/Physically Unable to
	Waived/injured RB Tyreik McAllister		Signed TE Dylan Parham to practice squad	Perform	, ,
	Placed OLB Christopher Allen on injured reserve		Signed WR Darrius Shepherd to practice squad	CROCKETT, Damarea — RB	
8/15/22	Signed ILB Joe Schobert	9/1/22	Waived CB Essang Bassey	8/3/22 Placed on injured	reserve
	Released G Ben Braden		Signed CB Darius Phillips to active roster	DAFNEY, Dominique — TE	
8/16/22	Waived RB Max Borghi		Signed T Will Sherman to practice squad	9/13/22 Signed to practice	sauad
	Waived WR Kaden Davis	9/2/22	Signed CB Essang Bassey to practice squad	DARBY, Ronald — CB	- 1
	Waived WR Travis Fulgham	9/5/22	Signed WR Vyncint Smith to practice squad	10/10/22 Placed on injured	reserve
	Waived S Jamar Johnson	9/13/22	Signed TE Dominique Dafney to practice squad	DAVIS, Kaden — WR	
	Waived TE Rodney Williams		Released TE Dylan Parham from practice squad	8/16/22 Waived	
8/22/22	Signed RB Devine Ozigbo	9/14/22	Placed S Justin Simmons on injured reserve	DULCICH, Greg — TE	
	Waived/injured DE Marguiss Spencer		Promoted CB Essang Bassey from practice	8/31/22 Placed on injured	reserve
8/23/22	Placed OL Tom Compton on Reserve/Physically		squad to active roster	FLEMING, Cam — T	
	Unable to Perform		Signed S Anthony Harris to practice squad	7/27/22 Signed	
	Waived/injured T Casey Tucker	9/17/22	Elevated WR Kendall Hinton to active roster	FRABONI, Mitchell — LS	
	Waived WR Trey Quinn		Elevated G Netane Muti to active roster	10/11/22 Signed to practice	squad
	Waived RB Stevie Scott III	9/23/22	Elevated WR Kendall Hinton to active roster	FULGHAM, Travis — WR	•
	Released ILB Joe Schobert		Elevated DL Jonathan Harris to active roster	8/16/22 Waived	
8/25/22	Signed ILB Jeremiah Gemmel	10/1/22	Elevated WR Kendall Hinton to active roster	GEMMEL, Jeremiah — ILB	
	Waived/injured ILB Barrington Wade		Elevated G Netane Muti to active roster	8/25/22 Signed	
8/29/22	Waived/injured CB Donnie Lewis Jr.	10/3/22	Placed OLB Randy Gregory on injured reserve	8/29/22 Waived	
	Waived CB Bless Austin		Placed RB Javonte Williams on injured reserve	GREGORY, Randy — OLB	
	Waived LB Jeremiah Gemmel	10/6/22	Signed OLB Jonathan Kongbo to active roster	10/3/22 Placed on injured	reserve
	Waived T Sebastiant Gutierrez		Elevated S Anthony Harris to active roster	GUTIERREZ, Sebastian — T	
	Waived RB JaQuan Hardy		Elevated RB Devine Ozigbo to active roster	8/29/22 Waived	
	Released P Sam Martin	10/10/22	Signed WR Kendall Hinton to active roster	HARDY, JaQuan — RB	
8/30/22	Placed WR Brandon Johnson on injured reserve		Placed LS Jacob Bobenmoyer on injured reserve	8/10/22 Signed	
	Traded OLB Malik Reed and a seventh-round		Placed T Garett Bolles on injured reserve	8/29/22 Waived	
	pick in the 2023 NFL Draft to Pittsburgh for a		Placed CB Ronald Darby on injured reserve	HARRIS, Anthony — S	
	sixth-round pick in the 2023 NFL Draft	10/11/22	Signed WR Trinity Benson to practice squad	9/14/22 Signed to practice	squad
	Waived DL McTelvin Agim		Signed LS Mitchell Fraboni to practice squad	10/6/22 Elevated to active	roster
	Waived T Quinn Bailey		Waived OLB Jonathan Kongbo	HARRIS, Jonathan — DL	
	Waived DL Jonathan Harris		Waived WR Darrius Shepherd	8/30/22 Waived	
	Waived CB Faion Hicks		Waived WR Vyncint Smith	8/31/22 Signed to practice	squad
	Waived WR Kendall Hinton			9/23/22 Elevated to active	roster
	Waived G Zack Johnson	BY PLAYE	<u>:R</u>	HICKS, Faion — CB	
	Waived OLB Jonathan Kongbo	AGIM, Mo	Telvin — DL	8/30/22 Waived	
	Waived ILB Kana'l Mauga	8/30/	'22 Waived	8/31/22 Signed to practice	squad
	Waived CB Ja'Quan McMillian	8/31/	'22 Signed to practice squad	HINTON, Kendall — WR	
	Waived G Netane Muti	ALLEN, C	hristopher — OLB	8/30/22 Waived	
	Waived G Michael Niese	8/10/	22 Placed on injured reserve	8/31/22 Signed to practice	squad
	Waived RB Devine Ozigbo	AUSTIN, I	Bless — CB	9/17/22 Elevated to active	roster
	Waived TE Dylan Parham	8/29/	/22 Waived	9/23/22 Elevated to active	roster
	Waived S J.R. Reed	BAILEY, (	Quinn — T	10/1/22 Elevated to active	roster
	Waived WR Darrius Shepherd	8/30/		10/10/22 Signed to active ro	oster
	Waived WR Seth Williams	8/31/	' '	JOHNSON, Brandon — WR	
	Released QB Josh Johnson		Essang — CB	8/30/22 Placed on injured	reserve
	Released DL Mike Purcell	9/1/2		JOHNSON, Jamar — S	
	Released TE Eric Tomlinson	9/2/2	' '	8/16/22 Waived	
8/31/22	Signed DL Mike Purcell to active roster	9/14/		JOHNSON, Josh — QB	
	Signed TE Eric Tomlinson to active roster		Trinity — WR	8/30/22 Released	
	Placed TE Greg Dulcich on injured reserve		1/22 Signed to practice squad	8/31/22 Signed to practice	squad
	Placed CB Michael Ojemudia on injured reserve		OYER, Jacob — LS	JOHNSON, Zack — G	
	Cianad DI MaTalvin Agim to practice accord	10/1/	1//1/1 Illeged on injured recents	0/00/00 \\\\\\\\\\\\\\\\\\\\\\\\\\\\\\\	

10/10/22 Placed on injured reserve

8/30/22 Waived

Signed DL McTelvin Agim to practice squad

Signed T Quinn Bailey to practice squad

KONGBO, Jonathan - OLB 8/30/22 Waived 8/31/22 Signed to practice squad 10/6/22 Signed to active roster 10/11/22 Waived LEWIS JR., Donnie - CB 8/29/22 Designated as waived/injured MARTIN, Sam - P 8/29/22 Released MAUGA, Kana'i — OLB 8/30/22 Waived 8/31/22 Signed to practice squad MCALLISTER, Tyreik - RB 8/10/22 Designated as waived/injured MCMILLIAN, Ja'Quan — CB 8/30/22 Waived 8/31/22 Signed to practice squad MUTI, Netane — G 8/30/22 Waived 8/31/22 Signed to practice squad 9/17/22 Elevated to active roster 10/1/22 Elevated to active roster NIESE, Michael - G 8/30/22 Waived OJEMUDIA, Michael — CB 8/31/22 Placed on injured reserve OZIGBO, Devine - RB 8/22/22 Signed 8/30/22 Waived 8/31/22 Signed to practice squad 10/6/22 Elevated to active roster PARHAM, Dylan — TE 8/30/22 Waived 8/31/22 Signed to practice squad 9/13/22 Released from practice squad PATRICK, Tim — WR 8/3/22 Placed on injured reserve PHILLIPS, Darius - CB 9/1/22 Signed to active roster PURCELL, Mike — DL 8/30/22 Released 8/31/22 Signed to active roster QUINN, Trey — WR 8/23/22 Waived REED, J.R. — S 8/30/22 Waived REED, Malik — OLB 8/30/22 Traded to Pit. SCOTT III, Stevie - RB 8/10/22 Signed 8/23/22 Waived SCHOBERT, Joe - ILB 8/15/22 Signed 8/23/22 Released SHEPHERD, Darrius - WR 8/4/22 Signed 8/30/22 Waived 8/31/22 Signed to practice squad 10/11/22 Waived SHERMAN, WIII - T 9/1/22 Signed to practice squad SIMMONS, Justin - S 9/14/22 Placed on injured reserve SMITH, Vyncint - WR 9/5/22 Signed to practice squad 10/11/22 Waived

SPENCER, Marquiss — DE 8/22/22 Designated as waived/injured TOMLINSON, Eric — TE 8/30/22 Released 8/31/22 Signed to active roster TUCKER, Casey - T 8/23/22 Designated as waived/injured WADE, Barrington — ILB 8/25/22 Designated as waived/injured WILLIAMS, Javonte - RB 10/3/22 Placed on injured reserve  ${\bf WILLIAMS,\,Rodney-TE}$ 8/16/22 Waived WILLIAMS, Seth — WR 8/30/22 Waived WRIGHT, Kadofi - ILB 7/27/22 Waived



# CALVIN ANDERSON

TACKL

6-5 • 300 • 4th Yr. • Texas

BORN: March 25, 1996, in Philadelphia

HIGH SCHOOL: Westlake High School, Austin, Texas

Acquired: Signed off New York Jets' Practice Squad, 2019

NFL Year: 4th • Year with Broncos: 4th

NFL GAMES PLAYED/STARTED: 32/5

#### ANDERSON AT A GLANCE:

- A fourth-year tackle who has appeared in 32 contests (5 starts 4 at LT; 1 at RT) with the Broncos from 2020-22.
- Started three games at left tackle (Weeks 9-10, 12) and notched 172 offensive snaps in 11 games played.
- Appeared in all 16 games (2 starts) for Denver in 2020, logging 132 offensive snaps.
- Spent 12 weeks on Denver's active roster in 2019 after being signed off the Jets' practice squad.
- Started all 14 games at left tackle, earning honorable mention All-Big 12 Conference honors in one season (2018) at the University of Texas after joining the Longhorns as a graduate transfer from Rice University.
- Signed by Denver off the New York Jets' practice squad on Oct. 1, 2019.
- Entered the NFL with New England as a college free agent on May 2, 2019.

<u>CAREER TRANSACTIONS</u>: Signed by New England as a college free agent 5/2/19; Waived by New England 5/13/19; Signed by N.Y. Jets 5/14/19; Waived by N.Y. Jets 8/31/19; Signed by N.Y. Jets (practice squad) 9/1/19; Signed by Denver (active roster) 10/1/19.



2021: Anderson appeared in 11 games (3 starts) for Denver, playing 172 offensive snaps... Started three games at left tackle (Weeks 9-10, 12)... Made first start of the season and second career start at left tackle at Dal. (11/7)... Missed final six games of the season after being placed on injured reserve (ankle, knee) on Dec. 2.

2020: Anderson played in all 16 games with the Broncos, making two starts (1 at RT; 1 at LT)... Made his NFL debut vs. Ten. (9/14)... Collected his first-career NFL start at right tackle at L.V. (11/15)... Posted second-career start and began the game at left tackle at Car. (12/13).

2019: Anderson, who entered the NFL with New England as a college free agent on May 2, spent the first four weeks of the season on the N.Y. Jets' practice squad... Was signed by Denver off of the Jets' practice squad on Oct. 1... Was inactive in Games 5-16.

<u>COLLEGE</u>: Anderson started all 14 games at the University of Texas as a graduate transfer, earning All-Big 12 Conference honors in 2018... Started all 36 games played at Rice University, where he was chosen honorable mention All-Conference-USA in 2016 and '17 by the league's coaches.

PERSONAL: Anderson played football, basketball and tennis at Westlake High School in Austin, Texas...

Marched center snare in the drum line... Calvin Anderson was born on March 25, 1996, in Philadelphia.

#### ANDERSON'S REGULAR SEASON RECORD

Year	Club	G	S
2019	Denver	0	0
2020	Denver	16	2
2021	Denver	11	3
2022	Denver	5	0
CARF	FR TOTALS	32	- 5



#### ESSANG BASSEY

CORNERBACK

5-10 • 190 • 3RD YR. • WAKE FOREST BORN: Aug. 12, 1998, in Columbus, Ga. HIGH SCHOOL: Columbus (Ga.) High School Acquired: College Free Agent, 2020 NFL YEAR: 3rd • YEAR WITH BRONCOS: 3rd

NFL GAMES PLAYED/STARTED: 18/3



#### **BASSEY AT A GLANCE:**

- A third-year cornerback from Wake Forest University who became Denver's 24th college free agent since 1997 to make the 2020 Week 1 active roster out of training camp.
- Played 18 career regular-season games (3 starts) with the Broncos (2020-22) and L.A. Chargers (2021), recording 24 tackles (21 solo), one interception (26 yds.), two passes defensed and one fumble recovery.
- Saw action in 12 games (3 starts) in his initial season, collecting 22 tackles (20 solo), one interception (26 yds.), two passes defensed, one fumble recovery and one special-teams stop before sustaining a season-ending knee injury in Week 13 at Kansas City.
- Appeared in 52 games during his collegiate career for the Demon Deacons, totaling 228 career tackles (162 solo), five interceptions (31 yds., 1 TD), one sack (8 yds.), 50 passes defensed, one forced fumble and three fumble recoveries.
- Elected team captain and received First Team all-state Class 5-A honors by the Columbus Ledger-Enquirer, Atlanta Journal-Constitution and Georgia Sports Writers Association at Columbus (Ga.) High School.
- Entered the NFL with Denver as a college free agent on April 26, 2020.

CAREER TRANSACTIONS: Signed by Denver as a college free agent 4/26/20; Waived by Denver 12/18/21; Acquired by LAC via waivers (Den.) 12/20/21; Waived by LAC 1/8/22; Acquired by Denver via waivers (LAC) 2/15/22; Waived by Denver 9/1/22; Signed by Denver (practice squad) 9/5/22; Signed by Denver (active roster) 9/14/22.



2021: Bassey spent the first nine weeks of the NFL season on the reserve/physically unable to perform while recovering from a season-ending knee injury suffered last season... Activated from the reserve/PUP list on Nov. 13... Appeared in his first game action for the Broncos vs. L.A. Chargers (11/28)... Acquired by the Chargers via waivers (12/20)... Made his Chargers debut, recording one solo tackle at Hou. (12/26).

2020: Bassey, who entered the NFL with Denver as a college free agent, appeared in 12 games (3 starts) with the Broncos, finishing with 22 tackles (20 solo), one interception (26 yds.), two passes defensed, one fumble recovery and one special-teams stop before sustaining a season-ending knee injury (ACL) in Week 13 at Kansas City... Recorded a career-high five tackles (all solo) in his NFL debut vs. Ten. (9/14)... Made his first career start at NYJ (10/1) and recorded three solo tackles... Posted first career special-teams tackle at N.E. (10/18)... Garnered first career fumble recovery vs. K.C. (10/25)... Notched four solo tackles and registered his first career pass defensed at Atl. (11/8)... Collected first career interception (26 yds.) and added a pass defensed vs. N.O. (11/29).

COLLEGE: Bassey appeared in 52 games with Wake Forest, finishing his career with 228 career tackles (162 solo), five interceptions (31 yds., 1 TD), one sack (8 yds.), 50 passes defensed, one forced fumble and three fumble recoveries... Elected as a team captain for the 2019 season... Finished his senior season with 60 tackles (41 solo), one interception (1 yd.), 11 passes defensed and one fumble recovery... Earned second-team All-Atlantic Coast Conference honors in 2018 after recording 74 tackles (53 solo), one sack (8 yds.), one interception, 16 passes defensed and one fumble recovery (51 yds.)... Started all 13 games played as a sophomore, totaling 75 tackles (52 solo), three interceptions (30 yds., 1 TD) and 19 passes defensed... Earn honorable mention All-ACC recognition after ranking second in the conference in passes defensed (19) in 2017... Named ACC Defensive Back of the Week at Boston College (9/9/17)... Saw action at corner and on special teams in all 13 games played as a true freshman.

PERSONAL: Bassey prepped at Columbus (Ga.) High School, where he was elected team captain and received First Team all-state Class 5-A honors by the Columbus Ledger-Enquirer, Atlanta Journal-Constitution and Georgia Sports Writers Association... Totaled 50 tackles, one interception and three fumble recoveries on defense as a senior, while also rushing for 536 yards with two touchdowns and recording 21 receptions for 577 yards with four touchdowns... Essang Bassey (pronounced: EE-sang BASS-ee) was born on Aug. 12. 1998 in Columbus, Ga.

BASSEY'S REGULAR SEASON RECO	RE	)
------------------------------	----	---

Year Club	G	S	UT	Α	TT	S-Yds.	I-Yds.	PD	FF	FR	TD-Int.	TD-FR	S	Pts.
2020 Denver	12	3	20	2	22	0-0	1-26	2	0	1	0	0	0	0
2021 Den./LAC	2	0	1	0	0	0-0	0-0	0	0	0	0	0	0	0
2022 Denver	4	0	0	1	1	0-0	0-0	0	0	0	0	0	0	0
CARFER TOTALS	18	3	21	3	24	0-0	1-26	2	n	- 1	n	n	n	n

ADDITIONAL STATISTICS: Special-teams tackles — 2020 (1), TOTAL (1).


#### **BASSEY'S SINGLE-GAME HIGHS**

(Postseason in parentheses)

#### ESSANG BASSEY'S 2022 GAME-BY-GAME

(Victories asterisked)

2022 D	<b>ENVER</b> (2-3)		T⊿	CKLE	ES						
Date	Opponent	P/S	UT	Α	TT	S-Yds.	I-Yds.	PD	FF	FR	
Sept 12	at Seattle			PR/	ACTICE S	QUAD					
Sept 18	vs. Houston*	Р	0	0	0	0-0	0-0	0	0	0	
Sept 25	vs. San Francisco*	Р	0	0	0	0-0	0-0	0	0	0	
Oct 2	at Las Vegas	Р	0	0	0	0-0	0-0	0	0	0	
Oct 6	vs. Indianapolis	Р	0	1	1	0-0	0-0	0	0	0	
Season 1	Totals	4/0	0	1	1	0-0	0-0	0	0	0	



### ANDREW BECK

#### FULLBACK / TIGHT END

6-3 • 255 • 4TH YR. • TEXAS BORN: May 15, 1996, in Tampa. Fla.

HIGH SCHOOL: H.B. Plant High School, Tampa, Fla.

Acquired: Waivers (New England), 2019

NFL YEAR: 4th • YEAR WITH BRONCOS: 4th

NFL GAMES PLAYED/STARTED: 43/8



#### **BECK AT A GLANCE:**

- A fourth-year fullback/tight end from the University of Texas who has appeared in 43 games (8 starts 4 at TE; 4 at FB) with Denver (2019-22) after spending the entire 2019 preseason with New England.
- Contributed 11 catches for 142 yards (12.9 avg.) with one touchdown and one rush for three yards in his first four seasons with the Broncos.
- Played 51 games (30 starts) at UT, catching 40 passes for 440 yards (11.0 avg.) with four scores.
- Claimed by the Broncos off waivers from New England on Sep. 1, 2019.
- Entered the NFL with New England as a college free agent on May 2, 2019.

CAREER TRANSACTIONS: Signed by New England 5/2/19; Waived by New England 8/31/19; Claimed off waivers by Denver 9/1/19.



2022: Beck set a career-high 52 receiving yards on two catches in the first game of the season at Sea. (9/12). 2021: Beck appeared in 12 games, logging 244 snaps combined on offense and special teams... Missed the final three games of the season after being placed on injured reserve (elbow) on Dec. 21.

2020: Beck appeared in 10 games with the Broncos in 2020 as a fullback and reserve tight end... Missed Games 7-11 after being placed on injured reserve with a hamstring injury on Oct. 31.

2019: Beck, who entered the NFL with New England as a college free agent, appeared in 16 games (6 starts - 2 at TE; 4 at FB) with Denver as a rookie... Contributed nine catches for 90 yards (10.0 avg.) with one touchdown and one rush for three yards in addition to one special-teams tackle... Was claimed off waivers (N.E.) by Denver on Sep. 1... Made his NFL debut at Oak. (9/9) and first career start at tight end at G.B. (9/22)... Collected a 10-yard reception at LAC (10/6)... Totaled 18 yards on one reception at Buf. (11/24)... Recorded one reception for 29 yards at Hou. (12/8)... Posted 13 yards on two receptions (6.5 avg.) at K.C. (12/15)... Scored his first career touchdown on a one-yard pass and added another catch for seven yards vs. Oak. (12/29).

<u>COLLEGE</u>: Beck started 30-of-51 games played at the University of Texas, catching 40 passes for 440 yards (11.0 avg.) with four touchdowns... Opened all 14 games played his redshirt senior season, totaling 28 catches for 281 yards (10.0 avg.) with one touchdown... Named first-team All-Big 12 Conference following the season... Redshirted his senior season with an injury... Appeared in all 12 games (3 starts) as a junior, tallying four catches for 82 yards (20.5 avg.)... Saw action in all 13 games (10 starts) his sophomore season, collecting 77 yards on eight receptions (9.6 avg.).

PERSONAL: Beck attended H.B. Plant High School in Tampa, Fla. where he was a four-year letterman and two-year starter at linebacker... Was selected first-team 8A All-State by the *Associated Press* in 2013... Was a member of the Plant team that won the 2011 8A State Championship... Andrew Beck was born on May 15, 1996 in Tampa, Fla.

		BE	CK'S	REC	JULA	R SE	EASC	ON RE	COR	D			
RECEIVING SCORING													
Year Club	G	S	No.	Yds.	Avg.	LG	TD	TD	TDr	TDp	TDrt	2pt	Pts.
2019 Denver	16	6	9	90	10.0	29	1	1	0	ì	0	0	6
2020 Denver	10	0	0	0	_	_	0	0	0	0	0	0	0
2021 Denver	12	0	0	0	_	_	0	0	0	0	0	0	0
2022 Denver	5	2	2	52	26.0	27	0	0	0	0	0	0	0
CAREER TOTALS	43	8	11	142	12.9	29	1	1	Ó	1	Ó	Ó	6

ADDITIONAL STATISTICS: Rushing — 2019 (1 for 3 yards, 3.0 avg., 3 LG, 0 TD), TOTAL (1 for 3 yards, 3.0 avg., 3 LG, 0 TD). Passing — 2019 (1 for 6 yards, 6.0 avg. 0 TD), TOTAL (1 for 6 yards, 6.0 avg. 0 TD). Special-teams tackles — 2019 (1), 2021 (1), 2022 (1), TOTAL (3). Miscellaneous tackles — 2019 (1), TOTAL (1).



#### ANDREW BECK'S 2022 GAME-BY-GAME

(Victories asterisked)

2022 D	<b>ENVER</b> (2-3)			RU	SHIN	IG			REC	EIVII	NG		2pt. Pts. 0 0 0 0 0 0 0 0 0 0 0 0 0 0 0	
Date	Opponent	P/S	No.	Yds.	Avg.	LG	TD	No.	Yds.	Avg.	LG	TD	2pt.	Pts.
Sept 12	at Seattle	S	0	0	_	_	0	2	52	26.0	27	0	0	0
Sept 18	vs. Houston*	Р	0	0	_	_	0	0	0	_	_	0	0	0
Sept 25	vs. San Francisco*	Ρ	0	0	_	_	0	0	0	_	_	0	0	0
Oct 2	at Las Vegas	Ρ	0	0	_	_	0	0	0	_	_	0	0	0
Oct 6	vs. Indianapolis	S	0	0	_	_	0	0	0	_	_	0	0	0
Season 1	Totals	5/2	0	0	_	_	0	2	52	26.0	27	0	0	0



#### NIK BONITTO

#### OUTSIDE LINEBACKER

6-3 • 240 • ROOKIF • OKI AHOMA

BORN: Sept. 26, 1999, in Fort Lauderdale, Fla.

HIGH SCHOOL: St. Thomas Aquinas High School, Fort Lauderdale, Fla.

Acquired: Draft #2 (64th overall), 2022

NFL Year: 1st • Year with Broncos: 1st

NFL GAMES PLAYED/STARTED: 3/0

#### **BONITTO AT A GLANCE:**

- An outside linebacker who has appeared in three games with the Broncos in his rookie season, recording two tackles (1 solo).
- Appeared in 39 career games (30 starts) over four seasons at the University of Oklahoma from 2018-21.
- Totaled 117 tackles (68 solo), 18.5 sacks (119 yds.), one interception, seven passes defensed, one forced fumble and three fumble recoveries during his career.
- Finished his collegiate career ranked 13th in school history—and third among linebackers—in career sacks (18.5).
- Garnered numerous awards and distinctions following the 2021 season, including Pro Football Focus 2021 Big 12 Defensive Player of the Year, second-team All-Big 12 honors and semifinalist recognition for the Chuck Bednarik Award.
- Started all 12 games played in 2021, recording 39 tackles (23 solo), seven sacks (39 yds.), one pass defensed, one forced fumble and three fumble recoveries.
- Registered 32 tackles (18 solo), eight sacks (44 yds.) and two passes defensed in 10 games played (all starts) in 2020.
- Appeared in 14 games—starting the final eight—in 2019, posting 43 tackles (25 solo), 3.5 sacks (36 yds.), one interception and four passes defensed.
- Played three games and tallied three tackles in 2018 before being redshirted.
- Attended St. Thomas Aquinas High School in Fort Lauderdale Fla., where he recorded over 140 tackles during his high school career to go along with 17 sacks, two interceptions, two forced fumbles and three fumble recoveries.
- Selected by the Broncos in the second round (64th overall) of the 2022 NFL Draft.



**COLLEGE:** Bonitto totaled 117 tackles (68 solo), 18.5 sacks (119 yds.), one interception, seven passes defensed, one forced fumble and three fumble recoveries during his career at Oklahoma... Awarded All-Big 12 second-team honors after starting all 12 games played in 2021, recording 39 tackles (23 solo) seven sacks (39 yds.), one pass defensed, one forced fumble and three fumble recoveries... Was a PFF first-team selection and was a second-team *Associated Press* All American as a junior when he registered 32 tackles (18 solo), eight sacks (44 yds.), and two passes defensed in 10 games played (all starts)... Appeared in all 14 games as a sophomore, starting the final eight... Totaled 43 tackles (25 solo), 3.5 sacks (36 yds.), one interception and four passes defensed.

PERSONAL: Bonitto attended St. Thomas Aquinas High School (Fort Lauderdale, Fla.), where he recorded over 140 tackles during his high school career to go along with 17 sacks, two interceptions, two forced fumbles and three fumble recoveries... Touted as ESPN's No. 197 overall recruit in the country and the seventh ranked outside linebacker... Named an Under Armour All-American... Majored in communication at Oklahoma... Nik Bonitto (pronounced: bo-NEE-toe) was born on Sept. 26, 1999.

	B	ON	ITT	o's	REC	JULAF	R SEA	102	N R	EC	ORD			
Year Club	G	S	UT	Α	TT	S-Yds.	I-Yds.	PD	FF	FR	TD-Int.	TD-FR	S	Pts.
2022 Denver	3	0	1	1	2	0-0	0-0	0	0	0	0	0	0	0
CAREER TOTALS	2	0	- 1	0	- 1	0-0	0-0	0	0	0	0	0	0	0



### NIK BONITTO'S 2022 GAME-BY-GAME

2022 D	ENVER (2-3)		TΑ	CKLE	ES						
Date	Opponent	P/S	UT	Α	TT	S-Yds.	I-Yds.	PD	FF	FR	
Sept 12	at Seattle				DII	NOT PLAY					
Sept 18	vs. Houston*					INACTIVE					
Sept 25	vs. San Francisco*	Р	1	0	1	0-0	0-0	0	0	0	
Oct 2	at Las Vegas	Р	0	0	0	0-0	0-0	0	0	0	
Oct 6	vs. Indianapolis	Р	0	1	1	0-0	0-0	0	0	0	
Season 1	Totals	2/0	1	1	2	0-0	0-0	0	0	0	



## MIKE BOONE

RUNNING BACK

5-10 • 206 • 5TH YR. • CINCINNATI BORN: July 30, 1995, in Macclenny, Fla.

HIGH SCHOOL: Baker County High School, Glen St. Mary, Fla

Acquired: Free Agent, 2021

NFL YEAR: 5th • YEAR WITH BRONCOS: 2nd

NFL GAMES PLAYED/STARTED: 53/2 • POSTSEASON GP/GS: 2/0

# The second

### **BOONE AT A GLANCE:**

- A fifth-year running back who has played in 53 regular-season games (2 starts) and two post-season contests during his first four NFL seasons with Minnesota (2018-20) and Denver (2021).
- Rushed for 472 yards on 85 carries (5.6 avg.) with four touchdowns and caught 14 passes for 108 yards (7.7 avg.) during his career.
- Collected four rushes for 35 yards (8.8 avg.) and two catches for 22 yards (11.0 avg.) in eight games played for the Broncos in 2021.
- Saw action in 530 special-teams snaps from (2019-2021).
- Totaled 11 rushes for 59 yards (5.4 avg.) with one score and five special-teams tackles in 16 games played with the Vikings in 2020.
- Saw action in all 16 games (2 starts) with Minnesota in 2019, setting career highs in rushes (49), yards (273), yards per rush (5.6) and rushing touchdowns (3).
- Appeared in eight games in his initial season with the Vikings in 2018, rushing 11 times for 47 yards (4.3 avg.).
- Played in 39 games during his four seasons at the University of Cincinnati, rushing 420 times for 2,250 yards (5.4 avg.) with 24 touchdowns in addition to catching 65 passes for 596 yards (9.2 avg.) with one score.
- Signed by the Broncos as a free agent on March 18, 2021.
- Entered the NFL as a college free-agent signee with the Vikings on April 30, 2018.

<u>CAREER TRANSACTIONS:</u> Signed by Minnesota as a college free agent 4/30/18; Signed by Denver 3/18/21.



2022: Boone set career highs in receptions (3), receiving yards (47) and receiving long (34) vs. Ind. (10/6) along with seven carries for 38 yards (5.4 avg.).

2021: Boone appeared in eight games for the Broncos, recording four rushes for 35 yards (8.8 avg.) and two catches for 22 yards (11.0 avg.)... Missed Weeks 1-5 after being placed on injured reserve (quadriceps) on Sept. 1... Made his season and Broncos debut in Week 6, recording one reception for three yards vs. L.V. (10/17)... Collected one special-teams tackle (ninth of career) at Dal. (11/7)... Rushed for 35 yards on four carries (8.8 avg.) and added one catch for a career-high 19-yards at K.C. (12/5).

2020: Boone saw action in all 16 games with the Vikings, recording 11 rushes for 59 yards (5.4 avg.) with one touchdown, two catches for 10 yards (5.0 avg.) and five special-teams tackles... Played 231 special-teams snaps, contributing on several different units... Forced a fumble on special teams at Hou. (10/4) in Week 4, earning him NFC Special Teams Player of the Week honors... Tallied a rushing touchdown (fourth of his career) on a 4-yard carry at N.O. (12/25)... Set season highs in rushes (5) and yards (29) in the season finale at Det. (1/3)... Collected one special-teams tackle on five occasions (9/13 vs. G.B.; 9/20 at Ind.; 10/4 at Hou.; 10/11 at Sea.; 11/8 vs. Det.).

2019: Boone set career highs in rushes (49), yards (273), yards per rush (5.6) and rushing touchdowns (3) in 16 regular-season games played (2 starts) with Minnesota... Saw action in Minnesota's two postseason contests... Saw action in 222 special-teams snaps, contributing on several different units... Registered his first career score and multi-touchdown game, and notched 56 yards on 13 carries (4.3 avg.) at L.A. Chargers (12/15)... Had 11 rushes for 28 yards (2.5 avg.) vs. G.B. (12/23)... Posted his first career 100-yard rushing performance, nabbed his third career touchdown and set career highs in rushes (17), rushing yards (148) and longest rush (59) in the season finale vs. Chi. (12/29)... Added one special-teams tackle on three occasions (10/13 vs. Phi.; 11/3 at K.C.; 11/10 at Dal.)... Played in the Viking's Wild Card Game overtime win at N.O. (1/5) and in the divisional round contest at S.F. (1/11).

**2018**: Boone, who was signed by Minnesota as a college free agent on April 30, appeared in eight games in his initial season with the Vikings and rushed 11 times for 47 yards (4.3 avg.)... Recorded two rushes for 11 yards (5.5 avg.) in his first NFL action vs. Buf. (9/23)... Tallied a season-long rush of 20 yards vs. Ari. (10/14)... Had three rushes for 11 yards (3.7 avg.) vs. N.O. (10/28).

**COLLEGE:** Boone played collegiately at the University of Cincinnati from 2014-17, where he played 39 games

and totaled 420 rushes for 2,250 yards (5.4 avg.) with 24 touchdowns and 65 receptions for 596 yards (9.2 avg.) with one score... Played in 10 games (9 starts) as a senior in 2017, posting 463 yards on 110 carries (4.2 avg.) with four touchdowns to go with 24 receptions for 177 yards (7.4 avg.) with one score... Saw action in nine games during his junior season in 2016 before sustaining a foot injury... Tallied 105 rushes for 388 yards (3.7 avg.) with two rushing scores, 20 catches for 249 yards (12.5 avg.) and 21 kick returns for 506 yards (24.1 avg.)... Posted his best statistical season in his sophomore campaign in 2015, recording 749 yards on 104 carries (7.2 avg.) with a career-high-tying nine touchdowns while adding 108 receiving yards on 15 catches (7.2 avg.)... Originally scheduled to redshirt in 2014, Boone led the team in rushing yards (650) and touchdowns (9) in nine games... Averaged 6.4 yards per attempt and had scoring streak of seven consecutive games.

**PERSONAL:** Boone graduated from Baker County High School in Glen St. Mary, Fla., where he led his team to 7-3 record as a senior and tallied 57 receptions for 1,068 yards with 18 scores... Set a school record with 211 receiving yards in a single game... Mike Boone was born on June 30, 1995 in Macclenny, Fla.

	BOONE'S REGULAR SEASON RECORD																		
	RUSHING										CEIVIN	IG			;	SCOR	ING		
Year	Club	G S No. Yds. Avg. LG TD No. Yds. Avg. LG TD TD TDr TDp TDrt 2pt Pts										Pts.							
2018	Minnesota	8	0	11	47	4.3	20	0	2	- 1	0.5	- 1	0	0	0	Ö	0	.0	0
2019	Minnesota	16	2	49	273	5.6	59	3	3	17	5.7	7	0	3	3	0	0	0	18
2020	Minnesota	16	0	11	59	5.4	19	1	2	10	5.0	6	0	1	1	0	0	0	6
2021	Denver	8	0	4	35	8.8	16	0	2	22	11.0	19	0	0	0	0	0	0	0
2022	Denver	5	0	10	58	5.8	18	0	5	58	11.6	34	0	0	0	0	0	0	0
Caree	Career Totals 53 2 85 472 5.6 59 4 14 108 7.7 34 0 4 4 0 0 0 24																		
4000	TIONAL OTAT	TIOT!	20. 0.	:-! 4-	4-	1.1		040 (0)	000	00 (5)	0001	/d \	0000	(0)	TOTAL	1441	8.4:	- 11	

**ADDITIONAL STATISTICS:** Special-teams tackles — 2019 (3), 2020 (5), 2021 (1), 2022 (2), TOTAL (11). Miscellaneous tackles — 2019 (1), TOTAL (1).

	BOONE'S POSTSEASON RECORD																			
RUSHING										RECEIVING							SCORING			
Year	Club	G	S	No.	Yds.	Avg.	LG	TD	No.	Yds.	Avg.	LG 1	TD	TD	TDr	TDp	TDrt	2pt	Pts.	
2019	Minnesota	2	0	0	0	_	_	0	0	0	_	_	0	0	0	Ö	0	0	0	
Career	Totals	2	0	0	0	_	_	0	0	0	_	_	0	0	0	0	0	0	0	

#### **BOONE'S SINGLE-GAME HIGHS**

(Postseason in parentheses)

Rushes — 17, vs. Chicago, 12/29/19 (none). Rushing yards — 148, vs. Chicago, 12/29/19 (none). Longest rush — 59, vs. Chicago, 12/29/19 (none). Rushing touchdowns — 2, at L.A. Chargers, 12/15/19 (none). Receptions — 3, vs. Indianapolis, 10/6/22 (none). Receiving yards — 47, vs. Indianapolis, 10/6/22 (none). Longest reception — 34, vs. Indianapolis, 10/6/22 (none).

#### MIKE BOONE'S 2022 GAME-BY-GAME

	(**************************************														
2022 D	ENVER (2-3)			RU	SHIN	IG			REC	EIVII	NG		SCORING		
Date	Opponent	P/S	No.	Yds.	Avg.	LG	TD	No.	Yds.	Avg.	LG	TD	2pt.	Pts.	
Sept 12	at Seattle	Р	0	0	_	_	0	1	2	2.0	2	0	0	0	
Sept 18	vs. Houston*	Р	0	0	_	_	0	0	0	_	_	0	0	0	
Sept 25	vs. San Francisco*	Р	0	0	_	_	0	0	0	_	_	0	0	0	
Oct 2	at Las Vegas	Р	3	20	6.7	13	0	1	9	9.0	9	0	0	0	
Oct 6	vs. Indianapolis	Р	7	38	5.4	18	0	3	47	15.7	34	0	0	0	
Season 1	Totals	5/0	10	58	5.8	18	0	5	58	11.6	34	0	0	0	



### BARON BROWNING

OUTSIDE LINEBACKER

6-3 • 240 • 2ND YR. • OHIO STATE

BORN: Feb. 19, 1999, in Fort Worth, Texas HIGH SCHOOL: Kennedale (Texas) High School ACQUIRED: Draft #3b (105th overall), 2021 NFL YEAR: 2nd • YEAR WITH BRONCOS: 2nd

NFL Games Played/Started: 19/9



### **BROWNING AT A GLANCE:**

- A second-year outside linebacker who appeared in 19 games (9 starts) for the Broncos from 2021-22, posting 65 tackles (36 solo), 1.5 sacks (13.5 yds.) and two passes defensed.
- Recorded 110 tackles (65 solo), seven sacks (37 yds.), three pass breakups, two forced fumbles and two fumble recoveries during his four collegiate seasons (2017-20) at Ohio State.
- Earned third-team All-Big Ten honors in 2020 after posting 30 tackles (20 solo), one sack (6 yds.), two pass breakups, two forced fumbles and two fumble recoveries in seven games played.
- Posted career bests in tackles (43), sacks (5) and sack yards (25) while adding one pass breakup in 12 games played in 2019.
- Appeared in 12 games (3 starts) in 2018, tallying 23 tackles (12 solo) and one sack (6 yds.).
- Saw action in 12 games during his true freshman season in 2017, collecting 14 tackles (7 solo).
- Prepped at Kennedale (Texas) High School, where he was a two-time first-team all-state honoree and the *Associated Press* 4A Defensive Player of the Year.
- Selected by the Broncos in the third round (105th overall) of the 2021 NFL Draft.

CAREER TRANSACTIONS: Signed by Denver as a draft choice 7/23/21.



**2022**: Browning tallied his first sacks of his career, bringing down QB Matt Ryan for 1.5 sacks (13.5 yds.) along with five tackles (2 solo) and six QB hits vs. Ind. (10/6).

2021: Browning, who was selected by Denver in the third round (105th overall) of the 2021 NFL Draft, appeared in 14 games (9 starts) during his rookie campaign, posting 57 tackles (32 solo) and two passes defensed... Made his NFL debut in Week 1 at NYG (9/12)... Recorded one special-teams tackle at Pit. (10/10)... Made first career start, recording a team-leading and eight tackles (5 solo) vs. Was. (10/31)... Added six tackles (4 solo) at Dal. (11/7)... Notched first career pass breakup and added seven tackles (5 solo) vs. LAC (11/28)... Totaled eight tackles (7 solo) at K.C. (12/5)... Led the team with a career-high 10 defensive stops (6 solo) vs. Cin. (12/19)... Had nine tackles (1 solo) at L.V. (12/26)... Registered his second career pass defensed and added five tackles (3 solo) vs. K.C. (1/8).

COLLEGE: Browning appeared in 43 games (9 starts) over his four seasons (2017-20) at Ohio State, totaling 110 tackles (65 solo), seven sacks (37 yds.), three pass breakups, two forced fumbles and two fumble recoveries... Started 6-of-7 games played in 2020, finishing his senior season with 30 tackles (20 solo), one sack (6 yds.), two pass breakups, two forced fumbles and two fumble recoveries... Earned third-team All-Big Ten honors following his senior season... Played in 12 of 14 games as a junior in 2019, recording career bests in tackles (43), sacks (5) and sack yards (25) while adding one pass breakup... Collected 23 tackles (12 solo) and one sack (6 yds.) in 12 games (3 starts) played during his sophomore season in 2018... Appeared in 12 games during his true freshman season in 2016, nabbing 14 tackles (7 solo).

PERSONAL: Browning attended Kennedale (Texas) High School, where he was a two-time first-team all-state honoree and the Associated Press Defensive Player of the Year... Named a U.S. Army All-American and a finalist for the 2016 high school Butkus Award which is given to the nation's top linebacker... Tallied 81 tackles and 10 pass breakups as a senior while leading the team an 11-4 record and the Texas 4A state semifinals for the first time in school history... Also named to the Fort Worth Star Telegram all-area team following his senior campaign... Baron Browning was born on Feb. 19, 1999 in Fort Worth, Texas.

'S REGULAR SE	

Year Club	G	S	UT	Α	TT	S-Yds.	I-Yds.	PD	FF	FR	TD-Int.	TD-FR	S	Pts.
2021 Denver	14	9	32	25	57	0-0	0-0	2	0	0	0	0	0	0
2022 Denver	5	0	4	4	8	1.5-13.5	0-0	0	0	0	0	0	0	0
CAREER TOTALS	10	a	36	20	65	1 5-13 5	0-0	2	n	n	n	n	n	n

ADDITIONAL STATISTICS: Special-teams tackles — 2021 (1), TOTAL (1).



### **BROWNING'S SINGLE-GAME HIGHS**

(Postseason in parentheses)

Tackles — 10, vs. Cincinnati, 12/19/21 (none). Sacks — 1.5, vs. Indianapolis, 10/6/22 (none). Sack yards — 13.5, vs. Indianapolis, 10/6/22 (none). Pass defensed — 1, twice, last vs. Kansas City 1/8/22 (none).

### BARON BROWNING'S 2022 GAME-BY-GAME

2022 D	<b>ENVER</b> (2-3)		T⊿	CKLE	ES						
Date	Opponent	P/S	UT	Α	TT	S-Yds.	I-Yds.	PD	FF	FR	
Sept 12	at Seattle	Р	1	0	1	0-0	0-0	0	0	0	
Sept 18	vs. Houston*	Р	0	0	0	0-0	0-0	0	0	0	
Sept 25	vs. San Francisco*	Р	0	0	0	0-0	0-0	0	0	0	
Oct 2	at Las Vegas	Р	1	1	2	0-0	0-0	0	0	0	
Oct 6	vs. Indianapolis	Р	2	3	5	1.5-13.5	0-0	0	0	0	
Season 1	Totals	5/0	4	4	8	1.5-13.5	0-0	0	0	0	



### BRADLEY CHUBB

**J** 

#### **OUTSIDE LINEBACKER**

6-4 • 275 • 5th Yr. • North Carolina State

BORN: June 24, 1996, in Marietta, Ga.

HIGH SCHOOL: Hillgrove High School, Powder Springs, Ga.

Acquired: Draft #1 (5th overall), 2018
NFL Year: 5th • Year with Broncos: 5th
NFL Games Played/Started: 46/46



#### CHUBB AT A GLANCE:

 A fifth-year outside linebacker who has started all 46 games played with Denver during his first five NFL seasons, recording 161 tackles (101 solo), 26.0 sacks (183.5 yds.), one interception (21 yds.), five passes defensed, six forced fumbles, and one fumble recovery.

- Selected to his first career Pro Bowl in 2020, becoming the third player from the Broncos 2018 draft class (RB Phillip Lindsay & WR Courtland Sutton) to earn Pro Bowl honors.
- Started all seven games played in 2021, registering 21 tackles (9 solo), one interception (21 yds.) and two passes defensed.
- Appeared in 14 games (all starts) with the Broncos in 2020, totaling 42 tackles (26 solo) 7.5 sacks (50 yds.) 19 quarterback hits, nine tackles for loss and one fumble recovery.
- Missed most of the 2019 season after suffering a knee injury in Week 4.
- Set Denver's rookie sack record in 2018 and recorded the seventh-most quarterback takedowns (12) all-time for a first-year NFL player.
- Named the NFL's Defensive Rookie of the Month for October 2018 after totaling 16 tackles (12 solo), 5.5 sacks (33 yds.) and five tackles for loss.
- Finished his career at North Carolina State with school records for tackles for loss (60) and sacks (26), breaking the marks previously held by Mario Williams, the No. 1 pick in the 2006 NFL Draft.
- Following the 2017 season, received the Bronko Nagurski Trophy, which given to the nation's top defender, and the Ted Hendricks Award, an honor given to the nation's top defensive end.
- Selected by the Broncos in the first round (5th overall) of the 2018 NFL Draft.

CAREER TRANSACTIONS: Signed by Denver as a draft choice 6/21/18.



2022: Chubb posted his fifth-career multi-sack game when he brought down QB Geno Smith twice, including a strip sack, at Sea. (9/12)... Tallied his third sack of the season after taking down QB Jimmy Garoppolo along with two tackles (1 solo) in the 11-10 win vs. S.F. (9/25)... Notched his second multi-sack game of the season after posting two quarterback takedowns along with seven tackles (4 solo) and a forced fumble vs. Ind. (10/6).

2021: Chubb started all seven games he appeared in during 2021, registering 21 tackles (9 solo), one interception (21 yds.) and two passes defensed... Was inactive in Week 1 and spent Games 3-10 on injured reserve (ankle)... Tallied four tackles (1 solo) and one pass defensed vs. Cin. (12/19)... Recorded his first career interception (21 yds.) and added a season-high five tackles (1 solo) and one pass defensed at L.V. (12/26)... Tied season-high with five tackles (2 solo) vs. K.C. (1/8).

2020: Chubb appeared in 14 games (all starts), totaling 42 tackles (26 solo), 7.5 sacks (50 yds.), 19 quarterback hits, nine tackles for loss and one fumble recovery in his return from an ACL injury he sustained in Week 4 of the 2019 season... Collected his fourth career multi-sack game, recorded 2.5 sacks, set a career high with 24 sack yards and added five tackles (3 solo) at NYJ (10/1)... Notched a sack (4 yds.) and posted his fourth career forced fumble at N.E. (10/18)... Recorded a sack (8 yds.) in his third consecutive game and added two tackles vs. K.C. (10/25)... Registered his fourth sack in as many games and added four tackles (all solo) vs. L.A. Chargers (11/1)... Posted a sack (9 yds.) and had five tackles (4 solo) vs. Miami (11/22)... Nabbed a quarterback takedown (5 yds.) and had a season-high six tackles vs. N.O. (11/29).

**2019**: Chubb started all four games played, totaling 21 tackles (16 solo), one sack (7 yds.), one forced fumble and a pass defensed before being placed on injured reserve on Oct. 1... Notched three tackles (2 solo) and a pass defensed at Oak. (9/9)... Recorded six tackles (5 solo) vs. Chi. (9/15)... Collected five solo tackles at G.B. (9/22)... Registered a career-high-tying seven tackles (4 solo), one sack (7 yds.) and one forced fumble vs. Jac. (9/29).

2018: Selected by Denver in the first round (fifth overall) of the 2018 NFL Draft, Chubb set Denver's rookie sack record (12) and finished with the seventh-most sacks all-time for a first-year player... Posted career highs in tackles, sacks, sack yards and forced fumbles... Tallied 60 tackles (41 solo), 12 sacks (83 yds.),

#### CHUBB AMONG LEAGUE'S SACK LEADERS AS A ROOKIE

MOST S	ACKS AMONG NFL R	OOKIES, 2018	MOST	SACKS AS A ROOK	(IE, BRONCOS	S HISTORY
	Player	No.		Player	Year	No.
1.	Bradley Chubb, Den.	12.0	1.	Bradley Chubb	2018	12.0
2.	Darius Leonard, Ind.	7.0	2.	Von Miller	2011	11.5
3.	Sam Hubbard, Cin.	6.0		Rulon Jones	1980	11.5
4.	B.J. Hill, NYG	5.5	4.	Mike Croel	1991	10.0
5.	Two Tied	5.0	5.	Elvis Dumervil	2006	8.5

14 tackles for loss, one pass defensed, two forced fumbles and one fumble recovery during the season... Became the third Bronco to win NFL Defensive Rookie of the Month (Oct.) after totaling 16 tackles (12 solo), 5.5 sacks (33 yds.), five tackles for loss, 13 pressures, eight quarterback hits, one forced fumble and one pass defensed... Recorded three tackles (1 solo) and a half sack (3 yds.) in his NFL debut vs. Sea. (9/9)... Recorded the first full sack of his career and sacked Joe Flacco (6 yds.) at Bal. (9/23)... Became the fourth Broncos rookie to record three sacks (16 yds.) in a game and added five tackles (4 solo) vs. LAR (10/14)... Recorded multiple sacks in consecutive games, becoming the first Broncos rookie to accomplish that feat since Elvis Dumervil in 2009... Teamed with Von Miller to sack Patrick Mahomes (3 yds.) and added four tackles (2 solo) at K.C. (10/28)... Sacked Deshaun Watson (3 yds.) to extend his sack streak to four games, and posted six tackles (5 solo)—three tackles for loss—vs. Hou. (11/4)... Increased his sack streak to five consecutive games with a takedown of Philip Rivers (9 yds.), and notched a career-best seven tackles (4 solo) at LAC (11/18)... Strip-sacked Jeff Driskel, recovered the fumble and finished with three solo tackles at Cin. (12/2)... Broke Von Miller's team-rookie sack record (11.5, 2011) with a pair of quarterback takedowns (18 yds.) at S.F. (12/9).

COLLEGE: Chubb was a three-year starter at North Carolina State University, opening 38-of-49 games played and totaling 203 tackles (103 solo), 26 sacks (157 yds.), three passes defensed, one interception, eight forced fumbles and one fumble recovery... Finished his final collegiate season as a consensus first-team All-American and the Atlantic Coast Conference Defensive Player of the Year after recording 73 tackles (40 solo), 10 sacks (66 yds.), three forced fumbles and one fumble recovery... Awarded both the Bronko Nagurski Trophy, which given to the nation's top defender, and the Ted Hendricks Award, which given to the nation's top defensive end... Finished the 2016 regular season as the nation's leader in tackles behind the line of scrimmage, and he was chosen as the team's Defensive MVP... Opened all 13 games during his sophomore season, finishing as the second-leading tackler for the Wolfpack with 69 stops (29 solo) and 5.5 sacks (32 yds.)... Played all 11 games as a true freshman, finishing the season with three tackles (1 solo).

PERSONAL: Chubb attended Hillgrove High School in Powder Springs, Ga., where he was selected to play in the Cobb Country All-Star Senior Bowl... Helped his 2013 team to an 11-2 season and an appearance in the Georgia 6A quarterfinals... Brother, Brandon, spent time with the L.A. Rams, Carolina, Detroit, San Francisco and Tennessee... Cousin, Nick, played at the University of Georgia and was selected in the second round of the 2018 NFL Draft by Cleveland... Bradley Chubb was born on June 24, 1996 in Marietta, Ga.

#### CHUBB'S REGULAR SEASON RECORD Year Club G S UT Α TT S-Yds. I-Yds. PD FF FR TD-Int. TD-FR S Pts. 2018 Denver 16 16 41 19 60 12-83 0 - 01 2 0 0 0 2019 Denver 4 4 16 5 21 1-7 0-0 1 0 0 0 0 0 1 2020 7.5-50 Ó 26 16 42 0-0 0 n U 0 0 Denver 14 14 1 7 7 12 0-0 1-21 2 2021 Denver 9 21 0 0 0 5 9 8 17 5.5-13.5 **N-N** 2 0 0 0 2022 Denver 5 1 Λ CAREER TOTALS 46 46 101 60 161 26-183.5 1-21 5 6 1 N N 0 0

### CHUBB'S SINGLE-GAME HIGHS

(Postseason in parentheses)

Tackles — 7, 3x, last vs. Indianapolis, 10/6/22 (none). Sacks — 3, vs. Los Angeles Rams, 10/14/18 (none). Sack yards — 24 at N.Y. Jets, 10/1/20 (none). Interceptions — 1, at Las Vegas Raiders, 12/26/21 (none). Interception yards — 21, at Las Vegas Raiders, 12/26/21 (none). Fumble Recovery — 1, at Cincinnati, 12/2/18 (none).

#### CHUBB'S MULTIPLE-SACK GAMES (6)

\*Denotes win; (The Broncos are 2-4 when Chubb records more than one sack in a game.)

Date	Opponent	S-Yds.
10/14/18	vs. L.A. Rams	3-16
10/18/18	at Arizona*	2-14
12/9/18	at San Francisco	2-18
10/6/22	vs. Indianapolis	2.5-13.5
10/1/20	at N.Y. Jets*	2.5-24
9/12/22	at Seattle	2-18



### CHUBB'S SACKS BY QUARTERBACK (23.5)

Figures in italics include postseason totals

Quarterback	Sacks	Quarterback	Sacks
Jared Goff	3.0	Gardner Minshew III	1.0
Sam Darnold	2.5	Deshaun Watson	1.0
Matt Ryan	2.5	Cam Newton	1.0
Josh Rosen	2.0	Justin Herbert	1.0
Nick Mullens	2.0	Jeff Driskel	1.0
Geno Smith	2.0	Joe Flacco	1.0
Patrick Mahomes	1.5	Philip Rivers	1.0
Tua Tagovailoa	1.0	Jimmy Garoppolo	1.0
Taysom Hill	1.0	Russell Wilson	0.5

### BRADLEY CHUBB'S 2022 GAME-BY-GAME

2022 D	<b>ENVER</b> (2-3)		TA	CKLE	ES						
Date	Opponent	P/S	UT	Α	TT	S-Yds.	I-Yds.	PD	FF	FR	
Sept 12	at Seattle	S	4	1	5	2-18	0-0	0	1	0	
Sept 18	vs. Houston*	S	0	0	0	0-0	0-0	0	0	0	
Sept 25	vs. San Francisco*	S	1	1	2	1-12	0-0	0	0	0	
Oct 2	at Las Vegas	S	0	3	3	0-0	0-0	1	0	0	
Oct 6	vs. Indianapolis	S	4	3	7	2.5-13.5	0-0	0	1	0	
Season T	<b>Totals</b>	5/5	9	8	17	5.5-43.5	0-0	1	2	0	



### TYRIE CLEVELAND

WIDE RECEIVER

**6-2 • 205 • 3**RD **Y**R. • **F**LORIDA **B**ORN: Sept. 20, 1997, in Houston

HIGH SCHOOL: Westfield High School, Houston

Acquired: Draft #7a (252nd overall)
NFL Year: 3rd • Year with Broncos: 3rd

NFL GAMES PLAYED/STARTED: 20/0



### **CLEVELAND AT A GLANCE:**

- A third-year wide receiver who has appeared in 20 games with Denver (2020-22), collecting eight receptions for 91 yards (11.4 avg.) and 10 kickoff returns for 234 yards (23.4 avg.).
- Played a combined 113 snaps on offense and special teams in seven games played for the Broncos in 2021.
- Appeared in 10 games with the Broncos in 2020, seeing action on offense and special teams.
- Played 46 games (26 starts) during his collegiate career at the University of Florida, recording 79 receptions for 1,271 yards (16.1 avg.) with eight touchdowns.
- Caught a career-best 25 passes for 351 yards (14.0 avg.) with one touchdown in addition to returning five kickoffs for 124 yards (24.8 avg.) in 13 games played (2 starts) as a senior in 2019.
- Started all 12 games in 2018, totaling 18 catches for 212 yards (11.8 avg.) with three scores.
- Opened 8-of-10 games played in 2017, logging 22 catches for a team-leading 410 yards (18.6 avg.) with two touchdowns, while posting five kickoff returns for 118 yards (23.6 avg.).
- Recorded 14 receptions for 298 yards (21.3 avg.) with two scores in 11 games played (4 starts) during his true freshman season in 2016.
- Played in the 2016 Under Armour All-America Game after recording 46 receptions for 982 yards (21.3 avg) with 14 touchdowns as a senior at Westfield High School in Houston.
- Selected by the Broncos in the seventh round (252nd overall) of the 2020 NFL Draft.

CAREER TRANSACTIONS: Signed by Denver as a draft choice 7/22/20; Waived by Denver 8/31/21; Signed by Denver (practice squad) 9/1/21... Waived by Denver on 12/4/21... Signed by Denver (practice squad) 12/7/21... Signed by Denver (active roster) 1/7/22.



2021: Cleveland played a combined 113 snaps on offense and special teams in seven games played... Recorded a career-high four special-teams tackles... Had one special-teams tackle in four consecutive games (Games 5-8).

2020: Cleveland, who was selected by Denver in the seventh round (252nd overall), appeared in 10 games with the Broncos, totaling six receptions for 63 yards (10.5 avg.), 10 kickoff returns for 234 yards (23.4 avg.) and two special-teams tackles... Collected his first career reception (7 yds.) in his NFL debut vs. Ten. (9/14)...Notched first career 100-yard return game and recorded five kickoff returns for 121 yards (24.2 avg.) at Atl. (11/8)... Had three kickoff returns for 77 yards (25.7 avg.), including a career-long 31-yard return at K.C. (12/6)... Set season highs in receptions and yards, and registered four catches for 45 yards (11.3 avg.), including a season-long 17-yard catch in the season finale vs. L.V. (1/3).

COLLEGE: Cleveland played 46 games (26 starts) over four years (2016-19) at the University of Florida, recording 79 receptions for 1,271 yards (16.1 avg.) with eight touchdowns... Appeared in all 13 games (2 starts) as a senior, recording 25 receptions for 351 yards (14.0 avg.) with one touchdown... Returned five kicks for a total of 124 yards (24.8 avg.)... Started all 12 games played in 2018, totaling 18 receptions for 212 yards (11.8 avg.) with three scores... Played 10 games (8 starts) in 2017, amassing a team-high 410 yards on 22 catches (18.6 avg.) with two touchdowns... Scored the game-winning touchdown on a 63-yard reception vs. Tennessee (9/16), marking the only time in school history the Gators defeated an opponent with a touchdown on the final play of regulation... Saw action in 11 games (4 starts) as a true freshman, totaling 14 receptions for 298 yards (21.3 avg.) with two touchdowns... Was named SEC Freshman of the Week after registering three catches for 124 yards (41.3 avg.), including a 98-yard score (school record for the longest play by a freshman) at Louisiana State (11/19)... Became the third true freshman in program history to record a 100-yard receiving game with his performance at LSU.

PERSONAL: Cleveland totaled 99 catches for 2,091 yards (21.1 avg.) with 27 touchdowns between his junior and senior seasons at Westfield High School in Houston... Played in the 2016 Under Armour All-America Game after recording 46 passes for 982 yards (21.3 avg) with 14 touchdowns as a senior... Tyrie Cleveland was born on Sept. 20, 1997 in Houston.

### **CLEVELAND'S REGULAR SEASON RECORD**

				RE	CEIVING					SCOR	ING		
Year Club	G	S	No.	Yds.	Avg.	LG	TD	TD	TDr	TDp	TDrt	2pt	Pts.
2020 Denver	10	0	6	63	10.5	17	0	0	0	Ò	0	0	0
2021 Denver	7	0	0	0	_	_	0	0	0	0	0	0	0
2022 Denver	3	0	2	28	14.0	16	0	0	0	0	0	0	0
CAREER TOTALS	20	0	8	91	11.4	17	0	0	0	0	0	0	0

**ADDITIONAL STATISTICS:** Special-teams tackles — 2020 (2), 2021 (4), 2022 (2) TOTAL (8). Kickoff returns — 2020 (10 for 234, 23.4 avg., 31 LG, 0 TD), TOTAL (10 for 234, 23.4 avg., 31 LG, 0 TD).

### TYRIE CLEVELAND'S 2022 GAME-BY-GAME

2022 D	ENVER (2-3)			REC	EIVIN	IG		SCOR	ING
Date	Opponent	P/S	No.	Yds.	Avg.	LG	TD	2pt.	Pts.
Sept 12	at Seattle	Р	0	0	_	_	0	0	0
Sept 18	vs. Houston*	Р	2	28	14.0	16	0	0	0
Sept 25	vs. San Francisco*			- 11	NACTIVI	Ε			
Oct 2	at Las Vegas			- 0	VACTIVI	Ε			
Oct 6	vs. Indianapolis	Р	0	0	_	_	0	0	0
Season T	otals	3/0	2	28	14.0	16	0	0	0



### JONATHON COOPER

### OUTSIDE LINEBACKER

6-4 • 257 • 2ND YR. • OHIO STATE BORN: Jan. 8. 1998. in Gahanna. Ohio

**HIGH SCHOOL:** Lincoln High School, Gahanna, Ohio **AcquireD:** Draft #7b (239th overall), 2021

NFL YEAR: 2nd • YEAR WITH BRONCOS: 2nd

NFL GAMES PLAYED/STARTED: 18/5



#### **COOPER AT A GLANCE:**

- A second-year outside linebacker who played 18 games (5 starts) for the Broncos from 2021-22, nabbing 38 tackles (23 solo), 2.5 sacks (22 yds.) and one fumble recovery.
- Played 45 games (25 starts) at Ohio State (2016-20), collecting 75 tackles (44 solo), 10 sacks (66 yds.), two pass breakups, one forced fumble and two fumble recoveries.
- Selected as an all-Big Ten honoree on two occasions, including third-team recognition in 2020.
- Became the first player in Ohio State history to wear the "Block O" jersey which is given to
  the player who best represents the legacy of former Buckeye Bill Willis and exhibits selfless,
  player-driven leadership qualities.
- Started all eight games played in 2020, tallying 24 tackles (12 solo), 3.5 sacks (29 yds.), one pass breakup and one forced fumble.
- Limited to just four games (all starts) as a true senior in 2019 before suffering a season-ending injury and electing to redshirt.
- Opened all 13 games in 2018, posting a career-high 25 tackles (14 solo) to go along with 2.5 sacks (9 yds.) and one fumble recovery.
- Tallied 15 tackles (11 solo), two sacks (17 yds.) and one fumble recovery in 14 games played in 2017.
- Appeared in six games as a true freshman, adding six tackles (2 solo) and one sack (5 vds.).
- Prepped at Lincoln High School in Gahanna, Ohio, where he was named the state's Defensive Player of the Year while being selected to the All-USA Ohio football team as a senior.
- Selected by the Broncos in the seventh round (239th overall) of the 2021 NFL Draft.

CAREER TRANSACTIONS: Signed by Denver as a draft choice 6/15/21.



**2021**: Cooper, who was selected by the Broncos in the seventh round (239th overall) of the 2021 NFL Draft, appeared in 16 games (5 starts), totaling 37 tackles (22 solo), 2.5 sacks (22 yds.), and one fumble recovery... Made his NFL debut in Week 1 at NYG (9/12)... Collected first career tackle vs. NYJ (9/26)... Recorded five tackles (2 solo) and a career-high three quarterback hits at Cle. (10/21)... Collected first career start, tallying two assisted tackles vs. Was. (10/31)... Registered the first two sacks of his career and tallied two quarterback takedowns (20 yds.) and four tackles (3 solo) at Dal. (11/7)... Posted five tackles (4 solo) vs. Phi. (11/14)... Registered first career fumble recovery and added five solo tackles vs. Det. (12/12)... Totaled 0.5 sacks (2 yds.) and had a career-high six tackles (4 solo) vs. Cin. (12/19).

COLLEGE: Cooper served as a two-year captain and started 25-of-45 games played over his five seasons (2016-20) at Ohio State... Selected as an all-Big Ten honoree on two occasions, including third-team recognition in 2020... Became the first player in Ohio State history to wear the "Block O" jersey which is given to the player who best represents the legacy of former Buckeye Bill Willis and exhibits selfless, player-driven leadership qualities... Started all eight games played in his final collegiate campaign in 2020, compiling 24 tackles (12 solo), 3.5 sacks (29 yds.), one pass breakup and one forced fumble... Limited to just four games (all starts) during his true senior season in 2019 before suffering a season-ending injury and electing to redshirt... Opened all 13 games in 2018, compiling 25 tackles (24 solo), 2.5 sacks (9 yds.) and one fumble recovery... Tallied 15 tackles (11 solo), two sacks (17 yds.) and one fumble recovery in 14 games played in 2017... Appeared in six games as true freshman in 2016, garnering six tackles (2 solo) and one sack (5 yds.).

PERSONAL: Cooper attended Lincoln High School in Gahanna, Ohio, where he was named *USA Today's* Ohio Defensive Player of the Year while being selected to the All-USA Ohio football team as a senior... Selected to the *Associated Press* all-state team as a senior... Jonathon Cooper was born on Jan. 8, 1998, in Gahanna, Ohio.



#### COOPER'S REGULAR SEASON RECORD PD FF Club G S UT TT S-Yds. I-Yds. FR TD-Int. TD-FR Pts. Year S 2021 Denver 2022 Denver 16 22 15 0-0 0-0 0 0 5 37 2.5-22 0-0 0 0 0 Ó Ō 23 38 2.5-22 **CAREER TOTALS** 18 5 15 0-0 0 0 1 0 0 0 0 ADDITIONAL STATISTICS: Special-teams tackles — 2021(1), TOTAL (1).

### JONATHON COOPER'S 2022 GAME-BY-GAME

2022 D	<b>ENVER</b> (2-3)		T⊿	CKLE	ES						
Date	Opponent	P/S	UT	Α	TT	S-Yds.	I-Yds.	PD	FF	FR	
Sept 12	at Seattle	Р	1	0	1	0-0	0-0	0	0	0	
Sept 18	vs. Houston*	Р	0	0	0	0-0	0-0	0	0	0	
Sept 25	vs. San Francisco*					INACTIVE					
Oct 2	at Las Vegas					INACTIVE					
Oct 6	vs. Indianapolis					INACTIVE					
Season 1	<b>Totals</b>	2/0	1	0	1	0-0	0-0	0	0	0	



# LLOYD CUSHENBERRY III 79

### CENTER



**6-4 • 315 • 3**RD YR. • LOUISIANA STATE BORN: Nov. 22, 1997, in Geismar, La.

HIGH SCHOOL: Dutchtown (La.) High School Acquired: Draft #3b (83rd overall), 2020 NFL Year: 3rd • Year with Broncos: 3rd

NFL GAMES PLAYED/STARTED: 37/37

### **CUSHENBERRY III AT A GLANCE:**

- A third-year center who has started all 37 games played with the Broncos (2020-22).
- Started all 16 games played for the Broncos in 2021, logging the most snaps (1,039) among the team's entire offense.
- Opened all 16 games for Denver in 2020 and was one of two rookies (T Tristan Wirfs, T.B.) in the NFL to play in 100 percent (1,100) of their team's offensive snaps.
- Became the first Broncos center and just the third center in the last five seasons (Garrett Bradbury, Min.; Ryan Kelly, Ind.) to start all 16 of his team's games during his rookie season.
- Started 28-of-39 games played at center during his four seasons (2016-19) at LSU.
- Became the first offensive lineman in school history to be awarded the No. 18 jersey, which is given to the player who best represents what it means to be an LSU player both on and off the field.
- Contributed to the Tigers' 15-0 record in 2019 and the College Football Playoff Championship.
- Was a part of an offensive line that received the Joe Moore Award in 2019, which is annually given to the most outstanding offensive line unit in college football.
- Helped LSU shatter numerous school offensive records and lead the NCAA in total offense (568.5) and offensive touchdowns (93) while ranking second in passing yards per game (401.6).
- Chosen as second-team All-American by the American Football Coaches Association and the Football Writers Association of America following his final season.
- Selected by the Broncos in the third round (83rd overall) of the 2020 NFL Draft.

CAREER TRANSACTIONS: Signed by Denver as a draft choice 7/23/20.



2021: Cushenberry started all 16 games played, logging the most snaps (1,039) among the team's entire offense.

2020: Cushenberry, who was selected by Denver in the third round (83rd overall) of the 2020 NFL Draft, started all 16 games for the Broncos and was one of two rookies (T Tristan Wirfs, T.B.) to play 100 percent (1,100) of their team's offensive snaps... Became the first Broncos center and just the third center in the last five seasons (Garrett Bradbury, Min.; Ryan Kelly, Ind.) to start all 16 of his team's games during his rookie season... Made his NFL debut vs. Ten. (9/14) and became just the second rookie center and 12th rookie offensive lineman in franchise history to start in Week 1.

COLLEGE: Cushenberry III started all 15 games played during his redshirt junior season, helping Louisiana State University to a 15-0 record and a College Football Playoff National Championship win... Became the first offensive lineman to be awarded the No. 18 jersey, given annually to the player who best represents what it means to be an LSU football player both on and off the field... Was a part of an offensive line that received the Joe Moore Award (most outstanding offensive line unit in college football)... Chosen second-team All-American by the American Football Coaches Association and the Football Writers Association of America following his final season... Protected Burrow as he set the NCAA record for passing touchdowns in a single season (60)... Played every offensive snap in LSU's National Championship Game win vs. Clemson (1/13/20)... Started all 13 games at center in 2018, ranking second on the team in total offensive snaps with 973... Played every snap in 11-of-13 games... Played in 11 games with the Tigers as a redshirt freshman.

PERSONAL: Cushenberry III attended Dutchtown (La.) High School where he was named to the All-Louisiana Second-Team offense... Earned first-team District 5-5A honors as a senior and second-team District 5-5A honors as a junior... Participated for the South Team at the 2020 Senior Bowl... Lloyd Cushenberry III was born on Nov. 22, 1997 in Geismar, La.

### **CUSHENBERRY III'S REGULAR SEASON RECORD**

Club G S Year 2020 Denver 16 16 2021 Denver 16 16 5 2022 Denver 5 CAREER TOTALS 37 37



### CAMERON FLEMING

TACKLE

6-6 • 325 • 9TH YR. • STANFORD BORN: Sept. 3, 1992, in Fort Hood, Texas HIGH SCHOOL: Cypress Creek High School, Houston

Acquired: Unrestricted Free Agent, 2022

NFL YEAR: 9th • YEAR WITH BRONCOS: 2nd

NFL GAMES PLAYED/STARTED: 101/51 • POSTSEASON GP/GS: 11/2



#### FLEMING AT A GLANCE:

- A ninth-year tackle who has played 101 career regular-season games (51 starts) and 11 postseason contests (2 starts) during his first eight NFL seasons with New England (2014-17), Dallas (2018-19) and N.Y. Giants (2020).
- Made five appearances (4 starts at RT) in his first season with Denver, totaling 285 offensive snaps.
- Started all 16 games (all at RT) with the Giants in 2020, playing a career-high 911 (89.9%) offensive snaps.
- Saw action in 28 games (6 starts) and played a combined 491 offensive plays during his two seasons with the Cowboys (2018-19).
- Played four seasons (2014-17) with the Patriots, appearing in 47 regular-season games (20 starts) and nine postseason contests (2 starts) while starting at least 12 games from 2015-17.
- Was a member of New England's Super Bowl LI-winning team in 2016.
- Logged three collegiate seasons (2011-13) at Stanford, playing 42 games while earning second team All-Pac 12 honors during his senior season in 2013.
- Selected by the Patriots in the fourth round (140th overall) of the 2014 NFL Draft.
- Signed by the Broncos as an unrestricted free agent on May 20, 2021.

<u>CAREER TRANSACTIONS</u>: Signed by New England as a draft choice 5/15/14... Waived by New England 9/6/15... Signed by New England (practice squad) 9/8/15... Signed by New England 4/10/17... Signed by Dallas 3/26/18... Signed by N.Y. Giants 3/18/20... Signed by Denver 5/20/21... Re-signed by Denver 7/27/22.



**2021:** Fleming made five appearances (4 starts at RT) in his first season with Denver, totaling 285 offensive snaps.

**2020:** Fleming started all 16 games (all at RT) with the Giants, playing a career-high 911 (89.9%) offensive snaps.

2019: Fleming played 14 games (3 starts) with the Cowboys... Blocked for an offense that ranked second in net passing yards per game (296.9) while averaging the fifth-most rushing yards (134.6) per contest.

2018: Fleming saw action in 14 games (3 starts) with Dallas... Tied his career best with 1.5 sacks allowed... Appeared in both of the Cowboys' playoff contests.

2017: Fleming played 12 regular-season games (6 starts) and three postseason contests (2 starts) with New England... Reached the Super Bowl for the second-consecutive season.

**2016:** Fleming saw action in all 16 regular-season games (5 starts) and three postseason contests with the Patriots... Was a member of the Patriots Super Bowl LI-winning team... Was part of a team that ranked fourth in net passing yards per game (269.3) and seventh in rushing yards per contest (117.0)... Accumulated just one penalty and allowed zero sacks in 283 offensive plays.

2015: Fleming started 7-of-12 games played with New England.

2014: Selected by the Patriots in the fourth round (140th overall) of the 2014 NFL Draft, Fleming appeared in seven games (2 starts)... Made his first career start at Minnesota (9/14).

**COLLEGE:** Fleming saw action in 42 games during his collegiate career at Stanford University (2011-13)... Earned All-Pac 12 second team honors during his senior season... Was part of one of the top offensive lines in the nation in 2013, ranking 11th in sacks allowed per game (1.14) and 22nd in rushing offense (207.4 ypg).

PERSONAL: Fleming attended Cypress Creek High School in Houston, where he earned three varsity letters... Was a two-time unanimous first team Texas 15-5A all-district honoree... Named to the 2009 Texas Super Team first team after anchoring an offensive line that averaged 40 points and 420 yards of total offense... Cameron Fleming was born on Sept. 3, 1992 in Fort Hood, Texas.

### FLEMING'S REGULAR SEASON RECORD

Year	Club	G	S
2014	New England	7	2
2015	New England	12	7
2016	New England	16	5
2017	New England	12	6
2018	Dallas	14	3
2019	Dallas	14	3
2020	N.Y. Giants	16	16
2021	Denver	5	4
2022	Denver	5	5
CARE	R TOTALS	101	51

ADDITIONAL STATISTICS: Miscellaneous tackles — 2015 (1), 2020 (1), TOTAL (2).

### FLEMING'S POSTSEASON RECORD

Year	Club	G	S
2014	New England	2	0
2015	New England	1	0
2016	New England	3	0
2017	New England	3	2
2018	Dallas	2	0
CARE	ER TOTALS	11	2



### GRAHAM GLASGOW

GUARD

**6-6 • 310 • 7**TH **Y**R. • **M**ICHIGAN **B**ORN: Aug. 19, 1992, in Aurora, III.

HIGH SCHOOL: Marmion Academy, Aurora, III.

ACQUIRED: Unrestricted Free Agent, 2020

NFL YEAR: 7th • YEAR WITH BRONCOS: 3rd

NFL GAMES PLAYED/STARTED: 87/82 • POSTSEASON GP/GS: 1/0



#### **GLASGOW AT A GLANCE:**

- A seventh-year guard who has played 87 regular-season games (82 starts) and one postseason contest with Detroit (2016-19) and Denver (2020-22).
- Logged 384 offensive snaps and started all seven games he appeared in for the Broncos in 2021.
- Opened all 13 games played with Denver in 2020.
- Started 15 games (14 at RG; 1 at C) in his fourth season with Detroit in 2019.
- Was one of eight NFL interior offensive linemen to not allow a sack (Pro Football Focus, min. 700 snaps) and was called for just three penalties in 2019.
- Was a four-year starter at Michigan after beginning his collegiate career as a walk-on.
- Selected by the Lions in the third round (95th overall) of the 2016 NFL Draft.
- Signed by the Broncos as an unrestricted free agent (Detroit) on March 18, 2020.

<u>CAREER TRANSACTIONS</u>: Signed by Detroit as a draft choice 5/6/16; Signed by Denver as an unrestricted free agent 3/18/20.



2021: Glasgow started all seven games played at right guard, logging 384 offensive snaps... Missed the final nine weeks of the season after being placed on injured reserve (ankle) on Nov. 9.

2020: Glasgow, who was signed by Denver as an unrestricted free agent on March 18, appeared in 13 games with the Broncos, starting each contest at right guard... Surrendered just two sacks for the third consecutive season... Made his Broncos debut vs. Ten. (9/14).

**2019**: Glasgow started 14-of-15 games played at right guard and one at center for Detroit... Was one of eight NFL interior offensive linemen to not allow a sack (Pro Football Focus, min. 700 snaps).

2018: Glasgow started all 16 games played at center for Detroit.

2017: Glasgow started all 16 games played with the Lions at both left guard and center.

**2016**: Selected by Detroit in the third round (95th overall) of the 2016 NFL draft, Glasgow appeared in 15 games (11 starts) with the Lions as a rookie... Made his first career start vs. LAR (10/16), and began the game at left quard... Started at center in games 13-16.

<u>COLLEGE</u>: Glasgow appeared in 42 games (37 starts) during his collegiate career at the University of Michigan... Joined the team as a walk-on in 2011, earning a scholarship in the spring of 2013... Was a four-year letterman and eared Academic All-Big Ten honors in three seasons (2013-15)... Was awarded 2015 All-Big Ten honorable mention and the 2015 Hugh R. Rader Memorial Trophy, which is given to the Michigan's best lineman in his fifth-year senior season.

PERSONAL: Glasgow attended Marmion Academy in Aurora, III. where he played offensive tackle... Brother, Ryan, is a defensive tackle for the Saints... Brother, Jordan, is a linebacker for the Colts... Graham Glasgow (pronounced: GLASS-gow) was born on Aug. 19, 1992 in Aurora, III.

#### GLASGOW'S REGULAR SEASON RECORD

Year	Club	G	S
2016	Detroit	15	11
2017	Detroit	16	16
2018	Detroit	16	16
2019	Detroit	15	15
2020	Denver	13	13
2021	Denver	7	7
2022	Denver	5	4
CARF	ER TOTALS	87	82

ADDITIONAL STATISTICS: Miscellaneous tackles — 2017 (4), 2020 (3), TOTAL (7). Miscellaneous FR — 2020 (1), TOTAL (1).

GLASG			

Year	Club	G	S
2016	Detroit	1	- 1
CARE	ER TOTALS	1	- 1



### MELVIN GORDON III

( correlation)

RUNNING BACK

6-1 • 215 • 8TH YR. • WISCONSIN

BORN: April 13, 1993, in Kenosha, Wisc.

HIGH SCHOOL: Bradford High School, Kenosha, Wisc.

Acquired: Unrestricted Free Agent (Los Angeles Chargers), 2020

NFL YEAR: 8th • YEAR WITH BRONCOS: 3rd

NFL GAMES PLAYED/STARTED: 103/90 • POSTSEASON GP/GS: 2/2

### **GORDON AT A GLANCE:**

• An eighth-year running back and two-time Pro Bowl selection (2016, '18) who has played 103 career regular-season games (90 starts) and two postseason contests with the Chargers (2015-19) and Broncos (2020-22).

### 25's TROPHY CASE

**Pro Bowls (2)** . . . . . . . . . . . . . . . . . 2016, '18

• Totaled 1,529 rushing attempts for 6,337 yards (4.1

avg.) with 54 touchdowns while catching 295 passes for 2,342 yards (7.9 avg.) with 14 receiving scores in his career.

- Recognized as one of three active running backs (Derrick Henry, Ten.; Ezekiel Elliott, Dal.) to accumulate at least 50 rushing touchdowns since entering the NFL in 2015.
- Registered the second-most yards from scrimmage (8,679), and is tied for second in in offensive touchdowns (68) and third in rushing touchdowns (54) among active NFL running backs from 2015-22.
- Tallied career totals of over 5,000 rushing yards and 2,000 receiving yards, serving as one
  of two active running backs to accumulate those number since 2015.
- Opened all 16 games played in 2021, posting 203 rushing attempts for 918 yards (4.5 avg.) with eight touchdowns to go along with 28 catches for 213 yards (7.6 avg.) with two scores.
- Started 10-of-15 games played with the Broncos in 2020, totaling 215 rushing attempts for 986 yards (4.6 avg.) with nine touchdowns to go with 32 receptions for 158 yards (4.9 avg.) with one receiving score.
- Appeared in 12 games (11 starts) in 2019 with the Chargers, finishing the season with 162 rushing attempts for 612 yards (3.8 avg.) with eight touchdowns while catching 42 passes for 296 yards (7.0 avg.) with one score.
- Ranked fifth in scrimmage yards per game (114.6) and gained the second-most scrimmage yards per touch (6.1) during his second Pro Bowl season in 2018.
- Finished the 2018 campaign with a career-best 5.1 yards per carry (885 yards on 175 attempts) to go along with a career-high-tying 10 rushing touchdowns in 12 games (all starts).
- Tallied career highs in rushing yards (1,105) and scrimmage yards (1,581) in 2017, and was one of three running backs (Todd Gurley, LAR; Mark Ingram, N.O.) to record at least 1,100 rushing yards, 1,500 yards from scrimmage and 12 total touchdowns.
- Recorded the FBS record for career rushing average with 7.79 yards per carry to go along with 4,915 career rushing yards and 45 rushing touchdowns, while being the Heisman Trophy runner-up at the University of Wisconsin in 2014.
- Earned the Doak Walker Award (nation's top running back) and Big Ten Conference Offensive Player of the Year Award as a junior in 2014 after rushing for 2,587 yards, the second-most in FBS History (Barry Sanders 2,628, 1988).
- Joined the Broncos as an unrestricted free-agent on March 20, 2020.
- · Selected by San Diego in the first round (15th overall) of the 2015 NFL Draft.

CAREER TRANSACTIONS: Signed by San Diego as a draft choice 5/15/15; Signed by Denver as an unrestricted free agent 3/20/20.



**2022**: Gordon III scored the game-winning touchdown from a yard out vs. S.F. (9/25), capping off a 12-play, 80-yard drive in the final minutes of the game to give Denver the 11-10 win.

2021: Gordon III started all 16 games played, accumulating 203 rushes for 918 yards (4.5 avg.) with eight touchdowns to go along with 28 catches for 213 yards (7.6 avg.) with two scores... Collected his 12th career 100-yard game, recording 11 rushes for 101 yards (9.2 avg.) with one touchdown (70-yard rush; second longest of career) at NYG (9/12)... Tallied 18 rushes for 60 yards (3.3 avg.) with one touchdown to go along with

#### GORDON III A LEADER IN SCRIMMAGE YARDS

#### YARDS FROM SCRIMMAGE SINCE 2015, NFL RUNNING BACKS

	Player	Rushing	Receiving	Total
1.	Ezekiel Elliott	7,691	2,271	9,962
2.	Melvin Gordon III	6,337	2,342	8,679
3.	Derrick Henry	7,205	967	8,172
4.	Alvin Kamara	4,441	3,373	7,814
5	Mark Ingram II	5 596	1 786	7 382

#### OFFENSIVE TOUCHDOWNS, RUNNING BACKS, 2015-pres.

	Player	Rushing	Receiving	Total
1.	Derrick Henry	65	3	70
2.	Ezekiel Elliott	56	12	69
3.	Alvin Kamara	47	20	68
	Melvin Gordon III	54	14	68
5.	David Johnson	39	18	58

one catch for 21 yards vs. NYJ (9/26)... Recorded first receiving touchdown (13th of career) of the season on an eight-yard catch at Cle. (10/21)... Became the first Bronco since C.J. Anderson in 2017 to record a rushing and receiving touchdown in the same game after tallying a 15-yard receiving touchdown and a seven-yard rushing score vs. Was. (10/31)... Nabbed a touchdown in his third consecutive game, posting 21 rushes for 80 yards (3.8 avg.) with one score and two receptions for 15 yards (7.5 avg.) at Dal. (11/7)... Notched at least one rushing touchdown in his third straight game and tallied at least one offensive score for the fourth consecutive contest, becoming the first Bronco since Phillip Lindsay in 2018 (4; Weeks 11-13) to record a touchdown streak of at least four games vs. Phi. (11/14)... Rushed for 83 yards on 17 carries (4.9 avg.) vs. LAC (11/28)... Recorded season-high 111 yards and two touchdowns on 24 attempts (4.6 avg.) vs. Det. (12/12)... Tallied third 100-yard rushing effort of the season, posting 12 rushes for 110 yards (9.2 avg.) with one touchdown in the season finale vs. K.C. (1/8).

2020: Gordon III, who was signed by Denver as an unrestricted free agent on March 20, started 10-of-15 games played with the Broncos... Finished the season with 215 rushing attempts for 986 yards (4.6 avg.) with nine touchdowns to go with 32 receptions for 158 yards and one receiving score... Collected 78 yards on 15 rushing attempts (5.2 avg.) and one touchdown in his first game with Denver vs. Ten. (9/14)... Recorded two receptions for 14 yards (7.0 avg.) with one touchdown, while collecting 70 yards on 19 rushing attempts (3.7 avg.) at Pit. (9/20)... Notched his 10th career 100-yard rushing game, recorded his 50th career total touchdown, became the eighth active running back to reach 50 total scores, posted 107 rushing yards on 23 carries (4.7 avg.) and had two rushing scores at NYJ (10/1)... Registered his 40th career rushing touchdown on a three-yard run in the fourth quarter vs. K.C. (10/25), and posted 68 yards on 17 rushing attempts (4.0 avg.)... Garnered his second 100-yard rushing performance of the season (11th of his career) and set season highs in rushing yards (131) and longest rush (65) at K.C. (12/6)... Totaled 68 yards on 13 rushing attempts (5.2 avg.) and had a season-long 20-yard reception at Car. (12/13)... Surpassed 5,000 rushing and 2,000 receiving yards in his career, registered third game of the season with multiple rushing scores (10th of his career), had touchdown runs of eight and 10 yards, and collected 61 yards on 11 rushing attempts (5.5 avg.) vs. Buffalo (12/19)... Tallied his ninth rushing score of the season and recorded 26 rushes for 93 yards (3.6 avg.) in the season finale vs. L.V. (1/3).

**2019**: Gordon III started all 12 games played, collecting 612 rushing yards and eight touchdowns on 162 attempts (3.8 avg.), along with 296 receiving yards and one touchdown on 42 receptions (7.0 avg.)... Collected 31 yards and one touchdown on eight rushes (3.9 avg.) at Chi. (10/27)... Rushed 20 times 80 yards (4.0 avg.) with two touchdowns vs. G.B. (11/3)... Totaled 108 rushing yards on 22 attempts (4.9 avg.) with one touchdown and had one catch for 25 yards at Oak. (11/7)... Rushed 12 times for 55 yards (4.6 avg.) with one score and garnered five receptions for 29 yards (5.8 avg.) at Jac. (12/8)... Recorded two rushing touchdowns and had 32 yards on six receptions (5.3 avg.) vs. Oak. (12/22)... Collected 46 yards and one touchdown on 14 carries (3.3 avg.) and had 76 receiving yards on six receptions (12.7 avg.) at K.C. (12/29).

2018: Gordon III started all 12 regular season games played and two postseason contests, earning his second career Pro Bowl honor... Recorded 175 carries for 885 yards (5.1 avg.) and 50 receptions for 490 yards (9.8 avg.) with 14 total touchdowns (10 rush; 4 rec.)... Rushed for 55 yards and two touchdowns on 26 carries and had two receptions for 14 yards (7.0 avg.) in two postseason games... Carried 15 times for 104 yards (6.9 avg.) and registered seven receptions for 55 yards (7.9 avg.) with one touchdown vs. S.F. (9/30)... Carried 18 times for 132 yards (7.3 avg.) with three touchdowns at Cle. (10/14)... Recorded 113 yards on 16 carries (7.1 avg.) with one score at Sea. (11/4)... Collected 93 yards on 18 carries (5.2 avg.) and had 72 yards and a touchdown on five receptions (14.4 avg.) at Oak. (11/11)... Collected 41 yards with one touchdown on 12 rushing attempts (3.4 avg.) vs. Bal. (12/22)... Carried nine times for 15 yards (1.7 avg.) with one touchdown in the AFC Divisional Playoff Game at N.E. (1/13).

2017: Gordon III started all 16 contests, collecting 1,105 yards with eight touchdowns on 284 rushes (3.9 avg.), and had 476 receiving yards with four touchdowns on 58 receptions (8.2 avg.)... Voted AFC Offensive Player of the Week after carrying 20 times for 105 yards (5.3 avg.) and totaling six receptions for 58 yards (9.7 avg.) with two touchdowns at NYG (10/8)... Registered 83 yards on 25 rushing attempts (3.3 avg.) with one score, while posting 67 yards with one touchdown on nine receptions (7.4 avg.) at Oak. (10/15)... Recorded 132 yards with one touchdown on 14 rushing attempts (9.4 avg.) at N.E. (10/29... Carried 19 times for 81 yards (4.3 avg.) with one touchdown and had three receptions for 47 yards (15.7 avg.) at NYJ (12/24).

2016: Gordon III earned his first career Pro Bowl selection after starting 11-of-13 games played... Rushed 254 times for 997 yards (3.9 avg.) with 10 touchdowns, in addition to posting 41 receptions for 419 yards (10.2 avg.) with two receiving scores... Rushed 14 times for 57 yards (4.1 avg.) with two touchdowns at K.C. (9/11)... Tállied 102 yards with one touchdown on 24 carries (4.3 avg.), and added 43 yards on four receptions (10.8 avg.) at Ind. (9/25)... Recorded 36 yards with two scores on 19 carries (1.9 avg.), and had 43 yards on six receptions (7.2 avg.) vs. N.O. (10/2)... Chosen as the AFC Offensive Player of the Week after rushing 32 times for 196 yards (6.1 avg.) with one touchdown, and adding four receptions for 65 yards (16.3 avg.) vs.

2015; Selected by San Diego in the first round (15th overall) of the 2015 NFL Draft, Gordon III started 13-of-14 games played... Recorded 641 yards on 184 carries (3.5 avg.) and 192 yards on 33 receptions (5.8 avg.) before being placed on injured reserve on Dec. 21... Recorded 88 yards on 16 carries (5.5 avg.) at Cin. (9/20)... Carried 15 times for 42 yards (2.8 avg.) and had seven receptions for 52 yards (7.4 avg.) vs. Pit. (10/12).

**COLLEGE:** Gordon III, who was the Heisman Trophy runner-up in 2014, set the FBS record for career rushing average with 7.79 yards per carry to go along with 4.915 career rushing yards and 45 rushing touchdowns at the University of Wisconsin... He earned the Doak Walker Award (nation's top running back) and Big Ten Conference Offensive Player of the Year Award as a junior in 2014 after rushing for 2.587 yards, the second-most in FBS History (Barry Sanders - 2,628, 1988)... Was the fastest player in Football Bowl Subdivision history to reach 2,000 career rushing yards (241 carries)... Selected first-team All-Big Ten as a senior... Received Honorable mention All-America and second-team All-Big Ten honors in 2013.

PERSONAL: Gordon III earned first-team All-State honors as a senior at Bradford High in Kenosha. Wis.... Named the Wisconsin Football Coaches Association Offensive Player of the Year, Gatorade Player of the Year and the conference player of the year in 2010... As a junior in 2009, named honorable mention All-State, while earning All-Region, All-Area and All-County recognition... Melvin Gordon III was born on April 13, 1993 in Kenosha, Wisc.

#### GORDON III'S REGULAR SEASON RECORD

					RUSI	HING				RE	CEIVIN	IG				SCOR	ING		
Year	Club	G	S	No.	Yds.	Avg.	LG	TD	No.	Yds.	Avg.	LG	TD	TD	TDr	TDp	TDrt	2pt	Pts.
2015	San Diego	14	13	184	641	3.5	27	0	33	192	5.8	18	0	0	0	Ö	0	0	0
2016	San Diego	13	11	254	997	3.9	48	10	41	419	10.2	35	2	12	10	2	0	0	72
2017	L.A. Chargers	s 16	16	284	1,105	3.9	87t	8	58	476	8.2	49	4	12	8	4	0	0	72
2018	L.A. Chargers	s 12	12	175	885	5.1	34t	10	50	490	9.8	66t	4	14	10	4	0	0	84
2019	L.A. Chargers	s 12	11	162	612	3.8	24	8	42	296	7.0	25	1	9	8	1	0	0	54
2020	Denver	15	10	215	986	4.6	65	9	32	158	4.9	20	1	10	9	1	0	0	60
2021	Denver	16	16	203	918	4.5	70t	8	28	213	7.6	30	2	10	8	2	0	0	60
2022	Denver	5	- 1	52	193	3.7	17	1	11	98	8.9	24	0	1	1	0	0	0	6
Caree	r Totals	103	90	1,529	6,337	4.1	87t	54	295	2,342	7.9	66t	14	68	54	14	0	0	408
ADDIT	TONAL STAT	ISTIC	S: M	iscellane	ous taci	kles —	- 2013	5 (3),	2019 (3	3), 202	0 (2),	2022	(1),	TOTAL	(9).				

#### GORDON III'S POSTSEASON RECORD

					RUS	HING				RE	CEIVIN	IG				SCOR	ING		
Year	Club	G	S	No.	Yds.	Avg.	LG	TD	No.	Yds.	Avg.	LG 1	ΤD	TD	TDr	TDp	TDrt	2pt P	'ts.
2018	L.A. Chargers	2	2	26	55	2.1	14	2	2	14	7.0	11	0	2	2	0	0	0	12
Caree	r Totals	2	2	26	55	2.1	14	2	2	14	7.0	11	0	2	2	0	0	0	12

#### GORDON III'S SINGLE GAME HIGHS

(Postseason in parentheses)

Rushes — 32, vs. Tennessee, 11/6/16 (17, at Baltimore, 1/6/19). Rushing yards — 196, vs. Tennessee, 11/6/16 (40, at Baltimore, 1/6/19). Longest rush — 87t, at New England, 10/29/17 (14, at Baltimore, 1/6/19). Rushing touchdowns — 3, at Cleveland, 10/14/18 (1, twice, last: at New England, 1/13/19). Receptions — 9, twice, last: vs. Kansas City, 9/9/18 (1, twice, last: at New England, 1/13/19). Receiving yards — 102, vs. Kansas City, 9/9/18 (11, at New England, 1/13/19). Longest reception — 66t, at Oakland, 11/11/18 (11, at New England, 1/13/19). **Receiving touchdowns** — 2, twice, last: at Buffalo, 9/16/18 (none). **Total touchdowns** — 3, 3x, last: at Cleveland, 10/14/18 (1, twice, last: at New England, 1/13/19).

### GORDON III'S 100-YARD RUSHING GAMES (14)

\*denotes win (Gordon III's teams are 9-5 when he records 100 or more yards rushing in a game.)

Date	Opponent	No.	Yds.	Avg.	LG	TD
9/18/16	vs. Jacksonville*	24	102	4.3	21	1
10/30/16	at Denver	23	111	4.8	20	0
11/6/16	vs. Tennessee*	32	196	6.1	47	1
10/8/17	at N.Y. Giants*	20	105	5.3	16	0
10/29/17	at New England	14	132	9.4	87t	1
9/30/18	vs. San Francisco*	15	104	6.9	34	0
10/14/18	at Cleveland*	18	132	7.3	16	3
11/4/18	at Seattle*	16	113	7.1	34t	1
11/7/19	at Oakland	22	108	4.9	24	1
10/1/20	at N.Y. Jets*	23	107	4.7	43t	2
12/6/20	at Kansas City	15	131	8.7	65	0
9/12/21	at N.Y. Giants*	11	101	9.2	70t	1
12/12/21	vs. Detroit*	24	111	4.6	16	2
1/8/22	vs. Kansas City	12	110	9.2	47	1



### MELVIN GORDON III'S 2022 GAME-BY-GAME

2022 D	<b>ENVER</b> (2-3)			RU	JSHIN	1G			REC	EIVI	NG		SCOR	ING
Date	Opponent	P/S	No.	Yds.	Avg.	LG	TD	No.	Yds.	Avg.	LG	TD	2pt.	Pts.
Sept 12	at Seattle	Ρ	12	58	4.8	13	0	2	14	7.0	8	0	. 0	0
Sept 18	vs. Houston*	Ρ	10	47	4.7	9	0	1	6	6.0	6	0	0	0
Sept 25	vs. San Francisco*	Р	12	26	2.2	6	1	5	29	5.8	22	0	0	6
Oct 2	at Las Vegas	Ρ	3	8	2.7	7	0	0	0	_	_	0	0	0
Oct 6	vs. Indianapolis	S	15	54	3.6	17	0	3	49	16.3	24	0	0	0
Season 1	<b>Totals</b>	5/1	52	193	3.7	17	1	11	98	8.9	24	0	0	6



### JONAS GRIFFITH

## INSIDE LINEBACKER

**6-4 • 250 • 2ND YR. • INDIANA STATE BORN:** Jan. 27, 1997, in Louisville, Ky.

HIGH SCHOOL: The Academy at Shawnee, Louisville, Ky.

Acquired: Trade (San Francisco), 2021

NFL Year: 2nd • Year with Broncos: 2nd

NFL GAMES PLAYED/STARTED: 18/8



### **GRIFFITH AT A GLANCE:**

- A second-year inside linebacker from Indiana State who appeared in 18 games (8 starts) for the Broncos from 2021-22, recording 63 tackles (35 solo), one interception (1 yd.), one fumble recovery and six special-teams tackles.
- Spent the 2020 season competing on practice squads with Indianapolis and San Francisco.
- Played four collegiate seasons (2016-19) with the Sycamores, totaling 382 tackles (200 solo), 15.5 sacks (91 yds.), three interceptions (15 yds.), six passes defensed, four forced fumbles and three fumble recoveries.
- Concluded his collegiate career with six All-American honors, tying the Indiana State program record set by DT Dan Brandenburg (1994-95).
- Led the Missouri Valley Football Conference in tackles (106) in 2019 for the second consecutive season and added four sacks (31 yds.), one interception, three passes defensed, one forced fumble and one fumble recovery in 12 games played.
- Earned three All-American honors and was named first-team All-MVFC after recording a MVFC-leading and career-high 132 tackles to go along with 3.5 sacks (20 yds.), one interception (20 yds.), one pass defensed, one forced fumble and one fumble recovery in 11 games played in 2018.
- Appeared in 11 games in 2017, posting 107 tackles (48 solo), career-high seven sacks (36 yds.), two passes defensed, one forced fumble and one fumble recovery.
- Saw action in 10 games in 2016, registering 37 tackles (24 solo), one sack (4 yds.), one interception and one forced fumble.
- Signed by the 49ers as a college free agent on April 28, 2020.
- Acquired by the Broncos on Aug. 31, 2021 in trade with San Francisco.

**CAREER TRANSACTIONS:** Signed by San Francisco as a college free agent 4/28/20; Waived by San Francisco 8/20/20; Signed by Indianapolis (practice squad) 10/7/20; Signed by San Francisco (practice squad) 10/21/20; Signed by San Francisco 1/4/21; Traded to Denver 8/31/21.



2022: Griffith recorded his first career interception after corraling a tipped ball from QB Jimmy Garoppolo while also tallying three tackles (1 solo) to help the Broncos get the win vs. S.F. (9/25).

2021: Griffith, who was acquired by the Broncos via trade (S.F.) on Aug. 31, appeared in 13 games (4 starts), totaling 42 tackles (21 solo), one fumble recovery and three special-teams tackles... Made his NFL debut at NYG (9/12)... Missed weeks 4-7 after being placed on injured reserve on Sept. 28 (hamstring)... Collected first career fumble recovery at Dal. (11/7)... Notched first career special-teams tackle vs. Phi. (11/14)... Recorded four tackles (2 solo) and one special-teams tackle in a reserve role vs. Det. (12/12)... Earned his first career start and finished second on the team with eight tackles (7 solo) vs. Cin. (12/19)... Posted first career double-digit tackle game and led the team with 13 tackles (6 solo) in his second career start at L.V. (12/26)... Nabbed double-digit tackles for the second consecutive game and had 12 tackles (5 solo) at LAC (1/2)... Added five tackles (1 solo) and one special-teams stop in the season finale vs. K.C. (1/8).

**2020**: Griffith was signed by San Francisco as a college free agent on April 28... Spent the 2020 campaign competing on practice squads with Indianapolis and the 49ers.

COLLEGE: Griffith played four collegiate seasons at Indiana State (2016-19), recording 382 tackles (200 solo), 15.5 sacks (91 yds.), three interceptions (15 yds.), six passes defensed, four forced fumbles and three fumble recoveries... Earned six All-American honors, tying the Indiana State program record set by DT Dan Brandenburg (1994-95)... Led the Missouri Valley Football Conference in tackles on two occasions (2018-19) and was named All-MVFC following his junior campaign... Recorded 106 tackles (47 solo), four interceptions (31 yds.), one interception, three passes defensed, one forced fumble and one fumble recovery as a senior in 2019.

PERSONAL: Griffith attended The Academy at Shawnee in Louisville, Ky. for his senior year after being home schooled... Recorded six receiving touchdowns, one rushing score, two interceptions and one fumble recovery in his lone high school football season... Jonas Griffith was born on Jan. 27, 1997, in Louisville, Ky.



	G	RIF	FIT	H'S	REC	GULAF	R SEA	SOI	N R	EC	ORD			
Year Club	G	S	UT	Α	TT	S-Yds.	I-Yds.	PD	FF	FR	TD-Int.	TD-FR	S	Pts.
2021 Denver	13	4	21	21	42	0-0	0-0	0	0	1	0	0	0	0
2022 Denver	5	4	14	7	21	0-0	1-1	1	0	0	0	0	0	0
CAREER TOTALS	18	8	35	28	63	0-0	1-1	1	Ó	- 1	Ó	Ó	0	0
ADDITIONAL STAT	TISTICS	Snec	ial-tean	ns tack	les — 2	2021 (3) 20	122 (31) Ti	OTAL (A	3)					

### JONAS GRIFFITH'S 2022 GAME-BY-GAME

2022 D	ENVER (2-3)		T,A	CKLE	ES						
Date	Opponent	P/S	UT	Α	TT	S-Yds.	I-Yds.	PD	FF	FR	
Sept 12	at Seattle	S	3	0	3	0-0	0-0	0	0	0	
Sept 18	vs. Houston*	S	3	0	3	0-0	0-0	0	0	0	
Sept 25	vs. San Francisco*	S	1	2	3	0-0	1-1	1	0	0	
Oct 2	at Las Vegas	S	5	3	8	0-0	0-0	0	0	0	
Oct 6	vs. Indianapolis	Р	2	2	4	0-0	0-0	0	0	0	
Season 1	Season Totals		14	7	21	0-0	1-1	1	0	0	



## **KJ HAMLER**

#### WIDE RECEIVER





### HAMLER AT A GLANCE:

- A third-year wide receiver who has appeared in 20 career games (6 starts) for the Broncos (2020-22), recording 37 catches for 520 yards (14.1 avg.) with three touchdowns.
- Appeared in three games (2 starts) in 2021, tallying five receptions for 74 yards (14.8 avg.).
- Played in 13 games (4 starts) with the Broncos in 2020, totaling 30 receptions for 381 yards (12.7 avg.) and three touchdowns to go with nine rushes for 40 yards (4.4. avg.).
- Started all 26 games played in two seasons at Pennsylvania State University (2018-19), recording 98 receptions for 1,658 yards (16.9 avg.) with 13 touchdowns.
- Finished his collegiate career ranked tied for 13th in school history with 13 career touchdown receptions and 16th in team annals with 1,658 career receiving yards.
- Handled kick and punt returns for the Nittany Lions, finishing eighth all-time in Penn State history with 44 kick returns (1,036 yds.).
- Was selected second-team All-Big Ten Conference by the coaches and media following his redshirt sophomore season after totaling 56 catches for 904 yards (17.1 avg.) with eight touchdowns.
- shirt sophomore season after totaling 56 catches for 904 yards (17.1 avg.) with eight touchdowns.
   Ranked fifth in the Big Ten in punt return average (5.5 avg.) and sixth in kick return average
- (21.4 avg.) following his final campaign in 2019.
  Was named to the Freshman All-America team by the Football Writers Association of America as a kick returner after his redshirt freshman season in 2018.
- Was a two-time letterman at St. Mary's Preparatory High School in Orchard Lake, Mich. before attending IMG Academy in Bradenton, Fla.
- Selected by the Broncos in the second round (46th overall) of the 2020 NFL Draft.

CAREER TRANSACTIONS: Signed by Denver as a draft pick 7/24/20.



**2021:** Hamler appeared in three games (2 starts), recording five receptions for 74 yards (14.8 avg.)... Collected three receptions for 41 yards (13.7) at NYG (9/12)... Recorded a season-long 28-yard reception vs. NYJ (9/26)... Missed the final 15 weeks of the season after being placed on injured reserve (knee) on Sept. 28.

2020: Hamler, who was selected by Denver in the second round (46th overall) of the 2020 NFL Draft, appeared in 13 games (4 starts), totaling 30 receptions for 381 yards (12.7 avg.) and three touchdowns to go with nine rushes for 40 yards (4.4 avg.)... Missed the final game of the regular season after being placed on injured reserve with a concussion... Hamler recorded three receptions for 48 yards (16.0 avg.) and one rushing attempt for 9 yards in his NFL debut at Pit. (9/20)... Made his first career start vs. T.B. (9/27) and recorded three receptions for 30 yards (10.0 avg.)... Notched his first career touchdown on a one-yard, game-winning grab on the final play of the game vs. LAC (11/1)... Posted a season-high six receptions for 75 yards (12.5 avg.) and had a season-high 15-yard rush at Atl. (11/8)... Recorded first career multi-touchdown game, had receiving scores of 37 and 49 yards and set season highs in receiving yards (86), longest catch (46) and touchdowns (2) at Car. (12/13)... Saw action in Denver's Week 16 contest at LAC (12/27) before leaving the game with a concussion.

COLLEGE: Hamler started all 13 games played as a redshirt sophomore, totaling 56 receptions for 904 yards (16.1 avg.) with eight touchdowns, in addition to rushing 13 times for 57 yards (3.3 avg.)... Added 23 punt returns for 126 yards (5.5 avg.) and 24 kick returns for 513 yards (21.4 avg.)... Earned second-team All-Big Ten Conference recognition from the coaches and media... Opened all 13 games played in 2018 after redshirting his true freshman season... Was selected Freshman All-American by the Football Writers Association of America as a returner after finishing the season with 20 kick returns for 523 yards (26.2 avg.) and 14 punt returns for 96 yards (6.9 avg.)... Added 42 receptions for 754 yards (18.0 avg.) with five touchdowns along with 44 rushing yards on four attempts (11.0 avg.) on offense... Picked up a first down on 71 percent (30-of-42) of his receptions... Became the first Penn State freshman to catch a touchdown pass in a season opener since 2013, and logged three receptions for 67 yards (22.3 avg.) with one score vs. Appalachian State (9/1)... Hauled in a 93-yard touchdown catch vs. Ohio State (9/29), marking the second longest touchdown reception in program history.



<u>PERSONAL:</u> Hamler attended IMG Academy in Bradenton, Fla., but sat out the 2016 season with an injury... Attended St. Mary's Preparatory High School in Orchard Lake, Mich., where he helped the team to the Division 3 State Championship in his sophomore and junior years... Ran track for two seasons and was named the team's MVP... KJ Hamler was born on July 8. 1999 in Pontiac, Mich.

#### HAMLER'S REGULAR SEASON RECORD

				RECEIVING RUSHING								SCOR	ING					
Year Club	G	S	No.	Yds.	Avg.	LG	TD	No.	Yds.	Avg.	LG	TD	TD	TDr	TDp	TDrt	2pt	Pts.
2020 Denver	13	4	30	381	12.7	49t	3	9	40	4.4	15	0	3	0	3	0	0	18
2021 Denver	3	2	5	74	14.8	28	0	0	0	_	_	0	0	0	0	0	0	0
2022 Denver	3	0	2	65	32.5	55	0	0	0	_	_	0	0	0	0	0	0	0
CAREER TOTALS	20	6	37	520	14.1	55	3	9	40	4.4	15	0	3	0	3	0	0	18

ADDITIONAL STATISTICS: Kickoff returns — 2020 (2 for 42, 21.0 avg., 24 LG, 0 TD), TOTAL (2 for 42, 21.0 avg., 24 LG, 0 TD). Punt returns — 2020 (3 for 6, 2.0 avg., 8 LG, 0 TD), TOTAL (3 for 6, 2.0 avg., 8 LG, 0 TD). Miscellaneous tackles — 2020 (1), TOTAL (1).

### HAMLER'S SINGLE-GAME HIGHS

(Postseason in parentheses)

Receptions — 6, at Atlanta, 11/8/20 (none). Receiving yards — 86, at Carolina, 12/13/20 (none). Longest reception — 55, at Las Vegas, 10/2/22 (none). Receiving touchdowns — 2, at Carolina, 12/13/20 (none). Rushes — 2, 2x, last at Kansas City, 12/6/20 (none). Longest rush — 15, at Atlanta, 11/8/20 (none).

### KJ HAMLER'S 2022 GAME-BY-GAME

2022 DI	<b>ENVER</b> (2-3)			REC	EIVIN	IG		SCOR	ING
Date	Opponent	P/S	No.	Yds.	Avg.	LG	TD	2pt.	Pts.
Sept 12	at Seattle	Р	0	0	_	_	0	0	0
Sept 18	vs. Houston*			11	VACTIVI				
Sept 25	vs. San Francisco*	Р	0	0	_	_	0	0	0
Oct 2	at Las Vegas	Р	1	55	55.0	55	0	0	0
Oct 6	vs. Indianapolis	Р	1	10	10.0	10	0	0	0
Season T	otals	4/0	2	65	32.5	55	0	0	0



### MATT HENNINGSEN

### **DEFENSIVE END**

6-3 • 291 • ROOKIE • WISCONSIN

Born: July 9, 1999, in Menomonee Falls, Wisc.

HIGH SCHOOL: Menomonee Falls (Wisc.) High School

Acquired: Draft #6 (206th overall), 2022

NFL Year: 1st • Year with Broncos: 1st

NFL GAMES PLAYED/STARTED: 5/0



#### **HENNINGSEN AT A GLANCE:**

Season Totals

- A defensive end who has appeared in five games with the Broncos in 2022.
- Saw action in 42 career games (29 starts) in four seasons at the University of Wisconsin, recording 89 tackles (35 solo), eight sacks (70 yds.), four passes defensed and three fumble recoveries (2 TDs) during his four seasons with the Badgers.
- Named to the CoSIDA Academic All-American first team on two occasions (2020-21) and was
- a National Football Foundation (NFF) National Scholar-Athlete in 2021.
- Started all 13 games played in 2021, recording 31 tackles (12 solo), three sacks (23 yds.) and one pass defensed.
- Tallied two tackles (1 solo) in two games played (1 start) in 2020.
- Appeared in 14 games (5 starts) in 2019, registering 24 tackles (14 solo), four sacks (33 yds.), two passes defensed and three forced fumbles (2 TDs).
- Opened 10-of-13 games played as a redshirt freshman in 2018, garnering 32 tackles (8 solo), one sack (14 yds.) and one pass defensed.
- Became the first Wisconsin walk-on since at least 1990 to start a season opener as a freshman.
- Prepped at Menomonee Falls (Wisc.) High School, where he was named first-team all-state by the Wisconsin Football Coaches Association as both an offensive and defensive lineman.
- Selected by the Broncos in the seventh round (206th overall) of the 2022 NFL Draft.



**COLLEGE:** Henningsen appeared in 42 career games (29 starts) at the University of Wisconsin (2018-21), recording 89 tackles (35 solo), eight sacks (70 yds.), four passes defensed and three fumble recoveries (2 TDs) during his four seasons with the Badgers... Garnered consensus third-team All-Big Ten honors when he started all 13 games played in 2021, recording 31 tackles (12 solo), three sacks (23 yds.) and one pass defensed... Appeared in two games (1 start) and totaled two tackles (1 solo)... Named All-Big Ten honorable mention after playing 14 games (5 starts) in 2019, tallying 24 tackles (14 solo), four sacks (33 yds.), two passes defensed and three forced fumbles (2 TDs)... Became the first Wisconsin walk-on since at least 1990 to start a season opener as a freshman in 2018.

PERSONAL: Henningsen prepped at Menomonee Falls (Wisc.) High School, where he was named first-team all-state by the Wisconsin Football Coaches Association as both an offensive and defensive lineman...Named Greater Metro Conference Offensive Lineman of the Year and Defensive Lineman of the Year as a senior... Lettered in basketball and track & field... Named a high honor roll student during all four years... Majored in electrical engineering at Wisconsin... Pursuing a master's degree in electrical & computer engineering, specializing in machine learning and signal processing... Matt Henningsen was born on July 9, 1999, in Menomonee Falls, Wisc.

	HEN	INI	NGS	SEN	ľS F	REGUL	AR S	EAS	0	I RE	ECOR	D		
Year Club	G	S	UT	Α	TT	S-Yds.	I-Yds.	PD	FF	FR	TD-Int.	TD-FR	S	Pts.
2022 Denver	5	0	1	3	4	0-0	0-0	0	0	0	0	0	0	0
CAREER TOTALS	5	0	1	3	4	0-0	0-0	0	0	0	0	0	0	0

#### MATT HENNINGSEN' 2022 GAME-BY-GAME (Victories asterisked) 2022 **DENVER** (2-3) Date P/S UT S-Yds. I-Yds. PD FF FR Opponent Α TT 0 Sept 12 at Seattle 0 0 0-0 0-0 0 0 0 P Ō 0-0 ō ŏ vs. Houston\* 0-0 0 Sept 18 1 1 Sept 25 vs. San Francisco\* P 0 0 0 0-0 0-0 0 0 0 . P 0-0 0 0 0 Oct 2 at Las Vegas 0 1 1 Þ vs. Indianapolis 0 2 2 0-0 0-0 0 0 0

4



### KENDALL HINTON

WIDE RECEIVER

**6-0 • 195 • 3RD YR. • WAKE FOREST BORN:** Feb. 19, 1997, in Durham, N.C.

HIGH SCHOOL: Southern Durham High School, Durham, N.C.

Acquired: Free Agent, 2020

NFL Year: 3rd • Year with Broncos: 3rd

NFL GAMES PLAYED/STARTED: 20/3

# Was a series

9

### **HINTON AT A GLANCE:**

- A third-year wide receiver who has appeared in 20 games (3 starts) with the Broncos (2020-21), totaling 19 catches for 261 yards (13.7 avg.) with one touchdown to go along with two punt returns for 24 yards (12.0 avg.).
- Totaled 15 receptions for 175 yards (11.7 avg.) with one touchdown in 16 games played (1 start) with the Broncos in 2021.
- Appeared in one regular-season contest with the Broncos in 2020, completing one pass (13 yds.) and tallying two rushes for seven yards (3.5 avg.).
- Saw action in 34 games (16 starts 11 at WR; 5 at QB) in five seasons at Wake Forest University (2015-19) as a quarterback and wide receiver.
- Began his collegiate career at quarterback, completing 133-of-253 passes (52.6%) for 1,504 yards with eight touchdowns and seven interceptions (107.4 rtg.) from 2015-18.
- Transitioned to wide receiver full time in 2019, recording 73 receptions for 1,001 yards (13.7 avg.) with four touchdowns.
- Totaled 79 receptions for 1,062 yards (13.4 avg.) with four touchdowns and rushed for 881 yards with 12 scores on the ground during his collegiate career.
- Signed by the Broncos as a college free agent on April 26, 2020.

<u>CAREER TRANSACTIONS:</u> Signed by Denver as a college free agent 4/26/20; Waived by Denver 9/5/20; Signed by Denver (practice squad) 11/4/20; Signed by Denver (active roster) 11/29/20; Signed by Denver (practice squad) 11/30/20; Signed by Denver 1/4/21.



2021: Hinton appeared in 16 games (1 start), totaling 15 receptions for 175 yards (11.7 avg.) with one touchdown... Signed to the active roster on Sept. 14 after spending the first week of the season on the team's practice squad... Made season debut at Jac. (9/19)... Registered first career touchdown on a two-yard catch and added two receptions for 25 yards (12.5 avg.) at Pit. (10/10)... Set career highs in catches (5) and yards (37) vs. L.V. (10/17)... Tallied one catch for a career-long 40 yards at Dal. (11/7)... Made his first career start, recording two catches for 23 yards at LAC (1/2).

**2020:** Hinton, who was originally signed by the Broncos as a college free agent on April 26, appeared in one regular-season contest after competing with the team in training camp and signing with the club's practice squad on Nov. 4... Completed one pass (13 yds.) and had two rushes for seven yards (3.5 avg.) vs. N.O. (11/29).

<u>COLLEGE:</u> Hinton appeared in 34 games (16 starts) in five seasons at Wake Forest University (2015-19)... Began his collegiate career as a quarterback before transitioning to wide receiver full time in 2019... Completed 133-of-253 passes (52.6%) for 1,504 yards with eight touchdowns and seven interceptions (107.4 rtg.) as a quarterback from 2015-18... Caught 79 passes for 1,062 yards with four touchdowns and rushed for 881 yards with 12 scores on the ground during his collegiate career... Started all 11 games played at wide receiver as a redshirt senior and led the team in receptions (73) and receiving yards (1,001) while adding four touchdowns... Added 12 punt returns for 91 yards (7.6 avg.) and seven kick returns for 142 yards (20.3 avg.) as a redshirt senior in 2019.

PERSONAL: Hinton attended Durham Southern High School in Durham, N.C.... Named 3-A Big Eight Conference Player of the Year at quarterback during his junior and senior campaigns... Kendall Hinton was born on Feb. 19, 1997 in Durham, N.C.

	HINTON'S REGULAR SEASON RECORD													
	RECEIVING SCORING Year Club G S No. Yds. Avg. LG TD TD TDr TDp TDrt 2pt Pi													
Year Club	G	S	No.	Yds.	Avg.	LG	TD	TD	TDr	TDp	TDrt	2pt	Pts.	
2020 Denver	1	0	0	0	_	_	0	0	0	Ö	0	0	0	
2021 Denver	16	1	15	175	11.7	40	1	1	1	0	0	0	6	
2022 Denver	3	2	4	86	21.5	35	0	0	0	0	0	0	0	
CAREER TOTALS	20	3	19	261	13.7	40	1	1	1	0	0	0	6	



**ADDITIONAL STATISTICS:** Punt returns — 2021 (2 for 24, 12.0 avg., 15 LG, 0 TD), TOTAL (2 for 24, 12.0 avg., 15 LG, 0 TD). Rushes — 2020 (2 for 7 yds, 3.5 avg., 5 LG), TOTAL (2 for 7 yds, 3.5 avg., 5 LG). Completed one pass for 13 yards vs. N.O. (11/29). Completed one pass for one yard at LAC (1/2).


### HINTON'S SINGLE-GAME HIGHS

(Postseason in parentheses)

 $\textbf{Receptions} - 5, \text{ vs. Las Vegas, } 10/17/21 \text{ (none). } \textbf{Receiving yards} - 40, \text{ at Dallas, } 11/7/21 \text{ (none). } \textbf{Longest reception} - 40, \text{ at Dallas, } 11/7/21 \text{ (none). } \textbf{Receiving touchdowns} - 1, \text{ at Pittsburgh, } 10/10/21 \text{ (none). } \textbf{Receiving touchdowns} - 1, \text{ at Pittsburgh, } 10/10/21 \text{ (none). } \textbf{Receiving touchdowns} - 1, \text{ at Pittsburgh, } 10/10/21 \text{ (none). } \textbf{Receiving touchdowns} - 1, \text{ at Pittsburgh, } 10/10/21 \text{ (none). } \textbf{Receiving touchdowns} - 1, \text{ at Pittsburgh, } 10/10/21 \text{ (none). } \textbf{Receiving touchdowns} - 1, \text{ at Pittsburgh, } 10/10/21 \text{ (none). } \textbf{Receiving touchdowns} - 1, \text{ at Pittsburgh, } 10/10/21 \text{ (none). } \textbf{Receiving touchdowns} - 1, \text{ at Pittsburgh, } 10/10/21 \text{ (none). } \textbf{Receiving touchdowns} - 1, \text{ at Pittsburgh, } 10/10/21 \text{ (none). } \textbf{Receiving touchdowns} - 1, \text{ at Pittsburgh, } 10/10/21 \text{ (none). } \textbf{Receiving touchdowns} - 1, \text{ at Pittsburgh, } 10/10/21 \text{ (none). } \textbf{Receiving touchdowns} - 1, \text{ at Pittsburgh, } 10/10/21 \text{ (none). } \textbf{Receiving touchdowns} - 1, \text{ at Pittsburgh, } 10/10/21 \text{ (none). } \textbf{Receiving touchdowns} - 1, \text{ at Pittsburgh, } 10/10/21 \text{ (none). } \textbf{Receiving touchdowns} - 1/10/10/21 \text{ (none). } \textbf{Receiving t$ 

### KENDALL HINTON'S 2022 GAME-BY-GAME

2022 DE	ENVER (2-3)		1	REC	EIVIN	IG		SCOR	ING		
Date Sept 12	Opponent at Seattle	P/S	No.	Yds. P	Avg. RACTIO		<b>TD</b> IAD	2pt.	Pts.		
Sept 18	vs. Houston*	S	1	20	20.0	20	0	0	0		
Sept 25	vs. San Francisco*	S	1	27	27.0	27	0	0	0		
Oct 2	at Las Vegas	Р	2	39	19.5	35	0	0	0		
Oct 6	vs. Indianapolis			Р	RACTIO	E SQL	IAD				
	·	SIGN	IED FROI	M PRAC	CTICE S	QUAD	TO AC	TIVE ROSTEF	R ON OC	T. 10	
Season To	otals	3/2	4	86	21.5	35	0	0	0		



## KAREEM JACKSON

\_

SAFETY

**5-10 • 183 • 13**TH YR. • ALABAMA BORN: April 10, 1988, in Macon, Ga.

HIGH SCHOOL: Westside High School, Macon, Ga.

ACQUIRED: Unrestricted Free Agent (Houston), 2019

NFL Year: 13th • Year with Broncos: 4th

NFL Games Played/Started: 181/173 • Postseason GP/GS: 8/8

### JACKSON AT A GLANCE:

- A 13th-year defensive back who has started 173-of-181 regular-season games and eight postseason contests during his NFL career with Houston (2010-18) and Denver (2019-22).
- Totaled 833 tackles (657 solo), three sacks (17 yds.), 20 interceptions (384 yds., 3 TDs), 105 passes defensed, six forced fumbles and six fumble recoveries during his career.
- One of two active defensive backs (Devin McCourty, N.E.) with career totals of at least 800 tackles, 20 INTs and 100 passes defensed.
- Recorded a team-leading 88 tackles (62 solo) and added one sack, one interception (7 yds.) and two passes defensed in 15 games played (all starts) in 2021.
- Started all 16 games with the Broncos in 2020, finishing the year with a career-high 89 tackles (67 solo), one interception (13 yds.), four passes defensed and two fumble recoveries while playing a career-best 1,083 defensive snaps.
- Started all 13 games played during his first year with Denver in 2019, totaling 71 tackles (48 solo), two interceptions (28 yds.), 10 passes defensed, one forced fumble and a fumble returned for a touchdown.
- Chosen as the AFC Defensive Player of the Week (Week 14, at Hou., 12/8/19) after recording 11 tackles (6 solo), one interception (4 yds.), three passes defensed and a fumble returned 70 yards for a touchdown against his former team.
- Recorded 589 tackles (489 solo), two sacks (17 yds.), 16 interceptions (336 yds.), three interceptions returned for a touchdown, 88 passes defensed, five forced fumbles and three fumble recoveries during his nine years in Houston.
- Added 33 tackles (24 solo) and four passes defensed in eight postseason games with the Texans.
- Finished his Texans career ranked second in franchise history in interceptions (16) and passes defensed (88).
- Started all 16 games (12 at CB; 4 at S) for the Texans in 2018, tying for third in the NFL with a career-high-tying 17 passes defensed in addition to posting 87 tackles (70 solo).
- Opened 40-of-41 games played at the University of Alabama, registering 159 tackles (106 solo), five interceptions (164 yds.), 34 passes defensed, one fumble recovery and one forced fumble.
- Joined the Broncos as an unrestricted free agent (Houston) on March 13, 2019.
- Selected by Houston in the first round (20th overall) of the 2010 NFL Draft.

CAREER TRANSACTIONS: Signed by Houston as a draft choice 7/30/10; Signed by Denver as an unrestricted free agent 3/13/19; Signed by Denver 3/23/21.



**2022**: Jackson helped ice the game vs. S.F. (9/25), recovering a fumble in the dying moments while also tallying six tackles (2 solo) and a pass defensed in the game.

2021: Jackson appeared in 15 games (all starts), totaling a team-high 88 tackles (62 solo), one sack, one interception and two passes defensed... Missed the final game of the season and was placed on injured reserve (back) on Jan. 5... Collected the 20th interception of his career (7 yds.) and led the team with six tackles (4 solo) at Jac. (9/19)... Recorded seventh career game with 10 or more tackles, posting a season-high 11 defensive stops (9 solo) vs. Bal. (10/3)... Posted first sack of the season (third of career) and added six tackles (4 solo) vs. L.V. (10/17)... Led the team in tackles and posted nine defensive stops (6 solo) at Cle. (10/21)... Collected seven tackles (6 solo) vs. Was. (10/31)... Notched a team-leading nine tackles (7 solo) at Dal. (11/7)... Posted seven tackles (5 solo) vs. Phi. (11/14)... Tallied five tackles (3 solo) and one pass defensed vs. Det. (12/12)... Registered eight tackles (7 solo) at LAC (1/2).

2020: Jackson concluded his second season with the Broncos totaling a career-high 89 tackles (67 solo), one interception (13 yds.), four passes defensed and two fumble recoveries... Played a career-high 1,083 defensive snaps... Posted six tackles (5 solo) and a pass defensed in the season opener vs. Ten. (9/14)... Made four

tackles (3 solo) and recovered a fumble at Pit. (9/20)... Totaled six tackles in three consecutive games (vs. T.B., 9/27; at NYJ, 10/1; at N.E., 10/18)... Registered his first double-digit tackle game of the season (fifth of his career) and notched a career-high 12 defensive stops (8 solo) vs. LAC (11/1)... Posted 10 tackles (8 solo) and one pass defensed at K.C. (12/6) for his second double-digit tackle game of the season and the sixth of his career... Tied for the team lead in tackles and had seven solo tackles at Car. (12/13)... Notched nine tackles (7 solo) vs. Buf. (12/19)... Tallied his first interception of the season (13 yds.) and the 19th of his career, posted his second fumble recovery of the season (fifth of his career) and had one pass defensed in the season finale vs. L.V. (1/3).

- **2019**: Jackson started all 13 games played with Denver, totaling 71 tackles (48 solo), two interceptions (28 yds.), 10 passes defensed, one forced fumble and one fumble returned for a touchdown... Registered seven tackles (5 solo) and two passes defensed at Oak. (9/9)... Tallied 10 tackles (8 solo) and one forced fumble at the goal line at LAC (10/6)... Recorded one interception (24 yds.) and one solo tackle vs. Ten. (10/13)... Totaled six tackles (5 solo) at Ind. (10/27)... Totaled seven tackles (4 solo) at Buf. (11/24)... Notched six tackles (5 solo) vs. LAC (12/1)... Chosen as the AFC Defensive Player of the Week after recording 11 tackles (6 solo), one interception (4 yds.), three passes defensed and a fumble returned for 70 yards and a touchdown at Hou. (12/8)... Was placed on the reserve/suspended list on Dec. 17 and missed the final two games of the season.
- 2018: Jackson started all 16 games for Houston for the second time in his career, finishing with 87 tackles (70 solo) and a career-high-tying 17 passes defensed... Added one sack (13 yds.), two forced fumbles and one fumble recovery on the season... Opened 12 games at cornerback and four games at safety... Recorded a team-high eight solo tackles and a career-best two forced fumbles at N.E. (9/9)... Tied for the team lead with nine total tackles (eight solo), and had one sack (13 yds.) and one pass defensed at Was. (11/18)... Finished with 11 total tackles (nine solo) and two passes defensed vs. Ind. (12/9)... Contributed four tackles (3 solo) in Houston's AFC Wild Card Game vs. Ind. (1/5).
- **2017**: Jackson played all 16 games (14 starts) for Houston, tallying 73 tackles (54 solo), 10 passes defensed, one forced fumble, one interception (2 yds.) and one sack (4 yds.)... Ranked fifth among NFL cornerbacks in total tackles and was tied for fifth in tackles for loss (4)... Had nine games with five or more tackles, which tied for the third-most among all cornerbacks... Led the team with seven tackles, recorded his first career sack (4 yds.) and had one forced fumble at Cin. (9/14)... Made his 100th career start vs. Ind. (11/5).
- **2016:** Jackson started 13-of-14 regular-season games played and two postseason contests as Houston won their second consecutive AFC South title... Totaled 62 tackles (51 solo), one interception (42 yds., TD) and four passes defensed... Contributed eight tackles (4 solo) in two postseason games... Intercepted Blake Bortles and returned it 42 yards for his third career touchdown at Jac. (11/13)... Made four tackles (1 solo) in Houston's AFC Wild Card victory vs. Oak. (1/7)... Notched four tackles (3 solo) in Houston's AFC Divisional Playoff Game at N.E. (1/14).
- 2015: Jackson appeared in 12 games (10 starts) while opening one postseason game as Houston won it's first AFC South title in three seasons... Posted 58 tackles (52 solo), two interceptions (77 yds., 1 TD), six passes defensed, one forced fumble and one fumble recovery... Missed Games 7-11 with an ankle injury... Intercepted Drew Brees and returned it 50 yards vs. N.O. (11/29)... Forced a fumble that led to a touchdown at Ten. (12/27)... Returned an interception 27 yards for his second career touchdown vs. Jac. (1/3)... Registered a postseason-best seven tackles (6 solo) and added a pass defensed in Houston's AFC Wild Card Game vs. K.C. (1/9).
- 2014: Jackson started all 13 games played and ended the season with 57 tackles (48 solo), three interceptions (97 yds.) and nine passes defensed... Intercepted a pass and returned it for a career-long 65 yards at Oak. (9/14)... Posted nine tackles at Dal. (10/5)... Picked off Joe Flacco twice (32 yds.) for his first career multi-interception game vs. Bal. (12/21).
- 2013: Jackson started all 14 games played, notching 56 tackles (51 solo), nine passes defensed and one fumble recovery... Made five or more tackles in four games while posting multiple passes defensed vs. Ten. (9/15) and vs. Den. (12/22).
- 2012: Jackson played all 16 games (15 starts) and opened both postseason contests as Houston captured the AFC South crown for the second consecutive season... Tallied career highs in interceptions (4) and passes defensed (17)... Added 53 tackles (47 solo) while notching multiple passes defensed in six games... Produced six tackles (4 solo) and two passes defensed in two postseason contests... Picked off Ryan Tannehill and made five tackles (4 solo) vs. Mia. (9/9).... Registered his first career pick-six (63 yds.) vs. Ten. (9/30)... Sealed a Texans victory with a fourth-quarter interception vs. NYJ (10/8)... Made four total tackles (two solo) in Houston's AFC Divisional Playoff Game at N.E. (1/13).
- 2011: Jackson started 13-of-15 regular-season games played and two postseason contests as the Texans won the AFC South Division and made the playoffs for the first time in franchise history... Finished the season with 40 tackles (35 solo), one interception, six passes defensed and one forced fumble... Contributed eight tackles (7 solo) and one pass defensed in two postseason games... Tied for the team lead with eight tackles (7 solo) at N.O. (9/25)... Made four tackles (3 solo) in his postseason debut in the Texans' AFC Wild Card Game vs. Cin. (1/7)... Registered four solo tackles and one pass defensed in Houston's AFC Divisional Playoff Game at Bal. (1/15).
- **2010**: Selected by Houston in the first round (20th overall) of the 2010 NFL Draft, Jackson started all 16 games as a rookie... Ended his initial NFL campaign with 70 tackles (57 solo), two interceptions (23 yds.) and 10 passes defensed... Recorded his first career interception (23 yds.) vs. NYG (10/10)... Picked off Philip Rivers and made six tackles (5 solo) vs. S.D. (11/7)... Forced his first career fumble at Den. (12/26).

**COLLEGE:** Jackson opened 40-of-41 games played at the University of Alabama (2006-09), registering 159 tackles (106 solo), five interceptions (164 yds.), 34 passes defensed, one fumble recovery and one forced fumble... Added a pair of blocked kicks... Started all 14 games on Alabama's 2009 BCS Championship team, contributing 49 tackles, one interception and 14 passes defensed.

<u>PERSONAL:</u> Jackson attended Westside High School in Macon, Ga., and compiled 1,436 rushing yards with 20 touchdowns and nine receptions for 256 yards with two scores as a senior.. Concluded a three-year varsity career with 3,447 rushing yards and 46 touchdowns... Kareem Jackson was born on April 10, 1988 in Macon, Ga.

	-	JAC	KSC	N'S	RE	GULA	R SE	450	N F	REC	ORD			
Year Club	G	S	UT	Α	TT	S-Yds.	I-Yds.	PD	FF	FR	TD-Int.	TD-FR	S	Pts.
2010 Houston	16	16	57	13	70	0-0	2-23	10	0	0	0	0	0	0
2011 Houston	15	13	35	5	40	0-0	1-0	6	1	0	0	0	0	0
2012 Houston	16	15	47	6	53	0-0	4-71	17	0	0	1	0	0	6
2013 Houston	14	14	51	5	56	0-0	0-0	9	0	1	0	0	0	0
2014 Houston	13	13	48	9	57	0-0	3-97	9	0	0	0	0	0	0
2015 Houston	12	10	52	6	58	0-0	2-77	6	1	1	1	0	0	6
2016 Houston	14	13	51	11	62	0-0	1-42	4	0	0	1	0	0	6
2017 Houston	16	14	54	19	73	1-4	1-2	10	1	0	0	0	0	0
2018 Houston	16	16	70	17	87	1-13	2-24	17	2	1	0	0	0	0
2019 Denver	13	13	48	23	71	0-0	2-28	10	1	0	0	1	0	6
2020 Denver	16	16	67	22	89	0-0	1-13	4	0	2	0	0	0	0
2021 Denver	15	15	62	26	88	1-0	1-7	2	0	0	0	0	0	0
2022 Denver	5	5	15	14	29	0-0	0-0	1	0	1	0	0	0	0
CAREER TOTALS	181	173	657	176	833	3-17	20-384	105	6	6	3	1	0	24

ADDITIONAL STATISTICS: Special-teams tackles — 2011 (2), TOTAL (2).

		JA	ACK!	108	1'S F	POSTS	SEAS	NC	RE	COF	RD			
Year Club	G	S	UT	Α	TT	S-Yds.	I-Yds.	PD	FF	FR	TD-Int.	TD-FR	S	Pts.
2011 Houston	2	2	7	1	8	0-0	0-0	1	0	0	0	0	0	0
2012 Houston	2	2	4	2	6	0-0	0-0	2	0	0	0	0	0	0
2015 Houston	1	1	6	1	7	0-0	0-0	1	0	0	0	0	0	0
2016 Houston	2	2	4	4	8	0-0	0-0	0	0	0	0	0	0	0
2018 Houston	1	1	3	1	4	0-0	0-0	0	0	0	0	0	0	0
CAREER TOTALS	8	8	24	9	33	0-0	0-0	4	0	0	0	Ō	0	0

#### JACKSON'S SINGLE-GAME HIGHS

(Postseason in parentheses)

Tackles — 12, vs. L.A. Chargers, 11/1/20 (7, vs. Kansas City, 1/9/16). Interceptions — 2, vs. Baltimore, 12/21/14 (none). Interception return yards — 65, at Oakland, 9/14/14 (none). Passes defensed — 3, twice, last vs. Jacksonville, 12/30/18 (2, vs. Cincinnati, 1/5/13). Sacks — 1, 3x, last: vs. Las Vegas, 10/17/21 (none). Sack yards — 13, at Washington, 11/18/18 (none). Forced fumbles — 2, at New England, 9/9/18 (none). Fumble recoveries — 1, 6x, last vs. San Francisco, 9/25/22 (none).

JACKSON'S INTERCEPTION	ONS BY QUARTERBACK (20)
Quarterback Interceptions	Quarterback Interceptions
Joe Flacco	Mark Sanchez1
Blake Bortles2	Matt Hasselbeck1
Derek Carr2	Deshaun Watson1
Rvan Tannehill2	Jay Cutler1
Eli Manning1	Nathan Peterman1
Philip Rivers1	
Matt Ryan 1	Jimmy Garoppolo1
Dak Prescott 1	Trevor Lawrence1

### KAREEM JACKSON'S 2022 GAME-BY-GAME

2022 D	<b>ENVER</b> (2-3)		T/	ACKLE	ES						
Date	Opponent	P/S	UT	Α	TT	S-Yds.	I-Yds.	PD	FF	FR	
Sept 12	at Seattle	S	2	1	3	0-0	0-0	0	0	0	
Sept 18	vs. Houston*	S	3	3	6	0-0	0-0	0	0	0	
Sept 25	vs. San Francisco*	S	2	4	6	0-0	0-0	1	0	1	
Oct 2	at Las Vegas	S	5	2	7	0-0	0-0	0	0	0	
Oct 6	vs. Indianapolis	S	3	4	7	0-0	0-0	0	0	0	
Season 1	<b>Totals</b>	5/5	15	14	29	0-0	0-0	1	0	1	



### **JERRY JEUDY**

WIDE RECEIVER

6-1 • 193 • 3rd Yr. • ALABAMA

Born: April 24, 1999, in Deerfield Beach, Fla.

**Н**і**дн School:** April 24, 1999, in Deerfield Beach, Fla.

Acquired: Draft #1 (15th overall), 2020
NFL Year: 3rd • Year with Broncos: 3rd
NFL Games Played/Started: 31/24



#### **JEUDY AT A GLANCE:**

- A third-year wide receiver who has appeared in 31 games (24 starts) with the Broncos (2020-22), posting 104 receptions for 1,559 yards (15.0 avg.) with five touchdowns during his career.
- Appeared in 10 games (5 starts) in 2021, totaling 38 receptions for 467 yards (12.3 avg.).
- Started 14-of-16 games with the Broncos in 2020, finishing with 52 catches for 856 yards (16.5 avg.) with three touchdowns and two 100-yard receiving contests.
- Ranked fifth among first-year pass catchers with 856 receiving yards in 2020 and concluded his initial campaign with the second-most receptions (52) and receiving yards (856) in a single-season by a Broncos rookie (Eddie Royal, 2008).
- Appeared in 42 games (27 starts) at the University of Alabama, totaling 159 receptions for 2,742 yards (17.2 avg.) with 26 touchdowns during his collegiate career (2017-19).
- Chosen as the 2018 Biletnikoff Award (nation's top WR) recipient following his sophomore season after posting 68 receptions for 1,315 yards (19.3 avg.) with 14 touchdowns.
- Attended Deerfield Beach (Fla.) High School, where he recorded 76 receptions for 1,054 yards and 15 touchdowns as a senior.
- Selected by the Broncos in the first round (15th overall) of the 2020 NFL Draft.

CAREER TRANSACTIONS: Signed by Denver as a draft choice 7/23/20.



**2022**: Jeudy posted his third career 100-yard receiving game after catching four passes for 102 yards, including a 67-yard touchdown pass from QB Russell Wilson, at Sea. (9/12)... Caught his second touchdown pass of the season from Wilson in the dying minutes of the first half along with a team-high 53 yards on four catches 913.3 avg.) at L.V. (10/2).

2021; Jeudy appeared in 10 games (5 starts), totaling 38 receptions for 467 yards (12.3 avg.)... Tied for the team lead in catches and yards, posting six receptions for 72 yards (12.0 avg.) at NYG (9/12) before leaving the game with a lower leg injury... Missed Weeks 2-7 after being placed on injured reserve on Sept. 14 with an ankle injury... Returned from injury, posting four receptions for 39 yards (9.8 avg.) vs. Was. (10/31)... Surpassed 1,000 receiving yards for his career, tallying a team-leading six catches for 69 yards (11.5 avg.) at Dal. (11/7)... Led the team in catches, posting six receptions for 48 yards (8.0 avg.) vs. Phi. (11/14)... Registered a season high 77 yards on four receptions (19.3 avg.) at K.C. (12/5)... Recorded three receptions for 60 yards (20.0 avg), including a season-long 40-yard catch, at L.V. (12/26).

2020: Selected in the first round (15th overall) of the 2020 NFL Draft, Jeudy started 14-of-16 games played during his rookie season and finished the campaign with 52 catches for 856 yards (16.5 avg.) with three touchdowns and two 100-yard receiving games... Collected the second-most receptions (52) and receiving yards (856) ever by a Broncos rookie, and his 856 yards ranked fifth behind all first-year pass catchers in 2020... Totaled 56 yards on four receptions (14.0 avg.) in his NFL debut vs. Ten. (9/14)... Made his first career start at Pit. (9/20) and posted 62 yards on four receptions (15.5 avg.)... Hauled in five receptions and was tied for the team lead in catches vs. Tampa Bay (9/27)... Collected first career touchdown on a 48-yard catch and score at NYJ (10/1)... Notched four receptions for 73 yards (18.3 avg.) vs. LAC (11/10... Collected first 100-yard receiving game of his career, tallied his second career touchdown, led the team in receptions and receiving yards and set a career-highs in catches (7) at Atl. (11/8)... His 125 receiving yards against the Falcons represented the sixth most by a Broncos rookie in a single game... Tied for the team lead in catches (4) and led the team in receiving yards (68) at L.V. (11/15)... Tied for the team lead in catches (6) for the second consecutive game and recorded six receptions for 61 yards (10.2 avg.) at LAC (12/27)... Registered his second 100-yard receiving contest of the season, tallied five catches for a career-high 140 yards (28.0 avg.) and collected a 92-yard catch and run touchdown in the season finale vs. L.V. (1/3)... His 92-yard reception was the third-longest by a Broncos rookie and the sixth-longest passing play in franchise annals.

**COLLEGE:** Jeudy appeared in 42 games (27 starts) at the University of Alabama, totaling 159 receptions for 2,742 yards (17.2 avg.) with 26 touchdowns during his collegiate career (2017-19)... Finished his collegiate career ranked second and fourth on the Crimson Tide's career touchdown reception (26) and receiving

#### JEUDY STANDS OUT DURING ROOKIE SEASON

#### NFL ROOKIE RECEIVING YARDS LEADERS, 2020

Player (Tm.)	Rec.	Yds.	Avg.	TDs
<ol> <li>Justin Jefferson (Min.)</li> </ol>	88	1,400	15.9	7
2. CeeDee Lamb (Dal.)	74	935	12.6	5
3. Tee Higgins (Cin.)	67	908	13.6	6
4. Chase Claypool (Pit.)	62	873	14.1	9
5. Jerry Jeudy	52	856	16.5	3

### MOST REC. YARDS BY A BRONCOS ROOKIE, SINGLE SEASON

ayer	rear	Hec.	rus.	IDS
ddie Royal	2008	91	980	5
erry Jeudy	2020	52	856	3
ark Jackson	1986	38	738	- 1
ance Johnson	1985	51	721	3
ourtland Sutton	2018	42	704	4
	ddie Royal erry Jeudy ark Jackson ance Johnson	ddie Royal 2008 erry Jeudy 2020 ark Jackson 1986 ance Johnson 1985	ddie Royal 2008 91 erry Jeudy 2020 52 ark Jackson 1986 38 ance Johnson 1985 51	Idie Royal 2008 91 980 erry Jeudy 2020 52 856 ark Jackson 1986 38 738 ance Johnson 1985 51 721

yardage (2,742) list, respectively... Averaged 17.2 yards per catch for his career, a number that is second in Alabama records behind only College & Pro Football Hall of Famer Ozzie Newsome's 20.3 yards per catch... Started all 13 games played during his junior season and led the team with 77 catches for 1,163 yards (15.1 avg.) with 10 touchdowns... Selected as a semifinalist for the Biletnikoff Award (nation's top WR) and the Maxwell Player of the Year (best all-around player) after his junior season in 2019... Was a first-team All American and was named first-team All-Southeastern Conference by the league's coaches... Registered five 100-yard and three 200-yard receiving games during his junior campaign... Named the Citrus Bowl MVP after collecting a career-high 204 yards on six catches (34.0 avg.) against Michigan... Was chosen as the Biletnikoff Award recipient following his sophomore season in 2018 after posting 68 receptions for 1,315 yards (19.3 avg.) with 14 touchdowns... Named a consensus first-team All-American and first-team All-SEC after posting the second-most receiving yards (1,315) in Alabama program history... Recorded the second-most single-season receiving touchdowns (14) in school history while leading the SEC and finishing third nationally... Recorded a team-high five 100-yard performances... Saw action in 14 games as a true freshman in 2017, recording 14 catches for 264 yards (18.9 avg.) with two touchdowns as a member of Alabama's 2018 National Championship Team... Played in both of Alabama's College Football Playoff games against Clemson (1/1/18) and Georgia (1/8/18).

PERSONAL: Jeudy played wide receiver at Deerfield Beach (Fla.) High School, where he combined to catch 117 passes for 1,554 yards (13.2 avg.) with 25 touchdowns between his junior and senior seasons... Participated in the Under Armour All-America Game, Nike's 2016 "The Opening" and the Rivals100 Five-Star Challenge following as a senior in high school... Jerry Jeudy (pronounced: Judy) was born on April 24, 1999 in Deerfield Beach, Fla.

### JEUDY'S REGULAR SEASON RECORD

				RE	CEIVI	NG			RUSH	HING				SCOR	ING			
Year Club	G	S	No.	Yds.	Avg.	LG	TD	No.	Yds.	Avg.	LG	TD	TD	TDr	TDp	<b>TDrt</b>	2pt	Pts
2020 Denver	16	14	52	856	16.5	92t	3	0	0	_	_	0	3	3	Ö	0	0	18
2021 Denver	10	5	38	467	12.3	40	0	2	3	1.5	3	0	0	0	0	0	0	0
2022 Denver	5	5	14	236	16.9	67t	2	1	1	1.0	1	0	1	- 1	0	0	0	6
CAREER TOTALS	31	24	104	1,559	15.0	92t	5	3	4	1.3	3	0	4	4	0	0	0	24

ADDITIONAL STATISTICS: Miscellaneous tackles — 2020 (4), 2022 (1), TOTAL (5).


#### JEUDY'S SINGLE GAME HIGHS

(Postseason in parentheses)

Receptions — 7, at Atlanta, 11/8/20 (none). Receiving yards — 140, vs. Las Vegas, 1/3/21 (none). Longest reception — 92t, vs. Las Vegas, 1/3/21 (none). Receiving touchdowns — 1, 5x, last at Las Vegas, 10/2/22 (none).

#### JERRY JEUDY'S 2022 GAME-BY-GAME

2022 D	ENVER (2-3)			REC	EIVIN	1G		SCOR	ING
Date	Opponent	P/S	No.	Yds.	Avg.	LG	TD	2pt.	Pts.
Sept 12	at Seattle	S	4	102	25.5	67t	1	0	6
Sept 18	vs. Houston*	S	1	11	11.0	11	0	0	0
Sept 25	vs. San Francisco*	S	2	17	8.5	16	0	0	0
Oct 2	at Las Vegas	S	4	53	13.3	32	1	0	6
Oct 6	vs. Indianapolis	S	3	53	17.7	37	0	0	0
Season T	ntals	5/5	14	236	16.9	67t	2	0	12



## JOSEY JEWELL

### INSIDE LINEBACKER

6-1 • 236 • 5TH YR. • IOWA

BORN: Dec. 25, 1994, in Decorah, Iowa HIGH SCHOOL: Decorah (Iowa) School ACQUIRED: Draft #4a (106th overall), 2018 NFL YEAR: 5th • YEAR WITH BRONCOS: 5th NFL GAMES PLAYED/STARTED: 52/33



### JEWELL AT A GLANCE:

- A fifth-year linebacker who has played 52 games (33 starts) with Denver from 2018-22, totaling 234 tackles (135 solo), five sacks (40 yds.), eight passes defensed, two forced fumbles, three fumble recoveries and 13 special-teams stops.
- Opened the first two games of the season and recorded seven tackles (6 solo) and one pass defensed before being placed on injured reserve (pectoral) on Sept. 21.
- Started all 16 games with the Broncos in 2020, collecting his first 100-tackle season and totaling 112 defensive stops (66 solo), two sacks (16 yds.), four passes defensed and one special-teams tackle.
- Appeared in 15 games (3 starts) in 2019, recording 34 tackles (18 solo), 1.5 sacks (5 yds.) and three special-teams stops.
- Started 43-of-50 games played at the University of Iowa (2013-17) and was selected by his teammates a three-time permanent captain.
- Finished his collegiate career with 433 tackles (211 solo), 10 sacks (92 yds.), six interceptions (100 yds.), 26 passes defensed, four forced fumbles and one fumble recovery.
- Named a consensus first-team All-American and the Big Ten Conference's Nagurski-Woodson Defensive Player of the Year as a redshirt senior in 2017.
- Led the conference in tackles (136) and added 4.5 sacks (44 yds.), two interceptions (37 yds.) and 11 passes defensed in 2017.
- Selected by the Broncos in the fourth round (109th overall) of the 2018 NFL Draft.

CAREER TRANSACTIONS: Signed by Denver as a draft choice 5/10/18.



2022: Jewell made his season debut vs. S.F. (9/25), posting nine tackles (5 solo), one sack (10 yds.) and one fumble recovery in the game... Became the first Bronco LB to record a sack and a fumble recovery in the same games since 2019... Tied a career-high 14 tackles (7 solo) at L.V. (10/2)... Tallied seven assisted tackles along with 0.5 sacks (9 yds.) and a forced fumble vs. Ind. (10/6).

2021: Jewell started the first two games of the season, recording seven tackles (6 solo) and one pass defensed... Missed the final 15 games of the season after being placed on injured reserve (pectoral) on Sept. 21... Recorded his first career forced fumble and added four solo tackles and one pass defensed at NYG (9/12).

2020: Jewell collected his first 100-tackle season and posted 112 defensive stops (66 solo), two sacks (16 yds.), four passes defensed and a special-teams tackle in 16 games played (all starts)... Recorded eight tackles (5 solo) in the season opener vs. Ten. (9/14)... Posted a career-high two sacks (16 yds.) and added a season-high 10 tackles (8 solo) and one pass defensed at NYJ (10/1)... Became the second Bronco since 1994 and the first since OLB Von Miller (vs. K.C., 11/27/16) to record at least 10 tackles and two sacks in a single game... Recorded his second double-digit tackle game of the season and totaled 10 defense stops (6 solo) vs. LAC (11/1)... Garnered second consecutive game with 10 or more tackles and posted 10 stops (9 solo) at Atl. (11/8)... Registered his third straight game with double-digit tackles and had 10 defensive stops (5 solo) at L.V. (11/15)... Posted his 100th tackle of the season at LAC (12/27) and had a career-high two passes defensed... Notched his fifth double-digit tackle effort of the season (sixth of his career), and had a season-high-tying 10 stops (5 solo) and a pass defensed in the season finale vs. L.V. (1/3).

**2019**: Jewell appeared in 15 games (3 starts), totaling 34 tackles (18 solo), 1.5 sacks (5 yds.) and four special-teams tackles... Paced all players with a career-best 14 tackles (7 solo) at Oak. (9/9)... Collected six tackles (3 solo) vs. Chi. (9/15)... Recorded seven tackles (5 solo) at G.B. (9/22)... Posted a half sack (2 yds.) at Ind. (10/27)... Registered two tackles (1 solo), one sack (3 yds.) and a special-teams tackle at Hou. (12/8).

2018: Selected by the Broncos in the fourth round (109th overall) of the 2018 NFL Draft, Jewell totaled 51 tackles (33 solo), three passes defensed and seven special-teams stops in his rookie season... Made his NFL debut on defense and special teams vs. Sea. (9/9)... Earned his first NFL start at Bal. (9/23), finishing with six tackles (3 solo), one pass defensed and two special-teams stops... Contributed five tackles (3 solo) and one pass defensed at LAC (11/18)... Registered five tackles (3 solo) and one pass defensed at S.F. (12/9)... Tied

for the team lead with five tackles (4 solo) and added one special-teams stop at Oak. (12/24)... Recorded five tackles (4 solo) including a tackle for loss vs. LAC (12/30).

COLLEGE: Jewell started 43-of-50 games played at lowa (2013-17) and was selected a three-time permanent captain by his teammates... Was named a consensus first-team All-American and the Big Ten Conference's Nagurski-Woodson Defensive Player of the Year after leading the conference and ranking fourth nationally in tackles (136)... Selected as one of five finalists for the Butkus Award (nation's top linebacker) in 2016 and earned second-team All-Big Ten accolades that season... Was chosen second-team All-Big Ten in 2015 as well after leading the team with 126 tackles (62 solo) and posting 2.5 sacks (29 yds.), four interceptions (63 yds.), one forced fumble and one fumble recovery... Became the first sophomore under Head Coach Kirk Ferentz to be selected as a permanent team captain... Appeared in 11 games (4 starts) as a redshirt freshman and finished with 51 tackles (22 solo) and one sack (11 yds.).

PERSONAL: Jewell attended Decorah (Iowa) High School, where he was named first-team all-state by *The Des Moines Register* and the *Iowa Newspaper Association* as a senior... Played running back and linebacker, recording 310 tackles (190 solo) and rushing 166 times for 1,314 yards (7.9 avg.) with 21 touchdowns... Led his school to a perfect 14-0 record and a state championship as a senior... Competed in basketball, baseball and track throughout his prep career... Josey (pronounced: JOE-zee) Jewell was born on Dec. 25, 1994 in Decorah, Iowa.

	JEWELL'S REGULAR SEASON RECORD														
Year	Club	G	S	UT	Α	TT	S-Yds.	I-Yds.	PD	FF	FR	TD-Int.	TD-FR	S	Pts.
2018	Denver	16	9	33	18	51	0-0	0-0	3	0	0	0	0	0	0
2019	Denver	15	3	18	16	34	1.5-5	0-0	0	0	2	0	0	0	0
2020	Denver	16	16	66	46	112	2-16	0-0	4	0	0	0	0	0	0
2021	Denver	2	2	6	1	7	0-0	0-0	1	- 1	0	0	0	0	0
2022	Denver	3	3	12	18	30	1.5-9	0-0	0	- 1	1	0	0	0	0
CAREE	R TOTALS	52	33	135	99	234	5-40	0-0	8	2	3	0	0	0	0

ADDITIONAL STATISTICS: Special-teams tackles — 2018 (7), 2019 (4), 2020 (1), 2021 (1), TOTAL (13).

#### JEWELL'S SINGLE-GAME HIGHS

(Postseason in parentheses)

Tackles — 14, twice, last: at Las Vegas, 10/2/22 (none). Sacks — 2, at N.Y. Jets, 10/1/20 (none). Sack yards — 16 at N.Y. Jets, 10/1/20 (none). Passes defensed — 2, at L.A. Chargers, 12/27/20 (none). Forced Fumbles — 1, twice, last vs. Indianapolis, 10/6/22 (none). Fumble Recoveries — 1, 3x, last vs. San Francisco, 9/25/22 (none).

#### JOSEY JEWELL'S 2022 GAME-BY-GAME

2022 D	ENVER (2-3)		T/	ACKLE	ES						
Date	Opponent	P/S	UT	Α	TT	S-Yds.	I-Yds.	PD	FF	FR	
Sept 12	at Seattle					INACTIVE					
Sept 18	vs. Houston*					INACTIVE					
Sept 25	vs. San Francisco*	S	5	4	9	1-10	0-0	0	0	1	
Oct 2	at Las Vegas	S	7	7	14	0-0	0-0	0	0	0	
Oct 6	vs. Indianapolis	S	0	7	7	0.5-9	0-0	0	1	0	
Season Totals		3/3	12	18	30	1.5-19	0-0	0	1	1	



### D.J. JONES

DEFENSIVE TACKLE

# 6-0 • 305 • 6тн Yr. • Mississippi

Born: Jan. 19, 1995, in Greenville, S.C.

HIGH SCHOOL: Wren High School, Piedmont, S.C.

ACQUIRED: Unrestricted Free Agent (S.F.), 2022

NFL YEAR: 6th • YEAR WITH BRONCOS: 1st

NFL GAMES PLAYED/STARTED: 66/51 • POSTSEASON GP/GS: 3/3

#### JONES AT A GLANCE:

- A sixth-year defensive tackle who has appeared in 66 career regular-season games (51 starts) and three postseason contests (all starts) with San Francisco (2017-21) and Denver (2022).
- Totaled 141 tackles (103 solo), nine sacks (7.0 yds.), six passes defensed and three forced fumbles during his career.
- Tallied eight tackles (four solo) and one sack (13 yds.) in three postseason contests.
- Recorded the fifth-most tackles for loss (17) among all defensive tackles from 2020-21.
- Started all 17 games for the 49ers in 2021, posting a career-high 56 tackles (40 solo), two sacks (20 yds.), one pass defensed and career-high two forced fumbles.
- Opened all 14 games in 2020, nabbing 20 tackles (14 solo), career-high three sacks (16 yds.) and one pass defensed.
- Registered 23 tackles (19 solo), two sacks (17 yds.), and one forced fumble in 11 games played (all starts) in 2019.
- Played 10 games (4 starts) in 2018, collecting 17 tackles (11 solo).
- Appeared in nine games during his rookie season (2017) and totaled 10 tackles (8 solo) and one pass defensed for San Francisco.
- Started 15-of-25 games played at the University of Mississippi (2015-16), registering 70 tackles (34 solo), six sacks (33 yds.), one interception, one forced fumble and one fumble recovery.
- Signed by the Broncos as an unrestricted free agent (S.F.) on March 16, 2022.
- Selected by the 49ers in the sixth round (198th overall) of the 2017 NFL Draft.

CAREER TRANSACTIONS: Signed by San Francisco as a draft choice 5/4/17; Re-signed by San Francisco 3/22/21; Signed by Denver 3/16/22.



2022: Jones produced four tackes (3 solo) and a pass defensed in his Broncos debut at Sea. (9/12)... Posted his first sack (8 yds.) as a Bronco along with three tackles (2 solo) and a pass defensed at L.V. (10/2)... Tallied a sack in back-to-back games for the first time in his career after bringing down QB Matt Ryan vs. Ind. (10/6) along with five tackles (4 solo).

**2021:** Jones started all 17 regular-season games played for San Francisco, totaling a career-high 56 tackles (40 solo), two sacks (20 yds.), one pass defensed and career-high two forced fumbles... Tallied one forced fumble and had three tackles (2 solo) vs. Sea. (10/3)... Recorded one sack (14 yds.) and added four solo tackles at Ari. (10/10)... Posted a career-high eight tackles (4 solo) vs. Ari. (11/15)... Nabbed seven solo tackles and his second forced fumble of the season at Sea. (12/5)... Collected one sack (6 yds.) and one pass defensed in the season finale at LAR (1/9)... Started all three of San Francisco's postseason contests, tallying eight tackles (4 solo) and one sack (13 yds.)... Had one sack (13 yds.) in the NFC Wild Card Game at Dal. (1/16)... Added four tackles (2 solo) in the divisional round at G.B. (1/22)... Posted three tackles (1 solo) in the NFC Championship Game at LAR (1/30).

**2020:** Jones tallied 20 tackles (14 solo), career-high three sacks (16 yds.) and one pass defensed while starting all 14 games played... Posted one sack (1 yd.) and one pass defensed vs. Ari. (9/13)... Collected one sack (7 yds.) vs. Phi. (10/4)... Collected his third sack (8 yds.) of the season at Ari. (12/26)...Registered a career-high four tackles (2 solo) in the season finale vs. Sea. (1/3).

**2019:** Jones started all 11 games played, recording 23 tackles (19 solo), two sacks (17 yds.) and one forced fumble... Totaled season-high five tackles (4 solo) and one sack (10 yds.) vs. Car. (10/27)... Added one sack (7 yds.) vs. Sea. (11/11)... Had one forced fumble and added two tackles (1 solo) at N.O. (12/8).

2018: Jones played 10 games (4 starts), totaling 17 tackles (11 solo)... Made his first career start and posted a season-high four tackles (2 solo) vs. Den. (12/9)... Recorded three tackles in three consecutive weeks (Weeks 15-17) to conclude the season.

9'

**2017**: Jones, who was selected by the 49ers in the sixth round (198th overall) of the 2017 NFL Draft, appeared in nine games, tallying 10 tackles (8 solo) and one pass defensed... Made his NFL debut and had one solo tackle vs. Car. (9/10)... Recorded his first career pass defensed at Sea. (9/17)... Posted a season-high four solo tackles vs. Dal. (10/22).

<u>COLLEGE</u>: Jones started 15-of-25 games played during his final two collegiate seasons at Ole Miss (2015-16)... Registered 70 tackles (34 solo), six sacks (33 yds.), one interception, one forced fumble and one fumble recovery... Began his collegiate career at East Mississippi Community College (Scooba, Miss.)... Was a two-year starter who helped guide East Mississippi to a 24-0 record and two National Junior College Athletic Association (NJCAA) national championships during his tenure... Earned Mississippi Association of Community and Junior Colleges (MACJC) all-region and all-state honors as a sophomore in 2014.


PERSONAL: Jones attended Wren High School (Piedmont, S.C.), where he was a three-sport athlete... Played football in addition to playing basketball and throwing discus and shot put on the track & field team... Named David Oliver Jones, D.J. was born on Jan. 19, 1995.

JONES' REGULAR SEASON RECORD														
Year	Club G	S	UT	Α	TT	S-Yds.	I-Yds.	PD	FF	FR	TD-Int.	TD-FR	S	Pts.
2017	San Francisco 9	0	8	2	10	0-0	0-0	1	0	0	0	0	0	0
2018	San Francisco 10	4	11	6	17	0-0	0-0	0	0	0	0	0	0	0
2019	San Francisco 11	11	19	4	23	0-0	0-0	0	1	0	0	0	0	0
2020	San Francisco 14	14	14	6	20	3-16	0-0	1	0	0	0	0	0	0
2021	San Francisco 17	17	40	16	56	2-20	0-0	1	2	0	0	0	0	0
2022	Denver 5	5	11	4	15	2-14	0-0	3	0	0	0	0	0	0
CARE	R TOTALS 66	51	103	38	141	9-67	0-0	6	3	0	0	0	0	0
			JON	IES	PO	STSE	ASON	I RE	CO	RD				
Year	Club G	S	UT	Α	TT	S-Yds.	I-Yds.	PD	FF	FR	TD-Int.	TD-FR	S	Pts.
2021	San Francisco 3	3	4	4	8	1-13	0-0	0	0	0	0	0	0	0
CARE	R TOTALS 3	3	4	4	8	1-13	0-0	O	0	0	0	0	0	0
			JO	NE	s' s	INGLE	GAM	IE H	1G+	ıs				ı

(Postseason in parentheses)

Tackles — 8, vs. Arizona, 11/7/21 (4, at Green Bay, 1/22/22). Sacks — 1, 9x, last: vs. Indianapolis, 10/6/22 (1, at Dallas, 1/16/22). Sack yards — 14, at Arizona, 10/210/21 (13, at Dallas, 1/16/22). Passes Defensed — 1, 5x, last vs. San Francisco, 9/25/22 (none). Forced Fumbles — 1, 3x, last: at Seattle, 12/5/21 (none).

#### D.J. JONES' 2022 GAME-BY-GAME (Victories asterisked) 2022 **DENVER** (2-3) TACKLES Date Opponent P/S UT TT S-Yds. I-Yds. PD FF FR Sept 12 at Seattle Ś 3 1 4 0-0 0-0 0 0 Sept 18 vs. Houston\* 2 n-n 0-0 0 0 0 S S S 1 Sept 25 vs. San Francisco\* 0 0 0 0-0 0-0 0 0 Oct 2 at Las Vegas 2 1 3 1-8 0-0 Ó 0 1 Oct 6 vs. Indianapolis S 4 1 5 1-6 0-0 0 0 0 Season Totals 15 2-14 11 4 0 0



# DRE'MONT JONES

DEFENSIVE END

6-3 • 281 • 4TH YR. • OHIO STATE Born: Jan. 5. 1997. in Cleveland

HIGH SCHOOL: Saint Ignatius High School, Cleveland

Acquired: Draft #3 (71st overall), 2019
NFL Year: 4th • Year with Broncos: 4th

NFL GAMES PLAYED/STARTED: 48/21



### JONES AT A GLANCE:

- A fourth-year defensive end who has appeared in 48 games (21 starts) with Denver (2019-22).
- Totaled 101 tackles (61 solo), 18 sacks (119 yds.) one interception (7 yds.), six passes
  defensed, two forced fumbles, one fumble recovery and two blocked kicks during his first three
  NFL seasons.
- Started 7-of-16 games in 2021, recording 31 tackles (18 solo), 5.5 sacks (37.5 yds.), two passes defensed, one forced fumble, one fumble recovery and one blocked kick.
- Set then career highs in starts, tackles, sacks and sack yards, and finished his second NFL campaign with 41 tackles (26 solo) 6.5 sacks (36 yds.), two passes defensed and 11 quarter-back hits in 13 games played (8 starts).
- Contributed 14 tackles (8 solo), 3.5 sacks (22.5 yds.), one interception (7 yds.), two passes defensed and one blocked field goal in 2019.
- Named AFC Defensive Player of the Week (Week 16, 2019) after recording four tackles (3 solo) and 2.5 sacks (13.5 yds.) vs. Detroit (12/22/19).
- Started 37-of-39 games played at Ohio State, registering 115 tackles (58 solo), 9.5 sacks (65 yds.), one interception (28 yds.), three fumble recoveries and two defensive scores (1 INT, 1 FR).
- Selected by the Broncos in the third round (71st overall) of the 2019 NFL Draft.

CAREER TRANSACTIONS: Signed by Denver as a draft choice 6/12/19.



2022: Jones recorded his fifth-career multi-sack performance vs. Hou. (9/18), totaling six tackles, 2.0 sacks (14 yds.) and one forced fumble in the win.

2021: Jones appeared in 16 games (7 starts), recording 31 tackles (18 solo), 5.5 sacks (37.5 yards), two passes defensed, one forced fumble, one fumble recovery and one blocked kick... Recorded three tackles (2 solo) at Pit. (10/10)... Collected multiple sacks for the third time in his career, logging 1.5 sacks (8.5 yds.) to go along with a three defensive stops (1 solo) and one blocked kick vs. Was. (10/31)... Notched a season-high four tackles (3 solo), one sack (6 yds.) and his first career forced fumble vs. Phi. (11/14)... Recorded four tackles (three solo) and one sack (6 yds.) at K.C. (12/5)... Notched three solo tackles, season-high two sacks (17 yds.) and one pass defensed vs. Det. (12/12)... Recovered first career fumble and added two solo tackles at L.V. (12/26)... Added one pass defensed and two assisted tackles in the season finale vs. K.C. (1/8).

2020: Jones set career highs in starts, tackles, sacks and sack yards, and finished his second NFL campaign with 41 tackles (26 solo), 6.5 sacks (36 yds.), two passes defensed and 11 quarterback hits in 13 games played (8 starts)... Collected three tackles (2 solo) in the season opener vs. Ten. (9/14)... Placed on injured reserved and missed Games 3-5 with a knee injury... Notched first sack of the season (8 yds.) and added two tackles (both solo) vs. K.C. (10/25)... Made first start of the season (second in career) vs. LAC (11/1) and totaled three tackles (2 solo)... Recorded second sack of the season (7 yds.) and added two tackles (both solo) and a pass defensed at Atl. (11/8)... Garnered his third sack of the season vs. Mia. (11/22)... Registered career-high nine tackles (5 solo) vs. N.O. (11/29)... Notched his fourth sack of the season (6 yds.) and had a pass defensed at Car. (12/13)... Contributed his fifth sack of the season (6 yds.) and posted three tackles (2 solo) at LAC (12/27)... Garnered 1.5 sacks (9 yds.) and had six total defensive stops (4 solo) in the season finale vs. L.V. (1/3).

2019: Selected by Denver in the third round (71st overall) of the 2019 NFL Draft, Jones contributed 14 tackles (8 solo), 3.5 sacks (22.5 yds.), one interception (7 yds.) and two passes defensed in his rookie campaign... Blocked a field goal attempt at LAC (10/6)... Tallied two tackles (1 solo) and his first career sack (9 yds.) at Min. (11/17)... Logged his first career interception (7 yds.) and had a pass defensed vs. LAC (12/1)... Led the Broncos with a career-high 2.5 sacks (13.5 yds.) vs. Det. (12/22) to represent his first multi-sack game... His performance against Det. earned him AFC Defensive Player of the Week honors for Week 16.

**COLLEGE:** Jones started 37-of-39 games for Ohio State... Selected first-team All-Big Ten Conference after breaking out with a 8.5 sacks (61 yds.) in addition to posting 43 tackles (26 solo)... Became the first defensive

lineman in OSU history to score two defensive touchdowns in a single season... Returned an interception 28 yards (vs. TCU, 9/15) and recovering a fumble in the end zone (vs. MSU, 11/10)... Selected third-team All-Big Ten... Helped the Buckeyes win the Big Ten Conference Championship and the Cotton Bowl his redshirt sophomore season... Was one of just three defensive linemen in school history (Dan Wilkinson - 1992, Luke Fickell - 1993) to start at least 10 games as a freshman... Earned Freshman All-America honors from the Football Writers Association of America... Totaled eight tackles at Wis. (10/15) and seven tackles vs. Mich. (11/26)—both overtime victories for the Buckeyes.

PERSONAL: Jones was named first-team Division-I All-Ohio and U.S. Army All-American as a senior at Saint Ignatius High School in Cleveland... Recorded 47 tackles, 21 tackles for a loss, four sacks and four forced fumbles as a senior... Began playing football as a high school junior... Played basketball and was ranked as a consensus four-star prospect. Dre'Mont Jones as born on Jan. 5, 1997 in Cleveland.

### JONES' MULTIPLE-SACK GAMES (5)

\*Denotes win; (The Broncos are 4-1 when Jones records more than one sack in a game.)

Opponent	S-Yds.
vs. Detroit*	2.5-13.5
vs. Detroit*	2-17
vs. Houston*	2-14
vs. Las Vegas	1.5-9
vs. Washington*	1.5-8.5
	vs. Detroit* vs. Detroit* vs. Houston* vs. Las Vegas

		JO	NE	5' R	EG	JLAR S	SEAS	ON	RE	COF	RD			
Year Club	G	S	UT	Α	TT	S-Yds.	I-Yds.	PD	FF	FR	TD-Int.	TD-FR	S	Pts.
2019 Denver	14	1	8	6	14	3.5-22.5	1-7	2	0	0	0	0	0	0
2020 Denver	13	8	26	15	41	6.5-36	0-0	2	0	0	0	0	0	0
2021 Denver	16	7	18	13	31	5.5-37.5	0-0	2	1	1	0	0	0	0
2022 Denver	5	5	9	6	15	2.5-23	0-0	0	1	0	0	0	0	0
CAREER TOTALS	48	21	61	40	101	18-119	1-7	6	2	- 1	0	0	0	0

ADDITIONAL STATISTICS: Blocked a field goal at LAC (10/6/19) and vs. Was. (10/31/21).

### JONES' SINGLE GAME HIGHS

(Postseason in parentheses)

Tackles — 9, vs. New Orleans, 11/29/20 (none). Interceptions — 1, vs. L.A. Chargers, 12/1/19 (none). Interception yards — 7, vs. L.A. Chargers, 12/1/19 (none). Sacks — 2.5, vs. Detroit 12/22/19 (none). Sack yards — 17, vs. Detroit 12/12/21 (none). Forced fumbles — 1, vs. Philadelphia 11/14/21 (none). Pass defensed — 1, 6x, last vs. Kansas City 1/8/22 (none).

#### DRE'MONT JONES' 2022 GAME-BY-GAME

2022 D	ENVER (2-3)		TA	CKLE	S						
Date	Opponent	P/S	UT	Α	TT	S-Yds.	I-Yds.	PD	FF	FR	
Sept 12	at Seattle	S	1	0	1	0-0	0-0	0	0	0	
Sept 18	vs. Houston*	S	4	2	6	2-14	0-0	0	2	0	
Sept 25	vs. San Francisco*	S	0	3	3	0-0	0-0	0	0	0	
Oct 2	at Las Vegas	S	4	0	4	0-0	0-0	0	0	0	
Oct 6	vs. Indianapolis	S	0	1	1	0.5-9	0-0	0	0	0	
Season 1	otals	5/5	9	6	15	2.5-23	0-0	0	1	0	



### P.J. LOCKE III

SAFETY

5-10 • 202 • 3rd Yr. • Texas

BORN: Feb. 12, 1997, in Beaumont, Texas

HIGH SCHOOL: Central High School, Beaumont, Texas

Acquired: Practice Squad Signee, 2019

NFL Year: 3rd • Year with Broncos: 3rd

NFL GAMES PLAYED/STARTED: 35/0

### SAFEII

6



### **LOCKE III AT A GLANCE:**

- A third-year safety who has appeared in 35 career regular-season games for the Broncos from 2020-22, recording six tackles (4 solo), one forced fumble and eight special-teams stops.
- Tallied one solo tackle and five special-teams stops in 16 games played in 2021.
- Recorded one solo tackle and two special-teams stops in 15 games played with Denver in 2020.
- Spent two weeks on the Broncos' practice squad in 2019 after competing with Pittsburgh during training camp.
- Appeared in 47 games (31 starts) at the University of Texas (2015-18), totaling 163 tackles (116 solo), 1.5 sacks (7 yds.), three interceptions (24 yds.), 15 passes defensed, four forced fumbles and one fumble recovery.
- Earned honorable mention All-Big 12 honors as a senior after finishing the season third on the team with 77 tackles (57 solo).
- Attended Central High School in Beaumont, Texas, where he was all-state and a two-time all-district honoree.
- Signed by Denver to the practice squad on Dec. 17, 2019
- Originally entered the NFL as a college free-agent signee of Pittsburgh on April 29, 2019.

**CAREER TRANSACTIONS:** Signed by Pittsburgh as a college free agent 4/29/19; Waived by Pittsburgh 8/31/19; Signed by Denver (practice squad) 12/17/19; Signed by Denver (active roster) 12/31/19; Waived by Denver 9/5/20; Signed by Denver (practice squad) 9/6/20; Signed by Denver (active roster) 9/14/20; Signed by Denver (practice squad) 9/15/20; Signed by Denver (active roster) 9/24/20.



2022: Locke made three tackles (2 solo) and forced the game-winning fumble to clinch the win vs. S.F. (9/25).
2021: Locke appeared in 16 games for the Broncos, playing primarily on special teams... Recorded at least one special-teams tackle on four occasions... Led the team with two special-teams tackles at LAC (1/2).

**2020:** Locke appeared in 15 games, finishing the season with a defensive stop and two special-teams tackles... Made his NFL and Broncos debut in vs. Ten. (9/14)... Collected first career tackle vs. T.B. (9/27)... Tallied a special-teams tackle vs. LAC (11/1)... Garnered a special-teams stop at Car. (12/13).

2019: Locke, who was signed by Denver on Dec. 17, spent two weeks on the Broncos' practice squad after competing with Pittsburgh in training camp.

**COLLEGE:** Locke played four seasons at the University of Texas (2015-18), recording 163 tackles (116 solo), 1.5 sacks (7 yds.), three interceptions (24 yds.), 15 passes defensed, four forced fumbles and one fumble recovery in 47 games (31 starts)... Named honorable mention All-Big 12 as a senior after finishing the season third on the team with 77 tackles (57 solo)... Selected as a team captain prior to his junior campaign.

<u>PERSONAL</u>: Locke attended Central High School in Beaumont, Texas, where he was an all-state and two-time all-district honoree... Selected as a finalist for the 2014 Defensive Willie Ray Smith Award, honoring the top high school player in the Beaumont area... Chosen first-team 5A All-State by the Texas Sports Writers Association and second-team by the *Associated Press* in 2014... Father, James A. Locke Jr., played defensive back for Oklahoma State... P.J. Locke III was born on Feb. 12, 1997, in Beaumont, Texas.

	L	.OC	KE I	II'S	REC	JULAF	RSEA	SOI	N R	EC	ORD			
Year Club	G	S	UT	Α	TT	S-Yds.	I-Yds.	PD	FF	FR	TD-Int.	TD-FR	S	Pts.
2020 Denver	15	0	1	0	1	0-0	0-0	0	0	0	0	0	0	0
2021 Denver	16	0	1	0	1	0-0	0-0	0	0	0	0	0	0	0
2022 Denver	4	0	2	2	4	0-0	0-0	0	1	0	0	0	0	0
CAREER TOTALS	35	0	4	2	6	0-0	0-0	0	- 1	0	0	0	0	0
ADDITIONAL STAT	ISTICS	: Spec	ial-team	s tack	les — .	2020 (2), 2	021 (5), 20	022 (1),	TOTA	L (8).				



### P.J. LOCKE III'S 2022 GAME-BY-GAME

2022 D	<b>ENVER</b> (2-3)		TA	CKLE	ES						
Date	Opponent	P/S	UT	Α	TT	S-Yds.	I-Yds.	PD	FF	FR	
Sept 12	at Seattle	Р	0	0	0	0-0	0-0	0	0	0	
Sept 18	vs. Houston*	Р	0	1	1	0-0	0-0	0	0	0	
Sept 25	vs. San Francisco*	Р	2	1	3	0-0	0-0	0	1	0	
Oct 2	at Las Vegas	Р	0	0	0	0-0	0-0	0	0	0	
Oct 6	vs. Indianapolis	INACTIVE									
Season 1	Totals	4/0	2	2	4	0-0	0-0	0	1	0	



### DAMARRI MATHIS

CORNERBACK

5-11 • 195 • ROOKIE • PITTSBURGH

BORN: April 12, 1999, in Lakeland, Fla. HIGH SCHOOL: Lakeland (Fla.) Senior High School

ACQUIRED: Draft #4 (115th overall), 2022 NFL YEAR: 1st . YEAR WITH BRONCOS: 1st

NFL GAMES PLAYED/STARTED: 5/0



#### MATHIS AT A GLANCE:

- A cornerback who has appeared in five games with the Broncos during his rookie season. posting 12 tackles and one pass defensed.
- Saw action in 49 career games (25 starts) over four seasons at the University of Pittsburgh, recording 87 tackles (66 solo), five interceptions (65 yds., 1 TD) and 19 passes defensed during his collegiate career.
- Started all 13 games played in 2021, registering 44 tackles, (32 solo), two interceptions (50 yds., 1 TD) and six passes defensed.
- Did not see action in 2020 after suffering a season-ending injury in preseason.
- Opened 10-of-13 games played in 2019, collecting 23 tackles (19 solo), two interceptions (15 vds.) and 11 passes defensed.
- Totaled 18 tackles (13 solo), one interception and one pass defensed in 14 games (2 starts) played in 2018.
- Appeared in nine games in a reserve role in 2017, totaling two solo tackles and one pass defensed.
- Prepped at Lakeland (Fla.) Senior High School, where he compiled 73 tackles, five interceptions and 27 pass breakups during his varsity career.
- Selected by the Broncos in the fourth round (115th overall) of the 2022 NFL Draft.




**COLLEGE:** Mathis appeared in 49 career games (25 starts) over four seasons (2017-19, '21) at the University of Pittsburgh... Named Honorable Mention All-ACC following his final collegiate campaign after starting all 13 games played for Pittsburgh, totaling 44 tackles (32 solo), two interceptions (50 yds., 1 TD) and six passes defensed... Started 10-of-13 games played in 2019, recording 23 tackles (19 solo), two interceptions (15 vds.) and 11 passes defensed.

PERSONAL: Mathis attended Lakeland (Fla.) Senior High School, where he was a three-year starter at cornerback... Compiled 73 tackles, five interceptions and 27 pass breakups during his varsity career... Totaled a 28-7 (.800) mark in his three seasons as a starter and helped the school reach the Florida Class 7A playoffs each season... Earned his bachelor's degree in communication and is pursuing a second major in administration of iustice... Damarri Mathis was born on April 12, 1999, in Lakeland, Fla.

		MA	THIS	s' R	EGI	JLAR	SEAS	ON	RE	CO	RD			
Year Club	G	S	UT	Α	TT	S-Yds.	I-Yds.	PD	FF	FR	TD-Int.	TD-FR	S	Pts.
2022 Denver	5	0	12	0	12	0-0	0-0	1	0	0	0	0	0	0
CAREER TOTALS	5	0	12	0	12	0-0	0-0	- 1	0	0	0	0	0	0

### DAMARRI MATHIS' 2022 GAME-BY-GAME (Victories asterisked)

(											
2022 D	<b>ENVER</b> (2-3)		TA	CKLE	ES						
Date	Opponent	P/S	UT	Α	TT	S-Yds.	I-Yds.	PD	FF	FR	
Sept 12	at Seattle	Р	0	0	0	0-0	0-0	0	0	0	
Sept 18	vs. Houston*	Р	5	0	5	0-0	0-0	1	0	0	
Sept 25	vs. San Francisco*	Р	0	0	0	0-0	0-0	0	0	0	
Oct 2	at Las Vegas	Р	1	0	1	0-0	0-0	0	0	0	
Oct 6	vs. Indianapolis	Р	6	0	6	0-0	0-0	0	0	0	
Season 1	Totals	5/0	12	0	12	0-0	0-0	1	0	0	



### **BRANDON McManus**

KICKER

**6-3 • 201 • 9**TH YR. • TEMPLE BORN: July 25, 1991, in Philadelphia

HIGH SCHOOL: North Penn High School, Lansdale, Pa.

Acquired: Free Agent, 2014

NFL YEAR: 9th • YEAR WITH BRONCOS: 9th

NFL GAMES PLAYED/STARTED: 132/0 • POSTSEASON GP/GS: 4/0

### McManus at a glance:

- A ninth-year kicker who has appeared in 132 regular-season games and four postseason contests with Denver from 2014-22, connecting on 206-of-252 (81.7%) regular-season field goals.
- Totaled Denver's second-highest overall (regular season + postseason) field goal percentage, connecting on 216-of-262 attempts (82.4%) during his career.
- Ranks second in team history in 50+ yard field goals (34), regular season field goals (206), and points scored (874) in team annals.
- Accounted for the fifth-most kicking points (907) among active kickers (reg. + postseason) since entering the league in 2014.
- Played all 17 games in 2021, connecting on 26-of-31 (83.9%) field goal attempts and 33-of-34 PATs for 111 points.
- Made 28-of-34 field goal attempts (82.4%) and 24-of-27 PATs in 15 games played in 2020.
- Connected on a league-high 10 field goals of 50+ yards in 2020, which set a single-season franchise record.
- Notched a career-high and single-game franchise record for the most made field goals, finishing a perfect 6-for-6 on field goal attempts (45, 44, 27, 52, 20, 54) on Oct. 18, 2020 at New England.
- Knocked in 29-of-34 attempts (85.3%) and converted 25-of-26 extra points (96.2%) in 2019.
- Hit 20-of-25 field goals (80.0%) in 2018 and converted all 35 extra point attempts.
- Made 24-of-32 field goal attempts (75.0%) and was a perfect 27-for-27 on extra points in 2017.
- Connected on 29-of 34 field goals (85.3%) in 2016 and made 32-of-33 extra point attempts.
- Finished the 2015 season tied for third in team annals with a career-high 30 made field goals, while making 35-of-36 extra point attempts (97.2%).
- Named AFC Special Teams Player of the Month (October, 2015) after converting 10-of-11 field goals, including the first two game-winning kicks of his career.
- Totaled the second-most made field goals all-time in a single postseason (10-for-10) during Denver's Super Bowl 50-winning playoff run.
- Received the 2012 College Football Performance Awards Specialist Trophy as the nation's best overall kicker following his senior year at Temple University.
- Holds Temple career records for points scored (338), field goals made (60) and punting average (45.4).
- Joined the Broncos on Aug. 26, 2014 in a trade with the N.Y. Giants.
- Entered the NFL as a college free agent with Indianapolis on April 30, 2013.

CAREER TRANSACTIONS: Signed by Indianapolis as a college free agent 4/30/13; Waived by Indianapolis 8/25/13; Signed to a future contract by N.Y. Giants on 1/2/14; Traded to Denver 8/26/14; Waived by Denver 11/25/14; Signed by Denver (practice squad) 12/5/14; Signed by Denver (active roster) 12/6/14; Re-signed by Denver 4/18/16; Re-signed by Denver 6/14/17; Re-signed by Denver 9/11/20.



2022: McManus knocked in 3-of-4 field goal attempts and connected on a PAT for 10 points in the season opener at Sea. (9/12)... Achieved 200 career field goals made after going 3-of-3 vs. Hou. (9/18), becoming just the ninth active kicker at the time to achieve that feat and second in team history.

2021: McManus appeared in all 17 games, connecting on 26-of-31 field goal attempts and 33-of-34 PATs... Accounted for 111 of Denver's points in 2021... Made 2-of-2 field goals, connected on all three extra points and accounted for nine points at NYG (9/12)... Surpassed K Jim Turner for the second-most points in franchise history (746) after totaling 11 points on 3-of-3 field goals and two extra points at Jac. (9/19)... Accounted for 14 points vs. NYJ (9/26), connecting on 4-of-4 field goals and two extra points... Earned AFC Special Teams Player of the Week for Week 14 after making a 52-yard field goal and knocking in all five extra



#### McManus Among Most Accurate Kickers in Team History

#### BEST OVERALL (REG. SEASON + POSTSEASON) FIELD GOAL PERCENTAGE, BRONCOS HISTORY

	Player	FGM	FGA	PCT.
1.	Matt Prater	150	181	82.9
2.	Brandon McManus	216	262	82.4
3.	Jason Elam	410	508	80.7
4.	David Treadwell	106	138	76.8
5.	Rich Karlis	149	211	70.6

points vs. Det. (12/12)... Poured in a career-long 61-yard field goal at LAC (1/2), marking the longest field goal in a road game in franchise history.

2020: McManus made 28-of-34 field goal attempts (82.4%), while connecting on 24-of-27 extra points (88.9%)... Made his first two field goals of the season at Pit. (9/20), surpassing K Matt Prater for third all time in regular-season made field goals in Broncos history... Kicked a go-ahead 53-yard field goal at NYJ (10/1)... Played in 100th career game at N.E. (10/18), set a career high and single-game franchise record with six made field goals (45, 44, 27, 52, 20, 54) and connected on multiple 50-yard field goals for the sixth time in his career... Earned AFC Special Teams Player of the Week honors for Week 4 and Week 6 after connecting on 3-of-3 field goals (40, 54, 53) and 4-of-4 PATs for 13 points against the Jets and 6-of-6 field goals (45, 44, 27, 52, 20, 54) for 18 points at N.E. (10/18)... Tied K Matt Prater for the third-most total points in franchise history after connecting on 2-of-2 field goals (43, 41) and 3-of-3 PATs for nine points at Atl. (11/8)... Surpassed kicker Matt Prater for the third-most points in franchise history after converting both field goal attempts (50, 33) at L.V. (11/15)... Made his seventh field goal of 50+ yards and nailed a career-long 58-yard field goal vs. N.O. (11/29)... Made 3-of-4 field goal attempts at LAC (12/27), recorded his ninth and 10th field goal of 50+ yards this season and made multiple 50+vard field goals in a single game for the seventh time in his career. tving the NFL record.

**2019**: Connected on 29-of-34 attempts (85.3%), including 4-of-7 (57.1%) from 50+ yards, and converted 25-of-26 extra points... Made all three field goal attempts (53 LG) vs. Ten. (10/13)... Connected on all three field goal attempts vs. LAC (12/1), had makes from 52 and 53 yards and notched his sixth career game-tying or game-winning field goal in the last two minutes of the fourth quarter or overtime... Became the second Broncos kicker (K Matt Prater vs. Chi., 12/11/11) and sixth NFL kicker all-time to kick multiple 50-yard field goals with five minutes or less remaining in the fourth quarter/overtime of a single game in Week 13 against the Chargers... Moved into a tie for third place in franchise history with 141 made field goals while connecting on 3-of-4 attempts (75%) vs. Oak.

**2018**: McManus connected on 20-of-25 field goals (80.0%) for Denver and converted all 35 extra point attempts... Made a pair of 50-yard field goals (51, 53) vs. Sea. (9/19), giving him three career games with multiple 50+yard field goals...Posted his fourth-career game-winning kick (36 yds.) with 0:06 remaining vs. Oak. (9/16)... Kicked a 30-yard field goal to give him 100 made field goals for his career at NYJ (10/7), moving him past David Treadwell for fifth on the franchise's all-time field goal list... Kicked his fifth career game-winning field goal (34 yds.) at LAC (11/18).

**2017**: McManus ended the season 24-of-32 (75.0%) on field goal attempts and a perfect 27-for-27 on extra point attempts... Had four games with three made field goals... Finished the season with three field goals of 50-plus yards... Connected on all six extra point attempts vs. Dal. (9/17)... Made all three field goals (38, 35, 28) at Buf. (9/24)... Nailed a pair of 50-plus yard attempts (52, 53) at Phi. (11/5)... Connected on all three field goal attempts (39, 33, 36) vs. N.E. (11/12).

**2016**: McManus connected on 29 field goals—three from 50-plus yards—on 34 attempts (85.3%) and made 32-of-33 extra point attempts (97.0%)... Finished 4-of-5 on field goals (23, 43, 33, 35) vs. Ind. (9/18)... Kicked three field goals (35, 46, 45) vs. Atl. (10/9)... Kicked two field goals—including a 55-yard field goal as time expired in the first half—at Oak. (11/6)... Connected on 3-of-4 field goal attempts—including his seventh career 50-yard field goal to give him the third most in team history—and made a special-teams stop at N.O. (11/13)... Surpassed 300 points in his career against N.E. to become the 12th player (sixth fastest) in team history to reach that mark... Kicked a 52-yard field goal in the second quarter—his third 50-yard field goal of the season—in addition to running for six yards on a fake field goal attempt at K.C. (12/25).

2015: McManus tied for third in franchise history with a career-high 30 made field goals (35 attempts), including three game-winning kicks, and added 35 extra points (36 attempts) for 125 total points... Totaled 55 touchbacks on 78 kickoffs for the league's fourth-best percentage (70.5)... Was a perfect 10-for-10 on field goals in Denver's three postseason games to represent the second-most made field goals all-time in a single postseason... Began the season with 13 consecutive field goals, which tied for second in Broncos history to start a season... Was a perfect 4-for-4 (57, 56, 43, 33) vs. Bal. (9/13), becoming the second kicker in NFL history to convert two field goals of 69 yards or longer in the same game... Named AFC Special Teams Player for the Month for October after connecting on 10-of-11 field goals, including the first two game-winning kicks of his career... Kicked the game-winning 37-yard field goal on the first possession of overtime vs. Cin. (12/28)... Tied an NFL postseason record with five made field goals (28, 41, 51, 41, 45) in Denver's AFC Divisional Playoff Game vs. Pit. (1/17)... Tied K Matt Prater with his seventh made field goal of the season (including postseason) from 50-plus yards, and connected on both of his attempts (52, 31) in Denver's AFC Championship Game vs. N.E. (1/24)... Drilled three field goals (34, 33, 30) in Denver's Super Bowl 50 victory vs. Car. (2/7).

2014: McManus, who spent the preseason with the N.Y. Giants before being traded to Denver on Aug. 26, appeared in 15 regular-season games and one playoff contest for the Broncos... Connected on 9-of-13 (.692) field goals and converted all 41 PATs in addition to ranking fourth in the NFL in touchback percentage (70.3

/ 64-of-91)... Waived on Nov. 25 before being signed back to the active roster on Dec. 6 to handle kickoff duties for the remainder of the season.

**2013:** McManus, who entered the NFL with Indianapolis as a college free agent, competed with the Colts during the preseason before being waived on Aug. 26.

<u>COLLEGE:</u> McManus holds Temple University career records for points scored (338), field goals made (60) and attempted (83) and punting average (45.4)... Named the recipient of the 2012 College Football Performance Awards Specialist Trophy as the nation's best overall kicker after converting 14-of-17 field goals and 32-of-33 extra point tries for 74 points... Punted 54 times for 2,433 yards (45.1 avg.), including 15 kicks of 50-plus yards as a senior... Earned All-Big East first-team honors as a punter and was a second-team choice as a kicker.

PERSONAL: McManus was a four-year letter winner as a kicker and punter at North Penn High School in Lansdale, Pa.... Selected to play in the 2009 Big 33 All-Star Game... Named a first-team All-Suburban One Conference selection and a first-team *Times-Herald* All-Area pick as a senior... Scored 229 career points and helped his team win district championships in 2005 and 2008 and conference titles in 2006 and 2008... Majored in biology/pre-med at Temple... Co-founded the Anti Bully Squad to create a permanent obullying through education, advocation, awareness and prevention... Received the Broncos Community Ambassador Award for 2019... Brandon Tyler McManus was born on July 25. 1991 in Philadelphia.

### McMANUS' REGULAR SEASON RECORD

DATA

FIELD COME

					LIEL	D GUALS	•				FA	15	
Year	Club	G	1-19	20-29	30-39	40-49	50-59	60+	TOTAL	Pct.	Md./Att.	Pct.	Pts.
2014	Denver	15	0/0	5/5	2/3	2/3	0/2	0/0	9/13	.692	41/41	1.000	68
2015	Denver	16	0/0	12/12	8/8	5/8	5/7	0/0	30/35	.857	35/36	.972	125
2016	Denver	16	0/0	9/9	10/10	7/9	3/5	0/1	29/34	.853	32/33	.970	119
2017	Denver	16	0/0	6/8	11/12	4/6	3/5	0/1	24/32	.750	27/27	1.000	99
2018	Denver	16	0/0	5/5	6/6	7/7	2/6	0/1	20/25	.800	35/35	1.000	95
2019	Denver	16	0/0	6/6	9/9	10/12	4/6	0/1	29/34	.853	25/26	.962	112
2020	Denver	15	0/0	6/6	4/5	8/8	10/15	0/2	28/34	.824	24/27	.889	108
2021	Denver	17	0/0	7/8	6/6	8/8	5/9	1/1	26/31	.839	33/34	.970	111
2022	Denver	5	0/0	4/4	2/3	3/3	2/3	0/1	11/14	.786	4/5	.800	28
CAREE	R TOTALS	132	0/0	60/63	58/62	54/64	34/62	1/8	206/252	.817	256/264	.970	874
ADDIT	TOMAL OTAT	TIOTION	10. 1 66		1 101 1	- 001	, 05 7		0 4 TD \ 00.	F /70 (	E 040 I	040	CC TO \

ADDITIONAL STATISTICS: Kickoffs — 2014 (91 for 5,981 yards, 65.7 avg., 64 TBs), 2015 (78 for 5,012 yards, 64.3 avg., 55 TBs), 2016 (75 for 4,775 yards, 63.7 avg., 50 TBs), 2017 (65 for 4,114 yards, 63.3 avg., 45 TBs), 2018 (69 for 4,431 yards, 60.9 avg., 42 TBs), 2019 (72 for 4,634 yards, 64.4 avg., 55 TBs), 2020 (69 for 4,480 yards, 64.9 avg., 54 TBs), 2021 (76 for 4,950 yards, 65.1 avg., 62 TBs), 2022 (22 for 1,414 yards, 64.3 avg., 14 TB), TOTAL (617 for 39,792 yds., 64.5 avg., 441 TBs). Punts — 2015 (1 for 41 yards, 41.0 avg., 21.0 net, 1 TB), 2017 (1 for 26 yards, 26.0 avg., 26.0 net, 0 TB), TOTAL (2 for 67 yards, 33.5 avg., 23.5 net, 1 TB). Special-Teams tackles— 2015 (1), 2016 (3), 2017 (1), 2018 (1), 2019 (1), 2020 (1), 2021 (1), TOTAL (9). Carried one time for 6 yards at K.C. (12/25/16).

#### McMANUS' POSTSEASON RECORD

				FIEL	D GOALS	S				PA	Ts	
Year Club	G	1-19	20-29	30-39	40-49	50-59	60+	TOTAL	Pct.	Md./Att.	Pct.	Pts.
2014 Denver	- 1	0/0	0/0	0/0	0/0	0/0	0/0	0/0	.000	0/0	0.0	0
2015 Denver	3	0/0	1/1	4/4	3/3	2/2	0/0	10/10	1.000	3/3	100.0	33
CAREER TOTALS	4	0/0	1/1	4/4	3/3	2/2	0/0	10/10	1.000	3/3	100.0	33

**ADDITIONAL STATISTICS:** Kickoffs — 2014 (4 for 235 yards, 58.8 avg., 2 TBs), 2015 (17 for 1,102 yards, 64.8 avg., 14 TBs), TOTAL (21 for 1,337 yards, 63.7 avg., 16 TBs).

### McMANUS' SINGLE-GAME HIGHS

(Postseason in parentheses)

Field goals made — 6, at New England, 10/18/20 (5 vs. Pittsburgh, 1/17/16). Field goals attempted — 6, twice, last vs. Las Vegas, 1/3/21 (5 vs. Pittsburgh, 1/17/16). Longest field goal made — 61, at L.A. Chargers, 1/2/22 (52 vs. New England, 1/24/16). 50+yard made — 2, 7x, last: at L.A. Chargers, 1/2/27/20 (none). PATs made — 6, 3x, last at Arizona, 10/18/18 (2 vs. New England, 1/24/16). Points scored — 18, at New England, 10/18/20 (15 vs. Pittsburgh, 1/17/16).

#### McMANUS' GAME-WINNING KICKS (6)

Date 10/4/15 10/18/15 12/28/15 9/16/18 11/18/18	Opponent vs. Minnesota at Cleveland vs. Cincinnati vs. Oakland at L.A. Chargers	Down/Tied 20-20, 4th 23-23, OT 17-17, OT 19-17, 4th 22-20, 4th	Distance 39 yards 34 yards 37 yards 36 yards 34 yards	Time Left 1:54, 4th 4:57, OT 10:05, OT 0:10, 4th 0:03, 4th	<b>Drive/T.O.P.</b> 9-55/3:20 13-72/6:42 14-61/5:00 10-62/1:52 7-76/1:51	
11/18/18	at L.A. Chargers	22-20, 4th	34 yards	0:03, 4th	7-76/1:51	
12/1/19	vs. L.A. Chargers	20-20, 4th	53 yards	0:03, 4th	1-37/0:14	

### BRANDON McMANUS' 2022 GAME-BY-GAME

2022 E	DENVER (2-3)			F	TELD	GOA	LS				PA <sup>-</sup>	Ts	
Date	Opponent	P/S	10-19	20-29	30-39	40-49	50-59	60+	TOTAL	Pct.	Md./Att.	Pct.	Pts.
Sept 12	at Seattle	Ρ	0/0	1/1	1/1	1/1	0/0	0/1	3/4	.750	1/1	1.000	10
Sept 18	vs. Houston*	Ρ	0/0	2/2	0/0	0/0	1/1	0/0	3/3	1.000	1/1	1.000	10
Sept 25	vs. San Francisco	* P	0/0	0/0	0/0	0/0	1/2	0/0	1/2	.500	0/0	.000	3
Oct 2	at Las Vegas	Ρ	0/0	1/1	0/0	0/0	0/0	0/0	1/1	1.000	2/3	1.000	5
Oct 6	vs. Indianapolis	Ρ	0/0	0/0	1/2	2/2	0/0	0/0	3/4	.750	0/0	.000	9
Season	Totals	5/0	0/0	4/4	1/1	1/1	2/3	0/1	8/10	.800	4/5	.800	28



### QUINN MEINERZ

GUARD/CENTER

6-3 • 320 • 2ND YR. • WISCONSIN-WHITEWATER

BORN: Nov. 15, 1998, in Hartford, Wis.
HIGH SCHOOL: Hartford (Wis.) Union High School
ACQUIRED: Draft #3a (98th overall), 2021
NFL YEAR: 2nd • YEAR WITH BRONCOS: 2nd

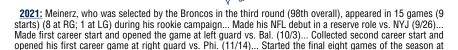
NFL GAMES PLAYED/STARTED: 16/10



### **MEINERZ AT A GLANCE:**

- A second-year interior offensive lineman who started 10-of-16 games played at right guard for Denver from 2021-22.
- Appeared in 31 games (29 starts) over three seasons (2017-19) at the University of Wisconsin-Whitewater.
- Became the fifth Division-III player to be selected in the top 100 of an NFL draft.
- Started all 15 games in 2019, helping the Warhawks lead the Wisconsin Intercollegiate Athletic Conference in rushing (195.7 ypg) and first downs (310), while averaging 30.1 points and 376.7 yards per game.
- Earned All-Wisconsin Intercollegiate Athletic Conference, *Associated Press* and American Football Coaches Association first-team honors in 2019.
- Opened all 14 games in 2018, helping an offensive line that led the WIAC in scoring (39.2 ppg), rushing (240.5 ypg) and total offense (435.8 ypg), while ranking in the top 25 in scoring, first downs (260) and passing yards per completion (15.1).
- Played two games during his true freshman season at Wisconsin-Whitewater in 2017, earning WIAC Scholastic Honor Roll honors.
- Prepped at Hartford (Wis.) Union High School, where he competed in football, track & field and wrestling, while earning honorable mention all-state for offensive and defensive linemen.
- Selected by the Broncos in the third round (98th overall) of the 2021 NFL Draft.

CAREER TRANSACTIONS: Signed by Denver as a draft choice 7/24/21.



COLLEGE: Meinerz's 2020 collegiate season was canceled due to the COVID-19 pandemic... Started all 15 games played for Wisconsin-Whitewater in 2019, earning All-Wisconsin Intercollegiate Athletic Conference, Associated Press and American Football Coaches Association first-team honors... Helped the Warhawks lead the WIAC in rushing (195.7 ypg) and first downs (310), while averaging 30.1 points and 376.7 yards per game... Aided the team in advancing to Stagg Bowl XLVII, the Division-III national championship game... Won the team's Glen Wills Offensive Lineman Award along with the Most Valuable Player award... Named to WIAC Scholastic Honor Roll... Opened all 14 games for the Warhawks during his sophomore season in 2018... Named first team All-Wisconsin Intercollegiate Athletic Conference and was a National Strength and Conditioning Association All-American for his commitment to strength and conditioning... Helped the team lead the conference in scoring (39.2 ppg), rushing (240.5 ypg) and total offense (435.8 ypg), while ranking in the top 25 in scoring, first downs (260) and passing yards per completion (15.1)... Played two games during his true freshman season in 2017... Named to the WIAC Scholastic Honor Roll.

PERSONAL: Meinerz attended Hartford (Wis.) Union High School, where he was named honorable mention all state for offensive and defensive linemen during his tenure... Competed in football, track & field and wrestling... Participated in the 2021 Senior Bowl... Quinn Meinerz (pronounced: minors) was born on Nov. 15, 1998, in Hartford, Wis.

### **MEINERZ'S REGULAR SEASON RECORD**

 Year
 Club
 G
 S

 2021
 Denver
 15
 9

 2022
 Denver
 1
 1

 CAREER TOTALS
 16
 10



### LATAVIUS MURRAY

RUNNING BACK

**6-3 • 230 • 10**TH • **C**ENTRAL FLORIDA **B**ORN: Jan. 18, 1990, in Nedrow, N.Y.

HIGH SCHOOL: Onondaga Central (N.Y.) High School

Acquired: Free Agent, 2022

NFL YEAR: 10th • YEAR WITH BRONCOS: 1st NFL GAMES PLAYED/STARTED: 123/69

# MURRAY AT A GLANCE:

- A 10th-year running back from the University of Central Florida who has appeared in 123 games (69 starts), totaling 5,549 yards on 1,321 rushes (4.2 avg.) with 50 touchdowns along with 196 catches for 1,377 yards (7.0 avg.) with two touchdowns.
- Has posted the fifth-most rushing yards (5,549) among all active players and the seventh-most scrimmage yards (6,926) among all active running backs.
- Tallied 501 yards on 119 rushes (4.2 avg.) with six touchdowns with Baltimore in 2021.
- Had a career-high 12 rushing touchdowns with 788 yards on 195 rushes (4.0 avg.) along with 264 yards on 33 catches in 2016 with Oakland.
- Broke 1,000 yards (1,066) on 266 rushes (4.0 avg.) with six touchdowns along with 41 catches for 232 yards (5.7 avg.) in 2015.
- Totaled 2,424 yards on 453 rushes (5.4 avg.) with 37 touchdowns along with 524 yards on 50 catches (10.5 avg.) in four seasons (2008-12) with Central Florida.
- Accumulated 5,833 rushing yards with 72 touchdowns in three seasons at Onondaga Central High School in Nedrow, N.Y.
- Selected by the Raiders in the sixth round (181st overall) of the 2013 NFL Draft.

CAREER TRANSACTIONS: Signed by Oakland as a draft choice 6/7/13; Signed with Minnesota 3/16/17; Signed with New Orleans 3/13/19; Released by New Orleans 9/10/12; Signed by Baltimore 9/10/21; Signed by New Orleans (practice squad) 9/13/22; Signed by Denver 10/4/22.



2022: Posted 57 yards on 11 rushes (5.2 avg.) with one touchdown when he was elevated vs. Min. (10/2)... Signed by Denver on Oct. 4.

2021: Murray totaled 501 yards on 199 carries (4.2 avg.) with six touchdowns along with 10 catches for 75 yards (7.7 avg.) in 14 games (6 starts) with Baltimore... Rushed for a touchdown along with 28 yards on 10 attempts (2.8 avg.) at L.V. (9/13)... Scored his second rushing touchdown in back-to-back games after finding the endzone on nine rushes for 36 yards vs. K.C. (9/19)... Rushed for 59 yards and a touchdown on 18 rushes (3.3 avg.) at Den. (10/3)...Totaled 44 yards on nine rushes (4.9 avg.) with one touchdown vs. LAC (10/17)... Had a season-high 150 rushing yards on 16 carries (9.4 avg.) with a touchdown vs. Pit. (1/9).

**2020:** Murray saw action in 15 games (7 starts), producing 656 yards on 146 carries (4.5 avg.) with four touchdowns while also making 23 catches for 176 yards (7.7 avg.) with one touchdown with New Orleans... Tallied 64 yards on 14 rushes (4.6 avg.) with two touchdowns at Det. (10/4)... Had a season-high 124 yards on 19 carries (6.5 avg.) with two touchdowns at Den. (11/29)... Notched 72 yards on 12 rushes vs. Min. (12/25).

**2019**: Murray rushed 146 times for 637 yards (4.4 avg.) with five touchdowns and also tallied 235 receiving yards on 34 catches (6.9 avg.) with one touchdown in 16 games (8 starts)... Recorded his first touchdown of the season vs. Hou (9/9) along with 43 yards on six carries (7.2 avg.)... Had 119 rushing yards on 27 carries (4.4 avg.) along with two touchdowns at Chi. (10/20)... Produced his second consecutive 100-yard rushing game when he notched 102 yards on 21 carries (4.9 avg.) with one touchdown... Had 64 yards on seven carries (9.1 avg.) with one touchdown vs. Car. (11/24).

2018: Murray started 6-of-16 games, recording 578 yards on 140 rushes (4.1 avg.) with six touchdowns and also brought in 22 catches for 141 yards (4.1 avg.) with Minnesota... Began a four-game scoring streak when he set a career-high 155 rushing yards on 24 carries (6.5 avg.) with one touchdown vs. Ari. (10/14)... Had 69 yards on 15 rush attempts (4.6 avg.) with two touchdowns the next week a NYJ (10/21)... Scored in his third straight game after going 56 rushing yards on 13 attempts (4.3 avg.) with one score... Post a score in his fourth consecutive game when he reached the endzone as well as 31 yards on 10 carries (3.1 avg.) vs. Det. (11/4)... Had 68 yards on 15 carries (4.5 avg.) with a score vs. Mia. (12/16).

**2017:** Murray rushed 216 times for 842 yards (3.9 avg.) with eight touchdowns and made 15 receptions for 103 yards (6.9 avg.) in 16 games (11 starts)... Had 113 yards on 18 rushes (6.3) with a touchdown vs. Bal. (10/22)... Notched a score along with 68 yards on 17 carries (4.0 avg.) at Was. (11/12)... Had two touchdowns when he carried the ball 15 times for 95 yards (6.3 avg.) vs. LAR (11/19)... Scored in his third

28

consecutive game along with 84 yards on 20 rushes (4.2 avg.) at Det. (11/23)... Totaled 20 rushes for 76 yards (3.8 avg.) with a score vs. Cin. (12/17)... Reached the endzone twice vs. Chi. (12/31) while also tallying 111 yards on 20 rush attempts (5.6 avg.).

2016: Murray appeared in 14 games (12 starts) with Oakland, totaling 788 yards on 195 carries (4.0 avg.) with a career-high 12 touchdowns while also totaling 264 yards on 33 catches (8.0 avg.)... Began the season with a 59-yard, one touchdown performance on 14 rushes (4.2 avg.) at N.O. (9/11)... Had his second score in as many games when he carried the ball eight times for 57 yards (7.1 avg.) vs. Atl. (9/18)... Rushed 10 times for 37 yards (3.7 avg.) with a third score in as many games at Ten. (9/25)... Scored twice when he rushed 18 times for 59 yards (3.3 avg.) at Jac. (10/23)... Set a career-high in touchdowns (3) when he totaled 114 yards on 20 carries (5.7 avg.) vs. Den. (11/6)... Had 45 yards on 19 rushes (2.4 avg.) with a score vs. Car. (11/27). Had his third multi-score game of the season vs. Buf. (12/4) along with 82 yards on 20 rush attempts (4.1 avg.)... Reached the endzone for the third straight game after rushing 22 times for 103 yards (4.7 avg.) and a score at K.C. (12/8).

**2015:** Murray posted career highs in rushing yards (1,066) and rushes (266) with six touchdowns while also having a career-high 41 receptions for 232 yards (5.7 avg.) while starting all 16 games... Rushed 15 times for 65 yards (4.3 avg.) with a score vs. Bal. (9/20)... Had his first 100-yard game of the season when he totaled 139 yards on 26 rush attempts (4.3 avg.) with a score at Cle. (9/27)... Had 85 rushing yards on 15 attempts (5.7 avg.) with a score at S.D. (10/25)... Notched his second 100-yard performance on the ground of the season after rushing 20 times for 113 yards (5.7 avg.) vs. NYJ (11/1)... Had 79 yards on 19 rushes (4.2 avg.) with a score vs. S.D. (12/24).

2014: Murray made 15 appearances (3 starts) and notched 424 yards on 82 rushes (5.2 avg.) with two touchdowns and also totaled 17 receptions for 143 yards (8.4 avg.)...Posted his first 100-yards rushing game and multi-score game of his career vs. K.C. (11/20), totaling 112 yards on four rushes (28.0 avg.) with two scores... Had 76 yards on 23 carries (3.3 avg.) vs. S.F. (12/7)... Carried the ball 23 times for 86 yards (3.7 avg.) vs. Buf. (12/21).

COLLEGE: Murray appeared in 45 games at the University of Central Florida, totaling 2,424 yards on 453 rushes (5.4 avg.) with 37 touchdowns and had 50 catches for 524 yards (10.5 avg.) with six touchdowns... Finished his career with the second-most overall touchdowns (44) and third in rushing touchdowns in school history... Named First-Team All-C-USA after rushing for 1,106 yards on 198 yards with 15 touchdowns during his senior season... Became the first player in school history to record a touchdown in nine straight games... Named team MVP following a season in which he produced 549 yards on 98 rushes with eight touchdowns and caught 17 passes for 242 yards with one touchdown.

PERSONAL: Murray attended Onondaga Central High School in Nedrow, N.Y.... Named the 2007 Gatorade Football Player of the Year in the state of New York after rushing for 175 times for 2,194 yards and 28 touchdowns... Also posted 78 tackles, three forced fumbles and returned two interceptions for touchdowns as a senior... Garnered first-team all-state honors after tallying 2,030 yards and 30 touchdowns on 193 carries during his junior season... Latavius Murray was born on Jan. 18, 1990 in Nedrow, N.Y.

### MURRAY'S REGULAR SEASON RECORD

					RUSI	HING				RE	CEIVIN	G				SCOR	ING		
Year	Club	G	S	No.	Yds.	Avg.	LG	TD	No.	Yds.	Avg.	LG	TD	TD	TDr	TDp	TDrt	2pt	Pts.
2014	Oakland	15	3	82	424	5.2	90t	2	17	143	8.4	46	0	2	2	Ö	0	0	12
2015	Oakland	16	16	266	1,066	4.0	54	6	41	232	5.7	23	0	6	6	0	0	0	36
2016	Oakland	14	12	195	788	4.0	42	12	33	264	8.0	39	0	12	12	0	0	0	72
2017	Minnesota	16	11	216	842	3.9	46	8	15	103	6.9	28	0	8	8	0	0	0	48
2018	Minnesota	16	6	140	578	4.1	38t	6	22	141	6.4	16	0	6	6	0	0	0	36
2019	New Orleans	16	8	146	637	4.4	30t	5	34	235	6.9	30	1	6	5	1	0	0	36
2020	New Orleans	: 15	7	146	656	4.5	36t	4	23	176	7.7	25	1	5	4	1	0	0	30
2021	Baltimore	14	6	119	501	4.2	46t	6	10	75	7.5	18	0	6	6	0	0	0	36
2022	N.O. / Den.	1	0	11	57	5.2	10	1	1	8	8.0	8	0	1	1	0	0	0	6
Caree	r Totals	123	69	1,321	5,549	4.2	90t	50	1961	,377	7.0	46	2	52	50	2	0	0	312
ADDIT	TIONAL STAT	ISTIC	<b>:S:</b> Ki	ickoff re	turns - I	2014 (	′19 fo	r 429,	22.6 a	vg., 38	3 LG, (	TD)	, TO	TAL (19	9 for 4	129, 22	2.6 avg	g., 38	3 LG,
0 TD).	0 TD). Fumble Recoveries - 2015 (1), TOTAL (1).																		

#### MURRAY'S SINGLE-GAME HIGHS

(Postseason in parentheses)


Rushes — 27, at Chicago, 10/20/19 (19, vs. New Orleans, 1/14/18). Rushing yards — 155, vs. Arizona, 10/14/18 (50, vs. New Orleans, 1/14/18). Longest rush — 90t, vs. Kansas City, 11/20/14 (18, at Houston, 1/7/17). Rushing touchdowns — 3, vs. Denver, 11/6/16 (1, twice, last: vs. New Orleans, 1/14/18). Receptions — 9, vs. Arizona, 10/27/19 (2, 3x, last: vs. Chicago, 1/10/21). Receiving yards — 60, at Denver, 12/28/14 (17, vs. New Orleans, 1/14/18). Longest reception — 46, at Denver, 12/28/14 (13, vs. New Orleans, 1/14/18). Receiving touchdowns — 1, twice, last: vs. Kansas City, 12/20/20 (1, vs. Chicago, 1/10/21). Total touchdowns — 3, vs. Denver, 11/6/16 (1, 3x, last: vs. Chicago, 1/10/21)



#### **MURRAY'S POSTSEASON RECORD** RUSHING RECEIVING **SCORING** Year Club G LG TD No. Yds. Avg. LG TD TD TDr TDp TDrt 2pt Pts. S No. Yds. Avg. 3.3 2.7 Oakland 12 12.0 Ö 6 0 Minnesota 5 21 7.0 Õ ō New Orleans 4.2 4.0 2020 New Orleans 2.3 5.5 6t Ö 0 18 **Career Totals** 137 3.0 6.9 -1

### LATAVIUS MURRAY'S 2022 GAME-BY-GAME

2022 N	I.O (2-3) / DEN.	(2-3)		RU	JSHIN	IG			RE	CEIVI	NG		SCOR	ING
Date	Opponent	P/S	No.	Yds.	Avg.	LG	TD	No.	Yds.	Avg.	LG	TD	2pt.	Pts.
Sept 18	vs. Tampa Bay				PI	RACTIC	E SQU	ΑD						
Sept 25	at Carolina				PI	RACTIC	E SQU	ΑD						
Oct 2	vs. Minnesota	Р	11	57	5.2	10	1	1	8	8.0	8	0	0	6
		SIG	INED E	BY DEN'	VER FRO	M NEW	/ ORLE	ANS PE	RACTICE	SQUAD	ON OC	T. 4		
Oct 6	vs. Indianapolis				IN	IACTIVE	Ξ							
Season 1	Totals	1/0	11	57	5.2	10	1	1	8	8.0	8	0	0	6



# ALBERT OKWUEGBUNAM 85

#### **TIGHT END**

6-5 • 258 • 3RD YR. • MISSOURI BORN: April 25, 1998, in Springfield, III.

HIGH SCHOOL: Sacred Heart-Griffin High School, Springfield, III.

Acquired: Draft #4 (118th overall), 2020
NFL Year: 3rd • Year with Broncos: 3rd

NFL GAMES PLAYED/STARTED: 23/6

#### **OKWUEGBUNAM AT A GLANCE:**

- A third-year tight end who has appeared in 23 games (6 starts) for the Broncos (2020-22), recording 51 receptions for 501 yards (9.8 avg.) with three touchdowns in his career.
- Appeared in 14 games (6 starts) in 2021, totaling 33 receptions for 330 yards (10.0 avg.) with two touchdowns.
- Played four games for the Broncos in 2020, recording 11 receptions for 121 yards (11.0 avg.) with one score before being placed on injured reserve on Nov. 10 with a season-ending knee injury.
- Started 33 games (24 starts) during his collegiate career at the University of Missouri, totaling 98 receptions for 1,187 yards (12.1 avg.) with 23 touchdowns.
- Led all Missouri receivers in touchdown catches as a redshirt junior in 2019 with six scores on 26 receptions to go along with 306 yards (11.8 avg.).
- Was named a finalist for the John Mackey Award in 2018 while playing with Broncos quarter-back Drew Lock, who set a then-SEC record for touchdown passes in a single-season (44).
- Spent two seasons (2017-18) with Lock, catching 72 passes for 881 yards (12.2 avg.) with 17 touchdowns during that time.
- Attended Sacred-Heart Griffin in Springfield, III., where he was a two-time state champion as a sophomore and junior.
- Selected by the Broncos in the fourth round (118th overall) of the 2019 NFL Draft.

CAREER TRANSACTIONS: Signed by Denver as a draft pick 7/22/20.



2021: Okwuegbunam appeared in 14 games (6 starts), totaling 33 receptions for 330 yards (10.0 avg.) with two touchdowns... Collected his second career touchdown on a four-yard pass, and added three receptions for 16 yards (5.3 avg.) at NYG (9/12)... Made first career start vs. Bal. (10/3)... Missed Weeks 5-7 after being placed on injured reserve on Oct. 9 with a hamstring injury... Returned to the lineup in Week 8, recording three catches for 34 yards (11.3 avg.) vs. Was. (10/31)... Led the team in receiving yards, garnered a career-long 64-yard catch, and collected three receptions for a career-high 77 yards (25.7 avg.) vs. Phi. (11/14)... Tallied his third career touchdown and added five receptions for 41 yards (8.2 avg.) vs. Det. (12/12).

2020: Okwuegbunam, who was drafted by the Broncos in the fourth round (118th overall) of the 2020 NFL Draft, appeared in four games as a rookie, collecting 11 receptions for 121 yards (11.0 avg.) with one touchdown... Placed on injured reserve on Nov. 10 after sustaining a season-ending right knee injury (torn ACL)... Made his NFL debut at N.E. (10/18), collecting two receptions for 45 yards (22.5 avg.), including a season-long 27-yard grab in the second quarter... Caught all seven targets vs. K.C. (10/25) and recorded season highs in catches (7) and yards (60)... Registered his first career NFL touchdown on a nine-yard grab in the fourth quarter vs. LAC (11/1)... Posted a seven-yard grab at Atl. (11/8) before leaving the game with a knee injury.

COLLEGE: Okwuegbunam appeared in 11 games (9 starts) as a redshirt junior at the University of Missouri... Caught 26 passes for 306 yards (11.8 avg.) with six touchdowns... Notched two touchdown receptions vs. West Virginia (9/7) to mark his sixth career game with multiple touchdowns, the most among Missouri tight ends... Started all nine games in 2018, recording a career-high 43 receptions for 466 (10.8 avg.) and six touchdowns prior to suffering a season-ending injury... Was named a finalist for the John Mackey Award while playing with quarterback Drew Lock, who set a then-Southeastern Conference record for touchdown passes in a single-season (44)... Started 6-of-13 games played during his redshirt freshman season totaling 29 receptions for 415 yards (14.3 avg.)... Tallied 11 touchdowns during the season to lead the SEC as well as all tight ends and freshman receivers in the country... Earned second-team All-SEC and Freshman All-SEC honors... Logged four games with at least two touchdowns, including a three-touchdown performance vs. Idaho (10/21).

PERSONAL: Okwuegbunam attended Sacred Heart-Griffin High School in Springfield, Ill., where he was a standout basketball player and wide receiver... Named an All-State Special Mention from the *News-Gazette* as a senior after hauling in 44 passes for 891 yards (20.3 per catch) with 17 touchdowns at the Class 6A level... Helped lead Sacred-Heart Griffin to Class 5A State Championships in both 2013 and 2014... Hauled in



31 catches for 568 yards (18.3 avg.) with 11 touchdowns as a junior... Albert Okwuegbunam (pronounced: (OWE-kwoo-AY-boo-nom) was born on April 25, 1998 in Springfield, III.

0	OKWUEGBUNAM'S REGULAR SEASON RECORD												
				REC	CEIVING					SCOR	ING		
Year Club	G	S	No.	Yds.	Avg.	LG	TD	TD	TDr	TDp	TDrt	2pt	Pts.
2020 Denver	4	0	11	121	11.0	27	1	1	1	Ö	0	0	6
2021 Denver	14	6	33	330	10.0	64	2	2	2	0	0	0	12
2022 Denver	5	0	7	50	7.1	12	0	0	0	0	0	0	0
CAREER TOTALS	23	6	51	501	9.8	64	3	3	3	0	0	0	18

#### OKWUEGBUNAM'S SINGLE-GAME HIGHS

(Postseason in parentheses)

Receptions — 7, vs. Kansas City, 10/25/20 (none). Receiving yards — 77, vs. Philadelphia, 11/14/21 (none). Longest reception — 64, vs. Philadelphia, 11/14/21 (none). Receiving touchdowns — 1, 3x, last: vs. Detroit, 12/12/21 (none).

### **ALBERT OKWUEGBUNAM'S 2022 GAME-BY-GAME**

2022 DI	ENVER (2-3)			REC	EIVIN	IG		SCOR	ING
Date	Opponent	P/S	No.	Yds.	Avg.	LG	TD	2pt.	Pts.
Sept 12	at Seattle	Р	5	33	6.6	12	0	0	0
Sept 18	vs. Houston*	Р	0	0	_	_	0	0	0
Sept 25	vs. San Francisco*	Р	1	12	12.0	12	0	0	0
Oct 2	at Las Vegas	Р	0	0	_	_	0	0	0
Oct 6	vs. Indianapolis	Р	1	5	5.0	5	0	0	0
Season T	otals	5/0	7	50	7.1	12	0	0	0



### AARON PATRICK

OUTSIDE LINEBACKER

6-4 • 245 • 2nd Yr. • Eastern Kentucky

BORN: Dec. 21, 1996, in Dayton, Ohio

HIGH SCHOOL: Meadowdale High School, Dayton, Ohio Acquired: Practice Squad Signee (Jac.), 2021
NFL YEAR: 2nd • YEAR WITH BRONCOS: 2nd

NFL GAMES PLAYED/STARTED: 16/1



### **PATRICK AT A GLANCE:**

- A second-year outside linebacker who has appeared in 16 games (1 start) with Denver (2021-22).
- Appeared in 12 games (1 start) with the Broncos in 2021, recording three solo tackles and five special-teams stops.
- Competed on the Jaguars' practice squad in each of the last two seasons (2020-21) before being signed by the Broncos on Sept. 23, 2021.
- Played 48 career games over five seasons (2015-19) at Eastern Kentucky, totaling 179 tackles (84 solo), 27.5 sacks (172 yds.), one interception (39 yds.), two passes defensed and five forced fumbles.
- Collected 52 tackles (28 solo), 10 sacks (59 yds.), one interception (39 yds.) and three forced fumbles in 12 games played at EKU in 2019.
- Tallied 53 tackles (27 solo), 7.5 sacks (43 yds.) and one pass defensed in 11 games in 2018.
- Recorded nine tackles (7 solo), two sacks (14 yds.) and one forced fumble in three games in 2017 before missing the remainder of the season due to injury.
- Appeared in 11 games in 2016, notching 53 tackles (18 solo), seven sacks (48 yds.), one pass defensed and one forced fumble.
- Added 12 tackles (4 solo) and one sack (8 yds.) in 11 games played during his true freshman season in 2015.
- Originally entered the NFL with Jacksonville as a college free-agent signee on Dec. 14, 2020.
   <u>CAREER TRANSACTIONS</u>: Signed by Jacksonville as a college free agent 12/14/20; Signed by Jacksonville 1/4/21; Waived by Jacksonville 9/6/21; Signed by Jacksonville (practice squad) 9/8/21; Signed by Denver (active roster) 9/23/21.



2021: Patrick, who was signed by the Broncos on Sept. 23, totaled three tackles in 12 games played (1 start)... Spent the first two weeks of the 2021 season competing on Jacksonville's practice squad before being signed to Denver's active roster... Made NFL debut, recording one solo tackle vs. Bal. (10/3)... Had one special-teams tackle at Pit. (10/10)... Notched a career-high two special-teams tackles vs. Phi. (11/14)... Started his first career game at LAC (1/2).

2020: Patrick, who was signed by Jacksonville as a college free agent on Dec. 14, spent the final three weeks on the season competing on the Jaguars' practice squad.

**COLLEGE:** Patrick appeared in 48 games over five seasons (2015-19) at Eastern Kentucky University, totaling 179 tackles (84 solo), 27.5 sacks (172 yds.), one interception (39 yds.), two passes defensed and five forced fumbles... Named first-team All-American by *Associated Press* and was awarded the 2019 Ohio Valley Defensive Player of the Year after recording 52 tackles (28 solo), 10 sacks (59 yds.), one interception (39 yds.), and three forced fumbles in 12 games played... Selected first-team All-Ohio Valley Conference in 2018 by coaches and communications directions after posting 53 tackles (27 solo), 7.5 sacks (43 yds.) and one pass defensed in 11 games played.

**PERSONAL:** Patrick prepped at Meadowdale High School, in Dayton, Ohio, where he played wide receiver, tight end and kicker... Named first-team all state, team MVP and team captain during his tenure... Played varsity basketball in addition to football... Aaron Patrick was born on March 2, 1993, in Dayton, Ohio.

	PATRICK'S REGULAR SEASON RECORD														
Year	Club	G	S	UT	Α	TT	S-Yds.	I-Yds.	PD	FF	FR	TD-Int.	TD-FR	S	Pts.
2020	Jacksonville	9				PR	ACTICE SO	QUAD							
2021	Denver	12	1	3	0	3	0-0	0-0	0	0	0	0	0	0	0
2022	Denver	4	0	0	0	0	0-0	0-0	0	0	0	0	0	0	0
CARE	R TOTALS	16	1	3	0	3	0-0	0-0	0	0	0	0	0	0	0

ADDITIONAL STATISTICS: Special-teams tackles — 2021 (5), 2022, (2), TOTAL (7).



### AARON PATRICK'S 2022 GAME-BY-GAME

				,		/					
2022 <b>T</b>	DENVER (2-3)		TA	CKLE	ES						
Date	Opponent	P/S	UT	Α	TT	S-Yds.	I-Yds.	PD	FF	FR	
Sept 12	at Seattle	Р	0	0	0	0-0	0-0	0	0	0	
Sept 18	vs. Houston*	Р	0	0	0	0-0	0-0	0	0	0	
Sept 25	vs. San Francisco*	Р	0	0	0	0-0	0-0	0	0	0	
Oct 2	at Las Vegas	Р	0	0	0	0-0	0-0	0	0	0	
Oct 6	vs. Indianapolis					INACTIVE					
Season	Totals	4/0	0	0	0	0-0	0-0	0	0	0	



### DARIUS PHILLIPS

CORNERBACK

5-10 • 190 • 5th Yr. • Western Michigan Born: June 26, 1995, in Detroit, Mich. High School: Robichaud (Mich.) High School

Acquired: Free Agent, 2022

NFL YEAR: 5th • YEAR WITH BRONCOS: 1st NFL Games Played/Started: 49/10



### PHILLIPS AT A GLANCE:

- A fifth-year cornerback who has appeared in 49 games (10 starts) with Cincinnati (2018-21) and Denver (2022), posting 66 tackles (56 solo), five interceptions (103 yds.), 23 passes defensed, three forced fumbles and one fumble recovery.
- Tallied career highs in tackles (36), passes defensed (12) and forced fumbles (2) in 2020 in 12 games (8 starts).
- Produced four interceptions (82 yds.) along with seven passes defensed in eight games (1 start) in 2019.
- Appeared in 51 games during his collegiate career at Western Michigan, totaling 127 tackles (89 solo), two sacks (16 yds.), 12 interceptions (376 yds., 5 TDs), 35 passes defensed, four forced fumbles and three fumble recoveries.
- Prepped at Robichaud (Mich.) High School, where he posted 35 tackles, five passes defensed, three interceptions and two fumble recoveries in 2012.
- Selected by Cincinnati in the fifth round (170th overall) in the 2018 NFL Draft.
- Signed by Denver as a free agent on September 1, 2022.

CAREER TRANSACTIONS: Signed by Cincinnati as a draft choice 5/12/18; Signed by Las Vegas 3/19/22; Released by Las Vegas 8/30/22; Signed by Denver 9/1/22.



2021: Phillips appeared in 12 games with Cincinnati, totaling seven tackles (5 solo) and two passes defensed as well as 25 punt returns for 177 yards (7.1 avg.) and eight kickoff returns for 169 yards (21.1 avg.)

2020: Phillips started in eight of the 12 games he appeared in, setting a career highs in tackles (36) and passes defensed (12) while also interception one pass and two forced fumbles... Had three unassisted tackles along with one interceptinos vs. Cle. (10/25)... Tied a career-high three passes defensed along with five unassisted tackles vs. Pit. (12/21)... Posted a career-high nine tackles (7 solo) along with two passes defensed and two forced fumbles at Hou. (12/27).

**2019**: Phillips tallied four unassisted tackles along with seven passes defensed and a career-high four interceptions (82 yds.) in eight games played (1 start) in 2019... Posted an interception for 27 yards at Buf. (9/22)... Had a career-high two interceptions for 55 yards along with three passes defensed vs. Cle. (12/29).

**2018**: Phillips played in 15 games (1 start) during his rookie season, totaling 19 tackles (18 solo), two passes defensed, one forced fumble and one fumble recovery... Had five unassisted tackles along with one pass defensed vs. T.B. (10/28).

**COLLEGE:** Phillips totaled 127 tackles (89 solo), two sacks (16 yds.), 12 interceptions (376 yds., 5 TDs), 35 passes defensed, four forced fumbles and three fumble recoveries in 51 games at Western Michigan... Set FBS career record with 12 career runbacks, tied FBS record with five career pick sixes and scored 14 career touchdowns five different ways (5 KR, 1 PR, 5 INT, 1 FR, 2 Receiving)... His 3,145 career kickoff return yards ranks sixth in FBS history... Named MAC Special Teams Player of the Year and first-team All-MAC as a defender as a senior after posting 39 tackles (27 solo), 13 passes defensed, three interceptions, two forced fumbles, one fumble recovery and 26 kickoff returns for 683 yards with two touchdowns... Named MAC Special Teams Player of the YEar and first-team All-MAC during his junior season when he returned 19 punts for 233 yards with one touchdown and 37 kickoffs for 833 yards with one touchdown... Also tallied 40 tackles (26 solo), 13 passes defensed and four interceptions... Spent his redshirt freshman season as a wide receiver before transitioning to defense.

<u>PERSONAL:</u> Phillips prepped at Robichaud (Mich.) High School, where he posted 35 tackles, five passes defensed, three interceptions and two fumble recoveries in 2012.... Lettered in football and basketball... Darius Phillips was born on June 26, 1995 in Detroit, Mich.



	PHILLIPS' REGULAR SEASON RECORD														
Year	Club	G	S	UT	Α	TT	S-Yds.	I-Yds.	PD	FF	FR	TD-Int.	TD-FR	S	Pts.
2018	Cincinnati	15	1	18	1	19	0.0-0	0-0	2	1	1	0	0	0	0
2019	Cincinnati	8	1	4	0	4	0.0-0	4-82	7	0	0	0	0	0	0
2020	Cincinnati	12	8	29	7	36	0.0-0	1-21	12	2	0	0	0	0	0
2021	Cincinnati	12	0	5	2	7	0.0-0	0-0	2	0	0	0	0	0	0
2022	Denver	2	0	0	0	0	0-0	0-0	0	0	0	0	0	0	0
CARE	R TOTALS	49	10	56	10	66	0.0-0	5-103	23	3	- 1	0	0	0	0

**ADDITIONAL STATISTICS:** Punt returns — 2018 (2 for 24 yards, 12.0 avg., 16 LG, 0 TD), 2019 (3 for 8 yards, 2.7 avg., 9 LG, 0 TD), 2021 (25 for 177 yards, 7.1 avg., 17 LG, 0 TD), TOTAL (30 for 209 yards, 7.0 avg., 17 LG, 0 TD). Kickoff returns — 2019 (17 for 373 yards, 21.9 avg., 37 LG, 0 TD), 2021 (8 for 169 yards, 21.1 avg., 32 LG, 0 TD), TOTAL (25 for 542 yards, 21.7 avg., 37 LG, 0 TD).

### PHILLIPS' SINGLE GAME HIGHS

(Postseason in parentheses)

Tackles — 9, at Houston, 12/27/20 (none). Interceptions — 2, vs. Cleveland, 12/29/19 (none). Interception return yards — 55, vs. Cleveland, 12/29/19 (none). Passes Defensed — 3, 3x, last vs. Pittsburgh, 12/21/20 (none). Fumble Recoveries — 1, vs. Baltimore, 9/13/18 (none). Punt Returns yards — 5, vs. Minnesota, 9/12/21 (none). Punt Return yards — 5, vs. Minnesota, 9/12/21 (none). Wickoff Return yards — 114, at Cleveland, 12/8/19 (none). Wickoff Return yards — 114, at Cleveland, 12/8/19 (none).

#### DARIUS PHILLIP' 2022 GAME-BY-GAME

2022	ENVER (2-3)		TA	CKLE							
Date Sept 12	Opponent at Seattle	P/S	UT	A	TT	<b>S-Yds</b> . 0-0	I-Yds. 0-0	PD	FF	FR	
Sept 18	vs. Houston*	P	0	0	0	0-0	0-0	0	0	0	
Sept 25 Oct 2	vs. San Francisco* at Las Vegas					INACTIVE INACTIVE					
Oct 6	vs. Indianapolis	0.0				INACTIVE					
Season To	otais	2/0	U	U	U	0-0	0-0	U	U	U	



### MIKE PURCELL

**DEFENSIVE LINE** 

6-3 • 328 • 7TH YR. • WYOMING

BORN: April 20, 1991 in Highlands Ranch, Colo.
HIGH SCHOOL: Highlands Ranch (Colo.) High School

Acquired: Free Agent, 2019

NFL YEAR: 7th • YEAR WITH BRONCOS: 4th NFL GAMES PLAYED/STARTED: 62/32



#### **PURCELL AT A GLANCE:**

- A seventh-year defensive lineman who has appeared in 62 career games (32 starts) with the 49ers (2014-16) and Broncos (2019-22) in addition to competing on practice squads with San Francisco (2013), Chicago (2017), Carolina (2017), New England (2017) and Kansas City (2017).
- Totaled 152 tackles (93 solo), three sacks (16 yds.), one pass defensed, one forced fumble and one fumble recovery during his career.
- Appeared in 13 games (10 starts) in 2021, totaling 33 tackles (17 solo), one pass defensed and one fumble recovery.
- Started all six games played with the Broncos in 2020, totaling 15 tackles (10 solo) and one sack (10 yds.) before being placed on injured reserve with a season-ending foot injury.
- Started 7-of-13 games played with Denver in 2019, recording a career-best 48 tackles (28 solo).
- Totaled 14 tackles (13 solo) and three sacks in eight regular season games played with the Salt Lake Stallions of the Alliance of American Football.
- Appeared in 15 games (5 starts) with the 49ers in 2016, registering 26 tackles (17 solo) and one forced fumble.
- Played 42 games (36 starts) at the University of Wyoming, posting 197 tackles, four sacks, three forced fumbles and two fumble recoveries in his four-year collegiate career.
- Joined the Broncos as a free agent on April 22, 2019.
- Entered the NFL with the 49ers as a college free agent on May 7, 2013.

CAREER TRANSACTIONS: Signed by San Francisco as a college free agent 5/7/13; Waived by San Francisco 8/31/13; Signed by San Francisco (practice squad) 9/2/13; Signed by San Francisco (active roster) 1/21/14; Waived by San Francisco 8/30/14; Signed by San Francisco (practice squad) 8/31/14; Signed by San Francisco (active roster) 12/19/14; Released by San Francisco 5/2/17; Claimed off waivers by L.A. Rams 5/3/17; Released by L.A. Rams 9/2/17; Signed by Chicago (practice squad) 9/19/17; Released by Chicago 10/6/17; Signed by Carolina (practice squad) 10/10/17; Released by Carolina 10/14/17; Signed by New England (practice squad) 10/25/17; Released by New England 10/26/17; Signed by New England (practice squad) 11/7/17; Released by Kansas City 4/30/18; Signed by Kansas City 7/27/18; Released by Kansas City 9/1/18; Signed by Denver 4/22/19; Re-signed by Denver 4/17/20; Re-signed by Denver 10/6/20; Released by Denver 8/30/22; Signed by Denver 8/31/22.



**2022**: Purcell picked up five solo tackles and ran QB Jimmy Garoppolo out of the end zone to pick up a safety in the 11-10 win vs. S.F. (9/25)... His safety was the first by a Broncos since the 2015 season.

2021: Purcell appeared in 13 games (10 starts), totaling 33 tackles (17 solo), one pass defensed and one fumble recovery... Recorded five tackles (4 solo) vs. Bal. (10/3)... Collected his first career pass defensed at Pit. (10/10)... Nabbed four tackles (2 solo) vs. L.V. (10/17)... Tied career high with six tackles (5 solo) at Cle. (10/21)... Posted first career fumble recovery and added three assisted tackles at L.V. (12/26)... Added four tackles (1 solo) vs. K.C. (1/8).

2020: Purcell started all six games played with the Broncos, totaling 15 tackles (10 solo) and a sack (10 yds.) before being placed on injured reserve on Oct. 27 with a foot injury (fractured foot)... Posted a season-high five tackles (4 solo) vs. Ten. (9/14)... Notched his first sack of the season (10 yds.) and the second of his career at Pit. (9/20)... Tied season-high with five defensive stops (3 solo) at NYJ (10/1)... Started Denver's Week 7 game vs. K.C. (10/25) before leaving the game with a foot injury.

2019: Purcell saw action in 13 games (7 starts) with Denver and recorded a career-best 48 tackles (28 solo)... Began the year with the Salt Lake Stallions of the Alliance of American Football, recording 14 tackles (13 solo) in eight games... Made his Broncos debut at Oak. (9/9)... Was inactive in four games before seeing action in Week 5 at LAC (10/6)... Posted five solo tackles, including two for loss vs. Ten. (10/13)... Collected five tackles (4 solo) vs. K.C. (10/17)... Totaled five tackles (4 solo) at Min. (11/17)... Recorded five tackles (2

solo) at K.C. (12/15), vs. Det. (12/22) and vs. Oak. (12/29).

2018: Purcell spent training camp with Kansas City before being released on Sep. 1.

2017: Purcell spent the season competing on practice squads with Chicago, Carolina, New England and Kansas City.

**2016:** Purcell saw action in a career-high 15 games (5 starts) with San Francisco and totaled 26 tackles (17 solo) and one forced fumble... Had a career-high six tackles (all solo) at Sea. (9/25)... Forced a fumble and made two tackles at Buf. (10/16).

2015: Purcell played in eight games (3 starts) with San Francisco and recorded 15 tackles (11 solo) and one sack (4 yds.)... Sacked Carson Palmer (4 yds.) vs. Ari. (11/29).

2014: Purcell spent the first 14 weeks of the season on San Francisco's practice squad before being signed to the active roster on Dec. 19... Played in the final two games of the season and recorded one tackle.

2013: Purcell, who entered the NFL as a college free agent with San Francisco on May 7, spent his rookie season on the club's practice squad.

**COLLEGE:** Purcell played 42 games (36 starts) at the University of Wyoming and totaled 197 tackles, four sacks, three forced fumbles and two fumble recoveries in his four-year career... Earned first-team All-Mountain West Conference honors as a senior after recording 83 tackles, 1.5 sacks and two forced fumbles... Registered 48 tackles, two sacks and one fumble recovery as a junior... Totaled 57 tackles, a half sack and one forced fumble as a sophomore... Recorded nine tackles as a freshman.

**PERSONAL:** Purcell attended Highlands Ranch (Colo.) High School, where he earned second-team all-state honors as a senior... Mike Purcell was born on April 20, 1991 in Highlands Ranch, Colo.

PURCELL'S REGULAR SEASON RECORD															
Year	Club	G	S	UT	Α	TT	S-Yds.	I-Yds.	PD	FF	FR	TD-Int.	TD-FR	S	Pts.
2014	San Francisco	2	0	1	0	1	0-0	0-0	0	0	0	0	0	0	0
2015	San Francisco	8 (	3	11	4	15	1-4	0-0	0	0	0	0	0	0	0
2016	San Francisco	15	5	17	9	26	0-0	0-0	0	1	0	0	0	0	0
2019	Denver	13	7	28	20	48	0-0	0-0	0	0	0	0	0	0	0
2020	Denver	6	6	10	5	15	1-10	0-0	0	0	0	0	0	0	0
2021	Denver	13	10	17	16	33	0-0	0-0	1	0	1	0	0	0	0
2022	Denver	5	1	9	5	14	1-2	0-0	0	0	0	0	0	0	0
CARE	R TOTALS	62	32	93	59	152	3-16	0-0	- 1	- 1	1	0	0	0	0

### MIKE PURCELL'S 2022 GAME-BY-GAME

2022 D	<b>ENVER</b> (2-3)		T.A	CKLE	ES						
Date	Opponent	P/S	UT	Α	TT	S-Yds.	I-Yds.	PD	FF	FR	
Sept 12	at Seattle	P	0	1	1	0-0	0-0	0	0	0	
Sept 18	vs. Houston*	Р	1	1	2	0-0	0-0	0	0	0	
Sept 25	vs. San Francisco*	Р	4	1	5	1-2	0-0	0	0	0	
Oct 2	at Las Vegas	Р	3	1	4	0-0	0-0	0	0	0	
Oct 6	vs. Indianapolis	S	1	1	2	0-0	0-0	0	0	0	
Season	Totals	5/1	9	5	14	1-2	0-0	0	0	0	_



### **DALTON RISNER**

HARD

6-5 • 312 • 4TH YR. • KANSAS STATE BORN: July 13, 1995, in Branson, Mo. HIGH SCHOOL: Wiggins (Colo.) High School ACQUIRED: Draft #2 (41st overall), 2019 NFL YEAR: 4th • YEAR WITH BRONCOS: 4th

NFL GAMES PLAYED/STARTED: 52/52



### **RISNER AT A GLANCE:**

- A fourth-year offensive lineman from Kansas State University who has started all 52 games played with Denver (2019-22).
- Logged 832 offensive snaps while starting all 15 games played at left guard in 2021.
- Opened all 16 games at left guard for the Broncos in 2020, allowing zero sacks and having no penalties called against him.
- Named to the All-Rookie Team after starting 16 games at left guard as a rookie with Denver in 2019.
- Finished as one of 10 rookies in the NFL to start all 16 games and ranked eighth among the league's rookies with 1,035 snaps played.
- Ended his initial season as the first interior lineman in team history to start all 16 games as a rookie (G Tom Glassic started all 14 games played in 1976).
- Opened all 50 games played (38 at RT; 12 at C) during his five-year collegiate career at Kansas State (2014-18).
- Earned first-team All-Big 12 Conference honors in three consecutive seasons (2016-18), becoming just the fourth offensive lineman in conference history to earn that distinction.
- Selected by the Broncos in the second round (41st overall) of the 2019 NFL Draft. CAREER TRANSACTIONS: Signed by Denver as a draft choice 7/16/19.



**2021:** Started 15 games played, logging the third-most offensive snaps (832) among the offensive line... Missed the final game of the season and was placed on injured reserve (elbow) on Jan. 5.

2020: Started all 16 games for the second consecutive year, allowing zero sacks and having no penalties called against him.

**2019**: Selected by Denver in the second round (41st overall) of the 2019 NFL Draft, Risner was named to the PFWA's All-Rookie Team after starting all 16 games at left guard... Finished the season as one of 10 rookies in the NFL to start all 16 games and ranked eighth among the league's rookies with 1,035 snaps played... Became the first interior lineman in team history to start all 16 games as a rookie (G Tom Glassic started all 14 games played in 1976).

<u>COLLEGE</u>: Risner started all 50 games played (38 at RT; 12 at C) during his five-year collegiate career at Kansas State University (2014-18)... Earned a number of on-field recognitions, including first-team All-American and Big-12 Conference as well as the league's Offensive Lineman of the Year as a redshirt senior... Honored for his off-the-field leadership and character by being named a finalist for the Lombardi Award, Jason Witten Collegiate Man of the Year, William V. Campbell Trophy, Wuerffel Trophy and Senior CLASS Award... Opened all 12 games at right tackle in 2017, earning first-team All-Big 12 honors for the second consecutive season... Started all 13 games at right tackle in 2016 and was selected first-team All-Big 12.

PERSONAL: Risner attended Wiggins (Colo.) High School, where he was selected to *The Denver Post's* All-Colorado team as a junior and senior... Also competed in track (shot put) and basketball in high school... Graduated from Kansas State with a communication studies degree... Was named the Broncos 2019 Community Rookie of the Year after volunteering at nearly 20 community events and speaking to students across Colorado about the importance of having a positive attitude, being a good teammate and continuing to positively impact others through love and kindness through his RisnerUp Foundation. Dalton Risner (pronounced RISE-ner) was born on July 13, 1995 in Branson, Mo.

#### **RISNER'S REGULAR SEASON RECORD**

Year	Club	G	S
2019	Denver	16	16
2020	Denver	16	16
2021	Denver	15	15
2022	Denver	5	5
CARF	FR TOTALS	52	52

ADDITIONAL STATISTICS: Miscellaneous tackles — 2019 (1), 2020 (2), TOTAL (3).



### BRETT RYPIEN

QUARTERBACK

6-2 • 202 • 4TH YR. • BOISE STATE BORN: July 9, 1996, in Columbia, Mo.

HIGH SCHOOL: Shadle Park High School, Spokane, Wash.

Acquired: College Free Agent, 2019
NFL Year: 4th • Year with Broncos: 4th

NFL GAMES PLAYED/STARTED: 4/1



### RYPIEN AT A GLANCE:

- A fourth-year quarterback who has appeared in four career regular-season games (1 start) with Denver (2020-22), completing 27-of-42 passes (64.3%) for 295 yards with two touchdowns and four interceptions (61.2 rtg.) in his career.
- Appeared in one game in a reserve role in 2021, logging three offensive snaps.
- Played in three games (1 start) with the Broncos in 2020, completing 27-of-40 passes (67.5%) for 295 yards with two touchdowns and four interceptions (66.1 rtg.).
- Started 49-of-50 games played at Boise State and led the Broncos to a 37-12 record as their starting quarterback during his collegiate career.
- Was named MWC Offensive Player of the Year and earned his third selection to the All-Mountain West first team following his senior season.
- Entered the NFL with Denver as a college free agent on May 2, 2019.

CAREER TRANSACTIONS: Signed by Denver as a college free agent 5/2/19; Waived by Denver 8/31/19; Signed by Denver (practice squad) 9/1/19; Signed by Denver (active roster) 11/1/19; Waived by Denver 11/30/19; Signed by Denver (practice squad) 12/2/19; Signed by Denver (active roster) 12/31/19; Waived by Denver 9/5/20; Signed by Denver (practice squad) 9/6/20; Signed by Denver (active roster) 9/25/20; Waived by Denver 8/31/21; Signed by Denver (practice squad) 9/1/21; Promoted from practice squad to active roster 9/28/21.



2021: Rypien, who was promoted from the practice squad to the active roster on Sept. 28, appeared in one game, logging three offensive snaps... Competed on the team's practice squad for the first three weeks of the season... Made his season debut in Week 17 at LAC (1/2).

2020: Rypien appeared in three games (1 start) with the Broncos, completing 27-of-40 passes (67.5%) for 295 yards with two touchdowns and four interceptions (66.1 rtg.)... Made his NFL debut vs. T.B. (9/27), entering the game in relief and completing 8-of-9 passes (88.9%) for 53 yards with one interception (51.6 rtg.)... Made his first career start, led first career fourth quarter comeback and captured first win as a starter while completing 19-of-31 passes (61.3%) for 242 yards with two touchdowns and three interceptions (67.6 rtg.) in a 37-28 victory at NYJ (10/1).

**2019:** Rypien, who entered the NFL with Denver as a college free agent, spent the first eight weeks of the season on the team's practice squad before being promoted to the active roster on Nov. 1... Did not play in Games 9-11... Spent the final five weeks on Denver's practice squad.

COLLEGE: Rypien started 49-of-50 games played and led the Broncos to a 37-12 record as their starting quarterback... Completed 1,036-of-1,618 passes (64.0%) for 13,581 yards with 90 touchdowns and 29 interceptions (149.3 rtg.) in addition to adding five touchdowns (3 rushing, 2 receiving)... Finished his career as the Mountain West Conference's all-time leader in passing yards (13,581), completions (1,036), and 300-yard passing games (21)... Named MWC Offensive Player of the Year and earned his third selection to the All-Mountain West first team following his senior season... Ended his final collegiate campaign with personal bests in passing yards (3,705), completions (301), attempts (447), touchdown passes (30) and passer rating (156.0)... Completed 218-of-348 passes (62.6%) for 2,877 yards with 16 touchdowns and six interceptions (143.8 rtg.) during his junior season... Chosen to the MWC first team for the second time in his career... Led the MWC in passing yards (3,646) and was second in touchdown passes (24) on 394 attempts (61.9% / 155.7 rtg.) as a sophomore... Chosen as the MWC Freshman of the Year and was named first-team all-conference after his freshman season... Started 10-of-11 games in 2015, completing 273-of-429 passes (63.6%) for 3,353 yards with 20 touchdowns and eight interceptions (140.9 rtg.).

PERSONAL: Rypien concluded his high school career at Shadle Park High School in Spokane, Wash., as the state's all-time passing leader with 13,044 yards and 134 touchdowns... Named the Washington State Player of the Year as a high school senior by the Seattle Times, the Tacoma News Tribune and the Associated Press... His uncle, former NFL quarterback Mark Rypien, was named Super Bowl XXVI MVP with Washington... Brett Rypien (pronounced: RIP-en) was born on July 9, 1996 in Spokane, Wash.



DVDIENIC	CAREER GAME-WINNIN	C DDWEC IN /TH OTO	OD OVEDTIME A
RIPLENS	CAREER GAME-WINNIN	G DRIVES IN 41H GIR	. OR OVER HIVE (I)

<b>Date</b> 10/1/20	Opponent at N.Y. Jets		<b>Dow</b> 28-2	n/Tied 7	<b>Won</b> 37-28	Game-Wi McManus	•	ay	Time Left 3:13		<b>ive/T.(</b> 40/3:15		<b>Rypi</b> 2-5-3	<b>en's Drive St</b> a 38	ats
		R	YF	PIEN	1'S F	REGU	LAR	SEAS	SON	RE	CO	RI	)		
							PASSI	NG							
Year Cli	ub	G	S	Att.	Comp.	Pct.	Yds.	Yds./Att.	TD%	Int.	%		LG	Sack/Yds.	Rtg.
2019 De	nver	0	0	0	.0	0.0	0	· —	0.00	0	0		0	0/0	_
2020 De	nver	3	1	40	27	67.5	295	7.4	25.0	4	10.0		48t	1/0	66.1
2021 De	nver	1	0	0	0	0.0	0	_	0.0	0	0.0		0	0/0	_
2022 De	nver	0	0	0	0	_	0	_	0.0	0	0.0		_	0	_
CAREER	TOTALS	4	1	40	27	67.5	295	7.4	25.0	4	10.0		48t	1/0	66.1
					RUSHII	NG							SC	CORING	
Year Cli	ub	Att.		Yds.	Avg.	LG	TD		TD	TI	Dr	TDp	TI	Drt 2pt	Pts.
2019 De	nver	0	)	0	0.0	_	0		0		0	Ö		0 0	0
2020 De	nver	5	,	-5	-1.0	-1	0		2		0	2		0 0	12
2022 De	nver	0	)	0	_	_	0		0		0	0		0 0	0
<b>CAREER</b>	TOTALS	5	i	-5	-1.0	-1	0		2		0	2		0 0	12

### BRETT RYPIEN'S 2022 GAME-BY-GAME

2022 DENVER	(2-3)			P	ASSING	i				RUS	HIN	<b>3</b>	
Opponent	P/S	Att.	Comp.	Yds.	Pct. TD			Rtg.	Att.	Yds.	Avg.	LG	TD
at Sea. (9/12)					DID N	IOT PLAY							
vs. Hou. (9/18)*					DID N	IOT PLAY							
vs. S.F. (9/25)*					DID N	IOT PLAY							
at L.V. (10/2)					DID N	IOT PLAY							
vs. Ind. (10/6)					DID N	IOT PLAY							
Season Totals	0/0	0	0	0	<b>—</b> 0	0 —	0	_	0	0		_	0



## ERIC SAUBERT

TIGHT END

**6-5 • 253 • 5TH YR. • DRAKE BORN:** May 9, 1994, in Chicago

HIGH SCHOOL: Hoffman Estates (III.) High School

Acquired: Free Agent, 2021

NFL YEAR: 5th • YEAR WITH BRONCOS: 2nd NFL GAMES PLAYED/STARTED: 62/11

The second

### SAUBERT AT A GLANCE:

- A fifth-year tight end who has played 62 career regular-season games (11 starts) with Atlanta (2017-18), Chicago (2019), Jacksonville (2020) and Denver (2021-22).
- Recorded 25 catches for 215 yards (8.6 avg.) and two touchdowns to go along with 11 special-teams tackles during his career.
- Appeared in all 17 games (4 starts) for Denver in 2021, totaling eight receptions for 47 yards (5.9) with one touchdown.
- Appeared in eight games (4 starts) with the Jaguars in 2020, posting three catches for 16 yards (5.3 avg.) and two special-teams stops.
- Saw action in two games with the Bears in 2019, tallying two receptions for 21 yards (10.5 avg.).
- Played 30 games (1 start) with the Falcons (2017-18), registering five catches for 48 yards (9.6 avg.).
- · Signed by Denver as a free agent on May 3, 2021.
- Selected by the Falcons in the fifth round (174th overall) of the 2017 NFL Draft.

CAREER TRANSACTIONS: Signed by Atlanta as a draft pick 5/11/17; Traded from Atlanta to New England 8/12/19; Waived by New England 8/31/19; Signed by Oakland (practice squad) 9/2/19; Signed by Chicago (practice squad) 11/30/19; Waived by Chicago 9/16/20; Signed by Jacksonville (practice squad) 9/19/20; Signed by Denver 5/3/21; Re-Signed by Denver 5/4/22.



2022; Saubert posted his second career touchdown after catching the game-winning pass from QB Russell Wilson vs. Hou. (9/18).

**2021:** Saubert, who signed with the Broncos as a free agent on May 3 2021, appeared in all 17 games (4 starts), totaling eight receptions for 47 yards (5.9 avg.) with one touchdown... Made his first start of the season at Pit. (10/10)... Set season highs in catches (3), receiving yards (23) and longest catch (11) vs. L.V. (10/17)... Recorded his first career touchdown on a one-yard catch vs. LAC (11/28).

**2020**: Saubert appeared in eight games (4 starts) with Jacksonville... Recorded three catches for 16 yards (5.3 avg.) to go along with two special-teams tackles.

2019: Saubert saw action in two games with Chicago... Posted two catches for 21 yards (10.5 avg.).

**2018**: Saubert played all 16 games (1 start) with Atlanta... Collected five catches for 48 yards (9.6 avg.) in addition to tallying three special-teams stops.

**2017**: Saubert, who was drafted by the Falcons in the fifth round (174th overall) of the 2017 NFL Draft, played 14 games and recorded one special-teams tackle.

**COLLEGE:** Saubert saw action in 41 games over four collegiate seasons (2013-16) at Drake University... Recorded 190 catches for 2,253 yards (11.9 avg.) with 21 touchdowns during his collegiate career... Earned his fourth All-PFL (Pioneer Football League) accolade and was named first-team PFL after posting 56 receptions for 776 yards (13.9 avg.) with 10 scores during his senior season... Finished the 2016 campaign with the 19th most touchdowns in the nations (10) while ranking second among tight ends with 70.5 receiving yards per contest.

PERSONAL: Saubert attended Hoffman Estates (III.) High School, where he was a two-year football and basketball letter winner... Selected to the Mid-Suburban League all-conference team and the *Daily Herald* all-area team as a senior... Earned a spot on the A-Honor Roll as well as the Outstanding Service Award from Hoffman Estates High School... Eric Saubert (pronounced: saw-BERT) was born on May 9, 1994 in Chicago.


SAUBERT'S REGULAR SEASON RECORD													
	RECEIVING												
Year Club	G	S	No.	Yds.	Avg.	LG	TD	TD	TDr	TDp	TDrt	2pt	Pts.
2017 Atlanta	14	0	0	0	_	_	0	0	0	Ö	0	0	0
2018 Atlanta	16	1	5	48	9.6	17	0	0	0	0	0	0	0
2019 Chicago	2	0	2	21	10.5	11	0	0	0	0	0	0	0
2020 Jacksonville	8	4	3	16	5.3	9	0	0	0	0	0	0	0
2021 Denver	17	4	8	47	5.9	11	1	1	0	1	0	0	6
2022 Denver	5	2	7	83	11.9	25	1	1	0	1	0	0	6
CAREER TOTALS	62	11	25	215	8.6	25	2	2	0	2	0	0	12



**ADDITIONAL STATISTICS:** Special-teams tackles — 2017 (1), 2018 (3), 2020 (2), 2021 (1), 2022 (4), TOTAL (11). Miscellaneous tackles — 2020 (1), 2021 (1), TOTAL (2).

### ERIC SAUBERT'S 2022 GAME-BY-GAME

2022 D	<b>ENVER</b> (2-3)			REC	EIVIN	1G		SCOR	ING
Date	Opponent	P/S	No.	Yds.	Avg.	LG	TD	2pt.	Pts.
Sept 12	at Seattle	Р	0	0	_	_	0	0	0
Sept 18	vs. Houston*	S	1	22	22.0	22t	1	0	6
Sept 25	vs. San Francisco*	Р	0	0	_	_	0	0	0
Oct 2	at Las Vegas	S	1	25	25.0	25	0	0	0
Oct 6	vs. Indianapolis	Р	5	36	7.2	10	0	0	0
Season T	otals	5/2	7	83	11.9	25	1	0	6



## **ALEX SINGLETON**

### INSIDE LINEBACKER

6-2 • 240 • 4th Yr. • Montana State

BORN: Dec. 7, 1993, in Thousand Oaks, Calif.
HIGH SCHOOL: Thousand Oaks (Calif.) High School
Acquired: Unrestricted Free Agent (Phi.), 2022
NFL YEAR: 4th • YEAR WITH BRONCOS: 1st

NFL GAMES PLAYED/STARTED: 47/21 • POSTSEASON GP/GS: 2/1



### SINGLETON AT A GLANCE:

- A fourth-year inside linebacker from Montana State University who has appeared in 47 career regular-season games (21 starts) and two postseason contests (1 start) with Philadelphia (2019-21) and Denver (2022).
- Registered 267 tackles (158 solo), two sacks (8 yds.), two interceptions (59 yds., 2 TDs), seven passes defensed, one forced fumble and three fumble recoveries during his career.
- Led the Eagles in tackles in each of the previous two seasons (2020-21).
- Tallied career-high 130 tackles (76 solo), one interception (29 yds., 1 TD), four passes defensed, one forced fumble and one fumble recovery in 16 games played (8 starts) with Philadelphia in 2021.
- Started 11-of-16 games played in 2020, tallying 114 tackles (72 solo), two sacks (8 yds.), one interception (30 yds., 1 TD), one pass defensed and two fumble recoveries.
- Played three seasons (2016-18) with the CFL's Calgary Stampeders, amassing 311 tackles, four sacks, one interception, six forced fumbles and 17 special-teams tackles in 54 career games played.
- Appeared in 38 games over four seasons (2011-14) at Montana State, recording 275 tackles (173 solo), 4.5 sacks (18 yds.), five interceptions (31 yds., 1 TD), nine passes defensed and three forced fumbles.
- Signed by the Broncos as an unrestricted free agent on March 20, 2022.
- Entered the NFL with Seattle as a college free agent on May 2, 2015.

CAREER TRANSACTIONS: Signed by Seattle as a college free agent 5/2/15; Waived by Seattle 8/5/15; Signed by Seattle 8/14/15; Waived by Seattle 9/5/15; Signed by New England (practice squad) 9/9/15; Released from New England's practice squad 9/16/15; Signed by Seattle (practice squad) 11/26/15; Released from Seattle's practice squad 12/15/15; Signed by Minnesota (practice squad) 12/22/15; Signed by Minnesota 1/11/16; Waived by Minnesota 4/13/16; Signed by Philadelphia 2/6/19; Waived by Philadelphia 8/30/19; Signed by Philadelphia (practice squad) 9/1/19: Re-signed by Philadelphia 3/25/21: Signed by Denver 3/20/22.



2022: Singleton tied S Justin Simmons for the team high in tackles in his Broncos debut at Sea. (9/12)... Totaled the most special-teams tackles by a Bronco (3) since Josh Watson vs. L.V. (11/15/20) at S.F. (9/25).

**2021:** Singleton led the Eagles in tackles for the second consecutive year, totaling a career-high 130 tackles (76 solo) to go along with one interception (29 yds., 1 TD), four passes defensed, one forced fumble and one fumble recovery in 16 games (8 starts) played... Finished the season ranked tied for 10th in tackles among NFC linebackers... Recorded 11 tackles (5 solo) vs. S.F. (9/19)... Nabbed second consecutive double-digit tackle performance, posting 10 tackles (5 solo) at Dal. (9/27)... Tallied 13 tackles (9 solo) at Car. (10/10)... Tied regular-season career high with 15 tackles (8 solo) and added one pass defensed vs. T.B. (10/14)... Had one fumble recovery, three tackles (2 solo) and career-high three special-teams stops vs. LAC (11/7)... Totaled seven tackles (4 solo) and one pass defensed vs. N.O. (11/21)... Collected one pass defensed in his second consecutive game and had 11 tackles (7 solo) at NYG (11/28)... Forced his first career fumble and accumulated eight tackles (4 solo) vs. Was. (12/21)... Totaled his second career interception return for touchdown (29 yds.) and added 11 tackles (9 solo), one pass defensed and one special-teams stop vs. NYG (12/26)... Registered a career-high 16 tackles (10 solo), one sack (4 yds.) and four tackles for loss in the Eagles' Wild Card Game at T.B. (1/16).

2020: Singleton, who lead the Eagles in tackles, tallied 114 tackles (72 solo), two sacks (8 yds.), one interception (30 yds., 1 TD), one pass defensed and career-high two fumble recoveries in 16 games (11 starts) played... Amassed his first career interception, returning it 30 yards for a touchdown and added two solo tackles and one pass defensed at S.F. (10/11)... Set regular-season career high with 15 tackles (8 solo) at NYG (11/22)... Nabbed his first career fumble recovery and added 11 tackles (8 solo) and one sack at Cle. (11/15)... Recorded 11 tackles in three consecutive weeks (Weeks 13-15) and collected his second career fumble recovery at Ari. (12/20)...

Registered 14 tackles (8 solo) and one sack (8 yds.) in the season finale vs. Was. (1/3).

2019: Singleton appeared in 10 games, logging 198 special-teams snaps and five special-teams tackles... Made his NFL debut in Week 7 at Dal. (10/20) after spending the first six weeks on the team's practice squad... Appeared in the Eagles' Wild Card Game vs. Sea. (1/5).

**CANADIAN FOOTBALL LEAGUE:** Singleton played three seasons (2016-18) with the CFL's Calgary Stampede after being selected by the team with the sixth overall pick in 2016 CFL Draft... Amassed 311 tackles, four sacks, one interception, six forced fumbles and 17 special-teams tackles in 54 career games played.

2015: Singleton, who was signed by Seattle as a college free agent on May 2, competed with the Seahawks in training camp and was part of the Patriots. Seahawks and Vikings practice squads that season.

**COLLEGE:** Singleton appeared in 38 career games over four seasons at Montana State (2011-14), totaling 275 tackles (173 solo), 4.5 sacks (18 yds.), five interceptions (31 yds., 1 TD), nine passes defensed and three forced fumbles... Entered the 2014 season on the CFPA National Watch List as one of the top players in the FCS at his position.

PERSONAL: Singleton prepped at Thousand Oaks (Calif.) High School, where he received all-conference and all-county honors... Named to the All-CIF (California Interscholastic Federation) Northern Division team and earned defensive MVP honors... Started the "Tackling Inclusive" initiative in 2020 which raised money for Special Olympics Pennsylvania programs... Alex Singleton was born on Dec. 7, 1993, in Thousand Oaks, Calif.

	SINGLETON'S REGULAR SEASON RECORD														
Year	Club	G	S	UT	Α	TT	S-Yds.	I-Yds.	PD	FF	FR	TD-Int.	TD-FR	S	Pts.
2019	Philadelphia	10	0	0	0	0	0-0	0-0	0	0	0	0	0	0	0
2020	Philadelphia	16	11	72	42	114	2-8	1-30	1	0	2	1	0	0	6
2021	Philadelphia	16	8	76	54	130	0-0	1-29	4	1	1	1	0	0	6
2022	Denver .	5	2	10	13	23	0-0	0-0	2	0	0	0	0	0	0
CARE	ER TOTALS	47	21	158	109	268	2-8	2-59	7	1	3	2	0	0	12

ADDITIONAL STATISTICS: Special-teams tackles — 2019 (5), 2020 (6), 2021 (7), 2022 (3), TOTAL (21).

	SINGLETON'S POSTSEASON RECORD														
Year	Club	G	S	UT	Α	TT	S-Yds.	I-Yds.	PD	FF	FR	TD-Int.	TD-FR	S	Pts.
2019	Philadelphia	1	0	0	0	0	0-0	0-0	0	0	0	0	0	0	0
2021	Philadelphia	1	1	10	6	16	1-4	0-0	0	0	0	0	0	0	0
CAREE	R TOTALS	2	1	10	6	16	1-4	0-0	0	0	0	0	0	0	0

#### SINGLETON'S SINGLE-GAME HIGHS

(Postseason in parentheses)

Tackles — 15, twice, last: vs. Tampa Bay, 10/14/21 (16, at Tampa Bay, 1/16/22). Sacks — 1, twice: last: vs. Washington, 1/3/21 (1, at Tampa Bay, 1/16/22). Sack yards — 8, vs. Washington, 1/3/21 (4, at Tampa Bay, 1/16/22). Interceptions — 1, twice, last: vs. N.Y. Giants, 12/26/21 (none). Interception yards — 30, at San Francisco, 10/4/20 (none). Interceptions TDs — 1, twice, last: vs. N.Y. Giants, 12/26/21 (none). Pass defensed — 2, vs. Houston, 9/18/22 (none). Forced fumbles — 1, vs. Washington, 12/21/21 (none). Fumble Recoveries — 1, 3x, last: vs. L.A. Chargers, 11/7/21 (none).

### ALEX SINGLETON'S 2022 GAME-BY-GAME

2022 D	<b>ENVER</b> (2-3)		T/	CKLE	ES						
Date	Opponent	P/S	UT	Α	TT	S-Yds.	I-Yds.	PD	FF	FR	
Sept 12	at Seattle	S	4	5	9	0-0	0-0	0	0	0	
Sept 18	vs. Houston*	S	1	4	5	0-0	0-0	2	0	0	
Sept 25	vs. San Francisco*	Р	0	0	0	0-0	0-0	0	0	0	
Oct 2	at Las Vegas	Р	0	0	0	0-0	0-0	0	0	0	
Oct 6	vs. Indianapolis	Р	5	4	9	0-0	0-0	0	0	0	
Season 1	Totals	5/2	10	13	23	0-0	0-0	2	0	0	



### CADEN STERNS

30

SAFE

6-1 • 207 • 2ND YR. • TEXAS

BORN: Nov. 2, 1999, in Cibolo, Texas

HIGH SCHOOL: Steele High School, Cibolo, Texas

ACQUIRED: Draft #5a (152nd overall), 2021

NFL YEAR: 2nd • YEAR WITH BRONCOS: 2nd

NFL GAMES PLAYED/STARTED: 20/5

### **STERNS AT A GLANCE:**

- A second-year safety who appeared in 20 games (5 starts) for the Broncos from 2021-22, recording 44 tackles (32 solo), two sacks (12 yds.), four interceptions (72 yds.) and nine passes defensed in his first two seasons.
- Started 28-of-29 games played at the University of Texas, totaling 172 tackles (119 solo), two sacks (5 yds.), five interceptions (33 yds.), eight pass breakups and one blocked kick during his collegiate career.
- Started all seven games played during his final campaign with the Longhorns in 2020, compiling 52 tackles (30 solo), one interception and three pass breakups.
- Named to the Academic All-Big 12 first team in 2020, and was a preseason watch list candidate for the Bronko Nagurski Trophy and the Chuck Bednarik and Jim Thorpe awards.
- Saw action in nine games (8 starts) as a sophomore in 2019, posting 58 tackles (43 solo), one sack (2 yds.) and one pass breakup.
- Named Big 12 Defensive Freshman of the Year and first team All-Big 12, while becoming the first Longhorn true freshman defensive back to start the first 13 games of his career since S Blake Gideon in 2008.
- Tallied collegiate career highs in tackles (62), interceptions (4), interception yards (33) and pass breakups (4), while adding one sack (3 yds.) and one blocked kick during his freshman campaign.
- Prepped at Steele High School, where he totaled 235 tackles, 11 interceptions, one forced fumble and three fumble recoveries, while being named an All-American as well as an all-state and two-time all-district honoree.
- Selected by the Broncos in the fifth round (152nd overall) of the 2021 NFL Draft.



2022: Sterns totaled four tackles (2 solo) and a pass defensed in the 11-10 win vs. S.F. (9/25)... Set a career high with his first multi-interception game vs. Ind. (10/6), totaling two picks (25 yds.) along with three passes defensed and three tackles (1 solo).

2021: Sterns, who was selected by the Broncos in the fifth round (152nd overall) of the 2021 NFL Draft, appeared in 15 games (2 starts), totaling 24 tackles (19 solo), two sacks (12 yds.), two interceptions (47 yds.) and five passes defensed... Made his NFL debut at NYG (9/12)... Recorded his first career pass defensed at Jac. (9/26)... Registered his first career interception (46 yds.), one pass defensed and two solo tackles vs. NYJ (9/26)... Collected first career sack and multi-sack game, posting two solo tackles, two quarterback takedowns (12 yds.) and one pass defensed vs. Bal. (10/3)... Nabbed his second career interception (1 yd.) and added two solo tackles, one pass defensed and one special-teams tackle at Dal. (11/7)... Earned his first career start and tallied one assisted tackle and one pass defensed vs. LAC (11/28)... Tallied a season-high nine tackles (6 solo) in the season finale vs. K.C. (1/8).

COLLEGE: Sterns opened 28-of-29 games played at Texas, totaling 172 tackles (119 solo), two sacks (5 yds.), five interceptions (33 yds.), eight pass breakups and one blocked kick... Started all seven games played during his final collegiate campaign in 2020, recording 52 tackles (30 solo), one interception and three pass breakups... Chosen to the All-Big 12 Preseason Team and was named to the Academic All-Big 12 first team... Nabbed as a preseason watch list candidate for the Bronko Nagurski Trophy and the Chuck Bednarik and Jim Thorpe awards... Recorded a career-high 13 tackles (7 solo) vs. Iowa State (11/27)... Saw action in nine games (8 starts) as a sophomore in 2019, posting 58 tackles (43 solo), one sack (2 yds.) and one pass breakup... Named to the Jim Thorpe Award and Bronko Nagurski Trophy watch lists in the preseason, and was selected to the All-Big 12 Preseason Team... Had eight tackles (6 solo) in the Valero Alamo Bowl vs. Utah (12/31)... Started all 13 games played as a freshman in 2018, tallying career highs in tackles (62), interceptions (4), interception yards (33) and pass breakups (4), while adding one sack (3 yds.) and one blocked kick...Named Big 12 Defensive Freshman of the Year and first team All-Big 12... Posted first interception of his career and added four tackles (3 solo) vs. Tulsa (9/8)... Tallied career-high two interceptions (33 yds.) and added five tackles (2 solo) vs. TCU (9/22).



PERSONAL: Sterns prepped at Steele High School in Cibilo, Texas, where he totaled 235 tackles, 11 interceptions, one forced fumble and three fumble recoveries... Named an All-American as well as an all-state and two-time all-district honoree during his tenure... Earned Defensive MVP honors in the 2018 U.S. Army All-American Bowl... His brother, Jordan, played collegiately at Oklahoma State and was a member of the Kansas City Chiefs from 2017-18... Caden Sterns was born on Nov. 2, 1999, in Cibolo, Texas.

STERNS' REGULAR SEASON RECORD														
Year Club	G	S	UT	Α	TT	S-Yds.	I-Yds.	PD	FF	FR	TD-Int.	TD-FR	S	Pts.
2021 Denver	15	2	19	5	24	2-12	2-47	5	0	0	0	0	0	0
2022 Denver	5	3	13	7	20	0-0	2-25	4	0	0	0	0	0	0
CAREER TOTALS	20	5	32	12	44	2-12	4-72	9	0	0	0	0	0	0

ADDITIONAL STATISTICS: Special-teams tackles — 2021 (4), 2022 (1), TOTAL (5).

5/3

13

Season Totals

#### STERNS' SINGLE-GAME HIGHS

(Postseason in parentheses)

Tackles — 6, twice, last: at Las Vegas, 10/2/22 (none). Sacks — 2, vs. Baltimore, 10/3/21 (none). Sack yards — 12, vs. Baltimore, 10/3/21 (none). Interceptions — 2, vs. Indianapolis, 10/6/22 (none). Interception return yards — 46, vs. N.Y. Jets, 9/26/21 (none). Passes Defensed — 3, vs. Indianapolis, 10/6/22 (none).


#### CADEN STERNS' 2022 GAME-BY-GAME (Victories asterisked) 2022 **DENVER** (2-3) P/S PD FF UT Α S-Yds. I-Yds. FR Date Opponent TT Sept 12 at Seattle P 0-0 0-0 0 0 1 0 0 1 SP Ō 0-0 0-0 0 0 Sept 18 vs. Houston\* 5 2 1 6 0 Sept 25 vs. San Francisco\* 2 4 0-0 0-0 0 S 5 1 0 Oct 2 at Las Vegas 6 0-0 0-0 0 0 2-25 Oct 6 vs. Indianapolis S 1 2 3 0-0 3 0 0 7 0 0

20

0-0

2-25

4



### JUSTIN STRNAD

-10

### LINEBACKER

6-2 • 235 • 3RD YR. • WAKE FOREST BORN: Aug. 21, 1996, in Palm Harbor, Fla.

HIGH SCHOOL: East Lake High School, Tarpon Springs, Fla.

Acquired: Draft #5 (178th overall), 2020 NFL Year: 3rd • Year with Broncos: 3rd

NFL GAMES PLAYED/STARTED: 21/5



### STRNAD AT A GLANCE:

- A third-year linebacker who has appeared in 21 games (5 starts) with the Broncos, tallying 32 tackles (19 solo) and five special-teams tackles during his career.
- Missed the entire 2020 season after being placed on injured reserve on Aug. 31, 2020 with a season-ending wrist injury.
- Started 20-of-47 games played at Wake Forest University, totaling 244 tackles (145 solo), eight sacks (46 yds.), four interceptions (44 yds.), 10 passes defensed, three forced fumbles and one fumble recovery.
- Earned honorable-mention All-Atlantic Coast Conference honors as a redshirt senior after finishing with 69 tackles (38 solo), two sacks (18 yds.), one interception and four passes defensed in eight games (7 starts).
- Ended his redshirt junior season leading the Deacons with 105 tackles (63 solo), 1.5 sacks (6 yds.), five passes defensed and one forced fumble to earn All-ACC honorable mention honors.
- Was a first-team All-Pinellas County selection by the *Tampa Tribune* and the *Tampa Bay Times* as a senior at East Lake High School.
- Selected by the Broncos in the fifth round (178th overall) of the 2020 NFL Draft.

CAREER TRANSACTIONS: Signed by Denver as a draft choice 7/22/20.



2021: Strnad appeared in 16 games (5 starts), totaling 32 tackles (19 solo) and four special teams tackles... Made his NFL debut and collected one special-teams tackle at NYG (9/12)... Collected a career-high six defensive stops (3 solo) and one special-teams tackle at Jac. (9/19)... Made first career start and recorded four tackles (2 solo) vs. NYJ (9/26)... Tied career high with six tackles (3 solo) at Pit. (10/10)... Recorded a season-high-tving six tackles (2 solo) at Cle. (10/21).

2020: Strnad, who was selected by the Broncos in the fifth round (178th overall) of the 2020 NFL Draft, missed his entire rookie season after sustaining a wrist injury in training camp... Placed on injured reserve on Aug. 31.

COLLEGE: Strnad played in eight games (7 starts) as a redshirt senior, recording 69 tackles (38 solo), two sacks (18 yds.), one interception and four passes defensed before suffering a season-ending injury... Received All-Atlantic Coast Conference honorable-mention honors... Elected as team captain for the season by his teammates... Secured the game-winning interception, led the team with 12 tackles (9 solo) vs. Utah State (8/30), and was named to the Pro Football Focus ACC Team of the Week... Led the team with 13 tackles (9 solo) at Boston College (9/28)... Started all 13 games played in 2018, collecting 105 tackles (63 solo), 1.5 sacks (6 yds.), five passes defensed and one forced fumble... Earned honorable-mention All-ACC honors for the first time in his collegiate career... Logged seven tackles (3 solo) and one sack in his first career start at Tulane (8/30)... Recorded six games with 10 or more tackles, including a nine-solo tackle (11 total) performance vs. Memphis in the Jared Birmingham Bowl (12/22)... Saw action in all 13 games in 2017, recording 51 tackles (32 solo), 4.5 sacks (22 yds.), three interceptions (44 yds), one pass defensed, two forced fumbles and one fumble recovery as a redshirt sophomore... Led the team in special-teams tackles (10), interceptions (3) and interception return yards (44)... Played in all 13 games as a redshirt freshman in 2016, tallying 19 tackles (12 solo).

<u>PERSONAL:</u> Strnad prepped at East Lake High School in Tarpon Springs, Fla., and was chosen to the All-Pinellas County first team by both the *Tampa Tribune* and *Tampa Bay Times* as a senior... Finished his final high school campaign with 81 tackles, eight passes defensed, three sacks and three interceptions... Helped the team win both league and district championships in 2013 and 2014... Justin Strnad (pronounced: STIR-nad) was born on Aug. 21, 1996 in Palm Harbor, Fla.


		ST	RNA	D'S	REG	ULAR	SEA	<b>50</b> N	I RI	ECC	ORD			
Year Clul	b G	a s	UT	Α	TT	S-Yds.	I-Yds.	PD	FF	FR	TD-Int.	TD-FR	S	Pts.
2020 Den	ver			11	NJURED	RESERVE								
2021 Den	ver 16	5 5	19	13	32	0-0	0-0	0	0	0	0	0	0	0
2022 Den	ver 5	5 0	0	0	0	0-0	0-0	0	0	0	0	0	0	0
CAREER TO	TALS 21	1 5	19	13	32	0-0	0-0	0	0	0	0	0	0	0

ADDITIONAL STATISTICS: Special-teams tackles — 2021 (4), 2022 (1), TOTAL (5).



### JUSTIN STRNAD'S 2022 GAME-BY-GAME

2022 D	<b>ENVER</b> (2-3)		TA	CKLE	ES						
Date	Opponent	P/S	UT	Α	TT	S-Yds.	I-Yds.	PD	FF	FR	
Sept 12	at Seattle	Р	0	0	0	0-0	0-0	0	0	0	
Sept 18	vs. Houston*	Р	0	0	0	0-0	0-0	0	0	0	
Sept 25	vs. San Francisco*	Р	0	0	0	0-0	0-0	0	0	0	
Oct 2	at Las Vegas	Р	0	0	0	0-0	0-0	0	0	0	
Oct 6	vs. Indianapolis	Р	0	0	0	0-0	0-0	0	0		
Season 1	Totals	5/0	0	0	0	0-0	0-0	0	0	0	



### PAT SURTAIN II

CORNERBACK

6-2 • 202 • 2BD YR. • ALABAMA

BORN: April 14, 2000, in Plantation, Fla.

HIGH SCHOOL: American Heritage High School, Plantation, Fla.

Acquired: Draft #1 (9th overall), 2021

NFL Year: 2nd • Year with Broncos: 2nd

NFL GAMES PLAYED/STARTED: 21/20

#### **SURTAIN II AT A GLANCE:**

A second-year cornerback who has started 20-of-21 games with the Broncos, posting 80 tackles (61 solo), four interceptions (70 yds., 1 TD), one forced fumble and 18 passes defensed.

- Played 42 games (39 starts) at the University of Alabama, totaling 117 tackles (82 solo), four interceptions (69 yds., 1 TD), 27 pass breakups, four forced fumbles and two fumble recoveries during his collegiate career (2018-20).
- Contributed to Alabama's 2020 national championship team while being named SEC Defensive Player of the Year, first-team All-SEC, a unanimous first-team All-American and the Rose Bowl's Defensive Most Valuable Player during his final collegiate campaign.
- Named a finalist for the Lott IMPACT and Bronko Nagurski trophies along with the Chuck Bednarik and Jim Thorpe awards.
- Started all 13 games played in 2020, tallying 38 tackles, one interception (25 yds., 1TD), 12 pass breakups and one fumble recovery.
- Collected 42 tackles (32 solo), two interceptions (24 yds.), eight pass breakups, three forced fumbles and one fumble recovery in 2019 while starting all 13 games for the Crimson Tide.
- Started 12-of-15 games as a true freshman, registering 37 tackles (28 solo), one interception (20 yds.), seven pass breakups and one force fumble.
- Attended American Heritage High School in Plantation, Fla., where he led the school to back-to-back 5A state titles during his junior and senior seasons.
- Selected by the Broncos in the first round (9th overall) of the 2021 NFL Draft.



2022; Surtain II allowed no receptions on six targets, defended two passes and also posted a tackle in the 11-10 win vs. S.F. (9/25)... Posted multiple passes defensed in his second-consecutive game along with a career-high eight tackles (6 solo) at L.V. (10/2)... Had seven tackles (4 solo) and recorded his first career forced fumble vs. Ind. (Oct. 6).

2021: Surtain II, who was selected by the Broncos in the first round (9th overall) of the 2021 NFL Draft, appeared in 16 games (15 starts), totaling 58 tackles (45 solo), four interceptions (70 yds., 1TD) and 14 passes defensed... His 14 passes defensed are the second-most by a Broncos rookie and his four interceptions rank tied for third by a rookie in team history... Made his NFL debut at NYG (9/12)... Recorded his first career start at Jac. (9/19), tallying four tackles (2 solo), one pass defensed and his first career interception... Tied for the team lead in tackles and totaled five solo stops and one pass defensed vs. NYJ (9/26)... Collected a career-high six solo tackles vs. Bal. (10/3)... Totaled three solo tackles and one pass defensed at Pit. (10/10)... Tallied four solo tackles and one pass defensed vs. LV. (10/17)... Recorded a season-high two passes defensed and added two tackles (1 solo) at Cle. (10/21)... Tallied at least one pass defensed in the fourth consecutive game and added two tackles (1 solo) vs. Was. (10/31)... Extended his passes defensed streak to six games, collecting one pass breakup and three solo tackles vs. Phi. (11/14)... Posted his first career multi-interception game and first interception return for a touchdown as well as five tackles (4 solo), two interceptions (70 yds., 1TD) and two passes defensed... Registered a season-high-tying six tackles (4 solo) and two passes defensed at LAC (1/2).

COLLEGE: Surtain II started 38-of-41 games played at the University of Alabama, totaling 117 tackles (82 solo), four interceptions (69 yds., 1TD), 27 pass breakups, four forced fumbles and two fumble recoveries... Started all 13 games played in 2020, totaling 38 tackles (22 solo), one interception (25 yds., 1TD), 12 pass breakups and one fumble recovery... Contributed to Alabama's 2020 national championship team while being named SEC Defensive Player of the Year, first-team All-SEC, a unanimous first-team All-American and the Rose Bowl's Most Valuable Player... Named a finalist for the Lott IMPACT and Bronko Nagurski trophies and the Chuck Bednarik and Jim Thorpe Awards... Tallied first career pick six and returned one interception for 25 yards vs. Mississippi State (10/31)... Garnered Defensive Most Valuable Player honors after his performance in the Rose Bowl vs. Notre Dame (1/1)... Registered three tackles (2 solo) in the CFP National Championship Game vs. Ohio State (1/11)... Opened all 13 games in 2019, posting 42 tackles (32 solo), two interceptions (24 yds.), eight pass breakups, three forced fumbles and one fumble recovery... Nabbed a career-high eight

### SURTAIN II IMPRESSES DURING ROOKIE SEASON

#### MOST PASSES DEFENSED BY A ROOKIE, BRONCOS HISTORY (data since 1999)

Rk.	Player	Year	PD	GP	GS	Int.
1.	Domonique Foxworth	2005	16	16	7	2
2.	Pat Surtain II	2021	14	16	15	4
	Perrish Cox	2010	14	15	9	1
4.	Bradley Roby	2014	13	16	2	2
5.	Darrent Williams	2005	10	12	9	2

#### MOST INTS BY A BRONCOS ROOKIE

Player	Year	No.
1. Goose Gonsoulin	1960	11
2. Phil Nugent	1961	7
3. Pat Surtain II	2021	4
Calvin Jones	1973	4
Charlie Greer	1968	4
Jack Lentz	1967	4

tackles (6 solo) at South Carolina (9/14)... Totaled seven tackles (3 solo) in the Citrus Bowl vs. Michigan (1/1)... Started 12-of-15 games during his true freshman season in 2018, posting 37 tackles (28 solo), one interception (20 yds.), seven pass breakups and one forced fumble... Named a Freshman All-American by *The Athletic* and earned SEC All-Freshman Team honors by league coaches... Recorded three solo tackles in the Iron Bowl vs. Oklahoma (12/29)... Had one solo tackle in the CFP National Championship Game vs. Clemson (1/7).

PERSONAL: Surtain II attended American Heritage High School in Plantation, Fla., where he helped lead the school to back-to-back 5A state titles in his junior and senior seasons... Selected to the Sun Sentinel All-County first team in Broward during his final two years of prep football... Named a 2018 U.S. Army All-American and was selected to the 2017 All-USA Florida Football Team following his senior campaign... Father, Patrick Surtain Sr., played 11 NFL seasons with Miami (1998-2004) and Kansas City (2005-08) while being named a Pro Bowler on three occasions... Pat Surtain II (pronounced: sur-TAIN) was born on April 14, 2000, in Plantation, Fla.

	S	URI	<b>TAIN</b>	II'S	RE	GULA	R SE	450	N F	REC	ORD			
Year Club	G	S	UT	Α	TT	S-Yds.	I-Yds.	PD	FF	FR	TD-Int.	TD-FR	S	Pts.
2021 Denver	16	15	45	13	58	0-0	4-70	14	0	0	1	0	0	6
2022 Denver	5	5	16	6	22	0-0	0-0	4	1	0	0	0	0	0
CAREER TOTALS	21	20	61	19	80	0-0	4-70	18	1	0	1	0	0	6

### SURTAIN II'S SINGLE-GAME HIGHS

(Postseason in parentheses)

**Tackles** — 8, at Las Vegas, 10/2/22 (none). **Interceptions** — 2, vs. LAC, 11/28/21 (none). **Passes Defensed** — 2, 5x, last at Las Vegas, 10/2/22 (none). **Forced Fumbles** — 1, vs. Indianapolis, 10/6/22 (none).

### PAT SURTAIN II'S 2022 GAME-BY-GAME

2022 D	ENVER (2-3)		T⊿	CKLE	ES						
Date	Opponent	P/S	UT	Α	TT	S-Yds.	I-Yds.	PD	FF	FR	
Sept 12	at Seattle	S	3	1	4	0-0	0-0	0	0	0	
Sept 18	vs. Houston*	S	2	0	2	0-0	0-0	0	0	0	
Sept 25	vs. San Francisco*	S	1	0	1	0-0	0-0	2	0	0	
Oct 2	at Las Vegas	S	6	2	8	0-0	0-0	2	0	0	
Oct 6	vs. Indianapolis	S	4	3	7	0-0	0-0	0	1	0	
Season T	<b>Totals</b>	5/5	16	6	22	0-0	0-0	4	1	0	



### COURTLAND SUTTON

#### WIDE RECEIVER

6-4 • 216 • 5TH YR. • SOUTHERN METHODIST

BORN: Oct. 10, 1995, in Brenham, Texas
HIGH SCHOOL: Brenham (Texas) High School
ACQUIRED: Draft #2 (40th overall), 2018
NFL YEAR: 5th • YEAR WITH BRONCOS: 5th

NFL GAMES PLAYED/STARTED: 55/45



### **SUTTON AT A GLANCE:**

• A Pro Bowl wide receiver who has appeared in 55 career regular-season games (45 starts) with Denver (2018-22), catching 204 passes for 3,075 yards (15.1 avg.) and 13 touchdowns to go with one two-point conversion and five rushes for 21 yards (4.2 avg.).

- Surpassed 3,000 receiving yards in his 54th career game, becoming the third-fastest Bronco to accomplish the feat.
- Recorded 58 catches for 776 yards (13.4 avg.) with two touchdowns in 17 games played (16 starts) in 2021.
- Appeared in one game with the Broncos in 2020 before being placed on injured reserve on Sept. 21 with a season-ending knee injury.
- Registered the most receiving yards (1,816) and receiving touchdowns (10) in Broncos history through a player's first two seasons.
- Named to the Pro Bowl in 2019 after finishing with 72 catches for 1,112 yards (15.4 avg.) and six touchdowns, becoming just the third player in team annals to record a 1,000-yard receiving season by his second year.
- Totaled the fourth-most receiving yards (704) by a rookie in Broncos history in 2018.
- Started 37-of-39 games played at Southern Methodist University, catching 195 passes for 3,220 yards (16.5 avg.) with 31 touchdowns.
- Ended his collegiate career ranked second in school history in touchdowns (31), third in receiving yards (3,220) and sixth in receptions (195).
- Named to the Associated Press All-America second team and to the All-American Athletic Conference first team as a redshirt junior in 2017, finishing with 68 catches for 1,085 yards (16.0 avg.) with 12 touchdowns.
- Selected by the Broncos in the second round (40th overall) of the 2018 NFL Draft.

CAREER TRANSACTIONS: Signed by Denver as a draft choice 5/10/18.



**2022**: Sutton notched his fifth 100-yard game vs. Hou (9/18), tallying 122 yards on 7 receptions (17.4 avg.) to help Denver to the 16-9 win... Totaled 97 yards on eight receptions (12.1 avg.) vs. S.F. (9/25)... Notched a team-high 74 yards on 5 catches (14.8 avg.) vs. Ind. (10/6).

2021: Sutton appeared in 17 games (16 starts), totaling 58 receptions for 776 yards (13.4 avg.) with two touchdowns... Posted one reception for 14 yards in the season opener at NYG (9/12)... Tallied third career 100-yard receiving effort, set career highs in receptions (9) and yards (159), nabbed the second-longest reception of his career (55 yds.) and tallied the most receiving yards by a Bronco since 2016 at Jac. (9/19)... Posted his second 100-yard receiving effort of the season, collected his first touchdown of 2021 (11th of career), and led the team in receptions (7) and yards (120) for a 17.1 avg. with one score at Pit. (10/10)... Recorded a touchdown in his second consecutive game and posted eight catches for 94 yards (11.8 avg.) with one touchdown vs. L.V. (10/17).

#### SUTTON ECLIPSES 3,000 CAREER RECEIVING YARDS

### FEWEST GAMES TO 3,000 CAREER REC. YDS., BRONCOS HISTORY

	Player	Games
1.	Demaryius Thomas	46
2.	Brandon Marshall	49
3.	Courtland Sutton	54
4.	Eric Decker	61
	Vance Johnson	61

#### SUTTON OFF TO A FAST START TO HIS CAREER

MOST REC. YARDS	THROUGH	FIRST TW	O SEASONS	RRONCOS
Player	Years	Rec.	Yds.	TDs
1. Courtland Sutton	2018-19	114	1.816	10
2. Brandon Marshall	2006-07	122	1,634	9
3. Eddie Royal	2008-09	128	1,325	5
4. Ricky Nattiel	1987-88	77	1,204	3
<ol><li>Mark Jackson</li></ol>	1986-87	64	1,174	3
MOST REC. TDs Th	IROUGH F	IRST TWO	SEASONS E	RONCOS
Player	Years	Rec.	Yds.	TDs
1. Courtland Sutton	2018-19	114	1.816	10
Brandon Marshall	2006-07	122	1.634	9
Eric Decker	2010-11	50	718	9
Tony Scheffler	2006-07	67	835	9
5. Riley Odoms				

2020: Sutton appeared in one game with the Broncos before being placed on injured reserve on Sept. 21 with a season-ending knee injury (ACL tear)... Broke the 3,000 career receiving yards mark in his 54th career game at L.V. (10/2), totaling five receptions for 52 yards and a score in the game.

**2019:** Sutton became just the third player in franchise history to record a 1,000-yard receiving season by his second year, finishing with 72 catches for 1,112 yards (15.4 avg.) with 10 touchdowns in 16 games (14 starts)... Named to his first career Pro Bowl... Ranked third in the AFC and 10th in the NFL in yards per catch (15.4 avg.), while ending the season tied for second in the league with 16 big-play receptions (25+ yds.)... Registered his first-career 100-yard game at Oak. (9/9), recording a career-high seven receptions for a career-high 120 yards... Tallied five receptions for 87 yards (17.4 avg.) at G.B. (9/22)... Totaled 62 receiving yards and two touchdowns on six receptions (10.3 avg.) vs. Jac. (9/29)... Registered four receptions for 92 yards (23.0 avg.), including a 70-yard touchdown catch at LAC (10/6)... Made four catches for 76 yards (19.0 avg.) vs. Ten. (10/13)... Collected 87 yards on six receptions (14.5 avg.) vs. K.C. (10/17)... Recorded three receptions for 72 yards (24.0 avg.) at Ind. (10/27)... Led the Broncos with five receptions (56 yds.) and had a 21-yard touchdown catch in the first quarter vs. Cle. (11/3)... Recorded 113 yards on five receptions (22.6 avg.) with 10 rushing yards on two attempts (5.0 avg.) and a completed pass for 38 yards at Min. (11/17)... Posted four receptions for 74 yards (18.5 avg.) and two touchdowns vs. LAC (12/1)... Recorded five receptions for 34 yards (6.8 avg.) at Hou. (12/8)... Collected 79 yards on four receptions (19.8 avg.) at K.C. (12/15) to pass 1,000 receiving yards on the season.

**2018**: Selected by Denver in the second round (40th overall) of the 2018 NFL Draft, Sutton played all 16 games (9 starts), recording 42 receptions for 704 yards (16.8 avg.) with four touchdowns... Totaled the fourth most receiving yards (704) by a rookie in Broncos history... Caught two passes for 45 yards (22.5 avg.) in his NFL debut vs. Sea. (9/9)... Scored his first career touchdown on an 8-yard reception at NYJ (10/7)... Caught a 28-yard touchdown pass from wide receiver Emmanuel Sanders at Ari. (10/18)... Recorded four receptions for 85 yards and scored on a 30-yard touchdown reception at Cin. (12/2)... Passed Ricky Nattiel for the fourthmost receiving yards by a rookie in team history after catching a six passes for 65 yards (10.8 avg.) with one touchdown at Oak. (12/24).

**COLLEGE:** Started 37-of-39 games played at SMU catching 195 passes for 3,220 yards (16.5 avg.) with 31 touchdowns... Ended his collegiate career ranked second in school history in touchdowns (31), third in receiving yards (3,220) and sixth in receptions (195)... Started all 13 games played and was named to the Associated Press' All-American second team and to the All-American Athletic Conference's first team as a redshirt junior... Opened all 12 games played as a redshirt sophomore and became the first SMU receiver to garner first-team all-conference honors in five seasons... Led the team in receptions (76), receiving yards (1,246) and receiving touchdowns (10)... Started all 12 games as a redshirt freshman, finishing the season with 49 catches for 862 yards (17.6 avg.) with nine touchdowns... Completed two passes for 75 yards (37.5 avg.). Set the SMU freshman record for receiving yards with 862... Appeared in two games in 2014 and made two catches for 27 yards (13.5 avg.) before being granted a medical redshirt.

<u>PERSONAL:</u> Sutton attended Brenham (Texas) High School, where he was named all-district as a tight end and safety during his senior season... Helped his team to a 14-2 record and an appearance in the 4A State Championship Game... Averaged 15.2 points per game in basketball as a senior... Courtland Sutton was born on Oct. 10, 1995 in Brenham, Texas.

	S	UTI	ON	S RE	GUL	AR S	EAS	ON RI	ECO	RD			
				RE	CEIVING					SCOR	ING		
Year Club	G	S	No.	Yds.	Avg.	LG	TD	TD	TDr	TDp	TDrt	2pt	Pts.
2018 Denver	16	9	42	704	16.8	42	4	4	4	Ö	0	.0	24
2019 Denver	16	14	72	1,112	15.4	70t	6	6	6	0	0	0	36
2020 Denver	1	1	3	66	22.0	45	0	0	0	0	0	0	0
2021 Denver	17	16	58	776	13.4	55	2	2	2	0	0	1	14
2022 Denver	5	5	29	417	14.4	51	1	0	0	0	0	0	6
CAREER TOTALS	55	45	204	3.075	15.1	70t	13	12	0	0	- 1	0	80



ADDITIONAL STATISTICS: Special-teams tackles — 2018 (1), TOTAL (1). Miscellaneous tackles — 2018 (1), 2019 (1), 2020 (1), 2022 (2), TOTAL (5), Rushing — 2018 (1 for -1 yards, -1.0 avg., -1 LG, 0 TD), 2019 (3 for 17 yards, 5.7 avg., 9 LG, 0 TD), 2022 (1 for 5 yards, 5.0 avg., 5 LG, 0 TD) TOTAL (5 for 21 yards, 4.2 avg., 9 LG, 0 TD). Completed a 38-yard pass at Min. (11/17/19).

### SUTTON'S SINGLE-GAME HIGHS

(Postseason in parentheses)

Receptions — 9, at Jacksonville, 9/19/21 (none). Receiving yards — 159, at Jacksonville, 9/19/21 (none). Longest reception — 70t, at L.A. Chargers, 10/6/19 (none). Receiving touchdowns — 2, twice, last: vs. L.A. Chargers, 12/1/19 (none).

### COURTLAND SUTTON'S 2022 GAME-BY-GAME

2022 DI	2022 <b>DENVER</b> (2-3)		RECEIVING					SCORING		
Date	Opponent	P/S	No.	Yds.	Avg.	LG	TD	2pt.	Pts.	
Sept 12	at Seattle	S	4	72	18.0	30	0	0	0	
Sept 18	vs. Houston*	S	7	122	17.4	35	0	0	0	
Sept 25	vs. San Francisco*	S	8	97	12.1	34	0	0	0	
Oct 2	at Las Vegas	S	5	52	10.4	18	1	0	6	
Oct 6	vs. Indianapolis	S	5	74	14.8	51	0	0	0	
Season T	ntals	5/5	29	417	14.4	51	1	0	6	



## ERIC TOMLINSON

TIGHT END

6-6 • 263 • 7TH YR. • UTEP

BORN: April 22, 1992, in Oklahoma City, Okla. HIGH SCHOOL: Klein (Texas) High School ACQUIRED: Unrestricted Free Agent (Bal.), 2022

NFL Year: 7th • Year with Broncos: 1st

NFL GAMES PLAYED/STARTED: 73/45 • POSTSEASON GP/GS: 2/1



#### TOMLINSON AT A GLANCE:

- A seventh-year tight end from the University of Texas at El Paso (UTEP) who has appeared in 73 career regular-season games (45 starts) and two postseason contests (1 start) with the N.Y. Jets (2016-18), N.Y. Giants (2019, '20), New England (2019), Oakland (2019), Baltimore (2020-21) and Denver (2022).
- Totaled 18 receptions for 201 yards (11.2 avg.) and one touchdown during his career.
- Appeared in 17 games (7 starts) last season with the Ravens, logging 319 snaps on offense and 165 snaps on special teams.
- Played 15 games (5 starts) with four teams from 2019-20.
- Started 12-of-15 games with the Jets in 2018, tallying eight catches for 72 yards (9.0 avg.).
- Recorded eight catches for 121 yards (15.1 avg.) with one touchdown in 14 games played (12 starts) with the Jets in 2017.
- Tallied 53 receptions for 464 yards (14.1 avg.) with two touchdowns over three seasons (2012-14) at UTEP.
- Signed with the Broncos as an unrestricted free agent on March 16, 2022.
- Entered the NFL as a college free agent on May 2, 2015.

CAREER TRANSACTIONS: Signed by Philadelphia as a college free agent 5/2/15; Waived by Philadelphia 9/5/15; Signed by Houston (practice squad) 9/8/15; Signed by Houston 1/11/16; Waived by Houston 9/3/16; Signed by Houston (practice squad) 9/4/16; Signed by N.Y. Jets from Houston's practice squad 11/5/16; Re-signed by N.Y. Jets 3/14/18; Re-signed by N.Y. Jets 3/19/19; Waived by N.Y. Jets 8/31/19; Acquired by N.Y. Giants via waivers 9/1/19; Waived by N.Y. Giants 9/24/19; Signed by New England 10/15/19; Waived by N.Y. Giants 9/5/20; Signed by N.Y. Giants 9/5/20; Signed by N.Y. Giants 9/6/20; Released by N.Y. Giants 10/2/20; Signed by N.Y. Giants (practice squad) 10/3/20; Released by N.Y. Giants 11/13/20; Signed by Baltimore (practice squad) 11/23/20; Re-signed by Baltimore 2/10/21; Released by Baltimore 8/31/21; Signed by Baltimore 9/1/21; Released by Baltimore (practice squad) 11/2/21; Signed by Baltimore 9/3/22; Released by Denver 8/30/22; Signed by Denver 8/31/22.



**2021**: Tomlinson appeared in all 17 games (7 starts) with Baltimore, logging 319 offensive snaps and 165 special-teams plays... Tallied five special-teams tackles and added one catch for seven yards (7 yds.).

2020: Tomlinson saw action in seven games (2 starts) with the N.Y. Giants and Baltimore... Signed with the Ravens' practice squad on Nov. 23 after appearing in one game with the Giants... Started the Ravens' Week 12 and Week 16 games at Pit. (12/2) and vs. N.Y. Giants (12/27), respectively.

2019: Tomlinson played eight games (3 starts) with N.Y. Giants, New England and Oakland... Appeared in three games with the Giants before being signed by the Patriots on Oct. 15... Started both games played with New England before being signed by Oakland on Dec. 11... Appeared in three games with the Raiders from Week 15 to Week 17.

**2018**: Tomlinson saw time in 15 games (12 starts) with the N.J. Jets, posting 72 yards on a career-high-tying eight receptions (9.0 avg.) on 353 offensive snaps... Also tallied one special-teams tackle.

2017: Tomlinson appeared in 14 games (12 starts), setting a career-high in receiving yards with 121 and one touchdown on eight receptions (15.1 avg.) and made two special-teams tackles... Caught a 20-yard touchdown pass from QB Josh McCown for his first career touchdown vs. Atl. (10/29).

2016: Tomlinson played in seven games (5 starts) with the N.Y. Jets, logging 135 offensive plays and 68 special-teams snaps... Competed on Houston's practice squad for the first eight weeks of the season... Was signed by the Jets off of Houston's practice squad on Nov. 5... Made his NFL debut in Week 10 vs. the L.A. Rams (11/13).

<u>COLLEGE:</u> Tomlinson appeared in 45 games at the University of Texas-El Paso, posting 59 receptions for 547 yards (9.3 avg.) and four touchdowns... Earned All-Conference USA honorable mention as a senior in 2014 after totaling 134 yards and one touchdown on 19 receptions... Named All-Conference USA honorable mention when he caught 30 passes for 304 yards (10.1 avg.) and one touchdown during his junior season.



**PERSONAL:** Tomlinson prepped at Klein (Texas) High School, where he played both tight end and defensive end... Was named second-team All-District 13-5A at defensive end in both his junior and senior seasons... Also participated in basketball and was a member of the National Honor Society.

	-	ГОІ	MLI	NSO	N'S	REGU	JLA	R SE	EASON	REC	OR	D		
					REC	CEIVING					SCOR	ING		
Year	Club	G	S	No.	Yds.	Avg.	LG	TD	TD	TDr	TDp	TDrt	2pt	Pts.
2016	N.Y. Jets	7	5	0	0	_	_	0	0	0	Ö	0	0	0
2017	N.Y. Jets	14	12	8	121	15.1	34	1	1	1	0	0	0	6
2018	N.Y. Jets	15	12	8	72	9.0	24	0	0	0	0	0	0	0
2019	NYG/N.E./Oak.	8	3	1	1	1.0	1	0	0	0	0	0	0	0
2020	NYG/Bal.	7	2	0	0	_	_	0	0	0	0	0	0	0
2021	Baltimore	17	7	1	7	7.0	7	0	0	0	0	0	0	0
2022	Denver	5	4	0	0	_	_	0	0	0	0	0	0	0
CARE	ER TOTALS	73	45	18	201	11.2	34	- 1	1	- 1	0	0	0	6

ADDITIONAL STATISTICS: Special teams tackles — 2017 (2), 2018 (4), 2019 (1), 2020 (1), 2021 (5), TOTAL (13). Kickoff return — 2018 (1 for 10 yards, 10.0 avg., 10 LG, 0 TD), TOTAL (1 for 10 yards, 10.0 avg., 10 LG, 0 TD).

	TOMLINSON'S' POSTSEASON RECORD													
RECEIVING SCORING														
Year Club	G	S	No.	Yds.	Avg.	LG	TD	TD	TDr	TDp	TDrt	2pt	Pts.	
2020 Baltimore	2	1	0	0	_	_	0	0	0	Ö	0	0	0	
CAREER TOTALS	2	1	0	0	_	_	0	0	0	0	0	0	0	

#### **ERIC TOMLINSON'S 2022 GAME-BY-GAME**

2022 DI	ENVER (2-3)			REC	EIVIN	IG		SCOR	DNI
Date	Opponent	P/S	No.	Yds.	Avg.	LG	TD	2pt.	Pts.
Sept 12	at Seattle	S	0	0	_	_	0	0	0
Sept 18	vs. Houston*	Р	0	0	_	_	0	0	0
Sept 25	vs. San Francisco*	S	0	0	_	_	0	0	0
Oct 2	at Las Vegas	S	0	0	_	_	0	0	0
Oct 6	vs. Indianapolis	S	0	0	_	_	0	0	0
Season T	otals	5/4	0	0		_	0	0	0



## BILLY TURNER

OFFENSIVE LINEMAN

6-5 • 310 • 9th Yr. • North Dakota State

BORN: Oct. 17, 1991, in Shoreview, Minn.

HIGH SCHOOL: Mounds View High School, Arden Hills, Minn.

Acquired: Unrestricted Free Agent (Green Bay), 2022

NFL YEAR: 9th • YEAR WITH BRONCOS: 4th

NFL GAMES PLAYED/STARTED: 83/68 • POSTSEASON GP/GS: 5/5

#### TURNER AT A GLANCE:

- A ninth-year offensive lineman who appeared in 83 games (68 starts) with Miami (2014-16), Baltimore (2016), Denver (2016-18) and Green Bay (2019-21).
- Started in all 13 games at RT he played in with Green Bay in 2021.
- Started all 14 games he appeared in (7 RT, 4 RG, 3 LT) with Green Bay in 2020, helping the team reach the NFC Championship game for a second-straight season.
- Started all 16 games at RG in his first season with Green Bay in 2019, helping the Packers get to the NFC title game.
- Played all 16 games and started 11 contests (4 at RT, 7 at RG) with Denver in 2018.
- Appeared in one game with Denver in 2017 before suffering a season-ending hand injury.
- Played three games for the Broncos and another five contests (2 starts) for Miami in 2016.
- Was a member of three FCS National Championship teams at North Dakota State University, starting 56-of-57 games played and earning FCS All-America honors as a junior and senior.
- Signed by the Broncos as an unrestricted free agent on Oct. 17, 2016.
- Selected by the Dolphins in the third round (67th overall) of the 2016 NFL Draft.

CAREER TRANSACTIONS: Signed by Miami as a draft choice 7/23/14; Waived by Miami 10/11/16; Claimed off waivers by Baltimore 10/12/16; Waived by Baltimore 10/15/16; Claimed off waivers by Denver 10/17/16; Re-Signed by Denver 3/17/18; Signed by Green Bay 3/14/19; Released by Green Bay 3/14/22; Signed by Denver 3/28/22.



2021: Turner started 13 games at right tackle for Green Bay, missing the last four games of the season... Helped Green Bay to their third-straight NFC North Division Championship and the No. 1 seed in the NFC with a 13-4 record.

2020: Turner started 14 games (7 at RT, 4 at RG, 3 at LT) with Green Bay... Made starts at right tackle at N.O. (9/27), vs. Atl. (10/5), at T.B. (10/18), at S.F. (11/5), vs. Jac. (11/15), at Ind. (11/22) and vs. Chi. (11/29)... Started at right guard vs. Phi. (12/6), at Det. (12/13), vs. Car. (12/19) and vs. Ten. (12/27)... Had starts at left tackle at Hou. (10/25), vs. Min. (11/1) and at Chi. (1/3)... Helped Green Bay to their second-consecutive NFC Championship appearance, starting at left tackle vs. T.B. (1/24).

2019: Turner started all 16 games at right guard in his first season with Green Bay, appearing in 1,076 snaps the Packers' offense had... Helped lead Green Bay to an NFC Championship game appearance and started at right guard at S.F. (1/19).

**2018**: Turner played all 16 games and started 11 contests (4 at RT, 7 at RG) with Denver... Saw action on offense and special teams vs. Sea. (9/9)... Played 35 snaps on offense after entering the game in relief at right tackle vs. Oak. (9/16)... Saw action on special teams at Bal. (9/23)... Entered the game in relief at right tackle and played 44 snaps vs. K.C. (10/1)... Started at right tackle at NYJ (10/7), vs. LAR (10/14), at Ari. (10/18) and at K.C. (10/28)... Saw action along the offensive line vs. Hou. (11/4)... Started at left guard at LAC (11/18), vs. Pit. (11/25), at Cin. (12/2), at S.F. (12/9), vs. Cle. (12/15), at Oak. (12/24) and vs. LAC (12/30).

2017: Turner played one game for the Broncos before suffering a season-ending hand injury... Made his season debut vs. NYG (10/15).

2016: Turner played eight games (2 starts) with Denver and Miami and spent one week on Baltimore's active roster... Appeared in five games (1 start at LG; 1 start at LT) with Miami before being waived on Oct. 11... Claimed off waivers by Baltimore before being waived on Oct. 15... Claimed off waivers by Denver on Oct. 17... Made his Broncos debut vs. N.E. (12/18)... Saw action on offense at K.C. (12/25) and vs. Oak. (1/1).

2015: Turner started 12 consecutive games (Week 6-17) at right guard for Miami... Made his first NFL start at Ten. (10/18)... Was a gameday inactive from Weeks 2-5.

2014: Selected by the Dolphins in the third round (67th overall) of the 2014 NFL Draft, Turner appeared in the final two games of his rookie season... Made his NFL debut vs. Min. (12/21)... Was a gameday inactive for the first 14 games of the season.

**COLLEGE:** Turner started 56-of-57 games played at North Dakota State University... Was a member of three FCS national championship teams and was named an FCS All-American and All-Missouri Valley Conference first team choice as a junior and senior... Opened 44 consecutive games at left tackle after starting his first 12 collegiate games at right tackle.

<u>PERSONAL:</u> Turner attended Mounds View High School in Arden Hills, Minn., where he was an all-state lineman... Helped his high school to a 26-8 record and three state playoff appearances... His father, Maurice Turner, played four seasons with Minnesota (1984-85), Green Bay (1985) and the N.Y. Jets (1987)... His brother, Bryan Kehl, played six seasons with the N.Y. Giants (2008-10), St. Louis (2010-11), Kansas City (2012) and Washington (2012-13)... Turner was born on Oct. 17, 1991, in Shoreview, Minn.

	9.0 (=0	,	u	ao 2011 on 001 11, 1001, 11 onototion, 11									
	TURNER'S REGULAR SEASON RECORD												
Year	Club	G	S										
2014	Miami	2	0										
2015	Miami	13	12										
2016	Mia./Den.	8	2										
2017	Denver	1	0										
2018	Denver	16	11										
2019	Green Bay	16	16										
2020	Green Bay	14	14										
2021	Green Bay	13	13										
2022	Denver	0	0										
CARE	ER TOTALS	83	68										
		TURN	IER'S	POSTSEASON SEASON RECORD									

Year	Club	G	S
2019	Green Bay	2	2
2020	Green Bay	2	2
2021	Green Bay	1	1
CARE	ER TOTALS	5	5



# **DELARRIN TURNER-YELL 32**

5-11 • 200 • ROOKIE • OKLAHOMA

BORN: Dec. 16, 1999, in Hempstead, Texas
HIGH SCHOOL: Hempstead (Texas) High School
AcquireD: Draft #5 (152nd overall), 2022
NFL YEAR: 1st • YEAR WITH BRONCOS: 1st

NFL GAMES PLAYED/STARTED: 3/0



#### **TURNER-YELL AT A GLANCE:**

- A safety who has appeared in three games during his rookie season with the Broncos.
- Started 31-of-40 games played at the University of Oklahoma from 2018-21.
- Totaled 191 tackles (134 solo), 0.5 sacks (4 yds.), four interceptions (42 yds.), six pass breakups and one forced fumble during his four collegiate seasons.
- Earned second-team All-Big 12 honors in 2021 after starting all 10 games played and totaling 52 tackles (35 solo), three interceptions and one pass breakup.
- Started 8-of-10 games played in 2020, recording 52 tackles (32 solo), 0.5 sacks (4 yds.), one interception (42 yds.) and one pass breakup.
- Opened all 13 games played in 2019, posting 75 tackles (60 solo), three pass breakups and one forced fumble.
- Appeared in seven games as a true freshman in 2018, nabbing 12 tackles (7 solo) and one pass breakup.
- Prepped at Hempstead (Texas) High School, where he was named the District 12-3A Defensive MVP as a junior.
- Selected by the Broncos in the fifth round (152nd overall) of the 2022 NFL Draft.



COLLEGE: Turner-Yell started 31-of-40 games played at the University of Oklahoma (2018-21), totaling 191 tackles (134 solo), 0.5 sacks (4 yds.), four interceptions (42 yds.), six pass breakups and one forced fumble... Started all 10 games played during his final collegiate campaign and earned second-team All-Big 12 honors after tallying 52 tackles (35 solo), three interceptions and one pass breakup... Totaled a career-high 11 tackles (9 solo) vs. lowa State (11/20)... Tallied five tackles (4 solo) in Oklahoma's 47-32 victory over Oregon in the Valero Alamo Bowl (12/29)... Appeared in 10 games (8 starts) in 2020, registering 52 tackles (32 solo), 0.5 sacks (4 yds.), one interception (42 yds.) and one pass breakup... Started all 13 games played, collecting 75 tackles (60 solo), three pass breakups and one forced fumble.

<u>PERSONAL:</u> Turner-Yell attended Hempstead (Texas) High School, where he was rated as a three-star recruit by multiple publications/outlets... Named District 12-3A Defensive MVP as a junior... Majored in human relations at the University of Oklahoma... Delarrin (pronounced: duh-LARE-ee-in) Turner-Yell was born on Dec. 16, 1999, in Hempstead. Texas.

#### TURNER-YELL'S REGUALR SEASON RECORD TD-Int. TD-FR Year Club UT TT S-Yds. I-Yds. PD FF FR Pts. 2022 Denver 0 0-0 **CAREER TOTALS** 3 Ö Ŏ Ö-Ö 0-0 ŏ Ŏ 0

ADDITIONAL STATISTICS: Special teams tackles — 2022 (1), TOTAL (1).

#### **DELARRIN TURNER-YELL' 2022 GAME-BY-GAME**

2022 D	ENVER (2-3)		T₽	CKLE	ES						
Date	Opponent	P/S	UT	Α	TT	S-Yds.	I-Yds.	PD	FF	FR	
Sept 12	at Seattle					INACTIVE					
Sept 18	vs. Houston*	Р	0	0	0	0-0	0-0	0	0	0	
Sept 25						INACTIVE					
Oct 2	at Las Vegas	Р	0	0	0	0-0	0-0	0	0	0	
Oct 6	vs. Indianapolis	Р	0	0	0	0-0	0-0	0	0	0	
Season 1	Season Totals		0	0	0	0-0	0-0	0	0	0	



## EYIOMA UWAZURIKE

## DEFENSIVE LINEMAN

96

6-6 • 320 • ROOKIE • IOWA STATE

BORN: May 6, 1998, in Detroit

HIGH SCHOOL: Southfield-Lathrup High School, Lathrup Village, Mich.

Acquired: Draft #4 (116th overall), 2022

NFL Year: 1st • Year with Broncos: 1st

NFL GAMES PLAYED/STARTED: 1/0

## **UWAZURIKE AT A GLANCE:**

- A defensive lineman who has appeared in one game with the Broncos (2022), tallying three assisted tackles.
- Recorded 144 tackles (70 solo), 15 sacks (104 yds.), three passes defensed, two fumble recoveries and two blocked kicks during his five collegiate seasons (2017-21) at Iowa State University.
- Earned first-team All-Big 12 (2021), second-team Academic All-Big 12 (2021) and honorable mention All-Big 12 (2019-20) accolades during his collegiate career.
- Started all 13 games played in 2021, posting 42 tackles (16 solo), nine sacks (74 yds.), one pass defensed and one blocked kick.
- Tallied 27 tackles (16 solo), three sacks (18 yds.), one pass defensed and one blocked kick while starting all 12 games played in 2020.
- Opened all 13 games played in 2019, recording 32 tackles (19 solo), 1.5 sacks (8 yds.), one pass defensed and two fumble recoveries (1 TD).
- Started 8-of-9 games played in 2018, collecting 27 tackles (12 solo) and one sack (1 yd.).
- Appeared in 13 games during his redshirt freshman season in 2017, totaling 16 tackles (7 solo) and one half sack (3 yds.).
- Prepped at Southfield-Lathrup High School (Lathrup Village, Mich.), where he was a two-time team defensive MVP, a *Detroit Free Press* first-team All-North honoree and an Oakland Athletic Association All-Association selection during his tenure.
- Selected by the Broncos in the fourth round (116th overall) of the 2022 NFL Draft.



COLLEGE: Uwazurike recorded 144 tackles (70 solo), 15 sacks (104 yds.), three passes defensed, two fumble recoveries and two blocked kicks during his five collegiate seasons (2017-21) at lowa State University... Started all 13 games played during his final collegiate season at lowa State, earning first-team All-Big 12 accolades after posting 42 tackles (16 solo), nine sacks (74 yds.), one pass defensed and one blocked kick... Ranked fourth in the Big 12 and 30th nationally in sacks (9)... Was an honorable mention All-Big 12 selection for the second consecutive season after starting all 12 games played in 2020, totaling 27 tackles (16 solo), three sacks (18 yds.), one pass defensed and one blocked kick... Started all 13 games played in 2019, nabbing 32 tackles (19 solo), 1.5 sacks (8 yds.), one pass defensed and two fumble recoveries... Named honorable mention All-Big 12 following the season... Led the team and ranked fifth in the Big 12 in fumble recoveries (2).

PERSONAL: Uwazurike attended Southfield-Lathrup High School (Lathrup Village, Mich.), where he was named a *Detroit Free Press* first-team All-North honoree and an Oakland Athletic Association All-Association selection in 2015... Was a two-time team defensive MVP... Tallied 50 tackles, 12 TFL and six sacks as a senior... Majored in communication studies at Iowa State... Eyioma Uwazurike (pronounced: EN-yo-MAH OO-waz-zur-EE-kay) was born on May 6, 1998, in Detroit.

	UW	AZ	URI	KE'	S RI	EGUL	AR SE	AS	NC	RE	CORI	)		
Year Club	G	S	UT	Α	TT	S-Yds.	I-Yds.	PD	FF	FR	TD-Int.	TD-FR	S	Pts.
2022 Denver	1	0	0	3	3	0-0	0-0	0	0	0	0	0	0	0
CADEED TOTAL C	- 1	n		2	2	0.0	0_0		n		0		n	n



## EYIOMA UWAZURIKE' 2022 GAME-BY-GAME

2022 D	<b>ENVER</b> (2-3)		TA	CKLE	ES						
Date	Opponent	P/S	UT	Α	TT	S-Yds.	I-Yds.	PD	FF	FR	
Sept 12	at Seattle					INACTIVE					
Sept 18	vs. Houston*					INACTIVE					
Sept 25	vs. San Francisco*					INACTIVE					
Oct 2	at Las Vegas					INACTIVE					
Oct 6 vs. Indianapolis		Р	0	3	3	0-0	0-0	0	0	0	
Season Totals		1/0	0	3	3	0-0	0-0	0	0	0	



## JALEN VIRGIL

WIDE RECEIVER

## 6-1 • 210 • ROOKIE • APPALACHIAN STATE

BORN: July 13, 1998, in Lawrenceville, Ga. HIGH SCHOOL: Mountain View (Ga.) High School

Acquired: College Free Agent, 2022

NFL Year: 1st • Year with Broncos: 1st

NFL GAMES PLAYED/STARTED: 0/0



## **VIRGIL AT A GLANCE:**

- A wide receiver who appeared in 61 career (13 starts) games in five seasons at Appalachian State from 2017-21.
- Recorded 98 receptions for 1,436 yards (14.7 avg.) with 11 touchdowns as well as 37 kickoff returns for 1,142 yards (30.9 avg.) with three scores.
- Named second-team All-Sun Belt as a return specialist in 2021 when he returned 25 kickoffs for 781 yards (31.2 avg.) with two scores.
- Tallied 225 yards with three scores on 22 receptions in 2020 and was named All-Sun Belt third team as a return specialist.
- Prepped at Mountain View (GA.) High School, where he totaled 41 catches for 614 yards with five touchdowns as a senior.
- · Signed by the Broncos as a college free agent in 2022.



**COLLEGE:** Jalen Virgil appeared in 61 career games (13 starts) over five seasons (2017-21) with Appalachian State, recording 98 receptions for 1,436 yards (14.7 avg.) with 11 touchdowns, and added 16 rushes for 55 yards (3.4 avg.) with one score... Also tallied 37 kick returns for 1,142 yards (31.7 avg.) with three touchdowns during his career... Selected to the All-Sun Belt second team as a return specialist and kick returner after appearing in 12 games (1 start) in 2021, collecting 15 catches for 226 yards (15.1 avg.) with one touchdown and 25 kick returns for 781 yards (31.2 avg.) with two scores... Totaled 1,006 all-purpose yards for the season and ranked seventh nationally in kickoff return average (31.2)... Named to the All-Sun Belt third team as a return specialist when he started 6-of-9 games played in 2020, posting 22 receptions for 225 yards (10.2 avg.) with three scores... Recorded 383 yards on 24 catches (16.0 avg.) with four touchdowns in 14 games played (5 starts) in 2019.

<u>PERSONAL:</u> Prepped at Mountain View High School (Lawrenceville, Ga.), where he played football and ran track... Totaled 41 catches for 614 yards with five touchdowns as a senior... Jalen Virgil was born on July 13, 1998.

#### VIRGIL'S REGUALR SEASON RECORD

				KE	CEIVII	NG.			KUSI	IING				9001	iing			
Year Club	G	S	No.	Yds.	Avg.	LG	TD	No.	Yds.	Avg.	LG	TD	TD	TDr	TDru	TDrt	2pt F	Pts.
2022 Denver	0	0	0	0	Ō	0	0	0	0	Ō	0	0	0	0	0	0	0	0
CAREER TOTALS	0	0	0	0	0	0	0	0	0	0	0	0	0	0	0	0	0	0

#### JALEN VIRGIL'S 2022 GAME-BY-GAME

2022 D	ENVER (2-3)			RECE	EIVIN	G		SCOF	RING	
Date Sept 12	Opponent at Seattle	P/S	No.		IACTIVE	LG	TD	2pt.	Pts.	
Sept 18 Sept 25	vs. Houston* vs. San Francisco*		INACTIVE INACTIVE							
Oct 2 Oct6	at Las Vegas vs. Indianapolis				IACTIVE IACTIVE					
Season T	otals	0/0	0	0	0	0	0	0	0	



## CORLISS WAITMAN

MITER

6-2 • 210 • 2ND YR. • SOUTH ALABAMA
BORN: July 21, 1995, in Ghent, Belgium
HIGH School: Milton High School, Milton, Ga

Acquired: Waivers (Pittsburgh), 2022
NFL Year: 2nd • Year with Broncos: 1st

NFL GAMES PLAYED/STARTED: 7/0



#### WAITMAN AT A GLANCE:

- A second-year player who has appeared in seven games with Pittsburgh (2021) and Denver (2022), punting 33 times for 1,561 yards (47.3 avg. / 41.2 net) with 12 punts inside the 20-yard line and four touchbacks.
- Punted 158 times for 6,740 yards (41.2 avg.) with 50 punts inside the 20-yard line, 37 punts of 50 or more yards and seven touchbacks at South Alabama.
- Named first-team All-Sun Belt Conference as a junior after recording 3,167 yards on 70 punts for a school record 45.2 average in 2017.
- Claimed off waivers by Denver from Pittsburgh on Feb. 15, 2022.
- Entered the NFL as a college free agent with Pittsburgh in 2020.

CAREER TRANSACTIONS: Signed by Pittsburgh as a college free agent 4/26/20; Waived by Pittsburgh 9/5/20; Signed by Pittsburgh (practice squad) 9/6/20; Signed by Pittsburgh 1/14/21; Waived by Pittsburgh 5/3/21; Signed by Las Vegas 7/26/21; Waived by Las Vegas 8/23/21; Signed by New England (practice squad) 11/23/21; Signed by Pittsburgh (active roster) 12/25/21; Waived by Pittsburgh 1/15/22; Claimed off waivers by Denver 2/15/22.



2022: Waitman set a franchise record for most punts inside the 20-yard line (6) and totaled 476 yards on 10 punts (47.6 avg. / 43.6 net) vs. S.F. (9/25).

2021: Waitman appeared in two games with Pittsburgh after competing on New England's practice squad, recording 7 punts for 365 yards (52.1 avg. / 42.6 net) with one punt inside the 20 and one touchback... Had two punts for 121 yards (60.5 avg. / 41.5 net) in his NFL debut at K.C. (12/26)... Punted five times for 244 yards (58.8 avg. / 43.0 net) with one punt inside the 20 vs. Cle. (1/3).


<u>COLLEGE:</u> Waitman appeared in 40 games at South Alabama, where he finished with 158 punts for 6,740 yards (42.7 avg.), 50 punts inside the 20-yard line, 37 punts of 50 or more yards and seven touchbacks... Totaled 2,792 yards on 67 punts (41.2 avg.) with 19 punts inside the 20-yard line and 15 punts of 50 or more yards during his senior season... Named first-team All-Sun Belt Conference and an honorable mention on the inaugural All-American Punter team after recording 3,167 yards on 70 punts for a school record 45.2 average in 2017... Also tallied 26 punts inside the 20-yard line and led the conference with 21 punts of 50 or more yards.

**PERSONAL:** Waitman prepped at Milton (Ga.) High School, where he was named first-team All-State as a senior after punting 43 times for a 44.0 average... Also connected on 8-of-10 field goal attempts and made 15-of-16 on extra point attempts... Lettered in football, basketball, soccer and track... Corliss Waitman was born on July 21, 1995, in Ghent, Belgium.

		V	AIT	MAN	ľS RE	GULA	R SE	ASC	ON RE	ECOF	RD
Year	Club	G	S	No.	Yds.	Avg.	Net.	TB	In 20	LG	Blk.
2021	Pittsburgh	2	0	7	365	52.1	42.6	1	1	63	0
2022	Denver	5	0	26	1,196	46.0	40.8	3	11	57	0
CARE	ER TOTALS	7	0	33	1,561	47.3	41.2	4	12	63	0

#### CORLISS WAITMAN'S 2022 GAME-BY-GAME

2022 D	ENVER (2-3)				PUI	NTING						
Date	Opponent	P/S	No.	Yds.	Avg.	Net.	TB	In 20	LG	Blk.	Opp. Ret.	Ret. Yds.
Sept 12	at Seattle	Ρ	1	36	36.0	36.0	0	1	36	0	0	0
Sept 18	vs. Houston*	Р	5	214	42.8	33.4	2	1	50	0	1	7
Sept 25	vs. San Francisco*	Ρ	10	476	47.6	43.6	0	6	57	0	5	40
Oct 2	at Las Vegas	Ρ	5	241	48.2	42.8	1	2	55	0	3	7
Oct 6	vs. Indianapolis	Р	5	229	45.8	41.4	0	1	52	0	3	22
Season 1	Season Totals			1,196	46.0	40.8	3	11	57	0	12	76



## MONTRELL WASHINGTON 2

#### **WIDE RECEIVER**

5-10 • 170 • ROOKIE • SAMFORD

Born: March 14, 1999, in Canton, Ga.

**Нідн School:** Cherokee High School, Canton, Ga.

Acquired: Draft #5 (162nd overall), 2022

NFL Year: 1st • Year with Broncos: 1st

NFL GAMES PLAYED/STARTED: 5/0

# WASHINGTON AT A GLANCE:

- A wide receiver who has appeared in five games during his rookie campaign with Denver, tallying one catch for four yards (4.0 avg.) and two rushes for 28 yards (14.0 avg.).
- Notched 11 punt returns for 143 yards (13.0 avg.) and six kickoff returns for 102 yards (17.0 avg.) in his rookie season.
- Appeared in 49 career games (30 starts) at Samford University, totaling 148 receptions for 1,883 yards (12.7 avg.) with 17 touchdowns to go along with 101 rushes for 520 yards (5.1 avg.) with eight scores.
- Collected 48 kick returns for 1,075 yards (22.4 avg.) with one touchdown and 47 punt returns for 771 yards (16.4 avg.) with four scores.
- Named a consensus FCS All-American and first-team All-SoCon in 2021 after leading the nation in all-purpose yards per game (176.2) and totaling 18 total touchdowns (9 receiving, 6 rushing, 2 punt return, 1 kick return).
- Started all seven games played in 2020, earned first and second-team All-SoCon honors as a return specialist and wide receiver, respectively, and totaled 27 catches for 406 yards (15.0 avg.) with four touchdowns and 18 punt returns for 200 yards (11.1 avg.) with one score.
- Honored with first-team All-American (return specialist) accolades in 2019, tallying 28 catches for 405 yards (14.5 avg.) with three touchdowns, 32 rushes for 191 yards (6.0 avg.) with two scores and a combined 483 kick and punt return yards with one touchdown.
- Selected by the Broncos in the fifth round (162nd overall) of the 2022 NFL Draft.



**COLLEGE:** Washington appeared in 49 career games (30 starts) at Samford University, totaling 148 receptions for 1,883 yards (12.7 avg.) with 17 touchdowns to go along with 101 rushes for 520 yards (5.1 avg.) with eight scores... Also collected 48 kick returns for 1,075 yards (22.4 avg.) with one touchdown and 47 punt returns for 771 yards (16.4 avg.) with four scores... Played in 11 games, earning consensus FCS All-American honors while being named first-team All-SoCon in 2021... Led the nation in all-purpose yards per game (176.2) and ranked second in the nation in punt return average (17.4)... Collected 60 receptions for 813 yards (13.6 avg.) with nine touchdowns and added 19 rushes for 140 yards (7.4 avg.) with six scores... Started all seven games played and earned first and second-team All-SoCon honors as a return specialist and wide receiver, respectively, tallying 406 receiving yards on 27 catches (15.0 avg.) with four touchdowns... Posted 18 punt returns for 200 yards (11.1 avg.) with two scores... Named first-team All-American by STATS and second-team All-SoCon as a return specialist as a sophomore when he nabbed 15 punt returns for 328 yards (21.9 avg.) with one score and had seven kick returns for 155 yards (22.1 avg.)

PERSONAL: Washington prepped at Cherokee High School (Canton, Ga.), where he broke the school record for single-season all-purpose yards with 2,265 as a senior... Named first-team All-County, Region and State, and was named the team's MVP and the region's offensive player of the year... Majored in Human Development & Family Science at Samford University... Montrell Washington was born on March 14, 1999, in Canton. Ga.

#### WASHINGTON'S REGUALR SEASON RECORD

.....

....

DEGENUNG

				KE	CEIVII	NG			KUSI	IING				SCUP	KING			
Year Club	G	S	No.	Yds.	Avg.	LG	TD	No.	Yds.	Avg.	LG	TD	TD	TDr	TDru	TDrt	2pt F	Pts.
2022 Denver	5	0	1	4	4.0	4	0	2	28	14.0	19	0	0	0	0	0	0	0
CAREER TOTALS	5	0	1	4	4.0	4	0	2	28	14.0	19	0	0	0	0	0	0	0



#### MONTRELL WASHINGTON'S 2022 GAME-BY-GAME

(Victories asterisked)

2022 D	ENVER (2-3)			REC	EIVIN	IG		SCOR	ING
Date	Opponent	P/S	No.	Yds.	Avg.	LG	TD	2pt.	Pts.
Sept 12	at Seattle	P	0	0	_	_	0	. 0	0
Sept 18	vs. Houston*	Р	0	0	_	_	0	0	0
Sept 25	vs. San Francisco*	Р	0	0	_	_	0	0	0
Oct 2	at Las Vegas	Р	1	4	4.0	4	0	0	0
Oct 6	vs. Indianapolis	Р	0	0	_	_	0	0	0
Season T	otals	5/0	1	4	4.0	4	0	0	0

ADDITIONAL STATISTICS: Kickoff returns — 2022 (6 for 102, 17.0 avg., 21 LG, 0 TD), TOTAL (6 for 102, 17.0 avg., 21 LG, 0 TD). Punt returns — 2022 (11 for 143, 13.0 avg., 30 LG, 0 TD), TOTAL (11 for 143, 13.0 avg., 30 LG, 0 TD).



## LUKE WATTENBERG

\_\_\_\_

CENTER

6-5 • 300 • ROOKIE • WASHINGTON

BORN: Sept. 10, 1997, in Trabuco Canyon, Calif.

HIGH SCHOOL: JSerra Catholic High School, San Juan Capistrano, Calif.

Acquired: Draft #5 (171st overall), 2022

NFL Year: 1st • Year with Broncos: 1st

NFL GAMES PLAYED/STARTED: 2/0

#### WATTENBERG AT A GLANCE:

- A center who has appeared in two games in his rookie season with Denver (2022).
- Started 48-of-54 games played at the University of Washington from 2017-21.
- Named All-Pac-12 honorable mention in 2021 after starting all 12 games played at center.
- Earned All-Pac-12 honorable mention recognition after starting at center in all four games played in 2020.
- Opened all 13 games played at left guard in 2019, helping Washington post a Top-5 Pac-12 ranking in points per game (32.0).
- Started all 14 games played in 2018, opening each contest at left guard.
- Appeared in 11 games (5 starts) as a redshirt freshman in 2017, earning Academic All-Pac-12 second team honors.
- Prepped at JSerra Catholic High School (San Juan Capistrano, Calif.), where he was named the Los Angeles Times All-Area first team, Orange County Register All-County first team and Trinity League Co-Lineman of the Year in 2015.
- Selected by the Broncos in the fifth round (171st overall) of the 2022 NFL Draft.



**COLLEGE:** Wattenberg started 48-of-54 games played at the University of Washington (2017-21)... Started all 12 games played at center in 2021, earning All-Pac-12 honorable mention accolades... Named All-Pac-12 honorable mention after starting at center in all four games played in 2020... In 2019, opened all 13 games played at left guard... Started all 14 games played at left guard in 2018.


PERSONAL: Wattenberg prepped at JSerra Catholic High School (San Juan Capistrano, Calif.), where he was named to the Los Angeles Times All-Area first team and the Orange County Register All-County first team in 2015... Selected as Trinity League Co-Lineman of the Year in 2015... Majored in civil engineering at the University of Washington... Luke Wattenberg was born on Sept. 10, 1997, in Trabuco Canyon, Calif.

#### WATTENBERG'S REGULAR SEASON RECORD

 Year
 Club
 G
 S

 2022
 Denver
 2
 0

 CAREER TOTALS
 2
 0



## **DESHAWN WILLIAMS**

### DEFENSIVE END

**6-1 • 292 • 5**TH YR. • CLEMSON BORN: Dec. 29, 1992, in Central, S.C.

HIGH SCHOOL: Daniel High School, Central, S.C.

Acquired: Free Agent, 2020

NFL YEAR: 5th • YEAR WITH BRONCOS: 4th NFL GAMES PLAYED/STARTED: 38/23



#### **WILLIAMS AT A GLANCE:**

- A fifth-year defensive lineman who has played 38 games (23 starts) with the Bengals (2016) and Broncos (2020-22).
- Competed on practice squads with Cincinnati (2015, '17), Denver (2018, '19, '20), Miami (2018) and Indianapolis (2018).
- Totaled 88 tackles (43 solo), 3.5 sacks (11 yds.), one interception (3 yds.) and five passes defensed during his career.
- Notched a career-high 39 tackles (17 solo) and added one sack (1 yd.) and two passes defensed in 15 games played (8 starts) in 2021.
- Saw action in 14 games (11 starts) with the Broncos in 2020, recording 37 tackles (20 solo), two sacks (7 yds.), one interception (1 yd.) and three passes defensed.
- Posted two tackles and a half sack (1 yd.) with Cincinnati in 2016.
- Appeared in 53 games (17 starts) at Clemson University, totaling 161 tackles, five sacks, four passes defensed, one fumble recovery and two blocked kicks.
- Joined the Broncos as a free agent on Aug. 15, 2020.
- Entered the NFL with Cincinnati as a college free agent on May 8, 2015.

CAREER TRANSACTIONS: Signed by Cincinnati as a college free agent 5/8/15; Waived by Cincinnati 9/5/15; Signed by Cincinnati (practice squad) 9/6/15; Signed by Cincinnati (active roster) 1/6/16; Waived by Cincinnati 11/26/16; Signed by Cincinnati (active roster) 11/28/16; Waived by Cincinnati 9/2/17; Signed by Cincinnati (practice squad) 9/3/17; Waived by Cincinnati 1/8/18; Signed by Denver (active roster) 1/17/18; Waived by Denver 9/11/18; Signed by Denver 9/11/18; Signed by Denver 9/11/18; Signed by Miami (practice squad) 10/16/18; Waived by Miami 10/31/18; Signed by Miami (practice squad) 11/2/18; Waived by Indianapolis (practice squad) 12/10/18; Waived by Indianapolis 4/30/19; Signed by Denver 5/13/19; Waived by Denver 8/15/20; Waived by Denver 9/5/20; Signed by Denver (practice squad) 9/6/20; Signed by Denver (active roster) 9/25/20.



2022: Williams tallied four tackles (3 solo) in the 11-10 win vs. S.F. (9/25).

2021: Williams appeared in 15 games (8 starts), recording a career-high 39 tackles (17 solo), one sack (3 yds.) and two passes defensed... Missed the final two games of the season and placed on injured reserve (elbow) on Dec. 28... Recorded four tackles (1 solo) at Cle. (10/21)... Made his first start of the season, tallying four tackles (2 solo) vs. Was. (10/31)... Registered a career-high six tackles (1 solo) and one pass defensed at K.C. (12/5)... Added one pass defensed vs. Det. (12/12)... Tied his career high with six tackles (1 solo) at L.V. (12/26).

2020: Williams played in 14 games (11 starts) for the Broncos, totaling 37 tackles (20 solo), two sacks (7 yds.), one interception (1 yd.), and three passes defensed... Played in his first game in four seasons vs. T.B. (9/27), contributing two tackles (1 solo) and one pass defensed... Posted four tackles (1 solo) vs. NYJ (10/1)... Collected his first career interception in his first career start at N.E. (10/18), becoming the 19th player in franchise history and second defensive lineman to accomplish that feat... Registered career-high five tackles (4 solo) at Atl. (11/18)... Led the team in sacks and recorded his first career game with two full sacks (7 yds.) vs. Mia. (11/22)... Tied career-high with five tackles (3 solo) vs. Buf. (12/19).

2019: Williams competed in training camp with Denver before being waived on Aug. 31.

**2018**: Williams competed on practice squads with Denver, Miami and Indianapolis after spending training camp with the Broncos.

**2017:** Williams spent the season competing on Cincinnati's practice squad.

2016; Williams played four games with Cincinnati, posting two tackles (1 solo) an a half sack (1 yd.)... Made his NFL debut vs. Phi. (12/4).

2015: Williams, who entered the NFL as a college free agent with Cincinnati on May 8, spent his rookie season on the club's practice squad.

**COLLEGE:** Williams started 17-of-53 games played at Clemson University, amassing 161 tackles, five sacks, four passes defensed, one fumble recovery and two blocked kicks... Posted 54 tackles and three sacks during his senior season... Amassed 37 tackles and recovered one fumble as a junior... Notched 50 tackles, two sacks, one pass defensed and one blocked kick as a sophomore.

PERSONAL: Williams attended Daniel High School in Central, S.C., where he registered 106 tackles, seven sacks, three passes defensed and one interception as a senior... His first name is pronounced dee-SHAWN... DeShawn (pronounced: dee-SHAWN) Williams was born on Dec. 29, 1992 in Central, S.C.

	WILLIAMS' REGULAR SEASON RECORD														
Year	Club	G	S	UT	Α	TT	S-Yds.	I-Yds.	PD	FF	FR	TD-Int.	TD-FR	S	Pts.
2016	Cincinnati	4	0	1	1	2	0.5-1	0-0	0	0	0	0	0	0	0
2020	Denver	14	11	20	17	37	2-7	1-1	3	0	0	0	0	0	0
2021	Denver	15	8	17	22	39	1-3	0-0	2	0	0	0	0	0	0
2022	Denver	5	4	5	5	10	0-0	0-0	0	0	0	0	0	0	0
CARE	R TOTALS	38	23	43	45	88	3.5-11	1-1	5	0	0	0	0	0	0

#### **DESHAWN WILLIAMS' 2022 GAME-BY-GAME**

2022 D	<b>ENVER</b> (2-3)		TA	CKLE	S						
Date	Opponent	P/S	UT	Α	TT	S-Yds.	I-Yds.	PD	FF	FR	
Sept 12	at Seattle	S	0	3	3	0-0	0-0	0	0	0	
Sept 18	Sept 18 vs. Houston*		0	1	1	0-0	0-0	0	0	0	
Sept 25	vs. San Francisco*	S	3	1	4	0-0	0-0	0	0	0	
Oct 2	at Las Vegas	Р	1	0	1	0-0	0-0	0	0	0	
Oct 6			1	0	1	0-0	0-0	0	0	0	
Season 1	otals	5/4	5	5	10	0-0	0-0	0	0	0	



## K'WAUN WILLIAMS

CORNERBACK

5-9 • 185 • 8TH YR. • PITTSBURGH

BORN: July 12, 1991, in Paterson, N.J.

HIGH SCHOOL: Saint Joseph Regional High School, Montvale, N.J.

Acquired: Unrestricted Free Agent (S.F.), 2022

NFL YEAR: 8th • YEAR WITH BRONCOS: 1st

NFL GAMES PLAYED/STARTED: 96/49 • POSTSEASON GP/GS: 6/3

#### **WILLIAMS AT A GLANCE:**

- An eighth-year cornerback from the University of Pittsburgh who has appeared in 96 career regular-season games (49 starts) and six postseason contests (3 starts) with Cleveland (2014-15), San Francisco (2017-21) and Denver (2022).
- Recorded 314 tackles (242 solo), eight sacks (63.5 yds.), four interceptions (84 yds.), 28 passes defensed, 11 forced fumbles and three fumble recoveries during his career.
- Notched 23 tackles (20 solo), one sack (10 yds.), one interception, four passes defensed and one forced fumble in six postseason games (2019, '21) with the 49ers.
- Appeared in 14 games (8 starts) for San Francisco in 2021, posting 52 tackles (40 solo), one sack (14 yds.), one interception (4 yds.), four passes defensed and one forced fumble.
- Tallied 22 tackles (17 solo), two sacks (15 yds.), four passes defensed and one forced fumble in eight games played (4 starts) in 2020.
- Collected 51 tackles (35 solo), one sack (10.5 yds.), career-high two interceptions (53 yds.), two passes defensed and career-high four forced fumbles in 15 games played (8 starts) in 2019.
- Started 11-of-14 games played in 2018, recording 45 tackles (40 solo) and two passes defensed.
- Totaled career-high 54 tackles (42 solo), one sack (3 yds.), one interception (27 yds.), five passes defensed, two forced fumbles and one fumble recovery in 14 games played (5 starts) in 2017.
- Played 13 games (6 starts) for Cleveland in 2015, nabbing 38 tackles (30 solo), one sack (8 yds.), three forced fumbles and career-high two fumble recoveries.
- Registered career-high eight passes defensed and added 31 tackles (23 solo) and one sack (6 yds.) in 13 games played (4 starts) during his rookie campaign.
- Appeared in 48 collegiate games over four seasons (2010-13) with the Panthers, tallying 161 tackles (128 solo), one half sack (2 yds.), seven interceptions (5 yds.), 17 passes defensed, three forced fumbles and one fumble recovery.
- Signed by the Broncos as an unrestricted free agent (S.F.) on March 23, 2022.
- Entered the NFL with Cleveland as a college free agent on May 20, 2014.

CAREER TRANSACTIONS: Signed by Cleveland as a college free agent 5/20/14; Waived by Cleveland 8/29/16; Claimed off waivers by Chicago 8/30/16; Waived by Chicago 9/1/16; Signed by San Francisco 2/22/17; Re-Signed by San Francisco 9/29/17; Re-Signed by San Francisco 3/24/21; Signed by Denver 3/23/22.



2022: Williams tallied five tackles (2 solo) in the 11-10 win vs. S.F. (9/25)... Posted his eighth-career sack after taking down QB Derek Carr at L.V. (10/2).

2021: Williams appeared in 14 games (8 starts) with San Francisco, posting 52 tackles (40 solo), four passes defensed, one interception for four yards, one sack and one forced fumble... Also recorded eight tackles (seven solo), four passes defensed and one interception in three playoff games (2 starts)... Registered seven tackles (4 solo) and two tackles for loss in a win at Chi. (10/31)... Totaled four tackles (2 solo) and one pass defensed at Jac. (11/21)... Tallied five tackles (4 solo) along with one interception for four yards, one forced fumble and one pass defensed at Sea. (12/5)... Made seven tackles (5 solo), including one sack for 14 yards, and also notched one tackle for loss at Cin. (12/12)... Picked-off Cowboys' QB Dak Prescott and also totaled two solo tackles and one passes defensed in San Francisco's NFC Wild Card win at Dal. (1/16)... Produced two passes defensed and three solo tackles in the NFC Divisional Game win at G.B. (1/22).

**2020:** Williams played in eight games (4 starts) with San Francisco, totaling 22 tackles (17 solo), career highs of four passes defensed and two sacks along with one forced fumble... Registered five tackles (3 solo) and one pass defensed at NYG (9/27)... Posted an eight-yard sack along with two tackles for loss at Sea. (11/1)... Tallied six tackles (5 solo), one sack, one pass defensed and one forced fumble at Ari. (12/26).

2019: Williams started in eight of the 15 games he appeared in for San Francisco, racking up 51 tackles (35 solo), a team-high four forced fumbles, a career-high two interceptions, two passes defensed and one sack... Also totaled 15 tackles (13 solo), one sack and one forced fumble in three postseason games (1 start), helping the 49ers reach Super Bowl LIV... Notched seven tackles (3 solo) at Cin. (9/15)... Registered a four-yard

#### WILLIAMS AMONG NFL CB'S IN FORCED FUMBLES SINCE 2014

	Player	Team	Years	<b>Fumble Forced</b>
1.	Josh Norman	Car./Was./Buf./S.F.	2014-21	20
2.	Marlon Humphrey	Bal.	2017-22	12
3.	K'Waun Williams	Cle. / S.F./ Den.	2014-22	11
	Marcus Peters	Bal.	2015-22	11
5.	Bashaud Breeland	Was./G.B./K.C./Min.	2014-21	10

interception along with one pass defensed and two tackles (1 solo) vs. Pit. (9/22)... Had a 49-yard interception with 1 pass defensed, two assisted tackles and 0.5 sacks vs. Cle. (10/7)... Posted career highs of nine tackles (6 solo) and two forced fumbles along with 0.5 sacks vs. Sea. (11/11)... Forced a fumble and made five tackles (4 solo) at LAR (12/21)... Totaled seven unassisted tackles, including one sack, and forced a fumble in the NFC Championship Game vs. G.B. (1/19)... Had six tackles (5 solo) in Super Bowl LIV vs. K.C. (2/2).

**2018**: Williams played in 14 games (11 starts), tallying 45 tackles (40 solo) and two passes defensed with San Francisco... Notched three unassisted tackles and one pass defensed at Min. (9/9)... Totaled six unassisted tackles at LAC (9/30)... Made five unassisted tackles and one tackle for loss vs. NYG (11/12)... Had five tackles (3 solo) vs. Chi. (12/23)... Produced five tackles (4 solo) at LAR (12/30).

2017: Williams appeared in 14 games (5 starts), posting a career-high 54 tackles (42 solo) along with five passes defensed, a team-high-tying two forced fumbles, one interception, one fumble recovery and one sack in his first season with San Francisco... Tallied six tackles (4 solo) and two passes defensed at Sea. (9/17)... notched seven tackles (6 solo) vs. LAR (10/1)... Produced eight tackles (5 solo) at Ari. (10/1)... Forced a fumble and also made four tackles (3 solo) at Ind. (10/8)... Had a forced fumble for the second consecutive game and also registered five solo tackles at Was. (10/15)... Recorded his first career interception and also broke up two passes and had five tackles (3 solo) vs. Jac. (12/24)... Recorded four tackles (3 solo) and a pass defensed at LAR (12/31).

2015: Williams produced a career-high two fumble recoveries along with 38 tackles (30 solo), a team-high three forced fumbles, two passes defensed and one sack in 13 games (6 starts) with Cleveland... Recorded his first career forced fumble along with two assisted tackles at Bal. (10/11)... Notched the first fumble recovery of his career and set a career-high two forced fumbles along with two passes defensed and three tackles (2 solo) vs. Ari. (11/1)... Made five solo tackles and recovered a fumble at Pit. (11/15)... Had four tackles (3 solo) and broke up a pass at K.C. (12/27).

2014: Williams played in 13 games (4 starts) in his rookie season with Cleveland, recording a career-high eight passes defensed along with 31 tackles (23 solo) and one sack... Recorded his first-career pass defensed and sack along with six solo tackles at Ten. (10/5)... Set a career-high two passes defensed vs. Pit. (10/12)... Registered two passes defensed and four tackles (1 solo) at Cin. (11/6)... Made seven tackles (4 solo) and broke up a pass vs. Hou. (11/16).

**COLLEGE:** Williams attended the University of Pittsburgh, totaling 161 tackles, 17 passes defensed, 11.5 tackles for loss, seven interceptions and one fumble recovery in 48 games (38 starts)... Started all 13 games as a senior in 2013 and led the team with seven passes defensed while ranking second on the team with two interceptions... Also added 36 tackles (30 solo) and four tackles for loss... As a sophomore, started all 13 games he appeared in and posted a career-high 64 tackles (49 solo) along with six passes defensed, five tackles for loss. one interception. one fumble recovery and 0.5 sacks.

PERSONAL: Williams prepped at St. Joseph Regional (N.J.) High School, where he played running back, receiver and cornerback... Named All-New Jersey, All-New Jersey Non-Public and All-Bergen County... Helped lead the team to back-to-back state championships in his junior and senior seasons... As a senior, registered 32 tackles, two interceptions, two fumble recoveries and scored eight touchdowns... Also notched 243 yards on 33 carried (7.4 avg.) and 16 catches for 231 yards (14.4 avg.)... K'Waun (pronounced: kay-WAUN) Williams was born on July 12, 1991 in Paterson, N.J.

#### WILLIAMS AMONG NFL CB'S IN SACKS SINCE 2014

	Player	Team	Years	Sacks	Sack Yds.
1.	Mike Hilton	Pit. / Cin.	2017-22	9.5	75
2.	Desmond King II	LAC / Ten. / Hou.	2017-22	8.5	27
	Jourdan Lewis	Dal.	2017-22	8.5	46.5
4.	K'Waun Williams	Cle. / S.F./ Den.	2014-22	8	63.5
5.	Kenny Moore	Ind.	2017-22	7	40

#### WILLIAMS' REGULAR SEASON RECORD

Year	Club	G	S	UT	Α	TT	S-Yds.	I-Yds.	PD	FF	FR	TD-Int.	TD-FR	S	Pts.
2014	Cleveland	13	4	23	8	31	1-6	0-0	8	0	0	0	0	0	0
2015	Cleveland	13	6	30	8	38	1-8	0-0	2	3	2	0	0	0	0
2017	San Francisco	14	5	42	12	54	1-3	1-27	5	2	1	0	0	0	0
2018	San Francisco	14	11	40	5	45	0-0	0-0	2	0	0	0	0	0	0
2019	San Francisco	15	8	35	16	51	1-10.5	2-53	2	4	0	0	0	0	0
2020	San Francisco	8 (	4	17	5	22	2-15	0-0	4	1	0	0	0	0	0
2021	San Francisco	14	8	40	12	52	1-14	1-4	4	- 1	0	0	0	0	0
2022	Denver	5	3	15	6	21	1-7	0-0	1	0	0	0	0	0	0
CAREE	R TOTALS	96	49	242	72	314	8-63.5	4-84	28	11	3	0	0	0	0

ADDITIONAL STATISTICS: Special-teams tackles — 2014 (7), 2015 (1), TOTAL (8).



	WILLIAMS' POSTSEASON RECORD														
Year Club	G	S	UT	Α	TT	S-Yds.	I-Yds.	PD	FF	FR	TD-Int.	TD-FR	S	Pts.	
2019 San Francisco	3	1	13	2	15	1-10	0-0	0	1	0	0	0	0	0	
2021 San Francisco	3	2	7	1	8	0-0	1-0	4	0	0	0	0	0	0	
CAREER TOTALS	6	3	20	3	23	1-10	1-0	4	- 1	0	0	0	0	0	


#### WILLIAMS' SINGLE-GAME HIGHS

(Postseason in parentheses)

Tackles — 9, vs. Seattle, 11/11/19 (7, vs. Green Bay, 1/19/20). Interceptions — 1, 4x, last at Seattle, 12/5/21 (1, at Dallas, 1/16/22). Sacks — 1, 7x, last: at Las Vegas, 10/2/22 (1, vs. Green Bay, 1/19/20). Sack yards — 14, at Cincinnati, 12/12/21 (10, vs. Green Bay, 1/19/20). Interception return yards — 49, vs. Cleveland, 10/7/19 (0, at Dallas, 1/16/22). Passes Defensed — 2, 4x, last vs. Jacksonville, 12/24/17 (2, at Green Bay, 1/22/22). Forced Fumbles — 2, twice, last vs. Seattle, 11/11/19 (1, vs. Green Bay, 1/19/20). Fumble Recoveries — 1, 3x, last at L.A. Rams, 12/31/17 (none).

### K'WAUN WILLIAMS' 2022 GAME-BY-GAME

2022 D	<b>ENVER</b> (2-3)		T⊿	CKLE	ES						
Date	Opponent	P/S	UT	Α	TT	S-Yds.	I-Yds.	PD	FF	FR	
Sept 12	at Seattle	Р	2	0	2	0-0	0-0	0	0	0	
Sept 18			3	1	4	0-0	0-0	0	0	0	
Sept 25	vs. San Francisco*	S	2	3	5	0-0	0-0	0	0	0	
Oct 2	at Las Vegas	S	5	0	5	1-7	0-0	0	0	0	
Oct 6 vs. Indianapolis		S	3	2	5	0-0	0-0	1	0	0	
Season 1	otals	5/3	15	6	21	1-7	0-0	1	0	0	



## RUSSELL WILSON

QUARTERBACK

3's TROPHY CASE

All-Pro (Second Team) . . . . . . . . 2019

**Pro Bowls (9)** . . . . . . . . 2012-15, '17-21

Pro Bowl MVP . . . . . . . . . . . . . . . . . 2015

Walter Payton Man of the Year . . . . 2020

5-11 • 215 • 11th Yr. • Wisconsin

BORN: Nov. 29, 1988, in Cincinnati

HIGH SCHOOL: Collegiate School, Richmond, Va.

Acquired: Trade (Sea.), 2022

NFL YEAR: 11th . YEAR WITH BRONCOS: 1st

NFL GAMES PLAYED/STARTED: 163/163 • POSTSEASON GP/GS: 16/16



#### WILSON AT A GLANCE:

- A nine-time Pro Bowl quarterback from the University of Wisconsin who started all 163 regular-season games and 16 postseason contests with Seattle (2012-21) and Denver (2022).
- Completed 3,180-of-4,905 passes (64.8%) for 38,313 yards with 296 touchdowns and 90 interceptions (101.1 rtg) during his first 11 NFL seasons.
- Tallied 863 rushes for 4,762 yards (5.5 avg.) with 24 touchdowns and five receptions for 21 yards (4.2 avg.) with one score in his career.
- Recognized as the lone quarterback in NFL history to accumulate 35,000+ passing yards and 4,500 or more rushing yards for his career.
- Started all 16 postseasons games in his career, completing 275-of-451 passes (61.0%) for 3,786 yards with 25 touchdowns and 12 interceptions (95.3 rtg).
- Posted Top-10 rankings in touchdown passes (296—3rd), passer rating (101.1—4th), completions (3,180—5th) and passing yds. (38,313—5th) among active quarterbacks since 2012.
- Collected 107 regular-season wins since 2012, ranking him first among active guarterbacks.
- Amassed a 100 or higher passer rating in seven of his 10 seasons and is one of four quarterbacks (Patrick Mahomes, K.C.; DeShaun Watson, Hou.; Aaron Rodgers, G.B.) to have a career passer rating of 100 or higher.
- Registered eight 3,000-yard, 25-passing touchdown seasons and has four 30-touchdown, 100-passer rating seasons.
- Opened all 14 games played with Seattle in 2021, completing 259-of-400 passes (64.8%) for 3,113 yards with 25 touchdowns and six interceptions (103.1 rtg).
- Posted career highs in completions (384), completion percentage (68.8), passing yards (4,212) and touchdowns (40) in 2020.
- Nabbed his third career 4,000-yard passing season (4,110), threw a career-low five interceptions (5) and had 31 touchdowns (106.3 rtg) in 2019.
- Totaled a career-high 110.9 passer rating in 2018, and completed 280-of-427 passes (65.6%) for 3.448 yards with 35 touchdowns and seven interceptions.
- Completed 339-of-553 passes (61.3%) for 3,983 yards with 34 touchdowns and 11 interceptions (95.4 rtg) in 2017.
- Recorded a career-high 4,219 passing yards in 2016 to go along with 21 touchdowns and 11 interceptions (92.6 rtg).
- Became the first Seahawks quarterback to lead the NFL in passer rating (110.1) and was first quarterback in NFL history to pass for 4,000+ yards (4,024), rush for 500+ yards (553) and have 30 or more touchdown passes in 2015.
- Registered a career highs in rushes (118), rushing yards (849) and rushing touchdowns (6) in 2014 while completing 285-of-452 passes (63.1%) for 3,475 yards with 20 scores and seven interceptions (95.0 rtg).
- Completed 18-of-25 passes (72.0%) for 206 yards with two touchdowns and became the third-youngest quarterback in NFL history to win the Super Bowl, leading Seattle to a 43-8 win over Denver in Super Bowl XLVIII.
- Started all 16 games in his second season, completing 257-of-407 passes (63.1%) for 3,357 yards with 26 touchdowns and nine interceptions (101.2 rtg).
- Tied Pro Football Hall of Fame guarterback Peyton Manning's 1998 record for most touch-



down passes by a rookie (26) in 2012, and became the first rookie in NFL history to lead his team to an undefeated home record.

- Appeared in 51 games over four seasons at North Carolina (2008-10) and Wisconsin (2011), completing 907-of-1,489 passes (60.9%) for 11,720 yards with 109 touchdowns and 30 interceptions (147.2 rtg).
- Acquired by Denver via trade (Sea.) on March 8, 2022.
- Selected by the Seahawks in the third round (75th overall) of the 2012 NFL Draft.
   CAREER TRANSACTIONS: Signed by Seattle as a draft choice 5/7/12; Traded to Denver 3/16/22.



**2022**: Wilson completed 29-of-42 (69.0%) passes for 340 yards with one score in his Broncos debut at Sea. (9/12)... Wilson completed the most passes by a quarterback making his Broncos debut in team history and had the second-most passing yards among that group... Tied former NFL QB Carson Palmer for the 14th-most touchdown passes in NFL history after hitting TE Eric Saubert for the game-winning score vs. Hou. (9/18).

2021: Wilson started all 14 games played for Seattle in 2021, totaling 3,113 yards while completing 259-of-400 passes (64.8%) with 25 touchdowns and six interceptions (103.1 rtg)... Rushed 43 times for 183 yards (4.3 avg.) with two scores... Completed at least 70 percent of his passes in each of the first three games of the season... Completed 18-of-23 passes (78.3%) for 254 yards with a season-high four touchdowns and zero interceptions (152.3 rtg) at Ind. (9/12)... Threw for a season-high 343 yards and completed 22-of-31 passes (71.0 %) with two touchdowns and zero interceptions (128.8 rtg) vs. Ten. (9/19)... Set season highs in completions (30) and completion percentage (81.1) vs. S.F. (12/5)... Tied season high with four touchdown passes and posted a 133.0 passer rating vs. Det. (1/2).

2020: Wilson collected his fourth 4,000-yard passing season (4,212) and set single-season career highs in completions (384), completion percentage (68.8) and touchdown passes (40)... Broke his own single-season club record for touchdowns, completions and completion percentage, while leading and offense to a franchise-record 459 points... Rushed 83 times for 513 yards (6.2 avg.) with two scores... Completed 31-of-35 passes (88.6%) for 322 yards with four touchdowns and zero interceptions (season-high 143.1 rtg) at Atl. (9/13)... Became the second quarterback in NFL history to record 30,000 passing yards and 4,000 rushing yards, while becoming just the fifth quarterback to reach 4,000 rushing yards... His 88.6 completion percentage at Atl. was the third-highest in NFL history (min. 30 att.)... Passed for a career-high-tying five touchdowns in consecutive weeks (Weeks 2-3), becoming the first Seahawks player and fifth NFL player to accomplish that feat... Became the fourth-fastest quarterback to 100 combined wins (reg. + postseason) after defeating Minnesota in Week 5... Tallied a career-high 33 completions and threw for 388 yards at Ari. (10/25)... Completed 28-of-41 passes for a season-high 390 yards with two touchdowns and two interceptions (94.6 rtg) at Buf. (11/8).

**2019**: Wilson posted his third 4,000-yard passing season and completed 341-of-516 passes (66.1%) for 4,110 yards with 31 touchdowns and a career-low five interceptions (106.5 rtg)... Rushed 75 times for 342 yards (4.6 avg.) with three scores... Joined Pro Football Hall of Fame QB Peyton Manning as the only quarter-backs in NFL history to pass for at least 3,000 yards and 20 touchdowns in each of their first eight seasons... Totaled a passer rating of 130 or higher in each of the first two games of the seasons... Set season highs in completions (32) and passing yards (406) and added two rushing scores vs. N.O. (9/22)... Completed 17-of-23 passes for 268 yards with four touchdowns and zero interceptions (season-high 151.8 rtg) vs. L.A. Rams... Posted 131.7 passer rating after completing 14-of-20 passes (70.0%) for 182 yards with two touchdowns and zero interceptions at Atl. (10/27)... Tied career high with five passing touchdowns and registered a 133.7 passer rating vs. T.B. (11/3)... Completed 20-of-26 passes (76.9%) for 286 yards with two touchdowns and zero interceptions (137.7 rtg) at Car. (12/15).

**2018**: Wilson completed 280-of-427 passes (65.6%) for 3,448 yards with 35 touchdowns and seven interceptions... Tallied a single-season career-high 110.9 passer rating... Rushed 67 times for 376 yards (5.6 avg.)... Pushed his passing touchdown total to 196 which was the most in club history and the third most in a quarterback's first seven seasons... Had 10 games with a passer rating of 100 or higher, including a career-high 158.3 passer rating at Det. (10/28).

2017: Wilson completed 339-of-553 passes (61.3%) for 3,983 yards with 34 touchdowns and 11 interceptions (95.4 rtg)... Rushed 95 times for 586 yards (6.2 avg.) with three scores... Led the NFL and tied his then franchise record with 34 touchdowns... Threw 19 touchdown passes in the fourth quarter which set an NFL record... Became the first quarterback in NFL history with at least 30 touchdowns and 500 rushing yards in multiple seasons... Threw for a career high 452 yards with four touchdowns and one interception (season-high 123.2 rtg) vs. Hou. (10/29).

#### WILSON'S PASSING OFFENSE AMONG NFL QB'S GAMES WITH 100+ PASSER RATING SINCE 2012 Player Team Years **Total Games** 1. Russell Wilson Sea. / Den. 2012-22 2. Aaron Rodgers G.B. 2012-22 79 N.E. / T.B. 2012-22 Tom Brady 78 4. Drew Brees N.O. 2012-20

#### WILSON AMONG BEST DUAL THREAT QBs In NFL HISTORY

QBs WITH 30,000 PASS YDS. & 4,000 RUSH YDS., NFL HISTORY Pass Yds. Rush Yds. Player Team Russell Wilson 2012-22 Sea. / Den. 38,313 2. Steve Young T.B. / S.F. 1985-99 33,124 4,239 3. Cam Newton Car. / N.E. 2011-21 32,382 5,628

TOTAL GAMES WITH 300+ YDS. PASSING, 50+ YDS. RUSHING Team Years 1985-99 1. Steve Young 2018-22 2. Josh Allen Buf. 5 3. Russell Wilson Sea. / Den. 2012-22 4 Atl. / Phi. / NYJ / Pit. 4 Michael Vick 2001-15 3 5. Cam Newton Car. / N.E. 2011-21

**2016**: Wilson completed 353-of-546 passes (64.7%) for a single-season career-high 4,219 yards with 21 touchdowns and 11 interceptions (92.6 rtg)... Rushed 72 times for 259 yards (3.6 avg.) with one score... Completed 23-of-32 passes (71.9%) for 309 yards with three touchdowns and zero interceptions (133.5 rtg) at N.Y. Jets (10/2)... Recorded a season-high 137.0 passer rating after completing 20-of-26 passes (76.9%) for 282 yards with two touchdowns and zero interceptions vs. Buf. (11/7)... Completed 25-of-37 passes (67.6%) for 348 yards with three touchdowns and zero interceptions (124.6 rtg) at N.E. (11/13)... Registered season highs in completions (29) and passing yards (350) and nabbed a 117.8 passer rating vs. Ari. (12/24).

2015: Wilson posted the first 4,000-yard passing season of his career, completing 329-of-483 passes (68.1%) for 4,024 yards with 34 touchdowns and eight interceptions (110.1 rtg)... Became the first Seahawks quarterback to lead the NFL in passer rating (110.1)... Registered his first career 4,000-yard passing, 500-yard rushing season and was the first quarterback in NFL history to post totals of at least 4,000 yards passing, 500 yards rushing and 30 passing touchdowns... Completed a season-high 32 passes in the season opener at Stl. (9/13)... Completed 20-of-26 passes (76.9%) for 286 yards with one touchdown and zero interceptions (125.0 rtg) vs. Det. (10/5)... Totaled a passer rating of 125 or higher in Weeks 11-15... Completed 24-of-29 passes (season-high 82.8%) for 260 yards with three touchdowns and zero interceptions (138.5 rtg) vs. S.F. (11/22)... Recorded a season-high 147.5 passer rating after completing 21-of-30 passes (70.0%) for a season-high 345 yards with a career-high-tying five touchdowns and zero interceptions vs. Pit. (11/29)... Completed 21-of-27 passes (77.8%) for 274 yards with three touchdowns and zero interceptions (146.0 rtg) at Min. (12/6)... Tied career high with five passing touchdowns and completed 23-of-32 passes (71.9%) for 292 yards (139.6%) at Bal. (12/13)... Completed 21-of-30 passes (70.0%) for 249 yards with three touchdowns and zero interceptions (128.3 rtg) at Cle. (12/20).

2014: Wilson threw for 3,475 yards, completing 285-of-452 passes (63.1%) with 20 touchdowns and seven interceptions (95.0 rtg)... Set single-season career highs in rushes (118), rushing yards (849) and rushing touchdowns (six)... Completed 41-of-72 passes (56.9%) for 724 yards with six touchdowns and five interceptions (90.3 rtg) en route to his second consecutive Super Bowl appearance.

2013: Wilson completed 257-of-407 passes (63.1%) for 3,357 yards with 26 touchdowns and nine interceptions (101.2 rtg)... Posted 100.0 or higher passer rating in nine of the 16 games and threw for 300 or more yards on two occasions... Passed for 524 yards with three touchdowns and zero interceptions (101.6 rtg) on 43-of-68 passing (63.2%) in three playoff games... Became the third youngest quarterback in NFL history to win a Super Bowl, completing 18-of-25 passes (72.0%) for 206 yards with two touchdowns (123.1 rtg) in a 43-8 victory over the Broncos in Super Bowl XLVIII.

2012: Selected by Seattle in the third round (75th overall) of the 2012 NFL Draft, Wilson started all 16 games during his rookie season, completing 252-of-393 passes (64.1%) for 3,118 yards with 26 touchdowns and 10 interceptions (100.0 rtg)... Rushed 94 times for 489 yards (5.2 avg.) with four scores... Tied Pro Football Hall of Fame QB Peyton Manning's 1998 record for most touchdown passes by a rookie (26)... Became the first rookie in NFL history to lead his team to an undefeated home record... Set a club record with a 100.0 passer rating which was the second best by an NFL rookie QB... Posted a 64.1% completion percentage which ranked third all time among rookie QBs.

COLLEGE: Wilson started 50 consecutive games, completing 907-of-1,489 passes (60.9%) for 11,720 yards with 109 touchdowns and 30 interceptions (147.2 rtg.)... Established an NCAA FBS record after throwing 379 consecutive passes without an interception... Rushed 441 times for 1,421 yards (3.2 avg.) with 23 scores... Became the fifth player in NCAA FBS history to record totals of at least 5,000 passing yards and 1,000 rushing yards during his career... Played 36 games at North Carolina State (2008-10), completing 682-of-1,180 pass-

#### WILSON AMONG THE TOP QB'S TOTAL PASSING TOUCHDOWNS SINCE 2012 **Passing TDs** Player Team Years Tom Brady N.E. / T.B 2012-21 Aaron Rodgers G.B. 2012-21 325 3. Russell Wilson Sea. / Den. 2012-21 296 4. Drew Brees N.O. 2012-20 290 5. Matt Ryan Atl. / Ind. 2012-21 277

#### WILSON A LEADER IN TOTAL OFFENSE

TOTAL OFFENSE SINCE 2012, ALL NFL PLAYERS Player Years 2012-22 **Passing** Rushing **Total Offense** Sacks Matt Ryan Atl. / Ind. 46,873 1,123 2,621 45,375 Tom Brady N.E. / T.B. 2012-22 45,950 401 1,755 44.596 3. Matthew Stafford Det. / LAR 2012-22 43,478 1,054 2,425 42,107 4. Russell Wilson Sea. / Den. 2012-22 38.313 4.762 2.937 40.138 2,404 2,198 Aaron Rodgers G.B. 2012-22 39,151 38,945

es (57.8%) for 8,545 yards with 76 touchdowns and 25 interceptions... Posted 362 rushes for 1,083 yards (2.9 avg.) with 17 scores over his three seasons with the Wolfpack... Completed 225-of-309 passes (72.8%) for 3,175 yards with 33 touchdowns and four interceptions, and carried the ball 79 times for 338 yards (4.2 avg.) with six scores in his lone season at Wisconsin (2011).

PERSONAL: Wilson was honored with the 2022 Bart Starr Award which is given annually to an NFL player who best exemplifies outstanding character and leadership in the home, on the field, and in the community... Started the Why Not You Foundation and Why Not You Academy, a nonprofit high school dedicated to fighting poverty through education... Selected as the 2020 Walter Payton NFL Man of the Year which honors a player's volunteer and charity work, as well as his excellence on the field... Attended Collegiate School (Richmond, Va.), playing football and baseball... Earned all state, all-region and all-district honors, and was named the 2005 Richmond Times-Dispatch Player of the Year as a junior... Led Collegiate School to an 11-0 record and a state title as a junior after throwing for 3,287 yards and 40 touchdowns, and rushing for 634 yards and 15 scores... Passed for 3,009 yards with 34 touchdowns as a senior, earning all-state, all-conference and conference player of the year accolades... Selected by the Colorado Rockies in the fourth round of the 2010 Major League Baseball Draft after playing shortstop and batting .467 as a high school senior... Russell Wilson was born on Nov. 29, 1988, in Cincinnati, Ohio.

#### WILSON'S CAREER GAME-WINNING DRIVES IN 4TH QTR. OR OT (37)

Date	Opponent	Down/Tied	Won	Game-Winning Play	Time Left	Drive/T.O.P.	Wilson Drive Stats
9/24/12	vs. Green Bay	12-7	14-12	24t pass to Tate	0:00	6-46/0:46	2-6-46
10/14/12	vs. New England	17-23	24-17	46t pass to Rice	1:27	4-57/1:20	1-2-46
12/2/12	at Chicago	17-17	23-17	13t pass to Rice	_	12-80/7:27	3-3-38
12/30/12	vs. St. Louis	13-13	20-13	1t run by Wilson	1:45	10-90/3:32	2-2-48
1/6/13	at Washington	13-14	24-14	27t run by Lynch	7:20	8-79/3:45	2-4-29
9/8/13	at Carolina	6-7	12-7	43t pass to Kearse	10:21	6-74/2:45	3-4-60
9/29/13	at Houston	20-20	23-20	Hauschka 45 FG	_	8-42/3:27	1-2-7
10/13/13	vs. Tennessee	10-10	20-13	Hauschka 29 FG	11:26	7-69/3:37	1-1-55
11/3/13	vs. Tampa Bay	24-24	27-24	Hauschka 27 FG	_	9-51/4:53	1-1-10
1/19/14	vs. San Francisco	13-17	23-17	35t pass to Kearse	13:52	8-62/4:03	3-5-63
9/21/14	vs. Denver	20-20	26-20	6t run by Lynch	_	13-80/5:46	4-6-35
10/26/14	at Carolina	6-9	13-9	23t pass to L. Wilson	0:53	9-80/3:50	4-4-53
11/9/14	vs. N.Y. Giants	17-17	38-17	3t run by Lynch	12:51	7-58/2:52	1-2-11
12/28/14	vs. St. Louis	6-6	20-6	9t run by Lynch	12:12	6-54/2:44	2-3-38
1/18/15	vs. Green Bay	22-22	28-22	35t pass to Kearse	_	6-87/3:19	3-3-80
11/1/15	at Dallas	10-12	13-12	Hauschka 24 FG	1:10	17-79/5:35	5-7-53
11/29/15	vs. Pittsburgh	26-27	39-30	30t pass to Baldwin	8:20	6-73/3:28	3-3-59
1/10/16	at Minnesota	7-9	10-9	Hauschka 46 FG	8:09	7-12/2:33	1-4-8
9/11/16	vs. Miami	6-10	12-10	2t pass to Baldwin	0:35	14-75/3:37	6-9-55
10/16/16	vs. Atlanta	17-24	26-24	Hauschka 44 FG	2:02	7-24/1:51	2-4-17
11/13/16	at New England	22-24	31-24	Hauschka 23 FG	8:59	8-58/4:04	3-4-58
9/17/17	vs. San Francisco	6-9	12-9	9t pass to Richardson	7:13	10-82/4:30	3-5-23
10/29/17	vs. Houston	34-38	41-38	18t pass to Graham	0:26	3-80/1:18	3-3-85
9/30/18	at Arizona	17-17	20-17	Janikowski 52 FG	0:04	7-31/1:50	2-3-15
11/15/18	vs. Green Bay	20-24	27-24	15t pass to Dickerson	5:11	7-75/3:15	4-5-73
11/25/18	at Carolina	20-27	30-27	Janikowski 31 FG	0:04	7-45/1:40	2-4-48
9/8/19	vs. Cincinnati	14-17	21-20	44t pass to Lockett	15:00	4-64/2:08	2-2-69
10/3/19	vs. L.A. Rams	24-29	30-29	5t pass to Carson	2:34	12-75/6:51	2-4-17
10/13/19	at Cleveland	25-28	32-28	1t run by Carson	3:33	9-79/5:32	3-5-31
11/3/19	vs. Tampa Bay	34-34	40-34	10t pass to Hollister	_	10-75/3:38	5-9-70
11/11/19	at San Francisco	24-24	27-24	Myers 42 FG	0:00	7-40/1:25	3-3-15
9/27/20	vs. Dallas	30-31	38-31	29t pass to Metcalf	1:55	8-75/2:12	4-6-66
10/11/20	vs. Minnesota	21-26	27-26	6t pass to Metcalf	0:20	13-94/1:42	4-12-77
1/3/21	at San Francisco	6-16	26-23	4t pass to Lockett	2:26	14-85/5:26	3-6-25
1/9/22	at Arizona	24-24	38-30	4t run by R. Wilson	13:22	3-10/1:45	0-0-0
9/18/22	vs. Houston	6-9	16-9	22t pass to Saubert	12:42	6-62/3:56	3-3-62
9/25/22	vs. San Francisco	5-10	11-10	1t run by Gordon	4:13	12-80/6:04	5-7-58

<sup>\* -</sup> represents final play of overtime

#### WILSON'S REGULAR SEASON RECORD

PASSING PASSING															
Year	Club	G	S	Att.	Comp.	Pct.	Yds.	Yds./Att.	TD	%	Int.	%	LG	Sack/Yds.	. Rtg.
2012	Seattle	16	16	393	252	64.1	3,118	7.9	26	6.6	10	2.5	67	33/203	100.0
2013	Seattle	16	16	407	257	63.1	3,357	8.2	26	6.4	9	2.2	80t	44/272	101.2
2014	Seattle	16	16	452	285	63.1	3,475	7.7	20	4.4	7	1.5	80t	42/242	95.0
2015	Seattle	16	16	483	329	68.1	4,024	8.3	34	7.0	8	1.7	80t	45/265	110.1
2016	Seattle	16	16	546	353	64.7	4,219	7.7	21	3.8	11	2.0	59	41/293	92.6
2017	Seattle	16	16	553	339	61.3	3,983	7.2	34	6.1	11	2.0	74t	43/322	85.4
2018	Seattle	16	16	427	280	65.6	3,448	8.1	35	8.2	7	1.6	66	51/355	110.9
2019	Seattle	16	16	516	341	66.1	4,110	8.0	31	6.0	5	1.0	60t	48/319	
2020	Seattle	16	16	558	384	68.8	4,212	7.5	40	7.2	13	2.3	62	47/301	105.1
2021	Seattle	14	14	400	259	64.8	3,113	7.8	25	6.3	6	1.5	69t	33/266	103.1
2022		5	5	170	101	59.4	1,254	7.4	4	2.4	3	1.8	67t	16/99	82.8
CARE	ER TOTALS	163	163	4,905		64.8	38,313	7.8	296	6.0	90	1.8		143/2,937	101.1
		_		RUSHIN								SCOR			
Year	Club		tt.	Yds.	Avg.	LG	TD				TDr	TDp	TDr		Pts.
2012	Seattle	9	<b>tt.</b> 94	<b>Yds</b> . 489	Avg. 5.2	25t	<b>TD</b> 4		;	30	TDr 4	<b>TDp</b> 26	TDr	0	180
2012 2013	Seattle Seattle	9	<b>tt.</b> 94 96	<b>Yds</b> . 489 539	<b>Avg.</b> 5.2 5.6	25t 27	4 1		;	30 27	4 1	<b>TDp</b> 26 26	TDri	0 0	180 162
2012 2013 2014	Seattle Seattle Seattle	1	tt. 94 96 18	Yds. 489 539 849	Avg. 5.2 5.6 7.2	25t 27 55			;	30 27 26		TDp 26 26 20	TDri	0 0 0	180 162 156
2012 2013 2014 2015	Seattle Seattle Seattle Seattle	1: 1:	tt. 94 96 18 03	Yds. 489 539 849 553	5.2 5.6 7.2 5.4	25t 27 55 24	4 1			30 27 26 35	4 1 6 1	<b>TDp</b> 26 26 20 34	TDri	0 0 0 0 0 0	180 162 156 210
2012 2013 2014 2015 2016	Seattle Seattle Seattle Seattle Seattle	1° 10°	tt. 94 96 18 03 72	Yds. 489 539 849 553 259	5.2 5.6 7.2 5.4 3.6	25t 27 55 24 18	4 1 6 1			30 27 26 35 22	4 1 6 1	TDp 26 26 20 34 21	TDrl 0 0 0	0 0 0 0 0 0 0	180 162 156 210 132
2012 2013 2014 2015 2016 2017	Seattle Seattle Seattle Seattle Seattle Seattle	1:	tt. 94 96 18 03 72	Yds. 489 539 849 553 259 586	Avg. 5.2 5.6 7.2 5.4 3.6 6.2	25t 27 55 24 18 31	4 1 6 1 1 3			30 27 26 35 22 37	4 1 6 1 1 3	TDp 26 26 20 34 21 34	TDrl 0	0 0 0 0 0 0 0 0 0	180 162 156 210 132 222
2012 2013 2014 2015 2016 2017 2018	Seattle Seattle Seattle Seattle Seattle Seattle Seattle	11	tt. 94 96 18 03 72 95	Yds. 489 539 849 553 259 586 376	Avg. 5.2 5.6 7.2 5.4 3.6 6.2 5.6	25t 27 55 24 18 31 40	4 1 6 1 1 3 0			30 27 26 35 22 37 35	4 1 6 1 1 3 0	TDp 26 26 20 34 21 34 35	TDri	0 0 0 0 0 0 0 0 0 0 0	180 162 156 210 132 222 210
2012 2013 2014 2015 2016 2017 2018 2019	Seattle Seattle Seattle Seattle Seattle Seattle Seattle Seattle	1:	tt. 94 96 18 93 72 95 57	Yds. 489 539 849 553 259 586 376 342	Avg. 5.2 5.6 7.2 5.4 3.6 6.2 5.6 4.6	25t 27 55 24 18 31 40 21	4 1 6 1 1 3 0 3			30 27 26 35 22 37 35 34	4 1 6 1 1 3 0 3	TDp 26 26 20 34 21 34 35 31	TDri	0 0 0 0 0 0 0 0 0 0 0 0 0 0	180 162 156 210 132 222 210 204
2012 2013 2014 2015 2016 2017 2018 2019 2020	Seattle Seattle Seattle Seattle Seattle Seattle Seattle Seattle Seattle Seattle	11 10 10 10 10 10 10 10 10 10 10 10 10 1	tt. 94 96 18 93 72 95 67 75	Yds. 489 539 849 553 259 586 376 342 513	Avg. 5.2 5.6 7.2 5.4 3.6 6.2 5.6 4.6 6.2	25t 27 55 24 18 31 40 21 38	4 1 6 1 1 3 0 3			30 27 26 35 22 37 35 34 42	4 1 6 1 1 3 0 3 2	TDp 26 26 20 34 21 34 35 31 40	TDri		180 162 156 210 132 222 210 204 252
2012 2013 2014 2015 2016 2017 2018 2019 2020 2021	Seattle	11 10 10 10 10 10 10 10 10 10 10 10 10 1	tt. 94 96 18 93 72 95 67 75 83	Yds. 489 539 849 553 259 586 376 342 513 183	Avg. 5.2 5.6 7.2 5.4 3.6 6.2 5.6 4.6 6.2 4.3	25t 27 55 24 18 31 40 21 38 17	4 1 6 1 1 3 0 3			30 27 26 35 22 37 35 34 42 27	4 1 6 1 1 3 0 3 2 2	TDp 26 26 20 34 21 34 35 31 40 25	TDri		180 162 156 210 132 222 210 204 252 162
2012 2013 2014 2015 2016 2017 2018 2019 2020 2021 2022	Seattle	11 10	tt. 94 96 18 93 72 95 67 75 83 43	Yds. 489 539 849 553 259 586 376 342 513	Avg. 5.2 5.6 7.2 5.4 3.6 6.2 5.6 4.6 6.2	25t 27 55 24 18 31 40 21 38	4 1 6 1 1 3 0 3			30 27 26 35 22 37 35 34 42	4 1 6 1 1 3 0 3 2	TDp 26 26 20 34 21 34 35 31 40	TDri		180 162 156 210 132 222 210 204 252

ADDITIONAL STATISTICS: Receptions — 2018 (1 for -11, -11.0 avg., -11 LG, 0 TD), 2016 (2 for 14, 7.0 avg., 15t LG, 1 TD), 2014 (1 for 17, 17.0 avg., 17 LG, 0 TD), 2022 (1 for 1, 1.0 avg., 1 LG, 0 TD), TOTAL (5 for 21, 4.2 avg., 17 LG, 1 TD). Miscellaneous tackles — 2020 (1), 2019 (1), 2017 (3), 2016 (1), 2015 (5), 2014 (1), 2013 (2), 2012 (1), TOTAL (15). Miscellanéous FR — 2022 (2), 2021 (3), 2019 (2), 2018 (4), 2017 (6), 2016 (4), 2015 (2), 2014 (6), 2013 (5), 2012 (3), TOTAL (37)

**WILSON'S POSTSEASON RECORD** 

	PASSING														
Year	Club	G	S	Att.	Comp.	Pct.	Yds.	Yds./Att.	TD	%	Int.	%	LG	Sack/Yds.	. Rtg.
2012	Seattle	2	2	62	39	62.9	572	9.2	3	4.8	1	1.6	34	7/48	102.4
2013	Seattle	3	3	68	43	63.2	524	7.7	3	4.4	0	0.0	51	7/22	101.6
2014	Seattle	3	3	72	41	56.9	724	10.1	6	8.3	5	6.9	63t	10/58	90.3
2015	Seattle	2	2	74	44	59.5	508	6.9	4	5.4	3	4.1	35	7/54	81.4
2016	Seattle	2	2	60	40	66.7	449	7.5	4	6.7	2	3.3	42	6/31	97.2
2018	Seattle	1	1	27	18	66.7	233	8.6	1	3.7	0	0.0	53	1/7	105.9
2019	Seattle	2	2	61	39	63.9	602	9.9	2	3.3	0	0.0	53t	6/19	107.4
2020	Seattle	1	1	27	11	40.7	174	6.4	2	7.4	- 1	3.7	51t	5/32	72.1
CARE	ER TOTALS	16	16	451	275	61.0	3,786	8.4	25	5.5	12	2.7	63t	49/271	95.3
				RUSHIN	G							SCO			
Year	Club	At		Yds.	Avg.	LG	TD		T	D .	TDr	TDp	TDr	t 2pt	Pts.
2012	Seattle		5	127	8.5	28	1			4	1	3	(	0	24
2013	Seattle		1	42	3.8	16	0			3	0	3	(	0	18
2014	Seattle	1	7	86	5.1	17	1			7	1	6	(	0	42
2015	Seattle		8	53	6.6	14	0			4	0	4	(		24
2016	Seattle		9	46	5.1	14	0			4	0	4	(	0	24
2018	Spattle		3	1/	17	7	- 1			2	1	- 1	(	) n	12

3 ADDITIONAL STATISTICS: Miscellaneous tackles — 2017 (1), 2014 (1), TOTAL (2). Miscellaneous FR — 2020 (1), 2016 (1), 2015 (3), TOTAL (5).

0

Ō

2

2

28

0

n

3 25

2

2

0

n

0

0 12

N

0

12

2019 Seattle 2020 Seattle

**CAREER TOTALS** 

16

83

109

50

527

6.8 22

12.5

6.3 28

23

#### WILSON'S SINGLE-GAME HIGHS

(Postseason in parentheses)

Pass attempts — 50, at Arizona, 10/25/20 (48, at Carolina, 1/17/16). Pass completions — 33, at Arizona, 10/25/20 (31, at Carolina, 1/17/16). **Passing yards** — 452, vs. Houston, 10/29/17 (385, at Atlanta, 1/13/13). **Longest pass completion** — 80, 3x, last: vs. Pittsburgh, 11/29/15 (63t, vs. Carolina, 1/10/15). **Touchdown passes** — 5, 5x, last: vs. Dallas, 9/27/20 (3, twice, last: at Carolina, 1/17/16). **Total Touchdowns** — 5, 5x, last: vs. Dallas, 9/27/20 (3, 3x, last: at Carolina, 1/17/16). **Passer rating** (min. 10 attempts) — 158.3, at Detroit, 10/28/18 (149.2, vs. Carolina, 1/10/15). Rushing attempts — 14, vs. N.Y. Giants, 11/9/14 (9, at Philadelphia, 1/5/20). Rushing yards — 122, at Washington, 10/6/14 (67, at Washington, 1/6/13). Longest rush — 55, at Arizona, 12/21/14 (28, at Washington, 1/6/13). **Rushing touchdowns** — 3, at Buffalo, 12/16/12 (1, 3x, last: at Dallas, 1/5/19).



## RUSSELL WILSON'S 2022 GAME-BY-GAME

2022 DENVER	(2-3)			P	ASS	INC	3					RUS	HING	3	
Opponent	P/S	Att.	Comp.	Yds.	Pct.	TD	INT	LG	S/Yds.	Rtg.	Att.	Yds.	Avg.	LG	TD
at Sea. (9/12)	S	42	29	340	69.0	1	0	67t	2/10	101.3	1	2	2.0	2	0
vs. Hou. (9/18)*	S	31	14	219	45.2	1	1	35	3/18	66.5	2	3	1.5	4	0
vs. S.F. (9/25)*	S	33	20	184	60.6	0	0	34	4/24	75.8	6	17	2.8	12	0
at L.V. (10/2)	S	25	17	237	68.0	2	0	55	3/23	124.9	4	29	7.3	13	1
vs. Ind. (10/6)	S	39	21	274	53.8	0	2	51	4-24	54.9	4	22	5.5	18	0
Season Totals	5/5	170	101	1,254	59.4	4	3	67t	16/99	82.8	17	73	4.3	18	1

## Denver Broncos / Week 5 / Through Thursday, October 6, 2022 / Regular Season

Won 2, Lost 3									<b>Rushing</b> J.Williams			<b>No</b> . 47	<b>Yds</b> 204	<b>Avg</b> 4.3	Long 17	<b>TD</b> 0
0/40/0000		40 4	7			- 0			M.Gordon			52	193	3.7	17	1
9/12/2022	L	16 - 1				e Seaha			R.Wilson			17	73	4.3	18	1
9/18/2022	W	16 - 9				Texans			M.Boone			10	58	5.8	18	0
9/25/2022	W	11 - 1				ncisco 4										
10/2/2022	L	23 - 3				egas Ra			M.Washington			2	28	14.0	19	0
10/6/2022	L	9 - 12	<u>-</u>	Ir	ndianap	olis Col	ts		C.Sutton			1	5	5.0	5	0
					De	enver	Oppo	nent	D.Ozigbo			1	2	2.0	2	0
Total First Dov	wns					84	• • •	91	J.Jeudy			1	1	1.0	1	0
Rushing						26		31	A.Beck			1	-1	-1.0	-1	0
Passing						50		49	Team			132	563	4.3	19	2
Penalty						8		11	Opponents			120	562	4.7	43	2
3rd Down: Mad	lα/Δtt				,	22/72	2	20/64	Danakilan			NI.	Vala	A		TD
3rd Down Pct.	ic/All					0.6%		1.3%	Receiving			No.	Yds	Avg	_	TD
	- / ^ **				3		3		C.Sutton			29	417	14.4	51	1
4th Down: Mad	ie/Att				_	3/6	0	1/4	J.Williams			16	76	4.8	13	0
4th Down Pct.						0.0%		5.0%	J.Jeudy			14	236	16.9	67t	2
Possession A						30:58		9:02	M.Gordon			11	98	8.9	24	0
Total Net Yard						1718		1445	E.Saubert			7	83	11.9	25	1
Avg. Per Game	•				3	343.6	2	289.0	A.Okwuegbunam	1		7	50	7.1	12	0
Total Plays						318		307	M.Boone			5	58	11.6	34	0
Avg. Per Play						5.4		4.7	K.Hinton			4	86	21.5	35	0
Net Yards Rus	hing					563		562	K.Hamler			2	65	32.5	55	0
Avg. Per Game	,					112.6	1	112.4	A.Beck			2	52	26.0	27	0
Total Rushes						132		120	T.Cleveland			2	28	14.0	16	Ö
Net Yards Pas	sina					1155		883	M.Washington			1	4	4.0	4	0
Avg. Per Game	-					231.0	1	176.6	R.Wilson			1	1	1.0	1	0
Sacked/Yards I						16/99		7/139	E.Tomlinson			0	0	0.0	0	0
Gross Yards	_001					1254		1022								
Attempts/Comp	olotione					)/101		)/107	Team			101	1254	12.4	67t	4
•						9.4%		2.9%	Opponents			107	1022	9.6	38t	3
Completion Pct					5		0.		Interceptions			No.	Yds	Avg	Long	TD
Had Intercepte						3	٥-	3	C.Sterns			2	25	12.5	23	0
Punts/Average					26	/46.0	25	/50.2	J.Griffith			1	1	1.0	1	0
Net Punting A	-				_	40.8		42.1	Team			3	26	8.7	23	0
Penalties/Yard					44	1/335	32	2/300	_			3	35	11.7	35	0
Fumbles/Ball	Lost					7/3		12/3	Opponents			3	33	11.7	33	U
Touchdowns						6		6	Punting	No	Yds	Avg	Net	TB In	Lg	В
Rushing						2		2	C.Waitman	26	1196	46.0	40.8	3 11	_	0
Passing						4		3	Team	26	1196	46.0	40.8	3 11	57	0
Returns						0		1	Opponents		1256	50.2	42.1	3 9		Ö
Score By Peri	ods		Q1	Q2	Q3	Q4	ОТ	Pts	• •							
Team			16	28	5	26	0	75	Punt Returns		R	et FC	Yds	Avg	Long	TD
Opponents			20	32	9	16	3	80	M.Washington			11 3	143	13.0	30	0
	TD	Ru	Pa	Rt	PAT	FG	2Pt	Pts	Team			11 3	143	13.0	30	0
Scoring									Opponents			12 7	76	6.3	18	0
B.McManus	0	0	0	0	4/5	11/14	0	37	Wieles & Deter			NI.	Val-	A		<b>T</b> D
J.Jeudy	2	0	2	0	0/0	0/0	0	12	Kickoff Returns			No.	Yds	Avg	_	TD
R.Wilson	1	1	0	0	0/0	0/0	0	6	M.Washington			6	102	17.0	21	0
M.Gordon	1	1	0	0	0/0	0/0	0	6	Team			6	102	17.0	21	0
E.Saubert	1	0	1	0	0/0	0/0	0	6	Opponents			8	171	21.4	32	0
C.Sutton	1	0	1	0	0/0	0/0	0	6	Field Goals		1-19	20-29	30-3	89 40-4	19	50+
M.Purcell	0	0	0	0	0/0	0/0	0	2	B.McManus		0/0	4/ 4	2/		<b>+3</b>	2/4
Team	6	2	4	0	4/5	11/14	0	75	Team		0/ 0 <b>0/ 0</b>	4/4	2/ 2/		3	2/4 2/4
Opponents	6	2	3	1	5/6	13/13	0	80				3/3	3/		4	3/3
2-Pt. Conversion	ons: Tea	am 0/1,	Орро	nents:	0/0				Opponents		0/ 0	3/ 3	3/	3 4/	4	3/ 3
O I D Ol I						. D. L.	0	^	Fumbles Leet: M	Cor	don 2	L Williams	1 Tota	I. 2		

Sacks: B.Chubb 5.5, D.Jones 2.5, R.Gregory 2.0, D.Jones 2.0, J.Jewell 1.5, B.Browning 1.5, K.Williams 1.0, M.Purcell 1.0 **Team:** 17.0, Opponents: 16.0

Fumbles Lost: M.Gordon 2, J.Williams 1 Total: 3 Opponent Fumble Recoveries: K.Jackson 1, J.Simmons 1, J.Jewell 1 **Total: 3** 

Passing	Att	Cmp	Yds	Cmp%	Yds/Att	TD	TD%	Int	Int%	Long	Sack	Lost	Rating
R.Wilson	170	101	1254	59.4%	7.4	4	2.4%	3	1.8%	67t	16/	99	82.8
Team	170	101	1254	59.4%	7.4	4	2.4%	3	1.8%	67t	16/	99	82.8
Opponents	170	107	1022	62.9%	6.0	3	1.8%	3	1.8%	38t	17/	139	78.1

#### (based on press box totals) **PLAYER** TT UT Yds. Yds. **TFL** QBH PD FF ΑT Sk. Int. FR Josey Jewell 1.5 Kareem Jackson Alex Singleton Pat Surtain II K'Waun Williams Jonas Griffith Caden Sterns **Bradley Chubb** 5.5 43.5 D.J. Jones Dre'Mont Jones 2.5 Ronald Darby Mike Purcell Damarri Mathis DeShawn Williams Randy Gregory Justin Simmons 13.5 **Baron Browning** 1.5 P.J. Locke Matt Henningsen Eyioma Uwazurike Nik Bonitto Jonathon Cooper **Essang Bassey TOTALS**

**DENVER BRONCOS 2022 DEFENSIVE STATISTICS** 

		<b>SPECIAL</b>	TEAMS S	TATISTIC	CS (based	d on pres	s box tot	als)
PLAYER	TT	UT	AT	FF	FR	BK	BP	TD
Eric Saubert	4	2	2	0	0	0	0	0
Alex Singleton	3	3	0	0	0	0	0	0
Jonas Griffith	3	2	1	0	0	0	0	0
Aaron Patrick	2	2	0	0	0	0	0	0
Mike Boone	2	2	0	0	0	0	0	0
Tyrie Cleveland	2	1	1	0	0	0	0	0
Caden Sterns	1	1	0	0	0	0	0	0
P.J. Locke	1	1	0	0	0	0	0	0
Jacob Bobenmoyer	1	1	0	0	0	0	0	0
Justin Strnad	1	1	0	0	0	0	0	0
Andrew Beck	1	1	0	0	0	0	0	0
Delarrin Turner-Yell	1	1	0	0	0	0	0	0
Montrell Washington	0	0	0	0	1	0	0	0
TOTALS	22	18	4	0	1	0	0	0

MIS. TACKLES: Sutton 2, Jeudy 1

MIS. FUMBLE RECOVERIES: Wilson 2, Gordon 1

MIS. FORCED FUMBLES: None

TWO-POINT CONVERSION STOPS: None

**DEFENSIVE TOUCHDOWNS:** None **BLOCKED PUNTS:** None

BLOCKED FUNTS: None

						BRON	ICOS	2022 (	GAME-	BY-GA	ME PA	ARTICI	PATIO	N					
	_	<b>©</b>					<u>@</u>	<u> </u>	æ.	<u>e</u>	2		Ê	<b>®</b>					
	(9/12)	. (9/1	(9/25	(10/2)	(10/6)	71/01	(10/2	(10/30	(11/1;	(11/2	(11/2	(12/4)	. (12/	(12/1	(12/25	(1/1)	(1/8)		
	at Sea. (9/12)	vs. Hou. (9/18)	vs. S.F. (9/25)	at L.V. (10/2)	vs. Ind.(10/6)	at LAC (10/17)	vs. NYJ (10/23)	at Jac. (10/30)	at Ten. (11/13)	vs. L.V. (11/20)	at Car. (11/27)	at Bal. (12/4)	vs. K.C. (12/11)	vs. Ari. (12/18)	at LAR (12/25)	at K.C. (1/1)	vs. LAC (1/8)		NA · AN
Anderson, Calvin	- at	<b>≥</b> P	<b>≥</b> P	F F	<b>S</b> P	¥	N.	ä	#	SA.	ä	Ħ	SA.	S <sub>2</sub>	Ħ	Ħ	S <sub>2</sub>	<b>∽</b>	0 - 0
Bassey, Essang	PS	Р	Р	Р	Р													4 - 0 -	0 - 0
Beck, Andrew Bobenmoyer, Jacob	TE P	P P	P P	P P	TE P													5 - 2 - 5 - 0 -	0 - 0
Bolles, Garett	LT	LT	LT	LT	LT													5 - 5 -	0 - 0
Bonitto, Nik Boone, Mike	DNP P	INA P	P P	P P	P P													3 - 0 - 5 - 0 -	1 - 1
Browning, Baron	P	Р	Р	Р	Р													5 - 0 -	0 - 0
Chubb, Bradley Cleveland, Tyrie	SLB P	SLB P	SLB	SLB	SLB P													5 - 5 - 3 - 0 -	0 - 0
Cooper, Jonathon	Р	Р	INA	INA	INA													2 - 0 -	0 - 3
Cushenberry III, Lloyd Darby, Ronald	C RCB	C RCB	C RCB	C RCB	C RCB													5 - 5 - 5 - 5 -	0 - 0
Fleming, Cam	RT	RT	RT	RT	RT													5 - 5 -	0 - 0
Glasgow, Graham Gordon III, Melvin	P P	RG P	RG P	RG P	RG RB													5 - 4 - 5 - 1 -	0 - 0
Gregory, Randy	WLB	WLB	Р	OLB	IR													4 - 3 -	0 - 0
Griffith, Jonas Harris, Anthony	ILB PS	ILB PS	ILB PS	ILB PS	P P													5 - 4 -	0 - 0
Harris, Jonathan	PS	PS	DL	PS	PS													1 - 1 -	0 - 0
Hamler, KJ Henningsen, Matt	P P	INA P	P P	P P	P P													<del>4 - 0 -</del> 5 - 0 -	0 - 1
Hinton, Kendall	PS	WR	WR	Р	PS													3 - 2 -	0 - 0
Jackson, Kareem Jeudy, Jerry	SS WR	SS WR	SS WR	SS WR	SS WR													5 - 5 - 5 5	0 - 0
Jewell, Josey	INA	INA	ILB	ILB	ILB													3 - 3 -	0 - 2
Jones, D.J. Jones, Dre'Mont	DT DE	DT DE	DT DE	DT DE	DT DE													5 - 5 - 5 - 5 -	0 - 0
Kongbo, Jonathan	PS	PS	PS	PS	Р													1 - 0 -	0 - 0
Locke, P.J. Mathis, Damarri	P P	P P	P P	P P	INA P													4 - 0 - 5 - 0 -	0 - 1
McManus, Brandon	P	P	P	P	P													5 - 0 -	0 - 0
Meinerz, Quinn Murray, Latavius	LG NWT	INA NWT	DNP NWT	INA NWT	INA													1 - 1 -	1 - 3
Muti, Netane	PS	DNP	PS	DNP	PS													0 - 0 -	2 - 0
Okwuegbunam, Albert Ozigbo, Devine	P PS	P PS	P PS	P PS	P P													5 - 0 -	0 - 0
Patrick, Aaron	P	P	P	P	INA													4 - 0 -	0 - 1
Phillips, Darius Purcell, Mike	P P	P P	INA P	INA P	INA DL													2 - 0 - 5 - 1 -	0 - 3
Risner, Dalton	LG	LG	LG	LG	LG													5 - 5 -	0 - 0
Rypien, Brett	DNP	DNP	DNP	DNP	DNP													0 - 0 -	5 - 0
Saubert, Eric Simmons, Justin	P FS	TE IR	P IR	TE IR	P IR													5 - 2 - 1 - 1 -	0 - 0
Singleton, Alex	ILB P	ILB	P P	P	P FS													5 - 2 -	0 - 0
Sterns, Caden Strnad, Justin	P P	S P	P P	S P	P P													5 - 3 - 5 - 0 -	0 - 0
Surtain II, Pat	LCB	LCB	LCB	LCB	LCB													5 - 5 -	0 - 0
Sutton, Courtland Tomlinson, Eric	WR TE	WR P	WR TE	WR TE	WR TE													5 - 5 - 5 - 4 -	0 - 0
Turner, Billy	INA	INA	INA	INA	DNP													0 - 0 -	1 - 4
Turner-Yell, Delarrin Uwazurike, Eyioma	INA	P INA	INA	P INA	P P													3 - 0 -	0 - 2
Virgil, Jalen	INA	INA	INA	INA	INA													0 - 0 -	0 - 5
Waitman, Corliss Washington, Montrell	P P	P P	P P	P P	P P													5 - 0 - 5 - 0 -	0 - 0
Wattenberg, Luke	Р	DNP	DNP	DNP	Р													2 - 0 -	3 - 0
Williams, DeShawn Williams, Javonte	DE RB	DE RB	DE RB	P RB	DE IR													5 - 4 -	0 - 0
Williams, K'Waun Wilson, Russell	P QB	P QB	CB QB	CB QB	CB QB													5 - 3 - 5 - 5 -	0 - 0
wiisuli, nussell	UD	UD			red reserve;	INA-Inacti	ve; <b>DNP-</b> d	id not play	; <b>NWT-</b> not	with team;	PS-practic	e squad; P	UP-reserve	/PUP; <b>RC</b> -r	reserve/CO	/ID-19		5 - 5 -	0 - 0

				2022 G	AME-BY-GA	ME STARTE	RS				
OFFENSE											
GAME	WR	LT	LG	C	RG	RT	TE	WR	WR	RB	QB
at Sea. (9/12)	Sutton	Bolles	Meinerz	Cushenberry III	Risner	Fleming	Beck	Jeudy	Tomlinson (TE)	J. Williams	Wilson
vs. Hou. (9/18)	Sutton	Bolles	Risner	Cushenberry III	Glasgow	Fleming	Saubert	Jeudy	Hinton	J. Williams	Wilson
vs. S.F. (9/25)	Sutton	Bolles	Risner	Cushenberry III	Glasgow	Fleming	Tomlinson	Jeudy	Hinton	J. Williams	Wilson
at L.V. (10/2)	Sutton	Bolles	Risner	Cushenberry III	Glasgow	Fleming	Tomlinson	Jeudy	Saubert (TE)	J. Williams	Wilson
vs. Ind. (10/6)	Sutton	Bolles	Risner	Cushenberry III	Glasgow	Fleming	Tomlinson	Jeudy	Beck (TE)	Gordon III	Wilson
at LAC (10/17)											
vs. NYJ (10/23)											
at Jac. (10/30)											
at Ten. (11/13)											
vs. L.V. (11/20)											
at Car. (11/27)											
at Bal. (12/4)											
vs. K.C. (12/11)											
vs. Ari. (12/18)											
at LAR (12/25)											
at K.C. (1/1)											
vs. LAC (1/8)											
DEFENSE											
GAME	DE	DT	DE	SLB	WLB	ILB	ILB	LCB	RCB	SS	FS
at Sea. (9/12)	D. Jones	D.J. Jones	D. Williams	Chubb	Gregory	Griffith	Singleton	Surtain II	Darby	K. Jackson	Simmons
vs. Hou. (9/18)	D. Jones	D.J. Jones	D. Williams	Chubb	Gregory	Griffith	Singleton	Surtain II	Darby	K. Jackson	Sterns
vs. S.F. (9/25)	D. Jones	D.J. Jones	D. Williams	Chubb	J. Harris (DL)	Griffith	Jewell	Surtain II	Darby	K. Jackson	K. Williams (CB)
at L.V. (10/2)	D. Jones	D.J. Jones	K. Williams (CB)	Chubb	Gregory	Griffith	Jewell	Surtain II	Darby	K. Jackson	Sterns
vs. Ind. (10/6)	D. Jones	D.J. Jones	D. Williams	Chubb	Purcell (DL)	K. Williams (CB)	Jewell	Surtain II	Darby	K. Jackson	Sterns
at LAC (10/17)											
vs. NYJ (10/23)											
at Jac. (10/30)											
at Ten. (11/13)											
vs. L.V. (11/20)											
at Car. (11/27)											
at Bal. (12/4)											
vs. K.C. (12/11)											
vs. Ari. (12/18)											
at LAR (12/25)											
at K.C. (1/1)											
vs. LAC (1/8)											

## **DENVER BRONCOS 2022 PLAY COUNTS**

Mathematical Mat						Quartei	rbacks						
Name	Name	Pos	G	GS	OffPI	-		DefPl	DefPI/G	DefPl%	SpTmPl	SpTmPI/G	SpTmPl%
Name	Russell Wilson	QB	5	5	338			0	0.0	0.0	0	0.0	0.0
Name	Nama	Doc	•	CC	Offi	_		DofDI	DefDI/C	DefDI9/	CnTmpl	CnTmDI/C	CnTmDI0/
Methic Concrown   Methic Con						· ·			-		•	•	•
Memory   M													
Name	Mike Boone			0									
Name	Devine Ozigbo	RB	1	0	2	2.0	2.7	0	0.0	0.0	14	14.0	45.2
Court Description   WR													
Fern						-			=		-		
First Sandbref   First   First   First   First   First   First First First First First First First First First First First First First First   First   First First First   First First First First   First Firs													
Mahemit   Mahemit   Makemit   Make													
Manual Millarinary   Mart													
Marchan   Marc	•	WR	3	2	117	39.0	58.8	0	0.0	0.0	11	3.7	12.8
Vision	KJ Hamler	WR	4	0	102	25.5	38.3	0	0.0	0.0	0	0.0	0.0
Nontreal Washington	Andrew Beck	FB/TE	5	2	89	17.8	26.3	0	0.0	0.0	102	20.4	75.0
Name	Tyrie Cleveland												
Name	Montrell Washington	WR	5	0	33			0	0.0	0.0	69	13.8	50.7
Camp	Name	Dee	•	CC	Offini			D-fDI	D-fDI/C	D-fDlo/	C T DI	CorToo DI /C	Co-To-Dio/
Dation Risner   G						-			=		-		•
Lingha Layen Lay	•												
Graham Giasgow G													
Calmin Melmerer													
Luke Wattenberg C 2 0 0 04 0.0 0.0 0.0 0.0 19 3.8 14.0 1 0.0 1.0 0.0 0.0 1.0 19 0.0 1.0 0.0 1.0 1 0.0 1.0 1.0 1.0 1.0 1	Graham Glasgow	G	5	4	320	64.0	94.7	0	0.0	0.0	17	3.4	12.5
Name	Quinn Meinerz	G		1	18	18.0	27.3	0	0.0	0.0	1	1.0	5.3
Pos	Calvin Anderson												
Name   Pos   G   G   S5   Offire   O	Luke Wattenberg	С	2	0	0			0	0.0	0.0	1	0.5	2.0
Def	Name	D	_	-	Offici			D - (D)	D-{D /C	D - fplo/	C T DI	CTDI/C	C T DI0/
D.   D.   D.   D.   D.   D.   D.   D.						-			=		-		•
Definition   Di													
Mike Purcell         DL         5         1         0         0.0         0.0         1.34         2.86         4.36         4.1         8.2         3.01           Matt Henningsen         DL         1         1         0         0.0         0.0         2.3         23.0         4.11         0         0.0         0.0           Eyioma Uwazurike         DT         1         0         0.0         0.0         0.0         15.2         0.0         0.0         0.0           Name         Pos         G         GS         Offpl         Offpl/G         Offpl/G         Offpl/G         Defpl/G         Spmpl/G         5pmpl/G         5pmpl/G         5pmpl/G         5pmpl/G         1pmpl/G													
Dinathan Harris   Dit													
Proposition   Property   Proposition   Property   Pr	Matt Henningsen	DE	5	0	0	0.0	0.0	58	11.6	17.7	15	3.0	11.0
Name         Pos         G         GS         OffPl         OffPl/s         OFFPl/s         DefPl/s         DefPl/s         DefPl/s         DefPl/s         DefPl/s         OpePl/s         SpTmPl/s         1.6         1.1         1.6         1.1         1.6         1.1         1.1         1.1         1.1         1.1         1.1         1.1         1.1         1.1	Jonathan Harris	DL	1	1	0	0.0	0.0	23	23.0	41.1	0	0.0	0.0
Name         Pos         G         GS         OffPI         OffPI/G         OffPI/G         DefPI/G         DefPI/G         PofPI/G         SpTmPI/G         SpTmPI/G <t< td=""><td>Eyioma Uwazurike</td><td>DT</td><td>1</td><td>0</td><td>0</td><td></td><td></td><td>12</td><td>12.0</td><td>15.2</td><td>0</td><td>0.0</td><td>0.0</td></t<>	Eyioma Uwazurike	DT	1	0	0			12	12.0	15.2	0	0.0	0.0
Bradley Chubb         OLB         5         5         0         0.0         0.0         248         49.6         75.6         23         4.6         16.9           Baron Browning         OLB         5         0         0         0.0         0.0         168         33.6         51.2         25         5.0         18.4           Jonas Griffith         ILB         5         4         0         0.0         0.0         167         33.4         50.9         68         13.6         50.0           Josep Jewell         ILB         3         3         0         0.0         0.0         166         31.2         47.6         70         14.0         51.5           Alex Singleton         ILB         5         2         0         0.0         0.0         156         31.2         47.6         70         14.0         51.5           Alex Singleton         ILB         5         2         0         0.0         0.0         45         15.0         47.6         77.1         14.0         14.0         15.5         18.7         77.1         14.0         14.0         15.5         18.3         10         0.0         0.0         0.0         0.0		_	_										
Baron Browning   OLB   5						· ·			-		•		•
Diama Griffith	•												
Disay Jewell   ILB   3   3   3   0   0.0   0.0   162   54.0   77.1   3   1.0   3.3	•												
Alex Singleton   ILB   5				-	-								
Nik Bonitto         OLB         3         0         0         0.0         0.0         45         15.0         21.4         17         5.7         18.7           Jonathon Cooper         OLB         2         0         0         0.0         0.0         10         5.0         8.5         35         17.5         77.8           Aaron Patrick         OLB         4         0         0         0.0         0.0         2         0.5         0.8         81         20.3         77.1           Defensive Justin Strnad         ILB         5         0         0         0.0	'				0								
Donathon Cooper   OLB   2   0   0   0   0   0   0   0   0   0	Randy Gregory	OLB	4	3	0	0.0	0.0	155	38.8	62.2	12	3.0	11.4
Aaron Patrick   OLB   4   0   0   0   0   0   0   0   0   0		OLB	3	0	0	0.0	0.0	45	15.0	21.4	17	5.7	18.7
Justin Strnad         ILB         5         0         0         0.0         0.0         0.0         0.0         112         22.4         82.4           Name         Pos         G         GS         OffPl         OffPl/G         OffPl/G         DefPl/G         DefPl/G         SpTmPl/G         SpTmPl/G         SpTmPl/G         SpTmPl/G           Racem Jackson         S         5         5         0         0.0         0.0         328         65.6         100.0         0         0.0         0.0           Pat Surtain II         CB         5         5         0         0.0         0.0         290         58.0         88.4         4         0.8         2.9           Caden Sterns         S         5         5         0         0.0         0.0         281         56.2         85.7         4         0.8         2.9           Caden Sterns         S         5         3         0         0.0         0.0         275         55.0         83.8         14         2.8         10.3           K'Waun Williams         CB         5         0         0         0         0         227         45.4         69.2         5         1.0 <td></td>													
Name         Pos         G         GS         OffPI         OffPI/G         OffPI/G         DefPI/G													
Name         Pos         G         GS         OffPI         OffPI/G         OffPI/G         DefPI/G         DefPI/G         SpTmPI/G         Application         Application         SpTmPI/G         SpTmPI/G         SpTmPI/G         SpTmPI/G         Application	Justin Strnad	ILB	5	0	0			0	0.0	0.0	112	22.4	82.4
Kareem Jackson         S         5         5         0         0.0         0.0         328         65.6         100.0         0         0.0         0.0           Pat Surtain II         CB         5         5         0         0.0         0.0         290         58.0         88.4         4         0.8         2.9           Ronald Darby         CB         5         5         0         0.0         0.0         281         56.2         85.7         4         0.8         2.9           Caden Sterns         S         5         3         0         0.0         0.0         281         56.2         85.7         4         0.8         2.9           Caden Sterns         S         5         3         0         0.0         0.0         281         56.2         85.7         4         0.8         2.9           Caden Sterns         S         5         3         0         0.0         0.0         227         45.4         69.2         5         1.0         3.7           Damarit Mathis         CB         5         0         0         0         0.0         5         55.5         100.0         0.0         0         100.0	Name	Pos	G	es	Offpl			DefPl	DefPI/G	DefPl%	SnTmPl	SnTmPI/G	SnTmPl%
Pat Surtain II         CB         5         5         0         0.0         0.0         290         58.0         88.4         4         0.8         2.9           Ronald Darby         CB         5         5         0         0.0         0.0         281         56.2         85.7         4         0.8         2.9           Caden Sterns         S         5         3         0         0.0         0.0         275         55.0         83.8         14         2.8         10.3           K'Waun Williams         CB         5         3         0         0.0         0.0         227         45.4         69.2         5         1.0         3.7           Damarri Mathis         CB         5         0         0         0.0         88         17.6         26.8         56         11.2         41.2           Justin Simmons         S         1         1         0         0.0         0.0         55         55.0         100.0         0.0         0.0           Essang Bassey         CB         4         0         0         0.0         0.0         26         6.5         10.4         61         15.3         58.1						-			=		•	•	•
Ronald Darby         CB         5         5         0         0.0         0.0         281         56.2         85.7         4         0.8         2.9           Caden Sterns         S         5         3         0         0.0         0.0         275         55.0         83.8         14         2.8         10.3           K'Waun Williams         CB         5         3         0         0.0         0.0         227         45.4         69.2         5         1.0         3.7           Damarri Mathis         CB         5         0         0         0.0         0.0         227         45.4         69.2         5         1.0         3.7           Damarri Mathis         CB         5         0         0         0.0         0.0         267         45.4         69.2         5         1.0         41.2         41.2           Justin Simmons         S         1         1         0         0.0         0.0         0.0         55         55.0         100.0         0         0.0         0.0           Essang Bassey         CB         4         0         0         0.0         0.0         26         6.5         10.4													
K'Waun Williams         CB         5         3         0         0.0         0.0         227         45.4         69.2         5         1.0         3.7           Damarri Mathis         CB         5         0         0         0.0         0.0         88         17.6         26.8         56         11.2         41.2           Justin Simmons         S         1         1         0         0.0         0.0         55         55.0         100.0         0         0.0           Essang Bassey         CB         4         0         0         0.0         0.0         42         10.5         15.4         94         23.5         80.3           P.J. Locke         S         4         0         0         0.0         0.0         15.5         10.4         61         15.3         58.1           Delarrin Turner-Yell         S         3         0         0         0.0         0         0         0.0         10.0         17         17.0         54.8           Darius Phillips         CB         2         0         0         0.0         0         0         0.0         12         6.0         26.7           Darius Philli	Ronald Darby	СВ	5	5	0	0.0	0.0	281	56.2	85.7	4	0.8	2.9
Damarri Mathis         CB         5         0         0         0.0         0.0         88         17.6         26.8         56         11.2         41.2           Justin Simmons         S         1         1         0         0.0         0.0         55         55.0         100.0         0         0.0         0.0           Essang Bassey         CB         4         0         0         0.0         0.0         42         10.5         15.4         94         23.5         80.3           P.J. Locke         S         4         0         0         0.0         26         6.5         10.4         61         15.3         58.1           Delarrin Turner-Yell         S         3         0         0         0.0         0         0         0.0         53         17.7         59.6           Anthony Harris         S         1         0         0         0.0         0         0         0         17         17.0         54.8           Darius Phillips         CB         2         0         0         0         0         0         0         0         26.7           Name         Pos         G         GS	Caden Sterns	S	5	3	0	0.0	0.0	275	55.0	83.8	14	2.8	10.3
Justin Simmons         S         1         1         0         0.0         0.0         55         55.0         100.0         0         0.0         0.0           Essang Bassey         CB         4         0         0         0.0         0.0         42         10.5         15.4         94         23.5         80.3           P.J. Locke         S         4         0         0         0.0         26         6.5         10.4         61         15.3         58.1           Delarrin Turner-Yell         S         3         0         0         0.0         0         0         0.0         53         17.7         59.6           Anthony Harris         S         1         0         0         0.0         0         0         0.0         17         17.0         54.8           Darius Phillips         CB         2         0         0         0.0         0         0         0         12         6.0         26.7           Special Turner	K'Waun Williams	СВ			0	0.0	0.0	227	45.4	69.2	5	1.0	3.7
Essang Bassey         CB         4         0         0         0.0         0.0         42         10.5         15.4         94         23.5         80.3           P.J. Locke         S         4         0         0         0.0         0.0         26         6.5         10.4         61         15.3         58.1           Delarrin Turner-Yell         S         3         0         0         0.0         0         0         0.0         53         17.7         59.6           Anthony Harris         S         1         0         0         0.0         0         0         0.0         17         17.0         54.8           Darius Phillips         CB         2         0         0         0         0         0         0         12         6.0         26.7           Special Teams           Name         Pos         G         GS         OffPl/G         OffPl/G         DefPl/G         DefPl/G         SpTmpl         SpTmpl/G         SpTmpl/G         SpTmpl/G         13.1         13.1         13.1         13.1         13.1         13.1         13.1         13.1         13.1         13.1         13.1         13.1													
P.J. Locke S 4 0 0 0.0 0.0 26 6.5 10.4 61 15.3 58.1 Delarrin Turner-Yell S 3 0 0 0.0 0.0 0.0 0.0 0.0 0.0 53 17.7 59.6 Anthony Harris S 1 1 0 0 0.0 0.0 0.0 0.0 0.0 0.0 17 17.0 54.8 Darius Phillips CB 2 0 0 0.0 0.0 0.0 0.0 0.0 0.0 12 6.0 26.7 Special Teams  Name Pos G GS OffPl OffPl/G OffPl/G DefPl/G DefPl/G DefPl/G SpTmPl SpTmPl/G SpTmPl/G Corlis Waitman P 5 0 0 0 0.0 0.0 0.0 0.0 0.0 0.0 0.0 0.0													
Delarrin Turner-Yell         S         3         0         0         0.0         0.0         0.0         0.0         53         17.7         59.6           Anthony Harris         S         1         0         0         0.0         0.0         0.0         0.0         17         17.0         54.8           Darius Phillips         CB         2         0         0         0.0         0         0         0.0         12         6.0         26.7           Special Teams           Name         Pos         G         GS         OffPl         OffPl/G         DefPl/G         DefPl/G         SpTmPl         SpTmPl/G         SpTmPl/G         SpTmPl/G         SpTmPl/G         SpTmPl/G         SpTmPl/G         And Pl/G         DefPl/G         DefPl/G         DefPl/G         DefPl/G         SpTmPl/G         SpTmPl/G         33.1         Jacob Bobenmoyer         LS         5         0	- '												
Anthony Harris         S         1         0         0         0.0         0.0         0         0.0         0.0         17         17.0         54.8           Darius Phillips         CB         2         0         0         0.0         0.0         0.0         0.0         12         6.0         26.7           Special Teams           Name         Pos         G         GS         OffPl/         OffPl/G         DefPl/         DefPl/G         DefPl/G         SpTmPl         SpTmPl/G         SpTmPl/G         SpTmPl/G           Corlis Waitman         P         5         0         0         0.0         0         0         0.0         0         45         9.0         33.1           Jacob Bobenmoyer         LS         5         0													
Darius Phillips         CB         2         0         0         0.0         0.0         0.0         0.0         12         6.0         26.7           Special Teams           Name         Pos         G         GS         Offfpl         Offpl/G         Offpl/G         Defpl/G         Defpl/G         SpTmpl         SpTmpl/G         SpTmpl/G         SpTmpl/G         33.1           Jacob Bobenmoyer         LS         5         0         0         0.0         0.0         0.0         0.0         0.0         45         9.0         33.1													
Special Teams           Name         Pos         G         GS         OffPI         OffPI/G         OffPI/G         DefPI/G         DefPI/G         DefPI/G         SpTmPI         SpTmPI/G         SpTmPI/G         SpTmPI/G           Corlis Waitman         P         5         0         0         0.0         0         0         0.0         0.0         45         9.0         33.1           Jacob Bobenmoyer         LS         5         0         0         0.0         0         0.0         0.0         0.0         45         9.0         33.1	•												
Name         Pos         G         GS         OffPI         OffPI/G         OffPI/G         DefPI/G         DefPI/G         DefPI/G         SpTmPI         SpTmPI/G         S	r ·	•		-	-			-	2. <del>-</del>	,. <u>.</u>			
Jacob Bobenmoyer         LS         5         0         0         0.0         0.0         0.0         0.0         45         9.0         33.1	Name	Pos	G	GS	OffPI	OffPI/G	OffPI%	DefPl	DefPI/G	DefPl%	SpTmPl	SpTmPI/G	SpTmPl%
·	Corlis Waitman						0.0		0.0	0.0			
Brandon McManus K 5 0 0 0.0 0.0 0.0 0.0 41 8.2 30.1	•												
	Brandon McManus	K	5	0	0	0.0	0.0	0	0.0	0.0	41	8.2	30.1

				BRONG	COS 2022	SEASO	N GAME	BY-GAN	IE STATI	ISTICS								
	at Sea. (9/12)	rs. Hou. (9/18)	ıs. S.F. (9/25)	at L.V. (10/2)	vs. Ind.(10/6)	at LAC (10/17)	vs. NYJ (10/23)	at Jac. (10/30)	at Ten. (11/13)	vs. L.V. (11/20)	at Car. (11/27)	at Bal. (12/4)	rs. K.C. (12/11)	rs. Ari. (12/18)	at LAR (12/25)	at K.C. (1/1)	ıs. LAC (1/8)	S
	at Sea	rs. Ho	rs. S.F	at L.V.	vs. Ind	at LAC	VS. NY	at Jac.	at Ten.	/s. L.\	at Car.	at Bal.	/s. K.(	vs. Ari	at LAR	at K.C.	vs. LA	TOTALS
First Downs Total	20	20	14	12	18													84
Rushing	5	5	5	5	6													26
Passing Penalty	13 2	11 4	8	7	11 1													50 8
Third-Down Efficiency Converted	8	3	6	3	2													22
Attempts	15	12	19	11	15													72
Efficiency Fourth-Down Efficiency	53.3%	25.0%	31.6%	27.3%	13.3%													30.6%
Converted Attempts	<u>0</u>	1	0	1 2	1 2													<u>3</u>
Efficiency Total Offense	0.0%	100.0%	0.0%	50.0%	50.0%													50.0%
Net Yards	433	350	261	299	375													1718
Plays Avg./play	6.8	65 5.4	70 3.7	48 6.2	71 5.3													318 5.4
Rushing Net Yards	103	149	101	85	125													563
Attempts	20	31	33	20	28													132
Avg./rush TFL - yds.	5.2 3-4	4.8 3-6	3.1 2-9	4.3 3-6	4.5 2-3													4.3 13-28
Passing Net Yards	330	201	160	214	250													1155
Sacks	2	3	4	3	4													16 99
Yds. Lost Gross Yds.	10 340	18 219	24 184	23 237	24 274													1254
Attempts Compl.	42 29	31 14	33 20	25 17	39 21													170 101
Pct. Int.	69.0%	45.2%	60.6%	68.0%	53.8%													59.4% 3
Avg./play	7.5	5.9	4.3	7.6	5.8													6.2
Kickoffs No.	4	5	3	5	5													22
In End Zone-TB Punts	3-1	4-4	2-1	4-3	5-5													18-14
No.	1	5	10	5	5													26
Yards Avg.	36 36.0	214 42.8	476 47.6	241 48.2	229 45.5													1196 46.0
Net Avg. Had Blocked	36.0 0	33.4 0	43.6 0	42.8 0	41.4 0													40.8 0
Kicks, Had Blocked	0-0	0-0	0-0	0-0	0													0 1-0
Field Goals-PATs Punt Returns		0-0	0-0															
No. Yards	<u>1</u>	<u>4</u> 59	9	3 66	6													11 143
Avg. Kickoff Returns	3.0	14.8	9.0	22.0	3.0													13.0
No.	3	1	1	0	1													6
Yards Avg.	51 17.0	17 17.0	14.0	0.0	20 20.0													102 17.0
Interception Returns No.	0	0	1	0	2													3
Yards	0	0	1	0	25													26
Avg. Penalties	0.0	0.0	1.0	0.0	12.5													8.7
No. Yds. Lost	12 106	13 100	5 30	7 50	7 49													44 335
Fumbles No.	2	0	2	1	2													7
Lost	2	0	0	1	0													3
Touchdowns Total TDs	1	1	1	3	0													6
Rush Pass	0	0	1 0	1 2	0		_					_	_					2
Returns	0	0	0	0	0													0
Fumble Returns Interception Returns	0	0	0	0	0													0
Extra Points  Made-Attempts	1-1	1-1	0-1	2-3	0-0													4-6
Kicking MdAtt. Rushing MdAtt.	1-1 0-0	1-1	0-0 0-0	2-3 0-0	0-0 0-0													4-5 0-0
Passing MdAtt.	0-0	0-0	0-0	0-0	0-0													0-0
Field Goals Made-Attempts	3-4	3-3	1-2	1-1	3-4													11-14
Red Zone Efficiency Scored-Attempts	0-4	0-2	1-1	2-3	0-4													3-14
Efficiency	0.0%		100.0%	67.0%	0.0%													21.4%
Goal-to-Go Efficiency Scored-Attempts	0-3	0-2	1-1	2-2	0-1													3-9
Efficiency Safeties	0.0%	0.0%	100.0%	100.0%	0.0%													33.3% 1
Total Points	16	16	11	23	9													75
Time of Poss. Avg.	33:39	32:33	34:29	25:08	32:51													30:58

				OPF	PONENTS	2022 SE	ASON G	AME-BY	-GAME S	STATIST	ICS							
	1/12)	(9/18)	9/25)	0/2)	(9/0	0/17)	10/23)	0/30)	1/13)	11/20)	1/27)	2/4)	12/11)	12/18)	2/25)	(1)	1/8)	
	at Sea. (9/12)	rs. Hou. (9/18)	ıs. S.F. (9/25)	at L.V. (10/2)	vs. Ind.(10/6)	at LAC (10/17)	vs. NYJ (10/23)	at Jac. (10/30)	at Ten. (11/13)	vs. L.V. (11/20)	at Car. (11/27)	at Bal. (12/4)	rs. K.C. (12/11)	ıs. Ari. (12/18)	at LAR (12/25)	at K.C. (1/1)	/s. LAC (1/8)	TOTALS
First Downs						ë	š	ë	ä	š	ä	ë	Š	š	ē	ä	š	
Total Rushing	19	15 7	13	25 14	19 4													91 31
Passing	9	6	9	11	14													49
Penalty Third-Down Efficiency	7	2	1	0	1													11
Converted	6	2	1	7	4													20
Attempts Efficiency	11 54.5%	13 15.4%	10 10.0%	14 50.0%	16 25.0%													64 31.3%
Fourth-Down Efficiency		10.470																01.070
Converted Attempts	<u>0</u>	<u>1</u>	0	0	0													1 4
Efficiency	0.0%	33.3%	0.0%	0.0%	0.0%													25.0%
Total Offense Net Yards	253	234	267	385	306													1445
Plays	49	59	52	74	73													307
Avg./play Rushing	5.2	4.0	5.1	5.2	4.2													4.7
Net Yards	76	80	88	212	106													562
Attempts Avg./rush	19 4.0	18 4.4	19 4.6	38 5.6	26 4.1													120 4.7
TFL - yds.	0-0	2-6	1-1	4-11	3-4													10-22
Passing Net Yards	177	154	179	173	200													883
Sacks	2	3	4	2	6													17
Yds. Lost Gross Yds.	18 195	23 177	32 211	15 188	51 251	-	-	-		-		-	-	-				139 1022
Attempts	28	38	29	34	41													170
Compl.	23	19	18	21	26													107
Pct. Int.	82.1% 0	50.0%	62.1% 1	61.8%	63.4%													62.9%
Avg./play	5.9	3.8	5.4	4.8	4.3													4.8
Kickoffs No.	4	4	4	7	5													24
In End Zone-TB	3-1	3-3	3-3	6-6	5-4													20-14
Punts No.	2	5	7	4	7													25
Yards	101	268	362	215	310													1256
Avg. Net Avg.	50.5 49.0	53.6 41.8	51.7 44.7	53.8 37.3	44.3 40.6													50.2 42.1
Had Blocked	0	0	0	0	0													0
Kicks, Had Blocked Field Goals-PATs	0-0	0-0	0-0	0-0	0-0													0-0
Punt Returns																		
No. Yards	0	1 7	5 40	7	13													11 67
Avg.	0.0	7.0	8.0	2.3	6.5													6.1
Kickoff Returns No.	3	1	2	2	0													8
Yards	77	22	23	49	0													171
Avg. Interception Returns	25.7	22.0	11.5	24.5	0.0													21.4
No.	0	1	0	0	2													3
Yards Avg.	0.0	0.0	0.0	0.0	35 17.5													35 0.0
Penalties																		
No. Yds. Lost	5 77	8 94	7 40	4 25	8 64													32 300
Fumbles																		
No. Lost	3	0	3	0	0													12 3
Touchdowns																		
Total TDs Rush	0	0	1 0	3	0													6 2
Pass	2	0	1	0	0													3
Returns Fumble Returns	0	0	0	0	0													1 0
Interception Returns	0	0	0	0	0													0
Extra Points  Made-Attempts	2-2	0-0	1-1	2-3	0-0													5-6
Kicking MdAtt.	2-2	0-0	1-1	2-3	0-0													5-6
Rushing MdAtt. Passing MdAtt.	0-0 0-0	0-0 0-0	0-0 0-0	0-0 0-0	0-0 0-0													0-0 0-0
Field Goals																		
Made-Attempts Red Zone Efficiency	1-1	3-3	1-1	4-4	4-4													13-13
Scored-Attempts	0-2	0-1	1-1	2-5	0-2													3-11
Efficiency Goal-to-Go Efficiency	0.0%	0.0%	100.0%	40.0%	0.0%													27.3%
Scored-Attempts	0-0	0-1	1-1	1-2	0-0													2-4
Efficiency Safeties	0.0%	0.0%	100.0%	50.0%	0.0%													50.0% 0
Total Points	17	9	0 10	0 32	12													80
Time of Poss. Avg.	26:21	27:27	25:31	34:52	34:36													29:02

# DENVER BRONCOS 2022 TIME SPENT IN LEAD CHART

		LE	D	TII	ED	ВЕН	IND
GAME	W/L	TIME	PCT	TIME	PCT	TIME	PCT
at Sea. (9/12)	L, 16-17	0:00:00	0.0%	6:44:00	11.2%	53:16:00	88.8%
vs. Hou. (9/18)	W, 16-9	15:48:00	26.3%	26:16:00	43.8%	17:56:00	29.9%
vs. S.F. (9/25)	W, 11-10	4:10:00	6.9%	7:04:00	11.8%	48:46:00	81.3%
at L.V. (10/2)	L, 23-32	5:59:00	10.0%	11:20:00	18.9%	42:41:00	71.1%
vs. Ind. (10/6)	L, 9-12	48:51:00	72.4%	15:19:00	22.7%	3:17:00	4.9%
at LAC (10/17)							
vs. NYJ (10/23)							
at Jac. (10/30)							
at Ten. (11/13)							
vs. L.V. (11/20)							
at Car. (11/27)							
at Bal. (12/4)							
vs. K.C. (12/11)							
vs. Ari. (12/18)							
at LAR (12/25)							
at K.C. (1/1)							
vs. LAC (1/8)							
	TOTAL	74:48:00	24.3%	66:43:00	21.7%	165:56:00	54.0%
	AVERAGE	14:57:36	<b>4. . . . . . . .</b>	13:20:36	£1.1 /0	33:11:12	J4.U /

BR	ONCO	S 2022	2 ID DRIVE	AN/	ALYSIS	
•	TD	TD Drive				
Yards	Length	Length	<b>Possession Time</b>	TDs	Plays	TDs
1-9 yards	3	-	00:00-00:59	-	1	-
10-19 yards	-	-	01:00-01:59	2	2	-
20-29 yards	2	-	02:00-02:59	2	3	1
30-39 yards	-	1	03:00-03:59	1	4	1
40-49 yards	-	-	04:00-04:59	-	5	1
50-59 yards	-	-	05:00-05:59	-	6	2
60-69 yards	1	1	06:00-06:59	1	7	-
70-79 yards	-	3	07:00-07:59	-	8	-
80-89 yards	-	1	08:00-08:59	-	9	-
90-99 yards	-	-	09:00-09:59	-	10	-
			10:00-10:59	-	11	-
			11:00-11:59	-	12	1
			12:00-12:59	-	13	-
			13:00-13:59	-	14	-
			14:00-14:59	-	15	-
			15:00 +	-	16+	-
TOTAL	6	6		6		6

		NCOS	DRIVE LEN	NENT
YARDS	TD	FG	TD	FG
(MINUS)	-	-	-	-
0-9	-	1	-	1
10-19	-	-	-	-
20-29	-	-	-	-
30-39	1	1	-	2
40-49	-	2	-	-
50-59	-	3	-	4
60-69	1	1	-	1
70-79	3	3	5	1
80-89	1	-	-	-
90-99	-	-	-	-
TOTAL	6	11	5	9
			•	

# 2022 LONGEST/SHORTEST SCORING DRIVES

15	(at Sea., Sept. 12, FG, 72 yds., 6:37)
14	(vs. Ind., Oct. 6, FG, 52 yds., 3:36)
3	(at Sea., Sept. 12, TD, 75 yds., 1:46)
4	(vs. S.F., Sept. 25, FG, 8 yds., 1:19)
80	(vs. S.F., Sept. 25, TD, 12 plays, 6:04)0
77	(at L.V., Oct 2, FG, 10 plays, 4:42)
0	(vs. Ind., Oct. 6, FG, 4 plays, 0:19)
8	(vs. S.F., Sept. 25, FG, 4 plays, 1:19)
6:37	(at Sea., Sept. 12, FG, 15 plays, 72 yds.)
5:59	(at L.V., Oct. 2, TD, 11 plays, 75 yds.)
0:19	(vs. Ind., Oct. 6, FG, 4 plays, 0 yds.)
1:19	(vs. S.F., Sept. 25, FG, 4 plays, 8 yds.)
	14 3 4 80 77 0 8 6:37 5:59

2022 GAME-OPENING DRIVES								
	BRONCOS OPPONENT							
	Pts.	FD	Yds.	Pts.	FD	Yds.		
at Sea. (9/12)	3	3	77	7	2	70		
vs. Hou. (9/18)	0	2	44	0	0	8		
vs. S.F. (9/25)	0	0	3	0	1	16		
at L.V. (10/2)	0	1	10	3	3	60		
vs. Ind. (10/6)	3	3	49	0	0	8		
at LAC (10/17)	-	-	-	-	-	-		
vs. NYJ (10/23)	-	-	-	-	-	-		
at Jac. (10/30)	-	-	-	-	-	-		
at Ten. (11/13)	-	-	-	-	-	-		
vs. L.V. (11/20)	-	-	-	-	-	-		
at Car. (11/27)	-	-	-	-	-	-		
at Bal. (12/4)	-	-	-	-	-	-		
vs. K.C. (12/11)	-	-	-	-	-	-		
vs. Ari. (12/18)	-	-	-	-	-	-		
at LAR (12/25)	-	-	-	-	-	-		
at K.C. (1/1)	-	-	-	-	-	-		
vs. LAC (1/8)	-	-	-	-	-	-		
TOTAL	6	9	183	10	6	162		

2022	2 2ND	HAL	r-UPEI	NING L	JKIVE	5
		BRONC	os		OPPONEN	IT
	Pts.	FD	Yds.	Pts.	FD	Yds.
at Sea. (9/12)	0	3	78	0	3	37
vs. Hou. (9/18)	0	0	-6	3	4	39
vs. S.F. (9/25)	0	0	-4	0	1	7
at L.V. (10/2)	0	1	12	0	1	6
vs. Ind. (10/6)	0	1	11	3	2	34
at LAC (10/17)	-	-	-	-	-	-
vs. NYJ (10/23)	-	-	-	-	-	-
at Jac. (10/30)	-	-	-	-	-	-
at Ten. (11/13)	-	-	-	-	-	-
vs. L.V. (11/20)	-	-	-	-	-	-
at Car. (11/27)	-	-	-	-	-	-
at Bal. (12/4)	-	-	-	-	-	-
vs. K.C. (12/11)	-	-	-	-	-	-
vs. Ari. (12/18)	-	-	-	-	-	-
at LAR (12/25)	-	-	-	-	-	-
at K.C. (1/1)	-	-	-	-	-	-
vs. LAC (1/8)	-	-	-	-	-	-
TOTAL	0	5	91	6	11	123

	BRONCOS 2022 GAME-BY-GAME SCORING DRIVES								
Opponent	Plays	Yards	Time	Res.	Qtr	Scoring Play	Quarterback		
at Sea. (9/12)	9	77	4:31	FG	1	McManus 30 yd. Field Goal	Wilson		
	3	75	1:46	TD	2	Jeudy 67 yd. pass from Wilson	Wilson		
	9	57	2:24	FG	2	McManus 40 yd. Field Goal	Wilson		
	15	72	6:37	FG	4	McManus 26 yd. Field Goal	Wilson		
vs. Hou (9/18)	8	63	2:18	FG	1	McManus 20 yd. Field Goal	Wilson		
	9	70	3:44	FG	2	McManus 24 yd. Field Goal	Wilson		
	6	62	3:56	TD	4	Saubert 22 yd. pass from Wilson	Wilson		
	12	54	6:12	FG	4	McManus 50 yd. Field Goal	Wilson		
vs. S.F. (9/25)	8	57	3:11	FG	2	McManus 55 yd. Field Goal	Wilson		
	12	80	6:04	TD	4	Gordon 1 yd. run	Wilson		
at L.V. (10/2)	4	34	2:09	TD	1	Sutton 5 yd. pass from Wilson	Wilson		
	7	39	3:43	FG	2	McManus 28 yd. Field Goal	Wilson		
	5	75	1:51	TD	2	Jeudy 20 yd. pass from Wilson	Wilson		
	6	75	2:34	TD	4	Wilson 3 yd. run	Wilson		
vs. Ind. (10/6)	10	49	4:09	FG	1	McManus 33 yd. Field Goal	Wilson		
	10	40	4:14	FG	2	McManus 44 yd. Field Goal	Wilson		
	4	0	0:19	FG	3	McManus 45 yd. Field Goal	Wilson		
at LAC (10/17)	-	-	-	-	-				
vs. NYJ (10/23)	-	-	-	-	-				
at Jac. (10/30)	-	-	-	-	-				
at Ten. (11/13)	-	-	-	-	-				
vs. L.V. (11/20)	-	-	-	-	-				
at Car. (11/27)	-	-	-	-	-				
at Bal. (12/4)	-	-	-	-	-				
vs. K.C. (12/11)	-	-	-	-	-				
vs. Ari. (12/18)	-	-	-	-	-				
at LAR (12/25)	-	-	-	-	-				
at K.C. (1/1)	-	-	-	-	-				
vs. LAC (1/8)	-	-	-	-	-				
AVERAGE	8.1	63.6	3:38						
TD AVG.	6.0	66.8	3:03						
FG AVG.	9.6	61.1	4:05						

Category	Player	AFC Rank	AFC Leader	NFL Rank	NFL Leader
Scoring	Brandon McManus - 37	T-8th	Daniel Carlson, L.V 53	T-13th	Daniel Carlson, L.V 53
Rushing Yards	Javonte Williams - 204	19th	Nick Chubb, Cle 593	37th	Nick Chubb, Cle 593
Passing Yards	Russell Wilson - 1,254	7th	Josh Allen, Buf 1,651	14th	Josh Allen, Buf 1,651
Passer Rating	Russell Wilson - 82.8.	13th	Tua Tagovailoa, Mia 109.9	27th	Jordan Love, G.B 118.8
Receiving Yards	Courtland Sutton - 417	3rd	Tyreek Hill, Mia 524	T-6th	Justin Jefferson, Min 547
Receptions	Courtland Sutton - 29	T-7th	Stefon Diggs, Buf 39	T-13th	Cooper Kupp, LAR - 49
Gross Punting Avg	Corliss Waitman - 46.0	T-8th	Ryan Stonehouse, Ten 54.9	T-19th	Ryan Stonehouse, Ten 54.9
Net Punting Avg	Corliss Waitman - 40.8	12th	Tommy Townsend, K.C 48.7	26th	Tommy Townsend, K.C 48.
Interceptions	Caden Sterns - 2	T-5th	Jordan Poyer, Buf 4	T-7th	Jordan Poyer, Buf 4
Sacks	Bradley Chubb - 5.5	T-3rd	Crosby, L.V./Judon, N.E 6.0	T-5th	Four Players - 6.0
Kickoff Ret. Avg	Montrell Washington - 17.0	T-24th	Kyle Dugger - 37.0	T-50th	Kalif Raymond, Det 52.0
Punt Ret. Avg	Montrell Washington - 13.0	4th	Marcus Jones, N.E 24.5	5th	Marcus Jones, N.E 20.3

	HOW THE BRON	ICOS RANK <u>in ti</u>	HE AFC AND NFL — 20	22 SEASOI	N
Offense	Total	AFC Rank	AFC Leader	NFL Rank	NFL Leader
Points Per Game	15.0	15th	Kansas City - 31.8	31st	Kansas City - 31.8
Total Yards Per Game	343.6	11th	Buffalo - 440.4	18th	Buffalo - 440.4
Yards Per Play	5.4	10th	Buffalo - 6.7	18th	Buffalo - 6.7
Rushing Yards Per Game	112.6	8th	Cleveland - 192.4	19th	Cleveland - 192.4
Net Passing Yds. Per Game	231.0	10th	Buffalo - 324.0	19th	Buffalo - 324.0
Interceptions Thrown (fewest)	3	T-3rd	Kansas City/L.A. Chargers - 2	T-7th	Dallas/Tampa Bay - 1
First Downs Per Game	16.8	T-14th	Kansas City - 24.8	T-27th	Kansas City - 24.8
Third-Down Efficiency	30.6%	15th	Buffalo - 55.7%	30th	Buffalo - 55.7%
Fourth-Down Efficiency	50.0%	T-5th	Buffalo/Las Vegas - 71.4%	T-11th	Miinnesota - 75.0%
Red-Zone Efficiency	21.4%	16th	Tennessee - 92.3%	32nd	Tennessee - 92.3%
Kickoff Ret. Avg.	17.0	15th	Baltimore - 36.6	29th	Baltimore - 36.6
Punt Ret. Avg.	13.0	3rd	N.Y. Jets - 14.0	4th	Atlanta - 15.7
Defense	Total	AFC Rank	AFC Leader	NFL Rank	NFL Leader
Points Per Game	16.0	T-2nd	Buffalo - 12.2	T-4th	Buffalo - 12.2
Total Yards Per Game	289.0	2nd	Buffalo - 260.4	3rd	San Francisco - 249.2
Yards Per Play	4.7	2nd	Buffalo - 4.4	6th	San Francisco - 4.0
Rushing Yards Per Game	112.4	10th	Buffalo - 77.8	15th	Buffalo -77.8
Net Passing Yds. Per Game	176.6	1st	Denver - 176.6	1st	Denver - 176.6
Interceptions (most)	3	T-11st	Three Teams - 8	T-18th	Three Teams - 8
First Downs Per Game	18.2	T-1st	Three Teams - 18.2	T-7th	San Francisco - 15.8
Third-Down Efficiency	31.3%	2nd	Tennessee - 27.1%	7th	Tennessee - 27.1%
Fourth-Down Efficiency	25.0%	T-2nd	Cincinnati - 16.7%	T-2nd	Cincinnati - 16.7%
Red-Zone Efficiency	27.3%	1st	Denver - 27.3%	1st	Denver - 27.3%
Kickoff Ret. Avg.	21.4	8th	Cincinnati - 15.6	T-16th	Cincinnati - 15.6
Punt Ret. Avg.	6.3	6th	Buffalo - 0.0	10th	Buffalo - 0.0

2022 DENVER BRONCOS WEEK-BY-WEEK NFL RANKINGS								
		OFFENSE		DEFENSE				
Game	Total	Rush	Pass	Total	Rush	Pass		
at Seattle Seahawks (9/12)	433.0 (4th)	103.0 (T-16th)	330.0 (3rd)	253.0 (4th)	76.0 (T-8th)	177.0 (6th)		
vs. Houston Texans (9/18)	391.5 (7th)	126.0 (10th)	265.5 (8th)	243.5 (3rd)	78.0 (T-5th)	165.5 (5th)		
vs. San Francisco 49ers (9/25)	348.0 (16th)	117.7 (12th)	230.8 (18th)	251.3 (3rd)	81.3 (6th)	170.0 (3rd)		
at Las Vegas Raiders (10/2)	335.8 (21st)	109.5 (18th)	226.3 (T-19th)	284.8 (4th)	114.0 (18th)	170.8 (5th)		
vs. Indianapolis Colts (10/6)	343.6 (18th)	112.6 (19th)	231.0 (19th)	289.0 (3rd)	112.4 (15th)	176.6 (1st)		
at Los Angeles Chargers (10/17)	-	-	-	ı	-			
vs. New York Jets (10/23)		-	-	ı	-	,		
at Jacksonville Jaguars (10/30)		-	-	ı	-	ı		
at Tennessee Titans (11/13)	-	-	-	-	-	-		
vs. Las Vegas Raiders (11/20)	-	-	-	-	-	-		
at Carolina Panthers (11/27)	-	-	-	ı	-			
at Baltimore Ravens (12/4)	-	-	-	ı	-			
vs. Kansas City Chiefs (12/11)	-	-	-	ı	-	ı		
vs. Arizona Cardinals (12/18)	-	-	-		-	-		
at Los Angeles Rams (12/25)	-	-	-	-	-	-		
at Kansas City Chiefs (1/1)	-	-	-	-	-	-		
vs. Los Angeles Chargers (1/8)	-	-	-	-	-	-		

					OS 2022 BIG-PLAY	LUG
	BRONCO	S RUSHIN	IG (10+Yard	is)		BRON
Game	Qtr.	Time	Yards	Player	Game	Qtr.
at Sea. (9/12)	1	2:55	13	Williams	at Sea. (9/12)	2
	3	12:14	13	Gordon III		2
	1	9:04	10	Williams		1
	2	2:19	10	Williams		1
vs. Hou. (9/18)	1	7:09	19	Washington	vs. Hou. (9/18)	4
	2	7:38	17	Williams		2
	3	2:33	17	Williams		4
						1
						4
vs. S.F. (9/25)	2	6:04	16	Williams	vs. S.F. (9/25)	1
(-, -,	4	6:28	12	Wilson	(3. 3)	4
	•	0.20				2
at L.V. (10/2)	2	2:32	13	Williams	at L.V. (10/2)	2
(,	3	12:29	13	Boone		2
	4	9:11	13	Wilson		2 2
	7	5.11	10	Wilson		1
vs. Ind. (10/6)	1	10:59	18	Wilson	vs. Ind. (10/6)	2
vs. IIIu. (10/0)	4	4:42	18	Boone	vs. mu. (10/0)	OT
	4	6:47	17	Gordon		3
	4	0.47	17	dordon		OT
at LAC (10/17)					at LAC (10/17)	-
vs. NYJ (10/23)	_	_	-	-	vs. NYJ (10/23)	
at Jac. (10/30)	-	_	-	-	at Jac. (10/30)	
at Ten. (11/13)	-	_	-	-	at Ten. (11/13)	-
vs. L.V. (11/20)	-	-	-		vs. L.V. (11/20)	-
at Car. (11/27)	-	-	-	-	at Car. (11/27)	-
at Bal. (12/4)	-	-	-	-	at Bal. (12/4)	-
vs. K.C. (12/11)	-	-	-	-	vs. K.C. (12/11)	-
vs. Ari. (12/18)	-	-	-	-	vs. Ari. (12/18)	-
at LAR (12/25)	-	-	-	-	at LAR (12/25)	
at K.C. (1/1)	-	-	-	-	at K.C. (1/1)	-
vs. LAC (1/8)	-	-	-	<u> -                                     </u>	vs. LAC (1/8)	

	BRONCO	S PASSIN	G (20+Yaı	ds)
Game	Qtr.	Time	Yards	QB/Receiver
at Sea. (9/12)	2	5:46	67	Wilson/Jeudy
	2	0:48	30	Wilson/Sutton
	1	9:43	27	Wilson/Beck
	1	11:18	25	Wilson/Beck
vs. Hou. (9/18)	4	15:00	35	Wilson/Sutton
	2	2:00	34	Wilson/Sutton
	4	12:42	22	Wilson/Saubert
	1	12:24	21	Wilson/Sutton
	4	7:38	20	Wilson/Hinton
vs. S.F. (9/25)	1	0:07	34	Wilson/Sutton
	4	8:16	27	Wilson/Hinton
	2	4:43	22	Wilson/Gordon
at L.V. (10/2)	4	7:54	55	Wilson/Hamler
	2	1:36	35	Wilson/Hinton
	2	11:01	32	Wilson/Jeudy
	1	4:54	25	Wilson/Saubert
	2	1:29	20	Wilson/Jeudy
vs. Ind. (10/6)	3	8:12	51	Wilson/Sutton
. ( ., .,	OT	5:16	37	Wilson/Jeudy
	3	0:30	34	Wilson/Boone
	OT	5:50	24	Wilson/Gordon
at LAC (10/17)	-	-	-	-
vs. NYJ (10/23)	-	-	-	-
at Jac. (10/30)	-	-	-	-
at Ten. (11/13)	-	-	-	-
vs. L.V. (11/20)	-	-	-	
at Car. (11/27)	-	-	-	-
at Bal. (12/4)	-	-	-	-
vs. K.C. (12/11)	-	-	-	-
vs. Ari. (12/18)	-	-	-	-
at LAR (12/25)	-	-	-	-
at K.C. (1/1)	-	-	-	-
vs. LAC (1/8)	-	-	-	

			DENVEF	R BRONCOS 20	22 OPPONENT BIG	-PLAY LO	OG
	OPPONEN	IT RUSHI	NG (10+Yard	is)		OPPONEN	NT PA
Game	Qtr.	Time	Yards	Player	Game	Qtr.	Tir
at Sea. (9/12)	2	11:01	28	Penny	at Sea. (9/12)	1	11:
	3	0:40	14	Smith	1 1	1	6:
	1	5:33	12	Penny		2	2:
vs. Hou. (9/18)	1	5:24	12	Pierce	vs. Hou. (9/18)	4	12
	3	13:37	11	Pierce	1 1	2	9:
	3	13:00	11	Pierce		4	3:
	1	3:13	10	Mills	1 1	4	3:
vs. S.F. (9/25)	1	4:13	37	Wilson	vs. S.F. (9/25)	2	11:
	3	5:13	18	Wilson	1 1	4	12
						1	11:
at L.V. (10/2)	43	6:00	3	Jacobs	at L.V. (10/2)	1	13
, ,	22	2:53	4	White	11 ` ` ′		
	20	0:17	2	Carr			
	11	4:30	4	Jacobs			
	10	11:53	2	Jacobs	1 1		
vs. Ind. (10/6)	4	0:47	17	Jackson	vs. Ind. (10/6)	1	9:
, ,	2	7:03	15	Lindsay	1 1 '''	4	13
	3	10:19	13	Jackson	1 1		
	4	14:07	12	Jackson	1 1		
at LAC (10/17)	-	-	-	-	at LAC (10/17)	-	
vs. NYJ (10/23)	-	-	-	-	vs. NYJ (10/23)	-	
at Jac. (10/30)	_	-	-	=	at Jac. (10/30)	=	
at Ten. (11/13)	-	-	-	-	at Ten. (11/13)	-	
vs. L.V. (11/20)	-	-	-	-	vs. L.V. (11/20)	-	
at Car. (11/27)	-	-	-	-	at Car. (11/27)	-	
at Bal. (12/4)	-	-	-	-	at Bal. (12/4)	-	
vs. K.C. (12/11)	-	-	-	=	vs. K.C. (12/11)	-	
vs. Ari. (12/18)	-	-	-	-	vs. Ari. (12/18)	-	
at LAR (12/25)	-	-	-	=	at LAR (12/25)	-	
at K.C. (1/1)	-	-	-	-	at K.C. (1/1)	-	
vs. LAC (1/8)	-	-	-	-	vs. LAC (1/8)	-	

	OPPONEN	IT PASSIN	IG (20+Ya	ırds)
Game	Qtr.	Time	Yards	QB/Receiver
at Sea. (9/12)	1	11:37	38	Smith/Dissly
	1	6:40	28	Smith/Fant
	2	2:31	25	Smith/Parkinson
vs. Hou. (9/18)	4	12:37	29	Mills/Collins
	2	9:45	25	Mills/Cooks
	4	3:10	23	Mills/Cooks
	4	3:36	20	Mills/Collins
vs. S.F. (9/25)	2	11:51	32	Garoppolo/Samuel
	4	12:28	24	Garoppolo/Juszczyk
	1	11:07	20	Garoppolo/Aiyuk
at L.V. (10/2)	1	13:23	20	Carr/Adams
vs. Ind. (10/6)	1	9:28	21	Ryan/Jackson
	4	13:03	21	Ryan/Lindsay
at LAC (10/17)	-	-	-	-
vs. NYJ (10/23)	-	-	-	-
at Jac. (10/30)	-	-	-	-
at Ten. (11/13)	-	-	-	-
vs. L.V. (11/20)	_	-	_	-
at Car. (11/27)	-	-	-	-
at Bal. (12/4)	-	-	-	-
vs. K.C. (12/11)	-	-	-	-
vs. Ari. (12/18)	-	-	-	_
at LAR (12/25)	-	-	-	-
at K.C. (1/1)	-	-	-	-
vs. LAC (1/8)	-	-	_	-

			1	DDO	NCOS			ODDO:	NENTS	
GAME	W/L	+/-	INT	FUM	Total	Pts.	INT	FUM	Total	Pts.
at Sea. (9/12)	L	-1	0	1	1	0	0	2	2	0
rs. Hou. (9/18)	W	-1	0	0	0	0	1	0	0	3
/s. S.F. (9/25)	W	3	1	2	3	0	0	0	0	0
at L.V. (10/2)	L	-1	0	0	0	0	0	1	1	7
vs. Ind. (10/6)	L	0	2	0	0	3	2	0	0	3
at LAC (10/17)	-	-	-	-	-	-	-	-	-	-
rs. NYJ (10/23)	-	-	-	-	-	-	-	-	-	-
at Jac. (10/30)	-	-	-	-	-	-	-	-	-	-
at Ten. (11/13)	-	-	-	-	-	-	-	-	-	-
vs. L.V. (11/20)	-	-	-	-	-	-	-	-	-	-
at Car. (11/27)	-	-	-	-	-	-	-	-	-	-
at Bal. (12/4)	-	-	-	-	-	-	-	-	-	-
vs. K.C. (12/11)	-	-	-	-	-	-	-	-	-	-
/s. Ari. (12/18)	-	-	-	-	-	-	-	-	-	-
at LAR (12/25)	-	-	-	-	-	-	-	-	-	-
nt K.C. (1/1)	-	-	-	-	-	-	-	-	-	-
vs. LAC (1/8)	-	-	-	-	-	-	-	-	-	-
TOTALS	2-3	0	3	3	6	3	3	3	6	13

_ т	AVE.	Λ\ <i>Λ</i> \Λ\	'C /6 TO	)T 2	INT 2 EUN	2 ntc \		C	WEA	WAV	2 (6 T
		Time			INT, 3 FUN	i, δ μιδ.) Field Pos.	Die			WAYS	
Game		11 <b>me</b> 5:41	Takeawa Fumble	ay	Player		Pts. ○	Game			Givea
at Sea. (9/12)	3	5:41	Fumble		Gregory	SEA 49	U	at Sea. (9/12)	3 3	7:42 3:08	Fumb Fumb
vs. Hou. (9/18)					None			vs. Hou. (9/18)	3	13:47	Interc
vs. S.F. (9/25)	3	12:44	Fumble		N/A	50	0	vs. S.F. (9/25)		10.17	1111010
10. 0 (0, 20)	4	2:13	Intercep	tion	Griffith	DEN 41	0	(0,20)			
	4	1:15	Fumble		Locke	SF 24	0				
at L.V. (10/2)					None	0. 2.		at L.V. (10/2)	2	3:15	Fumb
vs. Ind. (10/6)	2	5:50	Intercep	tion	Sterns	DEN 38	0	vs. Ind. (10/6)	-	-	_
,	3	3:44	Intercep	tion	Sterns	IND 27	3	,			
at LAC (10/17)	-	-	-		-	-	-	at LAC (10/17)	-	-	-
vs. NYJ (10/23)	-	-	-		-	-	-	vs. NYJ (10/23)	-	-	-
at Jac. (10/30)	-	-	-		-	-	-	at Jac. (10/30)	-	-	-
at Ten. (11/13)	-	-	-		-	-	-	at Ten. (11/13)	-	-	-
vs. L.V. (11/20)	-	-	-		-	-	-	vs. L.V. (11/20)	-	-	-
at Car. (11/27)	-	-	-		-	-	-	at Car. (11/27)	-	-	-
at Bal. (12/4)	-	-	-		-	-	-	at Bal. (12/4)	-	-	-
vs. K.C. (12/11)	-	-	-		-	-	-	vs. K.C. (12/11)	-	-	-
vs. Ari. (12/18)	-	-	-		-	-	-	vs. Ari. (12/18)	-	-	-
at LAR (12/25)	-	-	-		-	-	-	at LAR (12/25)	-	-	-
at K.C. (1/1)	-	-	-		-	-	-	at K.C. (1/1)	-	-	-
vs. LAC (1/8)	-	-	-		-	-	-	vs. LAC (1/8)	-	-	-
, ,								, ,			
<b>BRONCOS T</b>	AKE	AWA	' LEADE	ERS				BRONCOS O	<b>HIVE</b>	AWAY	LEAI
Player	INT	FUM	Totals	Pts.				Player	INT	FUM	Total
Sterns	2	0	2	3				Gordon III	0	2	2
Gregory	0	1	1	0				Williams	0	1	1
Locke	0	1	1	0				Wilson	3	0	1
Griffith	1	0	1	0				TOTALS	3	3	4
N/A	0	1	0	0							
TOTALS	3	3	5	3							

-01		MANA	) /C TO	- 0-1	NT OFILE	40	
			•		NT, 3 FUM,		
Game		Time		ay	Player	Field Pos.	Pts.
at Sea. (9/12)	3	7:42	Fumble		Gordon III	SEA 2	0
	3	3:08	Fumble		Williams	SEA 3	0
vs. Hou. (9/18)	3	13:47	Intercep	tion	Wilson	DEN 45	3
vs. S.F. (9/25)					None		
at L.V. (10/2)	2	3:15	Fumble		Gordon III	TD	7
vs. Ind. (10/6)	-	-	-		-	-	-
at LAC (10/17)	_	-	_		-	_	_
vs. NYJ (10/23)	_	_	-		-	-	_
at Jac. (10/30)	-	-	-		-	-	-
at Ten. (11/13)	-	-	-		-	-	-
vs. L.V. (11/20)	-	-	-		-	-	-
at Car. (11/27)	-	-	-		-	-	-
at Bal. (12/4)	-	-	-		-	-	-
vs. K.C. (12/11)	-	-	-		-	-	-
vs. Ari. (12/18)	-	-	-		-	-	-
at LAR (12/25)	-	-	-		-	-	-
at K.C. (1/1)	-	-	-		-	-	-
vs. LAC (1/8)	-	-	-		-	-	-
, ,							
BRONCOS G	ilVE/	AWAY	LEADE	RS			
Player	INT	FUM	Totals	Pts.			
Gordon III	0	2	2	7			
Williams	0	1	1	0			
Wilson	3	0	1	6			
TOTALS	3	3	4	13			

	2022 SEASOI	N INDI	VIDUAL GAME	-BY-	GAME STATIST	ics —	- B	RONCOS LEAD	ERS		
	SCORING		RUSHES		RUSH YD	S		RECEPTIONS		REC. YDS	
Game											
at Sea. (9/12)	McManus	10	Gordon	12	Gordon	58	J	J. Williams	11	J. Williams	65
vs. Hou. (9/18)	McManus	10	J. Williams	15	J. Williams	75		Sutton	7	Sutton	122
vs. S.F. (9/25)	Gordon	6	J. Williams	15	J. Williams	58		Sutton	8	Sutton	97
at L.V. (10/2)	Three Players	6	J. Williams	10	J. Williams	28		Sutton	5	Sutton	52
vs. Ind. (10/6)	McManus	9	Gordon	15	Gordon	54		Sutton/Saubert	5	Sutton	74
at LAC (10/17)	IVICIVIAITUS	9	dordon	13	dordon	34		Julion/Jaubert	3	Julion	74
vs. NYJ (10/23)									1		-
		-		-		-			1		-
at Jac. (10/30)		-		-		-			-		-
at Ten. (11/13)		-		-		-			-		-
vs. L.V. (11/20)		-		-		-			-		-
at Car. (11/27)		-		-		-			-		-
at Bal. (12/4)		-		-		-			-		-
vs. K.C. (12/11)		-		-		-			-		-
vs. Ari. (12/18)		-		-		-			-		-
at LAR (12/25)		-		-		-			-		-
at K.C. (1/1)		-		-		-			-		-
vs. LAC (1/8)	T40// F0	-	04010	-	INTO	-	▮	D40050 D55	-	0T T40// F	-
	TACKLES		SACKS		INTS		ļ	PASSES DEF.		ST. TACKLE	ა
Game											
at Sea. (9/12)	Singleton / Simmons	9	Chubb	2	None	0		Darby / D.J. Jones	1	Three Players	1
vs. Hou. (9/18)	Sterns	5	D. Jones	2	None	0	S	Singleton	2	Turner-Yell/Patrick	1
vs. S.F. (9/25)	Jewell/Purcell	5	Four Players	1	Griffith	1	S	Surtain II	2	Singleton	3
at L.V. (10/2)	Jewell	7	K. Williams/ D.J. Jon	1	None	0	S	Surtain II	2	Four Players	1
vs. Ind. (10/6)	Singleton	9	Chubb	2.5	Sterns	2	S	Sterns	3	Three Players	1
at LAC (10/17)		-		-		-			-		-
vs. NYJ (10/23)		-		-		-			-		-
at Jac. (10/30)		-		-		-			-		-
at Ten. (11/13)		-		-		-			-		-
vs. L.V. (11/20)		-		-		-			-		-
at Car. (11/27)		-		-		-			-		-
at Bal. (12/4)		-		-		-			-		-
vs. K.C. (12/11)		-		-		-			-		-
vs. Ari. (12/18)		-		-		-			-		_
at LAR (12/25)		-		_		-			-		_
at K.C. (1/1)		_		_		_			_		_
vs. LAC (1/8)		_		_		_			_		_
10. 2.10 (1/0)	PUNT RET.		PR YDS		KICKOFF RE	T.	l	KOR YDS		PUNTS	
Game											
at Sea. (9/12)	Washington	1	Washington	3	Washington	3	l l	Washington	51	Waitman	1
vs. Hou. (9/18)	Washington	4	Washington	59	Washington	1		Washington	17	Waitman	5
vs. S.F. (9/25)	Washington	1	Washington	9	Washington	1		Washington	14	Waitman	10
at L.V. (10/2)	Washington	3	Washington	66	Touchback	0		Vone	0	Waitman	5
vs. Ind. (10/6)	Washington	2	Washington	6	Washington	1		Washington	20	Waitman	5
at LAC (10/17)	··ασιπισιυπ	-	**asimyton	_	**asimigion	<u> </u>		rradiniyt011	_	vannan	J -
vs. NYJ (10/23)		-		_		_ [			_ []		
at Jac. (10/30)				[ ]		-			_ [		-
, ,				_		-			[ ]		-
at Ten. (11/13)		-		-		-			-		-
vs. L.V. (11/20)		-		-		-			-		-
at Car. (11/27)		-		-		-			-		-
at Bal. (12/4)		-		-		-			-		-
vs. K.C. (12/11)		-		-		-			-		-
vs. Ari. (12/18)		-		-		-			-		-
at LAR (12/25)		-		-		-			- []		-
at K.C. (1/1)		-		-		-			- []		-
vs. LAC (1/8)		-		-		-			-		-

	2022 SEASON	NDIV	IDUAL GAME-	BY-G <i>i</i>	AME STATISTIC	cs — c	OPPONENTS LE	ADER	S	
	SCORING		RUSHES		RUSH YDS	3	RECEPTION	S	REC. YDS	
Game										
	Dissly / Parkinson	6	Penny	12	Penny	60	Metcalf	7	Dissly / Parkinson	43
vs. Hou. (9/18)	Fairbairn	9	Pierce	15	Pierce	69	Collins/Cooks	4	Collins	58
vs. S.F. (9/25)	Aiyuk	6	Wilson	12	Wilson	75	Samuel	5	Samuel	73
at L.V. (10/2)		14	J. Jacobs	28	J. Jacobs	144	D. Adams	9	D. Adams	101
vs. Ind. (10/6)		12	Jackson	13	Jackson	52	Pierce	8	Pierce	81
at LAC (10/17)	<u></u> g	-		-		-		-		-
vs. NYJ (10/23)		- 11		_		_		_		_
at Jac. (10/30)		_		_		_		_		_
at Ten. (11/13)		_		_		_		_		_
vs. L.V. (11/20)		_		_		_		_		_
at Car. (11/27)		_		_		_		_		_
at Bal. (12/4)		. 11		_		_		_		_
vs. K.C. (12/11)		_		_		_		_		_
vs. Ari. (12/11)										_
, ,		·		-		-		-		-
at LAR (12/25)		- 11		-		-		-		-
at K.C. (1/1)		- 11		-		-		-		-
vs. LAC (1/8)	TACKLES	_	SACKS		INTS	-	PASSES DE	-	ST. TACKLE	
	TAUKLES		SAUKS		INTO		PASSES DE		ST. TACKLE	ა
Game										
, ,		12	Barton / Nwosu	1	None	0	Four Players	1	Muse	2
vs. Hou. (9/18)	Stingley	8	Green	1.5	Kirksey	1	Stingley	2	Stewart	2
vs. S.F. (9/25)	Greenlaw/Moseley	5	Four Players	1	None	0	Five Players	1	None	0
at L.V. (10/2)	Perryman/Crosby	4	Crosby	2	None	0	Hobbs	1	Butler	2
vs. Ind. (10/6)	Okereke/Franklin	9	Buckner	2	Gilmore/Thomas	1	Gilmore/Thomas	2	Three Players	1
at LAC (10/17)		-		-		-		-		-
vs. NYJ (10/23)		-		-		-		-		-
at Jac. (10/30)		-		-		-		-		-
at Ten. (11/13)		-		-		-		-		-
vs. L.V. (11/20)		-		-		-		-		-
at Car. (11/27)		-		-		-		-		-
at Bal. (12/4)		-		-		-		-		-
vs. K.C. (12/11)		-		-		-		-		-
vs. Ari. (12/18)		-		-		-		-		-
at LAR (12/25)		-		-		-		-		-
at K.C. (1/1)		-		-		-		-		-
vs. LAC (1/8)		-		-		-		-		-
	PUNT RET.		PR YDS		KICKOFF RE	Г.	KOR YDS		PUNTS	
Game										
at Sea. (9/12)	N/A	0	N/A	0	Dallas	3	Dallas	77	Dickson	2
vs. Hou. (9/18)	D. King	1	D. King	7	T. Smith	1	T. Smith	22	C. Johnston	5
vs. S.F. (9/25)	McCloud	5	McCloud	40	McCloud	2	McCloud	23	Wishnowsky	7
at L.V. (10/2)	K. Cole	2	K. Cole	7	Bolden	1	Bolden	32	A. Cole	4
vs. Ind. (10/6)	Rodgers	2	Rodgers	13	Touchback	5	None	0	Haack	7
at LAC (10/17)		-		-		-		-		-
vs. NYJ (10/23)		-		-	1	-		-	1	-
at Jac. (10/30)		-		-	1	-		-	1	-
at Ten. (11/13)		-		-		-		-		-
vs. L.V. (11/20)		-		-	1	-		-	1	-
at Car. (11/27)		-		-	1	-		-	1	-
at Bal. (12/4)		-		-		-		-		-
vs. K.C. (12/11)		-		-	1	-		-	1	-
vs. Ari. (12/18)		_ []		-		_		.		-
at LAR (12/25)		_		_	1	_		.	1	_
at K.C. (1/1)		_ []		_	1	_		.	1	_
vs. LAC (1/8)		_		_	1	_		.	1	_

	at Sea. (9/12)	vs. Hou. (9/18)	s. S.F. (9/25)	at L.V. (10/2)	vs. Ind.(10/6)	at LAC (10/17)	vs. NYJ (10/23)	at Jac. (10/30)	at Ten. (11/13)	vs. L.V. (11/20)	at Car. (11/27)	at Bal. (12/4)	vs. K.C. (12/11)	vs. Ari. (12/18)	at LAR (12/25)	at K.C. (1/1)	vs. LAC (1/8)	
I II			.XS			<u>e</u>	×	7	76	×	<u>8</u>	7	×	×	<u>e</u>	75	×	
losey Jewell	0	0	9	14	7													
(areem Jackson	3 9	6 5	6 0	7 0	7 9													
Alex Singleton Pat Surtain II	4	2	1	8	7													
Jonas Griffith	3	3	3	8	4													
K'Waun Williams	2	4	5	5	5													
Caden Sterns	1	6	4	6	3													
Bradley Chubb	5	0	2	3	7													
Dre'Mont Jones	1	6	3	4	1													
D.J. Jones	4	3	0	3	5													
Ronald Darby	6	1	3	2	2													
Mike Purcell	1	1	5	4	2													
Damarri Mathis	0	5	0	1	6													
DeShawn Williams	3	1	4	1	1													
Justin Simmons	9	0	0	0	0													
Randy Gregory	1	3	3	2	0													
Baron Browning	1	0	0	2	5													
P.J. Locke	0	1	3	0	0													
Matt Henningsen	0	1	0	1	2													
Eyioma Uwazurike	0	0	0	0	3													
Nik Bonitto	0	0	1	0	1													
Jonathon Cooper	1	0	0	0	0													
Essang Bassey	0	0	0	0	1													
TOTALS	53	48	43	57	78	0	0	0	0	0	0	0	0	0	0	0	0	
			BRO	NCO	S 20	22 G	AME	-BY-	GAN	IE S	ACK	CHAI	RT					
Bradley Chubb Dre'Mont Jones D.J. Jones Randy Gregory Josey Jewell Baron Browning K'Waun Williams	ο at Sea. (9/12)	. vs. Hou. (9/18)	BR0 (9/52) 1 1 1	at L.V. (10/2)	\$ 20 (9/01) rws. lud.(10/9) 2.5 0.5 1 0.5 1.5	at LAC (10/17)	VS. NYJ (10/23)	at Jac. (10/30)	at Ten. (11/13)	VS. L.V. (11/20)	at Car. (11/27)	at Bal. (12/4)	vs. K.C. (12/11)	vs. Ari. (12/18)	at LAR (12/25)	at K.C. (1/1)	vs. LAC (1/8)	
Dre'Mont Jones D.J. Jones Randy Gregory Josey Jewell Baron Browning K'Waun Williams	o at Sea. (9/12)	2	us. S.F. (9/25)	at L.V. (10/2)	(9/01). lud. (10/6) 2.5 0.5 1			30)	/13)		(22			vs. Ari. (12/18)	at LAR (12/25)	at K.C. (1/1)	vs. LAC (1/8)	
Dre'Mont Jones D.J. Jones Randy Gregory Josey Jewell Baron Browning	s at Sea. (9/12)	2	L L VS. S.F. (9/25)	at L.V. (10/2)	(9/01). lud. (10/6) 2.5 0.5 1			30)	/13)		(22			vs. Ari. (12/18)	at LAR (12/25)	at K.C. (1/1)	o vs. LAC (1/8)	

	DENV	ER BRONC	OS 202	2 SEAS	SON MIS	CELLANEOUS	S GAME INFORMAT	ION
GAME	W/L	KICKOFF	LENGTH	ATTN.	TEMP.	TV	BROADCAST CREW	OFFICIALS
at Sea. (9/12)	L, 16-17	5:15 PM PDT	2:57	68,965	74° F	ESPN	Joe Buck Troy Aikman Lisa Salters	REF: Clete Blakeman (34); UMP: Tab Slaughter (110); DJ: Dana McKenzie (8); LJ: Julian Mapp (10); FJ: Terry Brown (43); SJ: Lo van Pham (99); BJ: Perry Paganelli (46); RO: Chad Adams
vs. Hou. (9/18)	W, 9-16	2:25 PM MDT	3:04	76,191	77° F	CBS	Andrew Catalon James Lofton Michael Grady	REF: Carl Cheffers (51); UMP: Brandon Cruse (22); DJ: Mike Carr (63); LJ: Jeff Seeman (45); FJ: Nate Jones (33); SJ: Eugene Hall (103); BJ: Matt Edwards (96); RO: Kevin Brown
vs. S.F. (9/25)	W, 10-11	6:20 PM MDT	3:05	77,021	73° F	NBC	Mike Turico Cris Collinsworth Melissa Stark	REF: Shawn Hochuli (83); UMP: Terry Killens Jr. (77); DJ: Patrick Holt (106); LJ: Greg Bradley (98); FJ: Anthony Flemming (90); SJ: Chad Hill (125); BJ: Rich Martinez (39); RO: Tyler Cerimeli
at L.V. (10/2)	L, 23-32	1:25 PM PDT	3:09	62,332	Indoors	CBS	Kevin Harlan Trrent Green Melanie Collins	REF: Land Clark (130); UMP: Paul King (121); DJ: Tom Stephan (68); LJ: Brian Bolinger (40); FJ: Michael Banks (72); SJ: Dominique Pender (114); BJ: Greg Meyer (78); RO: Randy Campbell
vs. Ind. (10/6)	L, 9-12	6:15 PM MDT	3:30	76,667	69° F	Prime Video	Al Michaels Kirk Herbstreit Kaylee Hartung	REF: Brad Rodgers (126); UMP: Carl Paganelli (124); DJ: Kent Payne (79); LJ: Thomas Eaton (70); FJ: Aaron Santi (50); SJ: Anthony Jeffries (36); BJ: Greg Steed (12); RO: Bob Hubbell
at LAC (10/17)	-	5:15 PM PDT	-	-	-	ESPN	-	-
vs. NYJ (10/23)	-	2:05 PM MDT	-	-	-	CBS	-	-
vs. Jac. (10/30)	-	1:30 PM GMT	-	-	-	ESPN+	-	-
at Ten. (11/13)	-	1:00 PM EST	-	-	-	CBS	-	-
vs. L.V. (11/20)	-	2:05 PM MST	-	-	-	FOX	-	-
at Car. (11/27)	-	1:00 PM EST	-	-	-	FOX	<del>-</del>	-
at Bal. (12/4)	-	1:00 PM EST	-	-	-	CBS	-	-
vs. K.C. (12/11)	-	6:20 PM MST	-	-	-	NBC	-	-
vs. Ari. (12/18)	-	2:05 PM MST	-	-	-	FOX	-	-
at LAR (12/25)	-	1:30 PM PST	-	-	-	CBS/Nickelodeon	<del>-</del>	-
at K.C. (1/1)	-	12:00 PM CST	-	-	-	CBS	-	-
vs. LAC (1/8)	-	TBD	-	-	-	TBD	<del>-</del>	-





## Seahawks 17, Broncos 16

Monday, Sept. 12, 2022 • 5:15 p.m. PDT • Lumen Field • Seattle

WEATHER: Sunny, 74°, Wind E 6 mph • TIME: 2:57 • ATTENDANCE: 68,965

The Denver Broncos and new Head Coach Nathaniel Hackett opened the season on the road at Seattle, taking on the Seahawks on *Monday Night Football*.

Brand new quarterback Russell Wilson made his Broncos debut against his old team and put up impressive stats in a hostile environment, completing 29-of-42 passes (69.0%) for 340 yards with one score for a 101.3 passer rating.

Wide receiver Jerry Jeudy had an impressive day for Denver, catching four of Wilson's passes for 102 yards, the third 100-yard receiving game of his career to this point. Jeudy's highlight came in the second half, grabbing a ball from a Seahawks' defender and turning it into a 67-yard touchdown reception in the second quarter.

On defense, safety Justin Simmons and inside linebacker Alex Singleton led the charge in tackles with each registering nine on the day. Outside linebacker Bradley Chubb also made his presence known to Seattle, sacking Seahawks quarterback Geno Smith twice in the fourth quarter, including a strip-sack, for his fifth-career multi-sack game.

The Seahawks got on the board early, taking the opening drive down the length of the field and was capped off by a 38-yard pass from Smith to tight end Will Dissly to grab the 7-0 lead.

Denver would respond right back with a scoring drive of their own, going 77 yards in nine plays and was wrapped up by a field goal by kicker Brandon McManus to make the score 7-3.

It looked as though Seattle was about to extend their lead on their second drive of the game, but the Broncos defense stood up to the challenge, denying the Seahawks on a fourth down and one from the Denver seven-yard line.

Seattle would convert on their next opportunity to score points though, kicking a field goal on their first possession of the second quarter to make the score 10-3.

It would not take too long for Denver to respond, driving 75 yards on three plays to tie the game after Wilson connected with Jeudy on a 67-yard pass for the score.

Seattle responded right back again, going 75 yards on seven plays to give themselves the lead again, this time at 17-10. A field goal at the end of the half by Denver would cut the lead to 17-13 at half.

at hall.

This second half got off to a rough start for the Broncos, who would fumble twice at the goal line for Seattle, both of which proved to be costly at the end

Denver's defense stepped it up in the second half though to keep the Broncos in the game, allowing only 34 total yards in the final two quarters

The game would come down to the last play of the game, as McManus, who was 3-of-3 to this point, would miss the 64-yard attempt with 0:15 remaining in the game, sealing the win for Seattle.

#### OFFICIALS:

Referee — Clete Blakeman (34); Umpire — Tab Slaughter (110); Down Judge — Dana McKenzie (8); Line Judge — Julian Mapp (10); Field Judge — Terry Brown (43); Side Judge — Lo van Pham (99); Back Judge — Perry Paganelli (46): Replay — Chad Adams

#### **DENVER BRONCOS**

OFFE	NCE		DEFEN	ICE .	
UIIL	NOL		DELLE	IOL	
WR	14	C. Sutton	DE	93	D. Jones
TE	83	A. Beck	DT	97	Dj. Jones
LT	72	G. Bolles	DE	99	D. Williams
LG	66	D. Risner	SLB	55	B. Chubb
C	79	L. Cushenberry	WLB	5	R. Gregory
RG	77	Q. Meinerz	ILB	49	A. Singleton
RT	73	C. Fleming	ILB	50	J. Griffith
TE	87	E. Tomlinson	LCB	2	P. Surtain
WR	10	J. Jeudy	RCB	23	R. Darby
RB	33	J. Williams	SS	22	K. Jackson
QB	3	R. Wilson	FS	31	J. Simmons

BRONCOS SUBSTITUTIONS: WR 1 K.Hamler, S 6 P.Locke, K 8 B.McManus, WR 12 M.Washington, WR 16 T.Cleveland, P 17 C.Waltman, CB 20 D.Phillips, CB 21 K.Williams, RB 25 M.Gordon, RB 26 M.Boone, CB 27 D.Mathis, S 30 C.Sterns, ILB 40 J.Strand, LS 46 J.Bobenmoyer, O.L B 53 J.Cooper, LB 56 B.Browning, C 60 L.Wattenberg, G 61 G.Glasgow, T 76 C.Anderson, TE 82 E.Saubert, TE 85 A.Okwuegbunam, DE 91 M.Henningsen, O.LB 94 A.Patrick, DL 98 M.Purcell DID NOT PLAY: QB 4 B.Rypien, OLB 42 N.Bonitti NACTIVE: WR 15 J.Virgil, S 32 D.Turmer-Yell, ILB 47 J.Jewell, OL 57 B.Turmer, DL 96 E.Dwazurike.

### **SEATTLE SEAHAWKS**

OFFE	MSE		_ DEFEN	ISE	
		D. Metcalf			U. Nwosu
		C. Cross			S. Harris
		P. Haynes			A. Woods
		A. Blythe			P. Ford
		G. Jackson			D. Taylor
RT	72	A. Lucas			J. Brooks
TE	89	W. Dissly	ILB	57	C. Barton
WR	16	T. Lockett	LCB	30	M. Jackson
QB	7	G. Smith	RCB	27	T. Woolen
TE	87	N. Fant	SS	33	J. Adams
RB	20	R. Penny	FS	6	Q. Diggs

SEAHAWKS SUBSTITUTIONS: WR 1 D.Eskridge, P 4 M.Dickson, K 5 J.Myers, CB 8 C.Bryant, WR 11 M.Goodwin, SS 13 J.Jones, WR 19 P.Hart, GB 23 S.Jones, RB 25 T.Homer, SS 26 R.Neal, CB 28 J.Coleman, RB 31 D.Dallas, FS 35 J.Blount, DE 40 D.Johnson, LB/FB 44 N.Bellore, LS 46 C.Tinker, LB 53 B.Mafe, LB 58 T.Muse, C/G 61 K.Fuller, DE 77 D.Jefferson, T7 8 S.Forsythe, WR 83 D.Young, C/G 64 C.Parkinson, DT 90 B.Mone DID NOT PLAY: QB 2 D.Lock, T74 J.Curhan INACTIVE: RB 9 K.Walker, CB 21 A.Burns, CB 24 I.Dunn, G 68 D.Lewis, LS 69 T.Ott, DT 95 M.Adams.

			1	2	3	4	TOTAL	FIELD GOALS	(made	( ) & mi	ssed)	
VISITOR	Denver B		3	10	0	3	0	16	B. McManus		0) (26) 6	4WL
HOME	Seattle S	eahawks	7	10	0	0	0	17	J. Myers	(49)		
Team	Qtr	Clock Time	PLAY DE	SCRIPTIO	N (Extra Po	oint) (Driv	e Info)				SCC Visitor	ORE Home
Seahawks	1	11:26	W.Dissly 3	38 yd. pass	from G.Smitl	n (J.Myers	kick) (6-70	, 3:34)			0	7
Broncos	1	6:55	B.McManu	ıs 30 yd. Fie	ld Goal (9-7	7, 4:31)					3	7
Seahawks	2	7:20	J.Myers 49	9 yd. Field G	ioal (9-50, 5:	:54)					3	10
Broncos	2	5:34	J.Jeudy 67	7 yd. pass fi	om R.Wilson	n (B.McMar	nus kick) (3	3-75, 1:46)			10	10
Seahawks	2	2:24	C.Parkinso	n 25 yd. pa	ss from G.Si	mith (J.Mye	rs kick) (7	-75, 3:10)			10	17
Broncos	2	0:00	B.McManu	ıs 40 yd. Fie	ld Goal (9-5)	7, 2:24)					13	17
Broncos	4	6:13	B.McManu	ıs 26 yd. Fie	ld Goal (15-	72, 6:37)					16	17

TT 12 12 12	Del ATT 12 7 1 20  CMP 29 29	YDS 340	Bronco 708 58 43 2 103	AVG 4.8 6.1 2.0 5.2	FINA	LG 13 13 2 13	TD 0 0 0	RUSHING R.Penny G.Smith	CS	<b>AT</b> 1	Seattle T	e Seah YDS 60	nawks AVG 5.0		<b>G</b>	TD
12	ATT 12 7 1 20  CMP 29	YDS 340	7DS 58 43 2 103 TK	AVG 4.8 6.1 2.0 5.2		13 13 2	0	R.Penny			T	YDS	AVG			
12	12 7 1 <b>20</b> CMP 29	YDS 340	58 43 2 103	4.8 6.1 2.0 <b>5.2</b>		13 13 2	0	R.Penny								
12	7 1 <b>20</b> <b>CMP</b> 29	YDS 340	43 2 103 TK	6.1 2.0 <b>5.2</b> D/		13	0			1	2	60	5.0	2	6	
12	1 20 CMP 29	YDS 340	2 103 TK	2.0 <b>5.2</b> <b>D</b> /		2		G.Smith								0
12	20 CMP 29	YDS 340	103 TK YI	5.2 D/			0				6	14	2.3		4	0
12	<b>CMP</b> 29	YDS 340	TK YI	D/		13		T.Homer			1	2	2.0		2	0
12	29	340	ΥI				0	TOTAL		1	9	76	4.0	2	6	0
12	29	340											KD/			
					LG	IN	Rtg.	PASSING	AT				YD TD	LG	IN	Rtg.
12	29		2/10		67t	0	101.3	G.Smith	2		3 19		/18 2	38t	0	119.5
		340	2/1	) 1	67t	0	101.3	TOTAL	2	8 2	3 19	5 2	/18 2	38t	0	119.5
	TAR	NO	YDS		AVG	LG	TD	PASS RECEIVING		TA		NO	YDS	AVG	LG	TD
	12	11	6		5.9	13	0	D.Metcalf			7	7	36	5.1	15	0
	6	5	3		6.6	12	0	W.Dissly			3	3	43	14.3	38t	
							1	T.Lockett							17	0
	2				7.0			M.Goodwin						11.0	16	
	1				2.0	2		R.Penny						3.5	4	
					_	_		D.Eskridge			2	1	0	0.0	0	0
	1				_	_										
	1				_	_										
										2						2
																TD
		0	0	0.	0	0	0	TOTAL			0	0	0	.0	0	0
NO	YDS			NET	TB	IN20	LG	PUNTING		NO	YDS					
	36					1		M.Dickson								
1	36		36.0	36.0	0	1	36	TOTAL		2	101	50.5	5 49.0	0	0	54
	NO	١	DS	AVG	FC	LG	TD	PUNT RETURNS			NO	YDS	AVG	FC	LE	G TD
	1		3	3.0	0	3	0	T.Lockett			0	0	_	0	_	- 0
				0.0	0		0									
	1		3	3.0	0	3	0	TOTAL			0	0	_	0	_	- 0
				AVG	FC	LG	TD	KICKOFF RETURN	S		NO	YDS	AVG	FC		
	3			17.0			0	C.Board			3	77	25.7	0	30	
	3		51	17.0	0	21	0	TOTAL			3	77	25.7	0	30	0 0
	Own			Op	).		Out	Seattle Seahawks		Owi	1		00	D.		Out
ost	Rec. 1	/ds	TD			TD	Bnds			Lost Re	. Yds	TD			s TE	
1	0	0	0			0	0	D.Metcalf	1			0	0			
1	0	0	0			0	0	R.Penny	1			0	0	0		
0	0	0	0	1	0 0	0	ō	G.Smith	1	0	0 0	ō	ō	0	) (	
Ō	Ō	Ō	Ō			Ō	ō	A.Blythe	Ö			Ō	ō			
0	0	0	0			0	ō	C.Cross	0			ō	ō			
0	0	0	0			0	0		0			Ö	1			
,	,	-	-	-					0			0	1	-		
												0				
2	0	0	0	3	1 17	0	0		3			Õ	2			
	1 1 1 1 1 1 1 1 1 1 1 1 1 1 1 1 1 1 1	NO YDS 1 366 1 366 1 369	7 4 3 2 2 1 1 1 1 0 1 0 0 41 29  NO 0 1 36 1 36 1 36 1 1 37  NO YOS 1 1 1 1 1 1 1  NO ST NO YOS 1 1 3 1 3 1 3 1 3 1 3 1 3 1 3 1 3 1 3 1	7 4 7 2 3 2 2 5 3 3 2 2 2 1 1 1 1 0 0 0 0 0 0 0 0 0 0 0 0 0	7 4 72 3 2 52 114 1 1 2 1 0 0 1 0 0 1 0 0 1 0 0 1 0 0 1 0 0 1 0 0 1 36 36.0 36.0  NO YDS AVG 1 36 36.0 36.0  NO YDS AVG 1 36 36.0 36.0  NO YDS AVG 1 3 3 3.0 1 3 3 3.0 1 1 3 3 3.0 1 1 0 0.0 1 1 3 3 3.0 1 0 0 0 0 1 1 0 0 0 1 0 0 0 0 1 0 0 0 0	1		1			7			T	7	7

	F	INAL TEAM	STATISTICS		
	BRONCOS	SEAHAWKS		BRONCOS	SEAHAWKS
TOTAL FIRST DOWNS	20	19	FGs - PATs Had Blocked	0-0	0-0
By Rushing	5	3	Net Punting Average	36.0	49.0
By Passing	13	9	TOTAL RETURN YARDAGE (Not Including Kickoffs)	3	0
By Penalty	2	7	No. and Yards Punt Returns	1-3	0-0
THIRD DOWN EFFICIENCY	8-15-53.3%	6-11-54.5%	No. and Yards Kickoff Returns	3-51	3-77
FOURTH DOWN EFFICIENCY	0-1-0.0%	0-1-0.0%	No. and Yards Interception Returns	0-0	0-0
TOTAL NET YARDS	433	253	PENALTIES Number and Yards	12-106	5-77
Total Offensive Plays (inc. times thrown passing)		49	FUMBLES Number and Lost	2-2	3-1
Average gain per offensive play	6.8	5.2	TOUCHDOWNS	1	2
NET YARDS RUSHING	103	76	Rushing	0	0
Total Rushing Plays	20	19	Passing	. 1	2
Average gain per rushing play	5.2	4.0	EXTRA POINTS Made-Attempts	1-1	2-2
Tackles for a loss-number and yards	3-4	0-0	Kicking Made-Attempts	1-1	2-2
NET YARDS PASSING	330	177	FIELD GOALS Made-Attempts	3-4	1-1
Times thrown - yards lost attempting to pass	2-10	2-18	RED ZONE EFFICIENCY	0-4-0.0%	0-2-0.0%
Gross yards passing	340	195	GOAL TO GO EFFICIENCY	0-3-0.0%	0-0-0.0%
PASS ATTEMPTS-COMPLETIONS-HAD INTERCEPT		28-23-0	SAFETIES	.0	.0
Avg gain per pass play (inc.# thrown passing)	7.5	5.9	FINAL SCORE	16	1/
KICKOFFS Number-In End Zone-Touchbacks	4-3-1	4-3-1	TIME OF POSSESSION	33:39	26:21
PUNTS Number and Average	1-36.0	2-50.5			
Had Blocked	0	0			

					В	RONG	COSE	)EFEN	ISIVE STATI	STICS							
							(4	Press B	ox Totals)								
PLAYER	UT	Α	TT	S-YDS	- 1	PD	FF	FR	PLAYER	UT	Α	TT	S-YDS	- 1	PD	FF	FR
A.Singleton	3	6	9	0-0	0	0	0	0	D.Williams	0	2	2	0-0	0	0	0	0
J.Simmons	2	7	9	0-0	0	0	0	1	D.Jones	1	0	1	0-0	0	0	0	0
R.Darby	5	1	6	0-0	0	1	1	0	J.Cooper	1	0	1	0-0	0	0	0	0
B.Chubb	4	2	6	2-18	0	0	1	0	B.Browning	1	0	1	0-0	0	0	0	0
Dj.Jones	3	1	4	0-0	0	1	0	0	R.Gregory	0	1	1	0-0	0	0	1	0
P.Surtain	3	1	4	0-0	0	0	0	0	C.Sterns	0	1	1	0-0	0	0	0	0
J.Griffith	3	0	3	0-0	0	0	0	0	M.Purcell	0	1	1	0-0	0	0	0	0
K.Jackson	2	1	3	0-0	0	0	0	0	Team Totals	30	24	54	2-18	0	2	3	1
K.Williams2	2	0	2	0-0	0	0	0	0									



## **Broncos 16, Texans 9**

Sunday, Sept. 18, 2022 • 2:25 p.m. MDT • Empower Field at Mile High • Denver

WEATHER: Sunny, 77°, Wind N 11 mph • TIME: 3:04 • ATTENDANCE: 76,191

The Broncos fought hard in their home opener to pick up their first win of the season and first win in Head Coach Nathaniel Hackett's career, defeating the Texans 16-9.

In a defensive struggle throughout most of the first part of the game, Denver opened it up in the fourth guarter, scoring 10 unanswered points after entering the final frame trailing by 3.

WR Courtland Sutton was the headline for the offense, totaling 122 receiving yards, the second-most in his career at the time, on seven catches (17.4 avg.). TE Eric Saubert caught the game-winning touchdown pass from QB Russell Wilson in the fourth quarter for the second score of his career while RB Javonte Williams broke the 1,000-yard rushing mark for his career with his 75-yard game.

DE Dre'Mont Jones led the defensive effort, posting his fifth-career multi-sack game while OLB Randy Gregory got in on the action, posting a strip-sack of his own late in the fourth guarter. Denver did not allow a touchdown in the game, marking the first time that has happened since Week 3 of last season vs. NYJ (9/26/21). The defense also held Houston to 2-of-13 (15.4%) on third down

K Brandon McManus went 3-for-3 on the day, getting him over the 200 career field goals made mark and making him the ninth active kicker at the time to reach that mark and second in Broncos history.

The game would get off to a slow start as both teams would fail to convert on any points on the first few drives, but Denver would get on the board first with a McManus 20-yard field goal.

Houston would return the favor, making a 40-yard kick of their own when they got the ball. The Texans took a 6-3 lead on their next drive after K Ka'imi Fairbairn nailed another attempt from 44 yards.

The Broncos would get on the board right before the half to tie the game as McManus would hit from 24 yards with 0:23 remaining in the half.

While Denver got off on the wrong foot in the second half after a LB Christian Kirksey interception, Wilson would be on point the rest of the game, going 8-of-11 for 126 yards with 1 touchdown to help lead the team to the win.

Houston would only manage another field goal after starting in Denver territory and the defenses for both teams would keep the offenses in check for the remainder of the quarter.

It would not take long for the Broncos to get back in front at the start of the fourth quarter, as Wilson found Saubert for the 22-yard score, which would prove to be the game-winning touchdown

McManus ended the scoring on Denver's next drive, hitting from

50 yards to wrap a 12-play, 54-yard drive that took up 6:12. The defense held steady to seal the win, including a strip-sack by Gregory which put Houston behind the sticks and put more pressure on Texans QB Davis Mills.

Another punt by the Broncos and three incompletions by Mills wrapped up the game and gave Denver their first win for the 2022 season.

#### OFFICIALS:

Referee — Carl Cheffers (51); Umpire — Brandon Cruse (22); Down Judge - Mike Carr (63); Line Judge - Jeff Seeman (45); Field Judge — Nathan Jones (42); Side Judge — Eugene Hall (103); Back Matt Edwards (96): Replay — Kevin Brown

#### DENVER BRONCOS

OFFE	MCE		DEFEN	ICE .	
OIIL	IVOL		DELLI	IOL	
WR	14	C. Sutton	DE	93	D. Jones
LT	72	G. Bolles	DT	97	Dj. Jones
LG	66	D. Risner	DE	99	D. Williams
C	79	L. Cushenberry	SLB	55	B. Chubb
RG	61	G. Glasgow	WLB	5	R. Gregory
RT	73	C. Fleming	ILB	49	A. Singleton
TE	83	E. Saubert	ILB	50	J. Griffith
WR	9	K. Hinton	LCB	2	P. Surtain
WR	10	J. Jeudy	RCB	23	R. Darby
RB	33	J. Williams	SS	22	K. Jackson
QB	3	R. Wilson	FS	30	C. Sterns

BRONCOS SUBSTITUTIONS: S 6 P.Locke, K 8 B.McManus, WR 12 M.Washington, WR 16 T.Cleveland, P 17 C.Waitman, CB 20 D.Phillips, CB 21 K.Williams, RB 25 M.Gordon, RB 26 M.Boone, CB 27 D.Mathis, S 32 D.Turner-Yell, CB 34 E.Bassey, ILB 40 J.Strnad, LS 46 J.Bobenmoyer, OLB 53 J.Cooper, LB 56 B.Browning, T 76 C.Anderson, FB/TE 83 A.Beck, TE 85 A.Okwuegbunam, TE 87 E.Tomlinson, DE 91 M.Henningsen, OLB 94 A.Patrick, DL 98 M.Purcell DIN NOT PLAY OR 4 B. Ryvien, G.52 M.Witt, C.60 J. Wattephage. DID NOT PLAY: QB 4 B.Rypien, G 52 N.Muti, C 60 L.Wattenberg INACTIVE: WR 1 K.Hamler. WR 15 J.Virgil. OLB 42 N.Bonitto. ILB 47 J.Jewell, OL 57 B.Turner, G/C 77 Q.Meinerz, DL 96 E.Uwazurike.

### HOUSTON TEXANS

OFFE	NSE		DEFEN	ISE -	
WR	13	B. Cooks	DE	52	J. Greenard
TE	83	O. Howard	DL	96	M. Collins
LT	78	L. Tunsil	DL	91	R. Lopez
LG	59	K. Green	DE	55	J. Hughes
C	54	S. Quessenberry	LB	51	K. Grugier-Hill
RG	60	A. Cann	LB	58	C. Kirksey
RT	71	T. Howard	CB	24	D. Stingley
TE	85	P. Brown	CB	25	D. King
TE	9	B. Jordan	CB	21	S. Nelson
RB	31	D. Pierce	S	5	J. Pitre
QB	10	D. Mills	S	36	J. Owens

TEXANS SUBSTITUTIONS: DB 1 T.Smith, QB 6 J.Driskel, K 7 TEXANS SUBSTITUTIONS: DB 1 T.Smith, QB 6 J.Driskel, K 7 K.Fairbairn, P 11 C.Johnston, WR 12 N.Collins, WR 15 C.D.More, WR 18 C.Conley, DB 20 I.Viadom, DB 23 E.Murray, RB 28 R.Burkhead, DB 29 M.Stewart, RB 33 D.Ogunbowale, FB 34 T.Hairston, LB 43 N.Hewitt, LB 44 J.Reeves-Maybin, DL 45 O.Okoronkwo, LS 46 J.Weeks, DL 50 M.Dwumfour, LB 53 B.Cashman, DL 56 T.Booker, LB 57 K.Pierre-Louis, OL 64 J.McCray, OL 67 C.Heck, DL 92 R.Green, DL 93 K.Hinish DID NOT PLAY: DL 76 A.Deculus INACTIVE: QB 3 K.Allen, WR 4 P.Dorsett, WR 14 T.Johnson, LB 32 G.Wallow, LB 49 J.Hansen, OL 68 J.Britt, DL 94 D.Harris.

			1	2	3	4	OT	TOTAL	T	FIELD GOALS	(made (	) & mi	ssed)
VISITOR	Houston	Texans	3	3	3	0	0	9		K. Fairburn	(40) (44)	(24)	
HOME	Denver B	roncos	3	3	0	10	0	16		B. McManus	(20) (24)	(50)	
Team	Qtr	Clock Time	PLAY DES	SCRIPTIO	N (Extra P	oint) (Driv	e Info)				v	SC( isitor	ORE Home
Broncos	1	5:30	B.McManu:	s 20 yd. Fie	eld Goal (8-6	63, 2:18)						0	3
Texans	1	2:19	K.Fairbairn	40 yd. Fiel	d Goal (10-	54, 3:11)						3	3
Texans	2	7:20	K.Fairbairn	44 yd. Fiel	d Goal (10-	54, 5:32)						6	3
Broncos	2	0:20	B.McManu:	s 24 yd. Fie	eld Goal (9-7	70, 3:44)						6	6
Texans	3	8:33	K.Fairbairn	24 yd. Fiel	d Goal (11-	39, 5:09)						9	6
Broncos	4	12:37	E.Saubert 2	22 yd. pass	from R.Wil	son (B.McM	anus kick)	(6-62, 3:56)				9	13
Broncos	4	3:36	B.McManu:	s 50 vd. Fi	eld Goal (12	-54. 6:12)						9	16

										Cod - 110									
							FIN/	L IN	DIVIDL	IAL STATISTIC	S								
		Den	ıver E	Brond	cos									Housto	n Tex	ans			
	F	TT	Υ	DS	А	VG		LG	TD	RUSHING			ATT	YE	S	AVG	L	G	TD
		15		75		5.0		17	0	D.Pierce			15		69	4.6	1	2	0
		10		47		4.7		9	0	J.Driskel			1		10	10.0	1	0	0
		1		19	1	9.0		19	0	D.Mills			2		1	0.5		2	0
		1		5		5.0		5	0										
		2		3		1.5		4	0										
		1		1		1.0		1	0										
		1		-1	-	1.0		-1	0										
		31	1	49		4.8		19	0	TOTAL			18	1	30	4.4	1	2	0
				Т	KD/										TK	D/			
ATT	CI	ЛP	YDS	١	/D	TD	LG	IN	Rtg.	PASSING	A	TT	CMP	YDS	Y	D TD	LG	IN	Rtg.
31		14	219	3/	18	1	35	1	66.5	D.Mills		38	19	177	3/2	3 0	29	0	63.2
31		14	219	3/	18	1	35	1	66.5	TOTAL		38	19	177	3/2	3 0	29	0	63.2
	T	AR	NO	Υſ	os	A	VG	LG	TD	PASS RECEIVING			TAR	NO	, ,	/DS	AVG	LG	TD
										N.Collins				4					0
																			0
			1					22t	1	P.Brown						24	8.0		0
		1	1			20	0.0	20	0	C.Moore			4			14	7.0		0
		3	1		11			11	0				3			9			0
		4	1		10			10	0				4			3			0
		1	1		6			6	0	D.Pierce			1			8	8.0	8	0
		2	0		0		_	_	0	O.Howard			1	1		7	7.0	7	0
		1	0		0		_	_	0										
		28	14	2	19	1	56	35	1	TOTAL			37	19	1	177	9.3	29	0
		NO	1	YDS		AVG		LG	TD	INTERCEPTIONS				NO	YDS	AVO	ì	LG	TD
										C.Kirksey				1	0			0	0
		0	1	0		0.0		0	0	TOTAL				1	0	0.0	)	0	0
		YDS					TB	IN20	LG	PUNTING		NO		YDS	AVG	NET	TB	IN20	LG
		214						1		C.Johnston						41.8	0		
	5	214	4	2.8	33	.4	2	1	50	TOTAL		5		268	53.6	41.8	0	2	64
		NO	YI	os	AVG	ì	FC	LG	TD	PUNT RETURNS				NO	YDS	AVG	FC	LG	TD
		4		59	14.8	3	1	19	0	D.King				1	7	7.0	1	7	0
										[DOWNED]				1	0	0.0	0	0	0
										[TOUCHBACK]				2	0	0.0	0	0	0
		4		59	14.8	3	1	19	0	TOTAL				1	7	7.0	1	7	0
		NO	YI	os	AVG	ì	FC	LG	TD	KICKOFF RETURNS	S			NO	YDS	AVG	FC	LG	TD
		1		17	17.0	)	0	17	0	T.Smith				1	22	22.0	0	22	. 0
		3		0	0.0	)	0	0	0	[TOUCHBACK]				4	0	0.0	0	0	0
		1		17	17.0	1	0	17	0	TOTAL				1	22	22.0	0	22	. 0
	0w	n				Opp.			Out	Houston Texans		(	Own			Opp			Out
n Los	t Re	c. Y	ds .	TD	FF	Rec.	Yds	TD	Bnds		Fum	Lost	Rec.	Yds	TD	FF Rec		s TD	Bnds
						0	0	0	0	D.Mills			0	0	0				
0 (	)	0	0	0	1					D.IVIIIIS	2	0	U	U		U	0 0	0 (	
		0	0	0	1	0	0	0	0	A.Cann	0	0	2	0	0		0 (		
	31 31	ATT CR 31 31 TA	ATT 15 10 1 1 1 1 2 2 1 1 3 3 1 1 4 3 1 1 4 1 1 2 2 1 1 3 3 1 1 4 1 1 2 2 1 1 2 8 NO 0 0 0 0 0 0 0 0 0 0 0 0 0 0 0 0 0 0	ATT 15 10 1 1 2 2 1 1 31 1 31 1  ATT CMP YDS 31 14 219 31 14 219 31 14 219  TAR NO 11 7 3 2 2 1 1 1 1 3 1 4 1 1 1 2 0 2 8 14 NO  NO  NO VDS 5 214 4 NO VI 1 3 1 1 1 1 1 1 1 1 1 1 1 1 1 1 1 1 1 1	ATT	115 75 10 119 11 1 1 1 1 1 1 1 1 1 1 1 1 1 1 1	ATT	No	No	No			No	No		No.   Process	No.   Passing	Note   Proper   Property   Prop	No

	F	INAL TEAN	1 STATISTICS		
	BRONCOS	TEXANS		BRONCOS	TEXANS
TOTAL FIRST DOWNS	20	15	FGs - PATs Had Blocked	0-0	0-0
By Rushing	5	7	Net Punting Average	33.4	41.8
By Passing	11	6	TOTAL RETURN YARDAGE (Not Including Kickoffs)	59	7
By Penalty	4	2	No. and Yards Punt Returns	4-59	1-7
THIRD DOWN EFFICIENCY	3-12-25.0%	2-13-15.4%	No. and Yards Kickoff Returns	1-17	1-22
FOURTH DOWN EFFICIENCY	1-1-100.0%	1-3-33.3%	No. and Yards Interception Returns	0-0	1-0
TOTAL NET YARDS	350	234	PENALTIES Number and Yards	13-100	8-94
Total Offensive Plays (inc. times thrown passing)		59	FUMBLES Number and Lost	0-0	2-0
Average gain per offensive play	5.4	4.0	TOUCHDOWNS	1	0
NET YARDS RUSHING	149	80	Rushing	0	0
Total Rushing Plays	31	18	Passing	1	0
Average gain per rushing play	4.8	4.4	EXTRA POINTS Made-Attempts	1-1	0-0
Tackles for a loss-number and yards	3-6	2-6	Kicking Made-Attempts	1-1	0-0
NET YARDS PASSING	201	154	FIELD GOALS Made-Attempts	3-3	3-3
Times thrown - yards lost attempting to pass	3-18	3-23	RED ZONE EFFICIENCY	0-2-0%	0-1-0%
Gross yards passing	219	177	GOAL TO GO EFFICIENCY	0-2-0%	0-1-0%
PASS ATTEMPTS-COMPLETIONS-HAD INTERCEPT		38-19-0	SAFETIES	.0	0
Avg gain per pass play (inc.# thrown passing)	5.9	3.8	FINAL SCORE	16	9
KICKOFFS Number-In End Zone-Touchbacks	5-4-4	4-3-3	TIME OF POSSESSION	32:33	27:27
PUNTS Number and Average	5-42.8	5-53.6			
Had Blocked	0	0			

					В	RONG	cos c	EFEN	ISIVE STATI	STICS							
							(1	Press B	ox Totals)								
PLAYER	UT	Α	TT	S-YDS	- 1	PD	FF	FR	PLAYER	UT	Α	TT	S-YDS	- 1	PD	FF	FR
C.Sterns	5	1	6	0-0	0	0	0	0	R.Darby	1	0	1	0-0	0	1	0	0
D.Jones	4	2	6	2-14	0	0	1	0	M.Purcell	1	0	1	0-0	0	0	0	0
K.Jackson	3	3	6	0-0	0	0	0	0	M.Henningsen	1	0	1	0-0	0	0	0	0
D.Mathis	5	0	5	0-0	0	1	0	0	D.Williams	0	1	1	0-0	0	0	0	0
A.Singleton	2	3	5	0-0	0	2	0	0	P.Locke	0	1	1	0-0	0	0	0	0
K.Williams	3	1	4	0-0	0	0	0	0	B.Chubb	0	0	0	0-0	0	0	0	0
J.Griffith	3	0	3	0-0	0	0	0	0	D.Turner-Yell	0	0	0	0-0	0	0	0	0
R.Gregory	2	1	3	1-9	0	0	1	0	A.Patrick	0	0	0	0-0	0	0	0	0
Dj.Jones	2	1	3	0-0	0	0	0	0	Team Totals	34	14	48	3-23	0	4	2	0
P.Surtain	2	0	2	0-0	0	0	0	0									









## **Broncos 11, 49ers 10**

Sunday, Sept. 25, 2022 • 6:20 p.m. MDT • Empower Field at Mile High • Denver

WEATHER: Clear, 73°, Wind NW 8 mph • TIME: 3:05 • ATTENDANCE: 77,021

On Sunday Night Football, the Broncos were able to pull out a nail-biter that came down to the final moments of the game, defeating San Francisco 11-10.

In a defensive gem of a game, Denver limited the 49ers to their lowest total yardage since the 2020 season, allowing only 267 yards (88 rush, 179 pass) while also forcing three total turnovers. The front seven also brought pressure all night, racking up four sacks for 32 yards in the contest.

ILB Josey Jewell made his return from injury and made an impact immediately, racking up nine total tackles (5 solo) along with one sack (10 yds.), two TFLs and one fumble recovery. OLB Randy Gregory, OLB Bradley Chubb and DL Mike Purcell also joined in, recording sacks of their own with Purcell forcing 49ers QB Jimmy Garoppolo out of the end zone for the safety.

Offensively, Denver posted its fourth consecutive game with at least 100 yards rushing, dating back to the season finale last year against Kansas City. WR Courtland Sutton also helped lead the offense, posting 97 yards on eight receptions (12.1 avg.).

P Corliss Waitman was the star on special teams, punting 10 times (47.6 gross / 43.6 net) and downing six punts inside of the 20-yard line, a franchise record.

In a game that was defined by its defense, both teams traded punts to begin the game before San Francisco got the early lead after Garoppolo found WB Brandon Ajvuk from three yards out. While the Broncos were unable to respond right away, the defense held its ground and prevented the 49ers from entering Denver territory for the rest of the quarter.

K Brandon McManus got the Broncos on the board in the second quarter, nailing a kick from 55 yards out to post the 34th 50+-yard field goal of his career to bring the score to 7-3. The defenses would hold firm after the score, keeping it to a 7-3 game to halftime.

A Denver punt gave San Francisco the ball at their own 43, but a bad snap that was fumbled was recovered by Jewell at the 50-yard line, giving the Broncos the ball.

Another punt, this time downed at the 49ers' 1-yard line, would lead to Purcell chasing Garoppolo out of the end zone and for the safety, bringing the game to a 7-5 score.

Denver would threaten again before the end of the frame, but a McManus 51-yard field goal attempt went wide right, keeping the score at 7-5.

San Francisco got their five-point lead back at the beginning of the quarter after K Robbie Gould nailed a field goal from 51 yards away

After the teams traded punts again, Denver would sustain a drive, going 80 yards on 12 plays and was wrapped by RB Melvin Gordon III 1-yard touchdown run.

Denver's defense stood tall to close the game as ILB Jonas Griffith would intercept a pass and S Kareem Jackson would recover a fumble to ice the game.

#### OFFICIALS:

Referee — Land Clark (130); Umpire — Paul King (121); Down Judge — Tom Stephan (68); Line Judge — Brian Bolinger (40); Field Judge — Michael Banks (72); Side Judge — Dominique Pender (114); Back Judge — Greg Meyer (78); Replay — Randy Campbell

### **DENVER BRONCOS**

OFFE	MCE		DEFEN	ICE .	
UIIL	NOL		DELLE	IOL	
WR	10	J. Jeudy	DL	92	J. Harris
LT	72	G. Bolles	DT	97	Dj. Jones
LG	66	D. Risner	DE	99	D. Williams
C	79	L. Cushenberry	DE	93	D. Jones
RG	61	G. Glasgow	SLB	55	B. Chubb
RT	73	C. Fleming	ILB	47	J. Jewell
TE	87	E. Tomlinson	ILB	50	J. Griffith
WR	9	K. Hinton	LCB	2	P. Surtain
WR	14	C. Sutton	CB	21	K. Williams
RB	33	J. Williams	RCB	23	R. Darby
QB	3	R. Wilson	SS	22	K. Jackson

BRONCOS SUBSTITUTIONS: WR 1 K.Hamler, O.B 5 R.Gregory, S 6 P.Locke, K 8 B.McManus, WR 12 M.Washington, P 17 C.Waitman, RB 25 M.Gordon, RB 26 M.Boone, CB 27 D.Mathis, S 30 C.Sterns, CB 34 E.Bassey, ILB 40 J.Strnad, O.B 42 N.Bonitto, LS 46 J.Bobenmoyer, ILB 49 A.Singleton, LB 56 B.Browning, T 76 C.Anderson, TE 82 E.Saubert, FB/TE 83 A.Beck, TE 85 A.Okwuegbunam, DE 91 M.Henningsen, O.B 94 A.Patrick, D. 198 M.Purcell DID NOT PLAY: OB 4 B.Rypien, C 60 L.Wattenberg, G/C 77 O.Meinerz INACTIVE: WR 15 J.Virgil, WR 15 T.Cleveland, CB 20 D.Phillips, S 32 D.Turmer-Yell, OLB 53 J.Cooper, OL 57 B.Turmer, D.I.96 E.Uwazurike.

### **SAN FRANCISCO 49ERS**

NFFF	NSF		DEFEN	ISF -	
_					
TE	85	G. Kittle	RDE	97	N. Bosa
LT	71	T. Williams	LDT	99	J. Kinlaw
LG	65	A. Banks	DL	90	K. Givens
C	64	J. Brendel	LDE	56	S. Ebukam
RG	74	S. Buford	LB	51	A. Al-Shaair
RT	69	M. McGlinchey	MIKE	54	F. Warner
FB	44	K. Juszczyk	WILL	57	D. Greenlaw
WR	11	B. Aiyuk	LCB	4	E. Moseley
WR	19	D. Samuel	RCB	7	C. Ward
RB	22	J. Wilson	FS	29	T. Hufanga
QB	10	J. Garoppolo	FS	31	T. Gipson

A9ERS SUBSTITUTIONS: WR 3 R.McCloud, WR 6 D.Gray, K 9 R.Gould, WR 15 J.Jennings, P 18 M.Wishnowsky, CB 20 A.Thomas, BB 23 M.Mack, RB 24 J.Mason, CB 26 S.Womack, S 30 G.Odum, DB 33 T.Moore, DB 38 D.Lenoir, LB 45 D.FlanniganFowles, LS 46 T.Pepper, LB 48 O.Burks, DL 55 A.Spence, OL 61 B.Hance, OL 68 C.McKivitz, OL 76 J.Moore, TE 82 R.Dwelley, TE 89 C.Woerner, DL 92 K.Hyder, DL 94 C.Omenihu, DL 95 D.Jackson, DL 98 H.Ridgeway DID NOT PLAY: QB 13 B.Purdy IMACTIVE: RB 32 T.Davis-Price, DL 53 K.Turay, OL 60 D.Brunskill, OL 63 N.Zakelj, TE 81 T.Kroft, DL 91 A.Armstead.

			1	2	3	4	OT	TOTAL	Τ	FIELD GOALS	(made ( ) &	k mis	ssed)
VISITOR Home	San Fran Denver B	cisco 49ers Froncos	7 0	0 3	0 2	3 6	0 0	10 11		R. Gould B. McManus	(51) (55) 53WR		
Team	Qtr	Clock Time	PLAY DE	SCRIPTION	(Extra P	oint) (Driv	e Info)				Visi	SCO tor	RE Home
49ers	1	7:56	B.Aiyuk 3	yd. pass fron	ı J.Garopp	olo (R.Gould	l kick) (6-7	75, 3:11)				7	0
Broncos	2	11:56	B.McManu	is 55 yd. Fiel	d Goal (8-5	7, 3:11)						7	3
Broncos	3	9:53	J.Garoppo	lo sacked ou	of bounds	in end zone	e by M.Pur	cell for a Safe	ty			7	5
49ers	4	14:10	R.Gould 5	1 yd. Field Go	oal (4-8, 1:	19)						10	5
Broncos	4	4:10	M.Gordon	1 vd. run (pa	ss failed) (	12-80, 6:04	)					10	11

										~~»									
						F	FINA	L IN	DIVID	JAL STATIST	ICS								
		De	nver	Brond	os								Sa	n Frai	ıcisco	49ers			
RUSHING		ATT		YDS	A۱	/G		LG	TD	RUSHING			ATT	Υ	DS	AVG	L	G	TD
J.Williams		15		58	3	.9		16	0	J.Wilson			12		75	6.36	3	7	0
M.Gordon		12		26	2	.2		6	1	J.Mason			1		7	7.0		7	0
R.Wilson		6		17	2	.8		12	0	D.Samuel			5		6	1.2		3	0
										J.Garoppolo			1		0	0.0		0	0
TOTAL		33		101	3	.1		16	1	TOTAL			19		88	4.6	3	7	0
				Т	KD/										TI	(D/			
PASSING	ATT	CMP	YDS			D	LG	IN	Rtg.	PASSING	F	\TT	CMP	YDS		/D TD	LG	IN	Rtg.
R.Wilson	33	20	184	7/	24	0	34	0	75.8	J.Garoppolo		29	18	211			32	1	81.2
TOTAL	33	20	184	7/2	24	0	34	0	75.8	TOTAL		29	18	211	4/	32 1	32	1	81.2
PASS RECEIVING		TAR	NO			AV	G	LG	TD	PASS RECEIVING	G		TAR	N		YDS	AVG	LG	TD
C.Sutton		10	8		97	12.		34	0	D.Samuel			8		5	73	14.6	32	0
M.Gordon		6	5		29	5.		22	0	G.Kittle			5		4	28	7.0	11	0
J.Williams		5	3		2	0.		2	0	B.Aiyuk			8		3	39	13.0	20	1
J.Jeudy		6	2		17	8.		16	0	J.Wilson			3		3	31	10.3	16	0
K.Hinton		1	1		27	27.		27	0	K.Juszczyk			1		1	24	24.0	24	0
A.Okwuegbunam		2	1		12	12.	.0	12	0	R.McCloud			1		1	11	11.0	11	0
M.Boone		1	0		0	-	_	_	0	J.Jennings			3		1	5	5.0	5	0
E.Saubert		1	0		0	-		_	0										
TOTAL		32	20		34	9.	2	34	0	TOTAL			29	1		211	11.7	32	1
INTERCEPTIONS		N	0	YDS		AVG		LG	TD	INTERCEPTIONS				NO	YDS	AV	ì	LG	TD
J.Griffith			1	1		1.0		1	0										
TOTAL			1	1		1.0		1	0	TOTAL				0	0	0.		0	0
PUNTING	NO			AVG	NE	-	TB	IN20	LG	PUNTING		NO		YDS	AVG		TB	IN20	LG
C.Waitman	10			47.6	43.		0	6	57	M.Wishnowsky		7		362	51.7		2	3	74
TOTAL	10	470	j	47.6	43.	6	0	6	57	TOTAL		7		362	51.7	44.7	2	3	74
PUNT RETURNS		N	)	YDS	AVG	- 1	FC	LG	TD	PUNT RETURNS				NO	YDS	AVG	FC	LG	TD
M.Washington			1	9	9.0		0	9	0	R.McCloud				5	40	8.0	3	18	0
[DOWNED]			3	0	0.0		0	0	0	[DOWNED]				2	0	0.0	0	0	0
[OUT OF BOUNDS]			1	0	0.0		0	0	0										
[TOUCHBACK]			2	0	0.0		0	0	0										
TOTAL			1	9	9.0		0	9	0	TOTAL				5	40	8.0	3	18	0
KICKOFF RETURNS		N	)	YDS	AVG		FC	LG	TD	KICKOFF RETUR	NS			NO	YDS	AVG	FC	LG	TD
M.Washington			1	14	14.0		0	14	0	R.McCloud				2	23	11.5	0	15	0
[TOUCHBACK]			3	0	0.0		0	0	0	[TOUCHBACK]				1	0	0.0	0	0	0
TOTAL			1	14	14.0		0	14	0	TOTAL				2	23	11.5	0	15	0
Denver Broncos		Own				Opp.			Out	San Francisco 4	9ers		Own			Орг			Out
FUMBLES Fun	1 Lost	Rec.	Yds	TD		Rec.	Yds	TD	Bnds	FUMBLES	Fum	Lost	Rec.	Yds	TD	FF Rec		s TD	Bnds
M.Gordon 2	2 0	1	0	0	0	0	0	0	0	R.McCloud	1	0	1	0	0	0	0 0	0	0
R.Wilson	0 0	1	0	0	0	0	0	0	0	J.Garoppolo	1	1	0	0	0	0	0 0	0	0
P.Locke (	0 0	0	0	0	1	0	0	0	0	J.Wilson	1	1	0	0	0	0	0 0	0	0
K.Jackson (		0	0	0	0	1	0	0	ō	C.Ward	0	0	0	0	0		0 0		0
J.Jewell (		0	0	0	0	1	0	0	ō	S.Womack	0	0	0	0	0		0 0		0
TOTAL :	2 0	2	0	0	1	2	0	0	0	TOTAL	3	2	- 1	0	0	2	0 (	0	0

	F	INAL TEAN	N STATISTICS		
	BRONCOS	49ERS	1	BRONCOS	49ERS
TOTAL FIRST DOWNS	14	13	FGs - PATs Had Blocked	0-0	0-0
By Rushing	5	3	Net Punting Average	43.6	44.7
By Passing	8	9	TOTAL RETURN YÄRDAGE (Not Including Kickoffs)	10	40
By Penalty	1	1	No. and Yards Punt Returns	1-9	5-40
THIRD DOWN EFFICIENCY	6-19-31.6%	1-10-10.0%	No. and Yards Kickoff Returns	1-14	2-23
FOURTH DOWN EFFICIENCY	0-0-0.0%	0-0-0.0%	No. and Yards Interception Returns	1-1	0-0
TOTAL NET YARDS	261	267	PENALTIES Number and Yards	5-30	7-40
Total Offensive Plays (inc. times thrown passing		52	FUMBLES Number and Lost	2-0	3-2
Average gain per offensive play	3.7	5.1	TOUCHDOWNS	1	1
NET YARDS RUSHING	101	88	Rushing	1	0
Total Rushing Plays	33	19	Passing	0	1
Average gain per rushing play	3.1	4.6	EXTRA POINTS Made-Attempts	0-1	1-1
Tackles for a loss-number and yards	2-9	1-1	Kicking Made-Attempts	0-0	1-1
NET YARDS PASSING	160	179	Passing Made-Attempts	0-1	0-0
Times thrown - yards lost attempting to pass	4-24	4-32	FIELD GOALS Made-Attempts	1-2	1-1
Gross yards passing	184	211	RED ZONE EFFICIENCY	1-1-100%	1-1-100%
PASS ATTEMPTS-COMPLETIONS-HAD INTERCEPT			GOAL TO GO EFFICIENCY	1-1-100%	1-1-100%
Avg gain per pass play (inc.# thrown passing)	4.3	5.4	SAFETIES	1	0
KICKOFFS Number-In End Zone-Touchbacks	3-2-1	4-3-3	FINAL SCORE	11	10
PUNTS Number and Average Had Blocked	10-47.6 0	7-51.7 0	TIME OF POSSESSION	34:29	25:31

							(1	Press B	ox Totals)								
PLAYER	UT	Α	TT	S-YDS	- 1	PD	FF	FR	PLAYER	UT	Α	TT	S-YDS	1	PD	FF	FR
J.Jewell	5	4	9	1-10	0	0	0	1	B.Chubb	1	1	2	1-12	0	0	0	0
K.Jackson	2	4	6	0-0	0	1	0	1	D.Jones	0	2	2	0-0	0	0	0	0
M.Purcell	5	0	5	1-2	0	0	0	0	P.Surtain	1	0	1	0-0	0	2	0	0
K.Williams	2	3	5	0-0	0	0	0	0	N.Bonitto	1	0	1	0-0	0	0	0	0
D.Williams	3	1	4	0-0	0	0	0	0	Dj.Jones	0	0	0	0-0	0	1	0	0
C.Sterns	2	2	4	0-0	0	1	0	0	A.Singleton	0	0	0	0-0	0	0	0	0
R.Gregory	3	0	3	1-8	0	0	0	0	J.Strnad	0	0	0	0-0	0	0	0	0
P.Locke	2	1	3	0-0	0	0	1	0	Team Totals	30	21	51	4-32	1	6	1	2
R.Darby	2	1	3	0-0	0	0	0	0									
J.Griffith	1	2	3	0-0	1	1	0	0									





## Raiders 32, Broncos 23

Sunday, Oct. 2, 2022 • 1:25 p.m. PDT • Allegiant Stadium • Las Vegas

WEATHER: Indoors • TIME: 3:09 • ATTENDANCE: 62,332

The Denver Broncos fell to the Las Vegas Raiders in their first divisional matchup of the season by the score of 32-23.

Denver had another solid performance by WR Courtland Sutton, who surpassed 3,000 career receiving yards on the day after catching five passes for 52 yards (10.4 avg.) with a touchdown. WR Jerry Jeudy got in on the action as we, posting 53 yards on four receptions (13.3 avg.) with one touchdown.

QB Russell Wilson had a solid performance, posting a 124.9 passer rating after totaling 237 yards on 17-of-25 passing (68.0%) with two touchdowns. Wilson also ran the ball well, racking up a team-high 29 yards on four carries (7.3 avg.) with one touchdown.

Defensively, ILB Josey Jewell taillied a career-high-tying 14 tackles (7 solo) while DT D.J. Jones and CB K'Waun Williams were able to bring down QB Derek Carr behind the line of scrimmage. CB Pat Surtain continued his stellar start to the season, posting another two passes defensed while tallying a career-high eight tackles (6 solo).

The Raiders got on the board early as they drove down the field on their opening possession, but were stopped in the red zone and held to only a field goal.

Both teams would trade punts before WR Montrell Washington, who would total 66 punt return yards on three returns, returned a punt from P AJ Cole 30 yards to set the Broncos up with good field position. Denver would take advantage, taking four plays to drive 34 yards and take the 7-3 lead after Wilson found Sutton in the back of the endzone.

The second quarter would see a barrage of scoring, starting with an answer by Las Vegas, traveling 75 yards and finished with a RB Josh Jacobs 10-yard run into the end zone.

K Brandon McManus answered right back for Denver, as he would hit from 28 yards out on the next drive to tie the game at 10. The Raiders would retake the lead soon after though, as CB Amik

The Halders Would retake the lead soon after though, as UB AMIK Robertson would recover a fumble by RB Melvin Gordon III and take it 68 yards for the score, but a missed PAT by Daniel Carlson kept it to a six-point game.

Denver would answer on the next drive as the Broncos moved down the field, going 75 yards on five plays and led to Wilson finding Jeudy for the 20-yard score with 1:29 remaining in the half. A bad snap though on the point after prevented the Broncos from taking the lead and the score remained tied at 16.

The Raiders would get a field goal from Carlson at the end of the end of the half to retake the lead going into the intermission and would not look back. Las Vegas would get two more field goals the next half before Wilson drove the Broncos 6-plays, 75-yards and ran it in from three yards out to make it 25-23 with 7:16 left.

The Raiders would ice the game on their next drive though, as a 5:14 drive would be ended by another Jacobs score to make it 32-23, giving Denver its second loss on the season.

#### OFFICIALS:

Referee — Land Clark (130); Umpire — Paul King (121); Down Judge — Tom Stephan (68); Line Judge — Brian Bolinger (40); Field Judge — Michael Banks (72); Side Judge — Dominique Pender (114); Back Judge — Greg Meyer (78); Replay — Randy Campbell

#### **DENVER BRONCOS**

OFFE	MCE		DEFEN	ICE.	
OIIL	IVOL		DELLE	IOL	
WR	10	J. Jeudy	DE	93	D. Jones
LT	72	G. Bolles	DT	97	Dj. Jones
LG	66	D. Risner	SLB	55	B. Chubb
C	79	L. Cushenberry	OLB	5	R. Gregory
RG	61	G. Glasgow	ILB	50	J. Griffith
RT	73	C. Fleming	ILB	47	J. Jewell
TE	87	E. Tomlinson	LCB	2	P. Surtain
TE	82	E. Saubert	RCB	23	R. Darby
WR	14	C. Sutton	CB	21	K. Williams
RB	33	J. Williams	S	30	C. Sterns
QB	3	R. Wilson	SS	22	K. Jackson

BRONCOS SUBSTITUTIONS: WR 1 K.Hamler, S 6 P.Locke, K 8 B.McManus, WR 9 K.Hinton, WR 12 M.Washington, P.17 C.Waitman, RB 25 M.Gordon, RB 26 M.Boone, CB 27 D.Mathis, S 32 D.Turner-Yell, CB 34 E.Bassey, ILB 40 J.Strnad, OLB 42 N.Bonitto, LS 46 J.Bobnemoyer, ILB 49 A.Singleton, LB 56 B.Browning, T 76 C.Anderson, FB/TE 83 A.Beck, TE 85 A.Okwuegbunam, DE 91 M.Henningsen, OLB 94 A.Patrick, DL 98 M.Purcell, DL 199 D.Williams DID NOT PLAY: QB 4 B.Rypien, G 52 N.Muti, C 60 L.Wattenberg InACTIVE: WR 15 J.Virgil, WR 16 T.Cleveland, CB 20 D.Phillips, OLB 53 J.Cooper, OL 57 B.Turner, G/C 77 C.Meinerz, D. 196 E.Uwazurike.

### LAS VEGAS RAIDERS

NEEL	NSF		DEFEN	ISF.	
		M. Hollins			M. Crosby
		K. Miller			B. Nichols
LG	64	A. Bars	DT	97	A. Billings
C	68	A. James			J. Hankins
RG	66	D. Parham	DE	55	C. Jones
RT	72	J. Eluemunor	OLB	5	D. Deablo
TE	83	D. Waller	LB	52	D. Perryman
WR	17	D. Adams	CB	39	N. Hobbs
QB	4	D. Carr	CB	21	A. Robertson
WR	84	K. Cole	S	24	J. Abram
RB	28	J. Jacobs	S	30	D. Harmon

RAIDERS SUBSTITUTIONS: WR 1 T.Johnson, K 2 D.Carlson, P 6 A.Cole, RB 22 A.Abdullah, S 25 T.Moehrig, CB 27 S.Webb, DB 31 J.Guidyh, S 33 R.Teamer, RB 34 B.Bolden, RB 35 Z.White, S 41 M.Farley, FB 45 J.Johnson, LS 47 T.Sieg, LB 50 J.Brown, DE 51 M.Koonce, LB 58 D.Butler, LB 59 L.Masterson, G 67 L.Cotton, T 11 J.Herron, T 77 T.Munford, TE 80 J.Horsted, DT 94 M.Butler, DT 95 K.Vickers, DE 99 C.Ferrell DID NOT PLAY: QB 3 J.Stidham, CB 23 N.Robey INACTIVE: WR 13 H.Renfrow, CB 26 R.Va-Sin, RB 38 B.Brown, G 76 J.Simpson, TE 87 F.Moreau, DT 92 N.Farrell, DE 96 T.Bower.

			1	2	3	4	OT.	TOTAL	Т	FIELD GOALS	(made ( ) & ı	nisse	d)
VISITOR Home	Denver B Las Vega	roncos s Raiders	7 3	9 16	0 3	7 10	0 0	23 32		B. McManus D. Carlson	(28) (26) (39) (22)	(30)	
Team	Qtr	Clock Time	PLAY D	ESCRIPTION	N (Extra P	oint) (Driv	re Info)				S Visito	CORE Ho	ome
Raiders	1	9:52	D.Carlson	n 26 yd. Field	Goal (11-6	0, 5:08)					(	)	3
Broncos	1	2:45	C.Sutton	5 yd. pass fro	m R.Wilso	n (B.McMar	us kick) (4	-34, 2:09)			7	7	3
Raiders	2	11:46	J.Jacobs	10 yd. run (D	.Carlson ki	ck) (11-75,	5:59)				7	7	10
Broncos	2	8:03	B.McMar	nus 28 yd. Fiel	ld Goal (7-3	39, 3:43)					10	)	10
Raiders	2	3:15	A.Robert	son 68 yd. fur	mble return	(kick failed,	wl)				10	)	16
Broncos	2	1:24	J.Jeudy 2	20 yd. pass fro	om R.Wilso	in (kick shor	t) (5-75, 1:	51)			16	3	16
Raiders	2	0:00	D.Carlson	n 39 yd. Field	Goal (10-5	4, 1:24)					16	ò	19
Raiders	3	2:27	D.Carlson	n 22 yd. Field	Goal (10-7	7, 4:42)					16	6	22
Raiders	4	9:50	D.Carlson	n 30 yd. Field	Goal (6-38	, 3:15)					16	6	25
Broncos	4	7:16	R.Wilson	3 yd. run (B.	McManus I	(ick) (6-75, 1	2:34)				23	}	25
Raiders	4	2:02	J.Jacobs	7 yd. run (D.	Carlson kic	k) (10-75, 5	:14)				23	3	32

										,	C SN									
								FINA	L IN	DIVIDL	JAL STATISTIC	S								
			De	nvei	r Bron	cos								Las V	egas I	Raide	rs			
RUSHING			ATT		YDS		AVG		LG	TD	RUSHING		AT	Г	YDS	A	VG	LG	i	TD
R.Wilson			4		29		7.3		13	1	J.Jacobs		28	3	144		5.1	43	3	2
J.Williams			10		28		2.8		13	0	D.Carr		7	7	40		5.7	20	)	C
M.Boone			3		20		6.7		13	0	Z.White		2	2	24	1	2.0	22	2	0
M.Gordon			3		8		2.7		7	0	D.Adams		1		4		4.0	4	ļ	0
TOTAL			20		85		4.3		13	1	TOTAL		38	3	212		5.6	43	3	2
						TKD/										TKD/				
PASSING	ATT	C	MP	YDS	3	YD	TD	LG	IN	Rtg.	PASSING	ATT	CMI	P Y	DS	YD	TD	LG	IN	Rtg.
R.Wilson	25		17	237	7 3,	23	2	55	0	124.9	D.Carr	34	2	1 1	88	2/15	0	20	0	76.6
TOTAL	25		17	23	7 3,	23	2	55	0	124.9	TOTAL	34	2	1 1	88	2/15	0	20	0	76.6
PASS RECEIVING		1	ΓAR	NO	) Y	DS	F	AVG	LG	TD	PASS RECEIVING		TAF	3	NO	YDS	;	AVG	LG	TD
C.Sutton			7		5	52	1	0.4	18	1	D.Adams		13	3	9	10	l	11.2	20	0
J.Jeudy			5		4	53	1	3.3	32	1	J.Jacobs			6	5	3	l	6.2	12	0
K.Hinton			3	- 1	2	39	1	9.5	35	0	M.Hollins			5	3	33	3	11.0	16	0
K.Hamler			1		1	55	5	5.0	55	0	D.Waller			5	3	24	ļ	8.0	13	0
E.Saubert			2		1	25	2	25.0	25	0	B.Bolden			1	1			-1.0	-1	0
M.Boone			3		1	9		9.0	9	0										
M.Washington			1		1	4		4.0	4	0										
R.Wilson			1		1	1		1.0	1	0										
J.Williams			1		1	-1		-1.0	-1	0										
M.Gordon			1	(	)	0		_	_	0										
TOTAL			25	13	7 2	37	1	3.9	55	2	TOTAL		31	0	21	188	3	9.0	20	0
INTERCEPTIONS			N	0	YDS	;	AVO	3	LG	TD	INTERCEPTIONS			NO	YD	S	AVG		LG	TD
TOTAL				0	(	1	0.0	0	0	0	TOTAL			0		0	0.0		0	0
PUNTING	N	0	YDS		AVG	1	IET	TB	IN20	LG	PUNTING	N	0	YDS	A	VG	NET	TB	IN20	LG
C.Waitman		5	241		48.2	4	2.8	1	2	55	A.Cole		4	215	53	3.8	37.3	0	1	62
TOTAL		5	241		48.2	4	2.8	1	2	55	TOTAL		4	215	53	8.8	37.3	0	1	62
PUNT RETURNS			NO		YDS	AV	G	FC	LG	TD	PUNT RETURNS			NO	YDS	3	AVG	FC	LG	TD
M.Washington			3		66	22	.0	0	30	0	K.Cole			2	7	7	3.5	1	7	0
[DOWNED]			1		0	0	.0	0	0	0	T.Johnson			1	(	)	0.0	0	0	0
											[TOUCHBACK]			1	(	)	0.0	0	0	0
TOTAL			3		66	22	.0	0	30	0	TOTAL			3	7	7	2.3	1	7	0
KICKOFF RETURNS			NO		YDS	AV	G	FC	LG	TD	KICKOFF RETURNS	3		NO	YDS	3	AVG	FC	LG	TD
[TOUCHBACK]			6		0	0	.0	0	0	0	B.Bolden			1	32	2	32.0	0	32	0
											A.Abdullah			1	17	7	17.0	0	17	0
											[TOUCHDBACK]			3	(	)	0.0	0	0	0
TOTAL			0		0	0.	.0	0	0	0	TOTAL			2	49	9	24.5	0	32	0
Denver Broncos		Ov	vn				Орр	. –		Out	Las Vegas Raiders		Own				Орр.			Out
FUMBLES Fun	n Lo	st R	۰۰ ۱	/ds	TD	FF	Rec.		TD	Bnds		um Los	t Rec	. Yds	TD:	FF	Rec.	Yds	TD	Bnds
	n Lo 1	1	0	0	0	0	0	0 (	0	0	D.Harmon	0	0 (	0 0	0 (	1	0	0	0	0
								0	0	0	D.Harmon A.Robertson		0 (			1	1	0	0	0

	F	INAL TEAN	I STATISTICS		
	BRONCOS	RAIDERS		BRONCOS	RAIDERS
TOTAL FIRST DOWNS	12	25	FGs - PATs Had Blocked	0-0	0-0
By Rushing	5	14	Net Punting Average	42.8	37.3
By Passing	7	11	TOTAL RETURN YARDAGE (Not Including Kickoffs)	66	7
By Penalty	0	0	No. and Yards Punt Returns	3-66	3-7
THIRD DOWN EFFICIENCY	3-11-27.3%	7-14-50.0%	No. and Yards Kickoff Returns	0-0	2-49
FOURTH DOWN EFFICIENCY	1-2-50.0%	0-0-0.0%	No. and Yards Interception Returns	0-0	0-0
TOTAL NET YARDS	299	385	PENALTIES Number and Yards	7-50	4-25
Total Offensive Plays (inc. times thrown passing		74	FUMBLES Number and Lost	1-1	0-0
Average gain per offensive play	6.2	5.2	TOUCHDOWNS	3	3
NET YARDS RUSHING	85	212 38	Rushing	I	2
Total Rushing Plays Average gain per rushing play	20 4.3	5.6	Passing Fumbles	2	1
Tackles for a loss-number and yards	3-6	4-11	EXTRA POINTS Made-Attempts	2-3	2-3
NET YARDS PASSING	214	173	Kicking Made-Attempts	2-3	2-3
Times thrown - yards lost attempting to pass	3-23	2-15	FIELD GOALS Made-Attempts	1-1	4-4
Gross yards passing	237	188	RED ZONE EFFICIENCY	2-3-67%	2-5-40.0%
PASS ATTEMPTS-COMPLETIONS-HAD INTERCEPT		34-21-0	GOAL TO GO EFFICIENCY	2-2-100%	1-2-50.0%
Avg gain per pass play (inc.# thrown passing)	7.6	4.8	SAFETIES	0	0
KICKOFFS Number-In End Zone-Touchbacks	5-4-3	7-6-6	FINAL SCORE	23	32
PUNTS Number and Average	5-48.2	4-53.8	TIME OF POSSESSION	25:08	34:52
Had Blocked	0	0			

							(1	Press B	ox Totals)								
PLAYER	UT	Α	TT	S-YDS	- 1	PD	FF	FR	PLAYER	UT	Α	TT	S-YDS	- 1	PD	FF	FR
J.Jewell	7	7	14	0-0	0	0	0	0	R.Darby	2	0	2	0-0	0	0	0	0
P.Surtain	6	2	8	0-0	0	2	0	0	R.Gregory	1	1	2	0-0	0	0	0	0
J.Griffith	5	3	8	0-0	0	0	0	0	B.Browning	1	1	2	0-0	0	0	0	0
K.Jackson	5	2	7	0-0	0	0	0	0	D.Mathis	1	0	1	0-0	0	0	0	0
C.Sterns	5	1	6	0-0	0	0	0	0	D.Williams	1	0	1	0-0	0	0	0	0
K.Williams	5	0	5	1-7	0	0	0	0	M.Henningsen	0	1	1	0-0	0	0	0	0
D.Jones	4	0	4	0-0	0	0	0	0	Team Totals	48	32	71	2-15	0	4	0	0
M.Purcell	3	1	4	0-0	0	0	0	0									
Dj.Jones	2	1	3	1-8	0	1	0	0									
B.Chubb	0	3	3	0-0	0	1	0	0									



## Colts 12, Broncos 9

'hursday, Oct. 6, 2022 • 6:15 p.m. MDT • Empower Field at Mile High • Denver

WEATHER: Partly Cloudy, 69°, Wind NW 6 mph • TIME: 3:30 • ATTENDANCE: 76,667

The Denver Broncos fell to the Indianapolis Colts in overtime by the score of 12-9 on *Thursday Night Football*.

The defense stepped up in a big way, allowing only 200 or fewer net yards passing in their fifth straight game of the season, the first time a Denver team has accomplished that in as long of a stretch since the 2010 season. The Broncos also posted six sacks in the game, the most by the team since vs. Mia. (11/22/20).

OLB Bradley Chubb posted 2.5 sacks for 13.5 yards in the game, his second multi-sack game of the season and the sixth of his career to bring his season total to 5.5. S Caden Sterns also had a career game, intercepting two of QB Matt Ryan's passes for 25 yards to notch his first career multi-interception game. OLB Baron Browning also notched his first sacks of his career, totaling 1.5 sacks for 13.5 yards.

WR Courtland Sutton led the offense again, recording 74 yards on five catches (14.8 avg.) and had a game-high 51-yard catch from QB Russell Wilson in the third guarter.

Denver got on the board early in the game, as the defense would force a three-and-out and the offense would start at their own 36-yard line. Wilson would help guide the offense down the field, going 49 yards in 10 plays to set up a K Brandon McManus 33-yard field goal to go up 3-0.

That would prove to be the only score of the quarter as both teams would trade punts for the remainder of the frame.

Denver would strike again early in the second quarter though as Wilson would again help lead the offense down the field in 10 plays, going 40 yards to set up McManus from 44 yards out to extend the Broncos lead to six.

Both teams would struggle for field position again for most of the half until the Colts were able to break through and go 52 yards to set up K Chase McLaughlin from 52 yards out to cut the deficit in half right before the break.

The third quarter started the same as the Colts would tie the game with another field goal after forcing Denver to punt on its first possession.

The Broncos would answer right back with a field goal to make it 9-6 after Sterns intercepted Ryan for the second time of the game on the Colts' 27-yard line.

Indianapolis would go on and tie the game late in the fourth quarter after traveling 67 yards on 10 plays to kick the field goal with 0:08 seconds remaining.

The Colts would kick one last field goal in overtime before Denver would storm down the field and get to the Indianapolis five-yard line. The fourth-down attempt by the Broncos would be broken up, giving the Colts the win.

#### OFFICIALS:

Referee — Brad Rodgers (126); Umpire — Carl Paganelli (124); Down Judge — Kent Payne (79); Line Judge — Thomas Eaton (70); Field Judge — Aaron Santi (50); Side Judge — Anthony Jeffries (36); Back Judge — Greg Steed (12); Replay — Bob Hubbell

#### **DENVER BRONCOS**

OFFE	MCE		DEFEN	ICE .	
OIIL	IVOL		DELLE	IOL	
WR	10	J. Jeudy	DE	93	D. Jones
LT	72	G. Bolles	DT	97	Dj. Jones
LG	66	D. Risner	DL	98	M. Purcell
C	79	L. Cushenberry	DE	99	D. Williams
RG	61	G. Glasgow	SLB	55	B. Chubb
RT	73	C. Fleming	ILB	47	J. Jewell
TE	87	E. Tomlinson	LCB	2	P. Surtain
TE	83	A. Beck	RCB	23	R. Darby
WR	14	C. Sutton	CB	21	K. Williams
RB	25	M. Gordon	FS	30	C. Sterns
QB	3	R. Wilson	SS	22	K. Jackson

BRONCOS SUBSTITUTIONS: WR 1 K.Hamler, K 8 B.McManus, WR 12 M.Washington, WR 16 T.Cleveland, P 17 C.Waitman, RB 26 M.Boone, CB 27 D.Mathis, S 32 D.Turner-Yell, CB 34 E.Bassey, RB 36 D.Ozigbo, ILB 40 J.Strnad, S 41 A.Harris, O.LB 42 M.Bonitto, LS 46 J.Bobenmoyer, ILB 49 A.Singleton, ILB 50 J.Griffith, LB 56 B.Browning, C 60 L.Wattenberg, T 76 C.Anderson, TE 82 E.Saubert, TE 85 A.Okwuegbunam, OLB 90 J.Kongbo, DE 91 M.Henningsen, DL 96 E.Uwazurike DID NOT PLAY: OB 4 B.Rypien, OL 57 B.Turner INACTIVE: S 6 P.Locke, WR 15 J.Virgil, CB 20 D.Phillips, RB 28 L.Murray, OLB 53 J.Cooper, G/C 77 O.Meinerz, OLB 94 A.Patrick.

### **INDIANAPOLIS COLTS**

OFFE	NSF		DEFEN	ISF -	
WR		M. Pittman			
Wh	11	IVI. PILLIIIAII			K. Paye
TE	81	M. Alie-Cox	DT	99	D. Buckner
LT	79	B. Raimann	NT	90	G. Stewart
LG	56	Q. Nelson	DE	91	Y. Ngakoue
C	78	R. Kelly	WLB	58	B. Okereke
RG	72	B. Smith	SAM	44	Z. Franklin
RT	69	M. Pryor			E. Speed
WR	1	P. Campbell	CB	5	S. Gilmore
WR	14	A. Pierce	CB	23	K. Moore
QB	2	M. Ryan	S	25	R. Thomas
RB	21	N. Hines	S	26	R. McLeod

COLTS SUBSTITUTIONS: P 6 M.Haack, K 7 C.McLaughlin, WR 16 A.Dulin, WR 17 M.Strachan, S 20 N.Cross, RB 30 P.Lindsay, CB 31 B.Facyson, CB 33 D.Flowers, CB 34 I.Rodgers, RB 35 D.Jackson, CB 38 T.Brown, LB 41 G.Stuard, LS 46 L.Rhodes, DE 52 B.Banogu, DE 54 D.Odeyingbo, LB 57 J.Domann, DE 59 I.Odenigbo, CB 30 P.Inter, T73 D.Kelly, G7 T5 W.Fries, TE 80 J.Woods, TE 38 K.Granson, DT 98 E.Johnson, DT 95 C.Williams, DT 96 B.Cowart DID NOT PLAY: CB 9 N.Foles INACTIVE: OB 4 S.Ehlinger, RB 28 J.Taylor, S 32 J.Backmon, LB 53 S.Leonard, C 62 W.French, T 76 L.Tenuta, DE 94 T.Lewis.

			1	2	3	4	OT	TOTAL	F	FIELD GOALS (mad	e ( ) & mi	issed)
VISITOR Home	Indianapo Denver B		0 3	3 3	3 3	3 0	3 0	12 9		C. McLaughlin (52) 3. McManus (33)		
Team	Qtr	Clock Time	PLAY DE	SCRIPTIO	N (Extra Po	oint) (Driv	e Info)				SC( Visitor	ORE Home
Broncos	1	9:28	B.McManu	s 33 yd. Fie	ld Goal (10-	49, 4:09)					0	3
Broncos	2	10:58	B.McManu	s 44 yd. Fie	ld Goal (10-	40, 4:14)					0	6
Colts	2	0:12	C.McLaugh	ılin 52 yd. F	ield Goal (14	1-52, 3:36)					3	6
Colts	3	8:51	C.McLaugh	ılin 51 yd. F	ield Goal (9-	34, 3:57)					6	6
Broncos	3	3:19	B.McManu	s 45 yd. Fie	ld Goal (4-0	0:19)					6	9
Colts	4	0:05	C.McLaugh	ılin 31 yd. F	ield Goal (10	0-67, 2:08)					9	9
Colts	5	5:50	C.McLaugh	ılin 48 yd. F	ield Goal (8-	45, 4:10)					12	9

										~										
FINAL INDIVIDUAL STATISTICS																				
			D	enve	r Bron	cos								li	ndiana	apolis	Colts			
RUSHING			ATT		YDS		AVG		LG	TD	RUSHING			ATT	١	rds	AVG	L	G	TD
M.Gordon			15		54		3.6		17	0	D.Jackson			13		62	4.8	- 1		0
M.Boone			7		38		5.4		18	0	P.Lindsay			11		40	3.6	1		0
R.Wilson			4		22		5.5		18	0	N.Hines			1		3	3.0		3	0
M.Washington			1		9		9.0		9	0	M.Ryan			1		1	1.0		1	0
D.Ozigbo			1		2		2.0		2	0										
TOTAL			28		125		4.5		18	0	TOTAL			26		106	4.1	1	7	0
						TKD/											(D/			
PASSING		ATT	CMP	YD		YD	TD	LG	IN	Rtg.	PASSING	P		CMP	YDS		'D TD	LG	IN	Rtg.
R.Wilson		39	21	27		/24	0	51	2	54.9	M.Ryan		41	26	251			21	2	60.1
TOTAL		39	21	27	4 4,	/24	0	51	2	54.9	TOTAL		41	26	251	I 6/	51 0	21	2	60.1
PASS RECEIVING	i		TAR	N		DS		/G	LG	TD	PASS RECEIVING			TAR	N		YDS	AVG	LG	TD
C.Sutton			11		5	74		1.8	51	0	A.Pierce			9		8	81	10.1	17	0
E.Saubert			7		5	36		7.2	10	0	M.Pittman			8		5	59	11.8	19	0
J.Jeudy			8		3	53	17		37	0	D.Jackson			4		4	29	7.3	21	0
M.Gordon			3		3	49		5.3	24	0	P.Lindsay			4		3	14	4.7	.7	0
M.Boone			3		3	47		5.7	34	0	P.Campbell			3		2	22	11.0	12	0
K.Hamler			2		1	10		0.0	10	0	A.Dulin			1		1	18	18.0	18 16	0
A.Okwuegbunam			1		0	5		5.0	5	0	K.Granson			1		1	16 7	16.0 7.0	16 7	0
E.Tomlinson			1		0	0		_	_	0	M.Alie-Cox N.Hines			2		1	5		5	0
A.Beck T.Cleveland			1		0	0		_	_	0	J.Woods			1		0	0	5.0	0	0
TOTAL			38			274	12	.0	51	0	TOTAL			36		26	251	9.7	21	0
INTERCEPTIONS				NO 2	YDS		AVG	.0	LG	TD	INTERCEPTIONS				NO 2	YDS	AVI		LG	TD
C.Sterns				2	25		12.5		23	.0	R.Thomas				1	35	35.		35	0
0.0101110				-		•					S.Gilmore				1	0	0.		0	ő
TOTAL				2	25	5	12.5		23	0	TOTAL				2	35	17.		35	ō
PUNTING		NO	YD	S	AVG	1	(ET	TB	IN20	LG	PUNTING		NO		YDS	AVG	NET	TB	IN20	LG
C.Waitman		5	22		45.8	4	1.4	0	1	52	M.Haack		7		310	44.3	40.6	1	3	54
TOTAL		5	22	9	45.8	4	1.4	0	1	52	TOTAL		7		310	44.3	40.6	1	3	54
PUNT RETURNS			N	0	YDS	AV	G	FC	LG	TD	PUNT RETURNS				NO	YDS	AVG	FC	LG	TD
M.Washington				2	6		.0	2	3	0	I.Rodgers				2	13	6.5	0	13	0
[DOWNED]				1	0		.0	0	0	0	D.Flowers				1	9	9.0	0	9	
[OUT OF BOUNDS	3]			1	0		.0	0	0	0	[DOWNED]				1	0	0.0	0	0	0
[TOUCHBACK]				1	0		.0	0	0	0					_					_
TOTAL				2	6		.0	2	3	0	TOTAL				3	22	7.3	1	13	0
KICKOFF RETURN	VS			0	YDS	AV		FC	LG	TD	KICKOFF RETURN	S			NO	YDS	AVG	FC	LG	TD
M.Washington				1	20	20		0	20	0	[TOUCHBACK]				5	0	0.0	0	0	0
[TOUCHBACK]				4	0		.0	0	0	0										
TOTAL				1	20	20.	.0	0	20	0	TOTAL				0	0	0.0	0	0	0
Denver Broncos			0wn				Орр.			Out	Indianapolis Colts			Own			Орр	١.		Out
		Lost	Rec.	Yds	TD	FF	Rec.	Yds	TD	Bnds		Fum	Lost		Yds	TD	FF Red			
M.Washington	1	0	1	0	0	0	0	0	0	0	M.Ryan	2	0	- 1	0	0		0 0		0
R.Wilson	1	0	1	0	0	0	0	0	0	0	I.Rodgers	1	0	- 1	0	0		0 0		0
B.Chubb	0	0	0	0	0	- 1	0	0	0	0	A.Pierce	1	0	0	0	0		0 0		0
J.Jewell	0	0	0	0	0	1	0	0	0	0	P.Campbell	0	0	1	0	0		0 (		0
P.Surtain	0	0	0	0	0	1	0	0	0	0	Q.Nelson	0	0	1	0	0		0 0		0
											D.Buckner	0	0	0	0	0		0 0		0
TOTAL								_			D.Flowers	0	0	0	0	0		0 0		0
TOTAL	2	0	2	0	0	3	0	0	0	0	TOTAL	4	0	4	0	0	2	0 (	0	0

	F	INAL TEAN	STATISTICS		
	BRONCOS	COLTS		BRONCOS	COLTS
TOTAL FIRST DOWNS	18	19	FGs - PATs Had Blocked	1-0	0-0
By Rushing	6	4	Net Punting Average	41.4	40.6
By Passing	11	14	TOTAL RETURN YARDAGE (Not Including Kickoffs)	31	57
By Penalty	1	1	No. and Yards Punt Returns	2-6	3-22
THIRD DOWN EFFICIENCY	2-15-13.3%	4-16-25.0%	No. and Yards Kickoff Returns	1-20	0-0
FOURTH DOWN EFFICIENCY	1-2-50.0%	0-0-0.0%	No. and Yards Interception Returns	2-25	2-35
TOTAL NET YARDS	375	306	PENALTIES Number and Yards	7-49	8-64
Total Offensive Plays (inc. times thrown passing		73	FUMBLES Number and Lost	2-0	4-0
Average gain per offensive play	5.3	4.2	TOUCHDOWNS	0	0
NET YARDS RUSHING	125	106	Rushing	0	0
Total Rushing Plays	28	26	Passing	0	0
Average gain per rushing play	4.5	4.1	EXTRA POINTS Made-Attempts	0-0	0-0
Tackles for a loss-number and yards	2-3	3-4	Kicking Made-Attempts	0-0	0-0
NET YARDS PASSING	250	200	FIELD GOALS Made-Attempts	3-4	4-4
Times thrown - yards lost attempting to pass	4-14	6-51	RED ZONE EFFICIENCY	0-4-0%	0-2-0%
Gross yards passing	274	251	GOAL TO GO EFFICIENCY	0-1-0%	0-0-0%
PASS ATTEMPTS-COMPLETIONS-HAD INTERCEPT		41-26-2	SAFETIES	0	0
Avg gain per pass play (inc.# thrown passing)	5.8	4.3	FINAL SCORE	9	12
KICKOFFS Number-In End Zone-Touchbacks	5-5-5	5-5-4	TIME OF POSSESSION	32:51	34:36
PUNTS Number and Average	5-45.8	7-44.3			
Had Blocked	0	0			

							(1	Press B	ox Totals)								
PLAYER	UT	Α	TT	S-YDS	- 1	PD	FF	FR	PLAYER	UT	Α	TT	S-YDS	- 1	PD	FF	FR
A.Singelton	5	4	9	0-0	0	0	0	0	C.Sterns	1	2	3	0-0	2	3	0	0
B.Chubb	4	3	7	2.5-13.5	0	0	1	0	E.Uwazurike	0	3	3	0-0	0	0	0	0
P.Surtain	4	3	7	0-0	0	0	1	0	R.Darby	2	0	2	0-0	0	1	0	0
K.Jackson	3	4	7	0-0	0	0	0	0	M.Purcell	1	1	2	0-0	0	0	0	0
J.Jewell	0	7	7	0.5-9	0	0	1	0	M.Henningsen	0	2	2	0-0	0	0	0	0
D.Mathis	6	0	6	0-0	0	0	0	0	D.Williams	1	0	1	0-0	0	0	0	0
Dj.Jones	4	1	5	1-6	0	0	0	0	D.Jones	0	1	1	0.5-9	0	0	0	0
K.Williams	3	2	5	0-0	0	1	0	0	N.Bonitto	0	1	1	0-0	0	0	0	0
B.Browning	2	3	5	1.5-13.5	0	0	0	0	E.Bassey	0	1	1	0-0	0	0	0	0
J.Griffith	2	2	4	0-0	0	0	0	0	Team Totals	38	40	78	6-51	2	5	3	0

## **Regular Season Week #5 National Football League Game Summary**

NFL Copyright © 2022 by The National Football League. All rights reserved. This summary and play-by-play is for the express purpose of assisting media in their

coverage of the game; any other use of this material is prohibited without the written permission of the National Football League. Date: Thursday, 10/6/2022 Start Time: 6:15 PM MDT **Indianapolis Colts at Denver Broncos** at Empower Field at Mile High, Denver, CO **Game Day Weather** Game Weather: Partly Cloudy Temp: 69° F (20.6° C) Humidity: 24%, Wind: Northwest 6 mph Played Open Stadium on Turf: Grass Outdoor Weather: Partly Cloudy, Officials Referee: Rogers, Brad (126) Umpire: Paganelli, Carl (124) Down Judge: Payne, Kent (79) Line Judge: Eaton, Thomas (70) Field Judge: Santi, Aaron (50) Side Judge: Jeffries, Anthony (36) Back Judge: Steed, Greg (12) Replay Official: Hubbell, Bob (0) Lineups **Indianapolis Colts Denver Broncos** Offense Offense Defense Defense WR 11 M.Pittman 51 K.Pave 83 A.Beck DE 93 D.Jones 81 M.Alie-Cox 99 D.Buckner 87 E.Tomlinson 97 Dj.Jones 72 G.Bolles 98 M.Purcell 79 B.Raimann NT 90 G.Stewart IT LG 91 Y.Ngakoue 66 D.Risner 56 Q.Nelson DF 1 G DF 99 D.Williams C 78 R.Kelly WI B 58 B.Okereke C 79 L.Cushenberry SI B 55 B.Chubb 61 G.Glasgow 47 J.Jewell RG 72 B.Smith SAM 44 Z.Franklin RG ILB RT 69 M.Prvor LB 45 E.Speed RT 73 C.Fleming I CB 2 P.Surtain WR 1 P.Campbell CB 5 S.Gilmore WR 10 J.Jeudy RCB 23 R.Darby 14 A.Pierce CB 23 K.Moore WR 14 C.Sutton CB 21 K.Williams QB 2 M.Ryan S 25 R.Thomas QB 3 R.Wilson SS 22 K.Jackson 26 R.McLeod 25 M.Gordon FS 30 C.Sterns RB 21 N.Hines Substitutions **Substitutions** P 6 M.Haack, K 7 C.McLaughlin, WR 16 A.Dulin, WR 17 M.Strachan, S 20 WR 1 K.Hamler, K 8 B.McManus, WR 12 M.Washington, WR 16 T.Cleveland, P N.Cross, RB 30 P.Lindsay, CB 31 B.Facyson, CB 33 D.Flowers, CB 34 17 C.Waitman, RB 26 M.Boone, CB 27 D.Mathis, S 32 D.Turner-Yell, CB 34 I.Rodgers, RB 35 D.Jackson, CB 38 T.Brown, LB 41 G.Stuard, LS 46 L.Rhodes, E.Bassey, RB 36 D.Ozigbo, ILB 40 J.Strnad, S 41 A.Harris, OLB 42 N.Bonitto, DE 52 B.Banogu, DE 54 D.Odeyingbo, LB 57 J.Domann, DE 59 I.Odenigbo, G LS 46 J.Bobenmoyer, ILB 49 A.Singleton, ILB 50 J.Griffith, LB 56 B.Browning, C 63 D.Pinter, T 73 D.Kelly, G/T 75 W.Fries, TE 80 J.Woods, TE 83 K.Granson, 60 L.Wattenberg, T 76 C.Anderson, TE 82 E.Saubert, TE 85 A.Okwuegbunam, DT 93 E.Johnson, DT 95 C.Williams, DT 96 B.Cowart OLB 90 J.Kongbo, DE 91 M.Henningsen, DL 96 E.Uwazurike **Did Not Play Did Not Play** QB 9 N.Foles QB 4 B.Rypien, OL 57 B.Turner Not Active Not Active QB 4 S.Ehlinger, RB 28 J.Taylor, S 32 J.Blackmon, LB 53 S.Leonard, C 62 S 6 P.Locke, WR 15 J.Virgil, CB 20 D.Phillips, RB 28 L.Murray, OLB 53 W.French, T 76 L.Tenuta, DE 94 T.Lewis J.Cooper, G/C 77 Q.Meinerz, OLB 94 A.Patrick Field Goals (made ( ) & missed) C.McLaughlin (52) (51) (31) (48) **B.McManus** (33) (44) 34B (45) 2 3 1 4 OT **Total** 0 3 3 3 3 VISITOR: Indianapolis Colts 12 3 3 3 0 0 9 HOME: **Denver Broncos** Scoring Plays Visitor **Team** Otr Time Play Description (Extra Point) (Drive Info) Home Broncos 1 9:28 B.McManus 33 yd. Field Goal (10-49, 4:09) n 3 2 10:58 B.McManus 44 yd. Field Goal (10-40, 4:14) 0 **Broncos** 6 2 3 Colts 0:12 C.McLaughlin 52 yd. Field Goal (14-52, 3:36) 6 Colts 3 8:51 C.McLaughlin 51 yd. Field Goal (9-34, 3:57) 6 6 3 3:19 B.McManus 45 yd. Field Goal (4-0, 0:19) 6 9 **Broncos** Colts 4 0:05 C.McLaughlin 31 yd. Field Goal (10-67, 2:08) 9 9 5 9 Colts 5:50 C.McLaughlin 48 yd. Field Goal (8-45, 4:10) 12

Time: 3:30

Paid Attendance: 76,667

## **Final Individual Statistics**

		Indi	anap	olis C	olts							De	enver	Brone	cos			
RUSHIN	G		•	ATT	YDS	AVG	LG	TD	RUSH	IING				ATT	YDS	AVG	LG	TD
D.Jacksoi	n			13	62	4.8	17	0	M.Gor	don				15	54	3.6	17	0
P.Lindsay	,			11	40	3.6	15	0	M.Boo	one				7	38	5.4	18	0
N.Hines				1	3	3.0	3	0	R.Wils	son				4	22	5.5	18	0
M.Ryan				1	1	1.0	1	0	M.Wa	shingto	on			1	9	9.0	9	0
									D.Ozi	gbo				1	2	2.0	2	0
Total				26	106	4.1	17	0	Total					28	125	4.5	18	0
PASSIN	G	ATT	СМР	YDS	SK/YD	TD L	G IN	RT	PASS	ING		ATT	СМР	YDS	SK/YD	TD L	G IN	RT
M.Ryan		41	26	251	6/51	0 2	21 2	60.1	R.Wils	son		39	21	274	4/24	0 5	51 2	54.9
Total		41	26	251	6/51	0 2	21 2	60.1	Total			39	21	274	4/24	0 5	51 2	54.9
PASS RE	CEIVING		TAR	REC	YDS	AVG	LG	TD	PASS	RECE	IVING		TAR	REC	YDS	AVG	LG	TD
A.Pierce			9	8	81	10.1	17	0	C.Sutt	ton			11	5	74	14.8	51	0
M.Pittma	n		8	5	59	11.8	19	0	E.Sau	bert			7	5	36	7.2	10	0
D.Jacksoi	n		4	4	29	7.3	21	0	J.Jeuc	dy			8	3	53	17.7	37	0
P.Lindsay	,		4	3	14	4.7	7	0	M.Gor	don			3	3	49	16.3	24	0
P.Campb	ell		3	2	22	11.0	12	0	M.Boo	one			3	3	47	15.7	34	0
A.Dulin			1	1	18	18.0	18	0	K.Han	nler			2	1	10	10.0	10	0
K.Granso	n		3	1	16	16.0	16	0	A.Okv	vuegbu	unam		1	1	5	5.0	5	0
M.Alie-Co	x		1	1	7	7.0	7	0	E.Ton	nlinson			1	0	0	0.0	0	0
N.Hines			2	1	5	5.0	5	0	A.Bec	k			1	0	0	0.0	0	0
J.Woods			1	0	0	0.0	0	0	T.Cle	eland/			1	0	0	0.0	0	0
Total			36	26	251	9.7	21	0	Total				38	21	274	13.0	51	0
INTERC	EPTIONS			NO	YDS	AVG	LG	TD	INTE	RCEP	TIONS			NO	YDS	AVG	LG	TD
R.Thoma	S			1	35	35.0	35	0	C.Ster	rns				2	25	12.5	23	0
S.Gilmore Total	2			1 2	0 35	0.0 17.5	0 35	0 0	Total					2	25	12.5	23	0
PUNTIN	G	NO	YDS	AVG	NET	ТВ	IN20	LG	PUNT	TING		NO	YDS	AVG	NET	ТВ	IN20	LG
M.Haack		7	310	44.3	40.6	1	3	54	C.Wai			5	229	45.8	41.4	0	1	52
Total		7	310	44.3	40.6	1	3	54	Total	itiliaii		5	229	45.8	41.4	0	1	52
PUNT RI	ETURNS		NO	YDS	AVG	FC	LG	TD	PUNT	r RETU	JRNS		NO	YDS	AVG	FC	LG	TD
I.Rodgers	5		2	13	6.5	1	13	0	M.Wa	shingto	on		2	6	3.0	2	3	0
D.Flowers			1	9	9.0	0	9	0	[DOW	-			1	0	0.0	0	0	0
[DOWNE			1	0	0.0	0	0	0			UNDS]		1	0	0.0	0	0	0
-	-								TOU(	CHBAC	CK]		1	0	0.0	0	0	0
Total			3	22	7.3	1	13	0	Total				2	6	3.0	2	3	0
KICKOF	F RETURNS		NO	YDS	AVG	FC	LG	TD	KICK	OFF R	RETURNS		NO	YDS	AVG	FC	LG	TD
[TOUCHE	BACK]		5	0	0.0	0	0	0		shingto CHBAC			1 4	20 0	20.0 0.0	0	20 0	0
Total			0	0	0.0	0	0	0	Total	СПВАС	.K]		4 1	20	20.0	0 0	20	0 0
	Indianapolis	Colts																
	FUMBLES	22.00			FUM	LOST	. o	WN-REC	YDS	TD	FORCED	OPP	-REC	YDS	TD	OUT-	BDS	
	M.Ryan				2	C	)	1	0	0	0		0	0	0		0	
	I.Rodgers				1	C	)	1	0	0	0		0	0	0		0	
	A.Pierce				1			0			0		0	0	0		0	
	P.Campbell				0			1			0		0	0	0		0	
	Q.Nelson				0			1			0		0	0	0		0	
	D.Buckner				0			0			1		0	0	0		0	
	D.Flowers				0			0			1		0	0	0		0	
	Total				4			4			2		0	0	0		0	
	Denver Bron	cos			<b></b>	100-			VDC		FORCES	<b>65-</b>	DEC	VDC	<b>T</b> >	O	nnc.	
	FUMBLES				FUM	LOST	0	WN-REC	YDS	TD	FORCED	OPP	-REC	YDS	TD	OUT-	BDS	

## **Final Individual Statistics**

M.Washington	1	0	1	0	0	0	0	0	0	0
R.Wilson	1	0	1	0	0	0	0	0	0	0
B.Chubb	0	0	0	0	0	1	0	0	0	0
J.Jewell	0	0	0	0	0	1	0	0	0	0
P.Surtain	0	0	0	0	0	1	0	0	0	0
Total	2	0	2	0	0	3	0	0	0	0

## **Final Team Statistics**

	Visitor Colts	Home Broncos
TOTAL FIRST DOWNS	19	18
By Rushing	4	6
By Passing	14	11
By Penalty	1	1
THIRD DOWN EFFICIENCY	4-16-25.0%	2-15-13.3%
FOURTH DOWN EFFICIENCY	0-0-0.0%	1-2-50.0%
TOTAL NET YARDS	306	375
Total Offensive Plays (inc. times thrown passing)	73	71
Average gain per offensive play	4.2	5.3
NET YARDS RUSHING	106	125
Total Rushing Plays	26	28
Average gain per rushing play	4.1	4.5
Tackles for a loss-number and yards	3-4	2-3
NET YARDS PASSING	200	250
Times thrown - yards lost attempting to pass	6-51	4-24
Gross yards passing	251	274
PASS ATTEMPTS-COMPLETIONS-HAD INTERCEPTED	41-26-2	39-21-2
Avg gain per pass play (inc.# thrown passing)	4.3	5.8
KICKOFFS Number-In End Zone-Touchbacks	5-5-4	5-5-5
PUNTS Number and Average	7-44.3	5-45.8
Had Blocked	0	0
FGs - PATs Had Blocked	0-0	1-0
Net Punting Average	40.6	41.4
TOTAL RETURN YARDAGE (Not Including Kickoffs)	57	31
No. and Yards Punt Returns	3-22	2-6
No. and Yards Kickoff Returns	0-0	1-20
No. and Yards Interception Returns	2-35	2-25
PENALTIES Number and Yards	8-64	7-49
FUMBLES Number and Lost	4-0	2-0
TOUCHDOWNS	0	0
Rushing	0	0
Passing	0	0
EXTRA POINTS Made-Attempts	0-0	0-0
Kicking Made-Attempts	0-0	0-0
FIELD GOALS Made-Attempts	4-4	3-4
RED ZONE EFFICIENCY	0-2-0%	0-4-0%
GOAL TO GO EFFICIENCY	0-0-0%	0-1-0%
SAFETIES	0	0
FINAL SCORE	12	9
TIME OF POSSESSION	34:36	32:51

## **Ball Possession And Drive Chart**

	olis	

#	Time Recd	Time Lost		How Ball Obtained	Drive Began	# Play	Yds Gain	Yds Pen	Net Yds	1st Down	Last Scrm	How Given Up
1	15:00	13:37	1:23	Kickoff	IND 25	3	8	0	8	0	IND 33	Punt
2	9:28	6:25	3:03	Kickoff	IND 25	4	24	0	24	1	IND 49	Punt
3	5:15	4:12	1:03	Punt	IND 40	3	1	0	1	0	IND 41	Punt
4	2:41	0:12	2:29	Punt	IND 32	3	-1	-10	-11	0	IND 21	Punt
5	10:58	5:39	5:19	Kickoff	IND 25	9	61	-10	51	3	DEN 24	Interception
6	3:48	0:12	3:36	Punt	IND 15	14	57	-5	52	5	* DEN 33	Field Goal
7	12:48	8:51	3:57	Punt	IND 34	9	34	0	34	2	DEN 32	Field Goal
8	4:30	3:38	0:52	Missed FG	IND 24	3	-5	0	-5	0	IND 19	Interception
9	3:19	1:52	1:27	Kickoff	IND 25	3	4	0	4	0	IND 29	Punt
10	14:07	10:44	3:23	Interception	IND 39	5	11	5	16	2	DEN 45	Punt
11	8:33	6:47	1:46	Punt	IND 29	3	5	0	5	0	IND 34	Punt
12	2:13	0:05	2:08	Interception	IND 20	10	68	-1	67	4	* DEN 13	Field Goal
13	10:00	5:50	4:10	Kickoff	IND 25	8	45	0	45	2	DEN 30	Field Goal

(358) Average IND 28

Denver	<b>Broncos</b>
--------	----------------

#	Time Recd	Time Lost	_	How Ball Obtained	Drive Began	# Play	Yds Gain	Yds Pen	Net Yds	1st Down	Last Scrm	How Given Up
1	13:37	9:28	4:09	Punt	DEN 36	10	49	0	49	3	* IND 15	Field Goal
2	6:25	5:15	1:10	Punt	DEN 14	3	-4	0	-4	0	<b>DEN 10</b>	Punt
3	4:12	2:41	1:31	Punt	DEN 13	3	5	0	5	0	DEN 18	Punt
4	0:12	10:58	4:14	Punt	DEN 34	10	45	-5	40	3	IND 26	Field Goal
5	5:39	3:48	1:51	Interception	DEN 38	4	9	4	13	1	IND 49	Punt
6	0:12	0:00	0:12	Kickoff	DEN 13	1	-1	0	-1	0	DEN 13	End of Half
7	15:00	12:48	2:12	Kickoff	DEN 25	4	11	0	11	1	DEN 36	Punt
8	8:51	4:30	4:21	Kickoff	DEN 25	8	59	0	59	2	* IND 16	Missed FG
9	3:38	3:19	0:19	Interception	IND 27	4	0	0	0	0	IND 27	Field Goal
10	1:52	14:07	2:45	Punt	DEN 22	7	48	-5	43	2	IND 35	Interception
11	10:44	8:33	2:11	Punt	DEN 20	3	8	0	8	0	DEN 28	Punt
12	6:47	2:13	4:34	Punt	DEN 15	11	77	-5	72	4	* IND 13	Interception
13	0:05	0:00	0:05	Kickoff	DEN 25	1	-1	0	-1	0	DEN 25	End of Half
14	5:50	2:33	3:17	Kickoff	DEN 25	6	70	0	70	2	* IND 5	Downs

(378) Average DEN 27

*	inside	opponen	t's 20
---	--------	---------	--------

Time of	Possession by Quarter	1st	2nd	3rd	4th	ОТ	Total
Visitor	Indianapolis Colts	7:58	8:55	6:16	7:17	4:10	34:36
Home	Denver Broncos	7:02	6:05	8:44	7:43	3:17	32:51

Colts: 5 - IND 25

Broncos: 5 - DEN 23

**Kickoff Drive No.-Start Average** 

## **Final Defensive Statistics**

Indianapolis Colts			Re	egular	Defens	ive Pl	ays	3				9	pecial <sup>-</sup>	Геат	S			Misc		
	TKL	AST	СОМВ	SK	/ YDS	TFL	Q	IN	PD	FF	FR	TKL	AST	FF	FR	BL	TKL	AST	FF	FR
B.Okereke	6	3	9	0	0	1	0	0	0	0	0	0	0	0	0	0	0	0	0	0
Z.Franklin	5	4	9	0	0	0	0	0	1	0	0	0	0	0	0	0	0	0	0	0
D.Buckner	4	4	8	2	13	1	2	2 0	1	1	0	0	0	0	0	0	0	0	0	0
I.Rodgers	5	1	6	0	0	0	C	0	0	0	0	0	0	0	1	0	0	0	0	0
K.Moore	5	0	5	0	0	1	C	0	1	0	0	0	0	0	0	0	0	0	0	0
S.Gilmore	4	1	5	0	0	0	C	) 1	2	0	0	0	0	0	0	0	0	0	0	0
R.McLeod	4	1	5	0	0	0	C	0	0	0	0	0	0	0	0	0	0	0	0	0
R.Thomas	2	3	5	0	0	0	C	) 1	2	0	0	0	0	0	0	0	0	0	0	0
D.Odeyingbo	1	3	4	0.5	3.5	0	2	2 0	0	0	0	0	0	0	0	0	0	0	0	0
G.Stewart	2	1	3	0	0	0	C	0	0	0	0	0	0	0	0	1	0	0	0	0
Y.Ngakoue	1	1	2	1.5	7.5	1	2	2 0	0	0	0	0	0	0	0	0	0	0	0	0
B.Cowart	1	0	1	0	0	0	C	0	0	0	0	0	0	0	0	0	0	0	0	0
E.Speed	0	1	1	0	0	0	C	0	0	0	0	0	0	0	0	0	0	0	0	0
B.Banogu	0	1	1	0	0	0	0	0	0	0	0	0	0	0	0	0	0	0	0	0
I.Odenigbo	0	1	1	0	0	0	C	0	0	0	0	0	0	0	0	0	0	0	0	0
C.Williams	0	0	0	0	0	0	1	. 0	0	0	0	0	0	0	0	0	0	0	0	0
K.Paye	0	0	0	0	0	0	1	. 0	0	0	0	0	0	0	0	0	0	0	0	0
D.Flowers	0	0	0	0	0	0	C	0	0	0	0	1	0	1	0	0	0	0	0	0
A.Dulin	0	0	0	0	0	0	0	0	0	0	0	1	0	0	0	0	0	0	0	0
G.Stuard	0	0	0	0	0	0	C	0	0	0	0	1	0	0	0	0	0	0	0	0
D.Jackson	0	0	0	0	0	0	C	0	0	0	0	0	0	0	0	0	1	0	0	0
M.Pittman	0	0	0	0	0	0	C	0	0	0	0	0	0	0	0	0	1	0	0	0
P.Campbell	0	0	0	0	0	0	0	0	0	0	0	0	0	0	0	0	0	0	0	1
Q.Nelson	0	0	0	0	0	0	C	0	0	0	0	0	0	0	0	0	0	0	0	1
M.Ryan	0	0	0	0	0	0	C	0	0	0	0	0	0	0	0	0	0	0	0	1
Total	40	25	65	4	24	4	8	3 2	7	1	0	3	0	1	1	1	2	0	0	3

TKL = Tackle AST = Assist COMB = Combined QH=QB Hit IN = Interception PD = Pass Defense FF = Forced Fumble FR = Fumble Recovery

## **Final Defensive Statistics**

Denver Broncos			R	egular	Defens	ive Pla	ays					S	pecial <sup>-</sup>	Team	ıs			Misc		
	TKL	AST	СОМВ	SK	/ YDS	TFL	QH	IN	PD	FF	FR	TKL	AST	FF	FR	BL	TKL	AST	FF	FR
A.Singleton	5	4	9	0	0	2	0	0	0	0	0	0	0	0	0	0	0	0	0	0
B.Chubb	4	3	7	2.5	13.5	1	3	0	0	1	0	0	0	0	0	0	0	0	0	0
P.Surtain	4	3	7	0	0	0	0	0	0	1	0	0	0	0	0	0	0	0	0	0
K.Jackson	3	4	7	0	0	0	0	0	0	0	0	0	0	0	0	0	0	0	0	0
J.Jewell	0	7	7	0.5	9	0	1	0	0	1	0	0	0	0	0	0	0	0	0	0
D.Mathis	6	0	6	0	0	0	0	0	0	0	0	0	0	0	0	0	0	0	0	0
Dj.Jones	4	1	5	1	6	1	1	0	0	0	0	0	0	0	0	0	0	0	0	0
K.Williams	3	2	5	0	0	0	0	0	1	0	0	0	0	0	0	0	0	0	0	0
B.Browning	2	3	5	1.5	13.5	2	6	0	0	0	0	0	0	0	0	0	0	0	0	0
J.Griffith	2	2	4	0	0	0	1	0	0	0	0	0	0	0	0	0	0	0	0	0
C.Sterns	1	2	3	0	0	0	0	2	3	0	0	0	0	0	0	0	0	0	0	0
E.Uwazurike	0	3	3	0	0	0	0	0	0	0	0	0	0	0	0	0	0	0	0	0
R.Darby	2	0	2	0	0	0	0	0	1	0	0	0	0	0	0	0	0	0	0	0
M.Purcell	1	1	2	0	0	0	0	0	0	0	0	0	0	0	0	0	0	0	0	0
M.Henningsen	0	2	2	0	0	0	0	0	0	0	0	0	0	0	0	0	0	0	0	0
D.Williams	1	0	1	0	0	1	0	0	0	0	0	0	0	0	0	0	0	0	0	0
D.Jones	0	1	1	0.5	9	0	0	0	0	0	0	0	0	0	0	0	0	0	0	0
N.Bonitto	0	1	1	0	0	0	0	0	0	0	0	0	0	0	0	0	0	0	0	0
E.Bassey	0	1	1	0	0	0	0	0	0	0	0	0	0	0	0	0	0	0	0	0
T.Cleveland	0	0	0	0	0	0	0	0	0	0	0	1	0	0	0	0	0	0	0	0
J.Bobenmoyer	0	0	0	0	0	0	0	0	0	0	0	1	0	0	0	0	0	0	0	0
M.Boone	0	0	0	0	0	0	0	0	0	0	0	1	0	0	0	0	0	0	0	0
M.Washington	0	0	0	0	0	0	0	0	0	0	0	0	0	0	1	0	0	0	0	0
J.Jeudy	0	0	0	0	0	0	0	0	0	0	0	0	0	0	0	0	1	0	0	0
R.Wilson	0	0	0	0	0	0	0	0	0	0	0	0	0	0	0	0	0	0	0	1
Total	38	40	78	6	51	7	12	2	5	3	0	3	0	0	1	0	1	0	0	1

## **First Half Summary**

Broncos

PERIOD SCORES

0 3 = 3

Colts

TIME OF POSSESSION
16:53

3 3 = 6

Colts

Broncos

			——————————————————————————————————————		
Team	Qtr	Time	Play Description (Extra Point) (Drive Info)	Visitor	Home
Broncos	1	9:28	B.McManus 33 yd. Field Goal (10-49, 4:09)	0	3
Broncos	2	10:58	B.McManus 44 yd. Field Goal (10-40, 4:14)	0	6
Colts	2	0:12	C.McLaughlin 52 yd. Field Goal (14-52, 3:36)	3	6

13:07

	Indianapolis Colts	Denver Broncos
TOTAL FIRST DOWNS	9	7
First Downs Rushing-Passing-by Penalty	1 - 8 - 0	2 - 4 - 1
THIRD DOWN EFFICIENCY	3-8-37.5%	2-7-28.6%
TOTAL NET YARDS	144	103
Total Offensive Plays	35	29
NET YARDS RUSHING	47	38
NET YARDS PASSING	97	65
Gross Yards Passing	140	69
Times thrown-yards lost attempting to pass	4-43	1-4
Pass Attempts-Completions-Had Intercepted	19 - 12 - 1	17 - 9 - 0
Punts-Number and Average	4 - 40.5	3 - 44.7
Penalties-Number and Yards	5 - 44	2 - 15
Fumbles-Number and Lost	3 - 0	1 - 0
Red Zone Efficiency	0-1-0%	0-1-0%
Average Drive Start	IND 27	DEN 25

	In	dianap	olis Co	lts						De	enver B	roncos	S				
RUSHING			ATT	YDS	AV	G	LG	TD	RUSHING			ATT	YDS	AV	G	LG	TD
P.Lindsay			6	34	5.	7	15	0	R.Wilson			3	23	7.	7	18	0
D.Jackson			5	10	2.	0	5	0	M.Gordon			7	12	1.	7	4	0
N.Hines			1	3	3.	0	3	0	M.Boone			1	3	3.	0	3	0
Total			12	47	3.	9	15	0	Total			11	38	3.	5	18	0
PASSING	ATT	СМР	YDS	SK/YD	TD	LG	IN	RT	PASSING	ATT	СМР	YDS	SK/YD	TD	LG	IN	RT
M.Ryan	19	12	140	4/43	0	21	1	63.5	R.Wilson	17	9	69	1/4	0	14	0	63.1
Total	19	12	140	4/43	0	21	1	63.5	Total	17	9	69	1/4	0	14	0	63.1
PASS RECEIVING		TAR	REC	YDS	AV	G	LG	TD	PASS RECEIVING		TAR	REC	YDS	AV	G	LG	TD
M.Pittman		5	4	55	13.	8	19	0	M.Gordon		2	2	25	12.	5	14	0
A.Pierce		4	3	30	10.	0	12	0	C.Sutton		6	2	11	5.	5	6	0
D.Jackson		2	2	25	12.	5	21	0	J.Jeudy		4	1	11	11.	0	11	0
A.Dulin		1	1	18	18.	0	18	0	K.Hamler		1	1	10	10.	0	10	0
P.Lindsay		1	1	7	7.	0	7	0	M.Boone		1	1	5	5.	0	5	0
N.Hines		2	1	5	5.	0	5	0	A.Okwuegbunam		1	1	5	5.	0	5	0
K.Granson		2	0	0	0.	0	0	0	E.Saubert		2	1	2	2.	0	2	0
P.Campbell		1	0	0	0.	0	0	0									
Total		18	12	140	11.	7	21	0	Total		17	9	69	7.	7	14	0

Indianapolis Colts			Re	egular	Defens	ive Pl	ays					Spe	ecial Te	ams				Misc		
	TKL	AST	СОМВ	SK	/ YDS	TFL	Q	IN	PD	FF	FR	TKL	AST	FF	FR	BL	TKL	AST	FF	FR
K.Moore	4	0	4	0	0	1	0	0	0	0	0	0	0	0	0	0	0	0	0	0
Z.Franklin	2	0	2	0	0	0	0	0	1	0	0	0	0	0	0	0	0	0	0	0
S.Gilmore	2	0	2	0	0	0	0	0	0	0	0	0	0	0	0	0	0	0	0	0
R.McLeod	2	0	2	0	0	0	0	0	0	0	0	0	0	0	0	0	0	0	0	0
Total	10	0	10	0	0	1	0	0	1	0	0	0	0	0	0	0	0	0	0	0

# **First Half Summary**

<b>Denver Broncos</b>			R	egular	Defens	ive Pla	ays					S	Special '	Team	าร			Misc		
	TKL	AST	СОМВ	SK	/ YDS	TFL	QН	IN	PD	FF	FR	TKL	AST	FF	FR	BL	TKL	AST	FF	FR
J.Jewell	0	7	7	0.5	9	0	1	0	0	1	0	0	0	0	0	0	0	0	0	0
P.Surtain	3	3	6	0	0	0	0	0	0	1	0	0	0	0	0	0	0	0	0	0
Dj.Jones	3	1	4	1	6	1	1	0	0	0	0	0	0	0	0	0	0	0	0	0
B.Chubb	3	1	4	1	9	1	1	0	0	0	0	0	0	0	0	0	0	0	0	0
Total	9	12	21	2.5	24	2	3	0	0	2	0	0	0	0	0	0	0	0	0	0

## **Second Half Summary**

PERIOD SCORES

TIME OF POSSESSION

Colts	3 3 = 6	Colts	13:33
Broncos	3 0 = 3	Broncos	16:27

			——————————————————————————————————————			
Team	Qtr	Time	Play Description (Extra Point) (Drive Info)		Visitor	Home
Colts	3	8:51	C.McLaughlin 51 yd. Field Goal (9-34, 3:57)		6	6
Broncos	3	3:19	B.McManus 45 yd. Field Goal (4-0, 0:19)		6	9
Colts	4	0:05	C.McLaughlin 31 yd. Field Goal (10-67, 2:08)		9	9
				Indianapolis Colts	Denver Br	oncos
TOTAL FIR	RST DOWN	IS		8		9

Indianapolis Colts	Denver Broncos
8	9
3 - 4 - 1	4 - 5 - 0
1-7-14.3%	0-7-0.0%
117	202
31	36
47	78
70	124
78	144
2-8	3-20
18 - 10 - 1	19 - 10 - 2
3 - 49.3	2 - 47.5
3 - 20	5 - 34
1 - 0	1 - 0
0-1-0%	0-2-0%
IND 28	DEN 29
	8 3 - 4 - 1 1-7-14.3% 117 31 47 70 78 2-8 18 - 10 - 1 3 - 49.3 3 - 20 1 - 0 0-1-0%

	In	dianap	olis Co	lts						D	enver E	Bronco	5				
RUSHING			ATT	YDS	AV	G	LG	TD	RUSHING			ATT	YDS	AV	3	LG	TD
D.Jackson			7	43	6.	1	17	0	M.Boone			6	35	5.	8	18	0
P.Lindsay			4	4	1.	0	2	0	M.Gordon			5	33	6.	6	17	0
									M.Washington			1	9	9.	0	9	0
									D.Ozigbo			1	2	2.	0	2	0
									R.Wilson			1	-1	-1.	0	-1	0
Total			11	47	4.	3	17	0	Total			14	78	5.	6	18	0
PASSING	ATT	СМР	YDS	SK/YD	TD	LG	IN	RT	PASSING	ATT	СМР	YDS	SK/YD	TD	LG	IN	RT
M.Ryan	18	10	78	2/8	0	17	1	43.3	R.Wilson	19	10	144	3/20	0	51	2	37.9
Total	18	10	78	2/8	0	17	1	43.3	Total	19	10	144	3/20	0	51	2	37.9
PASS RECEIVING		TAR	REC	YDS	AV	G	LG	TD	PASS RECEIVING		TAR	REC	YDS	AVO	G	LG	TD
A.Pierce		5	5	51	10.	2	17	0	E.Saubert		5	4	34	8.	5	10	0
D.Jackson		2	2	4	2.	0	9	0	C.Sutton		4	3	63	21.	0	51	0
P.Campbell		1	1	10	10.	0	10	0	M.Boone		2	2	42	21.	0	34	0
M.Alie-Cox		1	1	7	7.	0	7	0	J.Jeudy		3	1	5	5.	0	5	0
P.Lindsay		2	1	6	6.	0	6	0	A.Beck		1	0	0	0.	0	0	0
M.Pittman		2	0	0	0.	0	0	0	T.Cleveland		1	0	0	0.	0	0	0
J.Woods		1	0	0	0.	0	0	0	K.Hamler		1	0	0	0.	0	0	0
									E.Tomlinson		1	0	0	0.	0	0	0
Total		14	10	78	7.	8	17	0	Total		18	10	144	14.	4	51	0

Indianapolis Colts			R	egular	Defens	ive Pl	ays					Spe	cial Te	ams				Misc		
	TKL	AST	СОМВ	SK	/ YDS	TFL	Q	IN	PD	FF	FR	TKL	AST	FF	FR	BL	TKL	AST	FF	FR
B.Okereke	4	2	6	0	0	1	0	0	0	0	0	0	0	0	0	0	0	0	0	0
Z.Franklin	3	3	6	0	0	0	0	0	0	0	0	0	0	0	0	0	0	0	0	0
D.Buckner	3	2	5	2	13	1	2	0	1	1	0	0	0	0	0	0	0	0	0	0
R.Thomas	1	3	4	0	0	0	0	1	1	0	0	0	0	0	0	0	0	0	0	0
Total	11	10	21	2	13	2	2	1	2	1	0	0	0	0	0	0	0	0	0	0

# **Second Half Summary**

<b>Denver Broncos</b>		Regular Defensive Plays										S	Misc							
	TKL	AST	СОМВ	SK	/ YDS	TFL	QН	IN	PD	FF	FR	TKL	AST	FF	FR	BL	TKL	AST	FF	FR
A.Singleton	4	3	7	0	0	2	0	0	0	0	0	0	0	0	0	0	0	0	0	0
D.Mathis	5	0	5	0	0	0	0	0	0	0	0	0	0	0	0	0	0	0	0	0
K.Jackson	1	3	4	0	0	0	0	0	0	0	0	0	0	0	0	0	0	0	0	0
B.Browning	1	2	3	0.5	3.5	1	2	0	0	0	0	0	0	0	0	0	0	0	0	0
Total	11	8	19	0.5	3.5	3	2	0	0	0	0	0	0	0	0	0	0	0	0	0

## **Overtime Summary**

PERIOD SCORES

Qtr

Team

TIME OF POSSESSION

**Visitor Home** 

		Scoring riays —	
		————— Scoring Plays ———	
Broncos	0	Broncos	3:17
Colts	3	Colts	4:10

Time Play Description (Extra Point) (Drive Info)

Colts 5 5:50 C.McLaughlin 48 yd. Field Goal (8-45, 4:10)		12 9
	Indianapolis Colts	Denver Broncos
TOTAL FIRST DOWNS	2	2
First Downs Rushing-Passing-by Penalty	0 - 2 - 0	0 - 2 - 0
THIRD DOWN EFFICIENCY	0-1-0.0%	0-1-0.0%
TOTAL NET YARDS	45	70
Total Offensive Plays	7	6
NET YARDS RUSHING	12	9
NET YARDS PASSING	33	61
Gross Yards Passing	33	61
Times thrown-yards lost attempting to pass	0-0	0-0
Pass Attempts-Completions-Had Intercepted	4 - 4 - 0	3 - 2 - 0
Punts-Number and Average	0 - 0.0	0 - 0.0
Penalties-Number and Yards	0 - 0	0 - 0
Fumbles-Number and Lost	0 - 0	0 - 0
Red Zone Efficiency	0-0-0%	0-1-0%
Average Drive Start	IND 25	DEN 25
Indianapolis Colts	Denver Broncos	

	In	dianap	olis Co	lts						De	enver B	Bronco:	5				
RUSHING			ATT	YDS	AVG	3	LG	TD	RUSHING			ATT	YDS	AV	G	LG	TD
D.Jackson			1	9	9.0	)	9	0	M.Gordon			3	9	3.	0	5	0
P.Lindsay			1	2	2.0	)	2	0									
M.Ryan			1	1	1.0	)	1	0									
Total			3	12	4.0	)	9	0	Total			3	9	3.	0	5	0
PASSING	ATT	СМР	YDS	SK/YD	TD	LG	IN	RT	PASSING	ATT	СМР	YDS	SK/YD	TD	LG	IN	RT
M.Ryan	4	4	33	0/0	0	16	0	101.0	R.Wilson	3	2	61	0/0	0	37	0	109.7
Total	4	4	33	0/0	0	16	0	101.0	Total	3	2	61	0/0	0	37	0	109.7
PASS RECEIVING		TAR	REC	YDS	AVG	3	LG	TD	PASS RECEIVING		TAR	REC	YDS	AV	G	LG	TD
K.Granson		1	1	16	16.0	)	16	0	J.Jeudy		1	1	37	37.	0	37	0
P.Campbell		1	1	12	12.0	)	12	0	M.Gordon		1	1	24	24.	0	24	0
M.Pittman		1	1	4	4.0	)	4	0	C.Sutton		1	0	0	0.	0	0	0
P.Lindsay		1	1	1	1.0	)	1	0									
Total		4	4	33	8.3	3	16	0	Total		3	2	61	30.	5	37	0

Indianapolis Colts			R	egular	Defens	ive Pl	ays					Spe	Misc							
	TKL	AST	СОМВ	SK	/ YDS	TFL	Q	IN	PD	FF	FR	TKL	AST	FF	FR	BL	TKL	AST	FF	FR
R.McLeod	1	0	1	0	0	0	0	0	0	0	0	0	0	0	0	0	0	0	0	0
I.Rodgers	1	0	1	0	0	0	0	0	0	0	0	0	0	0	0	0	0	0	0	0
R.Thomas	1	0	1	0	0	0	0	0	0	0	0	0	0	0	0	0	0	0	0	0
D.Buckner	0	1	1	0	0	0	0	0	0	0	0	0	0	0	0	0	0	0	0	0
Total	3	1	4	0	0	0	0	0	0	0	0	0	0	0	0	0	0	0	0	0

<b>Denver Broncos</b>		Regular Defensive Plays										9	Misc							
	TKL	AST	СОМВ	SK	/ YDS	TFL	QН	IN	PD	FF	FR	TKL	AST	FF	FR	BL	TKL	AST	FF	FR
A.Singleton	1	1	2	0	0	0	0	0	0	0	0	0	0	0	0	0	0	0	0	0
Dj.Jones	1	0	1	0	0	0	0	0	0	0	0	0	0	0	0	0	0	0	0	0
K.Jackson	1	0	1	0	0	0	0	0	0	0	0	0	0	0	0	0	0	0	0	0
C.Sterns	1	0	1	0	0	0	0	0	0	0	0	0	0	0	0	0	0	0	0	0
Total	4	1	5	0	0	0	0	0	0	0	0	0	0	0	0	0	0	0	0	0

First Quarter **Play By Play** 10/6/2022

DEN wins the coin toss and elects to defer. IND elects to Receive, and DEN elects to defend the north goal.

B.McManus kicks 65 yards from DEN 35 to end zone, Touchback.

### Indianapolis Colts at 15:00

1-10-IND 25	(15:00) (Shotgun) M.Ryan pass incomplete short right to N.Hines.
2-10-IND 25	(14:57) (Shotgun) N.Hines left tackle to IND 28 for 3 yards (B.Chubb; K.Jackson).
3-7-IND 28	(14:13) (Shotgun) M.Ryan pass short left to N.Hines to IND 33 for 5 yards (Dj.Jones; N.Bonitto). IND-N.Hines was injured during the play.
4-2-IND 33	(13:48) M.Haack punts 31 yards to DEN 36, Center-L.Rhodes, downed by IND-D.Jackson.

### **Denver Broncos at 13:37**

1-10-DEN 36	(13:37) (Shotgun) M.Gordon right guard to DEN 39 for 3 yards (D.Buckner, E.Speed).	
2-7-DEN 39	(13:16) (No Huddle, Shotgun) R.Wilson pass short middle to C.Sutton to DEN 44 for 5 yards (R.McLeod).	
3-2-DEN 44	(12:42) (Shotgun) R.Wilson pass short right to J.Jeudy to IND 45 for 11 yards (K.Moore).	P1
<u>1-10-IND 45</u>	(12:05) R.Wilson pass short right to M.Gordon pushed ob at IND 31 for 14 yards (B.Okereke).	P2
<u>1-10-IND 31</u>	(11:29) M.Gordon right guard to IND 31 for no gain (B.Cowart).	
2-10-IND 31	(10:59) (No Huddle, Shotgun) R.Wilson scrambles left end ran ob at IND 13 for 18 yards (R.McLeod).	R3
<u>1-10-IND 13</u>	(10:17) (Shotgun) R.Wilson pass incomplete short middle to C.Sutton.	
2-10-IND 13	(10:12) M.Gordon right end pushed ob at IND 15 for -2 yards (K.Moore).	
3-12-IND 15	(9:37) (Shotgun) R.Wilson pass incomplete short middle to J.Jeudy (Z.Franklin).	
4-12-IND 15	(9:32) B.McManus 33 yard field goal is GOOD, Center-J.Bobenmoyer, Holder-C.Waitman.	

### IND 0 DEN 3, 10 plays, 49 yards, 4:09 drive, 5:32 elapsed

B.McManus kicks 65 yards from DEN 35 to end zone, Touchback.

### **Indianapolis Colts at 9:28**

)(	enver Broncos at 6:25						
	4-7-IND 49	(6:33) M.Haack punts 37 yards to DEN 14, Center-L.Rhodes, fair catch by M.Washington.					
	3-11-IND 45	(7:15) (Shotgun) M.Ryan pass short right to D.Jackson to IND 49 for 4 yards (J.Jewell; P.Surtain) [B.Browning].					
	2-5-DEN 49	(7:58) (Shotgun) M.Ryan sacked at IND 45 for -6 yards (Dj.Jones).					
	<u>1-10-IND 46</u>	(8:43) D.Pinter reported in as eligible. D.Jackson right guard to DEN 49 for 5 yards (M.Henningsen; J.Jewell).					
	1-10-IND 25	(9:28) (Shotgun) M.Ryan pass short left to D.Jackson to IND 46 for 21 yards (M.Purcell) [B.Browning].	P1				

### De

1-10-DEN 14	(6:25) M.Gordon right tackle to DEN 14 for no gain (K.Moore).
2-10-DEN 14	(5:59) (No Huddle) R.Wilson pass incomplete short middle to E.Saubert.
3-10-DEN 14	(5:55) (Shotgun) R.Wilson sacked at DEN 10 for -4 yards (Y.Ngakoue).
4-14-DEN 10	(5:23) C.Waitman punts 50 yards to IND 40, Center-J.Bobenmoyer, fair catch by I.Rodgers.

### **Indianapolis Colts at 5:15**

1-10-IND 40 (5:15) M.Ryan pass incomplete short right to M.Pittman (C.Sterns).	
2-10-IND 40 (5:09) (Shotgun) D.Jackson left guard to IND 41 for 1 yard (J.Jewell; M.Purcell).	
3-9-IND 41 (4:26) (Shotgun) M.Ryan pass incomplete short right to K.Granson.	
Penalty on IND-B.Raimann, Offensive Holding, declined.	
4-9-IND 41 (4:22) M.Haack punts 49 yards to DEN 10, Center-L.Rhodes. M.Washington to DEN 13 for 3 yards	A.Dulin).

(4:12) M.Boone left tackle to DEN 16 for 3 yards (D.Buckner; B.Banogu).

## **Denver Broncos at 4:12** 1-10-DEN 13

2-7-DEN 16	(3:32) R.Wilson pass incomplete deep left to J.Jeudy (R.Thomas).
3-7-DEN 16	(3:25) (Shotgun) R.Wilson pass short middle to E.Saubert to DEN 18 for 2 yards (I.Rodgers).
4-5-DEN 18	(2:50) C.Waitman punts 50 yards to IND 32, Center-J.Bobenmoyer. I.Rodgers MUFFS catch, and recovers at IND 32. I.Rodgers to IND 32 for no gain (T.Cleveland).

### **Indianapolis Colts at 2:41**

1-10-IND 32	(2:41) P.Lindsay right tackle to IND 38 for 6 yards (K.Williams; B.Browning).
2-4-IND 38	(2:01) D.Pinter reported in as eligible. P.Lindsay left tackle to IND 40 for 2 yards (Dj.Jones, J.Griffith).
3-2-IND 40	(1:22) (Shotgun) M.Ryan pass short middle to J.Woods to DEN 48 for 12 yards (C.Sterns) [D.Williams].
	PENALTY on IND-B.Raimann, Offensive Holding, 10 yards, enforced at IND 40 - No Play.
3-12-IND 30	(:54) (Shotgun) M.Ryan sacked at IND 21 for -9 yards (B.Chubb).
4-21-IND 21	(:20) M.Haack punts 45 yards to DEN 34, Center-L.Rhodes, out of bounds.

### Denver Broncos at 0:12

1-10-DEN 34 (:12) (Shotgun) R.Wilson scrambles right end ran ob at DEN 40 for 6 yards (D.Odeyingbo).

END OF QUARTER		Time	First Downs				<b>Efficiencies</b>		
	Score	Poss	R	P	X	T	3 Down	4 Down	
Indianapolis Colts	0	7:58	0	1	0	1	0/4	0/0	
Denver Broncos	3	7:02	1	2	0	3	1/4	0/0	

	Indianapolis Colts vs Denver Broncos at Empower Field at Mile High	
Play By Play	Second Quarter	10/6/2022
Denver Broncos cont	inued.	
2-4-DEN 40	(15:00) (Shotgun) R.Wilson pass short left to C.Sutton to DEN 46 for 6 yards (K.Moore).	P4
1-10-DEN 46	(14:28) R.Wilson pass short right to M.Gordon to IND 43 for 11 yards (Z.Franklin).	P5
1-10-IND 43	(14:01) (Shotgun) R.Wilson pass short left to A.Okwuegbunam to IND 38 for 5 yards (S.Gilmore).	
2-5-IND 38	(13:23) M.Gordon up the middle to IND 34 for 4 yards (Z.Franklin, I.Odenigbo).	
3-1-IND 34	(12:41) M.Gordon left guard to IND 31 for 3 yards (S.Gilmore).	R6
<u>1-10-IND 31</u>	(12:03) PENALTY on DEN-G.Bolles, False Start, 5 yards, enforced at IND 31 - No Play.	
1-15-IND 36	(11:50) (Shotgun) R.Wilson pass incomplete deep left to C.Sutton.	
2-15-IND 36	(11:46) (Shotgun) R.Wilson pass incomplete deep left to C.Sutton.	
3-15-IND 36	(11:42) (Shotgun) R.Wilson pass short left to K.Hamler to IND 26 for 10 yards (I.Rodgers).	
4-5-IND 26	(11:02) B.McManus 44 yard field goal is GOOD, Center-J.Bobenmoyer, Holder-C.Waitman.	
	IND 0 DEN 6, 10 plays, 40 yards, 4:14 drive, 4:02 elapsed	
B.McManus kicks 65	yards from DEN 35 to end zone, Touchback.	
Indianapolis Colts a	t 10:58	
1-10-IND 25	(10:58) (Shotgun) P.Lindsay left guard to IND 28 for 3 yards (B.Chubb).	
2-7-IND 28	(10:27) (Shotgun) P.Lindsay left guard to IND 32 for 4 yards (B.Chubb).	
3-3-IND 32	(9:47) (Shotgun) M.Ryan pass short middle to M.Pittman to IND 47 for 15 yards (P.Surtain; J.Griffith).	P2
1-10-IND 47	(9:13) D.Jackson right guard to IND 49 for 2 yards (J.Griffith, J.Jewell).	
2-8-IND 49	(8:34) (Shotgun) M.Ryan pass incomplete deep left to A.Dulin (C.Sterns).	
	PENALTY on IND-B.Raimann, Offensive Holding, 10 yards, enforced at IND 49 - No Play.	
2-18-IND 39	(8:24) (Shotgun) M.Ryan pass short middle to A.Pierce to DEN 49 for 12 yards (P.Surtain). FUMBLES (P.Surtain), recovered by IND-P.Campt at DEN 43.	pell P3
1-10-DEN 43	(7:38) P.Lindsay up the middle to DEN 39 for 4 yards (M.Henningsen; C.Sterns).	
2-6-DEN 39	(7:03) (Shotgun) P.Lindsay right guard pushed ob at DEN 24 for 15 yards (K.Jackson).	R4
1-10-DEN 24	(6:28) D.Jackson left guard to DEN 24 for no gain (Dj.Jones).	
2-10-DEN 24	(5:50) (Shotgun) M.Ryan pass short middle intended for K.Granson INTERCEPTED by C.Sterns at DEN 15. C.Sterns pushed ob at DEN 38 for 23 yards (D.Jackson).	
Denver Broncos at 5	:39	
1-10-DEN 38	(5:39) (Shotgun) R.Wilson pass incomplete short left to C.Sutton.	
2-10-DEN 38	(5:36) (Shotgun) R.Wilson pass incomplete short left to E.Saubert [D.Buckner].	
	PENALTY on IND-R.McLeod, Defensive Pass Interference, 14 yards, enforced at DEN 38 - No Play.	X7
<u>1-10-IND 48</u>	(5:32) (Shotgun) M.Gordon right guard to IND 44 for 4 yards (G.Stewart).	
2-6-IND 44	(4:56) (Shotgun) M.Gordon left end to IND 43 for 1 yard (E.Speed).	
	PENALTY on DEN-A.Beck, Offensive Holding, 10 yards, enforced at IND 44 - No Play.	
2-16-DEN 46	(4:31) (Shotgun) R.Wilson pass incomplete short middle to J.Jeudy.	
3-16-DEN 46	(4:26) (Shotgun) R.Wilson pass short left to M.Boone pushed ob at IND 49 for 5 yards (B.Okereke).	
4-11-IND 49	(3:59) C.Waitman punts 34 yards to IND 15, Center-J.Bobenmoyer, downed by DEN-J.Griffith.	
Indianapolis Colts a	t 3:48	
1-10-IND 15	(3:48) (Shotgun) M.Ryan pass short middle to M.Pittman to IND 25 for 10 yards (R.Darby).	P5
<u>1-10-IND 25</u>	(3:16) (Shotgun) D.Jackson right guard to IND 27 for 2 yards (E.Uwazurike; J.Jewell).	
2-8-IND 27	(2:37) (Shotgun) M.Ryan pass incomplete short right [B.Browning].	
3-8-IND 27	(2:32) (Shotgun) M.Ryan pass short left to A.Pierce pushed ob at IND 34 for 7 yards (R.Darby). Indianapolis challenged the short of the line to gain ruling, and the play was REVERSED. (Shotgun) M.Ryan pass short left to A.Pierce pushed ob at IND 35 for 8 yards (R.Darby).	P6
1-10-IND 35	(2:12) (Shotgun) M.Ryan pass short left to P.Lindsay to IND 42 for 7 yards (P.Surtain) [J.Griffith].	
Two-Minute Warning		
2-3-IND 42	(2:00) (Shotgun) PENALTY on IND-B.Raimann, False Start, 5 yards, enforced at IND 42 - No Play.	
2-8-IND 37	(2:00) (Shotgun) M.Ryan pass short middle to M.Pittman to DEN 44 for 19 yards (K.Williams).	P7
<u>1-10-DEN 44</u>	(1:39) (No Huddle, Shotgun) M.Ryan pass incomplete short left to A.Pierce.	
2-10-DEN 44	(1:34) (Shotgun) M.Ryan pass incomplete short right to P.Campbell (R.Darby).	
	Timeout #1 by IND at 01:28.	

(1:28) (Shotgun) M.Ryan pass deep left to A.Dulin to DEN 26 for 18 yards (D.Mathis).

 $Penalty\ on\ DEN-B. Browning,\ Defensive\ Offside,\ declined.$ 

P8

3-10-DEN 44

IND 3 DEN 6, 14 plays, 52 yards, 3:36 drive, 14:48 elapsed		
4-28-DEN 33	(:17) C.McLaughlin 52 yard field goal is GOOD, Center-L.Rhodes, Holder-M.Haack.	
3-38-DEN 43	(:21) (Shotgun) M.Ryan pass short left to A.Pierce pushed ob at DEN 33 for 10 yards (P.Surtain).	
	Timeout #3 by IND at 00:21.	
2-28-DEN 33	(:30) (Shotgun) M.Ryan sacked at DEN 43 for -10 yards (B.Browning).	
<u>1-10-DEN 15</u>	(:49) (Shotgun) M.Ryan sacked at DEN 32 for -17 yards (sack split by J.Jewell and D.Jones). FUMBLES (J.Jewell) [J.Jewell], recovered by IND-Q.Nelson at DEN 33.  Timeout #2 by IND at 00:30.	
1-10-DEN 26	(1:20) (Shotgun) M.Ryan pass short left to M.Pittman to DEN 15 for 11 yards (P.Surtain; J.Jewell).	

C.McLaughlin kicks 65 yards from IND 35 to end zone, Touchback.

PENALTY on IND-E.Speed, Offside on Free Kick, 5 yards, enforced at IND 35 - No Play.

C.McLaughlin kicks 77 yards from IND 30 to DEN -7. M.Washington to DEN 10 for 17 yards (D.Flowers). FUMBLES (D.Flowers), and recovers at DEN 13.

### Denver Broncos at 0:12, (1st play from scrimmage 0:04)

1-10-DEN 13 (:04) R.Wilson kneels to DEN 12 for -1 yards.

END OF QUARTER	Time			irst D	owns		Efficiencies		
	Score	Poss	R	P	X	T	3 Down	4 Down	
Indianapolis Colts	3	8:55	1	7	0	8	3/4	0/0	
Denver Broncos	6	6:05	1	2	1	4	1/3	0/0	

P9

Third Quarter **Play By Play** 10/6/2022

DEN elects to Receive, and IND elects to defend the North goal.

C.McLaughlin kicks 65 yards from IND 35 to end zone, Touchback.

Donwon	Broncos	of 1	15.00
Denver	Broncos	иг г	7.1111

1-10-DEN 25	(15:00) R.Wilson pass short right to E.Saubert to DEN 35 for 10 yards (Z.Franklin).	P8
<u>1-10-DEN 35</u>	(14:21) (Shotgun) R.Wilson pass incomplete short right to E.Tomlinson.	
2-10-DEN 35	(14:17) (Shotgun) R.Wilson sacked at DEN 28 for -7 yards (D.Buckner). FUMBLES (D.Buckner) [D.Buckner], and recovers at DEN 28.	
3-17-DEN 28	(13:36) (Shotgun) R.Wilson pass short right to M.Boone to DEN 36 for 8 yards (B.Okereke).	

(12:59) C.Waitman punts 43 yards to IND 21, Center-J.Bobenmoyer. I.Rodgers to IND 34 for 13 yards (J.Bobenmoyer).

### **Indianapolis Colts at 12:48**

4-9-DEN 36

1-10-IND 34	(12:48) (Shotgun) M.Ryan pass short left to A.Pierce to IND 39 for 5 yards (D.Mathis).	
2-5-IND 39	(12:18) P.Lindsay left tackle to IND 41 for 2 yards (A.Singleton).	
3-3-IND 41	(11:37) (Shotgun) M.Ryan pass short middle to A.Pierce to DEN 46 for 13 yards (D.Mathis).	P10
<u>1-10-DEN 46</u>	(10:58) W.Fries reported in as eligible. D.Jackson left guard to DEN 44 for 2 yards (J.Griffith).	
2-8-DEN 44	(10:19) D.Jackson right guard to DEN 31 for 13 yards (K.Jackson; A.Singleton).	R11
1-10-DEN 31	(9:40) D.Jackson left tackle to DEN 32 for -1 yards (D.Williams).	

2-11-DEN 32 (9:06) (Shotgun) M.Ryan pass incomplete short left to P.Lindsay.

3-11-DEN 32 (9:01) (Shotgun) M.Ryan pass incomplete short left.

4-11-DEN 32 (8:56) C.McLaughlin 51 yard field goal is GOOD, Center-L.Rhodes, Holder-M.Haack.

### IND 6 DEN 6, 9 plays, 34 yards, 3:57 drive, 6:09 elapsed

C.McLaughlin kicks 65 yards from IND 35 to end zone, Touchback.

### **Denver Broncos at 8:51**

1-10-DEN 25	(8:51) D.Ozigbo up the middle to DEN 27 for 2 yards (I.Rodgers).	
2-8-DEN 27	(8:12) (Shotgun) R.Wilson pass deep middle to C.Sutton to IND 22 for 51 yards (R.Thomas) [C.Williams].	P9
<u>1-10-IND 22</u>	(7:22) M.Washington left end to IND 13 for 9 yards (B.Okereke).	
2-1-IND 13	(6:44) M.Gordon left guard to IND 9 for 4 yards (I.Rodgers).	R10
<u>1-9-IND 9</u>	(6:01) M.Gordon left tackle to IND 10 for -1 yards (B.Okereke).	
2-10-IND 10	(5:23) (Shotgun) R.Wilson sacked at IND 16 for -6 yards (D.Buckner).	
3-16-IND 16	(4:42) (Shotgun) R.Wilson pass incomplete deep left to E.Saubert.	
4-16-IND 16	(4:35) B.McManus 34 yard field goal is BLOCKED (G.Stewart), Center-J.Bobenmoyer, Holder-C.Waitman.	

#### **Indianapolis Colts at 4:30**

1-10-IND 24	(4:30) M.Ryan pass incomplete short right [B.Chubb].	
-------------	--	--

2-10-IND 24 (4:26) (Shotgun) M.Ryan pass short right to D.Jackson to IND 19 for -5 yards (A.Singleton).

3-15-IND 19 (3:44) (Shotgun) M.Ryan pass short middle intended for M.Pittman INTERCEPTED by C.Sterns [B.Browning] at IND 29. C.Sterns to IND 27 for 2 yards (M.Pittman).

### **Denver Broncos at 3:38**

1-10-IND 27	(3:38) R.Wilson pass incomplete short left.
2-10-IND 27	(3:35) (Shotgun) R.Wilson pass incomplete deep left to A.Beck (K.Moore).
3-10-IND 27	(3:28) (Shotgun) R.Wilson pass incomplete deep left to J.Jeudy.
4-10-IND 27	(3:23) B.McManus 45 yard field goal is GOOD, Center-J.Bobenmoyer, Holder-C.Waitman.

### IND 6 DEN 9, 4 plays, 0 yards, 0:19 drive, 11:41 elapsed

B.McManus kicks 65 yards from DEN 35 to end zone, Touchback.

### **Indianapolis Colts at 3:19**

1-10-IND 25	(3:19) (Shotgun) P.Lindsay left guard to IND 27 for 2 yards (A.Singleton; K.Jackson).
2-8-IND 27	(2:47) P.Lindsay left tackle to IND 29 for 2 yards (K.Williams).
3-6-IND 29	(2:04) (Shotgun) M.Ryan pass incomplete short middle to M.Pittman (K.Williams).
4-6-IND 29	(2:00) M.Haack punts 49 yards to DEN 22, Center-L.Rhodes, fair catch by M.Washington.

## Denver Broncos at 1:52

1-10-DEN 22	(1:52) R.Wilson pass short middle to E.Saubert to DEN 29 for 7 yards (G.Stewart; Z.Franklin) [D.Odeyingbo].	
2-3-DEN 29	(1:14) (Shotgun) R.Wilson pass short left to J.Jeudy to DEN 34 for 5 yards (S.Gilmore; R.Thomas).	P11
1-10-DEN 34	(:34) R.Wilson pass incomplete short middle to J.Jeudy (D.Buckner).	

2-10-DEN 34 (:30) (Shotgun) R. Wilson pass short left to M. Boone to IND 32 for 34 yards (Z. Franklin). P12

END OF QUARTER		Time	F	irst D	owns		<b>Efficiencies</b>			
	Score	Poss	R	P	X	T	3 Down	4 Down		
Indianapolis Colts	6	6:16	1	1	0	2	1/4	0/0		
Denver Broncos	9	8:44	1	4	0	5	0/3	0/0		

	Indianapolis Colts vs Denver Broncos at Empower Field at Mile High	
Play By Play	Fourth Quarter	10/6/2022
Denver Broncos cont	inued.	
1-10-IND 32	(15:00) PENALTY on DEN-L.Cushenberry, False Start, 5 yards, enforced at IND 32 - No Play.	
1-15-IND 37	(15:00) (Shotgun) R.Wilson pass incomplete short left to C.Sutton.	
2-15-IND 37	(14:56) M.Boone right guard to IND 35 for 2 yards (G.Stewart, Z.Franklin).	
3-13-IND 35  Indianapolis Colts a	(14:20) (Shotgun) R.Wilson pass deep left intended for K.Hamler INTERCEPTED by R.Thomas [K.Paye] at IND 4. R.Thomas to IND 39 for yards (J.Jeudy). IND-K.Paye was injured during the play.	r 35
1-10-IND 39	(14:07) D.Jackson right guard to DEN 49 for 12 yards (K.Williams).	R12
1-10-IND 39 1-10-DEN 49		K12
1-10-DEN 49	(13:28) P.Lindsay right tackle to DEN 42 for 7 yards (N.Bonitto).  PENALTY on IND-D.Pinter, Offensive Holding, 10 yards, enforced at DEN 49 - No Play.	
1-20-IND 41	(13:03) (Shotgun) M.Ryan pass short right to P.Lindsay to IND 47 for 6 yards (D.Mathis).	
1-20-IND 41	PENALTY on DEN-A.Singleton, Unnecessary Roughness, 15 yards, enforced at IND 47.	X13
1-10-DEN 38	(12:38) D.Jackson left guard to DEN 37 for 1 yard (B.Browning; E.Uwazurike).	AIS
2-9-DEN 37	(12:04) (Shotgun) D.Jackson up the middle to DEN 38 for -1 yards (A.Singleton).	
3-10-DEN 38		
	(11:24) (Shotgun) M.Ryan sacked at DEN 45 for -7 yards (sack split by B.Chubb and B.Browning).	
4-17-DEN 45  Denver Broncos at 1	(10:53) M.Haack punts 45 yards to end zone, Center-L.Rhodes, Touchback.	
1-10-DEN 20	(10:44) (Shotgun) M.Gordon right guard to DEN 27 for 7 yards (Z.Franklin).	
2-3-DEN 27	(10:03) (Shotgun) R.Wilson sacked at DEN 20 for -7 yards (sack split by D.Odeyingbo and Y.Ngakoue).	
3-10-DEN 20	(9:22) (Shotgun) R.Wilson pass short left to E.Saubert to DEN 28 for 8 yards (K.Moore).	
4-2-DEN 28	(8:42) C.Waitman punts 52 yards to IND 20, Center-J.Bobenmoyer. D.Flowers pushed ob at IND 29 for 9 yards (M.Boone).	
Indianapolis Colts a		
1-10-IND 29	(8:33) (Shotgun) M.Ryan pass incomplete short right to M.Alie-Cox.	
1 10 11(1) 2)	PENALTY on DEN-B.Browning, Defensive Offside, 5 yards, enforced at IND 29 - No Play.	
1-5-IND 34	(8:27) P.Lindsay left tackle to IND 32 for -2 yards (B.Browning).	
2-7-IND 32	(7:50) (Shotgun) M.Ryan pass incomplete short middle to K.Granson.	
2-7-HVD 32	PENALTY on IND-B.Smith, Ineligible Downfield Pass, 5 yards, enforced at IND 32 - No Play.	
2-12-IND 27	(7:46) (Shotgun) M.Ryan pass incomplete deep right to J.Woods.	
3-12-IND 27	(7:38) (Shotgun) M.Ryan pass short right to M.Alie-Cox to IND 34 for 7 yards (D.Mathis).	
4-5-IND 34	(7:02) M.Haack punts 54 yards to DEN 12, Center-L.Rhodes. M.Washington to DEN 15 for 3 yards (G.Stuard).	
Denver Broncos at 0		
1-10-DEN 15	(6:47) M.Gordon up the middle to DEN 32 for 17 yards (I.Rodgers; R.Thomas).	R13
1-10-DEN 32	(6:04) (Shotgun) M.Gordon left guard to DEN 38 for 6 yards (D.Buckner; D.Odeyingbo).	KIS
2-4-DEN 38	(5:22) M.Boone right tackle to DEN 45 for 7 yards (R.Thomas; B.Okereke).	R14
1-10-DEN 45	(4:42) M.Boone right tackle to IND 37 for 18 yards (B.Okereke).	R15
1-10-IND 37	(3:59) (Shotgun) PENALTY on DEN-G.Glasgow, False Start, 5 yards, enforced at IND 37 - No Play.	1110
1-15-IND 42	(3:58) (Shotgun) M.Boone left tackle to IND 39 for 3 yards (D.Buckner). DEN-G.Bolles was injured during the play.	
2-12-IND 39	(3:20) (Shotgun) M.Boone right guard to IND 35 for 4 yards (D.Buckner; R.McLeod).	
2 12 11 15 07	Timeout #1 by IND at 03:16.	
3-8-IND 35	(3:16) (Shotgun) R.Wilson pass short right to C.Sutton pushed ob at IND 28 for 7 yards (S.Gilmore).	
4-1-IND 28	(3:10) (Shotgun) R.Wilson pass short middle to E.Saubert to IND 19 for 9 yards (B.Okereke; Z.Franklin).	P16
<u>1-10-IND 19</u>	(2:27) R.Wilson pass short left to C.Sutton to IND 14 for 5 yards (S.Gilmore).	
	Timeout #2 by IND at 02:23.	
2-5-IND 14	(2:23) (Shotgun) M.Boone right guard to IND 13 for 1 yard (R.McLeod).	
	Timeout #3 by IND at 02:19.	
3-4-IND 13	(2:19) (Shotgun) R.Wilson pass deep middle intended for T.Cleveland INTERCEPTED by S.Gilmore at IND -5. Touchback.	
Indianapolis Colts a	nt 2:13	
1-10-IND 20	(2:13) (Shotgun) M.Ryan pass short right to A.Pierce to IND 31 for 11 yards (A.Singleton).	P14
Two-Minute Warnin	g	
1-10-IND 31	(2:00) (Shotgun) M.Ryan sacked at IND 25 for -6 yards (B.Chubb). FUMBLES (B.Chubb), touched at IND 25, and recovers at IND 30.	
2-11-IND 30	(1:24) (No Huddle, Shotgun) M.Ryan pass deep right to A.Pierce ran ob at IND 47 for 17 yards.	P15

IND 9 DEN 9, 10 plays, 67 yards, 1 penalty, 2:08 drive, 14:55 elapsed								
4-6-DEN 13	(:08) C.McLaughlin 31 yard field goal is GOOD, Center-L.Rhodes, Holder-M.Haack.							
	Timeout #2 by DEN at 00:08.							
3-6-DEN 13	(:13) (Shotgun) M.Ryan pass incomplete short middle.							
3-1-DEN 8	(:13) (Shotgun) PENALTY on IND, Delay of Game, 5 yards, enforced at DEN 8 - No Play.							
2-1-DEN 8	(:14) (No Huddle) M.Ryan spiked the ball to stop the clock.							
1-10-DEN 17	(:28) (No Huddle, Shotgun) M.Ryan pass short middle to D.Jackson to DEN 8 for 9 yards (K.Jackson).							
2-1-DEN 34	(:47) (Shotgun) D.Jackson up the middle to DEN 17 for 17 yards (C.Sterns; K.Jackson).	R17						
	PENALTY on DEN-J.Kongbo, Defensive Offside, 4 yards, enforced at DEN 38 - No Play.							
2-5-DEN 38	(:51) (No Huddle, Shotgun) M.Ryan pass short left to K.Granson ran ob at DEN 34 for 4 yards.							
1-10-DEN 43	(1:08) (Shotgun) M.Ryan pass short left to A.Pierce to DEN 38 for 5 yards (D.Mathis).							
<u>1-10-IND 47</u>	(1:17) (Shotgun) M.Ryan pass short middle to P.Campbell to DEN 43 for 10 yards (E.Bassey; A.Singleton). DEN-N.Bonitto was injured during the play.  Timeout #1 by DEN at 01:08.	P16						

C.McLaughlin kicks 65 yards from IND 35 to end zone, Touchback.

### Denver Broncos at 0:05

1-10-DEN 25 (:05) R.Wilson kneels to DEN 24 for -1 yards.

END OF QUARTER		Time	F	irst D	owns		Efficiencies		
	Score	Poss	R	P	X	T	3 Down	4 Down	
Indianapolis Colts	9	7:17	2	3	1	6	0/3	0/0	
Denver Broncos	9	7:43	3	1	0	4	0/4	1/1	

Play By Play Overtime 10/6/2022

IND wins toss, elects to Receive, and DEN elects to defend the South goal.

B.McManus kicks 65 yards from DEN 35 to end zone, Touchback.

### Indianapolis Colts at 10:00

IND 12 DEN 9, 8 plays, 45 yards, 4:10 drive, 4:10 elapsed						
4-3-DEN 30	(5:54) C.McLaughlin 48 yard field goal is GOOD, Center-L.Rhodes, Holder-M.Haack.					
3-4-DEN 31	(6:39) (Shotgun) M.Ryan scrambles up the middle to DEN 30 for 1 yard (Dj.Jones).					
2-6-DEN 33	(7:20) P.Lindsay right guard to DEN 31 for 2 yards (E.Uwazurike; B.Chubb).					
1-10-DEN 37	(7:55) (Shotgun) M.Ryan pass short left to M.Pittman to DEN 33 for 4 yards (P.Surtain).					
2-1-DEN 49	(8:25) M.Ryan pass short right to P.Campbell ran ob at DEN 37 for 12 yards (C.Sterns).	P19				
1-10-IND 42	(9:00) D.Jackson up the middle to DEN 49 for 9 yards (K.Williams; A.Singleton).					
2-9-IND 26	(9:30) (Shotgun) M.Ryan pass short left to K.Granson pushed ob at IND 42 for 16 yards (K.Jackson).	P18				
1-10-IND 25	(10:00) (Shotgun) M.Ryan pass short right to P.Lindsay pushed ob at IND 26 for 1 yard (A.Singleton).					

C.McLaughlin kicks 65 yards from IND 35 to end zone, Touchback.

## Denver Broncos at 5:50

1-10-DEN 25	(5:50) R.Wilson pass short middle to M.Gordon pushed ob at DEN 49 for 24 yards (R.Thomas).	P17
1-10-DEN 49	(5:16) R.Wilson pass deep right to J.Jeudy to IND 14 for 37 yards (I.Rodgers).	P18
<u>1-10-IND 14</u>	(4:30) M.Gordon right tackle to IND 11 for 3 yards (Z.Franklin; D.Odeyingbo).	
2-7-IND 11	(3:52) (Shotgun) M.Gordon left guard to IND 6 for 5 yards (R.McLeod).	
3-2-IND 6	(3:12) (Shotgun) M.Gordon left guard to IND 5 for 1 yard (D.Buckner; B.Okereke).	
	Timeout #1 by IND at 02:38.	
	Timeout #1 by DEN at 02:38.	
4-1-IND 5	(2:38) (Shotgun) R.Wilson pass incomplete short middle to C.Sutton (S.Gilmore).	

END OF QUARTER		Time	F	irst D	owns		Efficiencies		
	Score	Poss	R	P	$\mathbf{X}$	T	3 Down	4 Down	
Indianapolis Colts	12	4:10	0	2	0	2	0/1	0/0	
Denver Broncos	9	3:17	0	2	0	2	0/1	0/1	

## **Miscellaneous Statistics Report**

### Indianapolis Colts vs Denver Broncos 10/6/2022 at Empower Field at Mile High

### **Ten Longest Plays for Indianapolis Colts**

Yards	Qtr	Play Start	Play Description
21	1	1-10-IND 25	(9:28) (Shotgun) M.Ryan pass short left to D.Jackson to IND 46 for 21 yards (M.Purcell) [B.Browning].
21	4	1-20-IND 41	(13:03) (Shotgun) M.Ryan pass short right to P.Lindsay to IND 47 for 6 yards (D.Mathis). PENALTY on DEN-A.Singleton, Unnecessary Roughness, 15 yards, enforced at IND 47.
19	2	2-8-IND 37	(2:00) (Shotgun) M.Ryan pass short middle to M.Pittman to DEN 44 for 19 yards (K.Williams).
18	2	2-18-IND 39	(8:24) (Shotgun) M.Ryan pass short middle to A.Pierce to DEN 49 for 12 yards (P.Surtain). FUMBLES (P.Surtain), recovered by IND-P.Campbell at DEN 43.
18	2	3-10-DEN 44	(1:28) (Shotgun) M.Ryan pass deep left to A.Dulin to DEN 26 for 18 yards (D.Mathis). Penalty on DEN-B.Browning, Defensive Offside, declined.
17	4	2-11-IND 30	(1:24) (No Huddle, Shotgun) M.Ryan pass deep right to A.Pierce ran ob at IND 47 for 17 yards.
17	4	2-1-DEN 34	(:47) (Shotgun) D.Jackson up the middle to DEN 17 for 17 yards (C.Sterns; K.Jackson).
16	5	2-9-IND 26	(9:30) (Shotgun) M.Ryan pass short left to K.Granson pushed ob at IND 42 for 16 yards (K.Jackson).
15	2	3-3-IND 32	(9:47) (Shotgun) M.Ryan pass short middle to M.Pittman to IND 47 for 15 yards (P.Surtain; J.Griffith).
15	2	2-6-DEN 39	(7:03) (Shotgun) P.Lindsay right guard pushed ob at DEN 24 for 15 yards (K.Jackson).

### **Ten Longest Plays for Denver Broncos**

**Touchdown Scoring Information** 

Yards	Qtr	Play Start	Play Description
51	3	2-8-DEN 27	(8:12) (Shotgun) R.Wilson pass deep middle to C.Sutton to IND 22 for 51 yards (R.Thomas) [C.Williams].
37	5	1-10-DEN 49	(5:16) R.Wilson pass deep right to J.Jeudy to IND 14 for 37 yards (I.Rodgers).
34	3	2-10-DEN 34	(:30) (Shotgun) R.Wilson pass short left to M.Boone to IND 32 for 34 yards (Z.Franklin).
24	5	1-10-DEN 25	(5:50) R.Wilson pass short middle to M.Gordon pushed ob at DEN 49 for 24 yards (R.Thomas).
18	1	2-10-IND 31	(10:59) (No Huddle, Shotgun) R.Wilson scrambles left end ran ob at IND 13 for 18 yards (R.McLeod).
18	4	1-10-DEN 45	(4:42) M.Boone right tackle to IND 37 for 18 yards (B.Okereke).
17	4	1-10-DEN 15	(6:47) M.Gordon up the middle to DEN 32 for 17 yards (I.Rodgers; R.Thomas).
14	1	1-10-IND 45	(12:05) R.Wilson pass short right to M.Gordon pushed ob at IND 31 for 14 yards (B.Okereke).
11	1	3-2-DEN 44	(12:42) (Shotgun) R.Wilson pass short right to J.Jeudy to IND 45 for 11 yards (K.Moore).
11	2	1-10-DFN 46	(14:28) R Wilson pass short right to M Gordon to IND 43 for 11 yards (7 Franklin)

			TD	TD	TD	TD	TD			Rush	Rec		
Club Play	yer	TD	Rush	Rec KO TD	Punt Int TD	Fum	Misc	FG	ΧP	2Pt	2Pt	Sfty	Point
Player Sco	oring Information												
HOME	Denver Broncos				0	0		0					
VISITOR	Indianapolis Colts				0	0		0					

Offense Defense Special Teams

Club	Player	טו	Kusn	Rec KC	טו נ	Punt In	נוט	Fum	MISC	FG	XP	2Pt	2Pt	Sity	Points
			TD	TD		TD		TD	TD			Rush	Rec		
IND	C.McLaughlin	0	0	0	0	0	0	0	0	4	0	0	0	0	12
DEN	B.McManus	0	0	0	0	0	0	0	0	3	0	0	0	0	9

First H	alf	Second	Half	Game		
Visitor	Home	Visitor	Home	Visitor	Home	
0	6	3	3	3	6	
0	5	0	4	0	9	
0:00	8:58	0:00	11:42	0:00	20:40	
-6	0	-3	-3	-6	-3	
5	0	5	1	10	1	
15:30	0:00	12:41	3:17	28:11	3:17	
	0		2		2	
	1		2		3	
	Visitor 0 0 0:00 -6 5	0 6 0 5 0:00 8:58 -6 0 5 0 15:30 0:00	Visitor         Home         Visitor           0         6         3           0         5         0           0:00         8:58         0:00           -6         0         -3           5         0         5           15:30         0:00         12:41	Visitor         Home         Visitor         Home           0         6         3         3           0         5         0         4           0:00         8:58         0:00         11:42           -6         0         -3         -3           5         0         5         1           15:30         0:00         12:41         3:17	Visitor         Home         Visitor         Home         Visitor           0         6         3         3         3           0         5         0         4         0           0:00         8:58         0:00         11:42         0:00           -6         0         -3         -3         -6           5         0         5         1         10           15:30         0:00         12:41         3:17         28:11	

## **Playtime Percentage**

Percent of playtime per player on offense, defense and special teams (Unofficial)

napolis Colts

Denver Broncos

	Inc	<i>Percent o</i> lianapolis C		er player or	offens	se, defense and special	•	<i>Jnofficial)</i> enver Bror	cos			
		Offense	Defense	Special Teams				Offense	Defense	Special	<b>Special Teams</b>	
B Raimann	Т	79 100%		4	13%	C Fleming	Т	73 100%		4	13%	
M Pryor	Т	79 100%		4	13%	D Risner	G	73 100%		4	13%	
Q Nelson	G	79 100%		4	13%	G Glasgow	G	73 100%		4	13%	
M Ryan	QB	79 100%				L Cushenberry	С	73 100%				
B Smith	Т	79 100%				R Wilson	QB	73 100%				
M Pittman	WR	78 99%				C Sutton	WR	68 93%				
P Campbell	WR	73 92%		2	6%	J Jeudy	WR	61 84%				
D Pinter	G	57 72%		4	13%	G Bolles	Т	60 82%		4	13%	
A Pierce	WR	47 59%				E Saubert	TE	41 56%		20	65%	
D Jackson	RB	46 58%		6	19%	M Gordon	RB	41 56%				
K Granson	TE	38 48%		16	52%	K Hamler	WR	39 53%				
M Alie-Cox	TE	35 44%		6	19%	E Tomlinson	TE	35 48%				
P Lindsay	RB	30 38%				M Boone	RB	30 41%		5	16%	
R Kelly	С	24 30%				A Beck	TE	19 26%		26	84%	
J Woods	TE	23 29%		5	16%	A Okwuegbunam	TE	15 21%				
A Dulin	WR	12 15%		11	35%	C Anderson	Т	13 18%		4	13%	
M Strachan	WR	7 9%				T Cleveland	WR	10 14%		13	42%	
N Hines	RB	3 4%				M Washington	WR	4 5%		17	55%	
W Fries	G	1 1%		4	13%	D Ozigbo	RB	2 3%		14	45%	
R Thomas	DB		73 100%		48%	C Sterns	FS		79 100%	1	3%	
Z Franklin	LB		73 100%		48%	P Surtain	СВ		79 100%	1	3%	
R McLeod	FS		73 100%		39%	K Jackson	SS		79 100%	,		
B Okereke	LB		73 100%		35%	K Williams	СВ		66 84%	1	3%	
K Moore	СВ		73 100%		29%	D Jones	DE		58 73%			
S Gilmore	СВ		73 100%			B Chubb	LB		57 72%	5	16%	
D Buckner	DT		59 81%			D Mathis	DB		47 59%	14	45%	
G Stewart	DT		49 67%		32%	A Singleton	LB		43 54%	15	48%	
Y Ngakoue	DE		49 67%		50/	B Browning	LB		43 54%	2	6%	
D Odeyingbo	DE		40 55%		6%	D Jones	DT		42 53%	4	13%	
I Rodgers	CB		34 47%		52%	D Williams	DT		38 48%	5	16%	
K Paye	DE		33 45%		3%	J Jewell	LB		34 43%			
B Facyson	CB		24 33%		13% 10%	R Darby	СВ		32 41%	,		
I Odenigbo	DE		24 33%		84%	E Bassey	СВ		31 39%	27	87%	
E Speed	LB		15 21%		19%	M Purcell	NT		30 38%	9	29%	
B Cowart	DT DE		14 19% 11 15%		58%	J Griffith	LB		29 37%	17	55%	
B Banogu C Williams	DT		7 10%		3070	N Bonitto	LB		29 37%	7	23%	
E Johnson	DT		6 8%		13%	J Kongbo	DE		25 32%	21	68%	
G Stuard	LB		0 070	23	74%	M Henningsen	DE		16 20%	5	16%	
T Brown	СВ			23	74%	E Uwazurike	DE		12 15%			
J Domann	LB			21	68%	J Strnad	LB			26	84%	
D Flowers	DB			13	42%	D Turner-Yell	DB			22	71%	
L Rhodes	LS			11		A Harris	FS			17	55%	
M Haack	P			11	35%		K			9	29%	
C McLaughlin	K			10		C Waitman	Р			9	29%	
o i iceaugiiiii	IX			10	J2 /0	-				-		

N Cross DB 6 19% J Bobenmoyer LS 9 29%

D Kelly T 4 13%